# N DIEGO STATE BASKETBA

15 NCAA Tournament Appearances (10 times in last 14 years) • Record 16-Time Mountain West Conference Champion

Contact: Richard Stern, Assistant Athletic Director - Media Relations (e-mail: rstern@sdsu.edu)

### LIVE COVERAGE

TV/Stream: FS1

Jenny Cavnar (play-by-play) Nick Bahe (analysts)



Aztec Radio Network: San Diego Sports 760

(pregame starts at 7 p.m. PT) Ted Leitner (play-by-play) Jon Schaeffer (pre, half, post)



Live Stats: GoAztecs.com

SiriusXM: Channel 385 SiriusXM App: Channel 975

#### SCHEDULE / RESULTS

Record: 17-5 | Home: 11-0, Away: 3-5, Neutral: 3-0 MW Record: 6-3 | Home: 5-0, Away: 1-3

|             | 101014 |       | Tromot 5 o, Mirayt 1 o   |              |
|-------------|--------|-------|--|--------------|
| Date        | SDSU   | Орр.  | Opponent (TV/Stream)   | Time/Results |
| N.6         | 17/15  |       | CAL STATE FULLERTON (FS1)  | W, 83-57     |
| <u>N.10</u> | 17/15  |       | at Brigham Young (ESPN+)   | L, 65-74     |
| <u>N.14</u> | rv/rv  |       | LONG BEACH STATE (YurView)   | W. 88-76     |
| <u>N.17</u> | rv/rv  | rv/rv | ^vs. Saint Mary's (ESPN+)  | W, 79-54     |
| N.19        | rv/rv  |       | ^vs. Washington (ESPN2)  | ot-W, 100-97 |
| N.25        | rv/rv  |       | #vs. California (MWN)  |              |
| N.27        | rv/rv  |       | POINT LOMA NAZARENE (YurView   |              |
| D.1         | rv/rv  |       | at UC San Diego (ESPN+)  | W, 63-62     |
| D.5         | 25/rv  |       | and the second s |              |
| D.9         | 25/rv  |       | UC IRVINE (FS1)  |              |
| D.19        |        |       | SAINT KATHERINE (YurView)  |              |
| D.21        |        |       | STANFORD (CBSSN)   |              |
| D.29        |        |       | at Gonzaga (ESPN2)   |              |
| J.3         |        |       |  |              |
| J.6         | rv/rv  |       | *UNLV (CBS)  |              |
| J.9         | 19/19  |       | *at San Jose State (CBSSN)   | W, 81-78     |
| J.13        |        |       | *at New Mexico (CBS)   |              |
| J.17        |        |       | *NEVADA (CBSSN)  | W, 71-59     |
| J.20        |        |       | *at Boise State (CBS)  |              |
|             | rv/rv  |       |  |              |
| J.30        | rv/rv  | rv/rv | *at Colorado State (CBSSN)   |              |
| F.3         |        |       | *UTAH STATE (Fox)  |              |
| F.6         | 24/24  |       | *at Air Force (FS1)  |              |
| F.9         |        |       | *at Nevada (CBSSN)   |              |
| F.13        |        |       | *COLORADO STATE (CBSSN)  |              |
| F.16        |        |       | *NEW MEXICO (FS1)  |              |
| F.20        |        |       | *at Utah State (CBSSN)   |              |
| F.24        |        |       | *at Fresno State (CBSSN)   | -            |
| F.27        |        |       | *SAN JOSE STATE (CBSSN)  |              |
| M.5         |        |       | *at UNLV (CBSSN)   |              |
| M.8         |        |       | *BOISE STATE (FS1)   |              |
| M.14        |        |       | +MWT Quarterfinal (CBSSN)  | •            |
| M.15        |        |       | +MWT Semifinal (CBSSN)   | TBA          |
| M.16        |        |       | +MWT Championship (CBS)  | TBA          |

- ^ Continental Tires Main Event (Las Vegas, Nev.)
- # SoCal Showcase (San Juan Capistrano, Calif.)
- + MW Tournament (Thomas & Mack Center, Las Vegas Nev.) - Mountain West Game.

#### **GAME 23**

## No. 24/24 SAN DIEGO STATE AZTECS (17-5. 6-3 MW) AT AIR FORCE FALCONS (8-13. 1-8 MW)

Tuesday, February 6 • 8:30 p.m. MT/7:30 p.m. PT (tip) • Clune Arena • USAFA, Colo.



#### SAN DIEGO STATE

Head Coach: Brian Dutcher Career Record: 168-52 (7th Season) Record at San Diego State: Same Record vs. Air Force: 10-1



#### **AIR FORCE**

SERIES INFORMATION

Home (Viejas Arena)....

Away (Clune Arena) ...

vs. Top 25 AFA Team....

MWC Era.

Dutcher vs. AFA.

Neutral (Thomas & Mack).

Head Coach: Joe Scott Career Record: 273-309 (20th season) Record at AFA: 89-132 (8th season) Record vs. SDSU: 3-10

Series: San Diego State leads, 64-24/8 gm. win streak

SDSU as Top 25 Team......7-2 (H: 3-0, A: 3-2, N: 1-0)

. 35-6 (20-3)

5-1 (2-0)

24-17 (24-17)

....1-1 (H: 1-0, A: 0-1)

San Diego State leads, 34-14 . 10-1 (H: 4-0, A: 5-1, N: 1-0)

### **OFF THE BOUNCE** (through the games of February 4)

- Hoping to build on its 81-67 win over No. 17 Utah State on Saturday, San Diego State travels to USAFA, Colo., to face one of the toughest teams in the nation to prepare for, the Air Force Falcons, at 8:30 p.m. MT/7:30 p.m. PT at Clune Arena.
- The Aztecs and Falcons are meeting for the 89th time, with SDSU owning a 64-24 advantage in the all-time series. In the Mountain West era, SDSU owns a 34-14 lead in the series, but is just 12-11 at Clune Arena. (complete results between San Diego State and Air Force are listed in the columns on page 4 and 5)
- San Diego State is 10-4 in Clune Arena since Jan. 3, 2009. Nine of those 10 wins have been by at least 10 points and in those 10 victories the Aztecs have won by an average of 19.2 points, while its four losses are by an average of 5.5 points.
- With its 81-67 win over No. 17 Utah State, SDSU improved to 13-9 (.591), since the start of 2017-18, against AP top 25 teams, which in a minimum of 20 games, is the fifth best in the nation trailing only Virginia (.619), Kansas (.608), Duke (.600) and Arizona (.594).
- Once again San Diego State is one of the elite teams when it comes to challenging itself. According to Kenpom, the Aztecs have the No. 10 strength of schedule rating, including the No. 9 rated non-conference schedule. SDSU has faced the No. 9 rated schedule in opponents adjusted offensive efficiency and the No. 17 rated schedule in opponents adjusted defensive efficiency.
- Since the start of the 2013-14 season, when the current slate of MW members was finalized, SDSU has an 57-34 (.626) record in Mountain West ROAD games, the best mark in the conference. Boise State has the second-best record 48-45 (.516).
- The Aztecs are among the elite programs in the country and that includes winning on their opponent's floor. Since the beginning of the 2009-10 campaign, SDSU has the seventh best road record in the nation, 104-64 (61.9 percent). Since the start of the 2019-20 campaign, SDSU has lost just 14 times in 47 road games (33-14, 70.2 percent), which is the third fewest in the nation trailing only Gonzaga (6 losses) and Baylor (13 losses) and its 70.2 winning percentage in road games in that time frame is the third best in the nation trailing only Gonzaga (32-6, 84.2 percent) with one of the Zaas' six losses coming at the hands of the Aztecs, 84-74 on Dec. 29, 2023 and Baylor (31-13: 70.5 percent).
- Since the start of the 2013-14 season, when the current slate of MW members was finalized, SDSU has an 85-11 (.885) record in Mountain West HOME games, the best mark in the conference. Boise State has the second-best record 76-20 (.792) and Colorado State
- The Aztecs metrics rank among the best in the nation. Through the games of February 4, the Aztecs were ranked No. 20 in the NET, No. 20 in Kenpom, No. 25 in T-Rank, No. 12 in KPI and No. 36 in BPI. San Diego State's strength of record is No. 20.
- Senior Jaedon LeDee surpassed the 1,000-career point milestone at Colorado State and enters the Air Force game with 1,027 points, 735 of which have come in 60 games with the Aztecs while in his first 79 games at both Ohio State and TCU he totaled 292 points.
- San Diego State enters the Air Force game with a 7-5 record in Quad 1 & 2 games this season, including a 3-5 record in Quad 1 games. Its five losses have been on the road at some of the toughest venues to play in for an opposing team. The Aztecs lost at Brigham Young (65-74) in front of its second largest crowd of the season, at Grand Canyon (73-79) in front of its largest crowd, at New Mexico (70-88) in front of the largest crowd it has had since the 2009 season, at Boise State (66-67) in front to its second biggest home crowd this year

### **A UNICORN**

Below is a list of men's basketball players who, in the history of the NCAA Tournament, with his team trailing, have scored a game-winning basket in the Final Four.

| Rk. | Player        | Yr.  | Time Left |
|-----|---------------|------|-----------|
| 1.  | Lamont Butler | 2023 | 0.0 secs  |

#### MW ROAD RECORDS

Below are the records in MW road games for the current members of the league.

| Rk.  | Team            | W  | L   | Pct. |
|------|-----------------|----|-----|------|
| -1.  | San Diego State | 98 | 98  | .500 |
| 2.   | Boise State     | 51 | 57  | .472 |
| 3.   | Nevada          | 43 | 56  | .434 |
| 4.   | Utah State      | 40 | 54  | .426 |
| 5.   | UNLV            | 85 | 115 | .422 |
| 6.   | Fresno State    | 43 | 60  | .417 |
| 7.   | New Mexico      | 72 | 127 | .362 |
| - 8. | Colorado State  | 63 | 135 | .318 |
| 9.   | Wyoming         | 54 | 144 | .273 |
| 10.  | Air Force       | 40 | 158 | .202 |
| 11.  | San Jose State  | 8  | 84  | .087 |

## SCHEDULE STRENGTH

Below is a look at Kenpom's Strength of Schedule ratings through the games of Feb. 4.

| Rk. | Team            | AdjEM  |
|-----|-----------------|--------|
| 1.  | Purdue          | +12.74 |
| 2.  | Wisconsin       | +11.36 |
| 3.  | Tennessee       | +10.80 |
| 4.  | Michigan        | +10.42 |
| 5.  | Alabama         | +10.37 |
| 6.  | Xavier          | +10.17 |
| 7.  | St. John's      | +10.12 |
| 8.  | Villanova       | +9.91  |
| 9.  | San Diego State | +9.76  |
| 10. | Arizona         | +9.65  |

# San Diego State Aztecs:

2023-24 Record: 17-5 (H: 11-0; A: 3-5; N: 3-0) 6-3 MW 16-Time MW Champions, 15 Postseason Berths in Last 17 Years

- SDSU has won at least 19 games in 18 straight seasons SDSU has advanced to the postseason in 15 of the last 17 seasons in which a champion was crowned (2006 NCAA, 2007-09 NIT, 2010-15 NCAA, 2016 NIT, 2018, 2021-23 NCAA).
- SDSU has won 74 of last 79 gms. when leading at the half.
- SDSU has won its last 109-of-117 when having a higher FG pct.
- SDSU is 4th nationally in winning percentage (.743) since the beginning of the 2005-06 season.
  Since its founding in 1999, no men's basketball program has
- won more Mountain West championships (regular-season and tournament) than San Diego State's 16.
- Since 2006, SDSU's 14 appearances in its conference championship game are tied for second most in Division I.

| 1 | Cade Alger              |
|---|-------------------------|
|   | Forward, 6-9, 196, SrSQ |

(AL-jer) Oakdale, Calif. (Ripon Christian HS/Seattle U)

PPG **RPG APG** FG 3FG FT 2023-24 0.5 0.5 0.3 0/5 0/2 2/2 0.0 0.0 0.0

Career Highs: Pts: 6, Wyoming (1-30-21) | Rebs: 2, 3x, last: Saint Katherine (12-19-23) | Asts: 1, Saint Katherine (12-19-23)

Awarded a scholarship prior to the season after three years as a non-scholarship play er... After breaking his nose, made season debut vs. PLNU... Played in a career-high 9 games in 2022-23 all off the bench... Sank his first two career 3-point FGs vs. CSF (11-7-22) & Occidental (12-2-22)... A career 47.4 percent FG shooter (9-of-19)... Averages 20.0 points, 5.2 rebounds and 1.7 steals per 40 minutes played.

# Micah Parrish

(MIKE-uh) Forward, 6-6, 195, Sr.-1L Detroit, Mich. (River Rouge HS/Oakland Univ.)

2023-24 10.1 1.7 .425 .326 MW 10.1 3.4 1.1 .427 .256 16/19 Career Highs: Pts: 20, 3x, last: Wright St. (3-3-22) | Rebs: 12 3x, last: W. Virginia (11-9-21) | Asts: 4, 7x, last: PNLU (11-27-23)

<u> 1st double double as an Aztec (15 pts, 10 rebs) at UCSD (12-1-23) - 5th of career...</u> Multiple steals in 46 games (120 total - 2.6/g)... 5+ rebs 62 times in 120 career games, incl. 6 games in double digits... 20-4 at SDSU w/ 2+ 3FGM... One t/o or less in 45 SDSU games (37-8)... Shot .400+ in 68-of-120 games... Equaled CH w/ 5-3-ptrs vs. CS Fullerton (11-6-23)... 2021-22 Horizon League All-Def. Team

Forward, 6-9, 185, Sr.-TR Omaha, Neb. (Omaha Central HS/Campbell)

RPG APG FG 3FG 2023-24 0.6 .507 9/22 3.5 .787 5.1 0.4 .469 5/13 Career Highs: Pts: 26, UNC-Asheville (3-5-23) | Rebs: 12

SH 16 pts vs. Utah State (2/3) on 5-of-5 FG, incl. 2-of-2 3FGs & SH 7 rebs.... In last 13 gms shooting 53.1 FG%, 47.4 3FG%, 80.5 FT% - avg. 7.2 pts & 4.5 rebs in 18.4 mins. No. 3 in blocks & rebounding in Big South last year... Averaged 12.3 pts (58.0% FG) & 6.9 rebs in 2022-23... 32 starts last season a CH... Prototypical Aztec wing who can run the floor and score from all three levels.

# Lamont Butler

Guard, 6-2, 205, Sr.-3L Moreno Valley, Calif. (Riverside Poly HS)

PPG RPG ΔPG FG 3FG FT 2023-24 9.4 2.2 3.4 .432 308 .500 3.3 .321 11.6 2.6 .494 .633 Career Highs: Pts: 23, 2x, last: Wyoming (1-23-24) | Rebs: 7,

UNLV (2-11-23) | Asts: 7, 2x, last Cal State Fullerton (11-6-23)

Radford (2-25-23) | Asts: 5, Tennessee State (1-14-21)

<u> 2023-24 Preseason All-MW... 2x MW All-Def. Team... Only player in Final Four history</u> w/a game-winning bucket w/team trailing (vs. FAU, 4-1-23)... SDSU is 29-6 when he has 10+ pts... Matched CH w/ 7 assts vs. CS Fullerton (11-6-23)... SDSU is 51-8 when he has 3+ assists & 30-6 when he has 4+... Is avg. a CH 3.4 assists/gm. this season.

023 NCAA All-Tournament Team... 2023 NCAA South Reg

# **BJ Davis**

Guard, 6-2, 160, Fr.-HS Modesto, Calif. (Modesto Christian HS)

PPG RPG APG FG 3FG FT 1/12 1/10 2023-24 0.1 1.1 0.6 5/6 MW 1.0 2.0 0.0 1/2 1/1 1/2

Career Highs: Pts: 5, St. Katherine (12-19-23) | Rebs: 2, 2x, Fresno State (1-3-24), | Asts: 1, St. Katherine (12-19-23)

CH 5 pts vs. St. Katherine (12/19)... A 4-star recruit ranked No. 17 PG in the nation by 247Sports.com... Completed HS career with more than 1,400 pts, 500 rebs & 400 assits... As a senior averaged 18.4 pts, 5.8 rebs, 4.4 assists & 1.9 steals... Sac-Joaquin Section Division I champs, named a California All-State third-team honoree, Sac-Joaquin Section co-MVP, and *Sacramento Bee* Player of the Year as a senior.

# Demarshay Johnson Jr.

Forward, 6-9, 205, So.-SQ Richmond, Calif. (Salesian College Prep)

PPG RPG FG 2023-24 0.6 1.3 0.1 3/5 0/30.5 0.0 0.0 1/1 Career Highs: Pts: 8, Occidental (12-2-22) | Rebs: 8, Saint

Katherine (12-19-23) | Asts: 1, 2x; last: UC Irvine (12-9-23)

Set CHs in pts (8) vs Occidental (12-2-22), rebs (8) vs. St. Katherine (12/19)... 3-star recruit ranked the No. 27 center in the nation by 247Sports.com... Was 101-12 in his HS career, including a 37-0 record in Tri-County Athletic League contests... Was back-to-back (Fr. & So. yr) CIF North Coast Section Division III champion... In first three HS yrs, Salesian HS finished ranked No. 16, No. 14 & No. 31 nationally, respectively.

# Darrion Trammel

(DAIRY-on TRAH-mel) Guard, 5-10, 175, Sr.-1L Marin City, Calif. (Saint Ignatius HS/CCSF/Seattle U)

PPG RPG APG FG 3FG FT 2023-24 23 379 8.0 22 288 795 8.4 2.8 2.0 .417 6/22 11/13 Career Highs: Pts: 39, Abilene Christian (3-11-22) | Rebs: 8,

Utah Valley (1-12-22) | Asts: 13, Portland (12-30-20)

A Tournament South Region Most Outsanding Player... 11.2 pts (38.9 FG%), 3. ebs in 2023 NCAA Tourney... Hit GW FT vs. Creighton to send SDSU to Final Four... Has scored in double figures in 8 of last 13 games (incl. SH 17 at Gonzaga) after not getting there in first 7 games this year... In 112 career gms: 10+ point gms: 75; 20+ point gms: 26... 3+ assists in 73 of 112 gms (52-21 record).

(JAY-din) Forward, 6-9, 240, Sr.-1L Houston, Texas (The Kinkaid School/Ohio State/TCU)

PPG RPG APG FG 3FG FT 2023-24 20.3 86 15 554 387 728 .545 3/10 MW 18.7 7.9 1.6 .682 Career Highs: Pts: 34, Washington (11-19-23) | Rebs: 17, Washington (11-19-23) | Asts: 4, New Mexico (1-13-24)

No. 24 scorer in the nation (20.3 ppg)... 32 10+pts gms at SDSU (60 gms) vs. 8 in 79 games at OSU & TCU... Main Event MVP & 4 National Player of the Week honors (11/20)... Shot .500+ in 70 career games/38 as an Aztec... One turnover or less in 115-of-139 gms... 34-7 at SDSU when he has 5+ rebs... 11 career double double, all w/SDSU & 9 in 21 games of the year... No. 1 scorer & No. 2 rebounder in MW.

# Reese Waters

Guard, 6-6, 212, Jr.-TR Long Beach, Calif. (St. Bernard HS/Southern Calif.)

PPG RPG APG FG 2023-24 11.7 3.8 1.2 .437 .420 927 8/11 388 367 79 34 0.7 Career Highs: Pts: 24, California (11-25-23) | Rebs: 12, UC Irvine (12-9-23) | Asts: 4, 2x, last: Utah (1-14-23)

Posted first career double double (11 pts, 12 rebs) vs. UCI (12/9)... 2nd Aztec w/ 12 rebs in a game w/o an off board since 1999-00... 30 career 10+ pt gms (21-9...10-4 at SDSU)... Double figure scoring in 14-of-22 gms w/ SDSU... 20 starts at SDSU are a career high... 18-6 record when he hits multiple 3-ptrs (8-2 at SDSU)...<u>2022-23 Pac-12</u> Sixth Player of the Year.

# Miles Byrd

Guard, 6-7, 185, So.-SQ Stockton, Calif. (Lincoln HS)

4.5 2.6 .279 17/20 7/17 9/10 MW 0.7 .441 5.1 2.6 Career Highs: Pts: 13, New Mexico (1-13-24) | Rebs: 6, Saint Katherine (12-19-23) | Asts: 6, Occidental (12-2-22)

0.7 389

> FG 3FG

> FG 3FG

PPG RPG APG

PPG RPG ΔPG

PPG RPG APG

2.0 2.4 0.1 .606

2023-24

2023-24

CHs 13 pts at NM (1/13), 6 assts vs. Occidental (12/2/22) equal 2nd most for Frosh in the Dutcher/Fisher era (Chase Tapley 9 assists on 12/31/09)... CH 6 boards vs. St. Katherine (12/19)... Played 4 games last season & 19 so far this year... 4-star prospect rated No. 89 nationally, No. 20 shooting guard & No. 10 overall in Calif.... 1st team All-NorCal, all-state CalHiSports, SacHiSports PoY & Tri-City AL MVP & PoY.

# Elijah Saunders

Forward, 6-8, 225, So.-SQ (ee-LIE-zha SAWN-ders) Phoenix, Ariz. (Sunnyslope HS)

2023-24 .303 17/18 6.1 4.1 1.1 .412 .300 4.8 3.3 1.0 .372 2/2 Career Highs: Pts: 16, Washington (11-19-23) | Rebs: 8, 2x, last: Washington (11-19-23) | Asts: 3, 3x, last: Saint Katherine (12-19-23)

CH 21 starts this year.... 4 blocks vs. SMC are a team-high & most since Nathan Mensah swatted five vs. Ala. in the Sweet 16... 1st 10+ scoring gms (3 in total) have come this season... SDSU is 10-0 when he grabs 5+ rebs... <u>4-star prospect, 1,000-pt scorer 8</u> <u>McDonald's All-American nominee</u>... As a HS Jr. & Sr., earned back-to-back Conference 6A Player of the Year, 6A Southwest Section Player of the Year.

# Miles Heide

Forward, 6-10, 224, Fr.-HS North Bend, Wash. (Mount Si HS) (HIGH-dee)

1.7 1.7 0.0 0/1 3/9 Career Highs: Pts: 5, 2x, last: Boise State (1-20-24) | Rebs: 9, St. Katherine (12-19-23) | Asts: 2, Long Beach State (11-14-23)

32 power forward in the nation by 247Sports.com... 2022-23 4A KingCo Player of the Year... As a sr. averaged 17.4 pts (.687 FG), 13.4 rebs, 2.0 blks... In 3 varsity seasons (not including 2020-21 due to COVID-19 pandemic) was 76-9, incl. 44-1 in league play & won 3 4A KingCo titles... State champs in 2020, runner up in 2022 & 4th in 2023.

1st career start vs. UCI (12/9)... No. 26 nationally in off reb/40 mins (5.9/g)... No.

7th year Head Coach / 168-52 • 25th season at SDSU / 35th seasons overall

The only first year coach in the country to guide his team to the NCAA tournament in 2017-18 season.

0/3 4/13

FT

FT

FT

- At least 21 victories in each of his first 6 seasons as HC. A member of all of SDSU's record 16 MW championships. Helped Michigan to 3 NCAA national championship game
- appearances, incl. the program's first national title in 1989 His teams are 137-11 when owning a higher FG. Pct.
- His teams are 106-11 when the opponent shoots 40 pct. or less from the floor.
- His teams are 94-10 at home & 67-5 in its last 72 hm gms.

| December   Color Sim Mark Colorates   W. 81-50   with A actes and Googen met for the first time despite being only 31 miles apart, and \$355U won its 30th consecutive exhibition game.  | SCHE           | DULE/RESULTS                  |                 |  |
|--|----------------|-------------------------------|-----------------|--|
| Nov. 10  |                |                               | m)              | Note   |
| Nov. 14   UNIO BEACH STATE Internet   W. 88-76   SDU Byes State is 4-31 in games at the Marriott Center; overall Coach Dutcher is 3-3 vs. the Cougars.   | Oct. 30        | CSU SAN MARCOS (exhibition)   | W, 81-50        | » The Aztecs and Cougars met for the first time despite being only 31 miles apart, and SDSU won its 30th consecutive exhibition game.                            |
| Nov. 14   UNIG BEACH STATE Truetment   W. 88.76   SDSU is 22-10 of home against the Beach, including wins in 10-of-the lost 11 of home since 1978 & are 8-0 in the Dutcher/Fisher Era vs. IBSU.   Nov. 12   vs. Nov. Miniprogram.   W. 79-54   SATES care one of these teams since the start of 2010-11 to home dained Marry's multiple 23 point or worse losses (lobs: Genomap)   | Nov. 6         | CAL STATE FULLERTON (FS1)     | W, 83-57        | » San Diego State is 24-10 all-time against CSF; on its home floor SDSU is 15-4 against the Titans, incl. an 80-57 victory last season.                          |
| Nov. 19  | Nov. 10        | at Brigham Young (ESPN+)      | L, 65-74        | » San Diego State is 4-31 in games at the Marriott Center; overall Coach Dutcher is 3-3 vs. the Cougars.   |
| Nov. 25   Nov. 16   Nov. 15   Nov. 16   Nov.   | Nov. 14        | LONG BEACH STATE (YurView)    | W, 88-76        | » SDSU is 22-10 at home against the Beach, including wins in 10-of-the last 11 at home since 1978 & are 8-0 in the Dutcher/Fisher Era vs. LBSU.                  |
| Nov. 22   Psc. California umm  | Nov. 17        | ^vs. Saint Mary's (ESPN+)     | W, 79-54        | » Aztecs are one of two teams since the start of 2010-11 to hand Saint Mary's multiple 23 point or worse losses (also: Gonzaga)                                  |
| Roy   Count    | Nov. 19        | ^vs. Washington (ESPN2)       | ot-W, 100-97    | » SDSU & Washington are tied 3-3 in the all-time series, and the Aztecs move to 2-0 in the program's last two meetings.  |
| Dec. 1   or UC Son Diego (1999-1)   W, 63-62   SDSU leads 14-0 in the all-time series and is 3-0 w/ UCSD os a Division Lopponents, including 1-0 at UC Son Diego.  Dec. 9   UC IRVINE 1931   W, 63-62   SSDSU is 13-7 vall-time 8-9 ain home games vs. the Anteelters, but have met only three since 1997, all Aztex victories.  Dec. 19   SANIT KATHERINE 1947   W, 91-57   SSDSU is 13-0 vs. the Firebirds and and has won those games by on everage of 53.0 points.  Dec. 21   STANIFORD 1959   W, 74-60   SSDSU is 2-0 vs. the Firebirds and and has won those games by on everage of 53.0 points.  Dec. 22   Altin KATHERINE 1947   W, 91-57   SSDSU leads the series 3-2 w/ the Aztess winning both matchups against Stanford in the two games played since 1997.  Dec. 29   at Gonzago 1959   W, 74-60   SSDSU leads the series 3-2 w/ the Aztess going 2-1 in games in Spokane. (SDSU is 2-10 in its last two meetings, both w/ Gonzago nationally ranked.  Jan. 3   "RESINO STATE 1931   W, 74-61   SANIT SATE 1931   W, 74-61    | Nov. 25        | #vs. California (MWN)         | ot-W, 76-67     | » The Aztecs are 8-6 vs. California all-time incl. three neutral site wins.  |
| Dec. 5   a Grand Conyon person   1,73.79   % Return game from 2019; Aztecs trail 1.4 in the series ind. losses of 7.4-79 (12-7-16) & 73.79 (12-5-23) in appearances at GCU.  Dec. 19   SAINT KATHERINE returning   W, 91-57   % SDSU is 3.7 of Inter & 9-3 in home games vs. the Anteeters, but hove met only three since 1997, all Aztec victories.  Dec. 20   SAINT KATHERINE returning   W, 91-57   % SDSU is 3.9 vs. the Firebirds and and has won those games by an average of 53.0 points.  Dec. 21   SAINT CARD Coassa   W, 74-60   % SDSU is 2.4 vs. the Cardinal with the Aztecs winning both marchbaye gains Stonford in the two games played since 1997.  Dec. 22   of Gorzago (1992)   W, 84-74   % SDSU leads the series 3.2 w/ the Aztecs gaing 2.1 in games in Spokene. SDSU is 2.0 in its last two meetings, both w/ Gorzago nationally ranked.  Dan. 3   FRESINO STATE [FS1)   W, 74-61   % SDSU leads the series 3.2 w/ the Aztecs gaing 2.1 in games in Spokene. SDSU is 2.0 in its last two meetings, both w/ Gorzago antionally ranked.  Dan. 30   Tolk Water (1992)   W, 74-61   % SDSU leads the series 3.2 w/ the Aztecs gaing 2.1 in games in Spokene. SDSU is 2.0 in its last two meetings, both w/ Gorzago antionally ranked.  Dan. 10   Tolk Water (1992)   W, 74-61   % SDSU leads the series 3.2 w/ the Aztecs gaing 2.1 in games in Spokene. SDSU is 2.0 in its last two meetings, both w/ Gorzago antionally ranked.  Dan. 20   Tolk Water (1992)   W, 74-61   % SDSU leads 71-5 in the altitime series. 27-5 you thin it has been for SDSU shick have won intensity supported by WIV IIV Vivigis (2-22-20).  Dan. 21   Tolk Water (1992)   W, 74-61   % SDSU leads 71-5 in the altitime series. 27-5 you thin it have the trent Center, but just 1.4-26 in Sponis or gains and the Spartners.  Dan. 21   Tolk Water (1992)   W, 71-59   % SDSU leads 71-5 in the altitime in Boiss w/ seven of the 12 meetings, have been decided by 6 points or less.  Dan. 22   Tolk Water (1992)   W, 71-59   % SDSU leads 71-5 in its lost 15 or 1.5 you w/   | Nov. 27        | POINT LOMA NAZARENE (YurView) | W, 71-51        | » San Diego State is 10-5 all-time vs. PNLU, but 9-1 at home against the Sea Lions. Since moving to DI, SDSU is 3-0 w/ a 19-pt win margin vs. PNLU.              |
| Dec. 19 SAINT KATHERINE Trovined W., 91-57   | <u>Dec. 1</u>  | at UC San Diego (ESPN+)       | W, 63-62        | » SDSU leads 14-0 in the all-time series and is 3-0 w/ UCSD as a Division I opponents, including 1-0 at UC San Diego.  |
| Dec. 19   SAINT KATHERINE   New Mexico   W. 91-57   SDSU is 3-0 vs. the Firebirds and and has won those games by an average of 53.0 points.    Dec. 29   at Gonzaga (1992)   W. 94-74   SDSU leads the series 3-2 w/ the Aztecs winning both matchups against Stanford in the two games played since 1997.   Dec. 29   at Gonzaga (1992)   W. 94-74   SDSU leads the series 3-2 w/ the Aztecs gaing 2-1 in games in Spooknee, SDSU is 2-0 in its last two meetings, both w/ Gonzaga nationlly ranked.   Dec. 20   at Gonzaga (1992)   W. 94-74   SDSU leads the series 3-2 w/ the Aztecs gaing 2-1 in games in Spooknee, SDSU is 2-0 in its last two meetings, both w/ Gonzaga nationlly ranked.   Dec. 20   at Gonzaga (1992)   W. 74-61   SDSU leads the series 3-2 w/ the Aztecs gaing 2-1 in games in Spooknee, SDSU is 2-0 in its last two meetings, both w/ Gonzaga nationlly ranked.   Dec. 20   at Gonzaga (1992)   W. 74-61   SDSU leads the series 3-2 w/ the Aztecs gaing 2-1 in games in Spooknee, SDSU is 2-0 ints last two meetings, both w/ Gonzaga nationlly ranked.   Dec. 21   Average (1992)   A   | <u>Dec. 5</u>  | at Grand Canyon (ESPNU)       | L, 73-79        | » Return game from 2019; Aztecs trail 1-4 in the series incl. losses of 74-79 (12-7-16) & 73-79 (12-5-23) in appearances at GCU.                                 |
| Dec. 21   STANFORD (1958)   W, 74-60   SDSU is 2-4 vs. the Cardinal with the Aztecs winning both marchups against Stanford in the two games played since 1997.   Dec. 22   al Gonzaga (1997)   W, 84-74   SDSU leads the series 3-2 w/ the Aztecs going 2-1 in games in Spokene. SDSU is 2-0 in its last two meetings, both w/ Gonzaga nationally ranked.   Jan. 3   FRSING STATE (1951)   W, 74-47   SDSU leads 71-56 in the all-lime series; 27-point win is the 2nd-highest in the series for SDSU which has won nine straight vs. FS   Jan. 6   VINIV (1951)   W, 72-61   SASU leads 71-56 in the all-lime series; 27-point win is the 2nd-highest in the series for SDSU which has won nine straight vs. FS   Jan. 6   VINIV (1951)   W, 72-61   SASU leads 71-56 in the all-lime series; 27-point win is the 2nd-highest in the series for SDSU which has won nine straight vs. FS   Jan. 8   VINIV in VIV (1951)   W, 72-61   SASU leads 71-56 in the all-lime series; 27-point win is the 2nd-highest in the series for SDSU which has won nine straight vs. FS   Jan. 9   Viv Sos   W, 72-61   SASU leads 11-56 in the all-lime series; 27-point win is the 2nd-highest in the series for SDSU which has won nine straight vs. FS   Jan. 9   Viv Sos   W, 72-61   SASU leads 11-56 in the leads 11-50 in Viv, 1940 gone 342 days w/a a loss & had a 26-game win stread sengaged by UNIV in Viejas (22-22-0).   Jan. 9   Viv Sos   W, 81-63   SASU leads 11-56 in the leads 11-50 in Viv, 1940 gone 342 days w/a a loss & had a 26-game win streads snapped by UNIV in Viejas (22-22-0).   Jan. 9   Viv Sos   W, 81-65   SASU leads 11-56 in Viv, 28-point win (85-57 on 1-29-20), SDSU's large in The Prit of 43 games & Buller's buzzer-beater lost year & this season.   Jan. 19   Viv Sos   W, 81-65   SASU la Sos   Viv   | <u>Dec. 9</u>  | UC IRVINE (FS1)               | W, 63-62        | » SDSU is 13-7 all-time & 9-3 in home games vs. the Anteaters, but have met only three since 1997, all Aztec victories.  |
| Dec. 29   1 Gonzaga resway   W, 84-74   SDSU leads the series 3-2 w/ the Aztecs going 2-1 in games in Spokane. SDSU is 2-0 in its lost two meetings, both w/ Gonzaga nationlly ranked.   Jan. 3   *FRESHO STATE (65)   W, 74-47   ** SDSU leads 71-56 in the all-time series; 27-point win is the 2nd-highest in the series for SDSU which has won nine straight vs. FS   Jan. 4   Jan. 5   W, 72-61   ** Aztecs are 9-1 in the lost 10 x. UNLY in VA; Hod gone 342 days w/o a loss. 8 had a 26-game win streak snapped by UNLY in Viejos (2-22-20).   Jan. 5   ** All Nos (305)   W, 71-68   ** Aztecs are 9-1 in the lost 10 x. UNLY in VA; Hod gone 342 days w/o a loss. 8 had a 26-game win streak snapped by UNLY in Viejos (2-22-20).   Jan. 5   ** All Nos (305)   W, 71-69   ** SDSU has won 11 2 straight (regardless of location), and is 6-4 or the Event Center, but just 14-26 in San Jose against the Spartans.   Jan. 10   ** All Nos (305)   W, 71-69   ** SDSU his 3 games at NM; a 28-point win (85-57 on 1-29-20), SDSU's largest in the Pit in 43 games & Butler's buzzer-beater lost year & this season.   Jan. 10   ** All Nos (305)   W, 71-69   ** SDSU is 12-0 vis. Nevado in Viejos Arena in the MW era on it is 14-1 all-time at home vs. the Wolf Pack.   Jan. 20   ** All Boise State (68)   W, 81-65   ** Aztecs are 32-11 vs. the Cowboys in San Diego ind. 19-5 in VA. SDSU has won 16 straight in VA and has not lost at home since 2007 vs. Wyoming.   Jan. 30   ** Cloorado State (68)   W, 81-65   ** Aztecs are 32-11 vs. the Cowboys in San Diego ind. 19-5 in VA. SDSU has won 16 straight in VA and has not lost at home since 2007 vs. Wyoming.   Jan. 30   ** Cloorado State (68)   W, 81-65   ** Aztecs are 32-11 vs. the Cowboys in San Diego ind. 19-5 in VA. SDSU has won 16 straight in VA and has not lost at home since 2007 vs. Wyoming.   Jan. 30   ** Cloorado State (68)   W, 81-65   ** Aztecs are 23-11 vs. the Cowboys in San Diego ind. 19-5 in VA. SDSU has won 16 straight in VA and has not lost at home since 2007 vs. Wyoming.   Jan. 30   ** Cloorado State (   | <u>Dec. 19</u> | SAINT KATHERINE (YurView)     | W, 91-57        | » SDSU is 3-0 vs. the Firebirds and and has won those games by an average of 53.0 points.  |
| Section   Sect   | <u>Dec. 21</u> | STANFORD (CBSSN)              | W, 74-60        | » SDSU is 2-4 vs. the Cardinal with the Aztecs winning both matchups against Stanford in the two games played since 1997.  |
| Jan. 6   **UNLY (ISS)   W, 72-61   **A zetos are 9-1 in the lost 10 vs. UNLY in VA; Had gone 342 days w/o a loss & had a 26-game win streak snapped by UNLY in Yiejas (2-22-20).   Jan. 9   **I San Jose State (ISS)   W, 81-78   **SDSU has won 12 straight (regardless of location), and is 6-4 at The Event Center, but just 14-26 in San Jose against the Spartans.   Jan. 10   **It New Mexico (ISS)   L, 70-88   **A zetos 'Installation (ISS)   Summer of MNK; a 28-point win (85-57 on 1-29-20), SDSU's largest in The Pit in 43 games & Butler's buzzer-beater last year & this season.   Jan. 10   **It New Mexico (ISS)   W, 71-59   **SDSU is 12-0 vs. Nevado in Visios Arena in the MW era and is 14-1 all-lime at home vs. the Wolf Pack.   Jan. 20   **VINH STATE (ISS)   W, 81-65   **SDSU is 4-8 all-lime in Boise w/ seven of the 12 meetings those been decided by 6 points or less.   Jan. 20   **VINH STATE (ISS)   W, 81-65   **SDSU is 4-8 all-lime in Boise w/ seven of the 12 meetings those been decided by 6 points or less.   Jan. 20   **VINH STATE (ISS)   W, 81-65   **SDSU is 12-0 vs. Utah State at 10 study in 19-5 in VA. SDSU has von 16 straight in VA and has not lost at home since 2007 vs. Wyoming.   Jan. 20   **VINH STATE (ISS)   W, 81-67   **SDSU is 10-0 vs. Utah State at home since the Aggies joined the MW in 13-14 & eight of those 10 wins are by double digits.   Jan. 20   **VINH STATE (ISS)   W, 81-67   **SDSU is 10-0 vs. Utah State at home since the Aggies joined the MW in 13-14 & eight of those 10 wins are by double digits.   Jan. 20   **VINH STATE (ISS)   W, 81-67   **SDSU is 10-0 vs. Utah State at home since the Aggies joined the MW in 13-14 & eight of those 10 wins are by double digits.   Jan. 20   **VINH STATE (ISS)   W, 81-67   **SDSU is 10-0 vs. Utah State (ISS) in Reno snapped a 9-game win streak, regardless of location, Overall SDSU is 7-6 in games in Reno & 6.5 in Lawlor.   Jan. 20   **VINH STATE (ISS)   W, 81-67   **SDSU is 10-0 vs. Utah State (ISS)   W, 91-67   **SDSU is 10-0 vs. Utah State (ISS)   W, 91-67   **S   | <u>Dec. 29</u> | at Gonzaga (ESPN2)            | W, 84-74        | » SDSU leads the series 3-2 w/ the Aztecs going 2-1 in games in Spokane. SDSU is 2-0 in its last two meetings, both w/ Gonzaga nationlly ranked.                 |
| Jan. 9   "at San Jose State (assan)   W, 81-78   SDSU has won 12 straight (regardless of location), and is 6-4 at The Event Center, but just 14-26 in San Jose against the Spartans.  Jan. 13   "at New Mexico (ass)   L, 70-88   Sates (last 3 games at NM; a 28-point win (85-57 on 1-29-20), SDSU's largest in The Pit in 43 games & Butler's buzzer-beater last year & this season.  Jan. 14   *NEVADA (assan)   W, 71-59   SDSU is 12-0 vs. Nevada in Viejas Arena in the MW era and is 14-1 all-time at home vs. the Wolf Pack.  Jan. 20   "at Boise State (ass)   L, 66-67   SDSU is 12-0 vs. Nevada in Viejas Arena in the MW era and is 14-1 all-time at home vs. the Wolf Pack.  Jan. 23   WYOMING (assan)   W, 81-65   SAztecs are 32-11 vs. the Cowboys in San Diego ind. 19-5 in VA. SDSU has won 16 straight in VA and has not lost at home since 2007 vs. Wyoming.  Jan. 30   "at Colorado State (assan)   W, 81-65   SAZTECS are 32-11 vs. the Cowboys in San Diego ind. 19-5 in VA. SDSU has won 16 straight in VA and has not lost at home since 2007 vs. Wyoming.  Jan. 30   "at Colorado State (assan)   W, 81-67   SDSU is 12-6 in its last 18 at CSU ind. a -42 record in Moby Arena in the last six & 3 of those 4 Aztec wins have been by double digits.  Feb. 3   "at New da (assan)   Sp.m. PT   SDSU is 10-0 vs. Utah State at home since the Aggies joined the MW in '13-14 & eight of those 10 wins are by double digits.  Feb. 4   "at Force (assan)   Sp.m. PT   SDSU is 10-0 vs. Utah State at home since the Aggies joined the MW in '13-14 & eight of those 10 wins are by double digits.  Feb. 20   "at Nevada (assan)   Sp.m. PT   SDSU is 10-4 in sear a special parameter of location, overall SDSU is 7-6 in games in Reno & 6-5 in Lawlor.  Feb. 21   "at New MEXICO (65)   7 p.m. PT   SDSU is swent 11 of the last 13 regardless of location & swept (3-0) lost season's meetings; 20-4 vs. Colorado State all-time in Viejas Arena .  Feb. 20   "at Utah State (assan)   7 p.m. PT   SDSU is 1-4 at USU in the MW era & snapped the Aggies 3-game win streak in Logan, its longes   | <u>Jan. 3</u>  | *FRESNO STATE (FS1)           | W, 74-47        | » SDSU leads 71-56 in the all-time series; 27-point win is the 2nd-highest in the series for SDSU which has won nine straight vs. FS                             |
| Jan. 13   **I New Mexico (GSS)   J., 70-88   **Aztecs' lost 3 games at NM; a 28-point win (85-57 on 1-29-20), SDSU's largest in The Pit in 43 games & Butler's buzzer-beater lost year & this season.  Jan. 17   *NEVADA (GSSSI)   W, 71-59   **SDSU is 12-0 vs. Nevada in Viejas Arena in the MW era and is 14-1 all-time at home vs. the Wolf Pack.  Jan. 20   **d Boise State (GSS)   J., 66-67   **SDSU is 4-8 all-time in Boise w/ seven of the 12 meetings have been decided by 6 points or less.  Jan. 23   *WYOMING (GSSSI)   W, 81-65   **Aztecs are 32-11 vs. the Cowboys in San Diego ind. 19-5 in VA. SDSU has won 16 straight in VA and has not lost at home since 2007 vs. Wyoming.  Jan. 30   **d Colorado State (GSSSI)   J., 71-79   **SDSU is 12-6 in its lost 18 at CSU ind. a 4-2 record in Moby Arena in the lost six & 3 of those 4 Aztec wins have been by double digits.  Feb. 3   *UTAH STATE (GSSSI)   W, 81-67   **SDSU is 10-0 vs. Utah State at home since the Aggies joined the MW in '13-14 & eight of those 10 wins are by double digits.  Feb. 4   *At Forder (GSSSI)   S., pm. PT   **SDSU has won 11 of the last 13 regardless of location; Overall SDSU is 7-6 in games in Reno & 6-5 in Lawlor.  Feb. 13   **COLORADO STATE (GSSSI)   S., pm. PT   **SDSU has won 11 of the last 13 regardless of location; Overall SDSU is 7-6 in games in Reno & 6-5 in Lawlor.  Feb. 20   **At Utah State (GSSSI)   7. pm. PT   **SDSU has von 11 of the last 13 regardless of location; Overall SDSU is 7-6 in games in Reno & 6-5 in Lawlor.  Feb. 20   **At Utah State (GSSSI)   7. pm. PT   **SDSU is 5-4 at USU in the MW era & snapped the Aggies 3-game win streak in Logan, its longest losing steak on the USU home floor.  Feb. 27   **SAN JOSE STATE (GSSSI)   7. pm. PT   **Aztecs or 23-8 all-time vs. SUSU of home incl. 12-0 at VA and are 18-1 in their last 19 regardless of location, including 11 in a row.  March 8   **BOISE STATE (GSSSI)   7. pm. PT   **Aztecs vs. 23-8 all-time vs. SUSU of home incl. 12-0 at VA and are 18-1 in their last 19 regardless of location, inc   | <u>Jan. 6</u>  | *UNLV (CBS)                   | W, 72-61        | » Aztecs are 9-1 in the last 10 vs. UNLV in VA; Had gone 342 days w/o a loss & had a 26-game win streak snapped by UNLV in Viejas (2-22-20).                     |
| Jan. 17 **NEVADA (1858) W, 71-59 **SDSU is 12-0 vs. Nevada in Viejas Arena in the MW era and is 14-1 all-time at home vs. the Wolf Pack.  Jan. 20 **at Boise State (1858) L, 66-67 **SDSU is 4-8 all-time in Boise w/ seven of the 12 meetings have been decided by 6 points or less.  Jan. 23 **WYOMING (1858) W, 81-65 **Aztecs are 32-11 vs. the Cowboys in San Diego incl. 19-5 in VA. SDSU has won 16 straight in VA and has not lost at home since 2007 vs. Wyoming.  Jan. 30 **at Colorado State (1858) L, 71-79 **SDSU is 12-6 in its lost 18 at CSU incl. a 4-2 record in Moby Arena in the lost six & 3 of those 4 Aztec wins have been by double digits.  Feb. 3 **UTAH STATE (1860) W, 81-67 **SDSU is 10-0 vs. Utah State at home since the Aggies joined the MW in '13-14 & eight of those 10 wins are by double digits.  Feb. 4 **TAH Force 193) 8.30 p.m. MTI **The Aztecs are 24-17 all-time at USAFA, Aztecs are 7-2 in the lost nine visits to Qune Arena, including wins in 18 lost four in a row, all by double digits.  Feb. 9 **At Nevada (1858) 5.p.m. PT **SDSU has won 11 of the last 13 regardless of location & swept (3-0) last season's meetings; 20-4 vs. Colorado State all-time in Viejas Arena .  Feb. 10 **The Aztecs (19-4) all-time at USAFA, Aztecs are 2-19 in the lost nine visits to Qune Arena, including wins in 18 lost four in a row, all by double digits.  Feb. 10 **The Aztecs (19-4) all-time at USAFA, Aztecs are 7-2 in the lost nine visits to Qune Arena, including wins in 18 lost four in a row, all by double digits.  Feb. 10 **The Aztecs (19-4) all-time at USAFA, Aztecs are 7-2 in the lost nine visits to Qune Arena, including wins in 18 lost four in a row, all by double digits.  Feb. 18 **The Aztecs (19-4) all-time at USAFA, Aztecs are 7-2 in the lost nine visits to Qune Arena, including wins in 18 lost four in a row, all by double digits.  Feb. 10 **The Aztecs (19-4) all-time at USAFA, Aztecs are 19-2 in the lost nine visits to Qune Arena, including wins in 18 lost four in a row, all by double digits.  Feb. 20 **The Aztec (19-4) all- | <u>Jan. 9</u>  | *at San Jose State (CBSSM)    | W, 81-78        | » SDSU has won 12 straight (regardless of location), and is 6-4 at The Event Center, but just 14-26 in San Jose against the Spartans.                            |
| Jan. 20    "at Boise State (rass)  | <u>Jan. 13</u> | *at New Mexico (CBS)          | L, 70-88        | » Aztecs' last 3 games at NM; a 28-point win (85-57 on 1-29-20), SDSU's largest in The Pit in 43 games & Butler's buzzer-beater last year & this season.         |
| Jan. 23 *WYOMING (GSSSS)   | <u>Jan. 17</u> | *NEVADA (CBSSN)               | W, 71-59        | » SDSU is 12-0 vs. Nevada in Viejas Arena in the MW era and is 14-1 all-time at home vs. the Wolf Pack.  |
| Jan. 30 *at Colorado State (asssiv) L, 71-79 * SDSU is 12-6 in its last 18 at CSU incl. a 4-2 record in Moby Arena in the last six & 3 of those 4 Aztec wins have been by double digits.  Feb. 3 *UTAH STATE (fex) W, 81-67 * SDSU is 10-0 vs. Utah State at home since the Aggies joined the MW in '13-14 & eight of those 10 wins are by double digits.  Feb. 6 *at Air Force (fS1) 8:30 p.m. MT * The Aztecs are 24-17 all-time at USAFA; Aztecs are 7-2 in the last nine visits to Clune Arena, including wins in its last four in a row, all by double digits.  Feb. 9 *at Nevada (asssiv) 5 p.m. PT * Last year's loss in Reno snapped a 9-game win streak, regardless of location; Overall SDSU is 7-6 in games in Reno & 6-5 in Lawlor.  Feb. 13 *COLORADO STATE (asssiv) 6 p.m. PT * SDSU has won 11 of the last 13 regardless of location & swept (3-0) last season's meetings; 20-4 vs. Colorado State all-time in Viejas Arena .  Feb. 16 *NEW MEXICO (651) 7 p.m. PT * The Aztecs 19.4 average margin of victory since 2019-20 is largest by any opponent in at least 25 years; 7-2 in last nine vs. UNM at home.  Feb. 20 *at Utah State (asssiv) 7 p.m. PT * SDSU is 5-4 at USU in the MW era & snapped the Aggies 3-game win streak in Logan, its longest losing streak on the USU home floor.  Feb. 24 *at Fresno State (asssiv) 7 p.m. PT * SDSU is 10-4 in Save Mart Center and has won the last five including a 45-43 rock fight-win last year in Fresno.  Feb. 27 *SAN JOSE STATE (asssiv) 8 p.m. PT * The Aztecs are 32-8 all-time vs. SJSU at home incl. 12-0 at VA and are 18-1 in their last 19 regardless of location, including 11 in a row.  March 8 *BOISE STATE (asssiv) 7 p.m. PT * San Diego State is 8-3 all-time at home against the Broncos & its 20-pt loss at VA last year, is its second worst MW road loss since 2013-14.  Mountain West Championship (Thomas & Mack Center; Las Vegas, Nev.)  March 13 First Round (MWII) TBA * The Aztecs will be in search of their eighth Mountain West tournament championship.  **National Coloration in the last in the last six & 3 of those 4 | <u>Jan. 20</u> | *at Boise State (CBS)         | L, 66-67        | » SDSU is 4-8 all-time in Boise w/ seven of the 12 meetings have been decided by 6 points or less.   |
| Feb. 3 *UTAH STATE (fex) 8:30 p.m. MT State (at Sash) State (assin) 5 p.m. PT Last year's loss in Reno snapped a 9-game win streak, regardless of location; Overall SDSU is 7-6 in games in Reno & 6-5 in Lawlor.  Feb. 13 *COLORADO STATE (assin) 5 p.m. PT Last year's loss in Reno snapped a 9-game win streak, regardless of location; Overall SDSU is 7-6 in games in Reno & 6-5 in Lawlor.  Feb. 16 *NEW MEXICO (751) 7 p.m. PT SDSU has won 11 of the last 13 regardless of location & swept (3-0) last season's meetings; 20-4 vs. Colorado State all-time in Vieips Arena .  Feb. 20 *at Utah State (assin) 7 p.m. MT SDSU is 5-4 at USU in the MW era & snapped the Aggies 3-game win streak in Logan, its longest losing streak on the USU home floor.  Feb. 27 *SAN JOSE STATE (assin) 7 p.m. PT SDSU is 10-4 in Save Mart Center and has won the last five including a 45-43 rock fight-win last year in Fresno.  Feb. 27 *SAN JOSE STATE (assin) 8 p.m. PT *Aztecs are 32-8 all-time vs. SJSU at home incl. 12-0 at VA and are 18-1 in their last 19 regardless of location, including 11 in a row.  March 13 *First Round (MWN) 18A **Naccestrial Round (MWN) 18A **Naccest | <u>Jan. 23</u> | *WYOMING (CBSSN)              | W, 81-65        | » Aztecs are 32-11 vs. the Cowboys in San Diego incl. 19-5 in VA. SDSU has won 16 straight in VA and has not lost at home since 2007 vs. Wyoming.                |
| Feb. 6 *at Air Force (FS1) 8:30 p.m. MT  | <u>Jan. 30</u> | *at Colorado State (CBSSN)    | L, 71-79        | » SDSU is 12-6 in its last 18 at CSU incl. a 4-2 record in Moby Arena in the last six & 3 of those 4 Aztec wins have been by double digits.                      |
| Feb. 9 *at Nevada (cassin) 5 p.m. PT   | <u>Feb. 3</u>  | *UTAH STATE (Fox)             | W, 81-67        | » SDSU is 10-0 vs. Utah State at home since the Aggies joined the MW in '13-14 & eight of those 10 wins are by double digits.                                    |
| Feb. 13 *COLORADO STATE (CBSSNI) 6 p.m. PT   | Feb. 6         | *at Air Force (FS1)           | 8:30 p.m. MT    | » The Aztecs are 24-17 all-time at USAFA; Aztecs are 7-2 in the last nine visits to Clune Arena, including wins in its last four in a row, all by double digits. |
| Feb. 16 *NEW MEXICO (FS1) 7 p.m. PT *The Aztecs 19.4 average margin of victory since 2019-20 is largest by any opponent in at least 25 years; 7-2 in last nine vs. UNM at home.  Feb. 20 *at Utah State (GSSNI) 7 p.m. MT *SDSU is 5-4 at USU in the MW era & snapped the Aggies 3-game win streak in Logan, its longest losing streak on the USU home floor.  Feb. 24 *at Fresno State (GSSNI) 7 p.m. PT *SDSU is 10-4 in Save Mart Center and has won the last five including a 45-43 rock fight-win last year in Fresno.  Feb. 27 *SAN JOSE STATE (GSSNI) 8 p.m. PT *The Aztecs are 32-8 all-time vs. SJSU at home incl. 12-0 at VA and are 18-1 in their last 19 regardless of location, including 11 in a row.  March 5 *at UNLV (GSSNI) 8 p.m. PT *Aztecs 21-2 in last 23 vs. UNLV (any location); SDSU 13-1 in its last 14 games vs. UNLV at Thomas & Mack Center  March 8 *BOISE STATE (FS1) 7 p.m. PT *San Diego State is 8-3 all-time at home against the Broncos & its 20-pt loss at VA last year, is its second worst MW road loss since 2013-14.  Mountain West Championship (Thomas & Mack Center; Las Vegas, Nev.)  March 13 First Round (MWNI) TBA *The Aztecs will be in search of their eighth Mountain West tournament championship.  March 14 Quarterfinal (GSSNI) TBA *San Diego State has won tourney titles in 2002, 2006, 2010, 2011, 2018, 2021 & 2023.   | <u>Feb. 9</u>  | *at Nevada (CBSSN)            | 5 p.m. PT       | » Last year's loss in Reno snapped a 9-game win streak, regardless of location; Overall SDSU is 7-6 in games in Reno & 6-5 in Lawlor.                            |
| Feb. 20 *at Utah State (GSSN) 7 p.m. MT SDSU is 5-4 at USU in the MW era & snapped the Aggies 3-game win streak in Logan, its longest losing streak on the USU home floor.  Feb. 24 *at Fresno State (GSSN) 7 p.m. PT SDSU is 10-4 in Save Mart Center and has won the last five including a 45-43 rock fight-win last year in Fresno.  Feb. 27 *SAN JOSE STATE (GSSN) 8 p.m. PT TALECT STATE (GSSN) 8 p.m. PT TALECT STATE (GSSN) 8 p.m. PT TALECT STATE (GSSN) 8 p.m. PT STATE (GSSN) 8 p.m. PT TALECT STATE (GSSN) 8 p.m. PT STATE (GSSN) 8 p.m. PT TALECT STATE (GSSN) 8 p.m. PT STATE (GSSN) 8 p.m. PT TALECT STATE (GSSN) 8 p.m. PT TALECT STATE (GSSN) 8 p.m. PT TALECT STATE (GSSN) 8 p.m. PT STATE (GSSN) 9 p.m. PT STATE (GSSN | <u>Feb. 13</u> | *COLORADO STATE (CBSSN)       | 6 p.m. PT       | » SDSU has won 11 of the last 13 regardless of location & swept (3-0) last season's meetings; 20-4 vs. Colorado State all-time in Viejas Arena .                 |
| Feb. 24 *at Fresno State (18581) 7 p.m. PT SDSU is 10-4 in Save Mart Center and has won the last five including a 45-43 rock fight-win last year in Fresno.  Feb. 27 *SAN JOSE STATE (18581) 8 p.m. PT * The Aztecs are 32-8 all-time vs. SJSU at home incl. 12-0 at VA and are 18-1 in their last 19 regardless of location, including 11 in a row.  March 5 *at UNLV (18581) 8 p.m. PT * Aztecs 21-2 in last 23 vs. UNLV (1918 (19 |                | *NEW MEXICO (FS1)             | 7 p.m. PT       | » The Aztecs 19.4 average margin of victory since 2019-20 is largest by any opponent in at least 25 years; 7-2 in last nine vs. UNM at home.                     |
| Feb. 27 *SAN JOSE STATE (GSSN) 8 p.m. PT * The Aztecs are 32-8 all-time vs. SJSU at home incl. 12-0 at VA and are 18-1 in their last 19 regardless of location, including 11 in a row.  March 5 *at UNLV (GSSN) 8 p.m. PT * Aztecs 21-2 in last 23 vs. UNLV (any location); SDSU 13-1 in its last 14 games vs. UNLV at Thomas & Mack Center  March 8 *BOISE STATE (FS1) 7 p.m. PT * San Diego State is 8-3 all-time at home against the Broncos & its 20-pt loss at VA last year, is its second worst MW road loss since 2013-14.  March 13 First Round (MMM) TBA * The Aztecs will be in search of their eighth Mountain West tournament championship.  March 14 Quarterfinal (GSSN) TBA * San Diego State has won tourney titles in 2002, 2006, 2010, 2011, 2018, 2021 & 2023.   |                | *at Utah State (CBSSN)        | 7 p.m. MT       | » SDSU is 5-4 at USU in the MW era & snapped the Aggies 3-game win streak in Logan, its longest losing streak on the USU home floor.                             |
| March 5 *at UNLV (BSSM) 8 p.m. PT » Aztecs 21-2 in last 23 vs. UNLV (any location); SDSU 13-1 in its last 14 games vs. UNLV at Thomas & Mack Center  March 8 *BOISE STATE (FS1) 7 p.m. PT » San Diego State is 8-3 all-time at home against the Broncos & its 20-pt loss at VA last year, is its second worst MW road loss since 2013-14.  Mountain West Championship (Thomas & Mack Center; Las Vegas, Nev.)  March 13 First Round (MWN) TBA » The Aztecs will be in search of their eighth Mountain West tournament championship.  March 14 Quarterfinal (BSSM) TBA » San Diego State has won tourney titles in 2002, 2006, 2010, 2011, 2018, 2021 & 2023.   | Feb. 24        | *at Fresno State (CBSSN)      | 7 p.m. PT       | » SDSU is 10-4 in Save Mart Center and has won the last five including a 45-43 rock fight-win last year in Fresno.   |
| March 8 *BOISE STATE (FS) 7 p.m. PT » San Diego State is 8-3 all-time at home against the Broncos & its 20-pt loss at VA last year, is its second worst MW road loss since 2013-14.  Mountain West Championship (Thomas & Mack Center; Las Vegas, Nev.)  March 13 First Round (MANN) TBA » The Aztecs will be in search of their eighth Mountain West tournament championship.  March 14 Quarterfinal (CBSSN) TBA » San Diego State has won tourney titles in 2002, 2006, 2010, 2011, 2018, 2021 & 2023.   | <u>Feb. 27</u> | *SAN JOSE STATE (CBSSN)       | 8 p.m. PT       | » The Aztecs are 32-8 all-time vs. SJSU at home incl. 12-0 at VA and are 18-1 in their last 19 regardless of location, including 11 in a row.                    |
| Mountain West Championship (Thomas & Mack Center; Las Vegas, Nev.)  March 13 First Round (MWN) TBA » The Aztecs will be in search of their eighth Mountain West tournament championship.  March 14 Quarterfinal ((855N) TBA » San Diego State has won tourney titles in 2002, 2006, 2010, 2011, 2018, 2021 & 2023.   | March 5        | *at UNLV (CBSSN)              | 8 p.m. PT       | » Aztecs 21-2 in last 23 vs. UNLV (any location); SDSU 13-1 in its last 14 games vs. UNLV at Thomas & Mack Center  |
| March 13 First Round (MMM) TBA » The Aztecs will be in search of their eighth Mountain West tournament championship.  March 14 Quarterfinal (CBSSN) TBA » San Diego State has won tourney titles in 2002, 2006, 2010, 2011, 2018, 2021 & 2023.   | March 8        | *BOISE STATE (FS1)            | 7 p.m. PT       | » San Diego State is 8-3 all-time at home against the Broncos & its 20-pt loss at VA last year, is its second worst MW road loss since 2013-14.                  |
| March 14 Quarterfinal (CRSSN) TBA » San Diego State has won tourney titles in 2002, 2006, 2010, 2011, 2018, 2021 & 2023.   | Mountai        | n West Championship (Thoma    | s & Mack Center | ; Las Vegas, Nev.)   |
|  |                |                               |                 | · · ·  |
| March 15 Semifinal (CBSSN) TBA » SDSU is 40-16 (.714) all-time at the MW Championship, representing the best overall record in league history.   |                |                               |                 |  |
|  |                |                               |                 |  |
| March 16 Championship (cas)  TBA » San Diego State has won a Mountain West-high 16 conference crowns (regular season, tournament).   |                |                               |                 |  |

^ - Continental Tires Main Event (Las Vegas, Nev.). # - SoCal Showdown (San Juan Capistrano, Calif.). \* - Mountain West game. MW bye dates are Saturday, January 27 and March 2. SDSU will play single MW games vs. Wyoming and at Air Force. All times local to the site. Games and times are subject to change.

and at Colorado State (71-79) in front of its largest home crowd of the year.

- San Diego State, which won both the 2022-23 Mountain West regular season and tournament titles and reached the league tournament championship game for the sixth time in head coach Brian Dutcher's six seasons, looks for its unprecedented 17th Mountain West men's basketball title. Entering the 2023-24 season, San Diego State has won nine regular season and seven Mountain West tournament titles.
- San Diego State owns a 125-28 record (81.7 percent) since the start of the 2019-20 campaign. That is the third best record in the nation trailing only Gonzaga (137-19, 87.8 percent) and Houston (135-25, 84.4 percent).
- Against Utah State, senior forward Jay Pal became the fifth Aztec since at least the 1996-97 season to shoot perfect from the field (min. 5
  FGM) with at least 15 points and two 3-pointers. Four of the five occasions have happened with Brian Dutcher as the head coach, including
  three current Aztecs (Lamont Butler vs. Georgetown on Nov. 25, 2021, Micah Parrish at Colorado State on Jan. 18, 2023 and Pal).
- Senior forward Jaedon LeDee, against Utah State, led San Diego State in scoring (16 points) for the 15th time this season and in boards (9 rebounds) for the 17th time. He passed the 600-career rebound plateau with his second in the game.
- Senior guard Lamont Butler became the ninth Aztec to reach 300 career assists in the Dutcher/Fisher era with four against Utah State.
- Brian Dutcher is in his seventh season as San Diego State's head coach and his 25th season on the Aztec sidelines. In his six-plus seasons
  as head coach, he has led the Aztecs to five conference titles, six Mountain West championship game appearances, a 168-52 (.764) overall
  record, the 2023 NCAA national championship game, has been named the national coach of the year, and twice the Mountain West Conference
  Coach of the Year.

#### **BIG NOTES**

- San Diego State stands at 147-142 in Mountain West road games since the start of the conference and remains the only program in league
  history with a winning road record in conference play.
- With its win against Wyoming, San Diego State improved to 25-3 in its last 28 games immediately following a loss and wins its 32nd consecutive game when a loss is immediately followed by a home game.

## **MEDIA RELATIONS**

#### **MEDIA RELATIONS OFFICE**

Fowler Athletics Center 5302 55th Street, Suite 3014 San Diego, CA 92182 Office: 619.594.5547 Fax: 619.582.6541

#### RICHARD STERN

**Assistant Athletic Director - Media Relations** 

Coaching Staff & Player Interviews E-Mail: rstern@sdsu.edu Office: 619.594.4348

### STAY CONNECTED

- Athletics Website: goaztecs.com
- Twitter:@GoAztecs / @Aztec\_MBB
- Facebook: facebook.com/goaztecs / AztecMBB
- Instagram: @goaztecs / aztec\_mbb
- YouTube: youtube.com/goaztecscom

### SERIES VS. AIR FORCE

Series: San Diego State leads, 64-24/8 gm. win streak Neutral (Thomas & Mack) ......5-1 (2-0) **SDSU as Top 25 Team.....** 7-2 (H: 3-0, A: 3-2, N: 1-0) vs. Top 25 AFA Team ......1-1 (H: 1-0, A: 0-1) MWC Era ......San Diego State leads, 34-14 Location Date SD AF Score D.8.73 N-Omaha, Neb. (CI) 87-68 J.15.81 \*San Diego (SA) W 58-43 F.21.81 \*USAFA 2ot-W 63-61 J.25.82 \*USAFA W 58-57 \*San Diego (SA) W 67-55 F.4.82 J.31.83 \*San Diego (SA) W 71-47 \*USAFA W F.26.83 64-58 \*USAFA 43-55 F.2.84 L M.3.84\*San Diego (SA) W 74-58 W J.5.85 \*USAFA 88-73 J.28.85 \*San Diego (SA) W 74-64 J.2.86 \*San Diego (SA) W 69-50 J.31.86 \*USAFA W 69-63 J.8.87 \*USAFA 75-86 L F.7.87 \*San Diego (SA) 77-81 J.21.88 57-60 \*IJSAFA L M.5.88\*San Diego (SA) W 79-67 J.7.89 \*San Diego (SA) W 64-61 \*USAFA (d) 69-87 F.4.89 J.13.90 \*USAFA W 72-68 \*San Diego (SA) F.15.90 1 59-65 M.7.90 ^N-El Paso (1R) 64-70 ot-L J.10.91 \*USAFA 52-48 W \*San Diego (SA) W 76-59 F.16.91 M.6.91 ^N-Laramie (1R) W 58-51 F.1.92 \*USAFA 47-65 L F.20.92 \*San Diego (SA) 58-60 W J.28.93 \*San Diego (PG) 59-51 F.4.93 \*USAFA W 72-62 J.29.94 \*USAFA W 68-60 \*San Diego (PG) W F.5.94 82-69 J.19.95 W \*San Diego (PG) 69-49 F.9.95 \*USAFA 53-81 J.20.96 \*USAFA W 77-69 W \*San Diego (SA) F.10.96 81-72 M.6.96 ^N-Albuquerque (1R) W 80-69 J.11.97 \*USAFA ot-W 77-69 \*San Diego (SA) W 83-67 F.6.97 J.5.98 USAFA W 84-81 F.7.98 San Diego (CA) W 66-55 3ot-L 77-81 J.20.00 \*San Diego (CA) \*USAFA F.24.00 55-63 \*San Diego (CA) W J.20.01 67-43 F.19.01 \*USAFA W 62-48 F.4.02 \*USAFA 54-67 1 \*San Diego (CA) (:02.6) 49-47 M.2.02W J.11.03 \*USAFA (d) 63-48 W F.22.03 \*San Diego (CA) 67-53 43-57 J.31.04 \*San Diego (CA) M.1.04\*USAFA 49-61 \*USAFA (d) J.29.05 L 50-62 F.28.05 \*San Diego (CA) ı 57-77 M.10.05^N-Denver (QF) W 73-68 \*USAFA J.7.06 L 62-65 F.8.06 \*San Diego (CA) W 61-51 J.20.07 \*USAFA (d) 51-56 ı \*San Diego (CA) W F.6.07 62-41 \*San Diego (CA) F.6.08 W 49-38 M.8.08\*USAFA (d) 43-46 ^N-Las Vegas (d) (QF) W 53-49 M.13.08J.3.09 \*USAFA W 61-44 W F.7.09 \*San Diego (CA) 65-34

- San Diego State committed just two turnovers against Wyoming. The two turnovers are the fewest in program history, the fewest in Viejas Arena history, equaled the second fewest in Mountain West history (all games including league games) and is tied for the second fewest in a Division I game this season.
- Jaedon LeDee now has three career games with at least 20 points, 10 rebounds and 3 steals, which is tied with Jamaal Franklin for the
  most by an Aztec since the 2005-06 season. The complete list of Aztecs with at least 20 points, 10 rebounds and 3 steals in a game since
  2005-06: Jaedon LeDee 3, Jamaal Franklin 3, Kawhi Leonard 1, Jalen McDaniels 1, Chase Tapley 1, Billy White 1.
- Jaedon LeDee is the fifth player in the country this year with at least 20 points, 10 rebounds and 3 steals, while attempting nine or less
  field goals (vs. Nevada).
- Senior guard Darrion Trammell passed 1,500-career points at New Mexico and is one of two active players who stand 5-11 or less to have reached the milestone (also: California's Jalen Cone).
- Forward Jacdon LeDee recorded his second game of at least 30 points and at least 10 rebounds of the season (also: vs. Washington —
  11/19/23) at San Jose State and is one of two players in the country who have accomplished the feat twice this season (also: Kansas'
  Hunter Dickinson).
- At San Jose State, Jaedon LeDee had San Diego State's eighth game of at least 30 points and at least 10 rebounds since the start of
  the 1996-97 campaign. LeDee and Jamaal Franklin have done it twice (Franklin did it on 2/25/12 vs. Colorado State and on 3/3/12
  vs. TCU).
- San Diego State's 27-point win against Fresno State was its largest margin of victory of the season against a Division I opponent and largest since a 34-point triumph over Kennesaw State on Dec. 12, 2022 (W, 88-54).
- The Aztecs are 50-5 (.909) in their last 55 Mountain West home games and 28-2 (.933) in their last 30 MW home contests.
- The Aztecs snapped Gonzaga's 59-game home winning streak against non-conference opponents (last loss was a 71-66 setback against UCLA on Dec. 12, 2015). SDSU handed Gonzaga its second home loss in its last 92 games (90-2) (since Jan. 27, 2018).
- The Aztecs handed Gonzaga their largest home loss since an 11-point setback on Dec. 8, 2012 vs. No. 13 Illinois.
- Gonzaga had gone 173 straight home games without losing by 10 or more points prior to the Aztecs 84-74 win, which was the second-longest active streak in the country since at least the 1996-97 season.
- San Diego State is 12-9 (.571) under Brian Dutcher against AP Top-25 teams. The Aztecs were 29-98 (.228) against AP Top-25 teams prior
  to Dutcher taking over as head coach in 2017-18.
- San Diego State has won 65 of its 70 home games (65-5) since the start of the 2019-20 season, and its five home losses are tied for the
  third fewest in the nation in that time frame.
- The 14-point victory over Stanford is the Aztecs largest over a Pac-12 opponent since beating No. 20 UCLA by 15 points (73-58) on Nov. 5, 2020.
- San Diego State committed just seven turnovers in the game against Stanford. In its three games against Pac-12 opponents this season, SDSU had only 20 turnovers (6.7 per game) while its three Pac-12 opponents had 43 (14.3 per game).
- Micah Parrish (15 points, 10 rebounds) and Jaedon LeDee (13 points, 10 rebounds) finished the UC San Diego game with double doubles. It marked the 54 time since 1979 that two Aztecs had a double double in the same game and first since Winston Shepard (20 points, 10 rebounds) and Malik Pope (10 points, 12 rebounds) did it against Washington on March 21, 2016, in the second round of the 2016 NIT.
- Reese Waters was named the SoCal Showcase MVP; scored a career-high 24 points and grabbed a career-best seven rebounds while also
  going 10-of-10 from the charity stripe vs. California.
- Against Washington, Jaedon LeDee became the first Aztec since at least 1996-97 to have at least 34 points and 17 rebounds in a game
  and is the only player in Mountain West history to do it and shoot at least 50.0 percent.
- Following the Washington game, Jaedon LeDee was the second Division I player over the last 10 seasons to score 20+ points on at least 55.0 percent shooting in the first five games of a season, joining Obi Toppin in 2019-20 enroute to the Wooden Award.
- Jaedon LeDee was named the Tournament MVP and along with Micah Parrish were selected for the all-tournament team at the
  Continental Tire Main Event.

#### **ROAD (AND NEUTRAL) WARRIORS**

San Diego State will play three neutral site and 13 true road games during the 2023-24 regular season and here are some road and neutral site facts about SDSU:

- Since the start of the 2009-10 season, San Diego State's 104-64 (.619) record in road games is the seventh best in the nation.
- Since the start of the 2009-10 season, San Diego State's 67-32 (.677) record in neutral site games (min. 95 games) is the sixth best in
- Since the start of the 2009-10 season, in a minimum of 250 games, San Diego State's 171-96 (.640) record in road/neutral games is
  the sixth best in the nation.
- Since the start of the 2009-10 season, San Diego State's 74-48 (.607) record in road games against the Mountain West, leads the
  conference.

#### **HOW WE WIN**

For San Diego State, defense is the calling card. Following the games of Feb. 4, SDSU is rated No. 17 in KenPom's Adjusted Defensive Efficiency.

- San Diego State has won 109 of its last 118 games (108-9; 92.4 percent) when holding its opponent to less than 60 points.
- San Diego State is 91-6 (93.8 percent) the last 97 times it has outrebounded its opponent.
- San Diego State has won 201 of its last 230 games (201-29; 87.4 percent) when it limits its opponent to 30.0 percent or less from 3-point
  range.
- In its last 422 games in which it has forced at least 10 turnovers, San Diego State has won 336 times (336-86; 79.6 percent).
- San Diego State is 69-11 (86.3 percent) in its last 80 games in which it had blocked at least three shots.
- San Diego State has won 32 of its last 36 games (32-4; 88.9 percent) when it limits its opponent to five or fewer offensive rebounds.
- San Diego State is 70-18 (79.5 percent) in its last 88 games in which it has at least five steals.
- San Diego State is 36-5 (87.8 percent) when Lamont Butler has multiple steals in a game.
- San Diego State is 20-4 (83.3 percent) when Jaedon LeDee has at least five defensive rebounds.

#### **CLOSING OUT OPPONENTS**

San Diego State is one of the elite teams when it comes to closing out opponents and chalking up the wins.

- SDSU is 15-0 this year, 151-10 under Brian Dutcher and 404-14 in its last 418 games in which it has a lead with five minutes to play.
- The Aztecs are 13-1 in their last 14 games that have been decided by one possession or which have gone into overtime.
- Since Brian Dutcher took control of the program (since the start of the 2017-18 season), San Diego State has won 23-of-36 games (23-13)

which have been decided by one possession or which have gone into overtime.

#### **KEYS TO VICTORY**

- San Diego State is 16-0 this season when leading at the half. (SDSU is 207-24 (.896) in the last 231)
- San Diego State is 15-0 this season when leading with five minutes to play. (SDSU is 404-14 (.967) in the last 418)
- San Diego State 8-2 this season when scoring first. (SDSU is 230-58 (.799) in the last 288)
- San Diego State is 12-2 this season when it outrebounds its opponent. (SDSU is 263-40 (.868) in the last 303)
- San Diego State is 13-0 this season when it attempts more free throws than its opponent. (SDSU is 248-33 (.883) in the last 281)
- San Diego State is 13-2 this season when it shoots a higher field goal percentage. (SDSU is 299-20 (.937) in the last 319)
- San Diego State is 8-1 this season when its opponent shoots 40% or lower. (SDSU is 314-40 (.887) in the last 354)
- San Diego State is 6-0 this season when it holds its opponent to under 60 points. (SDSU is 97-7 (.933) in the last 104)
- San Diego State is 11-2 this season when it commits fewer turnovers than its opponent. (SDSU is 160-29 (.847) in the last 189)

#### LEDEE PICKS UP LATE SEASON WATCH LIST ACKNOWLEDGEMENTS

- Senior forward Jaedon LeDee has earned inclusion on Naismith Basketball Hall of Fame's 2024 Karl Malone Award Top-10 and the John R. Wooden Award Late Season Top 20.
- LeDee is one of the top 10 candidates for the Karl Malone Award, an annual honor, in its 10th year, which recognizes the top power forward
  in Division I men's college basketball.
- The John R. Wooden Award, presented by Principal and announced by the Los Angeles Athletic Club, is chosen by a poll of national college
  basketball experts based on their performances during the 2023-24 season thus far, the list comprises of 20 student-athletes who are
  front-runners for the sport's most prestigious honor.
- A list of all the honors Aztecs have garnered are listed in the column on page 8.

#### 10-PLUS POINT HALFTIME LEAD UNDER BRIAN DUTCHER...LOCK IT IN

- Under Brian Dutcher's leadership, since the start of the 2017-18 season, the Aztecs have played 219 games and in 74 of them, SDSU has
  taken a 10-plus point lead into halftime.
- The Aztecs have a 95.9 percent winning percentage (71-3) when they lead by double digits at the intermission.
- In games at Steve Fisher Court at Viejas Arena when San Diego State takes at least a 10-point advantage into the break in the Dutcher
  era, the team is 49-0.

#### STREAKS ON THE LINE FOR THE AZTECS ON TUESDAY

When the Aztecs play Air Force on Saturday here are the streaks that are on the line for SDSU:

- 44-game win streak when shooting 50 percent or better.
- 37-game win streak when attempting more free throws than its opponent.
- · 33-game win streak when scoring between 80 and 89 points.
- 22-game win streak when holding its opponent to under 60 points.
- 22-game win streak when leading with five minutes to play.
- 22-game win streak when leading at the half.
- 8-game win streak against Air Force regardless of location.
- 8-game win streak when committing fewer turnovers than its opponent.
- 4-game win streak against Air Force at Clune Arena.

#### **RESUME BUILDING**

If there is anything that represents a good loss, then the Aztecs have got five of them.

- San Diego State has lost five times this year and each of the losses have come on the road and against Quad 1 opponents.
- The Aztecs losses are at Brigham Young (65-74, Nov. 10), Grand Canyon (73-79 on Dec. 5), at New Mexico (70-88 on Jan. 13), at Boise State (66-67 on Jan. 20) & at Colorado State (71-79 on Jan. 30).
- Among teams in the top 20 of the NET, through the games of Feb. 4, that have played at least eight Quad 1 games, San Diego State's five
  losses are the fourth fewest behind Purdue & Connecticut with two Quad 1 losses, Houston, Kansas, Baylor & Arizona with three Quad 1
  losses & Tennessee. Alabama. Marquette & Wisconsin with four Quad 1 losses.
- Among the teams in the top 20 of the NET, San Diego State is one of six teams which has not lost a Quad 2, 3, 4 or non-DI game (also: Houston, Purdue, Dayton, Connecticut & Brigham Young).
- Through the games of Feb. 4, San Diego State has the No. 7 NET strength of schedule.

#### **NON-CONFERENCE RECAP**

Here is a brief look at the Aztecs non-conference slate:

- San Diego State finished the non-conference schedule with a 6-0 home record and owns a 98-10 mark in non-conference home games since the start of the 2002-10 season.
- Since the start of the 2019-20 campaign, San Diego State is 27-1 in non-conference home games and, including this season, has not lost
  a non-conference home contest in four of the last five seasons. It's lone non-conference home loss since the start of the 2019-20 was a
  62-72 defeat at the hands of Brigham Young on Dec. 18, 2020.
- San Diego State finished the non-conference slate 4-2 in Quad 1 & Quad 2 games, with both its losses coming in Quad 1 road games (at Brigham Young and Grand Canyon) and a Quad 1 win at Gonzaga.
- The Aztecs went 3-0 in neutral site games and won the 2023 Continental Tire Main Event in Las Vegas after defeating Saint Mary's 79-54
  and Washington 100-97. They then played California in the SoCal Showcase in San Juan Capistrano, Calif., and beat the Golden Bears
  76-67 to win that event.
- Three of San Diego State's four true road games were Quad 1 games and SDSU went 2-2 on the road in those games including 1-2 in Quad 1 contests
- Senior forward Jaedon LeDee, following the Continental Tire Main Event, was named Mountain West Player of the Week, NCAA March
  Madness National Player of the Week, Lute Olson Award National Player of the Week, ESPN National Player of the Week, Oscar Robertson
  Award National Player of the Week, and Continental Tire Main Event Most Valuable Player.
- Junior wing Reese Waters was named the SoCal Showcase Most Valuable Player.

| SERII          | ES V | S. AIR FORCE (continued) |   |                   |
|----------------|------|--------------------------|---|-------------------|
| F.2.10         |      | *San Diego (VA)          | W | 70-48             |
| M.6.10         |      | *USAFA                   | W | 61-42             |
| J.19.11        | 6    | *San Diego (VA)          | W | 68-55             |
| F.19.11        | 6    | *USAFA                   | W | 70-58             |
| J.21.12        | 16   | *San Diego (VA)          | W | 57-44             |
| F.18.12        | 13   | *USAFA (d)               | L | 56-58             |
| F.2.13         | 22   | *USAFA (d)               | L | 67-70             |
| M.6.13         |      | *San Diego (VA)          | W | 58-51             |
| J.12.14        | 13   | *USAFA (d)               | W | 79-72             |
| <u>F.15.14</u> | 5    | *San Diego (VA)          | W | 64-56             |
| D.31.14        |      | *San Diego (VA) (d)      | W | 53-49             |
| J.20.15        |      | *USAFA                   | W | <u>77-4</u> 5     |
| F.13.16        |      | *San Diego (VA)          | W | 70-6 <sub>1</sub> |
| J.24.17        |      | *USAFA                   | L | 67-70             |
| M.1.17         |      | *San Diego (VA)          | W | 51-38             |
| F.3.18         |      | *San Diego (VA)          | W | 81-50             |
| F.21.18        |      | *USAFA                   | W | 67-56             |
| J.12.19        |      | *USAFA (d)               | L | 48-62             |
| J.30.19        |      | *San Diego (VA)          | W | 66-61             |
| F.8.20         | 4    | *USAFA                   | W | 89-74             |
| M.5.20         | 5    | ^N-Las Vegas (d) (QF)    | W | 73-60             |
| J.22.21        |      | *USAFA                   | W | 98-61             |
| J.24.21        |      | *USAFA                   | W | 91-59             |
| <u>F.12.22</u> |      | *San Diego (VA)          | W | 76-64             |
| D.28.22        |      | *San Diego (VA)          | W | 71-55             |
| J.21.23        |      | *USAFA                   | W | 70-60             |
|                |      |                          |   |                   |

d - day; N - neutral site; Cl - Creighton Invite (Omaha, Neb.); PG - Peterson Gym; SA - Sports Arena; CA - Cox Arena; 'VA - Vieias Arena; QF - Quarterfinal; \* - conference game; ^ - - conference tournament; 1R - First Round; 0:00 — Time remaining when winning shot was made in the final 10 seconds; The number under the team's initials is its AP ranking at game time.

#### MOUNTAIN WEST ROAD RECORDS

Below are the road records in MW games since the start of the 2009-10 campaign, or since a current member school joined the conference. (through the games of Feb. 3)

| Team                    | W   | L   | Pct.   |
|-------------------------|---|---|--|
| San Diego State         | 74  | 48  | .607   |
| Boise State (111-12)    | 51  | 57  | .472   |
| Nevada (*12-13)         | 43  | 56  | .434   |
| Utah State (*13-14)     | 40  | 54  | .426   |
| Fresno State (*12-13)   | 43  | 60  | .417   |
| UNLV                    | 52  | 73  | .416   |
| Colorado State          | 51  | 73  | .411   |
| New Mexico              | 50  | 75  | .400   |
| Wyoming                 | 30  | 94  | .242   |
| Air Force               | 21  | 103   | .169   |
| San Jose State ('13-14) | 8   | 84  | .087   |
|                         | San Diego State Boise State (*11-12) Nevada (*12-13) Utah State (*13-14) Fresno State (*12-13) UNLV Colorado State New Mexico Wyoming Air Force | San Diego State         74           Boise State (*11-12)         51           Nevada (*12-13)         43           Utah State (*13-14)         40           Fresno State (*12-13)         43           UNLV         52           Colorado State         51           New Mexico         50           Wyoming         30           Air Force         21 | San Diego State         74         48           Boise State (*11-12)         51         57           Nevada (*12-13)         43         56           Utah State (*13-14)         40         54           Fresno State (*12-13)         43         60           UNLV         52         73           Colorado State         51         73           New Mexico         50         75           Wyoming         30         94           Air Force         21         103 |

#### MOUNTAIN WEST HOME RECORDS

Below are the home records in MW games since the start of the 2009-10 campaign, or since a current member school joined the conference. (through the games of Feb. 3)

| Rk. | Team                    | W   | L  | Pct. |
|-----|-------------------------|-----|----|------|
| 1.  | San Diego State         | 112 | 15 | .882 |
| 2.  | Boise State ('11-12)    | 85  | 26 | .766 |
| 3.  | Utah State (*13-14)     | 68  | 26 | .723 |
| 4.  | New Mexico              | 83  | 33 | .716 |
| 5.  | Nevada (*12-13)         | 71  | 31 | .696 |
| 6.  | Colorado State          | 84  | 41 | .672 |
| 7.  | UNLV                    | 80  | 46 | .635 |
| 8.  | Fresno State ('12-13)   | 61  | 42 | .592 |
| 9.  | Wyoming                 | 64  | 59 | .520 |
| 10. | Air Force               | 50  | 76 | .397 |
| 11. | San Jose State (*13-14) | 21  | 66 | .241 |

### 2023-24 MW STANDINGS (through Feb. 3)

|                         | Conference |   |      | Overall |        |  |
|-------------------------|------------|---|------|---------|--------|--|
|                         | W          | L | Pct. | W       | . Pct  |  |
| Utah State (22/21)      | 7          | 2 | .778 | 19 3    | .864   |  |
| Boise State (rv/rv)     | 7          | 2 | .778 | 16 6    | .727   |  |
| New Mexico (25/25)      | 6          | 3 | .667 | 18 4    | .818   |  |
| San Diego State (24/24) | 6          | 3 | .667 | 17 !    | .773   |  |
| Colorado State (rv/rv)  | 5          | 4 | .556 | 17 5    | .773   |  |
| UNLV                    | 5          | 4 | .556 | 12      | .571   |  |
| Wyoming                 | 5          | 4 | .556 | 12 10   | .545   |  |
| Nevada                  | 4          | 4 | .500 | 17 5    | .773   |  |
| Fresno State            | 2          | 7 | .222 | 9 13    | 3 .409 |  |
| Air Force               | 1          | 8 | .111 | 8 13    | 3 .381 |  |
| San Jose State          | 1          | 8 | .111 | 8 14    | .364   |  |

#### AZTECS VS. MOUNTAIN WEST

#### vs. CURRENT MEMBERSHIP

**Record:** 435-315 (H: 252-91, A: 143-203, N: 39-21)

Streak: W1 (last: F.3.24 vs. Utah State)

|                | Overall<br>W-L | Home<br>W-L | Away<br>W-L | Neu.<br>W-L | Strk |
|----------------|----------------|-------------|-------------|-------------|------|
| Air Force      | 64-24          | 35-6        | 24-17       | 5-1         | W8   |
| Boise State    | 18-12          | 10-3        | 4-8         | 4-1         | L2   |
| Colorado State | 51-44          | 30-14       | 15-28       | 6-2         | Ll   |
| Fresno State   | 71-56          | 41-20       | 26-33       | 3-3         | W9   |
| Nevada         | 26-7           | 14-1        | 7-6         | 5-0         | W1   |
| New Mexico     | 44-50          | 28-14       | 13-31       | 3-5         | Ll   |
| San Jose State | 48-35          | 32-8        | 14-26       | 2-1         | W11  |
| UNLV           | 43-37          | 20-13       | 22-22       | 1-2         | W6   |
| Utah State     | 19-9           | 10-1        | 5-5         | 4-3         | W5   |
| Wyoming        | 51-41          | 32-11       | 13-27       | 6-3         | W11  |
| TOTAL          | 435-315        | 252-91      | 143-203     | 39-21       |      |

### MOUNTAIN WEST PLAYER OF THE WEEK

| MOONIMIN WES | TEMENO THE WEEK                          |
|--------------|--|
| Nov. 13      | Kenan Blackshear, Gr., G, Nevada         |
|              | (Freshman) Cam Manyawu, F, Wyoming       |
| Nov. 20      | Jaedon LeDee, Sr., F, San Diego State    |
|              | (Freshman) JT Toppin, F, New Mexico      |
| Nov. 27      | Isaiah Stevens, Gr., G, Colorado State   |
|              | (Freshman) JT Toppin, F, New Mexico      |
| Dec. 4       | Isaiah Stevens, Gr., G, Colorado State   |
|              | (Freshman) Tru Washington, G, New Mexico |
| Dec. 11      | Donovan Dent, So., G, New Mexico         |
|              | (Freshman) JT Toppin, F, New Mexico      |
| Dec. 18      | Ian Martinez, Sr., G, Utah State         |
|              | (Freshman) Dedan Thomas Jr., G, UNLV     |
| Dec. 26      | Jarod Lucas, Sr., G, Nevada              |
|              | (Freshman) JT Toppin, F, New Mexico      |
| Jan. 2       |  |
|              | Grest Osobor, Jr., F, Utah State         |
|              | (Freshman) Mason Falslev, G, Utah State  |
| Jan. 15      | Grest Osobor, Jr., F, Utah State         |
|              | (Freshman) JT Toppin, F, New Mexico      |
| Jan. 22      | Sam Griffin, Sr., G, Wyoming             |
|              | (Freshman) JT Toppin, F, New Mexico      |
| Jan. 29      | Jaden House, Sr., G, New Mexico          |
|              | (Freshman) JT Toppin, F, New Mexico      |
| Feb. 5       | Max Rice, Sr., G, Boise State            |
|              | (Freshman) Dedan Thomas Jr., G, UNLV     |
|              |  |

#### TRAMMELL PLAYS BEAT THE CLOCK...AND WINS

If the Aztecs need a bucket in the last seconds of the first half Darrion Trammell is the man they call on. The senior guard has made five shots in the last three seconds of the first half, the first three of which came in three successive games.

- Three of Trammell's last second shots broke a tie and sent the Aztecs into the intermission with a lead while the other two increased an
  Aztec lead.
- Versus Washington (Nov. 19) Trammell splashed a 3-pointer with two seconds on the clock to send the Aztec to a 43-40 lead at the break
  and SDSU went on to win the game and the Continental Tire Main Event with a 100-97 victory in overtime
- Versus California (Nov. 25) Trammell sank a jumper in the paint with three seconds on the clock to push the Aztecs advantage to 39-34 en route to a 76-67 overtime win in the SoCal Showcase.
- Against Point Loma Nazarene (Nov. 27) Trammell nailed a driving layup, was fouled and completed the old school 3-point play with no time left on the clock to give the Aztecs a 41-26 lead on the way to a 71-51 decision.
- Against Stanford (Dec. 21) Trammell drove into the paint and hit a jumper, with no time on the clock, to send San Diego State to the locker room with a 34-32 advantage. SDSU would go on to win the game 74-60.
- Against Wyoming (Jan. 23), Trammell hit a fall-away in the lane with three seconds to play in the half to give the Aztecs a 34-32 lead at
  the break, en route to an 81-65 victory.

#### **SERIES HISTORY VS. AIR FORCE**

- This is the 89th meeting between the schools with San Diego State winning 25 of the last 29 and overall holding a 64-24 advantage in
  the all-time series.
- San Diego State owns a commanding 35-6 lead in games played on the Aztecs home court and have won the last 16 in a row, while at
  the USAF Academy, SDSU is 24-17, including wins in seven of the last nine meetings, including the last four in a row in Clune Arena.
- Since the 2008-09 season, SDSU has won the regular-season series (home-and-home) in eight of the last 11 seasons in which the teams
  played at both locations.
- The last time San Diego State played at Air Force was on Jan. 21, 2023 and SDSU won 70-60 and marked the 11 straight victory by 10
  or more points for the Scarlet and Black against the Falcons.
- The Aztecs started the series in 1973 by winning 12 of the first 13 meetings, including an 87-68 win in the first matchup at the Creighton Invite on December 8, 1973. As the series progressed, Air Force won the next three, its second longest win streak in the series. Then, from March 8, 1988 to February 22, 2003, SDSU won 22 of the next 31 games. The Falcons won the next four games, its longest streak of the series, before San Diego State locked up 12 of the next 15, including eighth straight from March 13, 2008 to January 21, 2012, the longest such streak by either team in the series. In the last 20 games, the Aztecs have 16 wins, including a 73-60 win in the quarterfinal of the 2020 Mountain West Championship on March 5, 2020 and a season sweep last season.
- All-time series meetings against Air Force can be found in the columns on page four and five.
- Career stats of current San Diego State student-athletes against the Falcons are located below.

| Player Record         | GP | GS | MinAvg.  | FG-A  | Pct. | 3FG-A | Pct. | FT-A  | Pct.  | OR | DR | TR | RPG | Ast. | TO | Blk. | Stl. | Pts. | PPG  |
|-----------------------|----|----|----------|-------|------|-------|------|-------|-------|----|----|----|-----|------|----|------|------|------|------|
| TRAMMELL, Darrion 3-0 | 3  | 2  | 90-30.0  | 11-29 | .379 | 3-13  | .231 | 5-7   | .714  | 0  | 4  | 4  | 1.3 | 12   | 4  | 1    | 3    | 30   | 10.0 |
| PARRISH, Micah 2-0    | 2  | 0  | 35-17.5  | 1-7   | .143 | 1-4   | .250 | 10-10 | 1.000 | 0  | 3  | 3  | 1.5 | 2    | 2  | 0    | 0    | 13   | 6.5  |
| BUTLER, Lamont 5-0    | 5  | 5  | 121-24.2 | 10-31 | .323 | 2-11  | .182 | 8-9   | .889  | 3  | 9  | 12 | 2.4 | 11   | 14 | 0    | 6    | 30   | 6.0  |
| LEDEE, Jaedon 3-0     | 3  | 0  | 50-16.7  | 4-8   | .500 | 0-0   | .000 | 4-5   | .800  | 7  | 10 | 17 | 5.7 | 1    | 3  | 2    | 2    | 12   | 4.0  |
| ALGER, Cade 2-0       | 2  | 0  | 5-2.5    | 3-7   | .750 | 0-0   | .000 | 1-3   | .333  | 2  | 0  | 2  | 1.0 | 0    | 0  | 0    | 0    | 7    | 3.5  |
| SAUNDERS, Elijah 1-0  | 1  | 0  | 5-5.0    | 0-0   | .000 | 0-0   | .000 | 0-0   | .000  | 0  | 1  | 1  | 1.0 | 0    | 0  | 0    | 0    | 0    | 0.0  |

#### LAST TIME VS. AIR FORCE

San Diego State 70, Air Force 60

Jan. 21, 2023 | Clune Arena | USAFA, Colo. | Attn: 1,489

**USAFA, Colo.** - Keshad Johnson and Matt Bradley scored 13 points each and four Aztecs scored in double figures, as San Diego State beat Air Force 70-60 on Saturday night. The Aztecs used a 24-7 run late in the first half to take control of the game and earn the win.

"We found a way to do it (win the game). And these games are so different from one another. In the first game at our place, we made 11 threes. I mean, that's a huge number for us. But today we made four and so we had a win at a different way. We had to win it on the glass and win it at the foul line. We were 22-for-23 from the foul line, and we outrebounded them by 20. That's a difference in the game. You got to find ways to win games. They're not always easy and sometimes you've got to figure it out as the game is going on. As a team we did a great job at the line, and we did a great job on the glass and that was a difference in the game."

The Aztecs (15-4, 6-1 MW) and the Falcons (12-8, 3-4 MW) traded buckets for the majority of the first half before San Diego State came to life with just over five minutes remaining in the half.

With the Falcons leading 17-15 and 7:16 left in the half, SDSU responded in a big way and went on a 24-7 run to end the half. Over the course of those seven minutes the Aztecs sank two from bonus distance and Jaedon LeDee had two and-one opportunities which he converted into 3-point plays, to help SDSU take a 39-24 lead at the half.

San Diego State shot 12-12 from the free throw line in the first half, while Butler led the Aztecs with nine points on 3-7 shooting from the field in the opening period.

Air Force put together a run to begin the second period. The Falcons used a 10-0 run to make it a single digit lead for the Aztecs, 48-40 with 11:00 to go. Butler then sank two free throws to stem the tide and re-establish the double-digit lead for the Aztecs, 50-40. The teams would trade blows for the next few minutes as the Falcons continued to push SDSU. Johnson sank a triple to make it 53-43 with 9:26 left in the game.

The teams would trade baskets the rest of the way, and the Aztecs made 9-10 free throws in the second half as SDSU ran out 70-60 winners on Saturday evening. The Aztecs shot 22-23 (95.7%) from the free throw line in the win.

Up Next: The Aztecs return home to Steve Fisher Court at Viejas Arena on Wednesday, January 25 to take on Utah State at 8 p.m. PT.

### SAN DIEGO STATE VS. THE MOUNTAIN WEST CONFERENCE

- San Diego State is 435-315 (.580) overall against current members of the Mountain West Conference. (H: 253-91, A: 143-203, N: 39-21)
- San Diego State is 98-98 all-time in road contests against all members of the Mountain West (since the start of the 1999-00 season). Of
  those 98 victories, 48 have come by 10 or more points.
- The Aztecs are 157-44 (.781) all-time at home against all members of the Mountain West (since the start of the 1999-00 season). Of those 157 victories, 96 have come by 10 or more points.

- SDSU has won 28 of its last 30 (28-2; 93.3 percent) league games at Steve Fisher Court and has outscored its opponents by 16.5 points
  per game in those contests.
- Historically in league contests, against all members of the Mountain West, San Diego State has a 255-142 (.642) record.

#### SFFING DOUBLES

Through its first 22 games, three Aztecs have combined to record 11 double doubles.

- San Diego State's 11 double doubles in 2023-24 are the most in a season since the 2018-19 squad totaled 13.
- If SDSU maintains its current pace of a double double every 0.5 games, it will finish the regular season with 16, tied for seventh most since
  the start of the 1975-76 season.
- The Aztess' record for double doubles in a season since the start of 1975-76 is 36 in 2010-11, followed by 30 in 1983-84 and 1975-76.
- The most players in a single season to achieve a double double since the start of the 1975-76 campaign is seven in the 1976-77 season.
- Senior forward Jaedon LeDee leads the team with nine double doubles in 17 appearances, Reese Waters and Micah Parrish have one each.
- LeDee has a double double in three of his last four games. The record for consecutive games with a double double in a single season, since
  the start of 1975-76, is eight by Michael Cage in 1983-84...and he did it twice that year.
- The most consecutive double doubles for the program are Michael Cage's nine, which covered the final game of 1982-83 and the first eight of 1983-84.

#### **DUTCHER KEEPS THE PARTY GOING**

Brian Dutcher has been on The Mesa for now 25 seasons, 18 of them as the top man on San Diego State Hall of Fame Head Coach Steve Fisher's bench. In that time, he's experienced 554 victories, 16 Mountain West titles and helped the Aztecs to 17 postseason tournaments, including 12 NCAA appearances, a three of Sweet 16 berths (2011, 2014, 20223) and last season past the Sweet 16, to the Elite 8, Final Four and 2023 national championship game.

- Since his ascension to the top job, prior to the 2017-18 season, he has captured six Mountain West crowns and guided his team to the championship game in the league tournament each of his six years.
- In his inaugural campaign, in 2017-18, he was the only first-year Division I head coach to guide his team to the NCAA Tournament.
- He is the only head coach in program history to win at least 21 games in each of his first six seasons.
- His 151 wins in his first six seasons are a program record for victories in a coach's first six campaigns.
- His 168 wins to date are the most of any head coach who started at his current institution at the start of the 2017-18 season.
- His .764-career winning percentage is the fifth best in the nation since the start of the 2017-18 season.
- At the start of the 2023-24, in a minimum of 100 games coached, Brian Dutcher ranked No. 4 among winningest head coaches nationally with a .763 winning percentage.
- Dutcher is the No. 24-ranked head coach in the nation according to CBSSport.com top-25 and 1 coaches' rating.

#### TO 1,000-CAREER POINTS AND BEYOND

At New Mexico, senior guard Darrion Trammell, who finished the game 12 points, eclipsed the 1,500-career point milestone and enters the Air Force game with 1,543-career points.

- Trammell is one of two active players, who stand 5-11 or less, and has scored at least 1,500 points since the start of the 2020-21 season
  (also: California's Jalen Cone).
- When the Aztecs played at Grand Canyon on Dec. 5, senior wing Micah Parrish started the game with 996-career points, scored 10 in the
  game to pass the 1,000-point milestone and enters the Air Force matchup with 1,130-career points.
- Senior forward Jaedon LeDee entered the Colorado State game with 998-career points, got to 1,000 on his first shot, finished the game
  with 13 points and enters the Air Force game with 1,027 career points.
- Parrish and LeDee are the fifth and sixth players, respectively, to reach 1,000-career points while wearing an Aztec kit, since the start of the
  2019-20 season. (also: Malachi Flynn & Matt Mitchell in 2019-20, Jordan Schakel in 2020-21 and Matt Bradley in 2022-23). Note: Flynn
  scored 564 of his 1,355-career points while at SDSU, Bradley, who scored 2,322-career points, had 1,033 at San Diego State and 1,289 at
  California, Parrish has scored 513 in Scarlet and Black & 617 at Oakland, and LeDee totaled 292 points in 79 games at Ohio State and TCU
  and 735 in the 60 games he has competed in for SDSU.
- Senior guard Lamont Butler comes into the game against the Falcons with 870-career points and would need to average 13.0 points
  per game in the remaining 10 games guaranteed to the Aztecs (31 regular season games & its first game in the 2024 Mountain West
  Tournament) to reach 1,000-career points.

#### **LAST TIME OUT**

San Diego State 81, No. 17/17 Utah State 67

Feb. 3, 2024 | Steve Fisher Court at Viejas Arena | San Diego, Calif. | Attn: 12,414

SAN DIEGO - Jaedon LeDee had 16 points and nine rebounds to lead San Diego State to an 81-67 win against Great Osobor and No. 17 Utah State on Saturday to pull the defending Mountain West champion Aztecs within one game of the first-place Aggies.

LeDee scored nine points in the second half of the showdown between the conference's top two scorers and rebounders. Osobor had 17 points and seven rebounds for the surprise conference leaders, who were picked ninth in the preseason media poll.

The Aztecs (17-5, 6-3 Mountain West) beat the Aggies (19-3, 7-2) for the fifth straight time. That streak includes a win in the conference tournament championship game, and the Aztecs went on to reach their first Final Four, where they lost to UConn in the national championship game.

Jay Pal scored a season-high 16 points to go with seven rebounds for the Aztecs while Micah Parrish added 14 and Darrion Trammell had 12.

SDSU, which lost three of its previous five games, including at Colorado State on Tuesday night, once again benefitted from its loud home crowd at Viejas Arena. SDSU has won 33 straight games when a loss is followed by a home game.

"This crowd is incredible," coach Brian Dutcher said. "You just play at a higher level at home than you do on the road. This was a critical game. If we'd have lost we would have been three back in the standings and we'd be going on the road for two. Then we'd be sitting there going, 'Man, we cannot lose three or four in a row.'

"That's this conference though. It's hard to win on the road in this conference. So you have to protect home court at all costs... We have to enjoy this like crazy tonight, but tomorrow morning we've got to get up and we've got to go to work again."

Mason Falslev scored 16 and Darius Brown II had 13 for Utah State.

SDSU took a 42-36 halftime lead on Reese Waters' corner 3-pointer with four seconds left.

### AZTEC COACHING STAFF

#### **HEAD COACH**

#### **BRIAN DUTCHER**

- Seventh season as head coach (168-52 record)
- 25th year at San Diego State
- 1989 NCAA Champion
- 4 NCAA title game appearances
- 20 NCAA tournament appearances
- 16-time Mountain West champion
- 2020 USA Today National Coach of the Year
- 2020 &2021 MW Coach of the Year (coaches & media)
- 2020 & 2021 NABC District 17 Coach of the Year
- 2020 USBWA District IX Coach of the Year

#### **ASSISTANT COACH**

#### **DAVE VELASQUEZ**

- 22nd season at San Diego State / 11th as AC
- Started as a student manager in 2002-03, then head manager, walk-on, scholarship athlete, director of player development and now AC

#### **ASSISTANT COACH**

#### **CHRIS ACKER**

- 5th season with San Diego State
- 9th year as a Division I AC
- Was 92-9 in six years as HC at Citrus College in Los Angeles
- Won a state title w/Citrus College in 2008
- Played professionally both internationally and domestically

#### **ASSISTANT COACH**

### **JAYDEE LUSTER**

- 3rd season with San Diego State
- 8th as a Division I AC

#### **ELITE LEADERS**

Through his first six-plus seasons, head coach Brian Dutcher has led the Aztecs to 168 wins, the most by any SDSU coach in the 102+ seasons of basketball on The Mesa and the fifth most by any head coach since the start of the 2017-18 campaign.

Since the start of the 2017-18 season only two first time head coaches who were hired that year, have amassed at least 150 victories:

#### 1. Brian Dutcher, San Diego State (168)

2. Bob Richey, Furman (151)

### AP APPEARANCES (since 2010-11)

California schools ranked by total number of appearances.

| Rk. | Team            | No. |
|-----|-----------------|-----|
| 1.  | San Diego State | 105 |
| 2.  | UCLA            | 86  |
| 3.  | Saint Mary's    | 53  |
| 4.  | USC             | 38  |
| 5.  | California      | 11  |
|     |                 |     |

## AZTECS IN THE MOUNTAIN WEST (through games of Feb. 3)

#### **TEAM RANKINGS**

| Scoring Offense (No. 5)  |  |
|--|--|
| Scoring Defense (No. 3)  |  |
| Scoring Margin (No. 6)   |  |
| Field Goal Percentage (No. 11)   |  |
| Fill College (NO. 11)  |  |
| Field Goal Percentage Defense (No. 1)  |  |
| Three-Point Field Goals Made (No. 7)   |  |
| Three-Point Field Goal Percentage (No. 10)   |  |
| Three-Point Field Goal Percentage Defense (No. 2)  |  |
| Free Throw Percentage (No. 3)  |  |
| Rebounding Offense (No. 3)   |  |
| Rebounding Defense (No. 7)   |  |
| Rebounding Margin (No. 3)+3.86/g   |  |
| Offensive Rebounds per Game (No. 3)11.09/g   |  |
| Defensive Rebounds per Game (No. 3)  |  |
| Assists (No. 10) 12.59/a   |  |
| Assist-to-Turnover Ratio (No. 8)   |  |
| Turnover Margin (No. 5)+1.82/q   |  |
| Steals (No. 2)   |  |
| Assist-to-Turnover Ratio (No. 8)       1.14:1         Turnover Margin (No. 5)       +1.82/g         Steals (No. 2)       7.55/g         Blocked Shots (No. 7)       3.55/g |  |
|  |  |

#### **PLAYER RANKINGS**

## Lamont Butler (Guard)

| Assist-to-Turnover Ratio (No. 8) | 2.59:1  |  |  |  |
|----------------------------------|---------|--|--|--|
| Assists (No. 10)                 | 3.41/g  |  |  |  |
| Steals (No. 10)                  | 1.45/g  |  |  |  |
| Jaedon LeDee (Forward)           |         |  |  |  |
| Scoring (No. 1)                  | 20.29/g |  |  |  |
| Offensive Rebounds (No. 1)       |         |  |  |  |
| Rebounding (No. 2)               | 8.62/g  |  |  |  |
| Defensive Rebounds (No. 4)       |         |  |  |  |
| Field Goal Percentage (No. 5)    | 554     |  |  |  |
| Free Throw Percentage (No. 11)   |         |  |  |  |
| Minutes per Game (No. 13)        |         |  |  |  |
| Micah Parrish (Guard)            |         |  |  |  |

### 2023-24 PLAYER HONORS

#### Jaedon LeDee

Steals (No. 14)..

Karl Malone Award Top-10 (Feb. 1)
John R. Wooden Award Late Season Watch List (Jan. 31)
Mountain West Player of the Week (Nov. 20)

Lute Olson Award Mid-Season Watch List (Jan. 10)
John R. Wooden Award Mid-Season Watch List (Jan. 10)
NCAA March Madness National Player of the Week (Nov. 20)
Lute Olson Award National Player of the Week (Nov. 20)
ESPN National Player of the Week (Nov. 20)
Oscar Robertson Award National Player of the Week (Nov. 21)
Continental Tire Main Event Most Valuable Player

Micah Parrish

Continental Tire Main Event All-Tournament Team

**Continental Tire Main Event All-Tournament Team** 

### **Lamont Butler**

Preseason All-Mountain West

#### **Reese Waters**

Mountain West Player of the Week (Jan. 2)

Oscar Robertson Award National Player of the Week (Jan. 3) SoCal Showcase Most Valuable Player

Preseason Mountain West Newcomer of the Year

Purple - denotes in-season Mountain West honors

Black - denoted in-season honors Red - denotes preseason honors LeDee took over by scoring nine points in the first 4 ½ minutes of the second half, including a 3-pointer, to help the Aztecs take a 54-44 lead.

The Aggies pulled within seven points with seven minutes to go before Elijah Saunders made consecutive shots for the Aztecs, including a 3-pointer that pushed the lead to 70-58.

While the big matchup was LeDee vs. Osobor, Dutcher shook up his lineup by starting Pal and Trammell over Parrish and Saunders.

"I don't like doing it much but I thought I'd shake up the lineup a little bit," Dutcher said. "As much as I was happy with Darrion and Jay Pal, I was equally happy with Elijah and Micah coming off the bench, because it would have been so easy for them to be upset, to be in a funk over not starting. But they both came out making plays, some of the better basketball they've played in a while. That just shows this team is focused on winning."

The Aztecs improved to 10-0 at home against Utah State since it joined the Mountain West in 2013-14. Eight have been by double digits. SDSU hosted a number of alumni at Saturday's game, honoring over a dozen former basketball players at halftime.

San Diego State held a 39-30 rebounding margin in the game. The Aztecs outshot the Aggies from the field (47.3%-41.0%) and from deep (45.0%-26.1%) while USU was better from the free throw line (84.6%-71.4%).

#### HOME FLOOR DOMINANCE IN THE MOUNTAIN WEST

- The 10 teams in the Mountain West the combined home court record of 97-27 (.782) this season.
- In conference home games, four teams have yet to suffer a loss: San Diego State at 5-0, and Wyoming, Colorado State and Utah State all at 4-0.
- Nine of the 10 programs have a .500 or better record on its home floor, with Air Force the lone team with a losing record (4-7).
- San Diego State, Colorado State, Nevada and New Mexico have won the most games on their home floor (11).
- San Diego State (11-0) and Utah State (10-0) are the only programs which have yet to lose on its home floor.

#### **HOME COURT ADVANTAGE**

San Diego State has advanced to the NCAA tournament 10 of the last 12 seasons in which a national championship has been crowned, and has an NIT national semifinalist appearance during that span as well. One reason for the success is that Viejas Arena is a very tough place for opponents. Since the start of the 2009-10 campaign, San Diego State has the sixth-highest winning percentage in the country, amassing a 210-25 home record, winning 89.4 percent of its home games during that span.

In the midst of the 2023-24 season, here are a few of the categories to keep an eye on.

- In its last 246 home games, San Diego State has compiled a 220-26 mark (89.4 percent), including a 114-12 record (90.5 percent) in its last 126 home games against non-conference competition.
- Since the start of the 2002-03 season, San Diego State has a 150-30 (83.3 percent) home record against conference opponents.
- Since the start of the 2012-13 campaign, the Aziecs are 165-21 (88.7 percent) at home, including a 73-9 (89.0 percent) record in non-conference home contests during that stretch and 71-7 (91.0 percent) against non-top 25 non-conference foes.
- The Aztecs are 82-11 (88.2 percent) in their last 93 conference home games and 79-9 (89.8 percent) in their last 88 non-conference home games.

#### **MORE HOME COOKING**

. 1.36/a

- In the last 70 home games, San Diego State is 65-5 (.929), with an average scoring margin of +16.9 points in those victories. In 51 of
  those 65 home wins, the game was decided in the Aztecs' favor by at least nine points.
- The Aztecs current 19-game non-conference home court win streak, started on November 9, 2021, against UC Riverside, and is the second-longest in school history, trailing a 27-game win streak from Nov. 22, 2008 to Nov. 30, 2011.
- The Aztecs are 52-5 (91.2 percent) in their 57 Mountain West Conference home games since January 24, 2018.
- San Diego State is 76-6 (92.7 percent) in its last 82 home games dating back to January 1, 2019.

San Diego State has never had an undefeated home season as a Division I program. The last time the Aztecs made it through the home portion of the schedule unscathed was 1966-67. That season, San Diego State went 16-0 at home enroute to a 24-5 record. In the Division I era, SDSU has ended the home portion of its schedule with a single loss on nine occasions (1977-78, 2009-10, 2010-11, 2012-13, 2013-14, 2014-15, 2019-20, 2021-22 and 2022-23).

#### LEDEE GARNERS INCLUSION ON MID-SEASON NATIONAL PLAYER OF THE YEAR WATCH LISTS

Senior forward Jaedon LeDee received national recognition when both the Lute Olson and John R. Wooden Awards released their mid-season watch lists and LeDee earned inclusion on both.

A senior out of Houston, LeDee is the nation's fifth leading scorer, averaging 22.0 points per game, and ranks in the top-20 nationally in six additional statistical categories, including No. 9 in free throw attempts (128), No. 12 in points (330), free throws (94) and double doubles (8). In addition, he is No. 17 in field goals (113), and No. 19 in offensive rebounds per game (3.60).

LeDee has scored in double figures in each of his 15 appearances this season, reached 20 points in 10 of those contests, and totaled 30-plus points twice. He is one of two players in the nation who have multiple 30-plus point, 10-plus rebound games (also: Kansas' Hunter Dickinson). He has led the Aztecs in scoring in 11 games, in rebounding 12 times and in assists twice.

Sponsored by the Los Angeles Athletic Club and chosen by a poll of national college basketball experts based on their performances during the 2023-24 season thus far, the list comprises 25 student-athletes who are front-runners for the sport's most prestigious honor, the John R. Wooden Award. The winner of the Award will be announced following the NCAA Tournament in April.

The Lute Olson Award is named in honor of Hall of Fame coach Lute Olson, who won 776 games in 34 seasons, and was enshrined in the Naismith Memorial Basketball Hall of Fame in 2002. The recipient of the award is determined by a 10-member voting committee, which consists of current and former head coaches, as well as two senior staff members of collegeinsider.com. The Lute Olson Award winner will be announced at the 2024 Final Four in Phoenix, Ariz.

#### BECAUSE YOU CAN NEVER HAVE ENOUGH LEDEE INFO

- Nationally Jaedon LeDee: No. 24 in scoring (20.3/g) & in the top-25 of three other statistical categories.
- One of four players in the nation w/ two games of at least 30 points and at least 10 rebounds this season, who shot 50.0 percent or better
  in each game (also: Kansas' Hunter Dickinson, Purdue's Zach Edey & New Hampshire's Clarence Daniels).
- Through Feb. 4 Is one of two players in the nation to average at least 20.3 pts and 8.6 rebs while shooting at least 55.4 percent from the floor (also: Purdue's Zach Edey).
- Only player in the nation who is averaging at least 20.3 points and 8.6 rebounds while also have hit 12 3-pointers.

- The first Aztec since at least 1996-97 to have at least 34 points and 17 rebounds in a game (vs. Washington) and is the only player in Mountain West history to do it and shoot at least 50.0 percent.
- The first Aztecs to score 34 points in a game since Aerick Sanders vs. Portland on Dec. 31, 2003.
- The second Division I player over the last 10 seasons to score 20+ points on at least 55.0 percent shooting in the first five games of a season, joining Obi Toppin in 2019-20 who did it en route to the Wooden Award.

#### WATERS MW PLAYER OF THE WEEK & ON OSCAR ROBERTSON NATIONAL TEAM OF THE WEEK

For leading all scorers with 22 points with five rebounds, two assists and two steals without committing a turnover or foul in the Aztecs' 84-74 victory at No. 13/16 Gonzaga on Dec. 29, junior wing Reese Waters was named the Mountain West Men's Basketball Player of the Week and was included on the USBWA's Oscar Robertson National Team of the Week.

- Waters went 8-of-11 from the floor (.727), including hitting 3-of-5 three-pointers (.600) and was 3-of-4 (.750) from the free throw line
  in a team-high 35:28 of action.
- Scored 15 of his 22 points in the second half, including nine points in an 18-3 run over 3:40 (from 17:0- to-13:26), which gave SDSU its largest lead of the game, 15-points at 62-47.
- Four of his eight buckets came with the scored tied or SDSU up or down by three points, including a 3-pointer with 6:03 to play and the Zags within three, 68-65.
- He became just the second Aztec under Brian Dutcher to record at least 20 points, two assists, two steals and zero turnovers in a game (also Malichi Flynn at UNLV on Jan. 26, 2020).
- The honors are the first for Waters this year and the second each for an Aztec this season.

#### WATERS AT THE LINE

Junior wing Reese Waters began the season a perfect 40-of-40 from the free throw line through the 12th game of the year.

- At Gonzaga, Waters pushed the streak to 43-of-43, but with 23 seconds to play saw his final attempt rim out.
- Nationally, through the games of Feb. 4, he has made 51-of-55 attempts (92.7 percent) from the charity stripe which, if he met the
  minimum of 2.5 made per game, would be the seventh best percentage in the nation.
- The Aztecs single-season free throw percentage leader at San Diego State is Kim Goetz who was 74-of-82 (90.2 percent) from the charity stripe in the 1978-79 campaign.

#### CALIFORNIA DREAMIN' FOR SDSU...CALIFORNIA NIGHTMARE FOR IN-STATE OPPONENTS

- Since the start of the Coach Dutcher/Fisher era (1999-2000), the Aztecs are 142-35 (.802) against 24 of the other 25 current Division I schools in California (SDSU has not played Cal Baptist), and have a winning record against all but four of those 24 opponents.
- In the last 103 home games against those 24 opponents, San Diego State is 92-11 (.893).
- In program history against the 24 schools, the Aztecs are 476-325 (.594) overall.

San Diego State is 9-0 against in-state competition this year, having already defeated Cal State Fullerton, Long Beach State, Saint Mary's, California, UC San Diego, UC Irvine, Stanford, Fresno State, at San Jose State, with games at Fresno State (2/24) and vs. San Jose State (2/27) to come.

#### **SOCAL SHOWCASE**

On its 76-67 overtime victory over California on Saturday, Nov. 25 in San Juan Capistrano, Calif., SDSU won the inaugural SoCal Showcase.

- With the win, SDSU has won each of its three regular-season neutral site games in the 2023-24 season.
- The Aztecs complete a regular season sweep of its neutral site games, a minimum of three games played, for the fifth time in the Dutcher/ Fisher era (also: 2019-20, 3-0; 2016-17, 3-0; 2011-12, 3-0; 2010-11, 5-0)
- Junior wing Reese Waters was named the game's inaugural Most Valuable Player, finishing with career-highs with 24 points and seven
  rehounds
- In combination with its 100-97 overtime win against Washington at the Continental Tire Main Event, San Diego State has played in backto-back overtime games for the first time since Feb. 12, 2005 vs. UNLV & Feb. 19, 2005 at Colorado State.
- San Diego State won back-to-back overtime games for the first time since Dec. 21, 1993 vs. CSUN & Dec. 23, 1993 at Loyola Marymount.

#### **OVERTIME GAMES**

When San Diego State went to overtime in its 76-67 win against California at the SoCal Showcase in San Juan Capistrano, Calif.

- It improved its overtime record to 42-41 since it went to the Division I level prior to the 1970-71 season.
- In the California game, the Aztecs won their straight overtime affair and since the 2005-06 season SDSU is 27-4 in overtime games.
- In neutral site games which have gone into overtime, San Diego State improved to 8-3.
- Since the start of the 1970-71 campaign, the Aztecs are 5-4 in double overtime contests and 0-2 in triple overtime games.

#### **CONTINENTAL TIRE MAIN EVENT**

With its 100-97 win in overtime against Washington on Nov. 19, San Diego State won the Continental Tire Main Event at T-Mobile Arena in Las Venas

- With the win, SDSU has emerged the champion in three of its four MTEs (Multi-Team Event) played in Las Vegas 2010 Las Vegas Holiday
  Hoops Classic, 2019 Continental Tire Las Vegas Invitational & 2023 Continental Tire Main Event & was the runner-up at the 2015 Continental Tire Las Vegas Invitational.
- Jaedon LeDee, in two games, averaged 29.5 points, 12.5 rebounds and 2.5 assists while adding three steals and a block. LeDee shot 54.1 percent from the floor (20-of-37), 33.3 percent from the bonus distance (1-of-3) and 78.3 percent from the line (18-of-23). Among his 25 boards, 12 were on the offensive glass and he drew 19 fouls.
- LeDee was named the Most Valuable Player for the event and earned inclusion on the all-tournament team.
- Micah Parrish was named to the all-tournament team after averaging 13.0 points, 3.5 assists, 3.0 rebounds and added seven assists, three
  steals and a block. Parrish shot 42.9 percent from both the floor and 3-point range, knocking down 6-of-14 shots from the field and 3-of-7
  from distance, and 91.7 percent from the line (11-of-12).

#### BEST OF THE BEST...OF THE BEST

Below is a look at the best records since the start of the 2009-10 campaign. (through Feb. 3)

| Rk.  | Team            | W   | L   | Pct. |
|------|-----------------|-----|-----|------|
| _1.  | Gonzaga         | 441 | 74  | .855 |
| 2.   | Kansas          | 433 | 96  | .819 |
| _ 3. | Duke            | 412 | 108 | .792 |
| 4.   | Kentucky        | 402 | 119 | .772 |
| 5.   | San Diego State | 381 | 121 | .759 |
| 6.   | Saint Mary's    | 372 | 119 | .758 |
| 7.   | Arizona         | 373 | 125 | .752 |
| 8.   | Villanova       | 379 | 133 | .736 |
| 9.   | Belmont         | 354 | 128 | .734 |
| 10.  | Virginia        | 358 | 130 | .734 |
|      | •               |     |     |      |

#### **BEST HOME RECORDS**

Below is a look at the best home records in the nation since the start of the 2009-10 campaign. (through Feb. 3)

| Rk.  | Team               | W   | L  | Pct. |
|------|--------------------|-----|----|------|
| _1.  | Kansas             | 234 | 13 | .947 |
| 2.   | Gonzaga            | 217 | 16 | .931 |
| 3.   | Kentucky           | 230 | 24 | .906 |
| _ 4. | Duke               | 219 | 23 | .905 |
| _5.  | Belmont            | 180 | 19 | .905 |
| 6.   | San Diego State    | 210 | 25 | .894 |
| _7.  | South Dakota State | 177 | 22 | .889 |
| _ 8. | Arizona            | 218 | 29 | .883 |
| 9.   | Saint Mary's       | 224 | 34 | .868 |
| 10.  | Akron              | 198 | 31 | .865 |
|      |                    |     |    |      |

#### BEST ROAD RECORDS

Below is a look at the best road records in the nation since the start of the 2009-10 campaign. (through Feb. 3)

| Rk. | Team            | W   | L  | Pct. |
|-----|-----------------|-----|----|------|
| _1. | Gonzaga         | 115 | 27 | .810 |
| 2.  | Saint Mary's    | 103 | 44 | .701 |
| 3.  | Wichita State   | 109 | 53 | .673 |
| 4.  | Kansas          | 100 | 53 | .654 |
| 5.  | Vermont         | 142 | 83 | .631 |
| 6.  | VCU             | 103 | 62 | .624 |
| 7.  | San Diego State | 104 | 64 | .619 |
| 8.  | Villanova       | 108 | 69 | .610 |
| 9.  | Belmont         | 138 | 89 | .608 |
| 10. | Arizona         | 94  | 62 | .603 |

#### BEST NEUTRAL SITE RECORDS

Below is a look at the best neutral site records (min. 95 games) in the nation since the start of the 2009-10 campaign. (through Feb. 3)

| Rk. | Team            | W   | L  | Pct. |
|-----|-----------------|-----|----|------|
| 1.  | Duke            | 108 | 25 | .812 |
| 2.  | Gonzaga         | 109 | 32 | .773 |
| 3.  | Kansas          | 99  | 30 | .767 |
| 4.  | Villanova       | 81  | 30 | .730 |
| 5.  | Kentucky        | 84  | 35 | .706 |
| 6.  | San Diego State | 67  | 32 | .677 |
| _7. | Connecticut     | 66  | 32 | .673 |
| 8.  | Michigan        | 73  | 37 | .664 |
| 9.  | Arizona         | 67  | 34 | .663 |
| 10. | Baylor          | 66  | 34 | .660 |

| SDSU AS A                      | NATIO    | NALLY-R        | ANKED        | TEAM         |    |          |
|--------------------------------|----------|----------------|--------------|--------------|----|----------|
| Date*                          | AP       | Pts.           | CO           | Rcrd.        | V  | /ks.     |
| 2010-11 season -               | 19 weeks | Highest Ra     | nk: 4   Find | ıl Rank: 6   |    |          |
| Oct. 28, 2010                  | 25       | 158            |              | 0-0          | PS | 1        |
| Nov. 15, 2010                  | 25       | 162            |              | 1-0          |    | 2        |
| Nov. 22, 2010                  | 18       | 567            | 22           | 4-0          |    | 3        |
| Nov. 29, 2010<br>Dec. 6, 2010  | 17<br>14 | 594<br>759     | 19<br>15     | 6-0<br>8-0   |    | 4<br>5   |
| Dec. 13, 2010                  | 11       | 914            | 10           | 10-0         |    | 6        |
| Dec. 13, 2010<br>Dec. 20, 2010 | 7        | 1,134          | 7            | 12-0         |    | 7        |
| Dec. 27, 2010                  | 7        | 1,157          | 7            | 14-0         |    | 8        |
| Jan. 3, 2011                   | 6        | 1,198          | 6            | 15-0         |    | 9        |
| Jan. 10, 2011                  | 6        | 1,249          | 6            | 17-0         |    | 10       |
| Jan. 17, 2011                  | 6        | 1,294          | 6            | 19-0         |    | 11       |
| Jan. 24, 2011                  | 4        | 1,386          | 4            | 20-0         |    | 12       |
| Jan. 31, 2011                  | 7        | 1,218          | 7            | 21-1         |    | 13       |
| Feb. 7, 2011                   | 6        | 1,259          | 6            | 23-1         |    | 14       |
| Feb. 14, 2011                  | 6        | 1,256          | 6<br>4       | 25-1<br>27-1 |    | 15       |
| Feb. 21, 2011<br>Feb. 28, 2011 | 6<br>9   | 1,327<br>1,151 | 9            | 27-1<br>27-2 |    | 16<br>17 |
| Mar. 7, 2011                   | 7        | 1,131          | 6            | 29-2         |    | 18       |
| Mar. 14, 2011                  | 6        | 1,322          | 5            | 32-2         | F  | 19       |
|                                | ·        | 1,022          | ,            | 02.2         | •  | .,       |
| 2011-12 season -               | 12 weeks | Highest Ra     | nk: 13   Fir | nal Rank: 2  | 22 |          |
| Dec. 26, 2011                  | 25       | 119            |              | 11-2         |    | 1        |
| Jan. 2, 2012                   | 24       | 196            | 25           | 12-2         |    | 2        |
| Jan. 9, 2012                   | 22       | 313            | 22           | 13-2         |    | 3        |
| Jan. 16, 2012                  | 16       | 621            | 16           | 15-2         |    | 4        |
| Jan. 23, 2012                  | 13       | 832            | 12           | 17-2         |    | 5        |
| Jan. 30, 2012                  | 17       | 566            | 17           | 18-3         |    | 6        |
| Feb. 6, 2012<br>Feb. 13, 2012  | 13<br>13 | 728<br>688     | 14<br>15     | 20-3<br>20-4 |    | 7<br>8   |
| Feb. 20, 2012                  | 24       | 176            | 25           | 20-4         |    | 9        |
| Feb. 27, 2012                  | 21       | 304            | 23           | 22-6         |    | 10       |
| Mar. 5, 2012                   | 18       | 441            | 21           | 24-6         |    | 11       |
| Mar. 12, 2012                  | 22       | 223            | 23           | 26-7         | F  | 12       |
|                                |          |                |              |              |    |          |
| 2012-13 season -               |          | -              | nk: 15       |              |    |          |
| Oct. 26, 2012                  | 20       | 463            | 20           | 0-0          | PS | 13       |
| Nov. 12, 2012                  | 25       | 128            | 23           | 0-1          |    | 14       |
| Nov. 19, 2012                  | 25       | 98             | 25           | 2-1          |    | 15       |
| Nov. 26, 2012<br>Dec. 3, 2012  | 23<br>17 | 182<br>410     | 21<br>15     | 4-1<br>5-1   |    | 16<br>17 |
| Dec. 10, 2012                  | 18       | 410            | 15           | 7-1          |    | 18       |
| Dec. 17, 2012                  | 18       | 493            | 15           | 8-1          |    | 19       |
| Dec. 24, 2012                  | 17       | 557            | 16           | 11-1         |    | 20       |
| Dec. 31, 2012                  | 19       | 437            | 17           | 11-2         |    | 21       |
| Jan. 7, 2013                   | 16       | 591            | 15           | 12-2         |    | 22       |
| Jan. 14, 2013                  | 15       | 704            | 14           | 14-2         |    | 23       |
| Jan. 28, 2013                  | 22       | 302            | 20           | 16-4         |    | 1        |
|                                |          |                |              |              |    |          |
| 2013-14 season -               |          |                |              |              | 3  | ,        |
| Dec. 2, 2013                   | 24       | 150            |              | 5-1<br>7 1   |    | 1        |
| Dec. 9, 2013<br>Dec. 16, 2013  | 25<br>24 | 159<br>176     | 24<br>23     | 7-1<br>7-1   |    | 2<br>3   |
| Dec. 23, 2013                  | 20       | 378            | 23<br>20     | 9-1          |    | 4        |
| Dec. 30, 2013                  | 21       | 371            | 19           | 10-1         |    | 5        |
| Jan. 6, 2014                   | 13       | 823            | 15           | 12-1         |    | 6        |
| Jan. 13, 2014                  | 10       | 1,020          | 11           | 14-1         |    | 7        |
| Jan, 20, 2014                  | 7        | 1,211          | 7            | 16-1         |    | 8        |
| Jan. 27, 2014                  | 5        | 1,337          | 5            | 18-1         |    | 9        |
| Feb. 3, 2014                   | 5        | 1,370          | 5            | 19-1         |    | 10       |
| Feb. 10, 2014                  | 5        | 1,373          | 5            | 21-1         |    | 11       |
| Feb. 17, 2014                  | 6        | 1,232          | 7            | 22-2         |    | 12       |
| Feb. 24, 2014                  | 13<br>10 | 886<br>005     | 13<br>10     | 23-3         |    | 13       |
| Mar. 3, 2014<br>Mar. 10, 2014  | 10<br>8  | 995<br>1,143   | 10<br>7      | 25-3<br>27-3 |    | 14<br>15 |
| Mar. 17, 2014                  | 13       | 890            | 11           | 27-3<br>29-4 | F  | 16       |
| 17, 2011                       |          | 570            |              | -, '         | •  |          |

<sup>\* -</sup> indicates date of poll. PS - preseason ranking. F - final ranking. Continued in the column on the next page.

#### A JAEDON LEDEE WEEK

For Jaedon LeDee, his three games during the week of Nov. 14 are to be remembered for a number of reasons:

- LeDee matched his career-high in points on Nov. 14 vs. Long Beach State and then bettered it on Sunday against Washington with 34 and also grabbed a career-best 17 rebounds.
- LeDee is the first Aztec since at least 1996-97 to have at least 34 points and 17 rebounds in a game and is the only player in Mountain West history to do it and shoot at least 50.0 percent (10-of-20 FG).
- Is the first Aztecs with at least 34 points in a game since Aerick Sanders vs. Portland on Dec. 31, 2003.
- Had two of his four double doubles on the year: 27pts/11 rebs vs. Long Beach State & 34 pts/17 rebs vs. Washington.
- Had his fifth 20+ point effort to start the season, becoming the first Aztec to accomplish that in the first five games of a season since at least the start of the 1996-97 campaign.
- He is the first Mountain West player ever to average 25.0+ points and 10.0+ rebounds over his first five games of a season.
- LeDee is the second Division I player over the last 10 seasons to score 20+ points on at least 55.0 percent shooting in the first five games
  of a season, joining Obi Toppin in 2019-20 enroute to the Wooden Award.
- His 86 points in three games last week mark the first time an Aztec has totaled at-least 80 points in three games since Matt Bradley
  combined for 80 points in a three-game stretch at the end of the 2021-22 season. LeDee's 86 points are the most since Jamaal Franklin
  scored 84 in three games from Feb. 25-March 3, 2012.
- He finished the week averaging 28.7 points, 12.0 rebounds, 2.3 assists, 2.0 steals and added a block. In three games he shot 57.1 percent from the floor (28-of-39), including 50.0 percent from the bonus distance (2-of-4) and 84.8 percent from the line (28-of-33).

#### JAEDON LEDEE GARNERS FOUR NATIONAL PLAYER OF THE WEEK AWARDS

On the heels of his Continental Tire Main Event Most Valuable Player honor and the Mountain West Player of the Week Award, senior forward Jaedon LeDee received four the national awards listed below:

- NCAA March Madness National Player of the Week (Nov. 20)
- Lute Olson Award National Player of the Week (Nov. 20)
- Oscar Robertson National Player of the Week (Nov. 21)
- ESPN National Player of the Week (Nov. 20)
- LeDee is the first Aztec to receive national player of the week recognition since Matt Bradley was honored by ESPN and NCAA March Madness on March 7, 2022.

#### JAEDON LEDEE NAMED MW PLAYER OF THE WEEK

Senior forward Jaedon LeDee was named the Mountain West Conference Player of the Week for the week ending Sunday, November 19. The announcement was made for the conference office in Colorado Springs, Colorado on Monday, Nov. 20.

The Houston, Texas native, led the Aztecs to a 3-0 record while averaging 28.7 points, 12.0 rebounds, 2.3 assists, 2.0 steals and added a block. In three games he shot 57.1 percent from the floor (28-of-39), including 50.0 percent from the bonus distance (2-of-4) and 84.8 percent from the line (28-of-33). In addition, he dished out seven assists, had six steals and a block.

After wins over Saint Mary's on Friday night and Washington on Sunday evening at the Continental Tire Main Event in Las Vegas, LeDee earned inclusion on the all-tournament team and was honored as the tournament MVP.

In the championship game, a 100-97 overtime thriller against Washington on Sunday evening, he became the first Aztec since at least the start of the 1996-97 season to total at least 34 points and 17 rebounds in a game and is the only player in Mountain West history to do it and shoot at least 50.0 percent from the field. It was his second double double of the week. He shot 50.0 percent from the field (10-of-20), and 77.8 percent from the charity stripe (14-of-18), with three assists, a steal and a block.

His 34 points against the Huskies marked the first time that an Aztec had scored 34 points in a game since Aerick Sanders versus Portland on Dec. 31, 2003.

To start the week, LeDee equaled his career-high with 27 points against Long Beach State where he was 8-of-12 (66.7 percent) from the field, including 1-of-1 from beyond the arc, and 10-of-10 from the line with eight rebounds, three steals and two assists.

In the opener of the Continental Tire Main Event against Saint Mary's, LeDee went for 25 points on 10-of-17 shooting (58.8 percent), including 1-of-2 from distance (50.0 percent) and 4-of-5 from the line (80.0 percent). He had eight boards, two assists and two steals.

LeDee is the second Division I player over the last 10 seasons to score 20+ points on at least 55.0 percent shooting in the first five games of a season, joining Obi Toppin in 2019-20 en route to the Wooden Award.

This is LeDee's first Mountain West Player of the Week award of the year and his career and the first for an Aztec this season.

#### JAEDON LEDEE NAMED CONTINENTAL TIRE MAIN EVENT MVP: PARRISH HONORED

For averaging 29.5 points, 12.5 rebounds, 2.5 assists while adding five steals and a block in wins over Saint Mary's, 79-54, and Washington, 100-97 in overtime, Jaedon LeDee was named the Most Valuable Player of the tournament and was included on the all-tournament team. He totaled 77 minutes and committed just three turnovers while drawing 19 fouls.

Micah Parrish scored at a 13.0 points per game clip at the tournament while dishing out 3.5 assists and grabbing 3.0 rebounds to go along with three steals and a block to garner all-tournament team honors.

#### THE CENTURY MARK

When San Diego State defeated Washington 100-97 on Sunday, Nov. 19, it was the 43rd time in its Division I history that the Aztecs reached the century mark.

- With the win, San Diego State moves to 40-3 when it scores at least 100 points in a game and has won 28 straight when reaching 100
  points.
- SDSU cracked triple digits for the first time in 169 games: a first since a 103-64 win over Texas Southern on Nov. 14, 2018.
- All three losses, when scoring at least 100 points, occurred in the 1976-77 season and within a six-game span. The first two came within
  nine days and three games of each other: a 113-118 loss to then No. 5-ranked UNLV on Dec. 11, 1976 in the Sports Arena and a 104107 defeat at New Mexico on Dec. 20, 1976. The third came on Jan. 3, 1977 against North Texas in Peterson Gym with the final score
  of 100-108.

#### **PLAYER TIDBITS**

Senior Forward Jaedon LeDee

2023-24: 20.3 points, 8.6 rebounds, 1.5 assists, 55.4 FG%, 38.7 3FG%, 72.8 FT%

MW: 18.7 points, 7.9 rebounds, 1.6 assists, 54.5 FG%, 30.0 3FG%, 68.2 FT%

Career: 7.4 points, 4.4 rebounds, 0.6 assists, 51.6 FG%, 25.5 3FG%, 72.5 FT%

2023-24 - Mountain West Player of the Week (Nov. 20), Karl Malone Power Forward of the Year Mid-Season Top-10 (Feb. 1), John R. Wooden Award Late Season Top-20 (Jan. 30), John R. Wooden Award Mid-Season Watch List (Jan. 10), Lute Olson Award Mid-Season Watch List (Jan. 10), Continental Tire Main Event MVP & All-Tournament Team, NCAA March Madness National Player of the Week (Nov. 20), Oscar Robertson Award National Player of the Week (Nov. 20), Lute Olson National Player of the Week (Nov. 20), ESPN National Player of the Week (Nov. 20) 2022-23 - Mountain West All-Tournament Team

- Nationally: No. 24 in scoring (20.3/g) & in the top-25 of three other statistical categories.
- As of Feb. 1 Is one of two players in the nation to average at least 20.3 pts and 8.6 rebs while shooting at least 55.4 percent from the floor (also: Purdue's Zach Edey).
- Only player in the nation who is averaging at least 20.5 points and 8.6 rebounds while also have hit 11 3-pointers.
- Has two of SDSU's four games with at least 20 points, 10 rebounds and 3 steals in the last 10-plus seasons (since 2013-14) (Jan. 17 vs. Nevada, Jan. 6 vs. UNLV and Nov. 14 vs. Long Beach State), joining Jalen McDaniels (Jan. 26, 2019 vs. UNLV).
- The first Aztec since at least 1996-97 to have at least 34 points and 17 rebounds in a game (vs. Washington) and is the only player in Mountain West history to do it and shoot at least 50.0 percent.
- The second Division I player over the last 10 seasons to score 20+ points on at least 55.0 percent shooting in the first five games of a season, joining Obi Toppin in 2019-20 who did it en route to the Wooden Award.
- The first Mountain West player ever to average 25.0+ points and 10.0+ rebounds over his first five games of a season.
- Became the seventh Aztec since 1996-97 with at least 27 points and 10 rebounds & repeated it two games later (10th & 11th occasions
  overall for the Aztecs) and the first since Jalen McDaniels had 30 and 13 vs. UNLV on Jan. 26, 2019.
- One of two players nationally in 2022-23 to compete in at least 30 games with no more than one start, who shot at least 48.0 percent from
  the field, grabbed at least 200 rebounds and averaged at least 7.9 points per game.
- In six NCAA Tournament games, averaged 7.8 points, shooting 43.5 percent (20-of-46) from the field, and 6.0 rebounds per game.
- Has nine double doubles in 21 games this year and all 11 of his career double doubles have come in the 60 games of his Aztec career.
- First player in the Dutcher/Fisher era to score at least 20 points in each of the opening five games of a season.
- Averaged 5.1 pts & 3.6 rebs in his first three seasons, in his last 21 games he is averaging 20.3 points and 8.6 rebounds.
- Is the second Aztec to grab at least 12 boards and score two or fewer points in a game since the start of the 1996-97 season (also: Josh Davis vs. Fresno State - January 15, 2014, 13 rebounds, 0 points).
- One of 11 Aztecs, since the start of the Dutcher/Fisher era (1999-00), to have a game with at least 11 free throw attempts in which he shot at least .900 from the line.
- At Stanford (11/15/22), shot 75.0 percent (6-of-8 FG) and scored 14 points. It was the first time in his career he shot at least 75
  percent on a minimum of 8 FGAs.
- In 59 career games in which he grabs at least 5 rebounds, his team has a 45-14 record, and he is 34-7 as an Aztec when he does it.
- In 32 of his 40-career double digit scoring games have come in 60 games as an Aztec, incl. a career-high 34 vs. Washington (11/19).
- Totaled five double figure scoring contests in 53 games at TCU & three in 26 games at Ohio State. Has 32 in his 60 SDSU contests.

#### Junior Guard Reese Waters

**2023-24:** 11.7 points, 3.8 rebounds, 1.2 assists, 43.7 FG%, 42.0 3FG%, 92.7 FT%

MW: 7.9 points, 3.4 rebounds, 0.7 assists, 38.8 FG%, 36.7 3FG%, 72.7 FT%

Career: 7.5 points, 2.6 rebounds, 0.8 assists, 43.5 FG%, 37.6 3FG%, 84.7 FT%

2023-24 - SoCal Showcase Most Valuable Player, Oscar Robertson Award National Player of the Week (Jan. 3), Mountain West Player of the Week (Jan. 2), Preseason Mountain West Newcomer of the Year 2022-23 - Pac-12 Sixth Player of the Year

- Has scored in double figures in 16 of the last 24 games, including 14-of-22 to start his Aztec career.
- Recorded his first collegiate double double with 11 points & 12 rebounds vs. UC Irvine (12/9).
- Each of Waters' 12 boards vs. UC Irvine came on the defensive glass and he joined Trey Kell (March 1, 2017 vs. Air Force) as the only Aztecs in the Dutcher/Fisher era to have a game of at least 12 rebounds without at least one coming on the offensive glass.
- If he met the minimum of 2.5 free throws per game, would rank No. 7 in free throw percentage (.927; 51-of-55) in the nation and attempted more free throws (43) without a miss to start the season than any player in the country.
- A starter in 20-of-22 games as an Aztec, a career best & his current run of seven starts matches his career-high.
- One of four players in the nation in the past two seasons to have shot at least .439 from the field, .359 from the distance, and .809 from
  the line while playing in at least 62 games and starting no more than eight times.
- With 24 points, including 10-of-10 from the line, vs. California, becomes the eighth Aztec to score at least 20 points in a game and be
  perfect from the line with a minimum of 10 free throw attempts in the Dutcher/Fisher era.
- In his last 29 games (seven as a Trojan), has averaged 11.7 points on 44.2 percent shooting from the floor, including 42.7 percent from the bonus distance, 4.0 rebounds and 1.1 assists.
- Shot 40.0 percent or better in 15-of-29 appearances in 2022-23 and 11-of-22 games as an Aztec.
- Has knocked down multiple 3-pointers in 24 college games and his team is 18-6 when he does.
- In the 22 career games (18-4) in which he records at least two assists, he is averaging 11.2 points, 2.7 rebounds and 2.3 assists.
- In his first 45 career games, averaged 4.0 points, 1.6 rebounds & 0.4 assists vs. the last 49 games in which those numbers have gone up to 10.7 points, 3.5 rebounds & 1.2 assists, which includes 11.7 points, 3.8 rebounds and 1.2 assists in 22 games as an Aztec.
- Among 24 players in the Pac-12 last year who played in at least 29 games w/no more than 8 starts, his 9.8 pts ranked No. 1 in the league.

#### Senior Guard Micah Parrish

**2023-24:** 10.1 points, 4.0 rebounds, 1.7 assists, 42.5 FG%, 32.6 3FG%, 69.1 FT%

MW: 10.1 points, 3.4 rebounds, 1.1 assists, 42.7 FG%, 25.6 3FG%, 84.2 FT%

Career: 9.4 points, 4.8 rebounds, 1.2 assists, 44.1 FG%, 34.6 3FG%, 75.0 FT%

2023-24 - Continental Tire Main Event All-tournament Team

2021-22 - Horizon League All-Defensive Team

In the GCU game passed the 1,000-career point milestone (1,130 total entering the Air Force game).

| SDSU AS A                       | NATION          | IALLY R            | ANKED        | TEAM                     |    | ued)   |
|---------------------------------|-----------------|--------------------|--------------|--------------------------|----|--------|
| Date*                           | AP              | Pts.               | CO           | Rcrd.                    | W  | /ks.   |
| 2014-15 season - 7              | 7 weeks   H     | ighest Rank        | :: 13        |                          |    |        |
| Oct. 31, 2014                   | 16              | 560                | 17           | 0-0                      | PS | 17     |
| Nov. 17, 2014                   | 16              | 564                | 16           | 1-0                      |    | 18     |
| Nov. 24, 2014                   | 15              | 736                | 15           | 3-0                      |    | 19     |
| Dec. 1, 2014                    | 13              | 784                | 14           | 5-1                      |    | 20     |
| Dec. 8, 2014                    | 18              | 390                | 16           | 6-2                      |    | 21     |
| Dec. 15, 2014                   | 19              | 424                | 17           | 7-2                      |    | 22     |
| Feb. 23, 2015                   | 24              | 117                | 22           | 22-6                     |    | 1      |
| <b>2019-20</b> season - 1       | 5 weeks         | Highest Rar        | ık: 4   Find | ıl Rank: 6               |    |        |
| Dec. 9, 2019                    | 25              | 197                | 24           | 10-0                     |    | 1      |
| Dec. 16, 2019                   | 20              | 431                | 20           | 10-0                     |    | 2      |
| Dec. 23, 2019                   | 15              | 763                | 14           | 12-0                     |    | 3      |
| Dec. 30, 2019                   | 13              | 780                | 12           | 13-0                     |    | 4      |
| Jan. 6, 2020                    | 7               | 1,130              | 7            | 15-0                     |    | 5      |
| Jan. 13, 2020                   | 7               | 1,266              | 6            | 17-0                     |    | 6      |
| Jan. 20, 2020                   | 4               | 1,422              | 4            | 19-0                     |    | 7      |
| Jan. 27, 2020                   | 4               | 1,408              | 4            | 21-0                     |    | 8      |
| Feb. 3, 2020                    | 4               | 1,447              | 4            | 23-0                     |    | 9      |
| Feb. 10, 2020                   | 4               | 1,422              | 4            | 24-0                     |    | 10     |
| Feb. 17, 2020                   | 4               | 1,404              | 4            | 26-0                     |    | 11     |
| Feb. 24, 2020                   | 5               | 1,287              | 5            | 26-1                     |    | 12     |
| March 2, 2020                   | 5               | 1,375              | 5            | 28-1                     |    | 13     |
| March 9, 2020                   | 6               | 1,261              | 6            | 30-2                     |    | 14     |
| March 18, 2020                  | 6               | 1,279              | 6            | 30-2                     | F  | 15     |
| 2020 21                         | 7ala   U        | :uhaat Daul        | 14           |                          |    |        |
| 2020-21 season - 7              | weeks   n<br>24 | ignesi kank<br>123 |              | 4.0                      |    | 1      |
| Dec. 7, 2020                    | 24<br>18        | 123<br>455         | 20           | 4-0                      |    | 2      |
| Dec. 14, 2020                   |                 |                    | 20<br>23     | 5-0<br>6-1               |    | 1      |
| Dec. 28, 2020                   | 25              | <br>75             |              |                          |    |        |
| Feb. 15, 2021                   |                 |                    | <br>2E       | 15-4<br>17-4             |    | 1<br>2 |
| Feb. 22, 2021<br>March 1, 2021  | 22<br>19        | 222<br>406         | 25<br>21     | 17- <del>4</del><br>19-4 |    | 3      |
|                                 | 19              | 462                | 19           |                          |    | 4      |
| March 8, 2021<br>March 15, 2021 | 16              | 402<br>521         | 18           | 20-4<br>23-4             | F  | 5      |
| MUICII 13, 2021                 | 10              | JZI                | 10           | 23-4                     | Г  | J      |
| 2022-23 season - 1              |                 | -                  |              |                          |    |        |
| Oct. 17, 2022                   | 19              | 394                | 20           | 0-0                      | PS | 1      |
| Nov. 14, 2022                   | 17              | 524                | 19           | 2-0                      |    | 2      |
| Nov. 21, 2022                   | 17              | 601                | 19           | 4-0                      |    | 3      |
| Nov. 28, 2022                   | 24              | 189                | 24           | 4-2                      |    | 4      |
| Dec. 5, 2022                    | 22              | 265                | 22           | 6-2                      |    | 5      |
| Jan. 9, 2023                    | 23              | 222                | 25           | 12-3                     |    | 1      |
| Jan. 30, 2023                   | 22              | 170                |              | 17-4                     |    | 1      |
| Feb. 6, 2023                    | 25              | 96                 | 23           | 18-5                     |    | 2      |
| Feb. 13, 2023                   | 21              | 271                | 20           | 20-5                     |    | 3      |
| Feb. 20, 2023                   | 22              | 336                | 20           | 21-5                     |    | 4      |
| Feb. 27, 2023                   | 18              | 552                | 19           | 23-5                     |    | 5      |
| March 6, 2023                   | 20              | 370                | 20           | 24-6                     |    | 6      |
| March 13, 2023                  | 18              | 550                | 18           | 27-6                     | F  | 7      |
| April 4, 2023                   |                 |                    | 2            | 32-7                     | F  |        |
| 2023-24 season - 5              | weeks   H       | ighest Rank        | :: 17        |                          |    |        |
| Oct. 16, 2023                   | 17              | 529                | 15           | 0-0                      | PS | 1      |
| Dec. 4, 2023                    | 25              | 168                |              | 7-1                      |    | 1      |
| Jan. 8, 2024                    | 19              | 386                | 19           | 13-2                     |    | 1      |
| Jan. 15, 2024                   |                 |                    | 24           | 14-3                     |    | 2      |
| Feb. 5, 2024                    | 24              | 141                | 24           | 17-5                     |    | 1      |
|                                 |                 |                    |              |                          |    |        |

<sup>\* -</sup> indicates date of poll. PS - preseason ranking. F - final ranking.

#### TO 1.000-POINTS & BEYOND

Below is the list of current Aztecs who have scored 700 or more points in their college careers.

| Rk. | Player           | Points (at SDSU) |
|-----|------------------|------------------|
| 1.  | Darrion Trammell | 1,543 (533)      |
| 2.  | Micah Parrish    | 1,130 (513)      |
| 3.  | Jaedon LeDee     | 1,027 (735)      |
| 4.  | Lamont Butler    | 870 (870)        |
| 5.  | Jay Pal          | 731 (118)        |

#### AZTEC SINGLE-SEASON DOUBLE DOUBLES

Below is the list of the most Aztec single-season double doubles since the start of the 1975-76 season.

| Rk. | Player                | Year    | No.      |
|-----|-----------------------|---------|----------|
| 1.  | Kawhi Leonard (So.)   | 2010-11 | 23       |
|     | Michael Cage (Sr.)    | 1983-84 | 23<br>23 |
|     |                       |         |          |
| 11. | Jalen McDaniels (So.) | 2018-19 | 11       |
|     | Gerald Murray (Sr.)   | 1986-87 | 11       |
| 13. | Marcus Slaughter      | 2004-05 | 10       |
|     | Roy Kruiswyk (Sr.)    | 1997-98 | 10       |
|     | Keith Smith (Jr.)     | 1981-82 | 10       |
|     | Michael Cage (So.)    | 1981-82 | 10       |
|     | Michael Cage (Fr.)    | 1980-81 | 10       |
|     | Eddy Gordon (So.)     | 1979-80 | 10       |
|     |                       |         |          |
|     | Jaedon LeDee (Sr.)    | 2023-24 | 9        |

#### AZTECS IN THE NCAA TOP-100 (through Feb. 4)

#### **TEAM RANKINGS**

| Three-Point Percentage Defense (No. 23) |        |
|---|--------|
| W/L Percentage (No. 26)                 | 773    |
| Field Goal Percentage Defense (No. 42)  | 407    |
| Free Throws Made per Game (No. 51)      | 16.1   |
| Scoring Margin (No. 60)                 | +8.9   |
| Free Throw Attempts per Game (No. 63)   |        |
| Scoring Defense (No. 66)                | 67.3   |
| Turnover Margin (No. 82)                | +1.8/g |
| Rebound Margin (No. 81)                 | +3.9/g |
| Steals per Game (No. 92)                | 7.5    |
| Turnovers per Game (No. 96)             | 11.1   |
|   |        |

#### **PLAYER RANKINGS**

| Lamont Butler (Guard)             |        |
|-----------------------------------|--------|
| Assist-to-Turnover Ratio (No. 58) | 2.59:1 |
| Jaedon LeDee (Forward)            |        |
| Free Throw Attempts (No. 17)      | 162    |
| Points per Game (No. 24)          | 20.3   |
| Free Throws (No. 25)              | 118    |
| Double Doubles (No. 25)           | 9      |

Field Goals (No. 31).....

Offensive Rebounds per Game (No. 32) .....

Rebounds (No. 73) .....

Points (No. 38).....

Field Goal Percentage (No. 55)

- Is one of six active players, who began their career in 2020-21, with at least 1,130 points, 575 rebounds and 155 steals in their careers.
- At UCSD (12/1) recorded first double double as an Aztec (15 pts, 10 rebs) & the fifth of his career, but it was the first in a winning effort.
- Averaged 6.3 points and 5.0 rebounds per game in the NCAA Tournament with shooting splits of 29.3 pct. FG (12-of-41), 29.3 pct. 3PFG
  (7-of-26) and 70.0 pct. FT (7-of-10).
- In 10 true road games last year, averaged 8.2 pts on 44.8 percent shooting, including 50.0 percent from the bonus distance.
- Five 3-pointers vs. Cal State Fullerton (11/6) matches a single game career-high.
- Hit the game-winner against UC Irvine (11/29/22) when he drained a 3-pointer from the corner with 2.4 seconds left, putting the Aztecs
  up 71-69 to seal a 72-69 victory & a game-winning layup vs. the Anteaters (12/9/23) with 11 seconds to play in a 63-62 victory.
- In 24 games as an Aztec in which he's hit multiple 3-pointers, the team is 20-4 and he is shooting 48.5 percent from the floor (97-of-200) and .483 (58-of-120) from beyond the arc.
- In the 32 games in which he has grabbed at least four rebounds, the Aztecs are 27-5.

#### Senior Guard Lamont Butler

**2023-24:** 9.4 points, 2.2 rebounds, 3.4 assists, 43.2 FG%, 30.8 FG%, 50.0 FT%

MW: 11.6 points, 2.6 rebounds, 3.3 assists, 49.4 FG%, 32.1 3FG%, 63.3 FT%

Career: 7.5 points, 2.2 rebounds, 2.6 assists, 41.3 FG%, 32.5 3FG%, 66.4 FT%

2023-24 - Preseason All-Mountain West

2023 - NCAA All-Tournament Team, NCAA South Regional All-Tournament Team, Mountain West All-Defensive Team, Third-team All-Mountain West

2021-22 - Mountain West All-Defensive Team, Paycom Wooden Legacy All-Tournament Team

- Knocked down two game-winning buzzer-beaters in 2022-23: at New Mexico & vs. Florida Atlantic to send the Aztecs to the national championship game.
- The only player in Final Four history to hit a game-winning buzzer beater, when his team was trailing.
- In eight career NCAA tournament games, has 67 points (8.4 ppg), 28 rebounds (3.5 rpg) and 24 assists (3.0 apg) in 24.5 minutes.
- In his first two seasons, 55 total games, had 12 double figure scoring games, versus 24 in his last 61 games.
- Recorded career-highs in rebounds (7) and assists (7) vs. UNLV (Feb. 11, 2023).
- The team is 91-25 in games in which he has played and is 68-19 in his starts.
- In MW games last year, he averaged 8.6 pts. on 56-of-142 (39.4percent) from the field, 20-of-59 (33.9 percent) from beyond the arc and 23-of-28 (82.1 percent) from the line.
- With 23 points without a turnover vs. Wyoming (1/7/22 & 1/23/24), is the sixth Aztec, since the inception of the Mountain West, to score at least 23 points without turning the ball over and is the third Aztec to do it multiple times (also: Xavier Thames & Aerick Sanders).
- Since the start of the Dutcher/Fisher era (1999-00) he is just the second Aztec to have four steals and a 6:1 assist-to-turnover ratio in a game (also Deandre Moore vs. Wyoming on March 1, 2001). He did it in the season opener vs. Cal State Fullerton (11/7).
- Dished out six assists without a turnover at Stanford (11/15/22) & at Grand Canyon (12/5/23).
- When he totals at least four assists and one or fewer turnovers, the team is 15-1 and all those wins have come when he starts.
- In games in which he has one or fewer turnovers San Diego State has a 51-9 record & in games in which he has started and recorded one
  or fewer turnovers, SDSU is 33-7.
- Has 17 games of three or more steals and in those contests San Diego State has an 16-1 record.
- SDSU has won 23 of its last 25 games in which Butler has shot at least 50.0 percent and for his career the Aztecs are 39-6 when he
  makes at least half of his field goal attempts.
- Was the only Aztec true freshman (2020-21) to start back-to-back games since Nathan Mensah on March 15 & 16, 2019 and is just the
  third freshman in the last five seasons to start a game for SDSU (Matt Mitchell & Nathan Mensah).
- Scored a then-best 16 points (6-of-6 FG & 3-of-3 3FG) vs. Georgetown in the semifinal of the Paycom Wooden Legacy (the first SDSU
  player in 26 seasons to post a perfect night shooting from the field with at least six field goal attempts and at least three 3-point field
  goal attempts).

#### Senior Guard Darrion Trammell

2023-24: 8.0 points, 2.2 rebs, 2.3 assists, 37.9 FG%, 28.8 3FG%, 79.5 FT%

MW: 8.4 points, 2.8 rebounds, 2.0 assists, 41.7 FG%, 27.3 3FG%, 84.6 FT%

**Career:** 13.8 points, 3.0 rebounds, 3.9 assists, 39.1 FG%, 32.8 3FG%, 81.5 FT%

2023 - South Region Most Outstanding Player, NCAA South Regional All-Tournament Team, MW Player of the Week (Nov. 14)

2021-22 - 1st-team NABC All District 6, 1st-team All-WAC, WAC All-Defensive Team, WAC All-Tournament Team

- Is the only active player to have scored at least 1,540 points, dished out at least 435 assists, had 190 steals, and committed no more than 252 turnovers since the start of the 2020-21 season.
- When he totals at least four assists in a game, his team is 49-15, but as an Aztec he is 20-3 when he does it.
- In four games in the South Regional, averaged 12.8 points, 4.0 rebounds w/a .413 shooting percentage, including .381 from the bonus
  distance & hit the game winning FT to send SDSU to the Final Four.
- Can play both point and shooting guard, score from all three levels & in 112 career games, has 75 in which he has scored at least 10 points and his team is 52-23 in those contests.
- In six NCAA Tournament games last year, averaged 11.5 points, 3.7 rebounds and 0.8 assist per game.
- Scored 19 points (6.3 avg.) with 8 rebounds (2.7 avg.) in the Mountain West Tournament (3 games).
- Versus Cal State Fullerton (11/7/22) became the first Aztec to shoot at least .857 (6-of-7 FG), with a minimum six made field goals, in an SDSU debut since the start of the 1996-97 season.
- Seven (7) assists vs. Boise State (2/3/23) was a season high last year & six (6) vs. Long Beach State is his high this season.
- The only player in the MW with at least 110 assists, at least 46 steals, and no more than 59 turnovers in 2022-23.
- One of seven active players in Division I, since the start of the 2020-21 campaign, who has shot at least 81.5 percent from the line with a minimum of 490 attempts.
- Only active player in the nation to score at least 1,540 points, while shooting at least 39.0 percent, getting 190 steals and dishing out at least 435 assists since the start of 2020-21.
- Only active player under 5' 11" in the nation, who since the start of 2020-21 has at least 435 assists, 190 steals and 15 blocked shots.
- One of four players in Division I who totaled at least 539 points, dished out at least 157 assists and had a 1.73:1 assist-to-turnover ratio
  and if you add his 5-10 height to the mix, he is the only player to accomplish those statistics in 2021-22.

| 2023-24 SAN DIEGO STATE ALPHABETICAL ROSTER |                     |       |      |     |       |      |       |     |     |  |  |  |  |
|---|---------------------|-------|------|-----|-------|------|-------|-----|-----|--|--|--|--|
| Most R                                      | ecent Division I Se | ason  |      |     |       |      |       |     |     |  |  |  |  |
| No.   | Name                | Pos.  | Ht.  | Wt. | Yr.   | Exp. | PPG   | RPG | APG | Hometown (High School/Previous School)                       |  |  |  |
| 2   | Cade Alger          | F     | 6-9  | 196 | *Sr.  | SQ   | 7.4   | 3.6 | 0.6 | Oakdale, Calif. (Ripon Christian High/Seattle U)             |  |  |  |
| 5   | Lamont Butler       | G     | 6-2  | 205 | Sr.   | 3L   | 8.7   | 2.7 | 3.2 | Moreno Valley, Calif. (Riverside Poly High)                  |  |  |  |
| 21  | Miles Byrd          | G     | 6-7  | 185 | So.   | SQ   | 4.3   | 0.5 | 1.5 | Stockton, Calif. (Lincoln High)                              |  |  |  |
| 10  | B.J. Davis          | G     | 6-2  | 165 | Fr.   | HS   |       |     |     | Modesto, Calif. (Modesto Christian High)                     |  |  |  |
| 0   | Magoon Gwath        | F     | 7-0  | 190 | Fr.   | HS   |       |     |     | Euless, Texas (Veritas Prep (Ca.))                           |  |  |  |
| 40  | Miles Heide         | F     | 6-10 | 224 | Fr.   | HS   |       |     |     | North Bend, Wash. (Mount Si High)                            |  |  |  |
| 11  | Demarshay Johnson   | Jr. F | 6-10 | 205 | So.   | SQ   | 0.9   | 0.6 | 0.1 | Oakland, Calif. (Salesian College Prep)                      |  |  |  |
| 8   | Cameron Lawin       | G     | 6-3  | 180 | R-Fr. | RS   |       |     |     | Chicago, Ill. (Orr Academy)                                  |  |  |  |
| 13  | Jaedon LeDee        | F     | 6-9  | 240 | *Sr.  | 1L   | 7.9   | 5.3 | 0.9 | Houston, Texas (The Kincaid School/Ohio State/TCU)           |  |  |  |
| 32  | Desai Lopez         | G     | 6-3  | 195 | Jr.   | TR   |       |     |     | Fremont, Calif. (Saint Francis High/College of San Mateo)    |  |  |  |
| 4   | Jay Pal             | F     | 6-9  | 185 | *Sr.  | TR   | ^12.3 | 6.9 | 1.4 | Omaha, Neb. (Omaha Central High/Jacksonville State/Campbell) |  |  |  |
| 3   | Micah Parrish       | G/F   | 6-6  | 195 | Sr.   | 1L   | 7.4   | 3.6 | 0.6 | Detroit, Mich. (River Rouge High/Oakland University)         |  |  |  |
| 42  | Ryan Raad           | G     | 6-5  | 190 | Fr.   | HS   |       |     |     | La Crescenta, Calif. (Crescenta Valley High)                 |  |  |  |
| 25  | Elijah Saunders     | F     | 6-8  | 225 | So.   | SQ   | 0.9   | 1.1 | 0.5 | Phoenix, Ariz. (Sunnyslope High)                             |  |  |  |
| 24  | Ryan Schwarz        | G     | 6-1  | 175 | Jr.   | HS   |       |     |     | Orinda, Calif. (Miramonte High)                              |  |  |  |
| 12  | Darrion Trammell    | G     | 5-10 | 175 | *Sr.  | 1L   | 9.8   | 2.4 | 2.9 | Marin City, Calif. (St. Ignatius High/CCSF/Seattle U)        |  |  |  |

<sup>3.2</sup> ^ - Stats from the final full season at his previous Division I institution. \* - utilizing the extra year of eligibility offered by the NCAA due to COVID-19. + - Will sit out the 2021-22 season due to NCAA transfer rules

1.1

Long Beach, Calif. (St. Bernard High/Southern California)

#### 2023-24 SAN DIEGO STATE NUMERICAL ROSTER

G

6-6

Reese Waters

212

Sr.

| Most R | ecent Division I Se | eason   |      |     |       |      |       |     |     |  |
|--------|---------------------|---------|------|-----|-------|------|-------|-----|-----|--|
| No.    | Name                | Pos.    | Ht.  | Wt. | Yr.   | Exp. | PPG   | RPG | APG | Hometown (High School/Previous School)   |
| 0      | Magoon Gwath        | F       | 7-0  | 190 | Fr.   | HS   |       |     |     | Euless, Texas (Veritas Prep (Ca.))   |
| 2      | Cade Alger          | F       | 6-9  | 196 | *Sr.  | SQ   | 0.7   | 0.2 | 0.0 | Oakdale, Calif. (Ripon Christian High/Seattle U)                               |
| 3      | Micah Parrish       | G/F     | 6-6  | 195 | Sr.   | 1L   | 7.4   | 3.6 | 0.6 | Detroit, Mich. (River Rouge High/Oakland University)                           |
| 4      | Jay Pal             | F       | 6-9  | 185 | *Sr.  | TR   | ^12.3 | 6.9 | 1.4 | Omaha, Neb. (Omaha Central High/Jacksonville State/Campbell)                   |
| 5      | Lamont Butler       | G       | 6-2  | 205 | Sr.   | 3L   | 8.7   | 2.7 | 3.2 | Moreno Valley, Calif. (Riverside Poly High)                                    |
| 8      | Cameron Lawin       | G       | 6-3  | 180 | R-Fr. | RS   |       |     |     | Chicago, Ill. (Orr Academy)  |
| 10     | B.J. Davis          | G       | 6-2  | 165 | Fr.   | HS   |       |     |     | Modesto, Calif. (Modesto Christian High)                                       |
| 11_    | Demarshay Johnson   | ı Jr. F | 6-10 | 205 | So.   | SQ   | 0.9   | 0.6 | 0.1 | Oakland, Calif. (Salesian College Prep)  |
| 12     | Darrion Trammel     | l G     | 5-10 | 175 | *Sr.  | 1L   | 9.8   | 2.4 | 2.9 | Marin City, Calif. (St. Ignatius High/City College of San Francisco/Seattle U) |
| 13     | Jaedon LeDee        | F       | 6-9  | 240 | *Sr.  | 1L   | 7.9   | 5.3 | 0.9 | Houston, Texas (The Kincaid School/Ohio State/TCU)                             |
| 14     | Reese Waters        | G       | 6-6  | 212 | Sr.   | TR   | ^9.8  | 3.2 | 1.1 | Long Beach, Calif. (St. Bernard High/Southern California)                      |
| 21     | Miles Byrd          | G       | 6-7  | 185 | So.   | SQ   | 4.3   | 0.5 | 1.5 | Stockton, Calif. (Lincoln High)  |
| 24     | Ryan Schwarz        | G       | 6-1  | 175 | Jr.   | HS   |       |     |     | Orinda, Calif. (Miramonte High)  |
| 25     | Elijah Saunders     | F       | 6-8  | 225 | So.   | SQ   | 0.9   | 1.1 | 0.5 | Phoenix, Ariz. (Sunnyslope High)   |
| 32     | Desai Lopez         | G       | 6-3  | 195 | Jr.   | TR   |       |     |     | Fremont, Calif. (Saint Francis High/College of San Mateo)                      |
| 40     | Miles Heide         | F       | 6-10 | 224 | Fr.   | HS   |       |     |     | North Bend, Wash. (Mount Si High)  |
| 42     | Ryan Raad           | G       | 6-5  | 190 | Fr.   | HS   |       |     |     | La Crescenta, Calif. (Crescenta Valley High)                                   |

<sup>^ -</sup> Stats from the final full season of competition at previous Division I institution \* - Utilizing extra year of eligibility offered by the NCAA due to COVID-19

Head Coach: Brian Dutcher (Minnesota, 1982), Seventh Season (25th Season Overall at SDSU)

**Assistant Coaches:** David Velasquez (San Diego State, 2007), 11th Season (22nd Season Overall at SDSU)

Chris Acker (Chaminade, 2004), Fifth Season (Fifth Season Overall at SDSU) JayDee Luster (Wyoming, 2011) Third Season (Third Season Overall at SDSU) Mark Fisher (Michigan, 2001), 11th Season (22nd Season Overall at SDSU) Matt Soria (San Diego State, 2002), 17th Season (24th Season Overall at SDSU) Aguek Arop (San Diego State, 2022), First Season (First Season Overall at SDSU)

**Director of Player Development: Graduate Assistant:** Ali Tavakol (San Diego State, 2022) Second Season (Second Season Overall at SDSU) **Assistant Director of Athletic Medicine:** Sergio Ibarra (Alfred University, 2006), Eighth Season (Eighth Season Overall at SDSU)

**Assistant Director of Strength & Conditioning:** Daniel Marshall (Arizona, 2008), First Season (First Season Overall at SDSU)

#### **PRONUNCIATIONS**

Assistant to the Head Coach:

**Assistant A.D. - Director of Operations:** 

Cade Alger Miles Heide Jaedon LeDee Micah Parrish Elijah Saunders **Darrion Trammell** AL-jer (like Alger Hiss) HIGH-dee JAY-den LUH-dee MIKE-uh ee-LIE-zhah SAWN-ders DAIRY-on truh-MEL

Magoon Gwath Ryan Raad Cam Lawin Desai Lopez Ryan Schwarz MAH-goon GA-wath lah-WEEN DEH-sigh SH-war-zz

# SDSU BROADCAST ROSTER

San Diego State vs. Air Force | Clune Arena | USAFA, Colo. | Feb. 6, 2024



# 0 <u>Magoon Gwath</u>

Forward 7-0, 190, Freshman - HS Euless, Texas Veritas Prep (Calif.)

PPG: - RPG: - APG: - FG%: - 3FG: - FT%: -



# Z Cade Alaer

Forward 6-9, 196, Senior - SQ Ripon, Calif. Ripon Christian High/Seattle U

PPG: **0.5** RPG: **0.5** APG: **0.3** FG%: **0.0** 3FG%: **0.0** FT%: **100** 



# 3 Micah Parrish

Guard 6-6, 195, Senior - 1L Detroit, Mich. River Rogue High/Oakland

PPG: 10.1 RPG: 4.0 APG: 1.7 FG%: 42.5 3FG%: 32.6 FT%: 69.1



# 4 Jay Pal

Forward 6-9, 185, Senior - TR Omaha, Neb. Omaha Central High/Campbell

PPG: **5.4** RPG: **3.5** APG: **0.6** FG%: **50.7** 3FG%: **40.9** FT%: **78.7** 



# 5 Lamont Butler

Guard 6-2, 205, Senior - 3L Moreno Valley, Calif. Riverside Poly High

PPG: **9.4** RPG: **2.2** APG: **3.4** FG%: **43.2** 3FG%: **30.8** FT%: **50.0** 



# 10 BJ Davis

Guard 6-2, 165, Freshman - HS Modesto, Calif. Modesto Christian High

PPG: 1.1 RPG: 0.6 APG: 0.1 FG%: 8.3 3FG%: 10.0 FT%: 83.3



# 11 Demarshay Johnson Jr.

Forward 6-10, 205, Sophomore - SQ Oakland, Calif. Salesian College Prep

PPG: **0.6** RPG: **1.3** APG: **0.1** FG%: **60.0** 3FG%: - FT%: **0.0** 



# 12 Darrion Trammell

Guard 5-10, 175, Senior - 1L Marin City, Calif. Saint Ignatius High/Seattle U

PPG: **8.0** RPG: **2.2** APG: **2.3** FG%: **37.9** 3FG%: **28.8** FT%: **79.5** 



# 13 Jaedon LeDee

Forward 6-9, 240, Senior - 1L Houston, Texas The Kinkaid School/Ohio State/TCU

PPG: **20.3** RPG: **8.6** APG: **1.5** FG%: **55.4** 3FG%: **38.7** FT%: **72.8** 



# 14 Reese Waters

Guard
6-6, 212, Junior - TR
Long Beach, Calif.
St. Bernard High/Southern California
PPG: 11.7 RPG: 3.8 APG: 1.2
FG%: 43.7 3FG%: 42.0 FT%: 92.7



# 21 Miles Byrd

Guard 6-7, 185, Sophomore - SQ Stockton, Calif. Lincoln High

PPG: **4.5** RPG: **2.6** APG: **0.7** FG%: **38.9** 3FG%: **27.9** FT%: **85.0** 



# 25 Elijah Saunders

Forward 6-8, 225, Sophomore - SQ Phoenix, Ariz. Sunnyslope High


PPG: **6.1** RPG: **4.1** APG: **1.1** FG%: **41.2** 3FG%: **30.3** FT%: **94.4** 



# 40 <u>Miles Heide</u>

Forward 6-10, 224, Freshman - HS North Bend, Wash. Mount Si High

PPG: **2.0** RPG: **2.4** BPG: **0.1** FG%: **60.6** 3FG%: **0.0** FT%: **30.8** 



Head Coach

Brian Dutcher

7th season (168-52, 87-28 MW)

<u>Honors</u>
USA Today National Coach of the Year
2x NABC Division I District 17 Coach of the Year
USBWA District IX Coach of the Year
2x MW Coach of the Year
Naismith Coach of the Year Finalist



Assistant Coach

Chris Acker
5th season (125-28, 65-14 MW)
Offensive emphasis

9th season as a Division 1 AC In 6 seasons as HC at Citrus College (92-9), and led Citrus to a California state title in 2008



Assistant Coach

JayDee Luster
3rd season (72-21, 34-10 MW)
Recruiting emphasis
8th season as a Division I AC



Assistant Coach

Dave Velasquez

11th season (273-90, 142-45 MW)

Defensive emphasis

22nd season overall at SDSU
In 2002-03 was a student manager, then
head manager, walk-on, scholarship athlete, director of player development and
now AC





# **BRIAN DUTCHER**

Head Coach Seventh Season ◆ 25th Season Overall at SDSU ◆ Minnesota, 1982

Brian Dutcher enters his seventh season as head coach after leading the Aztecs to six Mountain West title games, their conference-high 11th, 12th, 13th, 14th, 15th and 16th Mountain West titles and four trips to the NCAA tournament, including a run to the 2023 national championship game.

Dutcher, who ascended to head coach following Steve Fisher's retirement announcement on April 11, 2017, was on The Mesa for all of Fisher's 18 seasons. He held the title of associate head coach/head coach in waiting for six years and is the program's 15th head coach.

Over the course of his 24 years at San Diego State, Dutcher has helped the Aztecs reach the postseason 17 times, including 12 trips to the NCAA tournament, win a conference-best 16 Mountain West titles and record 18 seasons of at least 20 victories. He is the only coach in the 102-year history of San Diego State men's basketball to win at least 20 games in each of his first six seasons and his 151 victories are the most of any first-time Division I head coach who began at their current institution since the start of the 2017-18 season.

His .763-win percentage (151-47) entering the 2023-24 season is the best in program history, as is his .550-win percentage (11-9) against top-25 opposition.

In 2017-18, Dutcher's first roster as head coach featured a pair of seniors, Trey Kell and Malik Pope, that had won multiple league titles and had NCAA tournament experience. The Aztecs won six consecutive games to end the regular season and captured the program's 11th crown, the Mountain West tournament title, and returned to the NCAA tournament. Dutcher was the only first-year head coach to guide his team to the 2018 NCAA tourney and one of six to have won at least 20 games. SDSU finished the campaign with a 22-11 record, with the 22 wins representing the most by a first-year Aztec men's basketball head coach and the second-most among first-year coaches that season.

The 2018-19 season saw the Aztecs return to the Mountain West championship game after twice defeating nationally ranked Nevada, including a 65-56 victory over the Wolf Pack in the semifinal of the MW tournament. The team was 21-13, the 13th consecutive season with at least 19 victories.

In 2019-20, his squad ripped off a program-record 26 straight wins to open the season and peaked, for eight weeks, at No. 4 in both the AP and Coaches top-25 polls, before finishing the regular season at No. 6. The Aztecs went 30-2 on the year, including 17-1 in Mountain West play and Dutcher earned USA Today National Coach of the Year, Mountain West Coach of the Year (in both the coaches and media polls), NABC Division I District 17 Coach of the Year and USBWA District IX Coach of the Year. In addition, he was a finalists for the 2020 Werner Ladder Naismith Men's College Coach of the Year Award.

In program history, the team's 30 wins are the fifth most and its two defeats are the fewest. SDSU's 17 wins in MW play are the most in program history. Its one loss in league action is the fewest in the Aztecs' Division I era and equals the fewest since 1926-27, when it moved from junior college to the National Association of Intercollegiate Athletics (NAIA). San Diego State opened the 2019-20 league slate with a 15-game winning streak also which set a Mountain West record.

Led by junior guard and consensus All-American Malachi Flynn, who would be a first-round selection of the NBA Toronto Raptors, the team won the Continental Tires Las Vegas Invitational with a blowout victory over Creighton and a 16-point comeback win against Iowa in the championship game. In addition, the Aztecs handed Utah a 28-point loss in the Basketball Hall of Fame Classic, three days after the Utes beat No. 6 Kentucky.

In the COVID-affected season of 2020-21, the Aztecs were once again the cream of the Mountain West crop posting a 23-5 record, including a 14-3 mark in league play. San Diego State earned the league's regular season and tournament crowns an in the NCAA tournament were a 6-seed. For the second consecutive campaign, Dutcher was named Coach of the Year of both the Mountain West and NABC Division I District 17.

The Aztecs opened 2020-21 with a win over No. 22 UCLA and later won at No. 23 Arizona State. The team reached the MW title game for the fourth straight season earning a measure of revenge in the championship game, defeating Utah State, 68-57, which had had knocked them off in the previous two league title games.

The team was led by seniors Matt Mitchell and Jordan Schakel, who became the 34th and 35th players in program history, respectively, to score 1,000 points in their careers. Mitchell was named an honorable-mention AP All-American honors, Mountain West Player of the Year, first-team All-Mountain West, Mountain West All-Defensive Team, NABC first-team All-District 17, USBWA first-team All-District IX, Basketball Times West Coast All-District Team, Mountain West Tournament Most Valuable Player, Mountain West All-Tournament Team and was the sixth player, and first Aztec, in Mountain West history to earn Player of the Year & Tournament MVP in the same year. Schakel was second-team All-Mountain West, NABC second-team All-District 17 and a Mountain West All-Tournament Team honoree.

The 2021-22 campaign demonstrated that despite losing its top three scorers from the previous

season, the Aztecs reload while other programs rebuild. For the fifth consecutive year, Dutcher guided the Aztecs to 20-plus wins (23-9), and a bid to the NCAA tournament, the third since taking the helm of the program. If not for the cancellation of the 2020 NCAA tournament, SDSU, which was projected to be a No. 1 or No. 2 seed with a 30-2 record, the 2021-22 season would have marked the program's third straight, and fourth overall, NCAA appearance under Dutcher.

San Diego State authored a 79-49 dismantling of No. 20 Colorado State at Viejas Arena, the worst beating SDSU has ever handed to a ranked opponent, and a 63-58 win over the No. 23 Rams in the semifinal of the Mountain West Championship. Entering 2022-23, Dutcher was 5-0 against top-25 opponents in Viejas Arena and 9-6 overall against ranked teams.

Matt Bradley, a transfer from California, slipped seamlessly into the Aztecs offense, led the team in scoring, 16.9 points per game, and was named the Mountain West Newcomer of the Year, first-team All-Mountain West, second team NABC All-District 17 and earned both ESPN and NCAA March Madness National Player of the Week honors. In addition, sophomore guard Lamont Butler was a Mountain West All-Defensive Team designee and Chad Baker was the league's sixth man of the year.

The years leading to 2022-23 set the stage for men's basketball history. Following its 15th and 16th Mountain West Crowns, San Diego State earned a No. 5-seed in the NCAA Tournament and began the most epic run in program history. In its 10th appearance in the last 13 NCAA Tournaments, the Aztecs ended five multi-game win streaks in snapping the College of Charleston's 10-game win streak in the NCAA First Round and Furman's seven-game win streak in the second round. It then ended No. 1/2 Alabama's five-game win streak in the Sweet 16, Creighton's three-game win streak in the Elite 8 and Florida Atlantic's 11-game win streak in the Final Four.

### Brian Dutcher Year-By-Year (Division I Only)

34-Season Career Totals

|            |                   | Ove    | Overall |        | erence |   |
|------------|-------------------|--------|---------|--------|--------|---|
| Year       | School (Position) | W-L    | Pct.    | W-L    | Pct.   | Postseason/Championships  |
| 10 Seasons | at Michigan (AC)  | 233-98 | .704    | 111-67 | .624   | 8 NCAAs, 10 Postseason Appearances,<br>NCAA Champion (1989), NCAA Runner<br>Up (1992, 93) |

|            |                   | Ove     | rall | Confe   | rence |   |
|------------|-------------------|---------|------|---------|-------|---|
| Year       | School (Position) | W-L     | Pct. | W-L     | Pct.  | Postseason/Championships                |
| 1999-00    | SDSU (Asst. HC)   | 5-23    | .179 | 0-14    | .000  | •                                       |
| 2000-01    | SDSU (Asst. HC)   | 14-14   | .500 | 4-10    | .286  |   |
| 2001-02    | SDSU (Asst. HC)   | 21-12   | .636 | 7-7     | .500  | NCAA 1st round; MW Tournament           |
| 2002-03    | SDSU (Asst. HC)   | 16-14   | .533 | 6-8     | .429  | NIT second round                        |
| 2003-04    | SDSU (Asst. HC)   | 14-16   | .467 | 5-9     | .357  |   |
| 2004-05    | SDSU (Asst. HC)   | 11-18   | .379 | 4-10    | .286  |   |
| 2005-06    | SDSU (Asst. HC)   | 24-9    | .727 | 13-3    | .813  | NCAA 1st Round; MW RS, Tournament       |
| 2006-07    | SDSU (Asst. HC)   | 22-11   | .667 | 10-6    | .625  | NIT 2nd Round                           |
| 2007-08    | SDSU (Asst. HC)   | 20-13   | .606 | 9-7     | .563  | NIT 1st Round                           |
| 2008-09    | SDSU (Asst. HC)   | 26-10   | .722 | 11-5    | .688  | NIT Semifinals                          |
| 2009-10    | SDSU (Asst. HC)   | 25-9    | .735 | 11-5    | .688  | NCAA 1st Round; MW Tournament           |
| 2010-11    | SDSU (Asst. HC)   | 34-3    | .919 | 14-2    | .875  | NCAA Sweet 16; MW RS, Tournament        |
| 2011-12    | SDSU (HCIW)       | 26-8    | .765 | 10-4    | .714  | NCAA 2nd Round; MW RS                   |
| 2012-13    | SDSU (HCIW)       | 23-11   | .676 | 9-7     | .563  | NCAA 3rd Round                          |
| 2013-14    | SDSU (HCIW)       | 31-5    | .861 | 16-2    | .889  | NCAA Sweet 16; MW RS                    |
| 2014-15    | SDSU (HCIW)       | 27-9    | .750 | 14-4    | .778  | NCAA 3rd Round; MW Co-RS                |
| 2015-16    | SDSU (HCIW)       | 28-10   | .737 | 16-2    | .889  | NIT Semifinals; MW RS                   |
| 2016-17    | SDSU (HCIW)       | 19-14   | .576 | 9-9     | .500  |   |
| 18 Seasons | as Asst. Coach    | 386-209 | .648 | 168-114 | .596  | 8 NCAAs, 13 Postseason Appearances      |
| 2017-18    | SDSU (HC)         | 22-11   | .667 | 11-7    | .611  | NCAA 1st Round; MW Tournament           |
| 2018-19    | SDSU (HC)         | 21-13   | .617 | 11-7    | .611  |   |
| 2019-20    | SDSU (HC)         | 30-2    | .966 | 17-1    | .944  | MW Regular Season (postseason canceled) |
| 2020-21    | SDSU (HC)         | 23-5    | .821 | 14-3    | .824  | NCAA 1st Round, MW RS & Tournament      |
| 2021-22    | SDSU (HC)         | 23-9    | .719 | 13-4    | .765  | NCAA 1st Round                          |
| 2022-23    | SDSU (HC)         | 32-7    | .821 | 15-3    | .833  | NCAA title game, MW RS & Tournament     |
| 2023-24    | SDSU (HC)         | 17-5    | .773 | 6-3     | .667  |   |
| 6+ Seasons | as SDSU HC        | 168-52  | .764 | 87-28   | .757  | 4 NCAA, 6 MW Titles                     |
| 24 Seasons | at SDSU           | 554-261 | .680 | 255-142 | .642  | 12 NCAAs, 17 Postseason Appearances     |
|            |                   | Ove     | rall | Confe   | rence |   |
|            |                   | W-L     | Pct. | W-L     | Pct.  | Postseason                              |

21 NCAAs, 27 Postseason Appearances

#### **Points**

Season 2 vs. Saint Katherine (12/19/23)
Career 6 vs. Wyoming (1/30/21)

#### Rebounds

Season 2 vs. Saint Katherine (12/19/23)
Career 2 vs. Saint Katherine (12/19/23)
2 vs. Occidental (12/2/22)
2 at Air Force (1/24/21)

#### **Assists**

Season 1 vs. Saint Katherine (12/19/23) Career 1 vs. Saint Katherine (12/19/23)

#### Field Goals

#### Season Career

2 vs. Wyoming (1/30/21) 2 at Air Force (1/24/21)

#### **Field Goals Attempted**

Season 5 vs. Saint Katherine (12/19/23)
Career 5 vs. Saint Katherine (12/19/23)

#### **Three-Point Field Goals**

#### Season

Career 1 vs. Occidental (12/2/22)

1 vs. Cal State Fullerton (11/7/22)

#### **Three-Point FG Attempted**

eason 2 vs. Saint Katherine (12/19/23) Career 2 vs. Saint Katherine (12/19/23)

> 2 vs. Occidental (12/2/22) 2 vs. Long Beach State (11/30/21)

#### Free Throws

Season 2 vs. Saint Katherine (12/19/23) Career 2 vs. Saint Katherine (12/19/23)

2 vs. Wyoming (1/30/21)

#### **Free Throws Attempted**

Season 2 vs. Saint Katherine (12/19/23)
Career 2 vs. Saint Katherine (12/19/23)
2 vs. Wyoming (1/30/21)
2 at Air Force (1/24/21)

#### **Steals**

Season

Career 1 vs. Long Beach State (11/30/21) 1 vs. Georgetown (11/25/21)

#### **Blocked Shots**

Season Career

1 vs. UNLV (1/24/22)

#### Minutes Played

Season 7:50 vs. Saint Katherine (12/19/23)
Career 7:50 vs. Saint Katherine (12/19/23)

# 2 • CADE ALGER (AL-jer)

FORWARD • 6-9 • 196 • SENIOR - SQ OAKDALE, CALIF. (RIPON CHRISTIAN HIGH/SEATTLE U)

SDSU Record: 26-2 (.929) MW Record: 13-0 (1.000)

#### **Quick Hits**

- Earned a scholarship prior to 2023-24 after three years (24 appearances in the last three seasons)
  as a non-scholarship player.
- Utilizing the NCAA's offer of an additional year of eligibility due to the COVID-19 pandemic.
- His .833 field goal percentage (5-of-6), without minimums applied, was the highest on the squad in 2020-21.

#### As a Senior (2023-24 Season)

- Made his season debut vs. Saint Mary's (11/17).
- Logged a season-high two minutes against Point Loma Nazarene (11/27).
- Scored his first points of the season and recorded his first career assist vs. Saint Katherine (12/19).
- Played for two minutes against Fresno State (1/3).

#### As a Junior (2022-23 Season)

- Appeared in a career-high nine contests.
- Knocked down his first career 3-pointer vs. Cal State Fullerton (11/7).
- Scored his second career 3-pointer vs. Occidental, and hauled in 2 rebounds vs. Occidental (12/2).
- Was on the floor for a career-high 5:08 vs. Occidental.
- Attempted one shot vs. UConn (4/3) in the NCAA national championship game.

#### As a Sophomore (2021-22 Season)

- Appeared in seven games and played a total of 15 minutes, all of the bench.
- Sank 2-of-8 field goal attempts.
- Set single-season bests with a block vs. UNLV (1/24) and two steals, one each vs. Georgetown (11/25) and Long Beach State (11/30).
- Attempted the first three 3-pointers of his career, including a single-game high two vs. Long Beach State.

#### As a Redshirt Freshman (2020-21 Season)

- Made his collegiate debut vs. UC Irvine (11/27).
- Saw a season-high 3:44 of action vs. St. Katherine (12/2).
- Recorded his first collegiate points at Air Force (1/22).
- Scored four points and grabbed the first two rebounds of his career at Air Force (1/24).
- Went 2-of-2 from the floor & the line against Wyoming (1/30) to set a career-high w/ 6 pts.
- $\bullet$  Scored in back-to-back games (at Air Force 1/22 & 1/24) for the first time in his college career.
- Five consecutive appearances (Jan. 22 at Air Force-to-Feb. 8 vs. San Jose State) are a career-high.

#### As a Freshman at Seattle U (2019-20 Season)

Utilized his redshirt season.

#### **High School**

- A graduate of Ripon (Calif.) Christian High School.
- As a senior averaged 18.0 points, 13.2 rebounds and 3.0 assists (according to MaxPreps.com) and finished his career with more than 1,000 points.
- Led his team to a 20-11 record, 10-2 in Trans Valley League (TVL) play, and a berth in the CIF state tournament in 2018-19 and a two-time first-team All-TVL selection.
- In his senior year (2018-19) was named a first-team Front Row Preps All-Region and CalHiSports.
   com All-State performer as well as D5 Scholar Athlete of the Year.
- As a junior, led team to the CIF Sac-Joaquin Division 6 Section championship, was named Modesto Bee All-District Team and earned the CIF Sac-Joaquin Sportsmanship Award.
- Named team MVP as a sophomore and senior.

#### Opponent MP FG 3FG FT O-D-R PF TP A TO S CAL STATE FULLERTON at Brigham Young INJ LONG BEACH STATE DNP vs. Saint Marv's 0-0 0-0 0-0 0-0-0 0 0 1 0 vs. Washington DNP vs. California DNP POINT LOMA NAZARENI 0-0 0-0 0-0 0-0-0 1 0 0 0 0 at UC San Diego DNP at Grand Canyon DNP UC IRVINE INJ SAINT KATHERINE 0-5 0-2 2-2 1-1-2 0 2 1 0 0 STANFORD DNP at Gonzaaa DNP FRESNO STATE 0-0 0-0 0-0 0-0-0 0 0 0 0 0 DNP at San Jose State DNP at New Mexico DNP NEVADA DNP at Boise State DNP WYOMING DNP <u>at Colorado State</u> DNT UTAH STATE at Air Force at Nevada COLORADO STATE NEW MEXICO at Utah State at Fresno State SAN JOSE STATE

MISCELLANEOUS STATS/SAN DIEGO STATE RECORD

SDSU W/I

0-0

0-0

0-0

0-0

0-0

3-0

Long

28\*

28\*

Caree

SDSU W/L

0-0

0-0

0-0

0-0

0-0

25-2

2023-24 GAME-BY-GAME STATISTICS

# Consecutive Games Played Without Fouling Out 28 Scoring A Point At Least One Three-Pointer One Turnover or Less 28

\* - Denotes an active streak

Double-Figure Scoring

15-Point Games

Led SDSU in Scoring

Led SDSU in Assists

Multiple Three-Pointers

One Turnover or Less

Consecutive Games

Led SDSU in Rebounding

#### **HONORS**

#### 2020-21

Academic All-Mountain West

## **ALGER CAREER STATISTICS**

| ALUL  | ALOUR CARLLE STATISTICS |         |        |      |        |      |        |       |    |    |     |      |      |    |    |    |    |     |      |
|-------|-------------------------|---------|--------|------|--------|------|--------|-------|----|----|-----|------|------|----|----|----|----|-----|------|
| Year  | G-GS                    | MinAvg. | FG-FGA | Pct. | 3P-3PA | Pct. | FT-FTA | Pct.  | OR | DR | Reb | Avg. | PF-D | ΑT | TO | BS | ST | Pts | Avg. |
| 20-21 | 8-0                     | 17-2.1  | 5-6    | .833 | 0-0    | .000 | 3-5    | .600  | 2  | 0  | 2   | 0.3  | 1-0  | 0  | 1  | 0  | 0  | 13  | 1.6  |
| 21-22 | 7-0                     | 15-2.1  | 2-8    | .250 | 0-3    | .000 | 0-0    | .000  | 0  | 2  | 2   | 0.3  | 1-0  | 0  | 1  | 1  | 2  | 4   | 0.6  |
| 22-23 | 9-0                     | 18-2.0  | 2-5    | .400 | 2-5    | .400 | 0-0    | .000  | 0  | 2  | 2   | 0.2  | 2-0  | 0  | 0  | 0  | 0  | 6   | 0.7  |
| 23-24 | 4-0                     | 13-3.3  | 0-5    | .000 | 0-2    | .000 | 2-2    | 1.000 | 1  | 1  | 2   | 0.5  | 1-0  | 1  | 2  | 0  | 0  | 2   | 0.5  |
| TOTAL | 28-0                    | 59-2.1  | 9-24   | .375 | 2-10   | .200 | 5-7    | .714  | 3  | 5  | 8   | 0.3  | 5-0  | 1  | 4  | 1  | 2  | 25  | 0.9  |

Season 17 vs. Cal State Fullerton (11/6/23) Career 20 at Wright State (3/3/22)\* 20 vs. Cleveland State (2/26/22)\* 20 at Northern Kentucky (2/4/22)\*

#### Rebounds

10 at UC San Diego (12/1/23) Season 12 at West Virginia (11/9/21)\*
12 at Milwaukee (2/20/21)\* Career 12 vs. Cleveland State (2/5/21)\*

#### **Assists**

4 vs. Point Loma Nazarene (11/27/23) Season 4 vs. Saint Mary's (11/17/23) 4 vs. Point Loma Nazarene (11/27/23) 4 vs. Saint Mary's (11/17/23) Career

4 at Robert Morris (2/11/22)\* 4 vs. Michigan Dearborn (1/24/22)\* 4 vs. Ohio Christian (1/7/22)\*

4 vs. Cleveland State (3/9/21)\* 4 vs. Northern Kentucky (3/8/21)\*

#### Field Goals

6 at UC San Diego (12/1/23) 6 vs. Cal State Fullerton (11/6/23) 8 vs. Kennesaw State (12/12/22)

#### Field Goals Attempted

12 at UC San Diego (12/1/23) 14 vs. Purdue Fort Wayne (2/24/22)\* 14 at Northern Kentucky (2/4/22)\*

#### **Three-Point Field Goals**

5 vs. Cal State Fullerton (11/6/23) 5 vs. Cal State Fullerton (11/6/23) Career 5 vs. Wright State (2/18/22)\*

Three-Point FG Attempted
Season 8 at Colorado State (1/30/24) Career 10 vs. IUPUI (3/1/22)\*

#### Free Throws

6 vs. Saint Mary's (11/17/23) Season 11 at Robert Morris (2/13/21)\* Career

#### Free Throws Attempted

7 vs. Saint Mary's (11/17/23) 15 at Robert Morris (2/13/21)\* Season Career

#### <u>Steals</u>

4 at Grand Canyon (12/5/23) Season 4 vs. Cal State Fullerton (11/6/23) Career 4 - 9x; last: at GCU (12/5/23)

#### **Blocked Shots**

2 vs. Utah State (2/3/24) 2 vs. Wyoming (1/23/24) 2 vs. Long Beach State (11/14/23) Career 2 - 10x; last vs. Utah State (2/3/24)

37:11 vs. Washington (11/19/23) 48 at Milwaukee (2/20/21)\* - at Oakland

#### HONORS

#### 2023-24

Continental Tire Main Event All-Tournament Team

#### 2021-22

Horizon League All-Defensive Team

Horizon League All-Freshman Team Three-Time Horizon League Freshman of the Week

# MICAH PARRISH

GUARD/FORWARD • 6-6 • 195 • SENIOR - 1L ROCHESTER, MICH. (RIVER ROUGE HIGH/OAKLAND UNIVERSITY)

SDSU Record: 49-12 (.803) MW Record: 21-6 (.778)

#### **Quick Hits**

- First name pronounced MIKE-uh.
- A wing who can score from three levels, plays Aztec-level def. and is an accomplished
- Has two years of eligibility available.

## As a Senior (2023-24 Season)

- Scored in double figures & matched a career high w/ 2 blocks against Long Beach State
- Against Saint Mary's (11/17) recorded four assists for the first time as an Aztec.
- Versus Washington (11/19) reached double figure scoring for the fourth time in five
- Put together his first double-double as an Aztec at UC San Diego (12/1)
- Made the game winning shot with 11 seconds left to beat UC Irvine (12/9).
- Reached double figures for the seventh time in nine games at San Jose State (1/9).
- Matched a career-high with two blocks against Wyoming (1/23) and Utah State (2/3).

#### As a Junior (2022-23 Season)

- Hit the game-winner against UC Irvine (11/29) when he drained a 3-pointer from the corner with 2 seconds left, putting the Aztecs up 71-69 to seal the win.
- Set season-best in points (19), field goals (8) and matched a season-high with 13 field goal attempts (13) vs. Kennesaw State (12/12).
- Is the second Aztec (also: Winston Shepard) since at least 1999-00 to go scoreless from the floor, but be successful on at least 7 free throws without a miss (at Air Force, 1/21).
- Scored 16 points (6-for-11 FG, 2-for-5 3PFG) with 6 rebounds off the bench vs. Furman in the NCAA Second Round, including 14 in the first half.

#### As a Sophomore at Oakland (2021-22 Season)

Horizon League Rankings: No. 6 in steals per game, No. 7 in free-throw percentage, No. 8 in steals, No. 8 in minutes per game, No. 9 in free throws, No. 15 in minutes NCAA Rankings: No. 105 in steals per game, No. 115 in steals, No. 122 in minutes per

- game, No. 154 in free-throw percentage, No. 285 in free throws, No. 314 in minutes

   Reached double figure scoring in 19 games, including three times reaching a career high 20 points at Northern Kentucky (2/4), Cleveland State (2/26) and at Wright State
- Recorded two double doubles 10 points and 12 rebounds at West Virginia (11/9) and 15 points and 11 rebounds at Bowling Green (12/7)
- Shot at least 40.0 percent in 17 contests and 50.0 percent or better in 12 games.
- His 179 rebounds were the second most on the squad.
- Grabbed at least five boards in 20 games and the Golden Grizzlies were 14-6 in those
- Among 13 games with multiple assists, Oakland was 11-2 in those contests.
- Would have been the fourth player in the MW in 2021-22 to have scored 363 points, dished out 43 assists, and totaled 51 steals. Add in his 179 rebounds and he is one of two and the only one who will compete in the Mountain West in 2022-23.

# As a Freshman at Oakland (2020-21 Season)

<u>Horizon League Rankings:</u> No. 1 in steals, No. 3 in steals per game, No. 9 in minutes, No. 10 in offensive rebounds, No. 11 in rebounds, No. 14 in double doubles

NCAA Rankings: No. 34 in steals, No. 82 in steals per game, No. 137 in offensive rebounds, No. 186 in rebounds, No. 212 in minutes, No. 333 in double doubles

- Made his college debut at Xavier (11/25) grabbing eight rebounds, dishing out an assist and having three steals with two points.
- Shot over 40.0 percent in 21 games, over 50.0 percent in 19, over 60.0 percent in 15 and 70.0 percent or higher in nine.

#### **Trending**

- In road games this season, he is averaging 8.4 points, 4.3 rebounds and 1.0 assist per game.

  In Mountain West games this season, he is averaging 10.1 points, 3.4 rebounds and 1.1 assists per game.
- In 24 games as an Aztec in which he's hit multiple 3-pointers, the team is 20-4 and he is shooting 48.5% from the floor (97-of-200) and 48.3% (58-of-120) from beyond the arc.
- In the 32 games in which he has grabbed at least four rebounds, the Aztecs are 27-5.
- At UCSD (12/1) recorded first double double as an Aztec (15 pts, 10 rebs) & the fifth of his career, but it was the first in a winning effort.

  Is the only active player with at least 1,000 points, 500 rebounds, 130 made 3-pointers and 150 steals in their career in less than 3,500 minutes.

  In home games this season, he is averaging 11.1 points on 46.3% shooting (44-of-95), 4.1 rebounds and 2.0 assists per game.

| <b>PARI</b> |        |            |         |      |         |      |         |      |     |     |     |      |        |     |     | * - at | t Oakland |       |      |
|-------------|--------|------------|---------|------|---------|------|---------|------|-----|-----|-----|------|--------|-----|-----|--------|-----------|-------|------|
| Year        | G-GS   | MinAvg.    | FG-FGA  | Pct. | 3P-3PA  | Pct. | FT-FTA  | Pct. | OR  | DR  | Reb | Avg. | PF-D   | AT  | TO  | BS     | ST        | Pts   | Avg. |
| 20-21*      | 29-27  | 842-29.0   | 93-169  | .550 | 15-43   | .349 | 53-75   | .707 | 69  | 98  | 167 | 5.8  | 79-3   | 33  | 32  | 15     | 50        | 254   | 8.8  |
| 21-22*      | 30-30  | 1030-34.3  | 114-259 | .440 | 47-133  | .353 | 88-110  | .800 | 50  | 129 | 179 | 6.0  | 74-3   | 43  | 56  | 7      | 51        | 363   | 12.1 |
| 22-23       | 39-1   | 838-21.5   | 93-246  | .378 | 49-139  | .353 | 55-72   | .764 | 33  | 108 | 141 | 3.6  | 81-1   | 25  | 40  | 12     | 27        | 290   | 7.4  |
| 23-24       | 22-21  | 601-27.3   | 77-181  | .425 | 31-95   | .326 | 38-55   | .691 | 19  | 69  | 88  | 4.0  | 67-3   | 38  | 20  | 10     | 30        | 223   | 10.1 |
| TOTAL       | 120-79 | 3,304-27.5 | 377-855 | .441 | 142-410 | .346 | 234-312 | .750 | 171 | 404 | 575 | 4.8  | 301-10 | 139 | 148 | 44     | 158       | 1,130 | 9.4  |

| 2                   | 023 | -24 ( | SAMI | -BY- | GAN | NE STA | TIST | ICS |   |     |   |    |
|---------------------|-----|-------|------|------|-----|--------|------|-----|---|-----|---|----|
| Opponent            | GS  | MP    | FG   | 3FG  | FT  | O-D-R  | PF   | TP  | Α | TO  | s | В  |
| CAL STATE FULLERTON | *   | 21    | 6-8  | 5-6  | 0-2 | 0-6-6  | 4    | 17  | 3 | 1   | 4 | 0  |
| at Brigham Young    | *   | 27    | 2-4  | 1-3  | 0-1 | 0-6-6  | 5    | 5   | 1 | 4   | 1 | 0  |
| LONG BEACH STATE    | *   | 36    | 5-10 | 1-4  | 2-4 | 0-5-5  | 1    | 13  | 2 | 0   | 2 | 2  |
| vs. Saint Mary's    | *   | 31    | 2-7  | 1-3  | 6-7 | 0-5-5  | 1    | -11 | 4 | 1   | 1 | _1 |
| vs. Washington      | *   | 37    | 4-7  | 2-4  | 5-5 | 0-1-1  | 3    | 15  | 3 | 2   | 2 | 0  |
| vs. California      | *   | 34    | 3-9  | 1-1  | 1-3 | 0-3-3  | 3    | 8   | 1 | 0   | 2 | 0  |
| POINT LOMA NAZARENE | *   | 25    | 2-6  | 1-3  | 0-0 | 1-4-5  | 3    | 5   | 4 | 1   | 0 | 0  |
| at UC San Diego     | *   | 36    | 6-12 | 2-5  | 1-1 | 5-5-10 | 2    | 15  | 1 | 2   | 2 | 0  |
| at Grand Canyon     | *   | 31    | 3-10 | 3-7  | 1-4 | 1-2-3  | 4    | 10  | 1 | 0   | 4 | 0  |
| UC IRVINE           | *   | 34    | 4-9  | 2-5  | 4-5 | 1-4-5  | 3    | 14  | 3 | 1   | 1 | 0  |
| SAINT KATHERINE     | *   | 18    | 3-9  | 0-4  | 1-1 | 0-2-2  | 2    | 7   | 1 | 2   | 1 | 0  |
| STANFORD            | *   | 30    | 4-9  | 1-4  | 1-3 | 2-3-5  | 4    | 10  | 3 | 0   | 2 | 0  |
| at Gonzaga          | *   | 16    | 1-6  | 0-3  | 0-0 | 0-1-1  | 2    | 2   | 1 | 0   | 0 | 1  |
| FRESNO STATE        | *   | 28    | 5-9  | 1-4  | 0-0 | 1-6-7  | 2    | 11  | 2 | _1_ | 0 | 0  |
| UNLV                | *   | 25    | 5-8  | 2-5  | 2-2 | 1-1-2  | 2    | 14  | 0 | 1   | 3 | 0  |
| at San Jose State   | *   | 27    | 5-9  | 1-4  | 2-4 | 0-1-1  | 4    | 13  | 3 | 0   | 1 | 1  |
| at New Mexico       | *   | 17    | 2-7  | 0-3  | 2-2 | 2-3-5  | 5    | 6   | 1 | 2   | 0 | 0  |
| NEVADA              | *   | 26    | 2-8  | 1-5  | 3-4 | 2-1-3  | 3    | 8   | 2 | 1   | 2 | 0  |
| at Boise State      | *   | 30    | 3-7  | 1-4  | 0-0 | 2-3-5  | 5    | 7   | 0 | _1_ | 0 | _1 |
| WYOMING             | *   | 30    | 3-8  | 1-5  | 2-2 | 0-3-3  | 2    | 9   | 2 | 0   | 1 | 2  |
| at Colorado State   | *   | 20    | 2-8  | 2-8  | 3-3 | 0-3-3  | 3    | 9   | 0 | 0   | 0 | 0  |
| UTAH STATE          |     | 21    | 5-11 | 2-5  | 2-2 | 1-1-2  | 4    | 14  | 0 | 0   | 1 | 2  |
| at Air Force        |     |       |      |      |     |        |      |     |   |     |   |    |
| at Nevada           |     |       |      |      |     |        |      |     |   |     |   |    |
| COLORADO STATE      |     |       |      |      |     |        |      |     |   |     |   |    |
| NEW MEXICO          |     |       |      |      |     |        |      |     |   |     |   |    |
| at Utah State       |     |       |      |      |     |        |      |     |   |     |   |    |
| at Fresno State     |     |       |      |      |     |        |      |     |   |     |   |    |
| SAN JOSE STATE      |     |       |      |      |     |        |      |     |   |     |   |    |
| at UNLV             |     |       |      |      |     |        |      |     |   |     |   |    |
| BOISE STATE         |     |       |      |      |     |        |      |     |   |     |   |    |

#### MISCELLANEOUS STATS/SAN DIEGO STATE-OAKLAND RECORD

| 2023-                   | 24 Season |          | Career |              |
|-------------------------|-----------|----------|--------|--------------|
| Category                | Games     | SDSU W/L | Games  | SDSU/OAK W/L |
| Double-Figure Scoring   | 12        | 11-1     | 54     | 35-19        |
| 15-Point Games          | 3         | 3-0      | 23     | 14-9         |
| 10-Rebound Games        | 1         | 1-0      | 6      | 1-5          |
| Double Doubles          | 1         | 1-0      | 5      | 1-4          |
|                         |           |          |        |              |
| Led TEAM in Scoring     | 1         | 1-0      | 7      | 6-1          |
| Led TEAM in Rebounding  | 2         | 2-0      | 16     | 6-10         |
| Led TEAM in Assists     | 3         | 3-0      | 7      | 6-1          |
|                         |           |          |        |              |
| Multiple Three-Pointers | 8         | 6-2      | 42     | 29-13        |
| One Turnover or Less    | 17        | 14-3     | 78     | 52-26        |

| Consecutive Games        | Current | Long |
|--------------------------|---------|------|
| Consecutive Games Played | 80      | 80*  |
| Scoring A Point          | 22      | 58   |
| One Turnover or Less     | 5       | 19   |

<sup>\* -</sup> Denotes an active streak

16 vs. Utah State (2/3/24) Season Career 26 vs. UNC Asheville (3/5/23)\*

#### Rebounds

10 vs. Nevada (1/17/24) eason 12 at Radford (2/25/23)\* Career

#### **Assists**

3 vs. Long Beach State (11/14/23) Season 5 vs. Tennessee State (1/14/21)+ Career

#### Field Goals

5 vs. Utah State (2/3/24) Season 11 vs. UNC Asheville (3/5/23)\* Career

#### Field Goals Attempted

6 at San Jose State (1/9/24) Season 6 vs. UC Irvine (12/9/23) 18 vs. UNC Asheville (3/5/23)\* Career

#### Three-Point Field Goals

2 vs. Utah State (2/3/24) 2 vs. Stanford (12/21/23) 2 vs. UC Irvine (12/9/23) 3 vs. Charleston Southern (2/15/23)\* Career 3 at Longwood (2/4/23)\*

#### Three-Point FG Attempted

3 vs. Wyoming (1/23/24) 3 vs. UC Irvine (12/9/23) 7 vs. UNC Asheville (3/5/23)\* Career 7 at Longwood (2/4/23)\* 7 vs. UNC Asheville (1/28/23)\*

#### Free Throws

7 vs. UNLV (1/6/24) 8 vs. Presbyterian (3/1/23)\*

#### **Free Throws Attempted**

8 vs. UNLV (1/6/24) Season Career 10 vs. Presbyterian (3/1/23)\*

#### <u>Steals</u>

1 vs. Utah State (2/3/24) 1 vs. Wyoming (1/23/24) 1 at Boise State (1/20/24)

1 at Brigham Young (11/10/23) 4 vs. Jacksonville (11/23/22)\*

Career

### **Blocked Shots**

2 at San Jose State (1/9/24) 2 vs. Fresno State (1/3/24) 2 vs. Saint Katherine (12/19/23) 2 vs. Cal State Fullerton (11/6/23) 4 vs. Jacksonville (11/23/22)\* Career 4 vs. St. Augustine's College (11/7/22)\*

2 vs. Wyoming (1/23/24)

#### Minutes Played

26:07 at Gonzaga (12/29/23) Season 40 at Charleston Southern (1/21/23)\* Career

\* - at Campbell

+ - at Jacksonville State

FORWARD • 6-9 • 185 • SENIOR - TR OMAHA, NEBRASKA (OMAHA CENTRAL HIGH/JACKSONVILLE STATE/CAMPBELL)

SDSU Record: 17-5 (.773) MW Record: 5-3 (.667)

#### **Quick Hits**

- The prototypical Aztec wing with strength, speed and the ability to play above and finish at the rim. In 2022-23 was the only player in Division I who on a minimum of 250 field goal attempts shot at least 58.0 percent from the field and at least 32.5 percent from the bonus distance in a minimum of 75 3-point shot attempts.
- Utilizing the NCAA's offer of an additional year of eligibility due to the COVID-19 pandemic.

#### As a Senior (2023-24 Season)

- Recorded a game-high two blocks in his first game as an Aztec vs. Cal State Fullerton (11/6).
- Set a season high with three assists while matching a season high with two rebounds against Long Beach State (11/14).
- Set a season-high and led the team with 15 points against UC Irvine (12/9).
- Blocked multiple shots and scored in double figures each for the second time as an Aztec vs. Saint Katherine (12/19).
- Made his most free throws as an Aztec (7) while grabbing six rebounds for the second straight game against UNLV (1/6).
- Grabbed his most rebounds as an Aztec (10) vs. Nevada (1/17).
- Logged steals in consecutive games at Boise State (1/20) and against Wyoming (1/23) after only having one in his first 18 games as an Aztec.
- Scored a season-high 16 points on 100% shooting (5-of-5, 2-of-2 from deep) while grabbing seven rebounds against Utah State (2/3).

#### As a Senior at Campbell (2022-23 Season)

Big South Rankings: No. 3 in blocks, No. 3 in defensive rebounding, No. 5 in rebounding, No. 8 in offensive rebounding, No. 16 in scoring

NCAA Rankings: No. 59 in blocks per game, No. 63 in blocks, No. 107 in double doubles, No. 175 in rebounds per game, No. 178 in defensive rebounds per game, No. 186 in rebounds, No. 279 in offensive rebounds per game

- A starter in all 32 games in which he appeared.
- Averaged 12.3 points and 6.9 rebounds in 31.1 minutes per game.
- Shot 58.0 percent (149-of-257) from the floor, including 32.9 percent (26-of-79) from the bonus distance, and 73.4 percent (69-of-94) from the line.
- More than doubled his steals (13-to-30) and guadrupled his blocks (12-to-48) from 2021-22 to
- Shot at least 40.0 percent 30-of-31 games in which he attempted at least one field goal.
- Scored in double figures in 23 games and among them recorded seven double doubles.

### As a Junior at Jacksonville State (2021-22 Season)

- Appeared in 28 games including one start for the ASUN regular-season champs.
- Averaged 2.9 points and 2.5 rebounds in 11.4 minutes per game.
- Shot 29-of-57 (50.9 percent) from the field, including 8-of-13 (61.5 percent) in the final nine games of the campaign.
- The team finished 21-11 overall, 13-3 in the ASUN and played 2-seed Auburn in the NCAA Tour-

#### As a Sophomore at Jacksonville State (2020-21 Season)

NCAA Rankings: No. 318 in blocks

- Appeared in 27 games, earning starting assignments in 21.
- Averaged 5.2 points, 4.4 rebounds and 1.7 assists in 24.3 minutes per game.

  Shot 52-of-126 (41.3 percent) from three-point range, and 20-of-31 (64.5 percent) from the line.
- Played at least 20 minutes in 23-of-27 appearances, including a season-high 36 at Morehead State

#### FG 3FG Opponent CAL STATE FULLERTON FT O-D-R PF A TO S 12 1-3 0-2 1-1 0-1-1 1-3 0-1 0-1 0-2-2 at Brigham Young 15 LONG BEACH STATE 0-0 0-0 1-1 vs. Saint Mary's 1-3 0-0 0-0 1-1-2 0 0 vs. Washington 2-5 0-0 1-2 1-0-1 0 vs. California 0-1 0-0 2-2 3-0-3 POINT LOMA NAZARENE 3-4 0-0 0-0 0-3-3 at UC San Diego 8 0-1 0-0 0-0 1-1-2 0 at Grand Canvon 11 1-1 0-0 0-0 1-1-2 UC IRVINE 4-6 2-3 5-7 1-3-4 1 0 SAINT KATHERINE 18 3-5 0-0 4-4 1-2-3 1 0 STANFORD 2-2 2-2 0-0 0-2-2 26 2-4 0-1 0-0 2-2-4 at Gonzaga 0 0 FRESNO STATE 2-2 1-1 1-2 2-4-6 UNLV 20 0-2 0-1 7-8 2-4-6 at San Jose State 22 3-6 1-1 3-3 3-6-9 10 0 0 0 at New Mexico 1-4 0-2 2-3 0-4-4 NEVADA 3-5 1-2 1-2 3-7-10 at Boise State 1-3 0-1 4-4 1-2-3 0 WYOMING 10 0-5 0-3 0-0 0-1-1 0 1 2 1 at Colorado State 0-0 0-0 2-2 0-0-0 UTAH STATE 26 5-5 2-2 4-6 2-5-7 at Air Force at Nevada COLORADO STATE NEW MEXICO at Utah State at Fresno State SAN JOSE STATE at UNIV ROISE STATI

MISCELLANEOUS STATS/SDSU-CAMPBELL-JACKSONVILLE ST.

SDSU W/L

2-0

1-0

0-0

2-0

0-0

0-0

Career

31

15

22

24

Games SDSU/CU/JSU W/L

9-6

5-4 3-4

7-4

1-2

15-9

10-12

2023-24 GAME-BY-GAME STATISTICS

#### Multiple Blocks 5-0 One Turnover or Less

2023-24 Season

#### **Consecutive Games** Lona Consecutive Games Played 37 Scoring A Point 39 Scoring in Double Digits One Turnover or Less

Category

15-Point Games

Double-Figure Scoring

Led Team in Scoring

Led Team in Assists

Led Team in Rebounding

Double-Figure Rebounding

- As a Freshman at Clarendon (Texas) College (2019-20 Season)

  Appeared in 16 games, including nine starts, averaging 10.3 points and 5.6 rebounds.

  Shot 59.0 percent from the field, including 55.3 percent from distance.
- Helped lead the program to a 29-3 record and a top-10 National Junior College Athletic Association (NJCAA) ranking.

- In road games this season, he is averaging 3.8 points, 3.3 rebounds and 0.4 assists per game.
- In Mountain West games this season, he is averaging 6.6 points, 5.1 rebounds and 0.4 assists per game.

  In the last 40 games in which he has attempted at least one field goal, he's shot 50.0 percent from the floor in 28 contests.
- In the 24 career games in which he has at least two blocked shots, he is averaging 10.9 points (52.2 FG%) and grabs 7.1 boards.
- In 70 career games in which he has committed one or fewer turnovers, his teams are 47-23, but as an Aztec when he does it he is 11-3. In home games this season, he is averaging 7.2 points on 60.0% shooting (24-of-40), 4.1 rebounds and 0.9 assists per game.

| <u>PAL (</u> | AL CAREER STATISTICS |            |         |      |        |      |         |      |     |     |     |      |       |     | + - at Jacksonville State *- at Campbell |    |    |     |      |
|--------------|----------------------|------------|---------|------|--------|------|---------|------|-----|-----|-----|------|-------|-----|--|----|----|-----|------|
| Year         | G-GS                 | MinAvg.    | FG-FGA  | Pct. | 3P-3PA | Pct. | FT-FTA  | Pct. | OR  | DR  | Reb | Avg. | PF-D  | ΑT  | TO                                       | BS | ST | Pts | Avg. |
| 20-21+       | 27-21                | 655-24.3   | 52-126  | .413 | 16-62  | .258 | 20-31   | .645 | 34  | 86  | 120 | 4.4  | 56-2  | 46  | 39                                       | 18 | 17 | 140 | 5.2  |
| 21-22+       | 28-1                 | 320-11.4   | 29-57   | .509 | 4-21   | .190 | 18-32   | .563 | 20  | 51  | 71  | 2.5  | 15-0  | 18  | 13                                       | 12 | 13 | 80  | 2.9  |
| 22-23*       | 32-32                | 994-31.1   | 149-257 | .580 | 26-79  | .329 | 69-94   | .734 | 65  | 156 | 221 | 6.9  | 88-7  | 45  | 57                                       | 48 | 30 | 393 | 12.3 |
| 23-24        | 22-1                 | 332-15.1   | 36-71   | .507 | 9-22   | .409 | 37-47   | .787 | 24  | 53  | 77  | 3.5  | 39-0  | 14  | 28                                       | 16 | 4  | 118 | 5.4  |
| TOTAL        | 109-55               | 2.301-21.1 | 266-511 | .521 | 55-184 | .299 | 144-204 | .706 | 143 | 346 | 489 | 4.5  | 198-9 | 123 | 137                                      | 94 | 64 | 731 | 6.7  |

23 vs. Wyoming (1/23/24) 23 vs. Wyoming (1/23/24) 23 at Wyoming (1/7/23) Season Career

Rebounds

5 at Colorado State (1/30/24) 5 vs. Wyoming (1/23/24) 7 vs. UNLV (2/11/23) Career

Assists Season

7 vs. Cal State Fullerton (11/6/23) Career 7 vs. Cal State Fullerton (11/6/23) 7 vs. UNLV (2/11/23)

Field Goals

10 vs. Wyoming (1/23/24) 10 vs. Wyoming (1/23/24) Season

Field Goals Attempted
Season 15 at Colorado State (1/30/24)
Career 15 at Colorado State (1/30/24) 15 at Wyoming (1/7/23)

Three-Point Field Goals
Season 3 at Colorado State (1/30/24)
3 vs. Stanford (12/21/23) Career 5 at Wyoming (1/7/23)

Three-Point FG Attempted Season 6 vs. Wyoming (1/2

6 vs. Wyoming (1/23/24) 6 vs. Stanford (12/21/23) 6 vs. Long Beach State (11/14/23) 11 at Wyoming (1/7/23) Career

Free Throws

3 vs. Utah State (2/3/24) 3 at New Mexico (1/13/24) 3 vs. UNLV (1/6/24) 5 vs. Colorado State (2/21/23) Career 5 vs. Saint Mary's (12/10/22) 5 vs. UC Riverside (11/9/21) 5 vs. Nevada (3/12/21)

Free Throws Attempted
Season 6 vs. Nevada (1/17/24) 6 at New Mexico (1/13/24) 8 vs. Saint Mary's (12/10/22) Caree

Career

Season 5 vs. Washington (11/19/23) 6 vs. Brigham Young (11/11/22)

**Blocked Shots** 1 vs. Stanford (12/21/23)

1 vs. Vashington (11/19/23) 1 vs. Long Beach State (11/14/23) 1 vs. Cal State Fullerton (11/6/23) 1 - 13x: last vs. Stanford (12/21/23)

 
 Minutes
 Played

 Season
 34:48 vs. Nevada (1/17/24)

 Career
 35:12 at Utah State (2/8/23)
 Career

#### **HONORS**

#### 2023-24

Caree

Preseason All-Mountain West

#### 2022-23

**NCAA All-Tournament Team** NCAA All-South Regional Team Mountain West All-Defensive Team Third Team All-Mountain West

#### 2021-22

Mountain West All-Defensive Team

Paycom Wooden Legacy All-Tournament Team Academic All-Mountain West

#### 2020-21

Mountain West Scholar-Athlete Academic All-Mountain West



# 5 • LAMONT BUTLER

**GUARD** • 6-2 • 205 • SENIOR - 3L MORENO VALLEY, CALIF. (RIVERSIDE POLY HIGH)

SDSU Record: 91-25 (.784) MW Record: 47-13 (.783)

#### **Quick Hits**

- A physical guard who can score from all three levels and is an elite defender.
- Had two game-winning shots at the buzzer (no time left) in 2022-23, including in the Final Four vs Florida Atlantic on April 1 and at New Mexico on Feb. 25.
- Completed his high school career as the leading scorer in Riverside Poly history, passing NBA Hallof-Fame inductee Reggie Miller.
- Was the only Aztec true freshman (2020-21) to start back-to-back games since Nathan Mensah on March 15 & 16, 2019 and is just the third freshman in the last five seasons to start a game for SDSU (Matt Mitchell & Nathan Mensah).
- Since the start of the Dutcher/Fisher era (1999-00) is just the second Aztec to have four steals & a 6:1 assist-to-turnover ratio in a game (also Deandre Moore vs. Wyoming on March 1, 2001). He did it in the 2022-23 season opener vs. Cal State Fullerton (11/7).

#### As a Senior (2023-24 Season)

- Matched his single-game high with 7 assists vs. Cal State Fullerton (11/6).
- Recorded five steals against Washington (11/19), a season-high and one shy of a career-high.
- Scored in double figures in consecutive games against Point Loma Nazarene (11/27) and at UC San Diego (12/1).
- Reached double figures for the fifth time in his last ten games at San Jose State (1/9).
- Matched a career-high with 23 points on a career-best ten field goals vs. Wyoming (1/24).
- Led the Aztecs with four assists and finished second on the team with 16 points at Colorado State (1/30).

#### As a Junior (2022-23 Season)

MW Rankings: No. 7 in steals, No. 10 in assists-to-turnover ratio, No. 12 in assists NCAA Rankings: No. 82 in steals, No. 141 in assists, No. 199 in steals per game, No. 209 in assist-to-turnover ratio, No. 179 in assists per game.

- Scored game-winning jumper as time expired in Aztec win over Florida Atlantic (4/1) in Final Four, making the first buzzer beater in an NCAA Final Four game when trailing.
- Set a career-high with 23 points at Wyoming (1/7) with a career-best five 3-pointers and overall eight made field goals.
- Hit the game-winning three at New Mexico (2/25) to secure at least a share of the MW RS title.
- Became the second Aztec to record at least 12 points, 6 rebounds and 6 assists in an NCAA Tour-MISCELLANEOUS STATS/SAN DIEGO STATE RECORD nament game against Furman (3/18), joining Richie Williams vs. Indiana on March 16, 2006.

#### As a Sophomore (2021-22 Season)

MW Rankings: No. 2 in steals

- NCAA Rankings: No. 104 in steals per game, No. 191 in steals
  In the first seven games, averaged 9.7 points on 45.8 percent shooting (22-of-48), 47.1 percent from distance (8-of-17) and 72.7 percent from the line (16-of-22), 2.1 rebounds and 2.0 assists, before a wrist injury sidelined him for 40 days.
- Scored a then CH 16 points (6-of-6 FG & 3-of-3 3FG) vs. Georgetown in the SF of the Paycom <u>Wooden Legacy (the first SDSU player in 26 seasons to post a perfect night shooting from the field</u> with at least six field goal attempts and at least three 3-point field goal attempts).

#### As A Freshman (2020-21 Season)

- Is the only player, regardless of class, to compile at least 13 points & five steals off the bench (at Utah State on 1/16/21) for SDSU in the last 26 years.
- Combine his 13 pts & 5 steals at Utah State & he is just the third San Diego State true freshman to have at least that many points and steals in a game since the start of the 1996-97 season (Kyle Spain & Richie Williams in 2005-06).
- His 13 pts at Utah State (1/16) are the most by a San Diego State true freshman since Matt Mitchell scored 17 points at Air Force on Feb. 21, 2018.

#### **Trending**

- In road games this season, he is averaging 9.6 points, 2.0 rebounds, and 3.4 assists per game.
- In Mountain West games this season, he is averaging 11.6 points on 49.4% shooting (38-of-77), 2.6 rebounds and 3.3 assists per game.
- As an Aztec is 91-25 in games in which he has played, and is 68-19 in his starts.
- In 35 career games with at least 10 points, SDSU has a 29-6 record.
- In games in which he has one or fewer turnovers San Diego State has a 51-9 record & in games in which he has started and recorded one or fewer turnovers, SDSU is 33-7.
- Has 18 career games of three or more steals and in those contests San Diego State has an 16-2 record.
- One of seven players in the nation who will compete in 2023-24, that last season shot at least 42.0 percent from the field, 34.0 percent from distance (min. 115 attempts), had 126
- In six 2023 NCAA Tourney games, averaged 10.5 pts, 3.3 rebs, and 3.3 assists. while shooting 50.0 percent (25-of-50) from the floor, incl. 38.9 percent (7-of-18) from distance.
- In home games this season, he is averaging 10.4 points on 46.3% shooting (44-of-95), 2.1 rebounds and 3.6 assists.

#### RIITIFR CARFFR STATISTICS

| POIL  | POILER CARLER STATISTICS |            |         |      |        |      |         |      |      |     |     |      |       |     |     |    |     |     |      |
|-------|--------------------------|------------|---------|------|--------|------|---------|------|------|-----|-----|------|-------|-----|-----|----|-----|-----|------|
| Year  | G-GS                     | MinAvg.    | FG-FGA  | Pct. | 3P-3PA | Pct. | FT-FTA  | Pct. | OR   | DR  | Reb | Avg. | PF-D  | AT  | TO  | BS | ST  | Pts | Avg. |
| 20-21 | 28-2                     | 349-12.4   | 40-101  | .396 | 9-31   | .290 | 32-48   | .667 | 5    | 43  | 48  | 1.7  | 49-1  | 43  | 35  | 1  | 24  | 121 | 4.3  |
| 21-22 | 27-25                    | 685-25.4   | 70-179  | .391 | 23-70  | .329 | 34-44   | .773 | 11   | 46  | 57  | 2.1  | 67-1  | 57  | 53  | 4  | 46  | 197 | 7.3  |
| 22-23 | 39-38                    | 1010-25.9  | 128-304 | .421 | 40-117 | .342 | 49-67   | .731 | 17   | 88  | 105 | 2.7  | 106-1 | 126 | 79  | 4  | 57  | 345 | 8.8  |
| 23-24 | 22-22                    | 601-27.3   | 79-183  | .432 | 20-65  | .308 | 29-58   | .500 | - 11 | 38  | 49  | 2.2  | 49-1  | 75  | 29  | 4  | 32  | 207 | 9.4  |
| TOTAL | 116-87                   | 2,644-22.8 | 317-767 | .413 | 92-283 | .325 | 144-217 | .664 | 44   | 215 | 259 | 2.2  | 271-4 | 301 | 196 | 13 | 159 | 870 | 7.5  |

|                     | 2023 | -24 ( | GAMI  | E-BY- | GAN | NE STA | TIST | ICS |   |     |   |    |
|---------------------|------|-------|-------|-------|-----|--------|------|-----|---|-----|---|----|
| Opponent            | GS   | MP    | FG    | 3FG   | FT  | O-D-R  | PF   | TP  | Α | TO  | S | В  |
| CAL STATE FULLERTON | *    | 28    | 3-9   | 0-3   | 2-2 | 0-4-4  | 4    | 8   | 7 | 2   | 1 | _1 |
| at Brigham Young    | *    | 32    | 3-11  | 2-4   | 1-2 | 0-0-0  | _1_  | 9   | 3 | _1_ | 0 | 0  |
| LONG BEACH STATE    | *    | 34    | 5-10  | 2-6   | 2-3 | 0-2-2  | 2    | 14  | 4 | 3   | 1 | _1 |
| vs. Saint Mary's    | *    | 23    | 3-8   | 0-0   | 2-5 | 2-1-3  | 2    | 8   | 3 | 1   | 0 | 0  |
| vs. Washington      | *    | 32    | 3-7   | 1-3   | 0-3 | 1-2-3  | 3    | 7   | 4 | 1   | 5 | _1 |
| vs. California      | *    | 18    | 0-5   | 0-1   | 1-2 | 1-3-4  | 3    | 1   | 1 | 0   | 1 | 0  |
| POINT LOMA NAZARENI |      | 28    | 4-9   | 1-4   | 1-3 | 1-2-3  | _1_  | 10  | 3 | 2   | 1 | 0  |
| at UC San Diego     | *    | 33    | 4-11  | 2-4   | 0-0 | 0-2-2  | 3    | 10  | 5 | 2   | 0 | 0  |
| at Grand Canyon     | *    | 27    | 3-6   | 0-2   | 0-4 | 0-1-1  | 5    | 6   | 6 | 1   | 1 | 0  |
| UC IRVINE           | *    | 25    | 1-7   | 0-1   | 0-0 | 0-1-1  | 3    | 2   | 1 | 0   | 1 | 0  |
| SAINT KATHERINE     | *    | 15    | 3-6   | 0-2   | 0-0 | 0-1-1  | 1    | 6   | 3 | 1   | 1 | 0  |
| STANFORD            | *    | 32    | 7-13  | 3-6   | 1-4 | 0-0-0  | _1_  | 18  | 4 | _1_ | 4 | _1 |
| at Gonzaga          | *    | 11    | 2-4   | 0-1   | 0-0 | 0-2-2  | 4    | 4   | 1 | 3   | 1 | 0  |
| FRESNO STATE        | *    | 24    | 4-8   | 1-4   | 2-2 | 0-1-1  | 0    | 11  | 4 | 0   | 1 | 0  |
| UNLV                | *    | 28    | 1-3   | 0-1   | 3-4 | 0-0-0  | 3    | 5   | 3 | 1   | 0 | 0  |
| at San Jose State   | *    | 30    | 6-10  | 2-4   | 2-3 | 0-2-2  | 0    | 16  | 1 | 1   | 1 | 0  |
| at New Mexico       | *    | 27    | 2-5   | 0-1   | 3-6 | 0-0-0  | 4    | 7_  | 5 | 2   | 1 | 0  |
| NEVADA              | *    | 35    | 4-9   | 0-2   | 2-6 | 1-3-4  | 3    | 10  | 3 | 0   | 2 | 0  |
| at Boise State      | *    | 29    | 3-6   | 1-4   | 2-2 | 2-2-4  | 3    | 9   | 2 | 2   | 1 | 0  |
| WYOMING             | *    | 30    | 10-14 | 2-6   | 1-2 | 0-5-5  | 2    | 23  | 4 | 0   | 3 | 0  |
| at Colorado State   | *    | 30    | 6-15  | 3-5   | 1-1 | 2-3-5  | 1    | 16  | 4 | 4   | 4 | 0  |
| UTAH STATE          | *    | 30    | 2-7   | 0-1   | 3-4 | 1-1-2  | 0    | 7   | 4 | _1_ | 2 | 0  |
| at Air Force        |      |       |       |       |     |        |      |     |   |     |   | _  |
| at Nevada           |      |       |       |       |     |        |      |     |   |     |   | _  |
| COLORADO STATE      |      |       |       |       |     |        |      |     |   |     |   | _  |
| NEW MEXICO          |      |       |       |       |     |        |      |     |   |     |   |    |
| at Utah State       |      |       |       |       |     |        |      |     |   |     |   | _  |
| at Fresno State     |      |       |       |       |     |        |      |     |   |     |   | _  |
| SAN JOSE STATE      |      |       |       |       |     |        |      |     |   |     |   | _  |
| at UNLV             |      |       |       |       |     |        |      |     |   |     |   |    |
| BOISE STATE         |      |       |       |       |     |        |      |     |   |     |   | _  |
|                     |      |       |       |       |     |        |      |     |   |     |   |    |

| 2023-                   | ·24 Season | Career   |       |          |  |  |  |  |  |
|-------------------------|------------|----------|-------|----------|--|--|--|--|--|
| Category                | Games      | SDSU W/L | Games | SDSU W/L |  |  |  |  |  |
| Double-Figure Scoring   | 9          | 8-1      | 35    | 29-6     |  |  |  |  |  |
| 15-Point Games          | 4          | 3-1      | 12    | 10-2     |  |  |  |  |  |
| Led SDSU in Scoring     | 2          | 2-0      | 8     | 7-1      |  |  |  |  |  |
| Led SDSU in Rebounding  | 0          | 0-0      | 0     | 0-0      |  |  |  |  |  |
| Led SDSU in Assists     | 16         | 11-5     | 41    | 33-8     |  |  |  |  |  |
| Multiple Three-Pointers | 7          | 5-2      | 24    | 18-6     |  |  |  |  |  |
| Multiple Steals         | 6          | 5-1      | 41    | 36-5     |  |  |  |  |  |
| One Turnover or Less    | 14         | 12-2     | 60    | 51-9     |  |  |  |  |  |

| Consecutive Games        | Current | Lone |
|--------------------------|---------|------|
| Consecutive Games Played | 81      | 81   |
| Scoring A Point          | 31      | 34   |
| One Turnover or Less     | 1       |      |
| * 0                      |         |      |

# SEASON HIGHS

Points

Season 6 vs. Saint Katherine (12/19/23)

Rebounds Season

1 vs. Fresno State (1/3/24)

**Assists** 

Season 1 vs. Cal State Fullerton (11/6/23)

Field Goals

Season 2 vs. Saint Katherine (12/19/23)

Field Goals Attempted

Season 4 vs. Saint Katherine (12/19/23)

**Three-Point Field Goals** 

Season 1 vs. Saint Katherine (12/19/23)

**Three-Point FG Attempted** 

Season 2 vs. Saint Katherine (12/19/23)

Free Throws

Season 1 vs. Saint Katherine (12/19/23)

Free Throws Attempted

on 2 vs. Saint Katherine (12/19/23)

Steals

Season

**Blocked Shots** 

Season

**Minutes Played** 

eason 6:29 vs. Saint Katherine (12/19/23)



# 8 - CAM LAWIN (lah-WEEN)

GUARD ● 6-3 ● 180 ● REDSHIRT-FRESHMAN - HS CHICAGO, ILL. (ORR ACADEMY)

SDSU Record: 5-0 (1.000) MW Record: 1-0 (1.000)

#### **Quick Hits**

A non-scholarship player who is in his second season as an Aztec and has appeared in five contests.

#### As a Sophomore (2023-24 Season)

- Made his college debut vs. Cal State Fullerton (11/6), where he had an assist.
- Played a career-high 2:03 against Point Loma Nazarene (11/27).
- Scored the first points of his collegiate careeer vs. Saint Katherine (12/19).
- Grabbed his first career rebound against Fresno State (1/3).

#### As a Freshman (2022-23 Season)

• Utilized his redshirt season.

#### **High School**

- A 2022 graduate of Orr High School in Chicago, Ill.
- As a senior was a fourth-team *Chicago Sun-Times* All-City Team performer.
- Chose to attend San Diego State after offers from De Paul and Detroit Mercy.

| 2                   | 2023 | -24 ( | BAM | E-BY- | GAN | AE STA | TIST | ICS |   |    |   |   |
|---------------------|------|-------|-----|-------|-----|--------|------|-----|---|----|---|---|
| Opponent            | GS   | MP    | FG  | 3FG   | FT  | O-D-R  | PF   | TP  | Α | TO | s | В |
| CAL STATE FULLERTON |      | 2     | 0-1 | 0-1   | 0-0 | 0-0-0  | 0    | 0   | 1 | 0  | 0 | 0 |
| at Brigham Young    |      | DNP   |     |       |     |        |      |     |   |    |   |   |
| LONG BEACH STATE    |      | DNP   |     |       |     |        |      |     |   |    |   |   |
| vs. Saint Mary's    |      | 1_    | 0-0 | 0-0   | 0-0 | 0-0-0  | 0    | 0   | 0 | 0  | 0 | 0 |
| vs. Washington      |      | DNP   |     |       |     |        |      |     |   |    |   |   |
| vs. California      |      | DNP   |     |       |     |        |      |     |   |    |   |   |
| POINT LOMA NAZARENE |      | 2     | 0-0 | 0-0   | 0-0 | 0-0-0  | 0    | 0   | 0 | 0  | 0 | 0 |
| at UC San Diego     |      | DNP   |     |       |     |        |      |     |   |    |   |   |
| at Grand Canyon     |      | DNP   |     |       |     |        |      |     |   |    |   |   |
| UC IRVINE           |      | DNP   |     |       |     |        |      |     |   |    |   |   |
| SAINT KATHERINE     |      | 6     | 2-4 | 1-2   | 1-2 | 0-0-0  | 0    | 6   | 0 | 0  | 0 | 0 |
| STANFORD            |      | DNP   |     |       |     |        |      |     |   |    |   |   |
| at Gonzaga          |      | DNP   |     |       |     |        |      |     |   |    |   |   |
| FRESNO STATE        |      | 4     | 0-1 | 0-1   | 0-0 | 0-1-1  | 0    | 0   | 0 | 0  | 0 | 0 |
| UNLV                |      | DND   |     |       |     |        |      |     |   |    |   |   |
| at San Jose State   |      | DNT   |     |       |     |        |      |     |   |    |   |   |
| at New Mexico       |      | DNT   |     |       |     |        |      |     |   |    |   |   |
| NEVADA              |      | DNP   |     |       |     |        |      |     |   |    |   |   |
| at Boise State      |      | DNT   |     |       |     |        |      |     |   |    |   |   |
| WYOMING             |      | DNP   |     |       |     |        |      |     |   |    |   |   |
| at Colorado State   |      | DNP   |     |       |     |        |      |     |   |    |   |   |
| UTAH STATE          |      | DNP   |     |       |     |        |      |     |   |    |   |   |
| at Air Force        |      |       |     |       |     |        |      |     |   |    |   |   |
| at Nevada           |      |       |     |       |     |        |      |     |   |    |   |   |
| COLORADO STATE      |      |       |     |       |     |        |      |     |   |    |   |   |
| NEW MEXICO          |      |       |     |       |     |        |      |     |   |    |   |   |
| at Utah State       |      |       |     |       |     |        |      |     |   |    |   |   |
| at Fresno State     |      |       |     |       |     |        |      |     |   |    |   |   |
| SAN JOSE STATE      |      |       |     |       |     |        |      |     |   |    |   |   |
| at UNLV             |      |       |     |       |     |        |      |     |   |    |   |   |
| BOISE STATE         |      |       |     |       |     |        |      |     |   |    |   |   |
|                     |      |       |     |       |     |        |      |     |   |    |   |   |

| MISCELLANEOUS STATS/SAN DIEGO STATE RECORD |         |          |       |          |  |  |  |  |
|--|---------|----------|-------|----------|--|--|--|--|
| 2023-24 Season Career                      |         |          |       |          |  |  |  |  |
| Category                                   | Games   | SDSU W/L | Games | SDSU W/L |  |  |  |  |
| Double-Figure Scoring                      | 0       | 0-0      | 0     | 0-0      |  |  |  |  |
| 15-Point Games                             | 0       | 0-0      | 0     | 0-0      |  |  |  |  |
|  |         |          |       |          |  |  |  |  |
| Led SDSU in Scoring                        | 0       | 0-0      | 0     | 0-0      |  |  |  |  |
| Led SDSU in Rebounding                     | 0       | 0-0      | 0     | 0-0      |  |  |  |  |
| Led SDSU in Assists                        | 0       | 0-0      | 0     | 0-0      |  |  |  |  |
|  |         |          |       |          |  |  |  |  |
| Multiple Three-Pointers                    | 0       | 0-0      | 0     | 0-0      |  |  |  |  |
| One Turnover or Less                       | 5       | 5-0      | 5     | 5-0      |  |  |  |  |
|  |         |          |       |          |  |  |  |  |
| Consecutive Games                          | Current | Long     |       |          |  |  |  |  |
| Consecutive Games Played                   | -       | ĭ        |       |          |  |  |  |  |

| Consecutive Games          | Current | Long |
|----------------------------|---------|------|
| Consecutive Games Played   | -       | i    |
| Without Fouling Out        | 5       | 5'   |
| Scoring A Point            | -       | 1    |
| At Least One Three-Pointer | -       | 1    |
| One Turnover or Less       | 5       | 5'   |

One Turnover or Less
\* - Denotes an active streak

| I AXA/INI | CADEED | CTATICTICS |
|-----------|--------|------------|
|           |        |            |

|       | FULLIA AUVERIA ALUITALIAA |         |        |      |        |      |        |      |    |    |     |      |      |    |    |    |    |     |      |
|-------|---------------------------|---------|--------|------|--------|------|--------|------|----|----|-----|------|------|----|----|----|----|-----|------|
| Year  | G-GS                      | MinAvg. | FG-FGA | Pct. | 3P-3PA | Pct. | FT-FTA | Pct. | OR | DR | Reb | Avg. | PF-D | AT | TO | BS | ST | Pts | Avg. |
| 23-24 | 5-0                       | 15-3.0  | 2-6    | .333 | 1-4    | .250 | 1-2    | .500 | 0  | 1  | 1   | 0.2  | 0-0  | 1  | 0  | 0  | 0  | 6   | 1.2  |

#### SEASON HIGHS

#### Points

Season 5 vs. Saint Katherine (12/19/23)

#### Rebounds

Season 2 vs. Fresno State (1/3/24) 2 vs. Saint Katherine (12/19/23)

#### <u>Assists</u>

Season 1 vs. Saint Katherine (12/19/23)

#### Field Goals

Season 1 vs. Saint Katherine (12/19/23)

#### Field Goals Attempted

eason 4 vs. Cal State Fullerton (11/6/23)

#### **Three-Point Field Goals**

Season 1 vs. Saint Katherine (12/19/23)

#### **Three-Point FG Attempted**

Season 4 vs. Cal State Fullerton (11/6/23)

#### Free Throws

Season 2 vs. Saint Katherine (12/19/23)

2 vs. Point Loma Nazarene (11/27/23)

#### Free Throws Attempted

leason 2 vs. Fresno State (1/3/24)

2 vs. Saint Katherine (12/19/23)

2 vs. Point Loma Nazarene (11/27/23)

#### Steals

Season 2 vs. Point Loma Nazarene (11/27/23)

#### Blocked Shots

Season 1 vs. Fresno State (1/3/24)

#### Minutes Played

Season 13:38 vs. Cal State Fullerton (11/6/23)



# 10 • BJ DAVIS

GUARD • 6-2 • 165 • FRESHMAN - HS MODESTO, CALIF. (MODESTO CHRISTIAN HIGH)

SDSU Record: 6-1 (.857) MW Record: 1-0 (1.000)

#### **Quick Hits**

 A four-star prospect according to 247Sports.com who was rated, at the time of his signing, the No. 122 recruit nationally, the No. 17 point guard and No. 18 overall in California.

#### As a Freshman (2023-24 Season)

- Made his college debut in 14 minutes of action vs. Cal State Fullerton (11/6).
- Recorded the first two points and first two steals of his college career against Point Loma Nazarene
  (11,77)
- Made his first career field goal and had his first rebounds and assists vs. Saint Katherine (12/19).
- Blocked a shot for the first time in his career against Fresno State (1/3).

#### **High School**

- A 2023 graduate of Modesto (Calif.) High School.
- In his senior campaign he averaged 18.4 points, 5.8 rebounds, 4.4 assists, and 1.9 steals, while shooting 44.8 percent from the field, 43.9 percent from distance and 82.4 percent from the line according to MaxPreps.
- In leading the Crusaders to a Sac-Joaquin Section Division I championship and the NorCal Regional Open Division final, was named a California All-State third-team honoree, the Sac-Joaquin Section co-MVP, and the Sacramento Bee's Player of the Year in his senior campaign.
- In two varsity seasons, according to MaxPreps, his teams went 57-13, including 23-1 in Tri-City Athletic League (TCAL) action.
- Completed his high school career with over 1,400 points, 500 rebounds and 400 assists.
- Chose San Diego State over the likes of Washington, Ole Miss, Washington State as well as Boise State, Fresno State, Wyoming and San Francisco among others.

| 2                   | 2023 | -24 ( | BAMI | E-BY- | GAN | NE STA | TIST | ICS |   |     |   |    |
|---------------------|------|-------|------|-------|-----|--------|------|-----|---|-----|---|----|
| Opponent            | GS   | MP    | FG   | 3FG   | FT  | O-D-R  | PF   | TP  | Α | TO  | S | В  |
| CAL STATE FULLERTON |      | 14    | 0-4  | 0-4   | 0-0 | 0-0-0  | 3    | 0   | 0 | - 1 | 0 | 0  |
| at Brigham Young    |      | 4     | 0-0  | 0-0   | 0-0 | 0-0-0  | 0    | 0   | 0 | 0   | 0 | 0  |
| LONG BEACH STATE    |      | 4     | 0-1  | 0-0   | 0-0 | 0-0-0  | 0    | 0   | 0 | - 1 | 0 | 0  |
| vs. Saint Mary's    |      | - 1   | 0-0  | 0-0   | 0-0 | 0-0-0  | 0    | 0   | 0 | 0   | 0 | 0  |
| vs. Washington      |      | DNP   |      |       |     |        |      |     |   |     |   | _  |
| vs. California      |      | DNP   |      |       |     |        |      |     |   |     |   | _  |
| POINT LOMA NAZARENE |      | 7     | 0-2  | 0-2   | 2-2 | 0-0-0  | 2    | 2   | 0 | _1_ | 2 | 0  |
| at UC San Diego     |      | DNP   |      |       |     |        |      |     |   |     |   |    |
| at Grand Canyon     |      | DNP   |      |       |     |        |      |     |   |     |   |    |
| UC IRVINE           |      | DNP   |      |       |     |        |      |     |   |     |   |    |
| SAINT KATHERINE     |      | 13    | 1-3  | 1-3   | 2-2 | 0-2-2  | 2    | 5   | 1 | 0   | 0 | 0  |
| STANFORD            |      | DNP   |      |       |     |        |      |     |   |     |   | _  |
| at Gonzaga          |      | DNP   |      |       |     |        |      |     |   |     |   | _  |
| FRESNO STATE        |      | 10    | 0-2  | 0-1   | 1-2 | 0-2-2  | 2    | 1   | 0 | 0   | 0 | _1 |
| UNLV                |      | DNP   |      |       |     |        |      |     |   |     |   |    |
| at San Jose State   |      | DNP   |      |       |     |        |      |     |   |     |   |    |
| at New Mexico       |      | DNP   |      |       |     |        |      |     |   |     |   | _  |
| NEVADA              |      | DNP   |      |       |     |        |      |     |   |     |   | _  |
| at Boise State      |      | DNP   |      |       |     |        |      |     |   |     |   |    |
| WYOMING             |      | DNP   |      |       |     |        |      |     |   |     |   |    |
| at Colorado State   |      | DNP   |      |       |     |        |      |     |   |     |   |    |
| UTAH STATE          |      | DNP   |      |       |     |        |      |     |   |     |   | _  |
| at Air Force        |      |       |      |       |     |        |      |     |   |     |   | _  |
| at Nevada           |      |       |      |       |     |        |      |     |   |     |   |    |
| COLORADO STATE      |      |       |      |       |     |        |      |     |   |     |   |    |
| NEW MEXICO          |      |       |      |       |     |        |      |     |   |     |   |    |
| at Utah State       |      |       |      |       |     |        |      |     |   |     |   | _  |
| at Fresno State     |      |       |      |       |     |        |      |     |   |     |   | _  |
| SAN JOSE STATE      |      |       |      |       |     |        |      |     |   |     |   |    |
| at UNLV             |      |       |      |       |     |        |      |     |   |     |   |    |
| BOISE STATE         |      |       |      |       |     |        |      |     |   |     |   |    |
|                     |      |       |      |       |     |        |      |     |   |     |   |    |

| MISCELLANEOUS STATS/SAN DIEGO STATE RECORD   |                    |            |                 |            |  |  |  |
|--|--------------------|------------|-----------------|------------|--|--|--|
| 2023-:<br>Category                           | 24 Season<br>Games | SDSU W/L   | Career<br>Games | SDSU W/L   |  |  |  |
| Double-Figure Scoring                        | 0                  | 0-0        | 0               | 0-0        |  |  |  |
| 15-Point Games                               | 0                  | 0-0        | 0               | 0-0        |  |  |  |
| Led SDSU in Scoring Led SDSU in Rebounding   | 0                  | 0-0<br>0-0 | 0               | 0-0<br>0-0 |  |  |  |
| Led SDSU in Assists                          | 0                  | 0-0        | 0               | 0-0        |  |  |  |
| Multiple Three-Pointers One Turnover or Less | 0                  | 0-0<br>5-1 | 0               | 0-0<br>5-1 |  |  |  |

| Consecutive Games          | Current | Lon |
|----------------------------|---------|-----|
| Consecutive Games Played   | -       |     |
| Without Fouling Out        | 6       | 6   |
| Scoring A Point            | 2       | 2   |
| At Least One Three-Pointer | 1       | 1   |
| One Turnover or Less       | 6       | 6   |

One Turnover or Less \* - Denotes an active streak

#### DAVIS CAREER STATISTICS

|       | PARTIE VIALIER VIALIBITIO |         |        |      |        |      |        |      |    |    |     |      |      |    |    |    |    |     |      |
|-------|---------------------------|---------|--------|------|--------|------|--------|------|----|----|-----|------|------|----|----|----|----|-----|------|
| Year  | G-GS                      | MinAvg. | FG-FGA | Pct. | 3P-3PA | Pct. | FT-FTA | Pct. | OR | DR | Reb | Avg. | PF-D | ΑT | TO | BS | ST | Pts | Avg. |
| 23-24 | 7-0                       | 52-7.4  | 1-12   | .083 | 1-10   | .100 | 5-6    | .833 | 0  | 4  | 4   | 0.6  | 9-0  | 1  | 3  | 1  | 2  | 8   | 1.1  |

#### Points

Season 2 vs. Wyoming (1/23/24) 2 vs. Saint Katherine (12/19/23)

2 vs. UC Irvine (12/9/23) Career 8 vs. Occidental (12/2/22)

#### Rebounds

Season 8 vs. Saint Katherine (12/19/23) Career 8 vs. Saint Katherine (12/19/23)

#### Assists

Season 1 vs. UC Irvine (12/9/23) Career 1 vs. UC Irvine (12/9/23) 1 vs. Occidental (12/2/22)

#### Field Goals

Season 1 vs. Wyoming (1/23/24) 1 vs. Saint Katherine (12/19/23) 1 vs. UC Irvine (12/9/23) Career 3 vs. Occidental (12/2/22)

#### **Field Goals Attempted**

Season 2 vs. UC Irvine (12/9/23) Career 5 vs. Occidental (12/2/22)

#### **Three-Point Field Goals**

Season Career

#### **Three-Point FG Attempted**

Season Career

#### Free Throws

Season Career

2 vs. Occidental (12/2/22)

#### Free Throws Attempted

| Season | 2 vs. Point Loma Nazarene (11/27/23)
| Career | 2 vs. Point Loma Nazarene (11/27/23)
| 2 vs. Occidental (12/2/22)

### <u>Steals</u>

Season 2 vs. Saint Katherine (12/19/23) Career 2 vs. Saint Katherine (12/19/23)

#### **Blocked Shots**

Season 2 vs. Saint Katherine (12/19/23) Career 2 vs. Saint Katherine (12/19/23)

## Minutes Played

Season 16:39 vs. UC Irvine (12/9/23) Career 16:39 vs. UC Irvine (12/9/23)



# 11 • DEMARSHAY JOHNSON JR.

FORWARD ● 6-10 ● 205 ● SOPHOMORE - SQ OAKLAND, CALIF. (SALESIAN COLLEGE PREP)

SDSU Record: 16-3 (.842) MW Record: 6-1 (.857)

#### **Quick Hits**

 In four high school seasons, led his team to a 101-12 record, including a 37-0 mark in Tri-County Athletic League (TCAL) play.

#### As a Sophomore (2023-24 Season)

- Played seven minutes, grabbing two rebounds and one steal vs. Cal State Fullerton (11/6).
- Played five minutes and grabbed a rebound against Point Loma Nazarene (11/27).
- Matched a season-high with two rebounds at Grand Canyon (12/5).
- Recorded his first two points and first rebound of the season vs. UC Irvine (12/9).
- Blocked multiple shots for the first time in his career and reached a career-high with eight rebounds against Saint Katherine (12/19).
- Appeared in a career-high fourth straight game vs. Stanford (12/21).
- Had a dunk on an alley-oop from Miles Byrd against Wyoming (1/23).

#### As A Redshirt Freshman (2022-23 Season)

- Appeared in his first game as an Aztec playing 4 minutes vs. Cal State Fullerton (11/7).
- Scored a season-high eight points in the win over Occidental (12/2), also added three rebounds, a block and an assist in a career-high 13:54 of court time.
- In total, saw time in nine games.

#### As A Freshman (2021-22 Season)

Utilized his redshirt season.

#### **High School**

- A 2021 graduate of Salesian College Prep in Richmond, California.
- A three-star recruit according to Rivals and 247Sports, who also had him rated as the No. 27
  center in the nation.
- The program won three TCAL championships and back-to-back (2017-18 & 2018-19) CIF North Coast Section Division III titles.
- As a sophomore earned honorable mention All-TCAL distinction as Salesian went 31-1, including 10-0 in league play.
- As a junior (2019-20) Salesian posted a 25-7 record, were TCAL champions with a 10-0 mark, and reached the semifinals of the CIF North Coast Section Open Division playoffs.
- In each of his first three years, Salesian finished the season nationally ranked No. 16 (2017-18),
   No. 14 (2018-19) and No. 31 (2019-20) according to maxpreps.com.
- Selected San Diego State among offers from UNLY, Pepperdine, and Cal Poly among others.

| 2023-24 GAME-BY-GAME STATISTICS |       |     |     |     |       |    |    |   |    |   |    |  |  |  |
|---------------------------------|-------|-----|-----|-----|-------|----|----|---|----|---|----|--|--|--|
| Opponent                        | GS MP | FG  | 3FG | FT  | O-D-R | PF | TP | Α | TO | S | В  |  |  |  |
| CAL STATE FULLERTON             | 7     | 0-0 | 0-0 | 0-1 | 1-1-2 | 2  | 0  | 0 | 0  | 1 | 0  |  |  |  |
| at Brigham Young                | INJ   |     |     |     |       |    |    |   |    |   |    |  |  |  |
| LONG BEACH STATE                | INJ   |     |     |     |       |    |    |   |    |   | _  |  |  |  |
| vs. Saint Mary's                | INJ   |     |     |     |       |    |    |   |    |   |    |  |  |  |
| vs. Washington                  | INJ   |     |     |     |       |    |    |   |    |   | _  |  |  |  |
| vs. California                  | DNP   |     |     |     |       |    |    |   |    |   |    |  |  |  |
| POINT LOMA NAZARENE             | 5     | 0-0 | 0-0 | 0-2 | 0-1-1 | 0  | 0  | 0 | 0  | 0 | 0  |  |  |  |
| at UC San Diego                 | DNP   |     |     |     |       |    |    |   |    |   | _  |  |  |  |
| at Grand Canyon                 | 3     |     | 0-0 | 0-0 | 1-1-2 | 0  | 0  | 0 | 0  | 0 | 0  |  |  |  |
| UC IRVINE                       | 17    | 1-2 | 0-0 | 0-0 | 0-0-0 | 4  | 2  | 1 | 2  | 0 | 0  |  |  |  |
| SAINT KATHERINE                 | 15    |     | 0-0 | 0-0 | 3-5-8 | 3  | 2  | 0 | 1  | 2 | 2  |  |  |  |
| STANFORD                        | 2     | 0-0 | 0-0 | 0-0 | 0-0-0 | 0  | 0  | 0 | 0  | 0 | 0  |  |  |  |
| at Gonzaga                      | DNP   |     |     |     |       |    |    |   |    |   |    |  |  |  |
| FRESNO STATE                    | 6     | 0-0 | 0-0 | 0-0 | 0-0-0 | 0  | 0  | 0 | 0  | 0 | _1 |  |  |  |
| UNLV                            | 3     |     | 0-0 | 0-0 | 0-0-0 | 0  | 0  | 0 | 0  | 0 | 0  |  |  |  |
| at San Jose State               | DNP   |     |     |     |       |    |    |   |    |   |    |  |  |  |
| at New Mexico                   | DNP   |     |     |     |       |    |    |   |    |   |    |  |  |  |
| NEVADA                          | DNP   |     |     |     |       |    |    |   |    |   | _  |  |  |  |
| at Boise State                  | 1     | 0-0 | 0-0 | 0-0 | 0-0-0 | 0  | 0  | 0 | 0  | 0 | 0  |  |  |  |
| WYOMING                         | 3     | 1-1 | 0-0 | 0-0 | 0-0-0 | 1  | 2  | 0 | 0  | 0 | 0  |  |  |  |
| at Colorado State               | DNP   |     |     |     |       |    |    |   |    |   |    |  |  |  |
| UTAH STATE                      | DNP   |     |     |     |       |    |    |   |    |   |    |  |  |  |
| at Air Force                    |       |     |     |     |       |    |    |   |    |   | _  |  |  |  |
| at Nevada                       |       |     |     |     |       |    |    |   |    |   |    |  |  |  |
| COLORADO STATE                  |       |     |     |     |       |    |    |   |    |   |    |  |  |  |
| NEW MEXICO                      |       |     |     |     |       |    |    |   |    |   |    |  |  |  |
| at Utah State                   |       |     |     |     |       |    |    |   |    |   |    |  |  |  |
| at Fresno State                 |       |     |     |     |       |    |    |   |    |   | _  |  |  |  |
| SAN JOSE STATE                  |       |     |     |     |       |    |    |   |    |   | _  |  |  |  |
| at UNLV                         |       |     |     |     |       |    |    |   |    |   | _  |  |  |  |
| BOISE STATE                     |       |     |     |     |       |    |    |   |    |   | _  |  |  |  |
|                                 |       |     |     |     |       |    |    |   |    |   |    |  |  |  |

#### MISCELLANEOUS STATS/SAN DIEGO STATE RECORD

| 2023-                  | 24 Season |          | Career |          |  |  |  |  |
|------------------------|-----------|----------|--------|----------|--|--|--|--|
| Category               | Games     | SDSU W/L | Games  | SDSU W/L |  |  |  |  |
| Double-Figure Scoring  | 0         | 0-0      | 0      | 0-0      |  |  |  |  |
| 15-Point Games         | 0         | 0-0      | 0      | 0-0      |  |  |  |  |
| Double Figure Rebounds | 0         | 0-0      | 0      | 0-0      |  |  |  |  |
|                        |           |          |        |          |  |  |  |  |
| Led SDSU in Scoring    | 0         | 0-0      | 0      | 0-0      |  |  |  |  |
| Led SDSU in Rebounding | 0         | 0-0      | 0      | 0-0      |  |  |  |  |
| Led SDSU in Assists    | 0         | 0-0      | 0      | 0-0      |  |  |  |  |
|                        |           |          |        |          |  |  |  |  |
| Multiple Blocked Shots | 1         | 1-0      | 1      | 1-0      |  |  |  |  |
| One Turnover or Less   | 9         | 7-2      | 17     | 14-3     |  |  |  |  |

| Consecutive Games        | Current | Lon |
|--------------------------|---------|-----|
| Consecutive Games Played | -       |     |
| Without Fouling Out      | 19      | 19  |
| Scoring A Point          | 2       |     |
| One Turnover or Less     | 6       | 6   |

One Turnover or Less
\* - Denotes an active streak

#### JOHNSON JR. CAREER STATISTICS

| 30111 | JOHNSON SKI CARLER STATISTICS |         |        |      |        |      |        |       |    |    |     |      |      |    |    |    |    |     |      |
|-------|-------------------------------|---------|--------|------|--------|------|--------|-------|----|----|-----|------|------|----|----|----|----|-----|------|
| Year  | G-GS                          | MinAvg. | FG-FGA | Pct. | 3P-3PA | Pct. | FT-FTA | Pct.  | OR | DR | Reb | Avg. | PF-D | AT | TO | BS | ST | Pts | Avg. |
| 22-23 | 9-0                           | 28-3.1  | 3-5    | .600 | 0-0    | .000 | 2-2    | 1.000 | 1  | 4  | 5   | 0.6  | 1-0  | 1  | 4  | 1  | 0  | 8   | 0.9  |
| 23-24 | 10-0                          | 62-6.2  | 3-5    | .600 | 0-0    | .000 | 0-3    | .000  | 5  | 8  | 13  | 1.3  | 10-0 | 1  | 3  | 3  | 3  | 6   | 0.6  |
| TOTAL | 19-0                          | 90-4.7  | 6-10   | .600 | 0-0    | .000 | 2-5    | .400  | 6  | 12 | 18  | 0.9  | 11-0 | 2  | 7  | 4  | 3  | 14  | 0.7  |

17 at Gonzaga (12/29/23) Season 39 vs. Abilene Christian (3/11/22)\* Career

Rebounds

6 at Boise State (1/20/24) Season Career 8 vs. Utah Valley (1/12/22)\*

**Assists** 

Season 6 vs. Long Beach State (11/14/23) Career 13 vs. Portland (12/30/20)\*

Field Goals

7 at Gonzaga (12/29/23) Career 12 vs. UC San Diego (12/12/21)\*

Field Goals Attempted

13 at Gonzaga (12/29/23) Season Career 24 at Long Beach State (12/6/20)\*

**Three-Point Field Goals** 

3 at Gonzaga (12/29/23) 5 at California Baptist (3/5/21)\* Career 5 at Dixie State (2/6/21)\* 5 at Long Beach State (12/6/20)\*

**Three-Point FG Attempted** 

7 at Gonzaga (12/29/23) Season 12 at California Baptist (3/5/21) \* Career

Free Throws

5 vs. Utah State (2/3/24) Season 17 vs Ahilene Christian (3/11/22)\* Career

Free Throws Attempted

6 vs. Utah State (2/3/24) Season 20 vs. Abilene Christian (3/11/22)\* Career

Steals

3 vs. Point Loma Nazarene (11/27/23) Season Career 6 vs. UC San Diego (12/12/21)\* 6 vs. McNeese (12/1/21)\*

**Blocked Shots** 

1 vs. Utah State (2/3/24) 1 at Gonzaga (12/29/23) 2 vs. UNLV (2/11/23) Career 2 vs. CSUN (11/30/20)\*

**Minutes Played** 

33:13 at Gonzaga (12/29/23) 42 at California Baptist (1/17/22) \*

\* - at Seattle U

# HONORS

#### 2022-23

NCAA South Regional Most Outstanding Player **All-South Regional Team** 

Mountain West Player of the Week (Nov. 14)

NABC First Team All-District 6 First Team All-Western Athletic Conference (WAC) WAC All-Defensive Team **WAC All-Tournament Team** 

#### 2020-21

NABC First Team All-District 6 First-Team All-WAC WAC All-Newcomer Team **WAC All-Tournament Team** Two-Time WAC Player of the Week



# DARRION TRAMMELL (DAIRY-on trah-MEL)

GUARD • 5-10 • 175 • SENIOR - 1L MARIN CITY, CALIF. (ST. IGNATIUS HIGH/CITY COLLEGE OF SAN FRANCISCO/SEATTLE U)

SDSU Record: 46-12 (.793) MW Record: 20-6 (.769)

#### **Quick Hits**

Can play both point and shooting guard & scores from all three levels.

Utilizing the NCAA's offer of an additional year of eligibility due to the COVID-19 pandemic.

One of four players in Division I who totaled at least 539 points, dished out at least 157 assists and had a 1.73:1 assist-to-turnover ratio and if you add his 5-10 height to the mix, he is the only player to accomplish those statistics in 2021-22.

#### As a Senior (2023-24 Season)

- Led the team with a season-best six assists against Long Beach State (11/14).
- Has led the team in assists in games from Long Beach State to Washington.
- Scored in double figures for the first time this season at Grand Canyon (12/5) with 11 points.
- Scored at least ten points for the third straight game against Saint Katherine (12/19).
- Scored a season-high 17 points including 15 on 6-of-9 shooting in the first half at Gonzaga (12/29). Reached double figures for the sixth time in his last nine games at New Mexico (1/13).

- Franked a season-high six rebounds at Boise State (1/20).

  Reached double figures on efficient 83.3% (5-of-6) shooting against Wyoming (1/23).

  Made a season-high five free throws to reach 12 points vs. Utah State (2/3).

#### As a Senior (2022-23 Season)

MW rankings: No. 1 in field goal percentage, No. 1 in 3-point field goal percentage, No. 1 in 3-point field goals made, No. 5 in points scored, No. 6 in steals

- NCAA Rankings; No. 38 in field goal percentage

  Made his Aztec debut vs. Cal State Fullerton (11/7) & totaled a team-high 18 pts on 6-of-7 shooting, incl. 4-of-5 from behind the arc.
- Is the first Aztec to shoot at least .857 (6-of-7 FG) with a minimum 6 made field goals in an SDSU debut since the start of the 1996-97 season.

#### As a Junior at Seattle U (2021-22 Season)

WAC Rankings: No. 1 in assists, No. 1 in assists per game, No. 1 in steals, No. 1 in steals per game, No. 2 in free throws, No. 3 in free throw attempts, No. 5 in points, No. 5 in free-throw percentage, No. 5 in points per game, No. 6 in field goal attempts, No. 6 in minutes per game, No. 7 in field goals, No. 7 in field-goal percentage, No. 8 in assist-to-turnover ratio, No. 8 in minutes, No. 9 in 3-point field goal attempts

NCAA Rankings: No. 5 in steals, No. 5 in steals per game, No. 19 in free throws, No. 33 in free throw attempts, No. 39 in assists per game, No. 45 in assists, No. 96 in points per game, No. 110 in points, No. 116 in free-throw percentage, No. 143 in field goal attempts, No. 177 in assist-to-turnover ratio

Ranked as the 5th most productive pick and roll scorer in the nation (6.9 ppg) according to Synergy

- In the 21 games in which he made a minimum of four field goals, the team was 15-6, and in the 16 games in which he shot at least 40.0 percent from the floor, the Redhawks were 11-5.
- Reached double figure scoring in 28-of-31 games averaging 17.3 ppg (No. 5 in the WAC). Led the WAC in steals (78), assists (155) and assists per game.
- In 20 games recorded at least five assists and the Redhawks has a 16-4 record in those contests.

#### As a Sophomore at Seattle U (2020-21 Season)

WAC Rankings: No. 1 in points, No. 1 in points per game, No. 1 in field goal attempts, No. 1 in field goals, No. 1 in steals, No. 1 in steals per game, No. 1 in 3-point field goals, No. 1 in 4-point field goals, No. 1 in 5-point field goals, No. attempts, No. 1 in free throw attempts, No. 1 in free throws, No. 1 in free-throw percentage, No. 1 in minutes, No. 2 in assists, No. 2 in assists per game, No. 2 in 3-point field goals per game, No. 2 in

in minutes, No. 2 in assists, No. 2 in assists per game, No. 3 in assist-to-turnover ratio, No. 6 in field goal percentage

NCAA Rankings: No. 17 in free throws, No. 19 in points per game, No. 33 in assists per game, No. 34 \*-Denotes an active streak
in free throw attempts, No. 36 in free-throw percentage, No. 38 in steals per game, No. 43 in points, No. 47 in assists, No. 47 in minutes per game, No. 51 in steals, No. 56 in field goal

|                     | LULU | <u> </u> | MINIL | -וע- | UNII | IL JIN | וכוו | 103 |   |    |   |    |
|---------------------|------|----------|-------|------|------|--------|------|-----|---|----|---|----|
| Opponent            | GS   | MP       | FG    | 3FG  | FT   | O-D-R  | PF   | TP  | Α | TO | S | В  |
| CAL STATE FULLERTON |      | INJ      |       |      |      |        |      |     |   |    |   |    |
| at Brigham Young    |      | 22       | 3-6   | 1-2  | 0-1  | 0-1-1  | 0    | 7   | 0 | 1  | 1 | 0  |
| LONG BEACH STATE    |      | 24       | 1-3   | 1-2  | 1-4  | 1-1-2  | 2    | 4   | 6 | 3  | 2 | 0  |
| vs. Saint Mary's    |      | 19       | 1-4   | 1-2  | 1-3  | 0-2-2  | 1    | 4   | 4 | 0  | 0 | 0  |
| vs. Washington      |      | 20       | 1-5   | 1-4  | 0-0  | 0-3-3  | 1    | 3   | 4 | 1  | 0 | 0  |
| vs. California      |      | 31       | 2-7   | 1-5  | 0-0  | 0-3-3  | 0    | 9   | 1 | 1  | 2 | 0  |
| POINT LOMA NAZARENI |      | 25       | 3-8   | 1-3  | 1-1  | 1-2-3  | 0    | 8   | 5 | 1  | 3 | 0  |
| at UC San Diego     | *    | 33       | 1-11  | 0-4  | 2-3  | 0-3-3  | 1    | 4   | 5 | 0  | 0 | 0  |
| at Grand Canyon     |      | 20       | 3-7   | 1-4  | 4-4  | 0-1-1  | 1    | 11  | 1 | 2  | 1 | 0  |
| UC IRVINE           |      | 23       | 2-8   | 2-6  | 4-4  | 1-1-2  | 0    | 10  | 1 | 3  | 1 | 0  |
| SAINT KATHERINE     |      | 17       | 3-4   | 1-2  | 3-4  | 0-0-0  | 2    | 10  | 0 | 1  | 1 | 0  |
| STANFORD            |      | 25       | 1-4   | 0-3  | 4-4  | 0-1-1  | 2    | 6   | 2 | 0  | 0 | 0  |
| at Gonzaga          |      | 33       | 7-13  | 3-7  | 0-0  | 0-1-1  | 1    | 17  | 1 | 1  | 0 | _1 |
| FRESNO STATE        |      | 28       | 4-9   | 0-2  | 1-1  | 2-2-4  | 0    | 9   | 0 | 0  | 1 | 0  |
| UNLV                | *    | 29       | 3-10  | 1-3  | 3-3  | 1-1-2  | 2    | 10  | 1 | 1  | 2 | 0  |
| at San Jose State   |      | 20       | 0-3   | 0-1  | 0-0  | 0-0-0  | 3    | 0   | 2 | 0  | 0 | 0  |
| at New Mexico       |      | 31       | 5-11  | 1-5  | 1-2  | 1-1-2  | 2    | 12  | 3 | 2  | 2 | 0  |
| NEVADA              |      | INJ      |       |      |      |        |      |     |   |    |   | _  |
| at Boise State      |      | 25       | 4-8   | 1-5  | 0-0  | 1-5-6  | 1    | 9   | 2 | 0  | 0 | 0  |
| WYOMING             |      | 27       | 5-6   | 1-1  | 1-1  | 0-3-3  | 3    | 12  | 1 | 0  | 1 | 0  |
| at Colorado State   |      | 21       | 1-8   | 1-3  | 0-0  | 2-1-3  | 2    | 3   | 4 | 2  | 0 | 0  |
| UTAH STATE          | *    | 30       | 3-5   | 1-2  | 5-6  | 0-2-2  | 3    | 12  | 3 | 2  | 1 | _1 |
| at Air Force        |      |          |       |      |      |        |      |     |   |    |   |    |
| at Nevada           |      |          |       |      |      |        |      |     |   |    |   |    |
| COLORADO STATE      |      |          |       |      |      |        |      |     |   |    |   |    |
| NEW MEXICO          |      |          |       |      |      |        |      |     |   |    |   |    |
| at Utah State       |      |          |       |      |      |        |      |     |   |    |   |    |
| at Fresno State     |      |          |       |      |      |        |      |     |   |    |   |    |
| SAN JOSE STATE      |      |          |       |      |      |        |      |     |   |    |   | _  |
| at UNLV             |      |          |       |      |      |        |      |     |   |    |   |    |
| BOISE STATE         |      |          |       |      |      |        |      |     |   |    |   |    |
|                     |      |          |       |      |      |        |      |     |   |    |   |    |

2023-24 GAMF-BY-GAMF STATISTICS

## MISCELLANEOUS STATS/SAN DIEGO STATE-SEATTLE U RECORT

| 2023-                  | 24 Season |          | Career |             |
|------------------------|-----------|----------|--------|-------------|
| Category               | Games     | SDSU W/L | Games  | SDSU/SU W/L |
| Double-Figure Scoring  | 8         | 6-2      | 75     | 52-23       |
| 15-Point Games         | 1         | 1-0      | 46     | 31-15       |
| Double-Figure Assists  | 0         | 0-0      | 1      | 1-0         |
| Double Doubles         | 0         | 0-0      | 1      | 1-0         |
|                        |           |          |        |             |
| Led TEAM in Scoring    | 0         | 0-0      | 32     | 20-12       |
| Led TEAM in Rebounding | 0         | 0-0      | 6      | 3-3         |
| Led TEAM in Assists    | 6         | 4-2      | 73     | 49-24       |
|                        |           |          |        |             |
| Multiple Steals        | 4         | 3-1      | 51     | 32-19       |
| One Turnover or Less   | 14        | 12-2     | 41     | 36-5        |
|                        |           |          |        |             |

| Consecutive Games        | Current | Long |
|--------------------------|---------|------|
| Consecutive Games Played | 4       | 31   |
| Scoring A Point          | 28      | 77   |
| One Turnover or Less     | -       | 6    |
| * Decetes on estimate of |         |      |

attempts, No. 115 in field goals

Led the WAC (No. 19 nationally) in scoring at 20.5 ppg, reaching double figure scoring 21 times, including 11 games of 20 or more and three games of 30 or more points.

Made at least three buckets in every contest, led by a single-game best 11 field goals at Dixie State (2/6) and also knocked down 10 baskets at Long Beach State (12/6) and at Dixie
State (2/5). The two Dixie State games marked the sixth time since the start of the 2008-09 season that a Redhawk made 10 or more buckets in back-to-back games

In road games this season, he is averaging 7.9 points, 2.1 rebounds and 2.3 assists per game.

In Mountain West games this season, he is averaging 8.4 points, 2.8 rebounds and 2.0 assists per game. Has 75 career games scoring at least 10 points and his team is 52-23 in those contests, but when he does it as an Aztec he is 20-6.

Knocked down at least one FG in the first 56 games of his collegiate career, a streak broken at Stanford (11/15/22).

When he totals at least four assists in a game, his team is 49-15, but as an Aztec he is 20-3 when he does it.

Has made at least one 3-pointer in 44 of his 58 games as an Aztec and the team is 34-10, when he knocks down a minimum of one trey in a game.

Is the only active player to have scored at least 1,500 points, dished out at least 410 assists, recoreded at least 150 steals and committed no more than 255 turnovers.

In home games this season, he is averaging 9.0 points, 2.1 rebounds and 2.1 assists per game.

Is one of two active players to have made at least 400 free throws, shoot 81.0% or better from the line and have attempted fewer than 495 free throws since the 2020-21 season.

| TRAMMELL CAREER STATISTICS * |        |            |           |      |         |      |         |      |    |     |     |      |       |     | at Seattle | <u>U                                    </u> |     |       |      |
|------------------------------|--------|------------|-----------|------|---------|------|---------|------|----|-----|-----|------|-------|-----|------------|--|-----|-------|------|
| Year                         | G-GS   | MinAvg.    | FG-FGA    | Pct. | 3P-3PA  | Pct. | FT-FTA  | Pct. | OR | DR  | Reb | Avg. | PF-D  | AT  | TO         | BS   | ST  | Pts   | Avg. |
| 20-21*                       | 23-18  | 820-35.7   | 148-359   | .412 | 46-132  | .348 | 129-149 | .866 | 14 | 73  | 87  | 3.8  | 57-2  | 123 | 79         | 6  | 45  | 471   | 20.5 |
| 21-22*                       | 31-31  | 1036-33.5  | 162-403   | .402 | 54-158  | .342 | 161-196 | .821 | 15 | 102 | 117 | 3.8  | 70-1  | 157 | 91         | 4  | 80  | 539   | 17.4 |
| 22-23                        | 38-37  | 1033-27.2  | 123-340   | .362 | 50-159  | .314 | 77-104  | .740 | 11 | 80  | 91  | 2.4  | 60-0  | 112 | 61         | 4  | 50  | 373   | 9.8  |
| 23-24                        | 20-3   | 501-25.1   | 53-140    | .379 | 19-66   | .288 | 35-44   | .795 | 10 | 34  | 44  | 2.2  | 27-0  | 46  | 21         | 2  | 18  | 160   | 8.0  |
| TOTAL                        | 112-89 | 3,388-30.3 | 486-1,242 | .391 | 169-515 | .328 | 402-493 | .815 | 50 | 289 | 339 | 3.0  | 214-3 | 438 | 252        | 16   | 193 | 1,543 | 13.8 |

**Points** 

34 vs. Washington (11/19/23) Season Career 34 vs. Washington (11/19/23)

Rebounds

17 vs. Washington (11/19/23) Season 17 vs. Washington (11/19/23) Career

**Assists** 

4 at New Mexico (1/13/24) Season Career 4 at New Mexico (1/13/24)

**Field Goals** 

10 vs. Washington (11/19/23) Season 10 vs. Saint Mary's (11/17/23) 10 vs. Washington (11/19/23) Career 10 vs. Saint Mary's (11/17/23)

Field Goals Attempted

20 vs. Washington (11/19/23) 20 vs. Washington (11/17/23) Season Career

**Three-Point Field Goals** 

2 at Grand Canyon (12/5/23) 2 at Grand Canyon (12/5/23)

Three-Point FG Attempted

3 at Grand Canyon (12/5/23) 3 at Brigham Young (11/10/23) 3 vs. Cal State Fullerton (11/6/23) 3 at Grand Canyon (12/5/23) Career 3 at Brigham Young (11/10/23) 3 vs. Cal State Fullerton (11/6/23)

#### Free Throws

14 at San Jose State (1/9/24) 14 vs. Washington (11/19/23) Career 14 at San Jose State (1/9/24) 14 vs. Washington (11/19/23)

Free Throws Attempted

19 at San Jose State (1/9/24) Season Career 19 at San Jose State (1/9/24)

**Steals** 

3 vs. Nevada (1/17/24) Season 3 vs. UNLV (1/6/24) 3 vs. Long Beach State (11/14/23) Career 3 vs. Nevada (1/17/24)

3 vs. UNLV (1/6/24) 3 vs. Long Beach State (11/14/23) 3 vs. Arizona (11/22/22)

3 vs. UC Irvine (11/21/19)\*

**Blocked Shots** 

2 at UC San Diego (12/1/23) 4 vs. Purdue Ft. Wayne (11/11/18)+

**Minutes Played** 

42:22 vs. California (11/25/23) 42:22 vs. California (11/25/23) + - at Ohio State \* - at TCU

#### **HONORS**

## 2023-24

MW Player of the Week (11/20)

NCAA March Madness National POW (11/20) Oscar Robertson Award National POW (11/20) ESPN National POW (11/20) Lute Olson National POW (11/20)

I-DEE CADEED CTATICTICS

2022-23

Arthur Ashe Jr. Sports Scholar

2021-22

Mountain West Scholar-Athlete



# 13 • JAEDON LEDEE (JAY-den luh-DEE)

Opponent

CAL STATE FULLERTON

vs. California
POINT LOMA NAZARENE

at Brigham Young LONG BEACH STATE

vs. Saint Mary's

vs. Washington

at UC San Diego

at Grand Canyon UC IRVINE

SAINT KATHERINE

**STANFORD** 

at Gonzaa

FRESNO STATE

at San Jose State

at New Mexico

at Boise State

at Colorado State

COLORADO STATE

NEW MEXICO

<u>at Utah State</u>

at Fresno State

SAN JOSE STATE

WYOMING

UTAH STATE

at Air Force

at Nevada

NEVADA

FORWARD • 6-9 • 240 • SENIOR - 1L HOUSTON, TEXAS (THE KINKAID SCHOOL/OHIO STATE/TCU)

SDSU Record: 48-12 (.800) MW Record: 21-6 (.778)

#### **Quick Hits**

Name is pronounced JAY-den luh-DEE.

- Is the second Division I player over the last 10 seasons to score 20+ points on at least 55.0 percent <u>shooting in the first five games of a season, joining Obi Toppin in 2019-20 en route to the Wooden</u>
- Utilizing the NCAA's offer of an additional year of eligibility due to the COVID-19 pandemic.
- Nationally: No. 24 in scoring (20.3/g) & in the top-40 of six other statistical categories.

As a Senior (2023-24 Season)

- a Senior (2023-24 Season)

  Became the seventh Aztec since 1996-97 with at least 27 points and 10 rebounds (against Cal State Fullerton (11/6)) and the first since Jolen McDaniels had 30 and 13 vs. UNLV on Jan. 26, 2019 & repeated it two games later (10th & 11th occasions overall).

  Set career highs against Washington (11/19) in points (34), free throws (14), free throw attempts
- (18), rebs (17), off. rebs (9), assists (3), field goals (10) and minutes (40:56).
- His 34 pts vs. Washington marked the first time since Aerick Sanders vs. Portland on Dec. 31, 2003 tha an Aztec finished a game with that point total.
- Scored at least 15 points in seven straight games to start the season & double figures in all eight. Finished with his fifth double-double of the season on the game winner at UC San Diego (12/1).
- Logged another double-double including his first career game with multiple 3-pointers at Grand
- Canvon (12/5). Led the team with 21 points on season-high 75.0& shooting (9-of-12) vs. Fresno State (1/3).
- Posted the eighth 30 point, ten rebound performance by an Aztec since 1996-97 at San Jose State

#### As a Senior (2022-23 Season)

MW Rankings: No. 6 in assists-to-turnover ratio, No. 11 in assists

- One of two players nationally in 2022-23 to compete in at least 30 games with no more than one start, who shot at least 48.0 percent from the field, grab at least 200 rebounds and average at <u>least 7.9 points per game.</u>
- In three years before competing for SDSU (79 games) scored in double figures 8 times (4-4 record), vs. in 2022-23 (39 games) he did it 11 times and SDSU was 11-0 in those contests.
- Led SDSU in rebounds 13 times and in those games the Aztecs went 11-2.
- In games in which he grabs at least 5 rebounds, the Aztecs went 20-2.
- Committed one or fewer turnovers in 28 games (SDSU was 25-3 in those contests).
- First two career-double doubles came vs. Utah State & at the time all four 10+ rebounding games have come at SDSU.

#### As a Senior (2021-22 Season)

Utilized his redshirt season

#### As a Junior at TCU (2020-21 Season)

- Played in 23 games, including his first start for the Horned Frogs vs. Providence (12/9).
- Ranked No. 5 on the team in points per game (5.8) despite playing fewer minutes than any of the top-9 regular players.

- As a Sophomore at TCU (2019-20 Season)

  Made his TCU debut vs. Air Force (11/18) after transferring from Ohio State.

  His .523 field goal percentage (23-of-44) ranked No. 2 on the squad.

  2.9 rebounds per game was 5th best on the team and tops among non-starters.

## As a Freshman at Ohio State (2018-19 Season)

- Made his collegiate debut vs. Purdue Fort Wayne (11/11) and played in 26 games w/ two starts.

  One turnover or Less
  Reached double-figure scoring three times, including season-highs of 16 points vs. Purdue Fort

  Denotes an active street. Wayne (11/11) and at Purdue (3/2).

# MISCELLANEOUS STATS/SDSU-OHIO STATE-TCU RECORD

2023-24 GAME-BY-GAME STATISTICS

32 9-16 0-3 3-5 3-4-7

34 8-12 1-1 10-10 4-7-11

36 10-17 1-2 4-5 3-5-8

41 10-20 0-1 14-18 9-8-17

35 9-16 2-3 4-6 6-4-10

5-8 1-2 4-5

42 6-13 0-2 7-10

15 7-11 1-1 2-2

5-8 0-1

25 9-12 0-1 3-4

37 7-9 0-0 8-12

36 6-13 1-3 4-7

33 6-11 0-0 1-1

5-12 1-1

33 8-14 0-1

36 6-15 0-0

4-9 0-1

35 6-13 1-2

8-14

33

GS MP FG 3FG FT O-D-R PF TP A TO S

2-5-7

4-9-13

0-1-1

7-3-10

5-7-12

2-6-8

1-6-7

4-3-7

1-8-9

1 21 1

3 27 2

3 34 3

3 19 2

2 15 0

13

2 24 0

3 20 3

3 31 2

1 15 4

2 22 0

1 13 2

2 21 2 0 1 1

1 17 1 0 2 1

3 16 2 5 2 0

0 1 1

4 1 1

2 1 0

4 3 0

4 0 0

5 3 1

3 2 0

2 25 2

3-3-6 0 17 0

0-4-4 3 16 2

1-3 10-15 4-6-10

0-0 3-7-10

9-12 2-5-7

> 4-9 4-7-11

3-3 1-5-6

3-4

1-2 14-19

| 5 | 2023-2                   | 4 Season |          | Career | SDSU/TCU/OSU |
|---|--------------------------|----------|----------|--------|--------------|
|   | Category                 | Games    | SDSU W/L | Games  | W/L          |
|   | Double-Figure Scoring    | 21       | 16-5     | 40     | 31-9         |
|   | 15-Point Games           | 18       | 15-3     | 23     | 18-5         |
|   | Double Figure Rebounding | 9        | 8-1      | 13     | 12-1         |
|   | Double Doubles           | 9        | 8-1      | 11     | 10-1         |
|   | Led TEAM in Scoring      | 15       | 11-4     | 23     | 17-6         |
|   | Led TEAM in Rebounding   | 17       | 13-4     | 36     | 26-10        |
| ) | Led TEAM in Assists      | 2        | 2-0      | 3      | 3-0          |
|   | Multiple Blocked Shots   | 1        | 1-0      | 8      | 8-0          |
|   | Multiple Steals          | 7        | 6-1      | 14     | 11-3         |
|   | One Turnover or Less     | 7        | 7-0      | 104    | 66-38        |

| Consecutive Games        | Current | Long |
|--------------------------|---------|------|
| Consecutive Games Played | 12      | 71   |
| Without Fouling Out      | 32      | 60   |
| Scoring A Point          | 43      | 43*  |
| One Turnover or Less     | -       | 23   |

- In road games this season, he is averaging 18.8 points, 8.1 rebounds and 1.9 assists per game while shooting 45.5% from bonus distance (5-of-11). In Mountain West games this season, he is averaging 18.7 points on 54.5% shooting (60-of-110), 7.9 rebounds and 1.6 assists per game.
- Is one of only two players in the nation to average at least 20.3 points and 8.6 rebounds while shooting at least 55.0% (Purdue's Zach Edey) and when you factor in his 12 3-pointers, he is the only one.
- Is the first Aztec to average 25.0 ppg over six games to open a season since at least the start of the 1996-97 campaign.

  Is the first Aztec to average 25.0 ppg over six games to open a season since at least the start of the 1996-97 campaign.

  Is the first Aztec since at least 1996-97 to have at least 34 pts and 17 rebs in a game and is the only player in Mountain West history to do it and shoot at least 50.0 percent.

  First player in Mountain West history to average 25.0+ points and 10.0+ rebounds over his first five games of a season.
- In games in which he grabs at least 5 rebounds in his career, his team is 45-14 & when he has done it as an Aztec, SDSU is 34-7.
- Averaged 5.1 ppg scorer & 3.6 rebounder in his first three seasons, in his last 22 games he is averaging 20.3 points (55.4 FG%) and 8.6 rebounds.
- Started his career 0-of-18 from the bonus distance, but snapped the streak w/ his first collegiate triple vs. Cal State Fullerton (11/6/23). In home games this season, he is averaging 19.8 points on 61.6% shooting (69-of-112), 8.4 rebounds and 1.0 assist per game.

| LEDEI        | CANE   | <u>EN JIAH)</u> | 11(3    |      |        |      |         |      |     |     |     |      |       |    | + - at Uni | <u> </u> | at ICU |       |      |
|--------------|--------|-----------------|---------|------|--------|------|---------|------|-----|-----|-----|------|-------|----|------------|----------|--------|-------|------|
| Year         | G-GS   | MinAvg.         | FG-FGA  | Pct. | 3P-3PA | Pct. | FT-FTA  | Pct. | OR  | DR  | Reb | Avg. | PF-D  | AT | TO         | BS       | ST     | Pts   | Avg. |
| 18-19+       | 26-2   | 171-6.6         | 18-47   | .383 | 0-3    | .000 | 41-55   | .745 | 18  | 27  | 45  | 1.7  | 27-0  | 6  | 12         | 6        | 3      | 77    | 3.0  |
| 19-20*       | 30-0   | 348-11.6        | 23-44   | .523 | 0-0    | .000 | 36-51   | .706 | 45  | 41  | 86  | 2.9  | 75-2  | 3  | 14         | 12       | 13     | 82    | 2.7  |
| 20-21*       | 23-1   | 350-15.2        | 49-91   | .538 | 0-4    | .000 | 35-50   | .700 | 40  | 50  | 90  | 3.9  | 48-0  | 6  | 12         | 3        | 7      | 133   | 5.8  |
| 22-23        | 39-1   | 706-18.1        | 109-223 | .489 | 0-9    | .000 | 91-125  | .728 | 80  | 125 | 205 | 5.3  | 75-1  | 37 | 39         | 14       | 19     | 309   | 7.9  |
| <u>23-24</u> | 21-21  | 691-32.9        | 148-267 | .554 | 12-31  | .387 | 118-162 | .728 | 68  | 113 | 181 | 8.6  | 44-0  | 32 | 51         | 12       | 26     | 426   | 20.3 |
| TOTAL        | 139-25 | 2,262-16.3      | 347-672 | .516 | 12-47  | .255 | 321-443 | .725 | 251 | 356 | 607 | 4.4  | 269-3 | 84 | 128        | 47       | 68     | 1.027 | 7.4  |

Season 24 vs. California (11/25/23) Career 24 vs. California (11/25/23)

Rebounds

12 vs. UC Irvine (12/9/23) Season Career 12 vs. UC Irvine (12/9/23)

**Assists** 

3 vs. Washington (11/19/23) Season 3 vs. Cal State Fullerton (11/6/23) Career 4 vs. Long Beach State (12/14/22)\* 4 vs. Utah (1/14/23)\*

Field Goals

8 at Gonzaga (12/29/23) 8 at Gonzaga (12/29/23) 8 vs. Long Beach State (12/14/22)\*

Field Goals Attempted

13 vs. Cal State Fullerton (11/6/23) 15 vs. Arizona (3/2/23)\*

Three-Point Field Goals

3 at Colorado State (1/30/24) 3 at Gonzaga (12/29/23) 3 vs. Saint Katherine (12/19/23) 3 vs. Point Loma Nazarene (11/27/23) 3 vs. Saint Mary's (11/17/23) Career

3 at Colorado State (1/30/24) 3 at Gonzaga (12/29/23) 3 vs. Saint Katherine (12/19/23)

3 vs. Point Loma Nazarene (11/27/23) 3 vs. Saint Mary's (11/17/23) 3 vs. Alabama State (11/10/22)\*

Three-Point FG Attempted
Season 6 vs. Nevada (1/17/24)

6 vs. Point Loma Nazarene (11/27/23) 6 vs. Long Beach State (11/14/23)

Career 6 vs. Nevada (1/17/24) 6 vs. Point Loma Nazarene (11/27/23) 6 vs. Long Beach State (11/14/23)

Free Throws

10 vs. Callifornia (11/25/23) Career 10 vs. California (11/25/23)

Free Throws Attempted

10 vs. California (11/25/23) Season Career 10 vs. California (11/25/23)

**Steals** 

2 vs. California (11/25/23) 2 at Brigham Young (11/10/23) 2 vs. Cal State Fullerton (11/6/23) 3 at Washington State (12/4/21)\* Career

3 vs. Saint Joseph's (11/25/21)\*

**Blocked Shots** 

2 at Brigham Young (11/10/23) 2 at Brigham Young (11/10/23) 2 vs. Utah (1/14/23)\* Career

2 vs. Colorado (1/12/23)\* 2 vs. Long Beach State (12/14/22)\*

2 vs. Tennessee (11/24/22)\*

Minutes Played 39:55 vs. California (11/25/23) Career 40 vs. Tennessee (11/24/22)\*

#### **HONORS**

at Southern California

#### 2023-24

Oscar Robertson Award National POW (12/31) SoCal Showcase Most Valuable Player Mountain West Newcomer of the Year Blue Ribbon Yearbook - Newcomer of the Year

Pac-12 Sixth Player of the Year



# 4 • REESE WATERS

GUARD • 6-6 • 212 • JUNIOR - TR LONG BEACH, CALIF. (ST. BERNARD HIGH/SOUTHERN CALIFORNIA)

SDSU Record: 17-5 (.773) MW Record: 6-3 (.667)

#### **Quick Hits**

- A transfer who is immediately available and has two years of eligibility remaining.
- Reigning Pac-12 Sixth Player of the Year.
- 2023 SoCal Showcase Most Valuable Player

#### As a Junior (2023-24 Season)

- Vs. Long Beach State (11/14), recorded 15 points for the third consecutive game.
- Set career highs in points (24) and rebounds (7) vs. California (11/25).
- Set a career-high with 12 rebounds and recorded his first career double-double with 11 points vs. UC Irvine (12/9).
- Finished with 22 points while matching career highs with eight field goals and three 3-pointers at Gonzaga (12/19).
- Led the Aztecs with 17 points on 7-of-9 shooting (3-of-3 from three) at Colorado State (1/30).

#### As a Sophomore (2022-23 Season)

- Earned his first career start in the season opener, vs. Florida Gulf Coast (11/7), and then started the next six contests, as well as the team's regular-season finale vs. Arizona State (3/4).
- Averaged 9.8 points and 3.2 rebounds in 25.3 minutes per game.
- Added 33 assists, 21 steals and 12 blocks in 734 minutes
- Shot 102-of-233 (43.8 percent), 24-of-81 from distance (29.6 percent), & 55-of-71 from the line (77.5 percent).
- Scored in double figures in 13 times, including a career-high 20 vs. Long Beach State (12/14).
- Shot 40.0 percent or better in 15 contests, including a 7-of-7 effort at No. 10 UCLA (1/5).
- Established a career-high when he made three 3-pointers vs. Alabama State (11/10).
- In four games pulled down a career-best six rebounds at California (11/30), vs. Utah (1/14), at Utah (2/25) and vs No. 8 Arizona (3/2).
- Dished out a season-best four assists vs. Long Beach State and Utah among 10 multi-assist games, including a season-high two assists vs. Mount Saint Mary's (11/18), Cal State Fullerton (12/7), Long Beach State, No. 19 Auburn (12/18), Washington State (12/2) and Stanford.
- Set and then equaled a career-best two blocks vs. No. 22 Tennessee (11/24), Long Beach State, Colorado (1/12) and Utah.
- Saw a career-high 40 minutes of action vs. Tennessee.

#### As a Freshman (2021-22 Season)

- Appeared in 33 of the team's 34 games, all off the bench.
- Averaged 4.8 points and 1.8 rebounds in 13.8 minutes per game.
- Led the Trojans in both three-point (46.0 percent) and free throw shooting (86.4 percent on 38-
- In games in which he attempted multiple field goals, the team went 20-5 and he shot 46.2 percent (49-of-106).
- When he grabbed at least three rebounds, the team posted an 11-2 mark.

#### As a Freshman (2020-21 Season)

- Joined the team in midseason and made his collegiate debut against Santa Clara (12/29) hitting his first shot attempt, a 3-pointer, and grabbing a rebound while scoring five points in five minutes. \* Denotes an active streak
- Played a season-best 10 minutes vs. Stanford (3/3), where he grabbed a season-high two rebounds.

#### Opponent CAL STATE FULLERTON FG 3FG FT O-D-R PF 34 5-13 2-5 3-3 0-3-3 36 5-11 1-3 4-4 0-4-4 at Brigham Young 3 15 LONG BEACH STATE 22 5-10 3-6 2-2 vs. Saint Mary's 7-9 3-4 2-2 0-4-4 19 vs. Washington 37 3-11 1-5 6-6 0-0-0 13 vs. California 40 6-11 2-310-10 0-7-7 POINT LOMA NAZARENE 4-9 3-6 3-3 0-4-4 at UC San Diego 17 2-7 0-2 0-0 0-4-4 4 at Grand Canvon 34 2-9 1-4 6-6 0-4-4 3-7 1-1 4-4 0-12-12 UC IRVINE 11 SAINT KATHERINE 15 6-10 3-3 0-0 0-1-1 STANFORD 33 4-12 0-4 0-0 0-3-3 35 8-11 3-5 3-4 1-4-5 22 at Gonzaga FRESNO STATE 10 0-3 0-2 0-0 0-2-2 UNLV 2-6 0-1 0-0 0-3-3 at San Jose State 34 3-8 1-3 0-0 0-1-1 0 0 at New Mexico 26 2-8 2-5 0-1 0-9-9 NEVADA 33 3-10 2-6 6-8 3-4-7 at Boise State 4-8 2-3 0-0 0-3-3 0 10 2 0 WYOMING 27 3-7 0-3 0-0 0-0-0 6 0 0 0 at Colorado State 3-3 0-0 1-3-4 **UTAH STATE** 25 2-8 1-4 2-2 1-1-2 at Air Force at Nevada COLORADO STATE NEW MEXICO at Utah State at Fresno State SAN JOSE STATE at UNIV **BOISE STATE**

2023-24 GAME-BY-GAME STATISTICS

# MISCELLANEOUS STATS/SDSU-SOUTHERN CALIFORNIA RECORD

| 2023-                  | 24 Season |          | Career | SDSU/USC |
|------------------------|-----------|----------|--------|----------|
| Category               | Games     | SDSU W/L | Games  | W/L      |
| Double-Figure Scoring  | 14        | 10-4     | 30     | 21-9     |
| 15-Point Games         | 8         | 6-2      | 15     | 9-6      |
|                        |           |          |        |          |
| Led TEAM in Scoring    | 3         | 2-1      | 7      | 4-3      |
| Led TEAM in Rebounding | 3         | 2-1      | 3      | 2-1      |
| Led TEAM in Assists    | 0         | 0-0      | 1      | 1-0      |
|                        |           |          |        |          |
| Multiple Steals        | 4         | 3-1      | 13     | 12-1     |
| One Turnover or Less   | 18        | 15-3     | 68     | 54-14    |
|                        |           |          |        |          |

| Consecutive Games        | Current | Long |
|--------------------------|---------|------|
| Consecutive Games Played | 29      | 29*  |
| Without Fouling Out      | 55      | 55*  |
| Scoring A Point          | 8       | 48   |
| One Turnover or Less     | 3       | 19   |

- In road games this season, he is averaging 11.5 points, 4.3 rebounds and 0.9 assists per game.
- In Mountain West games this season, he is averaging 7.9 points, 3.4 rebounds and 0.7 assists per game.
- In his last 29 games (seven as a Trojan), has averaged 11.7 points on 114-of-258 shooting from the floor (44.2 percent), including 44-of-103 from the bonus distance (42.7 percent), 4.0 rebounds and 1.1 assists.
- Has knocked down multiple 3-pointers in 24 college games and his team is 18-6 when he does and in those games he is hitting treys at a 58.5 percent clip (55-of-94).
- In the 22 career games (18-4) in which he records at least two assists, he is averaging 11.2 points, 2.7 rebounds and 2.3 assists.
- In his first 45 career games, averaged 4.0 points, 1.6 rebounds & 0.4 assists vs. the last 48 games in which those numbers have gone up to 10.6 points, 3.5 rebounds & 1.3 assists, which includes 11.7 points, 3.8 rebounds and 1.2 assists in 22 games as an Aztec.
- Has scored in double figures in 16 of the last 24 games, including 14-of-22 to start his Aztec career.
- Attempted more free throws (43) without a miss to start the season than any player in the country.
- In home games this season, he is averaging 9.9 points, 3.5 rebounds and 1.5 assists per game while shooting 90.9% from the line (20-of-22).

| WAII   | :RS' C | <u>areer sia</u> | <u>ATISTICS</u> |      |        |      |         |      |    |     |     |      |       | <u>*- 0</u> | <u>it Southern</u> | <u>California</u> |    |     |      |
|--------|--------|------------------|-----------------|------|--------|------|---------|------|----|-----|-----|------|-------|-------------|--------------------|-------------------|----|-----|------|
| Year   | G-GS   | MinAvg.          | FG-FGA          | Pct. | 3P-3PA | Pct. | FT-FTA  | Pct. | OR | DR  | Reb | Avg. | PF-D  | AT          | TO                 | BS                | ST | Pts | Avg. |
| 20-21* | 10-0   | 33-3.3           | 2-8             | .250 | 1-6    | .167 | 0-0     | .000 | 2  | 4   | 6   | 0.6  | 6-0   | 0           | 2                  | 1                 | 0  | 5   | 0.5  |
| 21-22* | 33-0   | 454-13.8         | 49-111          | .441 | 23-50  | .496 | 38-44   | .864 | 21 | 38  | 59  | 1.8  | 45-2  | 18          | 21                 | 6                 | 13 | 159 | 4.8  |
| 22-23* | 29-8   | 734-25.3         | 102-233         | .438 | 24-81  | .296 | 55-71   | .775 | 22 | 71  | 93  | 3.2  | 62-0  | 33          | 55                 | 12                | 21 | 283 | 9.8  |
| 23-24  | 22-20  | 624-28.4         | 86-197          | .437 | 34-81  | .420 | 51-55   | .927 | 7  | 77  | 84  | 3.8  | 29-0  | 27          | 19                 | 5                 | 15 | 257 | 11.7 |
| TOTAL  | 94-28  | 1,845-19.6       | 239-549         | .435 | 82-218 | .376 | 144-170 | .847 | 52 | 190 | 242 | 2.6  | 142-2 | 78          | 97                 | 24                | 49 | 704 | 7.5  |

#### SEASON HIGHS

#### **Points**

13 at New Mexico (1/13/24) Season 13 at New Mexico (1/13/24) Career

#### Rebounds

6 vs. Saint Katherine (12/19/23) Season Career 6 vs. Saint Katherine (12/19/23)

#### <u>Assists</u>

Season 4 vs. Saint Mary's (11/7/23) 6 vs. Occidental (12/2/22) Career

#### **Field Goals**

5 at New Mexico (1/13/24) Season Career 5 at New Mexico (1/13/24)

#### Field Goals Attempted

9 at New Mexico (1/13/24) Season 9 at New Mexico (1/13/24) Career 9 vs. Occidental (12/2/22)

#### **Three-Point Field Goals**

3 at New Mexico (1/13/24) 3 at New Mexico (1/13/24) Career

#### **Three-Point FG Attempted**

4 vs. Nevada (1/17/24) 4 at New Mexico (1/13/24) 4 at Gonzaga (12/29/23) 4 vs. Stanford (12/21/23) 4 vs. California (11/25/23)

7 vs. Occidental (12/2/22)

#### Free Throws

Career

4 at Boise State (1/20/24) Season 4 vs. California (11/25/23) Career 4 at Boise State (1/20/24) 4 vs. California (11/25/23)

#### Free Throws Attempted

4 at Boise State (1/20/24) 4 vs. California (11/25/23) Career 4 at Boise State (1/20/24) 4 vs. California (11/25/23)

#### **Steals**

2 vs. Stanford (12/21/23) 2 vs. UC Irvine (12/9/23) 2 at Grand Canyon (12/5/23) Career 2 at New Mexico (1/13/24) 2 vs. Stanford (12/21/23) 2 vs. UC Irvine (12/9/23)

2 at New Mexico (1/13/24)

2 at Grand Canyon (12/5/23)

#### **Blocked Shots**

2 vs. Nevada (1/17/24) Season Career 2 vs. Nevada (1/17/24)

#### Minutes Played

22:57 at Gonzaga (12/29/23) Season 22:57 at Gonzaga (12/29/23) Career



# **MILES BYRD**

GUARD • 6-7 • 185 • SOPHOMORE - SQ STOCKTON, CALIF. (LINCOLN HIGH)

SDSU Record: 19-4 (.826) MW Record: 6-3 (.667)

#### **Quick Hits**

A four-star prospect according to 247Sports.com who was rated, at the time of his signing, the No. 89 recruit nationally, the No. 20 shooting guard and No. 10 overall in California.

#### As a Sophomore (2023-24 Season)

- Pulled down a career-best three rebounds vs. Cal State Fullerton (11/6).
- Tied for the team lead with four assists vs. Saint Mary's (11/17), a career best.
- Scored a season-best five points against Washington (11/19), incl. his first trey of the campaign.
- Set a career high for free throws (4) while matching a career high for rebounds (3) vs. California
- Recorded multiple steals for the first time in his career while matching a career-high with three rebounds at Grand Canyon (12/5).
- Logged multiple steals for the second consecutive game against UC Irvine (12/9).
- Grabbed a career-high six rebounds vs. Saint Katherine (12/19).
- Set a career-high with nine points at Gonzaga (12/29).
- Made a 3-pointer for a career-high third straight game against Fresno State (1/3).
- Extended career-long streaks in games played, games without fouling out, games scoring a point, games making a 3-pointer and games without multiple turnovers vs. UNLV (1/6).
- Scored a career-high 13 points at New Mexico (1/13).
- Logged multiple blocks for the first time in his career against Nevada (1/17).
- Matched a career-high by going 4-of-4 from the free throw line at Boise State (1/20).
- Scored nine points on efficient 4-of-6 shooting at Colorado State (1/30).

#### As a Freshman (2022-23)

- Collegiate debut came vs Cal State Fullerton (11/7) where he knocked down his first FG attempt.
- Scored a season-high eight points, incl. a season-best two 3-pointers, and dished out a season-high six assists vs. Occidental (12/2).
- Was 3-of-3 vs. Kennesaw State (12/12), the second game, out of three appearances, where he is perfect from the floor (also: vs. Cal State Fullerton).
- Appeared in back-to-back games (vs. Kennesaw State & UC San Diego) for the first time in his college career.

#### **High School**

- A 2022 graduate of Lincoln High School in Stockton, California.
- A four-star prospect according to 247Sports.com who was rated, at the time of his signing, the No. 89 recruit nationally, the No. 20 shooting guard and No. 10 overall in California.
- In his senior campaign he averaged 17.2 points, 5.2 rebounds, 3.3 assists, 2.8 steals and 1.2 blocks according to MaxPreps.
- As a senior was a McDonald's All-American nominee, named first team All-Northern California by MaxPreps, first-team all-state by CalHiSports and the SacHiSports Winter Player of the Year, TCAL co-Most Valuable Player of the Year.
- In three varsity seasons, according to MaxPreps, his teams went 58-11, including 26-4 in Tri-City Athletic League (TCAL) action and, as a senior, won the TCAL title for the first time since 2018 and its first playoff game since 2013.
- He led the program to the state playoffs for the first time since 1982.
- In the classroom, earned inclusion on the West team of the All-Academic All-America Game as a senior and was an honor roll designee in six of his eight high school semesters
- In a shortened junior campaign, due to COVID, he averaged 16.8 points, 6.8 rebounds 3.5 assists, 3.5 steals and 2.2 blocks
- Chose San Diego State over the likes of Villanova, Washington, Minnesota, Saint Mary's, and Colorado State among others.

#### **Trending**

- In road games this season, he is averaging 6.2 points and 2.7 rebounds per game.
- In Mountain West games this season, he is averaging 5.1 points on 44.1% shooting (15-of-34), 2.6 rebounds and 0.7 assists per game.
- When he hits multiple field goals, the team is 7-2 and he is knocking down shots at a 51.9 percent rate (28-of-54).
- When he dishes out at least two assists in a game, the team is 5-1.
- In home games this season, he is averaging 3.7 points, 2.6 rebounds and 0.7 assists per game.

#### Opponent CAL STATE FULLERTON FG 3FG FT O-D-R PF TP A TO S 0-3 0-3 1-2 0-3-3 2 at Briaham Youna INJ LONG BEACH STATE vs. Saint Mary's 1-3 0-2 0-0 0-2-2 vs. Washington 2-3 1-2 0-1 1-1-2 0 0-4 0-4 4-4 vs. California 0-3-3 POINT LOMA NAZARENE 1-3 1-3 0-0 at UC San Diego 1-4 0-2 0-0 at Grand Canyon UC IRVINE 0-1 0-1 2-2 0-0-0 0-1 1-1 SAINT KATHERINE STANFORD 3-6 2-4 0-0 0-2-2 at Gonzaga 4-8 1-4 0-0 0-4-4 FRESNO STATE 8 1-1 1-1 0-0 0-2-2 UNLV 1-2 2-2 at San Jose State 13 0-1 0-0 0-0 0-3-3 at New Mexico 19 5-9 3-4 0-1 0-3-3 at Boise State 0-4 0-3 4-4 0-1-1 WYOMING 1-2 0-1 1-1 0-1-1 at Colorado State 4-6 1-2 0-0 0-2-2 UTAH STATE 0-1 0-0 0-0 at Air Force at Nevada COLORADO STATE NEW MEXICO at Utah State at Fresno State

2023-24 GAME-BY-GAME STATISTICS

| MISCELLANEOUS           | STATS/SA   | N DIEGO STAT | TE RECORD |          |
|-------------------------|------------|--------------|-----------|----------|
| 2023                    | -24 Season |              | Career    |          |
| Category                | Games      | SDSU W/L     | Games     | SDSU W/L |
| Double-Figure Scoring   | 1          | 0-1          | 1         | 0-1      |
| 15-Point Games          | 0          | 0-0          | 0         | 0-0      |
|                         |            |              |           |          |
| Led SDSU in Scoring     | 0          | 0-0          | 0         | 0-0      |
| Led SDSII in Rehounding | 0          | 0-0          | 0         | 0-0      |

0-0

2-1

| une lurnover or Less       | 10      | 13-3 |
|----------------------------|---------|------|
| Consecutive Games          | Current | Long |
| Consecutive Games Played   | 14      | 14*  |
| Without Fouling Out        | 23      | 23*  |
| Scoring A Point            | -       | 12   |
| At Least One Three-Pointer | -       | 4    |

One Turnover or Less

Led SDSU in Assists

Multiple Three-Pointer

BOISE STATE

## BYRD CAREER STATISTICS

| - 1 11 | 7/1// |          | 1111   |      |        |      |        |       |    |    |     |      |      |    |    |    |    |     |      |
|--------|-------|----------|--------|------|--------|------|--------|-------|----|----|-----|------|------|----|----|----|----|-----|------|
| Year   | G-GS  | MinAvg.  | FG-FGA | Pct. | 3P-3PA | Pct. | FT-FTA | Pct.  | OR | DR | Reb | Avg. | PF-D | AT | TO | BS | ST | Pts | Avg. |
| 22-23  | 4-0   | 40-10.0  | 7-13   | .538 | 2-7    | .286 | 1-2    | .500  | 0  | 2  | 2   | 0.5  | 3-0  | 6  | 4  | 0  | 2  | 17  | 4.3  |
| 23-24  | 19-0  | 263-13.8 | 28-72  | .389 | 12-43  | .279 | 17-20  | .850  | 5  | 44 | 49  | 2.6  | 29-0 | 14 | 17 | 8  | 16 | 85  | 4.5  |
| TOTAL  | 23-0  | 303-13.2 | 35-85  | .412 | 14-50  | .280 | 18-22  | .818. | 5  | 46 | 51  | 2.2  | 32-0 | 20 | 21 | 8  | 18 | 102 | 4.4  |

# SEASON/CAREER HIGHS Season Rebounds 1 vs. Saint Katherine (12/19/23) Season **Assists** Season Field Goals Season **Field Goals Attempted** 2 vs. Saint Katherine (12/19/23) **Three-Point Field Goals** Season **Three-Point FG Attempted** 3 vs. Saint Katherine (12/19/23) Season **Free Throws Attempted** Season Steals Season **Blocked Shots**

**Minutes Played** 

8:59 vs. Saint Katherine (12/19/23)



# 24 • RYAN SCHWARZ

GUARD ● 6-1 ● 175 ● JUNIOR - HS ORINDA, CALIF. (MIRAMONTE HIGH)

SDSU Record: 3-0 (1.000) MW Record: 1-0 (1.000)

#### **Quick Hits**

 A non-scholarship player who has been a member of the program since the start of the 2021-22 season as a student manager.

#### As a Junior (2023-24 Season)

- Made his college debut in two minutes of action vs. Cal State Fullerton (11/6).
- Grabbed his first career rebound in nine minutes against Saint Katherine (12/19).
- Played for two minutes vs. Fresno State (1/3).

#### **High School**

- A 2021 graduate of Miramonte High School in Orinda, Calif.
- A three-year letterwinner who, as a senior, earned first-team All-Diablo Athletic League (DAL)
  honors and was named the team's most inspirational player.
- In his junior season, he garnered the squads most improved player award and second-team All-DAL
  designation
- In each of his four years at Miramonte High, he participated in Boys Team Charity, a volunteer service organization dedicated to developing an altruistic spirit in young men through active participation in philanthropic projects in their communities.
- Chose San Diego State over UC Santa Cruz and Cal Lutheran among others.

|                     | ZUZJ | -24 U | AMI | C-D I- | UAN | VE 214 | 1121 | IC |   |    |   |   |
|---------------------|------|-------|-----|--------|-----|--------|------|----|---|----|---|---|
| Opponent            | GS   | MP    | FG  | 3FG    | FT  | O-D-R  | PF   | TP | Α | TO | S | В |
| CAL STATE FULLERTON |      | 2     | 0-0 | 0-0    | 0-0 | 0-0-0  | 0    | 0  | 0 | 0  | 0 | 0 |
| at Brigham Young    |      | DNP   |     |        |     |        |      |    |   |    |   | _ |
| LONG BEACH STATE    |      | INJ   |     |        |     |        |      |    |   |    |   |   |
| vs. Saint Mary's    |      | INJ   |     |        |     |        |      |    |   |    |   |   |
| vs. Washington      |      | INJ   |     |        |     |        |      |    |   |    |   | _ |
| vs. California      |      | INJ   |     |        |     |        |      |    |   |    |   |   |
| POINT LOMA NAZARENE |      | INJ   |     |        |     |        |      |    |   |    |   |   |
| at UC San Diego     |      | INJ   |     |        |     |        |      |    |   |    |   | _ |
| at Grand Canyon     |      | DNP   |     |        |     |        |      |    |   |    |   | _ |
| UC IRVINE           |      | DNP   |     |        |     |        |      |    |   |    |   |   |
| SAINT KATHERINE     |      | 9     | 0-3 | 0-2    | 0-0 | 0-1-1  | 0    | 0  | 0 | 3  | 0 | 0 |
| STANFORD            |      | DNP   |     |        |     |        |      |    |   |    |   |   |
| at Gonzaga          |      | DNP   |     |        |     |        |      |    |   |    |   | _ |
| FRESNO STATE        |      | 2     | 0-0 | 0-0    | 0-0 | 0-0-0  | 0    | 0  | 0 | 0  | 0 | 0 |
| UNLV                |      | DNP   |     |        |     |        |      |    |   |    |   |   |
| at San Jose State   |      | DNP   |     |        |     |        |      |    |   |    |   | _ |
| at New Mexico       |      | DNP   |     |        |     |        |      |    |   |    |   | _ |
| NEVADA              |      | DNP   |     |        |     |        |      |    |   |    |   | _ |
| at Boise State      |      | DNP   |     |        |     |        |      |    |   |    |   | _ |
| WYOMING             |      | DNP   |     |        |     |        |      |    |   |    |   | _ |
| at Colorado State   |      | DNP   |     |        |     |        |      |    |   |    |   | _ |
| UTAH STATE          |      | DNP   |     |        |     |        |      |    |   |    |   | _ |
| at Air Force        |      |       |     |        |     |        |      |    |   |    |   |   |
| at Nevada           |      |       |     |        |     |        |      |    |   |    |   | _ |
| COLORADO STATE      |      |       |     |        |     |        |      |    |   |    |   |   |
| NEW MEXICO          |      |       |     |        |     |        |      |    |   |    |   | _ |
| at Utah State       |      |       |     |        |     |        |      |    |   |    |   | _ |
| at Fresno State     |      |       |     |        |     |        |      |    |   |    |   | _ |
| SAN JOSE STATE      |      |       |     |        |     |        |      |    |   |    |   | _ |
| at UNLV             |      |       |     |        |     |        |      |    |   |    |   | _ |
| BOISE STATE         |      |       |     |        |     |        |      |    |   |    |   | _ |
|                     |      |       |     |        |     |        |      |    |   |    |   |   |

2023-24 GAME-RY-GAME STATISTICS

#### MISCELLANEOUS STATS/SAN DIEGO STATE RECORD 2023-24 Senson Career SDSU W/L SDSU W/L Category Double-Figure Scoring 0-0 0-0 Led SDSU in Scoring 0-0 0-0 Led SDSU in Rebounding 0-0 0-0 Led SDSU in Assists 0-0 0-0 **Multiple Three-Pointers** 0-0 0-0 One Turnover or Less

| Consecutive Games          | Current | Long |
|----------------------------|---------|------|
| Consecutive Games Played   | -       | ĩ    |
| Without Fouling Out        | 3       | 3*   |
| Scoring A Point            | -       |      |
| At Least One Three-Pointer | -       |      |
| One Turnover or Less       | 1       | 1*   |

<sup>\* -</sup> Denotes an active streak

| SCHWART CARFFR STATISTICS |
|---------------------------|
|---------------------------|

| Year  | G-GS | MinAvg. | FG-FGA | Pct. | 3P-3PA | Pct. | FT-FTA | Pct. | OR | DR | Reb | Avg. | PF-D | AT | TO | BS | ST | Pts | Avg. |
|-------|------|---------|--------|------|--------|------|--------|------|----|----|-----|------|------|----|----|----|----|-----|------|
| 23-24 | 3-0  | 13-4.3  | 0-3    | .000 | 0-2    | .000 | 0-0    | .000 | 0  | 1  | 1   | 0.3  | 0-0  | 0  | 3  | 0  | 0  | 0   | 0.0  |

#### SEASON HIGHS

#### **Points**

Season 16 vs. Washington (11/19/23) Career 16 vs. Washington (11/19/23)

#### Rebounds

Season 8 vs. Washington (11/19/23) Career 8 vs. Washington (11/9/23) 8 vs. Occidental (12/2/22)

#### **Assists**

Season 3 vs. Saint Katherine (12/19/23) Career 3 vs. Saint Katherine (12/19/23) 3 vs. Kennesaw State (12/12/22)

## 3 vs. Occidental (12/2/22)

#### Field Goals

Season 5 at UC San Diego (12/1/23) Career 5 at UC San Diego (12/1/23)

#### Field Goals Attempted

Season 9 vs. Wyoming (1/23/24) Career 9 vs. Wyoming (1/23/24)

#### **Three-Point Field Goals**

Season 3 vs. Wyoming (1/23/24) 3 at UC San Diego (12/1/23) 3 vs. Washington (11/19/23)

Career 3 vs. Wyoming (1/23/24) 3 at UC San Diego (12/1/23)

3 vs. Washington (11/19/23)

#### **Three-Point FG Attempted**

Season 8 vs. Wyoming (1/23/24) Career 8 vs. Wyoming (1/23/24)

#### **Free Throws**

Season 6 vs. Long Beach State (11/14/23) Career 6 vs. Long Beach State (11/14/23)

#### Free Throws Attempted

Season 6 vs. Washington (11/19/23) 6 vs. Long Beach State (11/14/23) Career 6 vs. Washington (11/19/23)

6 vs. Long Beach State (11/14/23)

#### Steals

Season 4 at Brigham Young (11/10/23) Career 4 at Brigham Young (11/10/23)

#### **Blocked Shots**

Season 4 vs. Saint Mary's (11/17/23) Career 4 vs. Saint Mary's (11/17/23)

#### Minutes Played

Season 35:23 vs. Washington (11/19/23) Career 35:23 vs. Washington (11/19/23)

# 25 • ELIJAH SAUNDERS

FORWARD • 6-8 • 225 • SOPHOMORE - SQ PHOENIX, ARIZ. (SUNNYSLOPE HIGH)

SDSU Record: 30-8 (.789) MW Record: 12-4 (.750)

#### **Quick Hits**

 A four-star prospect by 247Sports.com who was ranked No. 115 at his position nationally and No. 23 at power forward and No. 8 in Arizona at the time of his signing.

#### As a Sophomore (2023-24 Season)

- First career start vs. Cal State Fullerton (11/6) & established a then career-high w/ 9 points.
- Played a CH 25 minutes at Brigham Young (11/10) while dishing out a season-best two dimes.
- Versus Long Beach State (11/14) reached double figures for the first time w/ 11 points while setting a career high going 6-of-6 from the line.
- Recorded a career high four blocks vs. Saint Mary's (11/17).
- Dropped a career high 16 points against Washington (11/19).
- Set career-highs in made baskets (5) and made 3-pointers (3) at UC San Diego (12/1).
- Matched a season-high with two assists vs. UC Irvine (12/9).
- Tied a career-high with three assists against Saint Katherine (12/19).
- Finished second on the team with five rebounds vs. Stanford (12/21).
- Grabbed five rebounds for the second straight game at Gonzaga (12/29).
- Scored seven points for the first time in his last four games against Fresno State (1/3).
- Led the team with two steals at San Jose State (1/9).
- Matched a career-high with three 3-pointers vs. Wyoming (1/23).

#### As a Freshman (2022-23)

- Made his collegiate debut vs. Cal State Fullerton (11/7) playing nine minutes.
- Scored his first collegiate points vs. Occidental (12/2), also hauled in a game-best eight rebounds and recorded three assists.
- In hitting his first two 3-ptrs of the year, set a season-best w/ 6 points vs. Kennesaw State (12/12).

#### High Schoo

- A 2022 graduate of Sunnyslope High School in Phoenix, Arizona.
- As a senior, averaged 22.3 points, 8.4 rebounds, and 2.4 assists per game according to MaxPreps and had 11 double doubles.
- Physically is ready to play immediately and can score from all three levels.
- In three seasons at Sunnyslope, according to MaxPreps, his teams went 69-10, including 23-3 in league play & never finished worse than second place and won the 2021 6A state championship and 2021-22 6A Southwest title finishing ranked No. 6 in the state.
- The Arizona Republic honored him with inclusion on its All-Arizona team following both his junior and senior campaigns.
- Chose San Diego State over the likes of Miami, Notre Dame, South Carolina, St. John's and Virginia, and multiple teams in the Mountain West.

#### Trending

- In road games this season, he is averaging 5.0 points, 4.0 rebounds and 1.0 assist per game.
- In Mountain West games this season, he is averaging 4.8 points, 3.3 rebounds and 1.0 assist per
- Collected five of his seven career blocks in two games (vs. Saint Mary's & Washington), including a
  career-high 4 vs. Saint Mary's (11/17).
- In 21 starts this season, is averaging 6.0 points, 4.3 rebounds while shooting 40.4 percent (46-of-114) vs. 0.9 points, 1.1 rebounds while shooting 27.8 percent (5-of-18) in 16 games last season.
- 23 consecutive appearances, from vs. Connecticut-to-vs. Utah State, is the longest such streak of his career.
- In a small sample size, when he grabs at least four rebounds, the team is 14-3.
- In home games this season, he is averaging 6.2 points, 3.7 rebounds and 1.2 assists per game while shooting 100% from the free throw line (10-of-10).

#### Opponent MP FG 3FG FT O-D-R PF TP A TO S CAL STATE FULLERTON 4-8 1-4 0-0 1-4-5 at Brigham Young 3-7 0-2 0-0 1-3-4 LONG BEACH STATE 2-7 1-4 6-6 2-4-6 vs. Saint Marv's 2-3 0-1 0-0 2-3-5 vs. Washington 4-8 3-3 5-6 3-5-8 vs. California 2-6 1-3 2-2 1-4-5 POINT LOMA NAZARENE 2-6 0-2 0-0 2-2-4 at UC San Diego 5-6 3-4 0-0 at Grand Canyon 2-7 1-3 0-0 1-1-2 UC IRVINE 3-6 1-3 0-0 1-3-4 SAINT KATHERINE 1-3 0-1 2-2 STANFORD 1-4 0-3 0-0 0-5-5 at Gonzaaa 15 2-5 0-3 0-0 0-5-5 FRESNO STATE 21 3-7 1-4 0-0 1-3-4 1-2 2-2 at San Jose State 1-5 0-3 0-0 0-5-5 at New Mexico 2-4 1-2 0-0 1-3-4 NEVADA 1-5 0-2 0-0 2-0-2 at Boise State 1-3 1-3 0-0 0-4-4 WYOMING 3-9 3-8 0-0 3-2-5 0 1 at Colorado State 18 1-3 0-2 0-0 3-0-3 UTAH STATE 3-5 2-4 0-0 0-1-1 at Air Force at Nevada COLORADO STATE NEW MEXICO at Utah State at Fresno State SAN JOSE STATE

2023-24 GAME-BY-GAME STATISTICS

## MISCELLANEOUS STATS/SAN DIEGO STATE RECORD

| 2023-                   | 24 Season |          | Career |          |
|-------------------------|-----------|----------|--------|----------|
| Category                | Games     | SDSU W/L | Games  | SDSU W/L |
| Double-Figure Scoring   | 3         | 3-0      | 3      | 3-0      |
| 15-Point Games          | 1         | 1-0      | 1      | 1-0      |
| Led SDSU in Scoring     | 0         | 0-0      | 0      | 0-0      |
| Led SDSU in Rebounding  | 0         | 0-0      | 1      | 1-0      |
| Led SDSU in Assists     | 2         | 2-0      | 2      | 2-0      |
| Multiple Three-Pointers | 4         | 4-0      | 5      | 5-0      |
| One Turnover or Less    | 15        | 11-4     | 30     | 23-7     |

| Consecutive Games          | Current | Lone |
|----------------------------|---------|------|
| Consecutive Games Played   | 23      | 23   |
| Without Fouling Out        | 39      | 39   |
| Scoring A Point            | 22      | 22   |
| At Least One Three-Pointer | 1       |      |
| One Turnover or Less       | 1       | 11   |

THE TOTTIONEL OF LESS

- Denotes an active stre

**ROISE STATE** 

SAUNDERS CAREER STATISTICS

| JAUI  | IDFILE | CHILLIN 3 | IAIISIIC | _    |        |      |        |      |    |    |     |      |      |    |    |    |    |     |      |
|-------|--------|-----------|----------|------|--------|------|--------|------|----|----|-----|------|------|----|----|----|----|-----|------|
| Year  | G-GS   | MinAvg.   | FG-FGA   | Pct. | 3P-3PA | Pct. | FT-FTA | Pct. | OR | DR | Reb | Avg. | PF-D | AT | TO | BS | ST | Pts | Avg. |
| 22-23 | 16-0   | 92-6.1    | 5-18     | .278 | 2-11   | .182 | 2-6    | .333 | 5  | 12 | 17  | 1.1  | 3-0  | 8  | 8  | 1  | 1  | 14  | 0.9  |
| 23-24 | 22-21  | 471-21.4  | 49-119   | .412 | 20-66  | .303 | 17-18  | .944 | 28 | 63 | 91  | 4.1  | 42-0 | 24 | 21 | 6  | 15 | 135 | 6.1  |
| TOTAL | 38-21  | 560-14.7  | 54-137   | .393 | 22-77  | .286 | 19-24  | .792 | 33 | 75 | 108 | 2.8  | 45-0 | 32 | 29 | 7  | 16 | 149 | 3.9  |

5 at Boise State (1/20/24) Season 5 vs. Fresno State (1/3/24)

#### Rebounds

9 vs. Saint Katherine (12/19/23) Season

2 vs. Long Beach State (11/14/23)

#### Field Goals

2 at Boise State (1/20/24)

2 vs. Fresno State (1/3/24) 2 vs. Saint Katherine (12/19/23)

2 at UC San Diego (12/1/23)

2 vs. Point Loma Nazarene (11/27/23)

2 vs. Saint Mary's (11/17/23)

#### Field Goals Attempted

4 vs. Saint Katherine (12/19/23)

4 vs. Long Beach State (11/14/23)

#### Three-Point Field Goals

#### Three-Point FG Attempted

1 vs. Fresno State (1/3/24)

1 at UC San Diego (12/1/23)

1 vs. Long Beach State (11/14/23)

#### Free Throws

1 vs. Utah State (2/3/24)

1 at Boise State (1/20/24)

1 vs. Fresno State (1/3/24) 1 vs. Cal State Fullerton (11/6/23)

#### **Free Throws Attempted**

4 vs. Utah State (2/3/24)

#### **Steals**

3 vs. Long Beach State (11/14/23) Season

#### **Blocked Shots**

Season 3 vs. UC Irvine (12/9/23)

#### Minutes Played

15:32 vs. Saint Mary's (11/17/23) Season



# 0 • MILES HEIDE (HIGH-dee)

FORWARD • 6-10 • 224 • FRESHMAN - HS NORTH BEND, WASH. (MOUNT SI HIGH)

SDSU Record: 17-5 (.773) MW Record: 6-3 (.667)

#### **Quick Hits**

- Last name pronounced HIGH-dee
- A three-star prospect by 247Sports.com who was ranked No. 218 nationally and No. 32 at power forward and No. 3 in Washington.

#### As a Freshman (2023-24 Season)

- Made his college debut vs. Cal State Fullerton (11/6) w/ three points and five boards.
- Notched his first career assists (2) and set season-high with 3 steals vs. Long Beach State (11/14).
- Set a season-high four points while getting his first college block vs. Saint Mary's (11/17).
- Made his only attempt in a win over California (11/25).
- Put together his first career multi-block game against Point Loma Nazarene (11/27).
- Made multiple shots for the third time in his career at UC San Diego (12/1).
- Made his first career start and set a career-high with three blocks vs. UC Irvine (12/9).
- Grabbed a career-high nine rebounds against Saint Katherine (12/19).
- Led San Diego State with seven rebounds vs. Stanford (12/21).
- Set a career-high with five points against Fresno State (1/3).
- Matched a career-high with five points at Boise State (1/20).
- Blocked a shot in consecutive games for the first time in his career at Boise State (1/20), vs. Wyoming (1/23), and at Colorado State (1/30).

#### **High School**

- A 2023 graduate of Mount Si High School in Snoqualmie, Washington.
- As a senior, averaged 17.4 points (shooting 68.7 percent), 13.4 rebounds, 2.7 assists and 2.0 blocks per game according to MaxPreps and had 26 double doubles in 29 games.
- Named the 2022-23 4A KingCo Player of the Year.
- In three seasons at Mount Si (not including 2020-21 due to the COVID-19 pandemic), according to MaxPreps, his teams went 76-9, including 44-1 in league play & won three 4A KingCo championships and won the 2020 4A state championship and was the state runner-up in 2022 and finished fourth in 2023.
- Chose San Diego State over offers from Brigham Young, Iowa, Washington State, and multiple teams in the Mountain West among others.

#### **Trending**

- In road games this season, he is averaging 2.1 points on 80.0% shooting (8-of-10), 1.1 rebounds and 0.1 assists.
- In Mountain West games this season, he is averaging 1.7 points on 75.0% shooting (6-of-8) and 1.7 rebounds per game.
- Ranks 36th in the country in offensive rebounds per 40 minutes with 5.6.
- Has scored in 15 of his first 22 games as an Aztec.
- In his last 19 games is shooting 64.3 percent (18-of-28) from the field, scoring 1.9 points & grabbing 2.3 boards.
- Has shot 100% from the field in eight of the 15 games that he has scored in.
- In home games this season, he is averaging 1.7 points, 3.5 rebounds and 0.2 assists.

|                     | ZUZJ | -24 t | AMI | C-D I- | UAN | IE SIA | 11)1 | IC  |   |     |   |    |
|---------------------|------|-------|-----|--------|-----|--------|------|-----|---|-----|---|----|
| Opponent            | GS   | MP    | FG  | 3FG    | FT  | O-D-R  | PF   | TP  | Α | TO  | S | В  |
| CAL STATE FULLERTON |      | 9     | 1-1 | 0-0    | 1-2 | 3-2-5  | 1    | 3   | 0 | 2   | 0 | 0  |
| at Brigham Young    |      | 8     | 0-0 | 0-0    | 0-0 | 0-1-1  | 2    | 0   | 0 | 1   | 1 | 0  |
| LONG BEACH STATE    |      | - 11  | 1-4 | 0-1    | 0-1 | 2-0-2  | 1    | 2   | 2 | -1  | 3 | 0  |
| vs. Saint Mary's    |      | 16    | 2-2 | 0-0    | 0-1 | 2-2-4  | 2    | 4   | 0 | 0   | 0 | _1 |
| vs. Washington      |      | 6     | 1-3 | 0-0    | 0-0 | 2-0-2  | 1    | 2   | 0 | 0   | 0 | 0  |
| vs. California      |      | 6     | 1-1 | 0-0    | 0-0 | 0-0-0  | 0    | 2   | 0 | 0   | 0 | 0  |
| POINT LOMA NAZARENE |      | 9     | 2-2 | 0-0    | 0-0 | 0-1-1  | 2    | 4   | 0 | _1_ | 0 | 2  |
| at UC San Diego     |      | 13    | 2-3 | 0-1    | 0-0 | 0-1-1  | 0    | 4   | 1 | 0   | 0 | 0  |
| at Grand Canyon     |      | 7     | 1-1 | 0-0    | 0-0 | 1-0-1  | 0    | 2   | 0 | 0   | 0 | 0  |
| <u>UC IRVINE</u>    | *    | 13    | 0-1 | 0-0    | 0-0 | 1-2-3  | 4    | 0   | 0 | 2   | 0 | 3  |
| SAINT KATHERINE     |      | 12    | 2-4 | 0-0    | 0-0 | 5-4-9  | 0    | 4   | 0 | 0   | 0 | 0  |
| STANFORD            |      | 17    | 0-2 | 0-0    | 0-0 | 4-3-7  | _1_  | 0   | 0 | 0   | 0 | _1 |
| at Gonzaga          |      | 7     | 1-1 | 0-0    | 0-0 | 1-1-2  | _1_  | 2   | 0 | 1   | 0 | 0  |
| FRESNO STATE        |      | 13    | 2-3 | 0-1    | 1-1 | 2-2-4  | 2    | 5   | 0 | 0   | 0 | 0  |
| UNLV                |      | 5     | 0-0 | 0-0    | 0-0 | 1-1-2  | 2    | 0   | 0 | 0   | 1 | _1 |
| at San Jose State   |      | 4     | 1-1 | 0-0    | 0-0 | 1-0-1  | 1    | 2   | 0 | 1   | 0 | 0  |
| at New Mexico       |      | 4     | 1-1 | 0-0    | 0-2 | 1-1-2  | _1_  | 2   | 0 | 0   | 0 | 0  |
| NEVADA              |      | 6     | 0-0 | 0-0    | 0-0 | 0-0-0  | 1    | 0   | 0 | 0   | 0 | 0  |
| at Boise State      |      | 7     | 2-3 | 0-0    | 1-2 | 0-0-0  | _1_  | 5   | 0 | 0   | 0 | _1 |
| WYOMING             |      | 5     | 0-0 | 0-0    | 0-0 | 0-1-1  | 4    | 0   | 0 | 0   | 0 | _1 |
| at Colorado State   |      | 17    | 0-0 | 0-0    | 0-0 | 0-1-1  | 3    | 0   | 0 | 1   | 0 | _1 |
| UTAH STATE          |      | 5     | 0-0 | 0-0    | 1-4 | 2-2-4  | 0    | _1_ | 0 | 0   | 0 | 0  |
| at Air Force        |      |       |     |        |     |        |      |     |   |     |   | _  |
| at Nevada           |      |       |     |        |     |        |      |     |   |     |   | _  |
| COLORADO STATE      |      |       |     |        |     |        |      |     |   |     |   |    |
| NEW MEXICO          |      |       |     |        |     |        |      |     |   |     |   | _  |
| at Utah State       |      |       |     |        |     |        |      |     |   |     |   | _  |
| at Fresno State     |      |       |     |        |     |        |      |     |   |     |   | _  |
| SAN JOSE STATE      |      |       |     |        |     |        |      |     |   |     |   | _  |
| at UNLV             |      |       |     |        |     |        |      |     |   |     |   |    |
| BOISE STATE         |      |       |     |        |     |        |      |     |   |     |   | _  |
|                     |      |       |     |        |     |        |      |     |   |     |   |    |

2023-24 GAME-RY-GAME STATISTICS

| MISCELLANEOUS STATS/SAN DIEGO STATE RECORD |           |          |        |          |  |  |  |  |  |  |  |  |  |
|--|-----------|----------|--------|----------|--|--|--|--|--|--|--|--|--|
| 2023-                                      | 24 Season |          | Career |          |  |  |  |  |  |  |  |  |  |
| Category                                   | Games     | SDSU W/L | Games  | SDSU W/L |  |  |  |  |  |  |  |  |  |
| Double-Figure Scoring                      | 0         | 0-0      | 0      | 0-0      |  |  |  |  |  |  |  |  |  |
| 15-Point Games                             | 0         | 0-0      | 0      | 0-0      |  |  |  |  |  |  |  |  |  |
| Led SDSU in Scoring                        | 0         | 0-0      | 0      | 0-0      |  |  |  |  |  |  |  |  |  |
| Led SDSU in Rebounding                     | 2         | 2-0      | 2      | 2-0      |  |  |  |  |  |  |  |  |  |
| Led SDSU in Assists                        | 0         | 0-0      | 0      | 0-0      |  |  |  |  |  |  |  |  |  |
| Multiple Three-Pointers                    | 0         | 0-0      | 0      | 0-0      |  |  |  |  |  |  |  |  |  |
| One Turnover or Less                       | 19        | 15-4     | 19     | 15-4     |  |  |  |  |  |  |  |  |  |

| Consecutive Games          | Current | Long |
|----------------------------|---------|------|
| Consecutive Games Played   | 21      | 21   |
| Without Fouling Out        | 21      | 21   |
| Scoring A Point            | 1       | 7    |
| At Least One Three-Pointer | -       |      |
| One Turnover or Less       | 11      | 11'  |
|                            |         |      |

<sup>\* -</sup> Denotes an active streak

#### HEIDE CAREER STATISTICS

| Year  | G-GS | MinAvg. | FG-FGA | Pct. | 3P-3PA | Pct. | FT-FTA | Pct. | OR | DR | Reb | Avg. | PF-D | AT | TO | BS | ST | Pts | Avg. |
|-------|------|---------|--------|------|--------|------|--------|------|----|----|-----|------|------|----|----|----|----|-----|------|
| 23-24 | 22-1 | 199-9.0 | 20-33  | .606 | 0-3    | .000 | 4-13   | .308 | 28 | 25 | 53  | 2.4  | 30-0 | 3  | 10 | 11 | 5  | 44  | 2.0  |



## No. 17 San Diego State 83 Cal State Fullerton 57

Nov. 6, 2023 | San Diego, Calif Viejas Arena | Att: 12,414

SAN DIEGO - Jaedon LeDee scored six of his career-high 27 points in the first three minutes of the second half and No. 17 San Diego State broke open a close game to beat Cal State Fullerton 83-57 in their season opener Monday night.

LeDee also pulled down 10 rebounds for SDSU, runner-up for last season's national title. Before the game, the school unveiled banners for being an NCAA finalist and for winning the Mountain West regular-season and tournament crowns. The Aztecs reached their first Final Four, beat Florida Atlantic 72-71 on Lamont Butler's buzzer-beater and then lost to UConn 76-59 in the championship agme.

"It's great. I'm going to look at it every day and then go to work," coach Brian Dutcher said. "Step onto Steve Fisher Court and look at a Final Four banner. A lot of good stuff's happened here. And the crowd tonight, come on. The energy in the building was incredible. We feed off that. It's a fun place to play and a fun place to come watch a game. It was exciting."

Micah Parrish had five 3-pointers and scored 17 for SDSU, while newcomer Reese Waters added 15.

The Aztecs went on a 15-4 run after the Titans closed to 39-38 on Grayson Carper's 3 early in the second half. The spurt started when LeDee scored six straight points, including a coast-to-coast dunk and a 3-point play. Elijah Saunders had a steal and dunk, Parrish hit a 3 and Butler sank a jumper to make it 54-42.

The Aztecs say it's time to move on from last year's thrilling run through March Madness.

Dominic Brewton scored 13 for the Titans. Max Jones had 11 points and Donovan Oday added 10.

San Diego State lost five key players from last season's team, including leading scorer Matt Bradley and leading rebounder Nathan Mensah. Aztecs guard Darrion Trammell, the leading returning scorer, has been sidelined with a shoulder injury since early October.

SDSU is at former league rival BYU on Friday night, where the Aztecs are 4-30 overall but have split the last two games there.

|   |             |  |  |  | _   | -  |  |                                      |   |   | _  |  |
|---|-------------|--|--|--|---|--|--|--------------------------------------|---|---|--|--|
| Cal State F   | <u>ulle</u> |  | 3FG  | FT_  | R 4   | <u>F</u>                                       | TP_  | _ A_                                 | TO  | <u>S</u>                                  | <u>B</u>                                       | MP   |
| Lee   | *           | 4-4  | 0-0  | 1-1  | 3   | 4  | 9  | 0                                    | 1   | 0   | 0  | 12   |
| Square  | *           | 0-0  | 0-0  | 2-2  |   |  |  | 0                                    | 0   |   | 0  | 11   |
| Jones   | *           | 4-18   | 3-9  | 0-0  | 8   | 3  | 11   |                                      | 6_  |   | 0  | 30   |
| Brewton   | *           | 4-15   | 1-5  | 4-6  | 2   | 1  | 13   | 6                                    | 2   | 4   | 0  | 34   |
| Carper  | _           | 2-5  | 1-4  | 0-0  | 9   | 2  | 3  | 0                                    | 1   | 0   | 1  | 23   |
| <u>Kabamba</u>  | _           | 1-3  | 0-0  | 1-3  | 4   | 3_   |  | 1                                    | 2   | 0_  | 0  | 24   |
| <u>Oday</u>   | _           | 3-9  | 0-2  | 4-6  | 2   | 2  | 10   | 0                                    | 3   | 2   | 0  | 21   |
| De Luna   |             | 1-1  | 0-0  | 0-0  | 2   | <u> </u>                                       | 2  | 0                                    | _1_   | 0   | 1  | 14   |
| Cooper  |             | 1-3  | 0-1  | 0-0  | 4   | 4  | 2  | 0                                    |   | 0   | 0  | 15   |
| Robinson  |             | 0-3  | 0-3  | 0-0  | 0   | 0  | 0  | _1_                                  | _1_   | 0   | 0  | 13   |
| Shipp   |             | 0-0  | 0-0  | 0-0  | _1_   | 0_   | 0  | 0                                    | 0   | 0   | 0  | 2  |
| Williams  | _           | 0-0  | 0-0  | 0-0  | 0   | 0  | 0  | 0                                    | 0   | 0   | 0  | 2  |
| TEAM  |             |  |  |  | 3   |  |  |                                      | 0   |   |  |  |
| Totals  |             | 20-61  | 5-24   | 12-18  | 42  | 22   | 57   | 9                                    | 18  | 7   | 2  | 200  |
|   |             |  |  |  |   |  |  |                                      |   |   |  |  |
| Can Diana   | ۲.,         | EC   | 250  | ET   | D   |  | TD   |                                      | τo  |   | D  | AAD  |
| San Diego   | Sto         |  | 3FG  | FT_02  | R   | <b>F</b>                                       | TP 17  | A 2                                  | <b>TO</b>   | <b>S</b>                                  | <b>B</b>                                       | MP   |
| Parrish   |             | 6-8  | 5-6  | 0-2  | 6   | 4  | 17   | 3                                    | 1   | 4   | 0  | 21   |
| Parrish<br>LeDee  | *           | 6-8<br>8-12  | 5-6<br>1-3   | 0-2<br>10-15   | 6<br>10   | 4  | 17<br>27                                     | 3<br>1                               | 1 2   | 4   | 0  | 21<br>34   |
| Parrish<br>LeDee<br>Saunders  | *           | 6-8<br>8-12<br>4-8   | 5-6<br>1-3<br>1-4  | 0-2<br>10-15<br>0-0  | 6<br>10<br>5                                    | 1 3  | 17<br>27<br>9                                | 3<br>1<br>1                          | 1<br>2<br>2   | 1 2                                       | 0<br>1<br>0                                    | 21<br>34<br>18   |
| Parrish<br>LeDee<br>Saunders<br>Butler  | *           | 6-8<br>8-12<br>4-8<br>3-9  | 5-6<br>1-3<br>1-4<br>0-3   | 0-2<br>10-15<br>0-0<br>2-2   | 6<br>10<br>5<br>4                               | 4<br>1<br>3<br>4                               | 17<br>27<br>9                                | 3<br>1<br>1<br>7                     | 1<br>2<br>2<br>2                                    | 4<br>1<br>2                               | 0 1 0 1  | 21<br>34<br>18<br>28                                   |
| Parrish LeDee Saunders Butler Waters  | * * *       | 6-8<br>8-12<br>4-8<br>3-9<br>5-13                                    | 5-6<br>1-3<br>1-4<br>0-3<br>2-5                                    | 0-2<br>10-15<br>0-0<br>2-2<br>3-3                                    | 6<br>10<br>5<br>4<br>3                          | 4<br>1<br>3<br>4<br>0                          | 17<br>27<br>9<br>8                           | 3<br>1<br>1<br>7<br>3                | 1<br>2<br>2<br>2<br>1                               | 4<br>1<br>2<br>1<br>2                     | 0<br>1<br>0<br>1                               | 21<br>34<br>18<br>28<br>34                             |
| Parrish LeDee Saunders Butler Waters Byrd                                     | * * *       | 6-8<br>8-12<br>4-8<br>3-9<br>5-13<br>0-3                             | 5-6<br>1-3<br>1-4<br>0-3<br>2-5<br>0-3                             | 0-2<br>10-15<br>0-0<br>2-2<br>3-3<br>1-2                             | 6<br>10<br>5<br>4<br>3                          | 4<br>1<br>3<br>4<br>0<br>2                     | 17<br>27<br>9<br>8<br>15                     | 3<br>1<br>1<br>7<br>3<br>2           | 1<br>2<br>2<br>2<br>1<br>3                          | 4<br>1<br>2<br>1<br>2<br>1                | 0<br>1<br>0<br>1<br>0                          | 21<br>34<br>18<br>28<br>34<br>19                       |
| Parrish LeDee Saunders Butler Waters Byrd Davis                               | * * *       | 6-8<br>8-12<br>4-8<br>3-9<br>5-13<br>0-3<br>0-4                      | 5-6<br>1-3<br>1-4<br>0-3<br>2-5<br>0-3<br>0-4                      | 0-2<br>10-15<br>0-0<br>2-2<br>3-3<br>1-2<br>0-0                      | 6<br>10<br>5<br>4<br>3<br>3                     | 4<br>1<br>3<br>4<br>0<br>2<br>3                | 17<br>27<br>9<br>8<br>15<br>1                | 3<br>1<br>1<br>7<br>3<br>2<br>0      | 1<br>2<br>2<br>2<br>1<br>3<br>1                     | 4<br>1<br>2<br>1<br>2<br>1<br>0           | 0<br>1<br>0<br>1<br>0                          | 21<br>34<br>18<br>28<br>34<br>19                       |
| Parrish LeDee Saunders Butler Waters Byrd Davis Pal                           | * * *       | 6-8<br>8-12<br>4-8<br>3-9<br>5-13<br>0-3<br>0-4<br>1-3               | 5-6<br>1-3<br>1-4<br>0-3<br>2-5<br>0-3<br>0-4<br>0-2               | 0-2<br>10-15<br>0-0<br>2-2<br>3-3<br>1-2<br>0-0                      | 6<br>10<br>5<br>4<br>3<br>3<br>0                | 4<br>1<br>3<br>4<br>0<br>2<br>3                | 17<br>27<br>9<br>8<br>15<br>1<br>0           | 3<br>1<br>7<br>3<br>2<br>0           | 1<br>2<br>2<br>2<br>1<br>3<br>1                     | 4<br>1<br>2<br>1<br>2<br>1<br>0           | 0<br>1<br>0<br>1<br>0<br>1<br>0<br>2           | 21<br>34<br>18<br>28<br>34<br>19<br>14                 |
| Parrish LeDee Saunders Butler Waters Byrd Davis Pal Heide                     | * * *       | 6-8<br>8-12<br>4-8<br>3-9<br>5-13<br>0-3<br>0-4<br>1-3<br>1-1        | 5-6<br>1-3<br>1-4<br>0-3<br>2-5<br>0-3<br>0-4<br>0-2<br>0-0        | 0-2<br>10-15<br>0-0<br>2-2<br>3-3<br>1-2<br>0-0<br>1-1<br>1-2        | 6<br>10<br>5<br>4<br>3<br>3<br>0<br>1           | 4<br>1<br>3<br>4<br>0<br>2<br>3<br>1           | 17<br>27<br>9<br>8<br>15<br>1<br>0<br>3      | 3<br>1<br>7<br>3<br>2<br>0<br>1      | 1<br>2<br>2<br>2<br>1<br>3<br>1<br>0                | 4<br>1<br>2<br>1<br>2<br>1<br>0<br>0      | 0<br>1<br>0<br>1<br>0<br>1<br>0<br>2           | 21<br>34<br>18<br>28<br>34<br>19<br>14<br>12<br>9      |
| Parrish LeDee Saunders Butler Waters Byrd Davis Pal Heide Johnson Jr.         | * * *       | 6-8<br>8-12<br>4-8<br>3-9<br>5-13<br>0-3<br>0-4<br>1-3<br>1-1<br>0-0 | 5-6<br>1-3<br>1-4<br>0-3<br>2-5<br>0-3<br>0-4<br>0-2<br>0-0        | 0-2<br>10-15<br>0-0<br>2-2<br>3-3<br>1-2<br>0-0<br>1-1<br>1-2<br>0-1 | 6<br>10<br>5<br>4<br>3<br>3<br>0<br>1<br>5      | 4<br>1<br>3<br>4<br>0<br>2<br>3<br>1<br>1      | 17<br>27<br>9<br>8<br>15<br>1<br>0<br>3      | 3<br>1<br>7<br>3<br>2<br>0<br>1      | 1<br>2<br>2<br>2<br>1<br>3<br>1<br>0<br>2           | 4<br>1<br>2<br>1<br>2<br>1<br>0<br>0      | 0<br>1<br>0<br>1<br>0<br>1<br>0<br>2           | 21<br>34<br>18<br>28<br>34<br>19<br>14<br>12<br>9      |
| Parrish LeDee Saunders Butler Waters Byrd Davis Pal Heide Johnson Jr. Schwarz | * * *       | 6-8<br>8-12<br>4-8<br>3-9<br>5-13<br>0-3<br>0-4<br>1-3<br>1-1<br>0-0 | 5-6<br>1-3<br>1-4<br>0-3<br>2-5<br>0-3<br>0-4<br>0-2<br>0-0<br>0-0 | 0-2<br>10-15<br>0-0<br>2-2<br>3-3<br>1-2<br>0-0<br>1-1<br>1-2<br>0-1 | 6<br>10<br>5<br>4<br>3<br>3<br>0<br>1<br>5<br>2 | 4<br>1<br>3<br>4<br>0<br>2<br>3<br>1<br>1<br>2 | 17<br>27<br>9<br>8<br>15<br>1<br>0<br>3<br>3 | 3<br>1<br>7<br>3<br>2<br>0<br>1<br>0 | 1<br>2<br>2<br>2<br>1<br>3<br>1<br>0<br>2<br>0<br>0 | 4<br>1<br>2<br>1<br>2<br>1<br>0<br>0<br>0 | 0<br>1<br>0<br>1<br>0<br>1<br>0<br>2<br>0<br>0 | 21<br>34<br>18<br>28<br>34<br>19<br>14<br>12<br>9<br>7 |
| Parrish LeDee Saunders Butler Waters Byrd Davis Pal Heide Johnson Jr.         | * * *       | 6-8<br>8-12<br>4-8<br>3-9<br>5-13<br>0-3<br>0-4<br>1-3<br>1-1<br>0-0 | 5-6<br>1-3<br>1-4<br>0-3<br>2-5<br>0-3<br>0-4<br>0-2<br>0-0        | 0-2<br>10-15<br>0-0<br>2-2<br>3-3<br>1-2<br>0-0<br>1-1<br>1-2<br>0-1 | 6<br>10<br>5<br>4<br>3<br>3<br>0<br>1<br>5      | 4<br>1<br>3<br>4<br>0<br>2<br>3<br>1<br>1      | 17<br>27<br>9<br>8<br>15<br>1<br>0<br>3      | 3<br>1<br>7<br>3<br>2<br>0<br>1      | 1<br>2<br>2<br>2<br>1<br>3<br>1<br>0<br>2           | 4<br>1<br>2<br>1<br>2<br>1<br>0<br>0      | 0<br>1<br>0<br>1<br>0<br>1<br>0<br>2           | 21<br>34<br>18<br>28<br>34<br>19<br>14<br>12<br>9      |

Halftime: San Diego State 37, cal State Fullerton 35. FG%: San Diego State 45.1, cal State Fullerton 32.8. 3FG%: San Diego State 29.0, cal State Fullerton 20.8. FT%: Cal State Fullerton 66.7, San Diego State 64.2. Officials: Bill Vinovich, Frank Harvey III, Janetta Graham. Technicals: Cooper, Cal State Fullerton.



# GAME 2

## Brigham Young 74 No. 17 San Diego State 65

Nov. 10, 2023 | Provo, Utah Marriott Center | Att.: 15,689

PROVO, Utah - Dallin Hall scored 16 of his 18 points in the second half to lead BYU to a 74-65 victory over No. 17 San Diego State on Friday night.

Jaxson Robinson, Richie Saunders and Fousseyni Traore each finished with 12 points for the Cougars and Traore grabbed a teamhigh eight rebounds as BYU earned just its fifth victory over an AP Top 25 opponent in coach Mark Pope's tenure.

Hall and Trevin Knell combined for three 3-pointers to fuel a 9-0 run that gave BYU a 57-50 lead with 5:30 left.

Micah Parrish cut the deficit to two on back-to-back baskets, but the Aztecs were unable to draw closer. Hall made a pair of free throws and followed with a pair of baskets to help boost BYU's lead to 66-57 with 2:34 remaining.

Hall, who is working his way back from a knee injury, played for 25 minutes.

Jaedon LeDee led San Diego State with 21 points and seven rebounds and Reese Waters chipped in 15 points.

Keeping BYU off the glass proved to be a chore for the Aztecs. The Cougars outrebounded San Diego State 42-32.

The Cougars missed 13 of their first 17 shots as they struggled to create a consistent rhythm against a stifling Aztec defense.

Once Robinson got going, however, San Diego State struggled to cool off the Cougars.

BYU took its first lead midway through the half, going up 17-15 on Robinson's 3-pointer that capped a 7-0 run. Robinson then made back-to-back baskets to fuel a 10-0 run that put the Cougars up 29-20.

The Aztecs went 5 1/2 minutes without making a basket late in the first half. They missed seven straight shots and committed four turnovers in that stretch.

BYU outscored San Diego 42-9 in bench points. Hall, Robinson, and Saunders — three of the Cougars' top four scorers — did not start. Hall and Robinson combined for six of BYU's 10 3-pointers.

The Aztecs were thin on bench depth because of injuries to rotation players Miles Byrd and Demarshay Johnson, Jr.

San Diego State: Prolonged scoring droughts and a lack of depth put the Aztecs in a tough position. San Diego State has some work to do to reach a similar level it enjoyed a season ago when it reached the national championship game.

San Diego State: Hosts Long Beach State on Tuesday.

| San Diego Stat | e FG  | 3FG  | FT   | R   | F  | TP | Α   | TO  | S   | В   | MP  |
|----------------|-------|------|------|-----|----|----|-----|-----|-----|-----|-----|
| Parrish *      | 2-4   | 1-3  | 0-1  | 6   | 5  | 5  | 1   | 4   | 1   | 0   | 27  |
| LeDee *        | 9-16  | 0-3  | 3-5  | 7   | 1  | 21 | 1   | 3   | 1   | 1   | 32  |
| Saunders *     | 3-7   | 0-2  | 0-0  | 4   | 4  | 6  | 2   | - 1 | 4   | 0   | 25  |
| Butler *       | 3-11  | 2-4  | 1-2  | 0   | 1  | 9  | 3   | - 1 | 0   | 0   | 32  |
| Waters *       | 5-11  | 1-3  | 4-4  | 4   | 3  | 15 | 2   | 2   | 2   | 2   | 36  |
| Heide          | 0-0   | 0-0  | 0-0  | 1   | 2  | 0  | 0   | 1   | 1   | 0   | 8   |
| Pal            | 1-3   | 0-1  | 0-1  | 2   | 2  | 2  | - 1 | 0   | 1   | 0   | 15  |
| Trammell       | 3-6   | 1-2  | 0-0  | - 1 | 0  | 7  | 0   | - 1 | - 1 | 0   | 22  |
| Davis          | 0-0   | 0-0  | 0-0  | 0   | 0  | 0  | 0   | 0   | 0   | 0   | 4   |
| TEAM           |       |      |      | 7   |    |    |     | 0   |     |     |     |
| Totals         | 26-58 | 5-18 | 8-13 | 32  | 18 | 65 | 10  | 13  | 11  | 3   | 200 |
| Brigham Youn   |       | 3FG  | FT   | R   | F  | TP | Α   | TO  | S   | В   | MP  |
| Waterman *     | 0-3   | 0-1  | 0-0  | 5   | 5  | 0  | 1   | 1   | 0   | 0   | 18  |
| Traore *       | 5-9   | 0-0  | 2-2  | 8   | 1  | 12 | 4   | 2   | 0   | 1   | 30  |
| Stewart *      | 1-4   | 1-3  | 0-0  | 2   | 2  | 3  | 0   | 3   | 0   | 0   | 15  |
| Johnson *      | 4-11  | 2-5  | 0-2  | 7   | 2  | 10 | 2   | 2   | 0   | 0   | 33  |
| Knell *        | 2-7   | 1-4  | 2-3  | 4   | 2  | 7  | - 1 | 0   | 2   | 0   | 30  |
| Hall           | 6-13  | 4-8  | 2-3  | 2   | 2  | 18 | 3   | 4   | 1   | 0   | 25  |
| Khalifa        | 0-0   | 0-0  | 0-0  | 0   | 2  | 0  | 0   | 0   | 0   | 0   | 5   |
| Robinson       | 5-10  | 2-5  | 0-0  | 4   | 1  | 12 | - 1 | - 1 | 1   | - 1 | 21  |
| Saunders       | 3-4   | 0-1  | 6-6  | 3   | 1  | 12 | - 1 | 0   | 1   | 0   | 22  |
| Atiki          | 0-0   | 0-0  | 0-0  | 0   | 1  | 0  | 0   | 1   | 1   | 0   | 5   |
|                |       |      |      | 7   |    |    |     | 0   |     |     |     |
| TEAM           |       |      |      |     |    |    |     | U   |     |     |     |

Halftime: Brigham Young 33, San Diego State 28. FG%: San Diego State 44.8, Brigham Young 42.6. 3FG%: Brigham Young 37.0, San Diego State 27.8. FT%: Brigham Young 75.0, San Diego State 61.5. Officials: Kipp Kissinger, Keith Kimble, Brooks Wells. Technicals: None.



# **GAME 3**San Diego State 88

Nov. 14, 2023 | San Diego, Calif. Vieigs Arena | Att.: 12.414

Long Beach State 76

SAN DIEGO - Senior forward Jaedon LeDee matched his career-high with 27 points to lead the San Diego State Aztecs in an 88-76 win over Long Beach State on Tuesday evening at Steve Fisher Court at Viejas Arena.

LeDee also contributed 11 rebounds and three steals for the Aztecs who improve to 2-1 on the year. Reese Waters scored 15 points for the third time in as many games while shooting 5-of-10, including 3-of-6 from beyond the arc. Lamont Butler had 14 points and shot 5-for-10 (2-of- 6 from 3-point range) and 2-of 3-from the free throw line. Micah Parrish added 13 points also on 5-of-10 from the floor and Elijah Saunders set a career-best with 11 points and pulled down six rebounds. Each of the aforementioned five players started the game and the contest marked the first time all five SDSU starters reached double digits in the scoring column since Feb. 16, 2020, when the Aztecs won 72-55 at Boise State.

SDSU won its 36th straight game against a current Big West school. In addition, SDSU defeated Long Beach State for the 16th time in the last 17 meeting between these programs, regardless of location, and for the eighth straight time.

San Diego State got the first bucket of the contest, a LeDee layup just 16 second in, and never trailed in the game for the second time in three games this season. SDSU used a 10-0 run over 2:08 of the first half to turn a 15-12 lead into a 25-12 advantage with 10:36 to play before intermission and took a 47-39 lead into the break.

The Beach (1-2) which were led in scoring by Marcus Tsohonis, who finished with 17 points, cut the lead to three twice early in the second half. But the Aztecs put together a 12-2 run midway through the half to go up 78-63 and never looked back in the 12 point victory.

San Diego State returns to action on Friday, when it plays Saint Mary's College in it's opening game at the Continental Tire Main Event in Las Vegas.

| L. Traore   | *        | 3-6   | 0-0   | 0-0  | 4                                     | 5                               | 6                                    | 0                               | 1_               | 0                                    | 0                               | 21                                     |
|---|----------|---|---|--|---------------------------------------|---------------------------------|--------------------------------------|---------------------------------|------------------|--------------------------------------|---------------------------------|--|
| A. Traore   | *        | 4-4   | 0-0   | 6-9  | 6                                     | 4                               | 14                                   | 8                               | 3                | 1                                    | 2                               | 30                                     |
| Tsohonis  | *        | 7-17  | 3-7   | 0-0  | 5                                     | 4                               | 17                                   | 0                               | 3                | 1                                    | 0                               | 33                                     |
| Silva   | *        | 0-1   | 0-0   | 2-3  | - 1                                   | 1                               | 2                                    | 2                               | - 1              | 2                                    | 0                               | 20                                     |
| Jones   | *        | 3-6   | 2-5   | 2-3  | 1                                     | 5                               | 10                                   | 0                               | 2                | 2                                    | 2                               | 16                                     |
| Stroud  |          | 1-1   | 1-1   | 0-0  | 2                                     | 3                               | 2                                    | 0                               | 3                | _1_                                  | 0                               | 21                                     |
| Thompson  |          | 3-7   | 0-3   | 0-0  | 0                                     | 1                               | 6                                    | 0                               | 3                | 3                                    | 0                               | 24                                     |
| George  |          | 5-10  | 0-0   | 5-5  | 3                                     | 1                               | 15                                   | 0                               | 1_               | 1                                    | 0                               | 29                                     |
| Lewis   |          | 1-1   | 1-1   | 0-0  | 0                                     | 1                               | 3                                    | 0                               | - 1              | - 1                                  | 0                               | 7                                      |
| TEAM  |          |   |   |  | 2                                     |                                 |                                      |                                 | 0                |                                      |                                 |  |
| Totals  |          | 27-54   | 7-17  | 15-20  | 24                                    | 25                              | 76                                   | 10                              | 18               | 12                                   | 4                               | 200                                    |
|   |          |   |   |  |                                       |                                 |                                      |                                 |                  |                                      |                                 |  |
| San Diego   | Sto      | ate FG  | 3FG   | FT   | R                                     | F                               | TP                                   | Α                               | TO               | S                                    | В                               | MP                                     |
| San Diego<br>Parrish                                    | Sto<br>* | <b>ste FG</b><br>5-10                             | 3FG<br>1-4                                    | <b>FT</b> 2-4  | <b>R</b> 5                            | <b>F</b>                        | <b>TP</b><br>13                      | <b>A</b> 2                      | <b>TO</b>        | <b>S</b> 2                           | <b>B</b> 2                      | MP<br>36                               |
|   |          |   |   |  |                                       |                                 |                                      |                                 |                  |                                      |                                 |  |
| Parrish   | *        | 5-10  | 1-4   | 2-4  | 5                                     | 1                               | 13                                   | 2                               | 0                | 2                                    | 2                               | 36                                     |
| Parrish<br>LeDee  | *        | 5-10<br>8-12                                      | 1-4<br>1-1                                    | 2-4<br>10-10   | 5                                     | 1                               | 13<br>27                             | 2                               | 0                | 2                                    | 2                               | 36<br>34                               |
| Parrish<br>LeDee<br>Saunders                            | *        | 5-10<br>8-12<br>2-7                               | 1-4<br>1-1<br>1-4                             | 2-4<br>10-10<br>6-6                                    | 5<br>11<br>6                          | 3                               | 13<br>27<br>11                       | 2 2                             | 0<br>4<br>1      | 2                                    | 2                               | 36<br>34<br>25                         |
| Parrish<br>LeDee<br>Saunders<br>Butler                  | * * *    | 5-10<br>8-12<br>2-7<br>5-10                       | 1-4<br>1-1<br>1-4<br>2-6                      | 2-4<br>10-10<br>6-6<br>2-3                             | 5<br>11<br>6<br>2                     | 3 3 2                           | 13<br>27<br>11<br>14                 | 2 2                             | 0<br>4<br>1      | 2<br>3<br>0                          | 2<br>0<br>0                     | 36<br>34<br>25<br>34                   |
| Parrish<br>LeDee<br>Saunders<br>Butler<br>Waters        | * * *    | 5-10<br>8-12<br>2-7<br>5-10<br>5-10               | 1-4<br>1-1<br>1-4<br>2-6<br>3-6               | 2-4<br>10-10<br>6-6<br>2-3<br>2-2                      | 5<br>11<br>6<br>2                     | 1<br>3<br>3<br>2<br>4           | 13<br>27<br>11<br>14<br>15           | 2<br>2<br>0<br>4                | 0<br>4<br>1<br>3 | 2<br>3<br>0<br>1                     | 2<br>0<br>0<br>1                | 36<br>34<br>25<br>34<br>22             |
| Parrish LeDee Saunders Butler Waters Trammell           | * * *    | 5-10<br>8-12<br>2-7<br>5-10<br>5-10               | 1-4<br>1-1<br>1-4<br>2-6<br>3-6<br>1-2        | 2-4<br>10-10<br>6-6<br>2-3<br>2-2<br>1-4               | 5<br>11<br>6<br>2<br>2                | 1<br>3<br>3<br>2<br>4<br>2      | 13<br>27<br>11<br>14<br>15<br>4      | 2<br>2<br>0<br>4<br>1<br>6      | 0<br>4<br>1<br>3 | 2<br>3<br>0<br>1<br>0<br>2           | 2<br>0<br>0<br>1<br>0           | 36<br>34<br>25<br>34<br>22<br>22<br>24 |
| Parrish LeDee Saunders Butler Waters Trammell Pal       | * * *    | 5-10<br>8-12<br>2-7<br>5-10<br>5-10<br>1-3        | 1-4<br>1-1<br>1-4<br>2-6<br>3-6<br>1-2<br>0-0 | 2-4<br>10-10<br>6-6<br>2-3<br>2-2<br>1-4<br>0-0        | 5<br>11<br>6<br>2<br>2<br>2<br>2      | 1<br>3<br>3<br>2<br>4<br>2<br>3 | 13<br>27<br>11<br>14<br>15<br>4      | 2<br>2<br>0<br>4<br>1<br>6<br>3 | 0<br>4<br>1<br>3 | 2<br>3<br>0<br>1<br>0<br>2           | 2<br>0<br>0<br>1<br>0<br>0      | 36<br>34<br>25<br>34<br>22<br>24<br>10 |
| Parrish LeDee Saunders Butler Waters Trammell Pal Heide | * * *    | 5-10<br>8-12<br>2-7<br>5-10<br>5-10<br>1-3<br>1-1 | 1-4<br>1-1<br>1-4<br>2-6<br>3-6<br>1-2<br>0-0 | 2-4<br>10-10<br>6-6<br>2-3<br>2-2<br>1-4<br>0-0<br>0-1 | 5<br>11<br>6<br>2<br>2<br>2<br>2<br>2 | 3<br>3<br>2<br>4<br>2<br>3      | 13<br>27<br>11<br>14<br>15<br>4<br>2 | 2<br>2<br>0<br>4<br>1<br>6<br>3 | 0<br>4<br>1<br>3 | 2<br>3<br>0<br>1<br>0<br>2<br>0<br>3 | 2<br>0<br>0<br>1<br>0<br>0<br>0 | 36<br>34<br>25<br>34<br>22<br>24<br>10 |

Halftime: San Diego State 47, Long Beach State 35. FG%: Long Beach State 50.0, San Diego State 48.3. 3FG%: Long Beach State 41.2, San Diego State 37.5. FT%: San Diego State 76.7, Long Beach State 75.0. Officials: Eric Curry, Robert Lehigh, De Selle Dean. Technicals: None.



## San Diego State 79 Saint Mary's 54

Nov. 17, 2023 | Las Vegas, Nev. T-Mobile Arena | Att.: 2.307

LAS VEGAS - Jaedon LeDee scored 25 points as San Diego State beat Saint Mary's 79-54 in the Main Event at T-Mobile Arena on Friday niaht.

LeDee added eight rebounds for the Aztecs (3-1). Reese Waters shot 7 for 9, including 3 for 4 from beyond the arc to add 19 points. Micah Parrish shot 2 for 7 (1 for 3 from 3-point range) and 6 of 7 from the free throw line to finish with 11 points.

Mitchell Saxen led the Gaels (2-2) in scoring, finishing with 16 points, eight rebounds and two blocks. Joshua Jefferson added 12 points and four assists. Aidan Mahaney also had eight points.



# GAME 5

## San Diego State 100 Washington 97 (OT)

Nov. 19. 2023 | Las Vegas. Nev. T-Mobile Arena | Att.: 2.064

LAS VEGAS - Jaedon LeDee scored a career-high 34 points - 10 after regulation - and grabbed 17 rebounds to help San Diego State beat Washington 100-97 in overtime Sunday night and win the Continental Tire Main Event championship.

Elijah Saunders made 3 of 3 from 3-point range and scored 16 points for San Diego State (4-1). Micah Parrish added 15 points and

Keion Brooks Jr. scored eight of his 22 points in overtime, Sahvir Wheeler finished with 19 points and six assists, and Moses Wood added 18 points for Washington (3-2). Paul Mulcahy had 11 points and tied his career-high with 13 of the Huskies' 27 assists - their most since recording 30 against California on February 10, 2011.

LeDee made two free throws with 1:17 to play and hit layup with 36 seconds left gave the Aztecs the lead for good at 98-97. Waters made two free throws to cap the scoring with 9 seconds left and Moses Wood missed a potential tying 3-point shot as time expired.

Wheeler made a layup with 50 seconds left in regulation, Mulcahy also made a layup and Wheeler followed with a third that trimmed Washington's deficit to 85-84 with 7 seconds left. After a tie-up on the inbounds, Washington gained possession, threw the ball in to Mulcahy, who drove into the lane and drew a foul on a fadeaway with 1.0 seconds left. The grad transfer from Rutgers missed the first of two free throws but made the second to force overtime.

San Diego State plays California at the SoCal Showcase on Saturday and Washington is off until the Huskies play host to UC San Diego on Nov. 28.



# **GAME 6** San Diego State 76 California 67 (OT)

Nov. 25. 2023 | San Juan Capistano, Calif. The Pavilion | Att.: 2.293

SAN JUAN CAPISTRANO, Calif. - Jaedon Ledee knocked down a pair of jumpers and Reese Waters was 4-for-4 from the line in overtime and San Diego State hit 9-of-10 free-throw attempts in overtime as the Aztecs beat California 76-67 in the SoCal Showcase Saturday in San Juan Capistrano.

San Diego State is now 8-6 all-time against the Golden Bears and 3-0 in games played on a neutral court this season. The Aztecs (5-1) entered the game after winning the 2023 Continental Main Event tournament while Cal (2-5) lost both of its games at the SoCal Classic tournament.

Ledee hit two free throws with 6:15 left to take a 63-54 lead but did not score again in regulation. Rodney Brown Jr. hit back-to-back 3-pointers and Fardaws Aimag hit 3 of 4 from the line to tie the game with 1:42 left and force overtime.

Waters hit 6 of 11 from the field, including 2 of 3 from long range, and was 10-for-10 from the line to lead the Aztecs with 24 points. Ledee added 19 points, going 7 of 10 from the line. The Aztecs collectively were 31 of 37 from the line (83.8%).

Jaylon Tyson hit 9 of 21 from the field, including 2 of 10 from distance, to lead the Golden Bears with 23 points before fouling out of the game. Aimag had a double-double, scoring 14 points and grabbing 18 rebounds.

San Diego State plays host to Point Loma Nazarene Monday. Cal will look to snap a four-game losing streak when it plays host to Santa Clara December 2.

| Saint Marv   | r's   | FG   | 3FG  | FT   | R   | F  | TP   | Α  | TO  | s                                    | В                                    | MP  |
|--|-------|--|--|--|---|--|--|--|---|--------------------------------------|--------------------------------------|---|
| Jefferson  | *     | 5-11   | 0-4  | 2-2  | 5   | 3  | 12   | 4  | 3   | 1                                    | 1                                    | 23  |
| Saxen  | *     | 7-13   | 0-0  | 2-5  | 8   | 3  | 16   | 0  | 0   | 1                                    | 2                                    | 30  |
| Marciulionis   | *     | 0-5  | 0-3  | 0-0  | 2   | 1  | 0  | 0  | 1   | 0                                    | 0                                    | 17  |
| Mahaney  | *     | 3-12   | 2-5  | 0-1  | - 1   | 3  | 8  | 1  | 0   | 0                                    | 0                                    | 37  |
| Ducas  | *     | 2-7  | 2-5  | 1-2  | 4   | 2  | 7  | - 1  | 0   | 0                                    | 0                                    | 26  |
| Wessels  |       | 0-1  | 0-0  | 0-0  | 0   | 2  | 0  | 0  | 1   | 0                                    | 0                                    | 8   |
| Forbes   |       | 0-1  | 0-0  | 0-2  | 3   | 1  | 0  | 0  | 1   | 0                                    | 0                                    | 10  |
| Barrett  |       | 2-4  | 1-2  | 0-0  | 4   | 1  | 5  | 0  | 0   | 0                                    | 0                                    | 21  |
| Howell   |       | 0-4  | 0-3  | 1-2  | 0   | 1  | 1  | 2  | 1   | 0                                    | 0                                    | 14  |
| Ross   |       | 1-1  | 0-0  | 0-0  | 2   | 0  | 2  | 1  | 1   | 1                                    | 0                                    | 9   |
| Bennett  |       | 0-1  | 0-1  | 0-0  | 0   | 0  | 0  | 1  | 0   | 0                                    | 0                                    | 3   |
| Hawke  |       | 1-1  | 1-1  | 0-0  | 0   | 0  | 3  | 0  | 0   | 0                                    | 0                                    | 1   |
| TEAM   |       |  |  |  | 4   |  |  |  | 2   |                                      |                                      |   |
| Totals   |       | 21-61  | 6-24   | 6-14   | 33  | 17   | 54   | 10   | 10  | 3                                    | 3                                    | 200   |
|  |       |  |  |  |   |  |  |  |   |                                      |                                      |   |
| San Diego  | Sto   | ıte FG   | 3FG  | FT   | R   | F  | TP   | A  | TO  | s                                    | В                                    | MP  |
| San Diego<br>Parrish   | Sto   | ıte FG<br>2-7  | <b>3FG</b>   | <b>FT</b> 6-7  | <b>R</b>  | <b>F</b>                                       | <b>TP</b>  | <b>A</b>                                       | <b>TO</b>                                 | <b>S</b>                             | <b>B</b>                             | <b>MP</b><br>31                                   |
|  |       |  |  |  |   |  |  |  |   |                                      |                                      |   |
| Parrish  | *     | 2-7  | 1-3  | 6-7  | 5   | 1  | 11   | 4  | 1   | 1                                    | 1                                    | 31  |
| Parrish<br>LeDee   | *     | 2-7<br>10-17   | 1-3<br>1-2   | 6-7<br>4-5   | 5   | 1 2  | 11<br>25   | 4  | 1   | 1 2                                  | 1                                    | 31<br>36  |
| Parrish<br>LeDee<br>Saunders   | *     | 2-7<br>10-17<br>2-3  | 1-3<br>1-2<br>0-1  | 6-7<br>4-5<br>0-0  | 5<br>8<br>5   | 2  | 11<br>25<br>4                                    | 2 0  | 1 2                                       | 2                                    | 0                                    | 31<br>36<br>24                                    |
| Parrish<br>LeDee<br>Saunders<br>Butler                                   | * * * | 2-7<br>10-17<br>2-3<br>3-8   | 1-3<br>1-2<br>0-1<br>0-0   | 6-7<br>4-5<br>0-0<br>2-5   | 5<br>8<br>5<br>3                                    | 1<br>2<br>3<br>2<br>1                          | 11<br>25<br>4<br>8                               | 4<br>2<br>0<br>3                               | 1<br>1<br>2                               | 1<br>2<br>0<br>0                     | 1<br>0<br>4<br>0                     | 31<br>36<br>24<br>23                              |
| Parrish LeDee Saunders Butler Waters                                     | * * * | 2-7<br>10-17<br>2-3<br>3-8<br>7-9                                    | 1-3<br>1-2<br>0-1<br>0-0<br>3-4                                    | 6-7<br>4-5<br>0-0<br>2-5<br>2-2                                    | 5<br>8<br>5<br>3<br>4                               | 1<br>2<br>3<br>2                               | 11<br>25<br>4<br>8                               | 4<br>2<br>0<br>3<br>4                          | 1<br>1<br>2<br>1<br>0                     | 1<br>2<br>0<br>0                     | 1<br>0<br>4<br>0                     | 31<br>36<br>24<br>23<br>32                        |
| Parrish LeDee Saunders Butler Waters Trammell                            | * * * | 2-7<br>10-17<br>2-3<br>3-8<br>7-9<br>1-4                             | 1-3<br>1-2<br>0-1<br>0-0<br>3-4<br>1-2                             | 6-7<br>4-5<br>0-0<br>2-5<br>2-2<br>1-3                             | 5<br>8<br>5<br>3<br>4<br>2                          | 1<br>2<br>3<br>2<br>1                          | 11<br>25<br>4<br>8<br>4<br>4                     | 4<br>2<br>0<br>3<br>4<br>4                     | 1<br>1<br>2<br>1<br>0                     | 1<br>2<br>0<br>0<br>0                | 1<br>0<br>4<br>0<br>0                | 31<br>36<br>24<br>23<br>32<br>19                  |
| Parrish LeDee Saunders Butler Waters Trammell Heide                      | * * * | 2-7<br>10-17<br>2-3<br>3-8<br>7-9<br>1-4<br>2-2                      | 1-3<br>1-2<br>0-1<br>0-0<br>3-4<br>1-2<br>0-0                      | 6-7<br>4-5<br>0-0<br>2-5<br>2-2<br>1-3<br>0-1                      | 5<br>8<br>5<br>3<br>4<br>2<br>4                     | 1<br>2<br>3<br>2<br>1<br>1<br>2                | 11<br>25<br>4<br>8<br>4<br>4<br>4                | 4<br>2<br>0<br>3<br>4<br>4                     | 1<br>1<br>2<br>1<br>0<br>0                | 1<br>2<br>0<br>0<br>0<br>0           | 1<br>0<br>4<br>0<br>0                | 31<br>36<br>24<br>23<br>32<br>19                  |
| Parrish LeDee Saunders Butler Waters Trammell Heide Pal                  | * * * | 2-7<br>10-17<br>2-3<br>3-8<br>7-9<br>1-4<br>2-2<br>1-3               | 1-3<br>1-2<br>0-1<br>0-0<br>3-4<br>1-2<br>0-0                      | 6-7<br>4-5<br>0-0<br>2-5<br>2-2<br>1-3<br>0-1                      | 5<br>8<br>5<br>3<br>4<br>2<br>4<br>2                | 1<br>2<br>3<br>2<br>1<br>1<br>2<br>0           | 11<br>25<br>4<br>8<br>4<br>4<br>4<br>2           | 4<br>2<br>0<br>3<br>4<br>4<br>0                | 1<br>1<br>2<br>1<br>0<br>0                | 1<br>2<br>0<br>0<br>0<br>0<br>0      | 0<br>4<br>0<br>0<br>0                | 31<br>36<br>24<br>23<br>32<br>19<br>16<br>4       |
| Parrish LeDee Saunders Butler Waters Trammell Heide Pal Byrd             | * * * | 2-7<br>10-17<br>2-3<br>3-8<br>7-9<br>1-4<br>2-2<br>1-3<br>1-3        | 1-3<br>1-2<br>0-1<br>0-0<br>3-4<br>1-2<br>0-0<br>0-0               | 6-7<br>4-5<br>0-0<br>2-5<br>2-2<br>1-3<br>0-1<br>0-0               | 5<br>8<br>5<br>3<br>4<br>2<br>4<br>2<br>2           | 1<br>2<br>3<br>2<br>1<br>1<br>2<br>0<br>2      | 11<br>25<br>4<br>8<br>4<br>4<br>4<br>2           | 4<br>2<br>0<br>3<br>4<br>4<br>0<br>0           | 1<br>1<br>2<br>1<br>0<br>0<br>0           | 1<br>2<br>0<br>0<br>0<br>0<br>0      | 1<br>0<br>4<br>0<br>0<br>0<br>1      | 31<br>36<br>24<br>23<br>32<br>19<br>16<br>4<br>11 |
| Parrish LeDee Saunders Butler Waters Trammell Heide Pal Byrd Alger       | * * * | 2-7<br>10-17<br>2-3<br>3-8<br>7-9<br>1-4<br>2-2<br>1-3<br>0-0        | 1-3<br>1-2<br>0-1<br>0-0<br>3-4<br>1-2<br>0-0<br>0-0<br>0-2        | 6-7<br>4-5<br>0-0<br>2-5<br>2-2<br>1-3<br>0-1<br>0-0<br>0-0        | 5<br>8<br>5<br>3<br>4<br>2<br>4<br>2<br>2<br>0<br>0 | 1<br>2<br>3<br>2<br>1<br>1<br>2<br>0<br>2      | 11<br>25<br>4<br>8<br>4<br>4<br>4<br>2<br>2      | 4<br>2<br>0<br>3<br>4<br>4<br>0<br>0<br>0      | 1<br>1<br>2<br>1<br>0<br>0<br>0<br>0<br>0 | 1<br>2<br>0<br>0<br>0<br>0<br>0<br>0 | 1<br>0<br>4<br>0<br>0<br>0<br>0      | 31<br>36<br>24<br>23<br>32<br>19<br>16<br>4       |
| Parrish LeDee Saunders Butler Waters Trammell Heide Pal Byrd Alger Lawin | * * * | 2-7<br>10-17<br>2-3<br>3-8<br>7-9<br>1-4<br>2-2<br>1-3<br>1-3<br>0-0 | 1-3<br>1-2<br>0-1<br>0-0<br>3-4<br>1-2<br>0-0<br>0-0<br>0-2<br>0-0 | 6-7<br>4-5<br>0-0<br>2-5<br>2-2<br>1-3<br>0-1<br>0-0<br>0-0<br>0-0 | 5<br>8<br>5<br>3<br>4<br>2<br>4<br>2<br>2<br>0      | 1<br>2<br>3<br>2<br>1<br>1<br>2<br>0<br>2<br>0 | 11<br>25<br>4<br>8<br>4<br>4<br>4<br>2<br>2<br>0 | 4<br>2<br>0<br>3<br>4<br>4<br>0<br>0<br>0<br>4 | 1<br>1<br>2<br>1<br>0<br>0<br>0<br>0      | 1<br>2<br>0<br>0<br>0<br>0<br>0<br>0 | 1<br>0<br>4<br>0<br>0<br>0<br>1<br>0 | 31<br>36<br>24<br>23<br>32<br>19<br>16<br>4<br>11 |

Halftime: San Diego State 34, Saint Mary's 33. FG%: San Diego State 51.8, Saint Mary's 34.4. 3FG%: San Diego State 42.9, Saint Mary's 25.0. FT%: San Diego State 65.2, Saint Mary's 42.9.
Officials: Tony Padilla, Ray Natili, Michael Irving. Technicals: Heide, San Diego State; Waters,

| Washington   | 1   | FG  | 3FG   | FT   | R                                     | F   | TP                                   | Α                                    | TO                               | S                      | В                                    | MP   |
|--|-----|---|---|--|---------------------------------------|---|--------------------------------------|--------------------------------------|----------------------------------|------------------------|--------------------------------------|--|
| Brooks Jr.   | *   | 9-15  | 1-4   | 3-3  | 6                                     | 2   | 22                                   | 3                                    | 4                                | 0                      | 0                                    | 41   |
| Wood   | *   | 7-15  | 4-11  | 0-0  | 4                                     | 4   | 18                                   | - 1                                  | 2                                | 0                      | 0                                    | 36   |
| Kepnana  | *   | 4-6   | 0-0   | 2-2  | 8                                     | 5   | 10                                   | 0                                    | 1                                | 0                      | 0                                    | 23   |
| Wheeler  | *   | 8-13  | 2-5   | 1-1  | 2                                     | 3   | 19                                   | 6                                    | 4                                | 4                      | 0                                    | 42   |
| Mulcahy  | *   | 3-9   | 0-0   | 5-8  | 4                                     | 3   | - 11                                 | 13                                   | - 1                              | 3                      | 1                                    | 39   |
| Johnson  |     | 3-8   | 0-3   | 3-3  | 1                                     | 2   | 9                                    | 4                                    | 0                                | 0                      | 1                                    | 19   |
| Meah   |     | 2-2   | 0-0   | 4-4  | 4                                     | 5   | 8                                    | 0                                    | 1                                | 0                      | 0                                    | 14   |
| Holland  |     | 0-0   | 0-0   | 0-0  | 0                                     | 1   | 0                                    | 0                                    | 0                                | 0                      | 0                                    | 4  |
| <b>Breidenbach</b>   |     | 0-0   | 0-0   | 0-0  | 2                                     | 2   | 0                                    | 0                                    | 0                                | 0                      | 0                                    | 7  |
| TEAM   |     |   |   |  | 4                                     |   |                                      |                                      | 0                                |                        |                                      |  |
| Totals   |     | 36-68   | 7-23  | 18-21  | 35                                    | 27  | 97                                   | 27                                   | 13                               | 7                      | 2                                    | 225  |
| ioiuis   |     | 30 00   | , 23  | 10 21  | 33                                    | _,  | 71                                   | 41                                   | 13                               | ,                      |                                      | 223  |
|  | ٠.  |   |   |  |                                       |   |                                      |                                      |                                  | •                      | _                                    |  |
| San Diego  |     | te FG   | 3FG   | FT   | R                                     | F   | TP                                   | A                                    | TO                               | s                      | В                                    | MP   |
| San Diego '  | *   | te FG<br>4-7  | 3FG<br>2-4  | <b>FT</b> 5-5  | <b>R</b>                              | F 3                                       | <b>TP</b>                            | <b>A</b>                             | <b>TO</b>                        | <b>S</b> 2             | <b>B</b>                             | MP<br>37   |
| San Diego<br>Parrish<br>LeDee  |     | te FG   | 3FG   | FT   | 1<br>17                               | F 3                                       | TP                                   | A                                    | TO                               | s                      | В                                    | MP<br>37<br>41                                   |
| San Diego :<br>Parrish<br>LeDee<br>Saunders  | *   | 4-7<br>10-20<br>4-8                                     | 3FG<br>2-4  | <b>FT</b> 5-5  | 1<br>17<br>8                          | F 3 3 2                                   | <b>TP</b>                            | <b>A</b>                             | <b>TO</b>                        | <b>S</b> 2             | <b>B</b>                             | MP<br>37   |
| San Diego<br>Parrish<br>LeDee  | *   | te FG<br>4-7<br>10-20                                   | 3FG<br>2-4<br>0-1   | FT<br>5-5<br>14-18                                     | 1<br>17                               | F 3                                       | TP<br>15<br>34                       | <b>A</b> 3                           | <b>TO</b> 2                      | \$<br>2                | <b>B</b> 0                           | MP<br>37<br>41                                   |
| San Diego :<br>Parrish<br>LeDee<br>Saunders  | *   | 4-7<br>10-20<br>4-8                                     | 3FG<br>2-4<br>0-1<br>3-3                                    | FT<br>5-5<br>14-18<br>5-6                              | 1<br>17<br>8                          | F 3 3 2                                   | TP<br>15<br>34<br>16                 | 3<br>3                               | 70<br>2<br>2<br>1                | \$<br>2<br>1           | 0<br>1                               | MP<br>37<br>41<br>35                             |
| San Diego : Parrish LeDee Saunders Butler  | * * | 4-7<br>10-20<br>4-8<br>3-7                              | 3FG<br>2-4<br>0-1<br>3-3<br>1-3                             | 5-5<br>14-18<br>5-6<br>0-3                             | R<br>1<br>17<br>8                     | F 3 3 2 2 3                               | 15<br>34<br>16<br>7                  | 3<br>3<br>1<br>4                     | 10<br>2<br>2<br>1                | \$<br>2<br>1<br>1<br>5 | 0<br>1<br>1                          | MP<br>37<br>41<br>35<br>32                       |
| San Diego<br>Parrish<br>LeDee<br>Saunders<br>Butler<br>Waters                              | * * | 4-7<br>10-20<br>4-8<br>3-7<br>3-11                      | 3FG<br>2-4<br>0-1<br>3-3<br>1-3<br>1-5                      | 5-5<br>14-18<br>5-6<br>0-3<br>6-6                      | R<br>1<br>17<br>8<br>3                | F 3 3 2 2 3 3                             | TP<br>15<br>34<br>16<br>7            | 3<br>3<br>1<br>4<br>2                | 10<br>2<br>2<br>1<br>1<br>0      | \$ 2 1 1 5 0           | B<br>0<br>1<br>1                     | MP<br>37<br>41<br>35<br>32<br>37                 |
| San Diego :<br>Parrish<br>LeDee<br>Saunders<br>Butler<br>Waters<br>Pal                     | * * | 4-7<br>10-20<br>4-8<br>3-7<br>3-11<br>2-5               | 3FG<br>2-4<br>0-1<br>3-3<br>1-3<br>1-5<br>0-0               | 5-5<br>14-18<br>5-6<br>0-3<br>6-6<br>1-2               | R<br>1<br>17<br>8<br>3<br>0           | F 3 3 2 2 3 3 1                           | TP<br>15<br>34<br>16<br>7<br>13      | A<br>3<br>3<br>1<br>4<br>2           | 10<br>2<br>2<br>1<br>1<br>0<br>0 | \$ 2 1 1 5 0 0         | B<br>0<br>1<br>1<br>1<br>1           | MP<br>37<br>41<br>35<br>32<br>37<br>8            |
| San Diego Parrish LeDee Saunders Butler Waters Pal Trammell                                | * * | 4-7<br>10-20<br>4-8<br>3-7<br>3-11<br>2-5<br>1-5        | 3FG<br>2-4<br>0-1<br>3-3<br>1-3<br>1-5<br>0-0               | 5-5<br>14-18<br>5-6<br>0-3<br>6-6<br>1-2<br>0-0        | R<br>1<br>17<br>8<br>3<br>0<br>1      | F<br>3<br>3<br>2<br>3<br>3<br>1           | TP<br>15<br>34<br>16<br>7<br>13<br>5 | A<br>3<br>3<br>1<br>4<br>2<br>1      | 10<br>2<br>2<br>1<br>1<br>0<br>0 | \$ 2 1 1 5 0 0 0       | B<br>0<br>1<br>1<br>1<br>1<br>0<br>0 | MP<br>37<br>41<br>35<br>32<br>37<br>8<br>20      |
| San Diego :<br>Parrish<br>LeDee<br>Saunders<br>Butler<br>Waters<br>Pal<br>Trammell<br>Byrd | * * | 4-7<br>10-20<br>4-8<br>3-7<br>3-11<br>2-5<br>1-5<br>2-3 | 3FG<br>2-4<br>0-1<br>3-3<br>1-3<br>1-5<br>0-0<br>1-4<br>1-2 | 5-5<br>14-18<br>5-6<br>0-3<br>6-6<br>1-2<br>0-0<br>0-1 | R<br>1<br>17<br>8<br>3<br>0<br>1<br>3 | F<br>3<br>3<br>2<br>3<br>3<br>1<br>1<br>2 | TP 15 34 16 7 13 5 3                 | A<br>3<br>3<br>1<br>4<br>2<br>1<br>4 | 10<br>2<br>2<br>1<br>1<br>0<br>0 | \$ 2 1 1 5 0 0 0 1 1   | B<br>0<br>1<br>1<br>1<br>1<br>0<br>0 | MP<br>37<br>41<br>35<br>32<br>37<br>8<br>20<br>9 |

Halftime: San Diego State 43, Washington 40. FG%: Washington 52.9, San Diego State 43.5. 3FG%: San Diego State 40.9, Washington 30.4. FT%: Washington 85.7, San Diego State 75.6. Officials: Tony Padilla, Ray Natili, Michael Irving. Technicals: None.

| California |    | FG     | 3FG  | FT    | R  | F   | TP | Α   | TO | s | В | MP   |
|------------|----|--------|------|-------|----|-----|----|-----|----|---|---|------|
| Bowser     | *  | 0-2    | 0-2  | 0-0   | 6  | 1   | 0  | 0   | 0  | 0 | 0 | 17   |
| Newell     | *  | 4-12   | 2-7  | 1-2   | 8  | 3   | 11 | 0   | 4  | 1 | 0 | 34   |
| Aimag      | *  | 4-11   | 1-1  | 5-9   | 18 | 3   | 14 | 1   | 1  | 0 | 1 | 39   |
| Cone       | *  | 2-14   | 1-9  | 3-3   | 6  | 2   | 8  | 5   | 2  | 1 | 0 | 42   |
| Tyson      | *  | 9-21   | 2-10 | 3-4   | 5  | 5   | 23 | 1   | 4  | 0 | 0 | 41   |
| Brown Jr.  |    | 3-4    | 3-3  | 0-0   | 3  | 2   | 9  | 0   | 1  | 1 | 0 | 25   |
| Larson     |    | 1-4    | 0-2  | 0-0   | 3  | 4   | 2  | 0   | 0  | 0 | 0 | - 11 |
| Pavlovic   |    | 0-0    | 0-0  | 0-0   | 0  | - 1 | 0  | 0   | 0  | 0 | 0 | 1    |
| Okafor     |    | 0-0    | 0-0  | 0-0   | 0  | 2   | 0  | 0   | 0  | 0 | 0 | 6    |
| Robinson   |    | 0-4    | 0-4  | 0-0   | 2  | 2   | 0  | 0   | 0  | 0 | 0 | 9    |
| TEAM       |    |        |      |       | 1  |     |    |     | 2  |   |   |      |
| Totals     |    | 23-72  | 9-38 | 12-18 | 52 | 26  | 67 | 7   | 14 | 3 | 1 | 225  |
| San Diego  | St | ate FG | 3FG  | FT    | R  | F   | TP | A   | TO | s | В | MP   |
| Parrish    | *  | 3-9    | 1-1  | 1-3   | 3  | 3   | 8  | 1   | 0  | 2 | 0 | 34   |
| LeDee      | *  | 6-13   | 0-2  | 7-10  | 7  | 3   | 19 | 2   | 0  | 1 | 1 | 42   |
| Saunders   | *  | 2-6    | 1-3  | 2-2   | 5  | 4   | 7  | 2   | 0  | 0 | 0 | 30   |
| Butler     | *  | 0-5    | 0-1  | 1-2   | 4  | 3   | 1  | - 1 | 0  | 1 | 0 | 18   |
| Waters     | *  | 6-11   | 2-3  | 10-10 | 7  | 0   | 24 | 0   | 1  | 2 | 0 | 40   |
| Trammell   |    | 2-7    | 1-5  | 4-4   | 3  | 0   | 9  | 1   | 1  | 2 | 0 | 31   |

Halftime: San Diego State 39, California 34. FG%: San Diego State 35.1, California 31.9. 3FG%: San Diego State 26.3, California 23.7. FT%: San Diego State 83.8, California 66.7. Offi cials: Michael Littlewood, Deron White, Larry Spaulding. Technicals: California Coach 2nd 9:24.

38 15

0-0

20-57 5-19 31-37

0-0 0-0

1-1

Byrd

Heide

TEAM



## San Diego State 71 Point Loma Nazarene 51

Nov. 27, 2023 | San Diego, Calif. Viejas Arena | Att.: 12,240

SAN DIEGO - Three Aztecs scored in double figures led by senior forward Jaedon LeDee's 15 points, 13 rebound double double, his fourth in seven games this season, as San Diego State beat Point Loma Nazarene 71-51 on Monday evening at Steve Fisher Court at Viejas Arena.

"That was a good game for us" Aztec head men's basketball coach Brian Dutcher said. "Point Loma is a ranked Division II program. They played us without their best player tonight. They stretch the floor, they shoot threes, and they provide a whole different challenge than we have faced this year. We've played teams where we're not even guarding certain players because they can't shoot, and we're trying to over-help, and this is a game where you really can't help off anybody because they shoot the ball so well. They do a good job spreading the floor, they run a good offense, and they have a good team. We played a pretty good first half, even though we got down, we had 15 baskets, and 13 of them assisted. We shot 51% from the field, made a lot of threes, and we played good offensive basketball."

Junior wing Reese Waters shot 4-of-9 from the floor, including 3-of-6 from 3-point range, and was 3-of-3 from the free throw line for 14 points and added four rebounds, two assists and a steal. Lamont Butler, a senior guard, had 10 points shooting 4-of-9 from the field with three rebounds, three assists and a steal. Senior guard Darrion Trammell finished with game-highs of five assists and three steals while totaling eight points.

Point Loma Nazarene hit two early 3-pointers to forge a 6-2 lead, but the Aztecs (6-1) responded with a 14-0 run over the next 3:38 of game time to turn that four-point deficit into a 16-6 advantage and never looked back. SDSU led by 15 at the half on its way to a 20-point victory.

San Diego State shot 45.6 percent for the game (26-of-57) while limiting the Sea Lions (4-3) to just 29.3 percent (17-of-58). It is SDSU's 15th straight win when holding its opponent to under 35 percent and the team improved to 50-2 in Brian Dutcher era when holding its opponent to less than 35 percent.

Luke Smith led the way for the Sea Lions with 19 points. Zack Paulsen added 13 points, six rebounds and two steals.

| Paulsen              | ac  | ided 13           | 3 poir     | ıts, six | rebo       | ound      | s and      | two | steals    | i.            |            |          |
|----------------------|-----|-------------------|------------|----------|------------|-----------|------------|-----|-----------|---------------|------------|----------|
| Pt Loma No           | ıza | rene FG           | 3FG        | FT       | R          | F         | TP         | Α   | TO        | S             | В          | MP       |
| Smith                | *   | 6-11              | 5-7        | 2-2      | 4          | 2         | 19         | 0   | 1         | 0             | 0          | 34       |
| Brown                | *   | 2-6               | 0-1        | 0-1      | 4          | 4         | 4          | 3   | 2         | 1             | _1_        | 24       |
| T. Paulsen           | *   | 2-8               | 1-5        | 0-0      | _1_        | 2         | 5          | _1_ | _1_       | 0             | 2          | 30       |
| Barnes               | *   | 0-12              | 0-8        | 2-2      | 1          | 1         | 2          | 4   | 3         | 0             | 0          | 29       |
| Z. Paulsen           | *   | 5-11              | 3-8        | 0-0      | 6          | 4         | 13         | _1_ | 2         | 2             | 0          | 36       |
| Davis                |     | 0-0               | 0-0        | 0-0      | 2          | 0         | 0          | 0   | 0         | 0             | 0          | 7        |
| <u>Matingou</u>      |     | 0-7               | 0-3        | 2-2      | 2          | 3         | 2          | 2   | 3         | _1_           | 0          | 19       |
| Dhal                 |     | 2-2               | 0-0        | 2-2      | 4          | 0         | 6          | 0   | 0         | 2             | 0          | 15       |
| Carlson              |     | 0-1               | 0-1        | 0-0      | 0          | 0         | 0          | 0   | 0         | 0             | 0          | 3<br>3   |
| <u>Watkins</u>       |     | 0-0               | 0-0        | 0-0      | 0          | 0         | 0          | 0   | 0         | 0             | 0          | 3        |
| TEAM                 |     |                   |            |          | 7          |           |            |     | 0         |               |            |          |
| Totals               |     | 17-58             | 9-33       | 8-9      | 31         | 17        | 51         | 11  | 12        | 6             | 3          | 200      |
| C D:                 | ٠.  |                   | 250        | FT       |            | F         | TP         |     | τ0        |               | В          |          |
| San Diego<br>Parrish | *   | ate FG<br>2-6     | 3FG<br>1-3 | 0-0      | <b>R</b> 5 | <u>r_</u> | <u> 1P</u> | A 4 | <u>TO</u> | <b>S</b><br>0 | <b>B</b> 0 | MP<br>25 |
| LeDee                | *   | <u>Z-6</u><br>5-8 | 1-3        | 4-5      | 13         | 2         | 15         | 0   | 4         | 1             | 1          | 29       |
| Saunders             | *   | 2-6               | 0-2        | 0-0      | 4          | 0         | 4          | 2   | 0         | 0             | 0          | 22       |
| Butler               | *   | 4-9               | 1-4        | 1-3      | 3          | 1         | 10         | 3   | 2         | 1             | 0          | 28       |
| Waters               | *   | 4-9               | 3-6        | 3-3      | 4          | 2         | 14         | 2   | 3         | <del>-</del>  | 0          | 23       |
| Pal                  |     | 3-4               | 0-0        | 0-0      | 3          | 1         | 6          | 1   |           | 0             | 0          | 14       |
| Trammell             |     | 3-8               | 1-3        | 1-1      | 3          | 0         | 8          | 5   | i         | 3             | 0          | 25       |
| Byrd                 |     | 1-3               | 1-3        | 0-0      | 1          | 1         | 3          | 0   | 0         | 0             | 0          | 7        |
| Heide                |     | 2-2               | 0-0        | 0-0      |            |           | 4          | 0   | 1         | 0             | 2          | 9        |
| Davis                |     | 0-2               | 0-2        | 2-2      | 0          | 2         | 2          | 0   | i         | 2             | 0          |          |
| Johnson Jr.          |     | 0-2               | 0-0        | 0-2      | ì          | 0         | 0          | 0   | 0         | 0             | 0          |          |
| Alger                |     | 0-0               | 0-0        | 0-0      | Ö          | 0         | 0          | 0   | 0         | 0             | 0          | 2        |
| Lawin                |     | 0-0               | 0-0        | 0-0      | 0          | 0         | 0          | 0   | 0         | 0             | 0          | 2        |
| Lopez                |     | 0-0               | 0-0        | 0-0      | 0          | 0         | 0          | 0   | 0         | 0             | 0          | 2        |
| TEAM                 |     | - 00              | - 0 0      | - 00     | 7          |           |            |     | 0         |               |            |          |
| Totals               |     | 26-57             | 8-25       | 11-16    | 45         | 15        | 71         | 17  | 14        | 8             | 3          | 200      |

Halftime: San Diego State 41, Point Loma Nazarene 26. FG%: San Diego State 45.6, Point Loma Nazarene 29.3. 3FG%: San Diego State 32.0, Point Lomo Nazarene 27.3. FT%: Point Loma Nazarene 88.9. San Diego State 68.8. Officials: Bill Vinovich, Tommy Nunez, Frank Harvey III. Technicals: Nane



# **GAME 8**

# San Diego State 63 UC San Diego 62

Dec. 1, 2023 | La Jolla, Calif. LionTree Arena | Att.: 4,000

LA JOLLA, Calif. - Four Aztecs reached double figures highlighted by double-doubles from Micah Parrish and Jaedon LeDee as San Diego State beat UC San Diego at the buzzer 63-62 on Friday night in LionTree Arena in La Jolla, California.

LeDee had a layup with 38 seconds left to play to pull the Aztecs (7-1) within 62-61. Bryce Pope missed a 3-pointer with 10 seconds to go and LeDee grabbed the rebound. Lamont Butler misfired from beyond the arc at the other end with two seconds remaining, but LeDee was there to grab the miss and score the winning basket.

Parrish topped San Diego State with 15 points and 10 rebounds. LeDee and Elijah Saunders scored 13 apiece with LeDee adding 10 boards. Butler scored 10 with five assists.

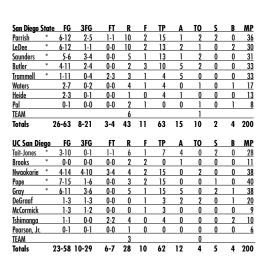
Francis Nwaokorie, Hayden Gray and Pope all finished with 15 points for the Tritons (4-4). Gray added five assists.

Prior to LeDee's game winner, San Diego State only led for 28 seconds at the beginning of the second half. With 7:36 remaining in the game, the Aztecs trailed 57-43 following a 10-0 Triton run. The Aztecs did not lose faith, going on a 13-0 run to bring the score to 57-56 with just over two minutes to go.

"We've got to weather the storm." Parrish said on the team's attitude when they trailed by 14. "We knew they were going to come in here and play hard. They had a great environment tonight. They have a great team. We knew we had to come in and step it up. We knew that we had to get stops and rely on defense getting stops and getting stops. We got three stops in a row at the end of the game. We knew we were going to go down and score. We just needed to get stops."

The Scarlet and Black outshot UC San Diego 41.3 percent (26-of-63) to 39.7 percent (23-of-58) from the field and 38.1 percent (8-of-21) to 34.5 percent (10-of-29) from beyond the arc. The biggest Aztec advantage came in rebounds, where SDSU led by a 43-28 margin overall and 14-5 on the offensive glass.

San Diego State faces a tough road test in its next matchup, when it travels to Phoenix to face the Grand Canyon Antelopes at 7 p.m. MT on Tuesday night. The game will be broadcast by ESPNU on television and San Diego Sports 760 on radio.



Halftime: UC San Diego 31, San Diego State 30. FG%: San Diego State 41.3, UC San Diego 39.7.
3FG%: San Diego State 38.1, UC San Diego 34.5. FT%: UC San Diego 85.7, San Diego State
75.0. Officials: Randy McCall. Mike Reed. Michael Kashirsky. Technicals: None.



# GAME 9

# Grand Canyon 79 No. 25 San Diego State 73

Dec. 5, 2023 | Phoenix, Ariz. GCU Arena | Att.: 7,282

PHOENIX - Jadeon LeDee recorded his sixth double double in nine games, 24 points and 10 rebounds and Micah Parrish passed the 1,000-point milestone for his career, but No. 25 San Diego State fell to Grand Canyon at GCU Arena 79-73 on Tuesday night.

"We didn't make enough plays to win a game like this," Aztecs coach Brian Dutcher said. "We played well in the second half. We shot 48% and scored one more basket than them. They beat us at the foul line. We both made eight threes. Rebounding was a little difference, but we had 13 offensive and they had 10. The difference was that they scored on theirs and we didn't score on ours."

Joining LeDee in double figure scoring were Reese Waters and Darrion Trammell, each with 11 points, and the aforementioned Parrish who finished the game the 10 points.

The game started as a defensive struggle and turned into an offensive outburst to start the second half.

The Antelopes (7-1) got hot and didn't stop until late, using a 17-4 run to take a 13-point lead with 4 1/2 minutes left. Grand Canyon kept the Aztecs at bay from there despite not hitting a field goal over the final 4:27 to win its first game in 10 tries against ranked opponents.

Tyon Grant-Foster added 18 points for the Antelopes, off to their best start since joining Division I in 2013-14.

The Aztecs made shots early in the second half but faded during a key stretch, going more than four minutes without a field goal while the Antelopes revved up the crowd even more.

San Diego State has been one of the nation's best defensive teams, a hard-nosed identity that took the Aztecs to last season's national championship.

Grand Canyon collapsed in the lane to force difficult shots and the Aztecs missed several open 3s. San Diego State missed 13 of its first 16 shots and went scoreless over the final 2:54 of the first half.

McGlothian scored the final four points of a closing 9-0 run that put Grand Canyon up 35-28.

The teams switched gears to start the second half, trading baskets and leads until GCU went on an 17-4 run to go up 69-56.

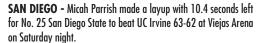
| Juli Diego 3  | nuic      | 10  | 310   |  |                                       |                                      |                                     |                                 | 10                                   |                                 | ע                               | 1411                                  |
|---|-----------|---|---|--|---------------------------------------|--------------------------------------|-------------------------------------|---------------------------------|--------------------------------------|---------------------------------|---------------------------------|---------------------------------------|
| Parrish   | *         | 3-10  | 3-7   | 1-4  | 3                                     | 4                                    | 10                                  | 1                               | 0                                    | 4                               | 0                               | 31                                    |
| LeDee   | *         | 9-16  | 2-3   | 4-6  | 10                                    | 2                                    | 24                                  | 0                               | 2                                    | 1                               | 0                               | 35                                    |
| Saunders  | *         | 2-7   | 1-3   | 0-0  | 2                                     | 3                                    | 5                                   | 0                               | 0                                    | 0                               | 0                               | 23                                    |
| Butler  | *         | 3-6   | 0-2   | 0-4  | 1                                     | 5                                    | 6                                   | 6                               | 1                                    | 1                               | 0                               | 27                                    |
| Waters  | *         | 2-9   | 1-4   | 6-6  | 4                                     | 2                                    | 11                                  | 1                               | 0                                    | 1                               | 0                               | 34                                    |
| Johnson Jr.   |           | 0-1   | 0-0   | 0-0  | 2                                     | 0                                    | 0                                   | 0                               | 0                                    | 0                               | 0                               | 3                                     |
| Trammell  |           | 3-7   | 1-4   | 4-4  | -1                                    | - 1                                  | -11                                 | - 1                             | 2                                    | 1                               | 0                               | 20                                    |
| Pal   |           | 1-1   | 0-0   | 0-0  | 2                                     | 3                                    | 2                                   | - 1                             | 0                                    | 0                               | -1                              | 11                                    |
| Byrd  |           | 1-4   | 0-2   | 0-0  | 3                                     | 2                                    | 2                                   | 0                               | 1                                    | 2                               | 0                               | 9                                     |
| Heide   |           | 1-1   | 0-0   | 0-0  | 1                                     | 0                                    | 2                                   | 0                               | 0                                    | 0                               | 0                               | 7                                     |
| TEAM  |           |   |   |  | 3                                     |                                      |                                     |                                 | 0                                    |                                 |                                 |                                       |
| Totals  | :         | 25-62   | 8-25  | 15-24  | 32                                    | 22                                   | 73                                  | 10                              | 6                                    | 10                              | 1                               | 200                                   |
|   |           |   |   |  |                                       |                                      |                                     |                                 |                                      |                                 |                                 |                                       |
| <b>Grand Can</b>  | yon       | FG  | 3FG   | FT   | R                                     | F                                    | TP                                  | Α                               | TO                                   | S                               | В                               | MP                                    |
| Grand Can<br>Brennan  | yon<br>*  | <b>FG</b> 2-2   | 3FG<br>0-0  | FT<br>1-2                                      | <b>R</b> 3                            | <b>F</b> 3                           | <b>TP</b> 5                         | <b>A</b> 2                      | <b>TO</b>                            | <b>S</b><br>0                   | <u>B</u>                        | MP<br>27                              |
|   |           |   |   |  |                                       |                                      |                                     |                                 |                                      |                                 | 1<br>1                          |                                       |
| Brennan   | *         | 2-2   | 0-0   | 1-2  | 3                                     | 3                                    | 5                                   | 2                               | 0                                    | 0                               | ī                               | 27                                    |
| Brennan<br>McGlothan<br>Harrison  | *         | 2-2<br>4-7  | 0-0<br>1-3  | 1-2<br>6-6                                     | 3<br>13                               | 3                                    | 5<br>15                             | 2                               | 0                                    | 0                               | 1                               | 27<br>37                              |
| Brennan<br>McGlothan  | *         | 2-2<br>4-7<br>6-11                                      | 0-0<br>1-3<br>2-6   | 1-2<br>6-6<br>9-10                             | 3<br>13<br>8                          | 3<br>3<br>3                          | 5<br>15<br>23                       | 2<br>2<br>1                     | 3                                    | 0<br>1                          | 1 0                             | 27<br>37<br>34<br>36                  |
| Brennan<br>McGlothan<br>Harrison<br>Grant-Foster                            | *         | 2-2<br>4-7<br>6-11<br>5-15                              | 0-0<br>1-3<br>2-6<br>2-8                                    | 1-2<br>6-6<br>9-10<br>6-9                      | 3<br>13<br>8<br>5                     | 3<br>3<br>3                          | 5<br>15<br>23<br>18                 | 2<br>2<br>1<br>5                | 3                                    | 0<br>1<br>1<br>2                | 1 0                             | 27<br>37<br>34                        |
| Brennan<br>McGlothan<br>Harrison<br>Grant-Foster<br>Moore                   | *         | 2-2<br>4-7<br>6-11<br>5-15<br>6-12                      | 0-0<br>1-3<br>2-6<br>2-8<br>3-7                             | 1-2<br>6-6<br>9-10<br>6-9<br>0-0               | 3<br>13<br>8<br>5                     | 3<br>3<br>3<br>1<br>4                | 5<br>15<br>23<br>18<br>15           | 2<br>2<br>1<br>5<br>3           | 3                                    | 0<br>1<br>1<br>2                | 1<br>1<br>0<br>2                | 27<br>37<br>34<br>36<br>30            |
| Brennan<br>McGlothan<br>Harrison<br>Grant-Foster<br>Moore<br>Curry          | *         | 2-2<br>4-7<br>6-11<br>5-15<br>6-12<br>1-2               | 0-0<br>1-3<br>2-6<br>2-8<br>3-7<br>0-0                      | 1-2<br>6-6<br>9-10<br>6-9<br>0-0<br>0-2        | 3<br>13<br>8<br>5<br>5                | 3<br>3<br>3<br>1<br>4<br>2           | 5<br>15<br>23<br>18<br>15<br>2      | 2<br>2<br>1<br>5<br>3<br>0      | 0<br>3<br>3<br>3<br>1                | 0<br>1<br>1<br>2<br>1           | 1<br>0<br>2<br>1<br>0           | 27<br>37<br>34<br>36<br>30<br>13      |
| Brennan<br>McGlothan<br>Harrison<br>Grant-Foster<br>Moore<br>Curry<br>Baker | *         | 2-2<br>4-7<br>6-11<br>5-15<br>6-12<br>1-2<br>0-0        | 0-0<br>1-3<br>2-6<br>2-8<br>3-7<br>0-0<br>0-0               | 1-2<br>6-6<br>9-10<br>6-9<br>0-0<br>0-2<br>0-0 | 3<br>13<br>8<br>5<br>5<br>3           | 3<br>3<br>3<br>1<br>4<br>2           | 5<br>15<br>23<br>18<br>15<br>2<br>0 | 2<br>2<br>1<br>5<br>3<br>0      | 0<br>3<br>3<br>3<br>1<br>1           | 0<br>1<br>1<br>2<br>1<br>1<br>0 | 1<br>1<br>0<br>2<br>1<br>0      | 27<br>37<br>34<br>36<br>30<br>13<br>9 |
| Brennan McGlothan Harrison Grant-Foster Moore Curry Baker Shaw              | *         | 2-2<br>4-7<br>6-11<br>5-15<br>6-12<br>1-2<br>0-0<br>0-1 | 0-0<br>1-3<br>2-6<br>2-8<br>3-7<br>0-0<br>0-0               | 1-2<br>6-6<br>9-10<br>6-9<br>0-0<br>0-2<br>0-0 | 3<br>13<br>8<br>5<br>5<br>3<br>1      | 3<br>3<br>3<br>1<br>4<br>2<br>1<br>3 | 5<br>15<br>23<br>18<br>15<br>2<br>0 | 2<br>2<br>1<br>5<br>3<br>0<br>0 | 0<br>3<br>3<br>3<br>1<br>1<br>1<br>0 | 0<br>1<br>1<br>2<br>1<br>1<br>0 | 1<br>1<br>0<br>2<br>1<br>0<br>0 | 27<br>37<br>34<br>36<br>30<br>13<br>9 |
| Brennan McGlothan Harrison Grant-Foster Moore Curry Baker Shaw Wur          | * * * * * | 2-2<br>4-7<br>6-11<br>5-15<br>6-12<br>1-2<br>0-0<br>0-1 | 0-0<br>1-3<br>2-6<br>2-8<br>3-7<br>0-0<br>0-0<br>0-1<br>0-0 | 1-2<br>6-6<br>9-10<br>6-9<br>0-0<br>0-2<br>0-0 | 3<br>13<br>8<br>5<br>5<br>3<br>1<br>1 | 3<br>3<br>3<br>1<br>4<br>2<br>1<br>3 | 5<br>15<br>23<br>18<br>15<br>2<br>0 | 2<br>2<br>1<br>5<br>3<br>0<br>0 | 0<br>3<br>3<br>3<br>1<br>1<br>1<br>0 | 0<br>1<br>1<br>2<br>1<br>1<br>0 | 1<br>1<br>0<br>2<br>1<br>0<br>0 | 27<br>37<br>34<br>36<br>30<br>13<br>9 |

Halftime: Grand Canyon 35, San Diego State 28. FG%: Grand Canyon 48.0, San Diego State 40.3. 3FG%: San Diego State 32.0, Grand Canyon 32.0. FT%: Grand Canyon 74.2, San Diego State 62.5. Officials: Michael Irving, Brooks Wells, Mike Littlewood. Technicals: Mone.



## GAME 10 San Diego State 63 UC Irvine 62

Dec. 9, 2023 | San Diego, Calif. Viejas Arena | Att.: 12,414



Darrion Trammell missed a 3-pointer, Jay Pal rebounded and fed Parrish, who made the bucket and drew a foul. He missed the free throw, UC Irvine rebounded and Justin Hohn missed a 3-pointer with about four seconds left.

The Aztecs (8-2) were playing without leading scorer Jaedon LeDee. Reese Waters recorded his first career double-double with 11 points and 12 rebounds. Pal scored 15 points, his most while playing with San Diego State. Trammell chipped in 10 points of his own.

Hohn banked in a 3-pointer with 58.4 seconds left for a 62-57 lead but missed two free throws with 41.5 seconds to go. Pal made a free throw and Trammell hit a 3-pointer with 30.5 seconds to pull the Aztecs within one before Parrish's winning shot.

Hohn had 16 and Derin Saran 14 for UC Irvine (6-4), which lost its third straight game. Prior to that, the Anteaters had won six straight, including a 10-point upset win at then-No. 16 Southern California on Nov. 14.

SDSU beat the Anteaters on a Parrish shot for the second straight season.

The Aztecs led 42-26 with 16:40 left before the Anteaters came racing back behind Saran to tie it at 50-50. The Anteaters then took the lead on a 3-pointer by Hohn.

LeDee, the nation's sixth-leading scorer with an average of 22.8 points, sprained his right elbow in a 79-73 loss at Grand Canyon on Tuesday night.

SDSU hosts Saint Katherine on Dec. 19.



# GAME 11

## San Diego State 91 Saint Katherine 57

Dec. 19, 2023 | San Diego, Calif. Viejas Arena | Att.: 11,932

SAN DIEGO - Four Aztecs scored in double figures highlighted by Jaedon LeDee's 17 points as San Diego State cruised by Saint Katherine 91-57 on Tuesday evening at Viejas Arena.

Reese Waters dropped 15 points and Jay Pal and Darrion Trammell each scored 10 to join him in double figures.

Saint Katherine was led by Maur Tablada's 23 points and Xavier Cooper's 13 points.

True to their name, the Firebirds (9-3) started out hot, making their first four attempts, including a trio of 3-pointers, to take an 11-7 lead. Their shots went cold as they finished the first half 4-of-21. The Aztecs (9-2) led by 30 at halftime, the 13th time that they have accomplished the feat since 1996-97, and coasted the rest of the way.

Miles Heide and Demarshay Johnson Jr. each set a career-high with nine and eight rebounds, respectively.

San Diego State's younger players earned more experience with Cade Alger scoring his first points of the season and BJ Davis and Cam Lawin both making their first collegiate baskets.

The Aztecs outshot Saint Katherine from the field: 45.8 percent (33-72) to 32.8 percent (19-58). The Firebirds shot better from deep: 35.7 percent (10-28) to 30.4 percent (7-23) and from the line: 100 percent (9-9) to 90 percent (18-20). SDSU led in most other fascets of the game: 42-4 in bench points, 46-12 in the paint, 33-2 off turnovers and 19-2 on second chance points. San Diego State had twice as many rebounds as Saint Katherine 50 (19 offensive. 31 defensive) to 25 (five offensive. 20 defensive).

San Diego State does not have a lot of time to prepare for its next game with a home matchup against the Stanford Cardinal set for 6 p.m. on Thursday night at Viejas Arena. The game will be broadcast on CBS Sports Network and San Diego Sports 760.



## GAME 12 San Diego State 74 Stanford 60

Dec. 21, 2023 | San Diego, Calif. Viejas Arena | Att.: 12,414

SAN DIEGO - San Diego State opened the second half on a 15-3 scoring run to pull away from Stanford, defeating the Cardinal 74-60 on Thursday night.

The Aztecs (10-2) started the game on just 2-of-9 shooting but rallied to end the half with four makes on their final five attempts. Darrion Trammell sent SDSU into the break with a two-point lead, hitting a floater at the buzzer to make it 34-32 at half.

SDSU carried that momentum into the second half, increasing their lead to double digits within the first three and a half minutes. From that point on, Stanford (5-5) never brought it back to a single-digit game the rest of the night.

Lamont Butler led all scorers with 18 points on 7-of-13 shooting. He also led the game with four assists on the night. Jaedon LeDee put up 16 points despite playing just 1:34 in the first half after being called for two quick fouls out of the gate. Micah Parrish also finished in double-figures with 10 points to go along with five rebounds and three assists.

The Aztecs outshot Stanford 45% to 41% on the back of a 53.8% shooting effort in the second half. They were 8-of-27 (30%) from beyond the arc compared to the Cardinal's 3-of-20 (15%). The Scarlet and Black also held the advantage in bench points (20-10), points off forced turnovers (15-6), and second chance points (10-4).

San Diego State will end the calendar year and their non-conference slate on the road at No. 15 Gonzaga on Friday, December 29.

|   |                  |  |   |  | _                                     | _                                    |                         |                                 |                                 | _                  | _                               |  |
|---|------------------|--|---|--|---------------------------------------|--------------------------------------|-------------------------|---------------------------------|---------------------------------|--------------------|---------------------------------|--|
| UC Irvine   | *                | FG   | 3FG   | FT   | R                                     | F                                    | TP                      | <u> </u>                        | TO                              | S                  | В                               | MP   |
| H. Welling  |                  | 0-2  | 0-0   | 1-2  | 5                                     | 0                                    | _1_                     | 0                               | 0                               | 0                  | 0                               | 14   |
| C. Welling  | *                | 1-4  | 0-1   | 1-1  | 1                                     | 2                                    | 3                       | 0                               | 1                               | 0                  | _1_                             | 18   |
| <u>Hohn</u>   | *                | 6-13   | 4-10  | 0-2  | 2                                     | 4                                    | 16                      | 2                               | 2                               | 0                  | 0                               | 20   |
| Crockrell II  | *                | 5-11   | 0-0   | 0-0  | 2                                     | 2                                    | 10                      | 3                               | 3                               | 0                  | 0                               | 27   |
| Henry   | *                | 2-6  | 2-3   | 0-1  | 7                                     | _1_                                  | 6                       | 2                               | 0                               | 0                  | 0                               | 32   |
| Redfield  |                  | 0-3  | 0-3   | 0-0  | _1_                                   | _1_                                  | 0                       | 0                               | 1_                              | _1_                | 0                               | 14   |
| Saran   |                  | 6-10   | 1-3   | 1-1  | 6                                     | 1                                    | 14                      | 0                               | 2                               | 4                  | 0                               | 22   |
| Ujadughele  |                  | 1-3  | 0-0   | 2-2  | 5                                     | 2                                    | 4                       | - 1                             | 0                               | 1                  | 0                               | 24   |
| Keeler  |                  | 1-3  | 0-0   | 0-2  | 4                                     | 4                                    | 2                       | - 1                             | 1                               | 0                  | 0                               | 22   |
| Thoerner  |                  | 1-2  | 0-1   | 4-4  | 1                                     | 2                                    | 6                       | 0                               | 1                               | 0                  | 0                               | 7  |
| TEAM  |                  |  |   |  | 0                                     |                                      |                         |                                 | 1                               |                    |                                 |  |
| Totals  |                  | 23-57  | 7-21  | 9-15   | 34                                    | 19                                   | 62                      | 9                               | 12                              | 6                  | 1                               | 200  |
|   |                  | 43°J/  | 7-41  | 7-13   | 34                                    | 17                                   | 04                      | 7                               | 14                              | 0                  |                                 | 200  |
| ioiuis  |                  | 23-37  | 7-21  | 7-13   | 34                                    | 17                                   | 02                      | 7                               | 12                              | 0                  | ٠                               | 200  |
| San Diego   |                  |  | 7-21<br>3FG   | 7-13<br>FT   | J4<br>R                               | 19<br>F                              | TP                      | A                               | 12<br>TO                        | S                  | В                               | 200<br>MP  |
|   |                  |  |   |  |                                       |                                      |                         | -                               |                                 | -                  | -                               |  |
| San Diego   | Stat             | te FG  | 3FG   | FT   | R                                     | F                                    | TP                      | A                               |                                 | s                  | В                               | MP   |
| San Diego<br>Parrish  | Stat             | te <b>FG</b><br>4-9                                  | 3FG<br>2-5  | <b>FT</b> 4-5  | <b>R</b>                              | <b>F</b>                             | <b>TP</b>               | <b>A</b>                        | <b>TO</b>                       | <b>S</b>           | <b>B</b>                        | MP<br>34   |
| San Diego<br>Parrish<br>Saunders  | Stat             | te FG<br>4-9<br>3-6                                  | 3FG<br>2-5<br>1-3   | FT<br>4-5<br>0-0   | <b>R</b> 5                            | F 3                                  | <b>TP</b> 14            | A<br>3<br>2                     | 10<br>1<br>2                    | <b>S</b> 1 0       | <b>B</b> 0                      | MP<br>34<br>20                                     |
| San Diego Parrish Saunders Heide  | <u>Stat</u>      | te FG<br>4-9<br>3-6<br>0-1                           | 3FG<br>2-5<br>1-3<br>0-0                                    | FT<br>4-5<br>0-0<br>0-0                                    | R 5 4 3                               | F<br>3<br>3<br>4                     | <b>TP</b> 14 7          | A<br>3<br>2<br>0                | 1<br>2<br>2                     | \$<br>1<br>0       | 0<br>0<br>3                     | MP<br>34<br>20<br>13                               |
| San Diego Parrish Saunders Heide Butler                                 | *<br>*<br>*<br>* | 4-9<br>3-6<br>0-1<br>1-7                             | 3FG<br>2-5<br>1-3<br>0-0<br>0-1                             | FT<br>4-5<br>0-0<br>0-0<br>0-0                             | R 5 4 3 1                             | F<br>3<br>3<br>4<br>3                | TP<br>14<br>7<br>0<br>2 | A<br>3<br>2<br>0                | 1<br>2<br>2<br>0                | \$<br>1<br>0<br>0  | B<br>0<br>0<br>3                | MP<br>34<br>20<br>13<br>25<br>35                   |
| San Diego Parrish Saunders Heide Butler Waters Pal                      | *<br>*<br>*<br>* | 4-9<br>3-6<br>0-1<br>1-7<br>3-7                      | 3FG<br>2-5<br>1-3<br>0-0<br>0-1<br>1-1                      | FT<br>4-5<br>0-0<br>0-0<br>0-0<br>4-4                      | R<br>5<br>4<br>3<br>1<br>12           | F 3 3 4 3 0                          | TP<br>14<br>7<br>0<br>2 | A 3 2 0 1 1                     | 1<br>2<br>2<br>0                | \$ 1 0 0 1 1 1     | B<br>0<br>0<br>3<br>0           | MP<br>34<br>20<br>13<br>25                         |
| San Diego Parrish Saunders Heide Butler Waters                          | *<br>*<br>*<br>* | 4-9<br>3-6<br>0-1<br>1-7<br>3-7<br>4-6               | 2-5<br>1-3<br>0-0<br>0-1<br>1-1<br>2-3                      | FT<br>4-5<br>0-0<br>0-0<br>0-0<br>4-4<br>5-7               | R<br>5<br>4<br>3<br>1<br>12<br>4      | F 3 3 4 3 0 1                        | TP 14 7 0 2 11 15       | A 3 2 0 1 1 2                   | 1<br>2<br>2<br>0<br>1           | \$ 1 0 0 1 1 1 0 0 | B<br>0<br>0<br>3<br>0<br>0      | MP<br>34<br>20<br>13<br>25<br>35<br>24             |
| San Diego Parrish Saunders Heide Butler Waters Pal Trammell Johnson Jr. | *<br>*<br>*<br>* | 4-9<br>3-6<br>0-1<br>1-7<br>3-7<br>4-6<br>2-8        | 3FG<br>2-5<br>1-3<br>0-0<br>0-1<br>1-1<br>2-3<br>2-6        | FT<br>4-5<br>0-0<br>0-0<br>0-0<br>4-4<br>5-7<br>4-4        | R<br>5<br>4<br>3<br>1<br>12<br>4<br>2 | F<br>3<br>3<br>4<br>3<br>0           | TP 14 7 0 2 11 15       | A<br>3<br>2<br>0<br>1<br>1<br>2 | 1<br>2<br>2<br>0<br>1<br>1<br>3 | \$ 1 0 1 1 1 0     | B<br>0<br>0<br>3<br>0<br>0<br>0 | MP<br>34<br>20<br>13<br>25<br>35<br>24<br>23       |
| San Diego Parrish Saunders Heide Butler Waters Pal Trammell             | *<br>*<br>*<br>* | 4-9<br>3-6<br>0-1<br>1-7<br>3-7<br>4-6<br>2-8<br>1-2 | 3FG<br>2-5<br>1-3<br>0-0<br>0-1<br>1-1<br>2-3<br>2-6<br>0-0 | FT<br>4-5<br>0-0<br>0-0<br>0-0<br>4-4<br>5-7<br>4-4<br>0-0 | R<br>5<br>4<br>3<br>1<br>12<br>4<br>2 | F<br>3<br>3<br>4<br>3<br>0<br>1<br>0 | TP 14 7 0 2 11 15 10 2  | A 3 2 0 1 1 2 1 1 1             | 1<br>2<br>2<br>0<br>1<br>1<br>3 | \$ 1 0 0 1 1 1 0 0 | B<br>0<br>0<br>3<br>0<br>0<br>0 | MP<br>34<br>20<br>13<br>25<br>35<br>24<br>23<br>17 |

Halftime: San Diego State 33, UC Irvine 24. FG%: UC Irvine 40.4, San Diego State 38.3. 3FG%: San Diego State 40.0, UC Irvine 33.3. FF%: San Diego State 86.4, UC Irvine 60.0. Officials: Bill Vinovich, Justin Shamion, Mike O'Neill. Technicals: Hohn, UC Irvine (2nd, 17:09); Parrish, San Diego State (2nd, 17:09); Johnson Jr., San Diego State (2nd, 13:41).

| Saint Kathe  | rine       | FG   | 3FG   | FT  | R  | F   | TP   | A  | TO   | S  | В  | MP  |
|--|------------|--|---|---|--|---|--|--|--|--|--|---|
| Scott IV   | *          | 2-4  | 2-3   | 0-0   | 4  | 1   | 6  | 3  | 1  | 1  | 0  | 23  |
| Tablada  | *          | 8-17   | 5-10  | 2-2   | 3  | 1   | 23   | 1  | 4  | 1  | 0  | 29  |
| Gallegos   | *          | 2-5  | 0-0   | 4-4   | 2  | 3   | 8  | 3  | 2  | 1  | 0  | 26  |
| Harris   | *          | 1-7  | 1-2   | 0-0   | 3  | 1   | 3  | 1  | 0  | 0  | 1  | 29  |
| Cooper   | *          | 5-13   | 2-9   | 1-1   | 3  | 3   | 13   | 2  | 3  | 0  | 0  | 26  |
| Turner   |            | 0-2  | 0-0   | 0-0   | 1  | 0   | 0  | 0  | 1  | 0  | 0  | 8   |
| Odinigwe   |            | 0-2  | 0-0   | 0-0   | _1_  | 0   | 0  | 0  | 0  | 0  | _1_  | 12  |
| Phillips   |            | 0-1  | 0-1   | 2-2   | 1  | 2   | 2  | 0  | 0  | 1  | 0  | 18  |
| Harper   |            | 0-2  | 0-2   | 0-0   | 1  | 2   | 0  | 0  | 6  | 0  | 0  | 7   |
| <u>Parker</u>  |            | 1-2  | 0-1   | 0-0   | 2  | 2   | 2  | 0  | 0  | 0  | 0  | 11  |
| Amador   |            | 0-1  | 0-0   | 0-0   | 0  | 0   | 0  | 0  | 0  | 0  | 0  | 6   |
| McManus  |            | 0-0  | 0-0   | 0-0   | 0  | 0   | 0  | 0  | 0  | 0  | 0  | 2   |
| Amiot  |            | 0-0  | 0-0   | 0-0   | 0  | 0   | 0  | 0  | 0  | 0  | 0  | 1   |
| Swanson  |            | 0-0  | 0-0   | 0-0   | 0  | 1   | 0  | 0  | 0  | 0  | 0  | 1   |
| TEAM   |            |  |   |   | 3  |   |  |  | 1  |  |  |   |
| Totals   | 1          | 9-58   | 10-28   | 9-9   | 25   | 16  | 57   | 10   | 18   | 4  | 2  | 200   |
|  |            |  |   |   |  |   |  |  |  |  |  |   |
| San Diego S  | State      | FG   | 3FG   | FT  | R  | F   | TP   | Α  | TO   | s  | В  | MP  |
| San Diego S<br>Parrish   | State<br>* | FG<br>3-9  | <b>3FG</b><br>0-4   | <b>FT</b>   | <b>R</b> 2   |   | <b>TP</b> 7  | <b>A</b>   | <b>TO</b> 2  | <b>S</b>   | <b>B</b>   | <u>MP</u><br>18   |
|  |            |  |   |   |  | _   |  |  |  |  |  |   |
| Parrish  | *          | 3-9  | 0-4   | 1-1   | 2  | 2   | 7  | 1  | 2  | 1  | 0  | 18  |
| Parrish<br>Le Dee  | *          | 3-9<br>7-11  | 0-4<br>1-1  | 1-1<br>2-2  | <u>2</u><br>6  | 2   | 7<br>17  | 1<br>0   | 2<br>1   | 1  | 0  | 18<br>15  |
| Parrish<br>Le Dee<br>Saunders<br>Butler  | * * *      | 3-9<br>7-11<br>1-3   | 0-4<br>1-1<br>0-1   | 1-1<br>2-2<br>2-2   | 2<br>6<br>3  | 2<br>0<br>0   | 7<br>17<br>4   | 1<br>0<br>3  | 2<br>1<br>0  | 1<br>1<br>1  | 0 0  | 18<br>15<br>13  |
| Parrish<br>Le Dee<br>Saunders<br>Butler  | * * * * *  | 3-9<br>7-11<br>1-3<br>3-6  | 0-4<br>1-1<br>0-1<br>0-2  | 1-1<br>2-2<br>2-2<br>0-0  | 2<br>6<br>3  | 2<br>0<br>0   | 7<br>17<br>4<br>6  | 1<br>0<br>3<br>3   | 2<br>1<br>0<br>1   | 1<br>1<br>1  | 0<br>0<br>0<br>0   | 18<br>15<br>13<br>15  |
| Parrish LeDee Saunders Butler Waters   | * * * * *  | 3-9<br>7-11<br>1-3<br>3-6<br>6-10  | 0-4<br>1-1<br>0-1<br>0-2<br>3-3   | 1-1<br>2-2<br>2-2<br>0-0<br>0-0   | 2<br>6<br>3<br>1   | 2<br>0<br>0<br>1  | 7<br>17<br>4<br>6  | 1<br>0<br>3<br>3<br>2                                    | 2<br>1<br>0<br>1   | 1<br>1<br>1<br>1   | 0<br>0<br>0<br>0   | 18<br>15<br>13<br>15<br>15  |
| Parrish LeDee Saunders Butler Waters Pal Trammell  | * * * * *  | 3-9<br>7-11<br>1-3<br>3-6<br>6-10<br>3-5   | 0-4<br>1-1<br>0-1<br>0-2<br>3-3<br>0-0  | 1-1<br>2-2<br>2-2<br>2-2<br>0-0<br>0-0<br>4-4   | 2<br>6<br>3<br>1<br>1<br>3   | 2<br>0<br>0<br>1<br>0<br>3                                    | 7<br>17<br>4<br>6<br>14                                      | 1<br>0<br>3<br>3<br>2<br>0                               | 2<br>1<br>0<br>1<br>0  | 1<br>1<br>1<br>1<br>1<br>0                               | 0<br>0<br>0<br>0<br>0  | 18<br>15<br>13<br>15<br>15<br>15                                    |
| Parrish LeDee Saunders Butler Waters Pal   | * * * * *  | 3-9<br>7-11<br>1-3<br>3-6<br>6-10<br>3-5<br>3-4  | 0-4<br>1-1<br>0-1<br>0-2<br>3-3<br>0-0<br>1-2   | 1-1<br>2-2<br>2-2<br>0-0<br>0-0<br>4-4<br>3-4   | 2<br>6<br>3<br>1<br>1<br>3<br>0                                    | 2<br>0<br>0<br>1<br>0<br>3                                    | 7<br>17<br>4<br>6<br>14<br>10                                | 1<br>0<br>3<br>3<br>2<br>0<br>0                          | 2<br>1<br>0<br>1<br>0  | 1<br>1<br>1<br>1<br>0                                    | 0<br>0<br>0<br>0<br>0<br>0   | 18<br>15<br>13<br>15<br>15<br>15<br>18<br>17                        |
| Parrish LeDee Saunders Butler Waters Pal Trammell Byrd   | * * * * *  | 3-9<br>7-11<br>1-3<br>3-6<br>6-10<br>3-5<br>3-4<br>1-3   | 0-4<br>1-1<br>0-1<br>0-2<br>3-3<br>0-0<br>1-2<br>0-1                                    | 1-1<br>2-2<br>2-2<br>0-0<br>0-0<br>4-4<br>3-4<br>1-1                                    | 2<br>6<br>3<br>1<br>1<br>3<br>0<br>6                               | 2<br>0<br>0<br>1<br>0<br>3<br>2                               | 7<br>17<br>4<br>6<br>14<br>10<br>10                          | 1<br>0<br>3<br>3<br>2<br>0<br>0                          | 2<br>1<br>0<br>1<br>0<br>1<br>1  | 1<br>1<br>1<br>1<br>0<br>1<br>0                          | 0<br>0<br>0<br>0<br>0<br>0<br>2                                    | 18<br>15<br>13<br>15<br>15<br>15<br>18<br>17<br>21                  |
| Parrish LeDee Saunders Butler Waters Pal Trammell Byrd Heide                                       | * * * * *  | 3-9<br>7-11<br>1-3<br>3-6<br>6-10<br>3-5<br>3-4<br>1-3<br>2-4                                    | 0-4<br>1-1<br>0-1<br>0-2<br>3-3<br>0-0<br>1-2<br>0-1                                    | 1-1<br>2-2<br>2-2<br>0-0<br>0-0<br>4-4<br>3-4<br>1-1<br>0-0                             | 2<br>6<br>3<br>1<br>1<br>3<br>0<br>6                               | 2<br>0<br>0<br>1<br>0<br>3<br>2<br>1                          | 7<br>17<br>4<br>6<br>14<br>10<br>10<br>3                     | 1<br>0<br>3<br>3<br>2<br>0<br>0                          | 2<br>1<br>0<br>1<br>0<br>1<br>1<br>1   | 1<br>1<br>1<br>1<br>0<br>1<br>0<br>0                     | 0<br>0<br>0<br>0<br>0<br>2<br>0                                    | 18<br>15<br>13<br>15<br>15<br>18<br>17<br>21                        |
| Parrish LeDee Saunders Butler Waters Pal Trammell Byrd Heide Davis                                 | * * * * *  | 3-9<br>7-11<br>1-3<br>3-6<br>6-10<br>3-5<br>3-4<br>1-3<br>2-4<br>1-3                             | 0-4<br>1-1<br>0-1<br>0-2<br>3-3<br>0-0<br>1-2<br>0-1<br>0-0                             | 1-1<br>2-2<br>2-2<br>0-0<br>0-0<br>4-4<br>3-4<br>1-1<br>0-0<br>2-2                      | 2<br>6<br>3<br>1<br>1<br>3<br>0<br>6<br>9                          | 2<br>0<br>0<br>1<br>0<br>3<br>2<br>1<br>0                     | 7<br>17<br>4<br>6<br>14<br>10<br>10<br>3<br>4                | 1<br>0<br>3<br>3<br>2<br>0<br>0<br>1                     | 2<br>1<br>0<br>1<br>0<br>1<br>1<br>1<br>0                                    | 1<br>1<br>1<br>1<br>0<br>1<br>0<br>0                     | 0<br>0<br>0<br>0<br>0<br>2<br>0<br>0<br>0                          | 18<br>15<br>13<br>15<br>15<br>18<br>17<br>21<br>12                  |
| Parrish LeDee Saunders Butler Waters Pal Trammell Byrd Heide Davis Johnson Jr.                     | * * * * *  | 3-9<br>7-11<br>1-3<br>3-6<br>6-10<br>3-5<br>3-4<br>1-3<br>2-4<br>1-3<br>1-1                      | 0-4<br>1-1<br>0-1<br>0-2<br>3-3<br>0-0<br>1-2<br>0-1<br>0-0<br>1-3<br>0-0               | 1-1<br>2-2<br>2-2<br>0-0<br>0-0<br>4-4<br>3-4<br>1-1<br>0-0<br>2-2                      | 2<br>6<br>3<br>1<br>1<br>3<br>0<br>6<br>9                          | 2<br>0<br>0<br>1<br>0<br>3<br>2<br>1<br>0<br>2<br>3           | 7<br>17<br>4<br>6<br>14<br>10<br>10<br>3<br>4<br>5           | 1<br>0<br>3<br>3<br>2<br>0<br>0<br>1<br>0                | 2<br>1<br>0<br>1<br>0<br>1<br>1<br>1<br>0<br>0                               | 1<br>1<br>1<br>1<br>0<br>1<br>0<br>0<br>0                | 0<br>0<br>0<br>0<br>0<br>2<br>0<br>0<br>0                          | 18<br>15<br>13<br>15<br>15<br>18<br>17<br>21<br>12<br>13            |
| Parrish LeDee Saunders Butler Waters Pal Trammell Byrd Heide Davis Johnson Jr. Schwarz             | * * * * *  | 3-9<br>7-11<br>1-3<br>3-6<br>6-10<br>3-5<br>3-4<br>1-3<br>2-4<br>1-3<br>1-1<br>0-3               | 0-4<br>1-1<br>0-1<br>0-2<br>3-3<br>0-0<br>1-2<br>0-1<br>0-0<br>1-3<br>0-0               | 1-1<br>2-2<br>2-2<br>0-0<br>0-0<br>4-4<br>3-4<br>1-1<br>0-0<br>2-2<br>0-0               | 2<br>6<br>3<br>1<br>1<br>3<br>0<br>6<br>9<br>2<br>8                | 2<br>0<br>0<br>1<br>0<br>3<br>2<br>1<br>0<br>2<br>3<br>0      | 7<br>17<br>4<br>6<br>14<br>10<br>10<br>3<br>4<br>5<br>2      | 1<br>0<br>3<br>3<br>2<br>0<br>0<br>1<br>0<br>1           | 2<br>1<br>0<br>1<br>0<br>1<br>1<br>1<br>0<br>0<br>0<br>1<br>1<br>3           | 1<br>1<br>1<br>1<br>0<br>1<br>0<br>0<br>0<br>0           | 0<br>0<br>0<br>0<br>0<br>2<br>0<br>0<br>0<br>0                     | 18<br>15<br>13<br>15<br>15<br>18<br>17<br>21<br>12<br>13<br>15      |
| Parrish LeDee Saunders Butler Waters Pal Trammell Byrd Heide Davis Johnson Jr. Schwarz Alger       | * * * * *  | 3-9<br>7-11<br>1-3<br>3-6<br>6-10<br>3-5<br>3-4<br>1-3<br>2-4<br>1-3<br>1-1<br>0-3<br>0-5        | 0-4<br>1-1<br>0-1<br>0-2<br>3-3<br>0-0<br>1-2<br>0-1<br>0-0<br>1-3<br>0-0<br>0-2        | 1-1<br>2-2<br>2-2<br>0-0<br>0-0<br>4-4<br>3-4<br>1-1<br>0-0<br>2-2<br>0-0<br>0-0<br>2-2 | 2<br>6<br>3<br>1<br>1<br>3<br>0<br>6<br>9<br>2<br>8<br>1<br>2      | 2<br>0<br>0<br>1<br>0<br>3<br>2<br>1<br>0<br>2<br>3<br>0      | 7<br>17<br>4<br>6<br>14<br>10<br>10<br>3<br>4<br>5<br>2<br>0 | 1<br>0<br>3<br>3<br>2<br>0<br>0<br>1<br>0<br>1<br>0      | 2<br>1<br>0<br>1<br>0<br>1<br>1<br>1<br>1<br>0<br>0<br>0<br>1<br>1<br>1<br>3 | 1<br>1<br>1<br>1<br>0<br>1<br>0<br>0<br>0<br>0<br>2      | 0<br>0<br>0<br>0<br>0<br>2<br>0<br>0<br>0<br>0<br>0                | 18<br>15<br>13<br>15<br>15<br>18<br>17<br>21<br>12<br>13<br>15<br>9 |
| Parrish LeDee Saunders Butler Waters Pal Irammell Byrd Heide Davis Johnson Jr. Schwarz Alger Lawin | * * * * *  | 3-9<br>7-11<br>1-3<br>3-6<br>6-10<br>3-5<br>3-4<br>1-3<br>2-4<br>1-3<br>1-1<br>0-3<br>0-5<br>2-4 | 0-4<br>1-1<br>0-1<br>0-2<br>3-3<br>0-0<br>1-2<br>0-1<br>0-0<br>1-3<br>0-0<br>0-2<br>1-2 | 1-1<br>2-2<br>2-2<br>0-0<br>0-0<br>4-4<br>3-4<br>1-1<br>0-0<br>2-2<br>0-0<br>0-0<br>2-2 | 2<br>6<br>3<br>1<br>1<br>3<br>0<br>6<br>9<br>2<br>8<br>1<br>1<br>2 | 2<br>0<br>0<br>1<br>0<br>3<br>2<br>1<br>0<br>2<br>3<br>0<br>0 | 7<br>17<br>4<br>6<br>14<br>10<br>10<br>3<br>4<br>5<br>2<br>0 | 1<br>0<br>3<br>3<br>2<br>0<br>0<br>1<br>0<br>1<br>0<br>0 | 2<br>1<br>0<br>1<br>0<br>1<br>1<br>1<br>0<br>0<br>0<br>1<br>3<br>0           | 1<br>1<br>1<br>1<br>0<br>1<br>0<br>0<br>0<br>0<br>2<br>0 | 0<br>0<br>0<br>0<br>0<br>2<br>0<br>0<br>0<br>0<br>0<br>2<br>0<br>0 | 18<br>15<br>13<br>15<br>15<br>18<br>17<br>21<br>12<br>13<br>15<br>9 |

Halftime: San Diego State 52, Saint Katherine 22. FG%: San Diego State 45.8, Saint Katherine 32.8. 3FG%: Saint Katherine 35.7, San Diego State 30.4. FT%: Saint Katherine 100.0, San Diego State 90.0. Officials: Verne Harris, Michaael Mojica, Randy Richardson. Technicals: Saint Katherine team (2nd. 1:29).

| Stanford   |       | FG  | 3FG   | FT  | R                                    | F                                    | TP                                      | A                                    | TO                                   | S                                    | В                                    | MP   |
|--|-------|---|---|---|--------------------------------------|--------------------------------------|---|--------------------------------------|--------------------------------------|--------------------------------------|--------------------------------------|--|
| Angel  | *     | 3-5   | 1-2   | 3-3   | 6                                    | 3                                    | 10                                      | 2                                    | 1                                    | 0                                    | 0                                    | 33   |
| Raynaud  | *     | 6-9   | 0-1   | 3-3   | 7                                    | 3                                    | 15                                      | - 1                                  | 2                                    | 1                                    | 0                                    | 32   |
| Bynum  | *     | 1-6   | 1-3   | 2-2   | 2                                    | 3                                    | 5                                       | 3                                    | 3                                    | 0                                    | 0                                    | 26   |
| Stojakovic   | *     | 2-9   | 0-3   | 2-2   | 3                                    | 0                                    | 6                                       | 1                                    | 3                                    | 0                                    | 0                                    | 21   |
| M. Jones   | *     | 4-6   | 0-2   | 6-7   | 2                                    | 0                                    | 14                                      | 3                                    | 1                                    | 1                                    | 0                                    | 34   |
| Carlyle  |       | 1-7   | 0-5   | 0-0   | 3                                    | 1                                    | 2                                       | 0                                    | 2                                    | 0                                    | - 1                                  | 17   |
| Gealer   |       | 3-7   | 1-4   | 0-0   | 4                                    | 4                                    | 7                                       | 1                                    | 1                                    | 1                                    | 0                                    | 22   |
| Murrell  |       | 0-0   | 0-0   | 0-0   | 2                                    | 2                                    | 0                                       | 0                                    | 0                                    | 0                                    | 1                                    | 11   |
| Keefe  |       | 0-0   | 0-0   | 1-2   | 1                                    | 0                                    | 1                                       | 0                                    | 0                                    | 0                                    | 0                                    | 4  |
| Thompson   |       | 0-0   | 0-0   | 0-0   | 0                                    | 1                                    | 0                                       | 0                                    | 0                                    | 0                                    | 0                                    | 1  |
| TEAM   |       |   |   |   | 2                                    |                                      |   |                                      | 3                                    |                                      |                                      |  |
| Totals   |       | 20-49   | 3-20  | 17-19   | 32                                   | 17                                   | 60                                      | 11                                   | 16                                   | 3                                    | 2                                    | 200  |
| San Diego  | C+    | te FG   | 3FG   | FT  | R                                    | F                                    | TP                                      |                                      | TO                                   | s                                    | В                                    | MP   |
|  | JIU   | te ru   | 3FG   | гі  | ĸ                                    | - 1                                  | IF                                      | Α                                    | 10                                   | •                                    | D                                    | MIL  |
| Parrish  | *     | 4-9   | 1-4   | 1-3   | - K                                  | 4                                    | 10                                      | 3<br>3                               | 0                                    | 2                                    | 0                                    | 30   |
|  |       |   |   |   |                                      |                                      |   |                                      |                                      |                                      |                                      |  |
| Parrish  | *     | 4-9   | 1-4   | 1-3   | 5                                    | 4                                    | 10                                      | 3                                    | 0                                    | 2                                    | 0                                    | 30   |
| Parrish<br>LeDee   | *     | 4-9<br>5-8  | 1-4<br>0-1  | 1-3<br>6-8  | 5                                    | 4                                    | 10<br>16                                | 3<br>2                               | 0                                    | 2                                    | 0                                    | 30<br>22                                     |
| Parrish<br>LeDee<br>Saunders                                 | *     | 4-9<br>5-8<br>1-4   | 1-4<br>0-1<br>0-3   | 1-3<br>6-8<br>0-0   | 5<br>4<br>5                          | 3 2                                  | 10<br>16<br>2                           | 3<br>2<br>0                          | 0 0                                  | 2<br>1<br>0                          | 0<br>1<br>0                          | 30<br>22<br>20                               |
| Parrish<br>LeDee<br>Saunders<br>Butler                       | * * * | 4-9<br>5-8<br>1-4<br>7-13                                     | 1-4<br>0-1<br>0-3<br>3-6                                    | 1-3<br>6-8<br>0-0<br>1-4                                    | 5<br>4<br>5<br>0                     | 4<br>3<br>2                          | 10<br>16<br>2<br>18                     | 3<br>2<br>0<br>4                     | 0<br>0<br>0<br>1                     | 2<br>1<br>0<br>4                     | 0 1 0                                | 30<br>22<br>20<br>32                         |
| Parrish<br>LeDee<br>Saunders<br>Butler<br>Waters             | * * * | 4-9<br>5-8<br>1-4<br>7-13<br>4-12                             | 1-4<br>0-1<br>0-3<br>3-6<br>0-4                             | 1-3<br>6-8<br>0-0<br>1-4<br>0-0                             | 5<br>4<br>5<br>0                     | 4<br>3<br>2<br>1                     | 10<br>16<br>2<br>18<br>8                | 3<br>2<br>0<br>4<br>3                | 0<br>0<br>0<br>1                     | 2<br>1<br>0<br>4<br>0                | 0<br>1<br>0<br>1<br>0                | 30<br>22<br>20<br>32<br>33                   |
| Parrish LeDee Saunders Butler Waters Heide                   | * * * | 4-9<br>5-8<br>1-4<br>7-13<br>4-12<br>0-2                      | 1-4<br>0-1<br>0-3<br>3-6<br>0-4<br>0-0                      | 1-3<br>6-8<br>0-0<br>1-4<br>0-0<br>0-0                      | 5<br>4<br>5<br>0<br>3<br>7           | 4<br>3<br>2<br>1<br>1                | 10<br>16<br>2<br>18<br>8<br>0           | 3<br>2<br>0<br>4<br>3<br>0           | 0<br>0<br>0<br>1<br>1                | 2<br>1<br>0<br>4<br>0                | 0<br>1<br>0<br>1<br>0                | 30<br>22<br>20<br>32<br>33<br>17             |
| Parrish LeDee Saunders Butler Waters Heide                   | * * * | 4-9<br>5-8<br>1-4<br>7-13<br>4-12<br>0-2<br>2-2               | 1-4<br>0-1<br>0-3<br>3-6<br>0-4<br>0-0<br>2-2               | 1-3<br>6-8<br>0-0<br>1-4<br>0-0<br>0-0                      | 5<br>4<br>5<br>0<br>3<br>7<br>2      | 4<br>3<br>2<br>1<br>1<br>1<br>3      | 10<br>16<br>2<br>18<br>8<br>0<br>6      | 3<br>2<br>0<br>4<br>3<br>0           | 0<br>0<br>0<br>1<br>1<br>0<br>3      | 2<br>1<br>0<br>4<br>0<br>0           | 0<br>1<br>0<br>1<br>0<br>1           | 30<br>22<br>20<br>32<br>33<br>17<br>12       |
| Parrish LeDee Saunders Butler Waters Heide Pal Trammel       | * * * | 4-9<br>5-8<br>1-4<br>7-13<br>4-12<br>0-2<br>2-2<br>1-4        | 1-4<br>0-1<br>0-3<br>3-6<br>0-4<br>0-0<br>2-2<br>0-3        | 1-3<br>6-8<br>0-0<br>1-4<br>0-0<br>0-0<br>0-0<br>4-4        | 5<br>4<br>5<br>0<br>3<br>7<br>2      | 4<br>3<br>2<br>1<br>1<br>1<br>3<br>2 | 10<br>16<br>2<br>18<br>8<br>0<br>6      | 3<br>2<br>0<br>4<br>3<br>0<br>0      | 0<br>0<br>0<br>1<br>1<br>0<br>3      | 2<br>1<br>0<br>4<br>0<br>0<br>0      | 0<br>1<br>0<br>1<br>0<br>1<br>0      | 30<br>22<br>20<br>32<br>33<br>17<br>12<br>25 |
| Parrish LeDee Saunders Butler Waters Heide Pal Trammell Byrd | * * * | 4-9<br>5-8<br>1-4<br>7-13<br>4-12<br>0-2<br>2-2<br>1-4<br>3-6 | 1-4<br>0-1<br>0-3<br>3-6<br>0-4<br>0-0<br>2-2<br>0-3<br>2-4 | 1-3<br>6-8<br>0-0<br>1-4<br>0-0<br>0-0<br>0-0<br>4-4<br>0-0 | 5<br>4<br>5<br>0<br>3<br>7<br>2<br>1 | 4<br>3<br>2<br>1<br>1<br>1<br>3<br>2 | 10<br>16<br>2<br>18<br>8<br>0<br>6<br>6 | 3<br>2<br>0<br>4<br>3<br>0<br>0<br>2 | 0<br>0<br>0<br>1<br>1<br>0<br>3<br>0 | 2<br>1<br>0<br>4<br>0<br>0<br>0<br>0 | 0<br>1<br>0<br>1<br>0<br>1<br>0<br>0 | 30<br>22<br>20<br>32<br>33<br>17<br>12<br>25 |

Halftime: San Diego State 34, Stanford 32. FG%: San Diego State 45.0, Stanford 40.8. 3FG%: San Diego State 29.6, Stanford 15.0. FT%: Stanford 89.5, San Diego State 63.2. Officials: Paul Szelc, Deron White, Glen Mayberry. Technicals: None.



## San Diego State 84 No. 13 Gonzaga 74

Dec. 29, 2023 | Spokane, Wash. McCarthey Athletic Center | Att.: 6,000

SPOKANE, Wash. - Reese Waters scored 15 of his 22 points in the second half, Jaedon LeDee added 20 points, and San Diego State used a big second half to beat No. 13 Gonzaga 84-74 on Friday night.

The Aztecs (11-2) won their fourth straight and dominated long stretches late in the first half and early in the second half to take the nonconference matchup between two of the better programs on the West Coast.

"We're definitely happy. We came into a hostile environment, a team that's really good, ranked high and we came out and did what we were supposed to do," Waters said. "I think we're a really good team. We had two losses unfortunately but I don't think that defines who we are as a team."

San Diego State handed Gonzaga (9-4) its first nonconference loss on its home floor since falling to UCLA on Dec. 12, 2015. It was just the third home loss overall for the Zags since the start of the 2017 season and their first double-digit home loss since falling to Illinois 85-74 in December 2012.

"I thought we fought and hung in there and battled and played with great spirit, but we didn't play smart enough during this whole game," Gonzaga coach Mark Few said. "They deserve a lot of credit to come on the road and they played great."

After reaching the national title game last season, the Aztecs played a difficult nonconference schedule and lost road games at No. 14 BYU and at Grand Canyon. Winning at Gonzaga will likely be significant for San Diego State's NCAA tournament resume come March.

"We challenged ourselves. Most teams play a lot of these games at neutral sites and we decided we were going to go to Grand Canyon, we were going to go to BYU, we were going to go to Gonzaga and challenge ourselves," San Diego State head coach Brian Dutcher said.

Darrion Trammell added a season-high 17 points, including 15 in the first half and kept the Aztecs hanging around through some early struggles. But it was the end of the first half and start of the second half where the Aztecs took control and built a big enough lead to withstand Gonzaga's late rally.

| San Diego S  | State | FG   | 3FG  | FT  | R                                | F               | TP                   | Α                               | TO                          | S                  | В                          | MP  |
|--|-------|--|--|---|----------------------------------|-----------------|----------------------|---------------------------------|-----------------------------|--------------------|----------------------------|---|
| Parrish  | *     | 1-6  | 0-3  | 0-0   | 1                                | 2               | 2                    | 1                               | 0                           | 0                  | 1                          | 16  |
| LeDee  | *     | 5-12   | 1-1  | 9-12  | 7                                | 3               | 20                   | 3                               | 3                           | 0                  | 0                          | 33  |
| Saunders   | *     | 2-5  | 0-3  | 0-0   | 5                                | 3               | 4                    | 1                               | 1                           | 1                  | 0                          | 15  |
| Butler   | *     | 2-4  | 0-1  | 0-0   | 2                                | 4               | 4                    | - 1                             | 3                           | 1                  | 0                          | - 11  |
| Waters   | *     | 8-11   | 3-5  | 3-4   | 5                                | 0               | 22                   | 2                               | 0                           | 2                  | 0                          | 35  |
| Pal  |       | 2-4  | 0-1  | 0-0   | 4                                | 2               | 4                    | 0                               | 0                           | 0                  | -1                         | 26  |
| Trammell   |       | 7-13   | 3-7  | 0-0   | 1                                | 1               | 17                   | 1                               | 1                           | 0                  | 1                          | 33  |
| Byrd   |       | 4-8  | 1-4  | 0-0   | 4                                | 1               | 9                    | 0                               | 1                           | 1                  | 0                          | 23  |
| Heide  |       | 1-1  | 0-0  | 0-0   | 2                                | 1               | 2                    | 0                               | 1                           | 0                  | 0                          | 7   |
| TEAM   |       |  |  |   | 2                                |                 |                      |                                 | 1                           |                    |                            |   |
| Totals   |       | 32-64  | 8-25   | 12-16   | 33                               | 17              | 84                   | 9                               | 11                          | 5                  | 3                          | 200   |
|  |       |  |  |   |                                  | • • •           | ٠.                   | •                               | • • •                       | •                  | •                          | 200   |
|  |       |  |  |   |                                  |                 |                      | -                               |                             | -                  | -                          |   |
| Gonzaga  |       | FG   | 3FG  | FT  | R                                | F               | TP                   | A                               | TO                          | s                  | В                          | MP  |
|  | *     |  |  |   |                                  |                 |                      | <b>A</b>                        |                             | <b>S</b> 2         | -                          |   |
| Gonzaga  |       | FG   | 3FG  | FT  | R                                | F               | TP                   | A                               | TO                          | s                  | В                          | MP  |
| Gonzaga<br>Ike   | *     | <b>FG</b> 8-13   | <b>3FG</b> 0-0                                       | FT 4-6  | <b>R</b>                         | <b>F</b> 2      | <b>TP</b> 20         | <b>A</b>                        | <b>TO</b> 3                 | <b>S</b> 2         | <b>B</b>                   | MP<br>31                                    |
| Gonzaga<br>Ike<br>Watson                                   | *     | FG<br>8-13<br>6-10                                     | 3FG<br>0-0<br>1-1                                    | FT 4-6 3-5  | 10<br>4                          | F 2             | TP 20 16             | <b>A</b> 0 3                    | <b>TO</b> 3                 | \$<br>2<br>3       | <b>B</b> 0                 | MP<br>31<br>40                              |
| Gonzaga<br>Ike<br>Watson<br>Nembhard                       | *     | FG<br>8-13<br>6-10<br>5-14                             | 3FG<br>0-0<br>1-1<br>0-5                             | FT<br>4-6<br>3-5<br>5-7                             | 10<br>4<br>5                     | F 2 4 2         | TP<br>20<br>16<br>15 | <b>A</b> 0 3 9                  | <b>TO</b> 3 1 5             | \$<br>2<br>3       | <b>B</b> 0 0 0             | MP<br>31<br>40<br>40                        |
| Gonzaga<br>Ike<br>Watson<br>Nembhard<br>Stromer<br>Hickman | * * * | FG<br>8-13<br>6-10<br>5-14<br>1-3                      | 3FG<br>0-0<br>1-1<br>0-5<br>1-2                      | FT<br>4-6<br>3-5<br>5-7<br>2-2                      | R<br>10<br>4<br>5                | F 2 4 2 1       | TP 20 16 15 5        | <b>A</b> 0 3 9                  | 3<br>1<br>5                 | \$<br>2<br>3<br>1  | <b>B</b> 0 0 0 0 0         | MP<br>31<br>40<br>40<br>21                  |
| Gonzaga<br>Ike<br>Watson<br>Nembhard<br>Stromer            | * * * | FG<br>8-13<br>6-10<br>5-14<br>1-3<br>2-9               | 3FG<br>0-0<br>1-1<br>0-5<br>1-2<br>2-4               | FT<br>4-6<br>3-5<br>5-7<br>2-2<br>1-1               | R<br>10<br>4<br>5<br>4           | F 2 4 2 1 1     | TP 20 16 15 5 7      | A<br>0<br>3<br>9                | 3<br>1<br>5<br>1<br>2       | \$ 2 3 1 0 1       | <b>B</b> 0 0 0 0 0         | MP<br>31<br>40<br>40<br>21<br>39            |
| Gonzaga Ike Watson Nembhard Stromer Hickman Gregg          | * * * | FG<br>8-13<br>6-10<br>5-14<br>1-3<br>2-9<br>2-6        | 3FG<br>0-0<br>1-1<br>0-5<br>1-2<br>2-4<br>1-5        | FT<br>4-6<br>3-5<br>5-7<br>2-2<br>1-1<br>4-4        | R<br>10<br>4<br>5<br>4<br>4<br>2 | F 2 4 2 1 1 3   | TP 20 16 15 5 7 9    | A 0 3 9 1 1 0                   | 10<br>3<br>1<br>5<br>1<br>2 | \$ 2 3 1 0 1 0 0   | B<br>0<br>0<br>0<br>0      | MP<br>31<br>40<br>40<br>21<br>39<br>20      |
| Gonzaga Ike Watson Nembhard Stromer Hickman Gregg Huff     | * * * | FG<br>8-13<br>6-10<br>5-14<br>1-3<br>2-9<br>2-6<br>1-4 | 3FG<br>0-0<br>1-1<br>0-5<br>1-2<br>2-4<br>1-5<br>0-2 | FT<br>4-6<br>3-5<br>5-7<br>2-2<br>1-1<br>4-4<br>0-0 | R<br>10<br>4<br>5<br>4<br>4<br>2 | F 2 4 2 1 1 3 0 | TP 20 16 15 5 7 9 2  | A<br>0<br>3<br>9<br>1<br>1<br>0 | 3<br>1<br>5<br>1<br>2<br>1  | \$ 2 3 1 0 1 0 0 0 | B<br>0<br>0<br>0<br>0<br>0 | MP<br>31<br>40<br>40<br>21<br>39<br>20<br>8 |

Halftime: San Diego State 38, Gonzaga 37. FG%: San Diego State 50.0, Gonzaga 42.4. 3FG%: San Diego State 32.0, Gonzaga 26.3. FT%: Gonzaga 76.0, San Diego State 75.0. Officials: Mike Reed, Michael Irving, Doug Shows. Technicals: Stromer, Gonzaga (2nd, 15.09), Pal, San Diego State (2nd, 0:05).



# **GAME 14**

## San Diego State 74 Fresno State 47

Jan. 3, 2024 | San Diego, Calif. Viejas Arena | Att.: 12,414

SAN DIEGO - San Diego State opened Mountain West play with a commanding 74-47 win over Fresno State on Wednesday night. The 27-point victory is the second-largest margin of victory for the Aztecs in series history.

The Aztecs (12-2, 1-0 Mountain West) had three scorers in double-figures led by Jaedon LeDee's 21, his eighth 20-point game this season. Micah Parrish and Lamont Butler each added 11 points in the victory. Parrish also pulled down a game high seven rebounds while Butler dished out a game high four assists.

As a team, SDSU shot 53% from the field while holding Fresno State to 35% shooting. The Aztecs also dominated the glass, 39-28 with 31 coming on the defensive end.

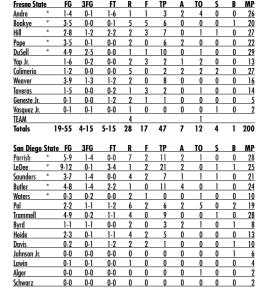
Fresno State (7-7, 0-1 MW) put points on the board first, but the Scarlet and Black responded with a 9-0 run to put them in front by eight. From there, SDSU never looked back taking a 13-point lead into halftime.

Similar to how the night started, the Bulldogs scored first coming out of the break, but the Aztecs responded with another huge scoring run to give themselves a 20-point advantage by the first media timeout of the second half.

The lead never dropped below 20 the rest of the night as the Aztecs cruised to a 74-47 win for their ninth consecutive victory over Fresno State.

It also marks the largest margin of victory over the Bulldogs since Jan 6, 1940, the second-ever meeting between the two proarams.

Up next for San Diego State is UNLV on Saturday. Tip-off from Steve Fisher Court at Vieias Arena will be at 1 p.m. on CBS.



Halftime: San Diego State 39, Fresno State 26. FG%: San Diego State 52.6, Fresno State 34.5. 3FG%: Fresno State 26.7, San Diego State 22.7. FT%: San Diego State 75.0, Fresno State 33.3. Officials: Gregory Nixon, DG Nelson, Mike Littlewood. Technicals: None.

74 13 12

30-57 5-22 9-12 39 13

TEAM

Totals



## GAME 15 San Diego State 72 UNLV 61

Jan. 6, 2024 | San Diego, Calif. Viejas Arena | Att.: 12,414

SAN DIEGO — San Diego State took control from the opening tip and never looked back in a 72-61 victory over UNLV on Saturday afternoon.

Jaedon LeDee led the game with 20 points and 11 rebounds for his seventh double-double of the season. The senior forward nearly had the double-double in the first half alone with 11 points and eight boards at the half.

Micah Parrish and Darrion Trammell each reached double-figures as well with 14 and 10, respectively.

The Aztecs (13-2, 2-0 Mountain West) jumped out to a commanding 15-point lead through the first seven minutes of the contest. In that stretch, they shot 6-of-9 (66.7%) from the field while the defense held the Rebels (7-6, 0-1 MW) to a measly 1-of-11 (9.1%). At the break, the SDSU defense was holding UNLV to just 14% shooting from the field leading to a 10-point advantage for the Scarlet and Black.

UNLV came out of halftime with a 13-6 scoring run to shrink the Aztec lead to six points, but that is the closest they would get as San Diego State took their advantage back into double-digits and cruised the rest of the way for the 71-61 victory.

Up next for San Diego State is their first road competition of Mountain West play as they head to San Jose State for a matchup with the Spartans. Tip will be at 8 p.m. on CBS Sports Network.

| UNLV   |          | FG   | 3FG   | FT  | R  | F   | TP                                       | Α                                    | TO  | S   | В                               | MP  |
|--|----------|--|---|---|--|---|--|--------------------------------------|---|---|---------------------------------|---|
| Hill   | *        | 3-5  | 0-1   | 0-0   | 2  | 1   | 6  | 1                                    | 1   | 1   | 0                               | 14  |
| Ka. Boone  | *        | 3-5  | 0-0   | 2-2   | _1_  | 3   | 8  | 2                                    | 4   | _1_                                       | _1_                             | 27  |
| Webster  | *        | 3-10   | 3-8   | 0-0   | 2  | 3   | 9  | 2                                    | _1_                                       | 0   | 0                               | 31  |
| Thomas Jr.   | *        | 6-15   | 1-6   | 0-4   | 3  | 2   | 13                                       | 5                                    | 1   | 2   | 0                               | 38  |
| Rodriguez  | *        | 5-13   | 3-8   | 0-0   | 5  | 5   | 13                                       | 0                                    | 1   | 1   | 1                               | 32  |
| Cottrell   |          | 0-0  | 0-0   | 0-0   | 0  | _1_                                       | 0  | 0                                    | 0   | 0   | 0                               | 3   |
| Ke. Boone  |          | 1-4  | 1-4   | 3-4   | 6  | 5   | 6  | 0                                    | 2   | 0   | 0                               | 21  |
| Johnson III  |          | 0-3  | 0-3   | 0-0   | 0  | 0   | 0  | 0                                    | 0   | 0   | 0                               | 13  |
| Whaley Jr.   |          | 2-3  | 0-0   | 2-2   | 5  | 4   | 6  | 0                                    | 2   | 2   | 1                               | 18  |
| Nowell   |          | 0-0  | 0-0   | 0-0   | 2  | 0   | 0  | 0                                    | 0   | 0   | 0                               | 2   |
| TEAM   |          |  |   |   | 2  |   |  |                                      | 2   |   |                                 |   |
| Totals   |          | 23-58  | 8-30  | 7-12  | 28   | 24  | 61                                       | 10                                   | 14  | 7   | 3                               | 200   |
|  |          |  |   |   |  |   |  |                                      |   |   |                                 |   |
| San Diego  | Sto      | ite FG   | 3FG   | FT  | R  | F   | TP                                       | A                                    | TO  | s   | В                               | MP  |
| <u>San Diego</u><br>Parrish  | Sto<br>* | te FG<br>5-8   | <b>3FG</b> 2-5  | <b>FT</b> 2-2   | <b>R</b>                                   | <b>F</b> 2                                | <b>TP</b>                                | <b>A</b>                             | <b>TO</b>                                 | <b>S</b>                                  | <b>B</b>                        | <u>MP</u><br>25                                   |
|  |          |  |   |   |  |   |  |                                      |   |   |                                 |   |
| Parrish  | *        | 5-8  | 2-5   | 2-2   | 2  | 2   | 14                                       | 0                                    | 1   | 3   | 0                               | 25  |
| Parrish<br>LeDee   | *        | 5-8<br>8-14  | 2-5<br>0-1  | 2-2<br>4-9  | 2  | 2   | 14<br>20                                 | 0                                    | 1   | 3   | 0                               | 25<br>33  |
| Parrish<br>LeDee<br>Saunders   | *        | 5-8<br>8-14<br>1-2                                     | 2-5<br>0-1<br>1-2   | 2-2<br>4-9<br>2-2   | 11<br>2                                    | 2<br>3<br>1                               | 14<br>20<br>5                            | 0<br>0<br>2                          | 1   | 3<br>3<br>0                               | 0 0 1                           | 25<br>33<br>20                                    |
| Parrish<br>LeDee<br>Saunders<br>Butler                               | * * *    | 5-8<br>8-14<br>1-2<br>1-3                              | 2-5<br>0-1<br>1-2<br>0-1                                    | 2-2<br>4-9<br>2-2<br>3-4                                    | 2<br>11<br>2<br>0                          | 2<br>3<br>1<br>3                          | 14<br>20<br>5                            | 0<br>0<br>2<br>3                     | 1   | 3<br>3<br>0<br>0                          | 0 0 1 0                         | 25<br>33<br>20<br>28                              |
| Parrish LeDee Saunders Butler Trammell                               | * * *    | 5-8<br>8-14<br>1-2<br>1-3<br>3-10                      | 2-5<br>0-1<br>1-2<br>0-1<br>1-3                             | 2-2<br>4-9<br>2-2<br>3-4<br>3-3                             | 2<br>11<br>2<br>0<br>2                     | 2<br>3<br>1<br>3<br>2                     | 14<br>20<br>5<br>5                       | 0<br>0<br>2<br>3                     | 1   | 3<br>3<br>0<br>0                          | 0<br>0<br>1<br>0                | 25<br>33<br>20<br>28<br>29                        |
| Parrish LeDee Saunders Butler Trammell Waters                        | * * *    | 5-8<br>8-14<br>1-2<br>1-3<br>3-10<br>2-6               | 2-5<br>0-1<br>1-2<br>0-1<br>1-3<br>0-1                      | 2-2<br>4-9<br>2-2<br>3-4<br>3-3<br>3-3                      | 2<br>11<br>2<br>0<br>2                     | 2<br>3<br>1<br>3<br>2<br>2                | 14<br>20<br>5<br>5<br>10                 | 0<br>0<br>2<br>3<br>1                | 1   | 3<br>3<br>0<br>0<br>2<br>2                | 0<br>0<br>1<br>0<br>0           | 25<br>33<br>20<br>28<br>29<br>22                  |
| Parrish<br>LeDee<br>Saunders<br>Butler<br>Trammell<br>Waters<br>Byrd | * * *    | 5-8<br>8-14<br>1-2<br>1-3<br>3-10<br>2-6<br>2-3        | 2-5<br>0-1<br>1-2<br>0-1<br>1-3<br>0-1<br>1-2               | 2-2<br>4-9<br>2-2<br>3-4<br>3-3<br>3-3<br>2-2               | 2<br>11<br>2<br>0<br>2<br>2<br>2           | 2<br>3<br>1<br>3<br>2<br>2<br>0           | 14<br>20<br>5<br>5<br>10<br>10           | 0<br>0<br>2<br>3<br>1<br>1           | 1<br>4<br>2<br>1<br>1<br>1                | 3<br>3<br>0<br>0<br>2<br>2<br>2           | 0<br>0<br>1<br>0<br>0<br>0      | 25<br>33<br>20<br>28<br>29<br>22<br>16            |
| Parrish LeDee Saunders Butler Trammell Waters Byrd Pal               | * * *    | 5-8<br>8-14<br>1-2<br>1-3<br>3-10<br>2-6<br>2-3<br>0-2 | 2-5<br>0-1<br>1-2<br>0-1<br>1-3<br>0-1<br>1-2<br>0-1        | 2-2<br>4-9<br>2-2<br>3-4<br>3-3<br>3-3<br>2-2<br>7-8        | 2<br>11<br>2<br>0<br>2<br>2<br>2<br>4<br>6 | 2<br>3<br>1<br>3<br>2<br>2<br>2<br>0<br>3 | 14<br>20<br>5<br>5<br>10<br>10<br>7      | 0<br>0<br>2<br>3<br>1<br>1<br>0      | 1<br>4<br>2<br>1<br>1<br>1<br>1<br>3      | 3<br>3<br>0<br>0<br>2<br>2<br>2<br>0      | 0<br>0<br>1<br>0<br>0<br>0      | 25<br>33<br>20<br>28<br>29<br>22<br>16<br>20      |
| Parrish LeDee Saunders Butler Trammell Waters Byrd Pal Heide         | * * *    | 5-8<br>8-14<br>1-2<br>1-3<br>3-10<br>2-6<br>2-3<br>0-2 | 2-5<br>0-1<br>1-2<br>0-1<br>1-3<br>0-1<br>1-2<br>0-1<br>0-0 | 2-2<br>4-9<br>2-2<br>3-4<br>3-3<br>3-3<br>2-2<br>7-8<br>0-0 | 2<br>11<br>2<br>0<br>2<br>2<br>2<br>4<br>6 | 2<br>3<br>1<br>3<br>2<br>2<br>0<br>3<br>2 | 14<br>20<br>5<br>5<br>10<br>10<br>7<br>7 | 0<br>0<br>2<br>3<br>1<br>1<br>0<br>0 | 1<br>4<br>2<br>1<br>1<br>1<br>1<br>3<br>0 | 3<br>3<br>0<br>0<br>2<br>2<br>2<br>0<br>0 | 0<br>0<br>1<br>0<br>0<br>0<br>0 | 25<br>33<br>20<br>28<br>29<br>22<br>16<br>20<br>5 |

Halftime: San Diego State 35, UNLV 25. FG%: San Diego State 45.8, UNLV 39.7. 3FG%: San Diego State 31.3, UNLV 26.7. FT%: San Diego State 76.7, UNLV 58.3. Officials: Michael Reed, Eric Curry, Kristyne Esparza. Technicals: None.



# GAME 16 No. 19 San Diego State 81 San Jose State 78

Jan. 9, 2024 | San Jose, Calif. The Event Center | Att.: 4.299

SAN JOSE, Calif. - Jaedon LeDee had 31 points and 10 rebounds, and No. 19 San Diego State held off San Jose State 81-78 on Tuesday night for its seventh straight win.

LeDee, the Mountain West's leading scorer at 21.4 points per game, has scored at least 20 in four straight games.

"Just credit to the work and my God-given ability," LeDee said. "Coaches put me in great positions to be successful, and credit to them as well."

Lamont Butler added 16 points and Micah Parrish had 13 for the Aztecs (14-2, 3-0 Mountain West).

Jay Pal scored 10 points and blocked a potential tying layup by Trey Anderson with three seconds remaining to secure the victory for San Diego State.

"He went from goat, and I'm not saying greatest of all-time, to hero," Aztecs coach Brian Dutcher joked. "He basically messed the (defensive) switch up. ... To his credit, he kept playing and made a timely block."

Alvaro Cardenas led the Spartans (7-9, 0-3) with 21 points and six assists, but San Jose State lost its third in a row.

Myron Amey Jr. added 20 points and Tibet Gorener had 15.

San Jose State forced a shot clock violation with 13.6 seconds remaining to get the ball trailing 80-78. Cardenas found Anderson inside, but Pal swatted away his layup attempt and Butler recovered the loose ball for the Aztecs.

Butler was fouled and made one of two free throws. Diogo Seixas attempted a full-court heave for the tie but missed wide left.

"As crazy as it may sound, this is exactly how I thought the game would go," Dutcher said. "They're dynamic offensively. ... Tim Miles has got a good team this year. They just have not won the close game. And that's the difference between having the year we're having and the year they're having."

San Diego State won the rebound battle 37-28 and outscored San Jose State 38-24 in the paint.

The game featured 15 lead changes and 14 ties.

The Aztecs have won 12 in a row against the Spartans and 18 of 19 since San Jose State joined the Mountain West in 2013.

The Aztecs survived a scare to keep a couple of streaks alive. They've won 19 straight games when leading at halftime and 19 in a row when leading with five minutes remaining. San Diego State led 42-41 at the half and 70-67 with five minutes left.

| San Diego St | ate | FG   | 3FG  | FT    | R   | F   | TP   | Α   | TO. | S   | В  | MP  |
|--------------|-----|------|------|-------|-----|-----|------|-----|-----|-----|----|-----|
| Parrish      | *   | 5-9  | 1-4  | 2-4   | 1   | 4   | 13   | 3   | 0   | 1   | 1  | 27  |
| LeDee        | *   | 8-14 | 1-2  | 14-19 | 10  | 3   | 31   | 2   | 3   | 0   | 0  | 36  |
| Saunders     | *   | 1-5  | 0-3  | 0-0   | 5   | - 1 | 2    | - 1 | 2   | 2   | 0  | 13  |
| Butler       | *   | 6-10 | 2-4  | 2-3   | 2   | 0   | 16   | - 1 | - 1 | 1   | 0  | 30  |
| Waters       | *   | 3-8  | 1-3  | 0-0   | - 1 | 1   | 7    | - 1 | 0   | 0   | -1 | 34  |
| Pal          |     | 3-6  | 1-1  | 3-3   | 9   | 4   | 10   | 0   | 0   | 0   | 2  | 22  |
| Trammell     |     | 0-3  | 0-1  | 0-0   | 0   | 3   | 0    | 2   | 0   | 0   | 0  | 20  |
| Byrd         |     | 0-1  | 0-0  | 0-0   | 3   | 2   | 0    | 0   | 0   | 0   | 0  | 13  |
| Heide        |     | 1-1  | 0-0  | 0-0   | 1   | 1   | 2    | 0   | - 1 | 0   | 0  | 4   |
| TEAM         |     |      |      |       | 5   |     |      |     | - 1 |     |    |     |
| Totals       | 2   | 7-57 | 6-18 | 21-29 | 37  | 19  | 81   | 10  | 8   | 4   | 4  | 200 |
|              |     |      |      |       |     |     |      |     |     |     |    |     |
| San Jose St  | ate | FG   | 3FG  | FT    | R   | F   | TP   | Α   | TO. | S   | В  | MP  |
| Gorener      | *   | 4-9  | 4-8  | 3-5   | 2   | 3   | 15   | 0   | _1_ | 0   | 0  | 35  |
| T. Anderson  | *   | 3-11 | 0-3  | 5-5   | 6   | 3   | _11_ | 3   | 0   | _1_ | 0  | 36  |
| Diongue      | *   | 1-1  | 0-0  | 0-0   | 4   | 5   | 2    | 0   | 1   | 0   | 0  | 13  |
| Amey Jr.     | *   | 5-12 | 2-7  | 8-8   | 3   | 2   | 20   | 2   | 3   | 2   | 0  | 36  |
| Cardenas     | *   | 6-13 | 3-7  | 6-6   | 4   | 2   | 21   | 6   | 2   | 0   | 0  | 39  |
| Humer        |     | 0-0  | 0-0  | 0-0   | _1_ | 4   | 0    | 0   | _1_ | 0   | 0  | 12  |
| G. Anderson  |     | 2-2  | 0-0  | 0-0   | 0   | 0   | 4    | 0   | 0   | 0   | 0  | 9   |
| Seixas       |     | 2-6  | 0-2  | 1-1   | 2   | 3   | 5    | 1   | 0   | 0   | 0  | 16  |
| Davis        |     | 0-0  | 0-0  | 0-0   | 1   | _1_ | 0    | _1_ | 0   | 0   | 0  | 5   |
| TEAM         |     |      |      |       | 5   |     |      |     | 2   |     |    |     |
| Totals       | 2   | 3-54 | 9-27 | 23-25 | 28  | 23  | 78   | 13  | 10  | 3   | 0  | 200 |

Halftime: San Diego State 42, San Jose State 41. FG%: San Diego State 47.4, San Jose State 42.6. 3FG%: San Diego State 33.3, San Jose State 33.3. FT%: San Jose State 92.0, San Diego State 72.4 Officials: Verne Harris, Courtney Holmes, Frank Harvey. Technicals: Trammell, San Diego State (1st, 11:32).



# **GAME 17**

# New Mexico 88 No. 19 San Diego State 70

Jan. 13, 2024 | Albuquerque, N.M. The Pit | Att.: 15,437

ALBUQUERQUE, N.M. - Jaelen House scored 26 points as New Mexico beat No. 19 San Diego State 88-70 Saturday, ending the Aztecs' seven-game winning streak.

"Hats off to the Lobos. They've done what they're supposed to do. They held home court in the Mountain West," said Head Coach Brian Dutcher following the game. "We're going to have an NBA mentality. We're going to learn from up, we're going to put it behind us. We'll get ready for Nevada and our next game."

Jamal Mashburn Jr. added 19 for New Mexico (14-3, 2-2) and JT Toppin had 17 points and 16 rebounds.

Jaedon LeDee led the Aztecs (14-3, 3-1) with 15 points while Miles Byrd scored a career-high 13 points and Darrion Trammell chipped in 12.

The difference in the game was at the foul line, where the Lobos made 21 of 31 attempts. San Diego State was 11 of 20.

The Aztecs struggled with foul issues throughout the game, with starters Lamont Butler, Reese Waters and Micah Parrish spending significant time on the bench.

"I mean, obviously, we saw a couple guys I haven't seen, but it's a hard job. Officiating is a hard job," added Dutcher. "They do the best they can and sometimes the environment affects them too. Sometimes it doesn't, but I thought they did as good a job as they could. Obviously, we're wishing we got to the foul line more in the first half. Especially Jaedon [LeDee], he draws a lot of contact and just because you're big and strong doesn't mean you're not getting fouled. They just don't want to call as much when you're big and strong. Hopefully he'll get some more calls in our next game."

The game turned with five minutes remaining in the first half when New Mexico went on a 17-0 run, reversing a 35-23 San Diego State lead that was built on two 8-2 runs.

Trailing 40-37 at the half, the Aztecs never got any closer after the break. The Lobos took control with an 11-1 run seven minutes into the half and their advantage never fell below double digits.

San Diego State hosts Nevada at 8 p.m. PT on Wednesday night at Viejas Arena. There will be a halftime ceremony to hang the jerseys of Michael Cage, Milky Phelps and Judy Porter in the rafters of Viejas Arena next to Kawhi Leonard's #15 jersey. The game will be broadcast on CBS Sports Network and San Diego Sports 760.

| San Diego Stat    | e FG  | 3FG  | FT    | R  | F   | TP | Α  | TO  | S | В   | MP  |
|-------------------|-------|------|-------|----|-----|----|----|-----|---|-----|-----|
| Parrish *         | 2-7   | 0-3  | 2-2   | 5  | 5   | 6  | 1  | 2   | 0 | 0   | 17  |
| <u>LeDee</u> *    | 6-15  | 0-0  | 3-3   | 6  | _1_ | 15 | 4  | 4   | 0 | 0   | 36  |
| Saunders *        | 2-4   | 1-2  | 0-0   | 4  | _1_ | 5  | 2  | 0   | 0 | 0   | 23  |
| Butler *          | 2-5   | 0-1  | 3-6   | 0  | 4   | 7  | 5  | 2   | 1 | 0   | 27  |
| Waters *          | 2-8   | 2-5  | 0-1   | 9  | 3   | 6  | 0  | 0   | 1 | 0   | 26  |
| <u>Trammell</u>   | 5-11  | 1-5  | 1-2   | 2  | 2   | 12 | 3  | 2   | 2 | 0   | 31  |
| <u>Pal</u>        | 1-4   | 0-2  | 2-3   | 4  | _1_ | 4  | 0  | 2   | 0 | _1_ | 17  |
| Byrd              | 5-9   | 3-4  | 0-1   | 3  | 4   | 13 | 0  | 0   | 2 | 0   | 19  |
| Heide             | 1-1   | 0-0  | 0-2   | 2  | _1_ | 2  | 0  | 0   | 0 | 0   | 4   |
| TEAM              |       |      |       | 2  |     |    |    | 1   |   |     |     |
| Totals            | 26-64 | 7-22 | 11-20 | 37 | 22  | 70 | 15 | 13  | 6 | 1   | 200 |
| New Mexico        | FG    | 3FG  | FT    | R  | F   | TP | A  | TO  | s | В   | MP  |
| Toppin *          | 8-15  | 0-1  | 1-10  | 16 | 3   | 17 | 1  | _1_ | 2 | 5   | 31  |
| Jr. Joseph *      | 1-3   | 0-0  | 0-0   | 8  | 4   | 2  | 0  | 0   | 1 | 5   | 26  |
| Dent *            | 1-8   | 0-3  | 4-4   | 4  | 1   | 6  | 4  | 2   | 0 | 1   | 34  |
| Mashburn Jr. *    | 7-17  | 1-6  | 4-4   | 4  | 2   | 19 | 2  | 3   | 0 | 0   | 30  |
| House *           | 7-16  | 4-9  | 8-8   | 6  | 3   | 26 | 5  | _1_ | 3 | _1_ | 33  |
| <u>Washington</u> | 2-4   | 0-2  | 0-0   | 3  | 2   | 4  | 0  | _1_ | 2 | 1   | 17  |
| Amzil             | 3-4   | 2-3  | 4-5   | 4  | 3   | 12 | 0  | 2   | 0 | 1   | 19  |
| Baker Jr.         | 0-0   | 0-0  | 0-0   | 0  | 0   | 0  | 0  | 0   | 0 | 0   | 4   |
| <u>Mushila</u>    | 0-0   | 0-0  | 0-0   | 0  | 0   | 0  | 0  | 0   | 0 | 0   | 1   |
| Forsling          | 1-1   | 0-0  | 0-0   | 0  | 0   | 2  | 0  | 0   | 0 | 0   | 4   |
| Webb              | 0-0   | 0-0  | 0-0   | 0  | 0   | 0  | 0  | 0   | 0 | 0   | 1   |
| TEAM              |       |      |       | 2  |     |    |    | 0   |   |     |     |
| Totals            | 30-68 | 7-24 | 21-31 | 47 | 18  | 88 | 12 | 10  | 8 | 14  | 200 |

Halftime: New Mexico 40, San Diego State 37. FG%: New Mexico 44.1, San Diego State 40.6. 3FG%: San Diego State 31.8, New Mexico 29.2. FT%: New Mexico 67.7, San Diego State 55.0 Officials: Mike Littlewood, Chance Moore, Tommy Johnson. Technicals: Amzil, New Mexico (2nd, 11:52); House, New Mexico (2nd, 200); Parrish, San Diego State (2nd, 200).



# **GAME 18**

## San Diego State 71 Nevada 59

Jan. 17, 2024 | San Diego, Calif. Viejas Arena | Att.: 12,414

SAN DIEGO — San Diego State topped Nevada 71-59 on Wednesday night to move to a perfect 12-0 against the Wolf Pack in Viejas Arena during the Mountain West era.

The Aztecs (15-3, 4-1 Mountain West) dominated the glass, outrebounding the Wolf Pack (15-3, 2-2 MW) 44-25 including a 20-7 advantage on the offensive end. San Diego State also owned a 15-2 advantage in fast break points and made 22 free throws compared to Nevada's seven from the stripe.

The game started with a Nevada score on the first possession of the night, but the Aztecs responded with 10 unanswered points to take control early. They would have a hot hand for the entirety of the first half, shooting 52.0% (13-of-25) from the field while holding the Wolf Pack to 37.5% (9-of-24) including 0-of-10 from beyond the arc. It led to a 14-point SDSU advantage heading into halftime

However, Nevada came out of the break red hot, hitting 10 of their first 13 shots in the second half to tie the game with 11 minutes remaining.

In need of a momentum change, Lamont Butler managed a strip steal and fastbreak the other direction for a layup to end the SDSU scoring drought immediately followed by a Reese Waters three-pointer from to force a Nevada timeout.

The Wolf Pack came out of their personal timeout and scored five straight points of their own to even the score once again. After the under-eight media timeout, Jaedon LeDee took over with a 6-0 scoring run by himself to put the Aztecs back in front for good.

San Diego State wrapped up the night on a 18-6 scoring run to polish off their 71-59 triumph for their fourth win in Mountain West play.

LeDee recorded his ninth double-double of the year, leading the game with 22 points and 12 rebounds. It is his sixth game this season with at least 20 points and 10 rebounds.

Waters and Jay Pal nearly recorded double-doubles of their own in the win. Waters finished the night with 14 points and seven rebounds while Pal had eight points and 10 rebounds.

The Aztecs are back on the road for their next game heading into Idaho for a matchup against Boise State. Tipoff will be at 10 a.m. PT on CBS.

| Nevada   |          | FG   | 3FG   | FT   | R                                      | F                               | TP                            | A                          | TO                              | S                          | В                     | MP                                    |
|--|----------|--|---|--|--|---------------------------------|-------------------------------|----------------------------|---------------------------------|----------------------------|-----------------------|---------------------------------------|
| Coleman  | *        | 6-10   | 4-7   | 0-2  | 4                                      | 1                               | 16                            | 0                          | 1                               | 1                          | -1                    | 32                                    |
| Davidson   | *        | 1-4  | 0-2   | 0-0  | 2                                      | 3                               | 2                             | 1                          | 1                               | 0                          | 0                     | 25                                    |
| Hymes  | *        | 3-3  | 0-0   | 2-6  | 3                                      | 5                               | 8                             | 0                          | 1                               | 0                          | 0                     | 15                                    |
| Lucas  | *        | 3-10   | 1-6   | 2-2  | 4                                      | 4                               | 9                             | 0                          | 1                               | 2                          | 0                     | 33                                    |
| Blackshear   | *        | 6-12   | 0-1   | 2-5  | 5                                      | 4                               | 14                            | 7                          | 3                               | 3                          | 0                     | 32                                    |
| Foster   |          | 1-3  | 1-3   | 0-0  | 3                                      | 4                               | 3                             | 2                          | 1                               | 1                          | -1                    | 23                                    |
| McIntosh   |          | 0-2  | 0-1   | 1-2  | - 1                                    | 2                               | 1                             | 1                          | 2                               | 0                          | 0                     | 20                                    |
| Gardner  |          | 2-3  | 0-1   | 0-0  | 2                                      | 0                               | 4                             | 0                          | 1                               | 0                          | 1                     | 11                                    |
| Pope   |          | 0-0  | 0-0   | 0-0  | 0                                      | 2                               | 0                             | 0                          | 0                               | 0                          | 0                     | 2                                     |
| Rolison  |          | 1-4  | 0-2   | 0-0  | 0                                      | 0                               | 2                             | 0                          | 1                               | 1                          | 0                     | 6                                     |
| TEAM   |          |  |   |  | 1                                      |                                 |                               |                            | 2                               |                            |                       |                                       |
| Totals   |          | 23-51  | 6-23  | 7-17   | 25                                     | 25                              | 59                            | 11                         | 14                              | 8                          | 3                     | 200                                   |
|  |          |  |   |  |  |                                 |                               |                            |                                 |                            |                       |                                       |
| San Diego  | Sta      | te FG  | 3FG   | FT   | R                                      | F                               | TP                            | A                          | то                              | s                          | В                     | MP                                    |
| San Diego<br>Parrish   | Sta<br>* | te FG<br>2-8                                   | <b>3FG</b>                                    | <b>FT</b> 3-4                                  | <b>R</b>                               | <b>F</b>                        | <u>TP</u>                     | <b>A</b> 2                 | <b>TO</b>                       | <b>S</b>                   | <b>B</b>              | <u>MP</u><br>26                       |
|  |          |  |   |  |  |                                 |                               |                            | <b>TO</b>                       |                            |                       |                                       |
| Parrish  | *        | 2-8  | 1-5   | 3-4  | 3                                      | 3                               | 8                             | 2                          | 1                               | 2                          |                       | 26                                    |
| Parrish<br>LeDee   | *        | 2-8<br>7-9                                     | 1-5<br>0-0                                    | 3-4<br>8-12                                    | 3<br>12                                | 3 2                             | 8<br>22                       | 2<br>0                     | 1                               | 3                          | 0                     | 26<br>37                              |
| Parrish<br>LeDee<br>Saunders   | *        | 2-8<br>7-9<br>1-5                              | 1-5<br>0-0<br>0-2                             | 3-4<br>8-12<br>0-0                             | 3<br>12<br>2                           | 3<br>2<br>2                     | 8<br>22<br>2                  | 2<br>0<br>0                | 1<br>5<br>0                     | 2<br>3<br>0                | 0<br>1<br>0           | 26<br>37<br>22                        |
| Parrish<br>LeDee<br>Saunders<br>Butler                                   | * * *    | 2-8<br>7-9<br>1-5<br>4-9                       | 1-5<br>0-0<br>0-2<br>0-2                      | 3-4<br>8-12<br>0-0<br>2-6                      | 3<br>12<br>2<br>4                      | 3<br>2<br>2<br>2<br>3           | 8<br>22<br>2<br>10            | 2<br>0<br>0<br>3           | 1<br>5<br>0                     | 2<br>3<br>0<br>2           | 0<br>1<br>0           | 26<br>37<br>22<br>35                  |
| Parrish LeDee Saunders Butler Waters                                     | * * *    | 2-8<br>7-9<br>1-5<br>4-9<br>3-10               | 1-5<br>0-0<br>0-2<br>0-2<br>2-6               | 3-4<br>8-12<br>0-0<br>2-6<br>6-8               | 3<br>12<br>2<br>4<br>7                 | 3<br>2<br>2<br>3<br>3           | 8<br>22<br>2<br>10<br>14      | 2<br>0<br>0<br>3           | 1<br>5<br>0<br>0                | 2<br>3<br>0<br>2<br>0      | 0<br>1<br>0<br>0      | 26<br>37<br>22<br>35<br>33            |
| Parrish<br>LeDee<br>Saunders<br>Butler<br>Waters<br>Pal                  | * * *    | 2-8<br>7-9<br>1-5<br>4-9<br>3-10<br>3-5        | 1-5<br>0-0<br>0-2<br>0-2<br>2-6<br>1-2        | 3-4<br>8-12<br>0-0<br>2-6<br>6-8<br>1-2        | 3<br>12<br>2<br>4<br>7<br>10           | 3<br>2<br>2<br>3<br>3<br>2      | 8<br>22<br>2<br>10<br>14<br>8 | 2<br>0<br>0<br>3<br>1<br>0 | 1<br>5<br>0<br>0<br>0<br>3      | 2<br>3<br>0<br>2<br>0      | 0<br>1<br>0<br>0<br>0 | 26<br>37<br>22<br>35<br>33<br>21      |
| Parrish LeDee Saunders Butler Waters Pal Heide                           | * * *    | 2-8<br>7-9<br>1-5<br>4-9<br>3-10<br>3-5<br>0-0 | 1-5<br>0-0<br>0-2<br>0-2<br>2-6<br>1-2<br>0-0 | 3-4<br>8-12<br>0-0<br>2-6<br>6-8<br>1-2<br>0-0 | 3<br>12<br>2<br>4<br>7<br>10<br>0      | 3<br>2<br>2<br>3<br>3<br>2<br>1 | 8<br>22<br>2<br>10<br>14<br>8 | 2<br>0<br>0<br>3<br>1<br>0 | 1<br>5<br>0<br>0<br>0<br>3      | 2<br>3<br>0<br>2<br>0<br>0 | 0<br>1<br>0<br>0<br>0 | 26<br>37<br>22<br>35<br>33<br>21<br>6 |
| Parrish<br>LeDee<br>Saunders<br>Butler<br>Waters<br>Pal<br>Heide<br>Byrd | * * * *  | 2-8<br>7-9<br>1-5<br>4-9<br>3-10<br>3-5<br>0-0 | 1-5<br>0-0<br>0-2<br>0-2<br>2-6<br>1-2<br>0-0 | 3-4<br>8-12<br>0-0<br>2-6<br>6-8<br>1-2<br>0-0 | 3<br>12<br>2<br>4<br>7<br>10<br>0<br>3 | 3<br>2<br>2<br>3<br>3<br>2<br>1 | 8<br>22<br>2<br>10<br>14<br>8 | 2<br>0<br>0<br>3<br>1<br>0 | 1<br>5<br>0<br>0<br>0<br>3<br>0 | 2<br>3<br>0<br>2<br>0<br>0 | 0<br>1<br>0<br>0<br>0 | 26<br>37<br>22<br>35<br>33<br>21<br>6 |

Halftime: San Diego State 38, Nevada 24. FG%: Nevada 45.1, San Diego State 41.5. 3FG%: Nevada 26.1, San Diego State 23.8. FT%: San Diego State 64.7, Nevada 41.2. Officials: Gregory Nixon, Paul Szek, Deron White. Technicals: None.



# GAME 19 Boise State 67 San Diego State 66

Jan. 20, 2024 | Boise, Idaho ExtraMile Arena | Att.: 11,705

BOISE, Idaho - O'Mar Stanley's 17 points helped Boise State defeat San Diego State 67-66 at ExtraMile Arena on Saturday.

Boise State survived a late game comeback by SDSU. The Aztecs went on a 12-4 run over the final two minutes but ran out of time, falling by one. San Diego State's defense held the Broncos to just one made field goal over the final 5:30 of the game.

"Basketball is a game of runs," said Head Men's Basketball Coach Brian Dutcher following the game. "Like I said, we didn't get the stops we needed down the stretch, and they did. We have to get stops. It's a hard thing to do. It's easy to say it's a hard thing to do. We need to get timely stops in close games. I don't want to put down our defense like it wasn't good. It was good. It wasn't good with the game on the line. It wasn't what it needed to be to win on the road."

Stanley added seven rebounds for the Broncos (13-5, 4-1 Mountain West Conference). Roddie Anderson III scored 14 points while going 5 of 15 from the floor, including 1 for 4 from 3-point range, and 3 for 4 from the line. Chibuzo Agbo was 2 of 6 shooting, including 1 for 5 from 3-point range, and went 6 for 8 from the line to finish with 11 points.

The Aztecs (15-4, 4-2) were led by Jaedon LeDee, who recorded 13 points and eight rebounds. Reese Waters added 10 points for San Diego State. In addition, Darrion Trammell had nine points and six rebounds.

Boise State went into the half leading San Diego State 34-31 due to ten points from Stanley in the first half. The game featured ten lead changes but San Diego State only led for three minutes. The Aztecs outscored the Broncos 16-3 on fast breaks and 24-10 off the bench but it was not enough.

SDSU outshot Boise State from the field (43.1 percent-39.3 percent) and the free throw line (84.2 percent-70.0 percent) but the Broncos were better from deep (37.5 percent-25.0 percent). San Diego State had two more rebounds (34-32).

Next up for the Aztecs is a home game against Wyoming at Viejas Arena on Tuesday, January 23 at 6 p.m. The game will be broadcast on CBS Sports Network and San Diego Sports 760.

| San Diego Sta   | te FG   | 3FG   | FT                                     | R                               | F                | TP                              | Α                               | TO                          | s                    | В                          | MP                                     |
|---|---|---|--|---------------------------------|------------------|---------------------------------|---------------------------------|-----------------------------|----------------------|----------------------------|--|
| Parrish *   |   | 1-4   | 0-0                                    | 5                               | 5                | 7                               | 0                               | 1                           | 0                    | 1                          | 30                                     |
| LeDee *   | 4-9   | 0-1   | 5-7                                    | 8                               | 3                | 13                              | 1                               | 4                           | 0                    | 1                          | 38                                     |
| Saunders *  | 1-3   | 1-3   | 0-0                                    | 4                               | 1                | 3                               | 0                               | 0                           | 1                    | 0                          | 18                                     |
| Butler *  | 3-6   | 1-4   | 2-2                                    | 4                               | 3                | 9                               | 2                               | 2                           | 1_                   | 0                          | 29                                     |
| Waters *  | 4-8   | 2-3   | 0-0                                    | 3                               | 0                | 10                              | 1                               | 2                           | 0                    | 0                          | 26                                     |
| Trammell  | 4-8   | 1-5   | 0-0                                    | 6                               | _1_              | 9                               | 2                               | 0                           | 0                    | 0                          | 25                                     |
| <u>Pal</u>  | 1-3   | 0-1   | 4-4                                    | 3                               | 3                | 6                               | 0                               | 2                           | _1_                  | _1_                        | 15                                     |
| Byrd  | 0-4   | 0-3   | 4-4                                    | _1_                             | 2                | 4                               | 0                               | 2                           | _1_                  | 0                          | - 11                                   |
| <u>Heide</u>  | 2-3   | 0-0   | 1-2                                    | 0                               | 1                | 5                               | 0                               | 0                           | 0                    | 1                          | 7                                      |
| Johnson Jr  | 0-0   | 0-0   | 0-0                                    | 0                               | 0                | 0                               | 0                               | 0                           | 0                    | 0                          | 1                                      |
| TEAM  |   |   |  | 0                               |                  |                                 |                                 | 0                           |                      |                            |  |
| Totals  | 22-51   | 6-24  | 16-19                                  | 34                              | 19               | 66                              | 6                               | 13                          | 4                    | 4                          | 200                                    |
|   |   |   | 10 17                                  | 37                              | 17               | 00                              | ·                               | 13                          | 7                    | 7                          | 200                                    |
| Boise State   | FG  | 3FG   | FT                                     | R                               | 17<br>F          | TP                              | A                               | TO                          | s                    | В                          |  |
| Boise State Stanley *   | FG  |   |  |                                 |                  |                                 | -                               |                             | -                    | -                          |  |
|   | FG  | 3FG   | FT                                     | R                               | F                | TP                              | A                               | TO                          | s                    | В                          | MP                                     |
| Stanley *   | <b>FG</b> 6-10  | 3FG<br>3-3                                    | FT 2-2                                 | <b>R</b> 7                      | <b>F</b>         | <b>TP</b>                       | <b>A</b>                        | <b>TO</b> 4                 | <b>S</b>             | <b>B</b>                   | MP<br>33                               |
| Stanley * Degenhart *   | FG<br>6-10<br>5-9<br>5-15                             | 3FG<br>3-3<br>0-1                             | FT 2-2 1-2                             | <b>R</b> 7 4                    | <b>F</b> 3       | TP<br>17                        | A<br>1<br>0                     | <b>TO</b> 4 0               | \$<br>1              | <b>B</b>                   | MP<br>33<br>33                         |
| Stanley * Degenhart * Anderson III *  | FG<br>6-10<br>5-9<br>5-15<br>2-6                      | 3FG<br>3-3<br>0-1<br>1-4                      | FT<br>2-2<br>1-2<br>3-4                | 7<br>4<br>0                     | F 3 1 3          | TP 17 11 14                     | A 1 0 2                         | <b>TO</b> 4 0 3             | \$<br>1              | 1<br>0<br>0                | MP<br>33<br>33<br>32                   |
| Stanley * Degenhart * Anderson III * Agbo *   | FG<br>6-10<br>5-9<br>5-15<br>2-6                      | 3FG<br>3-3<br>0-1<br>1-4<br>1-5               | 2-2<br>1-2<br>3-4<br>6-8               | R 7 4 0 6                       | F<br>3<br>1<br>3 | TP<br>17<br>11<br>14            | 1<br>0<br>2                     | TO 4 0 3 2                  | \$<br>1              | B<br>1<br>0<br>0           | MP<br>33<br>33<br>32<br>33             |
| Stanley * Degenhart * Anderson III * Agbo * Rice *  | FG<br>6-10<br>5-9<br>5-15<br>2-6<br>1-8               | 3FG<br>3-3<br>0-1<br>1-4<br>1-5<br>1-6        | 2-2<br>1-2<br>3-4<br>6-8<br>1-2        | R 7 4 0 6 7                     | F 3 1 3 3 4      | TP<br>17<br>11<br>14<br>11<br>4 | A<br>1<br>0<br>2<br>1<br>3      | TO 4 0 3 2 1                | \$ 1 1 1 1 1 1 1     | B<br>1<br>0<br>0           | MP<br>33<br>33<br>32<br>33<br>33       |
| Stanley         *           Degenhart         *           Anderson III         *           Agbo         *           Rice         *           Martin         * | FG<br>6-10<br>5-9<br>5-15<br>2-6<br>1-8<br>1-2        | 3FG<br>3-3<br>0-1<br>1-4<br>1-5<br>1-6<br>1-1 | 2-2<br>1-2<br>3-4<br>6-8<br>1-2<br>1-2 | R<br>7<br>4<br>0<br>6<br>7<br>3 | F 3 1 3 3 4 1    | TP 17 11 14 11 4 4              | A<br>1<br>0<br>2<br>1<br>3      | 10<br>4<br>0<br>3<br>2<br>1 | \$ 1 1 1 1 1 1 1 1 1 | B<br>1<br>0<br>0<br>0      | MP<br>33<br>33<br>32<br>33<br>33<br>14 |
| Stanley * Degenhart * Anderson III * Agbo * Rice * Martin Whiting   | FG<br>6-10<br>5-9<br>5-15<br>2-6<br>1-8<br>1-2<br>1-4 | 3FG<br>3-3<br>0-1<br>1-4<br>1-5<br>1-6<br>1-1 | FT 2-2 1-2 3-4 6-8 1-2 1-2 0-0         | R<br>7<br>4<br>0<br>6<br>7<br>3 | F 3 1 3 3 4 1 2  | TP 17 11 14 11 4 4              | A<br>1<br>0<br>2<br>1<br>3<br>2 | TO 4 0 3 2 1 0 0 1          | \$ 1 1 1 1 1 1 0     | B<br>1<br>0<br>0<br>0<br>0 | MP<br>33<br>33<br>32<br>33<br>33<br>14 |

Halftime: Boise State 34, San Diego State 31. FG%: San Diego State 43.1, Boise State 39.3.
3FG%: Boise State 37.5, San Diego State 25.0. FT%: San Diego State 84.2, Boise State 70.0
Officials: Randy McCall, Eric Curry, Gerry Pollard. Technicals: LeDee, San Diego State (1st, 9:11).



# GAME 20 San Diego State 81

## oan Diego State 8 Wyoming 65

Jan. 23, 2024 | San Diego, Calif. Viejas Arena | Att.: 12,414

SAN DIEGO — San Diego State put together a dominant second half en route to an 81-65 victory over Wyoming at Steve Fisher Court at Vieigs Arena on Tuesday night.

After shooting 36.8 percent from the field through the first 20 minutes of play, the Aztecs (16-4, 5-2 Mountain West) shot a blistering 18-of-27 (66.7 percent) in the second half. San Diego State also forced Wyoming (10-9, 3-3 MW) to make 15 turnovers on the night leading to a 19-0 points off turnover advantage.

The night started as a back-and-forth battle as the first half saw 12 lead changes and seven ties. Ultimately, the Aztecs went into the break with a two-point lead, scoring six unanswered to close the half capped off by another Darrion Trammell halftime buzzer beater.

"These guys are veterans. You don't have to say a whole lot at halftime," said Head Coach Brian Dutcher following the win. "We just give them a few adjustments. There's no rah-rah pep talk, they're ready to go. They play hard. They know they play the right way. The ball started going, and Darrion Trammell came in and was dynamic offensively. Lamont tied a career-high tonight with 23 points. These guys are hard to guard. They're very good players, so it's not for me to motivate them, it's for me to put them in positions to be successful."

Reese Waters made the first shot of the second half but Wyoming responded with a 9-0 run on three consecutive three-pointers. However, the Aztecs immediately answered with a 9-0 scoring run of their own to reclaim the lead and never looked back. Outscoring the Cowboys by 21 across the final 17:53 of the game, SDSU cruised to their 81-65 victory.

Lamont Butler recorded his second career game with 20-plus points, leading all scorers and matching his career-high with 23. It is the second time this season he has led the Aztecs in scoring with SDSU winning both contests. He filled out the stat sheet with five rebounds, four assists, and three steals.

Jaedon LeDee scored 17 points in the win, his 17th game this season with 15-plus points this season and had a team-high seven rebounds. Trammell also reached double-figures with 12 points on 5-of-6 shooting from the field.

The Aztecs will have the rest of the week and weekend off from game action as they get ready for a trip to Colorado State next Tuesday, Jan. 30. Tip from Fort Collins will be at 7 p.m. MT (6 p.m. PT).

| Wyoming       |     | FG     | 3FG  | FT    | R   | F   | TP | Α   | TO | S   | В  | MP  |
|---------------|-----|--------|------|-------|-----|-----|----|-----|----|-----|----|-----|
| Walters       | *   | 7-15   | 0-2  | 4-4   | 5   | 4   | 18 | 2   | 3  | 0   | 0  | 31  |
| Powell        | *   | 1-3    | 0-0  | 0-0   | 4   | 4   | 2  | 1   | 1_ | 0   | 0  | 19  |
| Wenzel        | *   | 0-8    | 0-6  | 5-6   | 8   | 3   | 5  | 0   | 3  | 0   | 0  | 38  |
| Griffin       | *   | 8-16   | 5-8  | 1-1   | 5   | 0   | 22 | 3   | 3  | 0   | 0  | 40  |
| Kot           | *   | 6-14   | 4-9  | 0-0   | 4   | 2   | 16 | 0   | 1_ | 0   | 1  | 40  |
| Kojenets      |     | 0-0    | 0-0  | 0-0   | 1   | 0   | 0  | 1   | 1  | 0   | 0  | 11  |
| Manyawu       |     | 1-1    | 0-0  | 0-0   | 5   | 1   | 2  | 1   | 2  | 1   | 0  | 20  |
| Combs         |     | 0-0    | 0-0  | 0-0   | _1_ | 0   | 0  | 0   | 0  | 0   | 0  | 2   |
| TEAM          |     |        |      |       | 6   |     |    |     | 1  |     |    |     |
| Totals        |     | 23-57  | 9-25 | 10-11 | 39  | 14  | 65 | 8   | 15 | 1   | 1  | 200 |
| San Diego     | Sto | ate FG | 3FG  | FT    | R   | F   | TP | A   | TO | S   | В  | MP  |
| Parrish       | *   | 3-8    | 1-5  | 2-2   | 3   | 2   | 9  | 2   | 0  | 1   | 2  | 30  |
| LeDee         | *   | 6-13   | 1-3  | 4-7   | 7   | 1   | 17 | - 1 | 0  | 2   | 1  | 36  |
| Saunders      | *   | 3-9    | 3-8  | 0-0   | 5   | 0   | 9  | 2   | 0  | _1_ | 0  | 22  |
| <u>Butler</u> | *   | 10-14  | 2-6  | 1-2   | 5   | 2   | 23 | 4   | 0  | 3   | 0  | 30  |
| <u>Waters</u> | *   | 3-7    | 0-3  | 0-0   | 0   | 1   | 6  | 0   | 0  | 0   | 0  | 27  |
| Pal           |     | 0-5    | 0-3  | 0-0   | _1_ | _1_ | 0  | _1_ | 2  | _1_ | 2  | 10  |
| Trammell      |     | 5-6    | 1-1  | 1-1   | 3   | 3   | 12 | 1   | 0  | 1   | 0  | 27  |
| <u>Byrd</u>   |     | 1-2    | 0-1  | 1-1   | _1_ | 0   | 3  | 2   | 0  | _1_ | 0  | 11  |
| <u>Heide</u>  |     | 0-0    | 0-0  | 0-0   | _1  | 4   | 0  | 0   | 0  | 0   | _1 | 5   |
| Johnson Jr.   |     | 1-1    | 0-0  | 0-0   | 0   | _1_ | 2  | 0   | 0  | 0   | 0  | 3   |
| TEAM          |     |        |      |       | 3   |     |    |     | 0  |     |    |     |
| Totals        |     | 32-65  | 8-30 | 9-13  | 29  | 15  | 81 | 13  | 2  | 10  | 6  | 200 |

Halftime: San Diego State 34, Wyoming 32. FG%: San Diego State 49.2, Wyoming 40.4. 3FG%: Wyoming 36.0, San Diego State 26.7. FT%: Wyoming 90.9, San Diego State 69.2. Officials: Tony Padilla, Verne Harris, Doug Shows. Technicals: None.



# **GAME 21**

## San Diego State 71 Colorado State 79

Jan. 30, 2024 | Fort Collins, Colo. Moby Arena | Att.: 8,093

FORT COLLINS, Colo. - Isaiah Stevens and Nique Clifford each scored 20 points as Colorado State knocked off San Diego State 79-71 at Moby Arena on Tuesday evening.

After trailing by as many as 14 points, San Diego State came all the way back to take the lead at 61-60 with seven minutes and change remaining in the game. However, Colorado State came back with a 19-10 run to close out an eight point win.

"We have to execute. They executed," said SDSU Head Coach Brian Dutcher following the defeat. "They did enough to win and 15 turnovers is too many after two last game. They had 10. They shot 54 percent. They're a good team. I mean, this was a ranked team a week ago, on their home court."

Clifford added ten rebounds for the Rams (16-5, 4-4 Mountain West Conference). Stevens tacked on six rebounds to lead CSU. Joel Scott (15 points) and Isaiah Strong (10 points) also finished in double figures for Colorado State.

The Aztecs (16-5, 5-3) were led by Reese Waters, who scored 17 points on 7-of-9 shooting while making all three of his three point attempts. Lamont Butler added 16 points, five rebounds and four assists just a game after matching a career-high with 23 points. Jaedon LeDee posted 13 points and seven rebounds to continue his streak of ten or more points in every game this season. LeDee's first basket of the night made him a member of the 1,000 point club, with 708 of those points coming over his past two seasons in the Scarlet and Black.

SDSU outshot Colorado State from beyond the arc (43.5 percent-33.3 percent) and the free throw line (100.0 percent-72.7 percent) but the Rams were better from the field (53.8 percent-45.0 percent). San Diego State had three more rebounds (31-28).

San Diego State returns to Viejas Arena to play No. 17-ranked Utah State on Saturday, February 3 at 12:30 p.m. The game will be broadcast on FOX and San Diego Sports 760.

| San Diego       | Stat | e FG  | 3FG   | FT    | R   | F   | TP | A   | TO. | S   | В   | MP  |
|-----------------|------|-------|-------|-------|-----|-----|----|-----|-----|-----|-----|-----|
| Parrish         | *    | 2-8   | 2-8   | 3-3   | 3   | 3   | 9  | 0   | 0   | 0   | 0   | 20  |
| LeDee           | *    | 6-11  | 0-0   | 1-1   | 7   | _1_ | 13 | 2   | 3   | 2   | 0   | 33  |
| Saunders        | *    | 1-3   | 0-2   | 0-0   | 3   | 2   | 2  | 1   | 4   | 1   | 0   | 18  |
| Butler          | *    | 6-15  | 3-5   | 1-1   | 5   | 1   | 16 | 4   | 4   | 4   | 0   | 30  |
| Waters          | *    | 7-9   | 3-3   | 0-0   | 4   | 2   | 17 | 0   | 1_  | 0   | 0   | 30  |
| Pal             |      | 0-0   | 0-0   | 2-2   | 0   | 0   | 2  | 1_  | 0   | 0   | 0   | 9   |
| Trammell        |      | 1-8   | 1-3   | 0-0   | 3   | 2   | 3  | 4   | 2   | 0   | 0   | 21  |
| Byrd            |      | 4-6   | 1-2   | 0-0   | 2   | 2   | 9  | 2   | 0   | 1   | 1   | 23  |
| Heide           |      | 0-0   | 0-0   | 0-0   | _1_ | 3   | 0  | 0   | 1   | 0   | 1   | 17  |
| TEAM            |      |       |       |       | 3   |     |    |     | 0   |     |     |     |
| Totals          |      | 27-60 | 10-23 | 7-7   | 31  | 16  | 71 | 14  | 15  | 8   | 2   | 200 |
|                 |      |       |       |       |     |     |    |     |     |     |     |     |
| <u>Colorado</u> | Stat |       | 3FG   | FT    | R   | F   | TP | A   | TO. | S   | В   | MP  |
| Scott           | *    | 4-7   | 2-3   | 5-10  | 3   | 2   | 15 | 2   | 2   | 1   | 0   | 30  |
| Cartier         | *    | 2-5   | 0-2   | 2-2   | 2   | 0   | 6  | 2   | 0   | 1   | _1_ | 29  |
| Strong          | *    | 3-6   | 0-3   | 4-4   | 3   | 0   | 10 | 2   | 0   | _1_ | _1_ | 32  |
| Stevens         | *    | 8-14  | 3-6   | 1-1   | 3   | 2   | 20 | 6   | 3   | 3   | 0   | 37  |
| Clifford        | *    | 8-11  | 2-4   | 2-3   | 10  | 4   | 20 | 5   | 2   | 4   | _1_ | 30  |
| <u>Lake</u>     |      | 2-3   | 0-1   | 0-0   | _1_ | _1_ | 4  | _1_ | 2   | 0   | 0   | 15  |
| <u>Palmer</u>   |      | 1-5   | 0-1   | 0-0   | 2   | 0   | 2  | 0   | 0   | _1_ | 0   | 10  |
| Mbemba          |      | 0-0   | 0-0   | 0-0   | _1_ | 2   | 0  | 0   | 1_  | 0   | 0   | 11  |
| Evans           |      | 0-0   | 0-0   | 2-2   | 0   | 0   | 2  | 0   | 0   | 0   | 0   | 4   |
| <u>Johnson</u>  |      | 0-1   | 0-1   | 0-0   | 0   | 0   | 0  | 0   | 0   | 0   | 0   | 3   |
| TEAM            |      |       |       |       | 3   |     |    |     | 0   |     |     |     |
| Totals          |      | 28-52 | 7-21  | 16-22 | 28  | 11  | 79 | 18  | 10  | 11  | 3   | 200 |

Halftime: Colorado State 37, San Diego State 29. FG%: Colorado State 53.8, San Diego State 45.0. 3FG%: San Diego State 43.5, Colorado State 33.3. FT%: San Diego State 100.0, Colorado State 72.7 Officials: Randy Richardson. Michael Reed. Michael Irvina. Technicals: None.



### **GAME 22** San Diego State 81

## No. 17 Utah State 67

Feb. 3. 2024 | San Diego, Calif. Viejas Arena | Att.: 12,414

SAN DIEGO - Jaedon LeDee had 16 points and nine rebounds to lead San Diego State to an 81-67 win against Great Osobor and No. 17 Utah State on Saturday to pull the defending Mountain West champion Aztecs within one game of the first-place Aggies.

LeDee scored nine points in the second half of the showdown between the conference's top two scorers and rebounders. Osobor had 17 points and seven rebounds for the surprise conference leaders, who were picked ninth in the preseason media poll.

The Aztecs (17-5, 6-3 Mountain West) beat the Aggies (19-3, 7-2) for the fifth straight time. That streak includes a win in the conference tournament championship game, and the Aztecs went on to reach their first Final Four, where they lost to UConn in the national championship game.

Jay Pal scored a season-high 16 points to go with seven rebounds for the Aztecs while Micah Parrish added 14 and Darrion Trammell had 12.

SDSU has won 33 straight games when a loss is followed by a home game.

Mason Falsley scored 16 and Darius Brown II had 13 for Utah State.

SDSU took a 42-36 halftime lead on Reese Waters' corner 3-pointer with four seconds left.

LeDee took over by scoring nine points in the first 4 1/2 minutes of the second half, including a 3-pointer, to help the Aztecs take a

The Aggies pulled within seven points with seven minutes to go before Eliigh Saunders made consecutive shots for the Aztecs, including a 3-pointer that pushed the lead to 70-58.

While the big matchup was LeDee vs. Osobor, Dutcher shook up his lineup by starting Pal and Trammell over Parrish and Saunders.

The Aztecs improved to 10-0 at home against Utah State since it joined the Mountain West in 2013-14. Eight have been by double digits.

San Diego State held a 39-30 rebounding margin in the game. The Aztecs outshot the Aggies from the field (47.3%-41.0%) and from deep (45.0%-26.1%) while USU was better from the free throw line (84.6%-71.4%).

Next up for San Diego State is a road game at Air Force on Tuesday night, February 6, at 8:30 p.m. MT/7:30 p.m. PT. The game will be broadcast on FS1 and San Diego Sports 760.

| Utah State             |     | FG                 | 3FG               | FT                | R           | F           | TP      | A   | TO          | s   | В   | MP             |
|------------------------|-----|--------------------|-------------------|-------------------|-------------|-------------|---------|-----|-------------|-----|-----|----------------|
| Osobor                 | *   | 8-14               | 0-2               | 1-1               | 7           | 4           | 17      | 1_  | 0           | 3   | 0   | 37             |
| Johnson                | *   | 3-8                | 1-4               | 0-0               | 1           | 3           | 7       | 1   | 1           | 0   | 1   | 26             |
| Martinez               | *   | 1-7                | 1-4               | 5-7               | 3           | 1           | 8       | 5   | 4           | 0   | 0   | 36             |
| Brown II               | *   | 4-14               | 2-7               | 3-3               | 8           | 1           | 13      | 5   | 3           | 3   | _1_ | 40             |
| Falslev                | *   | 7-11               | 2-3               | 0-0               | 5           | 5           | 16      | _1_ | _1_         | 1   | 0   | 26             |
| <u>Uduje</u>           |     | 1-4                | 0-1               | 0-0               | _1_         | 3           | 2       | 0   | _1_         | _1_ | 0   | 16             |
| <u>Templin</u>         |     | 1-1                | 0-0               | 2-2               | 0           | 2           | 4       | 0   | 0           | 0   | 2   | 9              |
| Jackson                |     | 0-2                | 0-2               | 0-0               | 0           | 0           | 0       | _1_ | 2           | 0   | 0   | 4              |
| Sakho                  |     | 0-0                | 0-0               | 0-0               | 1           | 2           | 0       | 1   | 0           | 0   | 0   | 5              |
| TEAM                   |     |                    |                   |                   | 4           |             |         |     | 0           |     |     |                |
| Totals                 |     | 25-61              | 6-23              | 11-13             | 30          | 21          | 67      | 15  | 12          | 8   | 4   | 200            |
| San Diego              | Sta | te FG              | 3FG               | FT                | R           | F           | TP      | A   | TO          | s   | В   | MP             |
| Pal                    | *   | 5-5                | 2-2               | 4-6               | 7           | 1           | 16      | 0   | 1           | 1   | 1   | 26             |
| LeDee                  | *   | 6-13               | 1-2               | 3-4               | 9           | 3           | 16      | 2   | 5           | 2   | 0   | 35             |
| Butler                 | *   | 2-7                | 0-1               | 3-4               | 2           | 0           | 7       | 4   | - 1         | 2   | 0   | 30             |
| Trammell               | *   | 3-5                | 1-2               | 5-6               | 2           | 3           | 12      | 3   | 2           | 1   | 1   | 30             |
| Waters                 | *   |                    |                   |                   |             |             | _       |     |             |     | 0   | 25             |
|                        | ~   | 2-8                | 1-4               | 2-2               | 2           | 0           | 7       | 1   | 0           |     | U   |                |
| Parrish                | Ť   | 2-8<br>5-11        | 1-4<br>2-5        | 2-2<br>2-2        | 2           | 0<br>4      | 14      | 0   | 0           | 1   | 2   | 21             |
| <u>Parrish</u><br>Byrd |     |                    |                   |                   |             |             |         | _   |             | 1 0 |     |                |
|                        |     | 5-11               | 2-5               | 2-2               | 2           | 4           | 14      | 0   | 0           |     | 2   | 21             |
| Byrd                   |     | 5-11<br>0-1        | 2-5<br>0-0        | 2-2<br>0-0        | 2<br>4      | 4<br>1      | 14<br>0 | 0   | 0           | Ö   | 2   | 21<br>14       |
| Byrd<br>Saunders       |     | 5-11<br>0-1<br>3-5 | 2-5<br>0-0<br>2-4 | 2-2<br>0-0<br>0-0 | 2<br>4<br>1 | 4<br>1<br>1 | 14<br>0 | 0 0 | 0<br>1<br>0 | 0   | 1 0 | 21<br>14<br>14 |

## SAN DIEGO STATE SCHEDULE/RESULTS

**Record: 17-5** (Home: 11-0, Away: 3-5, Neutral: 3-0) **Mountain West: 6-3** (Home: 5-0, Away: 1-3)

|          | SDSU  |                     |      |        |     |        |     |                 | San Diego State High |                            |            |
|----------|-------|---------------------|------|--------|-----|--------|-----|-----------------|----------------------|----------------------------|------------|
| Date     | NR    | Opponent            |      | Result | W-L | Record | MW  | Scorer          | Rebounder            | Assists                    | Attendance |
| Nov. 6   | 17/15 | CAL STATE FULLERTON | W    | 83-57  | W1  | 1-0    |     | LeDee - 27      | LeDee - 10           | Butler - 7                 | 12,414     |
| Nov. 10  | 17/15 | at Brigham Young    | L    | 65-74  | L1  | 1-1    |     | LeDee - 21      | LeDee - 7            | Butler - 3                 | 15,689     |
| Nov. 14  | rv/rv | LONG BEACH STATE    | W    | 88-76  | W1  | 2-1    |     | LeDee - 27      | LeDee - 11           | Trammell - 6               | 12,414     |
| Nov. 17  | rv/rv | #vs. Saint Mary's   | W    | 79-54  | W2  | 3-1    |     | LeDee - 25      | LeDee - 8            | Byrd, Parish, Trammell - 4 | 2,307      |
| Nov. 19  | rv/rv | #vs. Washington     | ot-W | 100-97 | W3  | 4-1    |     | LeDee - 34      | LeDee - 17           | Butler, Trammell - 4       | 2,064      |
| Nov. 25  | rv/rv | ^vs. California     | ot-W | 76-67  | W4  | 5-1    |     | Waters - 27     | LeDee, Waters - 7    | LeDee, Saunders - 2        | 2,293      |
| Nov. 27  | rv/rv | POINT LOMA NAZARENE | W    | 71-51  | W5  | 6-1    |     | LeDee - 15      | LeDee - 13           | Trammell - 5               | 12,240     |
| Dec. 1   | rv/rv | at UC San Diego     | W    | 63-62  | W6  | 7-1    |     | Parrish - 15    | LeDee, Parrish - 10  | Butler, Trammell - 5       | 4,000      |
| Dec. 5   | 25/rv | at Grand Canyon     | L    | 73-79  | Ll  | 7-2    |     | LeDee - 24      | LeDee - 10           | Butler - 6                 | 7,282      |
| Dec. 9   | 25/rv | UC IRVINE           | W    | 63-62  | W1  | 8-2    |     | Pal - 15        | Waters- 12           | Parrish - 3                | 12,414     |
| Dec. 19  | rv/rv | SAINT KATHERINE     | W    | 91-57  | W2  | 9-2    |     | LeDee - 17      | Heide - 9            | Butler, Saunders - 3       | 11,932     |
| Dec. 21  | rv/rv | STANFORD            | W    | 74-60  | W3  | 10-2   |     | Butler - 18     | Heide- 7             | Butler - 4                 | 12,414     |
| Dec. 29  | rv/rv | at Gonzaga          | W    | 84-74  | W4  | 11-2   |     | Waters - 24     | LeDee - 7            | LeDee - 3                  | 6,000      |
| Jan. 3   | rv/rv | *FRESNO STATE       | W    | 74-47  | W5  | 12-2   | 1-0 | LeDee - 21      | Parrish - 7          | Butler - 4                 | 12,414     |
| Jan. 6   | rv/rv | *UNLV               | W    | 72-61  | W6  | 13-2   | 2-0 | LeDee - 20      | LeDee - 11           | Butler - 3                 | 12,414     |
| Jan. 9   | 19/19 | *at San Jose State  | W    | 81-78  | W7  | 14-2   | 3-0 | LeDee - 31      | LeDee - 10           | Parrish - 3                | 4,299      |
| Jan. 13  | 19/19 | *at New Mexico      | L    | 88-70  | Ll  | 14-3   | 3-1 | LeDee - 15      | Waters - 9           | Butler - 5                 | 15,437     |
| Jan. 17  | rv/24 | *NEVADA             | W    | 71-59  | W1  | 15-3   | 4-1 | LeDee - 22      | LeDee - 12           | Butler - 3                 | 12,414     |
| Jan. 20  | rv/24 | *at Boise State     | L    | 66-67  | L1  | 15-4   | 4-2 | LeDee - 13      | LeDee - 8            | Butler/Trammell - 2        | 11,705     |
| Jan. 23  | rv/rv | *WYOMING            | W    | 81-65  | W1  | 16-4   | 5-2 | Butler - 23     | LeDee - 7            | Butler - 4                 | 12,414     |
| Jan. 30  | rv/rv | *at Colorado State  | L    | 71-79  | L1  | 16-5   | 5-3 | Waters - 17     | LeDee - 7            | Butler, Trammell - 4       | 8,093      |
| Feb. 3   | rv/rv | *UTAH STATE         | W    | 81-67  | W1  | 17-5   | 6-3 | LeDee, Pal - 16 | LeDee - 9            | Butler - 4                 | 12,414     |
| Feb. 6   | ,     | *at Air Force       |      |        |     |        |     | ,               |                      |                            | ,          |
| Feb. 9   |       | *at Nevada          |      |        |     |        |     |                 |                      |                            |            |
| Feb. 13  |       | *COLORADO STATE     |      |        |     |        |     |                 |                      |                            |            |
| Feb. 16  |       | *NEW MEXICO         |      |        |     |        |     |                 |                      |                            |            |
| Feb. 20  |       | *at Utah State      |      |        |     |        |     |                 |                      |                            |            |
| Feb. 24  |       | *at Fresno State    |      |        |     |        |     |                 |                      |                            |            |
| Feb. 27  |       | *SAN JOSE STATE     |      |        |     |        |     |                 |                      |                            |            |
| March 5  |       | *at UNLV            |      |        |     |        |     |                 |                      |                            |            |
| March 9  |       | *BOISE STATE        |      |        |     |        |     |                 |                      |                            |            |
| March 14 |       | +MW Quarterfinal    |      |        |     |        |     |                 |                      |                            |            |
| March 15 |       | +MW Semifinal       |      |        |     |        |     |                 |                      |                            |            |
| March 16 |       | +MW Championship    |      |        |     |        |     |                 |                      |                            |            |

Caps denotes home game. # - Continental Tires Main Event (Las Vegas, Maui). ^ - SoCal Showcase (San Juan Capistrano, Calif.). \* — Mountain West Game. + - Mountain West Men's Basketball Championship (Thomas & Mack Center; Las Vegas, Nevada). SDSU NR - San Diego State national ranking (Associated Press and USA Today coaches polls at game time). Time to the right of opponent name indicates time remaining on a game-winning shot. D - Indicates game played during the afternoon.

### **Record/Attendance Summary**

|               | G  | W-L  | Total   | Average | High  |
|---------------|----|------|---------|---------|---|
| Home          | 11 | 11-0 | 135,898 | 12,354  | 12,414 - 9 times; last: vs. Utah State (Feb. 3) |
| Mountain West | 5  | 5-0  | 62,070  | 12,414  | 12,414 - 5 times, last vs. Utah State (Feb. 3)  |
| Away          | 8  | 3-5  | 72,505  | 9,063   | 15,689 at Brigham Young (Nov. 10)               |
| Mountain West | 4  | 1-3  | 39,534  | 9,884   | 15,437 at New Mexico (Jan. 13)                  |
| Neutral       | 3  | 3-0  | 6,664   | 2,221   | 2,307 vs. Saint Mary's (Nov. 17)                |
| Total         | 22 | 17-5 | 214,512 | 9,751   | 15,689 at Brigham Young (Nov. 10)               |
| Mountain West | Q  | 6-3  | 101 331 | 11 259  | 15 437 at Naw Mayico ( an. 13)                  |

| Win | /I | 220 | M | arain |
|-----|----|-----|---|-------|
|     |    |     |   |       |

| 1    |    |   |   |   |   |   |       |   |    |      |    |    |    |    |    |    |    |    |    |    |    |    |    |    |    |     |     |      |
|------|----|---|---|---|---|---|-------|---|----|------|----|----|----|----|----|----|----|----|----|----|----|----|----|----|----|-----|-----|------|
|      | 1_ | 2 | 3 | 4 | 5 | 6 | <br>8 | 9 | 10 | _11_ | 12 | 13 | 14 | 15 | 16 | 17 | 18 | 19 | 20 | 21 | 22 | 25 | 26 | 27 | 34 | =<3 | =<5 | =<10 |
| Win  | 2  |   | 2 |   |   |   |       | 1 | 1  | 1    | 2  |    | 2  |    | 1  |    |    |    | 1  |    |    | 1  | 1  | 1  | 1  | 4   | 4   | 6    |
| Loss | 1  |   |   |   |   | 1 | 1     | 1 |    |      |    |    |    |    |    |    | 1  |    |    |    |    |    |    |    |    | 1   | 1   | 4    |

## **SEASON STATISTICS**

OPPONENTS

Record: 17-5 (Home: 11-0, Away: 3-5, Neutral: 3-0)

|     |                    |    |             |     |      |     | TOTAL     |              |     | 3-PTS |      |     |     |       |     | REBO | UNDS |      |     |    |     |     |     |     |      |      |
|-----|--------------------|----|-------------|-----|------|-----|-----------|--------------|-----|-------|------|-----|-----|-------|-----|------|------|------|-----|----|-----|-----|-----|-----|------|------|
| No. | Player             | GP | GS          | Min | Avg  | FG  | FGA       | Pct          | 3FG | FGA   | Pct  | FT  | FTA | Pct   | Off | Def  | Tot  | Avg  | PF  | FO | A   | TO  | Blk | Stl | Pts  | Avg  |
| 13  | LEDEE, Jaedon      | 21 | 21          | 691 | 32.9 | 148 | 267       | .554         | 12  | 31    | .387 | 118 | 162 | .728  | 68  | 113  | 181  | 8.6  | 44  | 0  | 32  | 51  | 12  | 26  | 426  | 20.3 |
| 14  | WATERS, Reese      | 22 | 20          | 625 | 28.4 | 86  | 197       | .437         | 34  | 81    | .420 | 51  | 55  | .927  | 7   | 77   | 84   | 3.8  | 29  | 0  | 27  | 19  | 5   | 15  | 257  | 11.7 |
| 03  | PARRISH, Micah     | 22 | 21          | 606 | 27.5 | 77  | 181       | .425         | 31  | 95    | .326 | 38  | 55  | .691  | 19  | 69   | 88   | 4.0  | 67  | 3  | 38  | 20  | 10  | 30  | 223  | 10.1 |
| 05  | BUTLER, Lamont     | 22 | 22          | 603 | 27.4 | 79  | 183       | .432         | 20  | 65    | .308 | 29  | 58  | .500  | 11  | 38   | 49   | 2.2  | 49  | 1  | 75  | 29  | 4   | 32  | 207  | 9.4  |
| 12  | TRAMMELL, Darrion  | 20 | 3           | 499 | 25.0 | 53  | 140       | .379         | 19  | 66    | .288 | 35  | 44  | .795  | 10  | 34   | 44   | 2.2  | 27  | 0  | 46  | 21  | 1   | 18  | 160  | 8.0  |
| 25  | SAUNDERS, Elijah   | 22 | 21          | 473 | 21.5 | 49  | 119       | .412         | 20  | 66    | .303 | 17  | 18  | .944  | 28  | 63   | 91   | 4.1  | 42  | 0  | 24  | 21  | 6   | 15  | 135  | 6.1  |
| 04  | PAL, Jay           | 22 | 1           | 327 | 14.9 | 36  | 71        | .507         | 9   | 22    | .409 | 37  | 47  | .787  | 24  | 53   | 77   | 3.5  | 39  | 0  | 14  | 28  | 17  | 4   | 118  | 5.4  |
| 21  | BYRD, Miles        | 19 | 0           | 263 | 13.8 | 28  | 72        | .389         | 12  | 43    | .279 | 17  | 20  | .850  | 5   | 44   | 49   | 2.6  | 29  | 0  | 14  | 17  | 8   | 16  | 85   | 4.5  |
| 40  | HEIDE, Miles       | 22 | 1           | 200 | 9.1  | 20  | 33        | .606         | 0   | 3     | .000 | 4   | 13  | .308  | 28  | 25   | 53   | 2.4  | 30  | 0  | 3   | 10  | 11  | 5   | 44   | 2.0  |
| 08  | LAWIN, Cam         | 5  | 0           | 15  | 3.0  | 2   | 6         | .333         | 1   | 4     | .250 | 1   | 2   | .500  | 0   | 1    | 1    | 0.2  | 0   | 0  | 1   | 0   | 0   | 0   | 6    | 1.2  |
| 10  | DAVIS, BJ          | 7  | 0           | 53  | 7.6  | 1   | 12        | .083         | 1   | 10    | .100 | 5   | 6   | .833  | 0   | 4    | 4    | 0.6  | 9   | 0  | 1   | 3   | 1   | 2   | 8    | 1.1  |
| 11  | JOHNSON, Demarshay | 10 | 0           | 61  | 6.1  | 3   | 5         | .600         | 0   | 0     | .000 | 0   | 3   | .000  | 5   | 8    | 13   | 1.3  | 10  | 0  | 1   | 3   | 3   | 3   | 6    | 0.6  |
| 02  | ALGER, Cade        | 4  | 0           | 14  | 3.5  | 0   | 5         | .000         | 0   | 2     | .000 | 2   | 2   | 1.000 | 1   | 1    | 2    | 0.5  | 1   | 0  | 1   | 2   | 0   | 0   | 2    | 0.5  |
| 24  | SCHWARZ, Ryan      | 3  | 0           | 13  | 4.3  | 0   | 3         | .000         | 0   | 2     | .000 | 0   | 0   | .000  | 0   | 1    | 1    | 0.3  | 0   | 0  | 0   | 3   | 0   | 0   | 0    | 0.0  |
| 32  | LOPEZ, Desai       | 2  | 0           | 7   | 3.5  | 0   | 1         | .000         | 0   | 0     | .000 | 0   | 0   | .000  | 0   | 1    | 1    | 0.5  | 0   | 0  | 0   | 1   | 0   | 0   | 0    | 0.0  |
|     | TEAM               |    |             |     |      |     |           |              |     |       |      |     |     |       | 38  | 47   | 85   | 3.9  | 0   |    |     | 16  |     |     | 0    |      |
| SAN | DIEGO STATE        | 22 |             |     |      | 582 | 1295      | .449         | 159 | 490   | .324 | 354 | 485 | .730  | 244 | 579  | 823  | 37.4 | 376 | 4  | 277 | 244 | 78  | 166 | 1677 | 76.2 |
| OPP | ONENTS             | 22 |             |     |      | 520 | 1278      | .407         | 161 | 540   | .298 | 280 | 388 | .722  | 215 | 523  | 738  | 33.5 | 418 | 12 | 261 | 284 | 63  | 131 | 1481 | 67.3 |
|     |                    |    | _           |     |      |     |           |              |     |       |      |     |     |       |     |      |      |      |     |    |     |     |     |     |      |      |
|     | RE BY PERIODS:     |    | <u>1 st</u> |     | 2nd  |     | <u>0T</u> | <u>Total</u> |     |       |      |     |     |       |     |      |      |      |     |    |     |     |     |     |      |      |
| SAN | DIEGO STATE        |    | 811         |     | 838  |     | 28        | -1,677       |     |       |      |     |     |       |     |      |      |      |     |    |     |     |     |     |      |      |

**Mountain West: 6-3** (Home: 5-0, Away: 1-3)

|     |                    |    |    |     |      |     | TOTAL |       |      | 3-PTS |      |      |      |       |      | REBO | UNDS |      |      |    |     |     |     |     |     |      |
|-----|--------------------|----|----|-----|------|-----|-------|-------|------|-------|------|------|------|-------|------|------|------|------|------|----|-----|-----|-----|-----|-----|------|
| No. | Player             | GP | GS | Min | Avg  | FG  | FGA   | Pct   | 3FG  | FGA   | Pct  | FT   | FTA  | Pct   | Off  | Def  | Tot  | Avg  | PF   | FO | Α   | TO  | Blk | Stl | Pts | Avg  |
| 13  | LEDEE, Jaedon      | 9  | 9  | 310 | 34.4 | 60  | 110   | .545  | 3    | 10    | .300 | 45   | 66   | .682  | 25   | 46   | 71   | 7.9  | 19   | 0  | 14  | 28  | 4   | 13  | 168 | 18.7 |
| 05  | BUTLER, Lamont     | 9  | 9  | 263 | 29.2 | 38  | 77    | .494  | 9    | 28    | .321 | 19   | 30   | .633  | 6    | 17   | 23   | 2.6  | 16   | 0  | 30  | 11  | 0   | 15  | 104 | 11.6 |
| 03  | PARRISH, Micah     | 9  | 8  | 227 | 25.2 | 32  | 75    | .427  | 11   | 43    | .256 | 16   | 19   | .842  | 9    | 22   | 31   | 3.4  | 30   | 2  | 10  | 6   | 6   | 8   | 91  | 10.1 |
| 12  | TRAMMELL, Darrion  | 8  | 2  | 211 | 26.4 | 25  | 60    | .417  | 6    | 22    | .273 | - 11 | 13   | .846  | 7    | 15   | 22   | 2.8  | 16   | 0  | 16  | 7   | 0   | 7   | 67  | 8.4  |
| 14  | WATERS, Reese      | 9  | 8  | 232 | 25.8 | 26  | 67    | .388  | - 11 | 30    | .367 | 8    | - 11 | .727  | 5    | 26   | 31   | 3.4  | 12   | 0  | 6   | 7   | 1   | 2   | 71  | 7.9  |
| 04  | PAL, Jay           | 9  | 1  | 157 | 17.4 | 15  | 32    | .469  | 5    | 13    | .385 | 24   | 30   | .800  | 13   | 33   | 46   | 5.1  | 17   | 0  | 4   | 18  | 10  | 3   | 59  | 6.6  |
| 21  | BYRD, Miles        | 9  | 0  | 133 | 14.8 | 15  | 34    | .441  | 7    | 17    | .412 | 9    | 10   | .900  | 2    | 21   | 23   | 2.6  | 12   | 0  | 6   | 8   | 6   | 6   | 46  | 5.1  |
| 25  | SAUNDERS, Elijah   | 9  | 8  | 171 | 19.0 | 16  | 43    | .372  | 9    | 30    | .300 | 2    | 2    | 1.000 | - 11 | 19   | 30   | 3.3  | - 11 | 0  | 9   | 9   | 1   | 6   | 43  | 4.8  |
| 40  | HEIDE, Miles       | 9  | 0  | 65  | 7.2  | 6   | 8     | .750  | 0    | 1     | .000 | 3    | 9    | .333  | 7    | 8    | 15   | 1.7  | 15   | 0  | 0   | 2   | 4   | 1   | 15  | 1.7  |
| 10  | DAVIS, BJ          | 1  | 0  | 10  | 10.0 | 0   | 2     | .000  | 0    | 1     | .000 | 1    | 2    | .500  | 0    | 2    | 2    | 2.0  | 2    | 0  | 0   | 0   | 1   | 0   | 1   | 1.0  |
| 11  | JOHNSON, Demarshay | 4  | 0  | 13  | 3.3  | 1   | 1     | 1.000 | 0    | 0     | .000 | 0    | 0    | .000  | 0    | 0    | 0    | 0.0  | 1    | 0  | 0   | 0   | 1   | 0   | 2   | 0.5  |
| 24  | SCHWARZ, Ryan      | 1  | 0  | 2   | 2.0  | 0   | 0     | .000  | 0    | 0     | .000 | 0    | 0    | .000  | 0    | 0    | 0    | 0.0  | 0    | 0  | 0   | 0   | 0   | 0   | 0   | 0.0  |
| 08  | LAWIN, Cam         | 1  | 0  | 4   | 4.0  | 0   | 1     | .000  | 0    | 1     | .000 | 0    | 0    | .000  | 0    | 1    | 1    | 1.0  | 0    | 0  | 0   | 0   | 0   | 0   | 0   | 0.0  |
| 02  | ALGER, Cade        | 1  | 0  | 2   | 2.0  | 0   | 0     | .000  | 0    | 0     | .000 | 0    | 0    | .000  | 0    | 0    | 0    | 0.0  | 0    | 0  | 0   | 1   | 0   | 0   | 0   | 0.0  |
|     | TEAM               |    |    |     |      |     |       |       |      |       |      |      |      |       | 13   | 20   | 33   | 3.7  | 0    |    |     | 6   |     |     | 0   |      |
| SAN | DIEGO STATE        | 9  |    |     |      | 234 | 510   | .459  | 61   | 196   | .311 | 138  | 192  | .719  | 98   | 230  | 328  | 36.4 | 151  | 2  | 95  | 103 | 34  | 61  | 667 | 74.1 |
| OPP | ONENTS             | 9  |    |     |      | 216 | 512   | .422  | 65   | 212   | .307 | 114  | 166  | .687  | 86   | 199  | 285  | 31.7 | 170  | 6  | 105 | 109 | 30  | 56  | 611 | 67.9 |
|     |                    |    |    |     |      |     |       |       |      |       |      |      |      |       |      |      |      |      |      |    |     |     |     |     |     |      |

 SCORE BY PERIODS:
 1st
 2nd
 Total

 SAN DIEGO STATE
 327
 340
 -667

 OPPONENTS
 295
 316
 -611

716

749

16

-1,481

# **HOME/AWAY STATISTICS**

Home:11-0

|     |                    |     |    |     |      |      | TOTAL |      |     | 3-PTS |      |     |     |       |      | REBO | UNDS |      |      |    |     |      |     |     |     |      |
|-----|--------------------|-----|----|-----|------|------|-------|------|-----|-------|------|-----|-----|-------|------|------|------|------|------|----|-----|------|-----|-----|-----|------|
| No. | Player             | GP  | GS | Min | Avg  | FG   | FGA   | Pct  | 3FG | FGA   | Pct  | FT  | FTA | Pct   | Off  | Def  | Tot  | Avg  | PF   | FO | Α   | TO   | Blk | Stl | Pts | Avg  |
| 13  | LEDEE, Jaedon      | 10  | 10 | 299 | 29.9 | 69   | 112   | .616 | 6   | 15    | .400 | 54  | 76  | .711  | 26   | 58   | 84   | 8.4  | 20   | 0  | 10  | 25   | 6   | 18  | 198 | 19.8 |
| 03  | PARRISH, Micah     | -11 | 10 | 300 | 27.3 | 44   | 95    | .463 | 17  | 50    | .340 | 17  | 25  | .680  | 9    | 36   | 45   | 4.1  | 30   | 0  | 22  | 8    | 6   | 17  | 122 | 11.1 |
| 05  | BUTLER, Lamont     | -11 | 11 | 310 | 28.2 | 44   | 95    | .463 | 9   | 36    | .250 | 17  | 30  | .567  | 3    | 20   | 23   | 2.1  | 20   | 0  | 40  | - 11 | 3   | 17  | 114 | 10.4 |
| 14  | WATERS, Reese      | -11 | 10 | 279 | 25.4 | 37   | 95    | .389 | 15  | 41    | .366 | 20  | 22  | .909  | 5    | 34   | 39   | 3.5  | 13   | 0  | 16  | - 11 | 0   | 6   | 109 | 9.9  |
| 12  | TRAMMELL, Darrion  | 9   | 2  | 224 | 24.9 | 25   | 57    | .439 | 8   | 24    | .333 | 23  | 28  | .821  | 6    | 13   | 19   | 2.1  | 14   | 0  | 19  | -11  | 0   | 12  | 81  | 9.0  |
| 04  | PAL, Jay           | -11 | 1  | 183 | 16.6 | 24   | 40    | .600 | 8   | 16    | .500 | 23  | 30  | .767  | - 11 | 34   | 45   | 4.1  | 21   | 0  | 10  | 21   | 10  | 2   | 79  | 7.2  |
| 25  | SAUNDERS, Elijah   | -11 | 10 | 218 | 19.8 | 24   | 62    | .387 | 10  | 37    | .270 | 10  | 10  | 1.000 | 14   | 27   | 41   | 3.7  | 17   | 0  | 13  | 8    | 1   | 5   | 68  | 6.2  |
| 21  | BYRD, Miles        | 10  | 0  | 131 | 13.1 | - 11 | 30    | .367 | 6   | 20    | .300 | 9   | 10  | .900  | 3    | 23   | 26   | 2.6  | - 11 | 0  | 7   | 12   | 6   | 7   | 37  | 3.7  |
| 40  | HEIDE, Miles       | -11 | 1  | 105 | 9.5  | 8    | 17    | .471 | 0   | 2     | .000 | 3   | 8   | .375  | 20   | 18   | 38   | 3.5  | 18   | 0  | 2   | 6    | 8   | 4   | 19  | 1.7  |
| 10  | DAVIS, BJ          | 5   | 0  | 48  | 9.6  | 1    | 12    | .083 | 1   | 10    | .100 | 5   | 6   | .833  | 0    | 4    | 4    | 0.8  | 9    | 0  | 1   | 3    | 1   | 2   | 8   | 1.6  |
| 80  | LAWIN, Cam         | 4   | 0  | 14  | 3.5  | 2    | 6     | .333 | 1   | 4     | .250 | 1   | 2   | .500  | 0    | 1    | 1    | 0.3  | 0    | 0  | 1   | 0    | 0   | 0   | 6   | 1.5  |
| 11  | JOHNSON, Demarshay | 8   | 0  | 57  | 7.1  | 3    | 4     | .750 | 0   | 0     | .000 | 0   | 3   | .000  | 4    | 7    | - 11 | 1.4  | 10   | 0  | 1   | 3    | 3   | 3   | 6   | 0.8  |
| 02  | ALGER, Cade        | 3   | 0  | 12  | 4.0  | 0    | 5     | .000 | 0   | 2     | .000 | 2   | 2   | 1.000 | 1    | 1    | 2    | 0.7  | 1    | 0  | 1   | 1    | 0   | 0   | 2   | 0.7  |
| 24  | SCHWARZ, Ryan      | 3   | 0  | 13  | 4.3  | 0    | 3     | .000 | 0   | 2     | .000 | 0   | 0   | .000  | 0    | 1    | 1    | 0.3  | 0    | 0  | 0   | 3    | 0   | 0   | 0   | 0.0  |
| 32  | LOPEZ, Desai       | 2   | 0  | 7   | 3.5  | 0    | 1     | .000 | 0   | 0     | .000 | 0   | 0   | .000  | 0    | 1    | 1    | 0.5  | 0    | 0  | 0   | 1    | 0   | 0   | 0   | 0.0  |
|     | TEAM               |     |    |     |      |      |       |      |     |       |      |     |     |       | 22   | 22   | 44   | 4.0  | 0    |    |     | 9    |     |     | 0   |      |
| SAN | DIEGO STATE        | 11  |    |     |      | 292  | 634   | .461 | 81  | 259   | .313 | 184 | 252 | .730  | 124  | 300  | 424  | 38.5 | 184  | 0  | 143 | 133  | 44  | 93  | 849 | 77.2 |
| OPP | ONENTS             | 11  |    |     |      | 239  | 619   | .386 | 74  | 259   | .286 | 110 | 158 | .696  | 93   | 245  | 338  | 30.7 | 217  | 7  | 111 | 161  | 26  | 66  | 662 | 60.2 |
|     |                    |     |    |     |      |      |       |      |     |       |      |     |     |       |      |      |      |      |      |    |     |      |     |     |     |      |

 SCORE BY PERIODS:
 1st
 2nd
 Total

 SAN DIEGO STATE
 432
 417
 -849

 OPPONENTS
 321
 341
 -662

379

395

421

408

28

-828

-819

SAN DIEGO STATE

OPPONENTS

### Away/Neutral: 6-5 (Away: 3-5, Neutral: 3-0)

|     |                    |     |            |     |            |     | TOTAL    |              |      | 3-PTS |      |     |     |      |     | REBO | UNDS |      |     |    |      |     |     |     |     |      |
|-----|--------------------|-----|------------|-----|------------|-----|----------|--------------|------|-------|------|-----|-----|------|-----|------|------|------|-----|----|------|-----|-----|-----|-----|------|
| No. | Player             | GP  | GS         | Min | Avg        | FG  | FGA      | Pct          | 3FG  | FGA   | Pct  | FT  | FTA | Pct  | Off | Def  | Tot  | Avg  | PF  | FO | Α    | TO  | Blk | Stl | Pts | Avg  |
| 13  | LEDEE, Jaedon      | -11 | 11         | 392 | 35.6       | 79  | 155      | .510         | 6    | 16    | .375 | 64  | 86  | .744 | 42  | 55   | 97   | 8.8  | 24  | 0  | 22   | 26  | 6   | 8   | 228 | 20.7 |
| 14  | WATERS, Reese      | -11 | 10         | 346 | 31.5       | 49  | 102      | .480         | 19   | 40    | .475 | 31  | 33  | .939 | 2   | 43   | 45   | 4.1  | 16  | 0  | - 11 | 8   | 5   | 9   | 148 | 13.5 |
| 03  | PARRISH, Micah     | -11 | 11         | 306 | 27.8       | 33  | 86       | .384         | 14   | 45    | .311 | 21  | 30  | .700 | 10  | 33   | 43   | 3.9  | 37  | 3  | 16   | 12  | 4   | 13  | 101 | 9.2  |
| 05  | BUTLER, Lamont     | 11  | 11         | 293 | 26.6       | 35  | 88       | .398         | - 11 | 29    | .379 | 12  | 28  | .429 | 8   | 18   | 26   | 2.4  | 29  | 1_ | 35   | 18  | 1   | 15  | 93  | 8.5  |
| 12  | TRAMMELL, Darrion  | -11 | 1          | 275 | 25.0       | 28  | 83       | .337         | - 11 | 42    | .262 | 12  | 16  | .750 | 4   | 21   | 25   | 2.3  | 13  | 0  | 27   | 10  | 1   | 6   | 79  | 7.2  |
| 25  | SAUNDERS, Elijah   | -11 | 11         | 255 | 23.2       | 25  | 57       | .439         | 10   | 29    | .345 | 7   | 8   | .875 | 14  | 36   | 50   | 4.5  | 25  | 0  | - 11 | 13  | 5   | 10  | 67  | 6.1  |
| 21  | BYRD, Miles        | 9   | 0          | 132 | 14.7       | 17  | 42       | .405         | 6    | 23    | .261 | 8   | 10  | .800 | 2   | 21   | 23   | 2.6  | 18  | 0  | 7    | 5   | 2   | 9   | 48  | 5.3  |
| 04  | PAL, Jay           | -11 | 0          | 144 | 13.1       | 12  | 31       | .387         | 1    | 6     | .167 | 14  | 17  | .824 | 13  | 19   | 32   | 2.9  | 18  | 0  | 4    | 7   | 7   | 2   | 39  | 3.5  |
| 40  | HEIDE, Miles       | -11 | 0          | 95  | 8.6        | 12  | 16       | .750         | 0    | 1     | .000 | 1   | 5   | .200 | 8   | 7    | 15   | 1.4  | 12  | 0  | 1    | 4   | 3   | 1   | 25  | 2.3  |
| 08  | LAWIN, Cam         | - 1 | 0          | 1   | 1.0        | 0   | 0        | .000         | 0    | 0     | .000 | 0   | 0   | .000 | 0   | 0    | 0    | 0.0  | 0   | 0  | 0    | 0   | 0   | 0   | 0   | 0.0  |
| 02  | ALGER, Cade        | - 1 | 0          | 2   | 2.0        | 0   | 0        | .000         | 0    | 0     | .000 | 0   | 0   | .000 | 0   | 0    | 0    | 0.0  | 0   | 0  | 0    | 1   | 0   | 0   | 0   | 0.0  |
| 11  | JOHNSON, Demarshay | 2   | 0          | 4   | 2.0        | 0   | 1        | .000         | 0    | 0     | .000 | 0   | 0   | .000 | 1   | 1    | 2    | 1.0  | 0   | 0  | 0    | 0   | 0   | 0   | 0   | 0.0  |
| 10  | DAVIS, BJ          | 2   | 0          | 5   | 2.5        | 0   | 0        | .000         | 0    | 0     | .000 | 0   | 0   | .000 | 0   | 0    | 0    | 0.0  | 0   | 0  | 0    | 0   | 0   | 0   | 0   | 0.0  |
|     | TEAM               |     |            |     |            |     |          |              |      |       |      |     |     |      | 16  | 25   | 41   | 3.7  | 0   |    |      | 7   |     |     | 0   |      |
| SAN | DIEGO STATE        | 11  |            |     |            | 290 | 661      | .439         | 78   | 231   | .338 | 170 | 233 | .730 | 120 | 279  | 399  | 36.3 | 192 | 4  | 134  | 111 | 34  | 73  | 828 | 75.3 |
| OPP | ONENTS             | 11  |            |     |            | 281 | 659      | .426         | 87   | 281   | .310 | 170 | 230 | .739 | 122 | 278  | 400  | 36.4 | 201 | 5  | 150  | 123 | 37  | 65  | 819 | 74.5 |
| SCO | RE BY PERIODS:     |     | <u>1st</u> |     | <u>2nd</u> |     | <u> </u> | <u>Total</u> |      |       |      |     |     |      |     |      |      |      |     |    |      |     |     |     |     |      |

# **WIN/LOSS STATISTICS**

Wins: 17

|      |                    |    |             |     |            |     | TOTAL     |              |     | 3-PTS |      |     |     |       |     | REBO | UNDS |      |     |    |      |     |     |     |      |      |
|------|--------------------|----|-------------|-----|------------|-----|-----------|--------------|-----|-------|------|-----|-----|-------|-----|------|------|------|-----|----|------|-----|-----|-----|------|------|
| No.  | Player             | GP | GS          | Min | Avg        | FG  | FGA       | Pct          | 3FG | FGA   | Pct  | FT  | FTA | Pct   | Off | Def  | Tot  | Avg  | PF  | FO | Α    | TO  | Blk | Stl | Pts  | Avg  |
| 13   | LEDEE, Jaedon      | 16 | 16          | 516 | 32.2       | 114 | 200       | .570         | 10  | 24    | .417 | 102 | 140 | .729  | 52  | 91   | 143  | 8.9  | 36  | 0  | 24   | 35  | 10  | 22  | 340  | 21.3 |
| 14   | WATERS, Reese      | 17 | 15          | 475 | 27.9       | 66  | 152       | .434         | 25  | 63    | .397 | 41  | 44  | .932  | 6   | 54   | 60   | 3.5  | 19  | 0  | 23   | 14  | 3   | 11  | 198  | 11.6 |
| 03   | PARRISH, Micah     | 17 | 16          | 482 | 28.4       | 65  | 145       | .448         | 24  | 70    | .343 | 32  | 45  | .711  | 14  | 52   | 66   | 3.9  | 45  | 0  | 35   | 13  | 9   | 25  | 186  | 10.9 |
| 05   | BUTLER, Lamont     | 17 | 17          | 455 | 26.8       | 62  | 140       | .443         | 14  | 49    | .286 | 22  | 43  | .512  | 7   | 32   | 39   | 2.3  | 35  | 0  | 55   | 19  | 4   | 25  | 160  | 9.4  |
| 12   | TRAMMELL, Darrion  | 15 | 3           | 380 | 25.3       | 37  | 100       | .370         | 14  | 47    | .298 | 30  | 38  | .789  | 6   | 25   | 31   | 2.1  | 21  | 0  | 36   | 14  | 1   | 14  | 118  | 7.9  |
| 25   | SAUNDERS, Elijah   | 17 | 16          | 367 | 21.6       | 40  | 95        | .421         | 17  | 54    | .315 | 17  | 18  | .944  | 22  | 52   | 74   | 4.4  | 31  | 0  | 19   | 16  | 6   | 9   | 114  | 6.7  |
| 04   | PAL, Jay           | 17 | 1           | 262 | 15.4       | 32  | 60        | .533         | 9   | 18    | .500 | 29  | 37  | .784  | 22  | 44   | 66   | 3.9  | 30  | 0  | - 11 | 24  | 14  | 2   | 102  | 6.0  |
| 21   | BYRD, Miles        | 15 | 0           | 201 | 13.4       | 18  | 49        | .367         | 8   | 32    | .250 | 13  | 15  | .867  | 4   | 36   | 40   | 2.7  | 19  | 0  | 12   | 14  | 7   | 10  | 57   | 3.8  |
| 40   | HEIDE, Miles       | 17 | 1           | 157 | 9.2        | 16  | 28        | .571         | 0   | 3     | .000 | 3   | 9   | .333  | 26  | 22   | 48   | 2.8  | 23  | 0  | 3    | 8   | 9   | 4   | 35   | 2.1  |
| 10   | DAVIS, BJ          | 6  | 0           | 49  | 8.2        | 1   | 12        | .083         | 1   | 10    | .100 | 5   | 6   | .833  | 0   | 4    | 4    | 0.7  | 9   | 0  | 1    | 3   | 1   | 2   | 8    | 1.3  |
| 08   | LAWIN, Cam         | 5  | 0           | 15  | 3.0        | 2   | 6         | .333         | 1   | 4     | .250 | 1   | 2   | .500  | 0   | 1    | 1    | 0.2  | 0   | 0  | 1    | 0   | 0   | 0   | 6    | 1.2  |
| 11   | JOHNSON, Demarshay | 8  | 0           | 57  | 7.1        | 3   | 4         | .750         | 0   | 0     | .000 | 0   | 3   | .000  | 4   | 7    | 11   | 1.4  | 10  | 0  | 1    | 3   | 3   | 3   | 6    | 0.8  |
| 02   | ALGER, Cade        | 4  | 0           | 14  | 3.5        | 0   | 5         | .000         | 0   | 2     | .000 | 2   | 2   | 1.000 | 1   | 1    | 2    | 0.5  | 1   | 0  | 1    | 2   | 0   | 0   | 2    | 0.5  |
| 24   | SCHWARZ, Ryan      | 3  | 0           | 13  | 4.3        | 0   | 3         | .000         | 0   | 2     | .000 | 0   | 0   | .000  | 0   | 1    | 1    | 0.3  | 0   | 0  | 0    | 3   | 0   | 0   | 0    | 0.0  |
| 32   | LOPEZ, Desai       | 2  | 0           | 7   | 3.5        | 0   | 1         | .000         | 0   | 0     | .000 | 0   | 0   | .000  | 0   | 1    | 1    | 0.5  | 0   | 0  | 0    | 1   | 0   | 0   | 0    | 0.0  |
|      | TEAM               |    |             |     |            |     |           |              |     |       |      |     |     |       | 32  | 38   | 70   | 4.1  | 0   |    |      | 15  |     |     | 0    |      |
| SAN  | DIEGO STATE        | 17 |             |     |            | 456 | 1000      | .456         | 123 | 378   | .325 | 297 | 402 | .739  | 196 | 461  | 657  | 38.6 | 279 | 0  | 222  | 184 | 67  | 127 | 1332 | 78.4 |
| OPP  | ONENTS             | 17 |             |     |            | 390 | 991       | .394         | 120 | 419   | .286 | 194 | 268 | .724  | 162 | 387  | 549  | 32.3 | 332 | 11 | 194  | 225 | 38  | 94  | 1094 | 64.4 |
|      |                    |    | _           |     |            |     |           |              |     |       |      |     |     |       |     |      |      |      |     |    |      |     |     |     |      |      |
|      | RE BY PERIODS:     |    | <u>l st</u> |     | <u>2nd</u> |     | <u>0T</u> | <u>Total</u> |     |       |      |     |     |       |     |      |      |      |     |    |      |     |     |     |      |      |
|      | DIEGO STATE        |    | 658         |     | 646        |     | 28        | -1,332       |     |       |      |     |     |       |     |      |      |      |     |    |      |     |     |     |      |      |
| OPPC | NENTS              |    | 537         |     | 541        |     | 16        | -1,094       |     |       |      |     |     |       |     |      |      |      |     |    |      |     |     |     |      |      |

### Losses: 5

|     |                    |    |    |     |      |     | TOTAL |      |     | 3-PTS |      |    |     |      |     | REBO | UNDS |      |    |    |    |    |     |     |     |      |
|-----|--------------------|----|----|-----|------|-----|-------|------|-----|-------|------|----|-----|------|-----|------|------|------|----|----|----|----|-----|-----|-----|------|
| No. | Player             | GP | GS | Min | Avg  | FG  | FGA   | Pct  | 3FG | FGA   | Pct  | FT | FTA | Pct  | Off | Def  | Tot  | Avg  | PF | FO | Α  | TO | Blk | Stl | Pts | Avg  |
| 13  | LEDEE, Jaedon      | 5  | 5  | 175 | 35.0 | 34  | 67    | .507 | 2   | 7     | .286 | 16 | 22  | .727 | 16  | 22   | 38   | 7.6  | 8  | 0  | 8  | 16 | 2   | 4   | 86  | 17.2 |
| 14  | WATERS, Reese      | 5  | 5  | 150 | 30.0 | 20  | 45    | .444 | 9   | 18    | .500 | 10 | 11  | .909 | 1   | 23   | 24   | 4.8  | 10 | 0  | 4  | 5  | 2   | 4   | 59  | 11.8 |
| 05  | BUTLER, Lamont     | 5  | 5  | 148 | 29.6 | 17  | 43    | .395 | 6   | 16    | .375 | 7  | 15  | .467 | 4   | 6    | 10   | 2.0  | 14 | 1  | 20 | 10 | 0   | 7   | 47  | 9.4  |
| 12  | TRAMMELL, Darrion  | 5  | 0  | 119 | 23.8 | 16  | 40    | .400 | 5   | 19    | .263 | 5  | 6   | .833 | 4   | 9    | 13   | 2.6  | 6  | 0  | 10 | 7  | 0   | 4   | 42  | 8.4  |
| 03  | PARRISH, Micah     | 5  | 5  | 124 | 24.8 | 12  | 36    | .333 | 7   | 25    | .280 | 6  | 10  | .600 | 5   | 17   | 22   | 4.4  | 22 | 3  | 3  | 7  | 1   | 5   | 37  | 7.4  |
| 21  | BYRD, Miles        | 4  | 0  | 62  | 15.5 | 10  | 23    | .435 | 4   | - 11  | .364 | 4  | 5   | .800 | 1   | 8    | 9    | 2.3  | 10 | 0  | 2  | 3  | 1   | 6   | 28  | 7.0  |
| 25  | SAUNDERS, Elijah   | 5  | 5  | 106 | 21.2 | 9   | 24    | .375 | 3   | 12    | .250 | 0  | 0   | .000 | 6   | 11   | 17   | 3.4  | 11 | 0  | 5  | 5  | 0   | 6   | 21  | 4.2  |
| 04  | PAL, Jay           | 5  | 0  | 65  | 13.0 | 4   | - 11  | .364 | 0   | 4     | .000 | 8  | 10  | .800 | 2   | 9    | - 11 | 2.2  | 9  | 0  | 3  | 4  | 3   | 2   | 16  | 3.2  |
| 40  | HEIDE, Miles       | 5  | 0  | 43  | 8.6  | 4   | 5     | .800 | 0   | 0     | .000 | 1  | 4   | .250 | 2   | 3    | 5    | 1.0  | 7  | 0  | 0  | 2  | 2   | 1   | 9   | 1.8  |
| 11  | JOHNSON, Demarshay | 2  | 0  | 4   | 2.0  | 0   | 1     | .000 | 0   | 0     | .000 | 0  | 0   | .000 | 1   | 1    | 2    | 1.0  | 0  | 0  | 0  | 0  | 0   | 0   | 0   | 0.0  |
| 10  | DAVIS, BJ          | 1  | 0  | 4   | 4.0  | 0   | 0     | .000 | 0   | 0     | .000 | 0  | 0   | .000 | 0   | 0    | 0    | 0.0  | 0  | 0  | 0  | 0  | 0   | 0   | 0   | 0.0  |
|     | TEAM               |    |    |     |      |     |       |      |     |       |      |    |     |      | 6   | 9    | 15   | 3.0  | 0  |    |    | 1  |     |     | 0   |      |
| SAN | DIEGO STATE        | 5  |    |     |      | 126 | 295   | .427 | 36  | 112   | .321 | 57 | 83  | .687 | 48  | 118  | 166  | 33.2 | 97 | 4  | 55 | 60 | 11  | 39  | 345 | 69.0 |
| OPP | ONENTS             | 5  |    |     |      | 130 | 287   | .453 | 41  | 121   | .339 | 86 | 120 | .717 | 53  | 136  | 189  | 37.8 | 86 | 1  | 67 | 59 | 25  | 37  | 387 | 77.4 |

| <b>SCORE BY PERIODS:</b> | <u>1 s t</u> | 2nd | <u>Total</u> |
|--------------------------|--------------|-----|--------------|
| SAN DIEGO STATE          | 153          | 192 | -345         |
| OPPONENTS                | 179          | 208 | -387         |

### **2023 CONTINENTAL TIRE MAIN EVENT**

**Record: 2-0** (Neutral: 2-0)

|     |                   |    |    |     |      |    | TOTAL |      |     | 3-PTS |      |      |     |       |     | REBO | UNDS |      |    |    |    |    |     |     |     |      |
|-----|-------------------|----|----|-----|------|----|-------|------|-----|-------|------|------|-----|-------|-----|------|------|------|----|----|----|----|-----|-----|-----|------|
| No. | Player            | GP | GS | Min | Avg  | FG | FGA   | Pct  | 3FG | FGA   | Pct  | FT   | FTA | Pct   | Off | Def  | Tot  | Avg  | PF | FO | Α  | TO | Blk | Stl | Pts | Avg  |
| 13  | LEDEE, Jaedon     | 2  | 2  | 77  | 38.5 | 20 | 37    | .541 | 1   | 3     | .333 | 18   | 23  | .783  | 12  | 13   | 25   | 12.5 | 5  | 0  | 5  | 3  | 1   | 3   | 59  | 29.5 |
| 14  | WATERS, Reese     | 2  | 2  | 70  | 35.0 | 10 | 20    | .500 | 4   | 9     | .444 | 8    | 8   | 1.000 | 0   | 4    | 4    | 2.0  | 4  | 0  | 4  | 1  | 1   | 1   | 32  | 16.0 |
| 03  | PARRISH, Micah    | 2  | 2  | 68  | 34.0 | 6  | 14    | .429 | 3   | 7     | .429 | - 11 | 12  | .917  | 0   | 6    | 6    | 3.0  | 4  | 0  | 7  | 3  | 1   | 3   | 26  | 13.0 |
| 25  | SAUNDERS, Elijah  | 2  | 2  | 59  | 29.5 | 6  | 11    | .545 | 3   | 4     | .750 | 5    | 6   | .833  | 5   | 8    | 13   | 6.5  | 5  | 0  | 1  | 3  | 5   | 1   | 20  | 10.0 |
| 05  | BUTLER, Lamont    | 2  | 2  | 54  | 27.0 | 6  | 15    | .400 | 1   | 3     | .333 | 2    | 8   | .250  | 3   | 3    | 6    | 3.0  | 5  | 0  | 7  | 2  | 1   | 5   | 15  | 7.5  |
| 04  | PAL, Jay          | 2  | 0  | 12  | 6.0  | 3  | 8     | .375 | 0   | 0     | .000 | 1    | 2   | .500  | 2   | 1    | 3    | 1.5  | 1  | 0  | 1  | 0  | 0   | 0   | 7   | 3.5  |
| 21  | BYRD, Miles       | 2  | 0  | 21  | 10.5 | 3  | 6     | .500 | 1   | 4     | .250 | 0    | 1   | .000  | 1   | 3    | 4    | 2.0  | 4  | 0  | 5  | 0  | 1   | 2   | 7   | 3.5  |
| 12  | TRAMMELL, Darrion | 2  | 0  | 39  | 19.5 | 2  | 9     | .222 | 2   | 6     | .333 | 1    | 3   | .333  | 0   | 5    | 5    | 2.5  | 2  | 0  | 8  | 1_ | 0   | 0   | 7   | 3.5  |
| 40  | HEIDE, Miles      | 2  | 0  | 21  | 10.5 | 3  | 5     | .600 | 0   | 0     | .000 | 0    | 1   | .000  | 4   | 2    | 6    | 3.0  | 3  | 0  | 0  | 0  | 1   | 0   | 6   | 3.0  |
| 10  | DAVIS, BJ         | 1  | 0  | 1   | 1.0  | 0  | 0     | .000 | 0   | 0     | .000 | 0    | 0   | .000  | 0   | 0    | 0    | 0.0  | 0  | 0  | 0  | 0  | 0   | 0   | 0   | 0.0  |
| 08  | LAWIN, Cam        | 1  | 0  | 1   | 1.0  | 0  | 0     | .000 | 0   | 0     | .000 | 0    | 0   | .000  | 0   | 0    | 0    | 0.0  | 0  | 0  | 0  | 0  | 0   | 0   | 0   | 0.0  |
| 02  | ALGER, Cade       | 1  | 0  | 2   | 2.0  | 0  | 0     | .000 | 0   | 0     | .000 | 0    | 0   | .000  | 0   | 0    | 0    | 0.0  | 0  | 0  | 0  | 1  | 0   | 0   | 0   | 0.0  |
|     | TEAM              |    |    |     |      |    |       |      |     |       |      |      |     |       | 3   | 7    | 10   | 5.0  | 0  |    |    | 3  |     |     | 0   |      |
| SAN | DIEGO STATE       | 2  |    |     |      | 59 | 125   | .472 | 15  | 36    | .417 | 46   | 64  | .719  | 30  | 52   | 82   | 41.0 | 33 | 0  | 38 | 17 | 11  | 15  | 179 | 89.5 |
| OPP | ONENTS            | 2  |    |     |      | 57 | 129   | .442 | 13  | 47    | .277 | 24   | 35  | .686  | 24  | 44   | 68   | 34.0 | 44 | 2  | 37 | 23 | 5   | 10  | 151 | 75.5 |

 SCORE BY PERIODS:
 1st
 2nd
 OT
 Total

 SAN DIEGO STATE
 77
 87
 15
 -179

 OPPONENTS
 73
 66
 12
 -151

## **2023 SOCAL SHOWCASE**

**Record: 1-0** (Neutral: 1-0)

|            |                        |       |      |      |    | TOTAL |       |     | 3-PTS |       |    |     |       |     | REBO | UNDS |      |    |     |   |    |     |     |     |             |
|------------|------------------------|-------|------|------|----|-------|-------|-----|-------|-------|----|-----|-------|-----|------|------|------|----|-----|---|----|-----|-----|-----|-------------|
| No.        | Player                 | GP GS | Min  | Avg  | FG | FGA   | Pct   | 3FG | FGA   | Pct   | FT | FTA | Pct   | Off | Def  | Tot  | Avg  | PF | FO  | Α | TO | Blk | Stl | Pts | Avg         |
| 14         | WATERS, Reese          | 1 1   | 40   | 40.0 | 6  | - 11  | .545  | 2   | 3     | .667  | 10 | 10  | 1.000 | 0   | 7    | 7    | 7.0  | 0  | 0   | 0 | 1  | 0   | 2   | 24  | 24.0        |
| 13         | L <u>E</u> DEE, Jaedon | 1 1   | 42   | 42.0 | 6  | 13    | .462  | 0   | 2     | .000  | 7  | 10  | .700  | 2   | 5    | 7    | 7.0  | 3  | 0   | 2 | 0  | 1   | 1   | 19  | 19.0        |
| 12         | TRAMMELL, Darrion      | 1 0   | 30   | 30.0 | 2  | 7     | .286  | 1   | 5     | .200  | 4  | 4   | 1.000 | 0   | 3    | 3    | 3.0  | 0  | 0   | 1 | 1  | 0   | 2   | 9   | 9.0         |
| 03         | PARRISH, Micah         | 1 1   | 34   | 34.0 | 3  | 9     | .333  | 1   | 1     | 1.000 | 1  | 3   | .333  | 0   | 3    | 3    | 3.0  | 3  | 0   | 1 | 0  | 0   | 2   | 8   | 8.0         |
| 25         | SAUNDERS, Elijah       | 1 1   | 30   | 30.0 | 2  | 6     | .333  | 1   | 3     | .333  | 2  | 2   | 1.000 | 1   | 4    | 5    | 5.0  | 4  | 0   | 2 | 0  | 0   | 0   | 7   | 7.0         |
| 21         | BYRD, Miles            | 1 0   | 13   | 13.0 | 0  | 4     | .000  | 0   | 4     | .000  | 4  | 4   | 1.000 | 0   | 3    | 3    | 3.0  | 1  | 0   | 0 | 1  | 0   | 0   | 4   | 4.0         |
| 04         | PAL, Jay               | 1 0   | - 11 | 11.0 | 0  | 1     | .000  | 0   | 0     | .000  | 2  | 2   | 1.000 | 3   | 0    | 3    | 3.0  | 1  | 0   | 0 | 2  | 0   | 0   | 2   | 2.0         |
| 40         | HEIDE, Miles           | 1 0   | 7    | 7.0  | 1  | 1     | 1.000 | 0   | 0     | .000  | 0  | 0   | .000  | 0   | 0    | 0    | 0.0  | 0  | 0   | 0 | 0  | 0   | 0   | 2   | 2.0         |
| 05         | BUTLER, Lamont         | 1 1   | 18   | 18.0 | 0  | 5     | .000  | 0   | 1_    | .000  | 1  | 2   | .500  | 1   | 3    | 4    | 4.0  | 3  | 0   | 1 | 0  | 0   | 1   | 1   | 1.0         |
|            | TEAM                   |       |      |      |    |       |       |     |       |       |    |     |       | 0   | 3    | 3    | 3.0  | 0  |     |   | 0  |     |     | 0   |             |
| SAN        | DIEGO STATE            | 1     |      |      | 20 | 57    | .351  | 5   | 19    | .263  | 31 | 37  | .838  | 7   | 31   | 38   | 38.0 | 15 | 0   | 7 | 5  | 1   | 8   | 76  | 76.0        |
| <u>OPP</u> | ONENTS                 | 1     |      |      | 23 | 72    | .319  | 9   | 38    | .237  | 12 | 18  | .667  | 21  | 31   | 52   | 52.0 | 25 | _1_ | 7 | 14 | _1_ | 3   | 67  | <u>67.0</u> |

 SCORE BY PERIODS:
 1st
 2nd
 OT
 Total

 SAN DIEGO STATE
 39
 24
 13
 -76

 OPPONENTS
 34
 29
 4
 -67

# **QUADRANT 1 & 2 GAMES**

**Record: 7-5** (Home: 3-0, Away: 2-5, Neutral: 2-0)

|     |                    |    |    |     |      |     | TOTAL |      |     | 3-PTS |      |     |     |      |     | REBO | UNDS |      |     |    |     |     |     |     |     |      |
|-----|--------------------|----|----|-----|------|-----|-------|------|-----|-------|------|-----|-----|------|-----|------|------|------|-----|----|-----|-----|-----|-----|-----|------|
| No. | Player             | GP | GS | Min | Avg  | FG  | FGA   | Pct  | 3FG | FGA   | Pct  | FT  | FTA | Pct  | Off | Def  | Tot  | Avg  | PF  | FO | Α   | TO  | Blk | Stl | Pts | Avg  |
| 13  | LEDEE, Jaedon      | 11 | 11 | 386 | 35.1 | 78  | 150   | .520 | 6   | 14    | .429 | 54  | 73  | .740 | 39  | 62   | 101  | 9.2  | 23  | 0  | 20  | 33  | 6   | 12  | 216 | 19.6 |
| 14  | WATERS, Reese      | 12 | 11 | 365 | 30.4 | 48  | 108   | .444 | 20  | 45    | .444 | 33  | 37  | .892 | 6   | 52   | 58   | 4.8  | 18  | 0  | 13  | 8   | 4   | 9   | 149 | 12.4 |
| 03  | PARRISH, Micah     | 12 | 11 | 328 | 27.3 | 36  | 96    | .375 | 17  | 55    | .309 | 27  | 34  | .794 | 14  | 35   | 49   | 4.1  | 40  | 3  | 17  | 14  | 5   | 14  | 116 | 9.7  |
| 12  | TRAMMELL, Darrion  | 11 | 2  | 277 | 25.2 | 31  | 86    | .360 | 13  | 44    | .295 | 17  | 22  | .773 | 5   | 21   | 26   | 2.4  | 13  | 0  | 28  | 14  | 1   | 6   | 92  | 8.4  |
| 05  | BUTLER, Lamont     | 12 | 12 | 336 | 28.0 | 36  | 96    | .375 | 9   | 28    | .321 | 14  | 33  | .424 | 9   | 18   | 27   | 2.3  | 32  | 1  | 41  | 18  | 1   | 18  | 95  | 7.9  |
| 25  | SAUNDERS, Elijah   | 12 | 11 | 268 | 22.3 | 29  | 62    | .468 | 12  | 32    | .375 | 5   | 6   | .833 | 16  | 31   | 47   | 3.9  | 26  | 0  | 10  | 13  | 5   | 8   | 75  | 6.3  |
| 04  | PAL, Jay           | 12 | 1  | 181 | 15.1 | 21  | 40    | .525 | 5   | 12    | .417 | 19  | 27  | .704 | 13  | 28   | 41   | 3.4  | 17  | 0  | 6   | 10  | 7   | 3   | 66  | 5.5  |
| 21  | BYRD, Miles        | 10 | 0  | 148 | 14.8 | 19  | 46    | .413 | 7   | 24    | .292 | 8   | 10  | .800 | 4   | 20   | 24   | 2.4  | 19  | 0  | 7   | 9   | 5   | 12  | 53  | 5.3  |
| 40  | HEIDE, Miles       | 12 | 1  | 108 | 9.0  | 10  | 15    | .667 | 0   | 1     | .000 | 2   | 9   | .222 | 10  | - 11 | 21   | 1.8  | 16  | 0  | 1   | 5   | 6   | 1   | 22  | 1.8  |
| 11  | JOHNSON, Demarshay | 3  | 0  | 20  | 6.7  | 1   | 3     | .333 | 0   | 0     | .000 | 0   | 0   | .000 | 1   | 1    | 2    | 0.7  | 4   | 0  | 1   | 2   | 0   | 0   | 2   | 0.7  |
| 08  | LAWIN, Cam         | 1  | 0  | 1   | 1.0  | 0   | 0     | .000 | 0   | 0     | .000 | 0   | 0   | .000 | 0   | 0    | 0    | 0.0  | 0   | 0  | 0   | 0   | 0   | 0   | 0   | 0.0  |
| 02  | ALGER, Cade        | 1  | 0  | 2   | 2.0  | 0   | 0     | .000 | 0   | 0     | .000 | 0   | 0   | .000 | 0   | 0    | 0    | 0.0  | 0   | 0  | 0   | 1   | 0   | 0   | 0   | 0.0  |
| 10  | DAVIS, BJ          | 2  | 0  | 5   | 2.5  | 0   | 0     | .000 | 0   | 0     | .000 | 0   | 0   | .000 | 0   | 0    | 0    | 0.0  | 0   | 0  | 0   | 0   | 0   | 0   | 0   | 0.0  |
|     | TEAM               |    |    |     |      |     |       |      |     |       |      |     |     |      | 20  | 22   | 42   | 3.5  | 0   |    |     | 7   |     |     | 0   |      |
| SAN | DIEGO STATE        | 12 |    |     |      | 309 | 702   | .440 | 89  | 255   | .349 | 179 | 251 | .713 | 137 | 301  | 438  | 36.5 | 208 | 4  | 144 | 134 | 40  | 83  | 886 | 73.8 |
| OPP | ONENTS             | 12 |    |     |      | 306 | 702   | .436 | 88  | 283   | .311 | 162 | 232 | .698 | 120 | 289  | 409  | 34.1 | 218 | 5  | 165 | 137 | 44  | 81  | 862 | 71.8 |

| SCORE BY PERIODS: | l st | 2nd | 01 | lotal |
|-------------------|------|-----|----|-------|
| SAN DIEGO STATE   | 411  | 460 | 15 | -886  |
| OPPONENTS         | 404  | 446 | 12 | -862  |

## **TEAM GAME-BY-GAME**

| at (17/15) SDSU  | 12 5<br>7 2  11 3<br>6 2  11 3<br>12 4  5 7 3 3 | 37-46 83<br>35-22 57<br>28-37 65<br>33-41 74<br>47-41 88<br>39-37 76 |
|--|---|--|
| at Brigham Young 11/10 26-61 .426 10-27 .370 12-16 .750 12-30 42 19 13 14  at (rv/rv) SDSU H 28-58 .483 9-24 .375 23-30 .767 12-22 34 19 20 18 Long Beach State 11/14 27-54 .500 7-17 .412 15-20 .750 3-21 24 25 10 18  (rv/rv) SDSU N 29-56 .518 6-14 .429 15-23 .652 13-27 40 14 19 9 vs. (rv/rv) Saint Mary's 11/17 21-61 .344 6-24 .250 6-14 .429 16-17 33 17 10 10  (rv/rv) SDSU N 30-69 .435 9-22 .409 31-41 .756 17-25 42 19 19 8 vs. Washington 11/19 36-68 .529 7-23 .304 18-21 .857 8-27 35 27 27 13 | 6 2 11 3 12 4 5 7 3 3                           | 33-41 74<br>47-41 88<br>39-37 76                                     |
| Long Beach State 11/14 27-54 .500 7-17 .412 15-20 .750 3-21 24 25 10 18  (rv/rv) SDSU N 29-56 .518 6-14 .429 15-23 .652 13-27 40 14 19 9 vs. (rv/rv) Saint Mary's 11/17 21-61 .344 6-24 .250 6-14 .429 16-17 33 17 10 10  (rv/rv) SDSU N 30-69 .435 9-22 .409 31-41 .756 17-25 42 19 19 8 vs. Washington 11/19 36-68 .529 7-23 .304 18-21 .857 8-27 35 27 27 13  (rv/rv) SDSU N 20-57 .351 5-19 .263 31-37 .838 7-31 38 15 7 5   | 12 4<br>5 7<br>3 3                              | 39-37 76   |
| vs. (rv/rv) Saint Mary's     11/17     21-61     .344     6-24     .250     6-14     .429     16-17     33     17     10     10       (rv/rv) SDSU     N     30-69     .435     9-22     .409     31-41     .756     17-25     42     19     19     8       vs. Washington     11/19     36-68     .529     7-23     .304     18-21     .857     8-27     35     27     27     13       (rv/rv) SDSU     N     20-57     .351     5-19     .263     31-37     .838     7-31     38     15     7     5          | 3 3   | 34-45 79   |
| vs. Washington 11/19 36-68 .529 7-23 .304 18-21 .857 8-27 35 27 27 13 (rv/rv) SDSU N 20-57 .351 5-19 .263 31-37 .838 7-31 38 15 7 5  |   | 33-21 54   |
|  | 10 4<br>7 2                                     | 43-42-15 100<br>40-45-12 97  |
|  | 8 1<br>3 1                                      | 39-24-13 76<br>34-29-4 67  |
| at (rv/rv) SDSU H 26-57 .456 8-25 .320 11-16 .688 12-33 45 15 17 14 Point Loma Nazarene 11/27 17-58 .293 9-33 .273 8-9 .889 9-22 31 17 11 12   | 8 3<br>6 3                                      | 41-30 71<br>26-25 51   |
| (rv/rv) SDSU     A     26-63     .413     8-21     .381     3-4     .750     14-29     43     11     15     10       at UC San Diego     12/1     23-58     .397     10-29     .345     6-7     .857     5-23     28     10     12     4   | 2 4<br>5 4                                      | 30-33 63<br>31-31 62   |
| (25/rv) SDSU A 25-62 .403 8-25 .320 15-24 .625 13-19 32 22 10 6 at Grand Canyon 12/5 24-50 .480 8-25 .320 23-31 .742 10-30 40 21 13 13   | 10 1<br>6 5                                     | 28-45 73<br>35-44 79   |
| at (25/rv) SDSU H 18-47 .383 8-20 .400 19-22 .864 5-26 31 20 11 13 UC Irvine 12/9 23-57 .404 7-21 .333 9-15 .600 10-24 34 19 9 12  | 6 3<br>6 1                                      | 33-30 63<br>24-38 62   |
| at (rv/rv) SDSU H 33-72 .458 7-23 .304 18-20 .900 19-31 50 14 12 13 Saint Katherine 12/19 19-58 .328 10-28 .357 9-9 1.000 5-20 25 16 10 18   | 8 4<br>4 2                                      | 52-39 91<br>22-35 57   |
| at (rv/rv) SDSU H 27-60 .450 8-27 .296 12-19 .632 8-25 33 20 14 7 Stanford 12/21 20-49 .408 3-20 .150 17-19 .895 6-26 32 17 11 16  | 9 3<br>3 2                                      | 34-40 74<br>32-24 60   |
| (rv/rv) SDSU A 32-64 .500 8-25 .320 12-16 .750 8-25 33 17 9 11 at (13/16) Gonzaga 12/29 25-59 .424 5-19 .263 19-25 .760 11-24 35 13 14 13  | 5 3<br>7 2                                      | 38-46 84<br>37-37 74   |
| at (rv/rv) SDSU H 30-57 .526 5-22 .227 9-12 .750 8-31 39 13 13 12<br>Fresno State 1/3 19-55 .345 4-15 .267 5-15 .333 9-19 28 17 7 12   | 4 6<br>4 1                                      | 39-35 74<br>26-21 47   |
| at (rv/rv) SDSU H 22-48 .458 5-16 .313 23-30 .767 11-27 38 17 8 17 UNLV 1/6 23-58 .397 8-30 .267 7-12 .583 11-17 28 24 10 14   | 9 3<br>7 3                                      | 35-37 72<br>25-36 61   |
| (19/19) SDSU A 27-57 .474 6-18 .333 21-29 .724 13-24 37 19 10 8 at San Jose State 1/9 23-54 .426 9-27 .333 23-25 .920 8-20 28 23 13 10   | 4 4<br>3 0                                      | 42-39 81<br>41-37 78   |
| (19/19) SDSU A 26-64 .406 7-22 .318 11-20 .550 8-29 37 22 15 13 at (rv/rv) New Mexico 1/13 30-68 .441 7-24 .292 21-31 .677 14-33 47 18 12 10   | 6 1<br>8 14                                     | 37-33 70<br>40-48 88   |
| at (rv/24) SDSU H 22-53 .415 5-21 .238 22-34 .647 20-24 44 17 6 12 (rv/rv) Nevada 1/17 23-51 .451 6-23 .261 7-17 .412 7-18 25 25 11 14   | 8 3<br>8 3                                      | 38-33 71<br>24-35 59   |
| (rv/24) SDSU A 22-51 .431 6-24 .250 16-19 .842 8-26 34 19 6 13 at (rv/) Boise State 1/20 22-56 .393 9-24 .375 14-20 .700 10-22 32 17 11 12   | 4 4<br>6 1                                      | 31-35 66<br>34-33 67   |
| at (rv/rv) SDSU H 32-65 .492 8-30 .267 9-13 .692 6-23 29 15 13 2<br>Wyoming 1/23 23-57 .404 9-25 .360 10-11 .909 10-29 39 14 8 15  | 10 6<br>1 1                                     | 34-47 81<br>32-33 65   |
| (rv/rv) SDSU A 27-60 .450 10-23 .435 7-7 1.000 12-19 31 16 14 15 at (rv/rv) Colorado State 1/30 28-52 .538 7-21 .333 16-22 .727 7-21 28 11 18 10   | 8 2<br>11 3                                     | 29-42 71<br>37-42 79   |

## **TEAM GAME-BY-GAME**

| Opponent                              | Site/Date  | FG-FGA         | Pct          | 3P-3PA       | Pct          | FT-FTA         | Pct          | Off-Def        | Tot      | PF       | AT       | то       | ST | BS     | 1st-2nd        | Pts      |
|---------------------------------------|------------|----------------|--------------|--------------|--------------|----------------|--------------|----------------|----------|----------|----------|----------|----|--------|----------------|----------|
| at (rv/rv) SDSU<br>(17/17) Utah State | H<br>2/3   | 26-55<br>25-61 | .473<br>.410 | 9-20<br>6-23 | .450<br>.261 | 20-28<br>11-13 | .714<br>.846 | 12-27<br>10-20 | 39<br>30 | 13<br>21 | 10<br>15 | 11<br>12 | 8  | 5<br>4 | 42-39<br>36-31 | 81<br>67 |
| SDSU<br>at Air Force                  | A<br>2/6   |                |              |              |              |                |              |                |          |          |          |          |    |        |                |          |
| SDSU<br>at Nevada                     | A<br>2/9   |                |              |              |              |                |              |                |          |          |          |          |    |        |                |          |
| at SDSU<br>Colorado State             | H<br>2/13  |                |              |              |              |                |              |                |          |          |          |          |    |        |                |          |
| at SDSU<br>New Mexico                 | H<br>2/16  |                |              |              |              |                |              |                |          |          |          |          |    |        |                |          |
| SDSU<br>at Utah State                 | A<br>2/20  |                |              |              |              |                |              |                |          |          |          |          |    |        |                |          |
| SDSU<br>at Fresno State               | A<br>2/24  |                |              |              |              |                |              |                |          |          |          |          |    |        |                |          |
| at SDSU<br>San Jose State             | H<br>2/27  |                |              |              |              |                |              |                |          |          |          |          |    |        |                |          |
| SDSU<br>at UNLV                       | A<br>3/5   |                |              |              |              |                |              |                |          |          |          |          |    |        |                |          |
| at SDSU<br>Boise State                | H<br>3/9   |                |              |              |              |                |              |                |          |          |          |          |    |        |                |          |
| SDSU<br>vs. TBD                       | N<br>3/14  |                |              |              |              |                |              |                |          |          |          |          |    |        |                |          |
| SDSU<br>vs. TBD                       | N<br>3/165 |                |              |              |              |                |              |                |          |          |          |          |    |        |                |          |
| SDSU<br>vs. TBD                       | N<br>3/16  |                |              |              |              |                |              |                |          |          |          |          |    |        |                |          |

## INDIVIDUAL GAME-BY-GAME (POINTS/REBOUNDS/ASSISTS)

|                     | 0               | 2             | 3                | .4         | . 5              | 8            | 10          | _ 11                     | 12                  | 13              | 14              | 21            | 24              | 25                 | 32             | 40             | 42           |
|---------------------|-----------------|---------------|------------------|------------|------------------|--------------|-------------|--------------------------|---------------------|-----------------|-----------------|---------------|-----------------|--------------------|----------------|----------------|--------------|
| Opponent            | Magoon<br>Gwath | Cade<br>Alger | Micah<br>Parrish | Jay<br>Pal | Lamont<br>Butler | Cam<br>Lawin | BJ<br>Davis | Demarshay<br>Johnson Jr. | Darrion<br>Trammell | Jaedon<br>LeDee | Reese<br>Waters | Miles<br>Byrd | Ryan<br>Schwarz | Elijah<br>Saunders | Desai<br>Lopez | Miles<br>Heide | Ryan<br>Radd |
| CAL STATE FULLERTON | INJ             | INJ           | 17/6/3           | 3/1/1      | 8/4/7            | 0/0/1        | 0/0/0       | 0/2/0                    | INJ                 | 27/10/1         | 15/3/3          | 1/3/2         | 0/0/0           | 9/5/1              | DNP            | 3/5/0          | DNP          |
| at Brigham Young    | DNT             | DNT           | 5/6/1            | 2/2/1      | 9/0/3            | DNP          | 0/0/0       | INJ                      | 7/1/0               | 21/7/1          | 15/4/2          | INJ           | DNP             | 6/4/2              | DNT            | 0/1/0          | DNT          |
| LONG BEACH STATE    | INJ             | INJ           | 13/5/2           | 2/2/3      | 14/2/4           | DNP          | 0/0/0       | INJ                      | 4/2/6               | 27/11/2         | 15/2/1          | INJ           | INJ             | 11/6/0             | DNP            | 2/2/2          | DNP          |
| #vs. Saint Mary's   | DNT             | 0/0/0         | 11/5/4           | 2/2/0      | 8/3/3            | 0/0/0        | 0/0/0       | INJ                      | 4/2/4               | 25/8/2          | 19/4/2          | 2/2/4         | DNT             | 4/5/0              | DNT            | 4/4/0          | DNT          |
| #vs. Washington     | DNT             | DNP           | 15/1/3           | 5/1/1      | 7/3/4            | DNP          | DNP         | INJ                      | 3/3/4               | 34/17/3         | 13/0/2          | 5/2/1         | DNT             | 16/8/1             | DNT            | 2/2/0          | DNT          |
| ^vs. California     | INJ             | DNP           | 8/3/1            | 2/3/0      | 1/4/1            | DNP          | DNP         | DNP                      | 9/3/1               | 19/7/2          | 24/7/0          | 4/3/0         | INJ             | 7/5/2              | DNT            | 2/0/0          | DNT          |
| POINT LOMA NAZARENE | INJ             | 0/0/0         | 5/5/4            | 6/3/1      | 10/3/3           | 0/0/0        | 2/0/0       | 0/1/0                    | 8/3/5               | 15/13/0         | 14/4/2          | 3/1/0         | INJ             | 4/4/2              | 0/0/0          | 4/1/0          | DNP          |
| at UC San Diego     | INJ             | DNP           | 15/10/1          | 0/2/0      | 10/2/5           | DNP          | DNP         | DNP                      | 4/3/5               | 13/10/2         | 4/4/0           | INJ           | DNP             | 13/5/1             | DNP            | 4/1/1          | DNP          |
| at Grand Canyon     | INJ             | DNT           | 10/3/1           | 2/2/1      | 6/1/6            | DNP          | DNP         | 0/2/0                    | 11/1/1              | 24/10/0         | 11/4/1          | 2/3/0         | DNP             | 5/2/0              | DNT            | 2/1/0          | DNT          |
| UC IRVINE           | INJ             | INJ           | 14/5/3           | 15/4/2     | 2/1/2            | DNP          | DNP         | 2/0/1                    | 10/2/1              | INJ             | 11/12/1         | 2/0/0         | DNP             | 7/4/2              | DNP            | 0/3/0          | DNP          |
| SAINT KATHERINE     | INJ             | 2/2/1         | 7/2/1            | 10/3/0     | 6/1/3            | 6/0/0        | 5/2/1       | 2/8/0                    | 10/0/0              | 17/6/0          | 15/1/2          | 3/6/1         | 0/1/0           | 4/3/3              | 0/1/0          | 4/9/0          | DNP          |
| STANFORD            | INJ             | DNP           | 10/5/3           | 6/2/0      | 18/0/4           | DNP          | DNP         | 0/0/0                    | 6/1/2               | 16/4/2          | 8/3/3           | 8/2/0         | DNP             | 2/5/0              | DNP            | 0/7/0          | DNP          |
| at Gonzaga          | INJ             | DNP           | 2/1/1            | 4/4/0      | 4/2/1            | DNP          | DNP         | DNP                      | 17/1/1              | 20/7/3          | 22/5/2          | 9/4/0         | DNP             | 4/5/1              | DNT            | 2/2/0          | DNT          |
| *FRESNO STATE       | INJ             | 0/0/0         | 11/7/2           | 6/6/2      | 11/1/4           | 0/1/0        | 1/2/0       | 0/0/0                    | 9/4/0               | 21/1/2          | 0/2/0           | 3/2/2         | 0/0/0           | 7/4/1              | DNP            | 5/4/0          | DNP          |
| *UNLV               | DND             | DNP           | 14/2/0           | 7/6/0      | 5/0/3            | DND          | DNP         | 0/0/0                    | 10/2/1              | 20/11/0         | 4/3/2           | 7/4/0         | DNP             | 5/2/2              | DNP            | 0/2/0          | DNP          |
| *at San Jose State  | DND             | DNP           | 13/1/3           | 10/9/0     | 16/2/1           | DNT          | DNP         | DNP                      | 0/0/2               | 31/10/2         | 7/1/1           | 0/3/0         | DNP             | 2/5/1              | DND            | 2/1/0          | DNT          |
| *at New Mexico      | DND             | DNP           | 6/5/1            | 4/4/0      | 7/0/5            | DNT          | DNP         | DNP                      | 12/2/3              | 15/6/4          | 6/9/0           | 13/3/0        | DNT             | 5/4/2              | DNT            | 2/2/0          | DNT          |
| *NEVADA             | DND             | DNP           | 8/3/2            | 8/10/0     | 10/4/3           | DNP          | DNP         | DNP                      | DND                 | 22/12/0         | 14/7/1          | 7/3/0         | DNP             | 2/2/0              | DNP            | 0/0/0          | DNP          |
| *at Boise State     | DND             | DNP           | 7/5/0            | 6/3/0      | 9/4/2            | DNT          | DNP         | 0/0/0                    | 9/6/2               | 13/8/1          | 10/3/1          | 4/1/0         | DNP             | 3/4/0              | DNT            | 5/0/0          | DNT          |
| *WYOMING            | DND             | DNP           | 9/3/2            | 0/1/1      | 23/5/4           | DNP          | DNP         | 2/0/0                    | 12/3/1              | 17/7/1          | 6/0/0           | 3/1/2         | DNP             | 9/5/2              | DNP            | 0/1/0          | DND          |
| *at Colorado State  | DND             | DNT           | 9/3/0            | 2/0/1      | 16/5/4           | DNP          | DNP         | DNP                      | 3/3/4               | 13/7/2          | 17/4/0          | 9/2/2         | DNP             | 2/3/1              | DNT            | 0/1/0          | DNT          |
| *UTAH STATE         | DND             | DNP           | 14/2/0           | 16/7/0     | 7/2/4            | DNP          | DNP         | DNP                      | 12/2/3              | 16/9/2          | 7/2/1           | 0/4/0         | DN[             | 8/1/0              | DNP            | 1/4/0          | DND          |
| *                   |                 |               |                  |            |                  |              |             |                          |                     |                 |                 |               |                 |                    |                |                |              |

\*at Air Force

\*at Nevada

\*COLORADO STATE \*NEW MEXICO

\*at Utah State

\*at Fresno State

\*SAN JOSE STATE

\*at UNLV

\*BOISE STATE

+vs. (MWC-QF)

+vs. MWC-SF)

+vs. (MWC-CH)

Red indicates players started. CD — Did Not Play-Coach's Decision. DND - Did Not Dress. DNT - Did Not Travel. INJ — Did Not Play-Injured. SUSP - Suspension. Caps denotes home game. # - Continental Tires Main Event (T-Mobile Arena; Las Vegas, Nev.). ^ - SoCal Showcase (The Pavillion; San Juan Capistrano, Calif.). \* - Mountain West Game. + - Mountain West Men's Basketball Championship (Thomas & Mack Center; Las Vegas, Nevada).

### STARTING LINEUPS

| F     | F        | G        | G        | G      | W-L  | Record As SDSU Starter | Season | Career* |
|-------|----------|----------|----------|--------|------|------------------------|--------|---------|
| LeDee | Saunders | Waters   | Parrish  | Butler | 13-5 | Lamont Butler          | 17-5   | 68-19   |
| LeDee | Saunders | Trammell | Parrish  | Butler | 2-0  | Miles Heide            | 1-0    | 1-0     |
| Heide | Saunders | Waters   | Parrish  | Butler | 1-0  | Jaedon LeDee           | 16-5   | 17-5    |
| LeDee | Pal      | Waters   | Trammell | Butler | 1-0  | Jay Pal                | 1-0    | 1-0     |
|       |          |          |          |        |      | Micah Parrish          | 16-5   | 17-5    |
|       |          |          |          |        |      | Elijah Saunders        | 16-5   | 16-5    |
|       |          |          |          |        |      | Darrion Trammell       | 3-0    | 33-8    |

<sup>\* -</sup> Aztec career

Reese Waters

15-5

15-5

# **INDIVIDUAL SUPERLATIVES**

| Category                                    | San Diego State   | Opponent  |
|---|---|---|
| Points Scored                               | 34, Jaedon LeDee vs. Washington (11-19-23)                          | 26, Jalen House, New Mexico* (1-13-24)                        |
| Field Goals                                 | 10 - 3x; last: Lamont Butler vs. Wyoming* (1-23-24)                 | 9 - 2x; last: Jaylon Tyson, California (11-25-23)             |
| Field Goals Attempted                       | 20, Jaedon LeDee vs. Washington (11-19-23)                          | 21, Jaylon Tyson, California (11-25-23)                       |
| Highest FG Percentage (min. 5 made)         | 1.000 (5-of-5), Jay Pal vs. Utah State* (2-3-24)                    | .727 (8-of-11), Nique Clifford, Colorado State* (1-30-24)     |
| Highest FG Percentage (min. 10 made)        | .714 (10-14), Lamont Butler vs. Wyoming* (1-23-24)                  |   |
| 3-Point Field Goals Made                    | 5, Micah Parrish vs. Cal State Fullerton (11-6-23)                  | 5 -3x; last: Sam Griffin, vs. Wyoming* (1-23-24)              |
| 3-Point Field Goals Attempted               | 8 - 2x; last: Micah Parrish at Colorado State* (1-30-24)            | 11, Moses Wood, Washington (11-19-23)                         |
| 3-Point Field Goal Percentage (min. 4 made) | .833 (5-of-6), Micah Parrish vs. Cal State Fullerton (11-6-23)      | .714 (5-of-7), Luke Smith, Point Loma Nazarene (11-27-23)     |
| 3-Point Field Goal Percentage (min. 5 made) | .833 (5-of-6), Micah Parrish vs. Cal State Fullerton (11-6-23)      | .714 (5-of-7), Luke Smith, Point Loma Nazarene (11-27-23)     |
| Free Throws                                 | 14 - 2x; last: Jaedon LeDee at San Jose State (1-9-24)              | 9, Ray Harrison, Grand Canyon (12-5-23)                       |
| Free Throws Attempted                       | 19, Jaedon LeDee at San Jose State (1-9-24)                         | 10 - 3x; last: Joel Scott, Colorado State* (1-30-24)          |
| Free Throw Percentage (min. 7 made)         | 1.000 (10-of-10) - 2x; last: Reese Waters vs. California (11-25-23) | 1.000 (8-of-8) - 2x; last: Jalen House, New Mexico* (1-13-24) |
| Free Throw Percentage (min. 10 made)        | 1.000 (10-of-10) - 2x; last: Reese Waters vs. California (11-25-23) |   |
| Offensive Rebounds                          | 9, Jaedon LeDee vs. Washington (11-19-23)                           | 9, JT Toppin, New Mexico* (1-13-24)                           |
| Defensive Rebounds                          | 12, Reese Waters vs. UC Irvine (12-9-23)                            | 10, Fardaws Aimaq, California (11-25-23)                      |
| Total Rebounds                              | 17, Jaedon LeDee vs. Washington (11-19-23)                          | 18, Fardaws Aimaq, California (11-25-23)                      |
| Assists                                     | 7, Lamont Butler vs. Cal State Fullerton (11-6-23)                  | 13, Paul Mulcahy, Washington (11-19-23)                       |
| Blocked Shots                               | 4, Elijah Saunders vs. Saint Mary's (11-17-23)                      | 5 - 2x; last: JT Toppin, Nelly Joseph, New Mexico* (1-13-24)  |
| Steals                                      | 5, Lamont Butler vs. Washington (11-19-23)                          | 4 - 4x; last: Nique Clifford, Colorado State* (1-30-24)       |
| Minutes Played                              | 42:22, Jaedon LeDee vs. California (11-25-23)                       | 42:28, Sahvir Wheeler, Washington (11-19-23)                  |

# **TEAM SUPERLATIVES**

|  |   | _                             |   |  |
|--|---|-------------------------------|---|--|
| SDSU High                                | SDSU Low                                | Category                      | Opponent High                             | Opponent Low                                 |
| 100, vs. Washington (11-19-23)           | 63 - 2x; last: vs. UC Irvine (12-9-23)  | Points Scored                 | 97, Washington (11-19-23)                 | 47, Fresno State* (1-3-24)                   |
| 33, vs. Saint Katherine (12-19-23)       | 18, vs. UC Irvine (12-9-23)             | Field Goals                   | 36, Washington (11-19-23)                 | 17, Point Loma Nazarene (11-27-23)           |
| 72, vs. Saint Katherine (12-19-23)       | 47, vs. UC Irvine (12-9-23)             | Field Goals Attempted         | 72, California (11-25-23)                 | 49, Stanford (12-21-23)                      |
| .526, vs. Fresno State* (1-3-24)         | .351, vs. California (11-25-23)         | FG Percentage                 | .538, Colorado State* (1-30-24)           | .293, Point Loma Nazarene (11-27-23)         |
| 10, at Colorado State* (1-30-24)         | 5 - 5x; last: vs. Nevada* (1-17-24)     | 3-Point Field Goals Made      | 10 - 3x; last: Saint Katherine (12-19-23) | 3, Stanford (12-21-23)                       |
| 31, vs. Cal State Fullerton (11-6-23)    | 14, vs. Saint Mary's (11-17-23)         | 3-Point Field Goals Attempted | 38, California (11-25-23)                 | 15, Fresno State* (1-3-24)                   |
| .450, vs. Utah State* (2-3-24)           | .227, vs. Fresno State* (1-3-24)        | 3-Point Field Goal Percentage | .412, Long Beach State (11-14-23)         | .150, Stanford (12-21-23)                    |
| 31 - 2x; last: vs. California (11-25-23) | 3, at UC San Diego (12-1-23)            | Free Throws Made              | 23- 2x; last: San Jose State* (1-9-24)    | 5, Fresno State* (1-3-24)                    |
| 41, vs. Washington (11-19-23)            | 4, at UC San Diego (12-1-23)            | Free Throws Attempted         | 31 - 2x; last: New Mexico* (1-13-24)      | 7, UC San Diego (12-1-23)                    |
| 1.000, at Colorado State* (1-30-24)      | .550, at New Mexico* (1-13-24)          | Free Throw Percentage         | 1.000, Saint Katherine (12-19-23)         | .333, Fresno State* (1-3-24)                 |
| 20, vs. Nevada* (1-17-24)                | 5, vs. UC Irvine (12-9-23)              | Offensive Rebounds            | 21, California (11-25-23)                 | 3, Long Beach State (11-14-23)               |
| 33, vs. Point Loma Nazarene (11-27-23)   | 22, vs. Long Beach State (11-14-23)     | Defensive Rebounds            | 33, New Mexico* (1-13-24)                 | 17 - 2x; last: UNLV* (1-6-24)                |
| 50, vs. Saint Katherine (12-19-23)       | 29, vs. Wyoming* (1-23-24)              | Total Rebounds                | 52, California (11-25-23)                 | 24, Long Beach State (11-14-23)              |
| 22 - 2x: last: at New Mexico* (1-13-24)  | 11, at UC San Diego (12-1-23)           | Fouls                         | 27, Washington (11-19-23)                 | 10, UC San Diego (12-1-23)                   |
| 1 - 4x; last: at Boise State* (1-20-24)  | 0 - 18x; last: vs. Utah State* (2-3-24) | Fouled Out                    | 2 - 3x; last: UNLV* (1-6-24)              | 0 - 12x; last: Colorado State* (1-30-24)     |
| 20, vs. Long Beach State (11-14-23)      | 6 - 2x; last: at Boise State* (1-20-24) | Assists                       | 27, Washington (11-19-23)                 | 7 - 2x; last: Fresno State* (1-3-24)         |
| 18, vs. Long Beach State (11-14-23)      | 2, vs. Wyoming* (1-23-24)               | Turnovers                     | 18 - 3x; last: Saint Katherine (12-19-23) | 4, UC San Diego (12-1-23)                    |
| 7, vs. Saint Mary's (11-17-23)           | 1 - 3x; last: at New Mexico* (1-13-24)  | Blocked Shots                 | 14, New Mexico* (1-13-24)                 | O, San Jose State* (1-9-24)                  |
| 12, vs. Cal State Fullerton (11-6-23)    | 2, at UC San Diego (12-1-23)            | Steals                        | 12, Long Beach State (11-14-23)           | 3 - 4x; last: San Jose State* (1-9-24)       |
|  | •                                       |                               | · •                                       |  |
| 52 (1st), vs. Saint Katherine (12-19-23) | 24 (1st), vs. California (11-25-23)     | Points/Half                   | 48 (2nd), New Mexico* (1-13-24)           | 21 - 2x: last: (2nd), Fresno State* (1-3-24) |
| .667 (2nd), vs. Wyoming* (1-23-24)       | .222 (2nd), vs. California (11-25-23)   | FG Percentage/Half            | .600 (2nd), Grand Canyon (12-5-23)        | .241 (1st), Point Loma Nazarene (11-27-23)   |
| 5, vs. Long Beach State (11-14-23)       | 2 - 3x; last: at Boise State* (1-20-24) | Double-Figure Scorers         | 5 - 2x; last: Washington (11-19-23)       | 1, Fresno State* (1-3-24)                    |
| +25, vs. Saint Katherine (12-19-23)      | -14, vs. California (11-25-23)          | Rebound Margin                | +14, California (11-25-23)                | -25, Saint Katherine (12-19-23)              |
| +30, vs. Saint Katherine (12-19-23)      | -8, at Colorado State* (1-30-24)        | Halftime Scoring Margin       | 8, Colorado State* (1-30-24)              | -30, Saint Katherine (12-19-23)              |

# **BIGGEST LEADS/TIME IN LEAD/SPECIALTY STATISTICS**

|         |                     |   |            | SDSU Big | Opp Big |      |    | SDSU in | Opp in |       | Po | int | Off | TOs | 2nd | Ch. | Bei | nch |
|---------|---------------------|---|------------|----------|---------|------|----|---------|--------|-------|----|-----|-----|-----|-----|-----|-----|-----|
| Date    | Opponent            | S | DSU Result | Lead     | Lead    | Ties | LC | Lead    | Lead   | Tied  | SD | Орр | SD  | Орр | SD  | Орр | SD  | Орр |
| Nov. 6  | CAL STATE FULLERTON | W | 83-57      | 27       | 0       | 1    | 0  | ! 39:18 | 0:00   | 0:42  | 36 | 30  | 22  | 16  | 7   | 12  | 7   | 17  |
| Nov. 10 | at Brigham Young    | L | 65-74      | 7        | 11      | 6    | 9  | 16:49   | 20:07  | 3:04  | 22 | 26  | 10  | 11  | 8   | 6   | 9   | 42  |
| Nov. 14 | LONG BEACH STATE    | W | 88-76      | 16       | 0       | 1    | 0  | ! 38:19 | 0:00   | 1:41  | 38 | 34  | 19  | 20  | 13  | 5   | 8   | 27  |
| Nov. 17 | #vs. Saint Mary's   | W | 79-54      | 28       | 6       | 6    | 8  | 22:38   | 14:01  | 3:21  | 44 | 30  | 11  | 11  | 12  | 11  | 12  | 11  |
| Nov. 19 | #vs. Washington     | W | ot-100-97  | 12       | 7       | 11   | 13 | 22:45   | 15:46  | 6:29  | 28 | 46  | 22  | 13  | 17  | 12  | 15  | 17  |
| Nov. 25 | ^vs. California     | W | ot-76-67   | 12       | 5       | 7    | 5  | 35:34   | 2:58   | 6:28  | 14 | 26  | 15  | 8   | 7   | 8   | 17  | 11  |
| Nov. 27 | POINT LOMA NAZARENE | W | 71-51      | 26       | 4       | 0    | 1  | ! 35:30 | 3:06   | 1:24  | 36 | 14  | 14  | 4   | 4   | 5   | 23  | 8   |
| Dec. 1  | at UC San Diego     | W | 63-62      | 2        | 14      | 6    | 3  | 0:28    | 35:38  | 3:54  | 32 | 18  | 10  | 13  | 13  | 0   | 8   | 10  |
| Dec. 5  | at Grand Canyon     | L | 73-79      | 3        | 13      | 7    | 10 | 4:17    | 32:58  | 2:45  | 20 | 26  | 11  | 5   | 9   | 16  | 17  | 3   |
| Dec. 9  | UC IRVINE           | W | 63-62      | 16       | 6       | 4    | 5  | 24:05   | 13:10  | 2:45  | 18 | 30  | 10  | 13  | 9   | 20  | 29  | 26  |
| Dec. 19 | SAINT KATHERINE     | W | 91-57      | 37       | 7       | 1    | 1  | 34:15   | 4:34   | 1:11  | 46 | 12  | 33  | 2   | 19  | 2   | 42  | 4   |
| Dec. 21 | STANFORD            | W | 74-60      | 15       | 5       | 9    | 10 | 22:52   | 11:16  | 5:52  | 32 | 28  | 15  | 6   | 10  | 4   | 20  | 10  |
| Dec. 29 | at Gonzaga          | W | 84-74      | 15       | 8       | 8    | 6  | ! 24:11 | 12:49  | 3:00  | 40 | 36  | 21  | 19  | 10  | 11  | 32  | 11  |
| Jan. 3  | *FRESNO STATE       | W | 74-47      | 31       | 2       | 0    | 3  | ! 38:33 | 0:39   | 0:48  | 38 | 30  | 18  | 12  | 9   | 9   | 24  | 15  |
| Jan. 6  | *UNLV               | W | 72-61      | 16       | 0       | 0    | 0  | ! 39:11 | 0:00   | 0:49  | 28 | 28  | 13  | 19  | 10  | 11  | 18  | 12  |
| Jan. 9  | *at San Jose State  | W | 81-78      | 8        | 3       | 14   | 15 | 23:08   | 8:42   | 8:10  | 38 | 24  | 14  | 6   | 18  | 9   | 12  | 9   |
| Jan.13  | *at New Mexico      | L | 70-88      | 12       | 22      | 1    | 3  | 13:16   | 25:00  | 11:44 | 32 | 38  | 11  | 16  | 12  | 15  | 31  | 18  |
| Jan. 17 | *NEVADA             | W | 71-58      | 16       | 2       | 2    | 1  | ! 36:22 | 1:57   | 1:41  | 30 | 28  | 19  | 12  | 18  | 15  | 15  | 10  |
| Jan. 20 | *at Boise State     | L | 66-67      | 3        | 10      | 4    | 10 | 3:01    | 34:47  | 2:12  | 24 | 22  | 12  | 11  | 8   | 8   | 24  | 10  |
| Jan. 23 | *WYOMING            | W | 81-65      | 18       | 5       | 7    | 14 | 25:47   | 8:31   | 5:42  | 34 | 22  | 19  | 0   | 3   | 9   | 17  | 2   |
| Jan. 30 | *at Colorado State  | L | 71-79      | 1        | 14      | 0    | 2  | 0:16    | 39:00  | 0:44  | 22 | 30  | 13  | 14  | 13  | 10  | 14  | 8   |
| Feb. 3  | *UTAH STATE         | W | 81-67      | 15       | 7       | 4    | 4  | ! 26:10 | 11:02  | 2:38  | 22 | 32  | 15  | 11  | 13  | 8   | 23  | 6   |

Caps denotes home game. ! - Game in which San Diego State never trailed in the second half. D - Game what was played during the day (tip prior to 5 p.m. local time). # - Continental Tire Main Event (T-Mobile Arena; Las Vegas, Nev.). ^ - SoCal Showcase (The Pavillion; San Juan Capistrano, Calif.). \* — Mountain West Game. + - Mountain West Men's Basketball Championship (Thomas & Mack Center; Las Vegas, Nevada).

### LARGEST LEADS/DEFICITS

| SEASON                             | MOUNTAIN WEST GAME   |   |
|------------------------------------|--|---|
| 30, vs. Saint Katherine (12-19-23) | 14, vs. Nevada (1-17-24)   |   |
| 9, vs. UC Irvine (12-9-23)         | 14, vs. Nevada (1-17-24)   |   |
|                                    |  |   |
| 8, at Colorado State (1-30-24)     | 8, at Colorado State (1-30-24)   |   |
| 8, at Colorado State (1-30-24)     | 8, at Colorado State (1-30-24)   |   |
| 1, at UC San Diego (12-1-23)       |  |   |
| 37, vs. Saint Katherine (12-19-23) | 31, vs. Fresno State (1-3-24)  |   |
| 16, vs. UC Irvine (12-9-23)        | 14, vs. Nevada (1-17-24)   |   |
| 12, at New Mexico (1-13-24)        | 12, at New Mexico (1-13-24)  |   |
| 14, at UC San Diego (12-1-23)      | 22, at New Mexico (1-13-24)  |   |
| 14, at UC San Diego (12-1-23)      | 14, at Colorado State (1-30-24)  |   |
| 14, at UC San Diego (12-1-23)      | 7 vs. Utah State (2-3-24)  |   |
|                                    | 30, vs. Saint Katherine (12-19-23) 9, vs. UC Irvine (12-9-23)  8, at Colorado State (1-30-24) 8, at Colorado State (1-30-24) 1, at UC San Diego (12-1-23) 37, vs. Saint Katherine (12-19-23) 16, vs. UC Irvine (12-9-23) 12, at New Mexico (1-13-24) 14, at UC San Diego (12-1-23) 14, at UC San Diego (12-1-23) | 30, vs. Saint Katherine (12-19-23)  8, at Colorado State (1-30-24)  1, at UC San Diego (12-1-23)  37, vs. Saint Katherine (12-19-23)  14, vs. Fresno State (1-3-24)  16, vs. UC Irvine (12-9-23)  17, at New Mexico (1-13-24)  18, at Colorado State (1-30-24)  19, at New Mexico (1-13-24)  10, at New Mexico (1-13-24)  11, at UC San Diego (12-1-23)  12, at New Mexico (1-13-24)  13, at Colorado State (1-30-24)  14, at UC San Diego (12-1-23)  14, at Colorado State (1-30-24) |

## LARGEST SAN DIEGO STATE RUNS (runs of at least 10-0)

| Date    | Opponent            | Run  | H Tin   | ne Elapsed | SDSU First<br>Scored | Opponent<br>Scored | SDSU<br>FGM-A | SDSU<br>3FG-A | SDSU<br>FTM-A | Opp.<br>FGM-A | Opp.<br>3FG-A | Opp.<br>FTM-A | San Diego State<br>Points By:          |
|---------|---------------------|------|---------|------------|----------------------|--------------------|---------------|---------------|---------------|---------------|---------------|---------------|--|
| Nov. 6  | CAL STATE FULLERTON | 14-0 | 1st     | 4:42       | 19:18                | 14:36              | 5-8           | 2-4           | 2-3           | 0-9           | 0-5           | 0-0           | LeDee 6, Saunders, 5, Waters 3         |
| Nov 14  | LONG BEACH STATE    | 10-0 | 1st     | 1:56       | 12:14                | 10:18              | 4-4           | 2-2           | 0-1           | 0-2           | 0-0           | 0-0           | Butler 5, Parrish 3, Pal 2             |
| Nov. 17 | #vs. Saint Mary's   | 11-0 | 2nd     | 3:28       | 16:38                | 13:10              | 4-5           | 1-1           | 2-2           | 0-4           | 0-3           | 0-1           | LeDee 8, Waters 3                      |
|         |                     | 14-0 | 2nd     | 3:47       | 6:49                 | 3:02               | 5-5           | 1-1           | 0-0           | 0-7           | 0-4           | 0-0           | LeDee 5, Trammell 3, Butler 2,         |
|         |                     |      |         |            |                      |                    |               |               |               |               |               |               | Saunders 2, Waters 2                   |
| Nov. 27 | POINT LOMA NAZARENE | 14-0 | 1st     | 3:59       | 17:35                | 13:36              | 6-7           | 4-4           | 0-0           | 0-6           | 0-5           | 0-0           | Waters 8, LeDee 5, Butler 3            |
|         |                     | 10-0 | 2nd     | 6:22       | 11:29                | 5:07               | 4-11          | 4-7           | 0-0           | 0-10          | 0-5           | 0-0           | Trammell 5, Waters 3, Butler 2         |
| Dec. 1  | at UC San Diego     | 13-0 | 2nd     | 5:13       | 6:57                 | 1:46               | 5-7           | 2-3           | 1-1           | 0-8           | 0-4           | 0-0           | Butler 8, Parrish 3, LeDee 2           |
| Dec. 9  | UC IRVINE           | 11-0 | 1st/2nd | 4:26       | 1:27/1st             | 17:01/2nd          | 3-6           | 1-2           | 2-2           | 0-8           | 0-5           | 0-0           | Saunders 7, Johnson Jr. 2, Trammell 2  |
| Dec. 19 | SAINT KATHERINE     | 20-0 | 1st     | 6:54       | 11:22                | 4:28               | 9-18          | 2-6           | 0-0           | 0-9           | 0-6           | 0-0           | Waters 8, Heide 4, Pal 4, LeDee 2,     |
|         |                     |      |         |            |                      |                    |               |               |               |               |               |               | Saunders 2                             |
|         |                     | 12-0 | 1st/2nd | 5:01       | 3:10/1st             | 18:09/2nd          | 3-6           | 0-1           | 6-7           | 0-5           | 0-1           | 0-0           | Waters 4, Butler 2, Pal 2, Saunders 2, |
|         |                     |      |         |            |                      |                    |               |               |               |               |               |               | Trammell 2                             |
| Dec. 21 | STANFORD            | 11-0 | 2nd     | 4:16       | 18:37                | 14:21              | 5-8           | 0-2           | 1-2           | 0-5           | 0-3           | 0-0           | LeDee 5, Waters 4, Butler 2            |
| Dec. 29 | at Gonzaga          | 10-0 | 1st     | 2:17       | 13:22                | 11:05              | 3-4           | 2-2           | 2-2           | 0-2           | 0-1           | 0-0           | Trammell 6, LeDee 2, Parrish 2         |
|         |                     | 11-0 | 1st/2nd | 2:55       | 1:25/1st             | 18:30/2nd          | 5-7           | 1-3           | 0-0           | 0-4           | 0-2           | 0-0           | Butler 4, Trammell 3, Saunders 2,      |
|         |                     |      |         |            |                      |                    |               |               |               |               |               |               | Waters 2                               |
| Jan. 3  | *FRESNO STATE       | 12-0 | 2nd     | 3:50       | 18:08                | 14:18              | 5-5           | 1-1           | 1-1           | 0-6           | 0-2           | 0-0           | Butler 7, LeDee 5                      |
| Jan. 6  | *UNLV               | 10-0 | 1 st    | 4:01       | 16:36                | 12:35              | 3-5           | 1-2           | 3-3           | 0-7           | 0-4           | 0-0           | LeDee 4, Butler 3, Byrd 3              |
| Jan. 17 | *NEVADA             | 10-0 | 1st     | 5:17       | 19:06                | 13:49              | 4-7           | 1-1           | 1-2           | 0-6           | 0-6           | 0-0           | Parrish 6, Butler 2, LeDee 2           |
| Jan. 30 | *at Colorado State  | 10-0 | 1st     | 1:31       | 9:29                 | 7:58               | 4-4           | 2-2           | 0-0           | 0-2           | 0-1           | 0-0           | Waters 5, Trammell 3, Byrd 2           |

Caps denotes home game. D - Game what was played during the day. # - Continental Tires Main Event (T-Mobile Arena; Las Vegas, Nev.). ^ - SoCal Showcase (The Pavillion; San Juan Capistrano, Calif.). \* — Mountain West Game. + - Mountain West Men's Basketball Championship (Thomas & Mack Center; Las Vegas, Nevada).

## **MISCELLANEOUS STATISTICS**

| 6T466N                 | SDSU Team | Leader   |         | Games With |        |        |         |        | Double-Doubles- |            |
|------------------------|-----------|----------|---------|------------|--------|--------|---------|--------|-----------------|------------|
| SEASON                 | Points    | Rebounds | Assists | 10+ Pts    | 20+Pts | 30+Pts | 10+Rebs | 10+Ast | Point/Reb.      | Point/Ast. |
| ALGER, Cade            |           |          |         |            |        |        |         |        |                 |            |
| BUTLER, Lamont         | 2         |          | 15      | 9          | 1      |        |         |        |                 |            |
| BYRD, Miles            |           |          | 1       | 1          |        |        |         |        |                 |            |
| DAVIS, BJ              |           |          |         |            |        |        |         |        |                 |            |
| GWATH, Magoon          |           |          |         |            |        |        |         |        |                 |            |
| HEIDE, Miles           |           | 2        |         |            |        |        |         |        |                 |            |
| JOHNSON JR., Demarshay |           |          |         |            |        |        |         |        |                 |            |
| LAWIN, Cam             |           |          |         |            |        |        |         |        |                 |            |
| LEDEE, Jaedon          | 15        | 17       | 2       | 21         | 11     | 2      | 9       |        | 9               |            |
| PAL, Jay               | 2         |          |         | 4          |        |        | 1       |        |                 |            |
| PARRISH, Micah         | 1         | 2        | 3       | 12         |        |        | 1       |        | 1               |            |
| RAAD, Ryan             |           |          |         |            |        |        |         |        |                 |            |
| SAUNDERS, Elijah       |           |          | 2       | 3          |        |        |         |        |                 |            |
| SCHWARZ, Ryan          |           |          |         |            |        |        |         |        |                 |            |
| TRAMMELL, Darrion      |           |          | 7       | 8          |        |        | ·       |        |                 |            |
| WATERS, Reese          | 3         | 3        | ·       | 14         | 2      | ·      | 1       | ·      | 1               |            |

| 440000                 | SDSU/Team | 1 Leader |         | Games With - |        |        |         |        | Double-Doubles- |            |
|------------------------|-----------|----------|---------|--------------|--------|--------|---------|--------|-----------------|------------|
| CAREER                 | Points    | Rebounds | Assists | 10+ Pts      | 20+Pts | 30+Pts | 10+Rebs | 10+Ast | Point/Reb.      | Point/Ast. |
| ALGER, Cade            |           |          |         |              |        |        |         |        |                 |            |
| BUTLER, Lamont         | 8         |          | 37      | 35           | 2      |        |         |        |                 |            |
| BYRD, Miles            |           |          | 1       | 1            |        |        |         |        |                 |            |
| DAVIS, BJ              |           |          |         |              |        |        |         |        |                 |            |
| GWATH, Magoon          |           |          |         |              |        |        |         |        |                 |            |
| HEIDE, Miles           |           | 2        |         |              |        |        |         |        |                 |            |
| JOHNSON JR., Demarshay |           |          |         |              |        |        |         |        |                 |            |
| LAWIN, Cam             |           |          |         |              |        |        |         |        |                 |            |
| LEDEE, Jaedon          | 20        | 30       | 3       | 40           | 14     | 2      | 13      |        | 11              |            |
| PAL, Jay               | 11        | 22       | 3       | 31           | 3      |        | 9       |        | 7               |            |
| PARRISH, Micah         | 3         | 4        | 4       | 54           | 3      |        | 6       |        | 5               |            |
| RAAD, Ryan             |           |          |         |              |        |        |         |        |                 |            |
| SAUNDERS, Elijah       |           | 1        | 2       | 3            |        |        |         |        |                 |            |
| SCHWARZ, Ryan          |           |          |         |              |        |        |         |        |                 |            |
| TRAMMELL, Darrion      | 6         |          | 25      | 75           | 26     | 5      |         | 1      |                 |            |
| WATERS Reese           | 7         | 3        | 1       | 30           | 3      |        | 1       |        | 1               |            |

Jaedon LeDee vs. \*UNLV (1-6-24)...... Jaedon LeDee vs. Long Beach State (11-14-23)..... Jay Pal vs. \*Nevada (1-17-24)......

## **SEASON BESTS**

| DUNKS Jaedon LeDee. Jay Pal. Elijah Saunders. Lamont Butler. Miles Heide . Micah Parrish Reese Waters. Demarshay Johnson Jr. Miles Byrd. TOTAL  |     | Gm. High 2 3 2 2 2 2 1 1 3                                     |
|---|-----|--|
| TOP SCORING PERFORMANCES Jaedon LeDee vs. Washington (11-19-23) Jaedon LeDee at San Jose State (1-9-24) Jaedon LeDee vs. Long Beach State (11-14-23) Jaedon LeDee vs. Cal State Fullerton (11-6-23) Jaedon LeDee vs. Saint Mary's (11-17-23) Jaedon LeDee at Grand Canyon (12-5-23) Reesse Waters vs. California (11-25-23) Lamont Burtler vs. *Wyoming (1-23-24) Jaedon LeDee vs. *Nevada (1-17-23) Reesse Waters at Gonzaga (12-29-23) Jaedon LeDee vs. *Fresno State (1-3-24) Jaedon LeDee vs. *UNLV (1-6-24) Jaedon LeDee vs. *UNLV (1-6-24) Jaedon LeDee at Gonzaga (12-29-23) |     | 31<br>27<br>27<br>25<br>24<br>24<br>23<br>22<br>22<br>22<br>21 |
| TOP REBOUNDING PERFORMANCES Jaedon LeDee vs. Washington (11-19-23) Jaedon LeDee vs. Point Loma Nazarene (11-27-2 Jaedon LeDee vs. *Nevada (1-17-24) Reese Wateres vs. UC Irvine (12-9-23)   | 23) | 13<br>12   |

| Jay Fai vs. Nevada (1-17-24)  |     |
|---|-----|
| Jaedon LeDee at *San Jose State (1-9-24)                                    | 0   |
| Jaedon LeDee at Grand Canyon (12-5-23)                                      | 0   |
| Jaedon LeDee at UC San Diego (12-1-23)                                      | 0   |
| Micah Parrish at UC San Diego (12-1-23)                                     | 10  |
| Jaedon LeDee vs. Cal State Fullerton (11-6-23)                              | 0   |
| Jaedon LeDee vs. *Utah State (2-3-24)                                       |     |
| Reese Waters at *New Mexico (1-13-24)                                       | . 9 |
| Jay Pal at *San Jose State (1-9-24)   | . 9 |
| Miles Heide vs. Saint Katherine (12-19-23)                                  | .9  |
| Jaedon LeDee at *Boise State (1-20-24)                                      | . 8 |
| Demarshay Johnson Jr. vs. Saint Katherine (12-19-23)                        | . 8 |
| Elijah Saunders vs. Washington (11-19-23)                                   | .8  |
| Jaedon LeDee vs. Saint Mary's (11-17-23)                                    | . 8 |
|   |     |
| TOP ASSISTS PERFORMANCES  | _   |
| Lamont Butler vs. Cal State Fullerton (11-6-23)                             | .7  |
| Lamont Butler at Grand Canyon (12-5-23)                                     | . 6 |
| Darrion Trammell vs. Long Beach State (11-14-23)                            | . 6 |
| Lamont Butler at *New Mexico (1-13-24)                                      |     |
| Lamont Butler at UC San Diego (12-1-23)                                     |     |
| Darrion Trammell at UC San Diego (12-1-23)                                  | .5  |
| Darrion Trammell vs. Point Loma Nazarene (11-27-23)                         | .5  |
|   |     |
| TOP 3-POINT FG PERFORMANCES Micah Parrish vs. Cal State Fullerton (11-6-23) | Ļ   |
|   |     |
| Lamont Butler at *Colorado State (1-30-24)                                  | .3  |
| Reese Waters at *Colorado State (1-30-24)                                   | .3  |
| Elijah Saunders vs. *Wyoming (1-23-24)                                      | . ქ |
| Miles Byrd at *New Mexico (1-13-24)   |     |
| Reese Waters at Gonzaga (12-29-23)  | . პ |
|   |     |

| ı | Darrion Trammell at Gonzaga (12-29-23)          | 3 |
|---|---|---|
|   | Lamont Butler vs. Stanford (12-21-23)           |   |
|   | Reese Waters vs. Saint Katherine (12-19-23)     | 3 |
|   | Elijah Saunders at UC San Diego (12-1-23)       | 3 |
|   | Elijah Saunders vs. Washington (11-19-23)       | 3 |
|   | Reese Waters vs. Point Loma Nazarene (11-27-23) |   |
|   | Reese Waters vs. Saint Mary's (11-17-23)        | 3 |
|   | Reese Waters vs. Long Beach State (11-14-23)    |   |

#### **TOP STEALS PERFORMANCES**

| Lamont Butler vs. Washington (11-19-23)             | . 5 |
|---|-----|
| Lamont Butler at *Colorado State (1-30-24)          | .4  |
| Lamont Butler vs. Stanford (12-21-23)               | .4  |
| Micah Parrish at Grand Canyon (12-5-23)             | .4  |
| Micah Parrish vs. Cal State Fullerton (11-6-23)     |     |
| Elijah Saunders at Brigham Young (11-10-23)         | .4  |
| Lamont Butler vs. *Wyoming (1-23-24)                |     |
| Jaedon LeDee vs. *UNLV (1-6-24)                     | .3  |
| Micah Parrish vs. *UNLV (1-6-24)                    | .3  |
| Darrion Trammell vs. Point Loma Nazarene (11-27-23) | . 3 |
| Miles Heide vs. Long Beach State (11-14-23)         | . 3 |
| Jaedon LeDee vs. *Nevada (1-17-24)                  | . 3 |
| Jaedon LeDee vs. Long Beach State (11-14-23)        | . 3 |
|   |     |

#### **GAMES MISSED**

| Magoon Gwat  | h        | 13 |
|--------------|----------|----|
| Rvan Schwarz | h        | 8  |
|              |          |    |
| Demarshay Jo | hnson Jr | 4  |
| Miles Byrd'  |          | 3  |
| Darrion Tram | nell     | 2  |

<sup>\* -</sup> conference game. ^ - conference tournament game. red - career high

## **SEASON/CAREER HIGHS**

### #2 • CADE ALGER

|                   | Season                             | Career                                       |
|-------------------|------------------------------------|--|
| Points            | 2 vs. Saint Katherine, 12-19-23    | 6 vs. Wyoming*, 1-30-21                      |
| Rebounds          | 2 vs. Saint Katherine, 12-19-23    | 2 - 3x; last: vs. Saint Katherine, 12-19-23  |
| Assists           | 1 vs. Saint Katherine, 12-19-23    | 1 vs. Saint Katherine, 12-19-23              |
| Steals            |                                    | 1 - 2x; last: vs. Long Beach State, 11-30-21 |
| Blocked Shots     |                                    | 1 vs. UNLV*, 1-24-22                         |
| Minutes           | 7:50 vs. Saint Katherine, 12-19-23 | 7:50 vs. Saint Katherine, 12-19-23           |
| 10+ Scoring Games |                                    |  |

#### #3 • MICAH PARRISH (+ - at Oakland)

|                      | Season                                 | Career                                    |
|----------------------|--|---|
| Points               | 17 vs. Cal State Fullerton, 11-6-23    | 20 - 3x; last Wright State+, 3-3-22       |
| Rebounds             | 10 at UC San Diego, 12-1-23            | 12 - 3x; last: at West Virginia+, 11-9-21 |
| Assists              | 4 - 2x; last: vs. PLNU, 11-27-23       | 4 - 7x; last: vs. PLNU, 11-27-23          |
| Steals               | 4 - 3x; last: at Grand Canyon, 12-5-23 | 4 - 10x; last: at Grand Canyon, 12-5-23   |
| Blocked Shots        | 2 - 3x; last: vs. Utah State*, 2-3-24  | 2 - 9x; last: vs. Wyoming*, 1-23-24       |
| Minutes              | 37:11, vs. Washington, 11-19-23        | 48:09 at Milwaukee+, 2-20-21              |
| 20+ Scoring Games    |  | 3 times (1-2)                             |
| 10+ Scoring Games    | 12 times (11-1)                        | 54 times (35-19)                          |
| 10+ Rebounding Games | 1 time (1-0)                           | 6 times (1-5)                             |
| Double Doubles       | 1 time (1-0)                           | 5 times (1-4)                             |

### #4 • JAY PAL (+- at Campbell. ^ - at Jacksonville State)

|                      | Season                                | Career                                    |
|----------------------|---------------------------------------|---|
| Points               | 16 vs. Utah State*, 2-3-24            | 26 vs. UNC Ashville+, 3-5-23              |
| Rebounds             | 10 vs. Nevada*, 1-17-24               | 12 at Radford+, 2-25-23                   |
| Assists              | 3 vs. Long Beach State, 11-14-23      | 5 vs. Tennessee State^, 1-14-21           |
| Steals               | 1 - 3x; last: vs. Utah State*, 2-3-24 | 4 vs. Jacksonville+, 11-23-22             |
| Blocked Shots        | 2 - 5x; last: vs. Wyoming*, 1-23-24   | 4 - 2x: last: vs. Jacksonville+, 11-23-22 |
| Minutes              | 26:07 at Gonzaga, 12-29-23            | 41 vs. Charleston Southern+, 1-21-23      |
| 20+ Scoring Games    | <del>-</del>                          | 3 times (2-1)                             |
| 10+ Scoring Games    | 3 times (3-0)                         | 30 times (17-13)                          |
| 10+ Rebounding Games | 1 time (1-0)                          | 9 times (5-4)                             |
| Double Doubles       |                                       | 7 times (3-4)                             |

### **#5 • LAMONT BUTLER**

|                   | Season                                    | Career   |
|-------------------|---|--|
| Points            | 23 vs. Wyoming*, 1-23-24                  | 23 - 2x; last: vs. Wyoming*, 1-23-24           |
| Rebounds          | 5 - 2x; last: at Colorado State*, 1-30-24 | 7 vs. UNLV*, 2-11-23                           |
| Assists           | 7 vs. Cal State Fullerton, 11-6-23        | 7 - 2x; last: vs. Cal State Fullerton, 11-6-23 |
| Steals            | 5 vs. Washington, 11-19-23                | 6 vs. Brigham Young, 11-11-22                  |
| Blocked Shots     | 1 - 3x; last: vs. Washington, 11-19-23    | 1 - 11x; last: vs. Long Beach State, 11-14-23  |
| Minutes           | 34:48 vs. Nevada*, 1-17-24                | 36:12 at Utah State*, 2-8-23                   |
| 20+ Scoring Games |   | 1 time (1-0)                                   |
| 10+ Scoring Games | 7 times (6-1)                             | 33 times (27-6)                                |
| 20+ Scoring Games | 1 time (1-0)                              | 2 times (2-0)                                  |
|                   |   |  |

#### #8 • CAM LAWIN

|   | Season                             | Career 6 vs. Saint Katherine, 12-19-23 |  |
|---|------------------------------------|--|--|
| Points                                    | 6 vs. Saint Katherine, 12-19-23    |  |  |
| Rebounds                                  | 1 vs. Fresno State*, 1-3-24        | 1 vs. Fresno State*, 1-3-24            |  |
| Assists 1 vs. Cal State Fullerton, 11-6-2 |                                    | 1 vs. Cal State Fullerton, 11-6-23     |  |
| Steals                                    | ·                                  | ·                                      |  |
| Blocked Shots                             |                                    |  |  |
| Minutes                                   | 6:29 vs. Saint Katherine, 12-19-23 | 6:29 vs. Saint Katherine, 12-19-23     |  |
| 10 Cearing Cames                          | ,                                  | '                                      |  |

### #10 • BJ DAVIS

|                   | Season                                  | Career                                  |  |
|-------------------|---|---|--|
| Points            | 5 vs. Saint Katherine, 12-19-23         | 5 vs. Saint Katherine, 12-19-23         |  |
| Rebounds          | 2 - 2x; last: vs. Fresno State*, 1-3-24 | 2 - 2x; last: vs. Fresno State*, 1-3-24 |  |
| Assists           | 1 vs. Saint Katherine, 12-19-23         | 1 vs. Saint Katherine, 12-19-23         |  |
| Steals            | 2 vs. Point Loma Nazarene, 11-27-23     | 2 vs. Point Loma Nazarene, 11-27-23     |  |
| Blocked Shots     | 1 vs. Fresno State*, 1-3-24             | 1 vs. Fresno State*, 1-3-24             |  |
| Minutes           | 13:38 vs. Cal State Fullerton, 11-6-23  | 13:38 vs. Cal State Fullerton, 11-6-23  |  |
| 10+ Scoring Games |   | ·                                       |  |

### #11 • DEMARSHAY JOHNSON JR.

|                   | Season                              | Career                               |  |
|-------------------|-------------------------------------|--------------------------------------|--|
| Points            | 2 - 3x; last: vs. Wyoming*, 1-23-24 | 8 vs. Occidental, 12-2-22            |  |
| Rebounds          | 8 vs. Saint Katherine, 12-19-23     | 8 vs. Saint Katherine, 12-19-23      |  |
| Assists           | 1 vs. UC Irvine, 12-9-23            | 1 - 2x; last: vs. UC Irvine, 12-9-23 |  |
| Steals            | 2 vs. Saint Katherine, 12-19-23     | 2 vs. Saint Katherine, 12-19-23      |  |
| Blocked Shots     | 2 vs. Saint Katherine, 12-19-23     | 2 vs. Saint Katherine, 12-19-23      |  |
| Minutes           | 16:39 vs. UC Irvine, 12-9-23        | 16:39 vs. UC Irvine, 12-9-23         |  |
| 10+ Scoring Games | ·                                   | ·                                    |  |

### #12 • DARRION TRAMMELL (+ - at Seattle U)

|                   | Season  | Career                              |  |  |
|-------------------|---|-------------------------------------|--|--|
| Points            | 17 at Gonzaga, 12-29-23                                     | 39 vs. Abilene Christian+, 3-11-22  |  |  |
| Rebounds          | 6 at Boise State*, 1-20-24                                  | 8 vs. Utah Valley+, 1-12-22         |  |  |
| Assists           | 6 vs. Long Beach State, 11-14-23 13 vs. Portland+, 12-30-20 |                                     |  |  |
| Steals            | 3 vs. Point Loma Nazarene, 11-27-23                         | 6 - 3x; last: at Stanford, 11-15-22 |  |  |
| Blocked Shots     | 1 - 2x; last: vs. Utah State*, 2-3-24                       | 2 - 2x; last: vs. UNLV*, 2-11-23    |  |  |
| Minutes           | 33:54 vs. Long Beach State, 11-14-23                        | 41 at Cal Baptist+, 1-17-22         |  |  |
| 30+ Scoring Games | -   | 5 times (2-3)                       |  |  |
| 20+ Scoring Games |   | 26 times (15-11)                    |  |  |
| 10+ Scoring Games | 8 times (6-2)   | 75 times (52-23)                    |  |  |
| 10+ Assist Games  |   | 1 time (1-0)                        |  |  |
| Double Doubles    |   | 1 time (1-0)                        |  |  |

#### #13 • JAEDON LeDEE (+- at Ohio State)

|                      | Season                             | Career                             |
|----------------------|------------------------------------|------------------------------------|
| Points               | 34 vs. Washington, 11-19-23        | 34 vs. Washington, 11-19-23        |
| Rebounds             | 17 vs. Washington, 11-19-23        | 17 vs. Washington, 11-19-23        |
| Assists              | 4 at New Mexico*, 1-13-24          | 4, at New Mexico*, 1-13-24         |
| Steals               | 3 - 3x; last: vs. Nevada*, 1-17-24 | 3 - 5x; last: vs. Nevada*, 1-17-24 |
| Blocked Shots        | 2 at UC San Diego, 12-1-23         | 4 vs. Purdue Fort Wayne+, 11-11-18 |
| Minutes              | 42:22 vs. California, 11-25-23     | 40:56 vs. Washington, 11-19-23     |
| 30+ Scoring Games    | 2 times (2-0)                      | 2 times (2-0)                      |
| 20+ Scoring Games    | 11 times (9-2)                     | 14 times (11-3)                    |
| 10+ Scoring Games    | 21 times (16-5)                    | 40 times (31-9)                    |
| 10+ Rebounding Games | 9 times (8-1)                      | 13 times (12-1)                    |
| Double Doubles       | 9 times (8-1)                      | 11 times (10-1)                    |

#### #14 • REESE WATERS (+- at Southern California)

|                      | Season                               | Career                                      |  |
|----------------------|--------------------------------------|---|--|
| Points               | 24 vs. California, 11-25-23          | 24 vs. California, 11-25-23                 |  |
| Rebounds             | 12 vs. UC Irvine, 12-9-23            | 12 vs. UC Irvine, 12-9-23                   |  |
| Assists              | 3 - 2x; last: vs. Stanford, 12-21-23 | 4 - 2x; last: vs. Utah+, 1-14-23            |  |
| Steals               | 2 - 4x; last: at Gonzaga, 12-29-23   | 3 - 2x; last: at Washington State+, 12-4-21 |  |
| Blocked Shots        | 2 at Brigham Young, 11-10-23         | 2 - 5x; last: at Brigham Young, 11-10-23    |  |
| Minutes              | 39:55 vs. California, 11-25-23       | 40 vs. Tennessee+, 11-24-22                 |  |
| 20+ Scoring Games    | 2 time (2-0)                         | 3 times (3-0)                               |  |
| 10+ Scoring Games    | 14 times (10-4)                      | 30 times (21-9)                             |  |
| 10+ Rebounding Games | 1 time (1-0)                         | 1 time (1-0)                                |  |
| Double Doubles       | 1 time (1-0)                         | 1 time (1-0)                                |  |

#### #21 • MILES BYRD

|                   | Season                                | Career                                |  |
|-------------------|---------------------------------------|---------------------------------------|--|
| Points            | 13 at New Mexico*, 1-13-24            | 13 at New Mexico*, 1-13-24            |  |
| Rebounds          | 6 vs. Saint Katherine, 12-19-23       | 6 vs. Saint Katherine, 12-19-23       |  |
| Assists           | 4 vs. Saint Mary's, 11-17-23          | 6 vs. Occidental, 12-2-22             |  |
| Steals            | 2 - 4x; last: at New Mexico*, 1-13-24 | 2 - 4x; last: at New Mexico*, 1-13-24 |  |
| Blocked Shots     | 2 vs. Nevada*, 1-17-24                | 2 vs. Nevada*, 1-17-24                |  |
| Minutes           | 22:57 at Gonzaga, 12-29-23            | 22:57 at Gonzaga, 12-29-23            |  |
| 10+ Scoring Games | 1 time (0-1)                          | 1 time (0-1)                          |  |

#### #24 • RYAN SCHWARZ

|                   | Season                             | Career                             |  |
|-------------------|------------------------------------|------------------------------------|--|
| Points            |                                    |                                    |  |
| Rebounds          | 1 vs. Saint Katherine, 12-19-23    | 1 vs. Saint Katherine, 12-19-23    |  |
| Assists           |                                    |                                    |  |
| Steals            |                                    |                                    |  |
| Blocked Shots     |                                    |                                    |  |
| Minutes           | 8:59 vs. Saint Katherine, 12-19-23 | 8:59 vs. Saint Katherine, 12-19-23 |  |
| 10+ Scoring Games |                                    | ·                                  |  |

 $<sup>^*</sup>$  - Mountain West game;  $^\wedge$  - Mountain West Tournament game.

# **SEASON/CAREER HIGHS**

### **#25 • ELIJAH SAUNDERS**

|                   | Season                          | Career                                      |
|-------------------|---------------------------------|---|
| Points            | 16 vs. Washington, 11-19-23     | 16 vs. Washington, 11-19-23                 |
| Rebounds          | 8 vs. Washington, 11-19-23      | 8 - 2x; last: vs. Washington, 11-19-23      |
| Assists           | 3 vs. Saint Katherine, 12-19-23 | 3 - 3x; last: vs. Saint Katherine, 12-19-23 |
| Steals            | 4 at Brigham Young, 11-10-23    | 4 at Brigham Young, 11-10-23                |
| Blocked Shots     | 4 vs. Saint Mary's, 11-17-23    | 4 vs. Saint Mary's, 11-17-23                |
| Minutes           | 35:23 vs. Washington, 11-19-23  | 35:23 vs. Washington, 11-19-23              |
| 10+ Scoring Games | 3 times (3-0)                   | 3 times (3-0)                               |

### #40 • MILES HEIDE

|                   | Season                                 | Career                                 |  |
|-------------------|--|--|--|
| Points            | 5 - 2x; last: at Boise State*, 1-20-24 | 5 - 2x; last: at Boise State*, 1-20-24 |  |
| Rebounds          | 9 vs. Saint Katherine, 12-19-23        | 9 vs. Saint Katherine, 12-19-23        |  |
| Assists           | 2 vs. Long Beach State, 11-14-23       | 2 vs. Long Beach State, 11-14-23       |  |
| Steals            | 3 vs. Long Beach State, 11-14-23       | 3 vs. Long Beach State, 11-14-23       |  |
| Blocked Shots     | 3 vs. UC Irvine, 12-9-23               | 3 vs. UC Irvine, 12-9-23               |  |
| Minutes           | 16:44 at Colorado State*, 1-30-24      | 16:44 at Colorado State*, 1-30-24      |  |
| 10+ Scoring Games | ·                                      | ·                                      |  |

<sup>\* -</sup> Mountain West game; ^ - Mountain West Tournament game.

# **MISCELLANEOUS STATISTICS**

San Diego State's Record When...

|   | 2023-24        | Dutcher             | SDSU             | n .  |
|---|----------------|---------------------|------------------|--|
| Category<br>Home  | Season<br>11-0 | <b>Era</b><br>94-10 | Streak<br>Won 17 | Note SDSU is 48-2 in its last 50, 66-5 in its last 71 and 75-6 in its last 81 home games; 16-game homecourt win streak snapped vs. New Mexico (1-14-23)  |
| Away  | 3-5            | 42-28               | Lost 3           | SDSU is 34-14 in its last 48 road games and 97-57 in its last 14 road games; Aztecs are 94-47 in last 141 road games vs. non-AP top 25 teams.  |
| Neutral   | 3-0            | 32-14               | Won 3            | Aztecs have won 65 of the last 96 games at neutral sites (65-31); 8-game win streak snapped by Connecticut (4-3-23); Won six of last 12 meetings with AP Top 25 teams  |
| 6 1 5   |                | 110.00              | W 0              | COSTA COSTA LA COSTA LA LA CASTA LA CAS |
| Scoring First Opponent Scores First                       | 8-2<br>9-3     | 112-22<br>56-28     | Won 2<br>Lost 2  | SDSU is 230-58 in its last 288 games in which it has scored first. Last loss: at New Mexico, 1-13-24 SDSU is 45-16 in its last 61 and 127-54 in its last 181 games in which the opponent has scored first  |
| Leading at Half   | 16-0           | 151-16              | Won 22           | SDSU is 43-16 in its last 67; 120-8 in its last 128 and 214-24 in its last 238 games when ahead at half; 159-8 in last 167 at home when leading at half  |
| Trailing at Half  | 1-5            | 22-33               | Lost 4           | SDSU is 27-45 the last 72 times trailing at the half and 53-74 since the start of '10-11   |
| Tied at Half  |                | 1-3                 | Lost 1           | SDSU is 8-6 in last 14 games that have been tied at half   |
|   | 15.0           | 151 10              | 111 00           | W 40 (1 - 12 - 14 - 1 - 1 - 1 - 1 - 1 - 1 - 1 - 1 -  |
| Leading with 5:00 Left Trailing with 5:00 Left            | 15-0<br>2-5    | 151-10<br>13-38     | Won 22<br>Lost 4 | Won 404 of last 418; 164-game win streak snapped vs. Boise (2-27-16); Last loss before 164-game win streak: at WYO (1-9-10); 37-game streak snapped vs. Creighton (3-17-22) SDSU is 20-81 in its last 101; 2023-24 wins: at UC San Diego (12-1-23), vs. UC Irvine (12-9-23)  |
| Tied with 5:00 Left                                       | Z-J            | 4-4                 | Won 1            | SDSU is 20-01 in its last 101, 2023-24 wills, at 0C suit biego (12-1-23), vs. 0C it ville (12-7-23)  |
| In Overtime   | 2-0            | 5-2                 | Won 3            | SDSU is 26-3 in its last 29 in OT; Last loss: vs. Arkansas (11-23-22); Won last nine OT home games   |
|   |                |                     |                  |  |
| SDSU Outrebounds Opp.                                     | 12-2<br>3-3    | 122-14              | Won 1            | SDSU is 74-5 in its last 79; 91-6 in its last 97; 153-21 in its last 174 and 263-40 in its last 303 games  |
| SDSU is Outrebounded SDSU Commits Fewer TOs               | 11-2           | 38-38<br>117-28     | Won 1<br>Won 8   | SDSU is 28-23 in its last 51 and 78-68 in its last 146 games when outrebounded; Last win: vs. Wyoming (1-23-24) SDSU is 88-16 in its last 104 and 161-29 in its last 190 when committing fewer turnovers. Last loss: at Grand Canyon (12-5-23)   |
| Opp. Commits Fewer TOs                                    | 3-3            | 38-27               | Lost 3           | SDSU is 101-61 in its last 164 games when committing more turnovers; Last win: vs. UNLV (1-6-24)   |
| SDSU More FT Attempts                                     | 12-0           | 114-8               | Won 34           | SDSU is 85-3 in its last 88 and 252-33 in its last 285 games in the category. Last loss: vs. Arizona (11-22-22)  |
| Opp. More FT Attempts                                     | 3-5            | 50-38               | Lost 3           | SDSU is 93-69 in its last 162 games in this category. Last win: vs. Fresno State (1-3-24)  |
| CDCII Charas Davarashan Onn                               | 10.0           | 12/ 10              | W 0              | CDCH : FF 4 :  |
| SDSU Shoots Better than Opp. Opp. Shoots Better than SDSU | 13-2<br>4-3    | 136-10<br>32-42     | Won 2<br>Lost 1  | SDSU is 55-4 in last 59; 109-6 in last 115; 139-10 in last 149; 299-20 in last 319 with higher FG pct. Last loss: at Boise State (1-20-24) SDSU is 64-90 since the start of '10-11 when the opponent has a higher FG pct.; Last win: vs. Nevada (1-17-24)  |
| SDSU Shoots 50% or Better                                 | 3-0            | 56-1                | Won 44           | 70-game win streak snapped at California (12-8-18). Have won 97 straight at home when FG pct, >= 50.0 pct, (last loss; UNLY, 1-26-02)  |
| SDSU Shoots Between 40-50%                                | 12-5           | 80-28               | Won 1            | Since March 3, 2010, SSSU is 176-46 overall and 96-11 at home  |
| SDSU Shoots 40% or Less                                   | 1-0            | 31-23               | Won 1            | SDSU is 165-32 when shooting 38.9 pct. or better (since Jan. 31, 2015); SDSU is 124-9 since Feb. 22, 2012, at home, when shooting at least 38.9 pct.   |
| O Cl . 50% D  | 0.1            | 5.14                |                  |  |
| Opp. Shoots 50% or Better                                 | 2-1<br>6-3     | 5-14<br>57-28       | Lost 1<br>Won 3  | Last win: vs. Washington (11-19-23) Last loss: at New Mexico (1-13-24): Last win: vs. Utah State (2-3-24)  |
| Opp. Shoots Between 40-50% Opp. Shoots 40% or Less        | 8-1            | 106-10              | Lost 1           | SDSU is 82-7 in last 89; 315-40 in last 355 times the opponent has shot 40 pct. or less; Last loss: at Boise State (1-20-24)   |
| Opp. Shoots 35% or Less                                   | 6-0            | 53-2                | Won 17           | Had won 35 straight until vs. Boise State (1-22-22); Prior last loss in the category was at CSU (2-25-17); SDSU 43-1 in last 44 gms. at Viejas dating back to 12-18-15 (GCU)   |
|   |                |                     |                  |  |
| SDSU Bench Outscores Opp.                                 | 12-4           | 113-26              | Won 1            | SDSU is 91-19 in its last 110 and 239-51 in this category since the beginning of the 2010-11 season; Aztecs are 207-47 in last 254 games   |
| Opp. Bench Outscores SDSU                                 | 4-1            | 51-25               | Won 3            | SDSU is 107-58 in this category since the beginning of the 2010-11 season  |
| SDSU Scores Less Than 60                                  |                | 4-17                | Lost 1           | SDSU is 27-45 in its last 72 games when scoring less than 60 pts; Last wins: vs. Creighton (3-26-23), at Fresno St. (2/15/23), vs. Fresno St. (3-10-22) - snapped 9-gm losing streak   |
| SDSU Scores At Least 60 & Less Than 70                    | 0 2-2          | 44-22               | Lost 1           | SDSU is 100-45 in its last 145 games. Last loss: at Boise State (1-20-24); 18-4 since March 15, 2019 at home   |
| SDSU Scores Between 70-79                                 | 7-3            | 63-10               | Lost 1           | SDSU is 65-10 in last 75, 152-18 in its last 170 when scoring 70-79; 31-game win streak snapped vs. Arizona (11-22-22); 110-8 at home in last 118  |
| SDSU Scores Between 80-89                                 | 6-0            | 40-3                | Won 33           | SDSU is 61-5 in its last 66 games when scoring between 80-89 points  |
| SDSU Scores Between 90-99<br>SDSU Scores 100+             | 1-0<br>1-0     | 15-0<br>2-0         | Won 28<br>Won 28 | The Aztecs have won 30 straight games and are 35-2 since 1999-2000 when scoring 90+ points The Aztecs have won 28 straight games when reaching triple digits. SDSU is 5-0 in games where it has scored 100+ points since the 1999-2000 season  |
| 3555 300103 1001  |                |                     | 11011 20         | invalue nen ze anugin gunto men reading i pre digust autor de la gunto mere i no accese no i penna anci 1777 zone accesi   |
| Opp. Scores Less Than 50                                  | 2-0            | 18-1                | Won 7            | SDSU is 22-1 in last 23; 86-5 in last 91 in this category (losses: at UW, 12-7-14; vs. Wyo., 3-14-15; Little Rock, 11-21-15; vs. Boise 1-22-22)  |
| Opp. Scores Less Than 60                                  | 5-0            | 88-7                | Won 22           | SDSU is 95-8 in its last 103 games in the category; Last loss: vs. Boise State (3-12-22)   |
| Opp. Scores Between 50-59                                 | 5-0            | 68-5                | Won 18           | SDSU is 176-7 the last 183 & has won 19 straight home games when holding the opponent to 60 points or less (last loss: vs. Boise State, 1-22-22) SDSU is 83-8 in its last 91 games and 164-18 in last 182 games in this category   |
| Opp. Scores Between 60-69                                 | 6-1            | 51-11               | Won 2            | SDSU is 34-5 in last 39 games; 106-33 in the category since the start of 2010-11 & 174-69 in the Dutcher/Fisher era.   |
| Opp. Scores Between 70-79                                 | 3-3            | 27-18               | Lost 1           | SDSU is 44-40 in its last 84 games when allowing between 70-79 points  |
| Opp. Scores Between 80-89                                 | 0-1            | 1-13                | Lost 6           | SDSU is 3-17 since the beginning of the 2010-11 season in this category.   |
| Opp. Scores Between 90-99                                 | 1-0            | 1-3                 | Won 1            | SDSU snapped a 24-game losing streak in the category by winning at TCU (3-3-12); Last win: vs. Washington (11-19-23)   |
| Opp. Scores 100+  |                |                     | Lost 9           | The Aztecs are 0-3 in this category since the 1999-00 season.  |
| Wearing Black   | 3-5            | 51-34               | Lost 3           | SDSU is 37-17 in last 54 and 94-65 in its last 159 in the black uniforms; Last worn at home: vs. Air Force (2-12-22)   |
| Wearing Alternate Black (Red Writi                        | ng)            | 19-6                | Lost 1           | Worn for first time of season at Colorado St. (1-18-23; Last loss vs. Connecticut (4-3-23)   |
| Wearing Red   |                | 2-0                 | Won 3            | Aztecs are 17-5 in their last 22 when wearing red since the start of 2010-11; Last worn: vs. Nevada (1-18-20)  |
| Wearing White Wearing Retro White                         | 13-0           | 108-16              | Won 26<br>Won 2  | Aztecs are 78-7 in last 85; Last worn on the road at Stanford (11-15-22); Last neutral: vs. California (11-25-23); 15-game win streak ended vs. Utah State (3-7-20) Wore vs. USD and vs. No. 2/3 Kansas in 2015-16: vs. Alabama State. Wyomina. Air Force in 2016-17: vs. Georgia and California. USU. CSU in 2017-18  |
| Wearing Retro White Shorts                                |                | 3-1<br>7-0          | Won 7            | Work vs. Usb and vs. No. 2/3 Kansas in 2013-10, vs. Alabama state, wyoming, Air Force in 2016-17, vs. Georgia and Camornia, Usb, CSD in 2017-16  Debuted vs. Colorado State (1-4-21)   |
| Wearing Camouflage  |                |                     | Lost 1           | SDSU lost to No. 9/9 Syracuse (11-11-12)   |
| Wearing Pewter Gray                                       |                |                     | Won 2            | Uniforms made its debut vs. USD (12-15-12); Also worn against UNLV (1-16-13), FS (2-9-13), BSU (3-13-13)   |
| Wearing Turquoise   | 1-0            | 7-1                 | Won 1            | Made its debut vs. Bakersfield (11-20-14); Also vs. SD Christian (11-18-15), vs. Savannah St. (11-28-16), vs. McNeese (11-17-17), vs. Jackson St. (11-27-18),  |
|   |                |                     |                  | vs. Tennessee State (11-25-19), vs. UC Irvine (11-27-20), vs. UT Arlington (11-20-21), vs. UC Irvine (11-29-22), vs. Saint Mary's (12-10-22), vs. Long Beach State (11-14-23)  |
| On Monday   | 2-0            | 12-2                | Won 2            | Aztecs are 24-4 on Monday since the beginning of 2010-11. Last loss: vs. Connecticut (4-3-23) which snapped a 10-game win streak on the day  |
| On Tuesday  | 4-2            | 28-11               | Lost 1           | SDSU is 60-18 in its last 78 games played on Tuesday. Last loss: at Colorado State (1-30-24)   |
| On Wednesday  | 2-0            | 28-7                | Won 7            | SDSU is 43-11 in last 54 and 73-19 in its last 92 games played on Wednesday  |
| On Thursday   | 1-0            | 20-3                | Won 3            | Aztecs played just 45 Thursday games since the start of the 2010-11 season and only once this regular season (12-21-23 vs. Stanford)   |
| On Friday   | 3-1<br>4-2     | 22-6<br>48-22       | Won 3            | SDSU is 44-11 in its last 55 games played on the day SDSU is 102-46 in its last 148 games played on Saturday   |
| On Saturday<br>On Sunday                                  | 1-0            | 48-22<br>9-1        | Won 1<br>Won 9   | The Aztecs have played only 32 Sunday games since the beginning of the 2010-11 campaign (22-8)   |
|   |                | ,,                  |                  |  |
| In November   | 6-1            | 36-9                | Won 5            | SDSU is 70-18 in November since the beginning of the 2010-11 campaign  |
| In December   | 5-1            | 29-9                | Won 4            | The Aztecs are 73-18 in their last 91 games played in December. Last loss: at Grand Canyon (12-5-23)   |
| In January  | 5-3            | 39-17               | Lost 1           | SDSU is 67-24 in last 91 and 83-28 in last 111 January games   |
| In February<br>In March                                   | 1-0            | 38-8<br>25-8        | Won 1<br>Won 8   | SDSU is 65-21 in its last 86 games played during the month The Aztecs are 71-25 in their last 96 March games   |
| In April  |                | 1-1                 | Lost 1           | SDSU beat Florida Atlantic (4-1-23) in first-ever April game, but lost to Connecticut (4-3-23) in the national championship game   |
|   |                |                     |                  |  |