

## SAN DIEGO STATE BASKETBALL

#### 2017-18 MEN'S BASKETBALL GAME NOTES

Mike May, Senior Associate Athletics Director of Communications and Media Relations ♦ E-Mail: mmay@mail.sdsu.edu ♦ Office: 619.594.5547 ♦ Cell: 619.957.8372

Darin Wong, Assistant Athletics Director of Media Relations ♦ E-Mail: dwong@mail.sdsu.edu ♦ Office: 619.594.5548 ♦ Cell: 310.489.2378

#### GAME INFORMATION

Date / Time: Saturday, February 17 / 1 p.m. PT

Site: Steve Fisher Court at Viejas Arena (12,414) / San Diego, Calif.

Television: CBS Sports Network

Talent: Carter Blackburn (play-by-play), Pete Gillen (analysis), John

Schriffen (sidelines), Jason Lewis (producer)

SDSU Radio: 101.5 KGB, XTRA 1360, FOX Sports IE 1350

Talent: Ted Leitner (play-by-play), Jon Schaeffer (pre, half and post),

D.J. Gay (pre and post)
Live Stats: GoAztecs.com

Series vs. UNLV: UNLV leads, 36-32

Streak: UNLV, 1

at San Diego: San Diego State leads, 15-12

at Las Vegas: UNLV leads, 22-16

Neutral: UNLV leads, 2-1

First Meeting: Jan. 8, 1966 - SDSU, 91-62, at San Diego

Last Meeting: Jan. 27, 2018 - UNLV 88-78, at Las Vegas

Dutcher vs. UNLV: 0-1

#### SCHEDULE / RESULTS

• • •		/		
Date	SDSU	Opp.	11 . , ,	me / Result
N.2			UC San Diego - Exhibition	W, 98-79
N.10			San Diego Christian	W, 91-52
N.14			at Arizona State (Pac-12 Networks)	L, 68-90
N.17			McNeese (FOX Sports SD/Prime Ticket)	W, 83-52
N.20			Eastern Illinois (FOX Sports SD/Prime Ticket	W, 94-63
N.23			#vs. Sacramento State (ESPNU)	W, 89-52
N.24		/rv	#vs. Georgia (ESPN2)	W, 75-68
N.26			#vs. Washington State (ESPN2)	L, 86-93
N.30			at San Diego (FOX Sports West)	W, 66-57
D.3			Bradley (STADIUM on Facebook Watch)	W, 75-52
D.9	/rv		California (CBS Sports Network)	L, 62-63
D.21		12/15	Gonzaga (CBS Sports Network)	W, 72-70
D.27			*at Wyoming (ESPN3)	L, 69-82
D.30			*Utah State (ESPN3)	W, 79-59
J.2			*at Colorado State (CBS Sports Network)	W, 77-68
J.9			*San José State (CBS Sports Network)	W, 85-49
J.13		/rv	*at Boise State (ESPN2)	L, 80-83
J.17			*Fresno State (ESPNU)	L, 73-77
J.20			*at New Mexico (CBS Sports Network)	L, 75-79
J.24			*Colorado State (CBS Sports Network)	W, 97-78
J.27			*at UNLV (CBS Sports Network)	L, 78-88
F.3			*Air Force (ESPN3)	W, 81-50
F.6			*at Fresno State (CBS Sports Network)	L, 61-79
F.10		23/23	*at Nevada (ESPN2)	L, 58-83
F.14			*Wyoming (CBS Sports Network)	W, 87-77
E17			*UNLV (CBS Sports Network)	1 p.m. PT
F.21			*at Air Force (CBS Sports Network)	7:30 p.m. MT
F.24			*at San José State (ESPN3)	7 p.m. PT
F.27			*Boise State (CBS Sports Network)	8 p.m. PT
M.3			*Nevada (CBS Sports Network)	7 p.m. PT
M.7-10	0		+at MW Championship (TBD)	TBD
			•	

#- Wooden Legacy (Titan Gym; Fullerton, Calif.); \*- Mountain West game; +- Mountain West Championship (Thomas & Mack Center; Las Vegas, Nev.)

#### GAME 25



#### **SAN DIEGO STATE AZTECS**

Record: 14-10 (6-7 Mountain West)
Head Coach: Brian Dutcher

Career Record: 14-10 (1st Season), Record at San Diego State: Same



#### **UNLV RUNNIN' REBELS**

Record: 19-7 (8-5 Mountain West)
Head Coach: Marvin Menzies

Career Record: 228-139 (11th Season), Record at UNLV: 30-28 (2nd Season)

#### NEWS AND NOTES (Through games of Thursday, Feb. 15)

- San Diego State concludes a two-game homestand with a Saturday matinee against UNLY. The game will be shown nationally by CBS Sports Network and can heard on radio on 101.5 KGB, XTRA 1360 and FOX Sports IE 1350 in Southern California, and on the iHeart Radio app.
- The Aztecs have been particularly strong at home, posting a 10-2 record at Viejas Arena this season and a +19.8 scoring margin. SDSU's margin of +18.7 in conference home games is the best in the Mountain West. See chart in right column.
- SDSU has won three straight home games by a combined margin of 60 points.
- San Diego State is currently in eighth place in the conference standings, but is just two games out of a tie for third place.
- Saturday marks the 69th all-time meeting between the teams with UNLV owning a 36-32 series lead. The Aztecs once trailed the series 26-6 (SDSU is 26-10 since that time)
- San Diego State has won four straight home games against UNLV and have won eight of the last nine contests played between the teams at Viejas Arena.
- Brian Dutcher has been on the SDSU sidelines for 28 of SDSU's 32 victories in the series. Those 28 wins have come against eight different UNLV head coaches (Bill Bayno, Max Good, Charlie Spoonhour, Jay
- Spoonhour, Lon Kruger, Dave Rice, Todd Simon and Marvin Menzies).

  The game features a pair of head coaches that served as assistant coaches for SDSU. Dutcher had several titles, the final being assistant head coach the served as assistant to the served as as as a served as as as a served as as a served as as as a served as a served as as a served a
- The game reatures a pair of head coaches that served as assistant coaches for SDSU. Durcher had several titles, the final being associate head coach/head coach in waiting, from 1999-2017, while UNLV head coach Marvin Menzies was an assistant at SDSU from 1999-2003.
- On Wednesday, San Diego State built a 23-point second-half advantage before settling for an 87-77 victory over Wyoming. The Aztecs shot 53.2 percent from the field and have won 64 straight games overall and 71 straight at home when shooting at least 50 percent from the floor.
- Senior forward Mailk Pope scored 10 points and added a team-high nine rebounds against the Cowboys. With his 10-point performance, he became the fourth active Aztec player to reach the 1,000-point plateau. The Aztecs are one of only five teams nationally to have at least four active players with 1,000 career points.
- Dutcher posted his 400th career victory as a member of the men's basketball program at San Diego State (14 as a head coach and 386 serving as an assistant to Steve Fisher).
- Sophomore forward Nolan Narain, who had scored 12 points in 12 conference games this season, connected on 8-of-10 shots en route to a career-high 18 points in 18 minutes of action against Wyoming.

#### **SDSU CAREER SCORING**

Below is a list of active players on the San Diego State career scoring list.

KK.	Player	Points
7.	Bob Brady	1,389
8.	Steve Copp	1,307
9.	Trey Kell	1,298
25.	Danny Newport	1,048
26.	Jeremy Hemsley	1,045
29.	Leonard Allen	1,019
30.	Tony Bland	1,012
31.	Kim Goetz	1,005
32.	Malik Pope	1,000

#### **OFFENSIVE EXPLOSION**

San Diego State's offensive numbers are vastly improved this season. Below is a look at the 2017-18 averages and the last time the Aztecs ended a season with a number that high in the category.

Category	No.	Last Time				
Points	77.5	1984-85				
Points Per Poss.	1.115	2010-11				
FG Percentage	45.7	2010-11				
3FG Percentage	34.5	2013-14				
FT Percentage	72.3	2005-06				
Assists Per Game	14.8	2000-01				
Last season, SDSU averaged 68.5 points						

Last season, SDSU averaged 68.5 points per game and 10.9 assists per game.

## BEST MBB & FOOTBALL WIN PERCENTAGE THIS DECADE

MW HOME GAMES SCORING MARGIN

ppg is easily the best in the league

San Diego State

New Mexico

Boise State

Utah State

Wyoming

Colorado State San José State

Air Force

10.

UNLV Fresno State

at home than San Diego State. The Aztecs own a 5-1 record inside

the league at home with the lone setback in a four-point loss to

Fresno Štate in a game in which Malik Pope was injured and unable to play in the final five minutes. SDSU's scoring margin of +18.7

> +14.7 +11.0

+10.

+5.2

+3.0

-18

Below is a look at the teams with the highest football and men's basketball winning percentage since the beginning of the 2010 football season.

School	W	L	Pct.
Ohio State	294	91	.764
Louisville	285	98	.744
Oregon	284	105	.730
Michigan State	283	105	.729
San Diego State	275	103	.728
Wisconsin	285	107	.727
Arizona	279	106	.725

2017-18 Record	Diego State Aztecs d: 14-10; 6-7 MW Berths in Last 12 Years, 10-Time MW Champions	which is tied for tion.  • — San Diego Stat	e won at least 19 games 12 straight years, or the 10th-longest active streak in the na- e has advanced to postseason play in 11 of sons (2006 NCAA, 2007-09 NIT, 2010-15	Trends:  - SDSU is 13th nationally in winning percentage since the beginning of 2010-11, trailing Gonzaga, Wichita, Kansas, Kentucky, Duke, Ariz., SMC, L'ville, UNC, Villanova, SFA, Belmont San Diego State has won 64 straight games when shooting 50 percent or better from the field.
0	Devin Watson Guard, 6-1, 172, JrTR Oceanside, Calif. (San Francisco)	PPG 17-18 13.1 MW 13.1 Career Highs:	RPG         APG         FG         3FG         FT           2.8         4.1         41.9         38.5         79.8           2.7         4.4         45.5         51.0         75.6           Points: 33 - two times           Rebounds: 8 vs. Coppin State (12-18-15)           Assists: 9 at Arizona State (11-14-17)	1,183 career points (surpassed 1K mark vs. Bradley) 61 career double-figure scoring games, 19 this season, 13 of last 14 Last 13 gms.: 13.1 ppg, 4.4 apg, .510 3F6 Last 7 gms: 14-26 3F6 (.538) 22 career 20+pt. games (3 this year) 13.9 career scoring average 2.0 a/10 this season Multiple assists in 29 of last 33 gms Last 14 gms.: 60 ast., 29 T0s 32+ mins. in 5 straight games.
2	Adam Seiko Guard, 6-3, 195, FrHS Boston, Mass. (Sierra Canyon HS (Calif.))	PPG 17-18 MW Career Highs:	RPG         APG         FG         3FG         FT                  Points:         Rebounds:         Assists:	Pronounced SAY-ko Redshirting this season Three-star signee by Rivals Averaged 10.4 points, 3.2 rebounds, 2.0 assists, 1.6 steals as a senior at Sierra Canyon High Sierra Canyon went 27-3, and was ranked No. 5 in California and No. 15 nationally his senior year Known for defending opposing team's best perimeter player in high school Strong guard who can shoot the three-point shot.
3	Trey Kell Guard, 6-4, 216, Sr3L San Diego, Calif. (St. Augustine HS)	PPG 17-18 9.9 MW 7.7 Career Highs:	RPG         APG         FG         3FG         FT           3.9         3.5         38.2         33.3         70.4           3.9         3.6         34.1         29.0         63.2           Points: 27 vs. Fresno State (1-19-16)         Rebounds: 12 vs. Air Force (3-1-17)           Assists: 7 - four times         3.1         3.1         3.1	Preseason all-MW 1,298 career points 1 of 16 active players w/1,250 pts., 450 rebs., 250 asts., 100 stl 24 of last 37 gms. w/10+pts Returned vs. Wyoming after missing 3 gms. (left ankle) and has missed the closing moments of 6 SDSU losses due to injury Scored in double figures 68x (7 20-pt gms.) 1 T0 or less 64x 60 asts. in last 16 gms. (3.8 apg) 6 pts., 4 rebs., 6 ast., 0 T0 in 26 mins vs. Wyo.
4	Michael Sohikish Guard, 5-9, 160, JrRS San Diego, Calif. (University City HS)	PPG 17-18 0.8 MW 0.5 Career Highs:	RPG         APG         FG         3FG         FT           0.2         0.2         3/9         0/4         2/4           0.0         0.3         1/5         0/3         0/0           Points: 4 vs. SD Christian (11-10-17)         Rebounds: 1 - two times           Assists: 1 - two times	Walk-on who has played in 10 games this season A civil engineer major who served as a student-manager before earning playing time Saw action in his first Mountain West game vs. Utah State, logging one minute of action Career totals: 8 points, 2 rebounds, 2 assist, 22 minutes and just 1 turnover Also saw action against: SD Christian, ASU, McNeese, EIU, Sacramento St., Bradley, SJSU, CSU, AF.
5	Jalen McDaniels Forward, 6-10, 195, FrRS Federal Way, Wash. (Federal Way HS)	PPG 17-18 9.7 MW 12.5 Career Highs:	RPG         APG         FG         3FG         FT           7.0         0.7         59.2         16.7         77.8           8.1         0.9         63.0         20.0         80.0           Points: 19 at Colorado State (1-2-18)           Rebounds: 13 - three times           Assists: 3 vs. Colorado State (1-24-18)	One of 6 Fr. in country w/9.5 pts., 7.0 rebs., 59 FG pct Last 17 gms.: 11.9 pts., 7.8 rebs., 64.5 FG pct Started last 13 gms 10 of last 12 gms. w/10+ pts. (13.1 ppg, 63.8 FG pct.) Five double-doubles (3 vs. MW) Seven 10+ rebound games (4 vs. MW) CH 19 pts., 10 rebs., CH 2 stl. at CSU Team-best 16 pts., career-high 13 rebs. vs. Air Force 8 rebs. at FS 16 pts. (6-9 FG) vs. Wyoming.
10	Max Montana Forward, 6-9, 210, Jr1L Calabasas, Calif. (Indiana)	PPG 17-18 7.5 MW 8.3 Career Highs:	RPG         APG         FG         3FG         FT           3.0         0.9         38.9         35.4         71.4           3.3         1.3         42.0         39.7         69.2           Points: 21 vs. Boise State (3-9-17)         Rebounds: 9 - two times           Assists: 4 vs. Wyoming (2-14-18)	Snapped 0-15 3FG slump and is 23-55 (41.8 pct.) since (last 11 gms. played) 63 3FG in last 36 GP Min. 1 3FG in 34 of 46 gms. at SDSU CH five 3FG 3x last season and vs. CSU this year 22 gms. w/multiple 3FG 17 career 10+ scoring gms. (3 in last 5) 22.0 mpg last 7 gms SH 20 pts. (CH 5 3FG), 4 rebs. vs. CSU 13 pts., SH 6 rebs. vs. Air Force CH 4 ast. vs. Wyoming.
11	Matt Mitchell Foward, 6-6, 230, FrHS Riverside, Calif. (Roosevelt HS)	17-18 10.3 MW 9.4 Career Highs:		23 starts (22 straight) Is 36-73 FG (49.3 pct.) & 26-43 from 2-pt. range (60.5 pct.) over last 9 gms 14 gms. w/at least 10+ pts 35-92 3FG after starting career 0-10 21 3FG in last 15 gms 6 straight gms. w/a 3FG when attempting 3FG Has a steal in 14 of last 16 gms CH 31 pts. (was 4th most by D-1 freshman this season at the time) (10-14 FG, 7-11 3FG) vs. EIU 15 pts., 5 rebs. vs. Gonzaga.
20	Jordan Schake  Guard, 6-6, 195, FrHS  Torrance, Calif. (Bishop Montgomery HS)	PPG 17-18 3.7 MW 3.9 Career Highs:	RPG         APG         FG         3FG         FT           2.3         0.6         36.7         38.3         7/10           2.1         0.6         37.0         42.9         2/4           Points: 14 vs. Wyoming (2-14-18)           Rebounds: 7 vs. Wash. St. (11-26-17)           Assists: 2 - four times	Averaging 14.5 mins. and played in all 24 games Last 11 gms.: 46 pts., 14-30 3F6s, 25 rebs., 8 asts., 161 MP FGM in 9 of last 13 gms 1 TO or less in 17 straight games (4 TO, 223 mins.) 6 pts., CH 7 rebs., 2 ast. vs. Wash. St 6 pts. (2-4 3FG) at UNM CH 2 assists vs. Colorado State 8 pts. in 19 mins. vs. Air Force CH 14 pts. (4-5 3FG), 5 rebs., 2 ast., 1 stl., 17 min. vs. Wyoming.
21	Malik Pope Forward, 6-10, 220, Sr3L Sacramento, Calif. (Laguna Creek HS)	PPG 17-18 12.5 MW 12.7 Career Highs:	RPG         APG         FG         3FG         FT           7.1         1.0         51.0         38.7         70.0           7.2         1.1         48.9         26.7         74.2           Points: 22 - two times           Rebounds: 13 at Nevada (2-10-18)           Assists: 5 vs. UNLV (3-5-16)	Team co-captain 1,000 career points (33rd Aztec) 45 career double-figure scoring games Six career 20+pt. games (three this season) 12.9 ppg last 16 gms 7.2 rpg last 17 gms Made 51 of last 101 F6A (50.5 pct.) 14 blocked shots in last 11 gms 9 career double-doubles Season-high 21 points (career-high 10 F6s), 9 rebs. at Wyo 14 pts., 8 rebs., 2 asts. at UNLY 10 pts., 9 rebs. vs. Wyo.
24	Nolan Narain Forward, 6-10, 226, So1L Hamilton, Ontario, Canada (La Lumiere School (Ind.))	PPG 17-18 4.8 MW 4.3 Career Highs:		One of six returners from last season Is a former 4-star high school player by Scout Averaging 11.2 mins Has made 35 of 48 FGA this season Last 11 GP: 4.5 ppg (21-30 FG; 6-8 FT) CH 10 pts., 7 rebs. vs. Washington State 9 pts., 4 rebs., 2 asts., 2 stls. vs. Bradley 6 pts., (2-2 FG, 2-3 FT), 1 blk. vs. Fresno State CH 18 pts. (8-10 FG, 1-1 3FG), 4 rebs., 18 mins. vs. Wyoming.
42	Jeremy Hemsley Guard, 6-3, 200, Jr2L Rancho Cucamonga, Calif. (Damien HS)	PPG 17-18 8.3 MW 8.1 Career Highs:		1,045 career points (11.4 ppg) 116 career treys (12th in SDSU history) Started 63 of 92 games in his career Led team in scoring 27x and in assists 31x SDSU is 15-3 when he has at least four assists and 30-12 when he has one TO or less Has 9 career 20-pt. games Double figures in scoring 57x (4 of last 6; 11.7 ppg) Multiple assists 15x this season 26-49 FG (.531) last 6 gms 19 pts. at UNLV 13 pts. at FS.
45	Kameron Rooks Center, 7-1, 266, SrTR San Marcos, Calif. (California)	PPG 17-18 2.6 MW 1.7 Career Highs:		Graduate transfer from California Has 76 career blocked shots Has 4 career double-figure scoring games with 3 coming last year Is a career 53.9-percent shooter from the floor Cousin of former SDSU forward/MW champ JJ O'Brien Son of the late Sean Rooks 6 pts., season-high 9 rebs. in 12 mins. vs. Sac State 2 pts., 3 rebs., 1 blk. at UNLY 4 pts., 7 rebs. (4 off.), 2 blk., 14 mins. vs. Air Force.

SCH	EDULE / RESULTS		
Date	Opponent (Television/Stream)	Time/Result	Note
N.2	UC San Diego - Exhibition	W, 98-79	▶ SDSU shoots 60.7 percent from the floor; Six Aztecs reach double figures in scoring; SDSU commits only six turnovers
N.10	San Diego Christian	W, 91-52	▶ Pope: Game-high 20 points (9-11 FG); Hemsley: 10 points, game-high six assists; SDSU shoots 56.1 percent from floor
N.14	at Arizona State (Pac-12 Networks)	L, 68-90	▶ SDSU rallies from 10-point first-half deficit to lead by six at halftime; ASU shoot 66.7 percent in the second half; Kell: 16 pts., 10 rebs.
N.17	McNeese (FOX Sports San Diego/Prime Ticket)	W, 83-52	▶ Aztecs lead at halftime, 46-19; SDSU shoots 49.3 percent for the game; Watson: 20 points, game-high eight assists, one turnover
N.20	Eastern Illinois (FOX Sports San Diego/Prime Ticket)	W, 94-63	▶ Mitchell scores 26 points in second half en route to 31 points (10-14 FG, 7-11 3FG); SDSU shoots 52.5 percent from floor (.520 3FG)
N.23	#vs. Sacramento State (ESPNU)	W, 89-52	▶ SDSU leads at halftime, 49-14, and by as many as 47 points; All 11 Aztecs scored; Watson: 12 pts.; McDaniels: Career-high 13 rebs.
N.24	#vs. [/rv] Georgia (ESPN2)	W, 75-68	▶ Aztecs rally from 12-point first-half deficit; Four players score at least 11 points; Last 5 minutes: SDSU 14, Georgia 7
N.26	#vs. Washington State (ESPN2)	L, 86-93	▶ SDSU's 9-point 2nd-half lead gets erased; Pope misses 2nd half due to injury; Kell suffers 2nd-half injury w/SDSU up 5, returns down 1
N.30	at San Diego (FOX Sports West)	W, 66-57	▶ Aztecs win without Trey Kell (ankle) and Max Montana (knee); Watson: season-high 26 pts., 5 stls.; USD: .377 FG, .233 3FG, 4-7 FT
D.3	Bradley (STADIUM on Facebook Watch)	W, 75-52	► SDSU forced Bradley into missing nine of its first 10 attempts from the field in building a 22-3 lead; McDaniels: 14 pts., 12 rebs.
D.9	California (CBS Sports Network)	L, 62-63	▶ Aztecs rally from 14-point second-half deficit to lead by four with 50 seconds left; Pope: 20 pts.; Kell: 3 mins. in second half (quad)
D.21	[12/15] Gonzaga (CBS Sports Network)	W, 72-70	▶ SDSU jumps out to 11-0 lead; Aztecs never trailed; SDSU forces 16 turnovers, commits just 9; McDaniels: 15 pts., 10 rebs.
D.27	*at Wyoming (ESPN3)	L, 69-82	▶ SDSU leads at halftime, 40-37; Wyoming shoots 55.2 percent from field in second half (7-12 3FG); Pope: 21 pts. (10-22 FG), 9 rebs.
D.30	*Utah State (ESPN3)	W, 79-59	▶ The Aztecs never trail in defeating the Aggies for a 10th straight time; Watson (15), Montana (14), McDaniels (13), Pope (13) score 10+
J.2	*at Colorado State (CBS Sports Network)	W, 77-68	▶ SDSU shoots 48.3 percent, including 60 percent in the second half (6-10 3FG); McDaniels: career-high 19 pts, 10 rebs.; Hemsley: 13 pts.
J.9	*San José State (CBS Sports Network)	W, 85-49	▶ The Aztecs shoot 53.0 pct. (61 straight wins when shooting 50+ pct.); Hold SJSU to season-low 49 pts.; SH 25 assists on 35 FGM
J.13	*at [/rv] Boise State (ESPN2)	L, 80-83	▶ Aztecs overcome 11-point deficit and lead late; Watson: 19 pts., 8 asts., 4 rebs.; Pope: 18 pts., 9 rebs.; McDaniels 16 pts.; Mitchell: 13 pts.
J.17	*Fresno State (ESPNU)	L, 73-77	▶ SDSU lets 10-point 2nd-half lead slip away; Watson has game-tying shot blocked with 21 seconds left; McDaniels: 14 pts., CH 13 rebs.
J.20	*at New Mexico (CBS Sports Network)	L, 75-79	▶ SDSU led by 13 points in the first half and 10 at halftime; Aztecs shot 13-for-15 from FT line; Pope and Watson: 16 pts.
J.24	*Colorado State (CBS Sports Network)	W, 97-78	► Seven Aztecs reach double figures in scoring, led by Max Montana's 20 pts. (career-high 5 3FG); SDSU: 55.6 FG pct., 25 asts., 9 TOs
J.27	*at UNLV (CBS Sports Network)	L, 78-88	▶ Aztecs rally from 11-point first-half deficit and take lead, but go into halftime tied at 38; SDSU allows UNLY to shoot 58.6 pct. from field
F.3	*Air Force (ESPN3)	W, 81-50	▶ SDSU shoots 51.9 percent from field, outrebounds Air Force, 41-29, blocks season-high 10 shots; McDaniels: 16 pts., career-high 13 rebs.
F.6	*at Fresno State (CBS Sports Network)	L, 61-79	▶ The Aztecs cannot overcome 16 turnovers; Fresno State shoots 60.7 pecent in the second half; SDSU: 7-13 FT; Mitchell: 16 pts.
F.10	*at [23/23] Nevada (ESPN2)	L, 58-83	▶ SDSU was tied at halftime, 35-35; Nevada shoots 50.0 percent from the field in the second half (46.7 percent for game)
F.14	*Wyoming (CBS Sports Network)	W, 87-77	► The Aztecs' bench outscored Wyoming's reserves, 40-1; Narain: 18 pts., 18 mins.; Schakel: 14 pts. (4-5 3FG); SDSU shot 53.2 percent
F.17	*UNLV (CBS Sports Network)	1 p.m. PT	▶ SDSU has won four home games in a row and eight of the last nine vs. UNLY; SDSU is 15-12 vs. UNLY at home
F.21	*at Air Force (CBS Sports Network)	7:30 p.m. MT	▶ The Aztecs have won two of the last three games at Air Force and lost by three points a year ago
F.24	*at San José State (ESPN3)	7 p.m. PT	▶ SDSU has won three of the last four games at SJSU in the Mountain West era; SDSU lost last year, 76-71
F.27	*Boise State (CBS Sports Network)	8 p.m. PT	► San Diego State will welcome Boise State to Viejas Arena for first time since Jan. 16, 2016; SDSU is 4-2 vs. Boise at home
M.3	*Nevada (CBS Sports Network)	7 p.m. PT	▶ Second time in four years SDSU will play Nevada on Senior Night; San Digeo State has won 12 straight Senior Night games
M.7-10	+at Mountain West Championship (TBD)	TBD	► San Diego State has reached the MW championship game seven of the last nine years

- # Wooden Legacy (Titan Gym; Fullerton, Calif.), \* Mountain West game, + MW Championship (Thomas & Mack Center; Las Vegas, Nev.)
- Freshman forward Jalen McDaniels had 16 points, on 6-of-9 shooting in the victory on Wednesday. The freshman has now reached double figures in 10 of his last 12 games. During that stretch, he is averaging 13.1 points, 7.9 rebounds and is 60-94 (63.8 percent) from the field and 36-of-45 (80.0 percent) from the free-throw line.
- McDaniels is one of eight freshmen nationally to average 9.0 points, 7.0 rebounds and shoot 55 percent or better from the field, and among those eight players, he has the fewest turnovers per game (1.0). In addition, his inaugural year productivity is reminiscent of legendary Aztec and NBA Finals MVP Kawhi Leonard. See right box.
- Freshman Jordan Schakel enjoyed his most productive game as an Aztec on Wednesday, scoring a career-high 14 points on the strength of 4-for-5 shooting from beyond the arc. He added five rebounds and two assists on the evening. In his last 11 games, he has connected on 14-of-30 (46.7 percent) from three.
- The third member of the freshman class, forward Matt Mitchell scored only two points against Wyoming after leading the team in scoring each of the previous two games. Nonetheless, Mitchell is averaging 10.3 points, 3.7 rebounds, 2.1 assists while connecting on 49.3 percent from the field during his past nine games.
- San Diego State has had a freshman or sophomore lead the team in scoring each of the last four games (sophomore Nolan Narain vs. Wyoming, freshman Jalen McDaniels vs. Air Force and freshman Matt Mitchell at Fresno State and at Nevada).
- Senior guard Trey Kell, who has been a first-team all-MW performer in his career, has fought through a series of injuries this season. The most recent, a left ankle sprain, kept him out of three straight games, before making his return against Wyoming. On Wednesday, Kell played 26 minutes, and had six points, four rebounds, six assists and no turnovers.
- Kell's six-assist, zero-turnover performance marked just the 19th time in the last 22 seasons that an SDSU player has recorded a game with at least six assists and no turnovers in a game, and the second time Kell has done it (7 assists, 0 turnovers vs. UNLV, Feb. 19, 2017). Only four players in the last 22 seasons have multiple 6+ assist, 0 turnover games for SDSU -- D.J. Gay (3), Chase Tapley (2), Deandre Moore (2) and Kell (2).
- Kell has been unavailable for at least the closing minutes of five of SDSU's 10 losses this season, including missing the final 35 minutes of the game at UNLY with a sprained left ankle.

#### JALEN & KAWHI

Below is a look at Jalen McDaniels' stats as well as former San Diego State standout and current San Antonio Spurs forward Kawhi Leonard through the first 24 games of their career.

Curegory	HICPUIIICIS	Leonard
Games	24	24
Games Started	13	23
Average Minutes	23.8	30.6
Points/40 Minutes	▶ 16.3	16.2
Rebounds/40 Minutes	11.7	▶ 12.4
Assists/40 Minutes	1.2	▶ 2.5
Blocked Shots/40 Minutes	▶ 0.9	0.8
Steals/40 Minutes	1.4	▶ 1.7
Field-Goal Percentage	▶ 59.2	46.4
Three-Point Field-Goal Percentage	16.7	▶ 17.0
Free-Throw Percentage	▶ 77.8	70.2
True Shooting Percentage	▶ 59.9	48.2
PRA (Points-Rebounds-Assists)/40	29.2	▶ 31.2
Double-Doubles	5	▶11

#### MEDIA RELATIONS

#### **MEDIA RELATIONS OFFICE**

Fowler Athletics Center 5302 55th Street, Suite 3014 San Diego, CA 92182

- Office: 619.594.5547
- Fax: 619.582.6541

#### MIKE MAY

Senior Associate A.D. of Communications and Media Relations

- Coach Dutcher Interviews
- E-Mail: mmay@mail.sdsu.edu
- Office: 619.594.5547
- Cell: 619.957.8372

#### **DARIN WONG**

#### Assistant A.D. - Media Relations

- Student-Athlete Interviews
- E-Mail: dwong@mail.sdsu.edu
- Office: 619.594.5547
- Cell: 310.489.2378
- Twitter: @dwong\_

#### STAY CONNECTED

- Athletics Website: goaztecs.com
- Twitter: @GoAztecs / @Aztec MBB
- $\blacksquare$  Facebook: facebook.com/goaztecs
- Instagram: @goaztecs / @aztec\_mbb
- YouTube: youtube.com/goaztecscom

#### SERIES HISTORY VS. UNLV

#### UNLV LEADS, 36-32

Home: 15-12	, Away	<b>:</b> 16-22,	Neutral:	1-2
-------------	--------	-----------------	----------	-----

	, Away: 16-22, Neutral: 1-2		
Date	Location		Score
J.8.66	San Diego (PG)	W	91-62
F.3.67	Las Vegas	L W	64-68
M.11.67 D.27.68	"'San Diego (PG) (RC) Las Vegas (NV)	L	88-71 74-101
M.15.75	+N-Tempe (17)	t	80-90
D.11.76	San Diego (SA) (5)	ì	113-118
D.10.77	Las Vegas (10)	L	95-101
J.4.79	San Diego (SA)	L	80-85
F.17.79	Las Vegas	W	94-91
J.11.80	Las Vegas	L	86-88
F.5.80	San Diego (SA)	Ļ	86-98
J.17.81	San Diego (SA)	Ļ	77-78
F.20.81 J.2.82	Las Vegas Las Vegas	L	67-68 71-77
F.6.82	San Diego (SA)	W	81-68
M.14.85	+N-Salt Lake City (9)	-ï	80-85
D.20.85	Las Vegas (LV) (12)	ī	85-105
D.30.91	Las Vegas	L	72-88
D.12.92	San Diego (PG) (22)	L	77-89
J.9.97	*Las Vegas	L	59-79
F.8.97	*San Diego (SA)	_Ļ_	71-78
J.22.00	*Las Vegas	L	55-83
M.2.00	*San Diego (CA)	L	64-85 72-77
M.9.00 J.27.01	^Las Vegas (QF) *Las Vegas	ot-L	72-77
F.24.01	*San Diego (CA)	W	83-66
J.26.02	*San Diego (CA) (:02.4)	ot-L	79-80
F.23.02	*Las Vegas	ot-L	76-83
M.09.02	^Las Vegas (CH)	W	78-75
F.11.03	*San Diego (CA)	L	64-79
M.8.03	*Las Vegas (d)	L	67-83
M.13.03	^Las Vegas (QF)	L	67-83
J.17.04	*San Diego (CA) (d)	W	83-78
F.17.04 J.15.05	*Las Vegas *Las Vegas	W	65-68 81-73
F.12.05	*San Diego (CA) (d)	ot-L	91-93
J.14.06	*San Diego (CA)	W	83-67
F.16.06	*Las Vegas	W	81-70
M.10.06	^N-Denver (SF)	W	63-60
J.23.07	*Las Vegas	L	61-68
F.13.07	*San Diego (CA)	W	67-52
J.26.08 F.26.08	*San Diego (CA) (d)	L	69-72 58-68
F.3.09	*Las Vegas *Las Vegas	ot-W	68-66
M.7.09	*San Diego (CA)	W	57-46
M.12.09	^Las Vegas (QF) (d)	W	71-57
J.13.10	*Las Vegas	L	66-76
F.13.10	*San Diego (VA) (d) (23/25)	W	68-58
M.13.10	^Las Vegas (CH) (d)	W	55-45
J.12.11	*San Diego (VA)	W	55-49
F.12.11	*Las Vegas	W	63-57
M.11.11 J.14.12	^Las Vegas (SF) (:04.9) *San Diego (VA) (d) (12/12) (:00.3)	W	74-72 69-67
F.11.12	*Las Vegas (d) (14/16)	L	63-65
J.16.13	*San Diego (VA) (rv/23)	Ĺ	75-82
F.16.13	*Las Vegas	Ĺ	70-72
J.18.14	*San Diego (VA) (d)	W	63-52
M.5.14	*Las Vegas	W	73-64
M.14.14	^Las Vegas (SF)	W	59-51
J.17.15	*San Diego (VA) (d)	W	53-47
M.4.15	*Las Vegas	W	60-58
M.12.15 J.30.16	^Las Vegas (QF) *Las Vegas	W	67-64 67-52
M.5.16	*San Diego (VA)	W	92-56
J.17.17	*Las Vegas	W	64-51
F.19.17	*San Diego (VA) (d)	W	77-64
M.8.17	^Las Vegas (FR) (d)	ot-W	62-52
J.27.18	*Las Vegas	L	78-88

SA - San Diego Sports Arena, PG - Peterson Gym, CA - Cox Arena, VA - Viejas Arena, d - Day Game, 1R - First Round, QF - Quarterfinal, SF - Semifinal, CH - Championship, N - Neutral, PC - Pepsi Center, LV - UNLV Rebel Roundup, \*\*\* - NCAA Division II Tournament, ^ - Conference Tournament, (#/#) - Opponent National Ranking, X:XX -Game-Tying or -Winning Shot

- In nine career games against the Rebels, **Kell** has 90 points (10.0), 37 rebounds (4.1), 20 assists (2.2) and eight steals.
- Malik Pope has scored eight or more points in 16 consecutive games (12.9 ppg). He had 10 points and a game-high nine rebounds in his 117th career game on Wednesday against Wyoming. He has 32 rebounds in his last three games (10.7 rpg).
- Junior quard Devin Watson, the team leader in scoring, assists and steals, has scored in double figures in 12 of his last 13 outings (12.9 ppg). In his last 13 contests, he is 27-of-55 (49.1 percent) from three-point range. The only SDSU player in the last 14 years to average at least four assists a game in a season was Xavier Thames (4.1 apg in 2011-12). Watson, who is averaging 13.1 points and 4.04 assists per game, is looking to become the first Aztec player to average at least 13 points and four assists per game for a season in the Dutcher/Steve Fisher era (since 1999-00).
- Of San Diego State's 10 losses this season, six have come in games in which SDSU was tied or led at halftime, four have come by four points or fewer, and four have come when SDSU led with five minutes to play in the game.
- San Diego State has been extremely unfortunate this season. The Aztecs have lost five games in which SDSU had a lead in the final five minutes of the game and is 1-4 in games decided by four points or less.
- The Aztecs' freshman class of Jalen McDaniels, Matt Mitchell and Jordan Schakel has had a tremendous season and put together a string of impressive performances. For the season, the trio is averaging 23.6 points, 13.5 rebounds and 3.3 assists. In conference play, the classmates are averaging 25.8 points, 14.2 rebounds and 3.5 assists. See box above.
- San Diego State is 12-2 this season when owning an advantage in field-goal percentage and 11-1 when attempting more free throws.

#### **SERIES HISTORY VS. UNLV**

- SDSU and UNLV will be meeting for the 69th time with the Rebels owning a 36-32 advantage in the series.
- The Aztecs have won 11 of the last 12 in the series. San Diego State had its 11-game series winning streak snapped earlier this year in Las Vegas, which is their longest winning streak in series history and the longest by any team in the nation against the Rebels in the last 21 seasons.
- San Diego State has won 17 of the last 21 games (17-4) against the Rebels and 20 of the last 25 (20-5) encounters.
- SDSU is 15-12 vs. UNLY in games played at home. The Aztecs have won eight of the last nine vs. UNLY at home.
- In the last seven games played between the teams at Viejas Arena, San Diego State has limited UNLV to 37.1 percent shooting from the field (194-of-523) and 22.5 percent from behind the arc (39-of-173).
- The Aztecs have won seven of the last eight vs. UNLV inside Thomas & Mack Center, and had their seven-game road series winning streak stopped earlier this year, which was the longest active winning streak nationally. SDSU was the only team to win seven straight vs. UNLV at the venue since 2001-02.
- UNLV owns a 22-16 record against SDSU in games played in Las Vegas, but the Aztecs have won 10 of the last 13 (10-3).
- The Aztecs have defeated the Runnin' Rebels seven straight times at the MW Championship. The last six have taken place on the Thomas & Mack Center floor, including the 2010 title game and the 2011 and 2014 semifinal games.
- Steve Fisher (and Brian Dutcher as an assistant coach) led San Diego State to 28 of the school's 32 all-time victories against UNLV. During the Fisher/Dutcher era, SDSU has a 28-19 record against the Rebels. The effort is impressive considering SDSU was 4-17 prior to their arrival.
- Additional Series Tidbits: Eighteen of the last 22 games have been decided by 11 points or less... The team with a higher field-goal percentage has won 20 of the last 28 meetings... SDSU has outrebounded UNLV in 20 of the last 25 meetings by a cumulative total of 956-819 (38.2-32.8)... San Diego State has held the Rebels to 40.9 percent or less from the field in 17 of the last 25 meetings.

#### **ILL-TIMED INJURIES TAKING THEIR TOLL**

Entering Saturday's game, San Diego State student-athletes have missed 13 games this season due to injury or illness. However, that does not begin to tell the story of the impact injuries have had during the 2017-18 season. In addition to the 13 man-games missed this season, there have been seven other times, all in losses, that a significant Aztec player has not been able to play or been unable to finish the game due to injury. Below is a look at how these injuries and illnesses have come into play in losses during the season.

Date	Opponent	Final	Player & Note
N.26.17	vs. Washington State	L, 86-93	Kell (ankle) pre-injury: 19 pts., 7-13 FGs, 2-4 3FGs, 5 rebs., 4 stls., 3 asts.
			After injury: 0 pts., 0-3 FGs, 0-2 3FGs, 0 rebs., 0 stls., 0 asts., team-high +8
			before injury; missed the next two games because of injury; he was unable to
			finish game.
			Pope (foot) did not play last 21:34 of game; Avg. 13.1 pts., 6.6 rebs. per game
			SDSU led by nine points with under nine minutes to play.
D.19.17	California	L, 62-63	Kell (quad contusion) injured in the first half, but was not the same and was only
			able to play three minutes after halftime (18 for the game); Had season-low three
			points (had scored 10+ in six straight games).
D.27.17	at Wyoming	L, 69-82	Hemsley (ill) missed entire game. SDSU led by three at the half. Hemsley averages
	, ,	•	22.0 minutes and 8.2 ppg.
J.17.18	Fresno State	L, 73-77	Pope (knee to groin) missed the final 5:36 of game. Game tied when he departed.
J.20.18	at New Mexico	L, 75-79	Kell (sick, diagnosed with walking pneumonia 36 hours later). Kell played, but was
		•	far less than 100 percent in a one possession game (UNM made two free throws
			with three seconds left for the final margin).
J.27.18	at UNLV	L, 78-88	Kell (left ankle sprain) prior to the first media time out. Was unavailable the last
		•	37 minutes of the game and has not practiced since the injury; this was a one-pos-

#### FRESHMAN CLASS

San Diego State's freshman class of Jalen McDaniels (redshirt), Mati Mitchell (true) and Jordan Schakel (true) are having a remarkable debut season. Below is a look at their numbers vs. Wyoming as wel as those in conference and for the season.

Category	vs. Wyoming	MW	Season
Games	1	13	24
Minutes / MPG	57	65.2	65.5
Points / PPG	32	25.8	23.6
Rebounds / RPG	15	14.2	13.5
Assists / APG	5	3.5	3.3
PRA / PRAPG	52	43.5	40.4
Steals / SPG	2	2.7	2.3
FGM-FGA	11-19	125-248	197-417
FG Pct.	57.9	50.4	47.2
3FG-3FGA	4-5	31-87	60-174
3FG Pct.	80.0	35.6	34.5
FT-FTA	5-8	55-73	111-145
FT Pct.	62.3	75.3	76.6

session game midway through the second half.

F.6.18 at Fresno State L, 61-79 Kell (left ankle sprain) missed the entire game. Hemsley, primarily a scorer off the bench this season, started and scored 13 points. Bench: 2 pts., 1-6 FG.
F.10.18 at Nevada L, 58-83 Kell (left ankle sprain) missed the entire game. Bench: 8 pts., 3-9 FG.

1,000 X 4

- San Diego State boasts four 1,000-point scorers in Trey Kell (1,292), Devin Watson (1,170), Jeremy Hemsley (1,040) and Malik Pope (1,000). SDSU became the fifth team nationally to have at least four 1,000-point scorers (Cincinnati, Nevada, North Carolina State, Saint Mary's) when Pope hit the mark.
- Kell, Hemsley and Pope are SDSU's first trio of 1,000-point scorers (all points scored while at San Diego State) on the same team in school history.

#### POPE HITS 1,000

- Malik Pope hit the 1,000-point scoring plateau for his career in the home game vs. Wyoming. The senior needed 10 points and finished with 10 points in his 117th career game. He is the 33rd member on SDSU's list.
- He followed in the footsteps of Jeremy Hemsley, who accomplished the feat at UNLY on Jan. 27.

#### **HEMSLEY REACHES SCORING MILESTONE**

- Jeremy Hemsley needed 14 points to reach 1,000 points for his career and the junior hit the mark plus-one when he converted a lay-up with 15:07 left in the second half at UNLV on Jan. 27. The basket gave him 15 points before he finished with a team-high 19.
- He is the 32nd member of the Aztecs' 1,000-point club and the first to join it since Trey Kell (Feb. 12, 2017).

#### **BALANCED SCORING**

- San Diego State currently has three players averaging double figures in scoring (Devin Watson 13.1, Malik Pope 12.5, Matt Mitchell 10.3). The Aztecs have not finished a season with four double-digit scorers since the 2010-11 campaign (Kawhi Leonard 15.5, Malcolm Thomas 11.4, D.J. Gay 10.3, Billy White 10.3). That team won the Mountain West championship, advanced to the Sweet 16 and finished with a 34-3 record.
- Trey Kell and Jalen McDaniels are getting close to reaching a double-figure average in scoring at 9.9 and 9.7 points per game, respectively. Only twice has SDSU had five players average at least 10 points in its Division I history (1970-71, 1972-73).

#### **IMPRESSIVE FIRST-YEAR CLASS**

■ SDSU's freshman class of Jalen McDaniels, Matt Mitchell and Jordan Schakel has joined the top 10 list of highest scoring freshman classes in the program's Division I history. The trio has scored 566 points to rank sixth and needs 650 to own the fifth-place slot.

#### **HELPING HAND**

Devin Watson is currently averaging 4.1 assists, which would be the highest assist average since Xavier Thames dished out 4.1 per game during the 2011-12 season. If the season ended today, Watson's average would rank fifth at SDSU since at least the 1996-97 campaign.

#### **PIN-POINT ACCURACY**

■ Jalen McDaniels is shooting 59.2 percent from the field (63.0 percent on two-point field-goal attempts) and that is after an 8-for-24 start to his career (33.3 percent). His current shooting percentage would rank eighth in SDSU single-season history and is the highest since Jerome Habel made 59.6 percent of his attempts as a junior in 2006-07.

#### **SHARING IS CARING**

- San Diego State had 25 assists on 35 baskets in the home game vs. San José State. It marked the Aztecs' most in a Mountain West game. The MW is in its 19th season.
- The Aztecs equaled that performance at home vs. Colorado State when they had another 25 assists on 35 buckets, and got close to that number with 22 helpers on 33 field goals vs. Wyoming.
- SDSU's first 25-assist effort this season was its most since recording 27 vs. St. Katherine College on Dec. 27, 2013, and its most vs. a Division I foe since Dec. 12, 2006, vs. Campbell. It was the fifth highest total vs. any opponent since at least the 1996-97 campaign.
- With San Diego State's 25-assist performance vs. CSU, it became the third program to have two 25-assist games in the 2018 calendar year, joining Oakland and Wichita State.

#### **GONE-ZAGA**

- San Diego State's win vs. then No. 12/15 Gonzaga snapped the Bulldog's 12-game road winning streak, which was the longest among all Division I schools.
- It was also the highest-ranked AP Top 25 team the Aztecs had defeated since Jan. 14, 2012, when they downed No. 12 UNLV, and it was the highest-ranked non-conference AP Top 25 foe they had beaten since they won at No. 11 Gonzaga on Nov. 16, 2010.

#### SDSU VS. THE AP TOP 25

- SDSU is 8-9 over the last five seasons vs. teams ranked in the AP Top 25 Poll. The Aztecs are 8-8 against AP Top 25 teams since Nov. 29, 2013
- In home games vs. teams ranked in the AP poll, the Aztecs are 6-2 in their last eight.
- San Diego State is 2-3 over the last four seasons on the road vs. AP-ranked teams.
- San Diego State is 5-7 in its last 12 games against AP Top 25 teams away from home (includes road and neutral site games).

#### **SECRET SOCIETY**

Malik Pope is one of 13 players nationally, and the only one in the Pacific Time Zone, that is averaging at least 12.5 points and 7.0

#### AMONG THE BEST

## BEST FOOTBALL AND MEN'S BASKETBALL WINNING PERCENTAGE SINCE THE BEGINNING OF THE 2010-11 ACADEMIC YEAR (through Feb. 15)

Rk.	Team	W	L	Pct.
1.	Ohio State	294	91	76.4
2.	Louisville	285	98	74.4
3.	Oregon	284	105	73.0
4.	Michigan State	283	105	72.9
5.	San Diego State	275	103	72.8
6.	Wisconsin	285	107	72.7
7.	Arizona	279	106	72.5
8.	Duke	274	108	71.7
9.	North Carolina	280	113	71.2
10.	Kentucky	270	119	69.4

### BEST MEN'S BASKETBALL WINNING PERCENTAGE SINCE THE BEGINNING OF THE 2010-11 SEASON (through Feb. 15)

Rk.	Team	W	L	Pct.
1.	Gonzaga	236	44	84.3
2.	Wichita State	228	48	82.6
3.	Kansas	234	51	82.1
4.	Duke	224	56	80.0
5.	Arizona	225	57	79.8
6.	Kentucky	231	59	79.7
7.	Saint Mary's	206	59	77.7
8.	Louisville	214	65	76.7
9.	North Carolina	222	68	76.6
10.	Villanova	206	65	76.0
11.	Stephen F. Austin	193	62	75.7
12.	Belmont	195	67	74.4
13.	San Diego State	202	70	74.3
14.	Virginia	197	69	74.1
15.	Cincinnati	199	70	74.0

#### QUICK FACTS

GENERAL
Location San Diego, Calif., 92182
Founded
Enrollment
Nickname Aztecs
Colors
PMS Color
Arena Viejas Arena at Aztec Bowl
Opened
Capacity
Affiliation NCAA Division I
Conference Mountain West
President
Athletics Director John David Wicker
Alma Mater (Year) Mississippi State (1992)
Athletic Department Phone
Ticket Office Phone
or 619-283-SDSU
HISTORY
Seasons of Basketball (Entering 2017-18) 97th
First Season of Basketball
All-Time Record (Entering 2017-18) 1,442-1,101-1
NCAA Tournament Appearances
Seasons of Div. I Basketball (Entering 2017-18) 48th
First Season of Div. I Basketball
All-Time Div. I Record (Entering 2017-18)
NCAA Div. I Tournament Appearances
Last NCAA Appearance
NIT Appearances
Last NIT Appearance
MEDIA RELATIONS
Sr. Assoc. AD/Communications & Media Relations Mike May
May Cell Phone
May E-mail
Asst. AD/Media Relations Darin Wong
Wong Cell Phone
Wong E-mail
SID Mailing Address Aztec Media Relations
Fowler Athletics Center
5302 55th Street, Suite 3014

..... San Diego State University

 SID Main Office Number
 .619-594-5547

 SID Fax Number
 .619-582-6541

..... San Diego, CA 92182

rebounds, while shooting at least 51.0 percent from the floor and 38.0 percent from three (min. 30 3FGA), through Feb. 15.

#### **CRASHING THE BOARDS**

- Jalen McDaniels' 13-rebound effort vs. Sacramento State occurred in the freshman's fifth game of his career. It marked the fastest double-figure rebounding performance to start a career since Skylar Spencer accomplished the feat in his fifth game in 2012-13.
- McDaniels' two double-digit rebounding efforts in his first nine games of his career is the best performance by a freshman since Kawhi Leonard had three in his first nine games back in 2009-10.

#### **CASHING IN**

- The Aztecs are shooting 72.3 percent from the free-throw line, which is currently third all-time at SDSU and would all just short of breaking the Division I school record of 72.8 (2005-06).
- SDSU is 347-for-480 from the line compared to its foe's effort of 293-for-404.

#### **THREE AMIGOS**

- Devin Watson's 26-point, 5-steal effort at San Diego put him in a select group in recent SDSU history. The junior joined Jason Richey (Dec. 3, 1996) and Jamaal Franklin (Dec. 30, 2011) as the only players to put up at least 25 points and five steals in a single game.
- At the end of the night in Linda Vista, Watson was the ninth Division I player to accomplish the feat this season.

#### **QUICKER TEMPO**

San Diego State ranks 134th nationally in adjusted tempo, according to KenPom.com (through Feb. 15). That number is a huge improvement over the last several seasons when the Aztecs ranked 309th last year (2016-17) and 321st the season before (2015-16). Since 2007-08, SDSU's average ranking in adjusted tempo had been 263rd nationally.

#### PART OF THE LEGACY

- Devin Watson and Trey Kell etched their names in the Wooden Legacy record book with their all-tournament team appointment. Watson in three games averaged a team-best 17.0 points, while adding 3.0 rebounds, 4.0 assists and 1.3 steals. Kell, meanwhile, averaged 14.3 points, 4.7 rebounds, 3.3 assists and 1.7 steals. Combined, they were 20-for-26 from the free-throw line.
- Jalen McDaniels (7.0 ppg, 7.3 rpg), Matt Mitchell (12.0 ppg, 4.7 rpg) and Malik Pope (6.7 ppg, 4.3 rpg) were named to the Wooden Legacy honorable mention list.

#### **QUIETING UGA**

- SDSU defeated Georgia in the semifinals of the Wooden Legacy and in the process, picked up its first win over a current SEC school since Dec. 21, 1985, when it beat Florida in Las Veaas.
- SDSU rallied from a 12-point first-half deficit to earn the hard-fought 75-68 victory 18 hours after beating Sacramento State.
- The win marked the Aztecs' third vs. a current SEC school. They also defeated Missouri in San Diego on Dec. 21, 1978.

#### **TOURNAMENT SUCCESS**

- SDSU, which won the 2016 Hawaiian Airlines Diamond Head Classic last season, has experienced success in 8-team tournament events.
  SDSU is 15-3 in those type of events since the start of the 2008-09 campaign after going 2-1 at the 2017 Wooden Legacy.
- During the current run, Aztecs have played for the title all six times, winning the 2009 Great Alaska Shootout, the 2013 Wooden Legacy and the 2016 Diamond Head Classic. SDSU fell short in the '12 Diamond Head, the '14 Maui Invitational and the '17 Wooden.
- Next season, the Aztecs will be part of the 2018 Maui Invitational field that includes Arizona, Auburn, Duke, Gonzaga, Illinois, Iowa State and Xavier.

#### ALL-AROUND PERFORMANCE

- Jeremy Hemsley turned in 10 points, six assists and three steals, while committing just one turnover in 22 minutes vs. San Diego Christian. He is the 11th Aztec to have at least that stat line in a game since at least 1996-97, and the first to do so since Chase Tapley vs. Bryant on Nov. 11, 2011.
- He is the second Aztec to accomplish the feat while playing less than 30 minutes, joining Chad Nelson, who did it on Jan. 25, 1997, in 25 minutes vs. Hawai'i.

#### STAR-STUDDED COMPANY

- Matt Mitchell received the starting nod for Brian Dutcher, making him the first true freshman since Jeremy Hemsley to start in their debut. Hemsley was later named Mountain West Freshman of the Year and is a two-time all-conference selection. Prior to Hemsley, Trey Kell earned the nod in his first game at SDSU and has become a two-time all-MW performer.
- Mitchell is just the 15th freshman to start a season-opening game with Dutcher on the bench, dating back to the 1988-89 campaign, and the 10th while Dutcher has been at SDSU. The others are Juwan Howard, Jalen Rose, Chris Webber, Jerod Ward, Albert White, Bradley Jackson, Steve Sir, Brandon Heath, Richie Williams, D.J. Gay, Tim Shelton, Kawhi Leonard, Kell and Hemsley.

#### **POINTS ON POINTS ON POINTS**

- San Diego State scored 98 points in the exhibition vs. UCSD. The Aztecs scored more than that once last season (100 vs. Savannah State). Outside of that, SDSU scored more than 80 points three other times (SD Christian, vs. Tulsa, vs. Boise State) in 2016-17.
- So far this season, the Aztecs have hit the 75-point plateau 16 times.
- The last three seasons, the Aztecs have averaged 61.8 points per game in 2014-15, 68.6 in 2015-16, and 68.5 in 2016-17.
- The school record for points per game for an entire season is 86.9, which occurred in SDSU's first season as a Division I member (1970-71). San Diego State is currently averaging 77.5 points.

#### **TOUGH OUT AT HOME**

■ SDSU has been one of the hardest teams to beat at home since the start of the 2005-06 campaign.

#### BEST HOME RECORDS, SINCE START OF 2005-06 (through Feb. 15)

Rk.	Team	W	L	Pct.
1.	Kansas	211	14	93.8
2.	Duke	197	16	92.5
3.	Gonzaga	179	18	90.9
4.	Belmont	149	18	89.2
5.	Brigham Young	187	23	89.0
6.	Stephen F. Austin	170	21	89.0
7.	Kentucky	198	25	88.8
8.	Michigan State	187	25	88.2
9.	Xavier	179	25	87.7
10.	Ohio State	216	31	87.4
11.	San Diego State	179	26	87.3

#### **TOUGH AWAY FROM HOME**

■ SDSU is 94-55 (63.1 percent) in road/neutral games since March 6, 2010, which is the 11th-best winning percentage nationally.

#### BEST ROAD/NEUTRAL RECORDS, SINCE MARCH 6, 2010 (through Feb. 15)

Rk.	Team	W	T	Pct.
1.	Gonzaga	122	34	78.2
2.	Wichita State	111	38	74.5
3.	Kansas	115	43	72.8
4.	Duke	113	47	70.6
5.	Villanova	102	49	67.5
6.	Kentucky	108	52	67.5
7.	Arizona	100	49	67.1
8.	Saint Mary's	84	43	66.1
9.	North Carolina	111	57	66.1
10.	Louisville	85	49	63.4
11.	San Diego State	94	55	63.1

Included in that stretch are victories at Kansas, at Arizona, at Gonzaga, at New Mexico (four times), at UNLV (nine times), at California, at Utah State (twice), at Utah and at USC. Also included are neutral court victories over UCLA, California (twice), Marquette, Creighton, Georgia, New Mexico, BYU (twice), Oklahoma, Pittsburgh and St. John's.

#### STREAKING THROUGH CALIFORNIA

- SDSU had won 47 straight games vs. teams from the state of California, a streak that dated to Dec. 2, 2009, before falling at Fresno State. 59-57. on Jan. 3, 2015.
- The Aztecs are now 66-9 in their last 75 vs. California schools and 53-2 in their last 55 vs. non-league California teams (53-1 in last 54 in games played indoors).
- San Diego State has also beaten seven Pac-12 schools during this remarkable run.
- The 47-game winning streak vs. California schools was the longest active streak in the country ahead of second-place BYU (22 straight vs. Colorado teams) and Pittsburgh (22 straight vs. Pennsylvania teams).

#### **NICE RUN**

- San Diego State is a member of the California State University system and it had won 22 straight home games against CSU schools dating to the 2000-01 campaign. The streak ended on Feb. 22, 2017, when Fresno State earned a 63-55 victory. Prior to the defeat, the Aztecs' last loss to a Cal State school at home happened back on Jan. 5, 2000, against Cal State Fullerton.
- The Aztecs are now 23-3 in their last 26 games vs. CSU teams.
- SDSU has also won 22 consecutive non-conference games vs. its fellow CSU institutions. The Aztecs have not suffered a loss since Nov. 27, 2000, at Fresno State (WAC).

#### PRETTY GOOD WHEN LOW ON TIME

The Aztecs have been good at preparing when short on time. When there is less than 24 hours to prepare, SDSU is 18-2 in its last 20 regular-season tries.

#### ATOP THE MOUNTAIN

■ Since the beginning of the Mountain West in 1999-00, San Diego State has the most men's basketball championships than any other current member of the league, which is a remarkable feat considering the Aztecs went 0-14 in league play the first season (1999-2000) and 4-10 the second year (2000-01). Here is the list of current Mountain West schools with their regular-season championships (includes ties) and tournament championships: 1. San Diego State 10, 2. New Mexico 8, t-3. UNLV 3, t-3. Wyoming 3, 5. Nevada 2, t-6. Air Force 1, t-6. Colorado State 1, t-6. Boise State 1, t-6. Fresno State 1.

#### MOUNTAIN WEST RECORDS (through Feb. 14), SINCE 2010-11 SEASON (includes MW Championship)

Rk.	Team	W	L	Pct.	RS Championships	Tourney Championships
1.	San Diego State	108	43	71.5	5	1
2.	New Mexico	91	54	62.8	2	3
3.	Boise State	71	54	56.8	1	0

#### LEADERS OF THE MOUNTAIN WEST

### MOST MOUNTAIN WEST CHAMPIONSHIPS (current members only)

Rk.	Team	MW Titles
1.	San Diego State	10
2.	New Mexico	8
3.	UNLV	3
	Wyoming	3
5.	Nevada	2
6.	Air Force	1
	Boise State	1
	Colorado State	1
	Fresno State	1

### MOST MOUNTAIN WEST CHAMPIONSHIPS WON BY A HEAD COACH IN LEAGUE HISTORY

Rk.	Team	MW Titles
1.	Steve Fisher, San Diego State	10
2.	Steve Alford, New Mexico	6
3.	Dave Rose, Brigham Young	4
4.	Steve Cleveland, Brigham Young	3
5.	five tied with	2

PRE	SEASON MOUNTAIN	WEST PO	) L L
Rk.	Team	Points	1P Votes
1.	Nevada	257	19
2.	San Diego State	229	2
3.	Boise State	211	2
4.	Fresno State	188	
5.	Colorado State	154	
6.	UNLV	138	1
7.	Wyoming	133	
8.	Utah State	102	
9.	New Mexico	93	
10.	San José State	41	
11.	Air Force	38	

Trey Kell, Sr., G, San Diego State
Chandler Hutchison, Sr., G, Boise State
Jordan Caroline, Jr., G/F, Nevada
Koby McEwen, So., G, Utah State
Justin James, Jr., G, Wyoming

Player of the Year: Chandler Hutchison, Sr., G, Boise State Freshman of the Year: Brandon McCoy, F, UNLV Newcomer of the Year: Caleb Martin, Jr., F, Nevada

4.	Fresno State	61	48	55.9	0	1
5.	Colorado State	80	65	55.2	0	0
6.	Nevada	56	52	51.9	1	1
7.	UNLV	74	70	51.4	0	0
8.	Utah State	41	51	44.6	0	0
9.	Wyoming	58	82	41.4	0	1
10.	Air Force	44	95	31.7	0	0
11.	San José State	12	75	13.8	0	0

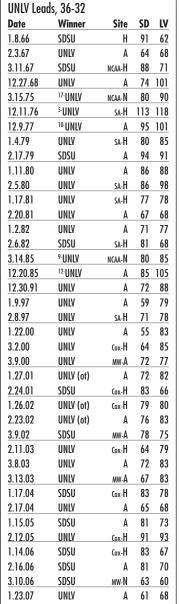
#### AZTECS PICKED SECOND IN MW PRESEASON POLL/KELL NAMED PRESEASON ALL-MW

- SDSU was picked to finish second in the Mountain West media poll. It marked the 13th consecutive year in which San Diego State was picked to finish in the top four of the MW preseason poll and the fourth year in a row that it has been selected either first or second.
- SDSU earned 229 points and two first-place votes and trailed only Nevada (257 points; 19 first-place votes). The Aztecs, however, were ahead of third-place Boise State (211; 2), fourth-place Fresno State (188) and fifth-place Colorado State (154). The remaining first-place tally went to UNLY, which was predicted to finish in sixth (138). The rest of the poll: Wyoming (7th; 133), Utah State (8th; 102), New Mexico (9th; 93), San José State (10th; 41), Air Force (11th; 38).
- Trey Kell was named preseason all-MW at the conference's media summit in Las Vegas in October. With the recognition, he became just the third Aztec to be named to the preseason team multiple times in MW history, joining Brandon Heath (2005-06, 2006-07) and Winston Shepard (2014-15, 2015-16).

INSIDE THE SERIES	
All-Time Series History	
Overall	UNLV, 36-32
At San Diego, Calif.	SDSU, 15-12
At Viejas Arena	SDSU, 12-6
At Las Vegas, Nev.	UNLV, 21-17
At Thomas & Mack Center	UNLV, 16-14
At Neutral Sites	UNLV, 2-1
Pre-WAC	UNLV, 13-4
WAC	UNLV, 2-0
MW	SDSU, 20-17
WAC Tournament	N/A
MW Tournament	SDSU, 8-2
Ctronke	
Streaks Current	UNLV, 1
Longest SDSU Streak	11
Longest UNLV Streak	9
Current Streak At SDSU	SDSU, 4
Current Streak At UNLV	UNLV, 1
Current MW Tourney	SDSU, 7
Coaching Records	
Brian Dutcher vs. UNLV	0-1
Marvin Menzies vs. SDSU	1-4
San Diego State	
Most Points	
113 (113-118), Dec. 11, 1976	
Most Points At SDSU	
113 (113-118), Dec. 11, 1976	
Most Points At UNLV	
95 (95-101), Dec. 9, 1977	
Most Points in MW Tourney	
78 (78-75), March 9, 2002	
Largest Margin of Victory	
36 (92-56), March 5, 2016	
Largest Margin At SDSU	
36 (92-56), March 5, 2016	
Largest Margin At UNLV	
15 (67-52), Jan. 30, 2016	
Largest Margin in MW Tourney	
14 (71-57), March 12, 2009	
UNLV Most Points	
118 (118-113), Dec. 11, 1976	
Most Points At SDSU	
110/110 110\ D 11 107/	
118 (118-113), Dec. 11, 1976	
Most Points At UNLV	
Most Points At UNLV	
Most Points At UNLV 105 (105-85), Dec. 20, 1985	
Most Points At UNLV 105 (105-85), Dec. 20, 1985 Most Points in MW Tourney	
Most Points At UNLV 105 (105-85), Dec. 20, 1985 Most Points in MW Tourney 77 (77-72), March 9, 2000	
Most Points At UNLV 105 (105-85), Dec. 20, 1985 Most Points in MW Tourney 77 (77-72), March 9, 2000 Largest Margin of Victory	
Most Points At UNLV 105 (105-85), Dec. 20, 1985 Most Points in MW Tourney 77 (77-72), March 9, 2000 Largest Margin of Victory 28 (83-55), Jan. 22, 2000	
Most Points At UNLV 105 (105-85), Dec. 20, 1985 Most Points in MW Tourney 77 (77-72), March 9, 2000 Largest Margin of Victory	
Most Points At UNLV 105 (105-85), Dec. 20, 1985 Most Points in MW Tourney 77 (77-72), March 9, 2000 Largest Margin of Victory 28 (83-55), Jan. 22, 2000 Largest Margin At SDSU	
Most Points At UNLV 105 (105-85), Dec. 20, 1985 Most Points in MW Tourney 77 (77-72), March 9, 2000 Largest Margin of Victory 28 (83-55), Jan. 22, 2000 Largest Margin At SDSU 21 (85-64), March 2, 2000	
Most Points At UNLV 105 (105-85), Dec. 20, 1985 Most Points in MW Tourney 77 (77-72), March 9, 2000 Largest Margin of Victory 28 (83-55), Jan. 22, 2000 Largest Margin At SDSU 21 (85-64), March 2, 2000 Largest Margin At UNLV	
Most Points At UNLV 105 (105-85), Dec. 20, 1985 Most Points in MW Tourney 77 (77-72), March 9, 2000 Largest Margin of Victory 28 (83-55), Jan. 22, 2000 Largest Margin At SDSU 21 (85-64), March 2, 2000 Largest Margin At UNLV 28 (83-55), Jan. 22, 2000	
Most Points At UNLV 105 (105-85), Dec. 20, 1985 Most Points in MW Tourney 77 (77-72), March 9, 2000 Largest Margin of Victory 28 (83-55), Jan. 22, 2000 Largest Margin At SDSU 21 (85-64), March 2, 2000 Largest Margin At UNLV	

# SDSU vs. UNLV

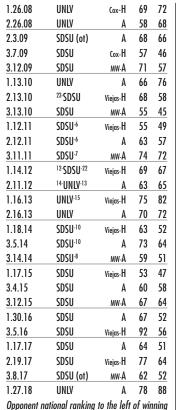
#### ALL-TIME SERIES HISTORY AND RESULTS



2.13.07

SDSU

Cox-H 67 52



team name. SDSU national ranking to the right of

winning team name.





SAN DIEGO STA	TE VS. UI	VLV CAR											
SDSU	G-GS	FG-A	3FG-A	FT-A	REB	AVG.	Α	TO	BS	ST	PTS	AVG	HI
Trey Kell	9-6	30-73	10-21	20-29	37	4.1	20	12	1	7	90	10.0	24
Jeremy Hemsley	6-5	23-52	5-15	16-21	10	1.7	6	14	0	3	67	11.2	19
Malik Pope	9-4	25-63	5-18	7-9	49	5.4	13	8	6	2	62	6.9	17
Max Montana	4-1	9-18	6-13	3-4	10	2.5	0	4	1	4	27	6.8	11
Matt Mitchell	1-1	4-9	2-5	1-2	8	8.0	3	3	0	1	11	11.0	11
Jalen McDaniels	1-1	4-9	0-0	1-2	6	6.0	0	2	1	0	9	9.0	9
Devin Watson	1-1	3-11	2-4	1-2	4	4.0	4	4	0	0	9	9.0	9
Jordan Schakel	1-0	1-3	1-3	0-0	1	1.0	1	0	0	1	3	3.0	3
Kameron Rooks	1-0	1-2	0-0	0-0	3	3.0	0	0	1	0	2	2.0	2

## SDSU VS. UNLV: MOUNTAIN WEST ERA

Team	Site/Date	FG-FGA	Pct	<b>3P-3PA</b>	Pct	FT-FTA	Pct	Off-Def	<b>Tot</b>	PF	<b>AT</b> 7 <b>24</b>	TO	BS	ST	1st-2nd	Pts
SDSU	A	17-55	.309	2-10	.200	19-26	.731	15-24	39	22		22	2	4	27-28	55
at UNLV	1/22/00	<b>30-70</b>	.429	<b>5-22</b>	.227	18-32	.563	23-26	<b>49</b>	1 <b>7</b>		13	6	10	41-42	<b>83</b>
at SDSU	H	24-57	.421	6-16	.375	10-18	.556	8-21	29	23	14	15	1	6	18-46	64
UNLV	3/2/00	<b>27-61</b>	<b>.443</b>	<b>9-24</b>	<b>.375</b>	<b>22-33</b>	<b>.667</b>	<b>17-26</b>	<b>43</b>	<b>15</b>	<b>19</b>	<b>15</b>	<b>3</b>	<b>6</b>	<b>42-43</b>	<b>85</b>
SDSU	A-MW	26-59	.441	6-18	.333	14-22	.636	10-25	35	25	16	17	1	5	31-41	72
at UNLV	<b>3/9/00</b>	<b>25-59</b>	<b>.424</b>	<b>2-16</b>	<b>.125</b>	<b>25-31</b>	<b>.806</b>	<b>12-28</b>	<b>40</b>	<b>20</b>	<b>20</b>	<b>14</b>	<b>4</b>	<b>9</b>	<b>35-42</b>	<b>77</b>
SDSU	A	23-58	.397	6-15	.400	20-29	.690	14-28	42	20	13	20	1	6	37-33-2	72
at UNLV	1/27/01	<b>31-68</b>	<b>.456</b>	<b>6-24</b>	<b>.250</b>	<b>14-20</b>	<b>.700</b>	<b>14-27</b>	<b>41</b>	<b>24</b>	<b>19</b>	<b>16</b>	<b>7</b>	10	<b>24-46-12</b>	<b>82</b>
at SDSU	<b>H</b>	<b>27-64</b>	<b>.422</b>	<b>13-25</b>	<b>.520</b>	<b>16-25</b>	<b>.640</b>	1 <b>6-27</b>	<b>43</b>	1 <b>8</b>	<b>20</b>	11	<b>2</b>	<b>7</b>	<b>36-47</b>	<b>83</b>
UNLV	2/24/01	24-61	.393	4-19	.211	14-21	.667	13-23	36	22	13	10	5	6	30-36	66
at SDSU	H	27-49	.551	2-7	.286	23-34	.676	13-27	40	20	12	28	6	5	28-41-10	79
UNLV	1/26/02	<b>28-62</b>	<b>.452</b>	<b>5-17</b>	<b>.294</b>	<b>19-28</b>	<b>.679</b>	<b>13-15</b>	<b>28</b>	<b>29</b>	<b>15</b>	16	<b>7</b>	<b>16</b>	<b>35-34-11</b>	<b>80</b>
SDSU	A	31-61	.508	3-10	.300	11-24	.458	13-30	43	22	12	19	3	4	27-41-8	76
at UNLV	2/23/02	<b>28-64</b>	<b>.438</b>	<b>5-15</b>	<b>.333</b>	<b>22-29</b>	<b>.759</b>	<b>9-26</b>	<b>35</b>	<b>20</b>	<b>14</b>	<b>11</b>	<b>2</b>	13	<b>19-49-15</b>	<b>83</b>
SDSU at UNLV	<b>A-MW</b> 3/9/02	<b>33-62</b> 24-63	<b>.532</b> .381	<b>1-6</b> 2-17	<b>.167</b> .118	11-17 23-35	<b>.647</b> .714	<b>14-29</b> 13-19	<b>43</b> 32	<b>23</b> 19	<b>10</b> 13	<b>19</b> 12	<b>3</b> 4	<b>3</b> 9	<b>40-38</b> 28-47	<b>78</b> 75
at SDSU	H	26-63	.413	4-16	.250	8-11	.727	20-16	36	18	15	17	6	3	27-37	64
<b>UNLV</b>	2/11/03	<b>28-53</b>	<b>.528</b>	<b>8-13</b>	<b>.615</b>	<b>15-19</b>	<b>.789</b>	<b>10-17</b>	<b>27</b>	14	<b>16</b>	<b>14</b>	<b>9</b>	<b>9</b>	<b>43-36</b>	<b>79</b>
SDSU	A	26-51	.510	3-14	.214	17-23	.739	9-18	27	15	5	16	0	3	30-42	72
at UNLV	3/8/03	<b>31-50</b>	<b>.620</b>	<b>9-18</b>	<b>.500</b>	<b>12-16</b>	<b>.750</b>	<b>4-18</b>	<b>22</b>	<b>19</b>	<b>16</b>	<b>13</b>	<b>2</b>	<b>6</b>	<b>39-44</b>	<b>83</b>
SDSU	A	27-65	.415	6-22	.273	7-11	.636	16-18	34	22	18	14	2	7	32-35	67
at UNLV	3/13/03	<b>29-52</b>	<b>.558</b>	<b>4-12</b>	.333	<b>21-27</b>	<b>.778</b>	<b>9-24</b>	<b>33</b>	<b>15</b>	<b>19</b>	<b>16</b>	<b>3</b>	<b>10</b>	<b>41-42</b>	<b>83</b>
at SDSU	<b>H</b>	<b>31-65</b>	<b>.477</b>	<b>7-22</b>	<b>.318</b>	<b>14-19</b>	<b>.737</b>	<b>14-16</b>	<b>30</b>	<b>22</b>	<b>20</b>	1 <b>2</b>	<b>2</b>	12	<b>40-43</b>	<b>83</b> 78
UNLV	1/17/04	28-54	.519	5-18	.278	17-22	.773	12-23	35	18	14	22	2	4	38-40	
SDSU	A	23-63	.365	7-23	.304	12-15	.800	19-21	40	23	14	15	1	6	28-37	65
at UNLV	2/17/04	<b>20-48</b>	<b>.417</b>	<b>6-14</b>	<b>.429</b>	<b>22-32</b>	<b>.688</b> .	<b>13-22</b>	<b>35</b>	16	<b>16</b>	<b>13</b>	<b>4</b>	<b>4</b>	<b>32-36</b>	<b>68</b>
SDSU	<b>A</b>	<b>28-57</b>	<b>.491</b>	<b>5-19</b>	<b>.263</b>	<b>20-25</b>	<b>.800</b>	<b>9-28</b>	<b>37</b>	13	<b>14</b>	<b>15</b>	<b>2</b>	<b>3</b>	<b>39-42</b>	<b>81</b> 73
at UNLV	1/15/05	31-69	.449	6-25	.240	5-11	.455	14-23	37	22	14	14	5	7	32-41	
at SDSU	H	27-62	.435	4-17	.235	33-40	.825	15-28	43	20	13	15	3	4	36-46-9	91
<b>UNLV</b>	2/12/05	<b>30-70</b>	<b>.429</b>	<b>11-30</b>	<b>.367</b>	<b>22-28</b>	<b>.786</b>	<b>16-22</b>	<b>38</b>	<b>27</b>	<b>16</b>	<b>13</b>	<b>2</b>	<b>9</b>	<b>29-53-11</b>	<b>93</b>
at SDSU UNLV	<b>H</b> 1/14/06	<b>23-58</b> 27-66	<b>.397</b> .409	<b>6-15</b> 7-26	<b>.400</b> .269	<b>31-37</b> 6-12	<b>.838</b> .500	<b>15-27</b> 15-22	<b>42</b> 37	1 <b>7</b> 24	<b>13</b> 15	<b>12</b> 15	<b>5</b> 5	<b>10</b> 5	<b>32-51</b> 38-29	<b>83</b> 67
SDSU	<b>A</b>	<b>28-56</b>	<b>.500</b>	<b>10-19</b>	<b>.526</b>	<b>15-23</b>	<b>.652</b>	<b>10-28</b>	<b>38</b>	1 <b>7</b>	<b>14</b>	<b>18</b>	<b>3</b>	<b>7</b>	<b>42-39</b>	<b>81</b>
at UNLV	2/16/06	25-67	.373	5-14	.357	15-18	.833	15-24	39	21	18	15	6	8	32-38	70
SDSU	<b>N</b>	<b>20-54</b>	<b>.370</b>	<b>4-19</b>	<b>.211</b>	1 <b>9-23</b>	<b>.826</b>	<b>12-23</b>	<b>35</b>	16	11	<b>14</b>	<b>2</b>	<b>7</b>	<b>33-30</b>	<b>63</b> 60
vs. UNLV	3/10/06	25-62	.403	4-18	.222	6-9	.667	13-25	38	22	10	15	2	7	26-34	
SDSU	A	27-60	.450	5-16	.313	2-7	.286	15-25	40	21	7	17	7	3	25-36	61
at UNLV	1/23//07	<b>23-64</b>	<b>.359</b>	<b>8-22</b>	<b>.364</b>	1 <b>4-20</b>	<b>.700</b>	<b>20-23</b>	<b>43</b>	13	<b>15</b>	<b>10</b>	<b>6</b>	<b>9</b>	<b>23-45</b>	<b>68</b>
at SDSU	<b>H</b>	<b>26-67</b>	<b>.388</b>	<b>8-20</b>	<b>.400</b>	<b>7-8</b>	<b>.875</b>	<b>18-20</b>	<b>38</b>	10	<b>15</b>	<b>7</b>	<b>7</b>	12	<b>37-30</b>	<b>67</b> 52
UNLV	2/13/07	21-57	.368	6-22	.273	4-6	.667	16-24	40	9	5	17	4	4	19-33	
at SDSU	H	26-61	.426	4-20	.200	13-18	.722	13-20	33	15	11	8	2	9	35-34	69
<b>UNLV</b>	1/26/08	<b>25-50</b>	<b>.500</b>	1 <b>0-21</b>	<b>.476</b>	<b>12-16</b>	<b>.750</b>	<b>9-24</b>	<b>33</b>	<b>21</b>	<b>17</b>	14	4	<b>3</b>	<b>37-35</b>	<b>72</b>
SDSU	A	21-54	.389	3-14	.214	13-19	.684	15-20	35	22	12	18	1	5	33-25	58
at UNLV	2/26/08	<b>24-48</b>	<b>.500</b>	<b>5-19</b>	<b>.263</b>	<b>15-24</b>	.625	<b>8-21</b>	<b>29</b>	<b>20</b>	<b>12</b>	<b>14</b>	<b>3</b>	<b>9</b>	<b>31-37</b>	<b>68</b>
SDSU	<b>A</b>	<b>21-49</b>	<b>.429</b> .339	<b>5-20</b>	<b>.250</b>	<b>21-28</b>	<b>.750</b>	<b>9-30</b>	<b>39</b>	<b>24</b>	<b>12</b>	<b>17</b>	<b>3</b>	<b>8</b>	<b>30-29-9</b>	<b>68</b>
at UNLV	2/3/09	19-56		7-20	.350	21-31	.677	14-22	36	20	11	14	4	8	28-31-7	66
at SDSU	<b>H</b>	<b>15-42</b>	<b>.357</b>	<b>8-15</b>	<b>.533</b>	<b>19-26</b>	<b>.731</b>	<b>16-23</b>	<b>39</b>	1 <b>7</b>	<b>10</b>	<b>20</b>	1	<b>6</b>	<b>24-33</b>	<b>57</b> 46
UNLV	3/7/09	15-45	.333	3-17	.176	13-17	.765	6-14	20	23	10	12	6	12	25-21	
SDSU at UNLV	<b>A-MW</b> 3/12/09	<b>28-56</b> 18-46	<b>.500</b> .391	<b>8-15</b> 4-17	<b>.533</b> .235	<b>7-13</b> 17-22	<b>.538</b> .773	<b>10-22</b> 8-21	<b>32</b> 29	1 <b>7</b> 15	<b>19</b> 5	<b>7</b> 11	<b>4</b> 5	<b>7</b> 1	<b>42-29</b> 27-30	<b>71</b> 57
SDSU	A	24-57	.421	2-16	.125	16-28	.571	15-29	44	21	8	20	0	6	39-27	66
at UNLV	1/13/10	<b>25-62</b>	.403	<b>5-17</b>	<b>.294</b>	<b>21-25</b>	<b>.840</b>	<b>11-24</b>	<b>35</b>	<b>20</b>	13	<b>10</b>	<b>2</b>	<b>8</b>	<b>33-43</b>	<b>76</b>
at SDSU (23/25) UNLV	<b>H</b> 2/13/10	<b>20-47</b> 19-54	<b>.426</b> .352	<b>5-14</b> 3-17	<b>.357</b> .176	<b>23-31</b> 17-23	<b>.742</b> .739	<b>11-28</b> 9-21	<b>39</b> 30	19 23	<b>14</b> 11	<b>18</b> 14	<b>9</b> 3	<b>9</b> 7	<b>33-35</b> 25-33	<b>68</b> 58

## SDSU VS. UNLV: MOUNTAIN WEST ERA

Team	Site/Date	<b>FG-FGA</b>	Pct	3P-3PA	Pct	FT-FTA	Pct	Off-Def	Tot	<b>PF</b>	<b>AT</b>	<b>TO</b>	BS	<b>ST</b>	1st-2nd	Pts
SDSU	A-MW	<b>18-46</b>	.391	4-13	.308	15-19	.789	11-26	37	12	<b>9</b>	<b>18</b>	1	<b>7</b>	25-30	55
at UNLV	3/13/10	17-52	.327	6-22	.273	5-8	.625	9-17	26	21	12	15	2	10	22-23	45
at (6/6) SDSU UNLV	<b>H</b> 1/12/11	<b>19-53</b> 22-61	<b>.358</b> .361	<b>4-17</b> 1-18	<b>.235</b> .056	<b>13-17</b> 4-7	<b>.765</b> .571	1 <b>0-32</b> 9-22	<b>42</b> 31	<b>12</b> 19	10 9	12 9	<b>4</b> 3	<b>2</b> 5	<b>28-27</b> 26-23	<b>55</b> 49
(6/6) SDSU	<b>A</b>	<b>20-47</b> 22-58	<b>.426</b>	<b>3-7</b>	<b>.429</b>	<b>20-22</b>	<b>.909</b>	<b>10-26</b>	<b>36</b>	<b>19</b>	<b>7</b>	14	<b>2</b>	<b>4</b>	<b>34-29</b>	<b>63</b>
at UNLV	2/12/11		.379	1-15	.067	12-19	.632	14-18	32	17	8	9	2	4	27-30	57
(7/6) SDSU	<b>A-MW</b>	<b>27-56</b> 25-55	<b>.482</b>	<b>5-10</b>	<b>.500</b>	<b>15-19</b>	<b>.789</b>	<b>11-20</b>	<b>31</b>	<b>16</b>	<b>12</b>	<b>14</b>	<b>3</b>	<b>8</b>	<b>44-30</b>	<b>74</b>
at UNLV	3/11/11		.455	5-15	.333	17-18	.944	11-21	32	16	14	12	2	8	34-38	72
at <b>(22/22) SDSU</b>	<b>H</b>	<b>24-55</b>	<b>.436</b>	<b>5-14</b>	<b>.357</b>	<b>16-20</b>	<b>.800</b>	<b>6-29</b>	<b>35</b>	1 <b>4</b>	1 <b>6</b>	<b>16</b>	<b>3</b>	<b>7</b>	<b>34-35</b>	<b>69</b>
(12/12) UNLV	1/14/12	24-68	.353	8-27	.296	11-21	.524	19-24	43	16	9	14	8	9	29-38	67
(13/14) SDSU	A	25-51	.490	7-16	.438	6-11	.545	5-32	37	15	12	17	1	3	29-34	63
at (14/16) UNLV	2/11/12	<b>27-66</b>	<b>.409</b>	<b>6-25</b>	<b>.240</b>	<b>5-10</b>	<b>.500</b>	<b>11-24</b>	<b>35</b>	<b>9</b>	<b>21</b>	<b>8</b>	<b>9</b>	13	<b>37-28</b>	<b>65</b>
at (15/14) SDSU	H	26-67	.388	3-19	.158	20-27	.741	11-20	31	14	7	5	5	7	42-33	75
(rv/23) UNLV	1/16/13	<b>33-64</b>	<b>.516</b>	<b>4-13</b>	<b>.308</b>	<b>12-17</b>	<b>.706</b>	<b>12-31</b>	<b>43</b>	<b>19</b>	<b>15</b>	<b>12</b>	<b>6</b>	1	<b>48-34</b>	<b>82</b>
(rv/22) SDSU	A	28-72	.389	6-15	.400	8-12	.667	18-24	42	17	7	14	3	12	40-30	70
at UNLV	2/16/13	<b>23-58</b>	<b>.397</b>	<b>7-21</b>	<b>.333</b>	<b>19-25</b>	<b>.760</b>	<b>14-29</b>	<b>43</b>	<b>15</b>	<b>17</b>	<b>17</b>	10	<b>10</b>	<b>34-38</b>	<b>72</b>
at (10/11) SDSU	<b>H</b>	<b>20-59</b>	<b>.339</b>	<b>2-11</b>	<b>.182</b>	<b>21-27</b>	<b>.778</b>	<b>18-31</b>	<b>49</b>	1 <b>6</b>	<b>8</b>	14	10	<b>4</b>	<b>34-29</b>	<b>63</b> 52
UNLV	1/18/14	21-70	.300	2-18	.111	8-11	.727	18-21	39	22	5	9	6	7	20-32	
(10/10) SDSU at UNLV	<b>A</b> 3/5/14	<b>27-63</b> 20-52	<b>.429</b> .385	<b>6-14</b> 6-19	<b>.429</b> .316	<b>13-19</b> 18-23	<b>.684</b> .783	<b>14-26</b> 9-25	<b>40</b> 34	19 15	11 16	11 16	<b>3</b> 7	<b>7</b> 5	<b>33-40</b> 34-30	<b>73</b> 64
SDSU	<b>A-MW</b>	<b>20-55</b>	<b>.364</b>	<b>5-14</b>	<b>.357</b>	1 <b>4-17</b>	<b>.824</b>	1 <b>3-21</b>	<b>34</b>	14	<b>8</b>	<b>9</b>	<b>5</b>	<b>7</b>	<b>29-30</b>	<b>59</b>
at UNLV	3/14/14	19-46	.413	5-14	.357	8-13	.615	6-23	29	18	9	13	6	5	24-27	51
at SDSU UNLV	<b>H</b> 1/17/15	<b>21-52</b> 19-44	<b>.404</b> .432	<b>2-12</b> 6-16	<b>.167</b> .375	<b>9-17</b> 3-5	<b>.529</b> .600	<b>15-21</b> 5-20	<b>36</b> 25	<b>9</b> 15	14 12	11 16	<b>2</b> 6	<b>4</b> 6	<b>17-36</b> 24-23	<b>53</b> 47
SDSU	<b>A</b>	<b>25-59</b>	<b>.424</b>	<b>5-14</b>	<b>.357</b>	<b>5-10</b>	<b>.500</b>	1 <b>0-24</b>	<b>34</b>	1 <b>4</b>	<b>10</b>	<b>7</b>	<b>5</b>	<b>6</b>	<b>28-32</b>	<b>60</b>
at UNLV	3/4/15	21-49	.429	5-11	.455	11-16	.688	7-27	34	13	11	11	9	4	31-27	58
(rv/25) SDSU at UNLV	<b>A-MW</b> 3/12/15	<b>21-48</b> 26-55	<b>.438</b> .473	<b>7-14</b> 5-13	<b>.500</b> .385	<b>18-28</b> 7-15	<b>.643</b> .467	<b>9-24</b> 10-21	<b>33</b> 31	1 <b>5</b> 20	<b>10</b> 7	<b>7</b> 9	<b>3</b> 5	<b>4</b> 6	<b>23-44</b> 29-35	<b>67</b> 64
SDSU at UNLV	<b>A</b> 1/30/16	<b>22-49</b> 22-60	<b>.449</b> .367	<b>4-10</b> 5-23	<b>.400</b> .217	<b>19-27</b> 3-9	<b>.704</b> .333	<b>12-32</b> 10-17	<b>44</b> 27	1 <b>4</b> 21	<b>6</b> 17	<b>12</b> 10	<b>7</b> 4	<b>2</b> 6	<b>30-27</b> 27-25	<b>67</b> 52
at SDSU UNLV	<b>H</b> 3/5/16	<b>32-66</b> 21-69	<b>.485</b> .304	<b>13-28</b> 4-29	<b>.464</b> .138	<b>15-23</b> 10-16	<b>.652</b> .625	<b>12-40</b> 11-25	<b>52</b> 36	<b>15</b> 17	1 <b>8</b> 8	11 11	<b>5</b> 3	<b>6</b> 5	<b>42-50</b> 27-29	<b>92</b> 56
SDSU	<b>A</b>	<b>22-53</b> 20-56	<b>.415</b>	<b>6-18</b>	<b>.333</b>	<b>14-15</b>	<b>.933</b>	<b>10-26</b>	<b>36</b>	1 <b>7</b>	<b>7</b>	10	<b>8</b>	<b>8</b>	<b>34-30</b>	<b>64</b>
at UNLV	1/17/17		.357	3-13	.231	8-12	.667	13-22	35	16	8	12	6	4	31-20	51
at SDSU UNLV	<b>H</b> 2/19/17	<b>29-57</b> 20-48	<b>.509</b> .417	<b>8-21</b> 8-18	<b>.381</b> .444	<b>11-17</b> 16-19	<b>.647</b> .842	<b>8-23</b> 5-22	<b>31</b> 27	1 <b>9</b> 20	13 13	<b>9</b> 14	<b>2</b> 2	<b>8</b> 5	<b>41-36</b> 26-38	<b>77</b> 64
SDSU at UNLV	<b>A-MW</b> 3/8/17	<b>18-58</b> 18-57	<b>.310</b> .316	<b>5-15</b> 4-16	<b>.333</b> .250	<b>21-26</b> 12-19	<b>.808</b> .632	1 <b>2-32</b> 8-26	<b>44</b> 34	<b>20</b> 20	<b>11</b> 7	1 <b>7</b> 12	<b>10</b> 5	<b>8</b> 7	<b>14-36-12</b> 32-18-2	<b>62</b> 52
SDSU	A	30-68	.441	9-22	.409	9-15	.600	18-21	39	20	12	16	3	3	38-40	78
at UNLV	1/27/18	<b>34-58</b>	<b>.586</b>	<b>4-14</b>	<b>.286</b>	<b>16-27</b>	<b>.593</b>	<b>8-25</b>	<b>33</b>	14	<b>18</b>	<b>12</b>	<b>4</b>	<b>9</b>	<b>38-50</b>	<b>88</b>

# SDSU BROADCAST ROSTER

### UNLV at San Diego State | Steve Fisher Court at Viejas Arena | February 17, 2018



# 0 DEVIN WATSON

Guard 6-1, 172, Junior-TR Oceanside, Calif. San Francisco


<u>PPG</u>: 13.1 <u>RPG</u>: 2.8 <u>APG</u>: 4.1 <u>FG%</u>: 41.9 <u>3FG</u>: 38.5 <u>FT%</u>: 79.8



# 2 ADAM SEIKO

Guard 6-3, 195, Freshman-HS Boston, Mass. Sierra Canyon High (Calif.)

<u>PPG</u>: -- <u>RPG</u>: -- <u>APG</u>: -- <u>FG%</u>: -- <u>FT%</u>: --



# 3 TREY KELL

Guard 6-4, 216, Senior-3L San Diego, Calif. St. Augustine High

PPG: 9.9 RPG: 3.9 APG: 3.5 FG%: 38.2 3FG: 33.3 FT%: 70.4



# 4 MICHAEL SOHIKISH

Guard 5-9, 160, Junior-HS San Diego, Calif. University City High

 PPG:
 0.8
 RPG:
 0.2
 APG:
 0.2


 FG%:
 3/9
 3FG:
 0/4
 FT%:
 2/4



# 5 JALEN MCDANIELS

Forward 6-10, 195, Freshman-RS Federal Way, Wash. Federal Way High

<u>PPG</u>: **9.7** <u>RPG</u>: **7.0** <u>APG</u>: **0.7** <u>FG%</u>: **59.2** <u>3FG</u>: **16.7** <u>FT%</u>: **77.8** 



# 10 MAX MONTANA

Forward 6-9, 210, Junior-1L Calabasas, Calif. Indiana

PPG: 7.5 RPG: 3.0 APG: 0.9 FG%: 38.9 3FG: 35.4 FT%: 71.4



# 11 MATT MITCHELL

Forward 6-6, 230, Freshman-HS Riverside, Calif. Roosevelt High

PPG: 10.3 RPG: 4.3 APG: 2.0 FG%: 42.4 3FG: 34.3 FT%: 77.8



# 20 JORDAN SCHAKEL

Guard 6-6, 195, Freshman-HS Torrance, Calif. Bishop Montgomery High

PPG: 3.7 RPG: 2.3 APG: 0.6 FG%: 36.7 3FG: 38.3 FT%: 7/10



# 21 MALIK POPE

Forward 6-10, 220, Senior-3L Sacramento, Calif. Laguna Creek High

<u>PPG</u>: 12.5 <u>RPG</u>: 7.1 <u>APG</u>: 1.0 <u>FG%</u>: 51.0 <u>3FG</u>: 38.7 <u>FT%</u>: 70.0



# 24 NOLAN NARAIN

Forward 6-10, 226, Sophomore-1L Hamilton, Ontario, Canada La Lumiere School (Ind.)

PPG: 4.8 RPG: 2.1 APG: 0.3 FG%: 72.9 3FG: 2/7 FT%: 66.7



# 42 JEREMY HEMSLEY

Guard 6-3, 200, Junior-2L Rancho Cucamonga, Calif. Damien High

PPG: 8.3 RPG: 1.7 APG: 2.4 FG%: 43.7 3FG: 29.5 FT%: 63.5



# 45 KAMERON ROOKS

Center 7-1, 266, Senior-TR San Marcos, Calif. California

<u>PPG</u>: **2.6** <u>RPG</u>: **3.4** <u>APG</u>: **0.3** <u>FG%</u>: **53.3** <u>3FG</u>: **0/0** <u>FT%</u>: **46.7** 



HEAD COACH
BRIAN DUTCHER

- 1st season as head coach
- 19th year at SDSU
- 1989 NCAA champion
- 3 NCAA title game appearances
- 16 NCAA tournament appearances
- 10-time Mountain West champion



ASSOCIATE HEAD COACH JUSTIN HUTSON



ASSISTANT COACH DAVE VELASQUEZ



ASSISTANT COACH
TIM SHELTON



ASST. TO HEAD COACH MARK FISHER

### 2017-18 SAN DIEGO STATE ALPHABETICAL ROSTER

							Most Re	cent Div.	l Season	
No.	Name	Pos.	Ht.	Wt.	Yr.	Exp.	PPG	RPG	APG	Hometown (High School/Previous School)
42	Jeremy Hemsley	G	6-3	200	Jr.	2Ĺ	12.9	2.4	2.1	Rancho Cucamonga, Calif. (Damien High)
3	Trey Kell	G	6-4	216	Sr.	3L	13.2	4.9	2.9	San Diego, Calif. (St. Augustine High)
5	Jalen McDaniels	F	6-10	195	Fr.	RS				Federal Way, Wash. (Federal Way High)
- 11	Matt Mitchell	F	6-6	230	Fr.	HS				Riverside, Calif. (Roosevelt High)
10	Max Montana	F	6-9	210	Jr.	1L	7.7	3.8	0.4	Calabasas, Calif. (Wilbraham & Monson Academy (Mass.)/Indiana)
24	Nolan Narain	F	6-10	226	So.	1L	1.4	1.0	0.0	Hamilton, Ontario, Canada (La Lumiere School (Ind.))
21	Malik Pope	F	6-10	220	Sr.	3L	11.0	6.1	1.5	Sacramento, Calif. (Laguna Creek High)
45	Kameron Rooks	C	7-1	266	Sr.	TR	4.9	4.5	0.3	San Marcos, Calif. (Mission Hills High/California)
20	Jordan Schakel	G	6-6	195	Fr.	HS				Torrance, Calif. (Bishop Montgomery High)
2	Adam Seiko	G	6-3	195	Fr.	HS				Boston, Mass. (Sierra Canyon High (Calif.))
4	Michael Sohikish	G	5-9	160	Jr.	HS				San Diego, Calif. (University City High)
0	Devin Watson	G	6-1	172	Jr.	TR	20.3	2.5	4.9	Oceanside, Calif. (El Camino High/San Francisco)

#### 2017-18 SAN DIEGO STATE NUMERICAL ROSTER

							Most Re	cent Div.	I Season	
No.	Name	Pos.	Ht.	Wt.	Yr.	Exp.	PPG	RPG	APG	Hometown (High School/Previous School)
0	Devin Watson	G	6-1	172	Jr.	TR	20.3	2.5	4.9	Oceanside, Calif. (El Camino High/San Francisco)
2	Adam Seiko	G	6-3	195	Fr.	HS				Boston, Mass. (Sierra Canyon High (Calif.))
3	Trey Kell	G	6-4	216	Sr.	3L	13.2	4.9	2.9	San Diego, Calif. (St. Augustine High)
4	Michael Sohikish	G	5-9	160	Jr.	HS				San Diego, Calif. (University City High)
5	Jalen McDaniels	F	6-10	195	Fr.	RS				Federal Way, Wash. (Federal Way High)
10	Max Montana	F	6-9	210	Jr.	1L	7.7	3.8	0.4	Calabasas, Calif. (Wilbraham & Monson Academy (Mass.)/Indiana)
- 11	Matt Mitchell	F	6-6	230	Fr.	HS				Riverside, Calif. (Roosevelt High)
20	Jordan Schakel	G	6-6	195	Fr.	HS				Torrance, Calif. (Bishop Montgomery High)
21	Malik Pope	F	6-10	220	Sr.	3L	11.0	6.1	1.5	Sacramento, Calif. (Laguna Creek High)
24	Nolan Narain	F	6-10	226	So.	1L	1.4	1.0	0.0	Hamilton, Ontario, Canada (La Lumiere School (Ind.))
42	Jeremy Hemsley	G	6-3	200	Jr.	2L	12.9	2.4	2.1	Rancho Cucamonga, Calif. (Damien High)
45	Kameron Rooks	C	7-1	266	Sr.	TR	4.9	4.5	0.3	San Marcos, Calif. (Mission Hills High/California)

Head Coach:

Associate Head Coach:

Assistant Coaches:

David Velasquez (San Diego State, 2011), First Season (19th Season Overall at SDSU)

Assistant to the Head Coach:

Mark Fisher (Michigan, 2001), Fifth Season (16th Season Overall at SDSU)

Assistant to the Head Coach:

Mark Fisher (Michigan, 2001), Fifth Season (16th Season Overall at SDSU)

Assistant to the nead Coden:
Assistant A.D.-Director of Operations:
Director of Player Development:

Matt Soria (San Diego State, 2002), 11th Season (18th Season Overall at SDSU)
JD Pollock (Kennesaw State, 2009), First Season (First Season Overall at SDSU)

#### ELIGIBLE IN 2018-19

							Most Ro	ecent Div.	l Season	
No.	Name	Pos.	Ht.	Wt.	Yr.	Exp.	PPG	RPG	APG	Hometown (High School/Previous School)
13	Patrick Fisher	G	6-4	200	So.	TŘ	2.0	0.0	0.0	Carlsbad, Calif. (Vermont Academy/Winthrop)

#### **PRONUNCIATIONS**

Jordan Schakel Jordan SHACK-kull

Adam Seiko Adam SAY-ko

Michael Sohikish Michael so-HE-kish



## **BRIAN DUTCHER**

Head Coach

1st Season ● 19th Season Overall at SDSU ● Minnesota, 1982

Brian Dutcher, a long-time San Diego State men's basketball assistant coach, is entering his first season as head coach following Steve Fisher's retirement announcement on April 11, 2017. Dutcher, who was on Montezuma Mesa for all of Fisher's 18 seasons, held the title of associate head coach/head coach in waiting the previous six years and is the program's 15th head coach.

Over the course of his time at San Diego State, Dutcher helped the Aztecs reach the postseason 13 times, including eight trips to the NCAA tournament, win a conference-best 10 Mountain West titles and record 12 seasons of at least 20 victories.

Since 2008-09, Dutcher and SDSU twice advanced to the NCAA Sweet 16 (2011, 2014) and NIT semifinal round (2009, 2016), won at least 25 games seven times and captured seven MW championships (five regular season, two tournament).

Dutcher arrived at SDSU shortly after Fisher was hired on March 26, 1999. In his first year in "America's Finest City," the Aztecs won only five games, but improved upon their win total from the season before. After that, San Diego State posted a 14-14 record in 2000-01, before winning the 2002 MW Championship, earning an NCAA tournament bid and finishing with a 21-12 record. The 2002-03 campaign saw SDSU receive an NIT invitation, which culminated in the program's first Division I postseason victory.

After helping attract the first McDonald's All-American to the 2002-03 squad, Dutcher assisted in securing the signatures of future starters and all-league performers Brandon Heath and Marcus Slaughter. The duo started their first two seasons on The Mesa, leading to the 2005-06 season that produced the school's first Mountain West regular-season and tournament title sweep.

The Aztecs advanced to the NCAA tournament and ultimately won a then-school-record 24 games. That appearance led to a string of 10 consecutive postseason berths.

From the 2006-07 campaign through 2008-09, San Diego State registered 20 or more wins and went to three straight NITs. In 2009, the Aztecs advanced to the NIT semifinals and broke the previous school record with 26 victories.

The run to the NIT semifinals was a springboard to the most successful run in SDSU basketball history. Led by future NBA first-round draft pick and NBA champion Kawhi Leonard, the 2009-10 Aztecs won the MW Championship, advanced to the NCAA tournament and fell four points shy of moving on to the second round before finishing with a 25-9 record.

The NCAA experience from the 2009-10 squad proved fruitful in 2010-11 when it returned all five starters, including Leonard, and a freshman named Jamaal Franklin, who would turn out to be a future MW Player of the Year and NBA draft selection. With Dutcher on staff, SDSU won its first 20 games of the year, shared the MW regular-season title and captured the MW tournament crown. The Aztecs moved on to the NCAA tournament as a No. 2 seed and won the program's first Division I NCAA tournament game. San Diego State, which was ranked as high as No. 4 and received first-place votes at one point in the season, advanced to the Sweet 16 and fell to the eventual national champion, finishing with a school-record 34 wins, a mark that still stands today. The Aztecs' also found themselves in the final top-25 polls, ranking sixth in the AP and 11th in the USA Today Coaches Poll.

Five months after SDSÜ's record-setting 2010-11 campaign, the University elevated Dutcher from associate head coach to associate head coach/head coach in waiting.

In his first season with his new title, Dutcher and the Aztecs advanced to the 2011-12 NCAA tournament as an at-large team and recorded 26 wins. The next season, SDSU was again an at-large selection to the 2013 NCAA tournament, moved on to the round of 32 for the second time in three years and finished with 23 victories.

Another NCAA Sweet 16 run was in the cards in Dutcher's third season as the head coach in waiting. The Aztecs opened the season by winning 21 of their first 22 games, including 20 in a row at one point, and were led by seniors Xavier Thames, who would become an NBA draft pick, and Josh Davis. SDSU won the program's second outright Mountain West regular-season title and later swept through two games in Spokane, Washington, to secure its second Sweet 16 appearance in four seasons. San Diego State compiled 31 wins and finished the season ranked 13th in the AP and 12th in the Coaches after rising to as high as fifth nationally in both polls.

The 2014-15 campaign saw the Aztecs spend their fifth straight season in the top 25. In the process of winning 27 games, San Diego State grabbed its second straight MW regular-season crown and earned an atlarge invitation to the NCAA tournament where they defeated St. John's in the round of 64. One season later, the Aztecs found themselves in the NIT after winning the MW by three games with a 16-2 record. Nevertheless, San Diego State won three games and qualified for the NIT national semifinals, eventually logging 28 victories.

More recently, San Diego State completed the 2016-17 slate with a 19-14 record despite experiencing a rash of injuries. The 2016 Hawaiian Airlines Diamond Head Classic champions will enter 2017-18 as one of 12 teams to have won at least 19 games in 12 consecutive seasons.

Before Dutcher arrived at San Diego State, he served as assistant coach and later associate head coach at Michigan under Fisher. He spent 10 seasons on the Wolverine staff, establishing himself as one of the nation's top assistant coaches. His first year in Ann Arbor was 1989 and resulted in a national title for Michigan as he assisted then-interim head coach Fisher on the bench.

The Bloomington, Minn., native led UM's recruiting efforts in 1990-91 when the Wolverines inked Juwan Howard, Ray Jackson, Jimmy King, Jalen Rose and Chris Webber. The "Fab Five" is considered perhaps the best recruiting class in NCAA history. Dutcher helped lead that group to nearly 100 wins, two berths in the NCAA championship game and a regional final over a four-year period. He was also on the Michigan staff for an NIT championship (1997).

Dutcher's recruiting prowess, however, was demonstrated by more than just the "Fab Five" haul. Michigan had the nation's top-ranked recruiting class in 1993-94 and in 1994-95, with a group that included Maurice Taylor and Jerod Ward. The accomplishment marked the first time that a university had the nation's top class in consecutive years, according to recruiting analyst Bob Gibbons.

Dutcher was born Oct. 30, 1959, in Alpena, Mich. He attended Jefferson High School in Bloomington, Minn., and went on to earn a bachelor's degree in physical education from Minnesota in 1982. While an undergraduate, he worked for his father, then-Gopher head coach Jim Dutcher. He then spent one season in the prep ranks at Apple Valley (Minn.) High School before becoming a graduate assistant at Illinois, where he earned his master's degree in physical education and athletic administration.

While in Champaign, Dutcher helped Lou Henson lead the Illini to a Big Ten championship, two appearances in the Sweet 16 and one regional final.

Dutcher's first full-time coaching job came at South Dakota State, where he spent three seasons helping turn around the Division II program before departing in 1988 for Michigan.

His final season in Ann Arbor ended with the Wolverines claiming the first-ever Big Ten Tournament championship.

Conference

#### Brian Dutcher Year-By-Year (Division I Only)

		Over	all	Conter	ence	
Year	School (Position)	W-L	Pct.	W-L	Pct.	Postseason; Championships
1988-89	Michigan (AC)	30-7	.811	12-6	.667	NCAA Champions
1989-90	Michigan (AC)	23-8	.742	12-6	.667	NCAA 2nd Round
1990-91	Michigan (AC)	14-15	.483	7-11	.389	NIT 1st Round
1991-92	Michigan (AC)	25-9	.735	11-7	.611	NCAA Runner-Up
1992-93	Michigan (AC)	31-5	.861	15-3	.833	NCAA Runner-Up
1993-94	Michigan (AC)	24-8	.750	13-5	.722	NCAA Regional Finalist
1994-95	Michigan (AC)	17-14	.548	11-7	.611	NCAA 1st Round
1995-96	Michigan (AC)	20-12	.625	10-8	.556	NCAA 1st Round
1996-97	Michigan (AC)	24-11	.686	9-9	.500	NIT Champions
1997-98	Michigan (AC)	25-9	.735	11-5	.688	NCAA 2nd Round; Big 10 Tournament
10 Seasons	s at UM	233-98	.704	111-67	.624	8 NCAAs, 10 Postseason Appearances
		0ver	nll	Confer	ence	
Year	School (Position)		Pct.	W-L	Pct.	Postseason; Championships
1999-00	SDSU (Asst. HC)	5-23	.179	0-14	.000	. conscison, diampionsmps
2000-01	SDSU (Asst. HC)	14-14	.500	4-10	.286	
2001-02	SDSU (Asst. HC)	21-12	.636	7-7	.500	NCAA 1st round; MW Tournament
2002-03	SDSU (Asst. HC)	16-14	.533	6-8	.429	NIT second round
2003-04	SDSU (Asst. HC)	14-16	.467	5-9	.357	
2004-05	SDSU (Asst. HC)	11-18	.379	4-10	.286	
2005-06	SDSU (Asst. HC)	24-9	.727	13-3	.813	NCAA 1st Round; MW RS, Tournament
2006-07	SDSU (Asst. HC)	22-11	.667	10-6	.625	NIT 2nd Round
2007-08	SDSU (Asst. HC)	20-13	.606	9-7	.563	NIT 1st Round
2008-09	SDSU (Asst. HC)	26-10	.722	11-5	.688	NIT Semifinals
2009-10	SDSU (Asst. HC)	25-9	.735	11-5	.688	NCAA 1st Round; MW Tournament
2010-11	SDSU (Asst. HC)	34-3	.919	14-2	.875	NCAA Sweet 16; MW RS,Tournament
2011-12	SDSU (HCIW)	26-8	.765	10-4	.714	NCAA 2nd Round; MW RS
2012-13	SDSU (HCIW)	23-11	.676	9-7	.563	NCAA 3rd Round
2013-14	SDSU (HCIW)	31-5	.861	16-2	.889	NCAA Sweet 16; MW RS
2014-15	SDSU (HCIW)	27-9	.750	14-4	.778	NCAA 3rd Round; MW Co-RS
2015-16	SDSU (HCIW)	28-10	.737	16-2	.889	NIT Semifinals; MW RS
2016-17	SDSU (HCIW)	19-14	.576	9-9	.500	,
2017-18	SDSU (HC)	14-10	.583	6-7	.462	
19 Seasons	at SDSU	400-219	.646	174-121	.590	8 NCAAs, 13 Postseason Appearances
		0ver	nll	Confer	ence	
		W-L	Pct.	W-L	Pct.	Postseason
29-Season	Career Totals	633-317	.666	285-188	.603	16 NCAAs, 23 Postseason Appearances

#### **Points**

26 at San Diego (11-30-17) Season 33 vs. Pepperdine (3-5-16) Career

33 vs. Gonzaga (1-2-16)

#### Rebounds

4 at Nevada (2-10-18) Season 4 at UNLV (1-27-18) 4 at Boise State (1-13-18) 4 vs. San José State (1-9-18) 4 vs. Washington State (11-26-17) 4 vs. Georgia (11-24-17) 4 vs. McNeese (11-17-17) 4 at Arizona State (11-14-17)

8 vs. Coppin State (12-18-15) Career

#### **Assists**

9 at Arizona State (11-14-17) Season Career 9 at Arizona State (11-14-17)

#### **Field Goals**

8 vs. Washington State (11-26-17) Season 8 vs. McNeese (11-17-17) 12 vs. Gonzaga (1-2-16) Career

Field Goals Attempted

20 vs. Washington State (11-26-17) Season Career 26 vs. Gonzaga (1-2-16)

#### **Three-Point Field Goals**

4 at Boise State (1-13-18) Season 5 vs. Gonzaga (1-2-16)

#### **Three-Point FG Attempted**

7 vs. Washington State (11-26-17) Season 12 vs. Gonzaga (1-2-16)

10 at San Diego (11-30-17) Season 14 vs. UC Riverside (11-21-15) Career

#### Free Throws Attempted

11 at San Diego (11-30-17) Season 17 at Pacific (2-25-16) Career

#### Steals

5 at San Diego (11-30-17) Season 6 at Florida Gulf Coast (11-25-14) Career

#### **Blocked Shots**

Season Career

#### Minutes Played

40 at San Diego (11-30-17) Season 42 vs. Santa Clara (2-6-16) Career 42 vs. Gonzaga (1-2-16)

## 0 • DEVIN WATSON

GUARD ● 6-1 ● 172 ● JUNIOR - TR OCEANSIDE, CALIF. (SAN FRANCISCO)

#### Mountain West Rankings (all games)

- 4th in assists (4.1)
- 4th in assist-to-turnover ratio (2.0)
- 7th in free-throw percentage (79.8)
- 17th in scoring (13.1)
- 12th in minutes played (31.6)

#### **Quick Hits**

- In his last 12 games, he has made 26-of-51 three-point field goal attempts (51.0 per-
- Reached double figures in 13 of the last 14 games (12.9 ppg; 180 points).
- In his last 14 games, he has 60 assists and 29 turnovers.
- In 12 away/neutral games this season, he is averaging 14.8 points.
- Has reached double figures in scoring in 19 of his last 21 road/neutral games.
- Has eight games of at least 25 points in his career.
- Has multiple assists in 29 of his last 33 games.
- Surpassed the 1,000-career-point mark vs. Bradley (12-3-17).
- Named to the Wooden Legacy all-tournament team.

#### Season Highlights

- Posted eight points and a game-high-tying three steals in his SDSU debut vs. San Diego Christian (11-10-17).
- Set a career high with nine assists at Arizona State (11-14-17)... It marked the first time an Aztec has had at least nine helpers against a Pac-12 opponent (or any major non-conference foe) since Wesley Stokes dished out nine assists against Washington (12-27-03)
- Put up a game-high 20 points and eight assists vs. McNeese (11-17-17)... Became the fourth Aztec (seventh occurrence) since 1996-97 to record at least 20 points and eight assists in a game, and the first since Brandon Heath (1-11-06).
- Led the team with 12 points and three steals vs. Sacramento State (11-23-17).
- Scored a team-high 16 points to go with four assists and four rebounds vs. Georgia
- Led the team with a then-season-high 23 points and a game-high-tying six assists vs. Washington State (11-26-17).
- Dropped a season-high 26 points on the strength of 7-for-11 shooting, including a 6for-6 start, and a season-high five steals at San Diego (11-30-17)... His 26-point, 5steal effort marked the ninth time this season a Division I player has recorded at least 25 points and 5 steals in a game... He is the third Aztec to do so since 1996-97 and first since Jamaal Franklin on Dec. 30, 2011.
- Scored nine points vs. Bradley (12-3-17) to give him 1,001 career points.
- Knocked down a career-high three treys en route to 13 points to go with a team-high four assists at Wyomina (12-27-17).
- Had a team-high 15 points on the strength of a season-high tying three three-point field goals in the win over Utah State (12-30-17).
- Dished out a game-high five assists to go along with 11 points on 4-of-6 shooting in the road win at Colorado State (1-2-18).
- Put up 15 points on 6-of-9 shooting and six assists in only 23 minutes vs. San José State (1-9-18).
- Made a season-high four three-pointers en route to 19 points and a game-high eight assists at Boise State (1-13-18).
- Led the team with 16 points and a game-high seven assists at New Mexico (1-20-18).
- Credited with a game-high six assists against one turnover, while scoring 11 points vs. Colorado State (1-24-18).
- Made 3-of-4 field goals (all three-point attempts) and all four free-throw attempts en route to 13 points and a team-best four assists vs. Air Force (2-3-18).

#### 2017-18 GAME-BY-GAME STATISTICS FG 3FG FT O-D-R TO Opponent San Diego Christian at Arizona State 4-14 0-2 0-1 1-3-4 McNeese 8-14 3-3 Eastern Illinois vs. Sacramento Stat vs. Georgia vs. Washington State 5-12 8-20 at San Diego Bradley California 3-12 Gonzaga Iltah State 6-12 0-0 at Colorado State San José State at Boise State 6-13 Fresno State 0-1 5-10 at New Mexico Colorado State at UNLV Air Force 1-2-3 at Fresno State 2-3 at Nevada 4-6 Wyoming 13 UNLV at Air Force at San José State **Boise State**

2017-	18 Season		Career	Caree
Category	Games	SDSU W/L	Games	SDSU W/
Double-Figure Scoring	19	12-7	61*	12-7
Double-Figure Assists	0	0-0	0	0-
Double-Doubles	0	0-0	0	0-
Led SDSU in Scoring	8	5-3	8	5-:
Led SDSU in Rebounding	0	0-0	0	0-0
Led SDSU in Assists	10	4-6	10	4-0
15+ Point Games	8	5-3	35	5-
5+ Assist Games	9	5-4	32	5
Consecutive Games	Current	Long		
Double-Figure Scoring	4	19		
With At Least 1 Assist	33	37		
Played 30 or More Minutes	5	18		
Consecutive Made FTs	0	N/A		

#### **► WATSON CAREER STATISTICS**

\* - San Francisco

Year	G-GS	MinAvg.	FG-FGA	Pct.	3P-3PA	Pct.	FT-FTA	Pct.	OR	DR	Reb	Avg.	PF-D	AT	то	BS	ST	Pts	Avg.
14-15*	31-17	732-23.6	82-214	.383	16-64	.250	81-111	.730	13	39	52	1.7	58-2	78	59	0	31	261	8.4
15-16*	30-30	1,041-34.7	192-459	.418	65-186	.349	159-217	.733	9	65	74	2.5	53-2	146	89	0	27	608	20.3
17-18	24-24	759-31.6	101-241	.419	37-96	.385	75-94	.798	14	53	67	2.8	35-0	98	49	0	26	314	13.1
Totals	85-71	2,532-29.8	375-914	.410	118-346	.341	315-422	.746	36	157	193	2.3	146-4	322	197	0	84	1.183	13.9

### **CAREER HIGHS Points** Career Rebounds Career Assists Career **Field Goals** Career **Field Goals Attempted Three-Point Field Goals** Career **Three-Point FG Attempted** Career **Free Throws** Career **Free Throws Attempted** Career Steals Career **Blocked Shots** Career

Minutes Played Career



## 2 • ADAM SEIKO

GUARD ◆ 6-3 ◆ 195 ◆ FRESHMAN - HS BOSTON, MASS. (SIERRA CANYON HIGH (CALIF.))

#### Quick Hits

- Rated a three-star player by Rivals at the time of his signing.
- Averaged 10.4 points (.430 3FG), 3.2 rebounds, 2.0 assists and 1.6 steals as a senior, according to MaxPreps.
- Helped SCHS to a 27-3 record (7-0 Gold Coast League), a No. 5 state ranking and a No. 15 national ranking in 2016-17, according to MaxPreps.

	20	17-18	3 GAM	E-BY	-GAME S	TATIS	TICS						
Opponent	GS	FG	3FG	FT	O-D-R	PF	TP	Α	TO	В	S	MP	
San Diego Christian				P-Reds									
at Arizona State				P-Reds									
McNeese			DN	P-Reds	shirt								
Eastern Illinois			DN	P-Reds	shirt								
vs. Sacramento State				P-Reds									
vs. Georgia				P-Reds									
vs. Washington State													
at San Diego	DNP-Redshirt DNP-Redshirt												
Bradley			DN	P-Reds	shirt								
California			DN	P-Reds	shirt								
Gonzaga			DN	P-Reds	shirt								
at Wyoming			DN	P-Reds	shirt								
Utah State			DN	P-Reds	shirt								
at Colorado State			DN	P-Reds	shirt								
San José State			DN	P-Reds	shirt								
at Boise State			DN	P-Reds	shirt								
Fresno State			DN	P-Reds	shirt								
at New Mexico			Did	Not Tr	ravel								
Colorado State			DN	P-Reds	shirt								
at UNLV			DN	P-Reds	shirt								
Air Force			DN	P-Reds	shirt								
at Fresno State				P-Reds									
at Nevada			DN	P-Reds	shirt								
Wyoming			DN	P-Reds	shirt								
UNLV													
at Air Force													
at San José State													
Boise State													
Nevada													

2017-	-18 Season		
Category	Games	SDSU W/L	
Double-Figure Scoring	0	0-0	
15-Point Games	0	0-0	
ed SDSU in Scoring	0	0-0	
Led SDSU in Rebounding	0	0-0	
Led SDSU in Assists	0	0-0	
u le L G. I		0.0	
Multiple Steals	0	0-0	
One Turnover or Less	0	0-0	
Consecutive Games	Current	Long	
Consecutive Games Played	0	0	
Without Fouling Out	0	0	
Scoring A Point	0	0	
One Turnover or Less	0	0	

#### **Points**

Season 19 vs. Washington State (11-26-17) 27 vs. Fresno State (1-19-16) Career

#### Rebounds

10 at Arizona State (11-14-17) Season 12 vs. Air Force (3-1-17) Career

#### **Assists**

7 vs. San José State (1-9-18) Season

7 vs. Eastern Illinois (11-20-17)

7 vs. San José State (1-9-18) Career 7 vs. Eastern Illinois (11-20-17)

7 vs. UNLV (2-19-17)

7 vs. Savannah State (11-28-16)

#### **Field Goals**

Season 7 vs. Washington State (11-26-17) 9 at UNLV (1-17-17) Career

9 vs. Fresno State (1-19-16)

#### Field Goals Attempted

Season 17 vs. Georgia (11-24-17) 17 vs. Georgia (11-24-17) Career 17 vs. New Mexico (2-6-16) 17 at Colorado State (1-13-16)

#### Three-Point Field Goals

3 vs. Eastern Ilinois (11-20-17) Season Career 4 - seven times

#### Three-Point FG Attempted

6 at Boise State (1-13-18) 6 vs. Washington State (11-26-17) 12 vs. Air Force (2-13-16) Career

#### Free Throws

8 vs. Gonzaga (12-21-17) Season 9 at Wyoming (1-14-15) Career

#### Free Throws Attempted

10 vs Gonzaga (12-21-17) Season 12 vs. Fresno State (1-19-16) Career 12 vs. St. John's (3-20-15)

#### Steals

4 vs. Washington State (11-26-17) Season 5 vs. Tulsa (12-23-16) Career


5 vs. Arizona State (12-10-16)

#### **Blocked Shots**

1 vs. San José State (1-9-18) Season 1 vs. California (12-9-17) 1 vs. Washington State (11-26-17) 1 at Arizona State (11-14-17) 2 vs. Boise State (3-9-17) Career 2 vs. San José State (1-10-17) 2 vs. Utah State (3-10-16)

#### Minutes Played

38 vs. Georgia (11-24-17) Season 38 vs. Georgia (11-27-17)



## 3 • TREY KELL

**GUARD** • 6-4 • 216 • SENIOR - 3L SAN DIEGO, CALIF. (ST. AUGUSTINE HIGH)

#### Mountain West Rankings (all games)

#### San Diego State Career Ranks

- 6th in three-point field goals made (145) / next: 5. John Sharper (166)
- 10th victories (84) / next: 7. M. Shrigley, T. Shelton, R. Williams (85)
- 9th minutes played (3,353) / next: 8. Billy White (3,532)

- 16th in assists (272) / next: 15. Lorrenzo Wade (275)
- field goals made (428) / next: 15. Kim Goetz (435)

- One of 16 active players in Division I with at least 1,250 points, 450 rebounds, 250 assists and 100 steals.
- In the last 20 years, only two SDSU players have posted at least 1,250 points, 450 rebounds, 250 assists and 100 steals - Winston Shepard and Trey Kell.
- Suffered an ankle sprain in the second half vs. Washington State (11-26-17) and missed two games before returning vs. California (12-9-17)... Suffered a right guad contusion and played only three second-half minutes vs. the Golden Bears... Suffered an ankle sprain at UNLV (1-27-18) that limited him to three first-half minutes, which caused him to miss the Air Force home game, and the Fresno State and Nevada road
- Named to the Wooden Legacy all-tournament team.
- Has 60 assists in his last 16 games played (3.8 apg).
- Owns the most starting experience of any Aztec on the roster with 103 career starting assignments, including 88 of the last 90 games he has played after not starting on Senior Night last year and vs. Gonzaga (12-21-17).
- Has at least one three-pointer in all but five games played this year.
- Has five or more assists in 14 career games (SDSU is 12-2 in those games).

#### Season Highlights

- Went a perfect 3-for-3 from the field en route to nine points in 18 minutes vs. San Diego Christian (11-10-17).
- Led the team with 16 points and 10 rebounds to go with four assists at Arizona State (11-14-17).
- Made a trio of three-pointers vs. Eastern Illinois (11-20-17) en route to 14 points and a career-high-tying seven assists.
- Posted 13 points and game-high numbers of nine rebounds and five assists, while committing zero turnovers in 38 minutes vs. Georgia (11-24-17).
- Scored 19 points to go with five rebounds, three assists and a season-high four steals vs. Washington State (11-26-17).
- Had 12 points and all four of his assists in the second half vs. No. 12/15 Gonzaga... He finished with 14 points and made 8-of-10 free throws.
- Tied his career high with seven assists to go with five points and five rebounds vs. San José State (1-9-18).
- Tied for the team lead in points (14) and led all players with five assists to go with zero turnovers in 35 minutes vs. Fresno State (1-17-18).
- Went 6-for-12 from the field en route to 17 points with five assists and zero turnovers despite battling pneumonia vs. Colorado State (1-24-18).
- Returned from a three-game absence (left ankle) vs. Wyoming (2-14-18) and posted six points, four rebounds and a game-high six assists in 26 minutes.

■ 3rd in assist-to-turnover ratio (2.1)

#### ■ 7th in assists per game (3.5)

- T-8th games played (125) / next: 7. Richie Williams (127)
- 9th in points (1,298) / next: 8. Steve Copp (1,307)
- T-9th games started (103) / next: 8. JJ O'Brien (104)
- 15th in free throws (297) / next: 14. Courtie Miller (302)
- rebounds (477) / next: 17. Tony Pinkins (604)

#### ► KELL CAREER STATISTICS

Year	G-GS	MinAvg.	FG-FGA	Pct.	3P-3PA	Pct.	FT-FTA	Pct.	OR	DR	Reb	Avg.	PF-D	AT	TO	BS	ST	Pts	Avg.
14-15	35-15	709-20.3	62-186	.333	15-68	.221	58-91	.637	19	79	98	2.8	33-0	56	38	3	20	197	5.6
15-16	38-38	1,084-28.5	158-390	.405	71-185	.384	90-135	.667	29	113	142	3.7	51-1	54	68	7	30	477	12.6
16-17	33-32	1,050-31.8	143-381	.375	38-142	.268	111-145	.766	17	145	162	4.9	56-2	96	57	14	45	435	13.2
17-18	19-18	510-26.8	65-170	.382	21-63	.333	38-54	.704	14	61	75	3.9	24-0	66	31	5	19	189	9.9
Totals	125-103	3,353-26.8	428-1,127	.380	145-458	.317	297-425	.699	79	398	477	3.8	164-3	272	194	29	114	1,298	10.4

2017-18 GAME-BY-GAME STATISTICS													
Opponent	GS	FG	3FG	FT	O-D-R	PF	TP	Α	TO	В	s	MP	
San Diego Christian	*	3-3	2-2	1-2	0-1-1	3	9	1	1	0	0	18	
at Arizona State	*	6-14	2-3	2-2	2-8-10	1	16	4	4	1	0	33	
McNeese	*	5-11	1-5	2-2	0-2-2	1	13	1	0	0	0	24	
Eastern Illinois	*	3-8	3-5	5-8	1-4-5	1	14	7	2	0	0	30	
vs. Sacramento State	*	4-6	1-1	2-2	0-0-0	2	11	2	2	0	0	14	
vs. Georgia	*	5-17	0-4	3-4	2-7-9	0	13	5	0	0	1	38	
vs. Washington State	*	7-16	2-6	3-5	1-4-5	2	19	3	2	1	4	35	
at San Diego DNP-Injured													
Bradley DNP-Injured													
California * 1-6 1-4 0-0 0-0-0 1 3 3 2 1 1 18													
Gonzaga 3-7 0-2 8-10 1-3-4 3 14 4 2 0 1 2													
at Wyoming	* 2-9 0-1 3-4 1-5-6 1 7 1 3 0 2 3												
Utah State	27 01 01 130 1 7 1 0 0 2												
at Colorado State	*	4-13	1-5	2-3	1-5-6	1	11	4	5	0	1	33	
San José State	*	2-4	1-2	0-0	1-4-5	0	5	7	1	1	0	29	
at Boise State	*	2-14	1-6	0-0	1-2-3	1	5	4	2	1	2	29	
Fresno State	*	4-10	2-3	4-8	1-1-2	2	14	5	0	0	2	35	
at New Mexico	*	2-8	1-4	0-0	2-4-6	1	5	2	3	0	1	30	
Colorado State	*	6-12	2-5	3-4	0-2-2	1	17	5	0	0	2	26	
at UNLV	*	0-1	0-1	0-0	0-2-2	0	0	0	1	0	0	3	
Air Force			DI	IP-Inju	red								
at Fresno State			DI	IP-Inju	red								
at Nevada			DI	IP-Inju	red								
Wyoming	*	3-5	0-2	0-0	0-4-4	2	6	6	0	0	1	26	
UNLV													
at Air Force													
at San José State													
Boise State													
Nevada													

2017-	18 Season		Career	Caree
Category	Games	SDSU W/L	Games	SDSU W/
Double-Figure Scoring	10	7-3	68	50-1
Double-Figure Assists	0	0-0	0	0-
Double-Doubles	1	0-1	2	1.
Led SDSU in Scoring	2	0-2	30	20-1
Led SDSU in Rebounding	2	1-1	10	5
Led SDSU in Assists	6	5-1	36	25-1
15+ Point Games	3	1-2	35	26
5+ Assist Games	6	5-1	14	12
Consecutive Games	Current	Long		
Double-Figure Scoring	0	20		
With At Least 1 Assist	1	42		
Played 30 or More Minutes	0	13		
Consecutive Made FTs	0	17		

#### **CAREER HIGHS**

#### **Points**

Career 4 vs. SD Christian (11-10-17)

#### Rebounds

Career 1 vs. Eastern Illinois (11-20-17) 1 vs. SD Christian (11-10-17)

#### **Assists**

Career 1 vs. Colorado State (1-24-18) 1 vs. Sacramento State (11-23-17)

#### **Field Goals**

Career 1 vs. San José State (1-9-18) 1 vs. SD Christian (11-10-17)

#### **Field Goals Attempted**

areer 2 vs. Colorado State (1-24-18)

#### **Three-Point Field Goals**

Caree

#### **Three-Point FG Attempted**

Career 2 vs. Colorado State (1-24-18)

#### Free Throws

Career 2 vs. SD Christian (11-10-17)

#### Free Throws Attempted

Career 2 vs. Bradley (12-3-17) 2 vs. SD Christian (11-10-17)

 Steals

 Career
 1 vs. San José State (1-9-18)

 1 vs. Sacramento State (11-23-17)

#### **Blocked Shots**

Career

#### Minutes Played

Career 6 vs. Sacramento State (11-23-17)



## 4 • MICHAEL SOHIKISH

GUARD ◆ 5-9 ◆ 160 ◆ JUNIOR - RS SAN DIEGO, CALIF. (UNIVERSITY CITY HIGH)

#### **Quick Hits**

- Played in 10 games this season.
- Named team co-captain for the Centurions and was a San Diego Union-Tribune All-Academic Team selection in 2013 and 2014.
- Led University City in scoring his final two seasons.
- During his senior season in 2014, he helped the Centurions to a 15-12 record, which
  was a seven-win improvement over the year before, while averaging 13.6 points, 5.6
  assists and 2.1 steals.

#### Season Highlights

- Finished with four points in three minutes in his SDSU debut vs. San Diego Christian (11-10-17).
- Logged one minute of action in back-to-back games at Arizona State (11-14-17) and against McNeese (11-17-17).
- Grabbed a rebound in three minutes vs. Eastern Illinois (11-20-17).
- Had two points, one assist and one steals in six minutes vs. Sacramento State (11-23-17)
- Played for the first time in four games vs. Bradley (12-6-17), logging two minutes.
- Stole the ball in the open court and made his only shot, a layup, vs. San José State
  (1.9.18)
- Had one assist and took a pair of three-pointers in three minutes vs. Colorado State (1-24-18).

	20	17-18	GAM	E-BY-	GAME ST	IATIS	TICS							
Opponent	GS	FG	3FG	FT	O-D-R	PF	TP	Α	TO	В	S	MP		
San Diego Christian		1-1	0-0	2-2	0-1-1	1	4	0	0	0	0	3		
at Arizona State		0-1	0-1	0-0	0-0-0	0	0	0	0	0	0			
McNeese		0-0	0-0	0-0	0-0-0	0	0	0	0	0	0	1		
Eastern Illinois		0-1	0-0	0-0	0-1-1	0	0	0	0	0	0	3		
vs. Sacramento State		1-1	0-0	0-0	0-0-0	0	2	1	1	0	1	6		
vs. Georgia				DNP-CI	)									
vs. Washington State				DNP-CI	)									
at San Diego				DNP-CI	)									
Bradley		0-0	0-0	0-2	0-0-0	0	0	0	0	0	0	2		
California				DNP-CI	)									
Gonzaga	DNP-CD													
at Wyoming	DNP-CD 0-0 0-0 0-0 0-0 0 0 0 0 0 1													
Utah State	0-0 0-0 0-0 0-0-0 0 0 0 0 0													
at Colorado State	DNP-CD													
San José State		1-1	0-0	0-0	0-0-0	1	2	0	0	0	1	2		
at Boise State				DNP-CI	)									
Fresno State				DNP-CI	)									
at New Mexico				DNP-CI	)									
Colorado State		0-2	0-2	0-0	0-0-0	0	0	1	0	0	0	3		
at UNLV				DNP-CI	)									
Air Force		0-2	0-1	0-0	0-0-0	1	0	0	1	0	0	4		
at Fresno State				DNP-CI	)									
at Nevada				DNP-CI	)									
Wyoming				DNP-CI	)									
UNLV														
at Air Force														
at San José State														
Boise State														
Nevada														

2017·	-18 Season		
tegory	Games	SDSU W/L	
uble-Figure Scoring	0	0-0	
-Point Games	0	0-0	
SDSU in Scoring	0	0-0	
SDSU in Rebounding	0	0-0	
SDSU in Assists	0	0-0	
1 00 00 III 71001010			
ltiple Steals	0	0-0	
e Turnover or Less	10	9-1	
nsecutive Games	Current	Long	
nsecutive Games Played	0	5	
thout Fouling Out	10	10	
oring A Point	0	1	
e Turnover or Less	10	10	

#### **► SOHIKISH CAREER STATISTICS**

Year	G-GS	MinAvg.	FG-FGA	Pct.	3P-3PA	Pct.	FT-FTA	Pct.	OR	DR	Reb	Avg.	PF-D	ΑT	TO	BS	ST	Pts	Avg.
		26-2.6																	

#### **CAREER HIGHS**

**Points** 

19 at Colorado State (1-2-18) (areer

Rebounds

13 vs. Air Force (2-3-18) Career

13 vs. Fresno State (1-17-18)

13 vs. Sacramento State (11-23-17)

**Assists** 

3 vs. Colorado State (1-24-18) Career

**Field Goals** 

8 at Colorado State (1-2-18) Career

Field Goals Attempted

11 at Nevada (2-10-18)

11 at Colorado State (1-2-18)

**Three-Point Field Goals** 

1 at Nevada (2-10-18)

1 vs. Bradley (12-3-17)

Three-Point FG Attempted

Career 2 at Nevada (2-10-18)

2 vs. San José State (1-9-18)

2 vs. Bradley (12-3-17) 2 vs. Eastern Illinois (11-20-17)

Free Throws

7 vs. Utah State (12-30-17) Career 7 vs. Georgia (11-24-17)

**Free Throws Attempted** 

8 vs. Fresno State (1-17-18) 8 vs. Utah State (12-30-17)

8 vs. Georgia (11-24-17)

Steals

4 vs. San José State (1-9-18) Career

2 vs. Fresno State (1-17-18) Career 2 vs. San José State (1-9-18)

2 vs. SD Christian (11-10-17)

**Minutes Played** 

36 vs. Fresno State (1-17-18)

## 5 • JALEN MCDANIELS

Opponent

McNeese

San Diego Christian

vs. Sacramento State

vs. Georgia vs. Washington State

at Arizona State

Eastern Illinois

at San Diego Bradley

California

Gonzaga

Iltah State

at Colorado State

San José State

at Boise State

Fresno State

at New Mexico

Colorado State at UNIV

at Fresno State

Air Force

at Nevada Wyoming

at Air Force

Roise State

at San José State

UNLV

FORWARD • 6-10 • 195 • FRESHMAN - RS FEDERAL WAY, WASH. (FEDERAL WAY HIGH)

#### Mountain West Rankings (all games)

- 9th in rebounding (7.0)
- 10th in offensive rebounds (2.1)
- 10th in defensive rebounds (4.8)
- Among freshmen, 2nd in fewest turnovers per 40 minutes (1.7)
- Among freshmen, 2nd in rebounding (7.0)
- Among freshmen, 2nd in Points-Assists-Rebounds (17.3)
- Among freshmen, 3rd in scoring (9.7)

#### **Quick Hits**

- One of 17 freshmen in the nation to average 9.5 points and 7.0 rebounds a game.
- Among the 17 players with the requirements above, his 1.7 turnovers per 40 minutes
- One of only six freshmen in the country to average 9.5 points, 7.0 rebounds and shoot 59 percent or better from the field.
- In his last 17 games he has connected on 78-of-121 field-goal attempts (64.5 percent), while averaging 11.9 points and 7.8 rebounds (203 points, 133 rebounds).
- Posted two double-digit rebounding performances in the first nine games of his career. It was the most by an Aztec freshman since Kawhi Leonard had three in the first nine games of his career back in 2009-10.
- Averaged 7.3 rebounds in three Wooden Legacy games to rank second among the tournament field and earned Wooden Legacy honorable mention accolades.
- 4, covering four games.
- Committed one turnover or less in all but five games this season.

#### Season Highlights

- In his first career game, he had two points, five rebounds, two assists and a gamehigh two blocked shots vs. San Diego Christian (11-10-17).
- Had eight points and a career-high 13 rebounds vs. Sacramento State (11-23-17).
- Posted his first career double-digit game with 11 points to go with eight rebounds vs. Georgia (11-24-17).
- Recorded his first career double-double with 14 points and 12 rebounds vs. Bradley
- Led the team with 15 points and 10 rebounds, while adding a career-high two steals vs. No. 12/15 Gonzaga (12-21-17).
- Started his first career game at Wyoming (12-27-17) and produced six points and a team-high 10 rebounds.
- Had 13 points and tied career highs in free throws made (7) and free throws attempted (8) in the victory over Utah State (12-30-17).
- Posted his third double-double in the last six games with a career-high 19 points and 10 rebounds at Colorado State (1-2-18).
- Notched 13 points to go with a team-high seven rebounds and game highs in blocked shots (2) and steals (career-high 4) vs. San José State (1-9-18).
- Made 6-of-8 from the field to score 16 points to go with five rebounds and a team-high-tying two steals in a career-high 34 minutes at Boise State (1-13-18).
- Led the team with 14 points, 13 rebounds, two blocked shots and two steals vs. Fresno State (1-17-18).
- Connected on 6-of-7 shots from the floor en route to 13 points and seven rebounds at New Mexico (1-20-18).
- Had 11 points to go with a career-high three assists and team highs in rebounding (6) and steals (3) vs. Colorado State (1-24-18).
- Registered team-best numbers in scoring (16 on 7-of-10 shooting) and rebounding (career-high 13) vs. Air Force (2-3-18).

- is the fourth lowest nationally.
- Shot 50 percent or better from the field in 13 consecutive games (Snapped at UNLY;

- Has made 56 of his last 68 free throws (82.4 percent) after starting his career O-for-

#### MISCELLANEOUS STATS / SAN DIEGO STATE RECORD 2017-18 Season SDSU W/L Category Double-Figure Scoring Games 15-Point Games Double-Doubles 10-Rebounding Games 5-2 Led SDSU in Scoring Led SDSU in Rebounding Led SDSU in Assists Multiple Steals One Turnover or Less Consecutive Games Current Long Consecutive Games Played Without Fouling Out Scoring A Point One Turnover or Less

2017-18 GAME-BY-GAME STATISTICS

0-2-2

2-6-8

5-7-12

0-4-4

3-5-8

5-5-10

6-8 3-10-13

2-2 3-10-13

0-0 0-0

1-6-7

3-5-8

TO

32

30

FG 3FG FT O-D-R

0-1 0-0 0-0 0-1-1

> 0-0 0-0

0-2

0-0

0-1 0-0

0-0

0-0

0-0

0-0

0-0

0-0 4-6 3-1-4

8-11 0-0

7-10 0-0

#### **► MCDANIELS CAREER STATISTICS**

Year	G-GS	MinAvg.	FG-FGA	Pct.	3P-3PA	Pct.	FT-FTA	Pct.	OR	DR	Reb	Avg.	PF-D	ΑT	TO	BS	ST	Pts	Avg.
		570-23.8																	

#### **Points**

Season 20 vs. Colorado State (1-24-18) 21 vs. Boise State (3-9-17) Career

6 vs. Air Force (2-3-18) Season

6 at New Mexico (1-20-18)

9 vs. San José State (1-10-17) Career

9 vs. Miss. Valley State (11-14-14)

#### **Assists**

4 vs. Wyoming (2-14-18) Season 4 vs. Wyoming (2-14-18) Career

#### **Field Goals**

Season 6 vs. Colorado State (1-24-18) 6 vs. San José State (1-9-18) 7 vs. Boise State (3-9-17)

#### **Field Goals Attempted**

11 vs. Colorado State (1-24-18) Season 13 at Boise State (1-7-17)

#### **Three-Point Field Goals**

5 vs. Colorado State (1-24-18) 5 vs. Colorado State (1-24-18) Career 5 vs. Boise State (3-9-17) 5 at Boise State (1-7-17) 5 at Nevada (1-4-17)

#### Three-Point FG Attempted

9 vs. Colorado State (1-24-18) 9 vs. Colorado State (1-24-18) 9 vs. San José State (1-10-17) 9 at Nevada (1-4-17) 9 vs. Tulsa (12-23-16)

4 vs. SD Christian (11-10-17) Career 6 vs. Fresno State (2-22-17) 6 vs. Alabama State (12-12-16) 6 vs. Miss. Valley State (11-14-14)

#### Free Throws Attempted

4 vs. Colorado State (1-24-18) 4 vs. Utah State (12-30-17) 4 vs. SD Christian (11-10-17) 9 vs. Fresno State (2-22-17) Career

#### Steals

2 vs. SD Christian (11-10-17) Season Career 3 at UNLV (1-17-17)

#### **Blocked Shots**

1 vs. Air Force (2-3-18) 1 at New Mexico (1-20-18) Career 1 - 12 times

#### Minutes Played

24 at Fresno State (2-6-18) Season

24 at UNLV (1-27-18) 34 at Boise State (1-7-17) Career



## 10 • MAX MONTANA

FORWARD • 6-9 • 210 • JUNIOR - 1L CALABASAS, CALIF. (INDIANA)

- Has an assist in four straight games, which is a career long (2.3 apg).
- Had scored in double figures three straight games for the first time this season (14.7 ppg) until the game at Fresno State (2-6-18) broke the streak.
- Averaging 22.0 minutes (154 minutes) in his last seven games, his best streak of the
- Is 14-for-34 from three-point distance (41.2 percent) in his last seven games.
- Made at least one trey in nine of his last 10 games.
- Has 13 career games with at least three three-point field goals.
- Snapped an 0-for-15 three-point field goal slump by connecting on 3-of-6 from beyond the arc against Utah State (12-30-17).
- Committed only seven turnovers in the last 10 games (196 minutes on the court).
- Hyperextended his left knee in the second half of the game at Arizona State (11-14-17) and missed the next six games before returning vs. Bradley (12-3-17).

#### Season Highlights

- Made all four free throws and finished with nine points and two steals vs. San Diego Christian (11-10-17).
- Knocked down his first four three-pointers, all of which came in the first half, and finished with 15 points at Arizona State (11-14-17).
- Broke an 0-for-15 slump beyond the arc, by making 3-of-6 three-point field goals en route to a 14-point performance against Utah State (12-30-17).
- Had a game-high-tying 17 points with nine coming off three-pointers in 16 minutes vs. San José State (1-9-18)... Also tied his season high with four rebounds and one
- Scored eight points to go with a season-high six rebounds and career highs in assists (3) and blocked shots (1) at New Mexico (1-20-18).
- Connected on a career-high five three-pointers en route to a season-high 20 points in just 22 minutes vs. Colorado State (1-24-18).
- Made three treys to finish with 13 points and a season-high six rebounds at Air Force
- Set a career high with four assists to go with three points and five rebounds vs. Wyoming (2-14-18).

	20	)17-18	GAM	E-BY-	GAME S	TATIS	TICS					
Opponent	GS	FG	3FG	FT	O-D-R	PF	TP	Α	TO	В	S	MP
San Diego Christian		2-6	1-5	4-4	1-3-4	1	9	0	2	0	2	19
at Arizona State		5-8	4-6	1-2	0-2-2	2	15	1	1	0	1	21
McNeese			DI	(P-Inju	red							
Eastern Illinois				IP-Inju								
vs. Sacramento State			DI	IP-Inju	red							
vs. Georgia			DI	IP-Inju	red							
vs. Washington State			DI	IP-Inju	red							
at San Diego				IP-Inju								
Bradley		0-2	0-2	0-0	0-0-0	0	0	0	0	0	0	4
California		1-7	0-6	0-0	0-3-3	3	2	0	0	0	0	20
Gonzaga		0-4	0-2	1-2	2-1-3	4	- 1	0	0	0	1	18
at Wyoming		0-3	0-3	0-0	0-2-2	3	0	0	1	0	0	-11
Utah State		4-9	3-6	3-4	0-2-2	2	14	1	1	0	0	17
at Colorado State		1-4	1-4	0-0	1-0-1	3	3	1	0	0	1	16
San José State		6-10	3-7	2-2	0-4-4	0	17	1	0	0	0	16
at Boise State		1-4	1-2	0-0	0-0-0	2	3	0	0	0	0	10
Fresno State				DNP-CI	)							
at New Mexico		3-8	2-5	0-0	1-5-6	2	8	3	0	1	0	20
Colorado State		6-11	5-9	3-4	1-3-4	2	20	0	0	0	0	22
at UNLV		4-7	2-4	1-2	3-0-3	4	11	0	3	0	1	24
Air Force		5-10	3-7	0-0	2-4-6	3	13	2	1	1	0	22
at Fresno State		0-5	0-2	0-0	1-2-3	0	0	2	1	0	0	24
at Nevada		3-6	2-5	0-1	0-3-3	2	8	1	1	0	1	23
Wyoming		1-4	1-4	0-0	0-5-5	2	3	4	1	0	1	19
UNLV												
at Air Force												
at San José State												
Boise State												
Nevada												

2017-	-18 Season		Career	Care
Category	Games	SDSU W/L	Games	SDSU W/
Double-Figure Scoring	6	5-1	17*	9.
Double-Figure Rebounds	0	0-0	0	0-
Double-Doubles	0	0-0	0	0-
ed SDSU in Scoring	2	2-0	3	3
Led SDSU in Rebounding	0	0-0	6	5
Led SDSU in Assists	1	0-1	1	0
15+ Point Games	3	2-1	8*	4
One Turnover or Less	15	8-7	67	23-1
Multiple Three-Pointers	8	4-4	22	10-1
Consecutive Games	Current	Long		
Double-Figure Scoring	0	4		
With At Least 1 Assist	4	4		
Played 30 or More Minutes	0	1		
Consecutive Made FTs	0	10		

\* - Indiana

### **► MONTANA CAREER STATISTICS**

Year	G-GS	MinAvg.	FG-FGA	Pct.	3P-3PA	Pct.	FT-FTA	Pct.	OR	DR	Reb	Avg.	PF-D	AT	TO	BS	ST	Pts	Avg.
14-15*	31-0	240-7.7	24-56	.429	10-29	.345	15-21	.714	10	31	41	1.3	32-1	10	13	3	4	73	2.4
16-17	29-10	556-19.2	68-187	.364	52-150	.347	34-42	.810	31	80	111	3.8	50-2	12	25	7	17	222	7.7
17-18	17-0	306-18.0	42-108	.389	28-79	.354	15-21	.714	12	39	51	3.0	35-0	16	12	2	8	127	7.5
Totals	77-10	1,102-14.3	134-351	.382	90-258	.349	64-84	.762	53	150	203	2.6	117-3	38	50	12	29	422	5.5

#### **CAREER HIGHS**

**Points** 

31 vs. Eastern Illinois (11-20-17) Career

Rebounds

Career 9 vs. Washington State (11-26-17)

Assists

6 vs. California (12-9-17) Career

Field Goals

10 vs. Eastern Illinois (11-20-17)

Field Goals Attempted

14 vs. Eastern Illinois (11-20-17)

**Three-Point Field Goals** 

7 vs. Eastern Illinois (11-20-17)

Three-Point FG Attempted

11 vs. Eastern Illinois (11-20-17) Career

**Free Throws** 

4 vs. Gonzaga (12-21-17) Career

4 at San Diego (11-30-17)

4 vs. Washington State (11-26-17)

4 vs. Georgia (11-24-17)

4 vs. Eastern Illinois (11-20-17)

4 vs. SD Christian (11-10-17)

Free Throws Attempted

6 vs. Washington State (11-26-17) Career

**Steals** 


3 vs. Eastern Illinois (11-20-17) Career

**Blocked Shots** 

3 vs. Air Force (2-3-18) Career

Minutes Played

36 vs. Gonzaga (12-21-17) Career



## 1 ● MATT MITCHELL

Opponent

McNeese

San Diego Christian

at Arizona State

Eastern Illinois

at San Diego Bradley

California

Gonzaga

Utah State

at Colorado State

San José State

Fresno State

at New Mexico

Colorado State at UNLV

at Fresno State

Air Force

at Nevada Wyoming

at Air Force

**Boise State** 

at San José State

UNLV

vs. Sacramento Stat

vs. Georgia vs. Washington State

FG 3FG FT O-D-R

3-10

0-2 3-4 0-2-2

0-3 0-0

0-3 0-2

0-1

0-0

0-0

0-0

0-1-1

10-14 7-11

FORWARD • 6-6 • 230 • FRESHMAN - HS RIVERSIDE, CALIF. (ROOSEVELT HIGH)

#### Mountain West Rankings (all games)

- Among freshmen, 1st in assists (2.0)
- Among freshmen, T-1st in three-pointers (35)
- Among freshmen, 2nd in scoring (10.3)
- Among freshmen, 4th in Points-Assists-Rebounds (16.5)
- Among freshmen, 3rd in free-throw percentage (77.0)
- Among freshmen. 4th in rebounding (4.3)

- Averaging 2.7 assists in his last six games (16 assists).
- Has made 36 of his last 73 field-goal attempts (49.3 percent) over his last nine games
- Has at least one steal in 14 of his last 16 games (18 steals).
- Has made 35 of his last 92 three-point attempts (38.0 percent) after starting his career by going 0-for-10, covering three games.
- Made at least one three-point field goal in 17 of his last 21 games.

#### Season Highlights

- Started the first game of his career in his SDSU debut and finished with six points, a team-high eight rebounds, two assists, one blocked shot and two steals vs. San Diego Christian (11-10-17)... Was the 15th freshman to start a season-opening game with Dutcher on the bench, dating back to the 1988-89 campaign, and the 10th while Dutcher has been at SDSU... The others are Juwan Howard, Jalen Rose, Chris Webber, Jerod Ward, Albert White, Bradley Jackson, Steve Sir, Brandon Heath, Richie Williams, D.J. Gay, Tim Shelton, Kawhi Leonard, Trey Kell and Jeremy Hemsley.
- Dished a then-season-high three assists vs. McNeese (11-17-17) in a then-career-high 19 minutes
- Set career highs in points (31), assists (3), steals (3), field goals (10), three-pointers (7), free throws (4) and free throws attempted (5) to go with six rebounds vs. Eastern Illinois (11-20-17)... His seven treys were tied for the fourth most in school history, the most ever by an SDSU freshman, and tied for the second most by an Aztec in Viejas Arena history... He had the most points by an Aztec freshman since 2003 (Evan Burns)... His 31 points were the fourth most by a freshman this season... He became one of five freshmen this season to score at least 30 points... His seven three-pointers were tied for the second most nationally this season.
- Scored 13 points, including a big three-pointer down the stretch vs. Georgia (11-24-17), to give SDSU a four-point lead with 2:44 left.
- Had 12 points and a career-high nine rebounds vs. Washington State (11-26-17).
- Made all four of his shot attempts en route to 13 points at San Diego (11-30-17).
- Played a then-career-high 35 minutes and produced 13 points and a career-high six assists vs. California (12-9-17).
- Shared the team lead with 15 points and played a career-high 36 minutes vs. No. 12/15 Gonzaga (12-21-17).
- Made 6-of-11 shots en route to 13 points at Boise State (1-13-18).
- Turned in 13 points and two assists vs. Fresno State (1-17-18).
- Registered 15 points, his most in his last eight games, and four assists, his second most in a game, vs. Colorado State (1-24-18).
- Recorded 11 points, a team-high eight rebounds and three assists at UNLV (1-27-18).
- Blocked a career- and team-high three shots, while adding a team-best four assists vs. Air Force (2-3-18).
- Led the team with 16 points and two assists, and grabbed five rebounds at Fresno State (2-6-18).

- Earned Wooden Legacy honorable mention accolades.
- and 26-for-43 from two-point range (60.5 percent).

- Entered the Eastern Illinois game having made just two of his first 18 shots (0-10 3FG) on the season before exploding for 31 points (10-14 FG, 7-11 3FG) in 29 min-

2017-	·18 Season	
Category	Games	SDSU W/L
Double-Figure Scoring	14	6-8
15-Point Games	4	3-1
Led SDSU in Scoring	4	2-2
Led SDSU in Rebounding	3	1-2
Led SDSU in Assists	3	1-2
Multiple Steals	6	5-1
One Turnover or Less	6	3-3
Consecutive Games	Current	Long
Consecutive Games Played	24	24
Without Fouling Out	9	11
Scoring A Point	24	24
With A Steal	0	9
One Turnover or Less	0	2

#### ► MITCHELL CAREER STATISTICS

Year	G-GS	MinAvg.	FG-FGA	Pct.	3P-3PA	Pct.	FT-FTA	Pct.	OR	DR	Reb	Avg.	PF-D	ΑT	TO	BS	ST	Pts	Avg.
17-18	24-23	645-26.9	81-191	.424	35-102	.343	49-63	.778	19	84	103	4.3	62-2	47	54	7	24	246	10.3

#### **CAREER HIGHS**

#### **Points**

Career 14 vs. Wyoming (2-14-18)

#### Rebounds

Career 7 vs. Washington State (11-26-17)

#### Assists

Career 2 vs

2 vs. Wyoming (2-14-18) 2 vs. Colorado State (1-24-18)

2 vs. San José State (1-9-18)

2 vs. Washington State (11-26-17)

#### **Field Goals**

Career 5 vs. Wyoming (2-14-18)

#### Field Goals Attempted

Career 7 vs. San José State (1-9-18)

7 vs. Sacramento State (11-23-17)

#### **Three-Point Field Goals**

Career 4 vs. Wyoming (2-14-18)

#### **Three-Point FG Attempted**

Career 5 vs. Wyoming (2-14-18) 5 vs. Air Force (2-3-18)

#### Free Throws

Career 2 vs. Air Force (2-3-18)

2 vs. Bradley (12-3-17)

5 vs. McNeese (11-17-17)

2 vs. SD Christian (11-10-17)

#### Free Throws Attempted

Career 2 vs. Air Force (2-3-18)

2 vs. Bradley (12-3-17)

2 vs. Eastern Illinois (11-20-17)

2 vs. SD Christian (11-10-17)

#### Steals

Career 2 vs. San José State (1-9-18)

#### **Blocked Shots**

Career 1 at New Mexico (1-20-18)

1 at Wyoming (12-27-17)

1 vs. McNeese (11-17-17)

#### Minutes Played

Career 26 vs. Washington State (11-26-17)



## 20 • JORDAN SCHAKEL

GUARD ◆ 6-6 ◆ 195 ◆ FRESHMAN - HS TORRANCE, CALIF. (BISHOP MONTGOMERY HIGH)

#### Mountain West Rankings (all games)

■ Among freshmen, 5th in three-point field goals (23)

#### **Quick Hits**

- One of five players to see action in all 24 games this season.
- Made 23 three-pointers in 24 games.
- Has nine turnovers in 349 minutes this season.
- One turnover or less in 17 straight games (223 minutes).

#### Season Highlights

- Recorded seven points and zero turnovers in his SDSU debut vs. San Diego Christian (11-10-17).
- Put up eight points after knocking down a pair of three-pointers and pulled down four rebounds vs. McNeese (11-17-17).
- Played the most minutes off the bench (20), along with Jeremy Hemsley, and recorded his first career assist vs. Eastern Illinois (11-20-17).
- Had five points and four boards in 23 minutes vs. Sacramento State (11-23-17).
- Scored three points and grabbed three rebounds, but took two charges to help SDSU defeat Georgia (11-24-17).
- Finished with six points, a career-high seven rebounds, a personal-best two assists and a career-high-tying one steal in 26 minutes vs. Washington State (11-26-17).
- Snapped a four-game streak without a three-pointer when he made 1-of-2 at Wyoming (12-27-17), while also blocking his second career shot.
- Made two three-pointers for six points and added five rebounds, and career highs in assists (2) and steals (2) vs. San José State (1-9-18).
- Knocked down both of his three-point attempts (6 points), each coming in big moments, at Boise State (1-13-18).
- Connected on half of his four three-point attempts to score six points, while tying his
  career high with one blocked shot at New Mexico (1-20-18).
- Tied his career high with two assists vs. Colorado State (1-24-18).
- Equaled his then-career high in points (8), three-pointers (2) and free throws (2) vs.
   Air Force (2-3-18).
- Exploded for 11 points in the first half before finishing with a career-high 14 points on 5-of-6 shooting (career-high four three-pointers), five rebounds, two assists and a steal in 17 minutes vs. Wyoming (2-14-18).

	20	17-18	GAM	E-BY-	GAME ST	TATIS	TICS					
Opponent	GS	FG	3FG	FT	O-D-R	PF	TP	Α	TO	В	S	MP
San Diego Christian		2-5	1-4	2-2	0-3-3	3	7	0	0	0	1	15
at Arizona State		1-2	0-1	0-0	0-3-3	0	2	0	0	0	0	8
McNeese		3-6	2-5	0-0	1-3-4	1	8	0	1	1	1	19
Eastern Illinois		1-3	1-2	1-2	0-1-1	1	4	1	0	0	0	20
vs. Sacramento State		2-7	1-4	0-0	1-3-4	1	5	-1	1	0	0	23
vs. Georgia		1-2	1-2	0-0	0-3-3	3	3	1	1	0	0	15
vs. Washington State		2-4	2-4	0-0	2-5-7	3	6	2	2	0	1	26
at San Diego		0-0	0-0	0-0	0-1-1	1	0	1	0	0	1	12
Bradley		0-2	0-2	2-2	0-1-1	4	2	0	0	0	0	17
California		0-0	0-0	0-0	0-0-0	0	0	0	0	0	0	2
Gonzaga		0-2	0-1	0-0	0-0-0	0	0	0	0	0	0	8
at Wyoming		1-2	1-2	0-0	0-0-0	4	3	0	0	1	0	12
Utah State		1-5	0-3	0-0	2-0-2	0	2	0	0	0	0	11
at Colorado State		1-3	1-2	0-0	1-4-5	1	3	0	0	0	0	15
San José State		2-7	2-4	0-0	4-1-5	4	6	2	1	0	2	19
at Boise State		2-3	2-2	0-0	0-0-0	2	6	0	0	0	0	14
Fresno State		0-2	0-1	0-0	0-1-1	2	0	0	0	0	0	9
at New Mexico		2-4	2-4	0-0	0-1-1	5	6	0	0	1	1	18
Colorado State		0-3	0-2	0-2	2-1-3	4	0	2	0	0	1	15
at UNLV		1-3	1-3	0-0	0-1-1	4	3	1	0	0	1	13
Air Force		2-6	2-5	2-2	0-2-2	1	8	1	0	0	0	19
at Fresno State		0-0	0-0	0-0	0-1-1	2	0	0	1	0	0	13
at Nevada		0-2	0-2	0-0	0-1-1	2	0	0	1	0	0	9
Wyoming		5-6	4-5	0-0	2-3-5	4	14	2	1	0	1	17
UNLV												
at Air Force												
at San José State												
Boise State												
Nevada												

#### MISCELLANEOUS STATS / SAN DIEGO STATE RECORD 2017-18 Season SDSU W/L Category Double-Figure Scoring Games 15-Point Games 0-0 Led SDSU in Scoring Led SDSU in Rebounding Led SDSII in Assists 0-0 **Multiple Three-Pointers** One Turnover or Less 22 13-9 **Consecutive Games** Current Without Fouling Out Scoring A Point One Turnover or Less

#### **► SCHAKEL CAREER STATISTICS**

Year	G-GS	MinAvg.	FG-FGA	Pct.	3P-3PA	Pct.	FT-FTA	Pct.	OR	DR	Reb	Avg.	PF-D	AT	TO	BS	ST	Pts	Avg.
		349-14.5																	

#### **Points**

Season 21 at Wyoming (12-27-17) 22 vs. Boise State (3-9-17) Career

22 at Colorado State (1-24-15)

#### Rebounds

13 at Nevada (2-10-18) Season 13 at Nevada (2-10-18) Career

#### **Assists**

Season 2 vs. Wyoming (2-14-18) 2 at UNLV (1-27-18) 2 at Boise State (1-13-18) 2 vs. Utah State (12-30-17) 2 at San Diego (11-30-17) 2 vs. Sacramento State (11-23-17)

2 vs. Eastern Illinois (11-20-17)

5 vs. UNLV (3-5-16) Career

#### Field Goals

10 at Wyoming (12-27-17) Season 10 at Wyoming (12-27-17) Career

#### Field Goals Attempted

22 at Wyoming (12-27-17) Season 22 at Wyoming (12-27-17) Career

#### Three-Point Field Goals

2 at Arizona State (11-14-17) Season Career 4 at Colorado State (1-24-15)

#### Three-Point FG Attempted

4 at Wyoming (12-27-17) 4 at Arizona State (11-14-17)

5 - nine times Career

#### Free Throws

3 vs. Utah State (12-30-17) Season 3 vs. McNeese (11-17-17) Career 7 vs. Boise State (3-9-17)

#### Free Throws Attempted

4 vs. Utah State (12-30-17) 4 vs. McNeese (11-17-17) 4 vs. SD Christian (11-10-17) Career 8 vs. Boise State (3-9-17) 8 at New Mexico (3-4-17) 8 vs. Wyoming (1-31-17)

#### Steals

3 at Arizona State (11-14-17) Season Career 4 vs. Wyoming (1-31-17)

#### **Blocked Shots**

4 at New Mexico (1-20-18) 4 at San Diego (11-30-17) 4 at New Mexico (1-20-18) Career 4 at San Diego (11-30-17)

#### Minutes Played

36 vs. California (12-9-17) Season 37 at New Mexico (3-1-16)



## 21 • MALIK POPE

FORWARD • 6-10 • 220 • SENIOR - 3L SACRAMENTO, CALIF. (LAGUNA CREEK HIGH)

#### Mountain West Rankings (all games)

- 4th in field-goal percentage (51.0)
- 7th in blocked shots (1.1)
- 7th in rebounding (7.1)
- 7th in offensive rebounds (2.4)
- **20th** in scoring (12.5)

#### San Diego State Career Ranks

- 7th in blocked shots (103) / next: 6. Aerick Sanders (105)
- T-12th victories (79) / next: T-10. JJ O'Brien. Kyle Spain (80)
- 19th in three-point field goals (90) / next: 18. David Abramowitz (98)
- rebounding (590) / next: 17. Tony Pinkins (604)
- scoring (1,000) / next: 31. Randy Holocmb (1,002)

- Reached the 1,000-point plateau for his career against Wyoming (2-14-18). He became the 33rd member of that club at San Diego State.
- Has made 51-of-101 shots over his last six games (50.5 percent).
- Tallied six or more rebounds in 14 of the last 17 games (7.2 rpg; 123 rebs.).
- Scored in double figures in 12 of his last 16 games (12.9 ppg; 207 pts.) and scored at least eight in all 16.
- Wooden Legacy honorable mention performer.

#### Season Highlights

- Poured in a game-high 20 points on 9-of-11 shooting and six rebounds in only 18 minutes vs. San Diego Christian (11-10-17).
- Recorded 14 points, eight rebounds and a game-high three steals at Arizona State
- Put up 16 points and a game-high nine rebounds vs. McNeese (11-17-17).
- Posted his first double-double of the season with 17 points and a game-high 11 rebounds to go with two assists, one blocked shot and one steal vs. Eastern Illinois (11-
- Battled foul trouble to record nine points, seven rebounds and a team-high two blocked shots vs Georgia (11-24-17).
- Pulled down a game-high nine rebounds, blocked a career-high four shots and shared the team lead with two assists at San Diego (11-30-17).
- Had 13 points and six rebounds in only 18 minutes vs. Bradley (12-3-17).
- Scored SDSU's first 13 points before finishing with a game-high 20 points and adding team-best numbers in rebounding (8), blocked shots (2) and steals (2) vs. California
- Had a season-high 21 points on a career-high 10 field goals and nine rebounds at Wyoming (12-27-17).
- Made 8-of-10 shots to finish with a game-high-tying 17 points and two blocked shots vs. San José State (1-9-18).
- Posted 18 points on 8-of-11 shooting, a game-high nine rebounds and two assists at Boise State (1-13-18).
- Battled foul trouble and took a knee to the groin, which limited him to 10 points in 18 minutes vs. Fresno State (1-17-18).
- Led the team with 16 points and eight rebounds, while tying his career high with four blocked shots at New Mexico (1-20-18).
- Finished with 14 points, a team-high eight rebounds and a season-high two assists at UNLV (1-27-18).
- Filled the stat sheet with nine points on 3-of-5 shooting, six rebounds, one assist and a game-high three blocked shots vs. Air Force (2-3-18).
- Turned in a double-double with 10 points and a game-high 10 rebounds, including a season-best seven offensive, at Fresno State (2-6-18).
- Pulled down a career-high 13 rebounds and scored nine points at No. 23/23 Nevada (2-10-18).
- Had 10 points and a team-high nine rebounds vs. Wyoming (2-14-18) and reach the 1,000-point plateau for his career.

#### **▶ POPE CAREER STATISTICS**

<b>Year</b> 14-15	<b>G-GS</b> 31-0	<i>MinAvg.</i> 459-14.8	<b>FG-FGA</b> 56-123	<b>Pct.</b> .455	<b>3P-3PA</b> 20-49	<b>Pct.</b> .408	<b>FT-FTA</b> 27-40	<b>Pct.</b> .675	OR 25	<b>DR</b>	Reb	Avg.	<b>PF-D</b> 30-0	<b>AT</b>	<b>TO</b>	<b>BS</b>	ST	<b>Pts</b> 159	Avg.
15-16	38-16	810-21.3	101-252	.401	38-102	.373	37-57	.649	33	156	189	5.0	56-1	29	41	29	10	277	7.3
16-17 17-18	24-21 24-24	621-25.9 615-25.6	96-212 123-241	.453 .510	20-51 12-31	.392 .387	52-74 42-60	.703 .700	42 58	105 112	147 170	6.1 7.1	52-1 49-0	36 25	34 46	23 27	18 17	264 300	11.0 12.5
Totals	117-61	2,505-21.4	376-828	.454	90-233	.386	158-231	.684	158	432	590	5.0	187-2	109	146	103	53	1,000	8.5

	20	)17-18	GAM	E-BY-	GAME ST	TATIS	TICS					
Opponent	GS	FG	3FG	FT	O-D-R	PF	TP	Α	TO	В	S	MP
San Diego Christian	*	9-11	1-2	1-4	2-4-6	0	20	0	0	1	0	18
at Arizona State	*	5-10	2-4	2-3	4-4-8	3	14	0	3	1	3	25
McNeese	*	6-9	1-1	3-4	0-9-9	0	16	1	0	0	0	26
Eastern Illinois	*	8-14	1-1	0-0	3-8-11	1	17	2	1	1	1	30
vs. Sacramento State	*	3-5	1-1	0-1	0-5-5	2	7	2	0	0	1	16
vs. Georgia	*	4-12	0-2	1-2	3-4-7	4	9	1	1	2	0	19
vs. Washington State	*	2-3	0-0	0-0	0-1-1	2	4	0	0	1	0	14
at San Diego	*	3-9	0-0	0-1	1-8-9	1	6	2	6	4	2	32
Bradley	*	3-6	0-0	7-8	2-4-6	2	13	1	3	0	1	18
California	*	7-11	1-2	5-6	2-6-8	3	20	1	3	2	2	36
Gonzaga	*	4-10	1-3	0-0	1-5-6	2	9	1	2	0	1	21
at Wyoming	*	10-22	0-4	1-3	3-6-9	1	21	0	3	1	1	35
Utah State	*	5-11	0-1	3-4	2-5-7	1	13	2	3	0	2	27
at Colorado State	*	3-7	0-0	2-4	4-5-9	3	8	1	4	3	1	30
San José State	*	8-10	1-1	0-0	2-2-4	0	17	1	1	2	0	28
at Boise State	*	8-11	0-0	2-2	3-6-9	4	18	2	3	0	0	35
Fresno State	*	4-5	1-1	1-1	0-2-2	3	10	0	1	0	0	18
at New Mexico	*	5-15	0-1	6-7	3-5-8	1	16	0	1	4	0	31
Colorado State	*	4-5	0-1	2-2	0-0-0	1	10	1	1	0	1	27
at UNLV	*	6-14	1-3	1-2	4-4-8	4	14	2	2	1	0	28
Air Force	*	3-5	0-0	3-4	2-4-6	1	9	1	3	3	0	26
at Fresno State	*	5-14	0-0	0-0	7-3-10	4	10	1	1	0	1	23
at Nevada	*	4-12	1-2	0-0	5-8-13	3	9	1	3	0	0	29
Wyoming	*	4-10	0-1	2-2	5-4-9	3	10	2	1	1	0	23
UNLV												
at Air Force												
at San José State												
Boise State												
Nevada												

MISCELLANEOUS STATS	/ SAN DIEG	O STATE RECORD		
2017	-18 Season		Career	Career
Category	Games	SDSU W/L	Games	SDSU W/L
Double-Figure Scoring	16	8-8	45	29-16
Double-Doubles	2	1-1	9	7-2
Led SDSU in Scoring	5	2-3	19	11-8
Led SDSU in Rebounding	10	4-6	32	19-13
Led SDSU in Assists	1	1-0	10	7-3
15+ Point Games	8	4-4	21	13-8
20+ Point Games	3	1-2	6	3-3
2+ Assist Games	7	5-2	29	20-9
Consecutive Games	Current	Long		
Double-Figure Scoring	1	7		
With At Least 1 Assist	6	6		
Played 30 or More Minutes	0	3		
Consecutive Made FTs	4	10		

#### **Points**

Season 18 vs. Wyoming (2-14-18) Career 18 vs. Wyoming (2-14-18)

#### Rebounds

Season 7 vs. Washington State (11-26-17) 7 vs. SD Christian (11-10-17)

Career 7 vs. Washington State (11-26-17) 7 vs. SD Christian (11-10-17)

#### Assists

Season 2 vs. Bradley (12-3-17) Career 2 vs. Bradley (12-3-17)

#### **Field Goals**

Season 8 vs. Wyoming (2-14-18) Career 8 vs. Wyoming (2-14-18)

#### Field Goals Attempted

Season 10 vs. Wyoming (2-14-18) Career 10 vs. Wyoming (2-14-18)

#### **Three-Point Field Goals**

Season 1 vs. Wyoming (2-14-18) 1 vs. McNeese (11-17-17) Career 1 vs. Wyoming (2-14-18) 1 vs. McNeese (11-17-17) 1 at Utah State (2-15-17)

#### Three-Point FG Attempted

1 at Nevada (2-10-18)
1 vs. Colorado State (1-24-18)
1 at San Diego (11-30-17)
1 vs. Washington State (11-26-17)
1 vs. Sacramento State (11-23-17)
1 vs. McNeese (11-17-17)
Career 1 - 11 times

1 vs. Wyoming (2-14-18)

#### Free Throws

Season 2 at New Mexico (1-20-18)
2 vs. Fresno State (1-17-18)
2 vs. Sacramento State (11-23-17)
Career 2 at New Mexico (1-20-18)
2 vs. Fresno State (1-17-18)

2 vs. Fresno State (1-17-18) 2 vs. Sacramento State (11-23-17)

#### **Free Throws Attempted**

Season 4 vs. Sacramento State (11-23-17)
Career 4 vs. Sacramento State (11-23-17)

#### Steals

Season 2 vs. Bradley (12-3-17) Career 2 vs. Bradley (12-3-17)

#### **Blocked Shots**

Season 1 vs. Fresno State (1-17-18) 1 vs. Washington State (11-26-17)

Career 1 vs. Fresno State (1-17-18) 1 vs. Washington State (11-26-17)

#### Minutes Played

Season 24 vs. Sacramento State (11-23-17) Career 24 vs. Sacramento State (11-23-17)

# 24 • NOLAN NARAIN

FORWARD ◆ 6-10 ◆ 226 ◆ SOPHOMORE - 1L HAMILTON, ONTARIO, CANADA (LA LUMIERE SCHOOL (IND.))

#### **Quick Hits**

- Ranks 11th nationally in field-goal percentage (.729) among players with at least 40 field-goal attempts (through Feb. 14 games) and is the only one in the top 11 with at least one three-pointer.
- Scored 18 points vs. Wyoming (2-14-18) after only scoring 12 points in seven Mountain West games entering the contest vs. the Cowboys.
- Has scored in five of his last six games played.
- Grabbed at least one rebound in 20 of his last 24 outings.
- Has only missed 13 shots this season.

#### Season Highlights

- Notched a then-career-high nine points after making all four of his shots in a career-high 19 minutes vs. San Diego Christian (11-10-17).
- Made his first three-pointer of the season en route to five points, two rebounds and one assist vs. McNeese (11-17-17).
- Was a perfect 3-for-3 from the field en route to seven points in 11 minutes vs. Eastern Illinois (11.20.17)
- Scored eight points in 24 minutes off the bench vs. Sacramento State (11-23-17).
- Posted his first career double-digit scoring game with 10 points to go with a career-high seven rebounds vs. Washington State (11-26-17).
- Recorded nine points and career highs in assists (2) and steals (2) in 15 minutes vs. Bradley (12-3-17).
- Made both of his field-goal attempts and 2-of-3 from the free-throw line for six points to go with one rebound and one blocked shot in 12 minutes vs. Fresno State (1-17-18)
- Connected on 8-of-10 shots from the field, including his lone three-point attempt, en route to a career-best 18 points in 18 minutes vs. Wyoming (2-14-18)... At halftime, he had already tied his previous career high of 10 points in just eight minutes.

	20	17-18	GAM	E-BY-	GAME S	TATIS	TICS					
Opponent	GS	FG	3FG	FT	O-D-R	PF	TP	Α	TO	В	S	MP
San Diego Christian		4-4	0-0	1-1	4-3-7	0	9	1	1	0	0	19
at Arizona State		2-3	0-0	0-0	1-0-1	4	4	0	0	0	0	14
McNeese		2-3	1-1	0-0	2-0-2	4	5	1	1	0	0	15
Eastern Illinois		3-3	0-0	1-2	0-1-1	2	7	0	0	0	0	-11
vs. Sacramento State		3-5	0-1	2-4	1-1-2	3	8	0	4	0	1	24
vs. Georgia		0-0	0-0	0-0	0-0-0	0	0	0	0	0	0	1
vs. Washington State		5-6	0-1	0-1	5-2-7	4	10	0	1	1	0	18
at San Diego		0-3	0-1	0-0	2-2-4	2	0	0	1	0	1	16
Bradley		4-5	0-0	1-1	2-2-4	2	9	2	2	0	2	15
California		0-0	0-0	0-0	0-0-0	1	0	0	0	0	0	1
Gonzaga				DNP-CI	)							
at Wyoming				DNP-CI	)							
Utah State				DNP-CI	)							
at Colorado State				DNP-CI								
San José State		0-0	0-0	0-0	0-0-0	2	0	0	1	0	0	4
at Boise State				DNP-CI	)							
Fresno State		2-2	0-0	2-3	0-1-1	- 1	6	0	0	1	0	12
at New Mexico		0-0	0-0	2-2	0-1-1	2	2	0	0	0	0	2
Colorado State		1-2	0-1	0-0	0-0-0	1	2	0	0	0	0	4
at UNLV				DNP-CI	)							
Air Force			DN	IP-Inju	red							
at Fresno State		1-1	0-0	0-0	1-0-1	0	2	0	2	0	0	6
at Nevada		0-1	0-1	0-0	0-1-1	2	0	1	1	0	0	-11
Wyoming		8-10	1-1	1-1	2-2-4	1	18	0	1	0	0	18
UNLV												
at Air Force												
at San José State												
Boise State												
Nevada												

2017-	18 Season		Career	Care
Category	Games	SDSU W/L	Games	SDSU W/
Double-Figure Scoring	2	1-1	2	1.
15-Point Games	1	1-0	1	1.
Led SDSU in Scoring	1	1-0	1	1
Led SDSU in Rebounding	0	0-0	0	0
Led SDSU in Assists	0	0-0	0	0
Multiple Steals	1	1-0	1	1
One Turnover or Less	13	7-6	22	14
Consecutive Games	Current	Long		
Consecutive Games Played	3	10		
Without Fouling Out	26	26		
Scoring A Point	1	5		
One Turnover or Less	2	13		

#### **► NARAIN CAREER STATISTICS**

Year	G-GS	MinAvg.	FG-FGA	Pct.	3P-3PA	Pct.	FT-FTA	Pct.	OR	DR	Reb	Avg.	PF-D	AT	то	BS	ST	Pts	Avg.
16-17	9-0	55-6.1	6-18	.333	1-4	.250	0-0	.000	2	7	9	1.0	9-0	0	3	0	1	13	1.4
17-18	17-0	191-11.2	35-48	.729	2-7	.286	10-15	.667	20	16	36	2.1	31-0	5	15	2	4	82	4.8
Totals	26-0	246-9.5	41-66	.621	3-11	.273	10-15	.667	22	23	45	1.7	40-0	5	18	2	5	95	3.7

#### **Points**

Season 19 at UNLV (1-27-18) Career 30 at Nevada (1-4-17)

#### Rebounds

Season 5 vs. Bradley (12-3-17)

5 vs. Eastern Illinois (11-20-17)
Career 7 vs. San José State (1-10-17)

### Assists

Season 6 vs. SD Christian (11-10-17) Career 9 vs. Savannah State (11-28-16)

#### **Field Goals**

Season 7 at UNLV (1-27-18) Career 12 at Nevada (1-4-17)

#### **Field Goals Attempted**

Season 12 at UNLV (1-27-18) Career 25 at Nevada (1-4-17)

#### **Three-Point Field Goals**

Season 3 at Colorado State (1-2-18) Career 7 at Grand Canyon (12-7-16)

#### Three-Point FG Attempted

Season 7 at Nevada (2-10-18) Career 12 at Nevada (1-4-17)

#### **Free Throws**

Season 8 vs. Bradley (12-3-17) Career 10 vs. New Mexico (2-6-16)

#### **Free Throws Attempted**

Season 8 vs. California (12-9-17)

8 vs. Bradley (12-3-17) Career 10 vs. New Mexico (2-6-16)

#### Steals

Season 3 vs. SD Christian (11-10-17) Career 4 at Wyoming (2-24-16)

#### **Blocked Shots**

Season 1 vs. Eastern Illinois (11-20-17)

1 vs. McNeese (11-17-17)


Career 2 vs. San José State (1-10-17) 2 vs. California (11-21-16)

2 vs. Wyoming (12-30-15) 2 at Utah (11-16-15)

#### **Minutes Played**

Season 32 at Nevada (2-10-18) 32 at Fresno State (2-6-18) 32 vs. Bradley (12-3-17) 32 at San Diego (11-30-17)

Career 38 vs. New Mexico (2-6-16)



## 42 • JEREMY HEMSLEY

GUARD • 6-3 • 200 • JUNIOR - 2L RANCHO CUCAMONGA, CALIF. (DAMIEN HIGH)

#### San Diego State Career Ranks

- 12th in three-point field goals (116) / next: 11. Chad Nelson (122)
- 26th in scoring (1,045) / next: 25. Danny Newport (1,048)

#### **Quick Hits**

- Became the 32nd member of the school's 1,000-point club at UNLV (1-27-18). He needed 14 points and finished with 19.
- Scored in double figures in four of the last six games (11.7 ppg; 70 points).
- Is 26 for his last 49 from the field (53.1 percent) over his last six games.
- SDSU is 15-3 when he has at least four assists, 15-6 when he scores at least 15 points and 30-12 when he commits one turnover or less.
- Has multiple assists in 15 of 23 games this season and at least three in 11 of them.
- Was 3-for-3 from three-point range at Colorado State (1-2-18), it was just the 19th time in the last 20 seasons that an Azec player was perfect from beyond the arc (min: 3FGA) and the first time since Matt Shrigley on March 21, 2016.

#### **Season Highlights**

- Posted 10 points, a game-high six assists and a game-high-tying three steals vs. San Diego Christian (11-10-17).
- Came off the bench to contribute nine points, two assists and a blocked shot vs. McNeese (11-17-17).
- Played the most minutes off the bench (20), along with Jordan Schakel, and had five points, a season-high five rebounds, four assists, one blocked shot and a pair of steals vs. Eastern Illinois (11-20-17).
- Had 10 points, three rebounds and a team-high three assists in just 16 minutes vs.
   Sacramento State (11-23-17).
- Started his second game of the season and produced 11 points and three boards at San Diego (11-30-17).
- Recorded 13 points on an 8-for-8 performance from the free-throw line, five rebounds and a team-high five assists vs. Bradley (12-3-17).
- Scored in double figures for a third straight game, totaling 13 to go with two assists vs. California (12-9-17).
- Had a team-high four assists along with nine points in the victory over Utah State (12-30-17).
- Tied a then-season high with 13 points, connecting on all three of his three-point field goal attempts at Colorado State (1-2-18).
- Credited with five assists, his second-highest total of the season, vs. San José State (1-9-18)
- Made 5-of-6 six shots and all five from two-point range en route to 11 points with three assists vs. Colorado State (1-24-18).
- Registered a team- and season-high 19 points on a season-best seven field goals at UNLV (1-27-18).
- Started vs. Air Force (2-3-18) for the injured Trey Kell and had 14 points, his third straight double-figure scoring performance.
- Scored 13 points on 5-for-7 shooting in a season-high-tying 32 minutes at Fresno State (2-6-18).

	20	)17-18	GAM	E-BY-	GAME S	TATIS	TICS					
Opponent	GS	FG	3FG	FT	O-D-R	PF	TP	Α	TO	В	S	MP
San Diego Christian		4-5	0-0	2-4	0-1-1	0	10	6	1	0	3	22
at Arizona State	*	1-8	0-2	2-2	0-3-3	1	4	3	2	0	0	26
McNeese		3-5	1-2	2-6	0-1-1	3	9	2	1	1	0	21
Eastern Illinois		2-6	0-2	1-1	1-4-5	0	5	4	3	1	2	20
vs. Sacramento State		3-5	1-2	3-4	0-3-3	4	10	3	3	0	1	16
vs. Georgia		2-8	0-2	2-2	0-1-1	- 1	6	0	0	0	0	18
vs. Washington State		3-11	0-5	0-0	1-2-3	0	6	4	1	0	0	18
at San Diego	*	4-7	0-2	3-6	0-3-3	3	11	0	1	0	0	32
Bradley	*	2-8	1-4	8-8	1-4-5	2	13	5	2	0	1	32
California		3-6	1-4	6-8	0-0-0	2	13	2	5	0	0	26
Gonzaga	*	2-5	2-3	0-0	0-1-1	2	6	3	1	0	1	25
at Wyoming			DI	NP-Illn	ess							
Utah State		4-5	1-2	0-0	0-0-0	2	9	4	2	0	1	21
at Colorado State		5-8	3-3	0-2	1-0-1	0	13	1	1	0	0	19
San José State		0-7	0-3	0-0	0-0-0	2	0	5	1	0	1	18
at Boise State		0-1	0-1	0-0	0-1-1	- 1	0	0	0	0	0	12
Fresno State		1-3	0-2	1-2	0-1-1	2	3	1	2	0	0	22
at New Mexico		1-4	0-1	0-0	1-1-2	2	2	0	1	0	0	16
Colorado State		5-6	1-2	0-0	0-2-2	1	11	3	3	0	1	21
at UNLV		7-12	1-2	4-5	0-2-2	- 1	19	2	1	0	0	30
Air Force	*	5-8	2-5	2-3	0-1-1	- 1	14	2	1	0	1	24
at Fresno State	*	5-7	1-2	2-6	0-1-1	2	13	1	2	0	0	32
at Nevada	*	2-11	2-7	2-4	0-1-1	2	8	4	1	0	1	32
Wyoming		2-5	1-3	0-0	0-2-2	3	5	0	3	0	1	21
UNLV												
at Air Force												
at San José State												
Boise State												
Nevada												

2017-	18 Season		Career	Career
Category	Games	SDSU W/L	Games	SDSU W/L
Double-Figure Scoring	10	7-3	57	39-18
Double-Figure Assists	0	0-0	0	0-0
Double-Doubles	0	0-0	0	0-0
Led SDSU in Scoring	1	0-1	27	16-11
Led SDSU in Rebounding	0	0-0	0	0-0
Led SDSU in Assists	5	4-1	30	20-10
15 . D.: C	,	0.1	01	15 /
15+ Point Games	1	0-1	21	15-6
5+ Assist Games	3	3-0	11	10-1
One Turnover or Less	13	8-5	42	30-12
Consecutive Games	Current	Long		
Double-Figure Scoring	0	8		
With At Least 1 Assist	0	11		
Played 30 or More Minutes	0	4		
Consecutive Made FTs	0	17		

#### ► HEMSLEY CAREER STATISTICS

Year	G-GS	MinAvg.	FG-FGA	Pct.	3P-3PA	Pct.	FT-FTA	Pct.	OR	DR	Reb	Avg.	PF-D	AT	TO	BS	ST	Pts	Avg.
15-16	37-25	1,014-27.4	147-342	.430	42-118	.356	107-141	.759	19	70	89	2.4	82-3	68	71	12	27	443	12.0
16-17	32-31	917-28.7	146-352	.415	56-150	.373	64-102	.627	16	62	78	2.4	67-1	66	64	9	20	412	12.9
17-18	23-7	524-22.8	66-151	.437	18-61	.295	40-63	.635	5	35	40	1.7	74-0	55	38	2	14	190	8.3
Totals	92-63	2.455-26.7	359-845	.425	116-329	.353	211-306	.690	40	167	207	2.3	186-4	189	173	23	61	1.045	11.4

#### **Points**

Season 6 at San Diego (11-30-17)

6 vs. Sacramento State (11-23-17)

15 vs. UC Irvine (11-16-16) Career

#### Rebounds

9 vs. Sacramento State (11-23-17) Season 14 at Washington (2-18-16) Career

#### **Assists**

Season 2 at San Diego (11-30-17) 2 at San Diego (11-30-17) Career 2 vs. Stanford (2-6-16)

2 at Utah (1-27-16)

#### **Field Goals**

2 vs. Air Force (2-3-18) Censon 2 vs. Utah State (12-30-17) 2 vs. Bradley (12-3-17) 2 at San Diego (11-30-17) 2 vs. Washington State (11-26-17)

2 vs. Georgia (11-24-17) 2 vs. Sacramento State (11-23-17) 2 vs. Eastern Illinois (11-20-17)

2 vs. SD Christian (11-10-17) 4 vs. Oregon (2-22-17) Career

4 vs. Colorado (2-5-17) 4 at Washington State (2-21-16) 4 vs. Stanford (2-6-16)

#### Field Goals Attempted

5 vs. Bradley (12-3-17) 5 at San Diego (11-30-17) 5 vs. Georgia (11-24-17) 8 at Washington State (2-21-16) Career

#### Three-Point Field Goals

Season Career

#### **Three-Point FG Attempted**

Season Career

#### Free Throws

2 at San Diego (11-30-17) 2 vs. Sacramento State (11-23-17) 7 vs. UC Irvine (11-16-16)

#### **Free Throws Attempted**

3 at San Diego (11-30-17) Season 12 vs. UC Irvine (11-16-16) Career

#### Steals

2 vs. McNeese (11-17-17) Season 2 vs. McNeese (11-17-17) Career 2 vs. UC Irvine (11-16-16)

#### **Blocked Shots**

3 vs. McNeese (11-17-17) 4 vs. San Diego State (11-21-16) 4 vs. South Dakota State (11-11-16)

#### Minutes Played

Career

20 vs. Georgia (11-24-17) Season

20 vs. McNeese (11-17-17) 34 vs. UC Irvine (11-16-16)

## 45 • KAMERON ROOKS

CENTER ● 7-1 ● 266 ● SENIOR - TR SAN MARCOS, CALIF. (CALIFORNIA)

- Nearly half (35 of 71) of his rebounds are on the offensive glass.
- Scored in seven of his last 11 games played (19 points in 82 minutes played).
- Has 10 rebounds in his last three games, including five offensive boards.
- SDSU is 5-0 this season when he blocks multiple shots.
- Is a 53.9-percent shooter for his career.
- Has made at least one field goal in games where he has attempted a shot in all but two games this season.

#### Season Highlights

- Had four points and one blocked shot in his SDSU debut vs. San Diego Christian (11-10-17).
- Pulled down seven rebounds, including four on the offensive glass, blocked three shots and tied his career high with two steals vs. McNeese (11-17-17).
- Scored four points and had five rebounds, including three offensive, vs. Eastern Illinois (11-20-17).
- Posted six points, nine rebounds, one blocked shot and one steal in 12 minutes vs. Sacramento State (11-23-17).
- Totaled four points, six rebounds and one assist in 20 minutes vs. Georiga (11-24-
- Tallied six points, seven rebounds, a career- and game-high two assists, and two blocked shots at San Diego (11-30-17).
- Blocked a game-high two shots to go with four points and five rebounds vs. Bradley (12-3-17).
- Had three points, two blocked shots and one steal in 12 minutes vs. San José State
- Posted two points and two boards in eight minutes vs. Fresno State (1-17-18).
- Provided two points, three rebounds and one blocked shot in seven minutes at UNLV
- Grabbed seven rebounds, including a team-high four offensive, scored four points and blocked two shots in 14 minutes vs. Air Force (2-3-18).

	20	17-18	GAM	E-BY-	GAME S	TATIS	TICS					
Opponent	GS	FG	3FG	FT	O-D-R	PF	TP	Α	TO	В	S	MP
San Diego Christian	*	2-2	0-0	0-0	1-2-3	0	4	0	0	1	0	15
at Arizona State	*	1-1	0-0	0-0	1-0-1	3	2	0	1	0	0	10
McNeese	*	1-4	0-0	0-0	4-3-7	- 1	2	-1	1	3	2	20
Eastern Illinois	*	2-3	0-0	0-0	3-2-5	0	4	0	1	1	0	16
vs. Sacramento State	*	2-3	0-0	2-2	4-5-9	2	6	0	0	1	1	12
vs. Georgia	*	2-5	0-0	0-2	4-2-6	3	4	-1	0	0	0	20
vs. Washington State	*	2-2	0-0	0-0	2-2-4	0	4	0	0	0	0	10
at San Diego	*	2-5	0-0	2-3	2-5-7	1	6	2	2	2	0	17
Bradley	*	2-5	0-0	0-0	2-3-5	0	4	0	1	2	0	17
California	*	0-1	0-0	0-0	1-1-2	1	0	1	0	0	0	8
Gonzaga	*	1-1	0-0	0-0	0-3-3	3	2	0	0	0	0	13
at Wyoming		0-0	0-0	2-2	0-0-0	1	2	0	0	0	0	3
Utah State		2-4	0-0	0-2	2-1-3	3	4	1	1	1	0	10
at Colorado State		0-0	0-0	0-0	1-0-1	0	0	0	0	0	0	6
San José State		1-1	0-0	1-2	1-0-1	1	3	0	0	2	1	12
at Boise State				DNP-CI								
Fresno State		1-1	0-0	0-2	1-1-2	0	2	0	0	0	1	8
at New Mexico		0-0	0-0	0-0	0-0-0	1	0	0	0	0	0	2
Colorado State		0-2	0-0	0-0	1-1-2	0	0	0	0	0	0	4
at UNLV		1-2	0-0	0-0	1-2-3	1	2	0	0	1	0	7
Air Force		2-3	0-0	0-0	4-3-7	1	4	0	2	2	0	14
at Fresno State		0-0	0-0	0-0	0-0-0	1	0	0	0	0	1	3
at Nevada				DNP-CI								
Wyoming				DNP-CI	)							
UNLV												
at Air Force												
at San José State												
Boise State												
Nevada												

2017-	18 Season		Career	Caree
Category	Games	SDSU W/L	Games	SDSU W/
Double-Figure Scoring	0	0-0	4	0-0
Double-Figure Rebounds	0	0-0	3	0-
Double-Doubles	0	0-0	1	0-
Led SDSU in Scoring	0	0-0	0	0-
Led SDSU in Rebounding	0	0-0	0	0-
Led SDSU in Assists	1	1-0	1	1-
15+ Point Games	0	0-0	1	0-
One Turnover or Less	19	11-8	71	11-
Multiple Blocked Shots	5	5-0	21	5-
Consecutive Games	Current	Long		
Double-Figure Scoring	0	ī		
With At Least 1 Blocked Shot	0	4		
With At Least 1 Assist	0	3		
One Turnover or Less	1	12		

\* - California

### ► ROOKS CAREER STATISTICS

Year	G-GS	MinAvg.	FG-FGA	Pct.	3P-3PA	Pct.	FT-FTA	Pct.	OR	DR	Reb	Avg.	PF-D	AT	TO	BS	ST	Pts	Avg.
13-14*	26-0	182-7.0°	12-28	.429	0-0	.000	9-17	.529	13	28	41	1.6	31-0	4	6	10	3	33	1.3
15-16*	33-10	566-17.2	47-82	.573	0-0	.000	26-46	.565	63	98	161	4.9	98-6	12	18	28	5	120	3.6
16-17*	24-10	411-17.1	41-75	.547	0-0	.000	36-60	.600	42	65	107	4.5	60-4	8	20	22	4	118	4.9
17-18	21-11	227-10.8	24-45	.533	0-0	.000	7-15	.467	35	36	71	3.4	23-0	6	9	16	6	55	2.6
Totals	104-31	1.386-13.3	124-230	.539	0-0	.000	78-138	.565	153	227	380	3.7	212-10	30	53	76	18	326	3.1



#### San Diego State 91 San Diego Christian 52

Nov. 10, 2017 ◆ San Diego, Calif. Viejas Arena ◆ Att.: 11,285

SAN DIEGO - San Diego State opened the Brian Dutcher Era with a 91-52 victory over San Diego Christian at Viejas Arena. The game marked the first of Dutcher's head coaching career after serving as an assistant under Steve Fisher for 18 seasons.

The Dutcher-led Aztecs opened the night by scoring 14 unanswered points and were never threatened the rest of the night. SDSU kept the Hawks from reaching double digits for almost 10 minutes. A basket by Derrick Novsek gave San Diego Christian its ninth and 10th points with 10:43 left in the first half to make it a 27-10 game.

The Aztecs led at halftime, 46-24, thanks to 56.7-percent shooting. On two-point attempts alone, SDSU was connecting at a 76.2-percent clip (16-21).

The second half was more of the same from San Diego State as it made 55.6 percent from the floor and made 11 of 13 attempts from the charity stripe. Defensively, SDSU did not allow the Hawks to get to the free-throw line. For the game, San Diego Christian was 3-for-4 from the charity stripe.

SDSU had two players reach double figures in scoring, but had six others score at least six points. Malik Pope made nine of his 11 shot attempts for a game-high 20 points. Jeremy Hemsley chipped in 10 points to go with a game-high six assists.

Pope received the starting assignment and was joined by three players who had never suited up for the Aztecs in graduate transfer Kameron Rooks, junior transfer Devin Watson and true freshman Matt Mitchell. Senior Trey Kell filled out the group.

FG 3FG FT R F TP A TO B S MP

Short*	4-7	1-2	0-0	2	3	9	1	0	0	1	17
Crankshaw*	2-4	2-3	0-0	6	3	6	3	4	1	2	29
Frederick*	4-11	2-8	0-0	1	3	10	3	3	0	1	25
Novsek*	6-16	1-6	0-0	5	1	13	4	3	0	2	36
Stanley*	0-4	0-3	0-0	1	3	0	0	0	0	0	20
Dumas	0-3	0-3	0-0	0	1	0	0	0	0	0	8
Watkins	0-3	0-0	0-0	0	0	0	1	0	0	0	11
Gonzalez	1-4	0-1	2-2	0	3	4	1	1	0	1	11
Corbett	0-1	0-1	0-0	0	1	0	0	0	0	0	6
Williams	0-0	0-0	1-2	- 1	1	1	1	0	0	0	7
Van Ommerin	0-4	0-3	0-0	3	0	0	1	0	0	0	11
Limon	1-2	1-2	0-0	0	1	3	0	1	0	0	4
Halloway	3-5	0-0	0-0	5	2	6	1	2	0	0	15
Team				3				1			
Totals	21-64	7-32	3-4	27	22	52	16	15	1	7	200
SDSU	FG	3FG	FT	R	F	TP	Α	TO	В	S	MP
Mitchell*	1-8	0-5	4-4	<b>R</b>	1	6	2	<b>TO</b>	<b>B</b>	2	18
		0-5 1-2									
Mitchell*	1-8	0-5	4-4	8 6 3	1 0 0	6 20 4	2 0 0	3 0 0	1	2 0 0	18 18 15
Mitchell* Pope* Rooks* Watson*	1-8 9-11 2-2 2-5	0-5 1-2	4-4 1-4 0-0 4-4	8 6 3 2	1 0 0	6 20 4 8	2 0 0 2	3	1	2	18 18 15 24
Mitchell* Pope* Rooks* Watson* Kell*	1-8 9-11 2-2 2-5 3-3	0-5 1-2 0-0 0-2 2-2	4-4 1-4 0-0 4-4 1-2	8 6 3	1 0 0 1 3	6 20 4 8 9	2 0 0 2 1	3 0 0	1 1 1	2 0 0	18 18 15 24 18
Mitchell* Pope* Rooks* Watson* Kell* Sohikish	1-8 9-11 2-2 2-5 3-3 1-1	0-5 1-2 0-0 0-2 2-2 0-0	4-4 1-4 0-0 4-4 1-2 2-2	8 6 3 2 1	1 0 0 1 3	6 20 4 8 9 4	2 0 0 2 1	3 0 0 2	1 1 0 0	2 0 0 3	18 18 15 24 18 3
Mitchell* Pope* Rooks* Watson* Kell*	1-8 9-11 2-2 2-5 3-3	0-5 1-2 0-0 0-2 2-2 0-0 0-1	4-4 1-4 0-0 4-4 1-2 2-2 0-2	8 6 3 2 1 1 5	1 0 0 1 3 1	6 20 4 8 9 4 2	2 0 0 2 1 0 2	3 0 0 2 1 0	1 1 0 0 0 2	2 0 0 3 0 0	18 18 15 24 18 3 20
Mitchell* Pope* Rooks* Watson* Kell* Sohikish McDaniels Montana	1-8 9-11 2-2 2-5 3-3 1-1	0-5 1-2 0-0 0-2 2-2 0-0	4-4 1-4 0-0 4-4 1-2 2-2 0-2 4-4	8 6 3 2 1 1 5 4	1 0 0 1 3 1 0	6 20 4 8 9 4 2 9	2 0 0 2 1	3 0 0 2 1 0 1 2	1 1 0 0 0 2	2 0 0 3 0	18 18 15 24 18 3 20
Mitchell* Pope* Rooks* Watson* Kell* Sohikish McDaniels	1-8 9-11 2-2 2-5 3-3 1-1 1-3	0-5 1-2 0-0 0-2 2-2 0-0 0-1 1-5 1-4	4-4 1-4 0-0 4-4 1-2 2-2 0-2 4-4 2-2	8 6 3 2 1 1 5 4 3	1 0 0 1 3 1 0 1 3	6 20 4 8 9 4 2 9 7	2 0 0 2 1 0 2	3 0 0 2 1 0	1 1 0 0 0 2	2 0 0 3 0 0	18 18 15 24 18 3 20 19
Mitchell* Pope* Rooks* Watson* Kell* Sohikish McDaniels Montana	1-8 9-11 2-2 2-5 3-3 1-1 1-3 2-6	0-5 1-2 0-0 0-2 2-2 0-0 0-1 1-5	4-4 1-4 0-0 4-4 1-2 2-2 0-2 4-4	8 6 3 2 1 1 5 4	1 0 0 1 3 1 0	6 20 4 8 9 4 2 9	2 0 0 2 1 0 2 0	3 0 0 2 1 0 1 2	1 1 0 0 0 2	2 0 0 3 0 0 0	18 18 15 24 18 3 20
Mitchell* Pope* Rooks* Watson* Kell* Sohikish McDaniels Montana Schakel	1-8 9-11 2-2 2-5 3-3 1-1 1-3 2-6 2-5	0-5 1-2 0-0 0-2 2-2 0-0 0-1 1-5 1-4	4-4 1-4 0-0 4-4 1-2 2-2 0-2 4-4 2-2	8 6 3 2 1 1 5 4 3	1 0 0 1 3 1 0 1 3	6 20 4 8 9 4 2 9 7	2 0 0 2 1 0 2 0 0	3 0 0 2 1 0 1 2 0	1 1 0 0 0 2 0	2 0 0 3 0 0 0 2 1	18 18 15 24 18 3 20 19
Mitchell* Pope* Rooks* Watson* Kell* Sohikish McDaniels Montana Schakel Narain	1-8 9-11 2-2 2-5 3-3 1-1 1-3 2-6 2-5 4-4	0-5 1-2 0-0 0-2 2-2 0-0 0-1 1-5 1-4 0-0	4-4 1-4 0-0 4-4 1-2 2-2 0-2 4-4 2-2 1-1	8 6 3 2 1 1 5 4 3 7 0	1 0 0 1 3 1 0 1 3 0	6 20 4 8 9 4 2 9 7	2 0 0 2 1 0 2 0 0	3 0 0 2 1 0 1 2 0	1 1 0 0 0 2 0 0	2 0 0 3 0 0 0 2 1 0	18 18 15 24 18 3 20 19 15
Mitchell* Pope* Rooks* Watson* Kell* Sohikish McDaniels Montana Schakel Narain Gill-Caesar	1-8 9-11 2-2 2-5 3-3 1-1 1-3 2-6 2-5 4-4	0-5 1-2 0-0 0-2 2-2 0-0 0-1 1-5 1-4 0-0	4-4 1-4 0-0 4-4 1-2 2-2 0-2 4-4 2-2 1-1 1-2 2-4	8 6 3 2 1 1 5 4 3 7	1 0 0 1 3 1 0 1 3 0	6 20 4 8 9 4 2 9 7 9	2 0 0 2 1 0 2 0 0	3 0 0 2 1 0 1 2 0 1	1 1 0 0 0 2 0 0 0 0	2 0 0 3 0 0 0 2 1 0 0 3	18 18 15 24 18 3 20 19 15 19

Halftime: San Diego State 46, San Diego Christian 24. FG%: San Diego State 56.1, San Diego Christian 32.8. 3FG%: San Diego Christian 21.9, San Diego State 21.7. FT%: San Diego Christian 75.0, San Diego State 71.0. Officials: Jeff Wooten, Wilson Holland, Ryan McDaniel. Technicals: None.



### Game 2

#### Arizona State 90 San Diego State 68

Nov. 14, 2017 ◆ Tempe, Ariz. Wells Fargo Arena ◆ Att.: 6,640

TEMPE, Ariz. - San Diego State rallied from a 10-point first-half deficit to lead at halftime, but could not hold its advantage as Arizona State stormed back in the second half to defeat the Aztecs, 90-68, at Wells Fargo Arena.

SDSU scored the first five points of the game and enjoyed a three-point lead through the first media timeout. The tide began to turn with a De'Quon Lake layup, which led to another by Kodi Justice, but Devin Watson and Malik Pope connected for an alleyoop to help the Aztecs regain the lead at 11-10 with 13:41 left.

The Pope dunk, however, would be a blip on ASU's radar as the hosts responded by scoring nine straight points. Max Montana briefly stopped the run with a three-pointer only to have the Sun Devils score five additional points to go up, 24-14.

San Diego State then made its next nine field goal attempts to move in front, 38-32. Of the those nine buckets, three were Montana treys, giving him four in four tries. The Aztecs ultimately led at halftime, 40-34.

Things started well for SDSU out of the break as Pope banked in a three-pointer to move its advantage to nine. ASU scored seven unanswered points to get within two, but Pope answered with a dunk.

With the Aztecs up, 47-45, the Sun Devils outscored the Aztecs, 31-5, over the next 10:11, to take a 76-52 lead with 6:56 left in the game. SDSU never got closer than 18 points the rest of the way.

Trey Kell led the Aztecs with 16 points and 10 rebounds with Pope adding 14 points and eight boards. Montana finished with 15 points.

Tra Holder had 24 points for an ASU side that featured five double-figures scorers.

FG 3FG FT R F TP A TO B S MP

3230		0.0		<u></u>				<u></u>	_		
Pope*	5-10	2-4	2-3	8	3	14	0	3	1	3	25
Rooks*	1-1	0-0	0-0	- 1	3	2	0	1	0	0	10
Watson*	4-14	0-2	0-1	4	1	8	9	2	0	0	36
Kell*	6-14	2-3	2-2	10	1	16	4	4	1	0	33
Hemsley*	1-8	0-2	2-2	3	1	4	3	2	0	0	26
Sohikish	0-1	0-1	0-0	0	0	0	0	0	0	0	1
McDaniels	0-1	0-0	0-0	- 1	0	0	0	0	0	0	9
Montana	5-8	4-6	1-2	2	2	15	1	1	0	1	21
Mitchell	0-4	0-2	3-4	2	5	3	1	2	0	0	17
Schakel	1-2	0-1	0-0	3	0	2	0	0	0	0	8
Narain	2-3	0-0	0-0	1	4	4	0	0	0	0	14
				- 1							
Team											
Team Totals	25-66	8-211	0-14	36	20	68	18	15	2	4	200
	25-66	8-211	0-14		20	68	18	15	2	4	200
	25-66 FG	8-21 1 3FG	0-14 FT		20 F	68 TP	18 A	15 TO	2 B	4 S	200 MP
Totals				36							
Totals ASU	FG	3FG	FT	36 R	F	TP	A	TO	В	s	MP
Totals  ASU Shibel*	<b>FG</b> 0-2	<b>3FG</b> 0-2	<b>FT</b> 0-0	36 R 0	<b>F</b> 2	<b>TP</b> 0	<b>A</b>	<b>TO</b>	<b>B</b>	<b>S</b>	<b>MP</b>
ASU Shibel* White*	<b>FG</b> 0-2 5-10	<b>3FG</b> 0-2 0-0	<b>FT</b> 0-0 6-9	36 R 0 15	F 2 3	<b>TP</b> 0 16	1 1	<b>TO</b> 0 6	<b>B</b> 0 1	<b>S</b> 0 1	MP 14 32
ASU Shibel* White* Holder*	FG 0-2 5-10 7-14	<b>3FG</b> 0-2 0-0 4-9	0-0 6-9 6-7	36 R 0 15	2 3 3	<b>TP</b> 0 16 24	1 1 6	0 6 2	0 1 0	0 1 2	MP 14 32 36
ASU Shibel* White* Holder* Evans II*	FG 0-2 5-10 7-14 4-9	3FG 0-2 0-0 4-9 1-4	0-0 6-9 6-7 5-6	36 R 0 15 8 6	F 2 3 3 2	TP 0 16 24 14	1 1 6 6	0 6 2	0 1 0 0	0 1 2 2	MP 14 32 36 36
ASU Shibel* White* Holder* Evans II* Justice*	0-2 5-10 7-14 4-9 4-7	3FG 0-2 0-0 4-9 1-4 1-3	0-0 6-9 6-7 5-6 0-0	36 R 0 15 8 6	F 2 3 3 2 0	TP 0 16 24 14 9	1 1 6 6 0	0 6 2 1 2	0 1 0 0 2	0 1 2 2	MP 14 32 36 36 36 32
ASU Shibel* White* Holder* Evans II* Justice* Martin	0-2 5-10 7-14 4-9 4-7 4-12	3FG 0-2 0-0 4-9 1-4 1-3 2-7	6-9 6-7 5-6 0-0 2-2	36 R 0 15 8 6 1 3	2 3 3 2 0 2	TP 0 16 24 14 9 12	1 1 6 6 0 3	0 6 2 1 2	0 1 0 0 2 0	0 1 2 2 2 2	MP 14 32 36 36 32 33
ASU Shibel* White* Holder* Evans II* Justice* Martin Witherill	0-2 5-10 7-14 4-9 4-7 4-12 0-0	3FG 0-2 0-0 4-9 1-4 1-3 2-7 0-0	6-9 6-7 5-6 0-0 2-2 0-0	36 R 0 15 8 6 1 3	2 3 3 2 0 2 0	TP 0 16 24 14 9 12 0	1 1 6 6 0 3 0	0 6 2 1 2 1 0	0 1 0 0 2 0	0 1 2 2 2 2 0	MP 14 32 36 36 32 33 1
Totals  ASU Shibel* White* Holder* Evans II* Justice* Martin Witherill Fogerty	7-14 4-9 4-7 4-12 0-0 0-0	0-2 0-0 4-9 1-4 1-3 2-7 0-0 0-0	0-0 6-9 6-7 5-6 0-0 2-2 0-0	36 R 0 15 8 6 1 3 1	F 2 3 3 2 0 2 0 0	TP 0 16 24 14 9 12 0	1 1 6 6 0 3 0	0 6 2 1 2 1 0	B 0 1 0 0 2 0 0 0	\$ 0 1 2 2 2 2 2 0 0	MP 14 32 36 36 32 33 1

Halftime: San Diego State 40, Arizona State 34. FG%: Arizona State 50.8, San Diego State 37.9. 3FG%: San Diego State 38.1, Arizona State 32.0. FT%: Arizona State 80.0, San Diego State 71.4. Officials: Randy McCall, David Hall, Eric Curry. Technicals: None.



## Game 3

#### San Diego State 83 McNeese 52

Nov. 17, 2017 ◆ San Diego, Calif. Viejas Arena ◆ Att.: 10,702

SAN DIEGO - San Diego State bounced back from its first loss of the season and handled McNeese, 83-52, at Viejas Arena.

The Aztecs scored the first nine points of the game and never looked back, leading from wire-to-wire. The Cowboys, however, made it somewhat of a game shortly after SDSU's ninth point, rallying to get within 13-11. From there, San Diego State put up seven unanswered points to lead by nine again.

The 7-0 run was a glimpse of what was to come the rest of the first half as it was a part of an opening-period-ending 26-8 blitz of McNeese, which trailed at halftime, 46-19. The Cowboys made just eight of their 32 attempts from the field, including a 1-for-11 effort from three-point distance in the first 20 minutes.

The second half was more of the same from the Aztecs, so much so that head coach Brian Dutcher sat all five of his starters with 10:47 left in the game. SDSU led by as many as 32 points in the final 10 minutes to cruise to the 31-point win.

Three of the Aztecs' five starters reached double figures in scoring and the group was led by Devin Watson's season-high 20 points. The junior added eight assists and just one turnover, giving him 17 assists and three miscues in his last two games.

Malik Pope chipped in 16 points and nine rebounds with Trey Kell contributing 13 points. Jeremy Hemsley and Jordan Schakel, meanwhile, scored nine and eight points, respectively, off the bench.

Quattarius Wilson had 15 points and eight rebounds to pace McNeese.

MCN	FG	3FG	FT	R	F	TP	Α	TO	В	S	MP
Wilson*	7-11	0-0	1-1	8	3	15	1	3	1	1	32
Ugochukwu*	1-5	0-1	0-0	2	2	2	1	0	1	2	19
Ledoux, K.*	2-15	1-6	0-0	5	2	5	1	2	0	1	26
Harvey*	1-8	1-7	0-0	1	0	3	1	0	0	0	26
Greenwood*	2-5	1-4	4-4	4	4	9	0	1	0	0	26
Laku	2-3	0-1	0-0	1	1	4	0	0	1	1	12
Haywood	1-1	0-0	0-0	0	0	2	0	0	0	0	2
Hutchinson	0-2	0-0	0-0	1	1	0	0	0	0	1	5
Ledoux, J.	0-3	0-1	1-2	4	1	1	0	5	0	0	14
Bonnington	0-1	0-0	0-0	0	0	0	0	0	0	0	4
Hill	0-1	0-0	0-0	2	1	0	0	1	0	0	10
Henry Jr.	0-1	0-0	0-0	1	1	0	1	1	0	0	8
Brown	2-3	0-0	0-1	0	0	4	0	0	0	0	5
0wens	2-5	0-0	3-4	4	1	7	2	1	0	0	- 11
Team				3				2			
Totals	20-64	3-20	9-12	36	17	52	7	16	3	6	200

SDSU	FG	3FG	FT	R	F	TP	Α	TO	В	S	MP
Mitchell*	1-6	0-3	0-0	3	0	2	3	1	0	0	19
Pope*	6-9	1-1	3-4	9	0	16	1	0	0	0	26
Rooks*	1-4	0-0	0-0	7	1	2	1	1	3	2	20
Watson*	8-14	1-3	3-3	4	1	20	8	1	0	1	27
Kell*	5-11	1-5	2-2	2	1	13	1	0	0	0	24
Sohikish	0-0	0-0	0-0	0	0	0	0	0	0	0	- 1
McDaniels	2-4	0-0	0-0	4	3	4	0	1	1	0	17
Schakel	3-6	2-5	0-0	4	1	8	0	1	1	1	19
Narain	2-3	1-1	0-0	2	4	5	1	1	0	0	15
Gill-Caesar	2-5	0-2	0-0	3	1	4	-1	1	0	1	- 11
Hemsley	3-5	1-2	2-6	1	3	9	2	1	1	0	21
Team				3							
Totals	33-67	7-221	0-15	42	15	83	18	8	6	5	200

Halftime: San Diego State 46, McNeese 19. FG%: San Diego State 49.3, McNeese 31.3. 3FG%: San Diego State 31.8, McNeese 15.0. FT%: McNeese 75.0, San Diego State 66.7. Officials: Bill Vinovich, Frank Harvey III, Rick Randall. Technicals: None.



#### San Diego State 94 Eastern Illinois 63

Nov. 20, 2017 ◆ San Diego, Calif. Viejas Arena ◆ Att.: 9,821

SAN DIEGO - Freshman Matt Mitchell totaled 31 points on 10-14 shooting, including a 7-11 mark from three-point range as SDSU defeated Eastern Illinois, 94-63, at Viejas Arena on Monday night.

The Aztecs never trailed in the contest, and jumped out to an 18-point lead (26-8) just 9:54 into the first half. SDSU went into halftime with a 40-25 lead.

After Malik Pope nearly had a double double in the first half alone with 13 points and seven rebounds, Mitchell stole the show in the second half, recording 26 of SDSU's 54 second-half points in just 16 minutes of action.

SDSU used a 20-4 run in the second half to build a 76-45 lead with 8:25 left. During the run, Mitchell erupted for 16 points in only four and a half minutes, while the Aztecs as a team converted on seven of its eight shot attempts.

Pope finished with his first double double of the year and eighth of his career, tallying 17 points and 11 rebounds. Trey Kell and Devin Watson reached double figures with 14 and 10 points, respectively, while Kell tied his career-high with seven assists.

Mitchell's 31 points were the most by a freshman since Evan Burns scored 31 vs. New Mexico in 2003. With seven three-pointers on the night, Mitchell set a new freshman record, while his 31 points were the fourth most by any freshman in the nation this season. The seven converted three-pointers were also tied for second most nationally and the fourth most by an Aztec since 1996-97.

Eastern Illinois was led by Jajuan Starks' 17 points and seven rebounds.

EIU	FG	3FG	FT	R	_ F	TP	Α	10	В	S	MP
Starks*	7-10	3-4	0-0	7	2	17	-1	2	2	1	31
Dama*	1-9	0-0	0-0	6	5	2	0	1	1	0	18
Jackson*	1-6	1-3	1-2	3	2	4	3	5	0	2	19
Lewis*	1-5	1-5	0-0	1	3	3	3	2	0	1	34
Goodwin*	6-14	1-5	1-1	4	1	14	1	3	0	2	26
Smith	1-6	0-5	2-2	2	2	4	4	1	0	0	23
Crossland	1-6	1-3	0-0	3	3	3	1	2	0	0	22
Chavers	4-5	1-1	2-2	3	1	11	0	0	1	0	10
Green	2-5	1-4	0-0	0	1	5	0	0	0	1	5
Price	0-0	0-0	0-0	1	1	0	0	1	0	0	3
Jones	0-0	0-0	0-0	0	0	0	0	0	0	0	2
Diallo	0-0	0-0	0-0	1	0	0	0	0	0	0	7
Team				4				1			
Totals	24-66	9-30	6-7	35	21	63	13	18	4	7	200
SDSU	FG	3FG	FT	R	F	TP	A	TO	В	S	MP
SDSU Mitchell*	<b>FG</b> 10-14	<b>3FG</b> 7-11	<b>FT</b> 4-5	R 6	<b>F</b> 2	<b>TP</b> 31	<b>A</b>	<b>TO</b> 2	<b>B</b>	<b>S</b>	<b>MP</b> 29
									_		
Mitchell*	10-14	7-11	4-5	6	2	31	3 2 0	2	0	3	29
Mitchell* Pope*	10-14 8-14	7-11 1-1	4-5 0-0	6 11	2 1	31 17	3	2	0	3	29 30
Mitchell* Pope* Rooks*	10-14 8-14 2-3	7-11 1-1 0-0	4-5 0-0 0-0	6 11 5	2 1 0	31 17 4	3 2 0	2 1 1	0 1 1	3 1 0	29 30 16
Mitchell* Pope* Rooks* Watson*	10-14 8-14 2-3 2-6	7-11 1-1 0-0 1-2	4-5 0-0 0-0 5-6	6 11 5 2	2 1 0 2	31 17 4 10	3 2 0 3	2 1 1 4	0 1 1 0	3 1 0	29 30 16 26
Mitchell* Pope* Rooks* Watson* Kell*	10-14 8-14 2-3 2-6 3-8	7-11 1-1 0-0 1-2 3-5	4-5 0-0 0-0 5-6 5-8	6 11 5 2 5	2 1 0 2 1	31 17 4 10 14	3 2 0 3 7	2 1 1 4 2	0 1 1 0 0	3 1 0 1 0	29 30 16 26 30
Mitchell* Pope* Rooks* Watson* Kell* Sohikish	10-14 8-14 2-3 2-6 3-8 0-1	7-11 1-1 0-0 1-2 3-5 0-0	4-5 0-0 0-0 5-6 5-8 0-0	6 11 5 2 5	2 1 0 2 1	31 17 4 10 14 0	3 2 0 3 7 0	2 1 1 4 2 0	0 1 1 0 0	3 1 0 1 0	29 30 16 26 30 3
Mitchell* Pope* Rooks* Watson* Kell* Sohikish McDaniels Schakel Narain	10-14 8-14 2-3 2-6 3-8 0-1 1-3	7-11 1-1 0-0 1-2 3-5 0-0 0-2	4-5 0-0 0-0 5-6 5-8 0-0 0-2	6 11 5 2 5 1 2	2 1 0 2 1 0 0	31 17 4 10 14 0 2	3 2 0 3 7 0	2 1 1 4 2 0	0 1 1 0 0 0	3 1 0 1 0 0	29 30 16 26 30 3
Mitchell* Pope* Rooks* Watson* Kell* Sohikish McDaniels Schakel	10-14 8-14 2-3 2-6 3-8 0-1 1-3	7-11 1-1 0-0 1-2 3-5 0-0 0-2 1-2	4-5 0-0 0-0 5-6 5-8 0-0 0-2 1-2	6 11 5 2 5 1 2	2 1 0 2 1 0 0	31 17 4 10 14 0 2 4	3 2 0 3 7 0 0	2 1 1 4 2 0 0	0 1 1 0 0 0 1	3 1 0 1 0 0 0	29 30 16 26 30 3 10 20
Mitchell* Pope* Rooks* Watson* Kell* Sohikish McDaniels Schakel Narain	10-14 8-14 2-3 2-6 3-8 0-1 1-3 1-3 3-3	7-11 1-1 0-0 1-2 3-5 0-0 0-2 1-2 0-0	4-5 0-0 0-0 5-6 5-8 0-0 0-2 1-2	6 11 5 2 5 1 2 1	2 1 0 2 1 0 0 1 2	31 17 4 10 14 0 2 4 7	3 2 0 3 7 0 0 1	2 1 1 4 2 0 0 0	0 1 1 0 0 0 1 0	3 1 0 1 0 0 0 0	29 30 16 26 30 3 10 20
Mitchell* Pope* Rooks* Watson* Kell* Sohikish McDaniels Schakel Narain Gill-Caesar	10-14 8-14 2-3 2-6 3-8 0-1 1-3 1-3 3-3 0-0 2-6	7-11 1-1 0-0 1-2 3-5 0-0 0-2 1-2 0-0 0-0	4-5 0-0 0-0 5-6 5-8 0-0 0-2 1-2 1-2 0-0	6 11 5 2 5 1 2 1 1	2 1 0 2 1 0 0 1 2	31 17 4 10 14 0 2 4 7	3 2 0 3 7 0 0 1	2 1 1 4 2 0 0 0 0	0 1 1 0 0 0 1 0 0	3 1 0 1 0 0 0 0 0	29 30 16 26 30 3 10 20 11 5
Mitchell* Pope* Rooks* Watson* Kell* Sohikish McDaniels Schakel Narain Gill-Caesar Hemsley	10-14 8-14 2-3 2-6 3-8 0-1 1-3 1-3 3-3 0-0	7-11 1-1 0-0 1-2 3-5 0-0 0-2 1-2 0-0 0-0	4-5 0-0 0-0 5-6 5-8 0-0 0-2 1-2 1-2 0-0	6 11 5 2 5 1 2 1 1 0 5	2 1 0 2 1 0 0 1 2	31 17 4 10 14 0 2 4 7	3 2 0 3 7 0 0 1	2 1 1 4 2 0 0 0 0	0 1 1 0 0 0 1 0 0	3 1 0 1 0 0 0 0 0 0 0	29 30 16 26 30 3 10 20 11 5

Halftime: San Diego State 40, Eastern Illinois 25. FG%: San Diego State 52.5, Eastern Illinois 36.4. 3FG%: San Diego State 52.0, Eastern Illinois 30.0. FT%: Eastern Illinois 85.7, San Diego State 65.4. Officials: Michael Irving, Glen Mayberry, Brent Meaux. Technicals: None.



## Game 5

#### San Diego State 89 Sacramento State 52

Nov. 23, 2017 ◆ Fullerton, Calif. Titan Gym ◆ Att.: 2,131

FULLERTON, Calif. - San Diego State led Sacramento State, 12-0, before the game was three minutes old and cruised to victory in the quarterfinal round of the Wooden Legacy, 89-52, at Titan Gym on the campus of Cal State Fullerton.

The Hornets committed three turnovers and missed both of their shots, each of which were three-point attempts, and the Aztecs made five of their first six shots to race out to the 12-0 lead

Both teams went scoreless for the next 1:42 before Sacramento State snapped its scoreless streak with a Izayah Mauriohooho-Le'afa free throw with 15:24 left. SDSU ended up closing the half on a 37-13 run to take a 49-14 lead at halftime.

In the first half, San Diego State limited Sacramento State to 23.1-percent shooting, including an 0-for-13 effort from behind the three-point arc. The Aztecs, meanwhile, knocked down seven three-pointers and were 12-of-15 from the charity stripe.

When action resumed, SDSU grew its lead to 47 points, leading 65-18, with 15:12 to play. Soon thereafter, all of the Aztecs' starters were out of the game.

The Hornets nearly outscored San Diego State in the second half, putting up 40 points and allowing 38 to the Aztecs. Despite the nearly equal half, SDSU never let the Hornets get closer than 37 points.

Devin Watson led the Aztecs with 12 points and Jalen McDaniels grabbed a career-high 13 rebounds. Kell and Matt Mitchell each had 11 points and Jeremy Hemsley added 10.

SDSU	FG	3FG	FT	R	F	TP	Α	TO	В	S	MP	
Mitchell*	3-8	2-6	3-4	3	1	-11	1	1	0	0	20	
Pope*	3-5	1-1	0-1	5	2	7	2	0	0	1	16	
Rooks*	2-3	0-0	2-2	9	2	6	0	0	1	1	12	
Watson*	4-9	2-6	2-2	- 1	-1	12	2	-1	0	3	23	
Kell*	4-6	1-1	2-2	0	2	11	2	2	0	0	14	
Sohikish	1-1	0-0	0-0	0	0	2	1	1	0	1	6	
McDaniels	2-7	0-1	4-4	13	4	8	0	2	0	0	28	
Schakel	2-7	1-4	0-0	4	-1	5	1	-1	0	0	23	
Narain	3-5	0-1	2-4	2	3	8	0	4	0	1	24	
Gill-Caesar	2-5	2-3	3-4	5	1	9	1	5	0	1	18	
Hemsley	3-5	1-2	3-4	3	4	10	3	3	0	1	16	
Team				5								
Totals	29-61	0-25	21-27	50	21	89	13	20	1	9	200	
SSU	FG	3FG	FT	R	F	TP	Α	TO	В	S	MP	
SSU Strings*	<b>FG</b> 3-10	<b>3FG</b> 0-5	<b>FT</b> 4-5	<b>R</b> 7	<u>F</u>	<b>TP</b>	<b>A</b> 2	<b>TO</b> 2	<b>B</b>	0	MP 28	
									_	_		
Strings*	3-10	0-5	4-5	7	1	10	2	2	1	0	28	
Strings* Patton*	3-10 2-4	0-5 0-0	4-5 1-4	7 4	1	10 5	2	2	1	0	28 19	
Strings* Patton* M. Le'afa*	3-10 2-4 1-6	0-5 0-0 0-2	4-5 1-4 1-2	7 4 1	1 1 3	10 5 3	2 0 2	2 3 4	1 2 0	0 0 1	28 19 22	
Strings* Patton* M. Le'afa* Hicks* Tolbert* Jacobs	3-10 2-4 1-6 2-5	0-5 0-0 0-2 2-5	4-5 1-4 1-2 2-3	7 4 1 0 2 2	1 1 3 4	10 5 3 8 4 0	2 0 2 2	2 3 4 2	1 2 0 0	0 0 1	28 19 22 20	
Strings* Patton* M. Le'afa* Hicks* Tolbert*	3-10 2-4 1-6 2-5 2-9	0-5 0-0 0-2 2-5 0-2	4-5 1-4 1-2 2-3 0-1	7 4 1 0 2	1 1 3 4 5	10 5 3 8 4	2 0 2 2 2	2 3 4 2 4	1 2 0 0	0 0 1 1	28 19 22 20 22	
Strings* Patton* M. Le'afa* Hicks* Tolbert* Jacobs	3-10 2-4 1-6 2-5 2-9 0-1	0-5 0-0 0-2 2-5 0-2 0-0	4-5 1-4 1-2 2-3 0-1 0-0	7 4 1 0 2 2	1 1 3 4 5	10 5 3 8 4 0	2 0 2 2 2 1	2 3 4 2 4 2	1 2 0 0 0	0 0 1 1 1 0	28 19 22 20 22 14	
Strings* Patton* M. Le'afa* Hicks* Tolbert* Jacobs Wu	3-10 2-4 1-6 2-5 2-9 0-1 3-8	0-5 0-0 0-2 2-5 0-2 0-0 1-5	4-5 1-4 1-2 2-3 0-1 0-0 0-0	7 4 1 0 2 2 2	1 1 3 4 5 2	10 5 3 8 4 0 7	2 0 2 2 2 1 2	2 3 4 2 4 2 0	1 2 0 0 0 0	0 0 1 1 1 0	28 19 22 20 22 14 29	
Strings* Patton* M. Le'afa* Hicks* Tolbert* Jacobs Wu Wright	3-10 2-4 1-6 2-5 2-9 0-1 3-8 2-2	0-5 0-0 0-2 2-5 0-2 0-0 1-5 2-2	4-5 1-4 1-2 2-3 0-1 0-0 0-0	7 4 1 0 2 2 2 2	1 1 3 4 5 2 1 0	10 5 3 8 4 0 7 6	2 0 2 2 2 2 1 2 0	2 3 4 2 4 2 0 1	1 2 0 0 0 0 0	0 0 1 1 1 0 0	28 19 22 20 22 14 29 3	
Strings* Patton* M. Le'afa* Hicks* Tolbert* Jacobs Wu Wright Fowler	3-10 2-4 1-6 2-5 2-9 0-1 3-8 2-2 1-1	0-5 0-0 0-2 2-5 0-2 0-0 1-5 2-2	4-5 1-4 1-2 2-3 0-1 0-0 0-0 0-0	7 4 1 0 2 2 2 2 1 1	1 1 3 4 5 2 1 0 3	10 5 3 8 4 0 7 6 2	2 0 2 2 2 1 2 0 0	2 3 4 2 4 2 0 1	1 2 0 0 0 0 0 0	0 0 1 1 1 0 0 0	28 19 22 20 22 14 29 3 12	
Strings* Patton* M. Le'afa* Hicks* Tolbert* Jacobs Wu Wright Fowler Martin	3-10 2-4 1-6 2-5 2-9 0-1 3-8 2-2 1-1	0-5 0-0 0-2 2-5 0-2 0-0 1-5 2-2 0-0 0-0	4-5 1-4 1-2 2-3 0-1 0-0 0-0 0-0 0-0	7 4 1 0 2 2 2 2 1 1 2 1	1 1 3 4 5 2 1 0 3 4	10 5 3 8 4 0 7 6 2	2 0 2 2 2 1 2 0 0	2 3 4 2 4 2 0 1 1	1 2 0 0 0 0 0 0	0 0 1 1 1 0 0 0	28 19 22 20 22 14 29 3 12	
Strings* Patton* M. Le'afa* Hicks* Tolbert* Jacobs Wu Wright Fowler Martin Perez Herrick Team	3-10 2-4 1-6 2-5 2-9 0-1 3-8 2-2 1-1 1-2	0-5 0-0 0-2 2-5 0-2 0-0 1-5 2-2 0-0 0-0 1-2	4-5 1-4 1-2 2-3 0-1 0-0 0-0 0-0 0-0 0-3 0-0	7 4 1 0 2 2 2 1 1 2	1 1 3 4 5 2 1 0 3 4 0	10 5 3 8 4 0 7 6 2 2 3	2 0 2 2 2 2 1 2 0 0	2 3 4 2 4 2 0 1 1 1 2	1 2 0 0 0 0 0 0 0	0 0 1 1 1 0 0 0 1	28 19 22 20 22 14 29 3 12 15	
Strings* Patton* M. Le'afa* Hicks* Tolbert* Jacobs Wu Wright Fowler Martin Perez Herrick	3-10 2-4 1-6 2-5 2-9 0-1 3-8 2-2 1-1 1-2	0-5 0-0 0-2 2-5 0-2 0-0 1-5 2-2 0-0 0-0 1-2	4-5 1-4 1-2 2-3 0-1 0-0 0-0 0-0 0-0 0-3 0-0 0-0	7 4 1 0 2 2 2 2 1 1 2 1	1 1 3 4 5 2 1 0 3 4 0	10 5 3 8 4 0 7 6 2 2 3	2 0 2 2 2 2 1 2 0 0	2 3 4 2 4 2 0 1 1 1 2	1 2 0 0 0 0 0 0 0	0 0 1 1 1 0 0 0 1 0	28 19 22 20 22 14 29 3 12 15	

Halftime: San Diego State 49, Sacramento State 14. FG%: San Diego State 47.5, Sacramento State 35.8. 3FG%: San Diego State 40.0, Sacramento State 26.1. FT%: San Diego State 77.8, Sacramento State 44.4. Officials: Mike Scyphers, Ed Crenshaw, Rick Batsell. Technicals: None.



### Game 6

#### San Diego State 75 Georgia 68

Nov. 24, 2017 ◆ Fullerton, Calif. Titan Gym ◆ Att.: 2,513

FULLERTON, Calif. - San Diego State rallied from a 12-point firsthalf deficit and defeated Georgia, 75-68, in the semifinals of the Wooden Legacy.

The Aztecs won by doing the little things, such as outrebounding the Bulldogs, 48-44, taking and making more free throws, and committing a season-low five turnovers. All of that, however, was not present during an opening-game run that saw Georgia jump out to a 16-4 lead nearly eight minutes into the game.

The Bulldogs led 6-0 before Trey Kell ended SDSU's 0-for-8 start from the field to begin the contest. On the Aztecs' second possession following the Kell bucket, Malik Pope was issued a foul and then a technical, giving him three personal fouls with 15:11 left. He did not return until the second half.

SDSU, meanwhile, plugged away without its leading scorer and rebounder, and went on a 7-0 run to get within five points. Georgia, however, answered with back-to-back threes to push its lead back to double figures.

The Aztecs later went on an 18-3 run to take a 31-27 lead with four minutes to go and eventually went into halftime down, 34-33.

The second half was a back-and-forth affair and the score was tied at 61 with 5:12 remaining after Matt Mitchell made two free throws. Georgia moved ahead, 64-63, on a trey by William Jackson II, but the Aztecs responded with a Pope tip-in and a Mitchell three. The four points were part of a larger 13-3 run that put SDSU ahead by eight in a game it won by seven.

Devin Watson had a team-high 16 points, Kell turned in 13 points and a game-high nine rebounds, and Mitchell finished with 13 points. Jalen McDaniels added a career-high 11 points and eight rebounds.

UGA	FG	3FG	FT	R	F	TP	Α	TO	В	S	MP
Maten*	4-15	1-5	8-8	7	3	17	0	5	1	2	32
Wilridge*	1-2	0-1	0-0	1	2	2	1	0	1	1	10
Hammonds*	1-5	0-2	0-0	5	2	2	0	1	0	0	20
Ogbeide*	2-6	0-0	3-4	7	3	7	2	0	0	0	17
Jackson II*	6-13	4-7	1-2	3	2	17	4	0	1	0	34
Harris	0-0	0-0	0-0	- 1	-1	0	1	-1	0	0	2
Parker	2-3	1-2	0-0	3	2	5	0	0	0	0	18
Crump	3-7	1-5	0-0	- 1	3	7	1	2	0	0	23
Diatta	0-1	0-0	0-0	3	-1	0	1	-1	0	0	12
Hightower	2-4	0-0	0-0	3	1	4	2	0	0	0	8
Claxton	3-7	1-2	0-3	7	2	7	0	2	3	0	24
Team				3							
Totals	24-63	8-241	2-17	44	22	68	12	12	6	3	200
SDSU	FG	3FG	FT	R	F	TP	Α	TO	В	S	MP
Mitchell*	4-11	1-5	4-4	2	3	13	0	2	0	0	27
Pope*	4-12	0-2	1-2	7	4	9	1	1	2	0	19
Rooks*	2-5	0-0	0-2	6	3	4	1	0	0	0	20
Watson*	5-12	1-4	5-5	4	0	16	4	1	0	0	36
Kell*	5-17	0-4	3-4	9	0	13	5	0	0	1	38
McDaniels	2-6	0-0	7-8	8	2	11	0	0	0	1	26
Schakel											
	1-2	1-2	0-0	3	3	3	1	- 1	0	0	15
Narain	1-2 0-0	1-2 0-0	0-0 0-0	3 0	3 0	3 0	1 0	1 0	0	0	15 1
Narain Hemsley				_	-	-		-	-	-	
	0-0	0-0	0-0	0	0	0	0	0	0	0	1

Halftime: Georgia 34, San Diego State 33. FG%: Georgia 38.1, San Diego State 34.2. 3FG%: Georgia 33.3, San Diego State 15.8. FT%: San Diego State 81.5, Georgia 70.6. Officials: Mike Greenstein, Chance Moore, Ken Ditty. Technicals: Georgia - Maten, San Diego State - Pope.



## Washington State 93 San Diego State 86

Nov. 26, 2017 ◆ Fullerton, Calif. Titan Gym ◆ Att.: 1,733

FULLERTON, Calif. - San Diego State fell short in its bid for a second Wooden Legacy championship, dropping a 93-86 decision in the title game to Washington State.

The Aztecs took a 73-64 lead after Matt Mitchell knocked down a three-pointer with 8:25 left in the second half, but the advantage soon evaporated. An 11-2 Cougar run buoyed by a trio of three-pointers, including a pair from Viont'e Daniels, leveled the score at 75.

The game was tied twice more, but only briefly, as Malachi Flynn made his first free throw to make it 79-79 and then converted the second with 3:58 to play. From there, Washington State scored five straight points to move ahead by six.

The Aztecs got to within three points on two different occasions in the final 1:23 only to have WSU answer with two points of its own each time to end the threat.

The first-half was a see-saw battle with Washington State taking threes on every other shot. Of WSU's 30 field-goal attempts, 16 were from behind the arc. Its effort, however, helped it take a 46-43 lead at halftime after it connected on eight treys.

As for the Aztecs, they struggled to shoot the three, making eight for the game, with six coming in the first half. Half of their threes came from SDSU's starting backcourt of Devin Watson and Trey Kell as both made a pair en route to 23 and 19 points, respectively. Watson added six assists and Kell had four steals.

San Diego State, however, suffered a pair of big blows, losing leading scorer and rebounder Malik Pope, and Kell to ankle injuries. Pope played 14 first-half minutes and was unavailable in the second. Kell, meanwhile, suffered his injury with 6:38 left in the game before returning with 3:58 to go. The Aztecs were up by five when Kell left the game and were down one when he returned.

WSU	FG	3FG	FT	R	F	TP	Α	TO	В	S	MP
Franks*	6-13	3-5	7-7	5	1	22	2	1	0	0	31
Bernstine*	4-6	0-0	0-0	6	1	8	1	2	1	0	17
Daniels*	2-3	2-3	2-2	4	4	8	3	1	0	1	35
Acquaah*	1-6	0-3	0-0	2	5	2	6	4	0	1	28
Flynn*	7-16	6-11	4-4	5	0	24	6	1	0	0	36
Pollard	6-8	0-0	4-4	3	2	16	1	1	0	0	21
Chidom	2-7	1-3	2-2	3	2	7	2	0	0	3	12
Skaggs	1-2	1-2	2-2	3	2	5	0	2	0	1	16
Hinson	0-1	0-1	1-4	2	0	1	0	1	0	0	4
Team				2							
Totals	29-621	3-282	2-25	35	17	93	21	13	1	6	200
SDSU	FG	3FG	FT	R	F	TP	A	TO	В	S	MP
SDSU Mitchell*	<b>FG</b> 3-10	<b>3FG</b> 2-6	<b>FT</b> 4-6	<b>R</b> 9	<b>F</b>	<b>TP</b> 12	<b>A</b>	<b>TO</b> 5	<b>B</b>	<b>S</b>	<u>MP</u> 28
										_	
Mitchell*	3-10	2-6	4-6	9	4	12	1	5	0	1	28
Mitchell* Pope*	3-10 2-3	2-6 0-0	4-6 0-0	9 1	4	12 4	1 0	5	0	1	28 14
Mitchell* Pope* Rooks*	3-10 2-3 2-2	2-6 0-0 0-0	4-6 0-0 0-0	9 1 4	4 2 0	12 4 4	1 0 0	5 0 0	0 1 0	1 0 0	28 14 10
Mitchell* Pope* Rooks* Watson*	3-10 2-3 2-2 8-20	2-6 0-0 0-0 2-7	4-6 0-0 0-0 5-8	9 1 4 4	4 2 0 4	12 4 4 23	1 0 0 6	5 0 0	0 1 0 0	1 0 0	28 14 10 37
Mitchell* Pope* Rooks* Watson* Kell*	3-10 2-3 2-2 8-20 7-16	2-6 0-0 0-0 2-7 2-6	4-6 0-0 0-0 5-8 3-5	9 1 4 4 5	4 2 0 4 2	12 4 4 23 19	1 0 0 6 3	5 0 0 1 2	0 1 0 0	1 0 0 1 4	28 14 10 37 35
Mitchell* Pope* Rooks* Watson* Kell* McDaniels	3-10 2-3 2-2 8-20 7-16 1-2	2-6 0-0 0-0 2-7 2-6 0-1	4-6 0-0 0-0 5-8 3-5 0-0	9 1 4 4 5	4 2 0 4 2 2	12 4 4 23 19 2	1 0 0 6 3 0	5 0 0 1 2	0 1 0 0 1	1 0 0 1 4 0	28 14 10 37 35 14
Mitchell* Pope* Rooks* Watson* Kell* McDaniels Schakel	3-10 2-3 2-2 8-20 7-16 1-2 2-4	2-6 0-0 0-0 2-7 2-6 0-1 2-4	4-6 0-0 0-0 5-8 3-5 0-0 0-0	9 1 4 4 5 1 7	4 2 0 4 2 2 3	12 4 4 23 19 2 6	1 0 0 6 3 0 2	5 0 0 1 2 1 2	0 1 0 0 1 0	1 0 0 1 4 0	28 14 10 37 35 14 26
Mitchell* Pope* Rooks* Watson* Kell* McDaniels Schakel Narain	3-10 2-3 2-2 8-20 7-16 1-2 2-4 5-6	2-6 0-0 0-0 2-7 2-6 0-1 2-4 0-1	4-6 0-0 0-0 5-8 3-5 0-0 0-0	9 1 4 4 5 1 7	4 2 0 4 2 2 3 4	12 4 4 23 19 2 6 10	1 0 0 6 3 0 2	5 0 0 1 2 1 2	0 1 0 0 1 0 0	1 0 0 1 4 0 1	28 14 10 37 35 14 26 18

Halftime: Washington State 46, San Diego State 43. FG%: Washington State 46.8, San Diego State 44.6. 3FG%: Washington State 46.4, San Diego State 26.7. FT%: Washington State 88.0, San Diego State 60.0. Officials: Mike Greenstein, Mike Scyphers, Michael Irving. Technicals: None.



### Game 8

#### San Diego State 66 San Diego 57

Nov. 30, 2017 ◆ San Diego, Calif. Jenny Craig Pavilion ◆ Att.: 4,536

SAN DIEGO - San Diego State, playing without two of its top six players, defeated San Diego, 66-57, at Jenny Craig Pavilion to notch its 11th win in its last 12 series meetings.

The Aztecs, who were without Max Montana and Trey Kell due to injuries, rode the back of Devin Watson. The junior guard knocked down all six of his shot attempts in the first half to lead SDSU offensively, while the defense collectively shut down the Toreros attack.

USD took a 7-6 lead with 16:11 left in the first half after Isaiah Pineiro connected on a jumper. After that, the Aztec defense forced the Toreros into missing eight straight shots before a Juwan Gray snapped San Diego's scoring drought. By then, the Aztecs were ahead, 13-8, and then responded by making USD miss an additional six shots in a row.

The Aztecs only led, 30-22, at halftime as a result of seven first-half turnovers, but it was their defense that stole the head-lines. SDSU limited USD to just 27.3-percent shooting, including a 2-for-15 effort from behind the three-point line, in the first half.

Despite its shooting woes, San Diego stuck with it and cut its deficit to four points on two different occasions, the last coming with 15:23 left in regulation. The Aztecs, however, answered with seven consecutive points to keep the Toreros at bay.

USD later trailed by nine points with just over 10 minutes to play, but that would be as close as it would get until the waning moments when it decided to send the Aztecs to the free-throw line.

With Montana out with a knee injury and Kell unable to go due to an ankle injury despite giving it a go during warm-ups, Watson scored a season-high 26 points to go with five steals. Matt Mitchell was a perfect 4-for-4 from the floor en route to 13 points and Jeremy Hemsley added 11 points in just his second start of the year.

<u>SDSU</u>	FG	3FG	FT	R	F_	TP	Α	TO	В	<u>S</u>	<u>MP</u>
Mitchell*	4-4	1-1	4-5	4	2	13	0	5	0	0	32
Pope*	3-9	0-0	0-1	9	1	6	2	6	4	2	32
Rooks*	2-5	0-0	2-3	7	1	6	2	2	2	0	17
Watson*	7-11	2-5	10-11	3	1	26	1	1	0	5	40
Hemsley*	4-7	0-2	3-6	3	3	11	0	1	0	0	32
McDaniels	1-1	0-0	0-0	2	2	2	0	1	0	0	8
Schakel	0-0	0-0	0-0	1	1	0	1	0	0	1	12
Narain	0-3	0-1	0-0	4	2	0	0	1	0	1	16
Gill-Caesar	0-5	0-2	2-2	2	0	2	0	0	1	0	11
Team				2							
Totals	21-45	3-11:	21-28	37	13	66	6	17	7	9	200
USD	FG	3FG	FT	R	F	TP	Α	TO	В	S	MP
USD Pineiro*	<b>FG</b> 8-18	<b>3FG</b> 2-6	FT 1-1	<b>R</b> 5	<b>F</b>	<b>TP</b> 19	<b>A</b>	<b>TO</b> 2	<b>B</b>	<b>S</b>	<b>MP</b> 30
Pineiro*	8-18	2-6	1-1	5	5	19	1	2	3	3	30
Pineiro* Floresca*	8-18 1-1	2-6 1-1	1-1 0-0	5 3	5	19 3	1	2	3 0	3	30 14
Pineiro* Floresca* Neubauer*	8-18 1-1 1-4	2-6 1-1 0-2	1-1 0-0 0-0	5 3 3	5 0 2	19 3 2	1 1 2	2 1 1	3 0 0	3 1 4	30 14 27
Pineiro* Floresca* Neubauer* Carter III*	8-18 1-1 1-4 4-11	2-6 1-1 0-2 2-8	1-1 0-0 0-0 2-2	5 3 3 1	5 0 2 3	19 3 2 12	1 1 2 2	2 1 1 2	3 0 0 0	3 1 4 1	30 14 27 32
Pineiro* Floresca* Neubauer* Carter III* Wright*	8-18 1-1 1-4 4-11 4-15	2-6 1-1 0-2 2-8 2-9	1-1 0-0 0-0 2-2 0-0	5 3 3 1 6	5 0 2 3 4	19 3 2 12 10	1 1 2 2 6	2 1 1 2 3	3 0 0 0	3 1 4 1 2	30 14 27 32 37
Pineiro* Floresca* Neubauer* Carter III* Wright* Williams	8-18 1-1 1-4 4-11 4-15 1-5	2-6 1-1 0-2 2-8 2-9 0-3	1-1 0-0 0-0 2-2 0-0 0-0	5 3 3 1 6	5 0 2 3 4 3	19 3 2 12 10 2	1 1 2 2 6 2	2 1 1 2 3 1	3 0 0 0 0	3 1 4 1 2 0	30 14 27 32 37 21
Pineiro* Floresca* Neubauer* Carter III* Wright* Williams Gray	8-18 1-1 1-4 4-11 4-15 1-5 2-4	2-6 1-1 0-2 2-8 2-9 0-3 0-1	1-1 0-0 0-0 2-2 0-0 0-0 1-2	5 3 3 1 6 0 3	5 0 2 3 4 3 2	19 3 2 12 10 2 5	1 1 2 2 6 2 0	2 1 1 2 3 1	3 0 0 0 0 0	3 1 4 1 2 0	30 14 27 32 37 21 16
Pineiro* Floresca* Neubauer* Carter III* Wright* Williams Gray Martinez	8-18 1-1 1-4 4-11 4-15 1-5 2-4 0-0	2-6 1-1 0-2 2-8 2-9 0-3 0-1 0-0	1-1 0-0 0-0 2-2 0-0 0-0 1-2 0-0	5 3 1 6 0 3	5 0 2 3 4 3 2	19 3 2 12 10 2 5 0	1 1 2 2 6 2 0 0	2 1 1 2 3 1 0	3 0 0 0 0 0	3 1 4 1 2 0 0	30 14 27 32 37 21 16

Halftime: San Diego State 30, San Diego 22. FG%: San Diego State 46.7, San Diego 37.7. 3FG%: San Diego State 27.3, San Diego 23.3. FT%: San Diego State 75.0, San Diego 57.1. Officials: Randy McCall, David Hall, Tony Padilla.



## Game 9

#### San Diego State 75 Bradley 52

Dec. 3, 2017 ◆ San Diego, Calif. Viejas Arena ◆ Att.: 11,102

SAN DIEGO - San Diego State used a stifling defense early in the game to pull away from Bradley in what ended in a 75-52 home win for the Aztecs in the Mountain West-Missouri Valley Challenge.

SDSU forced the Braves into missing nine of their first 10 fieldgoal attempts and built a 22-3 lead before Bradley could record its fourth and fifth points with 9:58 left in the first half.

The Aztecs led, 11-3, after BU's JoJo McGlaston made the first of two free-throw attempts. After that, Jalen McDaniels provided seven of SDSU's next 11 points, four coming off of two offensive rebounds and the other three coming on a trey.

Bradley cut into its deficit and trailed by 13 points with 1:44 to go before halftime, but San Diego State ultimately led, 37-23, at intermission

With the Braves within reasonable striking distance, SDSU ended all hope as play resumed. The Aztecs made four straight free throws and then received buckets from Kameron Rooks and Malik Pope to push their advantage to 22.

A McDaniels basket stretched SDSU's lead to 24 points with 13:27 left and Bradley answered to back-to-back three-pointers from Ryan Stipanovich to get within 18 points. That would be as close as the visitors would get as San Diego State enjoyed a 20-point margin the rest of the way.

McDaniels led the way for the Aztecs with a career-high 14 points and 12 rebounds. Pope and Jeremy Hemsley each added 13 points. Max Montana, meanwhile, played four minutes in his first game back from a knee injury suffered in the second game of the year.

BU	FG	3FG	FT	R	F	TP	Α	TO	В	S	MP
Thomas*	0-3	0-0	0-0	4	3	0	0	1	1	1	14
Bar*	2-3	0-0	0-0	1	1	4	1	2	0	0	16
Brown*	4-13	0-2	4-5	2	3	12	2	4	0	2	27
Lautier-Ogunley	/e* 3-3	1-1	0-0	0	2	7	1	1	0	0	15
Kennell*	1-6	1-4	0-0	2	3	3	0	0	0	0	19
Lundy	0-4	0-1	1-2	0	0	1	1	0	0	0	5
Childs	0-4	0-1	0-0	7	1	0	2	4	2	2	18
van Bree	3-6	2-4	0-0	2	4	8	0	1	1	0	17
Stipanovich	2-3	2-2	0-0	1	1	6	0	1	1	3	14
McGlaston	3-9	0-3	2-3	3	0	8	2	1	0	4	24
Barker	0-1	0-0	0-0	2	2	0	0	0	0	0	8
Hodgson	1-3	1-3	0-0	2	1	3	1	1	0	-1	23
Team				0							
Totals	19-58	7-21	7-10	26	21	52	10	16	5	13	200

SDSU	FG	3FG	FT	R	F	TP	Α	TO	В	S	MP
Mitchell*	1-4	1-2	2-2	6	0	5	-1	2	0	2	25
Pope*	3-6	0-0	7-8	6	2	13	-1	3	0	1	18
Rooks*	2-5	0-0	0-0	5	0	4	0	1	2	0	17
Watson*	3-11	1-4	2-4	3	1	9	2	4	0	1	34
Hemsley*	2-8	1-4	8-8	5	2	13	5	2	0	1	32
Sohikish	0-0	0-0	0-2	0	0	0	0	0	0	0	2
McDaniels	6-8	1-2	1-2	12	1	14	2	1	0	1	26
Montana	0-2	0-2	0-0	0	0	0	0	0	0	0	4
Schakel	0-2	0-2	2-2	1	4	2	0	0	0	0	17
Narain	4-5	0-0	1-1	4	2	9	2	2	0	2	15
Gill-Caesar	3-3	0-0	0-0	3	0	6	1	1	0	0	10
Team				2							
Totals	24-54	4-162	3-29	47	12	75	14	16	2	8	200

Halftime: San Diego State 37, Bradley 23. FG%: San Diego State 44.4, Bradley 32.8. 3FG%: Bradley 33.3, San Diego State 25.0. FT%: San Diego State 79.3, Bradley 70.0. Officials: Gerry Pollard, Kelly Self, Randy Heimerman. Technicals: None.



# California 63 San Diego State 62 Dec. 9, 2017 • San Diego, Calif. Viejas Arena • Att.: 11,381

SAN DIEGO - San Diego State rallied from a 14-point second-half deficit, but let the game slip away in the final minutes, falling to California at home, 63-62.

The Aztecs trailed by their largest margin with 16:53 left in the second half (48-34) and found themselves down, 53-40, with 13:10 to go in the game. A methodical comeback by SDSU, one that saw it outscore the Golden Bears, 18-3, over an 8:43 span, gave the home side a 58-56 lead with 4:27 to play.

California, which led by five points at halftime, halted the Aztec run with a pair of free throws to level the score, but Matt Mitchell scored his fifth consecutive point to get SDSU back in front. Both teams missed three-pointers on their next possessions, leading to Malik Pope making one of two free throws.

With the Aztecs up, 61-58, Mitchell stole the ball from Justice Sueing and Jeremy Hemsley wound up being fouled, sending the junior to the line. Hemsley, however, made just one of two tries and eight seconds later, Don Coleman completed a three-point play with 42 seconds left.

A turnover by Mitchell with 11 seconds to go forced SDSU to foul and Juhwan Harris-Dyson made both attempts to put the visitors ahead by one. Then with just under eight seconds left, Devin Watson raced down the court, handed the ball off to Hemsley, who missed from the top of three-point arc as time expired.

Pope, who scored San Diego State's first 13 points of the game, finished with a game-high 20 points and a team-best eight rebounds. Mitchell had 13 points and a career-high six assists, and Hemsley contributed 13 points off the bench.

SDSU welcomed back Trey Kell to the starting lineup after he missed two games due to an ankle injury. The guard, however, sustained a quad injury in the first half was limited to just three second-half minutes.

Sueina\*

FG 3FG FT R F TP A TO B S MP

5-10 2-4 0-0 6 3 12 0 3 1 4 34

				•	•		•	•	•	•	٠.
Lee*	3-4	0-0	0-0	3	5	6	2	2	1	1	25
McNeill*	3-5	2-3	2-2	0	4	10	1	1	0	1	26
Coleman*	6-15	0-1	7-9	7	4	19	5	4	0	3	40
Hamilton*	0-1	0-0	0-0	0	1	0	1	1	0	0	12
Harris-Dyson	1-1	0-0	2-2	2	0	4	0	0	0	0	9
Okoroh	4-10	0-0	1-2	10	4	9	1	4	0	2	33
Winston	0-1	0-1	0-0	0	0	0	0	0	0	0	6
Anticevich	0-2	0-2	3-4	4	0	3	0	0	0	0	15
Team				1				2			
Totals	22-49	4-111	5-19	33	21	63	10	17	2	11	200
SDSU	FG	3FG	FT	R	F	TP	Α	TO	В	S	MP
טנענ	10	310						10	ע		1411
Mitchell*	5-8	3-6	0-0	3	4	13	6	1	0	2	35
									_	_	_
Mitchell*	5-8	3-6	0-0	3	4	13	6	1	0	2	35
Mitchell* Pope*	5-8 7-11	3-6 1-2	0-0 5-6	3 8	4	13 20	6 1	1	0	2	35 36
Mitchell* Pope* Rooks*	5-8 7-11 0-1	3-6 1-2 0-0	0-0 5-6 0-0	3 8 2	4 3 1	13 20 0	6 1 1	1 3 0	0 2 0	2 2 0	35 36 8
Mitchell* Pope* Rooks* Watson*	5-8 7-11 0-1 0-6	3-6 1-2 0-0 0-6	0-0 5-6 0-0 2-2	3 8 2 4	4 3 1	13 20 0 2	6 1 1	1 3 0 3	0 2 0 0	2 2 0 1	35 36 8 31
Mitchell* Pope* Rooks* Watson* Kell*	5-8 7-11 0-1 0-6 1-6	3-6 1-2 0-0 0-6 1-4	0-0 5-6 0-0 2-2 0-0	3 8 2 4 0	4 3 1 1	13 20 0 2 3	6 1 1 1 3	1 3 0 3 2	0 2 0 0	2 2 0 1	35 36 8 31 18
Mitchell* Pope* Rooks* Watson* Kell* McDaniels	5-8 7-11 0-1 0-6 1-6 3-4	3-6 1-2 0-0 0-6 1-4 0-0	0-0 5-6 0-0 2-2 0-0 3-3	3 8 2 4 0 4	4 3 1 1 1 3	13 20 0 2 3 9	6 1 1 1 3	1 3 0 3 2 0	0 2 0 0 1	2 2 0 1 1 0	35 36 8 31 18 23
Mitchell* Pope* Rooks* Watson* Kell* McDaniels Montana	5-8 7-11 0-1 0-6 1-6 3-4 1-7	3-6 1-2 0-0 0-6 1-4 0-0 0-6	0-0 5-6 0-0 2-2 0-0 3-3 0-0	3 8 2 4 0 4 3	4 3 1 1 1 3 3	13 20 0 2 3 9	6 1 1 3 1 0	1 3 0 3 2 0 0	0 2 0 0 1 0	2 2 0 1 1 0 0	35 36 8 31 18 23 20
Mitchell* Pope* Rooks* Watson* Kell* McDaniels Montana Schakel	5-8 7-11 0-1 0-6 1-6 3-4 1-7 0-0	3-6 1-2 0-0 0-6 1-4 0-0 0-6 0-0	0-0 5-6 0-0 2-2 0-0 3-3 0-0 0-0	3 8 2 4 0 4 3 0	4 3 1 1 1 3 3 0	13 20 0 2 3 9 2 0	6 1 1 3 1 0 0	1 3 0 3 2 0 0	0 2 0 0 1 0 0	2 0 1 1 0 0	35 36 8 31 18 23 20 2
Mitchell* Pope* Rooks* Watson* Kell* McDaniels Montana Schakel Narain	5-8 7-11 0-1 0-6 1-6 3-4 1-7 0-0	3-6 1-2 0-0 0-6 1-4 0-0 0-6 0-0	0-0 5-6 0-0 2-2 0-0 3-3 0-0 0-0	3 8 2 4 0 4 3 0 0	4 3 1 1 3 3 0	13 20 0 2 3 9 2 0 0	6 1 1 3 1 0 0	1 3 0 3 2 0 0 0	0 2 0 0 1 0 0 0	2 2 0 1 1 0 0 0	35 36 8 31 18 23 20 2

Halftime: California 39, San Diego State 34. FG%: California 44.9, San Diego State 40.8. 3FG%: California 36.4, San Diego State 21.4. FT%: San Diego State 84.2, California 78.9. Officials: Chris Rastatter, Michael Irving, Keith Kimble. Technicals: None.



### Game 11

San Diego State 72
No. 12/15 Gonzaga 70
Dec. 21, 2017 + San Diego, Calif.
Viejas Arena + Att.: 12,414

SAN DIEGO - San Diego State returned to action after a 12-day lay-off and overwhelmed No. 12/15 Gonzaga early to post the 72-70 victory at Vieias Arena.

The Aztecs scored the game's first 11 points and never looked back in winning in wire-to-wire fashion. SDSU received three straight treys from Matt Mitchell, Devin Watson and Mitchell once again to move ahead, 9-0. Malik Pope capped the run with a jumper before the game was four minutes old.

The pace was rapid so much so that the first media timeout came with 11:27 left and the Aztecs up, 16-10. SDSU later pushed its lead to 22-10, before the Bulldogs closed the final eight minutes on a 13-3 run. At halftime, San Diego State found itself ahead, 25-23.

SDSU led by no more than four points for the first nine minutes of the second half and held onto a one-point lead on four different occasions. The Aztecs, however, had an answer in the form of a defensive stop or a basket.

San Diego State created some breathing room when Jeremy Hemsley hit one of his two three-pointers with just under 11 minutes to play. The bucket was a part of a 9-3 spurt that helped the Aztecs extend their lead to seven.

SDSU later led by eight, but withstood two more Gonzaga runs, both of which got the Bulldogs to within two points, once with 2:26 to go and the other with 1:36 left.

The latter was answered by Trey Kell, who did not get a full practice in during the 12-day break due to a thigh bruise. The senior scored four consecutive points and Mitchell added a pair of free throws to put the home side ahead, 68-60, with 37 seconds left.

Gonzaga made a trio of threes and a free throw to close out the game, but SDSU made four of its last five from the charity stripe to emerge with the win.

GU	FG	3FG	FT	R	F	TP	Α	TO	В	S	MP
Williams*	4-8	1-1	3-6	15	4	12	2	1	4	1	35
Tillie*	3-6	1-3	0-0	5	5	7	3	4	4	1	25
Melson*	3-12	1-5	1-2	6	5	8	3	2	0	1	34
Perkins*	1-7	1-6	2-4	1	5	5	7	6	0	0	37
Norvell, Jr.*	9-18	4-11	0-0	4	3	22	1	2	0	0	33
Wade	1-1	1-1	0-0	0	0	3	0	0	0	0	0+
Larsen	0-0	0-0	0-0	3	0	0	0	0	1	0	3
Hachimura	4-7	0-2	5-5	5	1	13	1	1	1	1	19
Jones	0-0	0-0	0-0	0	0	0	0	0	0	0	5
Kispert	0-0	0-0	0-0	1	0	0	0	0	0	1	9
Team				1							
Totals	25-59	9-291	1-17	41	23	70	17	16	10	5	200
SDSU	FG	3FG	FT	R	F	TP	A	TO	В	s	MP
SDSU Mitchell*	<b>FG</b> 4-12	<b>3FG</b> 3-8	<b>FT</b> 4-5	<b>R</b> 5	<b>F</b>	<b>TP</b>	<b>A</b> 2	<b>TO</b> 2	<b>B</b>	<b>S</b>	<u>MP</u> 36
								_	_	_	
Mitchell*	4-12	3-8	4-5	5	1	15	2	2	1	1	36
Mitchell* Pope*	4-12 4-10	3-8 1-3	4-5 0-0	5 6	1 2	15 9	2	2	1	1	36 21
Mitchell* Pope* Rooks*	4-12 4-10 1-1	3-8 1-3 0-0	4-5 0-0 0-0	5 6 3	1 2 3	15 9 2	2 1 0	2 2 0	1 0 0	1 1 0	36 21 13
Mitchell* Pope* Rooks* Watson*	4-12 4-10 1-1 3-12	3-8 1-3 0-0 1-4	4-5 0-0 0-0 3-3	5 6 3 1	1 2 3 0	15 9 2 10	2 1 0 3	2 2 0 1	1 0 0 0	1 1 0	36 21 13 28
Mitchell* Pope* Rooks* Watson* Hemsley*	4-12 4-10 1-1 3-12 2-5	3-8 1-3 0-0 1-4 2-3	4-5 0-0 0-0 3-3 0-0	5 6 3 1	1 2 3 0 2	15 9 2 10 6	2 1 0 3 3	2 2 0 1	1 0 0 0	1 1 0 1	36 21 13 28 25
Mitchell* Pope* Rooks* Watson* Hemsley* Kell	4-12 4-10 1-1 3-12 2-5 3-7	3-8 1-3 0-0 1-4 2-3 0-2	4-5 0-0 0-0 3-3 0-0 8-10	5 6 3 1 1 4	1 2 3 0 2 3	15 9 2 10 6 14	2 1 0 3 3 4	2 2 0 1 1 2	1 0 0 0 0	1 0 1 1 1	36 21 13 28 25 25
Mitchell* Pope* Rooks* Watson* Hemsley* Kell McDaniels	4-12 4-10 1-1 3-12 2-5 3-7 5-8	3-8 1-3 0-0 1-4 2-3 0-2 0-0	4-5 0-0 0-0 3-3 0-0 8-10 5-6	5 6 3 1 1 4 10	1 2 3 0 2 3 1	15 9 2 10 6 14 15	2 1 0 3 3 4 1	2 2 0 1 1 2 0	1 0 0 0 0 0	1 0 1 1 1 2	36 21 13 28 25 23 28
Mitchell* Pope* Rooks* Watson* Hemsley* Kell McDaniels Montana	4-12 4-10 1-1 3-12 2-5 3-7 5-8 0-4	3-8 1-3 0-0 1-4 2-3 0-2 0-0 0-2	4-5 0-0 0-0 3-3 0-0 8-10 5-6 1-2	5 6 3 1 1 4 10 3	1 2 3 0 2 3 1 4	15 9 2 10 6 14 15	2 1 0 3 3 4 1 0	2 2 0 1 1 2 0 0	1 0 0 0 0 0	1 0 1 1 1 2	36 21 13 28 25 23 28 18

Halftime: San Diego State 25, Gonzaga 23. FG%: Gonzaga 42.4, San Diego State 36.1. 3FG%: Gonzaga 31.0, San Diego State 30.4. FT%: San Diego State 80.8, Gonzaga 64.7. Officials: David Hall, Randy McCall, Eric Curry. Technicals: Gonzaga - Williams, San Diego State - Mitchell.



## Game 12

Wyoming 82
San Diego State 69
Dec. 27, 2017 + Laramie, Wyo.
Arena-Auditorium + Att.: 4,823

LARAMIE, Wyo. - San Diego State allowed Wyoming to shoot 55.2 percent from the field in the second half, including a 7-for-12 performance from three-point distance, which helped the Cowboys erase a three-point halftime deficit and turn it into an 82-69 home win

Wyoming received a huge performance from Hayden Dalton, who hurt the Aztecs nearly every time he touched the ball. The forward scored 36 points on 10-of-17 shooting and an 11-for-14 effort from the charity stripe to go with 15 rebounds, five assists, two blocked shots and one steal in 37 minutes. In the first half alone, he had 17 points and seven assists.

Despite the impressive showing by Dalton, the Aztecs managed to lead, 40-37, at halftime thanks to Malik Pope and a solid team defensive effort. Pope had 13 points and six rebounds at intermission, and the defense held the Cowboys to 36.7 percent shooting and a 5-for-17 performance from behind the arc. In fact, SDSU forced Wyoming into missing nine of its final 10 three-point shots to end the half.

Things, however, changed once play resumed. As cold as the Cowboys were to end the half, they were the opposite in the second period, hitting seven of their first 11 threes. SDSU, which led by five points with 17:03 left, all of sudden found itself down, 71-57, with 9:54 to play.

Wyoming later led by as many as 19 points before the final media timeout and ultimately settled for the 13-point victory.

Pope led SDSU with a season-high 21 points on a career-best 10 made field goals. Devin Watson added 13 points and Matt Mitchell for the third straight game made three treys en route to 11 points. Jalen McDaniels, meanwhile, pulled down a team-high 10 rebounds in his first career start.

FT R F TP A TO B S MP

SDSU

Team

Totals

3030		<u> </u>						<u></u>			
McDaniels*	3-6	0-0	0-0	10	4	6	1	1	0	1	27
Mitchell*	3-7	3-6	2-3	6	4	11	1	3	0	1	30
Pope*	10-22	0-4	1-3	9	1	21	0	3	1	1	35
Watson*	4-8	3-4	2-2	1	2	13	4	1	0	1	32
Kell*	2-9	0-1	3-4	6	1	7	1	3	0	2	36
Montana	0-3	0-3	0-0	2	3	0	0	1	0	0	11
Schakel	1-2	1-2	0-0	0	4	3	0	0	1	0	12
Gill-Caesar	2-4	2-4	0-1	2	2	6	0	2	0	0	14
Rooks	0-0	0-0	2-2	0	1	2	0	0	0	0	3
Team				4							
Totals	25-61	9-24	10-15	40	22	69	7	14	2	6	200
UW	FG	3FG	FT	R	F	TP	Α	TO	В	s	MP
UW Herndon*	<b>FG</b> 3-7	<b>3FG</b>	<b>FT</b>	<u>R</u>	<b>F</b> 2	<b>TP</b>	<b>A</b>	<b>TO</b>	<b>B</b>	<b>S</b>	<u>MP</u> 36
									_	_	
Herndon*	3-7	1-4	1-2	6	2	8	1	1	0	1	36
Herndon* Dalton*	3-7 10-17	1-4 5-9	1-2 11-14	6	2	8 36	1 5	1	0	1	36 37
Herndon* Dalton* James*	3-7 10-17 4-13	1-4 5-9 0-4	1-2 11-14 1-1	6 15 2	2 2 1	8 36 9	1 5 0	1 3 0	0 2 0	1 1 0	36 37 25
Herndon* Dalton* James* Kelley*	3-7 10-17 4-13 5-8	1-4 5-9 0-4 4-6	1-2 11-14 1-1 0-0	6 15 2 2	2 2 1 3	8 36 9 14	1 5 0 1	1 3 0 2	0 2 0 0	1 1 0	36 37 25 24
Herndon* Dalton* James* Kelley* Maldonado*	3-7 10-17 4-13 5-8 2-5	1-4 5-9 0-4 4-6 0-0	1-2 11-14 1-1 0-0 2-2	6 15 2 2 6	2 2 1 3 2	8 36 9 14 6	1 5 0 1 4	1 3 0 2 1	0 2 0 0	1 1 0 1	36 37 25 24 30
Herndon* Dalton* James* Kelley* Maldonado* Redding	3-7 10-17 4-13 5-8 2-5 0-0	1-4 5-9 0-4 4-6 0-0 0-0	1-2 11-14 1-1 0-0 2-2 1-2	6 15 2 2 6	2 2 1 3 2 2	8 36 9 14 6	1 5 0 1 4	1 3 0 2 1	0 2 0 0 0	1 0 1 1 0	36 37 25 24 30 16
Herndon* Dalton* James* Kelley* Maldonado* Redding Moemeka	3-7 10-17 4-13 5-8 2-5 0-0 0-0	1-4 5-9 0-4 4-6 0-0 0-0	1-2 11-14 1-1 0-0 2-2 1-2 0-0	6 15 2 2 6 1	2 2 1 3 2 2	8 36 9 14 6 1	1 5 0 1 4 1	1 3 0 2 1 1	0 2 0 0 0 0	1 0 1 1 0 0	36 37 25 24 30 16 4
Herndon* Dalton* James* Kelley* Maldonado* Redding Moemeka Aka Gorski	3-7 10-17 4-13 5-8 2-5 0-0 0-0 2-8	1-4 5-9 0-4 4-6 0-0 0-0 0-0 2-6	1-2 11-14 1-1 0-0 2-2 1-2 0-0 0-0	6 15 2 2 6 1 1	2 2 1 3 2 2 0	8 36 9 14 6 1 0 6	1 5 0 1 4 1 0 2	1 3 0 2 1 1 0	0 2 0 0 0 0 0	1 1 0 1 1 0 0	36 37 25 24 30 16 4 21

Halftime: San Diego State 40, Wyoming 37. FG%: Wyoming, 45.8, San Diego State 41.0. 3FG%: Wyoming 41.4, San Diego State 37.5. FT%: Wyoming 72.7, San Diego State 66.7. Officials: Verne Harris, Chris Rastatter, Kipp Kissinger. Technicals: San Diego State - Gill-Caesar, Wyoming - Dalton.

27-5912-2916-22



#### San Diego State 79 Utah State 59

Dec. 30, 2017 ◆ San Diego, Calif. Viejas Arena ◆ Att.: 12,414

SAN DIEGO - Juniors Devin Watson (15) and Max Montana (14) paced four San Diego State players with at least 13 points as the Aztecs defeated Utah State for a 10th consecutive time, 79-59.

San Diego State never trailed in handing the Aggies their worst loss of the season and tied the largest margin of victory for the Aztecs in a regular-season game against Utah State.

The Aztecs had comfortable advantages in rebounds (36-27) and turnovers (10-19) in improving to 6-1 at home and 1-1 in Mountain West Conference play this season.

In the first half, the Aztecs used an aggressive defense to get Utah Sate out of its half court execution game. SDSU forced 13 first half miscues by the Aggies and enjoyed a 17-0 lead in points off of turnovers after 20 minutes.

Having built a 14-point halftime advantage, the Aztecs remained in complete control in the second half and did not have a lead of less than 10 points in the final 23 minutes of the contest.

Watson reached double figures for the second game in a row and the ninth time this season with 15 points.

Montana snapped out of an O-for-15 three-point field goal slump by connecting on three treys en route to 14 points.

Senior Malik Pope scored nine or more points for a fifth straight game, tallying 13 points and pulling down seven rebounds.

True freshman Jalen McDaniels continued his stellar play with 13 points and eight rebounds. He led the team on the galss for a third consecutive game and has averaged 8.8 boards in his last five contests.

FG 3FG

IISII

FT R F TP A TO B S MP

SDSU

030	10	310				- 11	<u> </u>	10	ע		IVI
Taylor*	0-1	0-0	0-0	4	1	0	2	1	1	0	19
Brown Jr.*	2-5	0-2	0-0	1	5	4	0	1	0	1	19
McEwen*	5-14	3-8	2-2	7	1	15	0	4	0	0	33
Merrill*	7-10	4-7	0-0	2	3	18	1	2	0	1	29
Brito*	0-1	0-1	0-0	1	1	0	3	1	0	1	27
Isby	5-10	1-3	4-5	3	2	15	0	4	1	0	27
Ainge	0-1	0-0	0-0	0	0	0	0	0	0	0	4
Pearre	0-0	0-0	0-0	0	1	0	0	1	0	0	7
Dargenton	1-2	0-0	2-2	4	1	4	4	4	3	0	22
Henson	1-4	1-3	0-0	3	4	3	0	1	1	0	12
Porter	0-0	0-0	0-0	0	0	0	0	0	0	0	1
Team				2							
Totals	21-48	9-24	8-9	27	19	59	10	19	6	3	200
SDSU	FG	3FG	FT	R	F	TP	A	TO	В	S	MP
SDSU McDaniels*	<b>FG</b> 3-6	<b>3FG</b> 0-0	<b>FT</b> 7-8	<b>R</b>	<b>F</b>	<b>TP</b>	<b>A</b>	<b>TO</b>	<b>B</b>	<b>S</b>	<u>MP</u> 26
McDaniels*											
McDaniels* Mitchell*	3-6	0-0	7-8	8	1	13	1	1	1	0	26
McDaniels*	3-6 1-7	0-0 0-3	7-8 0-2	8	1 2	13 2	1 2	1	1 0	0	26 29
McDaniels* Mitchell* Pope*	3-6 1-7 5-11	0-0 0-3 0-1	7-8 0-2 3-4	8 3 7	1 2 1	13 2 13	1 2 2	1 1 3	1 0 0	0 2 2	26 29 27
McDaniels* Mitchell* Pope* Watson*	3-6 1-7 5-11 6-12	0-0 0-3 0-1 3-6	7-8 0-2 3-4 0-0	8 3 7 3	1 2 1 0	13 2 13 15	1 2 2 1	1 1 3 0	1 0 0 0	0 2 2 1	26 29 27 28
McDaniels* Mitchell* Pope* Watson* Kell*	3-6 1-7 5-11 6-12 3-6	0-0 0-3 0-1 3-6 1-2	7-8 0-2 3-4 0-0 0-0	8 3 7 3 3	1 2 1 0	13 2 13 15 7	1 2 2 1 2	1 1 3 0	1 0 0 0	0 2 2 1	26 29 27 28 30
McDaniels* Mitchell* Pope* Watson* Kell* Sohikish	3-6 1-7 5-11 6-12 3-6 0-0	0-0 0-3 0-1 3-6 1-2 0-0	7-8 0-2 3-4 0-0 0-0 0-0	8 3 7 3 3	1 2 1 0 1	13 2 13 15 7 0	1 2 2 1 2 0	1 1 3 0 1	1 0 0 0 0	0 2 2 1 1 0	26 29 27 28 30
McDaniels* Mitchell* Pope* Watson* Kell* Sohikish	3-6 1-7 5-11 6-12 3-6 0-0 4-9	0-0 0-3 0-1 3-6 1-2 0-0 3-6	7-8 0-2 3-4 0-0 0-0 0-0 3-4	8 3 7 3 3 0 2	1 2 1 0 1 0 2	13 2 13 15 7 0 14	1 2 2 1 2 0	1 1 3 0 1 0	1 0 0 0 0 0	0 2 2 1 1 0 0	26 29 27 28 30 1
McDaniels* Mitchell* Pope* Watson* Kell* Sohikish Monatna Schakel	3-6 1-7 5-11 6-12 3-6 0-0 4-9 1-5	0-0 0-3 0-1 3-6 1-2 0-0 3-6 0-3	7-8 0-2 3-4 0-0 0-0 0-0 3-4 0-0	8 3 7 3 3 0 2 2	1 2 1 0 1 0 2	13 2 13 15 7 0 14 2	1 2 2 1 2 0 1 0	1 1 3 0 1 0	1 0 0 0 0 0	0 2 2 1 1 0 0	26 29 27 28 30 1 17
McDaniels* Mitchell* Pope* Watson* Kell* Sohikish Monatna Schakel Hemsley	3-6 1-7 5-11 6-12 3-6 0-0 4-9 1-5 4-5	0-0 0-3 0-1 3-6 1-2 0-0 3-6 0-3 1-2	7-8 0-2 3-4 0-0 0-0 0-0 3-4 0-0	8 3 7 3 3 0 2 2 0	1 2 1 0 1 0 2 0 2	13 2 13 15 7 0 14 2 9	1 2 2 1 2 0 1 0 4	1 1 3 0 1 0 1 0 2	1 0 0 0 0 0 0	0 2 2 1 1 0 0 0	26 29 27 28 30 1 17 11

Halftime: San Diego State 43, Utah State 29. FG%: San Diego State 44.6, Utah State 43.8. 3FG%: Utah State 37.5, San Diego State 34.8. FT%: Utah State 88.9, San Diego State 65.0. Officials: Mike Scyphers, Shawn Leigh, Rick O'Neill. Technicals: None.



### Game 14

#### San Diego State 77 Colorado State 68

Jan. 2, 2018 ◆ Fort Collins, Colo. Moby Arena ◆ Att.: 3,020

FORT COLLINS, Colo. - San Diego State used timely baskets and hot shooting in the second half to pull away from home-standing Colorado State, 77-68, at Moby Arena.

The Aztecs shot 60.0 percent in the second half, including 60.0 percent from behind the three-point arc, to help aid 11 miscues in the final 20 minutes

The 11 turnovers led to SDSU giving away an eight-point lead and the Rams moved out front, 61-60, with 5:35 left. Jalen McDaniels, however, scored on a layup and Jordan Schakel knocked down a trey on the Aztecs' next possession to give the visitors a four-point lead.

Later, Trey Kell gave SDSU a five-point cushion with a jumper and then provided the Aztecs their next points, this time a threepointer to put San Diego State ahead, 71-66, with 1:14 to go.

CSU's last effort translated into a J.D. Paige bucket to bring the Rams to within three points with 58 seconds to play. Malik Pope, however, made a jump hook to extend the Aztecs' lead and Colorado State would get no closer.

McDaniels led San Diego State with a career-high 19 points and pulled down a game-high 10 rebounds. The redshirt freshman made 8-of-11 from the field and added two steals in 29 minutes.

Jeremy Hemlsey came off the bench to provide 13 points after he made all three of his three-point attempts. Kell and Devin Watson each scored 11 points and between the two of them, had nine of SDSU's 15 assists.

Paige led Colorado State with 22 points. Anthony Bonner added 13 points and Prentiss Nixon scored 11 for a Rams side that trailed at halftime, 34-31.

FT R F TP A TO B S MP

wchanieis	Ö-11	U-U	3-4	10	3	19	U	U	U	Z	29
Mtichell*	2-6	1-2	4-4	6	3	9	3	2	0	1	26
Pope*	3-7	0-0	2-4	9	3	8	-1	4	3	1	30
Watson*	4-6	2-4	1-1	2	2	11	5	4	0	2	26
Kell*	4-13	1-5	2-3	6	1	11	4	5	0	1	33
Montana	1-4	1-4	0-0	1	3	3	-1	0	0	1	16
Schakel	1-3	1-2	0-0	5	1	3	0	0	0	0	15
Hemsley	5-8	3-3	0-2	1	0	13	1	1	0	0	19
Rooks	0-0	0-0	0-0	1	0	0	0	0	0	0	6
Team				4							
Totals	28-58	9-201	2-18	45	16	77	15	16	3	8	200
CSU	FG	3FG	FT	R	F	TP	A	TO_	В	S	MP
CSU Bob*	FG 2-2	3FG 1-1	2-2	<u>R</u> 8	<b>F</b> 2	<u>TP</u> 7		<u>TO</u>	<b>B</b>	<u>S</u>	<u>MP</u> 23
									_	_	
Bob*	2-2	1-1	2-2	8	2	7	4	4	0	2	23
Bob* Carvacho*	2-2 2-3	1-1 0-0	2-2 2-4	8 7	2	7 6	4	4	0	2	23 28
Bob* Carvacho* Nixon*	2-2 2-3 4-17	1-1 0-0 1-5	2-2 2-4 2-2	8 7 4	2 5 4	7 6 11	4 3 0	4 0 1	0 2 1	3	23 28 32
Bob* Carvacho* Nixon* Bonner*	2-2 2-3 4-17 5-9	1-1 0-0 1-5 3-4	2-2 2-4 2-2 0-2	8 7 4 2	2 5 4 0	7 6 11 13	4 3 0 2	4 0 1	0 2 1 0	2 3 1 2	23 28 32 38
Bob* Carvacho* Nixon* Bonner* Paige*	2-2 2-3 4-17 5-9 9-18	1-1 0-0 1-5 3-4 3-7	2-2 2-4 2-2 0-2 1-3	8 7 4 2 1	2 5 4 0 3	7 6 11 13 22	4 3 0 2 1	4 0 1 1 3	0 2 1 0 0	2 3 1 2	23 28 32 38 35
Bob* Carvacho* Nixon* Bonner* Paige* Mitchell	2-2 2-3 4-17 5-9 9-18 0-1	1-1 0-0 1-5 3-4 3-7 0-0	2-2 2-4 2-2 0-2 1-3 2-2	8 7 4 2 1 2	2 5 4 0 3	7 6 11 13 22 2	4 3 0 2 1	4 0 1 1 3	0 2 1 0 0	2 3 1 2 1	23 28 32 38 35 13
Bob* Carvacho* Nixon* Bonner* Paige* Mitchell Jenkins	2-2 2-3 4-17 5-9 9-18 0-1 1-4	1-1 0-0 1-5 3-4 3-7 0-0 0-1	2-2 2-4 2-2 0-2 1-3 2-2 0-0	8 7 4 2 1 2 4	2 5 4 0 3 1	7 6 11 13 22 2 2	4 3 0 2 1 1 0	4 0 1 1 3 1 0	0 2 1 0 0 0	2 3 1 2 1 1 0	23 28 32 38 35 13
Bob* Carvacho* Nixon* Bonner* Paige* Mitchell Jenkins Berwick James Team	2-2 2-3 4-17 5-9 9-18 0-1 1-4 0-0	1-1 0-0 1-5 3-4 3-7 0-0 0-1 0-0	2-2 2-4 2-2 0-2 1-3 2-2 0-0 0-0 1-2	8 7 4 2 1 2 4 0 3	2 5 4 0 3 1 0 1 4	7 6 11 13 22 2 2 2	4 3 0 2 1 1 0 0	4 0 1 1 3 1 0 0 0	0 2 1 0 0 0 0 0 0	2 3 1 2 1 1 0 0	23 28 32 38 35 13 12 1
Bob* Carvacho* Nixon* Bonner* Paige* Mitchell Jenkins Berwick James	2-2 2-3 4-17 5-9 9-18 0-1 1-4 0-0	1-1 0-0 1-5 3-4 3-7 0-0 0-1 0-0	2-2 2-4 2-2 0-2 1-3 2-2 0-0 0-0 1-2	8 7 4 2 1 2 4 0 3	2 5 4 0 3 1 0	7 6 11 13 22 2 2 2	4 3 0 2 1 1 0 0	4 0 1 1 3 1 0 0	0 2 1 0 0 0 0 0 0	2 3 1 2 1 1 0 0	23 28 32 38 35 13 12

Halftime: San Diego State 34, Colorado State 31. FG%: San Diego State 48.3, Colorado State 40.3. 3FG%: San Diego State 45.0, Colorado State 42.1. FT%: San Diego State 66.7, Colorado State 58.8. Officials: David Hall, John Higgins, Rick Randall. Technicals: San Diego State - Pope.



## Game 15

San Diego State 85 San José State 49

Jan. 9, 2018 ◆ San Diego, Calif. Viejas Arena ◆ Att.: 11,761

SAN DIEGO - San Diego State used a 16-2 second-half-opening run to break open what was a nine-point halftime lead to ultimately defeat visiting San José State, 85-49, at Viejas Arena.

The Aztecs' 16-2 outburst was a part of a larger 26-4 run that spanned the final 4:31 of the first half and the first 5:11 of the second period. The Spartans cut SDSU's lead to 22-21 only to have Jalen McDaniels make the second of three straight baskets to put the home side in front by one.

The McDaniels dunk sparked a 10-2 first-half-ending spurt that put San Diego State out in front, 32-23, at intermission. SJSU answered by scoring on its first possession once play resumed before succumbing to the Aztec full-court press and giving up 16 straight points, the last of which came on a Malik Pope trey. At this point, San Diego State enjoyed a 48-25 lead with 14:49 to go.

The Aztecs pushed their lead to as many as 40 twice down the stretch before settling for the 36-point win, which was their second-largest margin of victory in Mountain West history.

Pope led a balanced San Diego State attack with a game-hightying 17 points on 8-of-10 shooting. Max Montana hit a flurry of three-pointers late to also finish with 17 points. Junior classmate Devin Watson put up 15 points and six assists, and McDaniels chipped with 13 points, a team-high seven rebounds and a game-high four steals. Trey Kell, meanwhile, added a career-high-tying seven assists.

As a team, SDSU held the Spartans to just 30.8 percent from the field, which included a 1-for-11 performance from three-point range. Keith Fisher led SJSU with 14 points, but Ryan Welage, the team's leading scorer, had just eight points on 3-for-14 shooting.

SJSU	FG	3FG	FT	R	F	TP	Α	TO	В	S	MP
Fisher*	4-11	0-0	6-6	7	3	14	1	2	0	1	32
Welage*	3-14	0-3	2-2	8	0	8	1	0	1	0	35
Chastain*	2-4	1-1	1-2	6	1	6	0	2	0	1	26
Nichols*	0-5	0-2	2-2	3	2	2	0	3	0	0	13
Baumann*	0-3	0-2	2-3	1	0	2	0	1	0	0	18
Carlisle	1-2	0-0	0-0	1	0	2	0	1	0	2	-11
Simmons	0-0	0-0	0-0	0	2	0	0	2	0	0	9
Barry	1-3	0-0	0-1	3	0	2	0	0	0	0	12
James	0-0	0-0	0-0	1	1	0	1	1	0	1	13
Mitchell	1-2	0-1	1-2	0	0	3	0	1	0	0	10
Hillsman	4-8	0-2	2-5	3	3	10	1	3	0	1	21
Team				2				2			
Totals	16-52	1-111	6-23	35	12	49	4	18	1	6	200
SDSU	FG	3FG	FT	R	F	TP	A	TO	В	S	MP
SDSU McDaniels*	<b>FG</b> 6-8	<b>3FG</b> 0-2	<b>FT</b> 1-2	<b>R</b> 7	<b>F</b>	<b>TP</b>	<b>A</b>	<b>TO</b>	<b>B</b>	<b>S</b>	MP 23
McDaniels* Mitchell*	6-8 3-9	0-2 1-6	1-2 0-0	7 4		13 7	1 2	0 2	2	4	23 26
McDaniels*	6-8	0-2	1-2	7	2	13	1	0	2	4	23
McDaniels* Mitchell* Pope* Watson*	6-8 3-9	0-2 1-6	1-2 0-0	7 4 4 4	2	13 7	1 2	0 2	2	4	23 26
McDaniels* Mitchell* Pope* Watson* Kell*	6-8 3-9 8-10	0-2 1-6 1-1 0-2 1-2	1-2 0-0 0-0 3-3 0-0	7 4 4 4 5	2 5 0 3 0	13 7 17 15 5	1 2 1 6 7	0 2 1 2 1	2 0 2 0 1	4 1 0 0	23 26 28 23 29
McDaniels* Mitchell* Pope* Watson*	6-8 3-9 8-10 6-9	0-2 1-6 1-1 0-2	1-2 0-0 0-0 3-3	7 4 4 4	2 5 0 3	13 7 17 15	1 2 1 6	0 2 1 2	2 0 2 0	4 1 0 0	23 26 28 23
McDaniels* Mitchell* Pope* Watson* Kell* Sohikish Montana	6-8 3-9 8-10 6-9 2-4	0-2 1-6 1-1 0-2 1-2	1-2 0-0 0-0 3-3 0-0	7 4 4 4 5	2 5 0 3 0	13 7 17 15 5	1 2 1 6 7	0 2 1 2 1	2 0 2 0 1	4 1 0 0	23 26 28 23 29
McDaniels* Mitchell* Pope* Watson* Kell* Sohikish	6-8 3-9 8-10 6-9 2-4 1-1	0-2 1-6 1-1 0-2 1-2 0-0	1-2 0-0 0-0 3-3 0-0 0-0	7 4 4 4 5 0	2 5 0 3 0	13 7 17 15 5 2	1 2 1 6 7 0	0 2 1 2 1 0	2 0 2 0 1	4 1 0 0 0	23 26 28 23 29 2
McDaniels* Mitchell* Pope* Watson* Kell* Sohikish Montana	6-8 3-9 8-10 6-9 2-4 1-1 6-10	0-2 1-6 1-1 0-2 1-2 0-0 3-7	1-2 0-0 0-0 3-3 0-0 0-0 2-2	7 4 4 4 5 0 4	2 5 0 3 0 1	13 7 17 15 5 2 17	1 2 1 6 7 0	0 2 1 2 1 0	2 0 2 0 1 0	4 1 0 0 0 1	23 26 28 23 29 2 16
McDaniels* Mitchell* Pope* Watson* Kell* Sohikish Montana Schakel	6-8 3-9 8-10 6-9 2-4 1-1 6-10 2-7	0-2 1-6 1-1 0-2 1-2 0-0 3-7 2-4	1-2 0-0 0-0 3-3 0-0 0-0 2-2 0-0	7 4 4 4 5 0 4 5	2 5 0 3 0 1 0 4	13 7 17 15 5 2 17 6	1 2 1 6 7 0 1 2	0 2 1 2 1 0 0	2 0 2 0 1 0 0	4 1 0 0 0 1 0 2	23 26 28 23 29 2 16 19
McDaniels* Mitchell* Pope* Watson* Kell* Sohikish Montana Schakel Narain	6-8 3-9 8-10 6-9 2-4 1-1 6-10 2-7 0-0	0-2 1-6 1-1 0-2 1-2 0-0 3-7 2-4 0-0	1-2 0-0 0-0 3-3 0-0 0-0 2-2 0-0	7 4 4 5 0 4 5	2 5 0 3 0 1 0 4 2	13 7 17 15 5 2 17 6 0	1 2 1 6 7 0 1 2	0 2 1 2 1 0 0	2 0 2 0 1 0 0 0	4 1 0 0 0 1 0 2	23 26 28 23 29 2 16 19 4
McDaniels* Mitchell* Pope* Watson* Kell* Sohikish Montana Schakel Narain Hemsley	6-8 3-9 8-10 6-9 2-4 1-1 6-10 2-7 0-0	0-2 1-6 1-1 0-2 1-2 0-0 3-7 2-4 0-0 0-3	1-2 0-0 0-0 3-3 0-0 0-0 2-2 0-0 0-0	7 4 4 5 0 4 5 0	2 5 0 3 0 1 0 4 2 2	13 7 17 15 5 2 17 6 0	1 2 1 6 7 0 1 2 0 5	0 2 1 2 1 0 0 1 1	2 0 2 0 1 0 0 0 0 0	4 1 0 0 0 1 0 2 0 1 1	23 26 28 23 29 2 16 19 4 18

Halftime: San Diego State 32, San José State 23. FG%: San Diego State 53.0, San José State 30.8. 3FG%: San Diego State 29.6, San José State 9.1. FT%: San Diego State 77.8, San José State 69.6. Officials: Verne Harris, Randy McCall, Tony Padilla. Technicals: San José State - Fisher.



# Boise State 83 San Diego State 80 Jan. 13, 2018 + Boise, Idaho Taco Bell Arena + Att.: 10,874

BOISE, Idaho - SDSU overcame an 11-point first-half deficit and nearly overcame 44 points from Boise State's Chandler Hutchison in what turned out to be an 83-80 road loss to the Broncos.

Hutchison scored Boise State's first 16 points to carry the home team to a 16-9 lead with under 11 minutes to play in the first period. The Broncos' lead swelled to 11 with 6:37 left after a Zach Haney three-pointer and once again with 4:11 to go before half-time after a Chris Sengfelder triple.

The Aztecs, however, cut their deficit to six points by halftime after Max Montana nailed a trey and Matt Mitchell hit a lay-up in the final minute.

SDSU used that momentum once play resumed and scored six straight points, including four off Malik Pope dunks, to level the score at 40 apiece. Boise State moved out in front again, leading by six points with 10:44 to go, but San Diego State used a 9-0 run to take a 64-61 lead.

It was a see-saw battle down the stretch with SDSU tying the score, 77-77, with 2:11 to play after a Mitchell bucket. With just over a minute remaining, the Broncos led by four only to have Pope slash the deficit in half with 59 seconds to go.

San Diego State forced a turnover on Boise State's next possession and Jalen McDaniels made one of two free throws to help the Aztecs get to within one point. Mitchell, however, made a play on the ball in the inbounds play, but the officials ruled it an intentional foul, sending Hutchison to the free throw line where he made both attempts and giving the ball back to the Broncos.

Down by three points with 15 seconds left, SDSU fouled Hutchison, who this time missed the front end of a 1-and-1 situation.

Then with 12 seconds left, both Devin Watson and Mitchell missed game-tying threes to send the Aztecs home with the loss.

Wason led the team with 19 points and eight assists. Pope has 18 points and nine rebounds. McDaniels added 16 points.

SDSU	FG	3FG	FT	R	F	TP	Α	TO	В	S	MP
McDaniels*	6-8	0-0	4-5	5	3	16	1	0	1	2	34
Mitchell*	6-11	0-4	1-1	4	4	13	0	0	0	1	28
Pope*	8-11	0-0	2-2	9	4	18	2	3	0	0	35
Watson*	6-13	4-8	3-4	4	0	19	8	3	0	0	38
Kell*	2-14	1-6	0-0	3	1	5	4	2	1	2	29
Montana	1-4	1-2	0-0	0	2	3	0	0	0	0	10
Schakel	2-3	2-2	0-0	0	2	6	0	0	0	0	14
Hemsley	0-1	0-1	0-0	1	1	0	0	0	0	0	12
Team				2							
Totals	31-65	8-231	0-12	28	17	80	15	8	2	5	200
BSU	FG	3FG	FT	R	F	TP	Α	TO	В	S	MP
BSU Haney*	<b>FG</b> 3-4	<b>3FG</b>	<b>FT</b> 0-1	<b>R</b> 7	<b>F</b> 2	<b>TP</b> 7	<b>A</b>	<b>TO</b> 2	<b>B</b>	<b>S</b>	<b>MP</b> 29
									_		_
Haney*	3-4	1-1	0-1	7	2	7	0	2	0	3	29
Haney* Sengfelder*	3-4 2-4	1-1 2-4	0-1 0-0	7 5	2	7 6	0	2	0	3	29 26
Haney* Sengfelder* Williams*	3-4 2-4 5-8	1-1 2-4 2-4	0-1 0-0 4-4	7 5 2	2 0 2	7 6 16	0 3 0	2 2 2	0 0	3 1 0	29 26 32
Haney* Sengfelder* Williams* Jessup*	3-4 2-4 5-8 3-9	1-1 2-4 2-4 2-7	0-1 0-0 4-4 2-2	7 5 2 1	2 0 2 4	7 6 16 10	0 3 0 2	2 2 2 3	0 0 0 1	3 1 0 0	29 26 32 35
Haney* Sengfelder* Williams* Jessup* Hutchison*	3-4 2-4 5-8 3-9 15-21	1-1 2-4 2-4 2-7 7-10	0-1 0-0 4-4 2-2 7-9	7 5 2 1 8	2 0 2 4 2	7 6 16 10 44	0 3 0 2	2 2 2 3 2	0 0 0 1	3 1 0 0	29 26 32 35 35
Haney* Sengfelder* Williams* Jessup* Hutchison* Dickinson	3-4 2-4 5-8 3-9 15-21 0-2	1-1 2-4 2-4 2-7 7-10 0-1	0-1 0-0 4-4 2-2 7-9 0-0	7 5 2 1 8 0	2 0 2 4 2 0	7 6 16 10 44 0	0 3 0 2 1 2	2 2 2 3 2 1	0 0 0 1 0	3 1 0 0 0	29 26 32 35 35 12
Haney* Sengfelder* Williams* Jessup* Hutchison* Dickinson Jorch	3-4 2-4 5-8 3-9 15-21 0-2 0-0	1-1 2-4 2-4 2-7 7-10 0-1 0-0	0-1 0-0 4-4 2-2 7-9 0-0 0-0	7 5 2 1 8 0	2 0 2 4 2 0 2	7 6 16 10 44 0	0 3 0 2 1 2	2 2 2 3 2 1	0 0 0 1 0 0	3 1 0 0 0 0	29 26 32 35 35 12 5

Halftime: Boise State 40, San Diego State 34. FG%: Boise State 54.9, San Diego State 47.7. 3FG%: Boise State 50.0, San Diego State 34.8. FT%: San Diego State 83.3, Boise State 81.3. Officials: Larry Spaulding, Gregory Nixon, Brent Meaux. Technicals: None.



### Game 17

# Fresno State 77 San Diego State 73 Jan. 17, 2018 • San Diego, Calif. Vieias Arena • Att.: 11,358

SAN DIEGO - SDSU missed 12 free throws and let a 10-point second-half lead slip away in a 77-73 home loss to Fresno State.

The first half was a hotly contested battle with the entire 20 minutes featuring a score that was no bigger than a two-possession contest. The Aztecs, however, ended the first half on a 7-0 run to take a 40-36 lead.

When the game resumed, SDSU came out firing on all cylinders thanks to Matt Mitchell's hot hand. First, the freshman made two free throws to open the half and went on to make back-to-back jumpers to help keep the Aztecs' lead at four.

Mitchell's final basket helped spur an 8-0 run to move SDSU out in front, 52-42, with 15:46 to go. Fresno State briefly halted the Aztecs with a Nate Grimes lay-up, but Devin Watson converted a pair of free throws to get SDSU's lead back to 10.

The Bulldogs stayed within striking distance, ultimately taking a 63-62 lead with 6:49 left. Just over 90 seconds later, Mitchell cashed in on a three-point play to put the Aztecs up, 68-65. Fresno State, however, leveled the score on a Sam Bittner triple and took a four-point lead thanks to four Ray Bowles free throws.

Trey Kell (three-pointer) and Jalen McDaniels (two free throws) helped the Aztecs get back to within one in the final 1:21, but each time Jaron Hopkins extended the Bulldogs' lead, once on a jumper and the other time on a free throw.

SDSU had a chance to tie the game with 30 seconds left, but Watson's lay-up attempt was blocked by Grimes and Deshon Taylor made two free throws to provide the final margin.

McDaniels led the Aztecs with 14 points and 13 rebounds. Kell finished with 14 points and Mitchell added 13.

Grimes, meanwhile, had 15 points, 10 rebounds and four blocked shots for Fresno State. Deshon Taylor poured in a gamehigh 22 points.

FS	FG	3FG	FT	R	F	TP	Α	TO	В	S	MP
Williams*	5-10	0-0	1-2	2	4	11	3	2	0	0	30
Bittner*	2-3	1-2	1-1	-1	3	6	1	3	0	0	17
Hopkins*	2-6	0-0	2-4	7	2	6	3	3	0	3	34
Taylor, D.*	7-14	2-4	6-6	5	3	22	3	1	0	0	37
Bowles*	3-11	1-3	6-6	1	4	13	2	0	0	0	32
McWilliams	0-0	0-0	1-2	0	0	1	0	0	0	0	2
Taylor, J.	1-4	1-4	0-0	2	2	3	2	0	0	0	19
Grimes	7-7	0-0	1-1	10	4	15	1	0	4	0	24
Carter II	0-1	0-0	0-0	1	2	0	0	0	0	0	5
Team				0							
Totals	27-56	5-131	8-22	29	24	77	15	9	4	3	200
<u>SDSU</u>	FG	3FG	FT	R	F	TP	Α	TO	В	S	MP
McDaniels*	4-7	0-0	6-8	13	2	14	1	2	2	2	36
Mitchell*	5-9	0-1	3-4	2	4	13	2	1	0	1	29
Pope*	4-5	1-1	1-1	2	3	10	0	1	0	0	18
Watson*	2-8	0-1	7-8	- 1	4	11	3	4	0	0	31
Kell*	4-10	2-3	4-8	2	2	14	5	0	0	2	35
Schakel	0-2	0-1	0-0	1	2	0	0	0	0	0	9
Narain	2-2	0-0	2-3	1	1	6	0	0	1	0	12
Hemsley	1-3	0-2	1-2	1	2	3	-1	2	0	0	22
Rooks	1-1	0-0	0-2	2	0	2	0	0	0	1	8
T				4							
Team				4							

Halftime: San Diego State 40, Fresno State 36. FG%: San Diego State 48.9, Fresno State 48.2. 3FG%: Fresno State 38.5, San Diego State 33.3. FT%: Fresno State 81.8, San Diego State 66.7. Officials: Dick Cartmell, Michael Irving, D.G. Nelson. Technicals: None.



## Game 18

# New Mexico 79 San Diego State 75 Jan. 20, 2018 • Albuquerque, N.M. Dreamstyle Arena • Att.: 11,418

ALBUQUERQUE, N.M. - San Diego State for the second straight game let a 10-point second-half lead evaporate as New Mexico clawed back to win at home, 79-75.

The Aztecs led by as many as 13 points in the first half thanks to a 7-1 run that started with a Malik Pope jumper with 6:16 left in the first half. He later went on to convert a three-point play before Max Montana capped the run with basket of his own.

New Mexico ended the spurt with a lay-up by Makuach Maluach, but Nolan Narain made two free throws to push SDSU's lead back to 13 with 4:09 left in the first half.

The Aztecs led by 13 twice more down the stretch, the last of which came on a Montana trey with 1:51 left. By the time the half-time horn went off, SDSU led, 48-38.

New Mexico closed to within four points with 12:35 left in the second half, but Jordan Schakel silenced the crowd with one of his two three-pointers. Not a minute later, the Lobos cut their deficit to three only to have Matt Mitchell follow Schakel with a three of his own to put SDSU ahead, 63-57.

New Mexico launched 29 threes, making 13, and used it to stay close to the Aztecs. After Mitchell's three, the Lobos surrounded two Pope free throws with treys to get to within two.

With the clock showing 2:59, Antino Jackson connected on a three-pointer that gave New Mexico a 75-73 lead. Devin Watson connected with Pope on an alley-oop to level the score, but Jackson answered with a jumper with 22 seconds left to propel the Lobos to a two-point advantage.

Watson then brought the ball up and missed his jumper with three seconds to go. Joe Furstinger provided the final margin with a pair of free throws to put the game out of reach.

Pope and Watson led SDSU with 16 points. Jalen McDaniels added 13 for a team that made 13-of-15 from the free-throw line.

SDSU	FG	3FG	FT	R	F	TP	Α	TO	В	S	MP
McDaniels*	6-7	0-0	1-1	7	4	13	0	1	0	0	27
Mitchell*	3-5	1-3	0-0	2	4	7	1	3	0	0	21
Pope*	5-15	0-1	6-7	8	1	16	0	1	4	0	31
Watson*	5-10	2-3	4-5	3	3	16	7	3	0	1	33
Kell*	2-8	1-4	0-0	6	1	5	2	3	0	1	30
Montana	3-8	2-5	0-0	6	2	8	3	0	1	0	20
Schakel	2-4	2-4	0-0	1	5	6	0	0	1	1	18
Narain	0-0	0-0	2-2	1	2	2	0	0	0	0	2
Hemsley	1-4	0-1	0-0	2	2	2	0	1	0	0	16
Rooks	0-0	0-0	0-0	0	1	0	0	0	0	0	2
Team				4							
Totals	27-61	8-21	13-15	40	25	75	13	12	6	3	200
UNM	FG	3FG	FT	R	F	TP	A	TO	В	s	MP
UNM Furstinger*	<b>FG</b> 3-6	<b>3FG</b> 0-0	<b>FT</b> 6-9	<b>R</b>	<b>F</b>	<b>TP</b> 12	<b>A</b>	<b>TO</b>	<b>B</b>	<b>S</b>	<u>MP</u> 34
									_	_	
Furstinger*	3-6	0-0	6-9	10	4	12	3	1	1	1	34
Furstinger* Simmons*	3-6 0-2	0-0 0-0	6-9 0-1	10 5	4	12 0	3 0	1	1	1	34 17
Furstinger* Simmons* Pinchuk*	3-6 0-2 0-0	0-0 0-0 0-0	6-9 0-1 1-2	10 5 2	4 2 0	12 0 1	3 0 0	1 0 2	1 0 1	1 1 0	34 17 17
Furstinger* Simmons* Pinchuk* Jackson*	3-6 0-2 0-0 8-12	0-0 0-0 0-0 6-10	6-9 0-1 1-2 2-2	10 5 2 1	4 2 0 2	12 0 1 24	3 0 0 6	1 0 2 0	1 0 1 0	1 1 0	34 17 17 28
Furstinger* Simmons* Pinchuk* Jackson* Mathis*	3-6 0-2 0-0 8-12 7-12	0-0 0-0 0-0 6-10 4-7	6-9 0-1 1-2 2-2 3-3	10 5 2 1 5	4 2 0 2 3	12 0 1 24 21	3 0 0 6 0	1 0 2 0 0	1 0 1 0 0	1 1 0 1	34 17 17 28 34
Furstinger* Simmons* Pinchuk* Jackson* Mathis* McNeal	3-6 0-2 0-0 8-12 7-12 2-6	0-0 0-0 0-0 6-10 4-7 2-3	6-9 0-1 1-2 2-2 3-3 0-1	10 5 2 1 5	4 2 0 2 3 3	12 0 1 24 21 6	3 0 0 6 0 3	1 0 2 0 0	1 0 1 0 0	1 0 1 1 0	34 17 17 28 34 17
Furstinger* Simmons* Pinchuk* Jackson* Mathis* McNeal Mondragon	3-6 0-2 0-0 8-12 7-12 2-6 0-0	0-0 0-0 0-0 6-10 4-7 2-3 0-0	6-9 0-1 1-2 2-2 3-3 0-1 0-0	10 5 2 1 5 1	4 2 0 2 3 3 0	12 0 1 24 21 6 0	3 0 0 6 0 3	1 0 2 0 0 1	1 0 1 0 0 0	1 0 1 1 0 0	34 17 17 28 34 17
Furstinger* Simmons* Pinchuk* Jackson* Mathis* McNeal Mondragon Maluach	3-6 0-2 0-0 8-12 7-12 2-6 0-0 4-13	0-0 0-0 0-0 6-10 4-7 2-3 0-0 1-4	6-9 0-1 1-2 2-2 3-3 0-1 0-0 6-7	10 5 2 1 5 1 0	4 2 0 2 3 3 0 2	12 0 1 24 21 6 0 15	3 0 0 6 0 3 0	1 0 2 0 0 1 0	1 0 1 0 0 0 0	1 0 1 1 0 0	34 17 17 28 34 17 1 27

Halftime: San Diego State 48, New Mexico 38. FG%: San Diego State 44.3, New Mexico 41.4. 3FG%: New Mexico 44.8, San Diego State 38.1. FT%: San Diego State 86.7, New Mexico 72.0. Officials: Chris Rastatter, Bob Staffen, Bill Vinovich. Technicals: None.



#### San Diego State 97 Colorado State 78

Jan. 24, 2018 + San Diego, Calif. Viejas Arena + Att.: 11,144

SAN DIEGO - San Diego State had seven players reach double figures in scoring and collectively shot 55.6 percent from the field to help it beat Colorado State in wire-to-wire fashion, 97-78.

Max Montana tied his career high with five three-pointers as he finished with a team-best 20 points. Trey Kell battled pneumonia to score 17 points, Matt Mitchell had 15, Jalen McDaniels and Devin Watson each turned in 11, and Malik Pope added 10.

The score was tied at 14 in the early going before Montana made a pair of threes to spark a 14-2 run to put the Aztecs up, 28-16, with 7:48 left in the first half.

The Rams managed to cut their deficit to five points with 3:16 remaining in the period, but SDSU closed the half by outscoring the visitors, 11-2, to take a 47-33 lead at halftime.

Both teams traded points in the opening minutes of the second half, but the Aztecs surrounded the first media timeout with an 8-O run to push their lead to 20 points. Then, in about 80 seconds, SDSU watched its lead balloon to 27 points after a Watson trey.

Colorado State would not get closer than 20 points the rest of the way. In fact, the three times the Rams closed to within 20, San Diego State had an answer on its next possession.

The Rams, who were without the services of their top scorer (Prentiss Nixon), were led by Anthony Bonner's 22 points and Nico Carvacho's 14 points and 12 rebounds.

San Diego State's 97 points represented a season high and the second-most scored in a Mountain West game in school history. The Aztecs had 25 assists on 35 baskets, marking the second time this season they set a school record for most assists in an MW game. SDSU also connected on 13 three-pointers for the second time this season, which was also the second most in a Mountain West game for any Aztec team in the 19-year history of the league.

CSU	FG	3FG	FT	R	F	TP	Α	TO	В	S	MP
Bob*	1-4	0-1	4-4	3	1	6	3	3	1	2	23
James*	2-3	0-1	0-0	1	4	4	0	3	0	0	14
Carvacho*	6-10	2-2	0-2	12	4	14	3	3	0	0	35
Bonner*	7-10	4-6	4-4	2	3	22	1	3	0	0	28
Paige*	2-13	1-4	0-0	2	0	5	3	-1	1	4	29
Mitchell	4-9	0-4	1-1	4	2	9	4	2	0	1	33
Jenkins	2-5	1-3	0-0	1	-1	5	-1	0	0	0	17
Ryan	5-6	3-4	0-0	4	5	13	-1	-1	0	0	21
Team				2	1						
Totals	29-601	1-25	9-11	31	21	78	16	16	2	7	200
SDSU	FG	3FG	FT	R	F	TP	Α	TO	В	S	MP
McDaniels*	3-4	0-1	5-5	6	0	11	3	2	0	3	23
Mitchell*	6-8	3-4	0-0	2	0	15	4	2	0	1	30
Pope*	4-5	0-1	2-2	0	-1	10	-1	-1	0	1	27
Watson*	4-8	2-3	1-4	3	2	11	6	1	0	0	25
Kell*	6-12	2-5	3-4	2	1	17	5	0	0	2	26
Sohikish	0-2	0-2	0-0	0	0	0	1	0	0	0	3
Montana	6-11	5-9	3-4	4	2	20	0	0	0	0	22
Schakel	0-3	0-2	0-2	3	4	0	2	0	0	1	15
Narain	1-2	0-1	0-0	0	-1	2	0	0	0	0	4
Hemsley	5-6	1-2	0-0	2	1	11	3	3	0	1	21
Rooks	0-2	0-0	0-0	2	0	0	0	0	0	0	4
Team				4							
Totals	35-631	3-30	14-21	28	12	97	25	9	0	9	200

Halftime: San Diego State 47, Colorado State 33. FG%: San Diego State 55.6, Colorado State 48.3. 3FG%: Colorado State 44.0, San Diego State 43.3. FT%: Colorado State 81.8, San Diego State 66.7. Officials: David Hall, John Higgins, Eric Curry. Technicals: Colorado State - Team.



## Game 20

#### **UNLV 88** San Diego State 78

Jan. 27, 2018 + Las Vegas, Nev. Thomas & Mack Center + Att.: 11,137

LAS VEGAS - San Diego State could not extend its 11-game series winning streak over UNLV, falling to the Runnin' Rebels, 88-78, at Thomas & Mack Center.

The Aztecs, who had won seven straight games over UNLV at Thomas & Mack Center, started slow out of the gates and lost Trey Kell all within the first 3:20.

The Rebels scored the first four points, all in the paint by Brandon McCoy, and led, 9-2, when Kell rebounded a Jovan Mooring three-point misfire and turned his ankle while completing the play. He was replaced by Jeremy Hemsley and did not return.

Hemsley scored four of SDSU's next six points to help the Aztecs trim their deficit to 15-8, but the home team answered with four consecutive points to extend its lead to 11.

A 10-2 run capped by a pair of Hemsley free throws got the Aztecs to within a pair, but UNLV answered and moved out in front by six. SDSU thrice took a one-point lead with under 2:30 to go and ultimately went into the locker room tied at 38.

Similar to the start of the game, the Rebels were hot after halftime, outscoring the visitors, 10-3, to pull ahead, 48-41. SDSU leveled the score, but UNLV responded with six straight points.

The Rebels enjoyed a comfortable lead as the clock wound down and led, 75-63, with 6:31 left. SDSU, however, had one last run in them, answering with a 12-2 spurt in a matter of 1:38, helped by back-to-back-to-back threes from Malik Pope, Devin Watson and Max Montana.

Six consecutive points scored by UNLV extinguished the potential fire and the Rebels went on to claim the 10-point victory.

Hemsley finished with a season-high 19 points and Pope turned in 14 points and eight rebounds. As for UNLV, which shot 58.6 percent from the field, it was led by Shakur Juiston's 12 points, 11 rebounds, five assists and four blocked shots, and McCoy's 21 points and seven boards.

SDSU	FG	3FG	FT	R	F	TP	Α	TO	В	S	MP
McDaniels*	4-9	0-0	1-2	6	2	9	0	2	1	0	24
Mitchell*	4-9	2-5	1-2	8	3	11	3	3	0	1	34
Pope*	6-14	1-3	1-2	8	4	14	2	2	1	0	28
Watson*	3-11	2-4	1-2	4	1	9	4	4	0	0	37
Kell*	0-1	0-1	0-0	2	0	0	0	1	0	0	3
Montana	4-7	2-4	1-2	3	4	11	0	3	0	1	24
Schakel	1-3	1-3	0-0	- 1	4	3	1	0	0	1	13
Hemsley	7-12	1-2	4-5	2	1	19	2	1	0	0	30
Rooks	1-2	0-0	0-0	3	1	2	0	0	1	0	7
Team				2							
Totals	30-68	9-22	9-15	39	20	78	12	16	3	3	200
UNLV	FG	3FG	FT	R	F	TP	A	TO	В	S	MP
	<b>FG</b>					<b>TP</b> 21			<b>B</b>		<u>MP</u> 36
UNLV		3FG	FT	R	F		A	TO	_	S	
UNLV Juiston*	10-13	<b>3FG</b> 0-0	<b>FT</b> 1-2	<b>R</b>	<b>F</b>	21	<b>A</b> 5	<b>TO</b>	0	<b>S</b>	36
UNLV Juiston* Beck*	10-13 2-4	<b>3FG</b> 0-0 1-1	FT 1-2 0-0	11 3	<b>F</b> 3 0	21 5	<b>A</b> 5 0	<b>TO</b> 1 3	0	<b>S</b> 4	36 29
UNLV Juiston* Beck* McCoy* Johnson* Mooring*	10-13 2-4 9-12	<b>3FG</b> 0-0 1-1 0-0	1-2 0-0 3-8	11 3 7	3 0 3	21 5 21	5 0 2	1 3 3	0 1 2	\$ 4 1 0	36 29 31
UNLV Juiston* Beck* McCoy* Johnson*	10-13 2-4 9-12 4-11	3FG 0-0 1-1 0-0 0-3	1-2 0-0 3-8 6-6	11 3 7 3	3 0 3 4	21 5 21 14	5 0 2 4	1 3 3 2	0 1 2	\$ 4 1 0 2	36 29 31 36
UNLV Juiston* Beck* McCoy* Johnson* Mooring*	10-13 2-4 9-12 4-11 4-7	3FG 0-0 1-1 0-0 0-3 2-4	1-2 0-0 3-8 6-6 2-4	R 11 3 7 3 5	F 3 0 3 4 3	21 5 21 14 12	5 0 2 4 5	1 3 3 2 2	0 1 2 1 0	\$ 4 1 0 2 0	36 29 31 36 26
UNLV Juiston* Beck* McCoy* Johnson* Mooring* Clyburn	10-13 2-4 9-12 4-11 4-7 2-4	3FG 0-0 1-1 0-0 0-3 2-4 0-2	1-2 0-0 3-8 6-6 2-4 1-2	R 11 3 7 3 5	3 0 3 4 3 0	21 5 21 14 12 5	5 0 2 4 5 0	1 3 3 2 2 0	0 1 2 1 0	\$ 4 1 0 2 0 0	36 29 31 36 26 15
UNLV Juiston* Beck* McCoy* Johnson* Mooring* Clyburn Hardy	10-13 2-4 9-12 4-11 4-7 2-4 1-4	3FG 0-0 1-1 0-0 0-3 2-4 0-2 1-4	1-2 0-0 3-8 6-6 2-4 1-2 0-0	R 11 3 7 3 5 1	3 0 3 4 3 0 0	21 5 21 14 12 5 3	5 0 2 4 5 0 2	1 3 3 2 2 0 1	0 1 2 1 0 0	\$ 4 1 0 2 0 0 0	36 29 31 36 26 15

Halftime: San Diego State 38, UNLV 38. FG%: UNLV 58.6, San Diego State 44.1. 3FG%: San Diego State 40.9. UNLV 28.6. FT%: San Diego State 60.0. UNLV 59.3. Officials: Mike Reed, Tommy Nunez, Nate Harris. Technicals: San Diego State - Watson, UNLV - Johnson.



## Game 21

#### San Diego State 81 Air Force 50

Feb. 3, 2018 + San Diego, Calif. Viejas Arena + Att.: 11,482

SAN DIEGO - San Diego State had four players reach double figures in scoring and shot 51.9 percent from the field to defeat Air Force, 81-50, at Viejas Arena.

The Aztecs were led by Jalen McDaniels' 16 points and careerhigh 13 rebounds, and Jeremy Hemsley's 14 points. Hemsley started for the fifth time this season due to Trey Kell's left ankle injury suffered at UNLV. Devin Watson and Max Montana both added 13 points and were a combined 6-for-11 from three-point

San Diego State never trailed in the game and enjoyed a 35-21 lead at halftime. After 20 minutes of action, SDSU was 12-for-24 from the field, including an 8-for-16 effort from behind the three-point arc.

In the second half, McDaniels got going offensively after making his only attempt from the field in the first period. Over the last 20 minutes, the freshman was 6-for-9 from the floor and collected seven boards to post his fifth double-double of the season.

SDSU took a 63-40 lead into the final five minutes and scored nine points in 58 seconds, the last four of which were posted to McDaniels' stat line. The Aztecs later enjoyed their biggest lead, 36 points, after Montana made his third three-pointer with 1:31 remaining before settling for the 31-point victory. The winning margin matched the Aztecs' largest over the Falcons in a home game in series history.

Air Force was led by Lavelle Scottie's 16 points. Ryan Swan added a team-high seven rebounds.

FT R F TP A TO R S MP

FG 3FG

ΔFΔ

AFA	ru	3FU	<u> []</u>		<u> </u>	<u>Ir</u>	A	IU	D	<u> </u>	IVIP
Scottie*	8-13	0-1	0-3	5	2	16	0	4	1	0	30
Swan*	1-5	0-1	0-0	7	2	2	-1	1	0	0	20
Siples*	1-4	1-2	0-0	- 1	2	3	-1	1	0	1	16
Lyons*	0-8	0-4	0-0	4	2	0	5	1	0	1	31
Van Soelen*	0-3	0-3	0-0	0	-1	0	3	1	0	0	18
Morris	1-6	1-3	0-0	2	2	3	1	1	0	0	14
Norman	0-2	0-1	0-0	- 1	-1	0	0	0	0	0	6
Tomes	3-6	2-5	0-0	1	3	8	3	1	0	4	19
Joyce	0-1	0-1	0-0	0	0	0	1	0	0	0	3
Akaya	1-1	1-1	0-0	0	0	3	0	0	0	1	3
Brown	2-2	0-0	1-2	0	0	5	1	0	0	0	3
Van	0-2	0-2	0-0	0	0	0	0	0	0	2	8
Dewane	1-3	1-1	3-4	0	0	6	1	0	0	1	10
Manning	2-4	0-2	0-0	1	0	4	0	0	0	0	9
Toohey	0-1	0-0	0-0	3	2	0	0	2	0	0	10
Team				4				1			
Totals	20-61	6-27	4-9	29	17	50	17	13	1	10	200
<u>SDSU</u>	FG	3FG	FT	R	F	TP	Α	TO	В	S	MP
McDaniels*	7-10	0-0	2-2	13	4	16	1	1	1	1	32
Mitchell*	1-6	1-4	1-2	- 1	n	4	4	4	3	2	27

Totals	28-541	1-261	4-17	41	14	81	15	14	10	5	200
Team				2							
Rooks	2-3	0-0	0-0	7	1	4	0	2	2	0	14
Schakel	2-6	2-5	2-2	2	1	8	1	0	0	0	19
Montana	5-10	3-7	0-0	6	3	13	2	1	1	0	22
Sohikish	0-2	0-1	0-0	0	1	0	0	1	0	0	4
Hemsley*	5-8	2-5	2-3	1	1	14	2	1	0	1	24
Watson*	3-4	3-4	4-4	3	2	13	4	1	0	1	32
Pope*	3-5	0-0	3-4	6	1	9	1	3	3	0	26
Mitchell*	1-6	1-4	1-2	1	0	4	4	4	3	2	27
McDaniels*	7-10	0-0	2-2	13	4	16	1	1	1	1	32

Halftime: San Diego State 35, Air Force 21. FG%: San Diego State 51.9, Air Force 32.8. 3FG%: San Diego State 42.3, Air Force 22.2 FT%: San Diego State 82.4, Air Force 44.4. Officials: Chris Rastatter, Shawn Lehigh, Jon Stigliano. Technicals: Air Force - Scottie, San Diego State - McDaniels.



Fresno State 79
San Diego State 61
Feb. 6, 2018 + Fresno, Calif.
Viejas Arena + Att.: 6,128

FRESNO, Calif. - San Diego State let the final six-plus minutes of the first half get away from them and never recovered in a 79-61 road loss at Fresno State.

Neither team led by more than three points in the first 13 minutes. SDSU led, 16-13, as late as 10:06 left in the first half and Fresno State led, 20-17, with 7:12 to go.

Matt Mitchell leveled the score at 20 with a trey just as the game clock dipped under 6:30, and that would be as close as the Aztecs would get to taking the lead. The Bulldogs' Bryson Williams gave the home side the lead and Jalen McDaniels turned the ball over on the inbounds, which led to another Williams lay-up.

Fresno State's four straight points spearheaded a 10-0 run, which was temporarily stopped by a Nolan Narain bucket. The speed bump, however, was just that as the Bulldogs kept the pressure on with five Ray Bowles points. SDSU outscored FS, 4-2, all on free throws, in the final three minutes to make it a 37-26 lead for the Bulldogs at halftime.

San Diego State found itself down by 14 points right out of the second-half gate as Sam Bittner nailed a three-pointer, but trailed, 51-39, with 13:40 to play. Jeremy Hemsley, however, started an Aztec rally with a trey, which later led to a Mitchell layup to cut SDSU's deficit to seven points.

Fresno State answered with a 21-8 run to push its lead to 20 points with under five minutes to play to effectively kill any thoughts of a San Diego State comeback. Malik Pope and Devin Watson scored on SDSU's final two possessions to provide the game its final margin.

Mitchell led the Aztecs with 16 points, Watson had 14, and Pope, who fought foul trouble all night, contributed 10 points and a game-high 10 rebounds. Hemsley, meanwhile, scored 13 points in his second straight start for the injured Trey Kell (ankle).

SDSU	FG	3FG	FT	R	F	TP	Α	TO	В	S	MP
McDaniels*	3-4	0-0	0-0	8	3	6	0	5	1	0	28
Mitchell*	6-12	1-4	3-4	5	4	16	2	2	1	1	34
Pope*	5-14	0-0	0-0	10	4	10	1	1	0	1	23
Watson*	5-13	2-4	2-3	1	1	14	1	2	0	1	37
Hemsley*	5-7	1-2	2-6	1	2	13	1	2	0	0	32
Montana	0-5	0-2	0-0	3	0	0	2	1	0	0	24
Schakel	0-0	0-0	0-0	1	2	0	0	1	0	0	13
Narain	1-1	0-0	0-0	1	0	2	0	2	0	0	6
Rooks	0-0	0-0	0-0	0	1	0	0	0	0	1	3
Team				2							
Totals	25-56	4-12	7-13	32	17	61	7	16	2	4	200
FS	FG	3FG	FT	R	F	TP	Α	TO	В	S	MP
FS Williams*	<b>FG</b> 4-11	<b>3FG</b> 0-0	<b>FT</b> 4-4	<b>R</b> 5	<b>F</b> 2	<b>TP</b> 12	<b>A</b>	<b>TO</b>	<b>B</b>	<b>S</b>	<b>MP</b> 31
										_	
Williams*	4-11	0-0	4-4	5	2	12	1	0	0	0	31
Williams* Bittner*	4-11 4-5	0-0 1-2	4-4 0-0	5 2	2	12 9	1	0	0	0	31 20
Williams* Bittner* Hopkins*	4-11 4-5 8-12	0-0 1-2 1-2	4-4 0-0 3-4	5 2 3	2 0 4	12 9 20	1 1 5	0 0 1	0 0 2	0 0 2	31 20 31
Williams* Bittner* Hopkins* Taylor, D.*	4-11 4-5 8-12 2-7	0-0 1-2 1-2 1-4	4-4 0-0 3-4 2-2	5 2 3 5	2 0 4 2	12 9 20 7	1 1 5 4	0 0 1 4	0 0 2 0	0 0 2 2	31 20 31 34
Williams* Bittner* Hopkins* Taylor, D.* Bowles*	4-11 4-5 8-12 2-7 3-8	0-0 1-2 1-2 1-4 1-3	4-4 0-0 3-4 2-2 1-2	5 2 3 5 2	2 0 4 2 4	12 9 20 7 8	1 1 5 4 2	0 0 1 4	0 0 2 0 0	0 0 2 2 2	31 20 31 34 26
Williams* Bittner* Hopkins* Taylor, D.* Bowles* McWilliams	4-11 4-5 8-12 2-7 3-8 0-0	0-0 1-2 1-2 1-4 1-3 0-0	4-4 0-0 3-4 2-2 1-2 0-0	5 2 3 5 2 0	2 0 4 2 4 0	12 9 20 7 8 0	1 1 5 4 2 0	0 0 1 4 1	0 0 2 0 0	0 0 2 2 2 0	31 20 31 34 26 1
Williams* Bittner* Hopkins* Taylor, D.* Bowles* McWilliams Taylor, J.	4-11 4-5 8-12 2-7 3-8 0-0 2-6	0-0 1-2 1-2 1-4 1-3 0-0 1-3	4-4 0-0 3-4 2-2 1-2 0-0 0-0	5 2 3 5 2 0 2	2 0 4 2 4 0 2	12 9 20 7 8 0 5	1 5 4 2 0 3	0 0 1 4 1 0	0 0 2 0 0 0	0 0 2 2 2 0 0	31 20 31 34 26 1 29
Williams* Bittner* Hopkins* Taylor, D.* Bowles* McWilliams Taylor, J. Grimes	4-11 4-5 8-12 2-7 3-8 0-0 2-6 7-9	0-0 1-2 1-2 1-4 1-3 0-0 1-3 0-0	4-4 0-0 3-4 2-2 1-2 0-0 0-0	5 2 3 5 2 0 2 6	2 0 4 2 4 0 2 3	12 9 20 7 8 0 5	1 1 5 4 2 0 3 0	0 0 1 4 1 0 0	0 0 2 0 0 0 0	0 0 2 2 2 0 0	31 20 31 34 26 1 29 24

Halftime: Fresno State 37, San Diego State 26. FG%: Fresno State 52.5, San Diego State 44.6. 3FG%: Fresno State 35.7, San Diego State 33.3. FT%: Fresno State 85.7, San Diego State 53.8. Officials: Verne Harris, Mike Reed, Tommy Nunez. Technicals: None.



## Game 23

#### No. 23/23 Nevada 83 San Diego State 58 Feb. 10, 2018 + Reno, Nev.

Lawlor Events Center + Att.: 10,134

RENO, Nev. - San Diego State found itself tied with Nevada at halftime, but was not able to overcome a slow second half in an 83-58 road defeat at No. 23/23 Nevada.

The start of the game was promising for the Aztecs as Matt Mitchell knocked down his first two three-point attempts to help the visitors to a 6-2 lead before the game was two minutes old.

Midway through the first half, Devin Watson nailed one of his two treys to give SDSU another four-point lead, this time at 20-16, with 10:06 to play. The Wolf Pack, however, answered with 10 straight points to take a six-point lead.

Undeterred, the Aztecs roared back with a Jalen McDaniels dunk, a three by Max Montana and a jumper from Mitchell to move out in front, 27-26. Nevada responded with another 6-0 run, but Jeremy Hemsley scored SDSU's next eight points in a 61-second span. A Wolf Pack three by Caleb Martin with 1:10 left made it a 35-all game at halftime.

Seven unanswered points by Nevada put SDSU in a quick hole, but similar to the first half, it came back with a Mitchell bucket and a Watson three to get the Aztecs to within 42-40 with 16:47 left. Lindsey Drew gave Nevada a five-point cushion two possessions later and Watson cut into the Aztecs' deficit with a jumper. SDSU's three-point disadvantage would be as close as it would get the rest of the way as the Wolf Pack embarked on a 12-3 run to pull away.

SDSU shot 33.9 percent from the field, its lowest mark of the season, and only made 28.1 percent of its field-goal attempts in the second half. On the flip side, Nevada shot 50 percent in the final 20 minutes and finished at 46.7 percent for the night.

Mitchell led the Aztecs with 12 points and Malik Pope grabbed a career-high 13 rebounds. Jordan Caroline led Nevada with 26 points and Kendall Stephens added 21. Drew nearly missed a triple-double with 12 points, 11 rebounds and nine assists.

SDSU	FG	3FG	FT	R	F	TP	Α	TO	В	S	MP
McDaniels*	4-11	1-2	2-2	8	2	11	1	2	0	0	30
Mitchell*	5-9	2-5	0-0	3	3	12	1	2	0	1	27
Pope*	4-12	1-2	0-0	13	3	9	1	3	0	0	29
Watson*	3-10	2-6	2-3	4	1	10	3	0	0	2	39
Hemsley*	2-11	2-7	2-4	1	2	8	4	1	0	1	32
Montana	3-6	2-5	0-1	3	2	8	1	-1	0	1	23
Schakel	0-2	0-2	0-0	- 1	2	0	0	-1	0	0	9
Narain	0-1	0-1	0-0	1	2	0	1	1	0	0	11
Team				- 1							
Totals	21-621	0-30	6-10	35	17	58	12	11	0	5	200
NEV	FG	3FG	FT	R	F	TP	Α	TO	В	S	MP
Caroline*	8-14	0-3	10-11	11	1	26	1	1	0	0	37
Martin, Co.*	3-7	0-2	3-4	3	1	9	5	2	2	2	33
Cooke*	2-3	1-2	0-0	4	3	5	0	2	0	0	22
Drew*	5-8	1-2	1-3	11	1	12	9	1	0	0	40
Stephens*	7-14	7-13	0-0	3	2	21	1	1	0	0	34
Tooley	0-1	0-1	0-0	0	0	0	0	0	0	0	1
Martin, Ca.	3-12	2-10	2-2	4	1	10	2	0	0	1	23
Foster	0-0	0-0	0-0	1	0	0	0	0	0	0	5
Hall	0-1	0-1	0-0	0	1	0	0	1	0	0	3
Cunningham	0-0	0-0	0-0	0	1	0	0	1	0	0	1
Cooks	0-0	0-0	0-0	1	2	0	0	0	0	0	1
Team				4							
Totals	28-601	1-2/	16-20	42	13	83	18	9	2	3	200

Halftime: San Diego State 35, Nevada 35. FG%: Nevada 46.7, San Diego State 33.9. 3FG%: San Diego State 33.3, Nevada 32.4. FT%: Nevada 80.0, San Diego State 60.0. Officials: David Hall, Eric Curry, Michael Irving. Technicals: Nane



## Game 24

## San Diego State 87 Wyoming 77 b. 14, 2018 + San Diego, Cali

Feb. 14, 2018 + San Diego, Calif. Viejas Arena + Att.: 10,494

SAN DIEGO - San Diego State's bench outscored Wyoming's reserves, 40-1, to help the Aztecs defeat the Cowboys, 87-77, at Viejas Arena. The win snapped SDSU's two-game slide.

The Aztecs had two players, Jordan Schakel and Nolan Narain, come off the bench and score in double figures in the first half. Schakel posted a career-high 11 points, while Narain matched his career best with 10 points.

Schakel made all three attempts from beyond the arc in the first half. His first gave San Diego State a nine-point lead, the second a 14-point advantage and his third came with five seconds left in the half, which gave the Aztecs a 53-31 cushion at intermission. As for Narain, his 10 points came in eight minutes and included his second three-pointer of the year.

Wyoming made it a game in the second half, trimming a 22point deficit down to nine with 5:02 left in the game. SDSU's veterans, Malik Pope and Jeremy Hemsley, however, scored on backto-back possessions to help the Aztecs keep a double-figure lead.

Hayden Dalton, who scored 20 points, got the Cowboys to within 83-75 with 2:42 to go, but Jalen McDaniels answered with a basket 41 seconds later and Pope added two free throws, the last of which gave the senior 1,000 career points and a 12-point lead.

On the next possession, Wyoming looked to Hunter Maldonado, but Pope sent his shot into the stands to preserve the lead and the game.

Narain ended with a career-high 18 points and Schakel finished with 14. McDaniels added 16 points, Devin Watson had 13 and Pope contributed 10 on a night where the Aztecs shot 53.2 percent from the floor.

Dalton, who went for 36 points, 15 rebounds and five assists in the first meeting, only shot 5-for-15 from the floor with four rebounds. Justin James led all scorers with 26 points and Alan Herndon recorded a double-double (17 points, 10 rebounds).

UW	FG	3FG	FT	R	F	TP	Α	TO	В	S	MP
Herndon*	6-9	2-3	3-4	10	2	17	5	2	3	2	37
Dalton*	5-15	5-10	5-6	4	3	20	0	0	0	1	36
James*	9-17	1-4	7-10	7	3	26	4	2	0	1	39
Kelley*	0-2	0-2	0-0	2	4	0	5	1	0	0	29
Maldonado*	4-10	1-5	4-6	3	3	13	3	1	1	2	35
Redding	0-0	0-0	0-0	1	3	0	0	1	0	1	7
Moemeka	0-0	0-0	0-0	0	1	0	0	1	0	0	3
Aka Gorski	0-5	0-4	1-2	0	0	1	0	1	0	1	14
Team				1							
Totals	24-58	9-282	0-28	28	19	77	17	9	4	8	200
SDSU	FG	3FG	FT	R	F	TP	Α	TO	В	S	MP
SDSU McDaniels*	<b>FG</b> 6-9	<b>3FG</b> 0-0	<b>FT</b> 4-6	<b>R</b>	<b>F</b>	<b>TP</b> 16	<b>A</b>	<b>TO</b>	<b>B</b>	<b>S</b>	<u>MP</u> 22
									_	_	_
McDaniels*	6-9	0-0	4-6	4	5	16	1	0	0	1	22
McDaniels* Mitchell*	6-9 0-4	0-0 0-0	4-6 2-2	4 6	5	16 2	1 2	0	0	1	22 18
McDaniels* Mitchell* Pope*	6-9 0-4 4-10	0-0 0-0 0-1	4-6 2-2 2-2	4 6 9	5 3 3	16 2 10	1 2 2	0 3 1	0 1 1	1 0 0	22 18 23
McDaniels* Mitchell* Pope* Watson*	6-9 0-4 4-10 4-9	0-0 0-0 0-1 1-2	4-6 2-2 2-2 4-6	4 6 9 2	5 3 3	16 2 10 13	1 2 2 5	0 3 1 3	0 1 1 0	1 0 0 0	22 18 23 36
McDaniels* Mitchell* Pope* Watson* Kell*	6-9 0-4 4-10 4-9 3-5	0-0 0-0 0-1 1-2 0-2	4-6 2-2 2-2 4-6 0-0	4 6 9 2 4	5 3 3 1 2	16 2 10 13 6	1 2 2 5 6	0 3 1 3 0	0 1 1 0 0	1 0 0 0 1	22 18 23 36 26
McDaniels* Mitchell* Pope* Watson* Kell* Montana	6-9 0-4 4-10 4-9 3-5 1-4	0-0 0-0 0-1 1-2 0-2 1-4	4-6 2-2 2-2 4-6 0-0 0-0	4 6 9 2 4 5	5 3 3 1 2 2	16 2 10 13 6 3	1 2 2 5 6 4	0 3 1 3 0	0 1 1 0 0	1 0 0 0 1	22 18 23 36 26 19
McDaniels* Mitchell* Pope* Watson* Kell* Montana Schakel	6-9 0-4 4-10 4-9 3-5 1-4 5-6	0-0 0-0 0-1 1-2 0-2 1-4 4-5	4-6 2-2 2-2 4-6 0-0 0-0 0-0	4 6 9 2 4 5	5 3 3 1 2 2 4	16 2 10 13 6 3 14	1 2 2 5 6 4 2	0 3 1 3 0 1	0 1 1 0 0 0	1 0 0 0 1 1	22 18 23 36 26 19 17
McDaniels* Mitchell* Pope* Watson* Kell* Montana Schakel Narain	6-9 0-4 4-10 4-9 3-5 1-4 5-6 8-10	0-0 0-0 0-1 1-2 0-2 1-4 4-5 1-1	4-6 2-2 2-2 4-6 0-0 0-0 0-0	4 6 9 2 4 5 5	5 3 3 1 2 2 4 1	16 2 10 13 6 3 14 18	1 2 2 5 6 4 2 0	0 3 1 3 0 1 1	0 1 1 0 0 0	1 0 0 0 1 1 1	22 18 23 36 26 19 17 18

Halftime: San Diego State 53, Wyoming 31. FG%: San Diego State 53.2, Wyoming 41.4. 3FG%: San Diego State 44.4, Wyoming 32.1. FT%: San Diego State 76.5, Wyoming 71.4. Officials: John Higgins, Steve Olson, Larry Spaulding. Technicals: Wyoming - Redding, San Diego State - McDaniels.

## SAN DIEGO STATE SCHEDULE/RESULTS

Record: 14-10 (Home: 10-2, Away: 2-7, Neutral: 2-1) Mountain West: 6-7 (Home: 5-1, Away: 1-6)

	SDSU						•	San I	Diego State High		
Date	NR	Opponent	SDSU R	esult	W-L	Record	MW	Scorer	Rebounder	Assists	Attendance
Nov. 10		SAN DIEGO CHRISTIAN	W	91-52	W1	1-0		Pope - 20	Mitchell - 8	Hemsley - 6	11,285
Nov. 14		at Arizona State	L	68-90	L1	1-1		Kell - 16	Kell - 10	Watson - 9	6,640
Nov. 17		MCNEESE	W	83-52	W1	2-1		Watson - 20	Pope - 9	Watson - 8	10,702
Nov. 20		EASTERN ILLINOIS	W	94-63	W2	3-1		Mitchell - 31	Pope - 11	Kell - 7	9,821
Nov. 23		vs. Sacramento State#	W	89-52	W3	4-1		Watson - 12	McDaniels - 13	Hemsley - 3	2,131
Nov. 24		vs. [/rv] Georgia#	W	75-68	W4	5-1		Watson - 16	Kell - 9	Kell - 5	2,513
Nov. 26		vs. Washington State#	L	86-93	L1	5-2		Watson - 23	Mitchell - 9	Watson - 6	1,733
Nov. 30		at San Diego	W	66-57	W1	6-2		Watson - 26	Pope - 9	Pope, Rooks - 2	4,536
Dec. 3		BRADLEY	W	75-52	W2	7-2		McDaniels - 14	McDaniels - 12	Hemsley - 5	11,102
Dec. 9	/rv	CALIFORNIA	L	62-63	Ll	7-3		Pope - 20	Pope - 8	Mitchell - 6	11,381
Dec. 21		[12/15] GONZAGA	W	72-70	W1	8-3		McDaniels, Mitchell - 15	McDaniels - 10	Kell - 4	12,414 (c)
Dec. 27		at Wyoming*	L	69-82	Ll	8-4	0-1	Pope - 21	McDaniels - 10	Watson - 4	4,823
Dec. 30		UTAH STATE*	W	79-59	W1	9-4	1-1	Watson - 15	McDaniels - 8	Hemsley - 4	12,414 (c)
Jan. 2		at Colorado State*	W	77-68	W2	10-4	2-1	McDaniels - 19	McDaniels - 10	Watson - 5	3,020
Jan. 9		SAN JOSÉ STATE*	W	85-49	W3	11-4	3-1	Montana, Pope - 17	McDaniels - 7	Kell - 7	11,761
Jan. 13		at [/rv] Boise State*	L	80-83	L1	11-5	3-2	Watson - 19	Pope - 9	Watson - 8	10,874 (c)
Jan. 17		FRESNO STATE*	L	73-77	L2	11-6	3-3	Kell, McDaniels - 14	McDaniels - 13	Kell - 5	11,358
Jan. 20		at New Mexico* (:22)	L	75-79	L3	11-7	3-4	Pope, Watson - 14	Pope - 8	Watson - 7	11,418
Jan. 24		COLORADO STATE*	W	97-78	W1	12-7	4-4	Montana - 20	McDaniels - 6	Watson - 6	11,144
<u>Jan. 27</u>		at UNLV*	L	78-88	Ll	12-8	4-5	Hemsley - 19	Mitchell, Pope - 8	Watson - 4	11,137
Feb. 3		AIR FORCE*	W	81-50	W1	13-8	5-5	McDaniels - 16	McDaniels - 13	Mitchell, Watson - 4	11,482
Feb. 6		at Fresno State*	L	61-79	L1	13-9	5-6	Mitchell - 16	Pope - 10	Mitchell, Montana - 2	6,128
Feb. 10		at [23/23] Nevada*	L	58-83	L2	13-10	5-7	Mitchell - 12	Pope - 13	Hemsley - 4	10,134
Feb. 14		WYOMING*	W	87-77	W1	14-10	6-7	Narain - 18	Pope - 9	Kell - 6	10,494
Feb. 17		UNLV*									
Feb. 21		at Air Force*									
Feb. 24		at San José State*									
Feb. 27		BOISE STATE*									
March 3		NEVADA*									

Caps denotes home game. # - Wooden Legacy (Titan Gym; Fullerton, Calif.). \* — Mountain West Game. ` - Mountain West Men's Basketball Championship (Thomas & Mack Center; Las Vegas, Nevada). c - Capacity crowd. SDSU NR - San Diego State national ranking (Associated Press and USA Today coaches polls at game time). Time to the right of opponent name indicates time remaining on a game-winning shot.

#### **Record/Attendance Summary**

	G	W-L	Total	Average	High
Home	12	10-2	135,358	11,280	12,414 - two times
Mountain West	6	5-1	68,653	11,442	12,414 vs. Utah State (Dec. 30)
Away	9	2-7	68,710	7,634	11,418 at New Mexico (Jan. 20)
Mountain West	7	1-6	57,534	8,219	11,418 at New Mexico (Jan. 20)
Neutral	3	2-1	6,377	2,126	2,513 vs. Georgia (Nov. 24)
Total	24	14-10	210,445	8,769	12,414 - two times
Mountain West	13	6-7	126,187	9,707	12,414 vs. Utah State (Dec. 30)

#### Win/Loss Margin

	1	2	3	4	5	6	7	9	10	-11	12	13	14	18	19	20	22	23	25	31	36	37	39	=<3	=<5	=<10
Win		1					1	2	1						1	1		1	1	3	1	1	1	1	1	5
Loss	1		1	2			1		1			1		1			1							2	4	6

## **SEASON STATS**

Record: 14-10 (Home: 10-2, Away: 2-7, Neutral: 2-1)

							TOTAL		3-PTS							REBO	UNDS									
No.	Player	GP	GS	Min	Avg	FG	FGA	Pct	3FG	FGA	Pct	FT	FTA	Pct	Off	Def	Tot	Avg	PF	FO	Α	TO	Blk	Stl	Pts	Avg
00	WATSON, Devin	24	24	759	31.6	101	241	.419	37	96	.385	75	94	.798	14	53	67	2.8	35	0	98	49	0	26	314	13.1
21	POPE, Malik	24	24	615	25.6	123	241	.510	12	31	.387	42	60	.700	58	112	170	7.1	49	0	25	46	27	17	300	12.5
11	MITCHELL, Matt	24	23	645	26.9	81	191	.424	35	102	.343	49	63	.778	19	84	103	4.3	62	2	47	54	7	24	246	10.3
05	MCDANIELS, Jalen	24	13	570	23.8	87	147	.592	2	12	.167	56	72	.778	51	116	167	7.0	53	1	17	24	13	20	232	9.7
42	HEMSLEY, Jeremy	23	7	524	22.8	66	151	.437	18	61	.295	40	63	.635	5	35	40	1.7	37	0	55	38	2	14	190	8.3
03	KELL, Trey	19	18	510	26.8	65	170	.382	21	63	.333	38	54	.704	14	61	75	3.9	24	0	66	31	5	19	189	9.9
10	MONTANA, Max	17	0	306	18.0	42	108	.389	28	79	.354	15	21	.714	12	39	51	3.0	35	0	16	12	2	8	127	7.5
20	SCHAKEL, Jordan	24	0	349	14.5	29	79	.367	23	60	.383	7	10	.700	15	39	54	2.3	52	1	14	9	3	10	88	3.7
24	NARAIN, Nolan	17	0	191	11.2	35	48	.729	2	7	.286	10	15	.667	20	16	36	2.1	31	0	5	15	2	4	82	4.8
45	ROOKS, Kameron	21	11	227	10.8	24	45	.533	0	0	.000	7	15	.467	35	36	71	3.4	23	0	6	9	16	6	55	2.6
31	GILL-CAESAR, Montaqu	7	0	78	11.1	10	26	.385	4	13	.308	6	9	.667	4	11	15	2.1	5	0	4	9	1	2	30	4.3
04	SOHIKISH, Michael	10	0	26	2.6	3	9	.333	0	4	.000	2	4	.500	0	2	2	0.2	3	0	2	2	0	2	8	0.8
	TEAM														40	30	70	2.9	0			1			0	
SAN	DIEGO STATE	24				666	1456	.457	182	528	.345	347	480	.723	287	634	921	38.4	409	4	355	299	78	152	1861	77.5
OPPO	ONENTS	24				591	1402	.422	189	568	.333	293	404	.725	226	563	789	32.9	446	-	331	325	82	161	1664	69.3

 SCORE BY PERIODS:
 1st
 2nd
 OT
 20T
 Total

 SAN DIEGO STATE
 928
 933
 - 1,861

 OPPONENTS
 732
 932
 - 1,664

Mountain West: 6-7 (Home: 5-1, Away: 1-6)

							TOTAL		3-PTS							REBO	UNDS									
No.	Player	GP	GS	Min	Avg	FG	FGA	Pct	3FG	FGA	Pct	FT	FTA	Pct	Off	Def	Tot	Avg	PF	FO	Α	TO	Blk	Stl	Pts	Avg
00	WATSON, Devin	13	13	417	32.1	55	121	.455	26	51	.510	34	45	.756	9	26	35	2.7	22	0	57	28	0	9	170	13.1
21	POPE, Malik	13	13	360	27.7	69	141	.489	4	15	.267	23	31	.742	40	54	94	7.2	29	0	14	27	15	6	165	12.7
05	MCDANIELS, Jalen	13	13	361	27.8	63	100	.630	1	5	.200	36	45	.800	33	72	105	8.1	35	1	- 11	17	9	16	163	12.5
11	MITCHELL, Matt	13	13	359	27.6	45	102	.441	15	47	.319	17	24	.708	10	42	52	4.0	39	1	27	28	5	13	122	9.4
10	MONTANA, Max	12	0	224	18.7	34	81	.420	23	58	.397	9	13	.692	9	30	39	3.3	25	0	15	9	2	4	100	8.3
42	HEMSLEY, Jeremy	12	3	268	22.3	37	77	.481	12	33	.364	11	22	.500	2	12	14	1.2	19	0	23	18	0	6	97	8.1
03	KELL, Trey	10	10	277	27.7	28	82	.341	9	31	.290	12	19	.632	7	32	39	3.9	10	0	36	16	2	12	77	7.7
20	SCHAKEL, Jordan	13	0	184	14.2	17	46	.370	15	35	.429	2	4	.500	11	16	27	2.1	35	1	8	4	2	6	51	3.9
24	NARAIN, Nolan	7	0	57	8.1	12	16	.750	1	3	.333	5	6	.833	3	5	8	1.1	9	0	1	5	1	0	30	4.3
45	ROOKS, Kameron	10	0	69	6.9	7	13	.538	0	0	.000	3	8	.375	11	8	19	1.9	9	0	1	3	6	3	17	1.7
31	GILL-CAESAR, Montaqu	1	0	14	14.0	2	4	.500	2	4	.500	0	1	.000	1	1	2	2.0	2	0	0	2	0	0	6	6.0
04	SOHIKISH, Michael	4	0	10	2.5	1	5	.200	0	3	.000	0	0	.000	0	0	0	0.0	2	0	1	1	0	1	2	0.5
	TEAM														18	18	36	2.8	0			0			0	
SAN	DIEGO STATE	13				370	788	.470	108	285	.379	152	218	.697	154	316	470	36.2	236	3	194	158	42	76	1000	76.9
OPPO	NENTS	13				334	742	.450	108	295	.366	176	243	.724	127	286	413	31.8	220	-	181	157	38	78	952	73.2

 SCORE BY PERIODS:
 1st
 2nd
 OT
 20T
 Total

 SAN DIEGO STATE
 505
 495
 - 1,000

 OPPONENTS
 429
 523
 - 952

# **HOME/AWAY STATS**

Home: 10-2

							TOTAL			3-PT	S					REBO	UNDS	;								
No.	Player	GP	GS	Min	Avg	FG	FGA	Pct	3FG	FGA	Pct	FT	FTA	Pct	Off	Def	Tot	Avg	PF	FO	Α	TO	Blk	Stl	Pts	Avg
21	POPE, Malik	12	12	298	24.8	65	107	.607	7	14	.500	27	35	.771	21	53	74	6.2	17	0	13	19	10	8	164	13.7
00	WATSON, Devin	12	12	345	28.8	43	104	.413	13	39	.333	38	47	.809	3	29	32	2.7	18	0	44	26	0	10	137	11.4
05	MCDANIELS, Jalen	12	6	286	23.8	47	74	.635	1	8	.125	34	46	.739	26	62	88	7.3	22	1	14	9	10	14	129	10.8
11	MITCHELL, Matt	12	12	321	26.8	38	95	.400	19	53	.358	20	26	.769	5	44	49	4.1	22	1	33	24	6	17	115	9.6
03	KELL, Trey	10	9	259	25.9	33	72	.458	13	32	.406	23	34	.676	4	24	28	2.8	15	0	41	9	2	8	102	10.2
42	HEMSLEY, Jeremy	12	3	273	22.8	33	69	.478	10	32	.313	22	32	.688	2	17	19	1.6	20	0	37	25	2	12	98	8.2
10	MONTANA, Max	9	0	157	17.4	25	63	.397	16	48	.333	13	16	.813	6	25	31	3.4	17	0	8	5	1	4	79	8.8
24	NARAIN, Nolan	9	0	99	11.0	24	29	.828	2	3	.667	6	8	.750	10	9	19	2.1	14	0	4	6	1	2	56	6.2
20	SCHAKEL, Jordan	12	0	171	14.3	16	47	.340	12	34	.353	7	10	.700	11	16	27	2.3	24	0	8	3	1	6	51	4.3
45	ROOKS, Kameron	11	6	137	12.5	14	27	.519	0	0	.000	1	6	.167	20	20	40	3.6	10	0	3	6	12	4	29	2.6
31	GILL-CAESAR, Montaqu	4	0	35	8.8	6	12	.500	0	4	.000	1	2	.500	2	4	6	1.5	2	0	3	2	0	1	13	3.3
04	SOHIKISH, Michael	8	0	19	2.4	2	7	.286	0	3	.000	2	4	.500	0	2	2	0.3	3	0	1	1	0	1	6	0.8
	TEAM														15	17	32	2.7	0			1			0	
SAN	DIEGO STATE	12				346	706	.490	93	270	.344	194	266	.729	125	322	447	37.2	184	2	209	136	45	87	979	81.6
OPPO	ONENTS	12				268	695	.386	80	271	.295	126	171	.737	116	261	377	31.4	237	-	152	182	43	86	742	61.8

 SCORE BY PERIODS:
 1st
 2nd
 OT
 20T
 Total

 SAN DIEGO STATE
 478
 501
 - 979

 OPPONENTS
 326
 416
 - 742

Road/Neutral: 4-8 (Away: 2-7, Neutral: 2-1)

							TOTAL			3-PTS	5					REBO	UNDS									
No.	Player	GP	GS	Min	Avg	FG	FGA	Pct	3FG	FGA	Pct	FT	FTA	Pct	Off	Def	Tot	Avg	PF	FO	Α	TO	Blk	Stl	Pts	Avg
00	WATSON, Devin	12	12	414	34.5	58	137	.423	24	57	.421	37	47	.787	- 11	24	35	2.9	17	0	54	23	0	16	177	14.8
21	POPE, Malik	12	12	317	26.4	58	134	.433	5	17	.294	15	25	.600	37	59	96	8.0	32	0	12	27	17	9	136	11.3
11	MITCHELL, Matt	12	11	324	27.0	43	96	.448	16	49	.327	29	37	.784	14	40	54	4.5	40	1	14	30	1	7	131	10.9
05	MCDANIELS, Jalen	12	7	284	23.7	40	73	.548	1	4	.250	22	26	.846	25	54	79	6.6	31	0	3	15	3	6	103	8.6
42	HEMSLEY, Jeremy	- 11	4	251	22.8	33	82	.402	8	29	.276	18	31	.581	3	18	21	1.9	17	0	18	13	0	2	92	8.4
03	KELL, Trey	9	9	251	27.9	32	98	.327	8	31	.258	15	20	.750	10	37	47	5.2	9	0	25	22	3	11	87	9.7
10	MONTANA, Max	8	0	149	18.6	17	45	.378	12	31	.387	2	5	.400	6	14	20	2.5	18	0	8	7	1	4	48	6.0
20	SCHAKEL, Jordan	12	0	178	14.8	13	32	.406	11	26	.423	0	0	.000	4	23	27	2.3	28	1	6	6	2	4	37	3.1
24	NARAIN, Nolan	8	0	92	11.5	11	19	.579	0	4	.000	4	7	.571	10	7	17	2.1	17	0	1	9	1	2	26	3.3
45	ROOKS, Kameron	10	5	90	9.0	10	18	.556	0	0	.000	6	9	.667	15	16	31	3.1	13	0	3	3	4	2	26	2.6
31	GILL-CAESAR, Montaqu	3	0	43	14.3	4	14	.286	4	9	.444	5	7	.714	2	7	9	3.0	3	0	1	7	1	1	17	5.7
04	SOHIKISH, Michael	2	0	7	3.5	1	2	.500	0	1	.000	0	0	.000	0	0	0	0.0	0	0	1	1	0	1	2	1.0
	TEAM														25	13	38	3.2	0			0			0	
SAN I	DIEGO STATE	12				320	750	.427	89	258	.345	153	214	.715	162	312	474	39.5	225	2	146	163	33	65	882	73.5
OPPO	NENTS	12				323	707	.457	109	297	.367	167	233	.717	110	302	412	34.3	209	-	179	143	39	75	922	76.8

 SCORE BY PERIODS:
 1st
 2nd
 OT
 20T
 Total

 SAN DIEGO STATE
 450
 432
 - 882

 OPPONENTS
 406
 516
 - 922

# WIN/LOSS STATS

Wins: 14

							TOTAL	L		3-PTS	;					REBO	UNDS									
No.	Player	GP	GS	Min	Avg	FG	FGA	Pct	3FG	FGA	Pct	FT	FTA	Pct	Off	Def	Tot	Avg	PF	FO	Α	TO	Blk	Stl	Pts	Avg
00	WATSON, Devin	14	14	408	29.1	61	128	.477	20	51	.392	47	56	.839	4	33	37	2.6	17	0	52	26	0	19	189	13.5
21	POPE, Malik	14	14	341	24.4	67	124	.540	6	14	.429	24	36	.667	27	67	94	6.7	21	0	18	26	17	10	164	11.7
05	MCDANIELS, Jalen	14	6	318	22.7	53	88	.602	1	9	.111	39	51	.765	35	69	104	7.4	28	1	12	10	8	15	146	10.4
11	MITCHELL, Matt	14	14	362	25.9	41	107	.383	21	60	.350	32	39	.821	7	52	59	4.2	23	1	29	32	6	15	135	9.6
42	HEMSLEY, Jeremy	14	4	310	22.1	43	88	.489	13	35	.371	23	36	.639	3	23	26	1.9	24	0	38	23	2	13	122	8.7
03	KELL, Trey	11	10	291	26.5	41	92	.446	12	35	.343	26	35	.743	6	35	41	3.7	15	0	44	14	1	7	120	10.9
10	MONTANA, Max	9	0	153	17.0	25	60	.417	17	46	.370	13	16	.813	7	22	29	3.2	17	0	9	5	1	5	80	8.9
20	SCHAKEL, Jordan	14	0	225	16.1	20	57	.351	15	41	.366	7	10	.700	13	26	39	2.8	28	0	11	5	1	7	62	4.4
24	NARAIN, Nolan	10	0	127	12.7	25	35	.714	2	5	.400	6	9	.667	13	- 11	24	2.4	17	0	4	-11	0	4	58	5.8
45	ROOKS, Kameron	13	8	176	13.5	19	38	.500	0	0	.000	5	11	.455	29	30	59	4.5	15	0	5	8	15	4	43	3.3
31	GILL-CAESAR, Montaqu	6	0	64	10.7	8	22	.364	2	9	.222	6	8	.750	3	10	13	2.2	3	0	4	7	1	2	24	4.0
04	SOHIKISH, Michael	9	0	25	2.8	3	8	.375	0	3	.000	2	4	.500	0	2	2	0.2	3	0	2	2	0	2	8	0.9
	TEAM														25	22	47	3.4	0			1			0	
SAN	DIEGO STATE	14				406	847	.479	109	308	.354	230	311	.740	172	402	574	41.0	211	2	228	170	52	103	1151	82.2
OPPO	ONENTS	14				310	829	.374	100	343	.292	127	189	.672	140	308	448	32.0	279		177	212	55	101	847	60.5

 SCORE BY PERIODS:
 1st
 2nd
 OT
 20T
 Total

 SAN DIEGO STATE
 550
 601
 - 1,151

 OPPONENTS
 352
 495
 - 847

Losses: 10

							TOTAL	L		3-PTS	5					REBO	UNDS									
No.	Player	GP	GS	Min	Avg	FG	FGA	Pct	3FG	FGA	Pct	FT	FTA	Pct	Off	Def	Tot	Avg	PF	FO	Α	TO	Blk	Stl	Pts	Avg
21	POPE, Malik	10	10	274	27.4	56	117	.479	6	17	.353	18	24	.750	31	45	76	7.6	28	0	7	20	10	7	136	13.6
00	WATSON, Devin	10	10	351	35.1	40	113	.354	17	45	.378	28	38	.737	10	20	30	3.0	18	0	46	23	0	7	125	12.5
11	MITCHELL, Matt	10	9	283	28.3	40	84	.476	14	42	.333	17	24	.708	12	32	44	4.4	39	1	18	22	1	9	111	11.1
05	MCDANIELS, Jalen	10	7	252	25.2	34	59	.576	1	3	.333	17	21	.810	16	47	63	6.3	25	0	5	14	5	5	86	8.6
03	KELL, Trey	8	8	219	27.4	24	78	.308	9	28	.321	12	19	.632	8	26	34	4.3	9	0	22	17	4	12	69	8.6
42	HEMSLEY, Jeremy	9	3	214	23.8	23	63	.365	5	26	.192	17	27	.630	2	12	14	1.6	13	0	17	15	0	1	68	7.6
10	MONTANA, Max	8	0	153	19.1	17	48	.354	11	33	.333	2	5	.400	5	17	22	2.8	18	0	7	7	1	3	47	5.9
20	SCHAKEL, Jordan	10	0	124	12.4	9	22	.409	8	19	.421	0	0	.000	2	13	15	1.5	24	1	3	4	2	3	26	2.6
24	NARAIN, Nolan	7	0	64	9.1	10	13	.769	0	2	.000	4	6	.667	7	5	12	1.7	14	0	1	4	2	0	24	3.4
45	ROOKS, Kameron	8	3	51	6.4	5	7	.714	0	0	.000	2	4	.500	6	6	12	1.5	8	0	1	1	1	2	12	1.5
31	GILL-CAESAR, Montaqu	1	0	14	14.0	2	4	.500	2	4	.500	0	1	.000	1	1	2	2.0	2	0	0	2	0	0	6	6.0
04	SOHIKISH, Michael	1	0	1	1.0	0	1	.000	0	1	.000	0	0	.000	0	0	0	0.0	0	0	0	0	0	0	0	0.0
	TEAM														15	8	23	2.3	0			0			0	
SAN	DIEGO STATE	10				260	609	.427	73	220	.332	117	169	.692	115	232	347	34.7	198	2	127	129	26	49	710	71.0
OPPO	NENTS	10				281	573	.490	89	225	.396	166	215	.772	86	255	341	34.1	167	-	154	113	27	60	817	81.7

 SCORE BY PERIODS:
 1st
 2nd
 OT
 20T
 Total

 SAN DIEGO STATE
 378
 332
 -710

 OPPONENTS
 380
 437
 -817

## **TEAM GAME-BY-GAME**

Opponent	Site/Date	FG-FGA	Pct	3P-3PA	Pct	FT-FTA	Pct	Off-Def	Tot	PF	AT	TO	BS	ST	1 st-2nd	Pts
at SDSU	H	32-57	.561	5-23	.217	22-31	.710	11-33	44	11	14	11	5	11	46-45	91
San Diego Christian	11/10	21-64	.328	7-32	.219	3-4	.750	8-19	27	22	16	15	1	7	24-28	52
SDSU	A	25-66	.379	8-21	.381	10-14	.714	10-26	36	20	18	15	2	4	40-28	68
at Arizona State	11/14	31-61	.508	8-25	.320	20-25	.800	8-34	42	17	18	12	5	9	34-56	91
at SDSU	H	33-67	.493	7-22	.318	10-15	.667	11-31	42	15	18	8	6	5	46-37	85
McNeese	11/17	20-64	.313	3-20	.150	9-12	.750	12-24	36	17	7	16	3	6	19-33	55
at SDSU	H	32-61	.525	13-25	.520	17-26	.654	11-30	41	9	21	13	4	7	40-54	9.
Eastern Illinois	11/20	24-66	.364	9-30	.300	6-7	.857	12-23	35	21	13	18		7	25-38	6:
SDSU vs. Sacramento State	N 11/23	29-61 19-53	.475 .358	10-25 6-23	.400 .261	21-27 8-18	.778 .444	18-32 7-19	50 26	21 25	13 11	20 22	1	9	49-40 14-38	89 55
SDSU vs. [/rv] Georgia	N 11/24	25-73 24-63	.342	3-19 8-24	.158	22-27 12-17	.815 .706	18-30 11-33	48 44	16 22	12	5 12	2	2	33-42 34-34	7:
SDSU vs. Washington State	N 11/26	33-74 29-62	.446 .468	8-30 13-28	.267 .464	12-20 22-25	.600	18-26 8-27	44 35	21 17	16 21	13 13	3	7	43-43 46-47	80
SDSU at San Diego	A 11/30	21-45 23-61	.467 .377	3-11 7-30	.273	21-28 4-7	.750 .571	6-31 8-23	37 31	13 20	6	17 11	7	9	30-36 22-35	66
at SDSU	H	24-54	.444	4-16	.250	23-29	.793	15-32	47	12	14	16	2 5	8	37-38	7!
Bradley	12/3	19-58	.328	7-21	.333	7-10	.700	8-18	26	21	10	16		13	23-29	52
at [/rv] SDSU California	H 12/9	20-49 22-49	.408 .449	6-28 4-11	.214 .364	16-19 15-19	.842 .789	4-20 8-25	24 33	19 21	15 10	14 17	3 2	6 11	34-28 39-24	6:
at SDSU	H	22-61	.361	7-23	.304	21-26	.808	11-27	38	16	14	9	1	8	25-47	7:
[12/15] Gonzaga	12/21	25-59	.424	9-29	.310	11-17	.647	9-32	41	23	17	16	10	5	23-47	7:
SDSU at Wyoming	A 12/27	25-61 27-59	.410 .458	9-24 12-29	.375 .414	10-15 16-22	.667 .727	11-29 7-28	40 35	22 14	7 14	14 11	2 2	6 4	40-29 37-45	6 <sup>1</sup>
at SDSU	H	29-65	.446	8-23	.348	13-20	.650	12-24	36	12	14	10	2	7	43-36	7!
Utah State	12/30	21-48	.438	9-24	.375	8-9	.889	4-23	27	19	10	19	6	3	29-30	5!
SDSU	A	28-58	.483	9-20	.450	12-18	.667	15-30	45	16	15	16	3	8	34-43	77
at Colorado State	1/2	25-62	.403	8-19	.421	10-17	.588	13-19	32	20	12	11	5	10	31-37	68
at SDSU	H	35-66	.530	8-27	.296	7-9	.778	10-25	35	20	25	9	7	10	32-53	8.
San José State	1/9	16-52	.308	1-11	.091	16-23	.696	13-22	35	12	4	18	1	6	23-26	49
SDSU at [/rv] Boise State	A 1/13	31-65 28-51	.477 .549	8-23 14-28	.348 .500	10-12 13-16	.833 .813	11-17 9-21	28 30	17 13	15 11	8 15	2	5 4	34-46 40-43	80
at SDSU	H	23-47	.489	3-9	.333	24-36	.667	6-23	29	20	12	10	3	6	40-33	7:
Fresno State	1/17	27-56	.482	5-13	.385	18-22	.818	7-22	29	24	15	9	4	3	36-41	7:
SDSU	A	27-61	.443	8-21	.381	13-15	.867	12-28	40	25	13	12	6	3	48-27	7!
at New Mexico	1/20	24-58	.414	13-29	.448	18-25	.720	11-23	34	16	13	5	3		38-41	79
at SDSU	H	35-63	.556	13-30	.433	14-21	.667	10-18	28	12	25	9	0 2	9	47-50	97
Colorado State	1/24	29-60	.483	11-25	.440	9-11	.818	12-19	31	21	16	16		7	33-45	78
SDSU	H	30-68	.441	9-22	.409	9-15	.600	18-21	39	20	12	16	3	3	38-40	78
at UNLV	1/27	34-58	.586	4-14	.286	16-27	.593	8-25	33	14	18	12	4	9	38-50	88
at SDSU	H	28-54	.519	11-26	.423	14-17	.824	12-29	41	14	15	14	10	5	35-46	8 <sup>-</sup>
Air Force	2/3	20-61	.328	6-27	.222	4-9	.444	14-15	29	17	17	13	1	10	21-29	
SDSU at Fresno State	A 2/6	25-56 31-59	.446 .525	4-12 5-14	.333 .357	7-13 12-14	.538 .857	14-18 10-18	32 28	17 18	7 16	16 10	2	4 7	26-35 37-42	6 <sup>-</sup>
SDSU	A	21-62	.339	10-30	.333	6-10	.600	11-24	35	17	12	11	0	5	35-23	58
at [23/23] Nevada	2/10	28-60	.467	11-34	.324	16-20	.800	10-32	42	13	18	9	2	3	35-48	83
at SDSU Wyoming	H 2/14	33-62 24-58	.532 .414	8-18 9-28	.444 .321	13-17 20-28	.765 .714	12-30 9-19	42 28	24 19	22 17	13 9	2	5 8	53-34 31-46	8
at SDSU UNLV	H 2/17															
SDSU	A															

SDSU A at Air Force 2/21

## 2017-18 STATISTICS

## **TEAM GAME-BY-GAME**

Opponent	Site/Date	FG-FGA	Pct	3P-3PA	Pct	FT-FTA	Pct	Off-Def	Tot	PF	AT	TO	BS	ST	1st-2nd	Pts
SDSU San José State	A 2/24															
at SDSU Boise State	H 2/27															
at SDSU Nevada	H 3/3															

## INDIVIDUAL GAME-BY-GAME (POINTS/REBS./ASTS.)

	0	2	3	4	5	10	11	20	21	24	31	42	45
	Devin	Adam	Trey	Michael	Jalen	Max	Matt	Jordan	Malik	Nolan	Montaque	Jeremy	Kameron
Opponent	Watson	Seiko	Kell	Sohikish	McDaniels	Montana	Mitchell	Schakel	Pope	Narain	Gill-Caesar	Hemsley	Rooks
SAN DIEGO CHRISTIAN	8/2/2	DND	9/1/1	4/1/0	2/5/2	9/4/0	6/8/2	7/3/0	20/6/0	9/7/1	3/0/0	10/1/6	4/3/0
at Arizona State	8/4/9	DND	16/10/4	0/0/0	0/1/0	15/2/1	3/2/1	2/3/0	14/8/0	4/1/0	CD	4/3/3	2/1/0
MCNEESE	20/4/8	DND	13/2/1	0/0/0	4/4/0	INJ	2/3/3	8/4/0	16/9/1	5/2/1	4/3/1	9/1/2	2/7/1
EASTERN ILLINOIS	10/2/3	DND	14/5/7	0/1/0	2/2/0	INJ	31/6/3	4/1/1	17/11/2	7/1/0	0/0/1	5/5/4	4/5/0
vs. Sacramento State#	12/1/2	DND	11/0/2	2/0/1	8/13/0	INJ	11/3/1	5/4/1	7/5/2	8/2/0	9/5/1	10/3/3	6/9/0
vs. [/rv] Georgia#	16/4/4	DND	13/9/5	CD	11/8/0	INJ	13/2/0	3/3/1	9/7/1	0/0/0	CD	6/1/0	4/6/1
vs. Washington State#	23/4/6	DND	19/5/3	CD	2/1/0	INJ	12/9/1	6/7/2	4/1/0	10/7/0	CD	6/3/4	4/4/0
at San Diego	26/3/1	DND	INJ	CD	2/2/0	INJ	13/4/0	0/1/1	6/9/2	0/4/0	2/2/0	11/3/0	6/7/2
BRADLEY	9/3/2	DND	INJ	0/0/0	14/12/2	0/0/0	5/6/1	2/1/0	13/6/1	9/4/2	6/3/1	13/5/5	4/5/0
CALIFORNIA	2/4/1	DND	3/0/3	CD	9/4/1	2/3/0	13/3/6	0/0/0	20/8/1	0/0/0	CD	13/0/2	0/2/1
[12/15] GONZAGA	10/1/3	DND	14/4/4	CD	15/10/1	1/3/0	15/5/2	0/0/0	9/6/1	CD	INJ	6/1/3	2/3/0
at Wyoming*	13/1/4	DND	7/6/1	CD	6/10/1	0/2/0	11/6/1	3/0/0	21/9/0	CD	6/2/0	INJ	2/0/0
UTAH STATE*	15/3/1	DND	7/3/2	CD	13/8/1	14/2/1	2/3/2	2/2/0	13/7/2	CD		9/0/4	4/3/1
at Colorado State*	11/2/5	DND	11/6/4	CD	19/10/0	3/1/1	9/6/3	3/5/0	8/9/1	CD		13/1/1	0/1/0
SAN JOSÉ STATE*	15/4/6	DND	5/5/7	2/0/0	13/7/1	17/4/1	7/4/2	6/5/2	17/4/1	0/0/0		0/0/5	3/1/0
at [/rv] Boise State*	19/4/8	DND	5/3/4	CD	16/5/1	3/0/0	13/4/0	6/0/0	18/9/2	CD		0/1/0	CD
FRESNO STATE*	11/1/3	DND	14/2/5	CD	14/13/1	CD	13/2/2	0/1/0	10/2/0	6/1/0		3/1/1	2/2/0
at New Mexico*	16/3/7	DNT	5/6/2	CD	13/7/0	8/6/3	7/2/1	6/1/0	16/8/0	2/1/0		2/2/0	0/0/0
COLORADO STATE*	11/3/6	DND	17/2/5	0/0/1	11/6/3	20/4/0	15/2/4	0/3/2	10/0/1	2/0/0		11/2/3	0/2/0
at UNLV*	9/4/4	DND	0/2/0	CD	9/6/0	11/3/0	11/8/3	3/1/1	14/8/2	CD		19/2/2	2/3/0
AIR FORCE*	13/3/4	DND	INJ	0/0/0	16/13/1	13/6/2	4/1/4	8/2/1	9/6/1	INJ		14/1/2	4/7/0
at Fresno State*	14/1/1	DND	INJ	CD	6/8/0	0/3/2	16/5/2	0/1/0	10/10/1	2/1/0		13/1/1	0/0/0
at [23/23] Nevada*	10/4/3	DND	INJ	CD	11/8/1	8/3/1	12/3/1	0/1/0	9/13/1	0/1/1		8/1/4	CD
WYOMING*	13/2/5	DND	6/4/6	CD	16/4/1	3/5/4	2/6/2	14/5/2	10/9/2	18/4/0		5/2/0	CD
UNLV*													

at Air Force  $^{\ast}$ 

at San José State\*

BOISE STATE\*

NEVADA\*

Red indicates players started. CD — Did Not Play-Coach's Decision. DND - Did Not Dress. DNT - Did Not Travel. INJ — Did Not Play-Injured. SUSP - Suspension. Caps denotes home game. # - Wooden Legacy (Titan Gym; Fullerton, Calif.). \* — Mountain West Game. ` - Mountain West Men's Basketball Championship (Thomas & Mack Center; Las Vegas, Nevada).

## **STARTING LINEUPS**

G/F	F	C	G	G	W-L	Record As SDSU Starter	Season	Career*
Mitchell	Pope	Rooks	Kell	Watson	5-2	Montaque Gill-Caesar		2-0
Kell	Pope	Rooks	Hemsley	Watson	0-1	Jeremy Hemsley	4-3	39-24
Mitchell	Pope	Rooks	Hemsley	Watson	3-0	Jalen McDaniels	6-7	6-7
Mitchell	McDaniels	Pope	Kell	Watson	5-5	Matt Mitchell	14-9	14-9
Mitchell	McDaniels	Pope	Hemsley	Watson	1-2	Max Montana		5-5
						Trey Kell	10-8	67-36
						Malik Pope	14-10	37-24
						Kameron Rooks	8-3	8-3
						Devin Watson	14-10	14-10
						* Aztec career		

## **INDIVIDUAL SUPERLATIVES**

Category	San Diego State	Opponent
Points Scored	31 - Matt Mitchell vs. Eastern Illinois (11-20-17)	44 - Chandler Hutchinson, Boise State (1-13-18)
Field Goals	10 - Malik Pope at Wyoming (12-27-17); Matt Mitchell vs. Eastern Illinois (11-20-17)	15 - Chandler Hutchinson, Boise State (1-13-18)
Field Goals Attempted	22 - Malik Pope at Wyoming (12-27-17)	21 - Chandler Hutchinson, Boise State (1-13-18)
Highest FG Percentage (min. 5 made)	.857 (6-7) Jalen McDaniels at New Mexico (1-20-18)	1.000 (7-7) - Nate Grimes, Fresno State (1-17-18); De'Quon Lake, ASU (11-14-17)
Highest FG Percentage (min. 10 made)	.714 (10-14) - Matt Mitchell vs. Eastern Illinois (11-20-17)	.769 (10-13) - Shakur Juiston, UNLV (1-27-18)
3-Point Field Goals Made	7 - Matt Mitchell vs. Eastern Illinois (11-20-17)	7 - Kendall Stephens, Nevada (2-10-18); Chandler Hutchinson, Boise State (1-13-18)
3-Point Field Goals Attempted	11 - Matt Mitchell vs. Easten Illinois (11-20-17)	13 - Kendall Stephens, Nevada (2-10-18)
3-Point Field Goal Percentage (min. 4 made)	.800 (4-5) - Jordan Schakel vs. Wyoming (2-14-18)	.700 (7-10) - Chandler Hutchinson, Boise State (1-13-18)
3-Point Field Goal Percentage (min. 5 made)	.636 (7-11) - Matt Mitchell vs. Eastern Illinois (11-20-17)	.700 (7-10) - Chandler Hutchinson, Boise State (1-13-18)
Free Throws	10 - Devin Watson at San Diego (11-30-17)	11 - Hayden Dalton, Wyoming (12-27-17)
Free Throws Attempted	11 - Devin Watson at San Diego (11-30-17)	14 - Hayden Dalton, Wyoming (12-27-17)
Free Throw Percentage (min. 7 made)	1.000 (8-8) - Jeremy Hemsley (12-3-17)	1.000 (8-8) - Yante Maten, Georgia (11-24-17); (7-7) Robert Franks, Wash. St. (11-26-17)
Free Throw Percentage (min. 10 made)	.909 (10-11) - Devin Watson at San Diego (11-30-17)	.909 (10-11) - Jordan Caroline, Nevada (2-10-18)
Offensive Rebounds	7 - Malik Pope at Fresno State (2-6-18)	6 - Jordan Caroline, Nevada (2-10-18); Kingsley Okoroh, California (12-9-17)
Defensive Rebounds	10 - Jalen McDaniels vs. Air Force (2-3-18), vs. Fresno State (1-17-18)	12 - Hayden Dalton, Wyoming (12-27-17); Johnathan Williams, Gonzaga (12-21-17)
Total Rebounds	13 - Malik Pope at Nevada; Jalen McDaniels vs. AFA, vs. Fresno, vs. Sacramento State	15 - H. Dalton, Wyo. (12-27-17); J. Williams, Gonz. (12-21-17); R. White, Ariz. St. (11-14-17)
Assists	9 - Devin Watson at Arizona State (11-14-17)	9 - Lindsey Drew, Nevada (2-10-18)
Blocked Shots	4 - Malik Pope at New Mexico (1-20-18), at San Diego (11-30-17)	4 - Killian Tillie, Gonzaga (12-21-17); Johnthan Williams, Gonzaga (12-21-17)
Steals	5 - Devin Watson at San Diego (11-30-17)	4 - six times
Minutes Played	40 - Devin Watson at San Diego (11-30-17)	40 - Lindsey Drew, Nevada (2-10-18); Don Coleman, California (12-9-17)

## **TEAM SUPERLATIVES**

SDSU High	SDSU Low	Category	Opponent High	Opponent Low
97 vs. Colorado State (1-24-18)	58 at Nevada (2-10-18)	Points Scored	93, vs. Washington State (11-26-17)	49, vs. San José State (1-9-18)
35 vs. CSU (1-24-18); vs. San José State (1-9-18)	20 vs. California (12-9-17)	Field Goals	34, at UNLV (1-27-18)	16, vs. San José State (1-9-18)
74 vs. Washington State (11-26-17)	45 at San Diego (11-30-17)	Field Goals Attempted	66, Eastern Illinois (11-20-17)	48, vs. Utah State (12-30-17)
.561 vs. San Diego Christian (11-10-17)	.339 at Nevada (2-10-18)	FG Percentage	.586, at UNLV (1-27-18)	.308, vs. San José State (1-9-18)
13 vs. CSU (1-24-18); vs. Eastern Illinois (11-20-17)	3 vs. Fresno (1-17-18); at USD (11-30-17); vs. Ga.(11-24-17)	3-Point Field Goals Made	14, at Boise State (1-13-18)	1, vs. San José State (1-9-18)
30 at Nevada; vs. CSU; vs. WSU	9 vs. Fresno State (1-17-18)	3-Point Field Goals Attempted	34, at Nevada (2-10-18)	11, vs. San José St. (1-9-18); California (12-9-17)
.520 vs. Eastern Illinois (11-20-17)	.158 vs. Georgia (11-24-17)	3-Point Field Goal Percentage	.500, at Boise State (1-13-18)	.091, vs. San José State (1-9-18)
23 vs. Bradley (12-3-17)	6 at Nevada (2-10-18)	Free Throws Made	22, vs. Washington State (11-26-17)	3, San Diego Christian (11-10-17)
36 vs. Fresno State (1-17-18)	9 vs. San José State (1-9-18)	Free Throws Attempted	28, vs. Wyoming (2-14-18)	4, San Diego Christian (11-10-17)
.867 at New Mexico (1-20-18)	.538 at Fresno State (2-6-18)	Free Throw Percentage	.889, vs. Utah State (12-30-17)	.444, vs. Air Force, vs. Sacramento State
18 - four times	4 vs. California (12-9-17)	Offensive Rebounds	14, vs. Air Force (2-3-18)	4, vs. Utah State (12-30-17)
33 vs. San Diego Christian (11-10-17)	17 at Boise State (1-13-18)	Defensive Rebounds	34, at Arizona State (11-14-17)	15, vs. Air Force (2-3-18)
50 vs. Sacramento State (11-23-17)	24 vs. California (12-9-17)	Total Rebounds	44, vs. Georgia (11-24-17)	26, Bradley (12-3-17); vs. Sac State (11-23-17)
25 at New Mexico (1-20-18)	9 vs. Eastern Illinois (11-20-17)	Fouls	25, vs. Sacramento State (11-24-17)	12,vs. CSU (1-24-18); vs. San José State (1-9-18)
1 - four times	0 - 19 times	Fouled Out	3, Gonzaga (12-21-17)	0, many times
25 vs. CSU (1-24-18); vs. San José State (1-9-18)	6 at San Diego (11-30-17)	Assists	21, vs. Washington State (11-26-17)	4, vs. San José State (1-9-18)
20 vs. Sacramento State (11-23-17)	5 vs. Georgia (11-24-17)	Turnovers	22, vs. Sacramento State (11-23-17)	5 at New Mexico (1-20-18)
10 vs. Air Force (2-3-18)	0 at Nevada (2-10-18)	Blocked Shots	10, Gonzaga (12-21-17)	1, five times
11 vs. San Diego Christian (11-10-17)	2 vs. Georgia (11-24-17)	Steals	13, Bradley (12-3-17)	3, at UN, vs. CSU; vs. Fresno; vs. USU; vs. Georgia
54 (2nd) vs. Eastern Illinois (11-20-17)	23 (2nd) at Nevada (2-10-18)	Points/Half	56 (2nd), at Arizona State (11-14-17)	14 (1st), vs. Sacramento State (11-23-17)
.621 (1st) vs. Colorado State (1-24-18)	.281 (2nd) at Nevada; (1st) vs. Gonzaga	FG Percentage/Half	.667 (2nd), at Arizona State (11-14-17)	.231 (1st), vs. Sacramento State (11-23-17)
7 vs. Colorado State (1-24-18)	2 vs. San Diego Christian (11-10-17)	Double-Figure Scorers	5, at Arizona State (11-14-17)	1, vs. Air Force, vs. BU ; vs. Sac State; vs. McNeese
+24 vs. Sacramento State (11-23-17)	-9 vs. California (12-9-17)	Rebound Margin	+9, California (12-9-17)	-24, vs. Sacramento State (11-23-17)
+35 vs. Sacramento State (11-23-17)	-11 at Fresno State (2-6-18)	Halftime Scoring Margin	+11, at Fresno State (2-6-18)	-35, vs. Sacramento State (11-23-17)

## **BIGGEST LEADS/TIME IN LEAD/SPECIALTY STATS**

				SDSU Big	Opp Big			SDSU in	Opp in		Pa	int	Off	TOs	2nd	l Ch.	Ben	ıch
Date	Opponent	SD	SU Result	Lead	Lead	Ties	LC	Lead	Lead	Tied	SD	Орр	SD	Орр	SD	Орр	SD	Орр
Nov. 10	SAN DIEGO CHRISTIAN	W	91-52	41	0	0	0	! 39:45	0:00	0:15	50	20	17	12	17	1	44	14
Nov. 14	at Arizona State	L	68-90	9	26	4	5	12:45	24:55	2:20	34	42	8	13	20	12	24	27
Nov. 17	MCNEESE	W	83-52	33	0	0	0	! 39:17	0:00	0:43	48	24	14	9	13	18	30	18
Nov. 20	EASTERN ILLINOIS	W	94-63	33	0	0	0	! 39:27	0:00	0:33	34	16	25	16	-11	8	23	18
Nov. 23	vs. Sacramento State#	W	89-52	47	0	0	0	! 39:15	0:00	0:18	30	20	26	15	8	8	42	22
Nov. 24	vs. [/rv] Georgia#	W	75-68	8	12	8	15	13:42	21:10	5:08	34	18	17	2	15	9	20	23
Nov. 26	vs. Washington State#	L	86-93	9	7	12	14	20:11	14:14	5:34	42	24	-11	14	18	7	24	29
Nov. 30	at San Diego	W	66-57	14	3	1	5	! 35:37	2:05	2:18	18	14	8	14	2	2	4	11
Dec. 3	BRADLEY	W	75-52	29	0	0	0	! 39:48	0:00	0:12	38	18	27	13	17	8	31	26
Dec. 9	CALIFORNIA	L	62-63	4	14	3	4	3:28	34:19	2:13	24	30	13	19	4	8	24	16
Dec. 21	[12/15] GONZAGA	W	72-70	12	0	0	0	! 38:25	0:00	1:35	28	32	14	8	-11	7	30	16
Dec. 27	at Wyoming*	L	69-82	5	19	3	9	14:31	24:45	0:44	24	26	8	14	9	8	-11	9
Dec. 30	UTAH STATE*	W	79-59	21	0	0	0	! 39:05	0:00	0:55	38	18	23	8	14	6	29	22
Jan. 2	at Colorado State*	W	77-68	9	3	4	8	33:41	3:49	2:30	30	20	11	15	18	-11	19	9
Jan. 9	SAN JOSÉ STATE*	W	85-49	42	4	4	4	! 31:35	3:20	4:26	46	24	18	8	7	8	28	17
Jan. 13	at [/rv] Boise State*	L	80-83	4	- 11	3	- 11	5:39	32:03	2:18	38	24	14	5	13	6	9	0
Jan. 17	FRESNO STATE*	L	73-77	10	6	9	13	20:23	11:03	8:33	36	40	6	8	8	12	-11	19
Jan. 20	at New Mexico*	L	75-79	13	5	2	6	32:28	3:32	4:00	34	18	5	9	10	8	18	21
Jan. 24	COLORADO STATE*	W	97-78	27	0	2	0	! 38:50	0:00	1:10	34	26	20	9	18	13	33	27
Jan. 27	at UNLV*	L	78-88	1	12	4	8	1:47	35:47	2:26	30	48	14	18	19	10	35	15
Feb. 3	AIR FORCE*	W	81-50	24	0	2	0	! 39:40	0:00	0:20	28	10	17	18	19	13	25	29
Feb. 6	at Fresno State*	L	61-79	3	23	1	9	8:45	29:59	1:16	40	42	12	21	16	12	2	23
Feb. 10	at [23/23] Nevada*	L	58-83	4	25	6	10	7:26	27:16	5:18	18	26	8	9	8	19	8	10
Feb. 14	WYOMING*	W	87-77	23	1	1	2	39:04	0:32	0:24	44	22	11	11	18	9	40	1
Feb. 17	UNLV*																	
Feb. 21	at Air Force*																	
Feb. 24	at San Jose State*																	
Feb. 27	BOISE STATE*																	
March 3	NEVADA*																	

Caps denotes home game. Red denotes loss. # - Wooden Legacy (Titan Gym; Fullerton, Calif.). \* — Mountain West Game. ` - Mountain West Men's Basketball Championship (Thomas & Mack Center; Las Vegas, Nevada). ! - indicates San Diego State did not trail in the second half of a victory.

LEADS AND DEFICITS	SEASON	MOUNTAIN WEST GAME
SDSU Biggest Halftime Lead	27 vs. McNeese (11-17-17)	22 vs. Wyoming (2-14-18)
SDSU Biggest Halftime Lead Lost	10 at New Mexico (1-20-18)	10 at New Mexico (1-20-18)
SDSU Biggest Halftime Lead Lost in a Loss	10 at New Mexico (1-20-18)	10 at New Mexico (1-20-18)
SDSU Biggest Halftime Deficit	11 at Fresno State (2-6-18)	11 at Fresno State (2-6-18)
SDSU Biggest Halftime Deficit Overcome	6 at Boise State (1-13-18)	6 at Boise State (1-13-18)
SDSU Biggest Halftime Deficit Overcome for Victory	1 vs. Georgia (11-24-17)	none
SDSU Biggest Lead	47 vs. Sacramento State (11-23-17)	42 vs. San José State (1-9-18)
SDSU Biggest Lead Lost	13 at New Mexico (1-20-18)	13 at New Mexico (1-20-18)
SDSU Biggest Lead Lost in a Loss	13 at New Mexico (1-20-18)	13 at New Mexico (1-20-18)
SDSU Biggest Deficit	26 at Arizona State (11-14-17)	25 at Nevada (2-10-18)
SDSU Biggest Deficit Overcome	14 vs. California (12-9-17)	11 at UNLV (1-27-18), at Boise State (1-13-18)
SDSU Biggest Deficit Overcome in a Victory	12 vs. Georgia (11-24-17)	6 at Nevada (2-10-18)

## BIGGEST RUN/STARTERS, POINTS, MINUTES BY CLASS

				Bigg	est Run	Starters			Points B	y Class		Mi	nutes By	Class
Date	Opponent	9	DSU Result	SDSU	Opp.	By Class (SrJrSo.Fr.)	Sr.	Jr.	So.	Fr.	Sr.	Jr.	So.	Fr.
Nov. 10	SAN DIEGO CHRISTIAN	W	91-52	14	5	3-1-0-1	33	34	9	15	51	77	19	53
Nov. 14	at Arizona State	L	68-90	8	12	3-1-0-1	32	27	4	5	68	84	14	34
Nov. 17	MCNEESE	W	83-52	17	9	3-1-0-1	31	33	5	14	70	60	15	55
Nov. 20	EASTERN ILLINOIS	W	94-63	14	6	3-1-0-1	35	15	7	37	76	58	7	59
Nov. 23	vs. Sacramento State#	W	89-52	12	6	3-1-0-1	24	37	8	24	42	63	24	71
Nov. 24	vs. [/rv] Georgia#	W	75-68	11	7	3-1-0-1	26	22	0	27	77	54	- 1	68
Nov. 26	vs. Washington State#	L	86-93	9	8	3-1-0-1	27	29	10	20	59	55	18	68
Nov. 30	at San Diego	W	66-57	6	6	2-2-0-1	12	39	0	15	49	83	16	52
Dec. 3	BRADLEY	W	75-52	11	8	2-2-0-1	17	28	9	21	35	82	15	68
Dec. 9	CALIFORNIA	L	62-63	9	10	3-1-0-1	23	17	0	22	62	77	- 1	60
Dec. 21	[12/15] GONZAGA	W	72-70	11	8	2-2-0-1	25	16	0	31	57	71	0	72
Dec. 27	at Wyoming*	L	69-82	6	10	2-1-0-2	30	19	0	20	74	57	0	69
Dec. 30	UTAH STATE*	W	79-59	10	5	2-1-0-2	24	38	0	17	67	67	0	66
Jan. 2	at Colorado State*	W	77-68	7	10	2-1-0-2	19	27	0	31	63	67	0	70
Jan. 9	SAN JOSÉ STATE*	W	85-49	16	6	2-1-0-2	25	34	0	26	69	59	4	68
Jan. 13	at [/rv] Boise State*	L	80-83	9	7	2-1-0-2	23	22	0	35	64	60	0	76
Jan. 17	FRESNO STATE*	L	73-77	9	7	2-1-0-2	26	14	6	27	61	53	12	74
Jan. 20	at New Mexico*	L	75-79	8	9	2-1-0-2	21	26	2	26	63	69	2	66
Jan. 24	COLORADO STATE*	W	97-78	11	6	2-1-0-2	27	42	2	26	57	71	4	68
Jan. 27	at UNLV*	L	78-88	9	7	2-1-0-2	16	39	0	23	38	91	0	71
Feb. 3	AIR FORCE*	W	81-50	10	6	1-2-0-2	13	40	0	28	40	82	0	78
Feb. 6	at Fresno State*	L	61-79	5	10	1-2-0-2	10	27	2	22	26	93	6	75
Feb. 10	at [23/23] Nevada*	L	58-83	8	10	1-2-0-2	9	26	0	23	29	94	- 11	66
Feb. 14	WYOMING*	W	87-77	12	7	2-1-0-2	16	21	18	32	49	76	18	57
Feb. 17	UNLV*													
Feb. 21	at Air Force*													
Feb. 24	at San Jose State*													
Feb. 27	BOISE STATE*													
March 3	NEVADA*													

Caps denotes home game. Red denotes loss. # - Wooden Legacy (Titan Gym; Fullerton, Calif.). \* — Mountain West Game. ` - Mountain West Men's Basketball Championship (Thomas & Mack Center; Las Vegas, Nevada). ! - indicates San Diego State did not trail in the second half of a victory.

SAN DIEGO STATE LARGEST RUNS (X-0)						
Date	Opponent	Run	Prior	After		
Nov. 20	McNeese	17	20-13	37-13		
Jan. 9	San Jose State	16	32-25	48-25		
Nov. 17	McNeese	14	12-8	26-8		
Nov. 10	San Diego Christian	14	71-44	85-44		
Nov. 10	San Diego Christian	*14	0-0	14-0		
Feb. 14	Wyoming	12	25-21	37-21		
Nov. 23	vs. Sacramento State	*12	0-0	12-0		
Jan. 24	Colorado State	11	36-31	47-31		
Dec. 21	Gonzaga	*11	0-0	11-0		
Dec. 3	Bradley	11	11-3	22-3		
Nov. 24	vs. Georgia	11	20-27	31-27		
Nov. 17	McNeese	11	65-45	76-45		
Nov. 10	San Diego Christian	11	46-27	57-27		
Feb. 3	Air Force	10	51-32	61-32		
Dec. 30	Utah State	10	60-49	70-49		
Dec. 3	Bradley	10	56-37	66-37		

<b>OPPONENT</b>	LARGEST RUNS (X-0)			7
Date	Opponent	Run	Prior	After
Nov. 14	at Arizona State	12	52-64	52-76
Feb. 10	at Nevada	10	20-16	20-26
Feb. 6	at Fresno State	10	20-20	20-30
Jan. 2	at Colorado State	10	7-0	7-10
Dec. 27	at Wyoming	10	50-46	50-56
Dec. 9	California	+10	34-38	34-48
Nov. 14	at Arizona State	10	50-54	50-64

 $<sup>^{</sup>st}$  - indicates run opened game, + - indicates run overlaped halftime.

## MISCELLANEOUS STATISTICS

	Team Leader			Games With					Double-Double	es
SEASON	Points	Rebounds	Assists	10+ Pts	20+Pts	30+Pts	10+Rebs	10+Ast	Point/Reb.	Point/Ast.
Montaque Gill-Caesar										
Jeremy Hemsley	1		5	10						
Trey Kell	2	2	6	9			1		1	
Jalen McDaniels	5	10		13			7		5	
Matt Mitchell	4	3	3	14	1	1				
Max Montana	2		1	6	1					
Nolan Narain	1			2						
Malik Pope	5	10	1	16	3		3		2	
Kameron Rooks			1							
Jordan Schakel				1						
Adam Seiko										
Michael Sohikish										
Devin Watson	8		10	19	3					

	Team Leader			Games With					Double-Doubl	es
CAREER	Points	Rebounds	Assists	10+ Pts	20+Pts	30+Pts	10+Rebs	10+Ast	Point/Reb.	Point/Ast.
Montaque Gill-Caesar		1		17	1					
Jeremy Hemsley	27		30	57	9	1				
Trey Kell	30	10	36	68	7		3		2	
Jalen McDaniels	5	10		13			7		5	
Matt Mitchell	4	3	3	14	1	1				
Max Montana	3	6	1	17	2					
Nolan Narain	1			2						
Malik Pope	19	31	10	45	6		9		9	
Kameron Rooks			1	4			3		1	
Jordan Schakel				1						
Adam Seiko										
Michael Sohikish										
Devin Watson	8		10	61	22	3				

DUNKS		GM. HIGI
Malik Pope	23	
Jalen McDaniels	16	
Matt Mitchell	4	
Trey Kell	2	
Max Mntana	1	
Nolan Narain	1	
TOTAL	47	

#### TOP SCORING PERFORMANCES

- 31, Matt Mitchell vs. Eastern Illinois (11-20-17)
- 26, Devin Watson at San Diego (11-30-17)
- 23, Devin Watson vs. Washington State (11-26-17)
- 21, Malik Pope at Wyoming\* (12-27-17)
- 20, Max Montana vs. Colorado State\* (1-24-18) 20, Malik Pope vs. California (12-9-17)
- 20. Devin Watson vs. McNeese (11-17-17)
- 20, Malik Pope vs. San Diego Christian (11-10-17)
- 19, Jeremy Hemsley at UNLV\* (1-27-18)
- 19, Devin Watson at Boise State\* (1-13-18)
- 19, Jalen McDaniels at Colorado State\* (1-2-18) 19, Trey Kell vs. Washington State (11-26-17)
- 18, Nolan Narain vs. Wyoming\* (2-14-18)
- 18, Malik Pope at Boise State\* (1-13-18)
- 17, Trey Kell vs. Colorado State\* (1-24-18)
- 17, Max Montana vs. San José State\* (1-9-18)
- 17, Malik Pope vs. San José State\* (1-9-18)
- 17, Malik Pope vs. Eastern Illinois (11-20-17)

#### TOP REBOUNDING PERFORMANCES

- 13, Malik Pope at Nevada\* (2-10-18)
- 13, Jalen McDaniels vs. Air Force\* (2-3-18)
- 13, Jalen McDaniels vs. Fresno State\* (1-17-18)
- 13, Jalen McDaniels vs. Sacramento State (11-24-17)

- 12, Jalen McDaniels vs. Bradley (12-3-17)
- 11, Malik Pope vs. Eastern Illinois (11-20-17)
- 10, Malik Pope at Fresno State\* (2-6-18)
- 10, Jalen McDaniels at Wyoming\* (12-27-17)
- 10, Jalen McDaniels vs. Gonzaga (12-21-17)
- 10, Trey Kell at Arizona State (11-14-17)
- 10, Jalen McDaniels at Colorado State\* (1-2-18)
- 9, Malik Pope vs. Wyoming\* (2-14-18)
- 9, Malik Pope at Boise State\* (1/13/18) 9, Malik Pope at Colorado State\* (1-2-18)
- 9, Malik Pope at Wyoming\* (12-27-17)
- 9, Malik Pope at San Diego (11-30-17)
- 9, Matt Mitchell vs. Washington State (11-26-17)
- 9, Trey Kell vs. Georgia (11-24-17)
- 9, Kameron Rooks vs. Sacramento State (11-23-17)
- 9, Malik Pope vs. McNeese (11-17-17)

#### TOP ASSIST PERFORMANCES

- 9, Devin Watson at Arizona State (11-14-17)
- 8, Devin Watson at Boise State\* (1-13-18)
- 8, Devin Watson vs. McNeese (11-17-17)
- 7, Devin Watson at New Mexico\* (1-20-18)
- 7, Trey Kell vs. San José State\* (1-9-18)
- 7, Trey Kell vs. Eastern Illinois (11-20-17)
- 6, Trey Kell vs. Wyoming\* (2-14-18)
- 6, Devin Watson vs. Colorado State\* (1-24-18) 6, Devin Watson vs. San José State\* (1-9-18)
- 6, Matt Mitchell vs. California (12-9-17)
- 6, Devin Watson vs. Washington State (11-26-17)
- 6, Jeremy Hemsley vs. San Diego Christian (11-10-17)
- 5, Devin Watson vs. Wyoming\* (2-14-18)
- 5, Trey Kell vs. Colorado State\* (1-24-18)
- 5, Trey Kell vs. Fresno State\* (1-17-18)
- 5, Jeremy Hemsley vs. San José State\* (1-9-18)

- 5, Devin Watson at Colorado State\* (1-2-18)
- 5, Jeremy Hemsley vs. Bradley (12-3-17)
- 5, Trey Kell vs. Georgia (11-24-17)

#### **TOP 3-POINT FG PERFORMANCES**

- 7, Matt Mitchell vs. Eastern Illinois (11-20-17) 5, Max Montana vs. Colorado State\* (1-24-18)
- 4, Jordan Schakel vs. Wyoming\* (2-14-18)
- 4, Devin Watson at Boise State\* (1-13-18)
- 4, Max Montana at Arizona State (11-14-17)

#### TOP STEALS

- 5, Devin Watson at San Diego (11-30-17)
- 4, Jalen McDaniels vs. San José State\* (1-9-18)
- 4, Trey Kell vs. Washington State (11-26-17)
- 3, Jalen McDaniels vs. Colorado State\* (1-24-18)
- 3. Devin Watson vs. Sacramento State (11-23-17)
- 3, Matt Mitchell vs. Eastern Illinois (11-20-17)
- 3, Malik Pope at Arizona State (11-14-17)
- 3, Jeremy Hemsley vs. San Diego Christian (11-10-17)
- 3, Devin Watson vs. San Diego Christian (11-10-17)

#### GAMES MISSED

GAMES MISSED	
Max Montana	)
Trey Kell	
Max Montana   5	
Jeremy Hemsley	
Nolan Narain	
TOTAL 12	,

\* - conference game. ` - conference tournament game.

# SEASON/CAREER HIGHS

#### **#0 • DEVIN WATSON**

	Season	Career
Points	26 at San Diego, 11-30-17	33 - two times
Rebounds	4 - eight times	8 vs. Coppin State, 12-18-15
Assists	9 at Arizona State, 11-14-17	9 at Arizona State, 11-14-17
Steals	5 at San Diego, 11-30-17	6 at Florida Gulf Coast, 11-25-14
Blocked Shots		
Minutes	40 at San Diego, 11-30-17	42 - two times
10+ Scoring Games	19 times (12-7)	61 times
20+ Scoring Games	3 times (2-1)	21 times
30+ Scoring Games		3 times

## #2 • ADAM SEIKO Season/Career

	Season/Career	
Points		
Points Rebounds		
Assists		
Steals		
Assists Steals Blocked Shots		
Minutos		

#### #3 • TREY KELL

	Season	Career
Points	19 vs. Washington State, 11-26-17	27 vs. Fresno State*, 1-19-16
Rebounds	10 at Arizona State, 11-14-17	12 vs. Air Force*, 3-1-17
Assists	7 - two times	7 - four times
Steals	4 vs. Washington State, 11-26-17	5 - two times
Blocked Shots	1 - five times	2 - three times
Minutes	38 vs. Georgia, 11-24-17	38 vs. Georgia, 11-24-17
10+ Scoring Games	10 times (7-3)	67 times (50-17)
20+ Scoring Games	·	7 times (6-1)

## #4 • MICHAEL SOHIKISH

	Season/Career
Points	4 vs. San Diego Christian, 11-10-17
Rebounds	1 vs. San Diego Christian, 11-10-17
Assists	1 - two times
Steals	1 - two times
Blocked Shots	
Minutes	6 vs. Sacramento State, 11-23-17

## #5 • JALEN MCDANIELS

	Season/Career
Points	19 at Colorado State*, 1-2-18
Rebounds	13 - three times
Assists	3 vs. Colorado State*, 1-24-18
Steals	4 vs. San José State*, 1-9-18
Blocked Shots	2 - two times
Minutes	36 vs. Fresno State* (1-17-18)
10+ Scoring Games	13 times (9-4)
10+ Rebounding Games	7 times (5-2)
Double-Doubles	5 times (4-1)

#### #10 • MAX MONTANA

	Season	Career
Points	20 vs. Colorado State*, 1-24-18	21 vs. Boise State`, 3-9-17
Rebounds	6 - two times	9 - two times
Assists	4 vs. Wyoming*, 2-14-18	4 vs. Wyoming*, 2-14-18
Steals	2 vs. San Diego Christian, 11-10-17	3 at UNLV*, 1-17-17
Blocked Shots	1 - two times	1 - 11 times
Minutes	24 - two times	34 at Boise State*, 1-7-17
10+ Scoring Games	6 times (5-1)	16 times

#### #11 • MATT MITCHELL

	Season/Career
Points	31 vs. Eastern Illinois, 11-20-17
Rebounds	9 vs. Washington State, 11-26-17
Assists	6 vs. California, 12-9-17
Steals	3 vs. Eastern Illinois, 11-20-17
Blocked Shots	3 vs. Air Force*, 2-3-18
Minutes	36 vs. Gonzaga, 12-21-17
10+ Scoring Games	14 times (6-8)
20+ Scoring Games	1 time (1-0)

#### #20 • JORDAN SCHAKEL

	Season/Career
Points	14 vs. Wyoming*, 2-14-18
Rebounds	7 vs. Washington State, 11-26-17
Assists	2 - four times
Steals	2 vs. San José State*, 1-9-18
Blocked Shots	1 - three times
Minutes	26 vs. Washington State, 11-26-17
10+ Scoring Games	1 time (1-0)

#### #21 • MALIK POPE

	Season	Career
Points	21 at Wyoming*, 12-27-17	22 - two times
Rebounds	13 at Nevada*, 2-10-18	13 at Nevada*, 2-10-18
Assists	2 - seven times	5 vs. UNLV*, 3-5-16
Steals	3 at Arizona State, 11-14-17	4 vs. Wyoming*, 1-31-17
Blocked Shots	4 - two times	4 - two times
Minutes	36 vs. California, 12-9-17	37 at New Mexico*, 3-1-16
10+ Scoring Games	16 times (8-8)	45 times (29-16)
20+ Scoring Games	3 times (1-2)	6 times (3-3)
Double-Doubles	2 times (1-1)	9 times (7-2)

#### #24 • NOLAN NARAIN

	Season	Career
Points	18 vs. Wyoming*, 2-14-18	18 vs. Wyoming*, 2-14-18
Rebounds	7 - two times	7 - two times
Assists	2 vs. Bradley, 12-3-17	2 vs. Bradley, 12-3-17
Steals	2 vs. Bradley, 12-3-17	2 vs. Bradley, 12-3-17
Blocked Shots	1 - two times	1 - two times
Minutes	24 vs. Sacramento State, 11-23-17	24 vs. Sacramento State, 11-23-17
10+ Scoring Games	2 times (1-1)	2 times (1-1)

### #42 • JEREMY HEMSLEY

	Season	Career
Points	19 at UNLV*, 1-27-18	30 at Nevada*, 1-4-17
Rebounds	5 - two times	7 vs. San José State*, 1-10-17
Assists	6 vs. San Diego Christian, 11-10-17	9 vs. Savannah State, 11-28-16
Steals	3 vs. San Diego Christian, 11-10-17	4 at Wyoming*, 2-24-16
Blocked Shots	1 - two times	2 - four times
Minutes	32 - four times	38 vs. New Mexico*, 2-6-16
10+ Scoring Games	10 times (7-3)	56 times (38-18)
20+ Scoring Games		9 times (7-2)
30+ Scoring Games	·	1 time (0-1)
	· ·	

#### #45 • KAMERON ROOKS

	Season	Career
Points	6 - two times	15 vs. UC Irvine, 11-16-16
Rebounds	9 vs. Sacramento State, 11-23-17	14 at Washington, 2-18-16
Assists	2 at San Diego, 11-30-17	2 - three times
Steals	2 vs. McNeese, 11-17-17	2 - two times
Blocked Shots	3 vs. McNeese, 11-17-17	4 - two times
Minutes	20 vs. McNeese, 11-17-17	34 vs. UC Irvine, 11-16-16
10+ Scoring Games		4 times
10+ Rebounding Games		3 times
Double-Doubles		1 times

## **MISCELLANEOUS STATISTICS**

### San Diego State's Record When...

	2017-18		SDSU	и.
Category Home	<b>Season</b> 10-2	1999-2000 238-63	Streak Won 3	Note SDSU is 66-11 in its last 77 home games and 42-6 in its last 48 MW home games (since Jan. 26, 2013)
Away	2-7	106-122	Lost 5	SDSU is 60-11 in its last 93 road games; Aztecs are 56-28 in last 84 road games vs. non-AP top 25 teams
Neutral	2-7	57-33	Lost 1	Aztecs have won 35 of the last 53 games at neutral sites (35-18)
Neonu	Z-1	J1-00	LU31 1	Affect linke woll by on the instruct of different linearity sites (207-10)
Scoring First	12-5		Won 1	SDSU is 129-39 in its last 168 games in which it has scored first
Opponent Scores First	2-5		Lost 4	SDSU is 73-31 in its last 104 games in which the opponent has scored first
Leading at Half	13-4	314-55	Won 3	SDSU is 75-12 in its last 87 games when ahead at half; 82-5 in last 87 at home when leading at half
Trailing at Half	1-4	70-156	Lost 4	SDSU is 6-15 the last 21 times trailing at the half and 32-44 since the start of '10-11
Tied at Half	0-2	16-8	Lost 2	SDSU is 7-5 in last 12 games that have been tied at half
Leading with 5:00 Left	13-4		Won 3	Won 266 of last 275; 164-game winning streak snapped vs. Boise State (2-27-16); Last loss before 164-game winning streak: at Wyoming (1-9-10)
Trailing with 5:00 Left	0-6		Lost 17	SDSU is 7-49 in its last 56; Last win: vs. Utah State (3-10-16)
Tied with 5:00 Left	1-0	00.14	Won 1	SDSU is 4-3 in last seven outings
In Overtime		22-14	Won 3	SDSU is $21-2$ in its last $23$ in $0\overline{1}$ ; Last loss: at Cincinnati (12-17-14); Won last seven 0T home games
SDSU Outrebounds Opp.	11-5	295-91	Won 1	SDSU is 42-12 in its last 54 and 152-31 in its last 183 games. Last loss: at Fresno State (2-6-18)
SDSU is Outrebounded	2-4	93-119	Lost 1	SDSU is 42-34 in its last 76 games when outrebounded; Last win: vs. Colorado State (1-24-18)
SDSU Commits Fewer TOs	9-2	237-69	Won 1	SDSU is 54-9 in its last 63 when committing fewer turnovers. Last loss: at Boise State (1-13-18)
Opp. Commits Fewer TOs	4-7	135-133	Won 1	SDSU is 67-41 in its last 108 games when committing more turnovers; Last win: vs. Wyoming (2-14-18)
SDSU More FT Attempts	12-1	295-76	Won 2	SDSU is 150-26 in its last 176 games in the category. Last loss: vs. Fresno State (1-17-18)
Opp. More FT Attempts	2-8	92-135	Won 1	SDSU is 45-39 in its last 84 games in this category. Last win: vs. Wyoming (2-14-18)
·· ·				, , ,
SDSU Shoots Better than Opp.	12-2	323-45	Won 3	SDSU is 14-2 in last 16; 175-12 in last 187 with higher FG pct. Last loss: at New Mexico (1-20-18)
Opp. Shoots Better than SDSU	2-8	72-171	Lost 5	SDSU is 36-56 since the start of '10-11 when the opponent has a higher FG pct.; Last win: vs. Gonzaga (12-21-17)
SDSU Shoots 50% or Better	6-0	135-14	Won 64	Won 64 straight; Last loss: at No. 15 UNM (2-6-10); Won 71 straight at home when FG pct. >= 50.0 pct. (last loss: UNLV, 1-26-02)
SDSU Shoots 40-50%	6-8	196-94	Lost 5	Since March 3, 2010, SDSU is 101-26 overall and 53-7 at home
SDSU Shoots 40% or Less	2-2	69-111	Lost 1	SDSU is 62-15 when shooting 38.9 pct. or better (since Jan. 31, 2015); SDSU is 67-5 since Feb. 22, 2012, at home when shooting at least 38.9 pct.
Opp. Shoots 50% or Better	0-4	24-64	Lost 6	Duke snapped streak of 41 straight SDSU foes to shoot less than 50 pct. in the '15 NCAA tourney
Opp. Shoots 40-50%	5-6	152-120	Won 1	Suffered seven losses last season. Last loss: at No. 23/23 Nevada (2-10-18)
Opp. Shoots 40% or Less	9-0	224-35	Won 10	SDSU is 218-30 in last 248 games. Last loss: at New Mexico (3-4-17)
CDCII Danada Outronous Ouro	10.4	005.00	W 1	CDCH 1-127 20 to day and a state of the 2010 11 areas Advanced 100 204 to Lead 100 areas
SDSU Bench Outscores Opp. Opp. Bench Outscores SDSU	10-4	235-88 156-122	Won 1	SDSU is 137-28 in this category since the beginning of the 2010-11 season; Aztecs are 105-24 in last 129 games  SDSU is 60-40 in this category since the beginning of the 2010-11 season
Opp. Bench Odiscores 3030	4-6	130-122	Lost 2	SUDU IS OV-40 III IIIIS CAIEGOTY SINCE THE DEGININING OF THE ZUTU-11 SEASON
SDSU Scores Less Than 60	0-1	37-79	Lost 2	SDSU is 23-29 in its last 52 games when scoring less than 60 points; Last win: vs. Air Force (3-1-17)
SDSU Scores At Least 60 & Less Than 70	1-4	110-88	Lost 3	SDSU is 57-27 in its last 84 games. Last loss: at Fresno State (2-6-18)
SDSU Scores Between 70-79	5-3	153-32	Lost 3	SDSU is 7-3 in last 10, 94-11 in its last 105 when scoring 70-79. Last loss: at New Mexico (1-20-18); 29-2 at home in last 31
SDSU Scores Between 80-89	5-2	74-18	Won 2	SDSU is 26-4 in its last 30 games when scoring between 80-89 points
SDSU Scores Between 90-99	3-0	23-2	Won 18	The Aztecs have won 18 straight games and are 23-2 since 1999-2000 in this category
SDSU Scores 100+		3-0	Won 26	The Aztecs have won 26 straight games when reaching triple digits
Opp. Scores Less Than 60	8-0	205-22	Won 10	SDSU is 132-12 in the category in last 144 games; Last loss: at Colorado State (2-25-17)
				SDSU is 111-4 the last 115 home games when holding the opponent to 60 points or less
Opp. Scores Less Than 50	1-0	69-4	Won 5	SDSU is 54-3 in last 57 in this category (at UW, 12-7-14; vs. Wyo., 3-14-15; Little Rock, 11-21-15)
Opp. Scores Between 50-59	6-0	134-18	Won 7	SDSU is 48-7 in last 55 games in this category; 55-2 in last 57 home games
Opp. Scores Between 60-69	3-1	126-59	Won 1	SDSU is 58-23 in the category since the start of 2010-11.
Opp. Scores Between 70-79 Opp. Scores Between 80-89	3-3 0-4	62-76 6-43	Won 1 Lost 5	SDSU is 19-24 in its last 43 games when allowing between 70-79 points SDSU is 2-9 since the beginning of the 2010-11 season in this category.
Opp. Scores Between 90-99	0-4	1-16	Lost 2	SDSU snapped a 24-game losing streak in the category by winning at TCU (3-3-12)
Opp. Scores 100+	0-2	0-3	Lost 9	3D30 Shipped a 24-yame toshiy Sheak in the calegory by winning at 1CO (3-3-12)
opp. scores 100+		0-0	LU31 7	
Wearing Black	2-7		Lost 5	SDSU is 18-20 in last 38 and 46-38 in its last 84 in the black uniforms; Last worn at home vs. UNM (1-1-17)
Wearing Red			Won 1	Aztecs are 15-5 in their last 20 when wearing red since the start of 2010-11; Last worn: at San Jose St. (2-21-15)
Wearing White	11-3		Won 3	Last wore on the road at USD (11-30-17)
Wearing Retro White	3-1	6-3	Won 2	Wore vs. USD and vs. No. 2/3 Kansas in 2015-16; vs. Alabama State, Wyoming, Air Force in 2016-17; vs. Georgia and California, USU, CSU in 2017-18
Wearing Camouflage		0-1	Lost 1	SDSU lost to No. 9/9 Syracuse (11-11-12)
Wearing Pewter Gray		3-1	Won 2	Uniforms made its debut vs. USD (12-15-12); also worn against UNLV (1-16-13), FS (2-9-13), BSU (3-13-13)
Wearing Turqouise	1-0	4-0	Won 4	Uniforms made its debut vs. Bakersfield (11-20-14); Also worn vs. SD Christian (11-18-15), vs. Savannah St. (11-28-16), vs. McNeese (11-17-17)
On Monday	1-0		Won 4	Aztecs are 13-2 on Monday since the beginning of 2010-11
On Tuesday	2-2		Lost 1	SDSU is 34-9 in its last 43 games played on Tuesday. Last loss: at Fresno State (2-6-18)
On Wednesday	2-2		Won 2	SDSU is 17-6 in last 23 and 47-14 in its last 61 games played on Wednesday
On Thursday On Friday	3-0 3-0		Won 11	Aztecs played just 25 Thursday games since the start of the 2010-11 season
On Saturday	2-5		Won 3 Lost 1	SDSU is 26-5 in its last 31 games played on the day SDSU is 57-29 in its last 86 games played on Saturday
On Sunday	1-1		Won 1	The Aztecs have played only 22 Sunday games since the beginning of the 2010-11 campaign (14-8)
on soliday	1-1		muli I	THE ALIGES HAVE PROPER ONLY AL JOINARY MAINES SHILE HIS DOGININING OF THE ACTION I CHIMPUNGH (1440)
In November	6-2		Won 1	SDSU is 40-11 in November since the beginning of the 2010-11 campaign
In December	3-2		Won 1	The Aztecs are 47-11 in their last 58 games played in December. Last loss: at Wyoming (12-27-17)
In January	3-4		Lost 1	SDSU is 31-11 in last 42 and 47-15 in last 62 January games
In February	2-2		Won 1	SDSU is 29-15 in its last 44 games played during the month
In March			Lost 1	The Aztecs are 46-17 in their last 63 March games
				•

## SAN DIEGO STATE CAREER RECORDS

Poi	int	S			
Rk	DI	Name	Years	GP	Points
1.	1.	Brandon Heath	04-05-06-07	125	2,189
2.	2.	Michael Cage	81-82-83-84	112	1,846
3.	3.	Anthony Watson	83-84-85-86	110	1,735
4.	4.	Chase Tapley	10-11-12-13	134	1,526
5.	-	Tony Pinkins	55-56-57	82	1,475
6.	5.	Winston Shepard	13-14-15-16	139	1,401
7.	-	Bob Brady	52-53-54	74	1,389
8.	6.	Steve Copp	73-74-75-76	93	1,307
9.	7.	Trey Kell	15-16-17-18	125	1,298
10.	8.	Billy White	08-09-10-11	134	1,294
11.	-	Al Skalecky	66-67-68	82	1,271
12.	9.	Tony Ross	87-88-89	85	1,259
13.	10.	Xavier Thames	12-13-14	97	1,232
14.	11.	Kyle Spain	06-07-08-09	115	1,230
15.	12.	Chad Nelson	94-95-96-97	112	1,225
16.	13.	Marcus Slaughter	04-05-06	87	1,211
17.	14.	Lorrenzo Wade	07-08-09	92	1,200
18.	15.	Will Connelly	75-76-77	82	1,188
19.	-	Von Jacobsen	69-70-71	78	1,188
20.	16.	Jamaal Franklin	11-12-13	87	1,181
21.	17.	D.J. Gay	08-09-10-11	140	1,178
22.	-	Bernie Finlay	58-59-60	73	1,110
23.	18.	Myron Epps	99-00-01-02	113	1,090
24.	19.	Eddie Morris	80-81-82-83	105	1,089
25.	-	Danny Newport	54-55-56	76	1,048
26.		Jeremy Hemsley	16-17-18	92	1,045
27.	-	Milton Phelps	39-40-41	97	1,043
28.	-	Dave Miller	66-67-68	82	1,034
29.	20.	Leonard Allen	82-83-84-85	116	1,019
30.	21.	Tony Bland	02-03	63	1,012
	22.	Kim Goetz	78-79	54	1,005
	23.	Randy Holcomb	01-02	61	1,002
	24.	Malik Pope	15-16-17-18	117	1,000
	25.	Kawhi Leonard	10-11	70	990

### **Scoring Average**

Rk	DI	Name	Years	min. 6	200 point: PPG
кк 1.	<u>υι</u>	Bob Brady	52-53-54	- GP 74	18.8
2.	1.	Kim Goetz	78-79	54	18.6
3.	1.	Tony Pinkins	55-56-57	83	18.1
	2.	Brandon Heath	04-05-06-07	125	17.51
5.	3.	Jason Richey	97-98	52	17.46
6.	4.	Michael Cage	81-82-83-84	112	16.5
7.	5.	Randy Holcomb	01-02-03-04	61	16.4
8.	6.	Tony Bland	01-02	63	16.1
9.	7.		83-84-85-86	110	15.8
10.		Anthony Watson Al Skalecky	66-67-68	82	15.5
11.		Von Jacobsen	69-70-71	77	15.5
_	-			42	
12.	8.	Chris McMurray Steve Malovic	72-73		15.238
13.	9.		78-79	55	15.236
14.	- 10	Bernie Finlay	58-59-60	73	15.205
15.	10.	Mohamed Abukar	06-07	54	15.167
16.	- 11	Dick Maureau	61-62	49	15.1
17.	11.	Marty Dow	90-91	52	14.9
18.	12.	Jimmy Harris	71-72	54	14.814
19.	13.	Tony Ross	87-88-89	85	14.812
20.	14.	Zack Jones	81-82	54	14.7
21.	15.	Will Connelly	75-76-77	82	14.5
22.	-	Bob Lundgren	67-68	45	14.3
23.	16.	Kawhi Leonard	10-11	70	14.1
24.	17.	Steve Copp	73-74-75-76	93	14.054
25.	18.	Marcus Slaughter	04-05-06	87	13.919
	19.	Al Faux	01-02	57	13.84
	20.	Mitch McMullen	88-89	58	13.78
	21.	Matt Watts	98-99	53	13.7
	22.	Jamaal Franklin	11-12-13	87	13.6
	23.	Lorrenzo Wade	07-08-09	92	13.0
	24.	Xavier Thames	12-13-14	97	12.701
	25.	Marc Carter	94-95	56	12.70

#### Rebounds

1. 1. Michael Cage         81-82-83-84         112         1,31           2 Al Skalecky         66-67-68         82         1,09           3. 2. Marcus Sloughter         04-05-06         87         77           4 Larry Meek         63-64-65         75         76-           5. 3. Steve Copp         73-74-75-76         93         73           6. 4. Leonard Allen         82-83-84-85         116         72           7. 5. Kowhi Leonard         10-11         70         71           8. 6. Joel Kramer         74-76-77-79         99         71           9. 7. Winston Shepard         13-14-15-16         139         70           10. 8. Aerick Sanders         01-02-03-04         109         68           11. 9. Skylar Spencer         13-14-15-16         144         65           12. Noel Mickelsen         54-55-56         79         64           13. 10. Will Connelly         75-76-77         82         64           14. 11. Eddy Gordon         80-81-82-83         107         63           15. 12. Billy White         08-09-10-11         134         61-           13. Jamaal Franklin         11-12-13         87         60           14. Kyle Spain         06-07	IIU	UU	unus			
2.         - Al Skalecky         66-67-68         82         1,09           3.         2.         Marcus Slaughter         04-05-06         87         77.           4.         - Larry Meek         63-64-65         75         76-           5.         3.         Steve Copp         73-74-75-76         93         73.           6.         4.         Leonard Allen         82-83-84-85         116         72-           7.         5.         Kawhi Leonard         10-11         70         71-           8.         6.         Joel Kramer         74-76-77-79         99         71           9.         7.         Winston Shepard         13-14-15-16         139         700           10.         8.         Aerick Sanders         01-02-03-04         109         68           11.         9.         Skylar Spencer         13-14-15-16         139         700           12.         Noel Mickelsen         54-55-56         79         64           13.         10.         Will Connelly         75-76-77         82         64           14.         11.         Eddy Gordon         80-81-82-83         107         63           15.	Rk	DI	Name	Years	GP	Rebs.
3. 2. Marcus Slaughter         04-05-06         87         77.           4 Larry Meek         63-64-65         75         76.           5. 3. Steve Copp         73-74-75-76         93         73.           6. 4. Leonard Allen         82-83-84-85         116         72.           7. 5. Kawhi Leonard         10-11         70         71.           8. 6. Joel Kramer         74-76-77-79         99         71           9. 7. Winston Shepard         13-14-15-16         139         700           10. 8. Aerick Sanders         01-02-03-04         109         68           11. 9. Skylar Spencer         13-14-15-16         144         65           12 Noel Mickelsen         54-55-56         79         64           13. 10. Will Connelly         75-76-77         82         64           14. 11. Eddy Gordon         80-81-82-83         107         63           15. 12. Billy White         08-09-10-11         134         61-           13. Jamaal Franklin         11-12-13         87         60           - Tony Pinkins         55-56-57         82         60           14. Kyle Spain         06-07-08-09         115         59           15. Molik Pope         15-16-17	1.	1.	Michael Cage	81-82-83-84	112	1,317
4 Larry Meek         63-64-65         75         76-           5. 3. Steve Copp         73-74-75-76         93         73           6. 4. Leonard Allen         82-83-84-85         116         72-           7. 5. Kowhi Leonard         10-11         70         71-           8. 6. Joel Kramer         74-76-77-79         99         71           8. 6. Joel Kramer         74-76-77-79         99         71           10. 8. Aerick Sanders         01-02-03-04         109         68           11. 9. Skylar Spencer         13-14-15-16         134         65           12 Noel Mickelsen         54-55-56         79         64           13. 10. Will Connelly         75-76-77         82         64           14. 11. Eddy Gordon         80-81-82-83         107         63           15. 12. Billy White         08-09-10-11         134         61           13. Jamaal Franklin         11-12-13         87         60           14. Kyle Spain         06-07-08-09         115         59           14. Kyle Spain         06-07-08-09         115         59           15. Malik Pope         15-16-17-18         117         59           16. Joe McNoull         91-92-93	2.	-	Al Skalecky	66-67-68	82	1,090
5. 3. Steve Copp         73-74-75-76         93         73           6. 4. Leonard Allen         82-83-84-85         116         72-72           7. 5. Kowhi Leonard         10-11         70         71-8           8. 6. Joel Kramer         74-76-77-79         99         71           9. 7. Winston Shepard         13-14-15-16         139         70/           10. 8. Aerick Sanders         01-02-03-04         109         68           11. 9. Skylar Spencer         13-14-15-16         144         65/           12. Noel Mickelsen         54-55-56         79         64           13. 10. Will Connelly         75-76-77         82         64           14. 11. Eddy Gordon         80-81-82-83         107         63           15. 12. Billy White         08-09-10-11         134         61-           13. Jamaal Franklin         11-12-13         87         60           14. Kyle Spain         06-07-08-09         115         59           14. Kyle Spain         06-07-08-09         115         59           15. Malik Pope         15-16-17-18         117         59           16. Joe McNaull         91-92-93         86         57           17. Malcolm Thomas         10-11	3.	2.	Marcus Slaughter	04-05-06	87	775
6. 4. Leonard Allen         82-83-84-85         116         72           7. 5. Kawhi Leonard         10-11         70         71           8. 6. Joel Kramer         74-76-77-79         99         71           9. 7. Winston Shepard         13-14-15-16         139         70           10. 8. Aerick Sanders         01-02-03-04         109         68           11. 9. Skylar Spencer         13-14-15-16         144         65'           12 Noel Mickelsen         54-55-56         79         64'           13. 10. Will Connelly         75-76-77         82         64           14. 11. Eddy Gordon         80-81-82-83         107         63           15. 12. Billy White         08-09-10-11         134         61-           13. Jamaal Franklin         11-12-13         87         60           14. Kyle Spain         06-07-08-09         115         59           15. Malik Pope         15-16-17-18         117         59           16. Joe McNaull         91-92-93         86         57           17. Malcolm Thomas         10-11         71         56           18. Marcelo Correa         97-98-99-00-01         112         52           19. Myron Epps         99-00-01-	4.	-	Larry Meek	63-64-65	75	764
7. 5. Kawhi Leonard         10-11         70         71           8. 6. Joel Kramer         74-76-77-79         99         71           9. 7. Winston Shepard         13-14-15-16         139         70           10. 8. Aerick Sanders         01-02-03-04         109         68           11. 9. Skylar Spencer         13-14-15-16         144         65           12. Noel Mickelsen         54-55-56         79         64           13. 10. Will Connelly         75-76-77         82         64           14. 11. Eddy Gordon         80-81-82-83         107         63           15. 12. Billy White         08-09-10-11         134         61-           13. Jamaal Franklin         11-12-13         87         60           14. Kyle Spain         06-07-08-09         115         59           15. Malik Pope         15-16-17-18         117         59           16. Joe McNaull         91-92-93         86         57           17. Malcolm Thomas         10-11         71         56           18. Marcelo Correa         97-98-99-00-01         112         52           19. Myron Epps         99-00-01         12         50           20. JJ O'Brien         13-14-15	5.	3.	Steve Copp	73-74-75-76	93	737
8. 6. Joel Kramer         74-76-77-79         99         71           9. 7. Winston Shepard         13-14-15-16         139         70           10. 8. Aerick Sanders         01-02-03-04         109         68           11. 9. Skylar Spencer         13-14-15-16         144         65           12 Noel Mickelsen         54-55-56         79         64           13. 10. Will Connelly         75-76-77         82         64           14. 11. Eddy Gordon         80-81-82-83         107         63           15. 12. Billy White         08-09-10-11         134         61-           13. Jameal Franklin         11-12-13         87         60           - Tony Pinkins         55-56-57         82         60           14. Kyle Spain         06-07-08-09         115         59           15. Molik Pope         15-16-17-18         117         59           16. Joe McNaull         91-92-93         86         57           17. Malcolm Thomas         10-11         71         56           18. Marcelo Correa         97-98-99-00-01         112         52           19. Myron Epps         99-00-01-02         113         50           20. JJ O'Brien         13-14-15	6.	4.	Leonard Allen	82-83-84-85	116	724
9. 7. Winston Shepard 13-14-15-16 139 70: 10. 8. Aerick Sanders 01-02-03-04 109 68: 11. 9. Skylar Spencer 13-14-15-16 144 65: 12. Noel Mickelsen 54-55-6 79 64: 13. 10. Will Connelly 75-76-77 82 64: 14. 11. Eddy Gordon 80-81-82-83 107 63: 15. 12. Billy White 08-09-10-11 134 61: 13. Jamaal Franklin 11-12-13 87 60: 15. 16. Tony Pinkins 55-56-57 82 60: 14. Kyle Spain 06-07-08-09 115: 59: 15. Malik Pape 15-16-17-18 117 59: 15. Malik Pape 15-16-17-18 117 59: 16. Joe McNaull 91-92-93 86 57: 17. Malcolm Thomas 10-11 71 56: 18. Marcelo Correa 97-98-99-00-01 112 52: 19. Myron Epps 99-00-10-02 113 50: 20. JJ O'Brien 13-14-15 105 50: 21. Chris McMurray 72-73 42 49: 22. Steve Malovic 78-79 55 48: 23. Randy Holcomb 01-02 61 48: 24. Trey Kell 15-16-17-18 125 47: 25. Allen Bunting 74-75-76 78 45:	7.	5.	Kawhi Leonard	10-11	70	716
10.         8. Aerick Sanders         01-02-03-04         109         68           11.         9. Skylar Spencer         13-14-15-16         144         65           12.         Noel Mickelsen         54-55-56         79         64'           13.         10. Will Connelly         75-76-77         82         64           14.         11. Eddy Gordon         80-81-82-83         107         63           15.         12. Billy White         08-09-10-11         134         61-           13. Jamaal Franklin         11-12-13         87         60           - Tony Pinkins         55-56-57         82         60-           14. Kyle Spain         06-07-08-09         115         59           15. Malik Pope         15-16-17-18         117         59           16. Joe McNaull         91-92-93         86         57'           17. Malcolm Thomas         10-11         71         56           18. Marcelo Correa         97-98-99-00-01         112         52           19. Myron Epps         99-00-01-02         113         50           20. JJ O'Brien         13-14-15         105         50           21. Chris McMurray         72-73         42         4	8.	6.	Joel Kramer	74-76-77-79	99	711
11.         9.         Skylar Spencer         13-14-15-16         144         65:           12.         - Noel Mickelsen         54-55-56         79         64:           13.         10.         Will Connelly         75-76-77         82         64           14.         11.         Eddy Gordon         80-81-82-83         107         63           15.         12.         Billy White         08-09-10-11         134         61           13.         Jamaal Franklin         11-12-13         87         60.           -         Tony Pinkins         55-56-67         82         60.           14.         Kyle Spain         06-07-08-09         115         59.           15.         Malik Pope         15-16-17-18         117         591           16.         Joe McNaull         91-92-93         86         57'           17.         Malcolm Thomas         10-11         71         56           18.         Marcelo Correa         97-98-99-00-01         112         52           19.         Myron Epps         99-00-01-02         113         50           20.         JJ O'Brien         13-14-15         105         50 <td< td=""><td>9.</td><td>7.</td><td>Winston Shepard</td><td>13-14-15-16</td><td>139</td><td>708</td></td<>	9.	7.	Winston Shepard	13-14-15-16	139	708
12.         Noel Mickelsen         54-55-56         79         64           13.         10.         Will Connelly         75-76-77         82         64           14.         11.         Eddy Gordon         80-81-82-83         107         63           15.         12.         Billy White         08-09-10-11         134         61-13           13.         Jamaal Franklin         11-12-13         87         60           14.         Kyle Spain         06-07-08-09         115         59           15.         Malik Pope         15-16-17-18         117         59           16.         Joe McNaull         91-92-93         86         57           17.         Malcolm Thomas         10-11         71         56           18.         Marcelo Correa         97-98-99-00-01         112         52           19.         Myron Epps         99-00-01-02         113         50           20.         JJ O'Brien         13-14-15         105         50           21.         Chris McMurray         72-73         42         49           22.         Steve Malovic         78-79         55         48           23.         Randy Holco	10.	8.	Aerick Sanders	01-02-03-04	109	686
13.         10.         Will Connelly         75-76-77         82         64           14.         11.         Eddy Gordon         80-81-82-83         107         63           15.         12.         Billy White         08-09-10-11         134         61-13           13.         Jamaal Franklin         11-12-13         87         60           -         Tony Pinkins         55-56-57         82         60           14.         Kyle Spain         06-07-08-09         115         59           15.         Malik Pope         15-16-17-18         117         59           16.         Joe McNaull         91-92-93         86         57           17.         Malcolm Thomas         10-11         71         56           18.         Marcelo Correa         97-98-99-00-01         112         52           19.         Myron Epps         99-00-01-02         113         50           20.         JJ O'Brien         13-14-15         105         50           21.         Chris McMurray         72-73         42         49           22.         Steve Malovic         78-79         55         48           23.         Randy Holcomb </td <td>11.</td> <td>9.</td> <td>Skylar Spencer</td> <td>13-14-15-16</td> <td>144</td> <td>652</td>	11.	9.	Skylar Spencer	13-14-15-16	144	652
14. 11. Eddy Gordon         80-81-82-83         107         63           15. 12. Billy White         08-09-10-11         134         61-           13. Jamaal Franklin         11-12-13         87         60           - Tony Pinkins         55-56-57         82         60-           14. Kyle Spain         06-07-08-09         115         59-           15. Malik Pope         15-16-17-18         117         59-           16. Joe McNaull         91-92-93         86         57-           17. Makcolm Thomas         10-11         71         56-           18. Marcelo Correa         97-98-99-00-01         112         52-           19. Myron Epps         99-00-01-02         113         50-           20. JJ O'Brien         13-14-15         105         50-           21. Chris McMurray         72-73         42         49-           22. Steve Malovic         78-79         55         48-           23. Randy Holcomb         01-02         61         48           24. Trey Kell         15-16-17-18         125         47-           25. Allen Bunting         74-75-76         78         45-	12.	-	Noel Mickelsen	54-55-56	79	642
15. 12. Billy White         08-09-10-11         134         61-11           13. Jamaal Franklin         11-12-13         87         60           - Tony Pinkins         55-56-57         82         60-11           14. Kyle Spain         06-07-08-09         115         59-11           15. Malik Pope         15-16-17-18         117         59-11           16. Joe McNaull         91-92-93         86         57-11           17. Malcolm Thomas         10-11         71         56           18. Marcelo Correa         97-98-99-00-01         112         52           19. Myron Epps         99-00-01-02         113         50           20. JJ O'Brien         13-14-15         105         50           21. Chris McMurray         72-73         42         49           22. Steve Malovic         78-79         55         48           23. Randy Holcomb         01-02         61         48           24. Trey Kell         15-16-17-18         125         47           25. Allen Bunting         74-75-76         78         45	13.	10.	Will Connelly	75-76-77	82	641
13. Jamaal Franklin         11-12-13         87         60.           - Tony Pinkins         55-56-57         82         60-           14. Kyle Spain         06-07-08-09         115         59.           15. Malik Pope         15-16-17-18         117         59.           16. Joe McNaull         91-92-93         86         57.           17. Malcolm Thomas         10-11         71         56.           18. Marcelo Correa         97-98-99-00-01         112         52.           19. Myron Epps         99-00-01-02         113         50.           20. JJ O'Brien         13-14-15         105         50.           21. Chris McMurray         72-73         42         49.           22. Steve Malovic         78-79         55         48.           23. Randy Holcomb         01-02         61         48           24. Trey Kell         15-16-17-18         125         47.           25. Allen Bunting         74-75-76         78         450	14.	11.	Eddy Gordon	80-81-82-83	107	631
- Tony Pinkins 55-56-57 82 60- 14. Kyle Spain 06-07-08-09 115 591 15. Malik Pope 15-16-17-18 117 591 16. Joe McNaull 91-92-93 86 57: 17. Malcolm Thomas 10-11 71 56 18. Marcelo Correa 97-98-99-00-01 112 52: 19. Myron Epps 99-00-01-02 113 50: 20. JJ O'Brien 13-14-15 105 50: 21. Chris McMurray 72-73 42 49: 22. Steve Malovic 78-79 55 48: 23. Randy Holcomb 01-02 61 48 24. Trey Kell 15-16-17-18 125 47: 25. Allen Bunting 74-75-76 78 45:	15.	12.	Billy White	08-09-10-11	134	614
14.         Kyle Spain         06-07-08-09         115         59           15.         Malik Pope         15-16-17-18         117         59           16.         Joe McNaull         91-92-93         86         57'           17.         Malcolm Thomas         10-11         71         56           18.         Marcelo Correa         97-98-99-00-01         112         52'           19.         Myron Epps         99-00-01-02         113         50'           20.         JJ O'Brien         13-14-15         105         50'           21.         Chris McMurray         72-73         42         49'           22.         Steve Malovic         78-79         55         48'           23.         Randy Holcomb         01-02         61         48           24.         Trey Kell         15-16-17-18         125         47'           25.         Allen Bunting         74-75-76         78         45'		13.	Jamaal Franklin	11-12-13	87	605
15. Malik Pope         15-16-17-18         117         59           16. Joe McNaull         91-92-93         86         57:           17. Malcolm Thomas         10-11         71         56           18. Marcele Correa         97-98-99-00-01         112         52:           19. Myron Epps         99-00-01-02         113         50:           20. JJ O'Brien         13-14-15         105         50:           21. Chris McMurray         72-73         42         49:           22. Steve Malovic         78-79         55         48:           23. Randy Holcomb         01-02         61         48           24. Trey Kell         15-16-17-18         125         47.           25. Allen Bunting         74-75-76         78         45:		-	Tony Pinkins	55-56-57	82	604
16. Joe McNaull         91-92-93         86         57.           17. Malcolm Thomas         10-11         71         56           18. Marcelo Correa         97-98-99-00-01         112         52           19. Myron Epps         99-00-01-02         113         50           20. JJ O'Brien         13-14-15         105         50           21. Chris McMurray         72-73         42         49           22. Steve Malovic         78-79         55         48           23. Randy Holcomb         01-02         61         48           24. Trey Kell         15-16-17-18         125         47           25. Allen Bunting         74-75-76         78         45		14.	Kyle Spain	06-07-08-09	115	596
17. Malcolm Thomas         10-11         71         56           18. Marcelo Correa         97-98-99-00-01         112         52           19. Myron Epps         99-00-01-02         113         50           20. JJ O'Brien         13-14-15         105         50           21. Chris McMurray         72-73         42         49           22. Steve Malovic         78-79         55         48           23. Randy Holcomb         01-02         61         48           24. Trey Kell         15-16-17-18         125         47           25. Allen Bunting         74-75-76         78         450		15.	Malik Pope	15-16-17-18	117	590
18. Marcelo Correa         97-98-99-00-01         112         52           19. Myron Epps         99-00-01-02         113         50           20. JJ O'Brien         13-14-15         105         50           21. Chris McMurray         72-73         42         49           22. Steve Molovic         78-79         55         48           23. Randy Holcomb         01-02         61         48           24. Trey Kell         15-16-17-18         125         47           25. Allen Bunting         74-75-76         78         45		16.	Joe McNaull	91-92-93	86	572
19. Myron Epps         99-00-01-02         113         50           20. JJ O'Brien         13-14-15         105         50           21. Chris McMurray         72-73         42         49           22. Steve Molovic         78-79         55         48           23. Randy Holcomb         01-02         61         48           24. Trey Kell         15-16-17-18         125         47           25. Allen Bunting         74-75-76         78         45		17.	Malcolm Thomas	10-11	71	561
20. JJ O'Brien         13-14-15         105         50           21. Chris McMurray         72-73         42         49           22. Steve Malovic         78-79         55         48           23. Randy Holcomb         01-02         61         48           24. Trey Kell         15-16-17-18         125         47           25. Allen Bunting         74-75-76         78         45		18.	Marcelo Correa	97-98-99-00-01	112	522
21. Chris McMurray     72-73     42     49       22. Steve Malovic     78-79     55     48       23. Randy Holcomb     01-02     61     48       24. Trey Kell     15-16-17-18     125     47       25. Allen Bunting     74-75-76     78     45		19.	Myron Epps	99-00-01-02	113	508
22.         Steve Malovic         78-79         55         48           23.         Randy Holcomb         01-02         61         48           24.         Trey Kell         15-16-17-18         125         47           25.         Allen Bunting         74-75-76         78         45		20.	JJ O'Brien	13-14-15	105	502
23. Randy Holcomb     01-02     61     48       24. Trey Kell     15-16-17-18     125     47       25. Allen Bunting     74-75-76     78     45		21.	Chris McMurray	72-73	42	492
24. Trey Kell         15-16-17-18         125         47           25. Allen Bunting         74-75-76         78         45		22.	Steve Malovic	78-79	55	484
25. Allen Bunting 74-75-76 78 45		23.	Randy Holcomb	01-02	61	481
		24.	Trey Kell	15-16-17-18	125	477
		25.	Allen Bunting	74-75-76	78	456
	<b>—</b>					

### **Rebound Average**

				min.	50 games
Rk	DI	Name	Years	GP	RPG
1.	-	Al Skalecky	66-67-68	82	13.3
	1.	Michael Cage	81-82-83-84	112	11.8
	2.	Kawhi Leonard	10-11	70	10.2
	3.	Marcus Slaughter	04-05-06	87	8.9
	4.	Steve Malovic	78-79	55	8.8
	5.	Marty Dow	90-91	52	8.0
	6.	Steve Copp	73-74-75-76	93	7.9247
	7.	Larry Jones	72-73	53	7.9245
	8.	Malcolm Thomas	10-11	71	7.90
	9.	Randy Holcomb	01-02	61	7.885
	10.	Will Connelly	75-76-77	82	7.817
	11.	Joel Kramer	74-76-77-78	99	7.2
	12.	Mitch McMullen	88-89	58	7.03
	13.	Jamaal Franklin	11-12-13	87	6.95
	14.	Leon Carter	95-96	57	6.93
	15.	John Anderson	73-74	52	6.8
	16.	Joe McNaull	91-92-93	86	6.7
	17.	Aerick Sanders	01-02-03-04	109	6.294
	18.	Roy Kruiswyk	97-98	55	6.290
	19.	Leonard Allen	82-83-84-85	116	6.24
	20.	Marc Carter	94-95	56	6.1

### **Assists**

		since	1972-7	73 season
Rk	Name	Years	GP	Assists
1.	Tony Gwynn	78-79-80-81	107	590
2.	Richie Williams	06-07-08-09	127	479
3.	Chad Nelson	94-95-96-97	112	412
4.	Brandon Heath	04-05-06-07	125	394
5.	Mark Delsman	74-75-76-77	109	376
6.	Anthony Watson	83-84-85-86	110	356
7.	Keith Smith	82-83	53	349
8.	D.J. Gay	08-09-10-11	140	344
9.	Deandre Moore	01-02-03	88	339
10.	Xavier Thames	12-13-14	97	316
11.	Winston Shepard	13-14-15-16	139	315
12.	Dean Decker	77-78	56	307
13.	Chase Tapley	10-11-12-13	134	303

14.	Ray Leary	74-75-76	76	279
15.	Lorrenzo Wade	07-08-09	92	275
16.	Trey Kell	15-16-17-18	125	272
17.	Mike Dodd	76-77-78-79	91	271
18.	Creon Dorsey	85-86	59	263
19.	Bryan Williams	88-89	48	243
20.	Michael Best	89-90	56	238
21.	Tony Bland	02-03	63	213
22.	Arthur Massey	90-91	59	212
23.	Jeff Konek	85	57	211
24.	Jeremy Hemsley	16-17-18	91	189
24.	David Abramowitz	99-00-01	79	189

### **Assist Average**

		min. 50 games; since	1972-7	3 season
Rk	Name	Years	GP	APG
1.	Keith Smith	82-83	53	6.6
2.	Tony Gwynn	78-79-80-81	107	5.51
3.	Dean Decker	77-78	56	5.48
4.	Creon Dorsey	85-86	59	4.5
5.	Michael Best	89-90	56	4.3
6.	Deandre Moore	01-02-03	88	3.85
7.	Richie Williams	06-07-08-09	127	3.77
8.	Jeff Konek	85	57	3.702
9.	Chad Nelson	94-95-96-97	112	3.679
10.	Ray Leary	74-75-76	76	3.671

### **Field Goals**

Rk	DI	Name	Years	GP	FG
1.	1.	Brandon Heath	04-05-06-07	125	749
2.	2.	Anthony Watson	83-84-85-86	110	702
3.	3.	Michael Cage	81-82-83-84	112	679
4.	4.	Chase Tapley	10-11-12-13	134	573
5.	5.	Billy White	08-09-10-11	134	529
6.	6.	Steve Copp	73-74-75-76	93	507
7.	-	Tony Pinkins	55-56-57	82	495
8.	7.	Eddie Morris	80-81-82-83	105	483
9.	-	Al Skalecky	66-67-68	82	481
10.	8.	Will Connelly	75-76-77	82	477
11.	9.	Winston Shepard	13-14-15-16	139	466
12.	-	Bob Brady	52-53-54	74	461
13.	10.	Von Jacobsen	69-70-71	78	457
14.	11.	Lorrenzo Wade	07-08-09	92	448
15.	12.	Kim Goetz	78-79	54	435
	13.	Trey Kell	15-16-17-18	125	428
	14.	Tony Ross	87-88-89	85	413
	15.	Myron Epps	99-00-01-02	113	407
	16.	Joel Kramer	74-76-77-78	99	406
	17.	Marcus Slaughter	04-05-06	87	403
	18.	Leonard Allen	82-83-84-85	116	396
	19.	Mike Dodd	76-77-78-79	91	392
	20.	Randy Holcomb	01-02	61	383
		Malik Pope	15-16-17-18	117	376
		0	<u> </u>		

#### **Field Goal Attempts**

Rk	Name	Years	GP	FGA
_1.	Brandon Heath	04-05-06-07	125	1,815
2.	Anthony Watson	83-84-85-86	110	1,576
3.	Chase Tapley	10-11-12-13	134	1,247
4.	Michael Cage	81-82-83-84	112	1,238
5.	Winston Shepard	13-14-15-16	139	1,164
6.	Trey Kell	15-16-17-18	125	1,127
7.	Steve Copp	73-74-75-76	93	1,126
8.	Eddie Morris	80-81-82-83	105	1,098
9.	D.J. Gay	08-09-10-11	140	1,046
10.	Will Connelly	75-76-77	82	1,020
11.	Lorrenzo Wade	07-08-09	92	977
12.	Xavier Thames	12-13-14	97	949
13.	Tony Ross	87-88-89	85	933
14.	Kyle Spain	06-07-08-09	115	912
15.	Billy White	08-09-10-11	134	881
16.	Jamaal Franklin	11-12-13	87	857
17.	Kim Goetz	78-79	54	852

## SAN DIEGO STATE CAREER RECORDS (CONT.)

18.	Jeremy Hemsley	16-17-18	92	845
19.	Marcus Slaughter	04-05-06	87	844
20.	Kawhi Leonard	10-11	70	840
21	Malik Pone	15-16-17-18	117	828

#### **Field Goal Percentage**

			minimum S	500 career at	ttempts
Rk	DI	Name	Years	FG/FGA	FG%
1.	1.	Billy White	08-09-10-11	529/881	60.0
2.	2.	Leonard Allen	82-83-84-85	396/692	57.2
3.	3.	Mitch McMullen	88-89	296/527	56.2
4.	4.	Marty Dow	90-91	309/557	55.5
5.	5.	Steve Malovic	78-79	337/609	55.3
6.	-	Danny Newport	54-55-56	379/686	55.2
7.	6.	Michael Cage	81-82-83-84	679/1,238	54.8
8.	7.	Aerick Sanders	01-02-03-04	334/619	53.958
9.	8.	Malcolm Thomas	10-11	298/553	53.89
10.	9.	Mike Mackell	02-03	291/543	53.6
11.	10.	Joe McNaull	91-92-93	333/627	53.1
12.	11.	Joel Kramer	74-76-77-78	406/779	52.1
13.	12.	Mike Dodd	76-77-78-79	392/758	51.7
14.	13.	Kim Goetz	78-79	435/852	51.1
15.	14.	Myron Epps	99-00-01-02	407/803	50.7
	15.	Marcelo Correa	97-98-99-00-01	273/546	50.0
	16.	Jimmy Wilkins	71-72	253/517	48.9
	17.	Zach Jones	81-82	323/668	48.4
	18.	JJ O'Brien	13-14-15	361/751	48.1
	19.	Mohamed Abukar	06-07	303/634	47.8
	20.	Marcus Slaughter	04-05-06	403/844	47.7

### **Three-Point Field Goals**

		in existence since	1986-87	season
Rk	Name	Years	GP	3FG
1.	Brandon Heath	04-05-06-07	125	281
2.	Tony Ross	87-88-89	85	270
3.	Chase Tapley	10-11-12-13	134	223
4.	D.J. Gay	08-09-10-11	140	219
5.	John Sharper	03-04-05-06	119	166
6.	Trey Kell	15-16-17-18	125	145
7.	Matt Shrigley	14-15-16-17	113	138
8.	Jason Richey	97-98	52	136
9.	Kyle Spain	06-07-08-09	115	130
10.	James Rahon	11-12-13	100	129
11.	Chad Nelson	94-95-96-97	112	122
12.	Jeremy Hemsley	16-17-18	92	116
13.	Xavier Thames	12-13-14	97	114
14.	Richie Williams	06-07-08-09	127	112
15.	Michael Best	89-90	56	107
16.	Al Faux	01-02	57	106
17.	Jamaal Franklin	11-12-13	87	100
18.	David Abramowitz	99-00-01	79	98
19.	Malik Pope	15-16-17-18	117	90
20.	Deandre Moore	01-02-03	88	84
	Max Montana	17-18	46	80

### **Three-Point Field Goal Atts.**

		in existence since	1986-8	7 season
Rk	Name	Years	GP	3FGA
1.	Brandon Heath	04-05-06-07	125	798
2.	D.J. Gay	08-09-10-11	140	607
3.	Tony Ross	87-88-89	85	589
4.	Chase Tapley	10-11-12-13	134	565
7.	Trey Kell	15-16-17-18	125	458
5.	Matt Shrigley	14-15-16-17	113	420
6.	John Sharper	03-04-05-06	119	412
8.	Jason Richey	97-98	52	381
9.	James Rahon	11-12-13	100	368
10.	Chad Nelson	94-95-96-97	112	337
11.	Kyle Spain	06-07-08-09	115	332
12.	Jeremy Hemsley	16-17-18	92	329
13.	Jamaal Franklin	11-12-13	87	328
14.	Xavier Thames	12-13-14	97	320
15.	Richie Williams	06-07-08-09	127	303

16.	Michael Best	89-90	56	292
17.	David Abramowitz	99-00-01	79	284
18.	Kelvin Davis	08-09-10	74	259
19.	Al Faux	01-02	57	256
20.	Berry Randle	93-94-95-96	113	253
	Malik Pope	15-16-17-18	117	233
	Max Montana	17-18	46	229

#### **Three-Point Field Goal Percentage**

		minimum 40 career	three-point fie	eld goals
Rk	Name	Years	3FG/3FGA	3FG%
1.	Tony Ross	87-88-89	270/589	45.84
2.	Al Faux	01-02	106/256	41.41
3.	John Sharper	03-04-05-06	166/412	40.29
4.	Steve Sir	03-04	47/118	39.83
5.	Chase Tapley	10-11-12-13	223/565	39.47
6.	Kyle Spain	06-07-08-09	130/332	39.16
7.	Malik Pope	15-16-17	78/202	38.61
8.	Richie Williams	06-07-08-09	112/303	36.96
9.	Michael Best	89-90	107/292	36.64
10.	Tony Clark	92-93	52/142	36.62
11.	Chad Nelson	94-95-96-97	122/337	36.20
12.	D.J. Gay	08-09-10-11	219/607	36.08
13.	Aqeel Quinn	14-15	82/228	35.96
14.	Jason Richey	97-98	136/381	35.70
15.	Xavier Thames	12-13-14	114/320	35.63
16.	Jeremy Hemsley	16-17-18	116/329	35.26
17.	Brandon Heath	04-05-06-07	281/798	35.21
18.	Deandre Moore	01-02-03	84/239	35.15
20.	James Rahon	11-12-13	129/368	35.05
21.	Max Montana	17-18	80/229	34.93

#### **Free Throws**

Rk	DI	Name	Years	GP	FT
1.	1.	Michael Cage	81-82-83-84	112	488
2.	-	Tony Pinkins	55-56-57	82	485
3.	-	Bob Brady	52-53-54	74	467
4.	2.	Winston Shepard	13-14-15-16	139	428
4.	2.	Chad Nelson	94-95-96-97	112	415
6.	4.	Brandon Heath	04-05-06-07	125	410
7.	5.	Marcus Slaughter	04-05-06	87	388
8.	6.	Xavier Thames	12-13-14	97	372
9.		Bernie Finlay	58-59-60	73	352
10.	7.	Jamaal Franklin	11-12-13	87	349
11.	8.	Kyle Spain	06-07-08-09	115	336
12.	9.	Anthony Watson	83-84-85-86	110	331
13.	-	Al Skalecky	66-67-68	82	309
14.	10.	Courtie Miller	90-91-92-93-94	101	302
18.	13.	Trey Kell	15-16-17-18	125	297
15.	11.	Steve Copp	73-74-75-76	93	293
16.	-	Danny Newport	54-55-56	76	290
17.	12.	Myron Epps	99-00-01-02	113	274
19.	14.	Tony Gwynn	78-79-80-81	107	245
20.	15.	Lorrenzo Wade	07-08-09	92	240
	16.	Will Connelly	75-76-77	82	234
	17.	Tony Bland	02-03	63	233
	18.	Leonard Allen	82-83-84-85	116	227
	19.	Billy White	08-09-10-11	134	221
	20.	Jason Richey	97-98	52	218
		Jeremy Hemsley	16-17-18	92	211

### **Free Throws Attempted**

DI	Name	Years	GP	FTA
1.	Michael Cage	81-82-83-84	112	667
2.	Winston Shepard	13-14-15-16	139	653
3.	Marcus Slaughter	04-05-06	87	530
4.	Brandon Heath	04-05-06-07	125	524
5.	Chad Nelson	94-95-96-97	112	519
6.	Myron Epps	99-00-01-02	113	466
7.	Jamaal Franklin	11-12-12	87	446
7.	Anthony Watson	83-84-85-86	110	446
9.	Xavier Thames	12-13-14	97	443
10.	Steve Copp	73-74-75-76	93	439

11.	Kyle Spain	06-07-08-09	115	434
12.	Trey Kell	15-16-17-18	125	425
13.	Courtie Miller	90-91-92-93-94	101	398
14.	Will Connelly	75-76-77	82	376
15.	Leonard Allen	82-83-84-85	116	369
16.	Mitch McMullen	88-89	58	356
17.	Lorrenzo Wade	07-08-09	92	341
18.	Tony Bland	02-03	63	340
19.	Tony Gwynn	78-79-80-81	107	334
20.	Billy White	08-09-10-11	134	332
	Jeremy Hemsley	16-17-18	92	306

#### **Free-Throw Percentage**

			minimum 40	career free	throws
Rk	DI	Name	Years	FT/FTA	FT%
1.	1.	Kim Goetz	78-79	135/158	85.44
2.	-	Mike Spigler	69-70	112/134	83.58
3.	2.	LaBradford Franklin	11-12-13	45/54	83.33
4.	3.	Xavier Thames	12-13-14	372/449	82.85
5.	4.	Steve Malovic	78-79	164/199	82.41
6.	5.	Mohamed Abukar	06-07	186/226	82.30
7.	6.	Jason Richey	97-98	218/271	80.44
8.	7.	Tony Ross	87-88-89	163/203	80.30
9.	8.	Chad Nelson	94-95-96-97	415/519	79.96
10.	9.	Devin Watson	18	75/94	79.79
11.	10.	Jamaal Franklin	11-12-13	349/446	78.25
12.	11.	Brandon Heath	04-05-06-07	410/524	78.24
13.	12.	Mike Dodd	76-77-78-79	144/185	77.84
14.	13.	Jalen McDaniels	18	56/72	77.78
15.	14.	Max Montana	17-18	49/63	77.78
16.	15.	Matt Mitchell	18	49/63	77.78
17.		Bernie Finlay	58-59-60	352/453	77.70
18.	16.	Kyle Spain	06-07-08-09	336/434	77.42
19.	17.	Chris McMurray	72-73	130/169	76.92
20.	18.	Joel Kramer	74-76-77-78	137/179	76.54
	19.	Jimmy Wilkins	71-72	149/195	76.41
	20.	Chase Tapley	10-11-12-13	157/206	76.21

#### **Blocks**

DIU	DIOCKO					
		since	1978-79	9 season		
Rk	Name	Years	GP	Blk.		
1.	Skylar Spencer	13-14-15-16	144	303		
2.	Leonard Allen	82-83-84-85	116	214		
3.	Malcolm Thomas	10-11	71	127		
4.	Michael Cage	81-82-83-84	112	118		
5.	Joe McNaull	91-92-93	86	114		
6.	Aerick Sanders	01-02-03-04	109	105		
7.	Malik Pope	15-16-17-18	117	103		
8.	Billy White	08-09-10-11	134	102		
9.	Marcelo Correa	97-98-99-00-01	112	100		
10.	Marcus Slaughter	04-05-06	87	78		
11.	Lorrenzo Wade	07-08-09	92	72		
12.	Eddy Gordon	80-81-82-83	107	71		
13.	Marty Dow	90-91	52	68		
13.	Rodney Hawkins	86-87-88	70	68		
15.	Dakarai Allen	14-15-16-17	133	66		
16.	Leon Carter	95-96	57	58		
17.	Marc Carter	94-95	56	55		
18.	Chase Tapley	10-11-12-13	134	54		
19.	Valentine Izundu	17	30	53		
20.	Jamaal Franklin	11-12-13	87	51		
20.	Randy Holcomb	01-02	61	51		
20.	Courtie Miller	90-91-92-93-94	101	51		

#### **Steals**

		since	1978-7	'9 season
Rk	Name	Years	GP	Steals
1.	Richie Williams	06-07-08-09	127	246
2.	Brandon Heath	04-05-06	125	217
3.	Anthony Watson	83-84-85-86	110	192
4.	Chase Tapley	10-11-12-13	134	187
5.	Chad Nelson	94-95-96-97	112	175
6.	Billy White	08-09-10-11	134	149

## SAN DIEGO STATE CAREER RECORDS (CONT.)

7.	Tony Gwynn	78-79-80-81	107	141
8.	Kyle Spain	06-07-08-09	115	137
9.	Eddie Morris	80-81-82-83	105	131
10.	D.J. Gay	08-09-10-11	140	126
10.	Matt Watts	98-99	53	126
10.	Michael Best	89-90	56	126
10.	Michael Cage	81-82-83-84	112	126
14.	Lorrenzo Wade	07-08-09	92	125
15.	Dakarai Allen	14-15-16-17	133	121
16.	Xavier Thames	12-13-14	97	120
17.	Trey Kell	15-16-17-18	125	114
17.	Deandre Moore	01-02-03	88	114
19.	Eddy Gordon	80-81-82-83	107	111
20.	Creon Dorsey	85-86	59	109

<b>Nomoo</b>	Dlouad
Kannes	Plaved

Rk	DI	Name	Years	GP
1.	1.	Skylar Spencer	13-14-15-16	144
2.	2.	D.J. Gay	08-09-10-11	140
3.	3.	Winston Shepard	13-14-15-16	139
4.	4.	Chase Tapley	10-11-12-13	134
4.	4.	Billy White	08-09-10-11	134
6.	6.	Dakarai Allen	14-15-16-17	133
7.	7.	Richie Williams	06-07-08-09	127
8.	8.	Trey Kell	15-16-17-18	125
8.	8.	Brandon Heath	04-05-06-07	125
10.	10.	Matt Thomas	05-06-07-08-09	124
11.	11.	John Sharper	03-04-05-06	119
12.	12.	Malik Pope	15-16-17-18	117
13.	13.	Leonard Allen	82-83-84-85	116
14.	14.	Kyle Spain	06-07-08-09	115
15.	15.	Matt Shrigley	14-15-16-17	113
15.	15.	Myron Epps	99-00-01-02	113
15.	15.	Berry Randle	93-94-95-96	113
	18.	Marcelo Correa	97-98-99-00-01	112
	18.	Chad Nelson	94-95-96-97	112
	18.	Michael Cage	81-82-83-84	112

### **Games Started**

	100 0111 1011		since 1	978-79
Rk	Name	Years	GP	GS
1.	Billy White	08-09-10-11	134	124
2.	D.J. Gay	08-09-10-11	140	120
2.	Brandon Heath	04-05-06-07	125	120
4.	Chase Tapley	10-11-12-13	134	114
5.	Michael Cage	81-82-83-84	112	112
6.	Leonard Allen	82-83-84-85	116	110
7.	Richie Williams	06-07-08-09	127	109
8.	JJ O'Brien	13-14-15	105	104
9.	Trey Kell	15-16-17-18	125	103
9.	Chad Nelson	94-95-96-97	112	103
11.	Skylar Spencer	13-14-15	144	102
12.	Winston Shepard	13-14-15	139	101
13.	Kyle Spain	06-07-08-09	115	95
14.	Anthony Watson	83-84-85-86	110	93
15.	Xavier Thames	12-13-14	97	91
15.	Marcelo Correa	97-98-99-00-01	112	91
17.	Myron Epps	99-00-01-02	113	81
18.	Marcus Slaughter	04-05-06	87	74
19.	Lorrenzo Wade	07-08-09	92	73
19.	Deandre Moore	01-02-03	88	73

### **Consecutive Games Started**

			since	1980-8	1 season
Ξ	Rk	Name	Years	GP	CGS
	1.	Michael Cage	81-82-83-84	112	112
	2.	Chad Nelson	94-95-96-97	112	103
	3.	Brandon Heath	04-05-06-07	125	85
	4.	Skylar Spencer	13-14-15-16	144	76
	5.	D.J. Gay	08-09-10-11	140	71
	6.	Leonard Allen	82-83-84-85	116	70
	7.	Malcolm Thomas	10-11	71	68
	8.	Trey Kell	15-16-17	106	66

9.	Kawhi Leonard	10-11	70	64
10.	Winston Shepard	13-14-15-16	139	62
10.	JJ O'Brien	13-14-15	105	62
12.	Randy Holcomb	01-02	61	61
13.	Aerick Sanders	01-02-03-04	109	60
14.	Myron Epps	99-00-01-02	113	58
15.	Chris Walters	1993-94	57	57
15.	Joe McNaull	91-92-93	86	57
17.	Jamaal Franklin	11-12-13	87	55
17.	Kevin Betts	97-98	55	55
17.	Anthony Watson	83-84-85-86	110	55

### **Minutes Played**

		since	1978-7	9 season
Rk	Name	Years	GP	Min.
1.	Brandon Heath	04-05-06-07	125	4,275
2.	Michael Cage	81-82-83-84	112	4,262
3.	D.J. Gay	08-09-10-11	140	4,222
4.	Chase Tapley	10-11-12-13	134	3,813
5.	Richie Williams	06-07-08-09	127	3,780
6.	Chad Nelson	94-95-96-97	103	3,692
7.	Winston Shepard	13-14-15-16	139	3,583
8.	Billy White	08-09-10-11	134	3,532
9.	Anthony Watson	83-84-85-86	110	3,330
10.	Trey Kell	15-16-17-18	125	3,353
11.	Leonard Allen	82-83-84-85	116	3,191
12.	Skylar Spencer	13-14-15-16	144	3,100
13.	JJ O'Brien	13-14-15	105	3,077
14.	Xavier Thames	12-13-14	97	3,035
15.	Myron Epps	99-00-01-02	113	2,971
16.	Kyle Spain	06-07-08-09	115	2,948
17.	Lorrenzo Wade	07-08-09	92	2,911
18.	Marcus Slaughter	04-05-06	87	2,659
19.	Eddie Morris	80-81-82-83	105	2,627
20.	Marcelo Correa	97-98-99-00-01	112	2,594
	Malik Pope	15-16-17-18	117	2,505
	Jeremy Hemsley	16-17-18	92	2,455

### **Efficiency Points**

				79 season
Rk	Name	Years	GP	Eff. Pts.
1.	Michael Cage	81-82-83-84	112	2,534
2.	Brandon Heath	04-05-06-07	125	1,652
3.	Billy White	08-09-10-11	134	1,635
4.	Chase Tapley	10-11-12-13	134	1,574
5.	Marcus Slaughter	04-05-06	87	1,495
6.	Steve Copp	73-74-75-76	93	1,450
7.	Joel Kramer	74-76-77-78	99	1,407
8.	Leonard Allen	82-83-84-85	116	1,395
9.	Chad Nelson	94-95-96-97	112	1,351
10.	Winston Shepard	13-14-15-16	139	1,343
11.	Anthony Watson	83-84-85-86	110	1,337
12.	Kawhi Leonard	10-11	70	1,322
13.	Kyle Spain	06-07-08	115	1,308
14.	Aerick Sanders	01-02-03-04	109	1,276
15.	Jamaal Franklin	11-12-13	87	1,282
16.	Skylar Spencer	13-14-15-16	144	1,252
16.	Lorrenzo Wade	07-08-09	92	1,244
18.	Richie Williams	06-07-08-09	127	1,220
19.	Will Connelly	75-76-77	82	1,216
20.	Malik Pope	15-16-17-18	117	1,184
21.	Trey Kell	15-16-17-18	125	1,169
22.	Malcolm Thomas	10-11	71	1,153
23.	Xavier Thames	12-13-14	97	1,139
24.	Steve Malovic	78-79	55	1,137

### **Efficiency Average**

		min. 50 games; since	1978-7	9 season
Rk	Name	Years	GP	EPG
1.	Michael Cage	81-82-83-84	112	22.63
2.	Steve Malovic	78-79	55	20.67
3.	Kawhi Leonard	10-11	70	18.89
4.	Marty Dow	90-91	52	17.52

5.	Marcus Slaughter	04-05-06	87	17.18
6.	Malcolm Thomas	10-11	71	16.24
7.	Kim Goetz	78-79	54	16.09
8.	Steve Copp	73-74-75-76	93	15.59
9.	Randy Holcomb	01-02	61	15.34
10.	Will Connelly	75-76-77	82	14.83
11.	Jamaal Franklin	11-12-13	87	14.74
12.	Jason Richey	97-98	52	14.40
13.	Joel Kramer	74-76-77-78	99	14.21
14.	Mohamed Abukar	06-07	54	14.20
15.	Leon Carter	95-96	57	13.82
16.	Mitch McMullen	88-89	58	13.78
17.	Lorrenzo Wade	07-08-09	92	13.52
18.	Tony Bland	02-03	63	13.27
19.	Brandon Heath	04-05-06-07	125	13.22
20.	Kevin Betts	97-98	55	13.14

#### **Points-Rebounds-Assists**

		since	1972-7	3 season
Rk	Name	Years	GP	PRA
1.	Michael Cage	81-82-83-84	112	3,261
2.	Brandon Heath	04-05-06-07	125	3,002
3.	Anthony Watson	83-84-85-86	110	2,453
4.	Winston Shepard	13-14-15-16	139	2,424
5.	Chase Tapley	10-11-12-13	134	2,238
6.	Steve Copp	73-74-75-76	93	2,215
7.	Marcus Slaughter	04-05-06	87	2,099
8.	Billy White	08-09-10-11	134	2,069
9.	Trey Kell	15-16-17-18	125	2,047
10.	Chad Nelson	94-95-96-97	112	2,007
11.	Kyle Spain	06-07-08-09	115	1,959
12.	Jamaal Franklin	11-12-13	87	1,952
13.	Lorrenzo Wade	07-08-09	92	1,918
14.	Will Connelly	75-76-77	82	1,901
15.	Kawhi Leonard	10-11	70	1.862
16.	Xavier Thames	12-13-14	97	1,833
17.	Joel Kramer	74-76-77-78	99	1,822
18.	Richie Williams	06-07-08-09	127	1,807
19.	D.J. Gay	08-09-10-11	140	1,783
20.	Leonard Allen	82-83-84-85	116	1,765
	Malik Pope	15-16-17-18	117	1.699

#### **Victories**

#10t01103					
			since	1975-76	
Rk	Name	Years	GP	Wins	
1.	Skylar Spencer	13-14-15-16	144	109	
2.	D.J. Gay	08-09-10-11	140	105	
3.	Winston Shepard	13-14-15-16	139	104	
4.	Chase Tapley	10-11-12-13	134	103	
5.	Billy White	08-09-10-11	134	101	
6.	Dakarai Allen	14-15-16-17	133	99	
7.	Matt Shrigley	14-15-16-17	113	85	
7.	Tim Shelton	08-09-10-11-12	109	85	
7.	Richie Williams	06-07-08-09	127	85	
10.	Trey Kell	15-16-17-18	125	84	
11.	JJ O'Brien	13-14-15	105	80	
11.	Kyle Spain	06-07-08-09	115	80	
13.	Malik Pope	15-16-17-18	117	79	
14.	James Rahon	11-12-13	100	78	
15.	Leonard Allen	82-83-84-85	116	76	
16.	Xavier Thames	12-13-14	97	75	
17.	Matt Thomas	05-06-07-08-09	124	74	
18.	Brandon Heath	04-05-06-07	125	71	
19.	Jamaal Franklin	11-12-13	87	68	
19.	Michael Cage	81-82-83-84	112	68	
	Jeremy Hemsley	16-17-18	92	59	

#### **Conference Victories**

			since	1975-76
Rk	Name	Years	CGP	Wins
1.	Winston Shepard	13-14-15-16	70	55
1.	Skylar Spencer	13-14-15-16	70	55
3.	Dakarai Allen	14-15-16-17	68	51

# SAN DIEGO STATE CAREER RECORDS (CONT.)

4.	Matt Shrigley	14-15-16-17	64	49
5.	D.J. Gay	08-09-10-11	64	45
6.	Malik Pope	15-16-17-18	63	44
7.	Trey Kell	15-16-17-18	63	43
7.	Billy White	08-09-10-11	56	43
9.	Chase Tapley	10-11-12-13	59	41
10.	JJ O'Brien	13-14-15	51	39
10.	Richie Williams	06-07-08-09	60	39
12.	Kyle Spain	06-07-08-09	51	36
12.	Leonard Allen	82-83-84-85	64	36
14.	Xavier Thames	12-13-14	44	33
14.	Michael Cage	81-82-83-84	64	33
16.	Matt Thomas	05-06-07-08-09	59	32
16.	Brandon Heath	04-05-06-07	60	32
16.	Anthony Watson	83-84-85-86	64	32
19.	James Rahon	11-12-13	44	31
20.	Jeremy Hemsley	16-17-18	47	30
20.	Angelo Chol	15-16	36	30
20.	Ageel Quinn	14-15	36	30
20.	Tim Shelton	08-09-10-11-12	43	30

## SAN DIEGO STATE SINGLE-SEASON RECORDS

#### **Points**

Rk	DI	Name	Pts.	Yr.
1.	1.	Michael Cage (Sr.)	686	84
2.	2.	Brandon Heath (Sr.)	637	07
3.	3.	Xavier Thames (Sr.)	633	14
4.	4.	Anthony Watson (Sr.)	630	86
5.	5.	Brandon Heath (Jr.)	607	06
6.	-	Bob Brady (Jr.)	585	53
7.	6.	Jamaal Franklin (Jr.)	560	13
8.	7.	Randy Holcomb (Sr.)	558	02
9.	8.	Jamaal Franklin (So.)	557	12
9.	8.	Kawhi Leonard (So.)	557	- 11
	10.	Michael Cage (Jr.)	547	83
	11.	Anthony Watson (Jr.)	544	85
	12.	Chase Tapley (Jr.)	537	12
	13.	Brandon Heath (So.)	532	05
	13.	Kim Goetz (Sr.)	532	79
	-	Tony Pinkins (Sr.)	529	57
	-	Bernie Finlay (Sr.)	522	60
	-	Tony Pinkins (Jr.)	522	56
	15.	Shawn Jamison (Jr.)	520	90
	15.	Steve Copp (Sr.)	520	76
	17.	Tony Bland (Jr.)	519	02
	18.	Mohamed Abukar (Sr.)	505	07
	19.	Kyle Spain (Sr.)	504	09
	20.	Marcus Slaughter (Jr.)	494	06
	20.	Al Faux (Sr.)	494	02
	20.	Marty Dow (Sr.)	494	91
	23.	Tony Bland (Sr.)	493	03
	24.	Lorrenzo Wade (Jr.)	487	08
	25.	Aerick Sanders (Sr.)	482	04

### **Scoring Average**

Rk	DI	Name (Class)	PPG	Yr.
1.	1.	Michael Cage (Sr.)	24.5	84
2.	2.	Anthony Watson (Sr.)	22.5	86
3.	-	Bob Brady (Jr.)	20.9	53
4.	3.	Kim Goetz (Sr.)	20.5	79
5.	-	Bernie Finlay (Sr.)	20.1	60
6.	-	Tony Pinkins (Sr.)	19.6	57
7.	4.	Michael Cage (Jr.)	19.5	83
8.	5.	Brandon Heath (Sr.)	19.3	07
9.	-	Bob Brady (Sr.)	18.7	54
10.	6.	Brandon Heath (Jr.)	18.4	06
10.	-	Von Jacobsen (So.)	18.4	69
	7.	Brandon Heath (So.)	18.34	05
	8.	Carlus Groves (Sr.)	18.27	94
	-	Tony Pinkins (Jr.)	18.0	56
	9.	Steve Copp (Sr.)	17.9	76
	10.	Marcus Slaughter (So.)	17.8	05
	11.	Will Connelly (So.)	17.7	75
	12.	Jason Richey (Jr.)	17.6	97
	13.	Xavier Thames (Sr.)	17.58	14
	14.	Anthony Watson (Jr.)	17.5	85
	15.	Steve Malovic (Sr.)	17.44	79
	16.	Jamaal Franklin (So.)	17.41	12
	17.	Jason Richey (Sr.)	17.36	98
	18.	Zach Jones (Jr.)	17.1	81
	19.	Al Faux (Sr.)	17.0	02
	19.	Marty Dow (Sr.)	17.0	91
	21.	Jamaal Franklin (Jr.)	16.97	13
	22.	Randy Holcomb (Sr.)	16.91	02
	23.	Kim Goetz (Jr.)	16.89	78
	24.	Shawn Jamison (Jr.)	16.8	90
	25.	Will Connelly (Jr.)	16.6	76
		• • • • • • • • • • • • • • • • • • • •		

#### **Rebounds**

Rk	DI	Name (Class)	Rebs.	Yr.
1.	-	Al Skalecky (Jr.)	394	67
2.	1.	Kawhi Leonard (So.)	380	11
3.	-	Al Skalecky (So.)	356	66
4.	2.	Michael Cage (Fr.)	355	81
5	3	Michael Cage (Tr.)	354	83

6.	4.	Michael Cage (Sr.)	352	84
7.	5.	Chris McMurray (Jr.)	350	72
8.	-	Tony Pinkins (Jr.)	346	56
9.	6.	Josh Davis (Sr.)	342	14
10.	-	Al Skalecky (Sr.)	340	68
	7.	Kawhi Leonard (Fr.)	336	10
	8.	Marcus Slaughter (Jr.)	329	06
	9.	Jamaal Franklin (Jr.)	312	13
	10.	Malcolm Thomas (Sr.)	301	-11
	11.	Randy Holcomb (Sr.)	296	02
	12.	Aerick Sanders (Sr.)	295	04
	-	Eric Martensen (Jr.)	278	69
	-	Larry Meek (So.)	277	63
	13.	Marty Dow (Sr.)	274	91
	14.	Steve Malovic (Sr.)	265	79
	15.	Malcolm Thomas (Jr.)	260	10
	16.	Will Connelly (Jr.)	258	76
	17.	Joel Kramer (Jr.)	257	77
	18.	Michael Cage (So.)	256	82
	19.	Joel Kramer (Sr.)	255	78
	20.	Jamaal Franklin (So.)	252	12
	21.	Leonard Allen (Sr.)	252	85
	22.	Steve Copp (Sr.)	248	76
	22.	Will Connelly (So.)	248	75
	24.	Steve Copp (Jr.)	247	75
	25.	Marcus Slaughter (So.)	242	05

### **Rebound Average**

1 Al Skalecky (So.)         13.7         66           2 Al Skalecky (Jr.)         13.6         67           3. 1. Mikhael Cage (Fr.)         13.1         81           4. 2. Mikhael Cage (Jr.)         12.64         83           5 Al Skalecky (Sr.)         12.59         84           6. 3. Mikhael Cage (Sr.)         12.57         84           7. 4. Chris McMurray (Jr.)         12.50         72           8 Tony Pinkins (Jr.)         11.9         56           9. 5. Marcus Slougther (Jr.)         11.0         06           10 Larry Meek (Sr.)         10.68         65           - Lorry Meek (So.)         10.654         63           6. Kawhi Leonard (So.)         10.56         11           7. Chris McMurray (Sr.)         10.1         73           8. Josh Davis (Sr.)         10.06         14           9. Kawhi Leonard (Fr.)         9.9         10           10. Aerick Sanders (Sr.)         9.83         04           11. Steve Malovic (Sr.)         9.81         79           12. Jamaal Franklin (Jr.)         9.45         13           13. Marty Dow (Sr.)         9.4         91           14. Will Connelly (Sr.)         9.19         75	Rk	DI	Name (Class)	RPG	Yr.
2 Al Skalecky (Jr.)         13.6         67           3. 1. Michael Cage (Fr.)         13.1         81           4. 2. Michael Cage (Jr.)         12.64         83           5 Al Skalecky (Sr.)         12.59         68           6. 3. Michael Cage (Sr.)         12.57         84           7. 4. Chris McMurray (Jr.)         12.50         72           8 Tony Pinkins (Jr.)         11.9         56           9. S. Marcus Slaugther (Jr.)         11.0         06           10 Larry Meek (Sr.)         10.68         65           - Larry Meek (So.)         10.654         63           6. Kowhi Leonard (So.)         10.56         11           7. Chris McMurray (Sr.)         10.1         73           8. Josh Davis (Sr.)         10.06         14           9. Kowhi Leonard (Fr.)         9.9         10           10. Aerick Sanders (Sr.)         9.83         04           11. Steve Malovic (Sr.)         9.81         79           12. Jamaal Franklin (Jr.)         9.45         13           13. Marty Dow (Sr.)         9.4         91           14. Will Connelly (So.)         9.19         75           15. Joel Kramer (Fr.)         9.15         75	1.	-	Al Skalecky (So.)	13.7	66
3. 1. Michael Cage (Fr.) 4. 2. Michael Cage (Fr.) 5 Al Skalecky (Sr.) 7. 4. Chris McMurray (Jr.) 8 Tony Pinkins (Jr.) 9. 5. Marcus Slaugther (Jr.) 10 Larry Meek (Sr.) 10 Larry Jeek (Sr.) 10 Larry Jeek (Sr.) 10 Larry Jeek (Sr.) 10 Larry Jeek (Sr.) 11 Larry Jones (Jr.) 11 Larry Jones (Jr.) 12 Larry Jones (Jr.) 13 Larry Jo	2.	-		13.6	67
4. 2. Michael Cage (Jr.)         12.64         83           5. — Al Skalecky (Sr.)         12.59         68           6. 3. Michael Cage (Sr.)         12.57         84           7. 4. Chris McMurray (Jr.)         12.50         72           8. — Tony Pinkins (Jr.)         11.9         56           9. 5. Marcus Slaugiher (Jr.)         11.0         06           10 Larry Meek (Sr.)         10.68         65           - Larry Meek (So.)         10.654         63           6. Kawhi Leonard (So.)         10.56         11           7. Chris McMurray (Sr.)         10.1         73           8. Josh Davis (Sr.)         10.06         14           9. Kawhi Leonard (Fr.)         9.9         10           10. Aerick Sanders (Sr.)         9.83         04           11. Steve Malovic (Sr.)         9.81         79           12. Jamaal Franklin (Jr.)         9.4         91           13. Marty Dow (Sr.)         9.4         91           14. Will Connelly (So.)         9.19         75           15. Joel Kramer (Jr.)         9.18         77           16. Steve Copp (Jr.)         9.15         75           17. Joel Kramer (Sr.)         9.11         78	3.	1.	Michael Cage (Fr.)	13.1	81
6. 3. Michael Cage (Sr.) 12.57 84 7. 4. Chris McMurray (Jr.) 12.50 72 8 Tony Pinkins (Jr.) 11.9 56 9. 5. Marcus Slaugther (Jr.) 11.0 06 10 Larry Meek (Sr.) 10.68 65 - Larry Meek (So.) 10.654 63 6. Kawhi Leonard (So.) 10.56 11 7. Chris McMurray (Sr.) 10.1 73 8. Josh Davis (Sr.) 10.06 14 9. Kawhi Leonard (Fr.) 9.9 10 10. Aerick Sanders (Sr.) 9.83 04 11. Steve Malovic (Sr.) 9.81 79 12. Jamaal Franklin (Jr.) 9.45 13 13. Marty Dow (Sr.) 9.4 91 14. Will Connelly (So.) 9.19 75 15. Joel Kramer (Jr.) 9.18 77 16. Steve Copp (Jr.) 9.15 75 17. Joel Kramer (Sr.) 9.11 78 18. Randy Holcomb (Sr.) 8.97 02 19. Marcus Slaughter (So.) 8.96 05 20. Will Connelly (Jr.) 8.90 76 21. Eddy Gordon (Fr.) 8.85 80 22. Michael Cage (So.) 8.80 71 24. Larry Jones (Jr.) 8.7 72		2.	Michael Cage (Jr.)	12.64	83
6. 3. Michael Cage (Sr.) 7. 4. Chris McMurray (Jr.) 8 Tony Pinkins (Jr.) 9. 5. Marcus Slaugther (Jr.) 11.0 06 10 Larry Meek (Sr.) 10.654 63 6. Kawhi Leonard (So.) 10.56 11 7. Chris McMurray (Sr.) 10.10 10.56 11 7. Chris McMurray (Sr.) 10.10 12.56 11 9. Kawhi Leonard (Fr.) 10. Aerick Sanders (Sr.) 10.56 11 11. Steve Malovic (Sr.) 12. Jamaal Franklin (Jr.) 13. Marty Dow (Sr.) 14. Will Connelly (So.) 15. Joel Kramer (Jr.) 16. Steve Copp (Jr.) 17. Joel Kramer (Jr.) 18. Randy Holcomb (Sr.) 19. Marcus Slaughter (So.) 19. Marcus Slaughter (So.) 20. Will Connelly (Jr.) 21. Eddy Gordon (Fr.) 22. Michael Cage (So.) 23. Garry Schneider (Sr.) 24. Larry Jones (Jr.) 25. 8.7 72 24. Larry Jones (Jr.) 27. B.8.7 72	5.	-	Al Skalecky (Sr.)	12.59	68
7. 4. Chris McMurray (Jr.) 12.50 72 8 Tony Pinkins (Jr.) 11.9 56 9. 5. Marcus Slaugther (Jr.) 11.0 06 10 Larry Meek (Sr.) 10.68 65 - Larry Meek (So.) 10.654 63 6. Kawhi Leonard (So.) 10.56 11 7. Chris McMurray (Sr.) 10.1 73 8. Josh Davis (Sr.) 10.06 14 9. Kawhi Leonard (Fr.) 9.9 10 10. Aerick Sanders (Sr.) 9.83 04 11. Steve Malovic (Sr.) 9.81 79 12. Jamaal Franklin (Jr.) 9.45 13 13. Marty Dow (Sr.) 9.4 91 14. Will Connelly (So.) 9.19 75 15. Joel Kramer (Jr.) 9.18 77 16. Steve Copp (Jr.) 9.15 75 17. Joel Kramer (Sr.) 9.11 78 18. Randy Holcomb (Sr.) 8.97 02 19. Marcus Slaughter (So.) 8.96 05 20. Will Connelly (Jr.) 8.90 76 21. Eddy Gordon (Fr.) 8.85 80 22. Michael Cage (So.) 8.83 32 23. Garry Schneider (Sr.) 8.80 71 24. Larry Jones (Jr.) 8.7 72		3.	Michael Cage (Sr.)	12.57	84
9. 5. Marcus Slaugther (Jr.) 11.0 06 10 Larry Meek (Sr.) 10.68 65 - Larry Meek (So.) 10.654 63 6. Kawhi Leonard (So.) 10.56 11 7. Chris McMurray (Sr.) 10.1 73 8. Josh Davis (Sr.) 10.06 14 9. Kawhi Leonard (Fr.) 9.9 10 10. Aerick Sanders (Sr.) 9.83 04 11. Steve Malovic (Sr.) 9.81 79 12. Jamaal Franklin (Jr.) 9.45 13 13. Marty Dow (Sr.) 9.4 91 14. Will Connelly (So.) 9.19 75 15. Joel Kramer (Jr.) 9.18 77 16. Steve Copp (Jr.) 9.15 75 17. Joel Kramer (Sr.) 9.11 78 18. Randy Holcomb (Sr.) 9.17 78 18. Randy Holcomb (Sr.) 8.97 02 19. Marcus Slaughter (So.) 8.96 05 20. Will Connelly (Jr.) 8.90 76 21. Eddy Gordon (Fr.) 8.85 80 22. Michael Cage (So.) 8.83 82 23. Gary Schneider (Sr.) 8.7 72 24. Larry Jones (Jr.) 8.7 72	7.	4.	Chris McMurray (Jr.)		72
10 Larry Meek (Sr.)         10.68 65           - Larry Meek (So.)         10.654 63           6. Kowhi Leonard (So.)         10.56 11           7. Chris McMurray (Sr.)         10.1 73           8. Josh Davis (Sr.)         10.06 14           9. Kawhi Leonard (Fr.)         9.9 10           10. Aerick Sanders (Sr.)         9.83 04           11. Steve Malovic (Sr.)         9.81 79           12. Jamaal Franklin (Jr.)         9.45 13           13. Marty Dow (Sr.)         9.4 91           14. Will Connelly (So.)         9.19 75           15. Joel Kramer (Jr.)         9.18 77           16. Steve Copp (Jr.)         9.15 75           17. Joel Kramer (Sr.)         9.11 78           18. Randy Holcomb (Sr.)         8.97 02           19. Marcus Slaughter (So.)         8.96 05           20. Will Connelly (Jr.)         8.90 76           21. Eddy Gordon (Fr.)         8.83 82           22. Michael Cage (So.)         8.83 82           23. Gary Schneider (Sr.)         8.80 71           24. Larry Jones (Jr.)         8.7 72	8.	-	Tony Pinkins (Jr.)	11.9	56
- Larry Meek (So.) 10.654 63 6. Kawhi Leonard (So.) 10.56 11 7. Chris McMurray (Sr.) 10.1 73 8. Josh Davis (Sr.) 10.06 14 9. Kawhi Leonard (Fr.) 9.9 10 10. Aerick Sanders (Sr.) 9.83 04 11. Steve Malovic (Sr.) 9.81 79 12. Jamaal Franklin (Jr.) 9.45 13 13. Marty Dow (Sr.) 9.4 91 14. Will Connelly (So.) 9.19 75 15. Joel Kramer (Jr.) 9.18 77 16. Steve Copp (Jr.) 9.15 75 17. Joel Kramer (Jr.) 9.18 77 18. Randy Holcomb (Sr.) 8.97 02 19. Marcus Slaughter (So.) 8.96 05 20. Will Connelly (Jr.) 8.90 76 21. Eddy Gordon (Fr.) 8.85 80 22. Michael Cage (So.) 8.83 82 23. Garry Schneider (Sr.) 8.80 71 24. Larry Jones (Jr.) 8.7 72	9.	5.	Marcus Slaugther (Jr.)	11.0	06
6. Kawhi Leonard (So.) 10.56 11 7. Chris McMurray (Sr.) 10.1 73 8. Josh Davis (Sr.) 10.06 14 9. Kawhi Leonard (Fr.) 9.9 10 10. Aerick Sanders (Sr.) 9.83 04 11. Steve Malovic (Sr.) 9.81 79 12. Jamaal Franklin (Jr.) 9.45 13 13. Marty Dow (Sr.) 9.4 91 14. Will Connelly (So.) 9.19 75 15. Joel Kramer (Jr.) 9.18 77 16. Steve Copp (Jr.) 9.15 75 17. Joel Kramer (Sr.) 9.11 78 18. Randy Holcomb (Sr.) 8.97 02 19. Marcus Slaughter (So.) 8.96 05 20. Will Connelly (Jr.) 8.90 76 21. Eddy Gordon (Fr.) 8.85 80 22. Michael Cage (So.) 8.83 82 23. Garry Schneider (Sr.) 8.80 71 24. Larry Jones (Jr.) 8.7 72	10.	-	Larry Meek (Sr.)	10.68	65
7. Chris McMurray (Sr.) 10.1 73 8. Josh Davis (Sr.) 10.06 14 9. Kawhi Leonard (Fr.) 9,9 10 10. Aerick Sanders (Sr.) 9.83 04 11. Steve Malovic (Sr.) 9.81 79 12. Jamaal Franklin (Jr.) 9.45 13 13. Marty Dow (Sr.) 9.4 91 14. Will Connelly (So.) 9.19 75 15. Joel Kramer (Jr.) 9.18 77 16. Steve Copp (Jr.) 9.15 75 17. Joel Kramer (Sr.) 9.11 78 18. Randy Holcomb (Sr.) 8.97 02 19. Marcus Slaughter (So.) 8.96 05 20. Will Connelly (Jr.) 8.90 76 21. Eddy Gordon (Fr.) 8.85 80 22. Michael Cage (So.) 8.83 82 23. Garry Schneider (Sr.) 8.80 71 24. Larry Jones (Jr.) 8.7 72		-	Larry Meek (So.)	10.654	63
8. Josh Davis (Sr.) 10.06 14 9. Knwhi Leonard (Fr.) 9.9 10 10. Aerick Sanders (Sr.) 9.83 04 11. Steve Malovic (Sr.) 9.81 79 12. Jamaal Franklin (Jr.) 9.45 13 13. Marty Dow (Sr.) 9.4 91 14. Will Connelly (So.) 9.19 75 15. Joel Kramer (Jr.) 9.18 77 16. Steve Copp (Jr.) 9.15 75 17. Joel Kramer (Sr.) 9.11 78 18. Randy Holcomb (Sr.) 8.97 02 19. Marcus Slaughter (So.) 8.96 05 20. Will Connelly (Jr.) 8.90 76 21. Eddy Gordon (Fr.) 8.85 80 22. Michael Cage (So.) 8.83 82 23. Gary Schneider (Sr.) 8.7 72 24. Larry Jones (Jr.) 8.7 72		6.	Kawhi Leonard (So.)	10.56	11
9. Kawhi Leonard (Fr.) 9.9 10 10. Aerick Sanders (Sr.) 9.83 04 11. Steve Malovic (Sr.) 9.81 79 12. Jamaal Franklin (Jr.) 9.45 13 13. Marty Dow (Sr.) 9.4 91 14. Will Connelly (So.) 9.19 75 15. Joel Kramer (Jr.) 9.18 77 16. Steve Copp (Jr.) 9.15 75 17. Joel Kramer (Sr.) 9.11 78 18. Randy Holcomb (Sr.) 8.97 02 19. Marcus Slaughter (So.) 8.96 05 20. Will Connelly (Jr.) 8.90 76 21. Eddy Gordon (Fr.) 8.85 80 22. Michael Cage (So.) 8.83 82 23. Gary Schneider (Sr.) 8.7 72 24. Larry Jones (Jr.) 8.7 72		7.	Chris McMurray (Sr.)	10.1	73
10. Aerick Sanders (Sr.) 9.83 04 11. Steve Malovic (Sr.) 9.81 79 12. Jamaal Franklin (Jr.) 9.45 13 13. Marty Dow (Sr.) 9.4 91 14. Will Connelly (So.) 9.19 75 15. Joel Kramer (Jr.) 9.18 77 16. Steve Copp (Jr.) 9.15 75 17. Joel Kramer (Sr.) 9.11 78 18. Randy Holcomb (Sr.) 8.97 02 19. Marcus Slaughter (So.) 8.96 05 20. Will Connelly (Jr.) 8.90 76 21. Eddy Gordon (Fr.) 8.85 80 22. Michael Cage (So.) 8.83 82 23. Garry Schneider (Sr.) 8.80 71 24. Larry Jones (Jr.) 8.7 72		8.	Josh Davis (Sr.)	10.06	14
11.     Steve Malovic (Sr.)     9.81     79       12.     Jamaal Franklin (Jr.)     9.45     13       13.     Marty Dow (Sr.)     9.4     91       14.     Will Connelly (So.)     9.19     75       15.     Joel Kramer (Jr.)     9.18     77       16.     Steve Copp (Jr.)     9.15     75       17.     Joel Kramer (Sr.)     9.11     78       18.     Randy Holcomb (Sr.)     8.97     02       19.     Marcus Slaughter (So.)     8.96     05       20.     Will Connelly (Jr.)     8.90     76       21.     Eddy Gordon (Fr.)     8.85     80       22.     Michael Cage (So.)     8.83     82       23.     Garry Schneider (Sr.)     8.80     71       24.     Larry Jones (Jr.)     8.7     72		9.	Kawhi Leonard (Fr.)	9.9	10
12. Jamaal Franklin (Jr.)         9.45         13           13. Marty Dow (Sr.)         9.4         91           14. Will Connelly (So.)         9.19         75           15. Joel Kramer (Jr.)         9.18         77           16. Steve Copp (Jr.)         9.15         75           17. Joel Kramer (Sr.)         9.11         78           18. Randy Holcomb (Sr.)         8.97         02           19. Marcus Slaughter (So.)         8.96         05           20. Will Connelly (Jr.)         8.90         76           21. Eddy Gordon (Fr.)         8.85         80           22. Michael Cage (So.)         8.83         82           23. Garry Schneider (Sr.)         8.80         71           24. Larry Jones (Jr.)         8.7         72		10.	Aerick Sanders (Sr.)	9.83	04
13.         Marty Dow (Sr.)         9.4         91           14.         Will Connelly (So.)         9.19         75           15.         Joel Kramer (Jr.)         9.18         77           16.         Steve Copp (Jr.)         9.15         75           17.         Joel Kramer (Sr.)         9.11         78           18.         Randy Holcomb (Sr.)         8.97         02           19.         Marcus Slaughter (So.)         8.96         05           20.         Will Connelly (Jr.)         8.90         76           21.         Eddy Gordon (Fr.)         8.85         80           22.         Michael Cage (So.)         8.83         82           23.         Garry Schneider (Sr.)         8.80         71           24.         Larry Jones (Jr.)         8.7         72		11.	Steve Malovic (Sr.)	9.81	79
13.         Marty Dow (Sr.)         9.4         91           14.         Will Connelly (So.)         9.19         75           15.         Joel Kramer (Jr.)         9.18         77           16.         Steve Copp (Jr.)         9.15         75           17.         Joel Kramer (Sr.)         9.11         78           18.         Randy Holcomb (Sr.)         8.97         02           19.         Marcus Slaughter (So.)         8.96         05           20.         Will Connelly (Jr.)         8.90         76           21.         Eddy Gordon (Fr.)         8.85         80           22.         Michael Cage (So.)         8.83         82           23.         Garry Schneider (Sr.)         8.80         71           24.         Larry Jones (Jr.)         8.7         72		12.	Jamaal Franklin (Jr.)	9.45	13
15. Joel Kramer (Jr.)         9.18         77           16. Steve Copp (Jr.)         9.15         75           17. Joel Kramer (Sr.)         9.11         78           18. Randy Holcomb (Sr.)         8.97         02           19. Marcus Slaughter (So.)         8.96         05           20. Will Connelly (Jr.)         8.90         76           21. Eddy Gordon (Fr.)         8.85         80           22. Michael Cage (So.)         8.83         82           23. Gary Schneider (Sr.)         8.80         71           24. Larry Jones (Jr.)         8.7         72		13.		9.4	91
16.         Steve Copp (Jr.)         9.15         75           17.         Joel Kramer (Sr.)         9.11         78           18.         Randy Holcomb (Sr.)         8.97         02           19.         Marcus Slaughter (So.)         8.96         05           20.         Will Connelly (Jr.)         8.90         76           21.         Eddy Gordon (Fr.)         8.85         80           22.         Michael Cage (So.)         8.83         82           23.         Garry Schneider (Sr.)         8.80         71           24.         Larry Jones (Jr.)         8.7         72		14.	Will Connelly (So.)	9.19	75
17.     Joel Kramer (Sr.)     9.11     78       18.     Randy Holcomb (Sr.)     8.97     02       19.     Marcus Slaughter (So.)     8.96     05       20.     Will Connelly (Jr.)     8.90     76       21.     Eddy Gordon (Fr.)     8.85     80       22.     Michael Cage (So.)     8.83     82       23.     Garry Schneider (Sr.)     8.80     71       24.     Larry Jones (Jr.)     8.7     72		15.	Joel Kramer (Jr.)	9.18	77
18. Randy Holcomb (Sr.)         8.97         02           19. Marcus Slaughter (So.)         8.96         05           20. Will Connelly (Jr.)         8.90         76           21. Eddy Gordon (Fr.)         8.85         80           22. Michael Cage (So.)         8.83         82           23. Gorry Schneider (Sr.)         8.80         71           24. Larry Jones (Jr.)         8.7         72		16.	Steve Copp (Jr.)	9.15	75
19.         Morcus Slaughter (So.)         8.96         05           20.         Will Connelly (Jr.)         8.90         76           21.         Eddy Gordon (Fr.)         8.85         80           22.         Michael Cage (So.)         8.83         82           23.         Garry Schneider (Sr.)         8.80         71           24.         Larry Jones (Jr.)         8.7         72		17.	Joel Kramer (Sr.)	9.11	78
20.     Will Connelly (Jr.)     8.90     76       21.     Eddy Gordon (Fr.)     8.85     80       22.     Michael Cage (So.)     8.83     82       23.     Gary Schneider (Sr.)     8.80     71       24.     Larry Jones (Jr.)     8.7     72		18.	Randy Holcomb (Sr.)	8.97	02
21.     Eddy Gordon (Fr.)     8.85     80       22.     Michael Cage (So.)     8.83     82       23.     Gary Schneider (Sr.)     8.80     71       24.     Larry Jones (Jr.)     8.7     72		19.	Marcus Slaughter (So.)	8.96	05
22.     Michael Cage (So.)     8.83     82       23.     Gary Schneider (Sr.)     8.80     71       24.     Larry Jones (Jr.)     8.7     72		20.	Will Connelly (Jr.)	8.90	76
23. Gary Schneider (Sr.)       8.80       71         24. Larry Jones (Jr.)       8.7       72		21.	Eddy Gordon (Fr.)	8.85	80
24. Larry Jones (Jr.) 8.7 72		22.	Michael Cage (So.)	8.83	82
24. Larry Jones (Jr.) 8.7 72		23.	Gary Schneider (Sr.)	8.80	71
25. Steve Copp (Sr.) 8.6 76		24.		8.7	72
		25.	Steve Copp (Sr.)	8.6	76

#### **Assists**

HUU	1010		
	in existence since	1972-73 se	aso
Rk	Name (Class)	Asts.	Yr.
1.	Tony Gwynn (Jr.)	221	80
2.	Keith Smith (Jr.)	212	82
3.	Dean Decker (Sr.)	176	78
4.	Wesley Stokes (Jr.)	175	04
5.	Creon Dorsey (Jr.)	171	85
6.	Tony Gwynn (Sr.)	164	81
7.	Ray Leary (Sr.)	163	76
8.	Tony Gwynn (So)	153	79
9.	Richie Williams (So.)	151	07
10	Raymond King (Fr.)	150	9,6

11.	Bryan Williams (Jr.)	148	88
12.	Arthur Massey (Sr.)	139	91
13.	Keith Smith (Sr.)	137	83
14.	Jeff Konek (Jr.)	132	84
15.	Dean Decker (Jr.)	131	77
16.	Xavier Thames (So.)	128	12
17.	Richie Williams (Fr.)	127	06
18.	Richie Williams (Sr.)	126	09
19.	Michael Best (Sr.)	125	90
20.	Deandre Moore (So.)	124	03
21.	Deandre Moore (Sr.)	122	01
21.	Chad Nelson (Jr.)	122	96
23.	Mike Dodd (Sr.)	121	79
24.	Brandon Heath (Sr.)	120	07
24.	Mark Delsman (Fr.)	120	74

#### **Assist Average**

	in existence since	in existence since 1972-73 season		
Rk	Name (Class)	APG	Yr.	
1.	Tony Gwynn (Jr.)	8.2	80	
2.	Keith Smith (Jr.)	7.3	82	
3.	Tony Gwynn (Sr.)	6.31	81	
4.	Dean Decker (Sr.)	6.28	78	
5.	Wesley Stokes (Jr.)	5.8	04	
6.	Bryan Williams (Jr.)	5.8	88	
7.	Keith Smith (Sr.)	5.71	83	
8.	Tony Gwynn (So.)	5.67	79	
9.	Ray Leary (Sr.)	5.6	76	
10.	Creon Dorsey (Jr.)	5.5	85	

#### **Field Goals**

Rk	DI	Name (Class)	FG	Yr.
1.	1.	Michael Cage (Sr.)	250	84
2.	2.	Anthony Watson (Sr.)	246	86
3.	3.	Kim Goetz (Sr.)	229	79
4.	4.	Brandon Heath (Sr.)	225	07
5.	5.	Anthony Watson (Jr.)	222	85
6.	6.	Randy Holcomb (Sr.)	220	02
7.	7.	Kawhi Leonard (So.)	211	11
8.	8.	Marty Dow (Sr.)	207	91
8.	8.	Steve Copp (Sr.)	207	76
10.	10.	Kim Goetz (Jr.)	206	78
	11.	Brandon Heath (Jr.)	204	06
	12.	Shawn Jamison (Jr.)	203	90
	13.	Chase Tapley (Jr.)	200	12
	13.	Aerick Sanders (Sr.)	200	04
	15.	Will Connelly (So.)	196	75
	16.	Steve Malovic (Sr.)	192	79
	17.	Michael Cage (Jr.)	191	83
	18.	Xavier Thames (Sr.)	188	14
	19.	Will Connelly (Jr.)	187	76
	20.	Mohamed Abukar (Sr.)	185	07
	20.	Tony Bland (Jr.)	185	02
	22.	Zach Jones (Jr.)	183	81
	23.	Tony Bland (Sr.)	180	03
	24.	Jimmy Harris (Sr.)	179	72
	25.	Chris McMurray (Jr.)	177	72

## **Field Goal Attempts**

DI	Name (Class)	FGA	Yr.
1.	Brandon Heath (Sr.)	534	07
2.	Anthony Watson (Sr.)	520	86
3.	Brandon Heath (Jr.)	481	06
4.	Kawhi Leonard (So.)	475	-11
4.	Anthony Watson (Jr.)	475	85
6.	Xavier Thames (Sr.)	457	14
7.	Kim Goetz (Sr.)	451	79
8.	Michael Cage (Sr.)	445	84
9.	Chase Tapley (Jr.)	440	12
10.	Brandon Heath (So.)	432	05
11.	Chris McMurray (Jr.)	428	72
12.	Randy Holcomb (Sr.)	426	02
13.	Steve Copp (Sr.)	417	76

1	4.	Tony Bland (Jr.)	416	02
1	5.	Jimmy Harris (Sr.)	413	72
1	6.	Will Connelly (So.)	410	75
1	7.	Jamaal Franklin (Jr.)	409	13
1	8.	Kim Goetz (Jr.)	401	78
1	9.	Jamaal Franklin (So.)	400	12
2	0.	Will Connelly (Jr.)	397	76
2	1.	Mohamed Abukar (Sr.)	392	07
2	2.	Tony Bland (Sr.)	392	03
2	3.	Trey Kell (So.)	390	16
2	4.	Zach Jones (Jr.)	387	81
2	5.	Lorrenzo Wade (Jr.)	387	08

### **Field Goal Percentage**

			min. 5 FGA per gan	пе
Rk	DI	Name (Class)	Pct. Y	r.
1.	-	Danny Newport (Fr.)	79.9	54
2.	1.	Billy White (So.)	66.3	)9
3.	2.	Billy White (Fr.)	61.5 (	)8
4.	3.	Leon Carter (Sr.)	60.5	96
5.	4.	Leonard Allen (Sr.)	60.1	35
6.	5.	Kevin Betts (Sr.)	59.8	98
7.	6.	Jerome Habel (Jr.)	59.6	)7
8.	7.	Jalen McDaniels (Fr.)	59.2	18
9.	8.	Billy White (Jr.)	58.3	10
10.	9.	Mitch McMullen (Sr.)	58.0	39
	10.	Joe McNaull (So.)	57.9	92
	11.	Von Jacobsen (Sr.)	57.3	71
	12.	Marty Dow (Sr.)	57.2	91
	13.	Michael Cage (Jr.)	57.0	33
	14.	Kevin Betts (Jr.)	56.9	97
	15.	Shawn Jamison (Jr.)	56.23	90
	16.	Leonard Allen (So.)	56.20	33
	17.	Billy White (Sr.)	56.18	11
	17.	Michael Cage (Sr.)	56.18	34
	19.	Steve Malovic (Jr.)	56.0	78
	20.	Michael Kennedy (Sr.)	55.93	35
	21.	Leonard Allen (Jr.)	55.88 8	34
	22.	Roy Kruiswyk (Sr.)	55.84	98
	23.	Michael Cage (Fr.)	55.83 8	31
	24.	Aerick Sanders (Sr.)		)4
	25.	Myron Epps (Jr.)	54.88 (	01

#### **Three-Point Field Goals**

	in existence since	1986-87 se	ason
Rk	Name (Class)	3FGs	Yr.
1.	Tony Ross (Fr.)	104	87
2.	Tony Ross (So.)	100	88
3.	Brandon Heath (Jr.)	98	06
4.	Brandon Heath (Sr.)	87	07
5.	John Sharper (Sr.)	79	06
6.	Chase Tapley (Jr.)	77	12
7.	D.J. Gay (Sr.)	73	11
8.	Jason Richey (Sr.)	72	98
9.	Trey Kell (So.)	71	16
10.	Chase Tapley (Sr.)	70	13
11.	Kyle Spain (Sr.)	67	09
12.	Al Faux (Sr.)	66	02
12.	Tony Ross (Jr.)	66	89
14.	Jason Richey (Jr.)	64	97
15.	Xavier Thames (Sr.)	61	14
15.	D.J. Gay (Jr.)	61	10
17.	Jeremy Hemsley (So.	56	17
17.	Michael Best (Sr.)	56	90
19.	Josko Visnjic (Jr.)	55	98
20.	Aqel Quinn (Sr.)	54	15
21.	James Rahon (So.)	53	11
22.	Max Hoetzel (So.)	52	17
23.	Jamaal Franklin (So.)	51	12
23.	Michael Best (Jr.)	51	89
25.	Derric Croft (Jr.)	49	94

## SAN DIEGO STATE SINGLE-SEASON RECORDS (CONT.)

#### **Three-Pt. Field Goal Atts.**

	in existence since	1986-87 se	ason
Rk	Name (Class)	3FGA	Yr.
1.	Brandon Heath (Sr.)	247	07
2.	Brandon Heath (Jr.)	240	06
3.	Tony Ross (Fr.)	223	87
4.	Tony Ross (So.)	213	88
5.	D.J. Gay (Sr.)	204	11
6.	Jason Richey (Sr.)	202	98
7.	John Sharper (Sr.)	188	06
8.	Chase Tapley (Sr.)	186	13
9.	Trey Kell (So.)	185	16
10.	Josko Visnjic (Jr.)	179	98
10.	Jason Richey (Jr.)	179	97
12.	Chase Tapley (Jr.)	178	12
13.	Michael Best (Sr.)	173	90
14.	Kyle Spain (Sr.)	171	09
15.	Xavier Thames (Sr.)	164	14
16.	Al Faux (Sr.)	161	02
17.	D.J. Gay (Jr.)	160	10
17.	Brandon Heath (Fr.)	160	04
18.	Jamaal Franklin (So.)	157	12
20.	Tony Ross (Jr.)	153	89
21.	Derric Croft (Jr.)	152	94
22.	Brandon Heath (So.)	151	05
23.	Jeremy Hemsley (So.)	150	17
23.	Max Hoetzel (So.)	150	17
23.	Jamaal Franklin (Jr.)	150	13

#### **Three-Point FG Pct.**

	min 20 3FGs; in existence sin	ce 1986-87 se	ason
Rk	Name (Class)	Pct.	Yr.
1.	Jason Hamilton (Fr.)	50.0	93
2.	Tony Ross (So.)	46.9	88
3.	Chad Nelson (Fr.)	46.7	94
4.	Tony Ross (Fr.)	46.6	87
5.	Richie Williams (So.)	45.8	07
6.	James Rahon (So.)	43.4	11
7.	Chase Tapley (Jr.)	43.3	12
8.	Tony Ross (Jr.)	43.1	89
9.	Michael Best (Jr.)	42.9	89
10.	Al Faux (Jr.)	42.1	01
11.	John Sharper (Sr.)	42.0	06
12.	Al Faux (Sr.)	41.0	02
13.	Brady Trenkle (So.)	40.84	97
14.	Brandon Heath (Jr.)	40.83	06
15.	Steve Sir (Fr.)	40.4	03
16.	John Sharper (So.)	40.0	04
17.	Malik Pope (Jr.)	39.21	17
18.	Kyle Spain (Sr.)	39.18	09
19.	Deandre Moore (Jr.)	39.0	02
20.	Kyle Spain (Jr.)	38.6	08
21.	Devin Watson (Jr.)	38.5	18
22.	Trey Kell (So.)	38.4	16
23.	Jordan Schakel (Fr.)	38.3	18
24.	D.J. Gay (Jr.)	38.1	10
25.	Chase Tapley (So.)	38.0	11

#### **Free Throws**

Rk	DI	Name (Class)	FT	Yr.
1.	-	Bob Brady (Jr.)	213	53
2.	1.	Xavier Thames (Sr.)	196	14
3.	2.	Marcus Slaughter (Jr.)	192	06
4.	3.	Michael Cage (Sr.)	186	84
4.	-	Bernie Finlay (Sr.)	186	60
6.	4.	Jamaal Franklin (Jr.)	180	13
7.	-	Tony Pinkins (So.)	170	55
8.	5.	Michael Cage (Jr.)	165	83
8.	-	Tony Pinkins (Sr.)	165	57
10.	6.	Jamaal Franklin (So.)	160	12
	-	Tony Pinkins (Jr.)	150	56
	-	Bob Brady (Sr.)	145	54
	7.	Chad Nelson (Sr.)	142	97
	1. 2. 3. 4. 4. 6. 7. 8.	1 2. 1. 3. 2. 4. 3. 4 6. 4. 7 8. 5. 8 10. 6	1 Bob Brady (Jr.)   2. 1. Xavier Thames (Sr.)   3. 2. Marcus Slaughter (Jr.)   4. 3. Michael Cage (Sr.)   4 Bernie Finlay (Sr.)   6. 4. Jamaal Franklin (Jr.)   7 Tony Pinkins (So.)   8. 5. Michael Cage (Jr.)   8 Tony Pinkins (Sr.)   10. 6. Jamaal Franklin (So.)   - Tony Pinkins (Jr.)   - Bob Brady (Sr.)	1.         - Bob Brady (Jr.)         213           2.         1. Xavier Thames (Sr.)         196           3.         2. Marcus Slaughter (Jr.)         192           4.         3. Michael Cage (Sr.)         186           6.         4. Jemaal Franklin (Jr.)         180           7.         - Tony Pinkins (So.)         170           8.         5. Michael Cage (Jr.)         165           8.         - Tony Pinkins (Sr.)         165           10.         6. Jamaal Franklin (So.)         160           - Tony Pinkins (Jr.)         150           - Bob Brady (Sr.)         145

8.	Marcus Slaughter (So.)	141	05
9.	Anthony Watson (Sr.)	138	86
10.	Winston Shepard (Sr.)	137	16
10.	Kyle Spain (Sr.)	137	09
10.	Leonard Allen (Sr.)	137	85
13.	Brandon Heath (So.)	132	05
14.	John Martens (Sr.)	130	86
15.	Jason Richey (Jr.)	122	97
15.	Chad Nelson (So.)	122	95
17.	Tony Bland (Jr.)	120	02
18.	Lorrenzo Wade (Jr.)	116	08
18.	Mohamed Abukar (Sr.)	116	07
20.	Shawn Jamison (Jr.)	114	90
21.	Tony Bland (Sr.)	113	03
22.	Trey Kell (Jr.)	111	17
22.	Zylan Cheatham (Fr.)	111	16
24.	Kawhi Leonard (So.)	110	11
25.	Mike Mackell (Sr.)	108	03

## **Free Throw Attempts**

		_	
DI	Name (Class)	FTA	Yr.
1.	Marcus Slaughter (Jr.)	252	06
2.	Michael Cage (Sr.)	251	84
3.	Xavier Thames (Sr.)	235	14
4.	Shawn Jamison (Jr.)	232	90
5.	Jamaal Franklin (Jr.)	229	13
6.	Michael Cage (Jr.)	221	83
7.	Leonard Allen (Sr.)	204	85
8.	Winston Shepard (So.)	202	14
8.	Marcus Slaughter (So.)	202	0.5
10.	Jamaal Franklin (So.)	200	12
11.	Winston Shepard (Sr.)	194	16
12.	John Martens (Sr.)	183	86
13.	Anthony Watson (Sr.)	182	86
14.	Mitch McMullen (Jr.)	181	88
15.	Mitch McMullen (Sr.)	175	89
16.	Lorrenzo Wade (Jr.)	173	08
17.	Myron Epps (So.)	172	00
18.	Tony Bland (Sr.)	171	03
19.	Tony Bland (Jr.)	169	04
20.	Malcolm Thomas (Jr.)	167	10
20.	Randy Holcomb (Sr.)	167	02
22.	Chad Nelson (Sr.)	166	97
23.	Kyle Spain (Sr.)	164	09
24.	Mike Mackell (Sr.)	164	03
25.	Malcolm Thomas (Sr.)	162	- 11
	•		

### **Free Throw Percentage**

			min. 3 FTA per	game
Rk	DI	Name (Class)	Pct.	Yr
1.	1.	Kim Goetz (Sr.)	90.2	79
2.	2.	Jason Richey (Sr.)	85.7	98
3.	3.	Chad Nelson (Sr.)	85.5	97
4.	4.	Gary Schneider (Sr.)	85.2	7
5.	5.	Brandon Heath (Jr.)	84.9	00
6.	6.	Steve Malovic (Sr.)	83.7	79
7.	7.	Kyle Spain (Sr.)	83.5	09
8.	8.	Xavier Thames (Sr.)	83.4	14
9.	-	Mike Spilger (Sr.)	83.3	70
9.	-	Bob Brady (Sr.)	83.3	54
	9.	Mohamed Abukar (Sr.)	82.9	07
	10.	Xavier Thames (So.)	82.8	12
	-	Bernie Finlay (So.)	82.6	59
	11.	Brandon Heath (So.)	82.0	0.
	12.	Courtie Miller (Jr.)	81.7	93
	13.	Mark Delsman (Sr.)	81.3	77
	14.	Courtie Miller (Sr.)	81.1	94
	14.	Steve Malovic (Jr.)	81.1	78
	16.	Jamaal Franklin (So	.) 80.0	12
	16.	Kyle Spain (Jr.)	80.0	08
	18.	Devin Watson (Jr.)	79.8	18
	18.	Chad Nelson (Jr.)	79.8	90
	20.	Tony Gwynn (Jr.)	79.0	80
	21.	Jamaal Franklin (Jr.)	78.6	13

22.	Jimmy Wilkins (Jr.)	78.5	71
23.	Chris McMurray (Jr.)	78.4	72
24.	Anthony Watson (Jr.)	78.1	85
24.	Pete Geoff (Sr.)	78.1	73
	Jalen McDaniels (Fr.)	77.8	18

#### **Blocks**

ni.	in existence since		
Rk	Name (Class)	Blks.	Yr.
1.	Skylar Spencer (Jr.)	91	15
2.	Skylar Spencer (So.)	89	14
3.	Leonard Allen (Sr.)	82	85
4.	Malcolm Thomas (Sr.)	75	-11
5.	Skylar Spencer (Sr.)	72	16
6.	Valentine Izundu (Sr.)	53	17
7.	Malcolm Thomas (Jr.)	52	10
8.	Skylar Spencer (Fr.)	51	13
9.	Michael Cage (Sr.)	47	84
10.	Marty Dow (Sr.)	46	91
10.	Leonard Allen (Jr.)	46	84
12.	Leonard Allen (Fr.)	45	82
13.	Eddy Gordon (Fr.)	43	80

#### **Steals**

	in existence since	1978-79 se	eason
Rk	Name (Class)	Stls.	Yr.
1.	Richie Williams (Sr.)	77	09
2.	Anthony Watson (Jr.)	74	85
3.	Richie Williams (So.)	69	07
4.	Matt Watts (Sr.)	65	99
4.	Michael Best (Sr.)	65	90
6.	Brandon Heath (Sr.)	64	07
7.	Brandon Heath (So.)	63	05
7.	Raymond King (Fr.)	63	96
7.	Creon Dorsey (Jr.)	63	85
10.	Lorrenzo Wade (So.)	62	07

#### **Minutes Played**

	sino	ce 1978-79 se	ason
Rk	Name (Class)	Min.	Yr.
1.	D.J. Gay (Sr.)	1,302	-11
2.	Brandon Heath (Sr.)	1,217	07
3.	JJ O'Brien (Sr.)	1,183	15
4.	D.J. Gay (Jr.)	1,175	10
5.	Kawhi Leonard (So.)	1,172	11
6.	Brandon Heath (Jr.)	1,164	06
7.	Chase Tapley (Jr.)	1,157	12
8.	Tony Bland (Jr.)	1,140	02
9.	Malcolm Thomas (Sr.)	1,126	-11
10.	Xavier Thames (Sr.)	1,126	14
11.	Richie Williams (So.)	1,123	07
12.	Jamaal Franklin (Jr.)	1,091	13
13.	Richie Williams (Sr.)	1,090	09
14.	Michael Cage (Sr.)	1,085	84
15.	Trey Kell (So.)	1,084	16
16.	Shawn Jamison (Jr.)	1,082	90
17.	Michael Cage (So.)	1,076	82
18.	Michael Cage (Jr.)	1,070	83
19.	Winston Shepard (Sr.)	1,067	16
19.	Randy Holcomb (Sr.)	1,067	02
21.	Kawhi Leonard (Fr.)	1,064	10
22.	Malcolm Thomas (Jr.)	1,063	10
23.	Mohamed Abukar (Sr.)	1,061	07
24.	Lorrenzo Wade (Jr.)	1,059	08
25.	Trey Kell (Jr.)	1,050	17

### **Efficiency Points**

	since 1978-79 season		
Rk	Name (Class)	Pts.	Yr.
1.	Michael Cage (Sr.)	820	84
2.	Kawhi Leonard (So.)	725	11
3.	Michael Cage (Jr.)	717	83

4.	Jamaal Franklin (Jr.)	659	13
5.	Marcus Slaughter (Jr.)	643	06
6.	Aerick Sanders (Sr.)	634	04
7.	Malcolm Thomas (Sr.)	628	-11
8.	Steve Malovic (Sr.)	620	79
9.	Kawhi Leonard (Fr.)	597	10
0.	Marty Dow (Sr.)	589	91
1.	Randy Holcomb (Sr.)	584	02
2.	Leonard Allen (Sr.)	584	85
3.	Xavier Thames (Sr.)	558	14
4.	Jamaal Franklin (So.)	545	12
5.	Michael Cage (Fr.)	537	81
6.	Anthony Watson (Sr.)	527	86
7.	Malcolm Thomas (Jr.)	525	10
8.	Chase Tapley (Jr.)	517	12
9.	Leon Carter (Sr.)	504	96
0.	Brandon Heath (Sr.)	503	07
0.	Rodney Hawkins (Sr.)	503	98
2.	Marcus Slaughter (So.)	492	05
3.	Kyle Spain (Sr.)	477	09
4.	Mohamed Abukar (Sr.)	475	07
5.	Kim Goetz (Sr.)	474	79

### **Efficiency Average**

	since 1978-79 season			
Rk	Name (Class)	EPG	Yr.	
1.	Michael Cage (Sr.)	29.29	84	
2.	Michael Cage (Jr.)	25.61	83	
3.	Steve Malovic (Sr.)	22.96	79	
4.	Marcus Slaughter (Jr.)	21.43	06	
5.	Aerick Sanders (Sr.)	21.13	04	
6.	Marty Dow (Sr.)	20.31	91	
7.	Kawhi Leonard (So.)	20.14	11	
8.	Jamaal Franklin (Jr.)	19.97	13	
9.	Michael Cage (Fr.)	19.89	81	
10.	Leonard Allen (Sr.)	18.84	85	
11.	Anthony Watson (Sr.)	18.82	86	
12.	Kim Goetz (Sr.)	18.23	79	
13.	Marcus Slaughter (So.)	18.22	05	
14.	Randy Holcomb (Sr.)	17.70	02	
15.	Kawhi Leonard (Fr.)	17.55	10	
16.	Leon Carter (Sr.)	17.38	96	
17.	Rodney Hawkins (Sr.)	17.34	88	
18.	Jamaal Franklin (So.)	17.03	12	
19.	Malcolm Thomas (Sr.)	16.97	-11	
20.	Eddy Gordon (Fr.)	16.78	80	
21.	Joe McNaull (So.)	15.93	92	
22.	Michael Cage (So.)	15.86	82	
23.	Carlus Groves (Sr.)	15.68	94	
24.	Mitch McMullen (Sr.)	15.52	89	
25.	Xavier Thames (Sr.)	15.50	14	

#### Pts.-Rebs.-Assists (PRA)

	since	1972-73 se	ason
Rk	Name (Class)	PRA	Yr.
1.	Michael Cage (Sr.)	1,050	84
2.	Kawhi Leonard (So.)	1,028	11
3.	Jamaal Franklin (Jr.)	981	13
4.	Michael Cage (Jr.)	932	83
5.	Randy Holcomb (Sr.)	911	02
6.	Brandon Heath (Sr.)	884	07
7.	Marcus Slaughter (Jr.)	879	06
8.	Anthony Watson (Sr.)	868	86
9.	Jamaal Franklin (So.)	856	12
10.	Xavier Thames (Sr.)	853	14
11.	Kawhi Leonard (Fr.)	834	10
12.	Brandon Heath (Jr.)	832	06
12.	Steve Copp (Sr.)	832	76
14.	Aerick Sanders (Sr.)	808	04
15.	Malcolm Thomas (Sr.)	807	11
16.	Steve Malovic (Sr.)	793	79
17.	Marty Dow (Sr.)	786	91
18.	Will Connelly (Jr.)	771	76
19.	Winston Shepard (Sr.)	768	16

## SAN DIEGO STATE SINGLE-SEASON RECORDS (CONT.)

20.	Tony Bland (Jr.)	762	02
21.	Chase Tapley (Jr.)	760	12
22.	Shawn Jamison (Jr.)	759	90
23.	Marcus Slaughter (So.)	757	05
24.	Lorrenzo Wade (Jr.)	756	08
25	Anthony Watson ( Ir )	751	85

### **PRA Average**

since	e 1972-73 seasoi		
Name (Class)	PRA/G	Yr.	
Michael Cage (Sr.)	37.50	84	
Michael Cage (Jr.)	33.29	83	
Anthony Watson (Sr.)	31.00	86	
Jamaal Franklin (Jr.)	29.73	13	
Steve Malovic (Sr.)	29.37	79	
Marcus Slaughter (Jr.)	29.30	06	
Steve Copp (Sr.)	28.69	76	
Chris McMurray (Jr.)	28.64	72	
Kawhi Leonard (So.)	28.56	11	
Marcus Slaughter (So.)	28.04	05	
Randy Holcomb (Sr.)	27.61	02	
Will Connelly (So.)	27.52	75	
Marty Dow (Sr.)	27.10	91	
Aerick Sanders (Sr.)	26.93	04	
Brandon Heath (Sr.)	26.78	07	
Kim Goetz (Sr.)	26.77	79	
Jamaal Franklin (So.)	26.75	12	
Will Connelly (Jr.)	26.59	76	
Carlus Groves (Sr.)	25.95	94	
Brandon Heath (So.)	25.52	05	
Jason Richey (Jr.)	25.48	97	
Brandon Heath (Jr.)	25.21	06	
Steve Copp (Jr.)	25.11	75	
Steffond Johnson (Sr.)	24.76	86	
Joel Kramer (Sr.)	24.68	78	
	Name (Class) Michael Cage (Sr.) Michael Cage (Jr.) Anthony Watson (Sr.) Jamaal Franklin (Jr.) Steve Malovic (Sr.) Marcus Slaughter (Jr.) Steve Copp (Sr.) Chris McMurray (Jr.) Kawhi Leonard (So.) Mardus Slaughter (So.) Randy Holcomb (Sr.) Will Connelly (So.) Marty Dow (Sr.) Aerick Sanders (Sr.) Brandon Heath (Sr.) Kim Goetz (Sr.) Jamaal Franklin (So.) Will Connelly (Jr.) Carlus Groves (Sr.) Brandon Heath (So.) Jason Richey (Jr.) Brandon Heath (So.) Jason Richey (Jr.) Steve Copp (Jr.) Steffond Johnson (Sr.)	Michael Cage (Sr.) 37.50 Michael Cage (Jr.) 33.29 Anthony Watson (Sr.) 31.00 Jamaal Franklin (Jr.) 29.73 Steve Malovic (Sr.) 29.37 Marcus Slaughter (Jr.) 29.30 Steve Copp (Sr.) 28.69 Chris McMurray (Jr.) 28.64 Kawhi Leonard (So.) 28.56 Marcus Slaughter (So.) 28.04 Randy Holcomb (Sr.) 27.61 Will Connelly (So.) 27.52 Marty Dow (Sr.) 27.10 Aerick Sanders (Sr.) 26.93 Brandon Heath (Sr.) 26.78 Kim Goetz (Sr.) 26.78 Will Connelly (Jr.) 26.59 Carlus Groves (Sr.) 25.95 Brandon Heath (So.) 25.52 Jason Richey (Jr.) 25.48 Brandon Heath (Sr.) 25.48 Brandon Heath (Jr.) 25.21 Steve Copp (Jr.) 25.11 Steffond Johnson (Sr.) 24.76	

#### **Victories**

DI	Name (Class)	Wins	Yr.
1.	Brian Carlwell (Sr.)	34	11
1.	D.J. Gay (Sr.)	34	11
1.	James Rahon (So.)	34	11
1.	Malcolm Thomas (Sr.)	34	-11
5.	Kawhi Leonard (So.)	33	-11
5.	Billy White (Sr.)	33	11
7.	Matt Shrigley (Fr.)	31	14
7.	Skylar Spencer (So.)	31	14
7.	Xavier Thames (Sr.)	31	14
7.	Chase Tapley (So.)	31	11
11.	Josh Davis (Sr.)	30	14
11.	JJ O'Brien (So.)	30	14
11.	Winston Shepard (So.)	30	14
14.	Dwayne Polee II (Jr.)	29	14
14.	Ageel Quinn (Jr.)	29	14
16.	Dakarai Allen (Jr.)	28	16
16.	Angelo Chol (Sr.)	28	16
16.	Zylan Cheatham (Fr.)	28	16
16.	Trey Kell (So.)	28	16
16.	Malik Pope (So.)	28	16
16.	Skylar Spencer (Sr.)	28	16
16.	Tim Shelton (Jr.)	28	11
23.	Jeremy Hemsley (Fr.)	27	16
23.	Winston Shepard (Sr.)	27	16
23.	JJ O'Brien (Sr.)	27	16
23.	Winston Shepard (Jr.)	27	16
23.	Skylar Spencer (Jr.)	27	16

# SAN DIEGO STATE FRESHMAN RECORDS

P	Points				
	Rk	Name	Points	Year	
	1.	Tony Ross	455	1987	
	2.	Jeremy Hemsley	443	2016	
	3.	Kawhi Leonard	433	2010	
	4.	Brandon Heath	413	2004	
	5.	Eddy Gordon	345	1980	
	6.	Presnell Gilbert	338	1977	
	7.	Anthony Watson	319	1983	
	7.	Eddie Morris	319	1980	
	9.	Myron Epps	308	1999	
	10.	Zylan Cheatham	300	2016	
		Matt Mitchell	246	2018	
		Jalen McDaniels	232	2018	

SCO	oring Average		
Rk	Name	PPG	Year
1.	Tony Ross	16.3	1987
2.	Presnell Gilbert	15.4	1977
3.	Brandon Heath	13.8	2004
4.	Eddie Morris	13.3	1980
5.	Eddy Gordon	12.8	1980
6.	Kawhi Leonard	12.7	2010
7.	Jeremy Hemsley	12.0	2016
8.	Myron Epps	11.8	1999
9.	Anthony Watson	11.4	1983
10.	Michael Cage	10.9	1981
	Matt Mitchell	10.3	2018

Rel	ounds		
Rk	Name	Rebounds	Year
1.	Michael Cage	355	1981
2.	Kawhi Leonard	336	2010
3.	Eddy Gordon	239	1980
4.	Zylan Cheatham	205	2016
5.	Marcus Slaughter	204	2004
6.	Billy White	195	2008
7.	Steve Copp	173	1973
8.	Jalen McDaniels	167	2018
9.	Tim Shelton	161	2009
10.	Kyle Spain	158	2006

Rk	Name	RPG	Year
1.	Michael Cage	13.1	1981
2.	Kawhi Leonard	9.9	2010
3.	Eddy Gordon	8.9	1980
4.	Jalen McDaniels	7.0	2018
5.	Marcus Slaughter	6.8	2004
6.	Steve Copp	6.7	1973
7.	Presnell Gilbert	6.5	1977
8.	Billy White	5.9	2008
9.	Kyle Spain	5.6	2006
9.	Myron Epps	5.6	1999

Ass	ists		
Rk	Name	Assists	Year
1.	Raymond King	150	1996
2.	Richie Williams	127	2006
3.	Mark Delsman	120	1974
4.	Bradley Jackson	101	2000
5.	Jason Hamilton	97	1993
6.	Chad Nelson	90	1994
7.	Anthony Watson	85	1983
8.	Tracy Dildy	73	1986
9.	Chase Tapley	72	2010
10.	Jeremy Hemsley	68	2016
_			

Ass	ist Average		
Rk	Name	APG	Year
1.	Raymond King	5.2	1996
2.	Mark Delsman	4.6	1974
3.	Richie Williams	3.8	2006

4.	Jason Hamilton	3.7	1993
5.	Bradley Jackson	3.6	2000
6.	Chad Nelson	3.2	1994
7.	Anthony Watson	3.0	1983
8.	Tracy Dildy	2.5	1986
9.	David Abramowitz	2.3	1999
10.	Chase Tapley	2.2	2010
	Matt Mitchell	1.96	2018

Blo	Blocks			
Rk	Name	Blocks	Year	
1.	Skylar Spencer	51	2013	
2.	Leonard Allen	45	1982	
3.	Eddy Gordon	43	1980	
4.	Joe McNaull	32	1991	
5.	Zylan Cheatham	26	2016	
6.	Billy White	25	2008	
6.	Evan Burns	25	2003	
8.	Malik Pope	24	2015	
8.	Kawhi Leonard	24	2010	
10.	Michael Cage	20	1981	
	Jalen McDaniels	13	2018	

Ste	Steals				
Rk	Name	Steals	Year		
1.	Raymond King	63	1996		
2.	Richie Williams	58	2006		
3.	Jason Hamilton	55	1993		
4.	Kawhi Leonard	47	2010		
4.	Billy White	47	2008		
6.	Brandon Heath	41	2004		
7.	Tracy Dildy	40	1986		
8.	Bradley Jackson	38	2000		
9.	Chase Tapley	37	2010		
10.	Chad Nelson	36	1994		

Fiel	Field Goals				
Rk	Name	FG	Year		
1.	Kawhi Leonard	166	2010		
2.	Tony Ross	152	1987		
3.	Eddy Gordon	149	1980		
4.	Presnell Gilbert	148	1977		
5.	Jeremy Hemsley	147	2016		
6.	Brandon Heath	144	2004		
6.	Eddie Morris	144	1980		
8.	Anthony Watson	132	1983		
9.	Billy White	118	2008		
10.	Myron Epps	116	1999		

Fiel	Field Goal Attempts				
Rk	Name	FGA	Year		
1.	Brandon Heath	368	2004		
2.	Kawhi Leonard	365	2010		
3.	Tony Ross	364	1987		
4.	Jeremy Hemsley	342	2016		
5.	Eddie Morris	326	1980		
6.	Presnell Gilbert	321	1977		
7.	Anthony Watson	320	1983		
8.	Eddy Gordon	312	1980		
9.	Myron Epps	241	1999		
10.	Steve Copp	234	1973		

Field Goal Percentage					
	min. 5 FGA per gam				
Rk	Name	Pct.	Year		
1.	Billy White	61.5	2008		
2.	Jalen McDaniels	59.2	2018		
3.	Michael Cage	55.8	1981		
4.	Zylan Cheatham	52.8	2016		
5.	Tim Shelton	50.2	2009		
6.	Chase Tapley	50.0	2010		
7.	Kyle Spain	49.5	2006		
8.	Evan Burns	49.2	2003		

9.	Myron Epps	48.1	1999
10.	Eddy Gordon	47.8	1980

Three-Point Field Goals						
in existence since 1986-87 season						
Rk	Name	3FGs	Year			
1.	Tony Ross	104	1987			
2.	Brandon Heath	48	2004			
3.	Steve Sir	46	2003			
4.	D.J. Gay	45	2008			
5.	Jeremy Hemsley	42	2016			
6.	Matt Shrigley	40	2014			
7.	Matt Mitchell	35	2018			
7.	Chase Tapley	35	2010			
9.	David Abramowitz	29	1999			
10.	Jason Hamilton	28	1993			
	Jordan Schakel	23	2018			

Three-Point Field Goal Attempts					
	in existence	since 1986-8	87 season		
Rk	Name	3FGA	Year		
1.	Tony Ross	223	1987		
2.	Brandon Heath	160	2004		
3.	D.J. Gay	121	2008		
4.	Jeremy Hemsley	118	2016		
5.	Steve Sir	114	2003		
6.	Matt Shrigley	113	2014		
7.	Matt Mitchell	102	2018		
8.	Chase Tapley	93	2010		
9.	David Abramowitz	87	1999		
10.	Robert Ringo	84	1992		

Three-Point Field Goal Pct.					
min	20 3FGs; in existence	since 1986-8	7 season		
Rk	Name	Pct.	Year		
1.	Jason Hamilton	50.0	1993		
2.	Chad Nelson	46.7	1994		
3.	Tony Ross	46.6	1987		
4.	Steve Sir	40.4	2003		
5.	Jordan Schakel	38.3	2018		
6.	Chase Tapley	37.6	2010		
7.	D.J. Gay	37.2	2008		
8.	Jeremy Hemsley	35.6	2016		
9.	Matt Shrigley	35.4	2014		
10.	Matt Mitchell	34.3	2018		
11.	Bradley Jackson	33.9	2000		
	-				

Rk	Name	FT	Year
1.	Zylan Cheatham	111	2016
2.	Jeremy Hemsley	107	2016
3.	Kawhi Leonard	85	2010
4.	Brandon Heath	77	2004
5.	Myron Epps	76	1999
5.	Steve Copp	76	1973
7.	Matt Thomas	65	2005
7.	Michael Cage	65	1981
9.	Kyle Spain	63	2006
10.	Chad Nelson	60	1996
10.	Courtie Miller	60	1991
	Jalen McDaniels	56	2018
	Matt Mitchell	49	2018

Free Throw Attempts				
Rk	Name	FTA	Year	
1.	Zylan Cheatham	155	2016	
2.	Myron Epps	147	1999	
3.	Jeremy Hemsley	141	2016	
4.	Kawhi Leonard	117	2010	
5.	Steve Copp	113	1973	
6.	Brandon Heath	110	2004	
7.	Vincent Okotie	96	1999	
8.	Matt Thomas	95	2005	

9.	Kyle Spain	92	2006
10.	Trey Kell	91	2015

Free-Throw Percentage				
		min. 2.5 FTA		
Rk	Name	Pct.	Year	
1.	Jalen McDaniels	77.8	2018	
1.	Matt Mitchell	77.8	2018	
3.	Jeremy Hemsley	75.9	2016	
4.	Michael Cage	75.6	1981	
5.	Bradley Jackson	74.0	2000	
6.	Chad Nelson	73.2	1994	
7.	Kawhi Leonard	72.6	2010	
8.	Marcus Slaughter	72.4	2004	
9.	Zylan Cheatham	71.6	2016	
9.	Richie Williams	71.6	2006	

MIII	lutes Playeu		
		since 1978-7	79 season
Rk	Name	Min.	Year
1.	Kawhi Leonard	1,064	2010
2.	Michael Cage	1,031	1981
3.	Raymond King	1,016	1996
4.	Jeremy Hemsley	1,014	2016
5.	Billy White	946	2008
6.	Richie Williams	935	2006
7.	Brandon Heath	897	2004
8.	Jason Hamilton	874	1993
9.	Bradley Jackson	830	2000
10.	Eddy Gordon	805	1980

		since 1978-7	9 season
Rk	Name	Points	Year
1.	Kawhi Leonard	597	2010
2.	Michael Cage	537	1981
3.	Eddy Gordon	453	1980
4.	Billy White	429	2008
5.	Zylan Cheatham	390	2016
6.	Marcus Slaughter	360	2004
7.	Jalen McDaniels	349	2018
8.	Jeremy Hemsley	339	2016
9.	Tim Shelton	329	2009
10.	Kyle Spain	320	2006
	Matt Mitchell	249	2018

Efficiency Average				
season				
<b>f</b> ear				
981				
2010				
980				
2018				
2008				
2004				
2003				
2006				
1993				
2018				

'OII	nts-RedsAssist	S LPR <i>A</i>	Ŋ
	sinc	e 1972-7	3 season
Rk	Name	PRA	Year
1.	Kawhi Leonard	834	2010
2.	Michael Cage	661	1981
3.	Eddy Gordon	630	1980
4.	Jeremy Hemsley	600	2016
5.	Tony Ross	551	1987
6.	Brandon Heath	546	2004
7.	Zylan Cheatham	541	2016
8.	Presnell Gilbert	516	1977
9.	Billy White	508	2008
10.	Steve Copp	476	1973

## SAN DIEGO STATE FRESHMAN RECORDS (CONT.)

 Jalen McDaniels	416	2018
 Matt Mitchell	396	2018

#### **PRA Average**

		since 1972-	since 1972-73 season		
Rk	Name	PRAPG	Year		
1.	Kawhi Leonard	24.53	2010		
2.	Michael Cage	24.48	1981		
3.	Presnell Gilbert	23.45	1977		
4.	Eddy Gordon	23.33	1980		
5.	Tony Ross	19.68	1987		
6.	Steve Copp	18.31	1973		
7.	Brandon Heath	18.20	2004		
8.	Eddie Morris	18.08	1980		
9.	Myron Epps	17.96	1999		
	Jalen McDaniels	17.33	2018		
	Matt Mitchell	16.50	2018		