

2023-24 UNIVERSITY OF WASHINGTON MEN'S BASKETBALL

Tought Website: GoHuskies.com • X/Twitter: @UW_MBB • Instagram: @UW_MBB • Facebook: UWMensBasketball #TougherTogether

| | | , - , | |
|-----------|---------------------------|----------|------------|
| | 2023-24 Schedul | e/Resu | lts |
| OC1 | OBER | TV RE | SULTS/TIME |
| 29 | Saint Martin's (exh.) | FINAL | W 103-58 |
| <u>NO</u> | /EMBER | TV RE | SULTS/TIME |
| 6 | BELLARMINE | FINAL | W 91-57 |
| 9 | NORTHERN KENTUCKY | FINAL | W 75-67 |
| 12 | NEVADA | FINAL | L 76-83 |
| 17 | Xavier+ | FINAL | W 74-71 |
| 19 | San Diego State+ | ESPN2 | 7:00 PM |
| 28 | UC SAN DIEGO | P12N | 7:00 PM |
| DEC | EMBER | | |
| 2 | Colorado State& | CBSSN | 4:00 PM |
| 5 | MONTANA STATE | P12N | 8:00 PM |
| 9 | No. 11 GONZAGA | TBD | 8:00 PM |
| 17 | at Seattle U! | TBD | 5:00 PM |
| 21 | EASTERN WASHINGTON | P12W | 6:00 PM |
| 29 | at Colorado* | ESPNU | 6:00 PM |
| 31 | at Utah* | P12N | 3:00 PM |
| JAN | IUARY | | |
| 4 | OREGON* | P12N | 6:00 PM |
| 6 | OREGON STATE* | P12N | 3:00 PM |
| 11 | ARIZONA STATE* | FS1 | 8:00 PM |
| 14 | at UCLA* | P12N | 4:00 PM |
| 18 | at California* | P12N | 6:00 PM |
| 20 | at Stanford* | P12N | 6:00 PM |
| 24 | COLORADO* | ESPNU | 8:00 PM |
| 27 | UTAH* | ESPN2/U | TBD |
| FEB | RUARY | | |
| 3 | WASHINGTON STATE* | P12N | 6:00 PM |
| 8 | at Oregon* | FS1 | 7:00 PM |
| 10 | at Oregon State* | P12N | 4:00 PM |
| 15 | STANFORD* | ESPN2 | 8:00 PM |
| 17 | CALIFORNIA* | P12N | 5:00 PM |
| 22 | at Arizona State* | ESPN2 | 6:00 PM |
| 24 | at No. 12 Arizona* | CBS | 11:00 AM |
| 29 | UCLA* | FS1 | 7:30 PM |
| MA | RCH | | |
| 2 | No. 21 USC* | CBS | 1:00 PM |
| 7 | at Washington State* | FS1 | 6:00 PM |
| 13 | Pac-12 First Round\$ | P12N | TBD |
| 14 | Pac-12 Quarterfinals\$ | P12N/FS1 | TBD |
| 15 | Pac-12 Semifinals\$ | P12N/FS1 | TBD |
| 10 | Doe 12 Finalah | F01/ | TDD |

HOME GAMES played at Alaska Airlines Arena at Hec Edmundson Pavilion *Pac-12 Conference Game

+ Continential Tire Main Event in Las Vegas, Nev.

* at MGM Garden Arena in Las Vegas, Nev,

! at Climate Pledge Arena in Seattle, Wash.

*Pac-12 Tournament, T-Mobile Arena, Las Vegas, Nev.

ALL TIMES ARE LISTED IN PACIFIC TIME

FOX

TBD

Pac-12 Finals\$

UW PROJECTED STARTERS

| # | POS | НТ | YR | NAME | PPG | RPG | FG% | |
|----|-------------------|------|-----|------------------|------|------|-----|--|
| 1 | F | 6-7 | Gr. | Keion Brooks Jr. | 23.3 | 8.0 | 51% | |
| 5 | G | 5-9 | Gr. | Sahvir Wheeler | 16.7 | 5.7* | 48% | |
| 9 | G | 6-6 | Gr. | Paul Mulcahy | 7.0 | 4.5* | 47% | |
| 11 | С | 6-11 | Sr. | Franck Kepnang | 4.8 | 4.8 | 57% | |
| 13 | F | 6-8 | Gr. | Moses Wood | 7.3 | 3.8 | 30% | |
| *a | *assists per game | | | | | | | |

UW MBB SOCIAL MEDIA

@UW_MBB Men's Basketball X (Twitter): Men's Basketball Instagram: @UW MBB Men's Basketball Facebook: /UWMensBasketball

gohuskies.com

Washington Huskies (3-1) vs. San Diego State Aztecs (3-1)

| (| GAME INFORMATION | | STATS LEADER | S |
|---------------|---|-----------|-------------------------|-------------------|
| Venue: | T-Mobile Arena (Las Vegas) | STAT | UW LEADER (AVG) | RANK (P-12/Nat'l) |
| Game Time: | Sunday, Nov. 19, 7:00 pm PT | PPG: | Keion Brooks Jr. (23.3) | 1st/11th |
| Television: | ESPN2 | RPG: | Keion Brooks Jr. (8.0) | 8th/130 |
| TV Talent: | Roxy Bernstein (PbP) & Sean Farnham (Color) | APG: | Sahvir Wheeler (5.7) | 3rd/42 |
| Radio (Washin | ngton Sports Network): KJR 950-AM | SPG: | Koren Johnson (1.3) | 20th |
| Radio Talent: | Tim Bickford and Jason Hamilton | BPG: | Franck Kepnang (1.5) | 7th/117 |
| Tickets: | GoHuskies.com/tickets 206.543.2200 | A/T0: | Paul Mulcahy (2.3) | 10th/192 |
| Live Stats: | uw.statbroadcast.com | FG PCT: | Keion Brooks Jr. (50.8) | 12th/235 |
| Live Audio: | GoHuskies.com/audio_ | 3-PT PCT: | Koren Johnson (42.9) | 20th |
| | | FT PCT: | Paul Mulcahy (83.3) | 9th/214 |
| Up Next: | vs. UC San Diego (Nov. 28 at 7:00 p.m.) | | | |

INSIDE SCOOP

- The Matchup: Washington leads the all-time series against SDSU 3-2. The last meeting between the teams was in the 2016 NIT, a game the Aztecs won in San Diego. The home team has held serve in each of the past four matchups, but the teams have never met at a neutral site. Following a win over Xavier on Friday, Washington aims to win an in-season tournament for the second consecutive year after winning the Wooden Legacy last November with wins over Fresno State and Saint Mary's. UW will play three of its next four games in Las Vegas. The Huskies are 23-65 all-time against Final Four teams from the previous year.
- Last Time Out: Keion Brooks Jr. scored 16 of his 20 points in the second half and added eight rebounds and three blocked shots. Sahvir Wheeler added five assists, four rebounds, two blocks and two steals. Franck Kepnang scored six of his eight points in the second half and finished with a career-high 12 rebounds. Xavier grabbed 50 rebounds which marked the first time in two years a team grabbed 50 rebounds in a game.
- Top Dawg: Keion Brooks Jr. averaged 24.3 points per game over the first week of the season, which ranks first on the Pac-12 leaderboard. He is currently in the top-ten nationally in total scoring.
- The Returners: UW is one of three Pac-12 teams to return multiple All-Conference honorees, behind only USC. Preseason First-Team All-Conference choice Keion Brooks Jr. headlines the core of returners as the top returning scorer in the Pac-12. He averaged 17.7 points and 6.7 rebounds to earn Second Team All-Pac-12 honors a season ago. **Braxton Meah** is back for another season in purple and gold after shooting over 70 percent in 2022-23 to lead the league and set a new single-season Husky record. He was selected to the All-Defensive team after averaging 1.6 blocks per game. Koren Johnson enters his sophomore season following a stellar freshman campaign in which he racked up 34 steals off the bench, which were tied for second on the team. Franck Kepnang is expected to return to the frontcourt after missing the majority of the 2022-23 season due to injury.
- The Newcomers: The Huskies added seven transfers, highlighted by Kentucky grad transfer Sahvir Wheeler and Rutgers product Paul Mulcahy. Wheeler twice led the SEC in assists, both times ranking in the top five in the NCAA with over six helpers per game. Mulcahy helped the Scarlet Knights to back-to-back NCAA Tournament appearances and was a two-time Big Ten Honorable Mention. Wilhelm Breidenbach (Nebraska), Nate Calmese (Lamar), Anthony Holland (Fresno State), Nehemie Kabeya (Carson-Newman) and Moses Wood (Portland) also arrived in Seattle via the transfer portal. Four-star guard Wesley Yates III headlines the freshman class. Yates ranked 37th in the ESPN top 100.
- The Coach: Head Coach Mike Hopkins is in his seventh year at Washington. He became the sixth coach in program history to win 100 games with the Huskies' win over Oregon State (2/18/23), Hopkins is a two-time Pac-12 Coach of the Year, winning the honor in each of his first two seasons with the Huskies as he led UW to back-toback 20 win seasons with postseason appearances each year, including the NCAA Second Round in 2019. He won his 100th game as a head coach against Cal (1/14/23), which includes 4 wins as Interim Head Coach at Syracuse.
- 2022-23 Recap: The Huskies held opponents to 29.7% from three which ranked top-15 nationally and inside the top-3 for a single season in program history. They also made over 74% of free throws which is tied for second all-time in program history. The Huskies ranked ninth in the NCAA in blocks per game (5.2). The team won at least 10 games at Hec Ed for the fifth time in the Mike Hopkins era. Washington went 4-0 in overtime games in a single season for the first time in program history. Keion Brooks Jr. was named to the Pac-12 All-Conference Second Team, Braxton Meah earned All-Defense honors.
- NBA Connections: Not only are there six former Huskies currently active in the NBA, but there are two former players on the Huskies' coaching staff with NBA experience. Eighth-year coach Will Conroy spent part of four seasons in the NBA, while second-year coach Quincy Pondexter wrapped up a nine-year career in 2019. Markelle Fultz (Orlando Magic), Jaden McDaniels (Minnesota Timberwolves), Dejounte Murray (Atlanta Hawks), Justin Holiday (Denver Nuggets), Isaiah Stewart (Detroit Pistons), and Matisse Thybulle (Portland Tacebook.com/UWMensBasketball



| | 2023-24 | UNIVE | RSITY | OF W | ASHINGTON MEN'S BASKETBALL ROSTER |
|----------|---------------------|-------|-------|------|---|
| NO | NAME | POS | HT | YR | HOMETOWN (HIGH SCHOOL/LAST SCHOOL) |
| 0 | Koren Johnson | G | 6-2 | So. | Seattle, Wash. / Wasatch Academy |
| 1 | Keion Brooks Jr. | F | 6-7 | Gr. | Fort Wayne, Ind. / La Lumiere School / Kentucky |
| 4 | Wesley Yates III | G | 6-4 | Fr. | Beaumont, Tex. / Beaumont United |
| 5 | Sahvir Wheeler | G | 5-9 | Gr. | New York, N.Y. / Houston Christian / Kentucky |
| 7 | Isaiah Sherrard | F | 6-7 | Fr. | Westlake Village, Calif. |
| 8 | Nate Calmese | G | 6-2 | So. | Gilbert, Ariz. / Mésquite / Lamar |
| 9 | Paul Mulcahy | G | 6-6 | Gr. | Bayonne, N.J. / Gill St. Bernard's / Rutgers |
| 10 | Will Landram | F | 6-5 | Fr. | Gig Harbor, Wash. / Gig Harbor |
| 11 | Franck Kepnang | С | 6-11 | Sr. | Yaoundé, Cameroon / Westtown (Pa.) / Oregon |
| 13 | Moses Wood | F | 6-8 | Gr. | Reno, Nev. / Galena / Portland |
| 21 | Nehemie Kabeya | F | 6-10 | Gr. | Kinshasa, Congo / Rainier Beach / Carson-Newman |
| 23 | Anthony Holland | G | 6-5 | Gr. | Riverside, Calif. / Notre Dame / Fresno State |
| 31 | Christian King | F | 6-8 | Fr. | Kirkland, Wash. / Seattle Prep |
| 32 | Wilhelm Breidenbach | F | 6-10 | Jr. | Rancho Santa Margarita, Calif. / Mater Dei / Nebraska |
| 33 34 | Sam Slutske | G | 6-2 | So. | Santa Monica, Calif. / Crossroads / |
| 34 | Braxton Meah | С | 7-1 | Sr. | Fresno, Calif. / San Joaquin Memorial HS / Middlebrooks Academy |
| 35 | Samuel Ariyibi | F | 6-8 | So. | Lagos, Nigeria / NBA Africa Academy |

Head Coach: Mike Hopkins (Syracuse, 1993), seventh season

Overall Record entering 2023-24 (7th year): 105-96 (includes nine games coach at Syracuse)

Record at UW entering 2023-24 (7th year): 101-91

Associate Head Coach: Will Conroy (Washington, 2015), ninth year **Assistant Coaches:**

Quincy Pondexter (Washington, 2010), second year

Jerry Hobbie (Fordham, 1985), sixth year

Ben Lee (Union, 2019), second year (3rd overall at UW)

Director of Basketball Operations: Jenna Moser

Head Athletic Trainer: Pat Jenkins, fourth year (20th overall at UW)

Strength and Conditioning Coach: Bobby Medina

Director of Performance and Nutrition: Ally Gallop

Director of Basketball Analytics and Video: Noah Ralby, (first year)

Graduate Assistants: Anthony Iglesia, Josh Mandell, Peyton Mortellite, Jack Nierste

| PRONUNCIATION GUIDE | | | | | | | | | |
|---------------------|---|--|--|--|--|--|--|--|--|
| #4 Sahvir Wheeler | Kal-MEESE Mull-KAY-hee Lan-DRUM Kepp-NAHNG Nuh-HEE-mee Kuh-BAY-uh BRIDE-en-bahk SI-uht-SKI MEE-uh | | | | | | | | |

HUSKIES AT

| University Information | |
|-------------------------------|--|
| Institution: | University of Washington |
| | Seattle, Wash. |
| | 49,522 |
| | Nov. 4, 1861 |
| | Huskies |
| Colors: | Purple (PMS 2685) and Gold (PMS 7502) |
| Mascot: | . Harry the Husky (costumed) / Dubs (live) |
| Conference: | Pac-12 |
| President: | Ana Mari Cauce |
| Athletic Director: | Troy Dannen |
| Faculty Representative: | Dr. Alexes Harris |
| | (206) 543-2200 |
| | www.gohuskies.com |
| | m :@UW_MBB |
| | http://www.facebook.com/UWMensBasketball |
| Mailing Address: | 229 Graves Building |
| | Box 354070, Seattle, WA 98195 |
| UW MBB Media Contact (1) | Sam Schwartz |
| ori mee mount contact (1). | schwrtz@uw.edu |
| | (978) 979-8362 |
| | |
| UW MBB Media Contact (2). | Will Gulley |
| | willgull@uw.edu |
| | (805) 453-7787 |

| A GLANCE 2023-24 Roster Breakdown Letterwinners Returning/Lost: |
|---|
| Letterwinners Returning/Lost: 6 / 11 Starters Returning/Lost: 2 / 3 Roster Breakdown (Fr./So./Jr./Sr./Gr.): 4 / 3 / 2 / 2 / 6 Percent of Scoring/Rebounding Returning: 48.5% / 47% 2022-23 Season Recap 16-16 Overall Record: 12-6 Away 2-9 Neutral: 2-1 Pac-12 Conference Record: 8-12 Home: 6-4 Away: 2-8 Pac-12 Conference Finish: T-8th Pac-12 Conference Tournament Finish: Lost in second round to Colorado Men's Basketball History All-Time Record (115 years): 1815-1219 (.598) Inaugural Season: 1896 |
| Letterwinners Returning/Lost: |
| Starters Returning/Lost: |
| Description Percent of Scoring/Rebounding Returning: |
| 2022-23 Season Recap Overall Record: 16-16 Home: 12-6 Away 2-9 Neutral: 2-1 Pac-12 Conference Record: 8-12 Home: 6-4 Away: 2-8 Pac-12 Conference Finish: T-8th Pac-12 Conference Tournament Finish: Lost in second round to Colorado Men's Basketball History All-Time Record (115 years): 1815-1219 (.598) Inaugural Season: 1896 |
| Overall Record: 16-16 Home: 12-6 Away 2-9 Neutral: 2-1 Pac-12 Conference Record: 8-12 Home: 6-4 Away: 2-8 Pac-12 Conference Finish: T-8th Pac-12 Conference Tournament Finish: Lost in second round to Colorado Men's Basketball History All-Time Record (115 years): 1815-1219 (.598) Inaugural Season: 1896 |
| Overall Record: 16-16 Home: 12-6 Away 2-9 Neutral: 2-1 Pac-12 Conference Record: 8-12 Home: 6-4 Away: 2-8 Pac-12 Conference Finish: T-8th Pac-12 Conference Tournament Finish: Lost in second round to Colorado Men's Basketball History All-Time Record (115 years): 1815-1219 (.598) Inaugural Season: 1896 |
| Home: |
| Neutral: 2-1 Pac-12 Conference Record: 8-12 Home: 6-4 Away: 2-8 Pac-12 Conference Finish: T-8th Pac-12 Conference Tournament Finish: Lost in second round to Colorado Men's Basketball History All-Time Record (115 years): 1815-1219 (.598) Inaugural Season: 1896 |
| Pac-12 Conference Record: 8-12 Home: 6-4 Away: 2-8 Pac-12 Conference Finish: T-8th Pac-12 Conference Tournament Finish: Lost in second round to Colorado Men's Basketball History All-Time Record (115 years): 1815-1219 (.598) Inaugural Season: 1896 |
| Home: |
| Away: |
| Pac-12 Conference Finish: |
| Pac-12 Conference Finish: |
| Men's Basketball History All-Time Record (115 years): |
| All-Time Record (115 years): |
| All-Time Record (115 years): |
| Inaugural Season:1896 |
| NCAA Tournament Annearances (17): 2019 2011 2010 2009 2006 2005 2004 |
| |
| All-Time NCAA Tournament Record:19-18 |
| Best NCAA Finish:Third place (Final Four) in 1953 |
| Pac-12 Regular Season Championships: 5 (2019, 2012, 2009, co-in 1984 & 1985) |
| |









TV/RADIO HEADSHOTS



Koren Johnson 6-2 • So. • G Seattle, Wash.



Keion Brooks, Jr. 6-7 • Gr. • F Fort Wayne, Ind.



Wesley Yates III 6-4 • Fr. • G Beaumont, Tex.



Sahvir Wheeler 5-9 • Gr. • G New York, N.Y.



Isaiah Sherrard 6-7 • Fr. • F Westlake Village, Calif.



Nate Calmese 8 6-2 • So. • G Gilbert, Ariz.



Paul Mulcahy 6-6 • Gr. • G Bayonne, N.J.



Will Landram 10 6-5 • Fr. • F Gig Harbor, Wash.



Franck Kepnang 6-11 • Sr. • C Yaoundé, Cameroon



Moses Wood 13 6-8 • Gr. • F Reno, Nev.



Nehemie Kabeya 6-10 • Gr. • F Kinshasa, Congo



Anthony Holland 23 6-5 • Gr. • G Riverside, Calif.



Christian King 6-8 • Fr. • F Kirkland, Wash.



32 Wilhelm Breidenbach 6-10 • Jr. • F Rancho Santa Margarita, Calif.



33 Sam Slutske 6-2 • So. • G Santa Monica, Calif.



31

Braxton Meah 7-1 • Sr. • C Fresno, Calif.



Samuel Ariyibi 6-8 • So. • F Lagos, Nigeria



Mike Hopkins **Head Coach** (7th year)



Will Conroy Associate Head Coach (9th year)



35

Quincy Pondexter Assistant Coach (3rd year)



Jerry Hobbie Assistant Coach (7th year)



Ben Lee **Assistant Coach** (1st year)











Coaching Resume Head Coach - Washington (7th Year) 2017-current

Assistant Coach - Syracuse (22 Years) 1995-2017

Interim Head Coach - Syracuse (9 Games) 2015-16

Alma Mater

Svracuse - 1993

Bachelor's Degree (Speech Communications)

Playing Career

Syracuse - 1989-1993

Coach Honkins Year-Ry-Year

| | uon n | ohitiii | J I Gu | i Dy ioui |
|---------|---------|---------|--------|-----------------|
| Year | School | Overall | Conf. | Rank/Notes |
| 2016-17 | SYR | 4-5 | 0-3 | T9th/Interim |
| 2017-18 | WASH | 21-13 | 10-8 | T6th/NIT 2nd Rd |
| 2018-19 | WASH | 27-9 | 15-3 | 1st/NCAA 2nd Rd |
| 2019-20 | WASH | 15-17 | 5-13 | 12th |
| 2020-21 | WASH | 5-21 | 4-16 | 11th |
| 2021-22 | WASH | 17-15 | 11-9 | T5th |
| 2022-23 | WASH | 16-16 | 8-12 | 8th |
| 2023-24 | WASH | 3-1 | - | |
| Overall | (7 YRS) | 108-97 | 53-64 | |
| At UW | (6 YRS) | 104-92 | 53-61 | |

WASHINGTON HEAD COACH MIKE HOPKINS - 7TH SEASON

Mike Hopkins took over the helm of the University of Washington men's basketball program prior to the 2017-18 season. He led the Huskies to back-to-back 20 win seasons in his first two years, earning Pac-12 Coach of the Year honors both years.

Entering his seventh season in 2023-24. Hopkins has led the Huskies to an NCAA Tournament, an NIT berth, a Pac-12 regular season title, coached four McDonald's All-Americans, and has mentored five players that have been selected in the first round of the NBA Draft.

On February 18, 2023 he became the sixth coach in program history to win 100 games with the Huskies following a win over Oregon State.

In his third season, the Huskies welcomed a heralded recruiting class bringing two McDonald's All-Americans to Montlake in Isaiah Stewart and Jaden McDaniels and added Kentucky transfer Quade Green to the mix. Stewart earned Pac-12 All-First Team and All-Freshman honors.

Washington continued to improve during year two of the Hopkins' era this most recent season finishing with an overall record of 27-9 after advancing to the second round of the NCAA Tournament. The Huskies posted a 15-3 mark in league action earning them the Pac-12 Regular Season Championship, which they claimed in February with games still to be played. Washington also saw Matisse Thybulle and Jaylen Nowell get picked in the first two rounds of the 2019 NBA Draft going eighth and 43rd, respectively.

Alongside his Pac-12 Coach of the Year honor, Hop mentored the 2019 Pac-12 Player of the Year in Jaylen Nowell, just the third Husky to earn the honor and the 2019 Pac-12 Defensive Player of the Year in Matisse Thybulle. Thybulle would also go on to win the Naismith National Defensive Player of the Year award after setting the Pac-12 Career and Single Season steals record.

In his first year, Hop was also named the Pac-12 Coach of the Year becoming just the sixth coach in league history to earn the honor in their first year at their institution and first since 2006-07.

Hopkins led a team that went from 9-22 to 21-13 with almost entirely the same roster and helped guide Matisse Thybulle to Pac-12 Defensive Player of the Year honors, the first Dawg to earn the award. Noah Dickerson was named to the All-Pac-12 First Team while freshman Jaylen Nowell picked up All-Pac-12 Honorable Mention and All-Pac-12 Freshman Team accolades. Thybulle was also named to the All-Pac-12 Defensive Team.

Hopkins spent 22 seasons alongside Hall of Fame coach Jim Boeheim at Syracuse University, During his time in New York, Syracuse advanced to postseason play in all but one year, including the 2003 National Championship, four Final Fours, five Elite Eights and ten Sweet 16s. Hopkins played a key role in the recruitment and success of Carmelo Anthony, Rakeem Christmas, Johnny Flynn, Jason Hart, Gerry McNamara, Andy Rautins.

The Syracuse alum not only made an impact with the Orange, but he also played a major role in the success of Team USA Basketball. Hopkins has been a court coach for nine various Team USA staffs which have gone on to win six

As a student-athlete himself, Hopkins became the Orange's starting shooting guard his junior year en route to the team winning the 1992 Big East Championship. Outside of playing 111 career games in the Carrier Dome, he was also named team captain as a senior en route to averaging 9.2 points and 3.7 rebounds. Hopkins went on to play in the Continental Basketball Association before ending his professional career after stints in the Netherlands and Turkey. Prior to his collegiate experience. The San Mateo, California native, was a member of the 1987 California State Championship team with Mater Dei High School where he played alongside LeRon Ellis.

WASHINGTON ASSISTANT COACHES



WILL CONROY Associate Head Coach - 9th Season Washington - 2015

- At UW, helped mentor and develop NBA players Dejounte Murray, Markelle Fultz, Jaylen Nowell, Marquese Chriss, Matisse Thybulle, Isaiah Stewart and Jaden McDaniels.
- Donned the Purple and Gold from 2001-05 and after initially joining the program as a walk-on, went on to finish as the all-time assists leader in program history with 515



QUINCY PONDEXTER Assistant Coach - 3rd Season Washington - 2010

- Eight-vear NBA vet returned to his alma mater after being hired by Mike Hopkins in 2021.
- Played at UW from 2006-10 and finished his career with 1,786 points, which ranks fifth all-time, recorded 83 career double-digit scoring games in 136 games played while his 30 career 20-point nights rank fifth.
- First Team All-Pac-10, NABC All-District First Team, USBWA All-District, AP All-American



JERRY HOBBIE Assistant Coach - 7th Season Fordham University - 1985

- Elevated to Assistant Coach after serving as Special Assistant to the Head Coach for the past six seasons under Mike Honkins
- Helped coach Southern Methodist to the NCAA Tournament in 2017 and 2015 and the semifinals of the NIT in 2014 along with winning the American Athletic Conference Championship in 2017 and 2015.



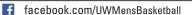
BEN LEE Assistant Coach - 1st Season Union College - 2019

- Mike Hopkins promoted Ben Lee to Assistant Coach and Director of Recruiting for the 2023-24 season after Lee served as the Director of Basketball Operations in 2022-23.
- Lee was a graduate assistant under Coach Hopkins during the 2019-2020 season while earning his master's at UW. He worked with Isaiah Stewart and Jaden McDaniels, who were selected in the first round of the NBA Draft following their freshman seasons. at













LAST TIME IT HAPPENED

30-Point Scorer

bv UW 32, Keion Brooks Jr., vs. Northern Kentucky, 11/9/23

31, Kenan Blackshear, Nevada, 11/12/23 by Opp.

40-Point Scorer

by UW 47, Andrew Andrews, WSU, 3/2/16

by Opp. 43, Klay Thompson, Washington State, 3/10/11

Two 20-Point Scorers

by UW Koren Johnson (25), Keion Brooks Jr. (22), Bellarmine, 11/6/23

Tre White (22), Kobe Johnson (21), USC, 2/4/23 by Opp.

Three 20-Point Scorers

by UW David Crisp (26), Noah Dickerson (23), Markelle Fultz (21), LBSU, 11/22/16 Bennedict Mathurin (27), Christian Koloko (22), Kerr Kriisa (21), at Arizona 1/3/22 by Opp.

Four 20-Point Scorers

by UW Isaiah Thomas (24), Jon Brockman (21), Justin Dentmon (21), Quincy Pondexter

(20),vs. Oregon, 2/14/09

Lonzo Ball (22), Bryce Alford (21), Aaron Holiday (20), TJ Leaf (20), #11 UCLA, 2/4/17 by Opp.

Five Double-Figure Scorers

Keion Brooks Jr. (22), Jamal Bey (17), Koren Johnson (13), by UW

Keyon Menifield (11), Braxton Meah (10) vs Washington State, 3/2/23

TJ Bamba (36), DJ Rodman (16), Mouhamed Gueye (15), by Opp.

Andrej Jakimovski (12), Justin Powell (11), Washington State, 3/2/23

Two players surpass 10 rebounds each

by UW Braxton Meah (10), Keion Brooks Jr. (11), at Cal, 2/23/23

Andrej Jakimovski (17), Mouhamed Gueye (10), Washington State, 3/2/23 by Opp.

Double-Double, (Points-Rebounds)

by UW Keion Brooks Jr. (19 pts/11 reb), vs. Nevada, 11/12/23 by Opp. Luke O'Brien (13 pts/10 reb), vs Colorado, 3/8/23

Double-Double, (Points-Assists)

by UW David Crisp (14 pts/10 asts), Oregon State, 1/7/17 by Opp. Rollie Worster (11 pts/ 10 ast), Utah, 1/21/23

Triple-Double, Individual (Points/Rebounds/Assists)

by UW

by Opp. Ziaire Williams (12 pts/12 rebs/10 assists), at Stanford, 1/7/21

20 rebounds, Individual

by UW 22, Noah Dickerson, EWU, 11/12/17 by Opp. 20, Kimani Lawrence, at ASU, 2/25/21

10 assists, Individual

10, Quade Green, San Diego, 11/24/19 by UW 12, Michael O'Connell, at Stanford, 2/26/23 by Opp.

Five steals, Individual

by UW 5, Koren Johnson, vs Oregon State, 2/18/23 5, Dzmitry Ryuny, Oregon State, 12/01/22 by Opp.

Five blocked shots, Individual

5, Braxton Meah, at Cal, 2/23/23 by UW by Opp. 5, Joshua Morgan, USC, 12/30/22

Five 3-pointers, Individual

5, PJ Fuller, at Washington State, 2/23/22 by UW by Opp. 6, Kerr Kriisa, vs Arizona, 1/28/23

Scored over 100 points, Team

by UW 106, BCU, 12/19/17

103, vs. Virginia Tech, 11/17/17 by Opp.

Scored under 50 points, Team

49, vs. #11 UCLA, 1/1/23 by UW by Opp. 47, Oregon State, 2/18/23

Scored under 40 points, Team

39, vs. California, 1/15/79 by UW by Opp. 38, vs. Grambling, 12/17/14 Shot .600 or better from field, Team

by UW .621 (36-58), Bellarmine, 11/6/23

.617 (29-47), at Arizona State, 2/9/19 by Opp.

Under .300 shooting from field, Team

by UW .267 (20-75), vs. Northern Illinois, 11/9/21 .293 (17-58), Washington State, 2/11/23 by Opp.

Shot .600 or better from three-point range, Team

by UW .600 (12-20), vs. Utah Tech, 11/14/22 .600 (9-15), at St. Mary's, 3/19/18 by Opp.

Made 45 field goals, Team

by UW 48, vs. Chico State, 12/1/92 by Opp. 46, Arizona, 2/5/98

Made 35 free throws, Team

by UW 35, Montana, 11/22/19 by Opp. 38, UCLA, 1/1/16

Made 10 3-pointers, Team

by UW 10, Bellarmine, 11/6/23 12, Washington State, 3/2/23 by Opp.

Had 50 rebounds, Team

by UW 51, vs. Northern Illinois, 11/9/21

by Opp. 52, Xavier, 11/17/23

Had 25 assists. Team

by UW 30, vs. California 2/10/11 by Opp. 25, at Stanford, 2/26/23

Had 15 steals. Team

bv UW 18, at Arizona, 1/3/22 by Opp. 17, USC, 1/8/04

Had 10 blocked shots, Team by UW 11, vs. Cal Poly, 12/13/22

10, USC, 12/30/22 by Opp. Committed 30 turnovers, Team 34, vs. USC, 3/8/97 by UW 36, Morgan State, 11/13/05 by Opp.

Over .900 shooting from free throw line, Team (Min. 10 atts)

.909 (10-11), vs. Arizona, 1/28/23 by UW by Opp. .929 (26-28), vs. Colorado, 12/20/20

Under .500 shooting from free throw line, Team .429 (9/21), vs. Nevada, 11/12/23 by UW

.333 (6-18), USC, 2/13/21 by Opp.

20-Point victory

by UW 23, vs. Arizona State, 2/10/22 by Opp. 23, vs. #6 Arizona, 1/28/23

30-Point victory

by UW 34, Bellarmine, 11/6/23 by Opp. 33, at ASU (97-64), 2/23/21

40-Point victory

48, vs. Grambling (86-38), 12/17/14 by UW

by Opp. 41, #11 UCLA, 2/4/17

50-Point victory

by UW 51, BCU (106-55), BCU, 12/19/17 55, at Arizona (61-116), 12/20/88 by Opp.

Won Seven-Straight Pac-12 Games

10 games - 1/1/19 - 2/7/19 (only league games) hy UW

11 Games - 2/20/10 - 1/13/11 (3 Pac-10 Tourney Games incl.) hv UW

Won Five-Straight Conference Road Games

by UW (five) 1/1/19 - 2/7/19, at Utah, at Colorado, at Oregon, at OSU, at Arizona

Ranked in the Associated Press poll

by UW #21, Dec. 22, 2019

Defeated a Ranked Opponent (Associated Press Poll)

by UW 11/8/19, Washington 67, #16 Baylor 64 - Armed Forces Classic

Defeated a Top-10 Ranked Opponent (AP Poll)

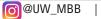
by UW 2/3/18, Washington 78, #9 Arizona 75 Played a No. 1 Ranked Opponent (AP Poll)

12/5/18, at #1 Gonzaga 81, UW 79 by UW

Played a Defending National Champion 11/24/08, Kansas 73, UW 54 in Kansas City, Mo.

Played in the NCAA Tournament

by UW 2019, Advanced to Round of 32











GAME BY GAME



2023-24 Washington Men's Basketball Team Game-by-Game All games

Page 1/1 as of Nov 18, 2023

| | | | | Total | | 3-Pointers | | Free throws | | Rebounds | | | | | | | | | | |
|--------------|------------|-------|---|---------|------|------------|------|-------------|------|----------|-----|-----|------|----|----|----|-----|-----|-----|------|
| Opponent | Date | Score | | FG-FGA | PCT | 3FG-3FGA | PCT | FT-FTA | PCT | OFF | DEF | TOT | AVG | PF | Α | то | BLK | STL | PTS | AVG |
| Bellarmine | 11/06/2023 | 91-57 | W | 36-58 | .621 | 10-20 | .500 | 9-13 | .692 | 7 | 29 | 36 | 36.0 | 13 | 19 | 16 | 5 | 10 | 91 | 91.0 |
| Northern Ky. | 11/09/2023 | 75-67 | W | 25-55 | .455 | 3-17 | .176 | 22-27 | .815 | 11 | 25 | 36 | 36.0 | 19 | 16 | 14 | 8 | 6 | 75 | 83.0 |
| Nevada | 11/12/2023 | 76-83 | L | 30-62 | .484 | 7-24 | .292 | 9-21 | .429 | 8 | 28 | 36 | 36.0 | 24 | 11 | 11 | 6 | 4 | 76 | 80.7 |
| vs Xavier | 11/17/2023 | 74-71 | W | 24-66 | .364 | 3-16 | .188 | 23-33 | .697 | 13 | 29 | 42 | 37.5 | 22 | 11 | 10 | 8 | 10 | 74 | 79.0 |
| Total | | 316 | | 115-241 | .477 | 23-77 | .299 | 63-94 | .670 | 39 | 111 | 150 | 37.5 | 78 | 57 | 51 | 27 | 30 | 316 | 79.0 |
| Opponents | | 278 | | 99-250 | .396 | 17-70 | .243 | 63-93 | .677 | 56 | 97 | 153 | 38.3 | 83 | 48 | 56 | 9 | 20 | 278 | 69.5 |

Washington Averages

| Games Played | Points/ game | FG Pct | 3FG Pct | FT Pct | Rebounds/ game | Assists/ game | Turnovers/ game | Assist/Turnover ratio | Steals/ game | Blocks/ game |
|-----------------|-----------------|--------|------------|--------|-------------------|------------------|--------------------|-----------------------|-----------------|-----------------|
| 4 | 79.0 | 47.7 | 29.9 | 67.0 | 37.5 | 14.3 | 12.8 | 1.1 | 7.5 | 6.8 |

UW Record Against...

| | 9 | | | | | |
|------------------------------|------------------|---------------------|--|--|--|--|
| All-Time Top 2 | 5 Opponents: | 94-266 | | | | |
| | Home: | 68-100 | | | | |
| | Away: | 12-129 | | | | |
| | Neutral: | 18-40 | | | | |
| All-Time Top-1 | O Opponents: | 35-141 | | | | |
| | Home: | 31-56 | | | | |
| | Away: | 2-61 | | | | |
| | Neutral: | 2-25 | | | | |
| No. 1-Ranked Opponents: 2-28 | | | | | | |
| | Home: | 2-14 | | | | |
| | Away: | 0-12 | | | | |
| | Neutral: | 0-2 | | | | |
| Last win vs. #1 | : UW 75, Stanfo | rd 62, Mar. 6, 2004 | | | | |
| Last meeting v | s. #1: Gonzaga 8 | 1. UW 79. Dec. 5. | | | | |

, 2018

Defending NCAA Champions:

(UW 69, Louisville 54; Nov. 29, 1986) (UW 39, Oregon 31; Jan. 19, 1940)

NCAA Champions (year they won it): 2-35

(UW 92, Arizona 88; Feb. 2, 1997) (UW 103, UCLA 81; Feb. 22, 1997)

Last meeting: Baylor 86, UW 52 Nov. 29, 2020

NCAA Runners-Up (same year): 6-18 Final Four Teams (same year): 13-86

Defending Final Four Teams (year after): 23–65

Huskies vs. Top-25 Under Hopkins

Overall Record (5-20) H. 2-8 A. 1-8 N. 2-4

| H: Z-8, A: 1-8, N: Z- | 4 |
|-----------------------|---------------------------------|
| Feb. 2, 2023 | at #9 UCLA 70, UW 61 |
| Jan. 28, 2023 | #6 Arizona 95, at UW 72 |
| Jan. 5, 2023 | at #5 Arizona 70, UW 67 |
| Jan. 1, 2023 | #11 UCLA 74, at UW 49 |
| Dec. 21, 2022 | #23 Auburn 84, at UW 61 |
| Dec. 9, 2022 | at #18 Gonzaga 66, UW 60 |
| Mar. 11, 2022 | #21 USC 65, UW 51 |
| Feb. 28, 2022 | #12 UCLA 66, UW 77 |
| Feb. 19, 2022 | at #13 UCLA 76, UW 50 |
| Feb. 17, 2022 | at. #17 USC 79, UW 69 |
| Feb. 12, 2022 | vs. #4 Arizona 92, UW 68 |
| Jan. 3, 2022 | at. #9 Arizona 95, UW 79 |
| Nov. 29, 2020 | vs. #2 Baylor 86, UW 52 |
| Jan. 25, 2020 | at #23 Colorado 76, UW 62 |
| Jan. 18, 2020 | #8 Oregon 64, UW 61 (ot) |
| Dec. 8, 2019 | #9 Gonzaga 83, UW 76 |
| Nov. 8, 2019 | UW 67, vs. #16 Baylor 64 |
| March 24, 2019 | vs. #3 North Carolina 81, UW 59 |
| March 22, 2019 | UW 78, vs. #25 Utah State 61 |
| Dec. 15, 2018 | vs. #13 Virginia Tech 73, UW 61 |
| Dec. 5, 2018 | at #1 Gonzaga 81, UW 79 |
| Nov. 9, 2018 | at #11 Auburn 88, UW 66 |
| Feb. 3, 2018 | UW 78, #9 Arizona 75 |
| Feb. 1, 2018 | UW 68, #25 Arizona St. 64 |
| Dec. 10, 2017 | #12 Gonzaga 97, UW 70 |
| Dec. 6, 2017 | UW 74, at #2 Kansas 65 |

SERIES HISTORY

2-31

SAN DIEGO STATE (3-2) H-2-0 A-1-2 N-0-0

| 11. Z 0, A | , | , , |
|------------------|---|-------|
| 12-27-03 (A) | W | 92-81 |
| 12-07-04 (H) | W | 98-69 |
| 12-08-13 (A) | L | 63-70 |
| 12-07-14 (H) | W | 49-36 |
| 03-21-16 (A/NIT) | L | 78-93 |

Largest UW Margin of Victory: 29 (12/07/04) Largest OPP Margin of Victory: 15 (03/21/16) Most UW points scored: 98 (12/07/04) Most OPP points scored: 93 (03/21/16) Longest UW win streak: 2 Longest OPP win streak: 1 Number of Games with a Final Score Margin of 5 points or less: 0

on the road... neutral court in November...... in December..... in January......0-0 in February in March... in white jerseys in purple jerseys..... in gold jerseys..... in black jerseys.....

at home

in cream jersevs

shooting equal

| in cream jerseys | 0 0 |
|-------------------------|-----|
| leading at halftime | |
| tied at halftime | 0-0 |
| trailing at halftime | 1-1 |
| leading with 5:00 left | 3-0 |
| trailing with 5:00 left | 0-1 |
| tied with 5:00 left | 0-0 |
| overtime | 0-0 |
| | |

shooting better than opponent shooting worse than opponent.....

shooting 50% or better.....

UW RECORD WHEN...

| shooting less than 50% or better opponent shoots 50% or better opponent shoots less than 50% | 2-1 0-0 |
|---|-------------------|
| shooting more free throws than opponent opponent shoots more free throws shoots equal free throws UW hits 70% of free throws UW hits less than 70% of FTs | 0-1 0-0 1-0 |
| attempting more 3-pointers | 0-1 |

| scoring less than 60 points | . 0-0 |
|-------------------------------------|-------|
| scoring 60-69 points | |
| scoring 70-79 points | . 2-1 |
| scoring 80+ points | . 1-0 |
| opponent scores less than 60 points | . 1-0 |
| opponents scores 60-69 points | . 1-0 |
| opponent scores 70-79 points | . 1-0 |
| opponent scores 80+ points | . 0-1 |
| | |

attempting less 3-pointers......1-0

attempting equal 3-pointers.....2-0

| III dailles decided by 0-5 politis | 1-0 |
|------------------------------------|-----|
| in games decided by 6-10 points | 1-1 |
| in games decided by 11-19 points | 0-0 |
| in games decided by 20+ | |
| 3, . | |
| outrebounding opponent | 1-0 |
| outrebounded by opponent | |
| rebounding is equal | |

| commit fewer turnovers than opponent2-0 commit more turnovers than opponent1- commit equal amounts of turnovers0-0 |
|--|
| bench outscores opponent's1- |

opponent's bench outscores UW's.....bench scoring is equal..... HIM DECORD BY STARTING LINELID

| ı | OVV NECOND DI SIANTING LINEOF |
|---|---|
| | Johnson, Mulcahy, Wood, Brooks, Breidenbach:1-0 |
| | Wheeler, Mulcahy, Wood, Brooks, Breidenbach:1-0 |
| | Wheeler, Mulcahy, Wood, Brooks, Meah 0-1 |
| | Wheeler Mulcahy Wood Brooks Kennang 1-0 |











SEASON STATS

| Game Records | | | | |
|----------------|---------|------|------|---------|
| Record | Overall | Home | Away | Neutral |
| ALL GAMES | 3-1 | 2-1 | 0-0 | 1-0 |
| CONFERENCE | 0-0 | 0-0 | 0-0 | 0-0 |
| NON-CONFERENCE | 3-1 | 2-1 | 0-0 | 1-0 |

| Score by Periods | | | | | | | | | | | |
|------------------|-----|-----|----|-----|--|--|--|--|--|--|--|
| Team | 1st | 2nd | ОТ | тот | | | | | | | |
| Washington | 136 | 180 | 0 | 316 | | | | | | | |
| Opponents | 140 | 138 | 0 | 278 | | | | | | | |

Team Box Score

| N.a | Player | | | | Tota | ı | 3-Point F-Throw | | row | | Rebounds | | | | | | | | | | | |
|-----|----------------------|-------|--------|------|---------|------|-----------------|------|--------|-------|----------|-----|-----|------|----|----|----|----|-----|-----|-----|------|
| NO. | riayei | GP-GS | MIN | AVG | FG-FGA | FG% | 3FG-3FGA | 3FG% | FT-FTA | FT% | OFF | DEF | TOT | AVG | PF | DQ | Α | то | BLK | STL | PTS | AVG |
| 1 | BROOKS JR., Keion | 4-4 | 137:56 | 34.5 | 32-63 | .508 | 5-13 | .385 | 24-31 | .774 | 13 | 19 | 32 | 8.0 | 10 | 0 | 6 | 7 | 5 | 4 | 93 | 23.3 |
| 5 | WHEELER, Sahvir | 3-3 | 103:29 | 34.5 | 19-40 | .475 | 1-9 | .111 | 11-18 | .611 | 1 | 10 | 11 | 3.7 | 10 | 1 | 17 | 14 | 3 | 3 | 50 | 16.7 |
| 0 | JOHNSON, Koren | 4-1 | 94:39 | 23.7 | 16-33 | .485 | 6-14 | .429 | 4-7 | .571 | 0 | 0 | 0 | 0.0 | 8 | 0 | 5 | 5 | 3 | 5 | 42 | 10.5 |
| 13 | WOOD, Moses | 4-4 | 107:43 | 26.9 | 11-37 | .297 | 5-22 | .227 | 2-2 | 1.000 | 2 | 13 | 15 | 3.8 | 10 | 0 | 3 | 3 | 5 | 5 | 29 | 7.3 |
| 9 | MULCAHY, Paul | 4-4 | 118:10 | 29.5 | 8-17 | .471 | 2-6 | .333 | 10-12 | .833 | 4 | 17 | 21 | 5.3 | 10 | 1 | 18 | 8 | 1 | 3 | 28 | 7.0 |
| 8 | CALMESE, Nate | 4-0 | 49:31 | 12.4 | 9-14 | .643 | 2-5 | .400 | 4-5 | .800 | 1 | 1 | 2 | 0.5 | 4 | 0 | 4 | 1 | 0 | 4 | 24 | 6.0 |
| 32 | BREIDENBACH, Wilhelm | 4-2 | 62:01 | 15.5 | 8-12 | .667 | 1-2 | .500 | 2-4 | .500 | 5 | 14 | 19 | 4.8 | 5 | 0 | 1 | 3 | 1 | 1 | 19 | 4.8 |
| 11 | KEPNANG, Franck | 4-1 | 61:29 | 15.4 | 8-14 | .571 | 0-1 | .000 | 3-5 | .600 | 3 | 16 | 19 | 4.8 | 10 | 0 | 0 | 4 | 6 | 2 | 19 | 4.8 |
| 34 | MEAH, Braxton | 4-1 | 25:16 | 6.3 | 3-6 | .500 | 0-0 | .000 | 3-10 | .300 | 5 | 6 | 11 | 2.8 | 8 | 0 | 0 | 4 | 2 | 1 | 9 | 2.3 |
| 23 | HOLLAND, Anthony | 4-0 | 35:34 | 8.9 | 1-5 | .200 | 1-5 | .200 | 0-0 | .000 | 0 | 5 | 5 | 1.3 | 3 | 0 | 3 | 0 | 1 | 2 | 3 | 0.8 |
| 33 | SLUTSKE, Sam | 1-0 | 01:24 | 1.4 | 0-0 | .000 | 0-0 | .000 | 0-0 | .000 | 0 | 0 | 0 | 0.0 | 0 | 0 | 0 | 0 | 0 | 0 | 0 | 0.0 |
| 21 | KABEYA, Nehemie | 1-0 | 01:24 | 1.4 | 0-0 | .000 | 0-0 | .000 | 0-0 | .000 | 0 | 1 | 1 | 1.0 | 0 | 0 | 0 | 0 | 0 | 0 | 0 | 0.0 |
| 10 | LANDRAM, Will | 1-0 | 01:24 | 1.4 | 0-0 | .000 | 0-0 | .000 | 0-0 | .000 | 0 | 0 | 0 | 0.0 | 0 | 0 | 0 | 0 | 0 | 0 | 0 | 0.0 |
| Tea | m | | | | | | | | | | 5 | 9 | 14 | | | | | 2 | | | | |
| Tot | al | 4 | 800 | | 115-241 | .477 | 23-77 | .299 | 63-94 | .670 | 39 | 111 | 150 | 37.5 | 78 | 2 | 57 | 51 | 27 | 30 | 316 | 79.0 |
| Ор | ponents | 4 | 800 | | 99-250 | .396 | 17-70 | .243 | 63-93 | .677 | 56 | 97 | 153 | 38.3 | 83 | 2 | 48 | 56 | 9 | 20 | 278 | 69.5 |

Team Statistics

| | UW | OPI |
|------------------------|---------|--------|
| Scoring | 316 | 278 |
| Points per game | 79.0 | 69.5 |
| Scoring margin | +9.5 | |
| Field goals-att | 115-241 | 99-250 |
| Field goal pct | .477 | .396 |
| 3 point fg-att | 23-77 | 17-70 |
| 3-point FG pct | .299 | .243 |
| 3-pt FG made per game | 5.8 | 4.3 |
| Free throws-att | 63-94 | 63-93 |
| Free throw pct | .670 | .677 |
| F-Throws made per game | 15.8 | 15.8 |
| Rebounds | 150 | 153 |
| Rebounds per game | 37.5 | 38.3 |
| Rebounding margin | -0.8 | - |
| Assists | 57 | 48 |
| Assists per game | 14.3 | 12.0 |
| Turnovers | 51 | 56 |
| Turnovers per game | 12.8 | 14.0 |
| Turnover margin | +1.3 | - |
| Assist/turnover ratio | 1.1 | 0.9 |
| Steals | 30 | 20 |
| Steals per game | 7.5 | 5.0 |
| Blocks | 27 | 9 |
| Blocks per game | 6.8 | 2.3 |
| Winning streak | 1 | |
| Home win streak | 0 | |
| Attendance | 17748 | 0 |
| Home games-Avg/Game | 3-5916 | 0-0 |
| Neutral site-Avg/Game | - | 1-0 |

Team Results

| Date | Opponent | | Score | Att. |
|------------|--------------|---|-------|------|
| 11/06/2023 | Bellarmine | W | 91-57 | 5568 |
| 11/09/2023 | Northern Ky. | W | 75-67 | 6026 |
| 11/12/2023 | Nevada | L | 76-83 | 6154 |
| 11/17/2023 | vs Xavier | w | 74-71 | 0 |







NC44



EXHIBITION: Washington 103, Saint Martin's 58

Oct. 29, 2023 - Seattle, Wash. - Alaska Airlines Arena - 7:00 p.m.

Official Basketball Box Score - Final Saint Martin's at Washington

3PT% FT% 8-17 4-5 47.19

FT% 4-5 80% d-FG% 20-48 41.7% 3PT% 5-21 23.8% FT% 2-4 50% MFG% 42-86 48.8% 3PT% 13-38 34.2% 3PT% FT% M FG% 3PT% FT% 5-21 2-4 42-86 13-38 6-9

| Saint | Saint Martin's - 58 Record: 0-0 | | | | | | | | | | | | | | | | | |
|-------|---------------------------------|-------|-------|------|-------|----|------|------|----|-----|----|----|----|----|-----|-----|-----|----------------|
| | | | FG | 3P | FT | Re | ebou | ınds | Fo | uls | TP | 40 | то | ет | Blo | cks | +/- | |
| NO. | Name | Min | M-A | M-A | M-A | OR | DR | тот | PF | FD | IP | AS | 10 | 31 | BS | BA | +/- | 151 |
| 1 | Tyke Thompson F | 18:19 | 0-9 | 0-4 | 2-2 | 1 | 5 | 6 | 0 | 1 | 2 | 1 | 1 | 0 | 0 | 1 | -39 | ıl |
| 32 | Shakeem Alcindor C | 15:44 | 3-5 | 0-1 | 1-1 | 3 | 2 | 5 | 3 | 1 | 7 | 0 | 1 | 0 | 0 | 0 | -20 | ıl |
| 4 | Myles Samuels G | 18:23 | 5-11 | 1-4 | 1-2 | 2 | 1 | 3 | 2 | 1 | 12 | 0 | 1 | 1 | 0 | 2 | -21 | 2 ⁿ |
| 5 | Kyle Greeley G | 23:12 | 4-13 | 1-1 | 0-0 | 1 | 3 | 4 | 1 | 1 | 9 | 0 | 0 | 2 | 0 | 2 | -29 | ıl |
| 11 | Jaden Nielsen-Skinner G | 15:21 | 1-7 | 0-2 | 0-0 | 1 | 1 | 2 | 2 | 0 | 2 | 0 | 2 | 0 | 0 | 1 | -33 | ıl |
| 3 | Nathaniel Stokes | 21:34 | 0-5 | 0-3 | 2-2 | 1 | 4 | 5 | 3 | 2 | 2 | 2 | 0 | 2 | 0 | 0 | -17 | GI |
| 0 | Kaden Hansen | 14:17 | 2-10 | 1-5 | 0-2 | 1 | 2 | 3 | 1 | 1 | 5 | 1 | 1 | 1 | 0 | 1 | -11 | ıl |
| 14 | Diego Trejo-Delgado | 21:45 | 3-7 | 0-1 | 8-10 | 2 | 2 | 4 | 1 | 6 | 14 | 1 | 3 | 0 | 2 | 2 | -19 | ıl |
| 55 | Jayshawn Moore | 14:59 | 0-4 | 0-1 | 0-0 | 2 | 0 | 2 | 2 | 0 | 0 | 0 | 0 | 1 | 0 | 2 | -17 | _ |
| 13 | Marcel Stevens | 15:35 | 1-5 | 0-4 | 2-2 | 0 | 1 | 1 | 2 | 1 | 4 | 1 | 2 | 0 | 1 | 1 | -12 | |
| 10 | Marcus Lenker | 16:11 | 0-2 | 0-2 | 0-0 | 0 | 5 | 5 | 0 | 0 | 0 | 0 | 2 | 0 | 0 | 1 | -3 | |
| 2 | Josh Camper | 01:10 | 0-0 | 0-0 | 1-2 | 0 | 0 | 0 | 0 | 1 | 1 | 0 | 0 | 0 | 0 | 0 | -1 | |
| 24 | Brycen Dillworth | 01:10 | 0-1 | 0-1 | 0-0 | 0 | 0 | 0 | 0 | 0 | 0 | 0 | 0 | 0 | 0 | 0 | -1 | |
| 25 | Thomas Hega | 01:10 | 0-0 | 0-0 | 0-0 | 0 | 0 | 0 | 0 | 0 | 0 | 0 | 0 | 0 | 0 | 0 | -1 | |
| 33 | Cory Schramm | 01:10 | 0-0 | 0-0 | 0-0 | 0 | 0 | 0 | 0 | 0 | 0 | 0 | 0 | 0 | 0 | 0 | -1 | |
| Tear | n | | 4 | 2 | 6 | | | 0 | | 0 | | | | | | | | |
| Tota | ils | | 19-79 | 3-29 | 17-23 | 18 | 28 | 46 | 17 | 15 | 58 | 6 | 13 | 7 | 3 | 13 | -45 | |

| 9-42 2-14 6-8 | 21.4% 14.3% |
|---------------------|--------------------------------|
| | 14.3% |
| 6.8 | |
| | 75% |
| 10-37 | 27.0% |
| 1-15 | 6.7% |
| 11-15 | 73.3% |
| 19-79 | 24.1% |
| 3-29 | 10.3% |
| 17-23 | 73.9% |
| | 1-15 11-15 19-79 3-29 |

| Wash | ington - 103 | | Re | cord: 0-0 |) | | | | | | | | | | | | | |
|------|---------------------|---|-------|-----------|-----|-----|----|-----|------|----|-----|-----|----|----|----|-----|-----|-----|
| | | | | FG | 3P | FT | Re | bou | ınds | Fo | uls | TP | ۸. | то | ст | Blo | cks | +/- |
| NO. | Name | | Min | M-A | M-A | M-A | OR | DR | TOT | PF | FD | 11- | AS | 10 | 31 | BS | BA | +/- |
| 1 | Keion Brooks Jr. | F | 14:27 | 10-12 | 2-3 | 0-0 | 1 | 4 | 5 | 1 | 0 | 22 | 0 | 3 | 1 | 0 | 0 | 26 |
| 13 | Moses Wood | F | 20:48 | 2-8 | 2-8 | 0-0 | 1 | 5 | 6 | 2 | 2 | 6 | 2 | 0 | 0 | 1 | 0 | 31 |
| 32 | Wilhelm Breidenbach | F | 17:51 | 4-10 | 1-3 | 2-2 | 4 | 8 | 12 | 0 | 3 | 11 | 0 | 3 | 0 | 4 | 0 | 23 |
| 5 | Sahvir Wheeler | G | 17:31 | 4-6 | 0-1 | 1-2 | 1 | 2 | 3 | 0 | 5 | 9 | 7 | 1 | 2 | 0 | 0 | 30 |
| 9 | Paul Mulcahy | G | 20:25 | 2-2 | 0-0 | 1-1 | 1 | 3 | 4 | 0 | 1 | 5 | 5 | 1 | 0 | 0 | 0 | 25 |
| 11 | Franck Kepnang | | 08:17 | 2-3 | 0-0 | 0-0 | 1 | 2 | 3 | 1 | 1 | 4 | 0 | 1 | 0 | 1 | 0 | 20 |
| 8 | Nate Calmese | | 20:36 | 6-12 | 2-6 | 0-0 | 1 | 4 | 5 | 2 | 1 | 14 | 5 | 2 | 1 | 1 | 1 | 26 |
| 23 | Anthony Holland | | 18:08 | 0-3 | 0-2 | 0-0 | 0 | 4 | 4 | 4 | 1 | 0 | 1 | 0 | 0 | 2 | 0 | 19 |
| 0 | Koren Johnson | | 21:58 | 8-15 | 5-6 | 0-1 | 0 | 1 | 1 | 2 | 1 | 21 | 3 | 2 | 1 | 1 | 0 | 20 |
| 31 | Christian King | | 16:55 | 2-9 | 1-6 | 0-0 | 3 | 1 | 4 | 0 | 0 | 5 | 0 | 1 | 1 | 0 | 2 | 3 |
| 35 | Samuel Ariyibi | | 05:49 | 0-0 | 0-0 | 1-2 | 1 | 0 | 1 | 1 | 1 | 1 | 0 | 0 | 0 | 1 | 0 | -4 |
| 21 | Nehemie Kabeya | | 05:43 | 0-0 | 0-0 | 0-0 | 0 | 2 | 2 | 1 | 0 | 0 | 0 | 0 | 0 | 2 | 0 | -1 |
| 10 | Will Landram | | 05:04 | 0-2 | 0-2 | 0-0 | 0 | 0 | 0 | 0 | 0 | 0 | 0 | 0 | 1 | 0 | 0 | 7 |
| 7 | Isaiah Sherrard | | 03:14 | 2-2 | 0-0 | 1-1 | 0 | 1 | 1 | 1 | 1 | 5 | 0 | 0 | 0 | 0 | 0 | 0 |
| 33 | Sam Slutske | | 03:14 | 0-2 | 0-1 | 0-0 | 0 | 1 | 1 | 0 | 0 | 0 | 1 | 0 | 0 | 0 | 0 | 0 |
| Tear | n | | | | | | 3 | 4 | 7 | | | 0 | | ٥ | | | | _ |

STM WASH

0 (1st 20:00) 46 (2nd 2:26) Best Scoring Run 7(1st 6:58) 15(2nd 16:02)

| 13-36 6-9 17 | 42 58 | 1 15 1 | / 10 | 13 | 24 | 14 | / | 13 | |
|---------------|-------------|--------|------|------|------|-------|--------|-----|-------|
| | | | | | Te | echni | ical F | ou | ls::N |
| Points from | STM | WASH | Pe | rioc | d by | / Per | iod S | Sco | ring |
| Turnovers | 13 | 19 | ΙT | | T | 1st | 2nd | 1 T | ОТ |
| Paint | 28 | 54 | 1 – | | . | 26 | 32 | + | |
| Second Chance | ce 9 | 19 | ` | STM | 4 | 26 | 32 | | 58 |
| Fast Breaks | 14 | 30 | 141 | /AS | u | 56 | 47 | ٠, | 103 |
| Bench | 26 | 50 | " | MO | ,,, | 96 | 4/ | 1 ' | 103 |

GAME 1: Washington 91, Bellarmine 57

Nov. 6, 2023 - Seattle, Wash. - Alaska Airlines Arena - 8:30 p.m.

Official Basketball Box Score - Final Bellarmine at Washington

11-33 4-12 1-3 33.39

33.3% 35.7% 27.3% 87.5%

3PT% FT%

d FG% 10-28 3PT% 3-11 FT% 7-8 GM FG% 21-61 3PT% 7-23 FT% 8-11

| Bella | Bellarmine - 57 Record: 0-1 | | | | | | | | | | | | | | | | | |
|-------|--|---|-------|------|-----|-----|----|-----|------|----|-----|----|----|------|-------|-----|-------|-----|
| | | | | FG | 3P | FT | Re | bou | ınds | Fo | uls | TP | ٥, | то | СТ | Blo | cks | +/- |
| NO. | Name | | Min | M-A | M-A | M-A | OR | DR | TOT | PF | FD | IP | AS | 10 | 31 | BS | ВА | +/- |
| 12 | Langdon Hatton | F | 20:11 | 2-7 | 0-1 | 2-4 | 1 | 5 | 6 | 1 | 4 | 6 | 0 | 1 | 0 | 0 | 0 | -11 |
| 2 | Alec Pfriem | G | 27:00 | 2-3 | 0-0 | 2-2 | 4 | 3 | 7 | 3 | 2 | 6 | 3 | 5 | 1 | 0 | 0 | -11 |
| 5 | Peter Suder | G | 18:03 | 3-11 | 1-3 | 0-1 | 1 | 1 | 2 | 0 | 2 | 7 | 1 | 3 | 1 | 0 | 0 | -7 |
| 10 | Garrett Tipton | G | 18:44 | 0-7 | 0-3 | 0-0 | 0 | 0 | 0 | 2 | 0 | 0 | 0 | 3 | 1 | 0 | 1 | -20 |
| 22 | Bash Wieland | G | 28:19 | 6-11 | 0-2 | 2-2 | 1 | 1 | 2 | 2 | 1 | 14 | 0 | 1 | 2 | 0 | 1 | -28 |
| 33 | Ben Johnson | | 23:34 | 2-6 | 2-3 | 0-0 | 0 | 2 | 2 | 3 | 0 | 6 | 1 | 1 | 0 | 0 | 1 | -30 |
| 11 | Billy Smith | | 22:34 | 2-9 | 1-6 | 0-0 | 0 | 1 | 1 | 0 | 0 | 5 | 4 | 1 | 2 | 0 | 2 | -26 |
| 4 | Dezmond McKinney | | 17:16 | 1-2 | 0-0 | 2-2 | 0 | 1 | 1 | 3 | 3 | 4 | 1 | 2 | 0 | 0 | 0 | -18 |
| 1 | Landin Hacker | | 18:49 | 3-5 | 3-5 | 0-0 | 2 | 2 | 4 | 2 | 1 | 9 | 1 | 2 | 0 | 0 | 0 | -15 |
| 55 | Zac Jennings | | 04:06 | 0-0 | 0-0 | 0-0 | 0 | 0 | 0 | 0 | 0 | 0 | 1 | 0 | 0 | 0 | 0 | -2 |
| 24 | Eli Roberts | | 01:24 | 0-0 | 0-0 | 0-0 | 0 | 0 | 0 | 0 | 0 | 0 | 0 | 0 | 0 | 0 | 0 | -2 |
| Tear | n | | | | | | 1 | 2 | 3 | | | 0 | | 1 | | | | |
| Tota | Totals 21-61 7-23 8-11 10 18 28 16 13 57 12 20 7 0 5 -34 | | | | | | | | | | | | | | | | | |
| | _ | | | | | | | | | | | | Т | echr | nical | Fou | ls::N | ONE |

| Wash | inaton - 91 | | Ro | cord: 1- | 1 | | | | | | | | 16 | chn | icai | roui | 5IV | UINE | |
|------|---------------------|---|-------|----------|-------|------|----|-----|-----|----|-----|----|----|-----|------|------|-----|------|-------------------|
| | | | | FG | 3P | FT | Re | bou | nds | Fo | uls | ΤP | 40 | то | СТ | Blo | cks | . , | |
| NO. | Name | | Min | M-A | M-A | M-A | OR | DR | TOT | PF | FD | IP | AS | 10 | 31 | BS | BA | +/- | 1st I |
| 1 | Keion Brooks Jr. | F | 28:03 | 9-15 | 2-3 | 2-3 | 1 | 2 | 3 | 2 | 3 | 22 | 2 | 3 | 0 | 0 | 0 | 27 | 1 : |
| 13 | Moses Wood | F | 29:38 | 3-9 | 1-4 | 0-0 | 1 | 4 | 5 | 2 | 1 | 7 | 2 | 1 | 2 | 2 | 0 | 15 | 11 - |
| 32 | Wilhelm Breidenbach | F | 20:40 | 1-2 | 0-0 | 1-2 | 1 | 7 | 8 | 2 | 1 | 3 | 0 | 2 | 0 | 1 | 0 | 9 | 2 nd I |
| 0 | Koren Johnson | G | 26:54 | 10-14 | 5-8 | 0-1 | 0 | 0 | 0 | 2 | 3 | 25 | 2 | 2 | 2 | 1 | 0 | 20 | |
| 9 | Paul Mulcahy | G | 33:35 | 3-4 | 1-2 | 2-2 | 2 | 6 | 8 | 2 | 2 | 9 | 7 | 3 | 0 | 0 | 0 | 40 | |
| 11 | Franck Kepnang | | 12:15 | 4-5 | 0-0 | 1-2 | 0 | 3 | 3 | 1 | 2 | 9 | 0 | 2 | 0 | 0 | 0 | 11 | GM I |
| 23 | Anthony Holland | | 18:58 | 1-2 | 1-2 | 0-0 | 0 | 3 | 3 | 0 | 2 | 3 | 2 | 0 | 2 | 1 | 0 | 29 | 11 : |
| 8 | Nate Calmese | | 24:36 | 5-7 | 0-1 | 3-3 | 1 | 1 | 2 | 0 | 2 | 13 | 4 | 0 | 4 | 0 | 0 | 17 | 11. |
| 34 | Braxton Meah | | 01:09 | 0-0 | 0-0 | 0-0 | 0 | 1 | 1 | 2 | 0 | 0 | 0 | 3 | 0 | 0 | 0 | -4 | |
| 10 | Will Landram | | 01:24 | 0-0 | 0-0 | 0-0 | 0 | 0 | 0 | 0 | 0 | 0 | 0 | 0 | 0 | 0 | 0 | 2 | |
| 21 | Nehemie Kabeya | | 01:24 | 0-0 | 0-0 | 0-0 | 0 | 1 | 1 | 0 | 0 | 0 | 0 | 0 | 0 | 0 | 0 | 2 | |
| 33 | Sam Slutske | | 01:24 | 0-0 | 0-0 | 0-0 | 0 | 0 | 0 | 0 | 0 | 0 | 0 | 0 | 0 | 0 | 0 | 2 | |
| Tear | n | | | | | | 1 | 1 | 2 | | | 0 | | 0 | | | | | |
| Tota | ls | | | 36-58 | 10-20 | 9-13 | 7 | 29 | 36 | 13 | 16 | 91 | 19 | 16 | 10 | 5 | 0 | 34 | |

| Shooti | ng By Pe | riod |
|---------------------|-----------|-------|
| 1 st FG% | 13-25 | 52.0% |
| 3PT% | 3-7 | 42.9% |
| FT% | 6-8 | 75% |
| 2 nd FG% | 23-33 | 69.7% |
| 3PT% | 7-13 | 53.8% |
| FT% | 3-5 | 60% |
| GM FG% | 36-58 | 62.1% |
| 3PT% | 10-20 | 50.0% |
| FT% | 9-13 | 69.2% |
| , . | Ball Reho | |

| | | | | | | | eciii | iicai r | ouis | V. |
|------------------|--------------------------|---------------------------|---------------|------|------|----------|-------|---------|------|----|
| | BELL | WASH | Points from | DELL | WASH | | | | | 1 |
| Biggest lead | 7 (1 st 7:03) | 34 (2 nd 1:07) | Turnovers | 15 | 27 | Period b | | 2nd | TOT | ŀ |
| Best Scoring Run | 9(1 st 7:03) | 14(2 nd 12:43) | | 26 | 48 | | ist | Zna | 101 | ł |
| ead Changes | | 6 | Second Chance | | 14 | BELL | 27 | 30 | 57 | |
| Times Tied | | 1 | Fast Breaks | 6 | 22 | WASH | 35 | 56 | 91 | l |
| Time with Lead | 08:49 | 29:05 | Bench | 24 | 25 | WASH | 35 | 20 | 91 | |
| | | | | | | | | | | |

GAME 2: Washington 75, Northern Kentucky 67

Nov. 9, 2023 - Seattle, Wash. - Alaska Airlines Arena - 7:00 p.m.



Biggest lead

Lead Changes Times Tied Time with Lead 00:00

Official Basketball Box Score - Final Northern Ky. at Washington

| North | ern Ky 67 | | Re | cord: 0- | 2 | | | | | | | | | | | | | | | | |
|-------|-------------------|---|-------|----------|------|-------|----|-----|------|----|-----|----|----|----|----|-----|-----|-----|---------------------|-----------|----------|
| | | | | FG | 3P | FT | Re | bou | ınds | Fo | uls | TD | 40 | то | СТ | Blo | cks | | Shooti | ng By Pe | riod |
| NO. | Name | | Min | M-A | M-A | M-A | OR | DR | TOT | PF | FD | IP | AS | 10 | 31 | BS | BA | +/- | 1st FG% | 13-33 | 39.4% |
| 40 | Keeyan Itejere | F | 25:57 | 5-5 | 0-0 | 4-9 | 3 | 0 | 3 | 3 | 8 | 14 | 2 | 1 | 0 | 3 | 0 | 0 | 3PT% | 2-8 | 25.0% |
| 1 | Trey Robinson | G | 17:34 | 2-5 | 1-1 | 2-2 | 2 | 3 | 5 | 4 | 1 | 7 | 1 | 1 | 0 | 0 | 2 | -5 | FT% | 7-14 | 50% |
| 2 | Sam Vinson | G | 37:52 | 6-17 | 1-6 | 1-2 | 2 | 6 | 8 | 4 | 3 | 14 | 2 | 1 | 1 | 1 | 1 | -8 | 2 nd FG% | 11-30 | 36.7% |
| 3 | Marques Warrick | G | 35:00 | 0-12 | 0-5 | 6-6 | 2 | 2 | 4 | 2 | 2 | 6 | 2 | 1 | 1 | 0 | 4 | -8 | 3PT% | 1-9 | 11.1% |
| 22 | Michael Bradley | G | 36:07 | 5-12 | 1-5 | 0-0 | 0 | 2 | 2 | 3 | 0 | 11 | 7 | 3 | 1 | 0 | 0 | -11 | FT% | 9-11 | 81.8% |
| 10 | Cade Meyer | | 14:03 | 1-4 | 0-0 | 3-6 | 1 | 1 | 2 | 3 | 3 | 5 | 0 | 1 | 0 | 0 | 0 | -8 | GM FG% | 24-63 | 38.1% |
| 5 | LJ Wells | | 22:26 | 5-7 | 0-0 | 0-0 | 2 | 2 | 4 | 4 | 1 | 10 | 0 | 2 | 2 | 2 | 0 | -3 | 3PT% | 3-17 | 17.6% |
| 32 | Fiston Ipassou | | 09:25 | 0-1 | 0-0 | 0-0 | 0 | 0 | 0 | 1 | 0 | 0 | 0 | 0 | 0 | 0 | 1 | 4 | FT% | 16-25 | 64.0% |
| 11 | Randall Pettus II | | 01:36 | 0-0 | 0-0 | 0-0 | 0 | 0 | 0 | 0 | 0 | 0 | 0 | 0 | 0 | 0 | 0 | -1 | Dead | Ball Rebo | unds: 3, |
| Tear | n | | | | • | • | 7 | 2 | 9 | | | 0 | | 2 | | | | | | | |
| Tota | ıls | | | 24-63 | 3-17 | 16-25 | 19 | 18 | 37 | 24 | 18 | 67 | 14 | 12 | 5 | 6 | 8 | -8 | | | |

| | | | | | | | | | | | | | Te | chni | ical | Foul | s::N | ONE |
|------|---------------------|---|-------|-----------|-------|------|-----|-----|-----|-----|----|-----|----|------|------|------|------|-----|
| Wash | ington - 75 | | Re | cord: 2-0 |) | | | | | | | | | | | | | |
| | | | | FG | FT | Re | bou | nds | Fo | uls | TP | AS | то | ST | Blo | cks | +/- | |
| NO. | Name | | Min | M-A | M-A | M-A | OR | DR | TOT | PF | FD | 11- | AS | 10 | 31 | BS | BA | +/- |
| 1 | Keion Brooks Jr. | F | 37:58 | 11-16 | 1-3 | 9-10 | 4 | 6 | 10 | 2 | 6 | 32 | 2 | 0 | 3 | 0 | 2 | 12 |
| 13 | Moses Wood | F | 29:20 | 2-8 | 1-6 | 2-2 | 1 | 3 | 4 | 2 | 2 | 7 | 1 | 1 | 1 | 2 | 1 | 18 |
| 32 | Wilhelm Breidenbach | F | 21:55 | 3-4 | 1-1 | 0-0 | 2 | 3 | 5 | 2 | 2 | 7 | 1 | 1 | 0 | 0 | 0 | 6 |
| 5 | Sahvir Wheeler | G | 36:10 | 6-12 | 0-4 | 6-7 | 0 | 2 | 2 | 2 | 8 | 18 | 7 | 5 | 0 | 0 | 2 | 11 |
| 9 | Paul Mulcahy | G | 25:04 | 0-1 | 0-0 | 3-4 | 0 | 3 | 3 | 2 | 3 | 3 | 4 | 3 | 2 | 0 | 0 | 7 |
| 0 | Koren Johnson | | 20:15 | 1-6 | 0-1 | 0-0 | 0 | 0 | 0 | 0 | 1 | 2 | 0 | 0 | 0 | 2 | 0 | 0 |
| 11 | Franck Kepnang | | 08:24 | 1-3 | 0-1 | 0-0 | 0 | 1 | 1 | 4 | 0 | 2 | 0 | 2 | 0 | 2 | 1 | -4 |
| 23 | Anthony Holland | | 07:08 | 0-1 | 0-1 | 0-0 | 0 | 1 | 1 | 2 | 0 | 0 | 1 | 0 | 0 | 0 | 0 | -6 |
| 34 | Braxton Meah | | 09:17 | 1-3 | 0-0 | 2-4 | 2 | 3 | 5 | 3 | 2 | 4 | 0 | 0 | 0 | 2 | 0 | 4 |
| 8 | Nate Calmese | | 04:29 | 0-1 | 0-0 | 0-0 | 0 | 0 | 0 | 0 | 0 | 0 | 0 | 0 | 0 | 0 | 0 | -8 |
| Tean | eam | | | | | | | 3 | 5 | | | 0 | | 2 | | | | |
| Tota | ls | | 25-55 | 3-17 | 22-27 | 11 | 25 | 36 | 19 | 24 | 75 | 16 | 14 | 6 | 8 | 6 | 8 | |

| | NKY | WASH | Б |
|------------------|--------------------------|----------------------------|---|
| Biggest lead | 6 (1 st 7:38) | 12 (2 nd 14:29) | ľ |
| Best Scoring Run | 8(1st 8:22) | 9(1 st 4:14) | ħ |
| Lead Changes | | 5 | 1 |
| Times Tied | | 5 | Ī |
| Time with Lead | 06:13 | 32:11 | Ī |

| | | | | | otop. | ilung L |
|--------------|-----|------|----------|-------|-------|---------|
| oints from | NKY | WASH | Period b | y Per | iod S | coring |
| urnovers | 8 | 19 | | | 2nd | TOT |
| aint | 32 | 40 | NII/W | 35 | | |
| econd Chance | 10 | 15 | NKY | 35 | 32 | 67 |
| ast Breaks | 3 | 12 | WASH | 41 | 34 | 75 |
| ench | 15 | 8 | WASH | 41 | 34 | /5 |

| 1 | 1 st FG% | 15-34 | 44.1% |
|---|---------------------|----------|------------|
| | 3PT% | 3-13 | 23.1% |
| 3 | FT% | 8-12 | 66.7% |
| | 2 nd FG% | 10-21 | 47.6% |
| | 3PT% | 0-4 | 0.0% |
| | FT% | 14-15 | 93.3% |
| | GM FG% | 25-55 | 45.5% |
| ١ | 3PT% | 3-17 | 17.6% |
| | FT% | 22-27 | 81.5% |
| ı | Dead | Ball Reb | unds: 5, 1 |
| | | | |

Shooting By Period

GAME 3: Washington 76, Nevada 83

Nov. 12, 2023 - Seattle, Wash. - Alaska Airlines Arena - 7:00 p.m.

NC44

Official Basketball Box Score - Final **Nevada at Washington** 11/12/23 Alaska Airlines Arena, Seattle, War 2023-24 Men's Basketball

| Veva | ia - 83 | | Re | cord: 2- | 0 | | | | | | | | | | | | | | | | | |
|------|------------------|---|-------|----------|------|-------|----|-----|------|----|-----|----|----|----|----|-----|-----|-----|-------------------|-------|-----------|-------------|
| | | | | FG | 3P | FT | Re | bou | ınds | Fo | uls | ΤP | AS | τ0 | СТ | Blo | cks | +/- | S | hooti | ng By Pe | riod |
| NO. | Name | | Min | M-A | M-A | M-A | OR | DR | TOT | PF | FD | IP | AS | 10 | 31 | BS | BA | +/- | 1 st F | G% | 17-36 | 47.2% |
| 4 | Tre Coleman | F | 33:56 | 3-9 | 0-1 | 2-3 | 2 | 7 | 9 | 2 | 3 | 8 | 2 | 2 | 1 | 0 | 3 | 7 | 31 | PT% | 2-7 | 28.6% |
| 11 | Nick Davidson | F | 31:46 | 4-10 | 0-3 | 5-5 | 3 | 6 | 9 | 1 | 4 | 13 | 0 | 0 | 2 | 0 | 1 | 5 | F | Г% | 5-7 | 71.4% |
| 42 | K.J. Hymes | F | 10:31 | 2-2 | 0-0 | 0-0 | 0 | 1 | 1 | 3 | 1 | 4 | 0 | 0 | 0 | 0 | 0 | 7 | 2 nd F | G% | 13-29 | 44.8% |
| 2 | Jarod Lucas | G | 36:28 | 3-12 | 1-6 | 6-6 | 0 | 1 | 1 | 2 | 7 | 13 | 0 | 1 | 0 | 0 | 0 | 6 | 31 | PT% | 0-7 | 0.0% |
| 13 | Kenan Blackshear | G | 36:38 | 12-22 | 0-0 | 7-10 | 1 | 5 | 6 | 3 | 6 | 31 | 5 | 1 | 1 | 0 | 2 | 10 | F | Г% | 16-19 | 84.2% |
| 23 | Jazz Gardner | | 07:23 | 1-3 | 0-1 | 0-0 | 1 | 0 | 1 | 2 | 0 | 2 | 0 | 0 | 0 | 0 | 0 | -4 | GM F | 3% | 30-65 | 46.2% |
| 20 | Daniel Foster | | 14:54 | 1-2 | 0-1 | 0-0 | 0 | 1 | 1 | 2 | 0 | 2 | 0 | 0 | 1 | 0 | 0 | -3 | 31 | PT% | 2-14 | 14.3% |
| 0 | Hunter McIntosh | | 21:18 | 3-4 | 1-2 | 1-2 | 0 | 4 | 4 | 2 | 2 | 8 | 1 | 1 | 0 | 0 | 0 | 9 | F | Γ% | 21-26 | 80.8% |
| 3 | Tyler Rolison | | 03:22 | 1-1 | 0-0 | 0-0 | 0 | 1 | 1 | 3 | 0 | 2 | 0 | 1 | 0 | 0 | 0 | -3 | | Dead | Ball Rebo | ounds: 2, 0 |
| 5 | Amire Robinson | | 01:40 | 0-0 | 0-0 | 0-0 | 1 | 0 | 1 | 1 | 0 | 0 | 0 | 0 | 0 | 0 | 0 | 0 | | | | |
| 12 | Jeriah Coleman | | 02:04 | 0-0 | 0-0 | 0-0 | 0 | 0 | 0 | 0 | 0 | 0 | 0 | 0 | 0 | 0 | 0 | 1 | | | | |
| Tear | n | | | | | | 2 | 0 | 2 | | | 0 | | 0 | | | | | | | | |
| Tota | ls | | | 30-65 | 2-14 | 21-26 | 10 | 26 | 36 | 21 | 23 | 83 | 8 | 6 | 5 | 0 | 6 | 7 | | | | |

| s | BA | +/- | 15 | t FG% | 17-36 | 47.2% |
|---|----|--------|----|--------|-----------|------------|
|) | 3 | 7 | Ш | 3PT% | 2-7 | 28.6% |
|) | 1 | 5 7 | Ш | FT% | 5-7 | 71.4% |
|) | 0 | 7 | 21 | nd FG% | 13-29 | 44.8% |
|) | 0 | 6 | Ш | 3PT% | 0-7 | 0.0% |
|) | 2 | 10 | П | FT% | 16-19 | 84.2% |
|) | 0 | -4 | G | M FG% | 30-65 | 46.2% |
|) | 0 | -3 | Ш | 3PT% | 2-14 | 14.3% |
|) | 0 | 9 | П | FT% | 21-26 | 80.8% |
|) | 0 | -3 | _ | Dead | Ball Rebo | unds: 2, 0 |
|) | 0 | 0 | | | | |
|) | 0 | 1 | l | | | |
| | | | | | | |
| _ | • | - | | | | |

| | Technical Fouls::NONE | | | | | | | | | | | | | | | | | |
|------|-----------------------|---|-------|-----------|------|------|----|-----|-----|----|-----|------|-------|-----|-----|------|-------------------|-------|
| Wash | ington - 76 | | Re | cord: 2-1 | 1 | | | | | | | | | | | | | |
| | | | | FG | 3P | FT | Re | bou | nds | Fo | uls | TP | 40 | то | ст | Blo | cks | +/- |
| NO. | Name | | Min | M-A | M-A | M-A | OR | DR | TOT | PF | FD | 11- | AS | 10 | 31 | BS | BA | +/- |
| 1 | Keion Brooks Jr. | F | 33:56 | 7-15 | 1-5 | 4-6 | 3 | 8 | 11 | 3 | 3 | 19 | 1 | 2 | 0 | 2 | 0 | -7 |
| 13 | Moses Wood | F | 20:31 | 2-8 | 2-6 | 0-0 | 0 | 3 | 3 | 3 | 0 | 6 | 0 | 0 | 0 | 1 | 0 | 2 |
| 34 | Braxton Meah | С | 11:46 | 2-3 | 0-0 | 1-6 | 3 | 1 | 4 | 3 | 6 | 5 | 0 | 1 | 0 | 0 | 0 | -3 |
| 5 | Sahvir Wheeler | G | 30:52 | 6-11 | 1-3 | 1-3 | 0 | 5 | 5 | 5 | 4 | 14 | 5 | 6 | 1 | 1 | 0 | -12 |
| 9 | Paul Mulcahy | G | 35:26 | 4-9 | 1-4 | 0-0 | 0 | 2 | 2 | 1 | 2 | 9 | 4 | 0 | 1 | 0 | 0 | -9 |
| 0 | Koren Johnson | | 22:21 | 2-4 | 0-1 | 1-2 | 0 | 0 | 0 | 3 | 1 | 5 | 1 | 1 | 1 | 0 | 0 | 3 |
| 32 | Wilhelm Breidenbach | | 12:49 | 3-5 | 0-1 | 1-2 | 1 | 3 | 4 | 0 | 3 | 7 | 0 | 0 | 1 | 0 | 0 | -4 |
| 23 | Anthony Holland | | 03:21 | 0-0 | 0-0 | 0-0 | 0 | 1 | 1 | 0 | 0 | 0 | 0 | 0 | 0 | 0 | 0 | -2 |
| 8 | Nate Calmese | | 16:56 | 4-6 | 2-4 | 1-2 | 0 | 0 | 0 | 3 | 2 | 11 | 0 | 1 | 0 | 0 | 0 | -9 |
| 11 | Franck Kepnang | | 12:02 | 0-1 | 0-0 | 0-0 | 1 | 2 | 3 | 3 | 0 | 0 | 0 | 0 | 0 | 2 | 0 | 6 |
| Tear | n | | | | | | 0 | 3 | 3 | | | 0 | | 0 | | | | |
| Tota | ls | | | 30-62 | 7-24 | 9-21 | 8 | 28 | 36 | 24 | 21 | 76 | 11 | 11 | 4 | 6 | 0 | -7 |
| | | | | | | | | | | | т | echr | nical | Fou | s:W | heel | er 2 ⁿ | d5:23 |

| 0 | 6 | | | | |
|---|-----|-----------------|--------|-----------|------------|
| 0 | -9 | | Dead E | all Rebou | nds: 10, 0 |
| 0 | -2 | | FT% | 9-21 | 42.9% |
| 0 | -4 | | 3PT% | 7-24 | 29.2% |
| 0 | 3 | GM | FG% | 30-62 | 48.4% |
| 0 | -9 | | FT% | 4-6 | 66.7% |
| 0 | -12 | | 3PT% | 4-14 | 28.6% |
| 0 | -3 | 2 nd | FG% | 19-37 | 51.4% |
| 0 | 2 | | FT% | 5-15 | 33.3% |
| U | -/ | | 3P1% | 3-10 | 30.0% |

| ΙR | WASH | Period by | v Per | iod S | corina |
|----|------|-----------|-------|-------|--------|
| 3 | 5 | | | 2nd | |
| 4 | 44 | LIND | 44 | 40 | 00 |

| | UNR | WASH | | | | | | | |
|------------------|---------------------------|--------------------------|---------------|-----|------|----------|-------|--------|--------|
| Biggest lead | | _ | Points from | UNR | WASH | Period b | y Per | riod S | coring |
| | 16 (1 st 1:39) | , | Turriovers | 13 | 5 | | 1st | 2nd | TOT |
| Best Scoring Run | 7(1 st 6:55) | 8(2 nd 18:31) | Paint | 44 | 44 | | | | -00 |
| Lead Changes | (| 0 | Second Chance | 16 | -11 | UNR | 41 | 42 | 83 |
| Times Tied | (|) | Fast Breaks | 2 | 16 | WASH | 30 | 46 | 76 |
| Time with Lead | 39:40 | 00:00 | Bench | 14 | 23 | WASH | 30 | 46 | 76 |









NC44

GAME 4: Washington 74, Xavier 71

Nov. 17, 2023 - Las Vegas, Nev. - T-Mobile Arena - 9:00 p.m.

Mashington at Xavier 11/17/23 T-Mobile Arena, Las Vegas 2023-24 Men's Basketball



Shooting By Period

If FG% 10-36 27.8%
3PT% 1-12 8.3%
FT% 9-11 81.8%
6FG% 14-32 63.6%
14-22 63.6%
14-22 63.6%
3PT% 2-4 50.0%
FT% 14-22 63.6%
3PT% 3-16 18.8%
FT% 2-3-33 60.7%
Dead Ball Rebounder. 4,0

| Xavie | r - 71 | Re | ecord: 2- | -2 | | | | | | | | | | | | | |
|-------|------------------|---------|-----------|------|-------|----|-----|------|----|-----|----|----|----|----|-----|-----|----|
| | | | FG | 3P | FT | Re | bou | ınds | Fo | uls | TP | 40 | то | ст | Blo | cks | +/ |
| NO. | Name | Min | M-A | M-A | M-A | OR | DR | TOT | PF | FD | 11 | AS | 10 | 31 | BS | BA | +/ |
| 24 | Abou Ousmane | F 09:07 | 1-3 | 0-0 | 1-2 | 1 | 1 | 2 | 5 | 1 | 3 | 0 | 1 | 0 | 0 | 0 | -6 |
| 50 | Gytis Nemeiksa | F 28:09 | 7-11 | 1-3 | 5-7 | 0 | 3 | 3 | 4 | 4 | 20 | 0 | 3 | 0 | 0 | 2 | -3 |
| 1 | Desmond Claude | 32:36 | 6-17 | 0-3 | 7-8 | 4 | 3 | 7 | 5 | 5 | 19 | 2 | 3 | 0 | 0 | 2 | 2 |
| 8 | Quincy Olivari | 3 24:01 | 4-11 | 2-5 | 3-8 | 2 | 7 | 9 | 1 | 4 | 13 | 1 | 2 | 0 | 0 | 0 | 2 |
| 20 | Dayvion McKnight | 28:57 | 1-6 | 0-1 | 0-0 | 0 | 6 | 6 | 4 | 1 | 2 | 3 | 0 | 1 | 0 | 2 | -7 |
| 21 | Sasa Ciani | 19:01 | 1-3 | 0-0 | 0-3 | 0 | 3 | 3 | 1 | 4 | 2 | 1 | 0 | 1 | 1 | 0 | 1 |
| 3 | Dailyn Swain | 21:40 | 0-2 | 0-0 | 0-0 | 1 | 2 | 3 | 2 | 0 | 0 | 3 | 1 | 0 | 2 | 1 | -6 |
| 0 | Trey Green | 16:39 | 1-3 | 1-2 | 2-3 | 0 | 1 | - 1 | 0 | 2 | 5 | 4 | 4 | 0 | 0 | 0 | -1 |
| 17 | Lazar Djokovic | 17:30 | 3-5 | 1-2 | 0-0 | 2 | 2 | 4 | 0 | 1 | 7 | 0 | 2 | 1 | 0 | 1 | 4 |
| 11 | Reid Ducharme | 02:20 | 0-0 | 0-0 | 0-0 | 0 | 0 | 0 | 0 | 0 | 0 | 0 | 1 | 0 | 0 | 0 | -1 |
| Tear | n | | | | | 7 | 7 | 14 | | | 0 | | 1 | | | | _ |
| Tota | le | | 24-61 | 5-16 | 18-31 | 17 | 35 | 52 | 22 | 22 | 71 | 14 | 18 | 3 | 3 | 8 | .5 |

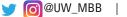
Shooting By Period

st FG% 12-27 44.4%,
3PT% 2-5 40.0%,
FT% 11-18 61.1%,
ad FG% 12-34 95.3%,
3PT% 3-11 27.3%,
FF% 7-13 53.8%,
MFG% 24-61 39.3%,
3PT% 18-31 58.1%,
FF% 18-31 58.1%,
Dead Ball Rebounds: 4.0

Technical Fouls::NONE

| | uw | xav |
|------------------|--------------------------|--------------------------|
| Biggest lead | 5 (2 nd 6:53) | 9 (1 st 2:22) |
| Best Scoring Run | 6(2 nd 6:53) | 5(1st 10:42) |
| Lead Changes | 1 | 2 |
| Times Tied | 4 | 4 |
| Time with Lead | 14:56 | 22:33 |
| | | |

| Points from | uw | xav | Perio | d by P | eriod S | Scoring |
|---------------|----|-----|-------|--------|---------|---------|
| Turnovers | 16 | 11 | | 1st | 2nd | TOT |
| Paint | 40 | 36 | | | | ٠. |
| Second Chance | 19 | 8 | uw | 30 | 44 | 74 |
| Fast Breaks | 10 | 2 | | 37 | 34 | 74 |
| Rench | 12 | 14 | xav | 37 | 34 | 71 |







0



Koren Johnson 6-2 • So. • G Seattle, Wash.

2023-24 (SOPHOMORE): Scored career-high 25 points in season opener against Bellarmine (11/6/23) with career-best five three-pointers

2022-23 (FRESHMAN): Appeared in 29 games, all off the bench, averaging 6.8 points per game ... Made collegiate debut against North Florida (11/11/22), notching first career rebound ... scored first career basket against Utah Tech (11/14/22) ... 11 points in Wooden Legacy championship game against Saint Mary's (11/24/22) ... career-high 15 points, 4 assists and 3 steals against Stanford (1/12/23) ... 15 points and 3 steals against Cal (1/14/23), earning Pac-12 Freshman of the Week honors after shooting 70% from three in the two games combined ... recorded five steals against Oregon State (2/18/23), becoming first UW freshman to do so since Jaylen Nowell ... matched career high with 15 points in Pac-12 Tournament against Colorado (3/8/23)

HIGH SCHOOL: Ranked as the No. 25 point guard in the nation coming out of high school and the No. 1 recruit in Washington according to ESPN's recruiting database. Johnson competed at Garfield High School and helped lead the team to the 2020 Class 3A State Championship under Husky great Brandon Roy. In the shortened 2021 season, Johnson averaged 28 points, 5 rebounds and 4 assists per game. On the EYBL, Johnson plays for the Seattle Rotary and averaged 13.6 points and 4.6 assists per game on 38.8% 3-pt shooting.

SEASON STATS

| | | | | Tota | al | 3-Pointe | Free throws | | Rebounds | | | | | | | | | | | |
|--------------|------------|----|-------|--------|------|----------|-------------|--------|----------|-----|-----|-----|-----|------|-----|------|----|-----|-----|------|
| Opponent | Date | GS | MIN | FG-FGA | PCT | 3FG-3FGA | PCT | FT-FTA | PCT | OFF | DEF | тот | AVG | PF . | Α 1 | то в | LK | STL | PTS | AVG |
| Bellarmine | 11/06/2023 | * | 26:54 | 10-14 | .714 | 5-8 | .625 | 0-1 | .000 | 0 | 0 | 0 | 0.0 | 2 | 2 | 2 | 1 | 2 | 25 | 25.0 |
| Northern Ky. | 11/09/2023 | | 20:15 | 1-6 | .167 | 0-1 | .000 | 0-0 | .000 | 0 | 0 | 0 | 0.0 | 0 | 0 | 0 | 2 | 0 | 2 | 13.5 |
| Nevada | 11/12/2023 | | 22:21 | 2-4 | .500 | 0-1 | .000 | 1-2 | .500 | 0 | 0 | 0 | 0.0 | 3 | 1 | 1 | 0 | 1 | 5 | 10.7 |
| vs Xavier | 11/17/2023 | | 25:09 | 3-9 | .333 | 1-4 | .250 | 3-4 | .750 | 0 | 0 | 0 | 0.0 | 3 | 2 | 2 | 0 | 2 | 10 | 10.5 |
| Totals | | 1 | 94:39 | 16-33 | .485 | 6-14 | .429 | 4-7 | .571 | 0 | 0 | 0 | 0.0 | 8 | 5 | 5 | 3 | 5 | 42 | 10.5 |

Player Averages

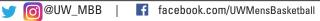
| Games Played | Minutes/ game | Points/ game | FG Pct | 3FG Pct | FT Pct | Rebounds/ game | Assists/ game | Turnovers/ game | Assist/Turnover ratio | Steals/ game | Blocks/ game |
|-----------------|------------------|-----------------|--------|------------|--------|-------------------|------------------|--------------------|-----------------------|-----------------|-----------------|
| 4 | 23.7 | 10.5 | 48.5 | 42.9 | 57.1 | 0.0 | 1.3 | 1.3 | 1.0 | 1.3 | 0.8 |

CAREER STATS

| | | | | Field G | oals | 3-Poi | nt | F-Thr | ows | ı | Rebo | unds | 5 | | | | | | Sco | ring |
|---------|------|-------|----------|---------|------|----------|------|--------|------|-----|------|------|-----|-------|----|----|-----|-----|-----|------|
| SEASON | TEAM | GP-GS | MIN/AVG | FG-FGA | FG% | 3FG-3FGA | 3FG% | FT-FTA | FT% | OFF | DEF | тот | AVG | PF-FO | Α | то | BLK | STL | PTS | AVG |
| 2022-23 | UW | 29-0 | 563/19.4 | 69-173 | .399 | 27-84 | .321 | 31-44 | .705 | 7 | 29 | 36 | 1.2 | 66-3 | 53 | 50 | 10 | 34 | 196 | 6.8 |
| 2023-24 | UW | 4-1 | 95/23.7 | 16-33 | .485 | 6-14 | .429 | 4-7 | .571 | 0 | 0 | 0 | 0.0 | 8-0 | 5 | 5 | 3 | 5 | 42 | 10.5 |
| TOT | AL | 33-1 | 657/19.9 | 85-206 | .413 | 33-98 | .337 | 35-51 | .686 | 7 | 29 | 36 | 1.1 | 74-3 | 58 | 55 | 13 | 39 | 238 | 7.2 |

| Single Game ringi | | |
|-------------------|-------|---|
| Statistic | Value | |
| Points | 25 | vs Bellarmine 11/06/23 |
| Rebounds | 5 | vs UCLA 01/01/23 |
| Assists | 4 | 4 times |
| Steals | 5 | vs Oregon St. 02/18/23 |
| Blocks | 2 | vs Seattle U 11/28/22, vs California 01/14/23, vs Northern Ky. 11/09/23 |
| FG Made | 10 | vs Bellarmine 11/06/23 |
| FG Attempts | 14 | vs Bellarmine 11/06/23 |
| 3FG Made | 5 | vs Bellarmine 11/06/23 |
| 3FG Attempts | 8 | vs Bellarmine 11/06/23 |
| FT Made | 6 | vs Colorado 03/08/23 |
| FT Attempts | 6 | vs California 01/14/23, vs Colorado 03/08/23 |







Keion Brooks, Jr. 6-7 • Gr. • F Fort Wayne, Ind.

2023-24 (GRAD): Back-to-back double-doubles to start the season...scored a career-high 32 against Northern Kentucky (11/9/23), becoming the ninth Husky since 1996-97 to score 30 points with zero turnovers and just the second to have 30+ points, 10+ rebounds and 0 turnovers in a game (Todd MacCulloch, 1999).

2022-23 (SENIOR): All-Pac-12 Second Team selection after ranking third in scoring (17.7 ppg) and top-10 in rebounds (6.7 rpg) and blocks (1.2 bpg) ... Started all 30 games in which he played ... team leading six double-doubles ... led the team in scoring in 20 games ... 20 points and seven rebounds in his Washington debut against Weber State (11/7/22) ... one of team-high three 20-point games this season ... career-high 30 points in win over Cal Poly (12/13/22) ... career-high six assists against Idaho State (12/17/22) ... double-doubles in three consecutive games for first time in his career ... 15 points and 11 rebounds against Arizona State (1/8/23) ... 19 points and 11 rebounds against Stanford (1/12/23) ... 26 points and 10 rebounds against Cal (1/14/23) ... reached the 1,000-point mark for his career when he connected on a three-pointer against Arizona State (1/26/23)

2021-22 (JUNIOR - Kentucky): Started all 33 games in which he appeared ... Averaged a career-high 10.8 points per game ... Had 17 double-figure scoring efforts and led the team in scoring four times ... Had career bests in points (357), rebounds (145), assists (33), blocks (21), steals (23) and fieldgoal percentage (49.1%) ... Ranked second on the team with 145 rebounds ... Had a team-high 19 points in the SEC Tournament semifinals against Tennessee ... Tallied a career-high 27 points and added eight boards at eventual National Champion Kansas leading to SEC Player of the Week honors . His 27 points were the most scored by a UK player in a road win over a top-five Associated Press ranked team since Fred Cowan had 27 at No. 5 LSU on Feb. 14, 1980

2020-21 (SOPHOMORE - Kentucky): SEC Academic Honor Roll member ... One of 11 Division I men's basketball student-athletes to serve on the National Association of Basketball Coaches Player Development Coalition, providing the NABC with valuable perspective and feedback on college basketball-related issues ... Also served on the SEC's Council on Racial Equity and Social Justice, helping identify resources, outline strategies and assist with implementation of efforts that will promote racial equity and social justice, while also fostering diversity, helping overcome racism and pursuing non-discrimination in intercollegiate athletics ... Member of UK's Student-Athlete Advisory Committee ... One of three team captains After missing the first nine games of the season and on little practice, made his 2020-21 debut with 12 points, six rebounds and four assists to lead a double-digit win at Florida.

2019-20 (FRESHMAN - Kentucky): 2019-20 SEC First-Year Academic Honor Roll member ... Appeared in all 31 games for the Wildcats during his freshman campaign, including making six starts ... Made his first career start and played 25 minutes in the overtime win over Louisville

SEASON STATS

| | | | | Tota | al | 3-Pointe | ers | Free th | rows | F | Rebo | unds | 5 | | | | | | | |
|--------------|------------|----|--------|--------|------|----------|------|---------|------|-----|------|------|-----|----|---|----|-----|-----|-----|------|
| Opponent | Date | GS | MIN | FG-FGA | PCT | 3FG-3FGA | PCT | FT-FTA | PCT | OFF | DEF | тот | AVG | PF | Α | то | BLK | STL | PTS | AVG |
| Bellarmine | 11/06/2023 | * | 28:03 | 9-15 | .600 | 2-3 | .667 | 2-3 | .667 | 1 | 2 | 3 | 3.0 | 2 | 2 | 3 | 0 | 0 | 22 | 22.0 |
| Northern Ky. | 11/09/2023 | * | 37:58 | 11-16 | .688 | 1-3 | .333 | 9-10 | .900 | 4 | 6 | 10 | 6.5 | 2 | 2 | 0 | 0 | 3 | 32 | 27.0 |
| Nevada | 11/12/2023 | * | 33:56 | 7-15 | .467 | 1-5 | .200 | 4-6 | .667 | 3 | 8 | 11 | 8.0 | 3 | 1 | 2 | 2 | 0 | 19 | 24.3 |
| vs Xavier | 11/17/2023 | * | 37:59 | 5-17 | .294 | 1-2 | .500 | 9-12 | .750 | 5 | 3 | 8 | 8.0 | 3 | 1 | 2 | 3 | 1 | 20 | 23.3 |
| Totals | | 4 | 137:56 | 32-63 | .508 | 5-13 | .385 | 24-31 | .774 | 13 | 19 | 32 | 8.0 | 10 | 6 | 7 | 5 | 4 | 93 | 23.3 |

Player Averages

| , | | | | | | | | | | | |
|-----------------|------------------|-----------------|--------|------------|--------|-------------------|------------------|--------------------|-----------------------|-----------------|-----------------|
| Games Played | Minutes/ game | Points/ game | FG Pct | 3FG Pct | FT Pct | Rebounds/ game | Assists/ game | Turnovers/ game | Assist/Turnover ratio | Steals/ game | Blocks/ game |
| 4 | 34 5 | 23.3 | 50.8 | 38.5 | 77.4 | 8.0 | 1.5 | 1.8 | 0.9 | 1.0 | 13 |

CAREER STATS

| | | | | Field Go | als | 3-Poi | nt | F-Thro | ws | | Rebo | unds | | | | | | | Sco | ring |
|----------|-------|--------|-----------|----------|------|----------|------|---------|------|-----|------|------|-----|-------|-----|-----|-----|-----|------|------|
| SEASON | TEAM | GP-GS | MIN/AVG | FG-FGA | FG% | 3FG-3FGA | 3FG% | FT-FTA | FT% | OFF | DEF | TOT | AVG | PF-FO | Α | то | BLK | STL | PTS | AVG |
| 2019-20 | UK | 31-6 | 469/15.1 | 58-123 | .472 | 5-19 | .263 | 17-27 | .630 | 31 | 68 | 99 | 3.2 | 46-0 | 6 | 25 | 13 | 11 | 138 | 4.5 |
| 2020-21 | UK | 16-3 | 375/23.5 | 64-145 | .441 | 6-28 | .214 | 31-39 | .795 | 40 | 68 | 108 | 6.8 | 44-2 | 26 | 30 | 13 | 10 | 165 | 10.3 |
| 2021-22 | UK | 33-33 | 806/24.4 | 139-283 | .491 | 7-30 | .233 | 72-92 | .783 | 51 | 94 | 145 | 4.4 | 61-0 | 33 | 44 | 21 | 23 | 357 | 10.8 |
| 2022-23 | UW | 30-30 | 1066/35.5 | 186-430 | .433 | 32-112 | .286 | 127-160 | .794 | 46 | 155 | 201 | 6.7 | 68-1 | 42 | 95 | 37 | 22 | 531 | 17.7 |
| 2023-24 | UW | 4-4 | 138/34.5 | 32-63 | .508 | 5-13 | .385 | 24-31 | .774 | 13 | 19 | 32 | 8.0 | 10-0 | 6 | 7 | 5 | 4 | 93 | 23.3 |
| TOTAL FO | OR UW | 34-34 | 1204/35.4 | 218-493 | .442 | 37-125 | .296 | 151-191 | .791 | 59 | 174 | 233 | 6.9 | 78-1 | 48 | 102 | 42 | 26 | 624 | 18.4 |
| TOT | AL | 114-76 | 2855/25.0 | 479-1044 | .459 | 55-202 | .272 | 271-349 | .777 | 181 | 404 | 585 | 5.1 | 229-3 | 113 | 201 | 89 | 70 | 1284 | 11.3 |

| omgre came mgme | | |
|-----------------|-------|--|
| Statistic | Value | |
| Points | 32 | vs Northern Ky. 11/09/23 |
| Rebounds | 14 | at Tennessee 02/20/21 |
| Assists | 6 | vs Idaho St. 12/17/22 |
| Steals | 3 | 5 times |
| Blocks | 4 | at Vanderbilt 02/17/21, at Utah 01/21/23 |
| FG Made | 11 | vs Northern Ky. 11/09/23 |
| FG Attempts | 23 | vs Arizona St. 01/26/23 |
| 3FG Made | 4 | vs Arizona 01/28/23 |
| 3FG Attempts | 9 | vs Arizona 01/28/23 |
| FT Made | 11 | at Southern California 02/04/23 |
| FT Attempts | 13 | vs Weber St. 11/07/22, at Southern California 02/04/23 |













Wesley Yates III 6-4 • Fr. • G Beaumont, Tex.

2023-24

Has not seen game action

HIGH SCHOOL

A four-star recruit, Yates is the 37th-ranked prospect on ESPN's Top-100. He led Beaumont United to two state championships and a third championship game appearance behind a 36-2 record as a senior. Yates averaged 19.7 points and 4.0 rebounds per game as a junior at Beaumont United, leading his team to a 36-3 record and a second consecutive 5A championship. He was named to the 2023 Jersey Mike's Naismith High School Trophy Preseason Watch List. He was a district MVP and graduated as his team's all-time leading scorer. Yates graduated Magna Cum Laude. He also reportedly received offers from Gonzaga, Baylor, Memphis and Auburn, among other schools.

Yates is the cousin of Washington Assistant Coach and former NBA player Quincy Pondexter. His father, Wesley, played college football at Texas Southern.







Sahvir Wheeler 5-9 • Gr. • G New York, N.Y.

2023-24 (GRAD): 18 points, seven assists in Huskies debut against Northern Kentucky (11/9/23)

2022-23 (SENIOR – Kentucky)

Played in 21 games and started 14 ... Averaged 7.7 points, 5.6 assists and 2.3 rebounds per game ... Prior to missing the final 11 games, he led the Southeastern Conference and ranked in the top 20 nationally with 5.6 assists per game ... Amassed 656 career assists playing in the SEC, which ranks fifth all-time in conference history ... Topped 1,000 career points ... Shot a career-high 36.6% from 3-point range ... Nearly had a double-double with 11 points and nine assists in the home win over LSU ... Eclipsed 1,000 points in his career with 11 points in a win over Michigan in London, England ... In his season debut, he had 11 points and 11 assists in a win over Duquesne.

2021-22 (JUNIOR - Kentucky)

Bob Cousy Award finalist for the nation's best point guard ... All-SEC Second Team by both the league's coaches and the media ... Third in the nation and first in the SEC for the second straight season with an average of 6.9 assists per game ... Finished with 207 assists on the season which is the fourth most in a single season in UK history ... That mark was also a career high ... Was second in the SEC with a 2.27 assist-to-turnover ratio ... Scored in double figures in 16 outings ... Shot 78% from the free-throw line, the best mark of his career ... Started 29 of the 30 games he played ... Averaged 10.1 points, 6.9 assists, 2.6 rebounds and 1.1 steals per game ... Had 21 points, eight assists and two steals in win over Tennessee at home ... Scored a season-high 26 points to couple with eight assists and a season-best four steals in the win over North Carolina ... Was named the NCAA March Madness National Player of the Week following the performance ... Tallied 12 points and a career-high 14 assists in the win over North Florida for his second double-double

2020-21 (SOPHOMORE - Georgia)

An All-Southeastern Conference Second Team selection by both the coaches and the Associated Press ... Started all 26 games ... Averaged 14.0 points, 7.4 assists and 3.8 rebounds per game ... Led the team in points, assists and steals per game (1.7) ... Set Georgia's single-season assists record with 193 assists ... Led the league in assists per game and assist-to-turnover ratio ... He ranked fifth nationally in assists per game ... Became just the fourth player in the 2000s to lead the league in both assists per game and assist-to-turnover ratio ... Recorded 22 double-figure scoring games ... Posted Georgia's first-ever triple-double with 14 points, 13 assists and 11 rebounds against LSU ... Dished out an SEC Tournament record 13 assists against Missouri ... Totaled a career-high 27 points along with a career-best five steals at Florida

2019-20 (FRESHMAN - Georgia)

Appeared in all 31 games as a freshman at Georgia ... Made 17 starts ... Set Georgia's freshman assists record with 139 dimes... Averaged 9.0 points, 4.5 assists and 2.5 rebounds per game ... Ranked sixth nationally among freshmen in assists per game ... Fourth in the SEC in assists per game ... Earned SEC Freshman of the Week honors on Dec. 23 ... Sunk a halfcourt buzzer-beater in the SEC Tournament, which was the No. 1 moment on Sportscenter's Top 10 plays ... Had a season-high 24 points in an overtime loss to Alabama ... Scored with four seconds remaining in the first overtime period to tie the game and then scored again with 1.9 seconds to go in the second overtime to secure the win vs. SMU ... Scored 19 points in the season opener against Western Carolina, equaling the third-most points ever scored by a freshman in program history trailing only Dominique Wilkins (26) and Anthony Edwards (24).

SEASON STATS

| | | | | Tota | al | 3-Point | ers | Free th | rows | ı | Rebo | unds | 5 | | | | | | | |
|--------------|------------|----|--------|--------|------|----------|------|---------|------|-----|------|------|-----|----|----|----|-----|-----|-----|------|
| Opponent | Date | GS | MIN | FG-FGA | PCT | 3FG-3FGA | PCT | FT-FTA | PCT | OFF | DEF | тот | AVG | PF | Α | то | BLK | STL | PTS | AVG |
| Northern Ky. | 11/09/2023 | * | 36:10 | 6-12 | .500 | 0-4 | .000 | 6-7 | .857 | 0 | 2 | 2 | 2.0 | 2 | 7 | 5 | 0 | 0 | 18 | 18.0 |
| Nevada | 11/12/2023 | * | 30:52 | 6-11 | .545 | 1-3 | .333 | 1-3 | .333 | 0 | 5 | 5 | 3.5 | 5 | 5 | 6 | 1 | 1 | 14 | 16.0 |
| vs Xavier | 11/17/2023 | * | 36:27 | 7-17 | .412 | 0-2 | .000 | 4-8 | .500 | 1 | 3 | 4 | 3.7 | 3 | 5 | 3 | 2 | 2 | 18 | 16.7 |
| Totals | | 3 | 103:29 | 19-40 | .475 | 1-9 | .111 | 11-18 | .611 | 1 | 10 | 11 | 3.7 | 10 | 17 | 14 | 3 | 3 | 50 | 16.7 |

Player Averages

| Games Played | Minutes/ game | Points/ game | FG Pct | 3FG Pct | FT Pct | Rebounds/ game | Assists/ game | Turnovers/ game | Assist/Turnover ratio | Steals/ game | Blocks/ game |
|-----------------|------------------|-----------------|--------|------------|--------|-------------------|------------------|--------------------|-----------------------|-----------------|-----------------|
| 3 | 34.5 | 16.7 | 47.5 | 11.1 | 61.1 | 3.7 | 5.7 | 4.7 | 1.2 | 1.0 | 1.0 |

CAREER STATS

| | , - | - | | | | | | | | | | | | | | | | | | |
|---------|-------|--------|-----------|----------|------|----------|------|---------|------|-----|------|------|-----|-------|-----|-----|-----|-----|------|------|
| | | | | Field Go | als | 3-Poi | nt | F-Thro | ws | | Rebo | unds | | | | | | | Sco | ring |
| SEASON | TEAM | GP-GS | MIN/AVG | FG-FGA | FG% | 3FG-3FGA | 3FG% | FT-FTA | FT% | OFF | DEF | TOT | AVG | PF-FO | Α | TO | BLK | STL | PTS | AVG |
| 2019-20 | UGa | 31-17 | 848/27.4 | 103-218 | .472 | 16-50 | .320 | 58-83 | .699 | 17 | 59 | 76 | 2.5 | 85-1 | 139 | 91 | 0 | 26 | 280 | 9.0 |
| 2020-21 | UGa | 26-26 | 903/34.7 | 135-338 | .399 | 18-80 | .225 | 76-103 | .738 | 18 | 82 | 100 | 3.8 | 70-3 | 193 | 115 | 1 | 44 | 364 | 14.0 |
| 2021-22 | UK | 30-29 | 934/31.1 | 120-272 | .441 | 16-52 | .308 | 46-59 | .780 | 18 | 59 | 77 | 2.6 | 71-0 | 207 | 91 | 2 | 33 | 302 | 10.1 |
| 2022-23 | UK | 21-14 | 600/28.6 | 65-156 | .417 | 15-41 | .366 | 16-30 | .533 | 5 | 43 | 48 | 2.3 | 39-1 | 117 | 39 | 2 | 19 | 161 | 7.7 |
| 2023-24 | UW | 3-3 | 103/34.5 | 19-40 | .475 | 1-9 | .111 | 11-18 | .611 | 1 | 10 | 11 | 3.7 | 10-1 | 17 | 14 | 3 | 3 | 50 | 16.7 |
| TOTAL F | OR UW | 3-3 | 103/34.5 | 19-40 | .475 | 1-9 | .111 | 11-18 | .611 | 1 | 10 | 11 | 3.7 | 10-1 | 17 | 14 | 3 | 3 | 50 | 16.7 |
| тот | AL | 111-89 | 3389/30.5 | 442-1024 | .432 | 66-232 | .284 | 207-293 | .706 | 59 | 253 | 312 | 2.8 | 275-6 | 673 | 350 | 8 | 125 | 1157 | 10.4 |

| Statistic | Value | |
|--------------|-------|---|
| Points | 27 | at Florida 02/20/21 |
| Rebounds | 11 | vs LSU 02/23/21 |
| Assists | 14 | vs North Florida 11/26/21 |
| Steals | 5 | at Florida 02/20/21 |
| Blocks | 2 | vs Xavier 11/17/23 |
| FG Made | 12 | vs North Carolina 12/18/21 |
| FG Attempts | 18 | vs Jacksonville 12/04/20, vs Auburn 01/13/21 |
| 3FG Made | 3 | vs Alabama 02/08/20, at LSU 01/06/21, vs LSU 01/03/23 |
| 3FG Attempts | 8 | at LSU 01/06/21 |
| FT Made | 8 | at Florida 02/20/21 |
| FT Attempts | 11 | vs Ole Miss 01/30/21 |











Isaiah Sherrard 6-7 • Fr. • F Westlake Village, Calif.

2023-24 (FRESHMAN): Has not seen game action

HIGH SCHOOL

Played high school basketball at Oak Park in the Coastal Canyon League; Was a team captain

Personal: Father, Mike, was a nine-year NFL pro, winning Super Bowl XXIV with the San Francisco 49ers. He played college football at UCLA.







Nate Calmese 6-2 • So. • G Gilbert, Ariz.

2023-24 (SOPHOMOR): 13 points in Huskies debut against Bellarmine (11/6/23) to go along with four steals and four assists

2022-23 (FRESHMAN - Lamar)

Southland Conference Freshman of the Year ... averaged 17.6 points per game in his first collegiate season, trailing only Alabama's Brandon Miller among freshmen scorers. He shot 48 percent from the field and 37 percent from three-point distance...played in and started all 31 games ... reached double figures 26 times, including 15 20-point outings and had two 30 point outings... career-high 32 points against Houston Christian.

Hit a half-court buzzer beater in the state semifinals that was the top play on SportsCenter's Top 10. Calmese averaged over 30 points in his senior season.

| | | ATS |
|--|--|------------|
| | | |

| | | | | Tota | al | 3-Pointe | ers | Free ti | irows | | Rebo | unds | 5 | | | | | | |
|--------------|------------|----|-------|--------|------|----------|------|---------|-------|-----|------|------|-----|------|-----|------|-------|-----|------|
| Opponent | Date | GS | MIN | FG-FGA | PCT | 3FG-3FGA | PCT | FT-FTA | PCT | OFF | DEF | TOT | AVG | PF A | T |) BL | K STL | PTS | AVG |
| Bellarmine | 11/06/2023 | | 24:36 | 5-7 | .714 | 0-1 | .000 | 3-3 | 1.000 | 1 | 1 | 2 | 2.0 | 0 4 | C |) (| 0 4 | 13 | 13.0 |
| Northern Ky. | 11/09/2023 | | 04:29 | 0-1 | .000 | 0-0 | .000 | 0-0 | .000 | 0 | 0 | 0 | 1.0 | 0 (| (|) (| 0 0 | 0 | 6.5 |
| Nevada | 11/12/2023 | | 16:56 | 4-6 | .667 | 2-4 | .500 | 1-2 | .500 | 0 | 0 | 0 | 0.7 | 3 (|) 1 | . (| 0 0 | 11 | 8.0 |
| vs Xavier | 11/17/2023 | | 03:30 | 0-0 | .000 | 0-0 | .000 | 0-0 | .000 | 0 | 0 | 0 | 0.5 | 1 (|) (|) (| 0 0 | 0 | 6.0 |
| Totals | | 0 | 49:31 | 9-14 | .643 | 2-5 | .400 | 4-5 | .800 | 1 | 1 | 2 | 0.5 | 4 4 | 1 | . (|) 4 | 24 | 6.0 |

Player Averages

| Games Played | Minutes/ game | Points/ game | FG Pct | 3FG Pct | FT Pct | Rebounds/ game | Assists/ game | Turnovers/ game | Assist/Turnover ratio | Steals/ game | Blocks/ game |
|-----------------|------------------|-----------------|--------|------------|--------|-------------------|------------------|--------------------|-----------------------|-----------------|-----------------|
| 4 | 12.4 | 6.0 | 64.3 | 40.0 | 80.0 | 0.5 | 1.0 | 0.3 | 4.0 | 1.0 | 0.0 |

CAREER STATS

| | | | | Field G | oals | 3-Poi | nt | F-Thre | ows | | Rebo | und | 5 | | | | | | Sco | ring |
|---------|-------|-------|-----------|---------|------|----------|------|--------|------|-----|------|-----|-----|-------|----|----|-----|-----|-----|------|
| SEASON | TEAM | GP-GS | MIN/AVG | FG-FGA | FG% | 3FG-3FGA | 3FG% | FT-FTA | FT% | OFF | DEF | тот | AVG | PF-FO | Α | то | BLK | STL | PTS | AVG |
| 2022-23 | Lamar | 31-31 | 975/31.4 | 203-422 | .481 | 61-166 | .367 | 80-106 | .755 | 22 | 57 | 79 | 2.5 | 43-1 | 62 | 74 | 8 | 36 | 547 | 17.6 |
| 2023-24 | UW | 4-0 | 50/12.4 | 9-14 | .643 | 2-5 | .400 | 4-5 | .800 | 1 | 1 | 2 | 0.5 | 4-0 | 4 | 1 | 0 | 4 | 24 | 6.0 |
| TOTAL F | OR UW | 4-0 | 50/12.4 | 9-14 | .643 | 2-5 | .400 | 4-5 | .800 | 1 | 1 | 2 | 0.5 | 4-0 | 4 | 1 | 0 | 4 | 24 | 6.0 |
| тот | ΓAL | 35-31 | 1024/29.3 | 212-436 | .486 | 63-171 | .368 | 84-111 | .757 | 23 | 58 | 81 | 2.3 | 47-1 | 66 | 75 | 8 | 40 | 571 | 16.3 |

| <u> </u> | | |
|--------------|-------|---|
| Statistic | Value | |
| Points | 32 | vs Houston Christian 02/16/23 |
| Rebounds | 7 | vs Huston-Tillotson 11/14/22 |
| Assists | 5 | at TCU 11/11/22, vs Our Lady of the Lake 12/05/22, at Southeastern La. 01/07/23 |
| Steals | 5 | vs Our Lady of the Lake 12/05/22 |
| Blocks | 1 | 8 times |
| FG Made | 12 | at New Orleans 01/05/23 |
| FG Attempts | 26 | at New Orleans 01/05/23 |
| 3FG Made | 5 | vs Our Lady of the Lake 12/05/22, at UIW 02/09/23 |
| 3FG Attempts | 11 | vs Our Lady of the Lake 12/05/22 |
| FT Made | 10 | vs Nicholls 01/12/23 |
| FT Attempts | 12 | vs A&M-Corpus Christi 01/19/23 |









Paul Mulcahy 6-6 • Gr. • G Bayonne, N.J.

2023-24 (GRAD): Nine points, eight rebounds, seven assists while going +40 in debut (11/6/23)...also eclipsed 500 career assists against Bellarmine

2022-23 (SENIOR - Rutgers): Big Ten Honorable Mention...Mulcahy finished his career fourth on Rutgers' assist list...Played in 30 games (28 starts) and averaged 8.3 points per game with 4.9 assists per game, 1.5 steals per game and shot 41.6 percent from the field...In a win at No. 1 Purdue, Mulcahy scored 16 points, 8 rebounds, 6 assists and 4 steals with zero turnovers.

2021-22 (JUNIOR - Rutgers): Big Ten Honorable Mention...Led Big Ten in assists with 169...averaged career-best 9.0 points per game, 5.3 assists per game and 4.1 rebounds per game... Had a career-high 31 points, 7 rebounds and 7 assists against Northwestern... Posted career-high 12 assists vs. Michigan State for first career double-double...Mulcahy led the Big Ten in conference play in assists (111 and 5.85 per game).

2020-21 (SOPHOMORE - Rutgers): Academic All-Big Ten... Played in 28 games (21 starts), averaging 5.9 points, 3.4 rebounds and 2.9 assists... Second on team in assists with 81 assists...Had six games of at least five assists...Made first career start in win over FDU (Nov. 27), collecting eight rebounds and four assists....Had career-high nine rebounds with seven assists in win over Hofstra (Nov. 29)...Scored 10 points in Big Ten Tournament win over Indiana (March 11)

2019-20 (FRESHMAN - Rutgers): Played in all 31 games off the bench, averaging 3.7 points and 2.5 rebounds on 54.0 percent shooting from the field... Was second on the team with 61 assists and had 12 steals and nine blocks ... Assist to turnover ratio of 2.17 ranked sixth among Big Ten qualified players.

SEASON STATS

| | , | | | | | | | | | | | | | | | | | | | |
|--------------|------------|----|--------|--------|------|----------|------|---------|-------|-----|------|------|-----|----|----|----|-----|-----|-----|-----|
| | | | | Tota | al | 3-Pointe | ers | Free ti | nrows | F | Rebo | unds | 5 | | | | | | | |
| Opponent | Date | GS | MIN | FG-FGA | PCT | 3FG-3FGA | PCT | FT-FTA | PCT | OFF | DEF | тот | AVG | PF | Α | то | BLK | STL | PTS | AVG |
| Bellarmine | 11/06/2023 | * | 33:35 | 3-4 | .750 | 1-2 | .500 | 2-2 | 1.000 | 2 | 6 | 8 | 8.0 | 2 | 7 | 3 | 0 | 0 | 9 | 9.0 |
| Northern Ky. | 11/09/2023 | * | 25:04 | 0-1 | .000 | 0-0 | .000 | 3-4 | .750 | 0 | 3 | 3 | 5.5 | 2 | 4 | 3 | 0 | 2 | 3 | 6.0 |
| Nevada | 11/12/2023 | * | 35:26 | 4-9 | .444 | 1-4 | .250 | 0-0 | .000 | 0 | 2 | 2 | 4.3 | 1 | 4 | 0 | 0 | 1 | 9 | 7.0 |
| vs Xavier | 11/17/2023 | * | 24:05 | 1-3 | .333 | 0-0 | .000 | 5-6 | .833 | 2 | 6 | 8 | 5.3 | 5 | 3 | 2 | 1 | 0 | 7 | 7.0 |
| Totals | | 4 | 118:10 | 8-17 | .471 | 2-6 | .333 | 10-12 | .833 | 4 | 17 | 21 | 5.3 | 10 | 18 | 8 | 1 | 3 | 28 | 7.0 |

Player Averages

| Games Played | Minutes/ game | Points/ game | FG Pct | 3FG Pct | FT Pct | Rebounds/ game | Assists/ game | Turnovers/ game | Assist/Turnover ratio | Steals/ game | Blocks/ game |
|-----------------|------------------|-----------------|--------|------------|--------|-------------------|------------------|--------------------|-----------------------|-----------------|-----------------|
| 4 | 29.5 | 7.0 | 47.1 | 33.3 | 83.3 | 5.3 | 4.5 | 2.0 | 2.3 | 0.8 | 0.3 |

CAREER STATS

| | | | | Field G | oals | 3-Poi | nt | F-Thro | ws | | Rebo | unds | | | | | | | Sco | ring |
|----------|-----------|--------|-----------|---------|------|----------|------|---------|------|-----|------|------|-----|-------|-----|-----|-----|-----|-----|------|
| SEASON | TEAM | GP-GS | MIN/AVG | FG-FGA | FG% | 3FG-3FGA | 3FG% | FT-FTA | FT% | OFF | DEF | TOT | AVG | PF-FO | Α | то | BLK | STL | PTS | AVG |
| 2019-20 | RU | 31-0 | 560/18.1 | 47-87 | .540 | 8-24 | .333 | 14-22 | .636 | 17 | 61 | 78 | 2.5 | 53-0 | 61 | 28 | 9 | 12 | 116 | 3.7 |
| 2020-21 | RU | 28-21 | 764/27.3 | 58-121 | .479 | 22-56 | .393 | 27-40 | .675 | 25 | 68 | 93 | 3.3 | 63-3 | 80 | 45 | 10 | 18 | 165 | 5.9 |
| 2021-22 | RU | 32-32 | 1028/32.1 | 112-256 | .438 | 26-75 | .347 | 38-49 | .776 | 38 | 94 | 132 | 4.1 | 75-1 | 169 | 83 | 8 | 36 | 288 | 9.0 |
| 2022-23 | RU | 30-28 | 971/32.4 | 91-219 | .416 | 20-54 | .370 | 47-65 | .723 | 31 | 78 | 109 | 3.6 | 64-3 | 147 | 60 | 8 | 46 | 249 | 8.3 |
| 2023-24 | UW | 4-4 | 118/29.5 | 8-17 | .471 | 2-6 | .333 | 10-12 | .833 | 4 | 17 | 21 | 5.3 | 10-1 | 18 | 8 | 1 | 3 | 28 | 7.0 |
| TOTAL FO | OR UW | 4-4 | 118/29.5 | 8-17 | .471 | 2-6 | .333 | 10-12 | .833 | 4 | 17 | 21 | 5.3 | 10-1 | 18 | 8 | 1 | 3 | 28 | 7.0 |
| TOTA | AL | 125-85 | 3442/27.5 | 316-700 | .451 | 78-215 | .363 | 136-188 | .723 | 115 | 318 | 433 | 3.5 | 265-8 | 475 | 224 | 36 | 115 | 846 | 6.8 |

| Statistic | Value | |
|--------------|-------|--|
| Points | 31 | at Northwestern 02/01/22 |
| Rebounds | 9 | vs Minnesota 01/19/20, vs Hofstra 11/29/20 |
| Assists | 13 | at Iowa 01/29/23 |
| Steals | 4 | 5 times |
| Blocks | 2 | vs FDU 11/27/20 |
| FG Made | 10 | at Northwestern 02/01/22 |
| FG Attempts | 13 | at Northwestern 02/01/22, at Purdue 01/02/23, at Northwestern 01/11/23 |
| 3FG Made | 4 | vs Maine 12/30/21 |
| 3FG Attempts | 6 | vs Indiana 03/11/21, vs Ohio St. 01/15/23 |
| FT Made | 9 | at Northwestern 02/01/22 |
| FT Attempts | 12 | vs Michigan St. 02/04/23 |











Will Landram 6-5 • Fr. • F Gig Harbor, Wash. 2023-24 (FRESHMAN): Made collegiate debut against Bellarmine (11/6/23)

HIGH SCHOOL: Two-time First-team all league...Second team all-state...led Gig Harbor to two league championships...four-time honor roll recipient

Personal: His father, Billy, played college basketball at San Jose State.

SEASON STATS

| | | | | Tota | al | 3-Pointe | ers | Free th | rows | Rek | ound | s | | | | | |
|------------|------------|----|-------|--------|------|----------|------|---------|------|--------|-------|-----|------|----|-------|-----|---------|
| Opponent | Date | GS | MIN | FG-FGA | PCT | 3FG-3FGA | PCT | FT-FTA | PCT | OFF DE | F TOT | AVG | PF A | то | BLK S | STL | PTS AVG |
| Bellarmine | 11/06/2023 | | 01:24 | 0-0 | .000 | 0-0 | .000 | 0-0 | .000 | 0 (| 0 0 | 0.0 | 0 0 | 0 | 0 | 0 | 0.0 |
| Totals | | 0 | 01:24 | 0-0 | .000 | 0-0 | .000 | 0-0 | .000 | 0 (| 0 | 0.0 | 0 0 | 0 | 0 | 0 | 0.0 |

Player Averages

| Games Played | Minutes/ game | Points/ game | FG Pct | 3FG Pct | FT Pct | Rebounds/ game | Assists/ game | Turnovers/ game | Assist/Turnover ratio | Steals/ game | Blocks/ game |
|-----------------|------------------|-----------------|-----------|------------|-----------|-------------------|------------------|--------------------|-----------------------|-----------------|-----------------|
| 1 | 1.4 | 0.0 | 0.0 | 0.0 | 0.0 | 0.0 | 0.0 | 0.0 | 0.0 | 0.0 | 0.0 |











Franck Kepnang 6-11 • Sr. • C Yaoundé, Cameroon

2023-24 (SENIOR): Nine points in season opener against Bellarmine (11/6/23) ... career-high 12 rebounds in win over Xavier (11/17/23)

2022-23 (JUNIOR): Came off the bench in eight games with one start before suffering a season-ending injury ... career day against North Florida (11/11/22), setting new personal bests for rebounds (11), field goals made (8) and field goal attempts (13) in 16-point effort ...

2021-22 (SOPHOMORE - Oregon): One of five Ducks to play in all 35 games, making five starts ... Averaged 4.7 points, 3.1 rebounds and 1.2 blocks in 14.5 minutes ... Career-high 17 points (7-9 FG) on 12/5 vs. ASU ... Grabbed a season-high nine rebounds twice on 2/24 in the win over UCLA, and in the first round NIT win over Utah State ... Blocked a season-high four shots three times, including the road win over No. 5 ranked USC ... Had at least one block in 23 games and one or more steal in eight games.

2020-21 (FRESHMAN - Oregon): Saw action in 17 games after joining the team at the end of the fall term ... Shot 67.9 percent from the field (19-of-28) ... Led Oregon in blocks nine times ... Best offensive game of the season came in the NCAA Sweet Sixteen game against USC, where he had eight points on 4-of-5 shooting ... Led Oregon with two blocks to go with four points in the NCAA Second Round win against Iowa ... Reclassified to join the 2020-21 team and enrolled in classes following the fall term.

HIGH SCHOOL: Prior to reclassifying, was ranked in the top 50 overall and among the top 10 for centers in the class of 2021 ... Rated No. 22 in the nation by ESPN (88 grade), No. 28 by Rivals and No. 42 by 247Sports (95 grade) ... Among centers, was ranked fourth nationally ESPN, fifth by Rivals and eighth by 247Sports ... Rated as the No. 3 player in Pennsylvania by 247Sports and No. 4 by ESPN ... Averaged 11 points, 10 rebounds and four blocks per game for Westtown High School (West Chester, Pa.) in 2019-20 ... Played for PSA Cardinals on the grassroots circuit.

SEASON STATS

| | | | | Tota | al | 3-Pointe | ers | Free th | rows | F | Rebo | unds | 5 | | | | | | | |
|--------------|------------|----|-------|--------|------|----------|------|---------|------|-----|------|------|-----|----|---|----|-----|-----|-----|-----|
| Opponent | Date | GS | MIN | FG-FGA | PCT | 3FG-3FGA | PCT | FT-FTA | PCT | OFF | DEF | тот | AVG | PF | Α | то | BLK | STL | PTS | AVG |
| Bellarmine | 11/06/2023 | | 12:15 | 4-5 | .800 | 0-0 | .000 | 1-2 | .500 | 0 | 3 | 3 | 3.0 | 1 | 0 | 2 | 0 | 0 | 9 | 9.0 |
| Northern Ky. | 11/09/2023 | | 08:24 | 1-3 | .333 | 0-1 | .000 | 0-0 | .000 | 0 | 1 | 1 | 2.0 | 4 | 0 | 2 | 2 | 0 | 2 | 5.5 |
| Nevada | 11/12/2023 | | 12:02 | 0-1 | .000 | 0-0 | .000 | 0-0 | .000 | 1 | 2 | 3 | 2.3 | 3 | 0 | 0 | 2 | 0 | 0 | 3.7 |
| vs Xavier | 11/17/2023 | * | 28:48 | 3-5 | .600 | 0-0 | .000 | 2-3 | .667 | 2 | 10 | 12 | 4.8 | 2 | 0 | 0 | 2 | 2 | 8 | 4.8 |
| Totals | | 1 | 61:29 | 8-14 | .571 | 0-1 | .000 | 3-5 | .600 | 3 | 16 | 19 | 4.8 | 10 | 0 | 4 | 6 | 2 | 19 | 4.8 |

Player Averages

| Games Played | Minutes/ game | Points/ game | FG Pct | 3FG Pct | FT Pct | Rebounds/ game | Assists/ game | Turnovers/ game | Assist/Turnover ratio | Steals/ game | Blocks/ game |
|-----------------|------------------|-----------------|--------|------------|--------|-------------------|------------------|--------------------|-----------------------|-----------------|-----------------|
| 4 | 15.4 | 4.8 | 57.1 | 0.0 | 60.0 | 4.8 | 0.0 | 1.0 | 0.0 | 0.5 | 1.5 |

CAREER STATS

| | | | | Field G | oals | 3-Poir | nt | F-Thr | ows | | Rebo | unds | ; | | | | | | Sco | ring |
|---------|--------|-------|----------|---------|------|----------|------|--------|------|-----|------|------|-----|-------|---|----|-----|-----|-----|------|
| SEASON | TEAM | GP-GS | MIN/AVG | FG-FGA | FG% | 3FG-3FGA | 3FG% | FT-FTA | FT% | OFF | DEF | TOT | AVG | PF-FO | Α | то | BLK | STL | PTS | AVG |
| 2020-21 | Oregon | 17-0 | 144/8.5 | 19-28 | .679 | 0-0 | .000 | 7-13 | .538 | 10 | 10 | 20 | 1.2 | 22-0 | 2 | 3 | 18 | 2 | 45 | 2.6 |
| 2021-22 | Oregon | 35-5 | 510/14.6 | 69-120 | .575 | 0-0 | .000 | 28-43 | .651 | 39 | 69 | 108 | 3.1 | 84-1 | 2 | 31 | 42 | 9 | 166 | 4.7 |
| 2022-23 | UW | 8-1 | 183/22.9 | 28-53 | .528 | 0-0 | .000 | 16-22 | .727 | 19 | 31 | 50 | 6.3 | 27-2 | 2 | 10 | 15 | 6 | 72 | 9.0 |
| 2023-24 | UW | 4-1 | 61/15.4 | 8-14 | .571 | 0-1 | .000 | 3-5 | .600 | 3 | 16 | 19 | 4.8 | 10-0 | 0 | 4 | 6 | 2 | 19 | 4.8 |
| TOTAL F | OR UW | 12-2 | 244/20.4 | 36-67 | .537 | 0-1 | .000 | 19-27 | .704 | 22 | 47 | 69 | 5.8 | 37-2 | 2 | 14 | 21 | 8 | 91 | 7.6 |
| тот | ΓAL | 64-7 | 899/14.0 | 124-215 | .577 | 0-1 | .000 | 54-83 | .651 | 71 | 126 | 197 | 3.1 | 143-3 | 6 | 48 | 81 | 19 | 302 | 4.7 |

| Single Game in | 90 | |
|----------------|-------|---|
| Statistic | Value | |
| Points | 17 | vs Arizona St. 12/05/21 |
| Rebounds | 12 | vs Xavier 11/17/23 |
| Assists | 1 | 6 times |
| Steals | 2 | vs Utah 01/01/22, vs Fresno St. 11/23/22, vs Xavier 11/17/23 |
| Blocks | 4 | at Southern California 01/15/22, vs Washington St. 02/14/22, vs Colorado 03/10/22 |
| FG Made | 8 | vs North Florida 11/11/22 |
| FG Attempts | 13 | vs North Florida 11/11/22 |
| 3FG Attempts | 1 | vs Northern Ky. 11/09/23 |
| FT Made | 4 | vs Seattle U 11/28/22, at Oregon St. 12/01/22 |
| FT Attempts | 5 | at Arizona St. 02/17/22 |









Moses Wood 6-8 • Gr. • F Reno, Nev.

2022-23 (SENIOR - Portland): All-WCC second team selection... averaged 15.3 points and 6.3 rebounds per game while shooting 45 percent from the field, 40 percent from three-point range and 84 percent at the foul line... his 18.0 points per game in conference play was sixth best in the league.. also was fifth in three-point percentage (.455), seventh in free throw percentage (.844) and blocked shots (0.8) and ninth in rebounding (6.3) during WCC action... recorded his 1,000th career point in a win versus San Diego on Jan. 19... double figures scoring in 22 games... recorded double doubles in wins over Portland State (15 pts, 11 rebs) and North Dakota (12 pts, 10 rebs)... matched career high with 28 points at San Francisco (2/23/23)... concluded UP career ranking sixth in career three-point percentage (.421), sixth in free throw percentage (.831) and ninth in threes made (144).

2021-22 (JUNIOR - Portland): All-WCC honorable mention selection... averaged 14.2 points per game (9th in the WCC) and was second on the team in rebounding (6.0)... team leader in blocked shots (20), threes made (69) and three-point percentage (.442)... ranked fifth in the WCC in free throw percentage (.824) and seventh in free throws made (103)... scored 20 or more points seven times... career high 28 points against San Diego (3/4/22) to lead the Pilots to a WCC Tournament victory.

2020-21 (SOPHOMORE - UNLV): Played in 27 games for the Runnin' Rebels with eight starts... tied for team lead in blocks per game ... scored then-career-high 17 points against St. Katherine, shooting 7-for-8 from the field with three three-pointers (1/12/21recorded four blocks against Mountain West Conference powerhouse San Diego State (3/3/21)

2019-20 (Redshirt - UNLV)

2018-19 (FRESHMAN - Tulane): Played in all 31 games for the Green Wave as a freshman with two starts... made 37.4 percent of his threes and 78.4 percent of his free throws... top bench scorer with 133 total points... put up 17 points against Memphis with six rebounds and three blocks... notched double-double with 15 points and 12 rebounds against East Carolina (2/23/19).

SEASON STATS

| | | | | Tota | al | 3-Pointe | ers | Free t | hrows | F | Rebo | unds | 5 | | | | | | | |
|--------------|------------|----|--------|--------|------|----------|------|--------|-------|-----|------|------|-----|----|---|------|-----|-----|-----|-----|
| Opponent | Date | GS | MIN | FG-FGA | PCT | 3FG-3FGA | PCT | FT-FTA | PCT | OFF | DEF | тот | AVG | PF | Α | TO I | BLK | STL | PTS | AVG |
| Bellarmine | 11/06/2023 | * | 29:38 | 3-9 | .333 | 1-4 | .250 | 0-0 | .000 | 1 | 4 | 5 | 5.0 | 2 | 2 | 1 | 2 | 2 | 7 | 7.0 |
| Northern Ky. | 11/09/2023 | * | 29:20 | 2-8 | .250 | 1-6 | .167 | 2-2 | 1.000 | 1 | 3 | 4 | 4.5 | 2 | 1 | 1 | 2 | 1 | 7 | 7.0 |
| Nevada | 11/12/2023 | * | 20:31 | 2-8 | .250 | 2-6 | .333 | 0-0 | .000 | 0 | 3 | 3 | 4.0 | 3 | 0 | 0 | 1 | 0 | 6 | 6.7 |
| vs Xavier | 11/17/2023 | * | 28:14 | 4-12 | .333 | 1-6 | .167 | 0-0 | .000 | 0 | 3 | 3 | 3.8 | 3 | 0 | 1 | 0 | 2 | 9 | 7.3 |
| Totals | | 4 | 107:43 | 11-37 | .297 | 5-22 | .227 | 2-2 | 1.000 | 2 | 13 | 15 | 3.8 | 10 | 3 | 3 | 5 | 5 | 29 | 7.3 |

Player Averages

| Games Played | Minutes/ game | Points/ game | FG Pct | 3FG Pct | FT Pct | Rebounds/ game | Assists/ game | Turnovers/ game | Assist/Turnover ratio | Steals/ game | Blocks/ game |
|-----------------|------------------|-----------------|--------|------------|--------|-------------------|------------------|--------------------|-----------------------|-----------------|-----------------|
| 4 | 26.9 | 7.3 | 29.7 | 22.7 | 100.0 | 3.8 | 0.8 | 0.8 | 1.0 | 1.3 | 1.3 |

CAREER STATS

| | - | | | Field G | oals | 3-Poir | nt | F-Thre | ows | | Rebo | unds | | | | | | | Sco | ring |
|---------|--------|--------|-----------|---------|------|----------|------|---------|-------|-----|------|------|-----|-------|-----|-----|-----|-----|------|------|
| SEASON | TEAM | GP-GS | MIN/AVG | FG-FGA | FG% | 3FG-3FGA | 3FG% | FT-FTA | FT% | OFF | DEF | TOT | AVG | PF-FO | Α | то | BLK | STL | PTS | AVG |
| 2018-19 | Tulane | 30-2 | 552/18.4 | 45-113 | .398 | 19-49 | .388 | 28-35 | .800 | 25 | 69 | 94 | 3.1 | 63-3 | 28 | 25 | 16 | 16 | 137 | 4.6 |
| 2020-21 | UNLV | 27-8 | 600/22.2 | 56-130 | .431 | 26-71 | .366 | 26-31 | .839 | 32 | 81 | 113 | 4.2 | 63-2 | 21 | 26 | 26 | 13 | 164 | 6.1 |
| 2021-22 | UP | 33-33 | 1057/32.0 | 148-311 | .476 | 69-156 | .442 | 103-125 | .824 | 37 | 162 | 199 | 6.0 | 74-1 | 64 | 79 | 20 | 25 | 468 | 14.2 |
| 2022-23 | UP | 29-29 | 958/33.0 | 135-301 | .449 | 75-186 | .403 | 99-118 | .839 | 37 | 146 | 183 | 6.3 | 81-2 | 53 | 57 | 17 | 15 | 444 | 15.3 |
| 2023-24 | UW | 4-4 | 108/26.9 | 11-37 | .297 | 5-22 | .227 | 2-2 | 1.000 | 2 | 13 | 15 | 3.8 | 10-0 | 3 | 3 | 5 | 5 | 29 | 7.3 |
| TOTAL F | OR UW | 4-4 | 108/26.9 | 11-37 | .297 | 5-22 | .227 | 2-2 | 1.000 | 2 | 13 | 15 | 3.8 | 10-0 | 3 | 3 | 5 | 5 | 29 | 7.3 |
| тот | AL | 123-76 | 3274/26.6 | 395-892 | .443 | 194-484 | .401 | 258-311 | .830 | 133 | 471 | 604 | 4.9 | 291-8 | 169 | 190 | 84 | 74 | 1242 | 10.1 |

| Siligle Gaille Higi | 13 | |
|---------------------|-------|--|
| Statistic | Value | |
| Points | 28 | vs San Diego 03/04/22, at San Francisco 02/23/23 |
| Rebounds | 15 | vs Willamette 11/11/21 |
| Assists | 6 | vs New Orleans 03/19/22, vs North Dakota 12/03/22, at San Diego 02/02/23 |
| Steals | 3 | vs UCF 01/23/19, at Santa Clara 02/26/22 |
| Blocks | 4 | vs San Diego St. 03/03/21, vs New Orleans 03/19/22 |
| FG Made | 10 | at San Francisco 02/23/23 |
| FG Attempts | 15 | 7 times |
| 3FG Made | 6 | at Pacific 02/25/23 |
| 3FG Attempts | 12 | at Pacific 02/25/23 |
| FT Made | 9 | vs Pacific 02/09/23 |
| FT Attempts | 12 | vs Pacific 02/09/23 |









Nehemie Kabeya 6-10 • Gr. • F Kinshasa, Congo

2022-23 (SENIOR - Carson-Newman): Graduated from Carson-Newman University (Tenn.) in May of 2023...Dean's List honoree...played seven games for the Eagles

2021-22 (Carson-Newman): Redshirted

2020-21 (JUNIOR - North Carolina Central University): In a CoVID-abbreviated season, played nine games with five starts, and averaged 9.7 minutes per game...totaled 10 points and 19 rebounds, and went 4-for-9 from the floor... pulled down a season-high five rebounds against Southern.

2019-20 (SOPHOMORE): Southern Idaho): Led the team inside with 7.4 rebounds and 0.8 blocks per game...Added 5.4 points per outing, while played 28 of 31 games with 27 starts in his sophomore year as a Golden Eagle... shot 42.1 percent from the floor and totaled 208 rebounds and 22 blocks... Collected four double-doubles along with five double-digit scoring games and eight double-figure rebounding performances... pulled down a career-high 15 rebounds at Scottsdale, and put in a career-high 14 points along with 13 boards in a big outing against Snow.

2018-19 (FRESHMAN - Western Texas): Started his collegiate career at Western Texas College where he played 20 games and started 10 as a freshman...Chipped in 98 rebounds, 67 points, and 16 blocks for the Westerners.

HIGH SCHOOL: Played high school ball at Rainier Beach High School in Seattle under head coach Mike Bethea.

SEASON STATS

| | | | | Tota | al | 3-Pointe | ers | Free th | rows | F | lebou | ınds | 5 | | | | | |
|------------|------------|----|-------|--------|------|----------|------|---------|------|-----|-------|------|-----|------|------|------------|-----|---------|
| Opponent | Date | GS | MIN | FG-FGA | PCT | 3FG-3FGA | PCT | FT-FTA | PCT | OFF | DEF 1 | ТОТ | AVG | PF / | A TO | BLK | STL | PTS AVG |
| Bellarmine | 11/06/2023 | | 01:24 | 0-0 | .000 | 0-0 | .000 | 0-0 | .000 | 0 | 1 | 1 | 1.0 | 0 |) (| 0 | 0 | 0.0 |
| Totals | | 0 | 01:24 | 0-0 | .000 | 0-0 | .000 | 0-0 | .000 | 0 | 1 | 1 | 1.0 | 0 (|) (| 0 | 0 | 0.0 |

Player Averages

| Games | Minutes/ | Points/ | FG | 3FG | FT | Rebounds/ | Assists/ | Turnovers/ | Assist/Turnover ratio | Steals/ | Blocks/ |
|--------|----------|---------|-----|-----|-----|-----------|----------|------------|-----------------------|---------|---------|
| Played | game | game | Pct | Pct | Pct | game | game | game | | game | game |
| 1 | 1.4 | 0.0 | 0.0 | 0.0 | 0.0 | 1.0 | 0.0 | 0.0 | 0.0 | 0.0 | 0.0 |

CAREER STATS

| | | | | Field G | ioals | 3-Poir | nt | F-Thr | ows | ı | Rebo | und | 5 | | | | | | Sco | ring |
|----------|-------|-------|---------|---------|-------|----------|------|--------|------|-----|------|-----|-----|-------|---|----|-----|-----|-----|------|
| SEASON | TEAM | GP-GS | MIN/AVG | FG-FGA | FG% | 3FG-3FGA | 3FG% | FT-FTA | FT% | OFF | DEF | тот | AVG | PF-FO | Α | то | BLK | STL | PTS | AVG |
| 2022-23 | C-N | 7-0 | 44/6.3 | 4-8 | .500 | 0-0 | .000 | 0-3 | .000 | 9 | 10 | 19 | 2.7 | 7-0 | 1 | 5 | 1 | 0 | 8 | 1.1 |
| 2023-24 | UW | 1-0 | 1/1.4 | 0-0 | .000 | 0-0 | .000 | 0-0 | .000 | 0 | 1 | 1 | 1.0 | 0-0 | 0 | 0 | 0 | 0 | 0 | 0.0 |
| TOTAL FO | OR UW | 1-0 | 1/1.4 | 0-0 | .000 | 0-0 | .000 | 0-0 | .000 | 0 | 1 | 1 | 1.0 | 0-0 | 0 | 0 | 0 | 0 | 0 | 0.0 |
| TOTA | \L | 8-0 | 45/5.7 | 4-8 | .500 | 0-0 | .000 | 0-3 | .000 | 9 | 11 | 20 | 2.5 | 7-0 | 1 | 5 | 1 | 0 | 8 | 1.0 |

| Single dunie riigiis | | |
|----------------------|-------|----------------------------|
| Statistic | Value | |
| Points | 4 | vs Tenn. Wesleyan 12/19/22 |
| Rebounds | 6 | vs Emory & Henry 02/22/23 |
| Assists | 1 | at Wingate 02/18/23 |
| Blocks | 1 | at Wingate 02/18/23 |
| FG Made | 2 | vs Tenn. Wesleyan 12/19/22 |
| FG Attempts | 3 | vs Tenn. Wesleyan 12/19/22 |
| FT Attempts | 2 | at Wingate 02/18/23 |









Anthony Holland 6-5 • Gr. • G Riverside, Calif.

2021-22 (JUNIOR - Fresno State): Appeared in 32 games ... Ranked third on the team averaging 9.6 points per game...Checked in second on the team with 6.2 rebounds per contest...Led Fresno State averaging 33.8 minutes per game...Tops on the team shooting 43.7 percent from three-point range...Hit 80.6 percent from the charity stripe...Added 1.5 assists per game, 32 steals and five blocks...Scored a season-best 22 at New Mexico (Jan. 25)...Tallied 14 double-digit contests...Grabbed a season-best 12 rebounds vs. San Jose State (March 9)

2020-21 (SOPHOMORE – Fresno State): Averaged 5.5 points and 4.7 rebounds per game, shooting 34.2 percent from the field...Played in 22 games (21 starts) and averaged 29.0 minutes per game in 2020-21...Recorded his first double-double with a season-best 15 points, 10 rebounds, six assists and no turnovers in Fresno State's 85-77 opening-round win over New Mexico during the 2021 MW Championship . . In Fresno State's two MW Tournament games in 2021, Holland played 39 of 40 minutes in each game and only had one turnover in those 78 minutes...Made a season-high four 3-pointers in Fresno State's 67-64 road win at Boise State (March 2, 2021)...Shot 81.8 percent from the free throw line.

2019-20 (FRESHMAN - Fresno State): Played in 29 games (seven starts) ... averaged 4.1 points and 4.6 rebounds per game ... logged a total of 697 minutes for an average of 24.0 minutes per game ... also had a 1.4 assist-to-turnover ratio ... scored a season-high 12 points with a season-best four made 3-point field goals and season-high four assists in 79-64 win over San Jose State (Jan. 4) ... collected a season-high 11 rebounds in 71-62 home win versus Air Force (Feb. 19)

High School:: Four-year letterman at Notre Dame High School (Riverside, Calif.) ... helped lead his team to a league, regional, and state championship ... averaged 15.5 points, seven rebounds, two assists and nearly two steals and a block per game in high school career, which included 1,940 career points in 125 games ... as a senior during the 2018-19 season, averaged 15.8 points, 6.4 rebounds, 2.5 assists, 1.7 steals and 1.7 blocks per game with a 2.1 assist-to-turnover ratio en route to all-state honors ... received the John R. Wooden Award in 2018 and 3A Player of the Year honors ... three-time all-state and three-time All-CIF honoree. All Time leader in points, rebounds, and made threes

SEASON STATS

| | , | - , | | | | | | | | | | | | | | | | | | |
|--------------|------------|-----|-------|--------|------|----------|------|---------|------|-----|------|-----|-----|----|---|----|-----|-------|-----|-----|
| | | | | Tota | al | 3-Pointe | ers | Free th | rows | I | Rebo | und | 5 | | | | | | | |
| Opponent | Date | GS | MIN | FG-FGA | PCT | 3FG-3FGA | PCT | FT-FTA | PCT | OFF | DEF. | гот | AVG | PF | Α | то | BLK | STL I | ۲Sد | AVG |
| Bellarmine | 11/06/2023 | | 18:58 | 1-2 | .500 | 1-2 | .500 | 0-0 | .000 | 0 | 3 | 3 | 3.0 | 0 | 2 | 0 | 1 | 2 | 3 | 3.0 |
| Northern Ky. | 11/09/2023 | | 07:08 | 0-1 | .000 | 0-1 | .000 | 0-0 | .000 | 0 | 1 | 1 | 2.0 | 2 | 1 | 0 | 0 | 0 | 0 | 1.5 |
| Nevada | 11/12/2023 | | 03:21 | 0-0 | .000 | 0-0 | .000 | 0-0 | .000 | 0 | 1 | 1 | 1.7 | 0 | 0 | 0 | 0 | 0 | 0 | 1.0 |
| vs Xavier | 11/17/2023 | | 06:07 | 0-2 | .000 | 0-2 | .000 | 0-0 | .000 | 0 | 0 | 0 | 1.3 | 1 | 0 | 0 | 0 | 0 | 0 | 0.8 |
| Totals | | 0 | 35:34 | 1-5 | .200 | 1-5 | .200 | 0-0 | .000 | 0 | 5 | 5 | 1.3 | 3 | 3 | 0 | 1 | 2 | 3 | 0.8 |

Player Averages

| Games Played | Minutes/ game | Points/ game | FG Pct | 3FG Pct | FT Pct | Rebounds/ game | Assists/ game | Turnovers/ game | Assist/Turnover ratio | Steals/ game | Blocks/ game |
|-----------------|------------------|-----------------|--------|------------|-----------|-------------------|------------------|--------------------|-----------------------|-----------------|-----------------|
| 4 | 8.9 | 0.8 | 20.0 | 20.0 | 0.0 | 1.3 | 0.8 | 0.0 | 3.0 | 0.5 | 0.3 |

CAREER STATS

| | | | | Field G | oals | 3-Poi | nt | F-Thro | ws | | Rebo | unds | | | | | | | Sco | ring |
|---------|--------|--------|-----------|---------|------|----------|------|---------|------|-----|------|------|-----|-------|-----|----|-----|-----|-----|------|
| SEASON | TEAM | GP-GS | MIN/AVG | FG-FGA | FG% | 3FG-3FGA | 3FG% | FT-FTA | FT% | OFF | DEF | TOT | AVG | PF-FO | Α | то | BLK | STL | PTS | AVG |
| 2019-20 | Fresno | 29-7 | 698/24.1 | 35-95 | .368 | 31-80 | .388 | 18-26 | .692 | 30 | 104 | 134 | 4.6 | 64-2 | 21 | 15 | 9 | 15 | 119 | 4.1 |
| 2020-21 | Fresno | 22-21 | 634/28.8 | 39-114 | .342 | 24-85 | .282 | 18-22 | .818 | 28 | 76 | 104 | 4.7 | 56-1 | 22 | 15 | 10 | 19 | 120 | 5.5 |
| 2021-22 | Fresno | 32-32 | 1079/33.7 | 102-218 | .468 | 52-119 | .437 | 50-62 | .806 | 46 | 152 | 198 | 6.2 | 64-0 | 48 | 20 | 5 | 32 | 306 | 9.6 |
| 2022-23 | Fresno | 30-29 | 924/30.8 | 65-155 | .419 | 48-124 | .387 | 25-34 | .735 | 33 | 95 | 128 | 4.3 | 69-2 | 31 | 25 | 5 | 22 | 203 | 6.8 |
| 2023-24 | UW | 4-0 | 36/8.9 | 1-5 | .200 | 1-5 | .200 | 0-0 | .000 | 0 | 5 | 5 | 1.3 | 3-0 | 3 | 0 | 1 | 2 | 3 | 0.8 |
| TOTAL F | OR UW | 4-0 | 36/8.9 | 1-5 | .200 | 1-5 | .200 | 0-0 | .000 | 0 | 5 | 5 | 1.3 | 3-0 | 3 | 0 | 1 | 2 | 3 | 0.8 |
| тот | AL | 117-89 | 3371/28.8 | 242-587 | .412 | 156-413 | .378 | 111-144 | .771 | 137 | 432 | 569 | 4.9 | 256-5 | 125 | 75 | 30 | 90 | 751 | 6.4 |

| Statistic | Value | |
|--------------|-------|--|
| Points | 22 | at New Mexico 01/25/22 |
| Rebounds | 12 | at Colorado St. 02/11/22, vs San Jose St. 03/09/22 |
| Assists | 6 | vs New Mexico 03/10/21 |
| Steals | 3 | 6 times |
| Blocks | 3 | vs Wyoming 01/02/21 |
| FG Made | 8 | vs San Jose St. 01/11/22 |
| FG Attempts | 13 | at UNLV 02/24/21, at New Mexico 01/25/22 |
| 3FG Made | 6 | at San Jose St. 01/10/23 |
| 3FG Attempts | 10 | at San Jose St. 01/10/23 |
| FT Made | 7 | at New Mexico 01/25/22 |
| FT Attempts | 9 | at New Mexico 01/25/22 |











Wilhelm Breidenbach 6-10 • Jr. • F Rancho Santa Margarita, Calif.

2023-24 (JUNIOR): Three points and eight rebounds in Huskies debut (11/6/23)

2022-23 (SOPHOMORE - Nebraska): Academic All-Big Ten honoree...Nebraska fall Scholar-Athlete Honor Roll...Was one of only three Huskers to play in all 32 games, averaging 3.6 points and 2.7 rebounds per game...He ranked third on the team in blocked shots (10) and offensive rebounds (24) while averaging 12.8 minute per contest...reached double figures four times, including a team-high 13 points and five rebounds at Kansas State on Dec. 17...opened the year by setting then-career highs in points (nine), rebounds (seven) and assists (three) against Maine on Nov. 7...He reached double figures for the first time in his career against Arkansas-Pine Bluff on Nov. 20, finishing with 10 first-half points on 4-of-5 shooting...also matched his career high with seven boards in consecutive games against Queens and Iowa...had 10 points and four boards at Michigan State on Jan. 3 and 11 points, including a pair of 3-pointers against Illinois on Jan. 10.

2021-22 (FRESHMAN - Nebraska): Played in NU's first 10 games and was NU's first big man off the bench before suffering a season-ending injury against Michigan on Dec. 7... Recorded career highs in both steals (five) and rebounds (five) in a season-high 21 minutes of work against South

HIGH SCHOOL: Breidenbach played for national power Mater Dei High School and legendary Coach Gary McKnight. A four-star prospect, Breidenbach was ranked No. 75 in the ESPN100. Breidenbach averaged 15.5 points, 7.0 rebounds and 2.8 assists per game in 21 contests, leading Mater Dei to a 24-0 start. He tallied four double-doubles and six games with at least 20 points. The No. 12 center nationally by ESPN in the class of 2021, he averaged 11.9 points and 8.0 rebounds per game in 2019-20, as Mater Dei went 25-8 and reached the CIF Open Division Regional semifinals. Breidenbach was a four-year starter at Mater Dei, totaling 1,293 points, 764 rebounds and 193 assists in his career. He played his AAU ball with Team Why Not on the EYBL circuit, helping the team to a runner-up finish in the 2019 Peach Jam. Breidenbach also carried close to a 4.0

SEASON STATS

| | | | | Tot | al | 3-Point | ers | Free th | rows | | Rebo | unds | 5 | | | | | | | |
|--------------|------------|----|-------|--------|-------|----------|-------|---------|------|-----|------|------|-----|----|---|----|-----|-----|-----|-----|
| Opponent | Date | GS | MIN | FG-FGA | PCT | 3FG-3FGA | PCT | FT-FTA | PCT | OFF | DEF | тот | AVG | PF | Α | то | BLK | STL | PTS | AVG |
| Bellarmine | 11/06/2023 | * | 20:40 | 1-2 | .500 | 0-0 | .000 | 1-2 | .500 | 1 | 7 | 8 | 8.0 | 2 | 0 | 2 | 1 | 0 | 3 | 3.0 |
| Northern Ky. | 11/09/2023 | * | 21:55 | 3-4 | .750 | 1-1 | 1.000 | 0-0 | .000 | 2 | 3 | 5 | 6.5 | 2 | 1 | 1 | 0 | 0 | 7 | 5.0 |
| Nevada | 11/12/2023 | | 12:49 | 3-5 | .600 | 0-1 | .000 | 1-2 | .500 | 1 | 3 | 4 | 5.7 | 0 | 0 | 0 | 0 | 1 | 7 | 5.7 |
| vs Xavier | 11/17/2023 | | 06:37 | 1-1 | 1.000 | 0-0 | .000 | 0-0 | .000 | 1 | 1 | 2 | 4.8 | 1 | 0 | 0 | 0 | 0 | 2 | 4.8 |
| Totals | | 2 | 62:01 | 8-12 | .667 | 1-2 | .500 | 2-4 | .500 | 5 | 14 | 19 | 4.8 | 5 | 1 | 3 | 1 | 1 | 19 | 4.8 |

Player Averages

| _ | | | | | | | | | | | |
|-----------------|------------------|-----------------|--------|------------|--------|-------------------|------------------|--------------------|-----------------------|-----------------|-----------------|
| Games Played | Minutes/ game | Points/ game | FG Pct | 3FG Pct | FT Pct | Rebounds/ game | Assists/ game | Turnovers/ game | Assist/Turnover ratio | Steals/ game | Blocks/ game |
| 4 | 15.5 | 4.8 | 66.7 | 50.0 | 50.0 | 4.8 | 0.3 | 0.8 | 0.3 | 0.3 | 0.3 |

CAREER STATS

| | | | | Field G | ioals | 3-Poi | nt | F-Thr | ows | | Rebo | ounds | ; | | | | | | Sco | ring |
|----------|------|-------|----------|---------|-------|----------|------|--------|------|-----|------|-------|-----|-------|----|----|-----|-----|-----|------|
| SEASON | TEAM | GP-GS | MIN/AVG | FG-FGA | FG% | 3FG-3FGA | 3FG% | FT-FTA | FT% | OFF | DEF | TOT | AVG | PF-FO | Α | то | BLK | STL | PTS | AVG |
| 2021-22 | Nebr | 10-0 | 157/15.7 | 14-39 | .359 | 3-20 | .150 | 6-12 | .500 | 7 | 20 | 27 | 2.7 | 33-2 | 6 | 7 | 6 | 10 | 37 | 3.7 |
| 2022-23 | Nebr | 32-2 | 409/12.8 | 47-122 | .385 | 11-47 | .234 | 11-18 | .611 | 24 | 61 | 85 | 2.7 | 62-0 | 15 | 25 | 10 | 6 | 116 | 3.6 |
| 2023-24 | UW | 4-2 | 62/15.5 | 8-12 | .667 | 1-2 | .500 | 2-4 | .500 | 5 | 14 | 19 | 4.8 | 5-0 | 1 | 3 | 1 | 1 | 19 | 4.8 |
| TOTAL FO | R UW | 4-2 | 62/15.5 | 8-12 | .667 | 1-2 | .500 | 2-4 | .500 | 5 | 14 | 19 | 4.8 | 5-0 | 1 | 3 | 1 | 1 | 19 | 4.8 |
| TOTA | L | 46-4 | 628/13.7 | 69-173 | .399 | 15-69 | .217 | 19-34 | .559 | 36 | 95 | 131 | 2.8 | 100-2 | 22 | 35 | 17 | 17 | 172 | 3.7 |

| Statistic | Value | |
|--------------|-------|---|
| Points | 13 | at Kansas St. 12/17/22 |
| Rebounds | 8 | vs Bellarmine 11/06/23 |
| Assists | 4 | vs Boston College 11/30/22 |
| Steals | 5 | vs South Dakota 11/27/21 |
| Blocks | 2 | vs Creighton 11/16/21, vs Iowa 12/29/22, at Purdue 01/13/23 |
| FG Made | 5 | at Kansas St. 12/17/22 |
| FG Attempts | 9 | at Kansas St. 12/17/22 |
| 3FG Made | 2 | vs Idaho St. 11/19/21, vs Illinois 01/10/23 |
| 3FG Attempts | 5 | vs Idaho St. 11/19/21 |
| FT Made | 3 | vs South Dakota 11/27/21 |
| FT Attempts | 5 | vs South Dakota 11/27/21 |









Christian King 6-8 • Fr. • F Kirkland, Wash.

2023-24: Has not seen game action

HIGH SCHOOL: Team captain at Seattle Prep, earning first-team all-state honors and first-team all-metro honors.

Personal: He is the son of Rich King, who was selected by the Seattle Supersonics 14th overall in the 1991 NBA Draft after playing collegiately at Nebraska.



Sam Slutske 6-2 • So. • G Santa Monica, Calif. 2022-23 (FRESHMAN): Made collegiate debut against Idaho State (12/17/22) ... saw action in two games

HIGH SCHOOL: Played at Crossroads High School in Santa Monica, Calif.

SEASON STATS

| | | | | Tota | al | 3-Pointe | ers | Free th | rows | R | ebou | nds | 5 | | | | | | | |
|------------|------------|----|-------|--------|------|----------|------|---------|------|-------|-------|-----|-----|----|---|------|-----|-----|--------|---|
| Opponent | Date | GS | MIN | FG-FGA | PCT | 3FG-3FGA | PCT | FT-FTA | PCT | OFF I | DEF T | ОТ | AVG | PF | Α | TO I | BLK | STL | PTS AV | G |
| Bellarmine | 11/06/2023 | | 01:24 | 0-0 | .000 | 0-0 | .000 | 0-0 | .000 | 0 | 0 | 0 | 0.0 | 0 | 0 | 0 | 0 | 0 | 0 0. | 0 |
| Totals | | 0 | 01:24 | 0-0 | .000 | 0-0 | .000 | 0-0 | .000 | 0 | 0 | 0 | 0.0 | 0 | 0 | 0 | 0 | 0 | 0 0. | 0 |

Player Averages

| Games Played | Minutes/ game | Points/ game | FG Pct | 3FG Pct | FT Pct | Rebounds/ game | Assists/ game | Turnovers/ game | Assist/Turnover ratio | Steals/ game | Blocks/ game |
|-----------------|------------------|-----------------|-----------|------------|-----------|-------------------|------------------|--------------------|-----------------------|-----------------|-----------------|
| 1 | 1.4 | 0.0 | 0.0 | 0.0 | 0.0 | 0.0 | 0.0 | 0.0 | 0.0 | 0.0 | 0.0 |

CAREER STATS

| | | | | Field G | oals | 3-Poi | nt | F-Thr | ows | F | Rebo | unds | 5 | | | | | | Sco | ring |
|---------|------|-------|---------|---------|------|----------|------|--------|------|-----|------|------|-----|-------|---|----|-----|-----|-----|------|
| SEASON | TEAM | GP-GS | MIN/AVG | FG-FGA | FG% | 3FG-3FGA | 3FG% | FT-FTA | FT% | OFF | DEF | тот | AVG | PF-FO | Α | то | BLK | STL | PTS | AVG |
| 2022-23 | UW | 2-0 | 1/0.6 | 0-0 | .000 | 0-0 | .000 | 0-0 | .000 | 0 | 0 | 0 | 0.0 | 0-0 | 0 | 0 | 0 | 0 | 0 | 0.0 |
| 2023-24 | UW | 1-0 | 1/1.4 | 0-0 | .000 | 0-0 | .000 | 0-0 | .000 | 0 | 0 | 0 | 0.0 | 0-0 | 0 | 0 | 0 | 0 | 0 | 0.0 |
| TOTA | ۱L | 3-0 | 3/0.8 | 0-0 | .000 | 0-0 | .000 | 0-0 | .000 | 0 | 0 | 0 | 0.0 | 0-0 | 0 | 0 | 0 | 0 | 0 | 0.0 |











Braxton Meah 7-1 • Sr. • C Fresno, Calif.

2022-23 (JUNIOR): Named to Pac-12 All-Defensive Team after averaging 1.6 blocks per game which ranked in the league's top-10 ... league-leading 70.6% shooting ... Started all 31 games he played, making his first collegiate start in the opener against Weber State (11/7/22) ... then career-high 18 points against Seattle U (11/28/22) on 7-for-7 shooting, becoming the first Husky to make all seven field goal attempts in a game since Marquese Chriss in 2016 ... career-high six blocks against Cal Poly (12/13/22) ... career-high 21 points against Stanford (1/12/23) to go with 9 rebounds and 5 blocks ... career-high 12 rebounds in first career double-double at Colorado (1/19/23) ... three games with five or more blocks

2021-22 (SOPHOMORE - Fresno State): Saw action in 32 games ... averaged 2.2 points and 2.2 rebounds ... career-high 14 points against Youngstown State (3/23/22) ... career-high eight rebounds against San Diego State (3/3/22)

2020-21 (FRESHMAN - Fresno State): Played in 23 games and averaged 9.5 minutes per game ... Averaged 2.8 points and 2.3 rebounds per game while shooting 65.0 percent (26-for-40) from the field in 2020-21 ... Scored a season-high 10 points on 4-for-6 shooting (66.7 percent) in Fresno State's series finale at Air Force (Feb. 13, 2021).

HIGH SCHOOL: Played for San Joaquin Memorial as a junior during the 2018-19 season ... averaged a double-double with 11.3 points, 10.1 rebounds and 3.0 blocks per game, while helping lead the Panthers to a 22-11 record and the Central Section Division II title ... played with teammate Jalen Green, who was a 2020 NBA G-League select team signee, during that 2018-19 season in Fresno ... played two seasons at Layton (Utah) Christian Academy before transferring to San Joaquin Memorial ... did not play at SJM during what would have been his senior season (2019-20) because he started his high school eligibility clock by enrolling while still junior-high age, which is allowed in the state of Utah ... finished his high school coursework enrolled at Middlebrooks Academy.

Personal: Born in Layton, Utah ... parents are Natalie and Ray Meah ... has two younger brothers: Peyton and Gage ... favorite athlete is Kevin

SEASON STATS

| | | | | Tota | al | 3-Pointe | ers | Free th | rows | I | Rebo | unds | 5 | | | | | | | |
|--------------|------------|----|-------|--------|------|----------|------|---------|------|-----|------|------|-----|----|---|----|-----|-----|-------|-----|
| Opponent | Date | GS | MIN | FG-FGA | PCT | 3FG-3FGA | PCT | FT-FTA | PCT | OFF | DEF | тот | AVG | PF | Α | то | BLK | STL | PTS / | AVG |
| Bellarmine | 11/06/2023 | | 01:09 | 0-0 | .000 | 0-0 | .000 | 0-0 | .000 | 0 | 1 | 1 | 1.0 | 2 | 0 | 3 | 0 | 0 | 0 | 0.0 |
| Northern Ky. | 11/09/2023 | | 09:17 | 1-3 | .333 | 0-0 | .000 | 2-4 | .500 | 2 | 3 | 5 | 3.0 | 3 | 0 | 0 | 2 | 0 | 4 | 2.0 |
| Nevada | 11/12/2023 | * | 11:46 | 2-3 | .667 | 0-0 | .000 | 1-6 | .167 | 3 | 1 | 4 | 3.3 | 3 | 0 | 1 | 0 | 0 | 5 | 3.0 |
| vs Xavier | 11/17/2023 | | 03:04 | 0-0 | .000 | 0-0 | .000 | 0-0 | .000 | 0 | 1 | 1 | 2.8 | 0 | 0 | 0 | 0 | 1 | 0 | 2.3 |
| Totals | | 1 | 25:16 | 3-6 | .500 | 0-0 | .000 | 3-10 | .300 | 5 | 6 | 11 | 2.8 | 8 | 0 | 4 | 2 | 1 | 9 | 2.3 |

Player Averages

| Games Played | Minutes/ game | Points/ game | FG Pct | 3FG Pct | FT Pct | Rebounds/ game | Assists/ game | Turnovers/ game | Assist/Turnover ratio | Steals/ game | Blocks/ game |
|-----------------|------------------|-----------------|--------|------------|--------|-------------------|------------------|--------------------|-----------------------|-----------------|-----------------|
| 4 | 6.3 | 2.3 | 50.0 | 0.0 | 30.0 | 2.8 | 0.0 | 1.0 | 0.0 | 0.3 | 0.5 |

CAREER STATS

| | | | | Field G | oals | 3-Poir | nt | F-Thre | ows | | Rebo | unds | | | | | | | Scor | ring |
|---------|--------|-------|-----------|---------|------|----------|------|--------|------|-----|------|------|-----|-------|----|----|-----|-----|------|------|
| SEASON | TEAM | GP-GS | MIN/AVG | FG-FGA | FG% | 3FG-3FGA | 3FG% | FT-FTA | FT% | OFF | DEF | TOT | AVG | PF-FO | Α | то | BLK | STL | PTS | AVG |
| 2020-21 | Fresno | 23-0 | 219/9.5 | 26-40 | .650 | 0-0 | .000 | 12-29 | .414 | 26 | 26 | 52 | 2.3 | 34-1 | 2 | 8 | 11 | 4 | 64 | 2.8 |
| 2021-22 | Fresno | 32-0 | 258/8.1 | 29-37 | .784 | 0-0 | .000 | 13-29 | .448 | 17 | 53 | 70 | 2.2 | 40-0 | 2 | 23 | 13 | 2 | 71 | 2.2 |
| 2022-23 | UW | 31-31 | 846/27.3 | 108-153 | .706 | 0-0 | .000 | 58-84 | .690 | 72 | 150 | 222 | 7.2 | 89-4 | 18 | 47 | 50 | 15 | 274 | 8.8 |
| 2023-24 | UW | 4-1 | 25/6.3 | 3-6 | .500 | 0-0 | .000 | 3-10 | .300 | 5 | 6 | 11 | 2.8 | 8-0 | 0 | 4 | 2 | 1 | 9 | 2.3 |
| TOTAL F | OR UW | 35-32 | 871/24.9 | 111-159 | .698 | 0-0 | .000 | 61-94 | .649 | 77 | 156 | 233 | 6.7 | 97-4 | 18 | 51 | 52 | 16 | 283 | 8.1 |
| тот | AL | 90-32 | 1348/15.0 | 166-236 | .703 | 0-0 | .000 | 86-152 | .566 | 120 | 235 | 355 | 3.9 | 171-5 | 22 | 82 | 76 | 22 | 418 | 4.6 |

| Statistic | Value | |
|-------------|-------|--|
| Points | 21 | vs Stanford 01/12/23 |
| Rebounds | 12 | at Colorado 01/19/23 |
| Assists | 3 | vs Southern California 12/30/22, at Arizona 01/05/23, vs California 01/14/23 |
| Steals | 2 | 4 times |
| Blocks | 6 | vs Cal Poly 12/13/22 |
| FG Made | 9 | vs UCLA 01/01/23 |
| FG Attempts | 10 | vs UCLA 01/01/23, vs Stanford 01/12/23 |
| FT Made | 5 | vs Cal Poly 12/13/22, vs Stanford 01/12/23 |
| FT Attempts | 7 | vs Cal Poly 12/13/22 |













6-8 • So. • F Lagos, Nigeria

2023-24: Has not seen game action

2022-23 (SOPHOMORE): Redshirted due to injury

2021-22 (FRESHMAN): Saw action in four games, making collegiate debut against Northern Arizona (11/11/21) tallying first career block and first career steal ... scored first collegiate points with a three-pointer against Nevada (11/24/21)

BEFORE WASHINGTON: Ariyibi is originally from Nigeria and is a product of the NBA Africa Academy ... has a 6-11 wingspan is the first international recruit for Coach Hopkins ... MVP of the 2019 Basketball without Borders Tournament in Senegal,

| | CAREER STATS | | | | | | | | | | | | | | | | | | | |
|---|--------------|-------------|---------|---------|------|----------|------|----------|------|-----|-----|-----|-----|-------|---|---------|-----|-----|-----|-----|
| | | Field Goals | | 3-Point | | F-Throws | | Rebounds | | | | | | | | Scoring | | | | |
| | SEASON TEAM | GP-GS | MIN/AVG | FG-FGA | FG% | 3FG-3FGA | 3FG% | FT-FTA | FT% | OFF | DEF | тот | AVG | PF-FO | Α | то | BLK | STL | PTS | AVG |
| ſ | 2021-22 UW | 4-0 | 11/2.7 | 1-2 | .500 | 1-2 | .500 | 0-0 | .000 | 0 | 0 | 0 | 0.0 | 1-0 | 0 | 3 | 1 | 2 | 3 | 0.8 |
| | TOTAL | 4-0 | 11/2.7 | 1-2 | .500 | 1-2 | .500 | 0-0 | .000 | 0 | 0 | 0 | 0.0 | 1-0 | 0 | 3 | 1 | 2 | 3 | 0.8 |

| Jingle dame mgm | | |
|-----------------|-------|--|
| Statistic | Value | |
| Points | 3 | vs Nevada 11/24/21 |
| Steals | 1 | vs Northern Ariz. 11/11/21, vs Nevada 11/24/21 |
| Blocks | 1 | vs Northern Ariz. 11/11/21 |
| FG Made | 1 | vs Nevada 11/24/21 |
| FG Attempts | 1 | vs Northern Ariz. 11/11/21, vs Nevada 11/24/21 |
| 3FG Made | 1 | vs Nevada 11/24/21 |
| 3FG Attempts | 1 | vs Northern Ariz. 11/11/21, vs Nevada 11/24/21 |



