# SAN DIEGO STATE BASKETBALL

15 NCAA Tournament Appearances (10 times in last 14 years) • Record 16-Time Mountain West Conference Champion Contact: Richard Stern, Assistant Athletic Director - Media Relations (e-mail: rstern@sdsu.edu)

## LIVE COVERAGE

TV/Stream: CBS Rich Waltz (play-by-play) Clark Kellogg (analyst) Scott Brandwein (producer)



## Aztec Radio Network: San Diego Sports 760

(pregame starts at 12:30 p.m. PT) Ted Leitner (play-by-play) Jon Schaeffer (pre, half, post)



Live Stats: GoAztecs.com

## SiriusXM: Channel 390 SiriusXM App: Channel 980

## SCHEDULE / RESULTS

Record: 12-2 | Home: 7-0, Away: 2-2, Neutral: 3-0 MW Record: 1-0 | Home: 1-0, Away: 0-0

Date	SDSU	Opp.	Opponent (TV/Stream)	Time/Results
N.6			CAL STATE FULLERTON (FS1)	
N.10	17/15		at Brigham Young (ESPN+)	
N.14	rv/rv		LONG BEACH STATE (YurView)	W, 88-76
<u>N.17</u>	rv/rv	rv/rv	^vs. Saint Mary's (ESPN+)	W, 79-54
<u>N.19</u>	rv/rv		^vs. Washington (ESPN2)	ot-W, 100-97
N.25	rv/rv		#vs. California (MWN)	
<u>N.27</u>	rv/rv		POINT LOMA NAZARENE (YurView	
D.1	rv/rv		at UC San Diego (ESPN+)	W, 63-62
D.5	25/rv		at Grand Canyon (ESPNU)	
D.9	25/rv		UC IRVINE (FS1)	
D.19	rv/rv		SAINT KATHERINE (YurView)	
D.21	rv/rv		STANFORD (CBSSN)	
D.29	rv/rv	13/16	at Gonzaga (ESPN2)	•
J.3	rv/rv		*FRESNO STATE (FS1)	
J.6	rv/rv		*UNLV (CBS)	
J.9			*at San Jose State (CBSSN)	
J.13			*at New Mexico (CBS)	•
J.17			*NEVADA (CBSSN)	
J.20			*at Boise State (CBS)	
J.23			*WYOMING (CBSSN)	
J.30			*at Colorado State (CBSSN)	
F.3			*UTAH STATE (Fox)	•
F.6			*at Air Force (FS1)	
F.9			*at Nevada (CBSSN)	•
F.13			*COLORADO STATE (CBSSN)	
F.16			*NEW MEXICO (FS1)	
F.20			*at Utah State (CBSSN)	
F.24			*at Fresno State (CBSSN)	
F.27			*SAN JOSE STATE (CBSSN)	•
M.5			*at UNLV (CBSSN)	•
M.8			*BOISE STATE (FS1)	
<u>M.14</u>			+MWT Quarterfinal (CBSSN)	
M.15			+MWT Semifinal (CBSSN)	
M.16			+MWT Championship (CBS)	
∧ Contin	ontal Tiroc	Main Evon	t (las Vogas Nov.)	

^ - Continental Tires Main Event (Las Vegas, Nev.) # - SoCal Showcase (San Juan Capistrano, Calif.)

\* - Mountain West Game. + - MW Tournament (Thomas & Mack Center, Las Vegas Nev.)

## GAME 15 - ALS AWARENESS GAME

rv/rv SAN DIEGO STATE AZTECS (12-2, 1-0 MW) vs. UNLV RUNNIN REBELS (7-5, 0-0 MW)

Saturday, January 6 • 1 p.m. PT/1:10 p.m. PT (tip) • Steve Fisher Court at Viejas Arena • San Diego, Calif.



## Head Coach: Brian Dutcher Career Record: 163-49 (7th Season) Record at San Diego State: Same Record vs. UNLV: 10-2

SAN DIEGO STATE

## Hea



## SERIES INFORMATION

- **OFF THE BOUNCE** (through the games of January 3) • Coming off its second worst beating of Fresno State in the 127-game series, a 27-point destruction of the Bulldogs, San Diego State looks to go 2-0 in Mountain West play when it hosts UNLV on Saturday afternoon at 1 p.m. PT at Steve Fisher Court at Viejas Arena.
- The Aztecs and Runnin Rebels are meeting for the 80th time, with SDSU owning a 42-37 advantage in the all-time series. (complete list of results between San Diego State and UNLV are listed in the columns on page 4 and 5)
- Since the start of the 2019-20 season, SDSU has a 34-4 record in Mountain West home games and enters the game with a seven-game win streak against conference opponents at Steve Fisher Court.
- Series: San Diego State leads, 42-37/5 gm. win streak

   Home (Viejas Arena)
   19-13 (16-7)

   Away (Thomas & Mack)
   22-22 (21-16)

   Neutral
   1-2

   SDSU as Top 25 Team
   10-3 (H: 4-2, A: 6-1)

   vs. Top 25 UNLV Team
   2-7 (H: 2-2, A: 0-3, N: 0-2)

   MWC Era
   San Diego State leads, 38-20

   Dutcher vs. UNLV
   10-2 (H: 4-1, A: 6-1)
- Once again San Diego State's metrics rank among the best in the nation. Through the games of January 3, the Aztecs were ranked No. 21 in the NET, No. 26 in T-Rank, No. 21 in Kenpom, No. 18 in KPI and No. 42 in BPI. San Diego State RPI strength of schedule is No. 5 and its strength of record is No. 13.
- The Aztecs are among the elite programs when it comes to winning, including on their home floor. Since the start of the 2019-20 season, SDSU's 63-5 (.926) home record is the fifth best in the nation and is 34-4 (.895) in conference home games in that time frame, the best in the Mountain West. In addition, since the start of the 2009-10 campaign, the Aztecs are 206-25 (.892) in home contests, No. 5 nationally, and 108-15 in league games, tops among Mountain West programs.
- The Aztecs are among the elite programs in the country and that includes winning on their opponent's floor. Since the beginning of the 2009-10 campaign, SDSU has the fifth best road record in the nation, 103-61 (62.8 percent). Since the start of the 2019-20 campaign, SDSU has lost just 11 times in 43 road games (32-11, 74.4 percent), which is tied for the second fewest in the nation trailing only Gonzaga (5 losses) and tied with Baylor (11 losses) in that time frame.
- The last time out, San Diego State defeated Fresno State 74-47 at Steve Fisher Court at Viejas Arena in each team's 2023-34 Mountain West opener. The 27-victory was the second worst beating the Aztecs have handed the Bulldogs in the 127-game series. It was SDSU's ninth straight win against Fresno State.
- It took 10:34 for the Aztecs to score 23 points against Fresno State on Wednesday, compared to the 23 points it totaled by halftime in the last matchup between the program (Feb. 15, 2023).
- In shooting 52.6 percent from the floor against Fresno State, its second consecutive game at 50 percent or higher, SDSU improved, under Brian Dutcher, to 56-1 and has won 44 straight when it is successful on at least half its field goal attempts.
- Junior wing Reese Waters has been named the Mountain West Conference Player of the Week and included on the USBWA's Oscar Robertson National Team of the Week for his 22 point, 5 rebound, 2 assist, and 2 steal effort without a turnover in the Aztecs' 84-74 victory at No. 13/16 Gonzaga (12/29).
- SDSU is 135-9 the last 144 times it has shot better than its opponent and the Aztecs have won 30 straight games when scoring between 80-89 points.
- San Diego State, which won both the 2022-23 Mountain West regular season and tournament titles and reached the league tournament

## **A UNICORN**

Below is a list of men's basketball players who, in the history of the NCAA Tournament, have scored the game-winning basket in the Final Four, with his team trailing.

Rk.	Player	Yr.	Time Left
1.	Lamont Butler	2023	0.0 secs

## **CLASS OF THE MW**

R

The most men's basketball championships (regular season & tournament) won by current Mountain West teams.

Rk.	Team	Titles	Rk.
1.	San Diego State	16	1.
2.	New Mexico	8	2.
3.	UNLV	4	3.
4.	Boise State	3	4.
	Nevada	3	5.
	Utah State	3	6.
	Wyoming	3	7.
8.	Air Force	1	8.
	Colorado State	1	9.
	Fresno State	1	10.
			11.

## **MW HOME RECORDS**

Below are the home records in MW games since the start of the 2009-10 campaign, or since a school joined the conference.

Rk.	Team	W	L	Pct.
1.	San Diego State	108	15	.878
2.	Boise State ('11-12)	82	24	.774
3.	Utah State ('13-14)	65	26	.714
4.	New Mexico	79	33	.705
5.	Nevada ('12-13)	68	30	.694
6.	Colorado State	81	41	.664
7.	UNLV	77	44	.636
8.	Fresno State ('12-13)	59	40	.596
9.	Wyoming	61	59	.508
10.	Air Force	50	73	.407
11.	San Jose State ('13-14)	21	63	.250

## San Diego State Aztecs:

2023-24 Record: 12-2 (H: 7-0; A: 2-2; N: 3-0) 1-0 MW 16-Time MW Champions, 15 Postseason Berths in Last 17 Years

SDSU has won at least 19 games in 18 straight seasons SDSU has advanced to the postseason in 15 of the last 17 seasons in which a champion was crowned (2006 NCAA, 2007-09 NIT, 2010-15 NCAA, 2016 NIT, 2018, 2021-23 NCAA). SDSU has won 69 of last 74 gms. when leading at the half. SDSU has won its last 105-of-112 when having a higher FG

٠

- SDSU is 5th nationally in winning percentage (.761) since the beginning of the 2009-10 season. Since its founding in 1999, no men's basketball program has won more Mountain West championships (regular-season and tournament) than San Diego State's 16.
- Since 2006, SDSU's 14 appearances in its conference champi-٠ onship game are tied for second most in Division I.

	pct.	onship game are tied for second most in Division I.
<b>Cade Alger</b> Forward, 6-9, 196, SrSQ (AL-jer)	PPG         RPG         APG         FG         3FG         FT           2023-24         0.5         0.5         0.3         0/5         0/2         2/2           MW         0.0         0.0         0.0         -         -         -           Career Highs:         Pis:         6, Wyoming (1-30-21)         Rebs:         2, 3x, last:	Awarded a scholarship prior to the season after three years as a non-scholarship play- er After breaking his nose, made season debut vs. PLNU Played in a career-high 9 games in 2022-23 all off the bench Sank his first two career 3-point FGs vs. CSF (11- 7-22) & Occidental (12-2-22) A career 47.4 percent FG shooter (9-of-19) Averages 20.0 points, 5.2 rebounds and 1.7 steals per 40 minutes played.
Oakdale, Calif. (Ripon Christian HS/Seattle U) <b>Micah Parrish</b> (MIKE-uh) Forward, 6-6, 195, St1L Detroit, Mich. (River Rouge HS/Oakland Univ.)	Saint Katherine (12-19-23)           PPG         RPG         APG         FG         SFG         FT           2023-24         10.2         4.6         2.1         .435         .375         .611           MW         11.0         7.0         2.0         5/9         1/4         -           Career Highs:         Pis:         20.3         xl, ast:         Wright St. (3-3-22)         Rebs:         12, Asts:         4, 7x, last:         PNLU (11-27-23)	120.0 points, 5.2 readonas and 1.7 stears per 40 minutes proyed.         1st double double as an Aztec (15 pts, 10 rebs) at UCSD (12-1-23) - 5th of career         Multiple steals in 44 games (115 total - 2.6/g) 5+ rebs 60 times in 112 career games, incl. 6 games in double digits 18-3 at SDSU w/ 2+ 3FGM One t/o or less in 38 SDSU games (32-6) Shot .400+ in 64-of-112 games Equaled CH w/ 5-3-ptrs vs. CS Fullerton (11-6-23) 2021-22 Horizon League All-Def. Team
4 Jay Pal Forward, 6-9, 185, SrTR Omaha, Neb. (Omaha Central HS/Campbell)	PPG         RPG         APG         FG         3FG         FT           2023-24         4.6         2.6         0.9         .561         5/10         14/19           MW         6.0         6.0         2.0         2/2         1/1         1/2           Career Highs:         PIs:         26, UNC-Asheville         (3-5-23)         Rebs:         12, Radford         2-25-23)         Asts:         5, Tennessee State         (1-14-21)	SH 15 pts vs. UC Irvine on 4-of-6 FG, incl. 2-of-3 3FGs & SH 4 rebs 10+ points in 2 of last 5 gms In last 5 gms shooting 70.0 FG%, 71.4 3FG%, 76.9 FT% No. 3 in blocks & rebounding in Big South last year Averaged 12.3 pts (58.0% FG) & 6.9 rebs in 2022-23 32 starts last season a CH Prototypical Aztec wing who can run the floor and score from all three levels 2023 Big South All-Tournament Team.
5 Lamont Butler Guard, 6-2, 205, Sr3L Moreno Valley, Calif. (Riverside Poly HS)	PPG         RPG         APG         FG         3FG         FT           2023-24         8.1         1.9         3.5         .395         .293         .400           MW         11.0         1.0         4.0         4/8         1/4         2/2           Career Highs:         Pis:         23, Wyoming (1-7-23)         Rebs:         7, UNLV           (2-11-23) <u>Asts:</u> 7, 2x, last Cal State Fullerton (11-6-23)	2023 NCAA All-Tournament Team 2023 NCAA South Regional All-Tounament Team 2023-24 Preseason All-MW 2x MW All-Def. Team Only player in Final Four history w/a game-winning bucket w/team trailing (vs. FAU, 4-1-23) SDSU is 26-5 when he has 10+ pts Matched CH w/ 7 assts vs. Cal State Fullerton (11-6-23) SDSU is 28-4 when he has at least 4 assists Is avg. a CH 3.5 assists/gm. this season.
<b>10 BJ Davis</b> Guard, 6-2, 160, FrHS Modesto, Calif. (Modesto Christian HS)	PPG         RPG         APG         FG         3FG         FT           2023-24         1.1         0.6         0.1         1/12         1/10         5/6           MW         1.0         2.0         0.0         1/2         1/1         1/2           Career Highs:         Pis:         5, St. Katherine (12-19-23)         Rebs:         2, 2x,           Fresno State         (1-3-24),   Asts:         1, St. Katherine (12-19-23)         12	CH 5 pts vs. St. Katherine (12/19) A 4-star recruit ranked No. 17 PG in the nation by 247Sports.com Completed HS career with more than 1,400 pts, 500 rebs & 400 assits As a senior averaged 18.4 pts, 5.8 rebs, 4.4 assists & 1.9 steals Sac-Joaquin Section Division I champs, named a California All-State third-team honoree, Sac-Joa- quin Section co-MVP, and <i>Sacramento Bee</i> Player of the Year as a senior.
<b>Demarshay Johnson Jr.</b> Forward, 6-9, 205, SoSQ Richmond, Calif. (Salesian College Prep)	PPG         RPG         APG         FG         3FG         FT           2023-24         0.6         1.9         0.1         2/4         -         0/3           MW         0.0         0.0         0.0         -         -         -         -           Career Highs:         Pts:         8, Occidental (12-2-22)   Rebs:         8, Saint         Katherine (12-19-23)   Asts:         1, 2x; last: UC Irvine (12-9-23)	Set CHs in pts (8) vs Occidental (12-2-22), rebs (8) vs. St. Katherine (12/19) 3-star recruit ranked the No. 27 center in the nation by <i>247Sports.com</i> Was 101-12 in his HS career, including a 37-0 record in Tri-County Athletic League contests Was back-to-back (Fr. & So. yr) CIF North Coast Section Division III champion In first three HS yrs, Salesian HS finished ranked No. 16, No. 14 & No. 31 nationally, respectively.
<b>Darrion Trammell</b> Guard, 5-10, 175, Sr11 (DAIRY-on TRAH-mel) Marin City, Calif. (Saint Ignatius HS/CCSF/Seattle U)	PPG         RPG         APG         FG         3FG         FT           2023-24         7.8         2.0         2.3         .360         .283         .781           MW         9.0         4.0         0.0         4/9         0/2         1/1           Career Highs:         Pis:         39, Abilene Christian (3-11-22)         Rebs:         8,           Utah Valley (1-12-22)         Astis:         13, Portland (12-30-20)         8	NCAA Tournament South Region Most Outsanding Player 11.2 pts (38.9 F6%), 3.8 rebs in 2023 NCAA Tourney Hit GW FT vs. Creighton to send SDSU to Final Four Has scored in double figures in 4 of last 6 games (incl. SH 17 at Gonzaga) after not getting there in first 7 games this year In 105 career gms: 10+ point gms: 71; 20+ point gms: 26 3+ assists in 70 of 105 gms (51-19 record).
<b>13</b> Jaedon LeDee Forward, 6-9, 240, Sr1L (JAY-din) Houston, Texas (The Kinkaid School/Ohio State/TCU)	PPG         RPG         APG         FG         3FG         FT           2023-24         21.5         8.5         1.5         .574         9/22         .760           MW         21.0         1.0         2.0         9/12         0/1         .750           Career Highs:         Pis:         34, Washington         (11-19-23)           Rebs:         17,           Washington         (11-19-23)         Asts:         3, 6x, last:         Goragaga (12-29-23)	No. 8 scorer in the nation (21.5 ppg) 24 10+pts gms at SDSU (52 gms) vs. 8 in 79 games at OSU & ICU Main Event MVP & 4 National Player of the Week honors (11/20) Shot .500+ in 66 career games/34 as an Azte One turnover or less in 113-of-131 gms 29-4 at SDSU when he has 5+ rebs 8 career double double, all w/ SDSU & 6 in 13 games of the year No. 1 scorer & No. 2 rebounder in MW
<b>14</b> Reese Waters Guard, 6-6, 212, JrTR Long Beach, Calif. (St. Bernard HS/Southern Calif.)	PPG         RPG         APG         FG         3FG         FT           2023-24         13.3         3.9         1.5         .451         .434         .977           MW         0.0         2.0         0.0         0/3         0/2         -           Career Highs:         Pis:         24, California         (11-25-23) <u>Rebs:</u> 12, UC           Irvine         (12-9-23) <u>Asts:</u> 4, 2x, last:         Utah         (1-14-23)	No. 1 FT percentage shooter in the nation .977 (43-of-44) Posted first career double double (11 pts, 12 rebs) vs. UCI (12/9) 2nd Aztec w/ 12 rebs in a game w/o an off board since 1999-00 27 career 10+ pt gms (20-79-2 at SDSU) Double figure scoring in 11-of-14 gms w/ SDSU 13 starts at SDSU are a career high 17-3 record when he hits multiple 3-ptrs (7-0 at SDSU)2022-23 Pac-12 Sixth Player of the Year.
<b>21</b> Miles Byrd Guard, 6-7, 185, SoSQ Stockton, Calif. (Lincoln HS)	PPG         RPG         APG         FG         3FG         FT           2023-24         3.8         2.5         0.9         .359         .222         8/10           Career         3.0         2.0         2.0         1/1         1/1         -           Career         Highs:         Pis:         9, Gonzaga         (12-29-23)         Rebs:         6, Saint           Katherine         (12-19-23)         Asts:         6, Occidental         (12-2-22)	CHs 9 pts at Gonzaga, 6 assts vs. Occidental (12/2/22) equal 2nd most for Frosh in the Dutcher/Fisher era (Chase Tapley 9 pts on 12/31/09) CH 6 boards vs. St. Katherine (12/19) Played 4 games last season & 11 so far this year <u>4-star prospect rated No.</u> <u>89 nationally, No. 20 shooting guard &amp; No. 10 overall in Calif</u> 1st team All-NorCal, all-state CalHiSports, SacHiSports PoY & Tri-City AL MVP & PoY.
25 Elijah Saunders Forward, 6-8, 225, SoSQ Phoenix, Ariz. (Sunnyslope HS)	PPG         RPG         APG         FG         3FG         FT           2023-24         7.1         4.6         1.1         .434         .300         15/16           Career         7.0         4.0         1.0         .429         .250         -           Career         Highs:         Pis:         16, Washington (11-19-23)         Rebs:         8, 2x, last:           Washington (11-19-23)         Asts:         3, 3x, last: Saint Katherine (12-19-23)	CH 13 starts this year 4 blocks vs. SMC are a team-high & most since Nathan Mensah swatted five vs. Ala. in the Sweet 16 1st 10+ scoring gms (3 in total) have come this season SDSU is 8-0 when he grabs 5+ rebs <u>4-star prospect, 1,000-pt scorer &amp;</u> <u>McDonald's All-American nominee</u> As a HS Jr. & Sr., earned back-to-back Conference 6A Player of the Year, 6A Southwest Section Player of the Year.
40 Miles Heide Forward, 6-10, 224, FrHS North Bend, Wash. (Mount Si HS) (HIGH-dee)	PPG         RPG         APG         FG         3FG         FT           2023-24         2.4         3.0         0.2         .571         0/3         2/5           Career         5.0         4.0         0.0         2/3         0/1         1/1           Career         Highs:         Pts:         5,         Fresno State (1-3-24)         Rebs:         9, St.           Katherine (12-19-23)         Asts:         2,         Long Beach State (11-14-23)	1st career start vs. UCI (12/9) CH 9 rebs. vs. St. Katherine (12/19) No. 32 power forward in the nation by 247Sports.com 2022-23 4A KingCo Player of the Year As a senior averaged 17.4 pts (.687 FG), 13.4 rebs, 2.0 blks In 3 varsity seasons (not including 2020-21 due to COVID-19 pandemic) went 76-9, incl. 44-1 in league play & won three 4A KingCo titles State champs in 2020, runner up in 2022 & 4th in 2023.
Figure Brian Dutcher 7th year Head Coach 25th season at SDSU / 35th seas		His teams are 133-10 when owning a higher FG. Pct.     asons as HC.     His teams are 105-9 when the opponent shoots 40 pct. or     less from the floor.

RED indicates probable starter, BLACK indicates reserve, GOLD indicates player is injured and is not expected to play. Shooting percentages are calculated once 25 attempts are made in a category.

SCHE	DULE/RESULTS		
Date	Opponent (Television/Strea	m)	Note
Oct. 30	CSU SAN MARCOS (exhibition)	W, 81-50	» The Azters and Cougars met for the first time despite being only 31 miles apart, and SDSU won its 30th consecutive exhibition game.
Nov. 6	CAL STATE FULLERTON (FS1)	W, 83-57	» San Diego State is 24-10 all-time against CSF; on its home floor SDSU is 15-4 against the Titans, incl. an 80-57 victory last season.
Nov. 10	at Brigham Young (ESPN+)	L, 65-74	» San Diego State is 4-31 in games at the Marriott Center; overall Coach Dutcher is 3-3 vs. the Cougars.
Nov. 14	LONG BEACH STATE (YurView)	W, 88-76	» SDSU is 22-10 at home against the Beach, including wins in 10-of-the last 11 at home since 1978 & are 8-0 in the Dutcher/Fisher Era vs. LBSU.
Nov. 17	^vs. Saint Mary's (ESPN+)	W, 79-54	» Aztecs are one of two teams since the start of 2010-11 to hand Saint Mary's multiple 23 point or worse losses (also: Gonzaga)
Nov. 19	^vs. Washington (ESPN2)	ot-W, 100-97	» SDSU & Washington are tied 3-3 in the all-time series, and the Aztecs move to 2-0 in the program's last two meetings.
Nov. 25	#vs. California (MWN)	ot-W, 76-67	» The Aztecs are 8-6 vs. California all-time incl. three neutral site wins.
<u>Nov. 27</u>	POINT LOMA NAZARENE (YurView)	W, 71-51	» San Diego State is 10-5 all-time vs. PNLU, but 9-1 at home against the Sea Lions. Since moving to DI, SDSU is 3-0 w/ a 19-pt win margin vs. PNLU.
Dec. 1	at UC San Diego (ESPN+)	W, 63-62	» SDSU leads 14-0 in the all-time series and is 3-0 w/ UCSD as a Division I opponents, including 1-0 at UC San Diego.
Dec. 5	at Grand Canyon (ESPNU)	L, 73-79	» Return game from 2019; Aztecs trail 1-4 in the series incl. losses of 74-79 (12-7-16) & 73-79 (12-5-23) in appearances at GCU.
Dec. 9	UC IRVINE (FS1)	W, 63-62	» SDSU is 13-7 all-time & 9-3 in home games vs. the Anteaters, but have met only three since 1997, all Aztec victories.
Dec. 19	SAINT KATHERINE (YurView)	W, 91-57	» SDSU is 3-0 vs. the Firebirds and and has won those games by an average of 53.0 points.
Dec. 21	STANFORD (CBSSN)	W, 74-60	» SDSU is 2-4 vs. the Cardinal with the Aztecs winning both matchups against Stanford in the two games played since 1997.
Dec. 29	at Gonzaga (ESPN2)	W, 84-74	» SDSU leads the series 3-2 w/ the Aztecs going 2-1 in games in Spokane. SDSU is 2-0 in its last two meetings, both w/ Gonzaga nationlly ranked.
<u>Jan. 3</u>	*FRESNO STATE (FS1)	W, 74-47	» SDSU leads 71-56 in the all-time series; 27-point win is the 2nd-highest in the series for SDSU which has won nine straight vs. FS
<u>Jan. 6</u>	*UNLV (CBS)	1 p.m. PT	» Aztecs are 8-1 in the last nine vs. UNLV in VA; Had gone 342 days w/o a loss & had a 26-game win streak snapped by UNLV in Viejas (2-22-20).
<u>Jan. 9</u>	*at San Jose State (CBSSN)	8 p.m. PT	» SDSU has won 11 straight, is 12-0 in VA and 32-8 in San Diego against the Spartans. Last SJSU win in San Diego was Feb. 27, 1997.
<u>Jan. 13</u>	*at New Mexico (CBS) 11 a.	.m. PT/noon MT	» Aztecs' last 2 games at NM; a 28-point win (85-57 on 1-29-20),SDSU's largest in The Pit in 43 games & Lamont Butler buzzer-beater last year.
<u>Jan. 17</u>	*NEVADA (CBSSN)	8 p.m. PT	» SDSU is 11-0 vs. Nevada in Viejas Arena in the MW era and is 13-1 all-time at home vs. the Wolf Pack.
<u>Jan. 20</u>	*at Boise State (CBS)	11 a.m. MT	» SDSU is 4-7 all-time in Boise incl. a 60-66 loss last year in one of the team's only two true road losses.
<u>Jan. 23</u>	*WYOMING (CBSSN)	6 p.m. PT	» Aztecs are 31-11 vs. the Cowboys in San Diego incl. 18-5 in VA. SDSU has won 15 straight in VA and has not lost at home since 2007 vs. Wyo.
<u>Jan. 30</u>	*at Colorado State (CBSSN)	7 p.m. MT	» SDSU is 12-5 in its last 17 at CSU incl. a 4-1 record in Moby Arena in the last five & 3 of those 4 Aztec wins have been by double digits.
Feb. 3	*UTAH STATE (Fox)	12:30 p.m. PT	» SDSU is 9-0 vs. Utah State at home since the Aggies joined the MW in '13-14 & seven of those nine wins are by double digits.
<u>Feb. 6</u>	*at Air Force (FS1)	8:30 p.m. MT	» The Aztecs are 24-17 all-time at USAFA; Aztecs are 7-2 in the last nine visits to Clune Arena, including wins in its last four in a row, all by double digits.
<u>Feb. 9</u>	*at Nevada (cbssn)	5 p.m. PT	» Last year's loss in Reno snapped a 9-game win streak, regardless of location; Overall SDSU is 7-6 in games in Reno & 6-5 in Lawlor.
<u>Feb. 13</u>	*COLORADO STATE (CBSSN)	<u>6 p.m. PT</u>	» SDSU has won 11 of the last 13 regardless of location & swept (3-0) last season's meetings; 20-4 vs. Colorado State all-time in Viejas Arena .
<u>Feb. 16</u>	*NEW MEXICO (FS1)	7 p.m. PT	» The Aztecs 19.4 average margin of victory since 2019-20 is largest by any opponent in at least 25 years; 7-2 in last nine vs. UNM at home.
<u>Feb. 20</u>	*at Utah State (CBSSN)	7 p.m. MT	» SDSU is 5-4 at USU in the MW era & snapped the Aggies 3-game win streak in Logan, its longest losing streak on the USU home floor.
<u>Feb. 24</u>	*at Fresno State (CBSSN)	7 p.m. PT	» SDSU is 10-4 in Save Mart Center and has won the last five including a 45-43 rock fight-win last year in Fresno.
<u>Feb. 27</u>	*SAN JOSE STATE (CBSSN)	<u>8 p.m. PT</u>	» The Aztecs are 32-8 all-time vs. SJSU at home incl. 12-0 at VA and are 18-1 in their last 19 regardless of location, including 11 in a row.
<u>March 5</u>	*at UNLV (CBSSN)	<u>8 p.m. PT</u>	» Aztecs 21-2 in last 23 vs. UNLV (any location); SDSU 13-1 in its last 14 games vs. UNLV at Thomas & Mack Center
<u>March 8</u>	*BOISE STATE (FS1)	7 p.m. PT	» San Diego State is 8-3 all-time at home against the Broncos & its 20-pt loss at VA last year, is its second worst MW road loss since 2013-14.
	n West Championship (Thoma		•
	First Round (MWN)	TBA	» The Aztecs will be in search of their eighth Mountain West tournament championship.
	Quarterfinal (CBSSN)	TBA	» San Diego State has won tourney titles in 2002, 2006, 2010, 2011, 2018, 2021 & 2023.
	Semifinal (CBSSN)	TBA	» SDSU is 40-16 (.714) all-time at the MW Championship, representing the best overall record in league history.
<u>March 16</u>	Championship (CBS)	TBA	» San Diego State has won a Mountain West-high 16 conference crowns (regular season, tournament).

^ - Continental Tires Main Event (Las Vegas, Nev.). # - SoCal Showdown (San Juan Capistrano, Calif.). \* - Mountain West game. MW bye dates are Saturday, January 27 and March 2. SDSU will play single MW games vs. Wyoming and at Air Force. All times local to the site. Games and times are subject to change.

championship game for the sixth time in head coach **Brian Dutcher**'s six seasons, looks for its unprecedented 17th Mountain West men's basketball title. Entering the 2023-24 season, San Diego State has won nine regular season and seven Mountain West tournament titles.

- San Diego State owns a 120-25 record (82.8 percent) since the start of the 2019-20 campaign. That is the third best record in the nation trailing only Gonzaga (130-17, 88.4 percent) and Houston (129-22, 85.4 percent).
- Against Fresno State, senior forward Jaedon LeDee reached double figure scoring, 21 points, for the 13th time in 13 games this year. It
  was his 32nd career 10-plus point game in his college career, 24 of which have come in his 51 games as an Aztec. He finished the contest
  9-of-12 from the field; the 11th game this season in which he has hit on at least 50.0 percent of his shots and the sixth time he has shot at
  least 62.5 percent in a game.
- Senior wing Micah Parrish finished the Fresno State game with 11 points and led the team with 7 rebounds and added two assists. He
  reached double figure scoring for the ninth time in 13 appearances this year and for the 51st time in his college career. The Aztecs outscored
  the Bulldogs by 27 points when he was on the floor, tied for the largest plus/minus rating in the game.
- Senior guard Lamont Butler totaled 11 points against Fresno State and added a game-high four assists. It was his fifth 10-plus point effort
  this season, second in the last three games and the 31st time in his career. It was the second time in the last three games he has scored at
  least 11 points with four assists and zero turnovers while shooting at least 50.0 percent in a game.
- Brian Dutcher is in his seventh season as San Diego State's head coach and his 25th season on the Aztec sidelines. In his six-plus seasons
  as head coach, he has led the Aztecs to five conference titles, six Mountain West championship game appearances, a 163-49 (.769) overall
  record, the 2023 NCAA national championship game, has been named the national coach of the year, and twice the Mountain West Conference
  Coach of the Year.

## **BIG NOTES**

 San Diego State's 27-point win against Fresno State was its largest margin of victory of the season against a Division I opponent and largest since a 34-point triumph over Kennesaw State on Dec. 12, 2022 (W, 88-54).

## MEDIA RELATIONS

MEDIA RELATIONS OFFICE Fowler Athletics Center 5302 55th Street, Suite 3014 Son Diego, CA 92182 Office: 619.594.5547

Fax: 619.582.6541

## **RICHARD STERN**

Assistant Athletic Director - Media Relations Coaching Staff & Player Interviews E-Mail: rstern@sdsu.edu Office: 619.594.4348

## STAY CONNECTED

- Athletics Website: goaztecs.com
- Twitter:@GoAztecs / @Aztec\_MBB
- Facebook: facebook.com/goaztecs / AztecMBB
- Instagram: @goaztecs / aztec\_mbb
- YouTube: youtube.com/goaztecscom

## SERIES VS. UNLV

JERIES VS. UNEV					
Series: San Diego State leads, 42-37					
Home (Viejas Arena)					
Away (	Thomas 8	& Mack Center)		2 (21-16)	
		Team 10			
vs Ton 2		<b>Team</b>	2.2 Λ·Ω.	3 N· 0-2)	
MWC Er		San Diego	2-2, A. 0- State loc	J, N. 0-27	
		/1			
	<u>vs. uni</u> D LV	Location	J-Z (П. 4-	<u>Score</u>	
J.8.66		San Diego (PG)	W	91-62	
F.3.67		Las Vegas	<u> </u>	64-68	
M.11.67		"'San Diego (PG) (RC)	W	88-71	
D.27.68		Las Vegas (NV)	L	74-101	
<u>M.15.75</u>	17		<u> </u>	80-90	
D.11.76			<u> </u>	113-118	
<u>D.10.77</u> J.4.79	10	) Las Vegas San Diego (SA)	L	<u>95-101</u> 80-85	
F.17.79		Las Vegas	Ŵ	94-91	
J.11.80		Las Vegas	Ĺ	86-88	
F.5.80		San Diego (SA)	L	86-98	
J.17.81		San Diego (SA)	L	77-78	
F.20.81		Las Vegas	<u> </u>	67-68	
J.2.82 F.6.82		Las Vegas San Diego (SA)	L W	71-77 81-68	
M.14.85	ç		Ľ	80-85	
D.20.85	12		ī	85-105	
D.30.91		Las Vegas	L	72-88	
D.12.92	22		L	77-89	
J.9.97		*Las Vegas	L	59-79	
<u>F.8.97</u> J.22.00		<u>*San Diego (SA)</u> *Las Vegas	L	<u>71-78</u> 55-83	
M.2.00		*San Diego (CA)	L	64-85	
M.9.00		^Las Vegas (QF)	ĩ	72-77	
J.27.01		*Las Vegas	ot-L	72-82	
F.24.01		*San Diego (CA)	W	83-66	
J.26.02		*San Diego (CA) (:02.4)	ot-L	79-80	
F.23.02 M.09.02		*Las Vegas ^Las Vegas (CH)	ot-L W	76-83 78-75	
<u>M.09.02</u> F.11.03		*San Diego (CA)	 L	64-79	
M.8.03		*Las Vegas (d)	ī	67-83	
<u>M.13.03</u>		^Las Vegas (QF)	L	67-83	
J.17.04		*San Diego (CA) (d)	W	83-78	
<u>F.17.04</u> J.15.05		<u>*Las Vegas</u> *Las Vegas	W	<u>65-68</u> 81-73	
F.12.05		*San Diego (CA) (d)		91-93	
J.14.06		*San Diego (CA)	W	83-67	
F.16.06		*Las Vegas	W	81-70	
<u>M.10.06</u>		^N-Denver (SF)	W	63-60	
J.23.07 F.13.07		*Las Vegas *San Diego (CA)	L W	61-68 67-52	
J.26.08		*San Diego (CA) (d)	Ľ	69-72	
F.26.08		*Las Vegas	Ē	58-68	
F.3.09		*Las Vegas	ot-W	68-66	
M.7.09		*San Diego (CA)	W	57-46	
<u>M.12.09</u> J.13.10		<u>^Las Vegas (QF) (d)</u> *Las Vegas	WL	<u>71-57</u> 66-76	
E13.10	23	•	Ŵ	68-58	
M.13.10		^Las Vegas (CH) (d)	Ŵ	55-45	
J.12.11	6	*San Diego (VA)	W	55-49	
F.12.11	6	*Las Vegas	W	63-57	
<u>M.11.11</u>	7 22 12	<u>^Las Vegas (SF) (:04.9)</u>	W 3) W	74-72	
J.14.12 <u>F.11.12</u>	13 14		5) W L	69-67 63-65	
J.16.13	15	*San Diego (VA)	Ĺ	75-82	
F.16.13	-	*Las Vegas	L	70-72	
J.18.14	10	*San Diego (VA) (d)	W	63-52	
M.5.14	10	*Las Vegas	W	73-64	
<u>M.14.14</u> J.17.15	8	<u>^Las Vegas (SF)</u> *San Diego (VA) (d)	W	<u>59-51</u> 53-47	
M.4.15		*Las Vegas	W	60-58	
<u>M.12.15</u>		^Las Vegas (QF)	W	67-64	
J.30.16		*Las Vegas	W	67-52	
<u>M.5.16</u>		*San Diego (VA)	W	92-56	
J.17.17 F.19.17		*Las Vegas *San Diego (VA) (d)	W	64-51 77-64	
<u>M.8.17</u>		^Las Vegas (1R) (d)	ot-W	62-52	
		•			

- The Aztecs improve to 46-5 (.902) in their last 51 Mountain West home games and 26-2 (.929) in their last 27 MW home contests.
- The Aztecs snap Gonzaga's 59-game home winning streak against non-conference opponents (last loss was a 71-66 setback against UCLA on Dec. 12, 2015).
- SDSU hands Gonzaga its second home loss in its last 90 games (88-2) (since Jan. 27, 2018).
- The Aztecs hand Gonzaga their largest home loss since an 11-point setback on Dec. 8, 2012 vs. No. 13 Illinois.
- Gonzaga had gone 173 straight home games without losing by 10 or more points prior to the Aztecs 84-74 win, which was the second-longest active streak in the country since at least the 1996-97 season.
- Gonzaga has now lost by 10 or more points at home just three times since the 2007-08 campaign.
- San Diego State improves to 12-9 (.571) under Brian Dutcher against AP Top-25 teams. The Aztecs were 29-98 (.228) against AP Top-25 teams prior to Dutcher taking over as head coach in 2017-18.
- San Diego State has won 63 of its 68 home games (62-5) since the start of the 2019-20 season, and its five home losses are tied for the
  third fewest in the nation in that time frame.
- The 14-point victory over Stanford is the Aztecs largest over a Pac-12 opponent since beating No. 20 UCLA by 15 points (73-58) on Nov. 5, 2020.
- San Diego State committed just seven turnovers in the game against Stanford. In its three games against Pac-12 opponents this season, SDSU has only 20 turnovers (6.7 per game) while its three Pac-12 opponents have 43 (14.3 per game).
- Against Saint Katherine, junior guard Reese Waters became the first Aztec since at least the 1996-97 season to score 15 points in a
  game with multiple assists and no turnovers in 16 or less minutes.
- With 24 points and 10 rebounds at Grand Canyon, Jaedon LeDee recorded a double-double for the sixth time this season and eighth
  time in his career and all have come while at SDSU. His six double doubles are the most in a season for an Aztec since Jalen McDaniels
  had 11 in 2018-19.
- Micah Parrish (15 points, 10 rebounds) and Jaedon LeDee (13 points, 10 rebounds) finished the UC San Diego game with double doubles. It marked the 54 time since 1979 that two Aztecs had a double double in the same game and first since Winston Shepard (20 points, 10 rebounds) and Malik Pope (10 points, 12 rebounds) did it against Washington on March 21, 2016, in the second round of the 2016 NIT.
- Reese Waters was named the SoCal Showcase MVP; scored a career-high 24 points and grabbed a career-best seven rebounds while also
  going 10-of-10 from the charity stripe vs. California.
- Against Washington, Jaedon LeDee became the first Aztec since at least 1996-97 to have at least 34 points and 17 rebounds in a game
  and is the only player in Mountain West history to do it and shoot at least 50.0 percent.
- Following the Washington game, Jaedon LeDee was the second Division I player over the last 10 seasons to score 20+ points on at least 55.0 percent shooting in the first five games of a season, joining Obi Toppin in 2019-20 enroute to the Wooden Award.
- San Diego State won the Continental Tire Main Event (CTME) championship and has won the tournament title in three of its four appearances in MTEs in Las Vegas. (also: 2010 Las Vegas Holiday Hoops Classic & 2019 Continental Tire Las Vegas Invitational and was the runner up at the 2015 Continental Tire Las Vegas Invitational).
- Jaedon LeDee was named the Tournament MVP and along with Micah Parrish were selected for the all-tournament team at the Continental Tire Main Event.
- A day after being named the CTME Most Valuable Player, LeDee was honored as the Mountain West Player of the Week and earned National Player of the Week distinction by NCAA March Madness National, the Lute Olson Award, Oscar Robertson Award and ESPN.

## WATERS NAMED MW PLAYER OF THE WEEK & TO OSCAR ROBERTSON NATIONAL TEAM OF THE WEEK

For leading all scorers with 22 points with five rebounds, two assists and two steals without committing a turnover or foul in the Aztecs' 84-74 victory at No. 13/16 Gonzaga on Dec. 29, junior wing Reese Waters was named the Mountain West Men's Basketball Player of the Week and was included on the USBWA's Oscar Robertson National Team of the Week.

- Waters went 8-of-11 from the floor (.727), including hitting 3-of-5 three-pointers (.600) and was 3-of-4 (.750) from the free throw line in a team-high 35:28 of action.
- Scored 15 of his 22 points in the second half, including nine points in an 18-3 run over 3:40 (from 17:0- to-13:26), which gave SDSU its largest lead of the game, 15-points at 62-47.
- Four of his eight buckets came with the scored tied or SDSU up or down by three points, including a 3-pointer with 6:03 to play and the Zags within three, 68-65.
- He became just the second Aztec under Brian Dutcher to record at least 20 points, two assists, two steals and zero turnovers in a game (also Malichi Flynn at UNLV on Jan. 26, 2020).
- The honors are the first for Waters this year and the second each for an Aztec this season.

## **NON-CONFERENCE RECAP**

Here is a brief look at the Aztecs non-conference slate:

- San Diego State finished the non-conference schedule with a 6-0 home record and owns a 98-10 mark in non-conference home games since the start of the 2002-10 season.
- Since the start of the 2019-20 campaign, San Diego State is 27-1 in non-conference home games and, including this season, has not lost
  a non-conference home contest in four of the last five seasons. It's lone non-conference home loss since the start of the 2019-20 was a
  62-72 defeat at the hands of Brigham Young on Dec. 18, 2020.
- San Diego State finished the non-conference slate 4-2 in Quad 1 & Quad 2 games, with both its losses coming in Quad 1 road games (at Brigham Young and Grand Canyon) and a Quad 1 win at Gonzaga.
- The Aztecs went 3-0 in neutral site games and won the 2023 Continental Tire Main Event in Las Vegas after defeating Saint Mary's 79-54
  and Washington 100-97. They then played California in the SoCal Showcase in San Juan Capistrano, Calif., and beat the Golden Bears
  76-67 to win that event.
- Three of San Diego State's four true road games were Quad 1 games and SDSU went 2-2 on the road in those games including 1-2 in Quad 1 contests.
- Senior forward Jaedon LeDee, following the Continental Tire Main Event, was named Mountain West Player of the Week, NCAA March Madness National Player of the Week, Lute Olson Award National Player of the Week, *ESPN* National Player of the Week, Oscar Robertson Award National Player of the Week, and Continental Tire Main Event Most Valuable Player.
- Junior wing Reese Waters was named the SoCal Showcase Most Valuable Player.

## **MOUNTAIN WEST OPENERS**

Following its 2023-24 Mountain West Conference opening 74-47 victory over Fresno State, here is some San Diego State/Mountain West opener info:

- In its 25 openers to Mountain West play, the Aztecs have a 17-8 record (68.0 percent).
- San Diego State is 9-5 (.643) when its league opener is at home.
- San Diego State head coach Brian Dutcher is 4-3 in league openers, with three of those seven games played at Steve Fisher Court at Viejas Arena.
- San Diego State and Fresno State have played in a Mountain West opener twice, on Jan. 9, 2013 at the Save Mart Center, and SDSU
  defeated the Bulldogs 65-63 in what was Fresno State's initial Mountain West Conference game and Wednesday's 27-point win.

## **HOME COURT ADVANTAGE**

San Diego State has advanced to the NCAA tournament 10 of the last 12 seasons in which a national championship has been crowned, and has an NIT national semifinalist appearance during that span as well. One reason for the success is that Viejas Arena is a very tough place for opponents. Since the start of the 2009-10 campaign, San Diego State has the seven-highest winning percentage in the country, amassing a 206-25 home record, winning 89.2 percent of its home games during that span.

In the midst of the 2023-24 season, here are a few of the categories to keep an eye on.

- In its last 242 home games, San Diego State has compiled a 216-26 mark (89.3 percent), including a 114-12 record (90.5 percent) in its last 126 home games against non-conference competition.
- Since the start of the 2002-03 season, San Diego State has a 146-30 (83.0 percent) home record against conference opponents.
- Since the start of the 2012-13 campaign, the Aztecs are 161-21 (88.5 percent) at home, including a 73-9 (89.0 percent) record in non-conference home contests during that stretch and 71-7 (91.0 percent) against non-top 25 non-conference foes.
- The Aztecs are 78-11 (87.6 percent) in their last 89 conference home games and 79-9 (89.8 percent) in their last 88 non-conference home games.

## **MORE HOME COOKING**

- In the last 66 home games, San Diego State is 61-5 (.924), with an average scoring margin of +16.7 points in those victories. In 47 of
  those 61 home wins, the game was decided in the Aztecs' favor by at least nine points.
- The Aztecs current 19-game non-conference home court win streak, started on November 9, 2021, against UC Riverside, is the second-longest in school history, trailing a 27-game win streak from Nov. 22, 2008 to Nov. 30, 2011.
- The Aztecs are 48-5 (90.6 percent) in their 53 Mountain West Conference home games since January 24, 2018.
- San Diego State is 72-6 (92.3 percent) in its last 78 home games dating back to January 1, 2019.
- San Diego State has never had an undefeated home season as a Division I program. The last time the Aztecs made it through the home
  portion of the schedule unscathed was 1966-67. That season, San Diego State went 16-0 at home enroute to a 24-5 record. In the Division
  I era, SDSU has ended the home portion of its schedule with a single loss on nine occasions (1977-78, 2009-10, 2010-11, 2012-13, 201314, 2014-15, 2019-20, 2021-22 and 2022-23).

## CALIFORNIA DREAMIN' FOR SDSU...CALIFORNIA NIGHTMARE FOR IN-STATE OPPONENTS

- Since the start of the Coach Dutcher/Fisher era (1999-2000), the Aztecs are 141-35 (.801) against 24 of the other 25 current Division I schools in California (SDSU has not played Cal Baptist), and have a winning record against all but four of those 24 opponents.
- In the last 103 home games against those 24 opponents, San Diego State is 92-11 (.893).
- In program history against the 24 schools, the Aztecs are 475-325 (.594) overall.

San Diego State has already defeated in-state foes Cal State Fullerton, Long Beach State, Saint Mary's, California, UC San Diego, UC Irvine (12/9), Stanford (12/21), and Fresno State (1/3), still has games vs. at San Jose State (1/9), at Fresno State (2/24) and vs. San Jose State (2/27).

## **ROAD (AND NEUTRAL) WARRIORS**

San Diego State will play three neutral site and 13 true road games during the 2023-24 regular season and here are some road and neutral site facts about SDSU:

- Since the start of the 2009-10 season, San Diego State's 103-61 (.628) record in road games is the fifth best in the nation.
- Since the start of the 2009-10 season, San Diego State's 67-32 (.677) record in neutral site games (min. 95 games) is the sixth best in the nation.
- Since the start of the 2009-10 season, in a minimum of 250 games, San Diego State's 170-93 (.646) record in road/neutral games is the fifth best in the nation.
- Since the start of the 2009-10 season, San Diego State's 101-59 (.631) record in road games against the Mountain West, leads the conference.

## PERFECT FROM THE LINE GOES BY THE WAYSIDE

Junior wing Reese Waters began the season a perfect 40-of-40 from the free throw line through the 12th game of the year.

- At Gonzaga, Waters pushed the streak to 43-of-43, but with 23 seconds to play saw his final attempt rim out.
   Nationally through the games of Jan. 3, he has made 43-of-44 attempts (97.7 percent) from the charity stripe which is the best percentage
- in the nation. (qualifying players need to make a minimum of 2.5 made per game & compete in 75 percent of his team's games)
   In available records, no Aztec has finished a season without a miss. The single-season free throw percentage leader at San Diego State is
- Kim Goetz who was 74-of-82 (90.2 percent) from the charity stripe in the 1978-79 campaign.

## **SEEING DOUBLES**

Through its first 14 games, three Aztecs have combined to record eight double doubles.

- San Diego State's eight double doubles so far in 2023-24 are the most in a season since the 2018-19 squad totaled 13.
- If SDSU maintains its current pace of a double double every 0.6 games, it will finish the regular season with 19, tied for seventh most since the start of the 1975-76 season.
- The Aztecs' record for double doubles in a season since the start of 1975-76 is 36 in 2010-11, followed by 30 in 1983-84 and 1975-76.
- The most players in a single season to achieve a double double since the start of the 1975-76 campaign is seven in the 1976-77 season.
- Senior forward Jaedon LeDee leads the team with six double doubles in 11 appearances, Reese Waters and Micah Parrish have one each.

SERIES VS. UNLV (continued)					
J.27.18		*Las Vegas	L	78-88	
<u>F.17.18</u>		*San Diego (VA) (d)	W	94-56	
J.26.19		*San Diego (VA)	W	94-77	
F.23.19		*Las Vegas	W	60-59	
<u>M.14.19</u>		^Las Vegas (QF) (d)	W	63-55	
J.26.20	4	*Las Vegas (d)	W	71-67	
F.22.20	4	*San Diego (VA)	L	63-66	
M.3.21	19	*Las Vegas %	W	71-62	
J.1.22		*Las Vegas	W	62-55	
J.24.22		*San Diego (VA)	W	80-55	
D.31.22		*Las Vegas (d)	W	76-67	
<u>F.11.22</u>		*San Diego (VA) (d)	W	<u>82-71</u>	

d - day; PG - Peterson Gym; SA - Sports Arena; CA - Cox Arena; VA - Viejas Arena; NV - Nevada Southern Tournament; LV - UNLV Rebel Roundup; QF - Quarterfinal; SF - Semifinal; CH - Championship; N - Neutral site; 1R - First Round; RC - Regional Championship; \* - conference game; ^ - conference tournament; + - NCAA DI Tournament; ' - NAIA Distric; '' - NAIA Tournament; % - clinched outright regular-season title; 0:00 - The time denotes when a game-winning shot, within the final 10 seconds was made. The number below team name in the top column refers to Associated Press ranking at game time.

## AZTECS IN THE NCAA TOP-100 (through Jan. 3)

## TEAM RANKINGS

W/L Percentage (No. 15)	
Field Goal Percentage Defense (No. 39)	393
Three-Point Percentage Defense (No. 44)	292
Scoring Defense (No. 58)	
Scoring Margin (No. 63)	+11.9
Free Throws Made per Game (No. 67)	
Turnovers per Game (No. 68)	10.9
Free Throw Percentage (No. 74)	738
Turnover Margin (No. 78)	
Free Throw Attempts per Game (No. 81)	21.8
Steals per Game (No. 93)	7.8
Defensive Rebounds per Game (No. 100)	27.14

## PLAYER RANKINGS

Lamon	Butler (G	ivard)	
Assist-to-Turnover Ratio (No. 56	)		

Jaedon LeDee (Forward)	
Points per Game (No. 8)	
Free Throw Attempts (No. 15)	
Free Throws (No. 16)	76
Double Doubles (No. 17)	6
Points (No. 17)	
Field Goals (No. 21)	97
Offensive Rebounds per Game (No. 38)	
Field Goal Percentage (No. 50)	
Rebounds per Game (No. 73)	
Rebounds (No. 80)	

	Reese	Waters	(Guard)	
row Percentage	(No. 1)			

.977

## AP APPEARANCES (since 2010-11)

Free Th

California schools ranked by total number of appearances.

<u>Rk.</u>	Team	No.
1.	San Diego State	103
2.	UCLA	86
3.	Saint Mary's	53
4.	USC	38
5.	California	11

## 2023-24 MW STANDINGS (through Jan. 3)

	Conference			0v	Overall				
	W	L	Pct.	W	L	Pct			
Colorado State (13/14)	1	0	1.000	13	1	.929			
Utah State	1	0	1.000	13	1	.929			
San Diego State (rv/rv)	1	0	1.000	12	2	.857			
Wyoming	1	0	1.000	8	6	.571			
Nevada (rv/rv)	0	0	.000	13	1	.929			
Boise State	0	0	.000	9	4	.692			
UNLV	0	0	.000	7	5	.583			
New Mexico (rv/rv)	0	1	.000	12	2	.857			
Air Force	0	1	.000	7	6	.583			
San Jose State	0	1	.000	7	7	.500			
Fresno State	0	1	.000	7	7	.500			

## **AZTECS VS. MOUNTAIN WEST**

## vs. CURRENT MEMBERSHIP

Record: 430-312 (H: 249-91, A: 142-200, N: 39-21) Streak: W5 (last: J.3.24 vs. Fresno State)

	Overall W-L	Home W-L	Away W-L	Neu. W-L	Strk
Air Force	64-24	35-6	24-17	5-1	W8
Boise State	18-11	10-3	4-7	4-1	11
Colorado State	51-43	30-14	15-27	6-2	W4
Fresno State	71-56	41-20	26-33	3-3	W9
Nevada	25-7	13-1	7-6	5-0	L1
New Mexico	44-49	28-14	13-30	3-5	W1
San Jose State	47-35	32-8	13-26	2-1	W11
UNLV	42-37	19-13	22-22	1-2	W5
Utah State	18-9	9-1	5-5	4-3	W4
Wyoming	50-41	31-11	13-27	6-3	W10
TOTAL	430-312	248-91	142-200	39-21	

## MOUNTAIN WEST PLAYER OF THE WEEK

Nov. 13	Kenan Blackshear, Gr., G, Nevada
	(Freshman) Cam Manyawu, F, Wyoming
Nov. 20	Jaedon LeDee, Sr., F, San Diego State
	(Freshman) JT Toppin, F, New Mexico
Nov. 27	Isaiah Stevens, Gr., G, Colorado State
	(Freshman) JT Toppin, F, New Mexico
Dec. 4	Isaiah Stevens, Gr., G, Colorado State
	(Freshman) Tru Washington, G, New Mexico
Dec. 11	Donovan Dent, So., G, New Mexico
	(Freshman) JT Toppin, F, New Mexico
Dec. 18	Ian Martinez, Sr., G, Utah State
	(Freshman) Dedan Thomas Jr., G, UNLV
Dec. 26	Jarod Lucas, Sr., G, Nevada
	(Freshman) JT Toppin, F, New Mexico
Jan. 2	Reese Waters, Jr., G, San Diego State

## 2023-24 MW PREDICTED ORDER OF FINISH

Place	Team	Points (1 st place votes)
1.	San Diego State	333 (25)
2.	Boise State	299 (4)
3.	New Mexico	278 (1)
4.	Nevada	240 (1)
5.	Colorado State	218
6.	UNLV	199
7.	San Jose State	124
8.	Fresno State	115
9.	Utah State	105
10.	Wyoming	74
11.	Air Force	61

- LeDee has a double double in three of his last five games. The record for consecutive games with a double double in a single season, since the start of 1975-76, is eight by Michael Cage in 1983-84...and he did it twice that year.
- The most consecutive double doubles for the program are Michael Cage's nine, which covered the final game of 1982-83 and the first eight of 1983-84.

## **CHECK THE COLLAR**

If you look closely at the back of the Aztecs uniforms, you'll notice a silver tag on the collar, and here is what is signifies:

- On the outside of the tag is the intertwined San Diego State "SD" logo and on the inside of the collar is the term "Elite."
- The collar tags are given by Nike to signify a team that has participated in the Final Four.
- The Aztecs will wear the tag on their home, away and N7 jerseys.

## PASSING 1,000 POINTS

When the Aztecs played at Grand Canyon on Dec. 5, senior wing Micah Parrish started the game with 996-career points, scored 10 points in the game to pass the 1,000-point milestone and enters the UNLV matchup with 1,050-career points.

Parrish is the fifth player to reach 1,000-career points while wearing an Aztec kit since the start of the 2019-20 season. (also: Malachi Flynn & Matt Mitchell in 2019-20, Jordan Schakel in 2020-21 and Matt Bradley in 2022-23). Note: Flynn scored 564 of his 1,355-career points while at SDSU, Bradley who scored 2,322-career points had 1,033 at San Diego State and 1,289 at California, and Parrish has scored 433 in Scarlet and Black & 617 at Oakland.

## STREAKS ON THE LINE FOR THE AZTECS ON SATURDAY

When the Aztecs play UNLV on Saturday here are the streaks that are on the line for SDSU:

- 44-game win streak when shooting 50 percent or better.
- 30-game win streak when scoring between 80-89 points.
- 29-game win streak when attempting more free throws than its opponent.
- 24-game win streak when holding its opponent 40.0 percent or less shooting from the floor.
- 21-game win streak when holding its opponent to under 60 points.
- 19-game win streak when outrebounding its opponent.
- 17-game win streak when leading with five minutes to play.
- 17-game win streak when leading at the half.
- 13-game win streak at Steve Fisher Court at Viejas Arena.
- 10-game win streak in games played on Saturday.
- 7-game win streak at Steve Fisher Court at Viejas Arena against conference foes.
- 5-game win streak against UNLV.

## **DUTCHER KEEPS THE PARTY GOING**

Brian Dutcher has been on The Mesa for now 25 seasons, 18 of them as the top man on San Diego State Hall of Fame Head Coach Steve Fisher's bench. In that time, he's experienced 549 victories, 16 Mountain West titles and helped the Aztecs to 17 postseason tournaments, including 12 NCAA appearances, a three of Sweet 16 berths (2011, 2014, 20223) and last season past the Sweet 16, to the Elite 8, Final Four and 2023 national championship game.

- Since his ascension to the top job, prior to the 2017-18 season, he has captured six Mountain West crowns and guided his team to the championship game in the league tournament each of his six years.
- In his inaugural campaign, in 2017-18, he was the only first-year Division I head coach to guide his team to the NCAA Tournament.
- He is the only head coach in program history to win at least 21 games in each of his first six seasons.
- His 151 wins in his first six seasons are a program record for victories in a coach's first six campaigns.
- His 163 wins to date are the most of any head coach who started at his current institution at the start of the 2017-18 season.
- At the start of the 2023-24, in a minimum of 100 games coached, Brian Dutcher ranked No. 4 among winningest head coaches nationally with a .763 winning percentage.
- Dutcher is the No. 24-ranked head coach in the nation according to CBSSport.com top-25 and 1 coaches' rating.

## **KEYS TO VICTORY**

- San Diego State is 11-0 this season when leading at the half. (SDSU is 202-24 (.894) in the last 226)
- San Diego State is 10-0 this season when leading with five minutes to play. (SDSU is 399-15 (.966) in the last 413)
- San Diego State 5-1 this season when scoring first. (SDSU is 227-57 (.799) in the last 284)
- San Diego State is 8-0 this season when it outrebounds its opponent. (SDSU is 259-38 (.872) in the last 297)
- San Diego State is 8-0 this season when it attempts more free throws than its opponent. (SDSU is 243-33 (.880) in the last 276)
- San Diego State is 9-1 this season when it shoots a higher field goal percentage. (SDSU is 295-19 (.939) in the last 314)
- San Diego State is 7-0 this season when its opponent shoots 40% or lower. (SDSU is 313-39 (.889) in the last 352)
- San Diego State is 5-0 this season when it holds its opponent to under 60 points. (SDSU is 96-7 (.932) in the last 103)
- San Diego State is 7-2 this season when it commits fewer turnovers than its opponent. (SDSU is 156-29 (.843) in the last 185)

## HOW WE WIN

For San Diego State, defense is the calling card. Following the games of Jan. 3, SDSU is ranked No. 17 in KenPom's Adjusted Defensive Efficiency.

- San Diego State has won 108 of its last 117 games (108-9; 92.3 percent) when holding its opponent to less than 60 points.
- San Diego State is 87-4 (95.6 percent) the last 91 times it has outrebounded its opponent.
- San Diego State has won 198 of its last 226 games (198-28; 87.6 percent) when it limits its opponent to 30.0 percent or less from 3-point
  range.
- In its last 414 games in which it has forced at least 10 turnovers, San Diego State has won 331 times (331-83; 78.0 percent).
- San Diego State is 64-10 (86.5 percent) in its last 74 games in which it had blocked at least three shots.
- San Diego State has won 32 of its last 36 games (32-4; 88.9 percent) when it limits its opponent to five or fewer offensive rebounds.
- San Diego State is 66-16 (80.5 percent) in its last 82 games in which it has at least five steals.
- San Diego State is 33-4 (89.2 percent) when Lamont Butler has multiple steals in a game.

• San Diego State is 16-2 (88.9 percent) when Jaedon LeDee has at least five defensive rebounds.

## **SERIES HISTORY VS. UNLV**

- This is the 80th meeting between UNLV and San Diego State with the Aztecs owning a 42-37 advantage in the all-time series. The Aztecs once trailed the series, 26-6, (SDSU is 36-11 since that time) and the last time the series was last tied, prior to the 2020-21 (37-37), in 2019-20 (36-36) and entering the 1974-75 game (2-2).
- Since 2014, San Diego State has won 21 of the 23 meetings (21-2) with the Runnin' Rebels (regardless of location).
- Brian Dutcher has been on the SDSU sidelines for 38 of SDSU's 42 victories in the series. Those 38 wins have come against 10 different UNLV head coaches (Bill Bayno, Max Good, Charlie Spoonhour, Jay Spoonhour, Lon Kruger, Dave Rice, Todd Simon and Marvin Menzies, T.J. Otzelberger & Kevin Kruger).
- Since the inception of the Mountain West in the 1999-00 season, San Diego State is 16-7 against UNLV at Steve Fisher Court at Viejas Arena, including 8-1 at home against the Runnin Rebels since the 2013-14 season.
- In its Mountain West home wins against the Runnin Rebels, the Aztecs havs gotten its 16 wins by an average of 14.9 points, including a single-game high 38-point destruction (94-56) on Feb. 17, 2018.
- Since the start of the 2013-14 season, San Diego State's only home loss against UNLV came on Feb. 22, 2020 (63-66) which snapped the
  Aztecs 26-game win streak to open that season and was the only regular season loss for SDSU.
- All-time series meetings against UNLV can be found in the columns on page four and five.
- Career stats of current San Diego State student-athletes against the Runnin 'Rebels are located below:

Player Record	GP GS	MinAvg.	FG-A	Pct.	3FG-A	Pct.	FT-A	Pct.	OR	DR	TR	RPG	Ast.	TO	Blk.	Stl.	Pts.	PPG
TRAMMELL, Darrion 2-1	33	91-30.3	7-24	.292	4-12	.333	9-14	.643	5	5	10	3.3	17	12	2	4	27	9.0
PARRISH, Micah 2-0	20	41-20.5	6-13	.462	1-6	.167	0-0	.000	3	6	9	4.5	2	3	1	3	13	6.5
BUTLER, Lamont 4-0	43	73-18.3	11-24	.458	3-8	.375	0-0	.000	3	6	9	2.3	9	10	0	4	25	6.3
LEDEE, Jaedon 2-0	20	33-16.5	2-8	.250	0-0	.000	2-3	.667	3	4	7	3.5	1	2	2	1	6	3.0
ALGER, Cade 1-0	10	2-2.0	1-2	.500	0-1	.000	0-0	.000	0	0	0	0.0	0	0	1	0	2	2.0
SAUNDERS, Elijah 2-0	20	6-3.0	0-0	.000	0-0	.000	0-0	.000	0	0	0	0.0	0	1	0	0	0	0.0

## LAST TIME VS. UNLV

## No. 25 San Diego State 82, UNLV 71

Feb. 11, 2023 | Steve Fisher Court at Viejas Arena | San Diego, Calif. | Attn: 12,414

SAN DIEGO - Adam Seiko scored all 18 points on 3-pointers and Matt Bradley added 17 points for No. 25 San Diego, the Mountain West Conference front-runner that beat UNLV 82-71 Saturday for its third straight win and seventh in eight games.

The Aztecs (20-5, 11-2 MWC) buried the Runnin' Rebels in a blizzard of 3-pointers and slam dunks, including during a 14-0 run midway through the first half, to sweep the season series and top UNLV the fifth straight time. Keshad Johnson scored 11 of his 14 points in the game's first 6 1/2 minutes and Nathan Mensah had 11 points and 11 rebounds.

"The ceiling's pretty high. Everybody knows we're the deepest team in this conference," Bradley said. "When we get production from everybody, that's a first-place team you're looking at. I'm just happy for our guys and everybody that stepped up today, for sure."

SDSU has won 20 games in all six seasons under coach Brian Dutcher and for the 18th time since his predecessor and former boss, Steve Fisher, took over what had been a floundering program in 1999-2000.

Elijah Harkless scored 24 for UNLV (16-9, 5-8) before fouling out with 2:05 to go. Keshon Gilbert added 19 for the Runnin' Rebels, who didn't get their first assist until two minutes into the second half.

SDSU led by 23 points with 7:45 to play before the Rebels cut the gap. The Aztecs made 12 of 28 3-pointers overall and 7 of 19 in the first 20 minutes, when they dominated from the opening tip and led 43-23 at halftime.

SDSU opened the game with alley-oop slam dunks by Mensah and Johnson, with Lamont Butler assisting on both, and then began raining 3s on the Runnin' Rebels.

Seiko and Micah Parrish opened the 14-0 run with 3-pointers before the Aztecs showed a strong inside game with three straight slam dunks by Butler, Mensah - who converted a 3-point play - and Bradley to take a 30-11 lead. Butler grabbed a loose ball and swooped in for his dunk and Bradley had a steal to set up his dunk.

"That was big," Bradley said. "Three dunks in a row, steals, the gym was hyped, it was a really nice moment. We could have done a better job keeping our foot down and just keep going, but that moment was really special for sure."

Johnson's early points included a 3-pointer and a steal, after which he went coast-to-coast for a layup. Seiko had three 3-pointers in each half.

The Aztecs had 21 turnovers, including 13 in the second half.

"We're playing good basketball, obviously. But the key is playing 40 minutes," Dutcher said. "That's what great teams do. So we're very good. . We're playing to a high standard. But the level of the climb is to do it for longer periods of time. We've proven we can do it but can we do it for a longer period of time."

## **BIG PICTURE**

UNLV: The Runnin' Rebels, who lost 76-67 at home to SDSU on Dec. 31, didn't have an assist in the first half.

San Diego State: The Aztecs should solidify their spot in The Associated Press Top 25 after winning 63-61 at Utah State on Wednesday night and then easily handling UNLY. SDSU held on against Utah State after blowing most of a 16-point halftime lead.

## SAN DIEGO STATE VS. THE MOUNTAIN WEST CONFERENCE

- San Diego State is 430-312 (.580) overall against current members of the Mountain West Conference. (H: 249-91, A: 142-200, N: 39-21)
- The Aztecs are 153-44 (.777) all-time at home against all members of the Mountain West (since the start of the 1999-00 season). Of those
  153 victories, 92 have come by 10 or more points.
- SDSU has won 26 of its last 28 (26-2; 92.9 percent) league games at Steve Fisher Court and has outscored its opponents by 16.7 points per game in those contests.
- Historically in league contests, against all members of the Mountain West, San Diego State has a 250-139 (.643) record.

## **SOCAL SHOWCASE**

On its 76-67 overtime victory over California on Saturday, Nov. 25 in San Juan Capistrano, Calif., SDSU won the inaugural SoCal Showcase.

• With the win, SDSU has won each of its three regular-season neutral site games in the 2023-24 season.

## **AZTEC COACHING STAFF**

HEAD COACH

## **BRIAN DUTCHER**

- Seventh season as head coach (163-49 record)
- 25th year at San Diego State
- 1989 NCAA Champion
- 4 NCAA title game appearances
- 20 NCAA tournament appearances
- 16-time Mountain West champion
- 2020 USA Today National Coach of the Year
- 2020 & 2021 MW Coach of the Year (coaches & media)
- 2020 & 2021 NABC District 17 Coach of the Year
- 2020 USBWA District IX Coach of the Year

## **ASSISTANT COACH**

## **DAVE VELASQUEZ**

- 22nd season at San Diego State / 11th as AC
- Started as a student manager in 2002-03, then head manager, walk-on, scholarship athlete, director of player development and now AC

## **ASSISTANT COACH**

## **CHRIS ACKER**

- 5th season with San Diego State
- 9th year as a Division I AC
- Was 92-9 in six years as HC at Citrus College in Los Angeles
- Won a state title w/Citrus College in 2008
- Played professionally both internationally and domestically

## **ASSISTANT COACH**

## JAYDEE LUSTER

- 3rd season with San Diego State
- 8th as a Division I AC

## ELITE LEADERS

Through his first six-plus seasons, head coach Brian Dutcher has led the Aztecs to 163 wins, the most by any SDSU coach in the 102+ seasons of basketball on The Mesa.

Since the start of the 2017-18 season only two first time head coaches who were hired that year, have amassed at least 145 victories:

1. Brian Dutcher, San Diego State (163) 2. Bob Richey, Furman (145)

## 30-WIN SEASONS IN CALIFORNIA (since 2010-11)

California schools that have compiled 30 win seasons since the start of the 2010-11 campaign.

## San Diego State (4)

34-3 (2010-11) 31-5 (2013-14) 30-2 (2019-20) 32-7 (2022-23) Saint Mary's (1) 30-6 (2017-18) UCLA (2) 31-5 (2016-17) 31-6 (2022-23)

## AZTECS IN THE MOUNTAIN WEST (through games of Jan. 3)

## TEAM RANKINGS

Scoring Offense (No. 6)
Scoring Defense (No. 3)
Scoring Margin (No. 5)+11.93/g
Field Goal Percentage (No. 11)
Field Goal Percentage Defense (No. 2)
Three-Point Field Goals Made (No. 6)
Three-Point Field Goal Percentage (No. 10)
Three-Point Field Goal Percentage Defense (No. 2)
Free Throw Percentage (No. 3)
Rebounding Offense (No. 2)
Rebounding Defense (No. 8)
Rebounding Margin (No. 4)+3.79/g
Offensive Rebounds per Game (No. 2) 11.00/g
Defensive Rebounds per Game (No. 3) 27.14/g
Assists (No. 8)
Assist-to-Turnover Ratio (No. 7)1.27:1
Turnover Margin (No. 6)+2.43/g
Turnover Margin (No. 6)         +2.43/g           Steals (No. 5)         7.79/g
Blocked Shots (No. 7) 3.57/g

## PLAYER RANKINGS

## <u>Lamont Butler (Guard)</u>

Assist-to-Turnover Ratio (No. 6)	2.72:1
Assists (No. 9)	3.50/g

## Jaedon LeDee (Forward)

Scoring (No. 1)	21.46/g
Offensive Rebounds (No. 1)	3.31/g
Rebounding (No. 2)	
Defensive Rebounds (No. 4)	
Field Goal Percentage (No. 5)	
Free Throw Percentage (No. 9)	
<u> Micah Parrish (Guard)</u>	
Steals (No. 8)	1.57/g

## Reese Waters (Guard)

Free Throw Percentage (No. 1)	
Three-Point Field Goals (No. 14)	1.64/a
Scoring (No. 16)	

## 2023-24 PLAYER HONORS

## Jaedon LeDee

Mountain West Player of the Week (Nov. 20)

NCAA March Madness National Player of the Week (Nov. 20) Lute Olson Award National Player of the Week (Nov. 20) ESPN National Player of the Week (Nov. 20) Oscar Robertson Award National Player of the Week (Nov. 21) Continental Tire Main Event Most Valuable Player Continental Tire Main Event All-Tournament Team

## Micah Parrish

Continental Tire Main Event All-Tournament Team

Lamont Butler Preseason All-Mountain West

## **Reese Waters**

Mountain West Player of the Week (Jan. 2) Oscar Robertson Award National Player of the Week (Jan. 3) SoCal Showcase Most Valuable Player Preseason Mountain West Newcomer of the Year

Purple - denotes in-season Mountain West honors Black - denoted in-season honors Red - denotes preseason honors

- The Aztecs complete a regular season sweep of its neutral site games, a minimum of three games played, for the fifth time in the Dutcher/ Fisher era (also: 2019-20, 3-0; 2016-17, 3-0; 2011-12, 3-0; 2010-11, 5-0)
- Junior wing Reese Waters was named the game's inaugural Most Valuable Player, finishing with career-highs with 24 points and seven rebounds.
- In combination with its 100-97 overtime win against Washington at the Continental Tire Main Event, San Diego State has played in backto-back overtime games for the first time since Feb. 12, 2005 vs. UNLV & Feb. 19, 2005 at Colorado State.
- San Diego State won back-to-back overtime games for the first time since Dec. 21, 1993 vs. CSUN & Dec. 23, 1993 at Loyola Marymount.

## **OVERTIME GAMES**

When San Diego State went to overtime in its 76-67 win against California at the SoCal Showcase in San Juan Capistrano, Calif.

- It improved its overtime record to 42-41 since it went to the Division I level prior to the 1970-71 season.
- In the California game, the Aztecs won their straight overtime affair and since the 2005-06 season SDSU is 27-4 in overtime games.
- In neutral site games which have gone into overtime, San Diego State improved to 8-3.
- Since the start of the 1970-71 campaign, the Aztecs are 5-4 in double overtime contests and 0-2 in triple overtime games.

## **GETTING TO THE LINE**

In the Aztecs' overtime wins over Washington (Nov. 19) & California (No. 25), the team got to the line again...and again...and again.

- Against Washington, SDSU's 41 free throw attempts are its most in a game since it went to the line 41 times against Fresno State on Jan. 15, 2014 and are tied for the third most in the Dutcher/Fisher era.
- SDSU's 31 free throws made in both its Washington and California games are its most in a game since it knocked down 31 versus Wyoming
  on March 1, 2006 and are tied for the third most in the Dutcher/Fisher era.
- Since at least the start of the Dutcher/Fisher era, the Aztec record for free throw attempts is 44 vs. CSUN on Dec. 1, 2001, and its record
  for makes is 33, which it achieved against CSUN on Dec. 1, 2001 and versus UNLV on Feb. 12, 2005.
- Since the start of the Dutcher/Fisher era, the team's 78 free throw attempts vs. Washington (41) and California (37) are its most in back-to-back games and the most since the team attempted 75 in back-to-back games vs. Saint Mary's (37) and at Loyola Marymount (38) on Dec. 14, 2004 and Dec. 18, 2004, respectively.

## **CONTINENTAL TIRE MAIN EVENT**

With its 100-97 win in overtime against Washington on Nov. 19, San Diego State won the Continental Tire Main Event at T-Mobile Arena in Las Vegas.

- With the win, SDSU has emerged the champion in three of its four MTEs (Multi-Team Event) played in Las Vegas 2010 Las Vegas Holiday Hoops Classic, 2019 Continental Tire Las Vegas Invitational & 2023 Continental Tire Main Event & was the runner-up at the 2015 Continental Tire Las Vegas Invitational.
- Jaedon LeDee, in two games, averaged 29.5 points, 12.5 rebounds and 2.5 assists while adding three steals and a block. LeDee shot 54.1 percent from the floor (20-of-37), 33.3 percent from the bonus distance (1-of-3) and 78.3 percent from the line (18-of-23). Among his 25 boards, 12 were on the offensive glass and he drew 19 fouls.
- LeDee was named the Most Valuable Player for the event and earned inclusion on the all-tournament team.
- Micah Parrish was named to the all-tournament team after averaging 13.0 points, 3.5 assists, 3.0 rebounds and added seven assists, three
  steals and a block. Parrish shot 42.9 percent from both the floor and 3-point range, knocking down 6-of-14 shots from the field and 3-of-7
  from distance, and 91.7 percent from the line (11-of-12).

## A JAEDON LEDEE WEEK

For Jaedon LeDee, his three games during the week of Nov. 14 are to be remembered for a number of reasons:

- LeDee matched his career-high in points on Nov. 14 vs. Long Beach State and then bettered it on Sunday against Washington with 34 and also grabbed a career-best 17 rebounds.
  - LeDee is the first Aztec since at least 1996-97 to have at least 34 points and 17 rebounds in a game and is the only player in Mountain West history to do it and shoot at least 50.0 percent (10-of-20 FG).
- Is the first Aztecs with at least 34 points in a game since Aerick Sanders vs. Portland on Dec. 31, 2003.
- Had two of his four double doubles on the year: 27pts/11 rebs vs. Long Beach State & 34 pts/17 rebs vs. Washington.
- Had his fifth 20+ point effort to start the season, becoming the first Aztec to accomplish that in the first five games of a season since at least the start of the 1996-97 campaign.
- He is the first Mountain West player ever to average 25.0+ points and 10.0+ rebounds over his first five games of a season.
- LeDee is the second Division I player over the last 10 seasons to score 20+ points on at least 55.0 percent shooting in the first five games
  of a season, joining Obi Toppin in 2019-20 enroute to the Wooden Award.
- His 86 points in three games last week mark the first time an Aztec has totaled at-least 80 points in three games since Matt Bradley
  combined for 80 points in a three-game stretch at the end of the 2021-22 season. LeDee's 86 points are the most since Jamaal Franklin
  scored 84 in three games from Feb. 25-March 3, 2012.
- He finished the week averaging 28.7 points, 12.0 rebounds, 2.3 assists, 2.0 steals and added a block. In three games he shot 57.1 percent from the floor (28-of-39), including 50.0 percent from the bonus distance (2-of-4) and 84.8 percent from the line (28-of-33).

## JAEDON LEDEE GARNERS FOUR NATIONAL PLAYER OF THE WEEK AWARDS

On the heels of his Continental Tire Main Event Most Valuable Player honor and the Mountain West Player of the Week Award, senior forward Jaedon LeDee received four the national awards listed below:

- NCAA March Madness National Player of the Week (Nov. 20)
- Lute Olson Award National Player of the Week (Nov. 20)
- Oscar Robertson National Player of the Week (Nov. 21)
- ESPN National Player of the Week (Nov. 20)
- LeDee is the first Aztec to receive national player of the week recognition since Matt Bradley was honored by ESPN and NCAA March Madness on March 7, 2022.

## JAEDON LEDEE NAMED MW PLAYER OF THE WEEK

Senior forward Jaedon LeDee was named the Mountain West Conference Player of the Week for the week ending Sunday, November 19.

The announcement was made for the conference office in Colorado Springs, Colorado on Monday, Nov. 20.

The Houston, Texas native, led the Aztecs to a 3-0 record while averaging 28.7 points, 12.0 rebounds, 2.3 assists, 2.0 steals and added a block. In three games he shot 57.1 percent from the floor (28-of-39), including 50.0 percent from the bonus distance (2-of-4) and 84.8 percent from the line (28-of-33). In addition, he dished out seven assists, had six steals and a block.

After wins over Saint Mary's on Friday night and Washington on Sunday evening at the Continental Tire Main Event in Las Vegas, LeDee earned inclusion on the all-tournament team and was honored as the tournament MVP.

In the championship game, a 100-97 overtime thriller against Washington on Sunday evening, he became the first Aztec since at least the start of the 1996-97 season to total at least 34 points and 17 rebounds in a game and is the only player in Mountain West history to do it and shoot at least 50.0 percent from the field. It was his second double double of the week. He shot 50.0 percent from the field (10-of-20), and 77.8 percent from the charity stripe (14-of-18), with three assists, a steal and a block.

His 34 points against the Huskies marked the first time that an Aztec had scored 34 points in a game since Aerick Sanders versus Portland on Dec. 31, 2003.

To start the week, LeDee equaled his career-high with 27 points against Long Beach State where he was 8-of-12 (66.7 percent) from the field, including 1-of-1 from beyond the arc, and 10-of-10 from the line with eight rebounds, three steals and two assists.

In the opener of the Continental Tire Main Event against Saint Mary's, LeDee went for 25 points on 10-of-17 shooting (58.8 percent), including 1-of-2 from distance (50.0 percent) and 4-of-5 from the line (80.0 percent). He had eight boards, two assists and two steals.

LeDee is the second Division I player over the last 10 seasons to score 20+ points on at least 55.0 percent shooting in the first five games of a season, joining Obi Toppin in 2019-20 en route to the Wooden Award.

This is LeDee's first Mountain West Player of the Week award of the year and his career and the first for an Aztec this season.

## JAEDON LEDEE NAMED CONTINENTAL TIRE MAIN EVENT MVP: PARRISH HONORED

For averaging 29.5 points, 12.5 rebounds, 2.5 assists while adding five steals and a block in wins over Saint Mary's, 79-54, and Washington, 100-97 in overtime, Jaedon LeDee was named the Most Valuable Player of the tournament and was included on the all-tournament team. He totaled 77 minutes and committed just three turnovers while drawing 19 fouls.

Micah Parrish scored at a 13.0 points per game clip at the tournament while dishing out 3.5 assists and grabbing 3.0 rebounds to go along with three steals and a block to garner all-tournament team honors.

## **THE CENTURY MARK**

When San Diego State defeated Washington 100-97 on Sunday, Nov. 19, it was the 43rd time in its Division I history that the Aztecs reached the century mark.

- With the win, San Diego State moves to 40-3 when it scores at least 100 points in a game and has won 28 straight when reaching 100 points.
- SDSU cracked triple digits for the first time in 169 games: a first since a 103-64 win over Texas Southern on Nov. 14, 2018.
- All three losses, when scoring at least 100 points, occurred in the 1976-77 season and within a six-game span. The first two came within nine days and three games of each other: a 113-118 loss to then No. 5-ranked UNLV on Dec. 11, 1976 in the Sports Arena and a 104-107 defeat at New Mexico on Dec. 20, 1976. The third came on Jan. 3, 1977 against North Texas in Peterson Gym with the final score of 100-108.

## WHAT HAPPENS IN LAS VEGAS... IS USUALLY GOOD FOR SAN DIEGO STATE

- Since the start of the 2008-09 campaign, San Diego State has 45 victories at Thomas & Mack Center. That is the most victories by any school in the nation in any venue in which they have not played a home game during that span. In second place is Villanova in Madison Square Garden with 37 victories.
- San Diego State is 17-1 in its last 18 games in Las Vegas and 34-8 in its last 42 games in the city, regardless of facility.
- In four regular-season MTEs in Las Vegas, San Diego State has three tournament titles (2010 Las Vegas Holiday Hoops Classic, 2019 Continental Tire Las Vegas Invitational & 2023 Continental Tire Main Event) and was the runner up at the 2015 Continental Tire Las Vegas Invitational.
- In going 7-1 in its Las Vegas MTEs, the Aztecs are 2-0 vs. ranked opponents with wins against No.14/13 California & No. rv/22 West Virginia in 2015.

## LAST TIME OUT

San Diego State 84, No. 13/16 Gonzaga 74 Dec. 29, 2023 | McCarthey Athletic Center | Spokane, Wash | Attn: 6,000

CDOVANE Wash Dance Writers search 10 st in 29 saints in the second buff to due to Day with 100

SPOKANE, Wash. - Reese Waters scored 15 of his 22 points in the second half, Jaedon LeDee added 20 points, and San Diego State used a big second half to beat No. 13 Gonzaga 84-74 on Friday night.

The Aztecs (11-2) won their fourth straight and dominated long stretches late in the first half and early in the second half to take the non-conference matchup between two of the better programs on the West Coast.

"We're definitely happy. We came into a hostile environment, a team that's really good, ranked high and we came out and did what we were supposed to do," Waters said. "I think we're a really good team. We had two losses unfortunately but I don't think that defines who we are as a team."

San Diego State handed Gonzaga (9-4) its first non-conference loss on its home floor since falling to UCLA on Dec. 12, 2015. It was just the third home loss overall for the Zags since the start of the 2017 season and their first double-digit home loss since falling to Illinois 85-74 in December 2012.

"I thought we fought and hung in there and battled and played with great spirit, but we didn't play smart enough during this whole game," Gonzaga coach Mark Few said. "They deserve a lot of credit to come on the road and they played great."

After reaching the national title game last season, the Aztecs played a difficult non-conference schedule and lost road games at No. 14 BYU and at Grand Canyon. Winning at Gonzaga will likely be significant for San Diego State's NCAA tournament resume come March.

"We challenged ourselves. Most teams play a lot of these games at neutral sites and we decided we were going to go to Grand Canyon, we were going to go to BYU, we were going to go to Gonzaga and challenge ourselves," San Diego State head coach Brian Dutcher said.

Darrion Trammell added a season-high 17 points, including 15 in the first half and kept the Aztecs hanging around through some early struggles. But it was the end of the first half and start of the second half where the Aztecs took control and built a big enough lead to withstand Gonzaga's late rally.

The Aztecs closed the first half on an 11-2 run to take a 38-37 lead at the break, then used an 18-3 run early in the second half to take a

## **BEST OF THE BEST...OF THE BEST**

Below is a look at the best records since the start of the 2009-10 campaign. (through Jan. 3)

Rk.	Team	W	L	Pct.
1.	Gonzaga	434	73	.856
2.	Kansas	427	93	.821
3.	Duke	406	106	.793
4.	Kentucky	397	115	.775
5.	San Diego State	376	118	.761
6.	Saint Mary's	364	119	.754
7.	Arizona	373	123	.752
8.	Wichita State	359	123	.745
9.	Villanova	369	127	.744
10.	Belmont	351	122	.742

## **BEST HOME RECORDS**

Below is a look at the best home records in the nation since the start of the 2009-10 campaign. (through Jan. 3)

Rk.	Team	W	L	Pct.
1.	Kansas	229	13	.946
2.	Gonzaga	213	15	.934
4.	Belmont	177	17	.912
3.	Kentucky	227	22	.912
5.	Duke	217	22	.908
6.	South Dakota State	174	21	.892
7.	San Diego State	206	25	.892
8.	Arizona	213	29	.880
9.	Stephen F. Austin	190	29	.868
10.	Saint Mary's	220	34	.866

## **BEST ROAD RECORDS**

Below is a look at the best road records in the nation since the start of the 2009-10 campaign. (through Jan. 3)

Rk.	Team	W	L	Pct.
_1.	Gonzaga	112	26	.812
2.	Wichita State	109	47	.699
3.	Saint Mary's	98	44	.690
4.	Kansas	99	50	.664
5.	San Diego State	103	61	.628
6.	Vermont	139	83	.626
8.	VCU	100	61	.621
9.	Villanova	108	66	.621
7.	Belmont	138	85	.619
10.	Arizona	93	60	.608

## **BEST NEUTRAL SITE RECORDS**

Below is a look at the best neutral site records (min. 95 games) in the nation since the start of the 2009-10 campaign. (through Jan. 3)

Rk.	Team	w	L	Pct.
1.	Duke	108	25	.812
2.	Gonzaga	109	32	.773
3.	Kansas	99	30	.767
4.	Villanova	81	30	.730
5.	Kentucky	84	35	.706
6.	San Diego State	67	32	.677
	Connecticut	66	32	.673
8.	Michigan	73	37	.664
9.	Arizona	67	34	.663
10.	Baylor	66	34	.660

## SDSU AS A NATIONALLY-RANKED TEAM

Date*	AP	Pts.	(0	Rcrd.	V	Vks.
2010-11 season -	19 weeks	Highest R	ank: 4   Fi	nal Rank:	6	
Oct. 28, 2010	25	158		0-0	PS	1
Nov. 15, 2010	25	162		1-0		2
Nov. 22, 2010	18	567	22	4-0		3
Nov. 29, 2010	17	594	19	6-0		4
Dec. 6, 2010	14	759	15	8-0		5
Dec. 13, 2010	11	914	10	10-0		6
Dec. 20, 2010	7	1,134	7	12-0		7
Dec. 27, 2010	7	1,157	7	14-0		8
Jan. 3, 2011	6	1,198	6	15-0		9
Jan. 10, 2011	6	1,249	6	17-0		10
Jan. 17, 2011	6	1,294	6	19-0		11
Jan. 24, 2011	4	1,386	4	20-0		12
Jan. 31, 2011	7	1,218	7	21-1		13
Feb. 7, 2011	6	1,259	6	23-1		14
Feb. 14, 2011	6	1,256	6	25-1		15
Feb. 21, 2011	6	1,327	4	27-1		16
Feb. 28, 2011	9	1,151	9	27-2		17
Mar. 7, 2011	7	1,197	6	29-2		18
Mar. 14, 2011	6	1,322	5	32-2	F	19

2011-12 season -	12 weeks	Highest Ran	ık: 13   Fin	al Rank:	22
Dec. 26, 2011	25	119		11-2	
Jan. 2, 2012	24	196	25	12-2	
Jan. 9, 2012	22	313	22	13-2	
Jan. 16, 2012	16	621	16	15-2	
Jan. 23, 2012	13	832	12	17-2	
Jan. 30, 2012	17	566	17	18-3	
Feb. 6, 2012	13	728	14	20-3	
Feb. 13, 2012	13	688	15	20-4	
Feb. 20, 2012	24	176	25	20-6	
Feb. 27, 2012	21	304	23	22-6	
Mar. 5, 2012	18	441	21	24-6	
Mar. 12, 2012	22	223	23	26-7	F
2012-13 season ·		•			
Oct. 26, 2012	20	463	20	0-0	PS
Nov. 12, 2012	25	128	23	0-1	
Nov. 19, 2012	25	98	25	2-1	
Nov. 26, 2012	23	182	21	4-1	
Dec. 3, 2012	17	410	15	5-1	
Dec. 10, 2012	18	491	15	7-1	
Dec. 17, 2012	18	493	15	8-1	
Dec. 24, 2012	17	557	16	11-1	
Dec. 31, 2012	19	437	17	11-2	
Jan. 7, 2013	16	591	15	12-2	
Jan. 14, 2013	15	704	14	14-2	
Jan. 28, 2013	22	302	20	16-4	
2013-14 season -		-			3
Dec. 2, 2013	24	150		5-1	
Dec. 9, 2013	25	159	24	7-1	
Dec. 16, 2013	24	176	23	7-1	
Dec. 23, 2013	20	378	20	9-1	
Dec. 30, 2013	21	371	19	10-1	
Jan. 6, 2014	13	823	15	12-1	
Jan. 13, 2014	10	1,020	11	14-1	
Jan, 20, 2014	7	1,211	7	16-1	
Jan. 27, 2014	5	1,337	5	18-1	
Feb. 3, 2014	5	1,370	5	19-1	
Feb. 10, 2014	5	1,373	5	21-1	
Feb. 17, 2014	6	1,232	7	22-2	

62-47 lead with 13:25 left after Miles Byrd's fastbreak layup.

Graham Ike led Gonzaga with 20 points and 10 rebounds. Anton Watson added 16 points and Ryan Nembhard scored 15 points. The Bulldogs trimmed the 15-point deficit to 71-67 after Nembhard's baseline jumper with 5:43 left.

But Byrd answered with a 3-pointer from the corner and LeDee scored on the fastbreak to quickly push the Aztecs advantage back to nine. "I thought we played tough. ... We found a way to continue to concentrate, still get stops and make enough plays to get a win here," Dutcher said.

## **BIG PICTURE**

1

2

3

4

5

6

7

8

9 10

11

12

13

14

15

16

17

18

19

20

21

22

23

1

1

2

3

4

5

6

7 8

9

10

11

12

13

14

15

16

F

San Diego State: Waters missed a free throw in the final minute of the game. It was his first miss of the season after making his first 43 attempts. The Aztecs were 12 of 16 at the free throw line.

<u>Gonzaga</u>: The Zags 3-point shooting continues to be a problem. Gonzaga was 5 of 19 on 3s and failed to shoot better than 30% from behind the 3-point line for the fifth straight game.

## **KEEPING IT THE FAMILY**

With an opening on the coaching staff following the national championship game at the 2023 NCAA Tournament, head coach **Brian Dutcher** didn't look too far to fill the vacancy when he announced the hiring of one of the most beloved Aztecs of all time, **Aguek Arop**. Arop 's responsibility to the program includes scouting, film preparation, camps and academics.

He earned a bachelor's degree in interdisciplinary studies in 2022 and is working on completing a master's degree in homeland security at San Diego State.

The native of Omaha, Neb., finished his five-year playing career at the national championship game of the 2023 NCAA Men's Basketball Tournament. A team captain in both the 2021-22 and 2022-23 seasons, he completed his career ranked No. 5 in conference victories (54), No. 6 in games played (135) and No. 7 in total victories (102) in the 102 years of SDSU men's basketball.

## AZTECS PREDICTED TO FINISH FIRST IN MOUNTAIN WEST PRESEASON MEDIA POLL

- San Diego State has won an unprecedented 16 Mountain West titles in men's basketball (nine regular season & seven tournament), double
  the next highest Mountain West program (New Mexico 8), and after its run to the 2023 NCAA Tournament national championship game,
  but losing despite losing five seniors and 50.7 percent of its scoring from a year ago, has been predicted to finish in first by a poll of the
  media that regularly cover the conference.
- SDSU has been predicted to finish either first or second in the Mountain West media's preseason poll in each of the last 10 years.
  - It is also the 15th time in the last 19 years that San Diego State has been picked first or second in the Mountain West's preseason poll. San Diego State received 25 of a possible 31 first place votes.
- San Diego State received 25 of a possible 31 first place votes.
   The Aztecs have garnered at least one first-place vote in the preseason poll in nine of the last 10 years.
- Complete Mountain West media preseason predicted order of finish is located in the column on page 6.

## **BUTLER AND WATERS EARN PRESEASON MOUNTAIN WEST HONORS**

- In addition to SDSU being predicted to win its Mountain West-record 17th league title in 2023-24, a pair of Aztec players, Lamont Butler and Reese Waters, were included on the conference's list of preseason honors. Butler was included on the All-MW Team and Waters was named the Newcomer of the Year by the media who regularly cover the Mountain West.
- Last season Butler, a physical guard, was a member of the league's All-Defensive Team and a third-team all-league performer who
  exploded in the postseason being named to the NCAA All-South Regional Team and a spot on the NCAA All-Tournament Team after hitting
  the biggest shot in program history, the game winner against Florida Atlantic to send the Aztecs to the national championship game.
- Butler led the Aztecs in 2022-23 in assists (126) and steals (57), ranked No. 2 in field goals (128), and No. 3 in points (345) and minutes (1,010). Among returners from last year's team, he leads the squad in made baskets, assists, steals and ranks second in points, minutes, and assists-to-turnover ratio (1.59:1), and is third in 3-pointers (40) and rebounds (105).
- Butler is the third Aztec to be named to the preseason All-Mountain West in the last four seasons, joining Matt Mitchell who was named to
  the team prior to the 2020-21 campaign and Matt Bradley, who garnered the distinction prior to the 2022-23 season. Mitchell went on to
  be named the Mountain West Player of the Year and a first-team performer following the 2021-22 season and Bradley was a first-team
  all-league honoree last season.
- Waters, a transfer from Southern California and the reigning Pac-12 Sixth Player of the Year, is one of four players in the nation in the last two seasons to have shot at least .439 from the field, .359 from the distance, and .809 from the line while playing in at least 62 games and starting no more than eight times.
- In 2022-23, Waters, the Trojans' third leading scorer, averaged 9.8 points, 3.2 rebounds and 1.1 assists in 25.3 minutes per game. A starter in eight of 29 appearances, the native of Long Beach, Calif., shot 43.8 percent (102-of-233) from the field, 29.6 percent (24-of-81) from beyond the arc, and 77.5 percent (55-of-71) from the line. In addition, he set career-bests in rebounds (93), steals (21), blocks (12) and minutes (734). He reached double figure scoring in 13 contests, including a career-best 20 points vs. Long Beach State on December 14.
- Joining Malachi Flynn (2019-20), Matt Bradley (2021-22), and Darrion Trammell (2022-23), Waters becomes the fourth Aztec in the last five seasons to be recognized by the media as the preseason Newcomer of the Year. Both Flynn and Bradley proved the prognosticators correct by earning the award when the season was complete.
- Complete Mountain West media preseason awards are located in the column on page 6.

## **PLAYER TIDBITS**

## Senior Forward Jaedon LeDee

2023-24: 21.5 points, 8.5 rebounds, 1.5 assists, 57.4 FG%, 40.9 3PT FG%, 76.0 FT%

Career: 6.7 points, 4.1 rebounds, 0.5 assists, 51.6 FG%, 23.7 3FG%, 73.2 FT%

2023-24 - Mountain West Player of the Week (Nov. 20), Continental Tire Main Event MVP & All-Tournament Team, NCAA March Madness National Player of the Week (Nov. 20), Oscar Robertson Award National Player of the Week (Nov. 20), Lute Olson National Player of the Week (Nov. 20), ESPN National Player of the Week (Nov. 20) 2022-23 - Mountain West All-Tournament Team

- Nationally: No. 8 in scoring (21.5/g) & in the top-25 of five other statistical categories.
- As of Jan. 5 One of two players in the nation to average at least 21 pts and 8 rebs while shooting at least 57.0 percent from the floor (also: Purdue's Zach Edey).
- Only player in the nation who is averaging at least 21.5 points and 8.5 rebounds while also have hit nine 3-pointers.

\* - indicates date of poll. PS - preseason ranking. F - final ranking. Continued in the column on the next page.

13

10

8

13

886

995

1,143

890

13

10

7

11

23-3

25-3

27-3

29-4

Feb. 24, 2014

Mar. 3. 2014

Mar. 10, 2014

Mar. 17, 2014

•	The first Aztec since at least 1996-97 to have at least 34 points and 17 rebounds in a game (vs. Washington) and is the only player in	SDSU AS A				ΤΕΛΜ		IN IN
	Mountain West history to do it and shoot at least 50.0 percent.							_
	The first Aztecs to score 34 points in a game since Aerick Sanders vs. Portland on Dec. 31, 2003. The second Division 1 player over the last 10 seasons to score 20+ points on at least 55.0 percent shooting in the first five games of a	Date* 2014-15 season -	AP 7 weeks l	Pts. Highest Rank	<b>CO</b>	Rcrd.	v	Vks.
Ĩ	season, joining Obi Toppin in 2019-20 who did it en route to the Wooden Award.	Oct. 31, 2014	16	560	17	0-0	PS	17
•	The first Mountain West player ever to average 25.0+ points and 10.0+ rebounds over his first five games of a season.	Nov. 17, 2014	16	564	16	1-0		18
٠	Became the seventh Aztec since 1996-97 with at least 27 points and 10 rebounds & repeated it two games later (10th & 11th occasions	Nov. 24, 2014	15	736	15	3-0		19
	overall) and the first since Jalen McDaniels had 30 and 13 vs. UNLV on Jan. 26, 2019.	Dec. 1, 2014	13	784	14	5-1		20
•	One of two players nationally in 2022-23 to compete in at least 30 games with no more than one start, who shot at least 48.0 percent from	Dec. 8, 2014 Dec. 15, 2014	18 19	390 424	16 17	6-2 7-2		21 22
•	the field, grabbed at least 200 rebounds and averaged at least 7.9 points per game. In six NCAA Tournament games, averaged 7.8 points, shooting 43.5 percent (20-of-46) from the field, and 6.0 rebounds per game.	Feb. 23, 2014	24	424	22	22-6		1
•	Set career-highs for points (34) and rebounds (17) vs. Washington (11/19).	160. 23, 2015	24	117	~~~	22-0		'
٠	Has six double doubles in 13 games and all eight of his career double doubles have come in the 52 games of his Aztec career.	2019-20 season -	15 weeks	Highest Rar	k: 4   Fin	al Rank: 6		
	First player in the Dutcher/Fisher era to score at least 20 points in each of the opening five games of a season.	Dec. 9, 2019	25	197	24	10-0		1
•	Averaged 8.3 points, 6.0 rebounds. 1.7 assists and 1.0 block per game at the Mountain West Tournament (March 9-11/23), including 10 points and 8 rebounds against Colorado State in the quarterfinal game (3/9) and 13 points and 10 rebounds in the championship (3/11).	Dec. 16, 2019	20	431	20	10-0		2
•	Averaged 5.1 pts & 3.6 rebs in his first three seasons, in his last 13 games he is averaging 21.5 points and 8.5 rebounds.	Dec. 23, 2019	15	763	14	12-0		3
	Is the second Aztec to grab at least 12 boards and score two or fewer points in a game since the start of the 1996-97 season (also: Josh	Dec. 30, 2019	13	780	12	13-0		4
	Davis vs. Fresno State - January 15, 2014, 13 rebounds, 0 points).	Jan. 6, 2020 Jan. 13, 2020	7 7	1,130 1,266	7 6	15-0 17-0		5
•	In 22 home games at SDSU averages 12.1 points (58.8 FG%), 5.8 rebs, 1.2 assists and SDSU is 21-1, compared to 3.0 points (45.5	Jan. 20, 2020	4	1,200	4	17-0		6 7
	FG%), 2.5 rebs & 0.3 assists & his team was 28-17 in combined home games at both Ohio State and TCU.	Jan. 27, 2020	4	1,408	4	21-0		8
•	One of 11 Aztecs, since the start of the Dutcher/Fisher era (1999-00), to have a game with at least 11 free throw attempts in which he shot at least .900 from the line.	Feb. 3, 2020	4	1,447	4	23-0		9
•	At Stanford (11/15/22), shot 75.0 percent (6-of-8 FG) and scored 14 points. It was the first time in his career he shot at least 75	Feb. 10, 2020	4	1,422	4	24-0		10
	percent on a minimum of 8 FGAs.	Feb. 17, 2020	4	1,404	4	26-0		11
٠	in 51 career games in which he grabs at least 5 rebounds, his team has a 40-11 record, and he is 29-4 as an Aztec when he does it.	Feb. 24, 2020	5	1,287	5	26-1		12
	In 24 of his 32-career double digit scoring games have come in 52 games as an Aztec, incl. a career-high 34 vs. Washington (11/19).	March 2, 2020	5	1,375	5	28-1		13
٠	Totaled five double figure scoring contests in 53 games at TCU & three in 26 games at Ohio State. Has 24 in his 52 SDSU contests.	March 9, 2020	6	1,261	6	30-2	-	14
		March 18, 2020	6	1,279	6	30-2	ŀ	15
	nior Guard <mark>Reese Waters</mark> <u>D2<b>3-24:</b></u> 13.3 points, 3.9 rebounds, 1.5 assists, 45.1 FG%, 43.4 3FG%, 97.7 FT%	2020-21 season -	7 wooks I	Highest Rank	• 16			
	<b>rreer:</b> 7.4 points, 2.5 rebounds, 1.2 dissists, 43.9 FG%, 37.4 3FG%, 85.5 FT%	Dec. 7, 2020	24	123	. 10	4-0		1
	2023-24 - SoCal Showcase Most Valuable Player, Oscar Robertson Award National Player of the Week (Jan. 3),	Dec. 14, 2020	18	455	20	5-0		2
	Mountain West Player of the Week (Jan. 2), Preseason Mountain West Newcomer of the Year	Dec. 28, 2020			23	6-1		1
	2022-23 - Pac-12 Sixth Player of the Year	Feb. 15, 2021	25	75		15-4		1
	Has scored in double figures in 13 of the last 16 games, including 11-of-14 to start his Aztec career.	Feb. 22, 2021	22	222	25	17-4		2
•	Recorded his first collegiate double with 11 points & 12 rebounds vs. UC Irvine (12/9).	March 1, 2021	19	406	21	19-4		3
•	Each of Waters' 12 boards vs. UC Irvine came on the defensive glass and he joined Trey Kell (March 1, 2017 vs. Air Force) as the only Aztecs in the Dutcher/Fisher era to have a game of at least 12 rebounds without at least one coming on the offensive glass.	March 8, 2021	19	462	19	20-4	-	4
•	Ranks No. 1 in free throw percentage (.977; 43-of-44) in the nation and attempted more free throws (43) without a miss to start the	March 15, 2021	16	521	18	23-4	F	5
	season than any player in the country.	2022-23 season -	13 wooks	Highest Ray	k· 17			
	A starter in 13-of-14 games as an Aztec, a career best & his seven starts to begin of the season matched his career-high.	Oct. 17, 2022	10 weeks 19	394	20	0-0	PS	1
•	One of four players in the nation in the past two seasons to have shot at least .439 from the field, .359 from the distance, and .809 from	Nov. 14, 2022	17	524	19	2-0		2
	the line while playing in at least 62 games and starting no more than eight times. With 24 points, including 10-of-10 from the line, vs. California, becomes the eighth Aztec to score at least 20 points in a game and be	Nov. 21, 2022	17	601	19	4-0		3
	perfect from the line with a minimum of 10 free throw attempts in the Dutcher/Fisher era.	Nov. 28, 2022	24	189	24	4-2		4
•	In his last 21 games (seven as a Trojan), has averaged 12.8 points on 88-of-194 shooting from the floor (45.4 percent), including 33-of-75	Dec. 5, 2022	22	265	22	6-2		5
	from the bonus distance (44.0 percent), 4.1 rebounds and 1.3 assists.	Jan. 9, 2023	23	222	25	12-3		1
	Shot 40.0 percent or better in 15-of-29 appearances in 2022-23 and 8-of-14 games as an Aztec.	Jan. 30, 2023	22	170	 00	17-4		1
•	Has knocked down multiple 3-pointers in 20 college games and his team is 17-3 when he does and in those games he is hitting treys at a	Feb. 6, 2023 Feb. 13, 2023	25 21	96 271	23 20	18-5 20-5		2 3
	59.7 percent dip (46-of-77). In the 21 annual surgers (17.4) in which he annual at least two ansists he is averaging 11.4 points 2.7 subsurgers and 2.2 arouts	Feb. 20, 2023	21	336	20	20-5		4
	In the 21 career games (17-4) in which he records at least two assists, he is averaging 11.6 points, 2.7 rebounds and 2.3 assists. In his first 45 career games, averaged 4.0 points, 1.6 rebounds & 0.4 assists vs. the last 41 games in which those numbers have gone up to	Feb. 27, 2023	18	552	19	23-5		5
-	11.0 points, 3.5 rebounds & 1.3 assists, which includes 13.3 points, 3.9 rebounds and 1.5 assists in 14 games as an Aztec.	March 6, 2023	20	370	20	24-6		6
•	Among 24 players in the Pac-12 last year who played in at least 29 games with no more than 8 starts, his 9.8 points ranked No. 1 in the	March 13, 2023	18	550	18	27-6	F	7
	league.	April 4, 2023			2	32-7	F	
•	Is the fourth Aztec transfer in the last seven years to start his first career game at SDSU and score in double figures. (15 vs. Cal State							
	Fullerton, 11/6).	2023-24 season -		-		• •	DC.	,
5	nior Guard <b>Micah Parrish</b>	Oct. 16, 2023	17	529	15	0-0	PS	1
	<b>223-24:</b> 10.2 points, 4.6 rebounds, 2.1 assists, 43.5 FG%, 37.5 FG%, 61.1 FT%	Dec. 4, 2023	25	168		7-1		1
	<b>ireer:</b> 9.4 points, 4.9 rebounds, 1.2 assists, 44.4 FG%, 35.6 FG%, 74.4 FT%							
	2023-24 - Continental Tire Main Event All-tournament Team							
	2021-22 - Horizon League All-Defensive Team							
•	In the GCU game passed the 1,000-career point milestone (1,050 total entering the UNLY game).							
	Is one of five active players, who began their career in 2020-21, with at least 1,050 points, 550 rebounds and 150 steals in their careers. At UCSD (12/1) recorded first double double as an Aztec (15 pts, 10 rebs) & the fifth of his career, but it was the first in a winning effort.							
•	Air OCSD (12/1) recorded instandable double							
	(7-of-26) and 70.0 pct. FT (7-of-10).							

• In 10 true road games last year, averaged 8.2 pts on 44.8 percent shooting, including 50.0 percent from the bonus distance.

• Five 3-pointers vs. Cal State Fullerton (11/6) matches a single game career-high.

- Hit the game-winner against UC Irvine (11/29/22) when he drained a 3-pointer from the corner with 2.4 seconds left, putting the Aztecs up 71-69 to seal a 72-69 victory & a game-winning layup vs. the Anteaters (12/9/23) with 11 seconds to play in a 63-62 victory.
  In 21 games as an Aztec in which he's hit multiple 3-pointers, the team is 18-3 and he is shooting 49.1 percent from the floor (85-of-173)
- and .510 (52-of-102) from beyond the arc.

Date."	Ar	PTS.	0	Kcra.	V)	KS.
14-15 season	- 7 weeks	Highest Rank	: 13			
Oct. 31, 2014	16	560	17	0-0	PS	17
lov. 17, 2014	16	564	16	1-0		18
lov. 24, 2014	15	736	15	3-0		19
Dec. 1, 2014	13	784	14	5-1		20
Dec. 8, 2014	18	390	16	6-2		21
Dec. 15, 2014	19	424	17	7-2		22
eb. 23, 2015	24	117	22	22-6		1
ed. 23, 2013	24	117	22	22-0		1
10.00	10 1	uel in	1.410			
19-20 season		-				,
Dec. 9, 2019	25	197	24	10-0		1
)ec. 16, 2019	20	431	20	10-0		2
)ec. 23, 2019	15	763	14	12-0		3
)ec. 30, 2019	13	780	12	13-0		4
Jan. 6, 2020	7	1,130	7	15-0		5
an. 13, 2020	7	1,266	6	17-0		6
an. 20, 2020	4	1,422	4	19-0		7
an. 27, 2020	4	1,408	4	21-0		8
Feb. 3, 2020	4	1,447	4	23-0		9
eb. 10, 2020	4	1,422	4	24-0		10
eb. 17, 2020	4	1,404	4	26-0		11
eb. 24, 2020	5	1,287	5	26-1		12
		,		28-1		13
larch 2, 2020	5	1,375	5			
larch 9, 2020	6	1,261	6	30-2	-	14
ırch 18, 2020	6	1,279	6	30-2	F	15
20-21 season	- 7 weeks	•	:16			
Dec. 7, 2020	24	123		4-0		1
)ec. 14, 2020	18	455	20	5-0		2
)ec. 28, 2020			23	6-1		1
eb. 15, 2021	25	75		15-4		1
eb. 22, 2021	22	222	25	17-4		2
arch 1, 2021	19	406	21	19-4		3
larch 8, 2021	19	462	19	20-4		4
arch 15, 2021	16	521	18	23-4	F	5
1011 1 <i>3,</i> 2021	10	521	10	20 1		5
22-23 season	- 13 wooks	Hinhost Ran	k. 17			
Dct. 17, 2022	- 15 weeks	394	20	0-0	PS	1
lov. 14, 2022	17	524	19	2-0	15	2
lov. 21, 2022	17	601	19	4-0		3
lov. 28, 2022	24	189	24	4-2		4
Dec. 5, 2022	22	265	22	6-2		5
Jan. 9, 2023	23	222	25	12-3		1
an. 30, 2023	22	170		17-4		1
Feb. 6, 2023	25	96	23	18-5		2
eb. 13, 2023	21	271	20	20-5		3
eb. 20, 2023	22	336	20	21-5		4
eb. 27, 2023	18	552	19	23-5		5
larch 6, 2023	20	370	20	24-6		6
rch 13, 2023	18	550	18	27-6	F	7
April 4, 2023			2	32-7	F	,
лупп т, 202J			2	52-1	'	
23-24 season	2 wooke	Hinhost Rank	· 17			
20-24 2602011	- 2 WEEKS	Ingliest KullK	. 17	• •		

2023-24 season - 2	2 weeks   Hi	ighest Rank:	17			
Oct. 16, 2023	17	529	15	0-0	PS	1
Dec. 4, 2023	25	168		7-1		1

## TO 1.000-POINTS & BEYOND

Below is the list of current Aztecs who have scored 700 or more points in their college careers.

Rk.	Player	Points (at SDSU)
1.	Darrion Trammell	1,485 (475)
2.	Micah Parrish	1,050 (433)
3.	Jaedon LeDee	880 (588)
4.	Lamont Butler	777 (777)

## AZTEC SINGLE-SEASON DOUBLE DOUBLES

Below is the list of the most Aztec single-season double doubles since the start of the 1975-76 season.

Rk.	Player	Year	No.
1.	Kawhi Leonard (So.)	2010-11	23
	Michael Cage (Sr.)	1983-84	23
11.	Jalen McDaniels (So.)	2018-19	11
	Gerald Murray (Sr.)	1986-87	11
13.	Marcus Slaughter	2004-05	10
	Roy Kruiswyk (Sr.)	1997-98	10
	Keith Smith (Jr.)	1981-82	10
	Michael Cage (So.)	1981-82	10
	Michael Cage (Fr.)	1980-81	10
	Eddy Gordon (So.)	1979-80	10
	Jaedon LeDee (Sr.)	2023-24	6

- Streak of 57 consecutive starts halted vs. Cal State Fullerton (11/7/22) and failed to grab at least one rebound for just the second time in his collegiate career (70 games).
- In the 29 games in which he has grabbed at least four rebounds, the Aztecs are 26-3.

## Senior Guard Lamont Butler

2023-24: 8.1 points, 1.9 rebounds, 3.5 assists, 39.5 FG%, 29.3 FG%, 40.0 FT% Career: 7.2 points, 2.2 rebounds, 2.5 assists, 40.5 FG%, 32.4 3FG%, 67.2 FT% 2023-24 - Preseason All-Mountain West 2023 - NCAA All-Tournament Team, NCAA South Regional All-Tournament Team, Mountain West All-Defensive Team, Third-team All-Mountain West

- 2021-22 Mountain West All-Defensive Team, Paycom Wooden Legacy All-Tournament Team
- Knocked down two game-winning buzzer-beaters in 2022-23: at New Mexico & vs. Florida Atlantic to send the Aztecs to the national championship game.
- The only player in Final Four history to hit a game-winning buzzer beater, when his team was trailing.
- In eight career NCAA tournament games, has 67 points (8.4 ppg), 28 rebounds (3.5 rpg) and 24 assists (3.0 gpg) in 24.5 minutes.
- In his first two seasons, 55 total games, had 12 double figure scoring games, versus 20 in his last 53 games.
- Recorded career-highs in rebounds (7) and assists (7) vs. UNLV (Feb. 11, 2023).
- Matched career-high with 7 assists vs. Cal State Fullerton (Nov. 6, 2023).
- The team is 86-22 in games in which he has played and is 63-16 in his starts.
- In MW games last year, he averaged 8.6 pts. on 56-of-142 (39.4 percent) from the field, 20-of-59 (33.9 percent) from beyond the arc and 23-of-28 (82.1 percent) from the line.
- With 23 points without a turnover at Wyoming (1/7/22), became the sixth Aztec, since the inception of the Mountain West, to score at least 23 points without turning the ball over.
- Since the start of the Dutcher/Fisher era (1999-00) he is just the second Aztec to have four steals and a 6:1 assist-to-turnover ratio in a game (also Deandre Moore vs. Wyoming on March 1, 2001). He did it in the season opener vs. Cal State Fullerton (11/7).
- Dished out six assists without a turnover at Stanford (11/15/22) & at Grand Canvon (12/5/23).
- When he totals at least four assists and one or fewer turnovers, the team is 13-1 and all those wins have come when he starts. • In games in which he has one or fewer turnovers San Diego State has a 46-9 record & in games in which he has started and recorded one
- or fewer turnovers. SDSU is 28-7.
- Has 15 games of three or more steals and in those contests San Diego State has an 15-0 record.
- SDSU has won 21 of its last 22 games in which he has shot at least 50.0 percent and for his career the Aztecs are 37-5 when he makes at least half of his field goal attempts.
- Was the only Aztec true freshman (2020-21) to start back-to-back games since Nathan Mensah on March 15 & 16, 2019 and is just the third freshman in the last five seasons to start a game for SDSU (Matt Mitchell & Nathan Mensah).
- Scored a then-best 16 points (6-of-6 FG & 3-of-3 3FG) vs. Georgetown in the semifinal of the Paycom Wooden Legacy (the first SDSU player in 26 seasons to post a perfect night shooting from the field with at least six field goal attempts and at least three 3-point field goal attempts).

## Senior Guard Darrion Trammell

2023-24: 7.8 points, 2.0 rebs, 2.3 assists, 36.0 FG%, 28.3 3FG%, 78.1 FT%

Career: 14.1 points, 3.1 rebounds, 4.0 assists, 39.0 FG%, 32.9 3FG%, 81.5 FT%

- 2023 South Region Most Outstanding Player, NCAA South Regional All-Tournament Team, MW Player of the Week (Nov. 14)
- 2021-22 1st-team NABC All District 6, 1st-team All-WAC, WAC All-Defensive Team, WAC All-Tournament Team
- Is one of five active players to have scored at least 1,485 points, dished out at least 420 assists and committed no more than 245 turnovers since the start of the 2020-21 season.
- When he totals at least four assists in a game, his team is 49-14, but as an Aztec he is 20-2 when he does it.
- In four games in the South Regional, averaged 12.8 points, 4.0 rebounds w/ a .413 shooting percentage, including .381 from the bonus distance & hit the game winning FT to send SDSU to the Final Four.
- Can play both point and shooting guard, score from all three levels & in 105 career games, has 71 in which he has scored at least 10 points and his team is 49-22 in those contests.
- In six NCAA Tournament games last year, averaged 11.5 points, 3.7 rebounds and 0.8 assist per game.
   Scored 19 points (6.3 avg.) with 8 rebounds (2.7 avg.) in the Mountain West Tournament (3 games).
- Versus Cal State Fullerton (11/7/22) became the first Aztec to shoot at least .857 (6-of-7 FG), with a minimum six made field goals, in an SDSU debut since the start of the 1996-97 season.
- Seven (7) assists vs. Boise State (2/3/23) was a season high last year & six (6) vs. Long Beach State is his high this season.
- The only player in the MW with at least 110 assists, at least 46 steals, and no more than 59 turnovers last year.
- One of five active players in Division I, since the start of the 2020-21 campaign, who has shot at least 81.5 percent from the line with a minimum of 480 attempts.
- Only active player in the nation to score at least 1,485 points, while shooting at least 39.0 percent, getting 185 steals and dishing out at least 420 assists since the start of 2020-21.
- Only active player under 5' 11" in the nation, who since the start of 2020-21 has at least 420 assists, 185 steals and 15 blocked shots.
- One of four players in Division I who totaled at least 539 points, dished out at least 157 assists and had a 1.73:1 assist-to-turnover ratio and if you add his 5-10 height to the mix, he is the only player to accomplish those statistics in 2021-22.
- Ranked as the 5th most productive pick and roll scorer in the nation (6.9 ppg) in 2021-22, according to Synergy Sports.

## Sophomore Forward Elijah Saunders

2023-24: 7.1 points, 4.6 rebounds, 1.1 assists, 43.4 FG%, 30.0 3FG%, 93.8 FT% Career: 3.8 points, 2.7 rebounds, 0.8 assists, 40.6 FG%, 27.5 3FG%, 77.3 FT%

Earned the first start of his college career vs. Cal State Fullerton (11/6) where he set a then career-high w/ 9 points.

- Set his current career-best 16 points vs. Washington (11/19).
- Four blocks vs. Saint Mary's is a career-high and the most since Nathan Mensah swatted five vs. Alabama in the Sweet 16.
- In the first game of 2023-24 scored nearly 65% of his total point output from 2022-23 (9 pts in 2023-24 vs. 14 pts in 2022-23).
- In games in which he has shot at least 50.0 percent from the field, SDSU is 6-0.
- In the first five games in 2023-24, all starts, bettered his entire stat line from his freshman season (16 games).

## 2023-24 SAN DIEGO STATE ALPHABETICAL ROSTER

### **Most Recent Division I Season** E<u>xp</u>. No. Name Pos. Wt. PPG RPG APG Hometown (High School/Previous School) Ht. Yr. 2 Cade Alger 6-9 196 \*Sr. SQ 7.4 3.6 0.6 Oakdale, Calif. (Ripon Christian High/Seattle U) F 5 Lamont Butler G 6-2 205 Sr. 3L 8.7 2.7 3.2 Moreno Valley, Calif. (Riverside Poly High) 21 Miles Byrd G 6-7 185 SQ 4.3 0.5 1.5 Stockton, Calif. (Lincoln High) So. 10 **B.J.** Davis G 6-2 165 Fr. HS Modesto, Calif. (Modesto Christian High) ---------Euless, Texas (Veritas Prep (Ca.)) 0 Magoon Gwath F 7-0 190 Fr. HS ---------**Miles Heide** F 6-10 224 North Bend, Wash. (Mount Si High) 40 Fr. HS ---------0.9 0.1 Oakland, Calif. (Salesian College Prep) 11 Demarshay Johnson Jr. F 6-10 205 So. SQ 0.6 RS Chicago, Ill. (Orr Academy) 8 **Cameron Lawin** G 6-3 180 R-Fr. ---------Jaedon LeDee 6-9 240 \*Sr. 7.9 5.3 0.9 Houston, Texas (The Kincaid School/Ohio State/TCU) 13 F 1L Fremont, Calif. (Saint Francis High/College of San Mateo) 32 Desai Lopez 6-3 195 Jr. TR G ---------^12.3 6.9 Omaha, Neb. (Omaha Central High/Jacksonville State/Campbell) F \*Sr. 1.4 4 Jav Pal 6-9 185 TR 3 Micah Parrish G/F 195 Sr. 1L 7.4 3.6 0.6 Detroit, Mich. (River Rouge High/Oakland University) 6-6 42 **Rvan Raad** G 6-5 190 Fr. HS La Crescenta, Calif. (Crescenta Valley High) --------25 **Elijah Saunders** F 6-8 225 So. SQ 0.9 1.1 0.5 Phoenix, Ariz. (Sunnyslope High) G 24 Ryan Schwarz 6-1 175 Jr. HS Orinda, Calif. (Miramonte High) ---------9.8 2.4 2.9 Marin City, Calif. (St. Ignatius High/CCSF/Seattle U) 12 Darrion Trammell G 5-10 175 \*Sr. 11 **Reese Waters** 212 TR **^9.8** 3.2 Long Beach, Calif. (St. Bernard High/Southern California) 14 G 6-6 Sr. 1.1

^ - Stats from the final full season at his previous Division I institution. \* - utilizing the extra year of eligibility offered by the NCAA due to COVID-19. + - Will sit out the 2021-22 season due to NCAA transfer rules

## 2023-24 SAN DIEGO STATE NUMERICAL ROSTER

## Most Recent Division | Season

MOST RECENT DIVISION I SEASON										
No.	Name	Pos.	Ht.	Wt.	Yr.	Exp.	PPG	RPG	APG	Hometown (High School/Previous School)
0	Magoon Gwath	F	7-0	190	Fr.	ĤS				Euless, Texas (Veritas Prep (Ca.))
2	Cade Alger	F	6-9	196	*Sr.	SQ	0.7	0.2	0.0	Oakdale, Calif. (Ripon Christian High/Seattle U)
3	Micah Parrish	G/F	6-6	195	Sr.	11	7.4	3.6	0.6	Detroit, Mich. (River Rouge High/Oakland University)
4	Jay Pal	F	6-9	185	*Sr.	TR	^12.3	6.9	1.4	Omaha, Neb. (Omaha Central High/Jacksonville State/Campbell)
5	Lamont Butler	G	6-2	205	Sr.	3L	8.7	2.7	3.2	Moreno Valley, Calif. (Riverside Poly High)
8	Cameron Lawin	G	6-3	180	R-Fr.	RS				Chicago, Ill. (Orr Academy)
10	B.J. Davis	G	6-2	165	Fr.	HS				Modesto, Calif. (Modesto Christian High)
11	Demarshay Johnsor	ı Jr. F	6-10	205	So.	SQ	0.9	0.6	0.1	Oakland, Calif. (Salesian College Prep)
12	Darrion Trammel	G	5-10	175	*Sr.	11	9.8	2.4	2.9	Marin City, Calif. (St. Ignatius High/City College of San Francisco/Seattle U)
13	Jaedon LeDee	F	6-9	240	*Sr.	11	7.9	5.3	0.9	Houston, Texas (The Kincaid School/Ohio State/TCU)
14	Reese Waters	G	6-6	212	Sr.	TR	^9.8	3.2	1.1	Long Beach, Calif. (St. Bernard High/Southern California)
21	Miles Byrd	G	6-7	185	So.	SQ	4.3	0.5	1.5	Stockton, Calif. (Lincoln High)
24	Ryan Schwarz	G	6-1	175	Jr.	HS				Orinda, Calif. (Miramonte High)
25	Elijah Saunders	F	6-8	225	So.	SQ	0.9	1.1	0.5	Phoenix, Ariz. (Sunnyslope High)
32	Desai Lopez	G	6-3	195	Jr.	TR				Fremont, Calif. (Saint Francis High/College of San Mateo)
40	Miles Heide	F	6-10	224	Fr.	HS				North Bend, Wash. (Mount Si High)
42	Ryan Raad	G	6-5	190	Fr.	HS				La Crescenta, Calif. (Crescenta Valley High)

^ - Stats from the final full season of competition at previous Division I institution \* - Utilizing extra year of eligibility offered by the NCAA due to COVID-19

## **Head Coach: Assistant Coaches:**

Assistant to the Head Coach: **Assistant A.D. - Director of Operations: Director of Player Development: Graduate Assistant: Assistant Director of Athletic Medicine:** Assistant Director of Strenath & Conditionina:

## Brian Dutcher (Minnesota, 1982), Seventh Season (25th Season Overall at SDSU) David Velasquez (San Diego State, 2007), 11th Season (22nd Season Overall at SDSU) Chris Acker (Chaminade, 2004), Fifth Season (Fifth Season Overall at SDSU) JayDee Luster (Wyoming, 2011) Third Season (Third Season Overall at SDSU) Mark Fisher (Michigan, 2001), 11th Season (22nd Season Overall at SDSU) Matt Soria (San Diego State, 2002), 17th Season (24th Season Overall at SDSU) Aguek Arop (San Diego State, 2022), First Season (First Season Overall at SDSU) Ali Tavakol (San Diego State, 2022) Second Season (Second Season Overall at SDSU) Sergio Ibarra (Alfred University, 2006), Eighth Season (Eighth Season Overall at SDSU)

## PRONUNCIATIONS

## Cade Alger AL-jer (like Alger Hiss)

Magoon Gwath MAH-goon GA-wath

Cam Lawin lah-WEEN

Miles Heide

HIGH-dee

Jaedon LeDee JAY-den LUH-dee

Desai Lopez

DEH-sigh

Micah Parrish MIKE-uh

rad

Ryan Raad

Daniel Marshall (Arizona, 2008), First Season (First Season Overall at SDSU)

Elijah Saunders

ee-LIE-zhah SAWN-ders

**Darrion Trammell** DAIRY-on truh-MFI


Rvan Schwarz SH-war-zz

## **SDSU BROADCAST ROSTER** San Diego State vs. UNLV | Steve Fisher Court at Viejas Arena | San Diego, Calif. | Jan. 6, 2024



**# 0** Maaoon Gwath Forward 7-0, 190, Freshman - HS

Euless, Texas Veritas Prep (Calif.) PPG: - RPG: - APG: FG%: - 3FG: - FT%:





## #11 Demarshay Johnson Jr. Forward

6-10, 205, Sophomore - SQ Oakland, Calif. Salesian College Prep PPG: 0.6 RPG: 1.9 APG: 0.1 FG%: 50.0 3FG%: - FT%: 0.0



## #14 Reese Waters

Guard 6-6, 212, Junior - TR Long Beach, Calif. St. Bernard High/Southern California PPG: 13.3 RPG: 3.9 APG: 1.5 FG%: 45.1 3FG%: 43.4 FT%: 97.7



## # 40 Miles Heide

Forward 6-10. 224. Freshman - HS North Bend, Wash. Mount Si High PPG: 2.4 RPG: 3.0 BPG: 0.2 FG%: 57.1 3FG%: 0.0 FT%: 40.0



Assistant Coach Dave Velasquez 11th season (268-87, 137-42 MW) **Defensive emphasis** 22nd season overall at SDSU In 2002-03 was a student manager, then head manager, walk-on, scholarship athlete, director of player development and now AC



## # 2 Cade Alaer

Forward 6-9, 196, Senior - SQ Ripon, Calif. Ripon Christian High/Seattle U PPG: 0.5 RPG: 0.5 APG: 0.3 FG%: 0.0 3FG%: 0.0 FT%: 100

## #5 Lamont Butler

Guard 6-2, 205, Senior - 3L Moreno Valley, Calif. **Riverside Poly High** 

PPG: 8.1 RPG: 1.9 APG: 3.5 FG%: 39.5 3FG%: 29.3 FT%: 40.0

## Darrion Trammell

5-10, 175, Senior - 1L Marin City, Calif.

FG%: 36.0 3FG%: 28.3 FT%: 78.1

Miles Byrd Guard 6-7, 185, Sophomore - SQ Stockton, Calif. Lincoln Hiah PPG: 3.8 RPG: 2.5 APG: 0.9 FG%: 35.9 3FG%: 22.2 FT%: 80.0

## Head Coach Brian Dutcher 7th season (163-49, 82-25 MW)

<u>Honors</u> USA Today National Coach of the Year 2x NABC Division I District 17 Coach of the Year USBWA District IX Coach of the Year 2x MW Coach of the Year

Naismith Coach of the Year Finalist

Assistant Coach Chris Acker 5th season (120-25, 60-11 MW) Offensive emphasis 9th season as a Division 1 AC In 6 seasons as HC at Citrus College (92-9), and led Citrus to a California state title in 2008









#3 Micah Parrish

Guard 6-6, 195, Senior - 1L Detroit, Mich. River Rogue High/Oakland PPG: 10.2 RPG: 4.6 APG: 2.1 FG%: 43.5 3FG%: 37.5 FT%: 61.1

## # 10 **BJ Davis**

Guard 6-2, 165, Freshman - HS Modesto, Calif. Modesto Christian High PPG: 1.1 RPG: 0.6 APG: 0.1 FG%: 8.3 3FG%: 10.0 FT%: 83.3


## #13

Jaedon LeDee Forward 6-9, 240, Senior - 1L Houston, Texas The Kinkaid School/Ohio State/TCU PPG: 21.5 RPG: 8.5 APG: 1.5 FG%: 57.4 3FG%: 40.9 FT%: 76.0

# 25 Elijah Saunders Forward 6-8, 225, Sophomore - SQ Phoenix, Ariz. Sunnyslope High PPG: 7.1 RPG: 4.6 APG: 1.1 FG%: 43.4 3FG%: 30.0 FT%: 93.8



Assistant Coach JavDee Luster 3rd season (67-18, 29-7 MW) **Recruiting emphasis** 






# 12 Guard

Saint Ignatius High/Seattle U PPG: 7.8 RPG: 2.0 APG: 2.3

# 21

# **BRIAN DUTCHER**



Head Coach Seventh Season • 25th Season Overall at SDSU • Minnesota, 1982

Brian Dutcher enters his seventh season as head coach after leading the Aztecs to six Mountain West title games, their conference-high 11th, 12th, 13th, 14th, 15th and 16th Mountain West titles and four trips to the NCAA tournament, including a run to the 2023 national championship game.

Dutcher, who ascended to head coach following Steve Fisher's retirement announcement on April 11, 2017, was on The Mesa for all of Fisher's 18 seasons. He held the title of associate head coach/head coach in waiting for six years and is the program's 15th head coach.

Over the course of his 24 years at San Diego State, Dutcher has helped the Aztecs reach the postseason 17 times, including 12 trips to the NCAA tournament, win a conference-best 16 Mountain West titles and record 18 seasons of at least 20 victories. He is the only coach in the 102-year history of San Diego State men's basketball to win at least 20 games in each of his first six seasons and his 151 victories are the most of any first-time Division I head coach who began at their current institution since the start of the 2017-18 season.

His .763-win percentage (151-47) entering the 2023-24 season is the best in program history, as is his .550-win percentage (11-9) against top-25 opposition.

In 2017-18, Dutcher's first roster as head coach featured a pair of seniors, Trey Kell and Malik Pope, that had won multiple league titles and had NCAA tournament experience. The Aztecs won six consecutive games to end the regular season and captured the program's 11th crown, the Mountain West tournament title, and returned to the NCAA tournament. Dutcher was the only first-year head coach to guide his team to the 2018 NCAA tourney and one of six to have won at least 20 games. SDSU finished the campaign with a 22-11 record, with the 22 wins representing the most by a first-year Aztec men's basketball head coach and the second-most among first-year coaches that season.

The 2018-19 season saw the Aztecs return to the Mountain West championship game after twice defeating nationally ranked Nevada, including a 65-56 victory over the Wolf Pack in the semifinal of the MW tournament. The team was 21-13, the 13th consecutive season with at least 19 victories.

In 2019-20, his squad ripped off a program-record 26 straight wins to open the season and peaked, for eight weeks, at No. 4 in both the AP and Coaches top-25 polls, before finishing the regular season at No. 6. The Aztecs went 30-2 on the year, including 17-1 in Mountain West play and Dutcher earned USA Today National Coach of the Year, Mountain West Coach of the Year (in both the coaches and media polls), NABC Division I District 17 Coach of the Year and USBWA District IX Coach of the Year. In addition, he was a finalists for the 2020 Werner Ladder Naismith Men's College Coach of the Year Award.

In program history, the team's 30 wins are the fifth most and its two defeats are the fewest. SDSU's 17 wins in MW play are the most in program history. Its one loss in league action is the fewest in the Aztecs' Division I era and equals the fewest since 1926-27, when it moved from junior college to the National Association of Intercollegiate Athletics (NAIA). San Diego State opened the 2019-20 league slate with a 15-game winning streak also which set a Mountain West record.

Led by junior guard and consensus All-American Malachi Flynn, who would be a first-round selection of the NBA Toronto Raptors, the team won the Continental Tires Las Vegas Invitational with a blowout victory over Creighton and a 16-point comeback win against Iowa in the championship game. In addition, the Aztecs handed Utah a 28-point loss in the Basketball Hall of Fame Classic, three days after the Utes beat No. 6 Kentucky.

In the COVID-affected season of 2020-21, the Aztecs were once again the cream of the Mountain West crop posting a 23-5 record, including a 14-3 mark in league play. San Diego State earned the league's regular season and tournament crowns an in the NCAA tournament were a 6-seed. For the second consecutive campaign, Dutcher was named Coach of the Year of both the Mountain West and NABC Division I District 17.

The Aztecs opened 2020-21 with a win over No. 22 UCLA and later won at No. 23 Arizona State. The team reached the MW title game for the fourth straight season earning a measure of revenge in the championship game, defeating Utah State, 68-57, which had had knocked them off in the previous two league title games.

The team was led by seniors Matt Mitchell and Jordan Schakel, who became the 34th and 35th players in program history, respectively, to score 1,000 points in their careers. Mitchell was named an honorable-mention AP All-American honors, Mountain West Player of the Year, first-team All-Mountain West, Mountain West All-Defensive Team, NABC first-team All-District 17, USBWA first-team All-District IX, Basketball Times West Coast All-District Team, Mountain West Tournament Most Valuable Player, Mountain West All-Tournament Team and was the sixth player, and first Aztec, in Mountain West history to earn Player of the Year & Tournament MVP in the same year. Schakel was second-team All-District 17 and a Mountain West All-Tournament Team honoree.

The 2021-22 campaign demonstrated that despite losing its top three scorers from the previous

season, the Aztecs reload while other programs rebuild. For the fifth consecutive year, Dutcher guided the Aztecs to 20-plus wins (23-9), and a bid to the NCAA tournament, the third since taking the helm of the program. If not for the cancellation of the 2020 NCAA tournament, SDSU, which was projected to be a No. 1 or No. 2 seed with a 30-2 record, the 2021-22 season would have marked the program's third straight, and fourth overall, NCAA appearance under Dutcher.

San Diego State authored a 79-49 dismantling of No. 20 Colorado State at Viejas Arena, the worst beating SDSU has ever handed to a ranked opponent, and a 63-58 win over the No. 23 Rams in the semifinal of the Mountain West Championship. Entering 2022-23, Dutcher was 5-0 against top-25 opponents in Viejas Arena and 9-6 overall against ranked teams.

Matt Bradley, a transfer from California, slipped seamlessly into the Aztecs offense, led the team in scoring, 16.9 points per game, and was named the Mountain West Newcomer of the Year, first-team All-Mountain West, second team NABC All-District 17 and earned both ESPN and NCAA March Madness National Player of the Week honors. In addition, sophomore guard Lamont Butler was a Mountain West All-Defensive Team designee and Chad Baker was the league's sixth man of the year.

The years leading to 2022-23 set the stage for men's basketball history. Following its 15th and 16th Mountain West Crowns, San Diego State earned a No. 5-seed in the NCAA Tournament and began the most epic run in program history. In its 10th appearance in the last 13 NCAA Tournaments, the Aztecs ended five multi-game win streaks in snapping the College of Charleston's 10-game win streak in the NCAA First Round and Furman's seven-game win streak in the second round. It then ended No. 1/2 Alabama's five-game win streak in the Sweet 16, Creighton's three-game win streak in the Elite 8 and Florida Atlantic's 11-game win streak in the Final Four.

## Brian Dutcher Year-By-Year (Division I Only)

		Ove	rall	Confe	erence			
Year	School (Position)	W-L	Pct.	W-L	Pct.	Postseason/Championships		
10 Seasons	at Michigan (AC)	233-98	.704	111-67	.624	8 NCAAs, 10 Postseason Appearances		
						NCAA Champion (1989), NCAA Runne		
						Up (1992, 93)		
		Ove	rall	Confe	erence			
Year	School (Position)	W-L	Pct.	W-L	Pct.	Postseason/Championships		
1999-00	SDSU (Asst. HC)	5-23	.179	0-14	.000			
2000-01	SDSU (Asst. HC)	14-14	.500	4-10	.286			
2001-02	SDSU (Asst. HC)	21-12	.636	7-7	.500	NCAA 1st round; MW Tournament		
2002-03	SDSU (Asst. HC)	16-14	.533	6-8	.429	NIT second round		
2003-04	SDSU (Asst. HC)	14-16	.467	5-9	.357			
2004-05	SDSU (Asst. HC)	11-18	.379	4-10	.286			
2005-06	SDSU (Asst. HC)	24-9	.727	13-3	.813	NCAA 1st Round; MW RS, Tournamen		
2006-07	SDSU (Asst. HC)	22-11	.667	10-6	.625	NIT 2nd Round		
2007-08	SDSU (Asst. HC)	20-13	.606	9-7	.563	NIT 1st Round		
2008-09	SDSU (Asst. HC)	26-10	.722	11-5	.688	NIT Semifinals		
2009-10	SDSU (Asst. HC)	25-9	.735	11-5	.688	NCAA 1st Round; MW Tournament		
2010-11	SDSU (Asst. HC)	34-3	.919	14-2	.875	NCAA Sweet 16; MW RS, Tournament		
2011-12	SDSU (HCIW)	26-8	.765	10-4	.714	NCAA 2nd Round; MW RS		
2012-13	SDSU (HCIW)	23-11	.676	9-7	.563	NCAA 3rd Round		
2013-14	SDSU (HCIW)	31-5	.861	16-2	.889	NCAA Sweet 16; MW RS		
2014-15	SDSU (HCIW)	27-9	.750	14-4	.778	NCAA 3rd Round; MW Co-RS		
2015-16	SDSU (HCIW)	28-10	.737	16-2	.889	NIT Semifinals; MW RS		
2016-17	SDSU (HCIW)	19-14	.576	9-9	.500			
18 Seasons	s as Asst. Coach	386-209	.648	168-114	.596	8 NCAAs, 13 Postseason Appearance		
2017-18	SDSU (HC)	22-11	.667	11-7	.611	NCAA 1st Round; MW Tournament		
2018-19	SDSU (HC)	21-13	.617	11-7	.611			
2019-20	SDSU (HC)	30-2	.966	17-1	. <b>9</b> 44	MW Regular Season (postseason cancele		
2020-21	SDSU (HC)	23-5	.821	14-3	.824	NCAA 1st Round, MW RS & Tourname		
2021-22	SDSU (HC)	23-9	.719	13-4	.765	NCAA 1st Round		
2022-23	SDSU (HC)	32-7	.821	15-3	.833	NCAA title game, MW RS & Tourname		
2023-24	SDSU (HC)	12-2	.857	1-0	1.000	• · ·		
6+ Seasons	s as SDSU HC	163-49	.769	82-25	.766	4 NCAA, 6 MW Titles		
24 Seasons	at SDSU	549-258	.680	250-139	.643	12 NCAAs, 17 Postseason Appearance		
		Ove	rall	Confe	erence			
		W-L	Pct.	W-L	Pct.	Postseason		
34-Season	Career Totals	782-356	.687	361-206	.637	21 NCAAs, 27 Postseason Appearance		

<b>POINTS</b>	
Season	2 vs. Saint Katherine (12/19/23
Career	6 vs. Wyoming (1/30/21)
D . I	л.

٢Ì

## Kebou

Season	2 vs. Saint Katherine (12/19/23)
Career	2 vs. Saint Katherine (12/19/23)
	2 vs. Occidental (12/2/22)
	2 at Air Force (1/24/21)

## Assists

Season	1 vs. Saint Katherine (12/19/23)
Career	1 vs. Saint Katherine (12/19/23)

## **Field Goals**

Season Career 2 vs. Wyoming (1/30/21) 2 at Air Force (1/24/21)

## **Field Goals Attempted**

5 vs. Saint Katherine (12/19/23) Season 5 vs. Saint Katherine (12/19/23) Career

## **Three-Point Field Goals**

### Season Career 1 vs. Occidental (12/2/22)

1 vs. Cal State Fullerton (11/7/22)

## **Three-Point FG Attempted**

2 vs. Saint Katherine (12/19/23) Season Career 2 vs. Saint Katherine (12/19/23) 2 vs. Occidental (12/2/22) 2 vs. Long Beach State (11/30/21)

## Free Throws

2 vs. Saint Katherine (12/19/23) Season 2 vs. Saint Katherine (12/19/23) Career 2 vs. Wyoming (1/30/21)

## **Free Throws Attempted**

2 vs. Saint Katherine (12/19/23) Season 2 vs. Saint Katherine (12/19/23) Career 2 vs. Wyoming (1/30/21) 2 at Air Force (1/24/21)

### **Steals** Season

Career 1 vs. Long Beach State (11/30/21) 1 vs. Georgetown (11/25/21)

## **Blocked Shots**

Season 1 vs. UNLV (1/24/22) Career

## **Minutes Played**

Season	7:50 vs. Saint Katherine (12/19/23)
Career	7:50 vs. Saint Katherine (12/19/23)

2 • CADE ALGER (AL-ier)

## FORWARD $\bullet$ 6-9 $\bullet$ 196 $\bullet$ SENIOR - SQ OAKDALE, CALIF. (RIPON CHRISTIAN HIGH/SEATTLE U)

SDSU Record: 26-2 (.929) MW Record: 13-0 (1.000)

## **Quick Hits**

- Earned a scholarship prior to 2023-24 after three years (24 appearances in the last three seasons) as a non-scholarship player.
- Utilizing the NCAA's offer of an additional year of eligibility due to the COVID-19 pandemic. His .833 field goal percentage (5-of-6), without minimums applied, was the highest on the squad

## in 2020-21.

## As a Senior (2023-24 Season)

- Made his season debut vs. Saint Mary's (11/17). Logged a season-high two minutes against Point Loma Nazarene (11/27).
- Scored his first points of the season and recorded his first career assist vs. Saint Katherine (12/19).
- Played for two minutes against Fresno State (1/3).
- - As a Junior (2022-23 Season)
  - Appeared in a career-high nine contests. Knocked down his first career 3-pointer vs. Cal State Fullerton (11/7).
  - Scored his second career 3-pointer vs. Occidental, and hauled in 2 rebounds vs. Occidental (12/2).
  - Was on the floor for a career-high 5:08 vs. Occidental. .
  - Attempted one shot vs. UConn (4/3) in the NCAA national championship game.

## As a Sophomore (2021-22 Season)

- Appeared in seven games and played a total of 15 minutes, all of the bench.
- Sank 2-of-8 field goal attempts.
- Set single-season bests with a block vs. UNLV (1/24) and two steals, one each vs. Georaetown (11/25) and Long Beach State (11/30).
- Attempted the first three 3-pointers of his career, including a single-game high two vs. Long Beach State

## As a Redshirt Freshman (2020-21 Season)

- Made his collegiate debut vs. UC Irvine (11/27).
- Saw a season-high 3:44 of action vs. St. Katherine (12/2).
- Recorded his first collegiate points at Air Force (1/22).
- Scored four points and grabbed the first two rebounds of his career at Air Force (1/24). .
  - Went 2-of-2 from the floor & the line against Wyoming (1/30) to set a career-high w/ 6 pts.
- Scored in back-to-back games (at Air Force 1/22 & 1/24) for the first time in his college career.
- . Five consecutive appearances (Jan. 22 at Air Force-to-Feb. 8 vs. San Jose State) are a career-high.

## As a Freshman at Seattle U (2019-20 Season)

Utilized his redshirt season.

- **High School**
- A graduate of Ripon (Calif.) Christian High School.
- As a senior averaged 18.0 points, 13.2 rebounds and 3.0 assists (according to MaxPreps.com) and finished his career with more than 1,000 points.
- Led his team to a 20-11 record, 10-2 in Trans Valley League (TVL) play, and a berth in the CIF state . tournament in 2018-19 and a two-time first-team All-TVL selection.
- In his senior year (2018-19) was named a first-team Front Row Preps All-Region and CalHiSports. com All-State performer as well as D5 Scholar Athlete of the Year.
- As a junior, led team to the CIF Sac-Joaquin Division 6 Section championship, was named Modesto Bee All-District Team and earned the CIF Sac-Joaquin Sportsmanship Award. Named team MVP as a sophomore and senior.

## HONORS

## 2020-21

Academic All-Mountain West

## ALCED CADEED CTATICTICS

ALGE	<u>K (AK</u>	EEK SIAII	21162																
Year	G-GS	MinAvg.	FG-FGA	Pct.	3P-3PA	Pct.	FT-FTA	Pct.	OR	DR	Reb	Avg.	PF-D	AT	TO	BS	ST	Pts	Avg.
20-21	8-0	17-2.1	5-6	.833	0-0	.000	3-5	.600	2	0	2	0.3	1-0	0	1	0	0	13	1.6
21-22	7-0	15-2.1	2-8	.250	0-3	.000	0-0	.000	0	2	2	0.3	1-0	0	1	1	2	4	0.6
22-23	9-0	18-2.0	2-5	.400	2-5	.400	0-0	.000	0	2	2	0.2	2-0	0	0	0	0	6	0.7
<u>23-24</u>	4-0	13-3.3	0-5	.000	0-2	.000	2-2	1.000	1	1	2	0.5	1-0	1	2	0	0	2	0.5
TOTAL	28-0	59-2.1	9-24	.375	2-10	.200	5-7	.714	3	5	8	0.3	5-0	1	4	1	2	25	0.9

## 2023-24 GAME-BY-GAME STATISTICS

	.020	210	/ <b>.</b>		<b>.</b>							_
Opponent	GS	MP	FG	3FG	FT	O-D-R	PF	TP	A	TO	S	B
CAL STATE FULLERTON		INJ										
at Brigham Young		INJ										_
LONG BEACH STATE		DNP										
vs. Saint Mary's		1	0-0	0-0	0-0	0-0-0	0	0	0	1	0	0
vs. Washington		DNP										
vs. California		DNP										
POINT LOMA NAZARENE		2	0-0	0-0	0-0	0-0-0	1	0	0	0	0	0
<u>at UC San Diego</u>		DNP										
at Grand Canyon		DNP										
UC IRVINE		INJ										
SAINT KATHERINE		8	0-5	0-2	2-2	1-1-2	0	2	1	0	0	0
STANFORD		DNP										
<u>at Gonzaga</u>		DNP										
FRESNO STATE		2	0-0	0-0	0-0	0-0-0	0	0	0	0	0	0
UNLV												
at San Jose State												
at New Mexico												
NEVADA												
at Boise State												
WYOMING												
at Colorado State												
UTAH STATE												
<u>at Air Force</u>												
<u>at Nevada</u>												
COLORADO STATE												
NEW MEXICO												
<u>at Utah State</u>												
<u>at Fresno State</u>												
SAN JOSE STATE												
at UNLV												
BOISE STATE												_

## MISCELLANEOUS STATS/SAN DIEGO STATE RECORD

2023-	24 Season		Career	
Category	Games	SDSU W/L	Games	SDSU W/L
Double-Figure Scoring	0	0-0	0	0-0
15-Point Games	0	0-0	0	0-0
Led SDSU in Scoring	0	0-0	0	0-0
Led SDSU in Rebounding	0	0-0	0	0-0
Led SDSU in Assists	0	0-0	0	0-0
Multiple Three-Pointers	0	0-0	0	0-0
One Turnover or Less	3	3-0	27	25-2

Consecutive Games	Current	Long
Consecutive Games Played	1	5
Without Fouling Out	28	28*
Scoring A Point	-	3
At Least One Three-Pointer	-	2
One Turnover or Less	28	28*
* Denotes an active star of		

\* - Denotes an active strea

_
Dainta
FOILTS

```
Season
           17 vs. Cal State Fullerton (11/6/23)
           20 at Wright State (3/3/22)*
Career
           20 vs. Cleveland State (2/26/22)*
           20 at Northern Kentucky (2/4/22)*
```

## Dol

Venoou	us
Season	10 at UC San Diego (12/1/23)
Career	12 at West Virginia (11/9/21)*
	12 at Milwaukee (2/20/21)*
	12 vs. Cleveland State (2/5/21)*

## Accist

ASSISTS	
Season	4 vs. Point Loma Nazarene (11/27/23)
	4 vs. Saint Mary's (11/17/23)
Career	4 vs. Point Loma Nazarene (11/27/23)
	4 vs. Saint Mary's (11/17/23)
	4 at Robert Morris (2/11/22)*
	4 vs. Michigan Dearborn (1/24/22)*
	4 vs. Ohio Christian (1/7/22)*
	4 vs. Cleveland State (3/9/21)*

- 4 vs. Northern Kentucky (3/8/21)\*

## Field Go

Ticia O	Juli
Season	6 at UC San Diego (12/1/23)
	6 vs. Cal State Fullerton (11/6/23)
Caroor	8 vc Konnocaw State (12/12/22)

## Field Could Atto

I ICIU C	
Season	12 at UC San Diego (12/1/23)
Career	14 vs. Purdue Fort Wayne (2/24/22)*
	14 at Northern Kentucky (2/4/22)*

## Three-Point Field Goals

5 vs. Cal State Fullerton (11/6/23) Season 5 vs. Cal State Fullerton (11/6/23) Career 5 vs. Wright State (2/18/22)\*

## Three-Point FG Attempted

7 at Grand Canyon (12/5/23) Season 10 vs. IUPUI (3/1/22)\* Career

## Free Throws

Season	6 vs. Saint Mary's (11/17/23)
Career	11 at Robert Morris (2/13/21)*

## Free Throws Attempted

Season	7 vs. Saint Mary's (11/17/23)
Career	15 at Robert Morris (2/13/21)*
Steals	

### 4 at Grand Canyon (12/5/23) Season

4 vs. Cal State Fullerton (11/6/23) 4 - 9x; last: at GCU (12/5/23) Career

## **Blocked Shots**

2 vs. Long Beach State (11/14/23) Season Career 2 - 8x; last vs. LBSU (11/14/23)

## Minutes Played

37:11 vs. Washington (11/19/23) Season Career 48 at Milwaukee (2/20/21)\* - at Oakland

## HONORS

## 2023-24

Continental Tire Main Event All-Tournament Team

## 2021-22

Horizon League All-Defensive Team

## 2020-21

Horizon League All-Freshman Team Three-Time Horizon League Freshman of the Week

PAR	<u>RISH C</u>	<u>AREER STA</u>	TISTICS														* - a	t Oakland	
Year	G-GS	MinAvg.	FG-FGA	Pct.	3P-3PA	Pct.	FT-FTA	Pct.	OR	DR	Reb	Avg.	PF-D	AT	TO	BS	ST	Pts	Avg.
20-21*	29-27	842-29.0	93-169	.550	15-43	.349	53-75	.707	69	98	167	5.8	79-3	33	32	15	50	254	8.8
21-22*	30-30	1030-34.3	114-259	.440	47-133	.353	88-110	.800	50	129	179	6.0	74-3	43	56	7	51	363	12.1
22-23	39-1	838-21.5	93-246	.378	49-139	.353	55-72	.764	33	108	141	3.6	81-1	25	40	12	27	290	7.4
<u>23-24</u>	14-14	404-28.9	50-115	.435	21-56	.375	22-36	.611	11	53	64	4.6	39-1	30	15	4	22	143	10.2
TOTAL	112-72	3,107-27.7	350-789	.444	132-371	.356	218-293	.744	163	388	551	4.9	273-8	131	143	38	150	1,050	9.4



## MICAH PARRISH (MIKE-uh)

## $GUARD/FORWARD \bullet 6-6 \bullet 195 \bullet SENIOR - 1L$ ROCHESTER, MICH. (RIVER ROUGE HIGH/OAKLAND UNIVERSITY)

SDSU Record: 44-9 (.830) MW Record: 16-3 (.842)

### **Quick Hits** First name pronounced MIKE-uh.

•

 A wing who can score from three levels, plays Aztec-level def. and is an accomplished rebounder. Has two years of eligibility available. •

## As a Senior (2023-24 Season)

- Made five-of-six three point attempts against Cal State Fullerton (11/6) to match a career high.
- Equaled season best w/ six rebs. at Brigham Young (11/10). .
- Scored in double figures & matched a career high w/ 2 blocks against Long Beach State (11/14).
- Against Saint Mary's (11/17) recorded four assists for the first time as an Aztec. .
- Versus Washington (11/19) reached double figure scoring for the fourth time in five games. •
  - Put together his first double-double as an Aztec at UC San Diego (12/1).
- Scored in double figures for the sixth time this season at Grand Canyon (12/5).
- Made the game winning shot with 11 seconds left to beat UC Irvine (12/9).
- Reached double figues for the 50th time in his career against Stanford (12/21).
- Scored in double figures for the fifth time in seven games while also grabbing a team leading seven rebounds vs. Fresno State (1/3).

## As a Junior (2022-23 Season)

- Scored nine points at Stanford (11/15), where he knocked down multiple threes for the first time as an Aztec, and for the 19th time in his collegiate career.
- Hit the game-winner against UC Irvine (11/29) when he drained a 3-pointer from the corner with 2 seconds left, putting the Aztecs up 71-69 to seal the win.
  - Set season-best in points (19), field goals (8) and matched a season-high with 13 field goal attempts (13) vs. Kennesaw State (12/12).
- Is the second Aztec (also: Winston Shepard) since at least 1999-00 to go scoreless from the floor, but be successful on at least 7 free throws without a miss (at Air Force, 1/21).
- Scored 16 points (6-for-11 FG, 2-for-5 3PFG) with 6 rebounds off the bench vs. Furman in the NCAA MISCELLANEOUS STATS/SAN DIEGO STATE-OAKLAND RECORD Second Round, including 14 in the first half.

## As a Sophomore at Oakland (2021-22 Season)

Horizon League Rankings: No. 6 in steals per game, No. 7 in free-throw percentage, No. 8 in steals, No. 8 in minutes per game, No. 9 in free throws, No. 15 in minutes NCAA Rankings: No. 105 in steals per game, No. 115 in steals, No. 122 in minutes per game, No. 154

## in free-throw percentage, No. 285 in free throws, No. 314 in minutes

- Reached double figure scoring in 19 games, including three times reaching a career high 20 points at Northern Kentucky (2/4), Cleveland State (2/26) and at Wright State (3/3).
  - Recorded two double doubles 10 points and 12 rebounds at West Virginia (11/9) and 15 points and 11 rebounds at Bowling Green (12/7).
- Shot at least 40.0 percent in 17 contests and 50.0 percent or better in 12 games.
- His 179 rebounds were the second most on the squad.
- Grabbed at least five boards in 20 games and the Golden Grizzlies were 14-6 in those contests.
- Among 13 games with multiple assists. Oakland was 11-2 in those contests.

## Would have been the fourth player in the MW in 2021-22 to have scored 363 points, dished out 43 assists, and totaled 51 steals. Add in his 179 rebounds and he is one of two and the only one who will compete in the Mountain West in 2022-23.

## As a Freshman at Oakland (2020-21 Season)

Horizon League Rankings: No. 1 in steals, No. 3 in steals per game, No. 9 in minutes, No. 10 in offensive rebounds, No. 11 in rebounds, No. 14 in double doubles NCAA Rankings: No. 34 in steals, No. 82 in steals per game, No. 137 in offensive rebounds, No. 186 in rebounds, No. 212 in minutes, No. 333 in double doubles Made his college debut at Xavier (11/25) grabbing eight rebounds, dishing out an assist and having three steals with two points.

Shot over 40.0 percent in 21 games, over 50.0 percent in 19, over 60.0 percent in 15 and 70.0 percent or higher in nine.

## Trending

•

•

In 20 games as an Aztec in which he's hit multiple 3-pointers, the team is 18-3 and he is shooting 49.1 percent from the floor (85-of-173) and .510 (52-of-102) from beyond the arc. In the 30 games in which he has grabbed at least four rebounds, the Aztecs are 27-3.

- In MW games last season, he averaged 7.4 points, 3.6 rebounds and 0.8 assists & 48.8 percent of his buckets are from the bonus distance (21-of-43).
- At UCSD (12/1) recorded first double double as an Aztec (15 pts, 10 rebs) & the fifth of his career, but it was the first in a winning effort.

## Is one of five active players with at least 1,000 points, 500 rebounds and 150 steals in their careers in less than 3,200 minutes.

2023-24 GAME-BY-GAME STATISTICS

	2020	210	7.111	יש			1131	105			ļ	
Opponent	GS	MP	FG	3FG	FT	O-D-R	PF	TP	A	TO	S	B
CAL STATE FULLERTON	*	21	6-8	5-6	0-2	0-6-6	4	17	3	1	4	0
at Brigham Young	*	27	2-4	1-3	0-1	0-6-6	5	5	1	4	1	0
LONG BEACH STATE	*	36	5-10	1-4	2-4	0-5-5	1	13	2	0	2	2
vs. Saint Mary's	*	31	2-7	1-3	6-7	0-5-5	1	11	4	1	1	1
vs. Washington	*	37	4-7	2-4	5-5	0-1-1	3	15	3	2	2	0
vs. California	*	34	3-9	1-1	1-3	0-3-3	3	8	1	0	2	0
POINT LOMA NAZARENE	*	25	2-6	1-3	0-0	1-4-5	3	5	4	1	0	0
at UC San Diego	*	36	6-12	2-5	1-1	5-5-10	2	15	1	2	2	0
at Grand Canyon	*	31	3-10	3-7	1-4	1-2-3	4	10	1	0	4	0
UC IRVINE	*	34	4-9	2-5	4-5	1-4-5	3	14	3	1	1	0
SAINT KATHERINE	*	18	3-9	0-4	1-1	0-2-2	2	7	1	2	1	0
STANFORD	*	30	4-9	1-4	1-3	2-3-5	4	10	3	0	2	0
at Gonzaga	*	16	1-6	0-3	0-0	0-1-1	2	2	1	0	0	1
FRESNO STATE	*	28	5-9	1-4	0-0	1-6-7	2	11	2	1	0	0
UNLV												
at San Jose State												
at New Mexico												
NEVADA												
at Boise State												
WYOMING												
at Colorado State												
UTAH STATE												
at Air Force												
at Nevada												
COLORADO STATE												
NEW MEXICO												_
at Utah State												
at Fresno State												
SAN JOSE STATE												
at UNLV												_
BOISE STATE												

2023-	24 Season		Career	
Category	Games	SDSU W/L	Games	SDSU/OAK W/I
Double-Figure Scoring	9	8-1	51	32-19
15-Point Games	3	3-0	23	14-9
10-Rebound Games	1	1-0	6	1-5
Double Doubles	1	1-0	5	1-4
Led TEAM in Scoring	1	1-0	7	6-1
Led TEAM in Rebounding	2	2-0	16	6-10
Led TEAM in Assists	2	2-0	6	5-1
Multiple Three-Pointers	5	4-1	39	27-12
One Turnover or Less	10	9-1	71	47-24

Long

72

58

### **Consecutive Games** Current Consecutive Games Played Scoring A Point One Turnover or Less

Points

eason	15 vs. UC Irvine (12/9/23)
areer	26 vs. UNC Asheville (3/5/23)*

## Rebounds

6 vs. Fresno State (1/3/24) Season 12 at Radford (2/25/23)\* Career

## Assists

3 vs. Long Beach State (11/14/23) Season 5 vs. Tennessee State (1/14/21)+ Career

## **Field Goals**

4 vs. UC Irvine (12/9/23) Season 11 vs. UNC Asheville (3/5/23)\* Career

## **Field Goals Attempted**

Season	6 vs. UC Irvine (12/9/23)
Career	18 vs. UNC Asheville (3/5/23)*

## Three-Point Field Goal

Season	2 vs. Stanford (12/21/23)
	2 vs. UC Irvine (12/9/23)
Career	3 vs. Charleston Southern (2/15/23)*
	3 at Longwood (2/4/23)*

## Three-Point FG Attempted

3 vs. UC Irvine (12/9/23) Season 7 vs. UNC Asheville (3/5/23)\* Career 7 at Longwood (2/4/23)\* 7 vs. UNC Asheville (1/28/23)\*

## Free Throws

5 vs. UC Irvine (12/9/23) Season 8 vs. Presbyterian (3/1/23)\* Career **Free Throws Attempted** 7 vs. UC Irvine (12/9/23) Season 10 vs. Presbyterian (3/1/23)\* Career

## Steals

1 at Brigham Young (11/10/23) Season 4 vs. Jacksonville (11/23/22)\* Career

## **Blocked Shots**

2 vs. Fresno State (1/3/24) Season 2 vs. Saint Katherine (12/19/23) 2 vs. Cal State Fullerton (11/6/23) 4 vs. Jacksonville (11/23/22)\* Career 4 vs. St. Augustine's College (11/7/22)\*

## Minutes Played

26:07 at Gonzaga (12/29/23) Season 40 at Charleston Southern (1/21/23)\* Career

## \* - at Campbell

+ - at Jacksonville State

# JAY PA

## FORWARD • 6-9 • 185 • SENIOR - TR OMAHA, NEBRASKA (OMAHA CENTRAL HIGH/JACKSONVILLE STATE/CAMPBELL)



SDSU Record: 12-2 (.857) MW Record: 1-0 (1.000)

## **Quick Hits**

- The prototypical Aztec wing with strength, speed and the ability to play above and finish at the rim.
- In 2022-23 was the only player in Division I who on a minimum of 250 field goal attempts shot at least 58.0 percent from the field and at least 32.5 percent from the bonus distance in a minimum of 75 3-point shot attempts.
- Utilizing the NCAA's offer of an additional year of eligibility due to the COVID-19 pandemic.

## As a Senior (2023-24 Season)

- Recorded a game-high two blocks in his first game as an Aztec vs. Cal State Fullerton (11/6).
- Set a season high with three assists while matching a season high with two rebounds against Long Beach State (11/14).
- Set a season-high and led the team with 15 points against UC Irvine (12/9).
- Blocked multiple shots and scored in double figures each for the second time as an Aztec vs. Saint Katherine (12/19).
- Made multiple 3-pointers for the second time as an Aztec against Stanford (12/21).
- Matched a season-high with four rebounds in a season-high 26 minutes at Gonzaga (12/29).
- Set a season-high with six rebounds vs. Fresno State (1/3).

## As a Senior at Campbell (2022-23 Season)

Big South Rankings: No. 3 in blocks, No. 3 in defensive rebounding, No. 5 in rebounding, No. 8 in offensive rebounding, No. 16 in scoring

## NCAA Rankings: No. 59 in blocks per game, No. 63 in blocks, No. 107 in double doubles, No. 175 in rebounds per game, No. 178 in defensive rebounds per game, No. 186 in rebounds, No. 279 in offensive rebounds per game

- A starter in all 32 games in which he appeared.
- Averaged 12.3 points and 6.9 rebounds in 31.1 minutes per game.
- Shot 58.0 percent (149-of-257) from the floor, including 32.9 percent (26-of-79) from the bonus distance, and 73.4 percent (69-of-94) from the line.
- More than doubled his steals (13-to-30) and auadrupled his blocks (12-to-48) from 2021-22 to 2022-23.
- Shot at least 40.0 percent 30-of-31 games in which he attempted at least one field goal.
- Scored in double figures in 23 games and among them recorded seven double doubles.

## As a Junior at Jacksonville State (2021-22 Season)

- Appeared in 28 games including one start for the ASUN regular-season champs.
- Averaged 2.9 points and 2.5 rebounds in 11.4 minutes per game.
- Shot 29-of-57 (50.9 percent) from the field, including 8-of-13 (61.5 percent) in the final nine games of the campaign.
- The team finished 21-11 overall, 13-3 in the ASUN and played 2-seed Auburn in the NCAA Tournament.

## As a Sophomore at Jacksonville State (2020-21 Season)

- NCAA Rankings: No. 318 in blocks
- Appeared in 27 games, earning starting assignments in 21. Averaged 5.2 points, 4.4 rebounds and 1.7 assists in 24.3 minutes per game.
- Shot 52-of-126 (41.3 percent) from the floor, including 16-of-62 (25.8 percent) from three-point range, and 20-of-31 (64.5 percent) from the line.
- Played at least 20 minutes in 23-of-27 appearances, including a season-high 36 at Morehead State (1/9).

## As a Freshman at Clarendon (Texas) College (2019-20 Season)

- Appeared in 16 games, including nine starts, averaging 10.3 points and 5.6 rebounds.
- Shot 59.0 percent from the field, including 55.3 percent from distance.
- Helped lead the program to a 29-3 record and a top-10 National Junior College Athletic Association (NJCAA) ranking.

## Tre<u>nding</u>

- In the last 32 games in which he has attempted at least one field goal, he's shot 50.0 percent from the floor in 25 contests.
  - In the 21 career games in which he has at least two blocked shots, he is averaging 11.5 points (53.7 FG%) and grabs 7.3 boards.
- In 67 career games in which he has committed one or fewer turnovers, his teams are 45-22, but as an Aztec when he does it he is 9-2.

## CADEED CTATICTICS

PAL (	LAKEEN	( SIAIISII	S												+ - at Jac	ksonville St	ate *- at	Campbell	
Year	G-GS	MinAvg.	FG-FGA	Pct.	3P-3PA	Pct.	FT-FTA	Pct.	OR	DR	Reb	Avg.	PF-D	AT	TO	BS	ST	Pts	Avg.
20-21+	27-21	655-24.3	52-126	.413	16-62	.258	20-31	.645	34	86	120	4.4	56-2	46	39	18	17	140	5.2
21-22+	28-1	320-11.4	29-57	.509	4-21	.190	18-32	.563	20	51	71	2.5	15-0	18	13	12	13	80	2.9
22-23*	32-32	994-31.1	149-257	.580	26-79	.329	69-94	.734	65	156	221	6.9	88-7	45	57	48	30	393	12.3
<u>23-24</u>	14-0	192-13.7	23-41	.561	5-10	.500	14-19	.737	13	24	37	2.6	24-0	12	15	9	1	65	4.6
TOTAL	101-54	2,161-21.4	253-481	.526	51-172	.297	121-176	.688	132	317	449	4.4	183-9	121	124	87	61	678	6.7



SAINT KATHERINE	18	3-5	0-0	4-4	1-2-3	3	10	0	1	0	2
STANFORD	12	2-2	2-2	0-0	0-2-2	3	6	0	3	0	0
at Gonzaga	26	2-4	0-1	0-0	2-2-4	2	4	0	0	0	1
FRESNO STATE	19	2-2	1-1	1-2	2-4-6	2	6	2	5	0	2
UNLV											
at San Jose State											
at New Mexico											
NEVADA											
at Boise State											
WYOMING											
at Colorado State											
UTAH STATE											
at Air Force											
<u>at Nevada</u>											
COLORADO STATE											
NEW MEXICO											
<u>at Utah State</u>											
at Fresno State											
SAN JOSE STATE											
at UNLV											
ROISE STATE											

TP A TO

> 0 0 1 0

> > 0 0

0-2-2

0-2-2

1-1-2

1-0-1

3-0-3

1-3-4

0-3-3

## MISCELLANEOUS STATS/SDSU-CAMPBELL-JACKSONVILLE ST.

2023-2	4 Season		Career	
Category	Games	SDSU W/L	Games	SDSU/CU/JSU W/L
Double-Figure Scoring	2	2-0	29	16-13
15-Point Games	1	1-0	14	8-6
Double-Figure Rebounding	0	0-0	8	4-4
Double Doubles	0	0-0	7	3-4
Led Team in Scoring	1	1-0	10	6-4
Led Team in Rebounding	0	0-0	22	10-12
Led Team in Assists	0	0-0	3	1-2
Multiple Blocks	3	3-0	22	13-9
One Turnover or Less	11	9-2	67	45-22

Consecutive Games	Current	Long
Consecutive Games Played	29	29*
Scoring A Point	6	39
Scoring in Double Digits	-	8
One Turnover or Less	-	17
* - Denotes an active streak		

Points	
Season	18vs. Stanford (12/21/23)
Career	23 at Wyoming (1/7/23)
	,
Rebound	
Season	4 vs. California (11/25/23)
	4 vs. Cal State Fullerton (11/6/23)
Career	7 vs. UNLV (2/11/23)
Assists	
Season	7 vs. Cal State Fullerton (11/6/23)

## 11/6/23) 7 vs. Cal State Fullerton (11/6/23) 7 vs. UNLV (2/11/23) Career

## **Field Goals**

7 vs. Stanford (12/21/23) Season 8 vs. Creighton (3/26/23) Career 8 at Wyoming (1/7/23)

## Field Goals Attempted Season 13 vs. Stanford (12/21/23)

15 at Wyoming (1/7/23) Career

## Three-Point Field Goals Season 3 vs. Stanford (12/21/23)

5 at Wyoming (1/7/23) Career

Three-Point FG Attempted Season 6 vs. Stanford (12/21/23) 6 vs. Long Beach State (11/14/23) 11 at Wyoming (1/7/23) Career

## Free Sease

Care

144 2
2 vs. Fresno State (1/3/24)
2 vs. Saint Mary's (11/17/23)
2 vs. Long Beach State (11/14/23)
2 vs. Cal State Fullerton (11/6/23)
5 vs. Colorado State (2/21/23)
5 vs. Saint Mary's (12/10/22)
5 vs. UC Riverside (11/9/21)
5 vs. Nevada (3/12/21)

## **Free Throws Attempted**

Season	5 vs. Saint Mary's (11/17/23)
Career	8 vs. Saint Mary's (12/10/22)
<u>Steals</u>	5 W 1: . (11/10/00)

Career	6 vs. Brigham Young (11/11/22)	
Season	5 vs. Washington (11/19/23)	

DIOCACU	JIIUIJ
Season	1 vs. Stanford (12/21/23)
	1 vs. Washington (11/19/23)
	1 vs. Long Beach State (11/14/23)
	1 vs. Cal State Fullerton (11/6/23)
Career	1 - 13x: last vs. Stanford (12/21/23)

## Minutes Played

33:54 vs. Long Beach State (11/10/23) 35:12 at Utah State (2/8/23) Season Career

## HONORS

2023-24

Preseason All-Mountain West

## 2022-23

NCAA All-Tournament Team NCAA All-South Regional Team Mountain West All-Defensive Team Third Team All-Mountain West

## 2021-22

Mountain West All-Defensive Team Paycom Wooden Legacy All-Tournament Team Academic All-Mountain West

## 2020-21

Mountain West Scholar-Athlete Academic All-Mountain West

## DUTIED CADEED CTATICTICS

ROIL	BUILER CAREER STATISTICS																		
Year	G-GS	MinAvg.	FG-FGA	Pct.	3P-3PA	Pct.	FT-FTA	Pct.	OR	DR	Reb	Avg.	PF-D	AT	TO	BS	ST	Pts	Avg.
20-21	28-2	349-12.4	40-101	.396	9-31	.290	32-48	.667	5	43	48	1.7	49-1	43	35	1	24	121	4.3
21-22	27-25	685-25.4	70-179	.391	23-70	.329	34-44	.773	11	46	57	2.1	67-1	57	53	4	46	197	7.3
22-23	39-38	1010-25.9	128-304	.421	40-117	.342	49-67	.731	17	88	105	2.7	106-1	126	79	4	57	345	8.8
<u>23-24</u>	14-14	362-25.9	45-114	.395	12-41	.293	12-30	.400	5	22	27	1.9	33-1	49	18	4	18	114	8.1
TOTAL	108-79	2,405-22.3	283-698	.405	84-259	.324	127-189	.672	38	199	237	2.2	255-4	275	185	13	145	777	7.2



MORENO VALLEY, CALIF. (RIVERSIDE POLY HIGH)

SDSU Record: 86-22 (.796) MW Record: 42-10 (.808)

## **Quick Hits**

- A physical guard who can score from all three levels and is an elite defender.
- Had two game-winning shots at the buzzer (no time left) in 2022-23, including in the Final Four vs Florida Atlantic on April 1 and at New Mexico on Feb. 25
- Completed his high school career as the leading scorer in Riverside Poly history, passing NBA Hallof-Fame inductee Reggie Miller.
- Was the only Aztec true freshman (2020-21) to start back-to-back games since Nathan Mensah on March 15 & 16, 2019 and is just the third freshman in the last five seasons to start a game for SDSU (Matt Mitchell & Nathan Mensah).
- Since the start of the Dutcher/Fisher era (1999-00) is just the second Aztec to have four steals & <u>a 6:1 assist-to-turnover ratio in a game (also Deandre Moore vs. Wyoming on March 1, 2001). He</u> <u>did it in the season opener vs. Cal State Fullerton (11/7).</u>

## As a Senior (2023-24 Season)

- Matched his single-game high with 7 assists vs. Cal State Fullerton (11/6). Vs. Long Beach State (11/14), set season highs with 14 points while recording a block for the 11th time in his career.
- Recorded five steals against Washington (11/19), a season high and one shy of a career high.
- Matched a season high vs. California (11/25) with four rebounds. Scored in double figures in consecutive games against Point Loma Nazarene (11/27) and at UC San Diego (12/1).
- Led San Diego State with six assists at Grand Canyon (12/5).
- Led the team with four assists and a season-high 18 points vs. Stanford (12/21).
- Reached double figures for the fourth time in his last eight games against Fresno State (1/3).

## As a Junior (2022-23 Season)

- MW Rankings: No. 7 in steals, No. 10 in assists-to-turnover ratio, No. 12 in assists NCAA Rankings: No. 82 in steals, No. 141 in assists, No. 199 in steals per game, No. 209 in assist-to-turnover ratio, No. 179 in assists per game.
- Scored game-winning jumper as time expired in Aztec win over Florida Atlantic (4/1) in Final Four, making the first buzzer beater in an NCAA Final Four game when trailing.
- Set a career-high with 23 points at Wyoming (1/7) with a career-best five 3-pointers and overall MISCELLANEOUS STATS/SAN DIEGO STATE RECORD eight made field goals.
- Hit the game-winning three at New Mexico (2/25) to secure at least a share of the MW RS title.
- Became the second Aztec to record at least 12 points, 6 rebounds and 6 assists in an NCAA Tournament game against Furman (3/18), joining Richie Williams vs. Indiana on March 16, 2006

## As a Sophomore (2021-22 Season)

- from distance (8-of-17) and 72.7 percent from the line (16-of-22), 2.1 rebounds and 2.0 assists, before a wrist injury sidelined him for 40 days.
- with at least six field goal attempts and at least three 3-point field goal attempts).

## <u>As A Freshman (2020-21 Season)</u>

- Is the only player, regardless of class, to compile at least 13 points & five steals off the bench (at Utah State on 1/16/21) for SDSU in the last 26 years.
- Combine his 13 pts & 5 steals at Utah State & he is just the third San Diego State true freshman to have at least that many points and steals in a game since the start of the 1996-97 season (Kyle Spain & Richie Williams in 2005-06).
- His 13 pts at Utah State (1/16) are the most by a San Diego State true freshman since Matt Mitchell scored 17 points at Air Force on Feb. 21, 2018

## **Trending**

- As an Aztec is 86-22 in games in which he has played, and is 63-16 in his starts. In 30 career games with at least 10 points, SDSU has a 26-5 record.
  - In games in which he has one or fewer turnovers San Diego State has a 46-9 record & in games in which he has started and recorded one or fewer turnovers, SDSU is 28-7.
  - Has 16 career games of three or more steals and in those contests San Diego State has an 15-1 record.
  - One of seven players in the nation who will compete in 2023-24, that last season shot at least 42.0 percent from the field, 34.0 percent from distance (min. 115 attempts), had 126 assists and 57 steals.
  - In six 2023 NCAA Tourney games, averaged 10.5 pts, 3.3 rebs, and 3.3 assists. while shooting 50.0 percent (25-of-50) from the floor, incl. 38.9 percent (7-of-18) from distance. In MW games last year, he averaged 8.6 pts. on 56-of-142 (39.4 percent) from the field, 20-of-59 (33.9 percent) from beyond the arc and 23-of-28 (82.1 percent) from the line.

## 2023-24 GAME-RV-GAME STATISTICS

4	2023	-24 (	JAM	E-R I-	GAN	IE SIA	1121	IC S				
Opponent	GS	MP	FG	3FG	FT	O-D-R	PF	TP	A	TO	s	В
CAL STATE FULLERTON	*	28	3-9	0-3	2-2	0-4-4	4	8	7	2	1	1
at Brigham Young	*	32	3-11	2-4	1-2	0-0-0	1	9	3	1	0	0
LONG BEACH STATE	*	34	5-10	2-6	2-3	0-2-2	2	14	4	3	1	1
vs. Saint Mary's	*	23	3-8	0-0	2-5	2-1-3	2	8	3	1	0	0
vs. Washington	*	32	3-7	1-3	0-3	1-2-3	3	7	4	1	5	1
vs. California	*	18	0-5	0-1	1-2	1-3-4	3	1	1	0	1	0
POINT LOMA NAZARENE	*	28	4-9	1-4	1-3	1-2-3	1	10	3	2	1	0
at UC San Diego	*	33	4-11	2-4	0-0	0-2-2	3	10	5	2	0	0
at Grand Canyon	*	27	3-6	0-2	0-4	0-1-1	5	6	6	1	1	0
UC IRVINE	*	25	1-7	0-1	0-0	0-1-1	3	2	1	0	1	0
SAINT KATHERINE	*	15	3-6	0-2	0-0	0-1-1	1	6	3	1	1	0
STANFORD	*	32	7-13	3-6	1-4	0-0-0	1	18	4	1	4	1
<u>at Gonzaga</u>	*	11	2-4	0-1	0-0	0-2-2	4	4	1	3	1	0
FRESNO STATE	*	24	4-8	1-4	2-2	0-1-1	0	11	4	0	1	0
UNLV												
at San Jose State												
at New Mexico												
NEVADA												
at Boise State												
WYOMING												
at Colorado State												
UTAH STATE												
at Air Force												
<u>at Nevada</u>												
COLORADO STATE												
NEW MEXICO												
<u>at Utah State</u>												
at Fresno State												
SAN JOSE STATE												
<u>at UNLV</u>												
BOISE STATE												

2023-	24 Season		Career	
Category	Games	SDSU W/L	Games	SDSU W/L
Double-Figure Scoring	5	5-0	31	26-5
15-Point Games	1	1-0	9	8-1
Led SDSU in Scoring	1	1-0	7	6-1
Led SDSU in Rebounding	0	0-0	0	0-0
Led SDSU in Assists	9	7-2	34	29-5
Multiple Three-Pointers	4	3-1	21	16-5
Multiple Steals	2	2-0	37	33-4
One Turnover or Less	9	7-2	55	46-9

Consecutive Games	Current	Long
Consecutive Games Played	73	73*
Scoring A Point	23	34
One Turnover or Less	1	5
* Demotes an estive stread		

MW Rankings: No. 2 in steals

- <u>NCAA Rankings</u>: No. 104 in steals per game, No. 191 in steals
   In the first seven games, averaged 9.7 points on 45.8 percent shooting (22-of-48), 47.1 percent Scored a then CH 16 points (6-of-6 FG & 3-of-3 3FG) vs. Georgetown in the SF of the Paycom
  - Wooden Legacy (the first SDSU player in 26 seasons to post a perfect night shooting from the field

### SEASON HIGHS

Points Season 6 vs. Saint Katherine (12/19/23) Rebounds

1 vs. Fresno State (1/3/24) Season

Assists 1 vs. Cal State Fullerton (11/6/23) Season

**Field Goals** 2 vs. Saint Katherine (12/19/23) Season

**Field Goals Attempted** Season 4 vs. Saint Katherine (12/19/23)

**Three-Point Field Goals** 1 vs. Saint Katherine (12/19/23) Season

**Three-Point FG Attempted** 2 vs. Saint Katherine (12/19/23) Season

Free Throws 1 vs. Saint Katherine (12/19/23) Season

Free Throws Attempted 2 vs. Saint Katherine (12/19/23) Season

**Steals** Season

**Blocked Shots** Season

**Minutes Played** 6:29 vs. Saint Katherine (12/19/23) Season



8 • CAM LAWIN (Igh-WEEN) GUARD • 6-3 • 180 • REDSHIRT-FRESHMAN - HS

CHICAGO, ILL. (ORR ACADEMY)

SDSU Record: 5-0 (1.000) MW Record: 1-0 (1.000)

## **Quick Hits**

A non-scholarship player who is in his second season as an Aztec and has appeared in five contests.

## As a Sophomore (2023-24 Season)

- Made his college debut vs. Cal State Fullerton (11/6), where he had an assist. •
- Played a career-high 2:03 against Point Loma Nazarene (11/27). • •
- Scored the first points of his collegiate careeer vs. Saint Katherine (12/19).
- Grabbed his first career rebound against Fresno State (1/3).

## As a Freshman (2022-23 Season)

Utilized his redshirt season.

## **High School**

- A 2022 graduate of Orr High School in Chicago, Ill.
- As a senior was a fourth-team *Chicago Sun-Times* All-City Team performer.
- Chose to attend San Diego State after offers from De Paul and Detroit Mercy.

	2023	-24 (	GAME	-BY-	GAN	NE STA	TIST	ICS				
Opponent	GS	MP	FG	3FG	FT	O-D-R	PF	TP	A	TO	s	B
CAL STATE FULLERTON		2	0-1	0-1	0-0	0-0-0	0	0	1	0	0	0
<u>at Brigham Young</u>		DNP										
LONG BEACH STATE		DNP										
<u>vs. Saint Mary's</u>		1	0-0	0-0	0-0	0-0-0	0	0	0	0	0	0
<u>vs. Washington</u>		DNP										
<u>vs. California</u>		DNP										
POINT LOMA NAZARENE		2	0-0	0-0	0-0	0-0-0	0	0	0	0	0	0
<u>at UC San Diego</u>		DNP										
at Grand Canyon		DNP										
UC IRVINE		DNP										
SAINT KATHERINE		6	2-4	1-2	1-2	0-0-0	0	6	0	0	0	0
STANFORD		DNP										
at Gonzaga		DNP										
FRESNO STATE		4	0-1	0-1	0-0	0-1-1	0	0	0	0	0	0
UNLV												_
<u>at San Jose State</u>												
at New Mexico												
NEVADA												
at Boise State												
WYOMING												
at Colorado State												
UTAH STATE												
at Air Force												
<u>at Nevada</u>												
COLORADO STATE												
NEW MEXICO												
at Utah State												
at Fresno State												
SAN JOSE STATE												
at UNLV												
BOISE STATE												

## MISCELLANEOUS STATS/SAN DIEGO STATE RECORD

2023-	24 Season		Career	
Category	Games	SDSU W/L	Games	SDSU W/L
Double-Figure Scoring	0	0-0	0	0-0
15-Point Games	0	0-0	0	0-0
Led SDSU in Scoring	0	0-0	0	0-0
Led SDSU in Rebounding	0	0-0	0	0-0
Led SDSU in Assists	0	0-0	0	0-0
Multiple Three-Pointers	0	0-0	0	0-0
One Turnover or Less	5	5-0	5	5-0

Consecutive Games	Current	Long
Consecutive Games Played	1	1*
Without Fouling Out	5	5*
Scoring A Point	-	1
At Least One Three-Pointer	-	1
One Turnover or Less	5	5*
* - Denotes an active streak		

			CTICC																
<u>LAVV  </u> Year	G-GS	EER STATI MinAva.	FG-FGA	Pct.	3P-3PA	Pct.	FT-FTA	Pct.	OR	DR	Reb	Avg.	PF-D	AT	TO	BS	ST	Pts	Ava.
ieui	0-05	miniAvy.	ro-roa	ra.	JI -JI A	ra.	<b>FIFFIA</b>	ru.	UN	ν	Keb	AVY.	11-0	AI	10	05	51	r 13	AVY.
23-24	5-0	15-3.0	2-6	.333	1-4	.250	1-2	.500	0	1	1	0.2	0-0	1	0	0	0	6	1.2

## SEASON HIGHS

Points Season 5 vs. Saint Katherine (12/19/23) Rebounds 2 vs. Fresno State (1/3/24) Season 2 vs. Saint Katherine (12/19/23)

<u>Assists</u> 1 vs. Saint Katherine (12/19/23) Season

**Field Goals** 1 vs. Saint Katherine (12/19/23) Season

**Field Goals Attempted** 4 vs. Cal State Fullerton (11/6/23)

Season

**Three-Point Field Goals** 1 vs. Saint Katherine (12/19/23) Season

Three-Point FG Attempted 4 vs. Cal State Fullerton (11/6/23) Season

## Free Throws

2 vs. Saint Katherine (12/19/23) Season 2 vs. Point Loma Nazarene (11/27/23)

## Free Throws Attempted

2 vs. Fresno State (1/3/24) Season 2 vs. Saint Katherine (12/19/23) 2 vs. Point Loma Nazarene (11/27/23)

**Steals** 

### 2 vs. Point Loma Nazarene (11/27/23) Season

**Blocked Shots** 

1 vs. Fresno State (1/3/24) Season

## Minutes Played

13:38 vs. Cal State Fullerton (11/6/23) Season



## **BJ DAVIS**

## GUARD • 6-2 • 165 • FRESHMAN - HS MODESTO, CALIF. (MODESTO CHRISTIAN HIGH)

SDSU Record: 6-1 (.857) MW Record: 1-0 (1.000)

## **Quick Hits**

A four-star prospect according to 247Sports.com who was rated, at the time of his signing, the No. 122 recruit nationally, the No. 17 point guard and No. 18 overall in California.

## As a Freshman (2023-24 Season)

- Made his college debut in 14 minutes of action vs. Cal State Fullerton (11/6). ۰ •
  - Recorded the first two points and first two steals of his college career against Point Loma Nazarene (11/27).
- Made his first career field goal and had his first rebounds and assists vs. Saint Katherine (12/19). . •
- Blocked a shot for the first time in his career against Fresno State (1/3).

## **High School**

- A 2023 graduate of Modesto (Calif.) High School. •
- In his senior campaign he averaged 18.4 points, 5.8 rebounds, 4.4 assists, and 1.9 steals, while • shooting 44.8 percent from the field, 43.9 percent from distance and 82.4 percent from the line according to MaxPreps.
- In leading the Crusaders to a Sac-Joaquin Section Division I championship and the NorCal Regional Open Division final, was named a California All-State third-team honoree, the Sac-Joaquin Section co-MVP, and the Sacramento Bee's Player of the Year in his senior campaign.
- In two varsity seasons, according to MaxPreps, his teams went 57-13, including 23-1 in Tri-City • Athletic League (TCAL) action.
- Completed his high school career with over 1,400 points, 500 rebounds and 400 assists. .
- Chose San Diego State over the likes of Washington, Ole Miss, Washington State as well as Boise ٠ State, Fresno State, Wyoming and San Francisco among others.

## 2023-24 GAME-BY-GAME STATISTICS

					on an							
Opponent	GS	MP	FG	3FG	FT	O-D-R	PF	TP	Α	TO	S	B
CAL STATE FULLERTON		14	0-4	0-4	0-0	0-0-0	3	0	0	1	0	0
at Brigham Young		4	0-0	0-0	0-0	0-0-0	0	0	0	0	0	0
LONG BEACH STATE		4	0-1	0-0	0-0	0-0-0	0	0	0	1	0	0
<u>vs. Saint Mary's</u>		1	0-0	0-0	0-0	0-0-0	0	0	0	0	0	0
vs. Washington		DNP										
vs. California		DNP										
POINT LOMA NAZARENE		7	0-2	0-2	2-2	0-0-0	2	2	0	1	2	0
at UC San Diego		DNP										_
at Grand Canyon		DNP										
UC IRVINE		DNP										
SAINT KATHERINE		13	1-3	1-3	2-2	0-2-2	2	5	1	0	0	0
STANFORD		DNP										
at Gonzaga		DNP										
FRESNO STATE		10	0-2	0-1	1-2	0-2-2	2	1	0	0	0	1
UNLV												
at San Jose State												
at New Mexico												
NEVADA												
at Boise State												
WYOMING												
at Colorado State												
UTAH STATE												
at Air Force												
at Nevada												
COLORADO STATE												
NEW MEXICO												
at Utah State												
at Fresno State												
SAN JOSE STATE												
at UNLV												
BOISE STATE												_

## MISCELLANEOUS STATS/SAN DIEGO STATE RECORD

2023-	24 Season		Career	
Category	Games	SDSU W/L	Games	SDSU W/L
Double-Figure Scoring	0	0-0	0	0-0
15-Point Games	0	0-0	0	0-0
Led SDSU in Scoring	0	0-0	0	0-0
Led SDSU in Rebounding	0	0-0	0	0-0
Led SDSU in Assists	0	0-0	0	0-0
Multiple Three-Pointers	0	0-0	0	0-0
One Turnover or Less	6	5-1	6	5-1

Consecutive	Games	Current	Long

( D

L L

C

Consecutive Games Played	-	4
Without Fouling Out	6	6*
Scoring A Point	2	2*
At Least One Three-Pointer	1	]*
One Turnover or Less	6	6*
* - Denotes an active streak		

DAVI	S CAR	EER STATI	STICS																
Year	G-GS	MinAvg.	FG-FGA	Pct.	3P-3PA	Pct.	FT-FTA	Pct.	OR	DR	Reb	Avg.	PF-D	AT	TO	BS	ST	Pts	Avg.
23-24	7-0	52-7.4	1-12	.083	1-10	.100	5-6	.833	0	4	4	0.6	9-0	1	3	1	2	8	1.1

 Points

 Season
 2 vs. Saint Katherine (12/19/23)

 2 vs. UC Irvine (12/9/23)

Career 8 vs. Occidental (12/2/22)
Rebounds

Season	8 vs. Saint Katherine (12/19/23)
Career	8 vs. Saint Katherine (12/19/23)

## <u>Assists</u>

Season 1 vs. UC Irvine (12/9/23) Career 1 vs. UC Irvine (12/9/23) 1 vs. Occidental (12/2/22)

## **Field Goals**

 Season
 1 vs. Saint Katherine (12/19/23)

 1 vs. UC Irvine (12/9/23)

 Career
 3 vs. Occidental (12/2/22)

## Field Goals Attempted

 Season
 2 vs. UC Irvine (12/9/23)

 Career
 5 vs. Occidental (12/2/22)

Three-Point Field Goals Season Career

## Three-Point FG Attempted

Season Career

## Free Throws

Season Career 2 vs. Occidental (12/2/22)

## Free Throws Attempted

Season 2 vs. Point Loma Nazarene (11/27/23) Career 2 vs. Point Loma Nazarene (11/27/23) 2 vs. Occidental (12/2/22)

## <u>Steals</u>

TOTAL

16-0

83-5.2

5-9

.556

0-0

.000

Season2 vs. Saint Katherine (12/19/23)Career2 vs. Saint Katherine (12/19/23)

## **Blocked Shots**

Season 2 vs. Saint Katherine (12/19/23) Career 2 vs. Saint Katherine (12/19/23)

## M<u>inutes Played</u>

Season 16:39 vs. UC Irvine (12/9/23) Career 16:39 vs. UC Irvine (12/9/23)



# • DEMARSHAY JOHNSON JR.

## FORWARD • 6-10 • 205 • SOPHOMORE - SQ OAKLAND, CALIF. (SALESIAN COLLEGE PREP)

SDSU Record: 14-2 (.875) MW Record: 4-0 (1.000)

## Quick Hits

 In four high school seasons, led his team to a 101-12 record, including a 37-0 mark in Tri-County Athletic League (TCAL) play.

## As a Sophomore (2023-24 Season)

- Played seven minutes, grabbing two rebounds and one steal vs. Cal State Fullerton (11/6).
- Played five minutes and grabbed a rebound against Point Loma Nazarene (11/27).
- Matched a season-high with two rebounds at Grand Canyon (12/5).
- Recorded his first two points and first rebound of the season vs. UC Irvine (12/9).
- Blocked multiple shots for the first time in his career and reached a career-high with eight rebounds against Saint Katherine (12/19).
- Appeared in a career-high fourth straight game vs. Stanford (12/21).

## As A Redshirt Freshman (2022-23 Season)

- Appeared in his first game as an Aztec playing 4 minutes vs. Cal State Fullerton (11/7).
   Scored a season-high eight points in the win over Occidental (12/2), also added three rebounds, a
- block and an assist in a career-high 13:54 of court time.
  In total, saw time in nine games.

### As A Freshman (2021-22 Season) • Utilized his redshirt season.

- . . . . .
- High School
   A 2021 graduate of Salesian College Prep in Richmond, California.
- A three-star recruit according to Rivals and 247Sports, who also had him rated as the No. 27 center in the nation.
- The program won three TCAL championships and back-to-back (2017-18 & 2018-19) CIF North Coast Section Division III titles.
  - As a sophomore earned honorable mention All-TCAL distinction as Salesian went 31-1, including 10-0 in league play.
  - As a junior (2019-20) Salesian posted a 25-7 record, were TCAL champions with a 10-0 mark, and reached the semifinals of the CIF North Coast Section Open Division playoffs.
- In each of his first three years, Salesian finished the season nationally ranked No. 16 (2017-18), No. 14 (2018-19) and No. 31 (2019-20) according to maxpreps.com.
- Selected San Diego State among offers from UNLV, Pepperdine, and Cal Poly among others.

Opponent	GS MP	FG	3FG	FT	O-D-R	PF	TP	A	TO	S	B
CAL STATE FULLERTON	7	0-0	0-0	0-1	1-1-2	2	0	0	0	1	0
at Brigham Young	INJ										
LONG BEACH STATE	INJ										
<u>vs. Saint Mary's</u>	INJ										
<u>vs. Washington</u>	INJ										
vs. California	DNP										
POINT LOMA NAZARENE	5	0-0	0-0	0-2	0-1-1	0	0	0	0	0	0
at UC San Diego	DNP										
at Grand Canyon	3	0-1	0-0	0-0	1-1-2	0	0	0	0	0	0
UC IRVINE	17	1-2	0-0	0-0	0-0-0	4	2	1	2	0	0
SAINT KATHERINE	15	]-]	0-0	0-0	3-5-8	3	2	0	1	2	2
STANFORD	2	0-0	0-0	0-0	0-0-0	0	0	0	0	0	0
<u>at Gonzaga</u>	DNP										
FRESNO STATE	6	0-0	0-0	0-0	0-0-0	0	0	0	0	0	1
UNLV											
at San Jose State											
at New Mexico											
NEVADA											
at Boise State											
WYOMING											
at Colorado State											
UTAH STATE											
at Air Force											_
<u>at Nevada</u>											
COLORADO STATE											
NEW MEXICO											
at Utah State											
at Fresno State											
SAN JOSE STATE											
<u>at UNLV</u> BOISE STATE											

## MISCELLANEOUS STATS/SAN DIEGO STATE RECORD

2023-	24 Season		Career	
Category	Games	SDSU W/L	Games	SDSU W/L
Double-Figure Scoring	0	0-0	0	0-0
15-Point Games	0	0-0	0	0-0
Double Figure Rebounds	0	0-0	0	0-0
v				
Led SDSU in Scoring	0	0-0	0	0-0
Led SDSU in Rebounding	0	0-0	0	0-0
Led SDSU in Assists	0	0-0	0	0-0
Multiple Blocked Shots	1	1-0	1	1-0
One Turnover or Less	6	5.1	14	12.2

ST

٥

3

Pts

8

4

12

Avg.

0.9 0.6

0.8

Consecutive Games	Current	Long
Consecutive Games Played	1	4
Without Fouling Out	16	16*
Scoring A Point		2
One Turnover or Less	3	5
* Donatos an activo stroak		

JOHN	JOHNSON JR. CAREER STATISTICS															
Year	G-GS	MinAvg.	FG-FGA	Pct.	3P-3PA	Pct.	FT-FTA	Pct.	OR	DR	Reb	Avg.	PF-D	AT	TO	BS
22-23	9-0	28-3.1	3-5	.600	0-0	.000	2-2	1.000	1	4	5	0.6	1-0	1	4	1
23.24	7.0	55.79	2.4	500	0-0	000	0.3	000	5	8	131	19	9_0	1	3	3

.400

6

12

18

1.1

10-0

2

7

4

2-5

Points	
Season	17 at Gonzaga (12/29/23)
Career	17 at Gonzaga (12/29/23) 39 vs. Abilene Christian (3/11/22)*
Rebound	s
Season	4 vs. Fresno State (1/3/24)
Career	8 vs. Utah Valley (1/12/22)*
Assists	
Season	6 vs. Long Beach State (11/14/23) 13 vs. Portland (12/30/20)*
Career	13 vs. Portland (12/30/20)*

### **Field Goals**

7 at Gonzaga (12/29/23) 12 vs. UC San Diego (12/12/21)\* Season Career

 Field Goals Attempted

 Season
 13 at Gonzaga (12/29/23)

 Career
 24 at Long Beach State (12/6/20)\*

 
 Senson
 3 at Gonzaga (12/29/23)

 Career
 5 at California Baptist (3/5/21)\*

 5 at Dixie State (2/6/21)\*
 5 at Dixie State (2/6/21)\*
 5 at Long Beach State (12/6/20)\*

 Three-Point FG Attempted

 Season
 7 at Gonzaga (12/29/23)

 Career
 12 at California Baptist (3/5/21) \*

## Free Throws

4 vs. Stanford (12/21/23) 4 vs. UC Irvine (12/9/23) Season 4 at Grand Canyon (12/5/23) 17 vs. Abilene Christian (3/11/22)\* Career

## Free Throws Attempted Season 4 vs. Stanford (12)

4 vs. Stanford (12/21/23) 4 vs. Saint Katherine (12/19/23) 4 vs. UC Irvine (12/9/23) 4 at Grand Canyon (12/5/23) 4 vs. California (11/25/23) 4 vs. Long Beach State (11/14/23) 20 vs. Abilene Christian (3/11/22)\*

## Career **Steals**

3 vs. Point Loma Nazarene (11/27/23) 6 vs. UC San Diego (12/12/21)\* 6 vs. McNeese (12/1/21)\* Season Career

## **Blocked Shots**

1 at Gonzaga (12/29/23) 2 vs. UNLV (2/11/23) Season Career 2 vs. CSUN (11/30/20)\*

MinutesPlayedSeason33:13 at Gonzaga (12/29/23)Career42 at California Baptist (1/17/22) \*

\* - at Seattle U

## HONORS

## 2022-23

NCAA South Regional Most Outstanding Player **All-South Regional Team** Mountain West Player of the Week (Nov. 14)

## 2021-22

NABC First Team All-District 6 First Team All-Western Athletic Conference (WAC) WAC All-Defensive Team WAC All-Tournament Team

## 2020-21

NABC First Team All-District 6 First-Team All-WAC WAC All-Newcomer Team WAC All-Tournament Team Two-Time WAC Player of the Week

<b>TRA</b>	TRAMMELL CAREER STATISTICS *- at Seattle U																		
Year	G-GS	MinAvg.	FG-FGA	Pct.	3P-3PA	Pct.	FT-FTA	Pct.	OR	DR	Reb	Avg.	PF-D	AT	TO	BS	ST	Pts	Avg.
20-21*	23-18	820-35.7	148-359	.412	46-132	.348	129-149	.866	14	73	87	3.8	57-2	123	79	6	45	471	20.5
21-22*	31-31	1036-33.5	162-403	.402	54-158	.342	161-196	.821	15	102	117	3.8	70-1	157	91	4	80	539	17.4
22-23	38-37	1033-27.2	123-340	.362	50-159	.314	77-104	.740	11	80	91	2.4	60-0	112	61	4	50	373	9.8
<u>23-24</u>	13-1	318-24.5	32-89	.360	13-46	.283	25-32	.781	5	21	26	2.0	11-0	30	14	1	12	102	7.8
TOTAL	105-87	3,205-30.5	465-1,191	.390	163-495	.329	392-481	.815	45	276	321	3.1	198-3	422	245	15	187	1,485	14.1



## 12 • DARRION TRAMMELL (DAIRY-on trah-MEL)

Opponent CAL STATE FULLERTON

at Brigham Young

LONG BEACH STATE

POINT LOMA NAZARENE

vs. Saint Mary's

vs. Washington

at UC San Dieao

at Grand Canvon

SAINT KATHERINE

UC IRVINE

STANFORD

at Gonzaga

UNLV at San Jose State

NEVADA

FRESNO STATE

at New Mexico

at Boise State

at Colorado State UTAH STATE

COLORADO STATE

NEW MEXICO

at Utah State at Fresno State

SAN JOSE STATE

Category

Double-Figure Scoring

Double-Figure Assists

Led TEAM in Scoring

Led TFAM in Assists

One Turnover or Less

**Consecutive Games** 

One Turnover or Less

Scoring A Point

Consecutive Games Played

Multiple Steals

Led TEAM in Rebounding

15-Point Games

Double Doubles

WYOMING

at Air Force

at Nevada

vs. California

2023-24 GAME-BY-GAME STATISTICS

1-2 1-4 1-3

1-4 1-2 1-3 0-2-2

1-5 1-4 0-0

3-8 1-3 1-1

23 2-8 2-6 4-4

28 4-9 0-2 1-1

MISCELLANEOUS STATS/SAN DIEGO STATE-SEATTLE U RECORD

SDSU W/

3-1

1-0

0-0

0-0

0-0

0-0

4-0

3-0

9-1

Long

3

77

2023-24 Season

Game

10

13

21

Current

33 1-11 0-4 2-3 0-3-3

20 3-7 1-4 4-4 0-1-1

17 3-4 1-2 3-4 0-0-0

33 7-13 3-7 0-0 0-1-1

1-4 0-3 4-4 0-1-1

2-7 1-5 0-0

FG 3FG FT O-D-R PF

0-1-1

1-1-2

0-3-3

0-3-3

1-2-3

1-1-2 0 10

2-2-4

TP A TO S

2

0

0 0

0 0 0

3

1

1

0

4 0 0

4

4 4

3

4

11

6 2 0 0

17

9

1 1 0

2 10 0 1 1 0

Caree

Game

71

46

32

71

50

SDSU/SU W/L

49-22

31-15

1-0

1-0

20-12

49-22

32-18

33-4

3-3

MP

INJ 3-6 1-2 0-1

22

24

19

20

31

25

25

GS

GUARD ● 5-10 ● 175 ● SENIOR - 1L MARIN CITY, CALIF. (ST. IGNATIUS HIGH/CITY COLLEGE OF SAN FRANCISCO/SEATTLE U)

SDSU Record: 42-9 (.824) MW Record: 16-3 (.842)

## **Quick Hits**

•

•

- Can play both point and shooting guard & scores from all three levels. •
- Itilizing the NCAA's offer of an additional year of eligibility due to the COVID-19 pandemic

-	offizing the weaks offer of an additional year of engineering abe to the covid-17 paracente.
	One of four players in Division I who totaled at least 539 points, dished out at least 157 assists and
	had a 1.73:1 assist-to-turnover ratio and if you add his 5-10 height to the mix, he is the only player
	to accomplish those statistics in 2021-22.

## As a Senior (2023-24 Season)

- Made his season debut at Brigham Young (11/10) scoring 7 points & getting a steal.
- Led the team with a season-best six assists against Long Beach State (11/14).
- has led the team in assists in games from Long Beach State to Washington.
- Set a season high with nine points vs. California (11/25). •
- Led the Aztecs with five assists against Point Loma Nazarene (11/27). . •
  - Earned his first start of the season at UC San Diego (12/1).
- Scored in double figures for the first time this season at Grand Canyon (12/5) with 11 points. .
- Reached double figures again while making multiple 3-pointers for the first time this season vs. UC Irvine (12/9).
- Scored at least ten points for the third straight game against Saint Katherine (12/19).
- Scored a season-high 17 points including 15 on 6-of-9 shooting in the first half at Gonzaga (12/29).
- . Set a season-high with four rebounds vs. Fresno State (1/3).

## As a Senior (2022-23 Season)

<u>MW rankings:</u> No. 1 in field goal percentage, No. 1 in 3-point field goal percentage, No. 1 in 3-point field goals made, No. 5 in points scored, No. 6 in steals

NCAA Rankings: No. 38 in field goal percentage •

- Made his Aztec debut vs. Cal State Fullerton (11/7) & totaled a team-high 18 pts on 6-of-7 shooting, incl. 4-of-5 from behind the arc. <u>at UNLV</u> BOISE STATE
- Is the first Aztec to shoot at least .857 (6-of-7 FG) with a minimum 6 made field goals in an SDSU debut since the start of the 1996-97 season.

## As a Junior at Seattle U (2021-22 Season)

WAC Rankings: No. 1 in assists, No. 1 in assists per game, No. 1 in steals, No. 1 in steals per game, No. 2 in free throws, No. 3 in free throw attempts, No. 5 in points, No. 5 in free-throw percentage, No. 5 in points per game, No. 6 in field goal attempts, No. 6 in minutes per game, No. 7 in field goals, No. 7 in field-goal percentage, No. 8 in assist-to-turnover ratio, No. 8 in minutes, No. 9 in 3-point field goal attempts

NCAA Rankings: No. 5 in steals, No. 5 in steals per game, No. 19 in free throws, No. 33 in free throw attempts, No. 39 in assists per game, No. 45 in assists, No. 96 in points per game, No. 110 in points, No. 116 in free-throw percentage, No. 143 in field goal attempts, No. 177 in assist-to-turnover ratio
 Ranked as the 5th most productive pick and roll scorer in the nation (6.9 ppg) according to Synergy •

- Sports In the 21 games in which he made a minimum of four field goals, the team was 15-6, and in the 16 . games in which he shot at least 40.0 percent from the floor, the Redhawks were 11-5.
- Reached double figure scoring in 28-of-31 games averaging 17.3 ppg (No. 5 in the WAC).
- Led the WAC in steals (78), assists (155) and assists per game.
- .
- In 20 games recorded at least five assists and the Redhawks has a 16-4 record in those contests. •

## As a Sophomore at Seattle U (2020-21 Season)

WAC Rankings: No. 1 in points, No. 1 in points per game, No. 1 in field goal attempts, No. 1 in field goals, No. 1 in steals, No. 1 in steals per game, No. 1 in 3-point field goals, No. 1 in 3-point field goal attempts, No. 1 in free throw attempts, No. 1 in free throws, No. 1 in free-throw percentage, No. 1 in minutes, No. 2 in assists, No. 2 in assists per game, No. 2 in 3-point field goals per game, No. 2 in minutes per game, No. 3 in assist-to-turnover ratio, No. 6 in field goal percentage

- NCAA Rankings: No. 17 in free throws, No. 19 in points per game, No. 33 in assists per game, No. 34 in free throw attempts, No. 36 in free-throw percentage, No. 38 in steals per game, No. 43 in points, No. 47 in assists, No. 47 in minutes per game, No. 51 in steals, No. 56 in field goal attempts, No. 115 in field goals
- Led the WAC (No. 19 nationally) in scoring at 20.5 ppg, reaching double figure scoring 21 times, including 11 games of 20 or more and three games of 30 or more points. Made at least three buckets in every contest, led by a single-game best 11 field goals at Dixie State (2/6) and also knocked down 10 baskets at Long Beach State (12/6) and at Dixie . State (2/5). The two Dixie State games marked the sixth time since the start of the 2008-09 season that a Redhawk made 10 or more buckets in back-to-back games

## **Trending**

•

- Has 71 career games scoring at least 10 points and his team is 49-22 in those contests, but when he does it as an Aztec he is 17-5.
  - Knocked down at least one FG in the first 56 games of his collegiate career, a streak broken at Stanford (11/15/22).
- When he totals at least four assists in a game, his team is 49-14, but as an Aztec he is 20-2 when he does it. •
  - Has made at least one 3-pointer in 38 of his 51 games as an Aztec and the team is 31-7, when he knocks down a minimum of one trey in a game. Is one of six active players to have scored at least 1,400 points, dished out at least 410 assists and committed no more than 240 turnovers since the start of the 2020-21 season.

Points	
Season	34 vs. Washington (11/19/23)
Career	34 vs. Washington (11/19/23)

## Reł

Season	17 vs. Washington (11/19/23)
Career	17 vs. Washington (11/19/23)

## Assists

Season	3 at Gonzaga (12/29/23)
	3 vs. Washington (11/19/23)
Career	3 - 6x; last: at Gonzaga (12/29/23)

## Field Goals

Season	10 vs. Washington (11/19/23)
	10 vs. Saint Mary's (11/17/23)
Career	10 vs. Washington (11/19/23)
	10 vs. Saint Mary's (11/17/23)

## Field Goals Attempted

Season	20 vs. Washington (11/19/23)
Career	20 vs. Washington (11/17/23)

## **Three-Point Field Goals**

2 at Grand Canyon (12/5/23) Season 2 at Grand Canyon (12/5/23) Career

### Point FG Attempted Th

Intee	
Season	3 at Grand Canyon (12/5/23)
	3 at Brigham Young (11/10/23)
	3 vs. Cal State Fullerton (11/6/23)
Career	3 at Grand Canyon (12/5/23)
	3 at Brigham Young (11/10/23)
	3 vs. Cal State Fullerton (11/6/23)

## Free Throws

Season	14 vs. Washington (11/19/23)
Career	14 vs. Washington (11/19/23)

## **Free Throws Attempted**

Season Career	18 vs. Washington (11/19/23) 18 vs. Washington (11/19/23)	

## **Steals**

Season	3 vs. Long Beach State (11/14/23)
Career	3 vs. Long Beach State (11/14/23)
	3 vs. Arizona (11/22/22)
	3 vs. UC Irvine (11/21/19)*

## **Blocked Shots**

Season 2 at UC San Diego (12/1/23) 4 vs. Purdue Ft. Wayne (11/11/18)+ Career

## Minutes Played

42:22 vs. California (11/25/23) Season 42:22 vs. California (11/25/23) Career \* - at TCU + - at Ohio State

## HONORS

## 2023-24

MW Player of the Week (11/20)

NCAA March Madness National POW (11/20) Oscar Robertson Award National POW (11/20) ESPN National POW (11/20) Lute Olson National POW (11/20)

## 2022-23

Arthur Ashe Jr. Sports Scholar

2021-22

## Mountain West Scholar-Athlete

LEDEI	LEDEE CAREER STATISTICS + - at Ohio State *- at TCU																		
Year	G-GS	MinAvg.	FG-FGA	Pct.	3P-3PA	Pct.	FT-FTA	Pct.	OR	DR	Reb	Avg.	PF-D	AT	TO	BS	ST	Pts	Avg.
18-19+	26-2	171-6.6	18-47	.383	0-3	.000	41-55	.745	18	27	45	1.7	27-0	6	12	6	3	77	3.0
19-20*	30-0	348-11.6	23-44	.523	0-0	.000	36-51	.706	45	41	86	2.9	75-2	3	14	12	13	82	2.7
20-21*	23-1	350-15.2	49-91	.538	0-4	.000	35-50	.700	40	50	90	3.9	48-0	6	12	3	7	133	5.8
22-23	39-1	706-18.1	109-223	.489	0-9	.000	91-125	.728	80	125	205	5.3	75-1	37	39	14	19	309	7.9
<u>23-24</u>	13-13	407-31.3	97-169	.574	9-22	.409	76-100	.760	43	68	111	8.5	27-0	20	23	9	14	279	21.5
TOTAL	131-17	1,978-15.1	296-574	.516	9-38	.247	279-381	.732	226	311	537	4.1	252-3	72	100	44	56	880	6.7



SDSU Record: 43-9 (.827) MW Record: 16-3 (.842)

**13** • JAEDON LEDEE (JAY-den luh-DEE)

Opponent CAL STATE FULLERTON

at Brigham Young LONG BEACH STATE

vs. Saint Mary's

vs. Washington

at Grand Canyon UC IRVINE

SAINT KATHERINE

FRESNO STATE

at San Jose State

at New Mexico NEVADA

at Boise State

at Colorado State

COLORADO STATE NEW MEXICO

<u>at Utah State</u> at Fresno State

SAN JOSE STATE

at UNLV

<u>Category</u>

15-Point Games

Double Doubles

Led TEAM in Scoring

Led TEAM in Assists

Multiple Steals

Multiple Blocked Shots

One Turnover or Less

Consecutive Games

Without Fouling Out

One Turnover or Less

Scoring A Point

Consecutive Games Played

Led TEAM in Rebounding

Double-Figure Scoring

Double Figure Rebounding

WYOMING

UTAH STATE

at Air Force

at Nevada

UNLV

vs. California POINT LOMA NAZARENE

2023-24 GAME-BY-GAME STATISTICS

34 8-12 1-1 10-10 4-7-11

41 10-20 0-1 14-18 9-8-17

35 9-16 2-3 4-6 6-4-10

5-8 1-2 4-5

1-2 4-5

32 9-16 0-3 3-5

42 6-13 0-2 7-10

6-12 1-1

15 7-11 1-1 2-2

5-8 0-1

0-1 3-4

5-12 1-1

9-12

FG 3FG FT O-D-R PF TP A TO S

3-4-7

3-5-8

2-5-7

4-9-13

0-1-1

27

2

4 1

2 1 0

1 1 0

0 1 1

3 0 0

SDSU/TCU/OSU

W/L

26-6

13-4

9-1

7-1

13-4

21-8

3-0

8-0

7-2

65-38

Career

Games

32

17

10

17

29

103

2

0 1

1 21 1 3 1 1

3 27 2 4 3 0

3 34 3

3 19 2 2 15 0

2 24 0

3 20 3

2 21 2

2 25

3-3-6 0 17 0

0-4-4 3 16 2

1-3 10-15 4-6-10

0-0 3-7-10 2 13 2 0

6-8

9-12 2-5-7

GS MP

34 8-12

29

30

INI

22

33

25

2023-24 Season

Games

12

10

Current

24

35

SDSU W/I

11-2

10-2

5-1

5-1

7-2

8-2

2-0

1-0

2-0

6-0

Long

71

60

35\*

23

36 10-17

Quick Hits Name is pronounced JAY-den luh-DEE.

- Is the second Division I player over the last 10 seasons to score 20+ points on at least 55.0 percent <u>shooting in the first five games of a season, joining Obi Toppin in 2019-20 en route to the Wooden</u> Award
- Utilizing the NCAA's offer of an additional year of eligibility due to the COVID-19 pandemic.
- Nationally: No. 8 in scoring (21.5/g) & in the top-20 of nine other statistical categories.

## As a Senior (2023-24 Season)

- Became the seventh Aztec since 1996-97 with at least 27 points and 10 rebounds (against Cal State Fullerton (11/6)) and the first since Jalen McDaniels had 30 and 13 vs. UNLV on Jan. 26, 2019 & at UC San Diego repeated it two games later (10th & 11th occasions overall).
- Recorded 27 pts and 11 rebs & matched a career high with 3 steals vs. Long Beach State (11/14). STANFORD Set career highs against Washington (11/19) in points (34), free throws (14), free throw attempts at Gonzaa
- (18), rebs (17), off. rebs (9), assists (3), field goals (10) and minutes (40:56). His 34 pts vs. Washington marked the first time since Aerick Sanders vs. Portland on Dec. 31, 2003
- the on Aztec finished a game with that point total. With two assists vs. California (11/25), he led the team for the second time in his career.
- Scored at least 15 points in seven straight games to start the season & double figures in all eight. Finished with his fifth double-double of the season at UC San Diego (12/1).
- •
- Logged another double-double including his first career game with multiple 3-pointers at Grand . Canyon (12/5).
- Led San Diego State with 17 points vs. Saint Katherine (12/19). .
- Continued his streak of scoring double digit points in every game against Stanford (12/21). Scored 20 points and led the team with three assists at Gonzaga (12/29). •
- Led the team with 21 points on season-high .750 shooting (9-of-12) vs. Fresno State (1/3).

## As a Senior (2022-23 Season)

- MW Rankings: No. 6 in assists-to-turnover ratio, No. 11 in assists
   One of two players nationally in 2022-23 to compete in at least 30 games with no more than one start, who shot at least 48.0 percent from the field, grab at least 200 rebounds and average at BOISE STATE east 7.9 points per game. .
- MISCELLANEOUS STATS/SDSU-OHIO STATE-TCU RECORD In three years before competing for SDSU (79 games) scored in double figures 8 times (4-4 record), vs. in 2022-23 (39 games) he did it 11 times and SDSU was 11-0 in those contests.
- Led SDSU in rebounds 13 times and in those games the Aztecs went 11-2.
- In games in which he grabs at least 5 rebounds, the Aztecs went 20-2. •
- Committed one or fewer turnovers in 28 games (SDSU was 25-3 in those contests). First two career-double doubles came vs. Utah State & at the time all four 10+ rebounding games • have come at SDSU.

### As a Senior (2021-22 Season) Utilized his redshirt season

## As a Junior at TCU (2020-21 Season)

- Played in 23 games, including his first start for the Horned Frogs vs. Providence (12/9).
- Ranked No. 5 on the team in points per game (5.8) despite playing fewer minutes than any of the top-9 regular players.

## As a Sophomore at TCU (2019-20 Season)

- Made his TCU debut vs. Air Force (11/18) after transferring from Ohio State.
- . His .523 field goal percentage (23-of-44) ranked No. 2 on the squad.
- 2.9 rebounds per game was 5th best on the team and tops among non-starters. .

- As a Freshman at Ohio State (2018-19 Season) Made his collegiate debut vs. Purdue Fort Wayne (11/11) and played in 26 games w/ two starts.
- Reached double-figure scoring three times, including season-highs of 16 points vs. Purdue Fort Wayne (11/11) and at Purdue (3/2).

## Trending

- One of two players in the nation to average at least 21 points and 8.5 rebounds while shooting at least 50 percent from the floor (also: Purdue's Zach Edey) and if you add in his nine 3-pointers, he is the only player with those minimums.
- Is the first Aztec to average 25.0 ppg over six games to open a season since at least the start of the 1996-97 campaign. Is the first Aztec since at least 1996-97 to have at least 34 pts and 17 rebs in a game and is the only player in Mountain West history to do it and shoot at least 50.0 percent. First player in Mountain West history to average 25.0+ points and 10.0+ rebounds over his first five games of a season.
- In games in which he grabs at least 5 rebounds in his career, his team is 40-11 & when he has done it as an Aztec, SDSU is 29-4.
  - Averaged 5.1 ppg scorer & 3.6 rebounder in his first three seasons, in his last 13 games he is averaging 21.5 points (57.4 FG%) and 8.5 rebounds. Started his career 0-of-18 from the bonus distance, but snapped the streak w/ his first collegiate triple vs. Cal State Fullerton (11/6/23).

Season 24 vs. California (11/25/23) Career 24 vs. California (11/25/23)

## **Rebounds**

12 vs. UC Irvine (12/9/23) Seasor Career 12 vs. UC Irvine (12/9/23)

## Assist

Season	3 vs. Washington (11/19/23)
	3 vs. Cal State Fullerton (11/6/23)
Career	4 vs. Long Beach State (12/14/22)*
	4 vs. Utaĥ (1/14/23)*

## Field Goals

Season	8 at Gonzaga (12/29/23)
Career	8 at Gonzaga (12/29/23)
Cureer	
	8 vs. Long Beach State (12/14/22)*

## Field Goals Attempted

13 vs. Cal State Fullerton (11/6/23) Season Career 15 vs. Arizona (3/2/23)\*

## -Point Field Goal

THEE	
Season	3 at Gonzaga (12/29/23)
	3 vs. Saint Katherine (12/19/23)
	3 vs. Point Loma Nazarene (11/27/23)
	3 vs. Saint Mary's (11/17/23)
Career	3 at Gonzaga (12/29/23)
	3 vs. Saint Katherine (12/19/23)
	3 vs. Point Loma Nazarene (11/27/23)
	3 vs. Saint Mary's (11/17/23)
	3 vs. Alabama State (11/10/22)*

## Three-Point FG Attempted

Season	6 vs. Point Loma Nazarene (11/27/23)
	6 vs. Long Beach State (11/14/23)
Career	6 vs. Point Loma Nazarene (11/27/23)
	6 vs. Long Beach State (11/14/23)
Free T	rows

### 10 vs. Callifornia (11/25/23) Season 10 vs. California (11/25/23) Career Free Throws Attempted

Season	10 vs. California (11/25/23)
Career	10 vs. California (11/25/23)
Steals	
Season	2 vs. California (11/25/23)
	2 at Brigham Young (11/10/23)
	2 vs. Cal State Fullerton (11/6/23)
Career	3 at Washington State (12/4/21)*
	3 vs. Saint Joseph's (11/25/21)*
<b>Blocked</b>	Shots
Season	2 at Brigham Young (11/10/23)
Career	2 at Brigham Young (11/10/23)
	2 vc 11tab (1/1//22)*

Season	2 at Brigham Young (11/10/23)
Career	2 at Brigham Young (11/10/23)
	2 vs. Utah (1/14/23)*
	2 vs. Colorado (1/12/23)*
	2 vs. Long Beach State (12/14/22)*
	2 vs. Tennessee (11/24/22)*

## Minutos Playod

Season	39:55 vs. California (11/25/23)
Career	40 vs. Tennessee (11/24/22)*

## - at Southern California

## HONORS

## 2023-24

Oscar Robertson Award National POW (12/31) SoCal Showcase Most Valuable Player Mountain West Newcomer of the Year Blue Ribbon Yearbook - Newcomer of the Year

2022-23 Pac-12 Sixth Player of the Year	
--	--

WATERS' CAREER STATISTICS																			
Year	G-GS	MinAvg.	FG-FGA	Pct.	3P-3PA	Pct.	FT-FTA	Pct.	OR	DR	Reb	Avg.	PF-D	AT	TO	BS	ST	Pts	Avg.
20-21*	10-0	33-3.3	2-8	.250	1-6	.167	0-0	.000	2	4	6	0.6	6-0	0	2	1	0	5	0.5
21-22*	33-0	454-13.8	49-111	.441	23-50	.496	38-44	.864	21	38	59	1.8	45-2	18	21	6	13	159	4.8
22-23*	29-8	734-25.3	102-233	.438	24-81	.296	55-71	.775	22	71	93	3.2	62-0	33	55	12	21	283	9.8
<u>23-24</u>	14-13	402-28.7	60-133	.451	23-53	.434	43-44	.977	2	53	55	3.9	18-0	21	13	4	13	186	13.3
TOTAL	86-21	1,623-18.9	213-485	.439	71-190	.374	136-159	.855	47	166	213	2.5	131-2	72	91	23	47	633	7.4



# **4** • REESE WATERS

## $GUARD \bullet 6-6 \bullet 212 \bullet JUNIOR - TR$ LONG BEACH, CALIF. (ST. BERNARD HIGH/SOUTHERN CALIFORNIA)

SDSU Record: 12-2 (.857) MW Record: 1-0 (1.000)

## Quick Hits

- A transfer who is immediately available and has two years of eligibility remaining.
- Reigning Pac-12 Sixth Player of the Year.
- 2023 SoCal Showcase Most Valuable Player .

## As a Junior (2023-24 Season)

- Made his Aztec debut vs. Cal State Fullerton (11/6) w/ 15 points, 3 assists & 2 steals.
- Vs. Long Beach State (11/14), recorded 15 points for the third consecutive game.
- Scored 19 points on 7/9 shooting vs. Saint Mary's (11/17) to set a season high.
- Matched a career high with six free throws against Washington (11/19).
- Set career highs in points (24) and rebounds (7) vs. California (11/25).
- Tied his career high with three 3-pointers against Point Loma Nazarene (11/27).
- Grabbed exactly four rebounds for the third straight game at Grand Canyon (12/5).
- Set a career-high with 12 rebounds and recorded his first career double-double with 11 points vs. UC Irvine (12/9).
- Reached the 15 point threshold for the first time in five games against Saint Katherine (12/19). Finished with 22 points while matching career highs with eight field goals and three 3-pointers at Gonzaga (12/19).

## As a Sophomore (2022-23 Season)

- Earned his first career start in the season opener, vs. Florida Gulf Coast (11/7), and then started the next six contests, as well as the team's regular-season finale vs. Arizona State (3/4).
- Averaged 9.8 points and 3.2 rebounds in 25.3 minutes per game.
  - Added 33 assists, 21 steals and 12 blocks in 734 minutes
- Shot 102-of-233 (43.8 percent), 24-of-81 from distance (29.6 percent), & 55-of-71 from the line (77.5 percent).
- Scored in double figures in 13 times, including a career-high 20 vs. Long Beach State (12/14).
- Shot 40.0 percent or better in 15 contests, including a 7-of-7 effort at No. 10 UCLA (1/5). .
- Established a career-high when he made three 3-pointers vs. Alabama State (11/10).
- In four games pulled down a career-best six rebounds at California (11/30), vs. Utah (1/14), at Utah (2/25) and vs No. 8 Arizona (3/2).
- Dished out a season-best four assists vs. Long Beach State and Utah among 10 multi-assist games, MISCELLANEOUS STATS/SDSU-SOUTHERN CALIFORNIA RECORD including a season-high two assists vs. Mount Saint Mary's (11/18), Cal State Fullerton (12/7), Long Beach State, No. 19 Auburn (12/18), Washington State (12/2) and Stanford.
- Set and then equaled a career-best two blocks vs. No. 22 Tennessee (11/24), Long Beach State, Colorado (1/12) and Utah.
- Saw a career-high 40 minutes of action vs. Tennessee.

## As a Freshman (2021-22 Season)

- Appeared in 33 of the team's 34 games, all off the bench.
- Averaged 4.8 points and 1.8 rebounds in 13.8 minutes per game.
- Led the Trojans in both three-point (46.0 percent) and free throw shooting (86.4 percent on 38of-44).
- In games in which he attempted multiple field goals, the team went 20-5 and he shot 46.2 percent (49-of-106).
- When he grabbed at least three rebounds, the team posted an 11-2 mark.

## As a Freshman (2020-21 Season)

- Joined the team in midseason and made his collegiate debut against Santa Clara (12/29) hitting
- his first shot attempt, a 3-pointer, and grabbing a rebound while scoring five points in five minutes.
- Played a season-best 10 minutes vs. Stanford (3/3), where he grabbed a season-high two rebounds.

## Trending

- In his last 21 games (seven as a Trojan), has averaged 12.8 points on 88-of-194 shooting from the floor (45.4 percent), including 33-of-75 from the bonus distance (44.0 percent), 4.1 rebounds and 1.3 assists.
- Has knocked down multiple 3-pointers in 20 college games and his team is 17-3 when he does and in those games he is hitting treys at a 59.7 percent clip (46-of-77).
- In the 21 career games (17-4) in which he records at least two assists, he is averaging 11.6 points, 2.7 rebounds and 2.3 assists.
- . In his first 45 career games, averaged 4.0 points, 1.6 rebounds & 0.4 assists vs. the last 40 games in which those numbers have gone up to 11.0 points, 3.5 rebounds & 1.3 assists, which includes 13.3 points, 3.9 rebounds and 1.5 assists in 14 games as an Aztec.
  - Has scored in double figures in 12 of the last 15 games, including 11-of-14 to start his Aztec career.
  - Ranks No. 1 in free throw percentage (.977) in the nation (min. 16 attempts).
  - Attempted more free throws (43) without a miss to start the season than any player in the country.

## 2023-24 GAME-RY-GAME STATISTICS

Opponent	GS	MP	FG	3FG	FT	O-D-R	PF	TP	Α	TO	S	B	
CAL STATE FULLERTON	*	34	5-13	2-5	3-3	0-3-3	0	15	3	1	2	0	
at Brigham Young	*	36	5-11	1-3	4-4	0-4-4	3	15	2	2	2	2	
LONG BEACH STATE	*	22	5-10	3-6	2-2	1-1-2	4	15	1	1	0	0	
<u>vs. Saint Mary's</u>	*	32	7-9	3-4	2-2	0-4-4	1	19	2	1	1	0	
<u>vs. Washington</u>	*	37	3-11	1-5	6-6	0-0-0	3	13	2	0	0	1	
<u>vs. California</u>	*	40	6-11	2-31		0-7-7	0	24	0	1	2	0	
POINT LOMA NAZARENE	*	23	4-9	3-6	3-3	0-4-4	2	14	2	3	1	0	
at UC San Diego		17	2-7	0-2	0-0	0-4-4	1	4	0	1	0	1	
at Grand Canyon	*	34	2-9	1-4	6-6	0-4-4	2	11	1	0	1	0	
UC IRVINE	*	35	3-7	1-1	4-4	0-12-12	0	11	1	1	1	0	
SAINT KATHERINE	*	15	6-10	3-3	0-0	0-1-1	0	15	2	0	1	0	
STANFORD	*	33	4-12	0-4	0-0	0-3-3	1	8	3	1	0	0	
at Gonzaga	*	35	8-11	3-5	3-4	1-4-5	0	22	2	0	2	0	
FRESNO STATE	*	10	0-3	0-2	0-0	0-2-2	1	0	0	1	0	0	
UNLV												_	
at San Jose State												_	
at New Mexico												_	
NEVADA												_	
at Boise State												_	
WYOMING													
at Colorado State UTAH STATE												_	
at Air Force												_	
at Air Force at Nevada												_	
at Nevada COLORADO STATE												_	
NEW MEXICO												_	
at Utah State												—	
at Fresno State												_	
SAN JOSE STATE												—	
at UNLV												—	
BOISE STATE													
DOIST STALL												_	

2023-	24 Season		Career	SDSU/USC
Category	Games	SDSU W/L	Games	W/L
Double-Figure Scoring	11	9-2	27	20-7
15-Point Games	7	6-1	14	9-5
Led TEAM in Scoring	2	2-0	6	4-2
Led TEAM in Rebounding	2	2-0	2	2-0
Led TEAM in Assists	0	0-0	1	1-0
Multiple Steals	4	3-1	13	12-1
One Turnover or Less	12	11-1	62	50-12

Consecutive Games	Current	Long
Consecutive Games Played	21	23
Without Fouling Out	47	47*
Scoring A Point	-	48
One Turnover or Less	7	19
* - Denotes an active streak		

## SEASON HIGHS

9 at Gonzaga (12/29/23) 9 at Gonzaga (12/29/23)

## Rebounds

6 vs. Saint Katherine (12/19/23) Season Career 6 vs. Saint Katherine (12/19/23)

## <u>Assists</u>

4 vs. Saint Mary's (11/7/23) Season 6 vs. Occidental (12/2/22) Career

## **Field Goals**

4 vs. Gonzaga (12/29/23) Season Career 4 at Gonzaga (12/29/23)

## **Field Goals Attempted**

8 at Gonzaga (12/29/23) Season 9 vs. Occidental (12/2/22) Career

## Three-Point Field Goals

2 vs. Stanford (12/21/23) Season Career 2 vs. Stanford (12/21/23) 2 vs. Occidental (12/2/22)

## **Three-Point FG Attempted**

- 4 at Gonzaga (12/29/23) Season 4 vs. Stanford (12/21/23) 4 vs. California (11/25/23)
- Career 7 vs. Occidental (12/2/22)

## Free Throws

4 vs. California (11/25/23) Season Career 4 vs. California (11/25/23)

### **Free Throws Attempted**

4 vs. California (11/25/23) Season Career 4 vs. California (11/25/23)

## **Steals**

2 vs. Stanford (12/21/23) Season 2 vs. UC Irvine (12/9/23) 2 at Grand Canyon (12/5/23) 2 vs. Stanford (12/21/23) Career 2 vs. UC Irvine (12/9/23) 2 at Grand Canyon (12/5/23)

### **Blocked Shots**

1 vs. Fresno State (1/3/24) Season 1 vs. Saint Mary's (11/17/23) 1 vs. Cal State Fullerton (11/6/23) Career 1 vs. Fresno State (1/3/24) 1 vs. Saint Mary's (11/17/23) 1 vs. Cal State Fullerton (11/6/23)

## **Minutes Played**

22:57 at Gonzaga (12/29/23) Season 22:57 at Gonzaga (12/29/23) Career



STOCKTON, CALIF. (LINCOLN HIGH)

MILES BYRD

SDSU Record: 14-1 (.933) MW Record: 1-0 (1.000)

## **Quick Hits**

A four-star prospect according to 247Sports.com who was rated, at the time of his signing, the No. 89 recruit nationally, the No. 20 shooting guard and No. 10 overall in California.

## As a Sophomore (2023-24 Season)

- Pulled down a career-best three rebounds vs. Cal State Fullerton (11/6).
- Tied for the team lead with four assists vs. Saint Mary's (11/17), a career best.
- Scored a season-best five points against Washington (11/19), incl. his first trey of the campaign. Set a career high for free throws (4) while matching a career high for rebounds (3) vs. California .
  - (11/25).
- Recorded multiple steals for the first time in his career while matching a career-high with three rebounds at Grand Canyon (12/5).
- Logged multiple steals for the second consecutive game against UC Irvine (12/9).
- Grabbed a career-high six rebounds vs. Saint Katherine (12/19).
- . Set a career-high with nine points at Gonzaga (12/29).
- Made a 3-pointer for a career-high third straight game against Fresno State (1/3).

## As a Freshman (2022-23)

- Collegiate debut came vs Cal State Fullerton (11/7) where he knocked down his first FG attempt.
- . Scored a season-high eight points, incl. a season-best two 3-pointers, and dished out a season-high six assists vs. Occidental (12/2).
- Was 3-of-3 vs. Kennesaw State (12/12), the second game, out of three appearances, where he is perfect from the floor (also: vs. Cal State Fullerton).
- Appeared in back-to-back games (vs. Kennesaw State & UC San Diego) for the first time in his college career.

## **High School**

٠

- A 2022 graduate of Lincoln High School in Stockton, California.
- A four-star prospect according to 247Sports.com who was rated, at the time of his signing, the No. 89 recruit nationally, the No. 20 shooting guard and No. 10 overall in California.
- In his senior campaign he averaged 17.2 points, 5.2 rebounds, 3.3 assists, 2.8 steals and 1.2 blocks according to MaxPreps.
- As a senior was a McDonald's All-American nominee, named first team All-Northern California by MaxPreps, first-team all-state by CalHiSports and the SacHiSports Winter Player of the Year, TCAL co-Most Valuable Player of the Year.
- In three varsity seasons, according to MaxPreps, his teams went 58-11, including 26-4 in Tri-City Athletic League (TCAL) action and, as a senior, won the TCAL title for the first time since 2018 and its first playoff game since 2013.
- He led the program to the state playoffs for the first time since 1982.
- In the classroom, earned inclusion on the West team of the All-Academic All-America Game as a senior and was an honor roll designee in six of his eight high school semesters
- In a shortened junior campaign, due to COVID, he averaged 16.8 points, 6.8 rebounds 3.5 assists, 3.5 steals and 2.2 blocks
- Chose San Diego State over the likes of Villanova, Washington, Minnesota, Saint Mary's, and Colorado State among others.

## Trendina

- When he hits multiple field goals, the team is 5-0 and he is knocking down shots at a 51.7 percent rate (15-of-29).
- When he dishes out at least two assists in a game, the team is 4-0.

## 2023-24 GAME-BY-GAME STATISTICS

Opponent	GS	MP	FG	3FG	FT	O-D-R	PF	TP	A	TO	S	B
CAL STATE FULLERTON		19	0-3	0-3	1-2	0-3-3	2	1	2	3	1	1
at Brigham Young		INJ										
LONG BEACH STATE		INJ										
<u>vs. Saint Mary's</u>		11	1-3	0-2	0-0	0-2-2	2	2	4	0	1	1
vs. Washington		9	2-3	1-2	0-1	1-1-2	2	5	1	0	1	0
<u>vs. California</u>		13	0-4	0-4	4-4	0-3-3	1	4	0	1	0	0
POINT LOMA NAZARENE		7	1-3	1-3	0-0	0-1-1	1	3	0	0	0	0
at UC San Diego		INJ										
at Grand Canyon		9	1-4	0-2	0-0	1-2-3	2	2	0	1	2	0
UC IRVINE		9	0-1	0-1	2-2	0-0-0	2	2	0	1	2	0
SAINT KATHERINE		21	1-3	0-1	1-1	1-5-6	1	3	1	1	0	0
STANFORD		9	3-6	2-4	0-0	0-2-2	3	8	0	1	2	0
at Gonzaga		23	4-8	1-4	0-0	0-4-4	1	9	0	1	1	0
FRESNO STATE		8	1-1	1-1	0-0	0-2-2	0	3	2	1	0	1
UNLV												
at San Jose State												
at New Mexico												
NEVADA												
at Boise State												
WYOMING												
at Colorado State												
UTAH STATE												
at Air Force												
at Nevada												
COLORADO STATE												
NEW MEXICO												
at Utah State												
at Fresno State												
SAN JOSE STATE												
at UNLV												
BOISE STATE												

## MISCELLANEOUS STATS/SAN DIEGO STATE RECORD

2023-	24 Season		Career				
Category	Games	SDSU W/L	Games	SDSU W/L			
Double-Figure Scoring	0	0-0	0	0-0			
15-Point Games	0	0-0	0	0-0			
Led SDSU in Scoring	0	0-0	0	0-0			
Led SDSU in Rebounding	0	0-0	0	0-0			
Led SDSU in Assists	1	1-0	1	1-0			
Multiple Three-Pointers	1	1-0	2	2-0			
One Turnover or Less	10	9 -1	13	12-1			

Consecutive Games	Current	Long
Consecutive Games Played	6	6*
Vithout Fouling Out	15	15*
Scoring A Point	11	11*
At Least One Three-Pointer	3	3*
One Turnover or Less	10	10*
* - Denotes an active streak		

## BYRD CAREER STATISTICS

Year	G-GS	MinAvg.	FG-FGA	Pct.	3P-3PA	Pct.	FT-FTA	Pct.	OR	DR	Reb	Avg.	PF-D	AT	TO	BS	ST	Pts	Avg.
22-23	4-0	40-10.0	7-13	.538	2-7	.286	1-2	.500	0	2	2	0.5	3-0	6	4	0	2	17	4.3
<u>23-24</u>	11-0	138-12.5	14-39	.359	6-27	.222	8-10	.800	3	25	28	2.5	17-0	10	10	3	10	42	3.8
TOTAL	15-0	178-11.9	21-52	.404	8-34	.235	9-12	.750	3	27	30	2.0	20-0	16	14	3	12	59	3.9

**Points** Season

Rebounds 1 vs. Saint Katherine (12/19/23) Season

Assists Season

**Field Goals** Season

**Field Goals Attempted** 2 vs. Saint Katherine (12/19/23) Season

**Three-Point Field Goals** Season

**Three-Point FG Attempted** 3 vs. Saint Katherine (12/19/23) Season

**Free Throws** Season

**Free Throws Attempted** Season

**Steals** Season

**Blocked Shots** Season

**Minutes Played** Season 8:59 vs. Saint Katherine (12/19/23)



# 24 • RYAN SCHWARZ

## GUARD • 6-1 • 175 • JUNIOR - HS **ORINDA, CALIF. (MIRAMONTE HIGH)**

SDSU Record: 3-0 (1.000) MW Record: 1-0 (1.000)

## Quick Hits

A non-scholarship player who has been a member of the program since the start of the 2021-22 season as a student manager.

## As a Junior (2023-24 Season)

- Made his college debut in two minutes of action vs. Cal State Fullerton (11/6). ٠ •
  - Grabbed his first career rebound in nine minutes against Saint Katherine (12/19).
- ٠ Played for two minutes vs. Fresno State (1/3).

## **High School**

- A 2021 graduate of Miramonte High School in Orinda, Calif.
- A three-year letterwinner who, as a senior, earned first-team All-Diablo Athletic League (DAL) honors and was named the team's most inspirational player.
- In his junior season, he garnered the squads most improved player award and second-team All-DAL • designation.
- In each of his four years at Miramonte High, he participated in Boys Team Charity, a volunteer • service organization dedicated to developing an altruistic spirit in young men through active participation in philanthropic projects in their communities.
- Chose San Diego State over UC Santa Cruz and Cal Lutheran among others. •

## 2023-24 GAME-BY-GAME STATISTICS

Opponent	GS	MP	FG	3FG	FT	O-D-R	PF	TP	A	TO	s	B
CAL STATE FULLERTON		2	0-0	0-0	0-0	0-0-0	0	0	0	0	0	0
at Brigham Young		DNP										
LONG BEACH STATE		INJ										
<u>vs. Saint Mary's</u>		INJ										
<u>vs. Washington</u>		INJ										
<u>vs. California</u>		INJ										
POINT LOMA NAZARENE		INJ										
at UC San Diego		INJ										
at Grand Canyon		DNP										
UC IRVINE		DNP										
SAINT KATHERINE		9	0-3	0-2	0-0	0-1-1	0	0	0	3	0	0
STANFORD		DNP										
at Gonzaga		DNP										
FRESNO STATE		2	0-0	0-0	0-0	0-0-0	0	0	0	0	0	0
UNLV												
at San Jose State												
at New Mexico												
NEVADA												
at Boise State												
WYOMING												
at Colorado State												
UTAH STATE												
at Air Force												_
<u>at Nevada</u>												
COLORADO STATE												
NEW MEXICO												
at Utah State												
at Fresno State												_
SAN JOSE STATE												
at UNLV												
BOISE STATE												

## MISCELLANEOUS STATS/SAN DIEGO STATE RECORD

2023-	24 Season		Career	
Category	Games	SDSU W/L	Games	SDSU W/L
Double-Figure Scoring	0	0-0	0	0-0
15-Point Games	0	0-0	0	0-0
Led SDSU in Scoring	0	0-0	0	0-0
Led SDSU in Rebounding	0	0-0	0	0-0
Led SDSU in Assists	0	0-0	0	0-0
Multiple Three-Pointers	0	0-0	0	0-0
One Turnover or Less	1	1-0	1	1-0

Consecutive Games	Current	Long
Consecutive Games Played	1	1*
Without Fouling Out	3	3*
Scoring A Point	-	
At Least One Three-Pointer	-	
One Turnover or Less	1	]*
* - Denotes an active streak		

<b>SCH</b>	VARZ	CAREER S	TATISTICS	5															
Year	G-GS	MinAvg.	FG-FGA	Pct.	3P-3PA	Pct.	FT-FTA	Pct.	OR	DR	Reb	Avg.	PF-D	AT	TO	BS	ST	Pts	Avg.
23-24	3-0	13-4.3	0-3	.000	0-2	.000	0-0	.000	0	1	1	0.3	0-0	0	3	0	0	0	0.0

## SEASON HIGHS

-				-	
μ	2	ī			r
	U	L	ш	L	E

romis	
Season Career	16 vs. Washington (11/19/23) 16 vs. Washington (11/19/23)
curoor	10 13. Hushington (11/17/20/

## Rebounds

Season	8 vs. Washington (11/19/23)
Career	8 vs. Washington (11/9/23)
	8 vs. Occidental (12/2/22)

## Assist:

Season	3 vs. Saint Katherine (12/19/23)
Career	3 vs. Saint Katherine (12/19/23)
	3 vs. Kennesaw State (12/12/22)
	3 vs. Occidental (12/2/22)

### **Field Goals**

Season5 at UC San Diego (12/1/23)Career5 at UC San Diego (12/1/23)

## **Field Goals Attempted**

Season	8 vs. Washington (11/19/23)
	8 vs. Cal State Fullerton (11/6/23)
Career	8 vs. Washington (11/19/23)
	8 vs. Cal State Fullerton (11/6/23)

## Three-Point Field Goals

3 at UC San Diego (12/1/23)
3 vs. Washington (11/19/23)
3 at UC San Diego (12/1/23)
3 vs. Washington (11/19/23)

## Three-Point FG Attempted

Season	4 vs. Fresno State (1/3/24)
	4 at UC San Diego (12/1/23)
	4 vs. Long Beach State (11/14/23)
	4 vs. Cal State Fullerton (11/6/23)
Career	4 vs. Fresno State (1/3/24)
	4 at UC San Diego (12/1/23)
	4 vs. Long Beach State (11/14/23)
	4 vs. Cal State Fullerton (11/6/23)
	4 vs. Kennesaw State (12/12/22)

## Free Throws

Season	6 vs. Long Beach State (11/14/23)
Career	6 vs. Long Beach State (11/14/23)

### Free Throws Attempted

 Season
 6 vs. Washington (11/19/23)

 6 vs. Long Beach State (11/14/23)

 Career
 6 vs. Washington (11/19/23)

 6 vs. Long Beach State (11/14/23)

 6 vs. Long Beach State (11/14/23)

## Steals

Season 4 at Brigham Young (11/10/23) Career 4 at Brigham Young (11/10/23)

## **Blocked Shots**

Season	4 vs. Saint Mary's (11/17/23)	
Career	4 vs. Saint Mary's (11/17/23)	

## **Minutes Played**

Season	35:23 vs. Washington (11/19/23)
Career	35:23 vs. Washington (11/19/23)



# **25** • ELIJAH SAUNDERS

## FORWARD • 6-8 • 225 • SOPHOMORE - SQ Phoenix, Ariz. (Sunnyslope High)

SDSU Record: 25-5 (.833) MW Record: 7-1 (.875)

## Quick Hits • A four-star prospect by 247Sports.com who was ranked No. 115 at his position nationally and No. 23 at power forward and No. 8 in Arizona at the time of his signing.

## As a Sophomore (2023-24 Season)

- First career start vs. Cal State Fullerton (11/6) & established a then career-high w/ 9 points.
- Played a CH 25 minutes at Brigham Young (11/10) while dishing out a season-best two dimes.
  Versus Long Beach State (11/14) reached double figures for the first time w/ 11 points while
  - setting a career high going 6-of-6 from the line.
- Recorded a career high four blocks vs. Saint Mary's (11/17).
- Dropped a career high 16 points against Washington (11/19).
   Set career-highs in made baskets (5) and made 3-pointers (3) at UC San Diego (12/1).
- Matched a season-high with two assists vs. UC Irvine (12/9).
- Tied a career-high with three assists against Saint Katherine (12/19).
- Finished second on the team with five rebounds vs. Stanford (12/21).
- Grabbed five rebounds for the second straight game at Gonzaga (12/29).
- Scored seven points for the first time in his last four games against Fresno State (1/3).

## <u>As a Freshman (2022-23)</u>

- Made his collegiate debut vs. Cal State Fullerton (11/7) playing nine minutes.
- Scored his first collegiate points vs. Occidental (12/2), also hauled in a game-best eight rebounds and recorded three assists.
- In hitting his first two 3-ptrs of the year, set a season-best w/ 6 points vs. Kennesaw State (12/12).

## <u>High School</u>

•

- A 2022 graduate of Sunnyslope High School in Phoenix, Arizona.
- As a senior, averaged 22.3 points, 8.4 rebounds, and 2.4 assists per game according to MaxPreps and had 11 double doubles.
- Physically is ready to play immediately and can score from all three levels.
- In three seasons at Sunnyslope, according to MaxPreps, his teams went 69-10, including 23-3 in league play & never finished worse than second place and won the 2021 6A state championship and 2021-22 6A Southwest title finishing ranked No. 6 in the state.
- The Arizona Republic honored him with inclusion on its All-Arizona team following both his junior and senior campaigns.
- Chose San Diego State over the likes of Miami, Notre Dame, South Carolina, St. John's and Virginia, and multiple teams in the Mountain West.

## <u>Trending</u>

- Collected five of his six career blocks in two games (vs. Saint Mary's & Washington), including a
  career-high 4 vs. Saint Mary's (11/17).
  - In 13 starts this season, is averaging 7.1 points, 4.6 rebounds while shooting 43.4 percent (36-of-83) vs. 0.9 points, 1.1 rebounds while shooting 27.8 percent (5-of-18) in 16 games last season.
- 15 consecutive appearances, from vs. Connecticut-to-vs. Fresno State, is the longest such streak of his career.
- In a small sample size, when he grabs at least four rebounds, the team is 11-1.

## 2023-24 GAME-BY-GAME STATISTICS

	2020	210	/				1.21	105				
Opponent	GS	MP	FG	3FG	FT	O-D-R	PF	TP	A	TO	S	B
CAL STATE FULLERTON	*	18	4-8	1-4	0-0	1-4-5	3	9	1	2	2	0
at Brigham Young	*	25	3-7	0-2	0-0	1-3-4	4	6	2	1	4	0
LONG BEACH STATE	*	25	2-7	1-4	6-6	2-4-6	3	11	0	1	0	0
<u>vs. Saint Mary's</u>	*	24	2-3	0-1	0-0	2-3-5	3	4	0	2	0	4
vs. Washington	*	35	4-8	3-3	5-6	3-5-8	2	16	1	1	1	1
vs. California	*	30	2-6	1-3	2-2	1-4-5	4	7	2	0	0	0
POINT LOMA NAZAREN		22	2-6	0-2	0-0	2-2-4	0	4	2	0	0	0
at UC San Diego	*	31	5-6	3-4	0-0	2-3-5	1	13	1	2	0	0
at Grand Canyon	*	23	2-7	1-3	0-0	1-1-2	3	5	0	0	0	0
UC IRVINE	*	20	3-6	1-3	0-0	1-3-4	3	7	2	2	0	0
SAINT KATHERINE	*	13	1-3	0-1	2-2	1-2-3	0	4	3	0	1	0
STANFORD	*	20	1-4	0-3	0-0	0-5-5	2	2	0	0	0	0
at Gonzaga	*	15	2-5	0-3	0-0	0-5-5	3	4	1	1	1	0
FRESNO STATE	*	21	3-7	1-4	0-0	1-3-4	2	7	1	1	1	0
UNLV												
at San Jose State												
at New Mexico												
NEVADA												_
at Boise State												
WYOMING												
at Colorado State												
UTAH STATE												
at Air Force												_
<u>at Nevada</u>												
COLORADO STATE												
NEW MEXICO												
<u>at Utah State</u>												
at Fresno State												_
SAN JOSE STATE												
at UNLV												
BOISE STATE												

## MISCELLANEOUS STATS/SAN DIEGO STATE RECORD

2023-	24 Season		Career	
Category	Games	SDSU W/L	Games	SDSU W/L
Double-Figure Scoring	3	3-0	3	3-0
15-Point Games	1	1-0	1	1-0
Led SDSU in Scoring	0	0-0	0	0-0
Led SDSU in Rebounding	0	0-0	1	1-0
Led SDSU in Assists	2	2-0	2	2-0
Multiple Three-Pointers	2	2-0	3	3-0
One Turnover or Less	10	8-2	25	20-5

Consecutive Games	Current	Long
Consecutive Games Played	15	15*
Without Fouling Out	31	31*
Scoring A Point	14	14*
At Least One Three-Pointer	1	3
One Turnover or Less	4	13
* - Denotes an active streak		

SAUNDERS CAREER STATISTICS

JAU	IN FILD	VANEEN J		9															
Year	G-GS	MinAvg.	FG-FGA	Pct.	3P-3PA	Pct.	FT-FTA	Pct.	OR	DR	Reb	Avg.	PF-D	AT	TO	BS	ST	Pts	Avg.
22-23	16-0	92-6.1	5-18	.278	2-11	.182	2-6	.333	5	12	17	1.1	3-0	8	8	1	1	14	0.9
23-24	14-14	321-22.9	36-83	.434	12-40	.300	15-16	.938	18	47	65	4.6	33-0	16	13	5	10	99	7.1
TOTAL	30-14	410-13.7	41-101	.406	14-51	.275	17-22	.773	23	59	82	2.7	36-0	24	21	6	11	113	3.8

## **SEASON HIGHS**

Points Season

Rebounds

Season 1 vs. Saint Katherine (12/19/23)

Assists Season

Field Goals Season

Field Goals Attempted Season 1 vs. Saint Katherine (12/19/23)

Three-Point Field Goals Season

Three-Point FG Attempted
Season

Free Throws Season

Free Throws Attempted Season

<u>Steals</u> Season

Blocked Shots

Season

Minutes Played Season 4:52 vs. Saint Katherine (12/19/23)



# 32 • DESAI LOPEZ (DEH-sigh)

GUARD • 6-3 • 195 • JUNIOR - TR FREMONT, CALIF. (SAINT FRANCIS HIGH/COLLEGE OF SAN MATEO)

SDSU Record: 2-0 (1.000) MW Record: 0-0

## Quick Hits

• A non-scholarship player who is in his first year as an Aztec.

## As a Junior (2023-24 Season)

- Made his college debut in two minutes of action vs. Point Loma Nazarene (11/27).
- Grabbed his first collegiate rebound in five minutes against Saint Katherine (12/19).

## College of San Mateo (2021-22 season)

- A starter in 19 of 26 appearances.
- Averaged 6.5 points, 4.4 rebounds, 2.0 assists and 0.8 steals per game for a team that posted a 20-9 record.

## <u>High School</u>

- A 2019 graduate of Saint Francis High School in Mountain View, Calif.
- A two-year letterwinner.

## 2023-24 GAME-BY-GAME STATISTICS

					-		-					
Opponent	GS	MP	FG	3FG	FT	O-D-R	PF	TP	A	TO	s	B
CAL STATE FULLERTON		DNP										
at Brigham Young		DNT										
LONG BEACH STATE		DNP										
<u>vs. Saint Mary's</u>		DNT										
vs. Washington		DNT										
<u>vs. California</u>		DNT										
POINT LOMA NAZARENE		2	0-0	0-0	0-0	0-0-0	0	0	0	0	0	0
at UC San Diego		DND										
at Grand Canyon		DNT										
UC IRVINE		DNP										
SAINT KATHERINE		5	0-1	0-0	0-0	0-1-1	0	0	0	1	0	0
STANFORD		DNP										
<u>at Gonzaga</u>		DNT										
FRESNO STATE		DND										
UNLV												
at San Jose State												
at New Mexico												
NEVADA												
<u>at Boise State</u>												
WYOMING												
at Colorado State												
UTAH STATE												
at Air Force												
<u>at Nevada</u>												
COLORADO STATE												
NEW MEXICO												
at Utah State												
at Fresno State												
SAN JOSE STATE												
at UNLV												
BOISE STATE												

## MISCELLANEOUS STATS/SAN DIEGO STATE RECORD

2023	3-24 Season		Career	
Category	Games	SDSU W/L	Games	SDSU W/L
Double-Figure Scoring	0	0-0	0	0-0
15-Point Games	0	0-0	0	0-0
Led SDSU in Scoring	0	0-0	0	0-0
Led SDSU in Rebounding	0	0-0	0	0-0
Led SDSU in Assists	0	0-0	0	0-0
Multiple Three-Pointers	0	0-0	0	0-0
One Turnover or Less	2	2-0	2	2-0

Consecutive Games	Current	Long
Consecutive Games Played	-	ī
Without Fouling Out	2	2*
Scoring A Point	-	
At Least One Three-Pointer	-	
One Turnover or Less	2	2*
* - Denotes an active streak		

LOPE	Z CAR	EER STATIS	STICS																
Year	G-GS	MinAvg.	FG-FGA	Pct.	3P-3PA	Pct.	FT-FTA	Pct.	OR	DR	Reb	Avg.	PF-D	AT	TO	BS	ST	Pts	Avg.
23-24	2-0	7-3.5	0-1	.000	0-0	.000	0-0	.000	0	1	1	0.5	0-0	0	1	0	0	0	0.0

Point: Season

5 vs. Fresno State (1/3/24)

Rebounds 9 vs. Saint Katherine (12/19/23) Season

Assists Season 2 vs. Long Beach State (11/14/23)

## Field Goals

2 vs. Fresno State (1/3/24) Season 2 vs. Saint Katherine (12/19/23) 2 at UC San Diego (12/1/23) 2 vs. Point Loma Nazarene (11/27/23) 2 vs. Saint Mary's (11/17/23)

## Field Goals Attempted

4 vs. Saint Katherine (12/19/23) 4 vs. Long Beach State (11/14/23)

Three-Point Field Goals Season

## Three-Point FG Attempted

1 vs. Fresno State (1/3/24) Season 1 at UC San Diego (12/1/23) 1 vs. Long Beach State (11/14/23)

## **Free Throws**

Season

1 vs. Fresno State (1/3/24) Season 1 vs. Cal State Fullerton (11/6/23)

### Free Throws Attempted 2 vs. Cal State Fullerton (11/6/23)

**Steals** 3 vs. Long Beach State (11/14/23) Season

## **Blocked Shots**

3 vs. UC Irvine (12/9/23) Season

## **Minutes Played**

Season 1.	:32 vs. Saint Mary's (11/17/23)



# 40 • MILES HEIDE (HIGH-dee)

## FORWARD • 6-10 • 224 • FRESHMAN - HS NORTH BEND, WASH. (MOUNT SI HIGH)

SDSU Record: 12-2 (.857) MW Record: 1-0 (1.000)

## **Quick Hits**

.

Last name pronounced HIGH-dee

 A three-star prospect by 247Sports.com who was ranked No. 218 nationally and No. 32 at power forward and No. 3 in Washington.

## As a Freshman (2023-24 Season)

- Made his college debut vs. Cal State Fullerton (11/6) w/ three points and five boards.
- Notched his first career assists (2) and set season-high with 3 steals vs. Long Beach State (11/14).
- Set a season-high four points while getting his first college block vs. Saint Mary's (11/17). •
- Made his only attempt in a win over California (11/25).
- Put together his first career multi-block game against Point Loma Nazarene (11/27). •
  - Made multiple shots for the third time in his career at UC San Diego (12/1).
- . Made his first career start and set a career-high with three blocks vs. UC Irvine (12/9).
- Grabbed a career-high nine rebounds against Saint Katherine (12/19). • •
- Led San Diego State with seven rebounds vs. Stanford (12/21).
- Set a career-high with five points against Fresno State (1/3/24). •

## **High School**

- A 2023 graduate of Mount Si High School in Snoqualmie, Washington.
- As a senior, averaged 17.4 points (shooting 68.7 percent), 13.4 rebounds, 2.7 assists and 2.0 blocks per game according to MaxPreps and had 26 double doubles in 29 games. •
- Named the 2022-23 4A KingCo Player of the Year.
- In three seasons at Mount Si (not including 2020-21 due to the COVID-19 pandemic), according to MaxPreps, his teams went 76-9, including 44-1 in league play & won three 4A KingCo championships and won the 2020 4A state championship and was the state runner-up in 2022 and finished fourth in 2023.
- Chose San Diego State over offers from Brigham Young, Iowa, Washington State, and multiple teams in the Mountain West among others.

## Trending

## Has scored in 11 of his first 14 games as an Aztec.

- In his last 11 games is shooting 60.9 percent (14-of-23) from the field, scoring 2.6 points & • grabbing 3.1 boards.
- Has shot 100% from the field in six of the 11 games that he has scored in.
- Ranks 20th in the nation in offensive rebounds/40 minutes with 6.2.



Opponent	GS	MP	FG	3FG	FT	O-D-R	PF	TP	A	TO	s	B
CAL STATE FULLERTON		9	1-1	0-0	1-2	3-2-5	1	3	0	2	0	0
at Brigham Young		8	0-0	0-0	0-0	0-1-1	2	0	0	1	1	0
LONG BEACH STATE		11	1-4	0-1	0-1	2-0-2	1	2	2	1	3	0
<u>vs. Saint Mary's</u>		16	2-2	0-0	0-1	2-2-4	2	4	0	0	0	1
vs. Washington		6	1-3	0-0	0-0	2-0-2	1	2	0	0	0	0
vs. California		6	1-1	0-0	0-0	0-0-0	0	2	0	0	0	0
POINT LOMA NAZARENE		9	2-2	0-0	0-0	0-1-1	2	4	0	1	0	2
at UC San Diego		13	2-3	0-1	0-0	0-1-1	0	4	1	0	0	0
at Grand Canyon		7	1-1	0-0	0-0	1-0-1	0	2	0	0	0	0
UC IRVINE	*	13	0-1	0-0	0-0	1-2-3	4	0	0	2	0	3
SAINT KATHERINE		12	2-4	0-0	0-0	5-4-9	0	4	0	0	0	0
STANFORD		17	0-2	0-0	0-0	4-3-7	1	0	0	0	0	1
at Gonzaga		7	1-1	0-0	0-0	1-1-2	1	2	0	1	0	0
FRESNO STATE		13	2-3	0-1	1-1	2-2-4	2	5	0	0	0	0
UNLV												
at San Jose State												
at New Mexico												
NEVADA												_
at Boise State												
WYOMING												
at Colorado State												
UTAH STATE												
at Air Force												_
at Nevada												
COLORADO STATE												
NEW MEXICO												
<u>at Utah State</u>												
at Fresno State												_
SAN JOSE STATE												
at UNLV												
BOISE STATE												

## MISCELLANEOUS STATS/SAN DIEGO STATE RECORD

2023-	24 Season		Career	
Category	Games	SDSU W/L	Games	SDSU W/L
Double-Figure Scoring	0	0-0	0	0-0
15-Point Games	0	0-0	0	0-0
Led SDSU in Scoring	0	0-0	0	0-0
Led SDSU in Rebounding	2	2-0	2	2-0
Led SDSU in Assists	0	0-0	0	0-0
Multiple Three-Pointers	0	0-0	0	0-0
One Turnover or Less	12	10-2	12	10-2

Consecutive Games	Current	Long
Consecutive Games Played	14	14*
Without Fouling Out	14	14*
Scoring A Point	2	1
At Least One Three-Pointer	-	
One Turnover or Less	4	8
* - Denotes an active streak		

PF-D

17-0

TO

8

AT

3

BS

7

ST

4

Pts

34

Avg.

24

Reb

42

Avg.

3.0

**HEIDE CAREER STATISTICS** Min.-Avg. 3P-3PA FT-FTA OR DR G-GS FG-FGA Pct. Pct. Pct. Year 23-24 14-1 148-10.6 16-28 .571 0-3 .000 2-5 .400 23 19





## GAME 1 No. 17 San Diego State 83 Cal State Fullerton 57

Nov. 6, 2023 | San Diego, Calif. Viejas Arena | Att: 12,414

**SAN DIEGO** - Jaedon LeDee scored six of his career-high 27 points in the first three minutes of the second half and No. 17 San Diego State broke open a close game to beat Cal State Fullerton 83-57 in their season opener Monday night.

LeDee also pulled down 10 rebounds for SDSU, runner-up for last season's national title. Before the game, the school unveiled banners for being an NCAA finalist and for winning the Mountain West regular-season and tournament crowns. The Aztecs reached their first Final Four, beat Florida Atlantic 72-71 on Lamont Butler's buzzer-beater and then lost to UConn 76-59 in the championship game.

"It's great. I'm going to look at it every day and then go to work," coach Brian Dutcher said. "Step onto Steve Fisher Court and look at a Final Four banner. A lot of good stuff's happened here. And the crowd tonight, come on. The energy in the building was incredible. We feed off that. It's a fun place to play and a fun place to come watch a game. It was exciting."

Micah Parrish had five 3-pointers and scored 17 for SDSU, while newcomer Reese Waters added 15.

The Aztecs went on a 15-4 run after the Titans closed to 39-38 on Grayson Carper's 3 early in the second half. The spurt started when LeDee scored six straight points, including a coast-to-coast dunk and a 3-point play. Elijah Saunders had a steal and dunk, Parrish hit a 3 and Butler sank a jumper to make it 54-42.

The Aztecs say it's time to move on from last year's thrilling run through March Madness.

Dominic Brewton scored 13 for the Titans. Max Jones had 11 points and Donovan Oday added 10.

San Diego State lost five key players from last season's team, including leading scorer Matt Bradley and leading rebounder Nathan Mensah. Aztecs guard Darrion Trammell, the leading returning scorer, has been sidelined with a shoulder injury since early October.

SDSU is at former league rival BYU on Friday night, where the Aztecs are 4-30 overall but have split the last two games there.

Cal State F	ulle	rton FG	3FG	FT	R	F	TP	A	TO	S	В	MP
Lee	*	4-4	0-0	1-1	4	2	9	0	1	0	0	12
Square	*	0-0	0-0	2-2	3	4	2	0	0	0	0	11
Jones	*	4-18	3-9	0-0	8	3	11	1	6	1	0	30
Brewton	*	4-15	1-5	4-6	2	1	13	6	2	4	0	34
Carper	*	2-5	1-4	0-0	9	2	5	0	1	0	1	23
Kabamba		1-3	0-0	1-3	4	3	3	1	2	0	0	24
Oday		3-9	0-2	4-6	2	2	10	0	3	2	0	21
De Luna		1-1	0-0	0-0	2	1	2	0	1	0	1	14
Cooper		1-3	0-1	0-0	4	4	2	0	1	0	0	15
Robinson		0-3	0-3	0-0	0	0	0	1	1	0	0	13
Shipp		0-0	0-0	0-0	1	0	0	0	0	0	0	2
Williams		0-0	0-0	0-0	0	0	0	0	0	0	0	2
TEAM					3				0			
Totals		20-61	5-24	12-18	42	22	57	9	18	7	2	200
San Diego	Sto	ite FG	3FG	FT	R	F	TP	A	TO	s	B	MP
<u>San Diego</u> Parrish	Sto *	<u>1te FG</u> 6-8	<b>3FG</b> 5-6	<b>FT</b> 0-2	<b>R</b> 6	<b>F</b>	<b>TP</b> 17	<b>A</b> 3	<b>TO</b>	<b>S</b> 4	<b>B</b> 0	<b>MP</b> 21
Parrish LeDee	*	6-8	5-6	0-2	6	4	17	3	1	4	0	21
Parrish LeDee Saunders	*	6-8 8-12	5-6 1-3	0-2 10-15	6 10	4	17 27	3	1 2	4	0	21 34
Parrish	* * *	6-8 8-12 4-8	5-6 1-3 1-4	0-2 10-15 0-0	6 10 5	4 1 3	17 27 9	3	1 2 2	4 1 2	0 1 0	21 34 18
Parrish LeDee Saunders Butler Waters	* * *	6-8 8-12 4-8 3-9	5-6 1-3 1-4 0-3	0-2 10-15 0-0 2-2	6 10 5 4	4 1 3 4	17 27 9 8	3 1 1 7	1 2 2 2	4 1 2 1	0 1 0 1	21 34 18 28
Parrish LeDee Saunders Butler Waters Byrd	* * *	6-8 8-12 4-8 3-9 5-13	5-6 1-3 1-4 0-3 2-5	0-2 10-15 0-0 2-2 3-3	6 10 5 4 3	4 1 3 4 0	17 27 9 8 15	3 1 1 7 3	1 2 2 2 1	4 1 2 1 2	0 1 0 1 0	21 34 18 28 34
Parrish LeDee Saunders Butler Waters Byrd Davis	* * *	6-8 8-12 4-8 3-9 5-13 0-3	5-6 1-3 1-4 0-3 2-5 0-3	0-2 10-15 0-0 2-2 3-3 1-2	6 10 5 4 3 3	4 1 3 4 0 2	17 27 9 8 15 1	3 1 1 7 3 2	1 2 2 2 1 3	4 1 2 1 2 1	0 1 0 1 0 1	21 34 18 28 34 19
Parrish LeDee Saunders Butler Waters Byrd Davis Pal	* * *	6-8 8-12 4-8 3-9 5-13 0-3 0-4	5-6 1-3 1-4 0-3 2-5 0-3 0-4	0-2 10-15 0-0 2-2 3-3 1-2 0-0	6 10 5 4 3 3 0 1 5	4 1 3 4 0 2 3 1 1	17 27 9 8 15 1 0	3 1 1 7 3 2 0	1 2 2 1 3 1	4 1 2 1 2 1 0	0 1 0 1 0 1 0	21 34 18 28 34 19 14 12 9
Parrish LeDee Saunders Butler Waters Byrd Davis Pal Heide	* * *	6-8 8-12 4-8 3-9 5-13 0-3 0-4 1-3	5-6 1-3 1-4 0-3 2-5 0-3 0-4 0-2	0-2 10-15 0-0 2-2 3-3 1-2 0-0 1-1	6 10 5 4 3 3 0 1	4 1 3 4 0 2 3 1	17 27 9 8 15 1 0 3	3 1 1 7 3 2 0 1	1 2 2 1 3 1 0	4 1 2 1 2 1 0 0	0 1 0 1 0 1 0 2	21 34 18 28 34 19 14 12 9 7
Parrish LeDee Saunders Butler Waters Byrd Davis Pal Heide Johnson Jr.	* * *	6-8 8-12 4-8 3-9 5-13 0-3 0-3 0-4 1-3 1-1	5-6 1-3 1-4 0-3 2-5 0-3 0-4 0-2 0-0	0-2 10-15 0-0 2-2 3-3 1-2 0-0 1-1 1-2	6 10 5 4 3 3 0 1 5	4 1 3 4 0 2 3 1 1	17 27 9 8 15 1 0 3 3	3 1 7 3 2 0 1 0	1 2 2 1 3 1 0 2	4 1 2 1 2 1 0 0 0	0 1 0 1 0 1 0 2 0	21 34 18 28 34 19 14 12 9 7 2
Parrish LeDee Saunders Butler Waters Byrd Davis Pal Heide Johnson Jr. Schwarz	* * *	6-8 8-12 4-8 3-9 5-13 0-3 0-3 0-4 1-3 1-1 0-0	5-6 1-3 1-4 0-3 2-5 0-3 0-4 0-2 0-0 0-0 0-0	0-2 10-15 0-0 2-2 3-3 1-2 0-0 1-1 1-2 0-0 1-1	6 10 5 4 3 3 0 1 5 2	4 1 3 4 0 2 3 1 1 1 2	17 27 9 8 15 1 0 3 3 0	3 1 7 3 2 0 1 0 0	1 2 2 1 3 1 0 2 0	4 1 2 1 2 1 0 0 0 0 1	0 1 0 1 0 1 0 2 0 0	21 34 18 28 34 19 14 12 9 7
Parrish LeDee Saunders Butler	* * *	6-8 8-12 4-8 3-9 5-13 0-3 0-4 1-3 1-1 0-0 0-0	5-6 1-3 1-4 0-3 2-5 0-3 0-4 0-2 0-0 0-0 0-0 0-0	0-2 10-15 0-0 2-2 3-3 1-2 0-0 1-1 1-2 0-0 1-1 1-2 0-1 0-0	6 10 5 4 3 3 0 1 5 2 0	4 1 3 4 0 2 3 1 1 1 2 0	17 27 9 8 15 1 0 3 3 3 0 0	3 1 7 3 2 0 1 0 0 0 0 0	1 2 2 1 3 1 0 2 0 0 0	4 1 2 1 0 0 0 0 1 0	0 1 0 1 0 1 0 2 0 0 0 0	21 34 18 28 34 19 14 12 9 7 2

Halftime: San Diego State 37, Cal State Fullerton 35. FG%: San Diego State 45.1, Cal State Fullerton 32.8. 3FG%: San Diego State 29.0, Cal State Fullerton 20.8. FT%: Cal State Fullerton 66.7, San Diego State 64.2. Officials: Bil Vinovich, Frank Harvey III, Janetta Graham. Technicals: Cooper, Cal State Fullerton.



## **GAME 2** Brigham Young 74 No. 17 San Diego State 65

Nov. 10, 2023 | Provo, Utah Marriott Center | Att.: 15,689

**PROVO, Utah** - Dallin Hall scored 16 of his 18 points in the second half to lead BYU to a 74-65 victory over No. 17 San Diego State on Friday night.

Jaxson Robinson, Richie Saunders and Fousseyni Traore each finished with 12 points for the Cougars and Traore grabbed a teamhigh eight rebounds as BYU earned just its fifth victory over an AP Top 25 opponent in coach Mark Pope's tenure.

Hall and Trevin Knell combined for three 3-pointers to fuel a 9-0 run that gave BYU a 57-50 lead with 5:30 left.

Micah Parrish cut the deficit to two on back-to-back baskets, but the Aztecs were unable to draw closer. Hall made a pair of free throws and followed with a pair of baskets to help boost BYU's lead to 66-57 with 2:34 remaining.

Hall, who is working his way back from a knee injury, played for 25 minutes.

Jaedon LeDee led San Diego State with 21 points and seven rebounds and Reese Waters chipped in 15 points.

Keeping BYU off the glass proved to be a chore for the Aztecs. The Cougars outrebounded San Diego State 42-32.

The Cougars missed 13 of their first 17 shots as they struggled to create a consistent rhythm against a stifling Aztec defense.

Once Robinson got going, however, San Diego State struggled to cool off the Cougars.

BYU took its first lead midway through the half, going up 17-15 on Robinson's 3-pointer that capped a 7-0 run. Robinson then made back-to-back baskets to fuel a 10-0 run that put the Cougars up 29-20.

The Aztecs went 5 1/2 minutes without making a basket late in the first half. They missed seven straight shots and committed four turnovers in that stretch.

BYU outscored San Diego 42-9 in bench points. Hall, Robinson, and Saunders — three of the Cougars' top four scorers — did not start. Hall and Robinson combined for six of BYU's 10 3-pointers.

The Aztecs were thin on bench depth because of injuries to rotation players Miles Byrd and Demarshay Johnson, Jr.

San Diego State: Prolonged scoring droughts and a lack of depth put the Aztecs in a tough position. San Diego State has some work to do to reach a similar level it enjoyed a season ago when it reached the national championship game.

San Diego State: Hosts Long Beach State on Tuesday.

	• · ·				-	-					-	
San Diego		FG	3FG	FT	R	F	TP	A	TO	S	B	MP
Parrish	*	2-4	1-3	0-1	6	5	5	1	4	1	0	27
LeDee	*	9-16	0-3	3-5	7	1	21	1	3	1	1	32
Saunders	*	3-7	0-2	0-0	4	4	6	2	1	4	0	25
Butler	*	3-11	2-4	1-2	0	1	9	3	1	0	0	32
Waters	*	5-11	1-3	4-4	4	3	15	2	2	2	2	36
Heide		0-0	0-0	0-0	1	2	0	0	1	1	0	8
Pal		1-3	0-1	0-1	2	2	2	1	0	1	0	15
Trammell		3-6	1-2	0-0	1	0	7	0	1	1	0	22
Davis		0-0	0-0	0-0	0	0	0	0	0	0	0	4
TEAM					7				0			
Totals	2	6-58	5-18	8-13	32	18	65	10	13	11	3	200
Briaham Y	'ouna	FG	3FG	FT	R	F	TP	A	TO	s	В	MP
<u>Brigham Y</u> Waterman	<u>oung</u> *	<b>FG</b> 0-3	<b>3FG</b> 0-1	<b>FT</b> 0-0	<b>R</b> 5	<b>F</b> 5	<b>TP</b> 0	<b>A</b>	<b>TO</b>	<b>S</b> 0	<b>B</b> 0	<u>MP</u> 18
						-				-		
Waterman	*	0-3	0-1	0-0	5	5	0	1	1	0	0	18
<u>Waterman</u> Traore	*	0-3 5-9	0-1 0-0	0-0 2-2	5 8	5	0 12	1 4	1 2	0	0	18 30
<u>Waterman</u> Traore Stewart Johnson	*	0-3 5-9 1-4	0-1 0-0 1-3	0-0 2-2 0-0	5 8 2	5 1 2	0 12 3	1 4 0	1 2 3	0 0 0	0 1 0	18 30 15 33
<u>Waterman</u> Traore Stewart	* * *	0-3 5-9 1-4 4-11	0-1 0-0 1-3 2-5	0-0 2-2 0-0 0-2	5 8 2 7	5 1 2 2	0 12 3 10	1 4 0 2	1 2 3 2	0 0 0 0 0 0	0 1 0 0	18 30 15 33 30
Waterman Traore Stewart Johnson Knell	* * *	0-3 5-9 1-4 4-11 2-7	0-1 0-0 1-3 2-5 1-4	0-0 2-2 0-0 0-2 2-3	5 8 2 7 4	5 1 2 2 2	0 12 3 10 7	1 4 0 2 1	1 2 3 2 0	0 0 0 0 0 2	0 1 0 0 0	18 30 15 33
Waterman Traore Stewart Johnson Knell Hall	* * *	0-3 5-9 1-4 4-11 2-7 6-13	0-1 0-0 1-3 2-5 1-4 4-8	0-0 2-2 0-0 0-2 2-3 2-3	5 8 2 7 4 2	5 1 2 2 2 2 2	0 12 3 10 7 18	1 4 0 2 1 3	1 2 3 2 0 4	0 0 0 0 2 1	0 1 0 0 0 0	18 30 15 33 30 25 5
Waterman Traore Stewart Johnson Knell Hall Khalifa Robinson	* * *	0-3 5-9 1-4 4-11 2-7 6-13 0-0	0-1 0-0 1-3 2-5 1-4 4-8 0-0	0-0 2-2 0-0 0-2 2-3 2-3 0-0	5 8 2 7 4 2 0	5 1 2 2 2 2 2 2 2 2 2	0 12 3 10 7 18 0	1 4 0 2 1 3 0	1 2 3 2 0 4 0	0 0 0 0 2 1 0	0 1 0 0 0 0 0	18 30 15 33 30 25 5 21
Waterman Traore Stewart Johnson Knell Hall Khalifa	* * *	0-3 5-9 1-4 4-11 2-7 6-13 0-0 5-10	0-1 0-0 1-3 2-5 1-4 4-8 0-0 2-5	0-0 2-2 0-0 2-3 2-3 2-3 0-0 0-0 0-0 6-6	5 8 2 7 4 2 0 4	5 1 2 2 2 2 2 2 2 1	0 12 3 10 7 18 0 12	1 0 2 1 3 0 1	1 2 3 2 0 4 0 1	0 0 0 2 1 0 1	0 1 0 0 0 0 0 0 1	18 30 15 33 30 25 5 5 21 21 22
Waterman Traore Stewart Johnson Knell Hall Khalifa Robinson Saunders	* * *	0-3 5-9 1-4 4-11 2-7 6-13 0-0 5-10 3-4	0-1 0-0 1-3 2-5 1-4 4-8 0-0 2-5 0-1	0-0 2-2 0-0 2-3 2-3 2-3 0-0 0-0	5 8 2 7 4 2 0 4 3	5 1 2 2 2 2 2 2 1 1	0 12 3 10 7 18 0 12 12	1 4 0 2 1 3 0 1 1	1 2 3 2 0 4 0 1 0	0 0 0 2 1 0 1 1	0 1 0 0 0 0 0 0 1 0	18 30 15 33 30 25 5 21

Halftime: Brigham Young 33, San Diego State 28. FG%: San Diego State 44.8, Brigham Young 42.6. 3FG%: Brigham Young 37.0, San Diego State 27.8. FT%: Brigham Young 75.0, San Diego State 61.5. Officials: Kipp Kissinger, Keith Kimble, Brooks Wells. Technicals: None.



## GAME 3 San Diego State 88 Long Beach State 76

Nov. 14, 2023 | San Diego, Calif. Viejas Arena | Att.: 12,414

SAN DIEGO - Senior forward Jaedon LeDee matched his career-high with 27 points to lead the San Diego State Aztecs in an 88-76 win over Long Beach State on Tuesday evening at Steve Fisher Court at Viejas Arena.

LeDee also contributed 11 rebounds and three steals for the Aztecs who improve to 2-1 on the year. Reese Waters scored 15 points for the third time in as many games while shooting 5-of-10, including 3-of-6 from beyond the arc. Lamont Butler had 14 points and shot 5-for-10 (2-of- 6 from 3-point range) and 2-of 3-from the free throw line. Micah Parrish added 13 points also on 5-of-10 from the floor and Elijah Saunders set a career-best with 11 points and pulled down six rebounds. Each of the aforementioned five players started the game and the contest marked the first time all five SDSU starters reached double digits in the scoring column since Feb. 16, 2020, when the Aztecs won 72-55 at Boise State.

SDSU won its 36th straight game against a current Big West school. In addition, SDSU defeated Long Beach State for the 16th time in the last 17 meeting between these programs, regardless of location, and for the eighth straight time.

San Diego State got the first bucket of the contest, a LeDee layup just 16 second in, and never trailed in the game for the second time in three games this season. SDSU used a 10-0 run over 2:08 of the first half to turn a 15-12 lead into a 25-12 advantage with 10:36 to play before intermission and took a 47-39 lead into the break.

The Beach (1-2) which were led in scoring by Marcus Tsohonis, who finished with 17 points, cut the lead to three twice early in the second half. But the Aztecs put together a 12-2 run midway through the half to go up 78-63 and never looked back in the 12 point victory.

San Diego State returns to action on Friday, when it plays Saint Mary's College in it's opening game at the Continental Tire Main Event in Las Vegas.

Long Bead	ı Sta	te FG	3FG	FT	R	F	TP	A	TO	S	B	MP
L. Traore	*	3-6	0-0	0-0	4	5	6	0	1	0	0	21
A. Traore	*	4-4	0-0	6-9	6	4	14	8	3	1	2	30
Tsohonis	*	7-17	3-7	0-0	5	4	17	0	3	1	0	33
Silva	*	0-1	0-0	2-3	1	1	2	2	1	2	0	20
Jones	*	3-6	2-5	2-3	1	5	10	0	2	2	2	16
Stroud		1-1	1-1	0-0	2	3	2	0	3	1	0	21
<u>Thompson</u>		3-7	0-3	0-0	0	1	6	0	3	3	0	24
George		5-10	0-0	5-5	3	1	15	0	1	1	0	29
Lewis		1-1	1-1	0-0	0	1	3	0	1	1	0	7
TEAM					2				0			
Totals		27-54	7-17	15-20	24	25	76	10	18	12	4	200
San Dieao	Sta	te FG	3FG	FT	R	F	TP	A	то	s	В	MP
<u>San Diego</u> Parrish	Sta *	<u>te FG</u> 5-10	3FG 1-4	<b>FT</b> 2-4	<b>R</b> 5	<b>F</b>	<b>TP</b> 13	<b>A</b> 2	<b>TO</b>	<b>S</b> 2	<b>B</b> 2	<u>MP</u> 36
						-					-	
Parrish	*	5-10	1-4	2-4	5	1	13	2	0	2	2	36
Parrish LeDee	*	5-10 8-12	1-4 1-1	2-4 10-10	5 11	1	13 27	2	0 4	2	2	36 34
Parrish LeDee Saunders	* * *	5-10 8-12 2-7	1-4 1-1 1-4	2-4 10-10 6-6	5 11 6	1 3 3	13 27 11	2 2 0	0 4 1	2 3 0	2 0 0	36 34 25
Parrish LeDee Saunders Butler	* * *	5-10 8-12 2-7 5-10	1-4 1-1 1-4 2-6	2-4 10-10 6-6 2-3	5 11 6 2	1 3 3 2	13 27 11 14	2 2 0 4	0 4 1 3	2 3 0 1	2 0 0 1	36 34 25 34
Parrish LeDee Saunders Butler Waters	* * *	5-10 8-12 2-7 5-10 5-10	1-4 1-1 1-4 2-6 3-6	2-4 10-10 6-6 2-3 2-2	5 11 6 2 2	1 3 3 2 4	13 27 11 14 15	2 2 0 4 1	0 4 1 3 1	2 3 0 1 0	2 0 0 1 0	36 34 25 34 22
Parrish LeDee Saunders Butler Waters Trammell	* * *	5-10 8-12 2-7 5-10 5-10 1-3	1-4 1-1 2-6 3-6 1-2	2-4 10-10 6-6 2-3 2-2 1-4	5 11 6 2 2 2 2	1 3 3 2 4 2	13 27 11 14 15 4	2 2 0 4 1 6	0 4 1 3 1 3	2 3 0 1 0 2	2 0 0 1 0 0	36 34 25 34 22 22 24
Parrish LeDee Saunders Butler Waters Trammell Pal	* * *	5-10 8-12 2-7 5-10 5-10 1-3 1-1	1-4 1-1 2-6 3-6 1-2 0-0	2-4 10-10 6-6 2-3 2-2 1-4 0-0	5 11 6 2 2 2 2 2 2 2	1 3 3 2 4 2 3	13 27 11 14 15 4 2	2 2 0 4 1 6 3	0 4 1 3 1 3 1	2 3 0 1 0 2 0	2 0 1 0 0 0 0	36 34 25 34 22 24 10
Parrish LeDee Saunders Butler Waters Trammell Pal Heide	* * *	5-10 8-12 2-7 5-10 5-10 1-3 1-1 1-4	1-4 1-1 2-6 3-6 1-2 0-0 0-1	2-4 10-10 6-6 2-3 2-2 1-4 0-0 0-1	5 11 6 2 2 2 2 2 2 2 2 2	1 3 3 2 4 2 3 1	13 27 11 14 15 4 2 2	2 2 0 4 1 6 3 2	0 4 1 3 1 3 1 1 1	2 3 0 1 0 2 0 3	2 0 1 0 0 0 0 0	36 34 25 34 22 24 10 11

Halftime: San Diego State 47, Long Beach State 35. FG%: Long Beach State 50.0, San Diego State 48.3. 3FG%: Long Beach State 41.2, San Diego State 37.5. FT%: San Diego State 76.7, Long Beach State 75.0. Officials: Eric Curry, Robert Lehigh, De Selle Dean. Technicals: None.



## GAME 4 San Diego State 79 Saint Mary's 54

Nov. 17, 2023 | Las Vegas, Nev. T-Mobile Arena | Att.: 2.307

LAS VEGAS - Jaedon LeDee scored 25 points as San Diego State beat Saint Mary's 79-54 in the Main Event at T-Mobile Arena on Friday night.

LeDee added eight rebounds for the Aztecs (3-1). Reese Waters shot 7 for 9, including 3 for 4 from beyond the arc to add 19 points. Micah Parrish shot 2 for 7 (1 for 3 from 3-point range) and 6 of 7 from the free throw line to finish with 11 points.

Mitchell Saxen led the Gaels (2-2) in scoring, finishing with 16 points, eight rebounds and two blocks. Joshua Jefferson added 12 points and four assists. Aidan Mahaney also had eight points.



## GAME 5 San Diego State 100 Washington 97 (OT)

Nov. 19, 2023 | Las Vegas, Nev. T-Mobile Arena | Att.: 2.064

LAS VEGAS - Jaedon LeDee scored a career-high 34 points - 10 after regulation - and grabbed 17 rebounds to help San Diego State beat Washington 100-97 in overtime Sunday night and win the Continental Tire Main Event championship.

2023-24 RECAPS AND BOX SCORES

Elijah Saunders made 3 of 3 from 3-point range and scored 16 points for San Diego State (4-1). Micah Parrish added 15 points and Reese Waters 13.

Keion Brooks Jr. scored eight of his 22 points in overtime, Sahvir Wheeler finished with 19 points and six assists, and Moses Wood added 18 points for Washington (3-2). Paul Mulcahy had 11 points and tied his career-high with 13 of the Huskies' 27 assists - their most since recording 30 against California on February 10, 2011.

LeDee made two free throws with 1:17 to play and hit layup with 36 seconds left gave the Aztecs the lead for good at 98-97. Waters made two free throws to cap the scoring with 9 seconds left and Moses Wood missed a potential tying 3-point shot as time expired.

Wheeler made a layup with 50 seconds left in regulation, Mulcahy also made a layup and Wheeler followed with a third that trimmed Washington's deficit to 85-84 with 7 seconds left. After a tie-up on the inbounds, Washington gained possession, threw the ball in to Mulcahy, who drove into the lane and drew a foul on a fadeaway with 1.0 seconds left. The grad transfer from Rutgers missed the first of two free throws but made the second to force overtime.

San Diego State plays California at the SoCal Showcase on Saturday and Washington is off until the Huskies play host to UC San Diego on Nov. 28.



## **GAME 6** San Diego State 76 California 67 (OT)

Nov. 25. 2023 | San Juan Capistano, Calif. The Pavilion | Att.: 2.293

SAN JUAN CAPISTRANO, Calif. - Jaedon Ledee knocked down a pair of jumpers and Reese Waters was 4-for-4 from the line in overtime and San Diego State hit 9-of-10 free-throw attempts in overtime as the Aztecs beat California 76-67 in the SoCal Showcase Saturday in San Juan Capistrano.

San Diego State is now 8-6 all-time against the Golden Bears and 3-0 in games played on a neutral court this season. The Aztecs (5-1) entered the game after winning the 2023 Continental Main Event tournament while Cal (2-5) lost both of its games at the SoCal Classic tournament.

Ledee hit two free throws with 6:15 left to take a 63-54 lead but did not score again in regulation. Rodney Brown Jr. hit back-to-back 3-pointers and Fardaws Aimag hit 3 of 4 from the line to tie the game with 1:42 left and force overtime.

Waters hit 6 of 11 from the field, including 2 of 3 from long range, and was 10-for-10 from the line to lead the Aztecs with 24 points. Ledee added 19 points, going 7 of 10 from the line. The Aztecs collectively were 31 of 37 from the line (83.8%).

Javlon Tyson hit 9 of 21 from the field, including 2 of 10 from distance, to lead the Golden Bears with 23 points before fouling out of the game. Aimag had a double-double, scoring 14 points and grabbing 18 rebounds.

San Diego State plays host to Point Loma Nazarene Monday. Cal will look to snap a four-game losing streak when it plays host to Santa Clara December 2.

<u>Saint Mary</u>		FG	3FG	FT	R	F	TP	A	TO	S	В	MP
<u>Jefferson</u>	*	5-11	0-4	2-2	5	3	12	4	3	1	1	23
Saxen	*	7-13	0-0	2-5	8	3	16	0	0	1	2	30
Marciulionis	*	0-5	0-3	0-0	2	1	0	0	1	0	0	17
<u>Mahaney</u>	*	3-12	2-5	0-1	1	3	8	1	0	0	0	37
Ducas	*	2-7	2-5	1-2	4	2	7	1	0	0	0	26
Wessels		0-1	0-0	0-0	0	2	0	0	1	0	0	8
Forbes		0-1	0-0	0-2	3	1	0	0	1	0	0	10
Barrett		2-4	1-2	0-0	4	1	5	0	0	0	0	21
Howell		0-4	0-3	1-2	0	1	1	2	1	0	0	14
Ross		1-1	0-0	0-0	2	0	2	1	1	1	0	9
Bennett		0-1	0-1	0-0	0	0	0	1	0	0	0	3
Hawke		1-1	1-1	0-0	0	0	3	0	0	0	0	1
TEAM					4				2			
Totals		21-61	6-24	6-14	33	17	54	10	10	3	3	200
	•				-	-					-	
San Diego	<u>sta</u>		3FG	FT	<u>R</u>	F	TP	A	TO	<u>s</u>	B	MP
Parrish	~	2-7	1-3	6-7	5	1	11	4	1		1	31
	*	10.17	1.0		•	•	0.5	•		•	•	
LeDee	*	10-17	1-2	4-5	8	2	25	2	1	2	0	36
Saunders	*	2-3	0-1	0-0	5	3	4	0	2	0	4	36 24
<u>Saunders</u> Butler	*	2-3 3-8	0-1 0-0	0-0 2-5	5 3	3 2	4	0 3	2	0 0	4	36 24 23
<u>Saunders</u> Butler Waters	*	2-3 3-8 7-9	0-1 0-0 3-4	0-0 2-5 2-2	5 3 4	3 2 1	4 8 4	0 3 4	2 1 0	0 0 0	4 0 0	36 24 23 32
<u>Saunders</u> Butler Waters Trammell	*	2-3 3-8 7-9 1-4	0-1 0-0 3-4 1-2	0-0 2-5 2-2 1-3	5 3 4 2	3 2 1 1	4 8 4 4	0 3 4 4	2 1 0 0	0 0 0	4 0 0 0	36 24 23 32 19
Saunders Butler Waters Trammell Heide	*	2-3 3-8 7-9 1-4 2-2	0-1 0-0 3-4 1-2 0-0	0-0 2-5 2-2 1-3 0-1	5 3 4 2 4	3 2 1 1 2	4 8 4 4 4	0 3 4 4 0	2 1 0 0 0	0 0 0 0	4 0 0 0	36 24 23 32 19 16
Saunders Butler Waters Trammell Heide Pal	*	2-3 3-8 7-9 1-4 2-2 1-3	0-1 0-0 3-4 1-2 0-0 0-0	0-0 2-5 2-2 1-3 0-1 0-0	5 3 4 2 4 2	3 2 1 1 2 0	4 8 4 4 4 4 2	0 3 4 4 0 0	2 1 0 0 0	0 0 0 0 0	4 0 0 0 1 0	36 24 23 32 19 16 4
Saunders Butler Waters Trammell Heide Pal Byrd	*	2-3 3-8 7-9 1-4 2-2 1-3 1-3	0-1 0-0 3-4 1-2 0-0 0-0 0-2	0-0 2-5 2-2 1-3 0-1 0-0 0-0	5 3 4 2 4 2 2 2 2	3 2 1 1 2 0 2	4 8 4 4 4 2 2	0 3 4 4 0 0 0 4	2 1 0 0 0 0	0 0 0 0 0 0	4 0 0 1 0	36 24 23 32 19 16 4 11
Saunders Butler Waters Trammell Heide Pal Byrd Alger	*	2-3 3-8 7-9 1-4 2-2 1-3 1-3 0-0	0-1 0-0 3-4 1-2 0-0 0-0 0-2 0-0	0-0 2-5 2-2 1-3 0-1 0-0 0-0 0-0 0-0	5 3 4 2 4 2 2 2 0	3 2 1 2 0 2 0 2 0	4 8 4 4 2 2 0	0 3 4 0 0 4 0	2 1 0 0 0 0 0 0	0 0 0 0 0 0 1 0	4 0 0 1 0 1 0	36 24 23 32 19 16 4 11
Saunders Butler Waters Trammell Heide Pal Byrd Alger Lawin	*	2-3 3-8 7-9 1-4 2-2 1-3 1-3 0-0 0-0	0-1 0-0 3-4 1-2 0-0 0-0 0-0 0-2 0-0 0-0 0-0	0-0 2-5 2-2 1-3 0-1 0-0 0-0 0-0 0-0 0-0	5 3 4 2 4 2 2 2 0 0	3 2 1 2 0 2 0 0 0	4 8 4 4 2 2 0 0	0 3 4 0 0 0 4 0 0	2 1 0 0 0 0 0 1 1 0	0 0 0 0 0 0 1 0	4 0 0 1 0 1 0 0 0	36 24 23 32 19 16 4 11 11
Saunders Butler Waters Trammell Heide Pal Byrd Alger Lawin Davis	*	2-3 3-8 7-9 1-4 2-2 1-3 1-3 0-0	0-1 0-0 3-4 1-2 0-0 0-0 0-2 0-0	0-0 2-5 2-2 1-3 0-1 0-0 0-0 0-0 0-0	5 3 4 2 4 2 2 0 0 0 0	3 2 1 2 0 2 0 2 0	4 8 4 4 2 2 0	0 3 4 0 0 4 0	2 1 0 0 0 0 0 0 1 0 0	0 0 0 0 0 0 1 0	4 0 0 1 0 1 0	36 24 23 32 19 16 4 11
Saunders Butler Waters Trammell Heide Pal Byrd Alger Lawin Davis TEAM	*	2-3 3-8 7-9 1-4 2-2 1-3 1-3 1-3 0-0 0-0 0-0	0-1 0-0 3-4 1-2 0-0 0-0 0-2 0-0 0-0 0-0 0-0	0-0 2-5 2-2 1-3 0-1 0-0 0-0 0-0 0-0 0-0 0-0	5 3 4 2 4 2 2 0 0 0 0 5	3 2 1 2 0 2 0 0 0 0 0	4 8 4 4 2 2 0 0 0 0	0 3 4 0 0 4 0 0 0 0 0	2 1 0 0 0 0 0 1 0 0 2	0 0 0 0 0 1 0 0 0 0 0	4 0 0 1 0 1 0 0 0 0	36 24 23 32 19 16 4 11 1 1 1 1
Saunders Butler Waters Trammell Heide Pal Byrd Alger Lawin Davis	*	2-3 3-8 7-9 1-4 2-2 1-3 1-3 0-0 0-0	0-1 0-0 3-4 1-2 0-0 0-0 0-2 0-0 0-0 0-0 0-0	0-0 2-5 2-2 1-3 0-1 0-0 0-0 0-0 0-0 0-0	5 3 4 2 4 2 2 0 0 0 0	3 2 1 2 0 2 0 0 0	4 8 4 4 2 2 0 0	0 3 4 0 0 0 4 0 0	2 1 0 0 0 0 0 0 1 0 0	0 0 0 0 0 0 1 0	4 0 0 1 0 1 0 0 0	36 24 23 32 19 16 4 11 11

Officials: Tony Padilla, Ray Natili, Michael Irving. Technicals: Heide, San Diego State; Waters,

San Diego State

Washing FG 3FG Brooks Jr 9-15 1-4 3-3 Wood 7-15 4-11 0-0 Kepnar 4-6 0-0 2.2 Wheele 8-13 2-5 1-1 19 42 0-0 5-8 39 Mulcahy 3-9 Johnsor 0-3 3-3 3-8 0-0 4-4 Meah 2-2 14 Holland 0-0 0-0 0-0 **Breidenbach** 0-0 0-0 0-0 TEAM 36-68 7-23 18-21 35 27 97 27 13 7 2 225 Totals San Diego State FG 3FG F Parrish 4.7 2-4 5-5 0-1 14-18 LeDee 10-20 17 41 34 Saunder 4-8 3-3 5-6 16 35 Butler 1-3 0-3 <u>32</u> Waters 3-11 1-5 6-6 37 1-2 Pal 2-5 0-0 8 Tramme 0-0 20 1-4

TEAM			5				1			
Totals	30-69	9-22 31-41	42	19	100	19	8	10	4	225

6

1-5

2-3 1-2 0-1 0-0 0-0

1-3

Byrd

Heide

Halftime: San Diego State 43, Washington 40. FG%: Washington 52.9, San Diego State 43.5. 3FG%: San Diego State 40.9, Washington 30.4. FT%: Washington 85.7, San Diego State 75.6. Officials: Tony Padilla, Ray Natili, Michael Irving. Technicals: None.

<u>California</u>		FG	3FG	FT	R	F	TP	A	TO	S	B	MP
Bowser	*	0-2	0-2	0-0	6	1	0	0	0	0	0	17
Newell	*	4-12	2-7	1-2	8	3	11	0	4	1	0	34
Aimaq	*	4-11	1-1	5-9	18	3	14	1	1	0	1	39
Cone	*	2-14	1-9	3-3	6	2	8	5	2	1	0	42
Tyson	*	9-21	2-10	3-4	5	5	23	1	4	0	0	41
Brown Jr.		3-4	3-3	0-0	3	2	9	0	1	1	0	25
Larson		1-4	0-2	0-0	3	4	2	0	0	0	0	11
Pavlovic		0-0	0-0	0-0	0	1	0	0	0	0	0	1
<u>Okafor</u>		0-0	0-0	0-0	0	2	0	0	0	0	0	6
Robinson		0-4	0-4	0-0	2	2	0	0	0	0	0	9
TEAM					1				2			
Totals		23-72	9-38	12-18	52	26	67	7	14	3	1	225
San Diogo	Sta	ta FG	356	FT	P	F	тр	٨	то	ç	R	МР
<u>San Diego</u> Parrish	Sta *		3FG	FT	<b>R</b> 3	<b>F</b>	<u>TP</u>	<b>A</b>	<b>TO</b>	<b>S</b>	B	<u>MP</u> 34
Parrish		3-9	1-1	1-3	<b>R</b> 3 7	F 3 3	8	A 1 2	<b>TO</b> 0	<b>S</b> 2	<b>B</b> 0	34
	*				3	3		1	0	2	0	34 42
Parrish LeDee	*	3-9 6-13	1-1 0-2	1-3 7-10	3	3	8 19	1	0	2	0	34
Parrish LeDee Saunders	* *	3-9 6-13 2-6	1-1 0-2 1-3	1-3 7-10 2-2	3 7 5	3 3 4	8 19 7	1 2 2	0 0 0	2 1 0	0 1 0	34 42 30
Parrish LeDee Saunders Butler Waters	* * *	3-9 6-13 2-6 0-5	1-1 0-2 1-3 0-1	1-3 7-10 2-2 1-2	3 7 5 4	3 3 4 3	8 19 7 1	1 2 2 1	0 0 0 0	2 1 0 1	0 1 0 0 0 0	34 42 30 18
Parrish LeDee Saunders Butler	* * *	3-9 6-13 2-6 0-5 6-11	1-1 0-2 1-3 0-1 2-3	1-3 7-10 2-2 1-2 10-10	3 7 5 4 7	3 3 4 3 0	8 19 7 1 24	1 2 2 1 0	0 0 0 0	2 1 0 1 2	0 1 0 0 0	34 42 30 18 40
Parrish LeDee Saunders Butler Waters Trammell	* * *	3-9 6-13 2-6 0-5 6-11 2-7	1-1 0-2 1-3 0-1 2-3 1-5	1-3 7-10 2-2 1-2 10-10 4-4	3 7 5 4 7 3	3 3 4 3 0 0	8 19 7 1 24 9	1 2 2 1 0 1	0 0 0 1 1	2 1 0 1 2 2 2	0 1 0 0 0 0	34 42 30 18 40 31
Parrish LeDee Saunders Butler Waters Trammell Byrd	* * *	3-9 6-13 2-6 0-5 6-11 2-7 0-4	1-1 0-2 1-3 0-1 2-3 1-5 0-4	1-3 7-10 2-2 1-2 10-10 4-4 4-4	3 7 5 4 7 3 3	3 3 4 3 0 0 1	8 19 7 1 24 9 4	1 2 2 1 0 1 0	0 0 0 1 1 1	2 1 0 1 2 2 0	0 1 0 0 0 0 0	34 42 30 18 40 31 13
Parrish LeDee Saunders Butler Waters Trammell Byrd Pal	* * *	3-9 6-13 2-6 0-5 6-11 2-7 0-4 0-1	1-1 0-2 1-3 0-1 2-3 1-5 0-4 0-0	1-3 7-10 2-2 1-2 10-10 4-4 4-4 4-4 2-2	3 7 5 4 7 3 3 3 3	3 3 4 3 0 0 1 1	8 19 7 1 24 9 4 2	1 2 2 1 0 1 0 0	0 0 0 1 1 1 2	2 1 0 1 2 2 0 0	0 1 0 0 0 0 0 0 0	34 42 30 18 40 31 13 11

Halftime: San Diego State 39, California 34. FG%: San Diego State 35.1, California 31.9. 3FG%: San Diego State 26.3, California 23.7. FT%: San Diego State 83.8, California 66.7. Officials: Michael Littlewood, Deron White, Larry Spaulding. Technicals: California Coach 2nd 9:24.

## 2023-24 RECAPS AND BOX SCORES



## GAME 7 San Diego State 71 Point Loma Nazarene 51

Nov. 27, 2023 | San Diego, Calif. Vieias Arena | Att.: 12.240

SAN DIEGO - Three Aztecs scored in double figures led by senior forward Jaedon LeDee's 15 points, 13 rebound double double, his fourth in seven games this season, as San Diego State beat Point Loma Nazarene 71-51 on Monday evening at Steve Fisher Court at Viejas Arena.

"That was a good game for us" Aztec head men's basketball coach Brian Dutcher said. "Point Loma is a ranked Division II program. They played us without their best player tonight. They stretch the floor, they shoot threes, and they provide a whole different challenge than we have faced this year. We've played teams where we're not even guarding certain players because they can't shoot, and we're trying to over-help, and this is a game where you really can't help off anybody because they shoot the ball so well. They do a good job spreading the floor, they run a good offense, and they have a good team. We played a pretty good first half, even though we got down, we had 15 baskets, and 13 of them assisted. We shot 51% from the field, made a lot of threes, and we played good offensive basketball."

Junior wing Reese Waters shot 4-of-9 from the floor, including 3-of-6 from 3-point range, and was 3-of-3 from the free throw line for 14 points and added four rebounds, two assists and a steal. Lamont Butler, a senior guard, had 10 points shooting 4-of-9 from the field with three rebounds, three assists and a steal. Senior guard Darrion Trammell finished with game-highs of five assists and three steals while totaling eight points.

Point Loma Nazarene hit two early 3-pointers to forge a 6-2 lead, but the Aztecs (6-1) responded with a 14-0 run over the next 3:38 of game time to turn that four-point deficit into a 16-6 advantage and never looked back. SDSU led by 15 at the half on its way to a 20-point victory.

San Diego State shot 45.6 percent for the game (26-of-57) while limiting the Sea Lions (4-3) to just 29.3 percent (17-of-58). It is SDSU's 15th straight win when holding its opponent to under 35 percent and the team improved to 50-2 in Brian Dutcher era when holding its opponent to less than 35 percent.

Luke Smith led the way for the Sea Lions with 19 points. Zack Paulsen added 13 points, six rebounds and two steals.

<u>Pt Loma Na</u>	ıza	rene FG	3FG	FT	R	F	TP	Α	TO	S	B	MP
Smith	*	6-11	5-7	2-2	4	2	19	0	1	0	0	34
Brown	*	2-6	0-1	0-1	4	4	4	3	2	1	1	24
T. Paulsen	*	2-8	1-5	0-0	1	2	5	1	1	0	2	30
Barnes	*	0-12	0-8	2-2	1	1	2	4	3	0	0	29
Z. Paulsen	*	5-11	3-8	0-0	6	4	13	1	2	2	0	36
Davis		0-0	0-0	0-0	2	0	0	0	0	0	0	7
Matingou		0-7	0-3	2-2	2	3	2	2	3	1	0	19
Dhal		2-2	0-0	2-2	4	0	6	0	0	2	0	15
Carlson		0-1	0-1	0-0	0	0	0	0	0	0	0	3
Watkins		0-0	0-0	0-0	0	0	0	0	0	0	0	3
TEAM					7				0			
Totals		17-58	9-33	8-9	31	17	51	11	12	6	3	200
<u>San Diego</u>			3FG	FT	R	F	TP	A	TO	S	B	MP
Parrish	*	2-6	1-3	0-0	5	3	5	4	1	0	0	25
LeDee	*	5-8	1-2	4-5	13	2	15	0	4	1	1	29
<u>Saunders</u>	*	2-6	0-2	0-0	4	0	4	2	0	0	0	22
Butler	*	4-9	1-4	1-3	3	1	10	3	2	1	0	28
Waters	*	4-9	3-6	3-3	4	2	14	2	3	1	0	23
Pal		3-4	0-0	0-0	3	1	6	1	1	0	0	14
Trammell		3-8	1-3	1-1	3	0	8	5	1	3	0	25
Byrd		1-3	1-3	0-0	1	1	3	0	0	0	0	7
<u>Heide</u>		2-2	0-0	0-0	1	2	4	0	1	0	2	9
Davis		0-2	0-2	2-2	0	2	2	0	1	2	0	1
Johnson Jr.		0-0	0-0	0-2	1	0	0	0	0	0	0	5
Alger		0-0	0-0	0-0	0	0	0	0	0	0	0	2
Lawin		0-0	0-0	0-0	0	0	0	0	0	0	0	2
Lopez		0-0	0-0	0-0	0	0	0	0	0	0	0	2
TEAM					7				0			
Totals		26-57	8-25	11-16	45	15	71	17	14	8	3	200

Halftime: San Diego State 41, Point Loma Nazarene 26, FG%: San Diego State 45.6, Point Loma Nazarene 29.3. 3FG%: San Diego State 32.0, Point Loma Nazarene 27.3. FT%: Point Loma Nazarene 88.9, San Diego State 68.8. Officials: Bill Vinovich, Tommy Nunez, Frank Harvey III. Technicals: None



## GAME 8 San Diego State 63 UC San Diego 62

Dec. 1, 2023 | La Jolla, Calif. LionTree Arena | Att.: 4,000

LA JOLLA, Calif. - Four Aztecs reached double figures highlighted by double-doubles from Micah Parrish and Jaedon LeDee as San Diego State beat UC San Diego at the buzzer 63-62 on Friday night in LionTree Arena in La Jolla, California.

LeDee had a layup with 38 seconds left to play to pull the Aztecs (7-1) within 62-61. Bryce Pope missed a 3-pointer with 10 seconds to go and LeDee grabbed the rebound. Lamont Butler misfired from beyond the arc at the other end with two seconds remaining, but LeDee was there to grab the miss and score the winning basket.

Parrish topped San Diego State with 15 points and 10 rebounds. LeDee and Elijah Saunders scored 13 apiece with LeDee adding 10 boards. Butler scored 10 with five assists.

Francis Nwaokorie, Hayden Gray and Pope all finished with 15 points for the Tritons (4-4). Gray added five assists.

Prior to LeDee's game winner, San Diego State only led for 28 seconds at the beginning of the second half. With 7:36 remaining in the game, the Aztecs trailed 57-43 following a 10-0 Triton run. The Aztecs did not lose faith, going on a 13-0 run to bring the score to 57-56 with just over two minutes to go.

"We've got to weather the storm." Parrish said on the team's attitude when they trailed by 14. "We knew they were going to come in here and play hard. They had a great environment tonight. They have a great team. We knew we had to come in and step it up. We knew that we had to get stops and rely on defense getting stops and getting stops. We got three stops in a row at the end of the game. We knew we were going to go down and score. We just needed to get stops."

The Scarlet and Black outshot UC San Diego 41.3 percent (26of-63) to 39.7 percent (23-of-58) from the field and 38.1 percent (8-of-21) to 34.5 percent (10-of-29) from beyond the arc. The biggest Aztec advantage came in rebounds, where SDSU led by a 43-28 margin overall and 14-5 on the offensive glass.

San Diego State faces a tough road test in its next matchup, when it travels to Phoenix to face the Grand Canyon Antelopes at 7 p.m. MT on Tuesday night. The game will be broadcast by ESPNU on television and San Diego Sports 760 on radio.

San Diego S	tate	FG	3FG	FT	R	F	TP	A	TO	S	B	MP
Parrish	*	6-12	2-5	1-1	10	2	15	1	2	2	0	36
LeDee	*	6-12	1.1	0-0	10	2	13	2	1	0	2	30
Saunders	*	5-6	3-4	0-0	5	1	13	1	2	0	0	31
Butler	*	4-11	2-4	0-0	2	3	10	5	2	0	0	33
<u>Trammell</u>	*	1-11	0-4	2-3	3	1	4	5	0	0	0	33
Waters		2-7	0-2	0-0	4	1	4	0	1	0	1	17
<u>Heide</u>		2-3	0-1	0-0	1	0	4	1	0	0	0	13
Pal		0-1	0-0	0-0	2	1	0	0	1	0	1	8
TEAM					6				1			
			8-21	3-4	43	11	63	15	10	2	4	200
Totals		26-63	ð-21	3-4	73		05		10	2	7	200
											-	
Totals <u>UC San Die</u> Tait-Jones		26-63 FG 3-10	8-21 3FG 0-1	<b></b> FT		F1	<b>TP</b> 7	A	<u>TO</u>	2 5 2		MP
UC San Die		FG	3FG	FT	R	F	TP	A	TO	s	B	
<u>UC San Die</u> Tait-Jones	<u>go</u> *	<b>FG</b> 3-10	<b>3FG</b> 0-1	<b>FT</b>	<b>R</b> 6	<b>F</b>	<b>TP</b> 7	<b>A</b> 4	<b>TO</b>	<b>S</b> 2	<b>B</b>	MP 28 11
<u>UC San Die</u> Tait-Jones Brooks	go *	FG 3-10 0-0	3FG 0-1 0-0	FT 1-1 0-0	<b>R</b> 6 2	<b>F</b> 1 2	<b>TP</b> 7	<b>A</b> 4	<b>TO</b> 0	<b>S</b> 2 0	<b>B</b> 0	MP 28 11 38
<u>UC San Die</u> Tait-Jones Brooks Nwaokorie	<b>go</b> * *	FG 3-10 0-0 4-14	3FG 0-1 0-0 4-10	FT 1-1 0-0 3-4	<b>R</b> 6 2 4	F 1 2 2	<b>TP</b> 7 0 15	<b>A</b> 4 1	<b>TO</b> 0 0 2	<b>S</b> 2 0 0	<b>B</b> 0 0	MP 28 11 38 40
<u>UC San Die</u> Tait-Jones Brooks Nwaokorie Pope	<b>go</b> * * *	FG 3-10 0-0 4-14 7-15	<b>3FG</b> 0-1 0-0 4-10 1-6	FT 1-1 0-0 3-4 0-0	R 6 2 4 3	F 1 2 2 2	TP 7 0 15 15	<b>A</b> 4 1 0 0	<b>TO</b> 0 0 2 0	S 2 0 0	B 0 0 0 0	<b>MP</b> 28
UC San Die Tait-Jones Brooks Nwaokorie Pope Gray	<b>go</b> * * *	FG 3-10 0-0 4-14 7-15 6-11	3FG 0-1 0-0 4-10 1-6 3-6	FT 1-1 0-0 3-4 0-0 0-0	R 6 2 4 3 5	F 1 2 2 2 1	<b>TP</b> 7 0 15 15 15	<b>A</b> 4 1 0 0 5	TO 0 2 0 0	<b>S</b> 2 0 0 1 2	B 0 0 0 0	MP 28 11 38 40 38 20
UC San Die Tait-Jones Brooks Nwaokorie Pope Gray DeGraaf	<b>go</b> * * *	FG 3-10 0-0 4-14 7-15 6-11 1-3	3FG 0-1 0-0 4-10 1-6 3-6 1-3	FT 1-1 0-0 3-4 0-0 0-0 0-0 0-0	R 6 2 4 3 5 0	F 1 2 2 2 1 1	<b>TP</b> 7 0 15 15 15 3	A 4 1 0 0 5 2	<b>TO</b> 0 0 2 0 0 0 2	<b>S</b> 2 0 0 1 2 0	B 0 0 0 0 1 1	<u>MP</u> 28 11 38 40 38
UC San Die Tait-Jones Brooks Nwaokorie Pope Gray DeGraaf McCormick	<b>go</b> * * *	FG 3-10 0-0 4-14 7-15 6-11 1-3 1-3	3FG 0-1 0-0 4-10 1-6 3-6 1-3 1-2	FT 1-1 0-0 3-4 0-0 0-0 0-0 0-0 0-0	R 6 2 4 3 5 0 0	F 1 2 2 2 1 1 1	<b>TP</b> 7 15 15 15 3 3	A 4 1 0 5 2 0	TO 0 2 0 0 2 0 2 0 0 2 0	<b>S</b> 2 0 1 2 0 0 0	B 0 0 0 0 1 1 0	MP 28 11 38 40 38 20 9 10
UC San Die Tait-Jones Brooks Nwaokorie Pope Gray DeGraaf McCormick Tshimanga	<b>go</b> * * *	FG 3-10 0-0 4-14 7-15 6-11 1-3 1-3 1-1	3FG 0-1 0-0 4-10 1-6 3-6 1-3 1-2 0-0	FT 1-1 0-0 3-4 0-0 0-0 0-0 0-0 0-0 0-0 2-2	R 6 2 4 3 5 0 0 0 4	F 1 2 2 1 1 1 0	<b>TP</b> 7 0 15 15 15 3 3 3 4	A 4 1 0 5 2 0 0	TO 0 2 0 0 2 0 2 0 0 0 0 0 0 0	S 2 0 1 2 0 0 0 0 0	B 0 0 0 1 1 0 2	MP 28 11 38 40 38 20 9

Halftime: UC San Diego 31, San Diego State 30. FG%: San Diego State 41.3, UC San Diego 39.7. 3FG%: San Diego State 38.1, UC San Diego 34.5. FT%: UC San Diego 85.7, San Diego State 75.0. Officials: Randy McCall. Mike Reed. Michael Kashirsky. Technicals: None

## GAME 9 Grand Canyon 79 GCU No. 25 San Diego State 73

Dec. 5. 2023 | Phoenix, Ariz. GCU Arena | Att.: 7,282

**PHOENIX** - Jadeon LeDee recorded his sixth double double in nine games, 24 points and 10 rebounds and Micah Parrish passed the 1,000-point milestone for his career, but No. 25 San Diego State fell to Grand Canvon at GCU Arena 79-73 on Tuesdav night.

"We didn't make enough plays to win a game like this," Aztecs coach Brian Dutcher said. "We played well in the second half. We shot 48% and scored one more basket than them. They beat us at the foul line. We both made eight threes. Rebounding was a little difference, but we had 13 offensive and they had 10. The difference was that they scored on theirs and we didn't score on ours."

Joining LeDee in double figure scoring were Reese Waters and Darrion Trammell, each with 11 points, and the aforementioned Parrish who finished the game the 10 points.

The game started as a defensive struggle and turned into an offensive outburst to start the second half.

The Antelopes (7-1) got hot and didn't stop until late, using a 17-4 run to take a 13-point lead with 4 1/2 minutes left. Grand Canyon kept the Aztecs at bay from there despite not hitting a field goal over the final 4:27 to win its first game in 10 tries against ranked opponents.

Tyon Grant-Foster added 18 points for the Antelopes, off to their best start since joining Division I in 2013-14.

The Aztecs made shots early in the second half but faded during a key stretch, going more than four minutes without a field goal while the Antelopes revved up the crowd even more.

San Diego State has been one of the nation's best defensive teams, a hard-nosed identity that took the Aztecs to last season's national championship.

Grand Canvon collapsed in the lane to force difficult shots and the Aztecs missed several open 3s. San Diego State missed 13 of its first 16 shots and went scoreless over the final 2:54 of the first half.

McGlothian scored the final four points of a closina 9-0 run that put Grand Canyon up 35-28.

The teams switched gears to start the second half, trading baskets and leads until GCU went on an 17-4 run to go up 69-56.

San Diego Sta	ite	FG	3FG	FT	R	F	TP	A	TO	S	B	MP
Parrish *	3-	10	3-7	1-4	3	4	10	1	0	4	0	31
LeDee *	9-	16	2-3	4-6	10	2	24	0	2	1	0	35
Saunders *	2	2-7	1-3	0-0	2	3	5	0	0	0	0	23
Butler *	3	3-6	0-2	0-4	1	5	6	6	1	1	0	27
Waters *	2	2-9	1-4	6-6	4	2	11	1	0	1	0	34
Johnson Jr.	(	)-1	0-0	0-0	2	0	0	0	0	0	0	3
Trammell	3	3-7	1-4	4-4	1	1	11	1	2	1	0	20
Pal	1	-1	0-0	0-0	2	3	2	1	0	0	1	11
Byrd	1	-4	0-2	0-0	3	2	2	0	1	2	0	9
Heide	1	-1	0-0	0-0	1	0	2	0	0	0	0	7
TEAM					3				0			
Totals	25-	62	8-25	15-24	32	22	73	10	6	10	1	200
Grand Canva	n	FG	3FG	FT	R	F	TP	Δ	то	s	В	МР
<u>Grand Canya</u> Brennan *		FG 2-2	3FG 0-0	FT	<b>R</b> 3	<b>F</b> 3	<u>TP</u>	<b>A</b> 2	<b>TO</b>	<b>S</b>	<b>B</b>	<u>MP</u> 27
	1									-	-	27
Brennan * McGlothan *	1	2-2 1-7	0-0 1-3	1-2	3	3	5 15	2	0	0	1	27 37
Brennan * McGlothan *	6-	2-2	0-0	1-2 6-6	3	3	5	2	0 3	0	1	27 37 34
Brennan * McGlothan * Harrison *	6- 5-	2- <u>2</u> 1-7 11	0-0 1-3 2-6	1-2 6-6 9-10	3 13 8	3	5 15 23	2 2 1	0 3 3	0	1 1 0	27 37 34 36
Brennan * McGlothan * Harrison * Grant-Foster *	6- 5- 6-	2-2 1-7 11 15	0-0 1-3 2-6 2-8	1-2 6-6 9-10 6-9	3 13 8 5	3 3 3 1	5 15 23 18	2 2 1 5	0 3 3 3	0 1 1 2	1 1 0 2	27 37 34 36 30
Brennan * McGlothan * Harrison * Grant-Foster * Moore *	6- 5- 6-	2-2 1-7 11 15 12	0-0 1-3 2-6 2-8 3-7	1-2 6-6 9-10 6-9 0-0	3 13 8 5 5	3 3 3 1 4	5 15 23 18 15	2 2 1 5 3	0 3 3 3 1	0 1 1 2 1	1 1 0 2 1	27 37 34 36
Brennan * McGlothan * Harrison * Grant-Foster * Moore * Curry	6- 5- 6- 1	2-2 1-7 11 15 12 -2	0-0 1-3 2-6 2-8 3-7 0-0	1-2 6-6 9-10 6-9 0-0 0-2	3 13 8 5 5 5 3	3 3 3 1 4 2	5 15 23 18 15 2	2 2 1 5 3 0	0 3 3 1 1	0 1 1 2 1 1	1 1 0 2 1 0	27 37 34 36 30 13
Brennan * McGlothan * Harrison * Grant-Foster * Moore * Curry Baker	6- 5- 6- 1 (	2-2 1-7 11 15 12 -2	0-0 1-3 2-6 2-8 3-7 0-0 0-0	1-2 6-6 9-10 6-9 0-0 0-2 0-0	3 13 8 5 5 3 1	3 3 3 1 4 2 1	5 15 23 18 15 2 0	2 2 1 5 3 0 0	0 3 3 1 1 1	0 1 1 2 1 1 0	1 1 0 2 1 0 0	27 37 34 36 30 13 9
Brennan * McGlothan * Harrison * Grant-Foster * Moore * Curry Baker Shaw	6- 5- 6- 1 (	2-2 1-7 11 15 12 -2 0-0	0-0 1-3 2-6 2-8 3-7 0-0 0-0 0-0	1-2 6-6 9-10 6-9 0-0 0-2 0-0 1-2	3 13 8 5 5 3 1 1	3 3 3 1 4 2 1 3	5 15 23 18 15 2 0 1	2 2 1 5 3 0 0 0	0 3 3 1 1 1 0	0 1 1 2 1 1 0 0	1 1 2 1 0 0 0 0	27 37 34 36 30 13 9 12
Brennan * McGlothan * Harrison * Grant-Foster * Moore * Curry Baker Shaw Wur	6- 5- 6- 1 (	2-2 1-7 15 12 1-2 0-0 0-1	0-0 1-3 2-6 2-8 3-7 0-0 0-0 0-0	1-2 6-6 9-10 6-9 0-0 0-2 0-0 1-2 0-0	3 13 8 5 5 3 1 1 0	3 3 3 1 4 2 1 3	5 15 23 18 15 2 0 1	2 2 1 5 3 0 0 0	0 3 3 1 1 1 0 0	0 1 1 2 1 1 0 0	1 1 2 1 0 0 0 0	27 37 34 36 30 13 9 12

Halftime: Grand Canyon 35, San Diego State 28. FG%: Grand Canyon 48.0, San Diego State 40.3. 3FG%: San Diego State 32.0, Grand Canyon 32.0. FT%: Grand Canyon 74.2, San Diego State 62.5. Officials: Michael Irving, Brooks Wells, Mike Littlewood. Technicals: None.

;	3FG	FT	R	F	TP	A	TO	S	В	MP	LeDee *
2	2-5	1-1	10	2	15	1	2	2	0	36	Saunders *
2	1-1	0-0	10	2	13	2	1	0	2	30	Butler *
ò	3-4	0-0	5	1	13	1	2	0	0	31	Waters
	2-4	0-0	2	3	10	5	2	0	0	33	Johnson Jr.
	0-4	2-3	3	1	4	5	0	0	0	33	Trammell
1	0-2	0-0	4	1	4	0	1	0	1	17	Pal
}	0-1	0-0	1	0	4	1	0	0	0	13	Byrd
	0-0	0-0	2	1	0	0	1	0	1	8	Heide
			6				1				TEAM
3	8-21	3-4	43	11	63	15	10	2	4	200	Totals
;	3FG	FT	R	F	TP	A	TO	s	B	MP	Grand Canyo
)	0-1	1-1	6	1	7	4	0	2	0	28	Brennan
)	0-0	0-0	2	2	0	1	0	0	0	11	McGlothan *
Ł	4-10	3-4	4	2	15	0	2	0	0	38	Harrison <sup>*</sup>
5	1-6	0-0	3	2	15	0	0	1	0	40	Grant-Foster *
	3-6	0-0	5	1	15	5	0	2	1	38	Moore
3	1-3	0-0	0	1	3	2	2	0	1	20	Curry
3	1-2	0-0	0	1	3	0	0	0	0	9	Baker
	1-7	0-0	<u> </u>		<u> </u>	<u> </u>	<u> </u>	<u> </u>			
	0-0	2-2	4	0	4	0	0	0	2	10	Shaw



## GAME 10 San Diego State 63 UC Irvine 62

Dec. 9, 2023 | San Diego, Calif. Viejas Arena | Att.: 12,414

SAN DIEGO - Micah Parrish made a layup with 10.4 seconds left for No. 25 San Diego State to beat UC Irvine 63-62 at Viejas Arena on Saturday night.

Darrion Trammell missed a 3-pointer, Jay Pal rebounded and fed Parrish, who made the bucket and drew a foul. He missed the free throw, UC Irvine rebounded and Justin Hohn missed a 3-pointer with about four seconds left.

The Aztecs (8-2) were playing without leading scorer Jaedon LeDee. Reese Waters recorded his first career double-double with 11 points and 12 rebounds. Pal scored 15 points, his most while playing with San Diego State. Trammell chipped in 10 points of his own.

Hohn banked in a 3-pointer with 58.4 seconds left for a 62-57 lead but missed two free throws with 41.5 seconds to go. Pal made a free throw and Trammell hit a 3-pointer with 30.5 seconds to pull the Aztecs within one before Parrish's winning shot.

Hohn had 16 and Derin Saran 14 for UC Irvine (6-4), which lost its third straight game. Prior to that, the Anteaters had won six straight, including a 10-point upset win at then-No. 16 Southern California on Nov. 14.

SDSU beat the Anteaters on a Parrish shot for the second straight season.

The Aztecs led 42-26 with 16:40 left before the Anteaters came racing back behind Saran to tie it at 50-50. The Anteaters then took the lead on a 3-pointer by Hohn.

LeDee, the nation's sixth-leading scorer with an average of 22.8 points, sprained his right elbow in a 79-73 loss at Grand Canyon on Tuesday night.

SDSU hosts Saint Katherine on Dec. 19.



## GAME 11 San Diego State 91

## Dec. 19, 2023 | San Diego, Calif. Viejas Arena | Att.: 11,932

Saint Katherine 57

**SAN DIEGO** - Four Aztecs scored in double figures highlighted by Jaedon LeDee's 17 points as San Diego State cruised by Saint Katherine 91-57 on Tuesday evening at Viejas Arena.

2023-24 RECAPS AND BOX SCORES

Reese Waters dropped 15 points and Jay Pal and Darrion Trammell each scored 10 to join him in double figures.

Saint Katherine was led by Maur Tablada's 23 points and Xavier Cooper's 13 points.

True to their name, the Firebirds (9-3) started out hot, making their first four attempts, including a trio of 3-pointers, to take an 11-7 lead. Their shots went cold as they finished the first half 4-of-21. The Aztecs (9-2) led by 30 at halftime, the 13th time that they have accomplished the feat since 1996-97, and coasted the rest of the way.

Miles Heide and Demarshay Johnson Jr. each set a career-high with nine and eight rebounds, respectively.

San Diego State's younger players earned more experience with Cade Alger scoring his first points of the season and BJ Davis and Cam Lawin both making their first collegiate baskets.

The Aztecs outshot Saint Katherine from the field: 45.8 percent (33-72) to 32.8 percent (19-58). The Firebirds shot better from deep: 35.7 percent (10-28) to 30.4 percent (7-23) and from the line: 100 percent (9-9) to 90 percent (18-20). SDSU led in most other fascets of the game: 42-4 in bench points, 46-12 in the paint, 33-2 off turnovers and 19-2 on second chance points. San Diego State had twice as many rebounds as Saint Katherine 50 (19 offensive, 31 defensive) to 25 (five offensive, 20 defensive).

San Diego State does not have a lot of time to prepare for its next game with a home matchup against the Stanford Cardinal set for 6 p.m. on Thursday night at Viejas Arena. The game will be broadcast on CBS Sports Network and San Diego Sports 760.

1		7	
	-	AL.M.	
	E.	R. P	]
ų		21	

## GAME 12 San Diego State 74 Stanford 60

Dec. 21, 2023 | San Diego, Calif. Viejas Arena | Att.: 12,414

SAN DIEGO - San Diego State opened the second half on a 15-3 scoring run to pull away from Stanford, defeating the Cardinal 74-60 on Thursday night.

The Aztecs (10-2) started the game on just 2-of-9 shooting but rallied to end the half with four makes on their final five attempts. Darrion Trammell sent SDSU into the break with a two-point lead, hitting a floater at the buzzer to make it 34-32 at half.

SDSU carried that momentum into the second half, increasing their lead to double digits within the first three and a half minutes. From that point on, Stanford (5-5) never brought it back to a single-digit game the rest of the night.

Lamont Butler led all scorers with 18 points on 7-of-13 shooting. He also led the game with four assists on the night. Jaedon LeDee put up 16 points despite playing just 1:34 in the first half after being called for two quick fouls out of the gate. Micah Parrish also finished in double-figures with 10 points to go along with five rebounds and three assists.

The Aztecs outshot Stanford 45% to 41% on the back of a 53.8% shooting effort in the second half. They were 8-of-27 (30%) from beyond the arc compared to the Cardinal's 3-of-20 (15%). The Scarlet and Black also held the advantage in bench points (20-10), points off forced turnovers (15-6), and second chance points (10-4).

San Diego State will end the calendar year and their non-conference slate on the road at No. 15 Gonzaga on Friday, December 29.

UC Irvine		FG	3FG	FT	R	F	TP	A	то	s	В	MP
H. Welling	*	0-2	0-0	1-2	5	0	1	0	0	0	0	14
C. Welling	*	1-4	0-1	1.1	1	2	3	Ō	1	Ō	1	18
Hohn	*	6-13	4-10	0-2	2	4	16	2	2	0	0	20
Crockrell II	*	5-11	0-0	0-0	2	2	10	3	3	0	0	27
Henry	*	2-6	2-3	0-1	7	1	6	2	0	0	0	32
Redfield		0-3	0-3	0-0	1	1	0	0	1	1	0	14
Saran		6-10	1-3	1-1	6	1	14	0	2	4	0	22
<u>Ujadughele</u>		1-3	0-0	2-2	5	2	4	1	0	1	0	24
Keeler		1-3	0-0	0-2	4	4	2	1	1	0	0	22
Thoerner		1-2	0-1	4-4	1	2	6	0	1	0	0	7
TEAM					0				1			
<u>TEAM</u> Totals		23-57	7-21	9-15	0 34	19	62	9	12	6	1	200
Totals					34			-	12	-	-	
Totals <u>San Diego</u>	Sta	te FG	3FG	FT	34 R	F	TP	A	12 TO	s	В	MP
Totals <u>San Diego</u> Parrish	Sta *	te FG 4-9	3FG 2-5	<b>FT</b> 4-5	34 R 5	<b>F</b>	<b>TP</b> 14	<b>A</b> 3	12 10	<b>S</b>	<b>B</b>	<u>MP</u> 34
Totals San Diego Parrish Saunders	Sta *	te FG 4-9 3-6	3FG 2-5 1-3	FT 4-5 0-0	34 R 5 4	F 3 3	<b>TP</b> 14 7	<b>A</b> 3 2	12 TO 1 2	<b>S</b> 1	<b>B</b> 0	MP 34 20
Totals San Diego Parrish Saunders Heide	Sta * *	te FG 4-9 3-6 0-1	3FG 2-5 1-3 0-0	FT 4-5 0-0 0-0	34 R 5 4 3	F 3 3 4	<b>TP</b> 14 7 0	A 3 2 0	12 TO 1 2 2	<b>S</b> 1 0	B 0 0 3	<u>MP</u> 34 20 13
Totals San Diego Parrish Saunders Heide Butler	Sta * *	te FG 4-9 3-6 0-1 1-7	3FG 2-5 1-3 0-0 0-1	FT 4-5 0-0 0-0 0-0	<b>34</b> <b>R</b> 5 4 3 1	F 3 3 4 3	TP 14 7 0 2	A 3 2 0	12 TO 1 2 2 0	S 1 0 0	B 0 0 3 0	MP 34 20 13 25
Totals San Diego Parrish Saunders Heide Butler Waters	Sta * *	te FG 4-9 3-6 0-1 1-7 3-7	3FG 2-5 1-3 0-0 0-1 1-1	FT 4-5 0-0 0-0 0-0 4-4	<b>R</b> 5 4 3 1 12	F 3 3 4 3 0	TP 14 7 0 2 11	A 3 2 0 1	12 10 1 2 2 0 1	<b>S</b> 1 0 1 1	B 0 0 3 0 0	MP 34 20 13 25 35
Totals San Diego Parrish Saunders Heide Butler Waters Pal	Sta * *	te FG 4-9 3-6 0-1 1-7 3-7 4-6	3FG 2-5 1-3 0-0 0-1 1-1 2-3	FT 4-5 0-0 0-0 0-0 4-4 5-7	<b>R</b> 5 4 3 1 12 4	F 3 3 4 3 0	<b>TP</b> 14 7 0 2 11 15	A 3 2 0 1 1 2	12 TO 1 2 2 0 1 1	S 1 0 1 1 1 0	B 0 3 0 0 0	<u>MP</u> 34 20 13 25 35 24
Totals San Diego Parrish Saunders Heide Butler Waters Pal Trammell	Sta * *	te FG 4-9 3-6 0-1 1-7 3-7 4-6 2-8	<b>3FG</b> 2-5 1-3 0-0 0-1 1-1 2-3 2-6	FT 4-5 0-0 0-0 0-0 4-4 5-7 4-4	<b>R</b> 5 4 3 1 12 4 2	F 3 3 4 3 0 1 0	<b>TP</b> 14 7 0 2 11 15 10	A 3 2 0 1 1 2 1	12 10 1 2 2 0 1 1 3	<b>S</b> 1 0 1 1 0 1	B 0 3 0 0 0 0 0	MP 34 20 13 25 35 24 23
Totals San Diego Parrish Saunders Heide Butler Waters Pal Trammell Johnson Jr.	Sta * *	te FG 4-9 3-6 0-1 1-7 3-7 4-6 2-8 1-2	<b>3FG</b> 2-5 1-3 0-0 0-1 1-1 2-3 2-6 0-0	FT 4-5 0-0 0-0 0-0 4-4 5-7 4-4 0-0	<b>R</b> 5 4 3 1 12 4 2 0	F 3 3 4 3 0 1 0 4	TP 14 7 0 2 11 15 10 2	A 3 2 0 1 1 2 1 1	12 TO 1 2 2 0 1 1 3 2	<b>S</b> 1 0 1 1 0 1 0 1 0	B 0 0 3 0 0 0 0 0 0 0	MP 34 20 13 25 35 25 24 23 17
Totals San Diego Parrish Saunders Heide Butler Waters Pal Trammell Johnson Jr. Byrd	Sta * *	te FG 4-9 3-6 0-1 1-7 3-7 4-6 2-8	<b>3FG</b> 2-5 1-3 0-0 0-1 1-1 2-3 2-6	FT 4-5 0-0 0-0 0-0 4-4 5-7 4-4	<b>R</b> 5 4 3 1 12 4 2 0 0	F 3 3 4 3 0 1 0	<b>TP</b> 14 7 0 2 11 15 10	A 3 2 0 1 1 2 1	12 TO 1 2 2 0 1 1 3 2 1 1	<b>S</b> 1 0 1 1 0 1	B 0 3 0 0 0 0 0	MP 34 20 13 25 35 24 23
Totals San Diego Parrish Saunders Heide Butler Waters Pal Trammell Johnson Jr.	<u>Sta</u> * * *	te FG 4-9 3-6 0-1 1-7 3-7 4-6 2-8 1-2	<b>3FG</b> 2-5 1-3 0-0 0-1 1-1 2-3 2-6 0-0	FT 4-5 0-0 0-0 0-0 4-4 5-7 4-4 0-0	<b>R</b> 5 4 3 1 12 4 2 0	F 3 3 4 3 0 1 0 4	TP 14 7 0 2 11 15 10 2	A 3 2 0 1 1 2 1 1	12 TO 1 2 2 0 1 1 3 2	<b>S</b> 1 0 1 1 0 1 0 1 0	B 0 0 3 0 0 0 0 0 0 0	MP 34 20 13 25 35 25 24 23 17

Halftime: San Diego State 33, UC Irvine 24. FG%: UC Irvine 40.4, San Diego State 38.3. 3FG%: San Diego State 40.0, UC Irvine 33.3. FT%: San Diego State 86.4, UC Irvine 60.0. Officials: Bill Vinovich, Justin Shamion, Mike 0'Neill. Technicals: Hohn, UC Irvine (2nd, 17:09); Parrish, San Diego State (2nd, 17:09); Johnson Jr, San Diego State (2nd, 13:41).

Saint Kath			3FG	FT	R	F	TP	A	TO	S	B	MP
Scott IV	*	2-4	2-3	0-0	4	1	6	3	1	1	0	23
Tablada		8-17	5-10	2-2	3	1	23	1	4	1	0	29
<u>Gallegos</u>	*	2-5	0-0	4-4	2	3	8	3	2	1	0	26
Harris	*	1-7	1-2	0-0	3	1	3	1	0	0	1	29
<u>Cooper</u>	*	5-13	2-9	1-1	3	3	13	2	3	0	0	26
Turner		0-2	0-0	0-0	1	0	0	0	1	0	0	8
<u>Odinigwe</u>		0-2	0-0	0-0	1	0	0	0	0	0	1	12
<u>Phillips</u>		0-1	0-1	2-2	1	2	2	0	0	1	0	18
Harper		0-2	0-2	0-0	1	2	0	0	6	0	0	7
Parker		1-2	0-1	0-0	2	2	2	0	0	0	0	11
<u>Amador</u>		0-1	0-0	0-0	0	0	0	0	0	0	0	6
McManus		0-0	0-0	0-0	0	0	0	0	0	0	0	2
Amiot		0-0	0-0	0-0	0	0	0	0	0	0	0	1
Swanson		0-0	0-0	0-0	0	1	0	0	0	0	0	1
TEAM					3				1			
Totals	1	9-58	10-28	9-9	25	16	57	10	18	4	2	200
San Diego	State	e FG	3FG	FT	R	F	TP	A	то	s	B	MP
<u>San Diego</u> Parrish	State	e <b>FG</b> 3-9	<b>3FG</b> 0-4	<b>FT</b>	<b>R</b> 2	<b>F</b> 2	<b>TP</b> 7	<b>A</b>	<b>TO</b> 2	<b>S</b>	<b>B</b> 0	<u>MP</u> 18
Parrish	*	3-9	0-4	1-1	2	2	7	1	2	1	0	18 15
Parrish LeDee	*	3-9 7-11	0-4 1-1	1-1 2-2	2	2 0	7 17	1 0	2	1	0 0	18
Parrish LeDee Saunders	* * *	3-9 7-11 1-3	0-4 1-1 0-1	1-1 2-2 2-2	2 6 3	2 0 0	7 17 4	1 0 3	2 1 0	1 1 1	0 0 0	18 15 13
Parrish LeDee Saunders Butler	* * *	3-9 7-11 1-3 3-6	0-4 1-1 0-1 0-2	1-1 2-2 2-2 0-0	2 6 3 1	2 0 0 1	7 17 4 6	1 0 3 3	2 1 0 1	1 1 1	0 0 0 0	18 15 13 15
Parrish LeDee Saunders Butler Waters	* * *	3-9 7-11 1-3 3-6 6-10	0-4 1-1 0-1 0-2 3-3	1-1 2-2 2-2 0-0 0-0	2 6 3 1	2 0 0 1 0	7 17 4 6 14	1 0 3 3 2	2 1 0 1 0	1 1 1 1	0 0 0 0	18 15 13 15 15
Parrish LeDee Saunders Butler Waters Pal Trammell	* * *	3-9 7-11 1-3 3-6 6-10 3-5	0-4 1-1 0-1 0-2 3-3 0-0	1-1 2-2 2-2 0-0 0-0 4-4	2 6 3 1 1 3	2 0 1 0 3	7 17 4 6 14 10	1 0 3 3 2 0	2 1 0 1 0 1	1 1 1 1 0	0 0 0 0 0 2	18 15 13 15 15 15 18
Parrish LeDee Saunders Butler Waters Pal	* * *	3-9 7-11 1-3 3-6 6-10 3-5 3-4	0-4 1-1 0-1 0-2 3-3 0-0 1-2	1-1 2-2 2-2 0-0 0-0 4-4 3-4	2 6 3 1 1 3 0	2 0 1 0 3 2	7 17 4 6 14 10 10	1 0 3 3 2 0 0	2 1 0 1 0 1 1	1 1 1 1 0	0 0 0 0 0 2 0	18 15 13 15 15 15 18 17
Parrish LeDee Saunders Butler Waters Pal Trammell Byrd	* * *	3-9 7-11 1-3 3-6 6-10 3-5 3-4 1-3	0-4 1-1 0-1 0-2 3-3 0-0 1-2 0-1	1-1 2-2 2-2 0-0 0-0 4-4 3-4 1-1	2 6 3 1 1 3 0 6	2 0 1 0 3 2 1	7 17 4 6 14 10 10 3	1 0 3 3 2 0 0 0	2 1 0 1 0 1 1 1	1 1 1 1 0 1 0	0 0 0 0 2 0 0	18 15 13 15 15 15 18 17 21 12
Parrish LeDee Saunders Butler Waters Pal Trammell Byrd Heide	* * *	3-9 7-11 1-3 3-6 6-10 3-5 3-4 1-3 2-4	0-4 1-1 0-1 0-2 3-3 0-0 1-2 0-1 0-0	1-1 2-2 2-2 0-0 0-0 4-4 3-4 1-1 0-0	2 6 3 1 1 3 0 6 9	2 0 1 3 2 1 0	7 17 4 6 14 10 10 3 4	1 3 3 2 0 0 1 0	2 1 0 1 1 1 1 1 0	1 1 1 0 1 0 0	0 0 0 0 2 0 0 0 0 0	18 15 13 15 15 15 18 17 21
Parrish LeDee Saunders Butler Waters Pal Trammell Byrd Heide Davis	* * *	3-9 7-11 1-3 3-6 6-10 3-5 3-4 1-3 2-4 1-3	0-4 1-1 0-2 3-3 0-0 1-2 0-1 0-0 1-3	1-1 2-2 2-2 0-0 0-0 4-4 3-4 1-1 0-0 2-2	2 6 3 1 1 3 0 6 9 2	2 0 1 3 2 1 0 2	7 17 4 6 14 10 10 3 4 5	1 3 3 2 0 0 1 1 0	2 1 0 1 1 1 1 1 0 0 0	1 1 1 0 1 0 0 0 0	0 0 0 0 2 0 0 0 0 0	18 15 13 15 15 15 18 17 21 21 12 13 15
Parrish LeDee Saunders Butler Waters Pal Trammell Byrd Heide Davis Johnson Jr. Schwarz	* * *	3-9 7-11 1-3 3-6 6-10 3-5 3-4 1-3 2-4 1-3 1-1	0-4 1-1 0-2 3-3 0-0 1-2 0-1 0-0 1-3 0-0	1-1 2-2 2-2 0-0 0-0 4-4 3-4 1-1 0-0 2-2 0-0	2 6 3 1 1 3 0 6 9 9 2 8	2 0 1 3 2 1 0 2 3	7 17 4 6 14 10 10 3 3 4 5 2	1 3 3 2 0 0 1 0 1 0	2 1 0 1 1 1 1 0 0 0 1	1 1 1 0 1 0 0 0 0 2	0 0 0 2 0 0 0 0 0 0 2	18 15 13 15 15 15 18 17 21 17 21 12 13 15 9
Parrish LeDee Saunders Butler Waters Pal Trammell Byrd Heide Davis Johnson Jr.	* * *	3-9 7-11 1-3 3-6 6-10 3-5 3-4 1-3 2-4 1-3 1-1 0-3	0-4 1-1 0-2 3-3 0-0 1-2 0-1 0-0 1-3 0-0 0-2	1-1 2-2 2-2 0-0 0-0 4-4 3-4 1-1 1-1 0-0 2-2 0-0 0-0	2 6 3 1 1 3 0 6 9 9 2 8 8 1	2 0 1 3 2 1 0 2 3 0	7 17 4 6 14 10 10 3 4 5 2 0	1 0 3 2 0 0 1 0 1 0 1 0 0	2 1 0 1 1 1 1 0 0 0 1 3	1 1 1 0 1 0 0 0 0 2 0	0 0 0 2 0 0 0 0 0 0 0 2 0 0 0 0 0 0	18 15 13 15 15 15 18 17 21 12 12 13 15 9 8
Parrish LeDee Saunders Butler Waters Pal Trammell Byrd Heide Davis Johnson Jr. Schwarz Alger Lawin	* * *	3-9 7-11 1-3 3-6 6-10 3-5 3-4 1-3 2-4 1-3 1-1 0-3 0-5	0-4 1-1 0-2 3-3 0-0 1-2 0-1 0-0 1-3 0-0 0-2 0-2 0-2	1-1 2-2 2-2 0-0 0-0 4-4 3-4 1-1 0-0 2-2 0-0 0-0 0-0 2-2	2 6 3 1 1 3 0 6 9 9 2 8 8 1 2	2 0 1 3 2 1 0 2 3 0 0 0	7 17 4 6 14 10 10 3 4 5 5 2 0 0 2	1 0 3 2 0 0 1 0 1 0 0 1 0 0 1	2 1 0 1 1 1 1 0 0 0 1 3 0	1 1 1 0 1 0 0 0 0 2 0 0 0 0	0 0 0 2 0 0 0 0 0 0 0 2 0 0 0 0 0 0 0 0	18 15 13 15 15 15 18 17 21 21 21 21 21 21 3 3 15 9 9 8 8 6
Parrish LeDee Saunders Butler Waters Pal Trammell Byrd Heide Davis Johnson Jr. Schwarz Alger	* * *	3-9 7-11 1-3 3-6 6-10 3-5 3-4 1-3 2-4 1-3 1-1 0-3 0-5 2-4	0-4 1-1 0-2 3-3 0-0 1-2 0-1 0-0 1-3 0-0 0-2 0-2 0-2 1-2	1-1 2-2 2-2 0-0 0-0 4-4 3-4 1-1 0-0 2-2 0-0 0-0 2-2 0-0 0-0 2-2 1-2	2 6 3 1 1 3 0 6 9 9 2 8 1 2 8 1 2 0	2 0 1 0 3 2 1 0 2 3 0 0 0 0 0	7 17 4 6 14 10 10 3 4 5 2 0 0 2 6	1 0 3 2 0 0 1 0 1 0 0 1 0 0 1 0 0	2 1 0 1 1 1 0 0 1 3 0 0 0	1 1 1 0 1 0 0 0 0 2 0 0 0 0 0 0	0 0 0 2 0 0 0 0 0 2 0 0 0 0 0 0 0 0 0 0	18 15 13 15 15 15 18 17 21 12 12 13 15 9 8

Halftime: San Diego State 52, Saint Katherine 22. FG%: San Diego State 45.8, Saint Katherine 32.8. 3FG%: Saint Katherine 35.7, San Diego State 30.4. FT%: Saint Katherine 100.0, San Diego State 90.0. Officials: Verne Harris, Michaael Majica, Randy Richardson. Technicals: Saint Katherine team (2nd, 1:29).

Stanford		FG	3FG	FT	R	F	TP	A	TO	s	B	MP
Angel	*	3-5	1-2	3-3	6	3	10	2	1	0	0	33
Raynaud	*	6-9	0-1	3-3	7	3	15	1	2	1	0	32
Bynum	*	1-6	1-3	2-2	2	3	5	3	3	0	0	26
Stojakovic	*	2-9	0-3	2-2	3	0	6	1	3	0	0	21
M. Jones	*	4-6	0-2	6-7	2	0	14	3	1	1	0	34
Carlyle		1-7	0-5	0-0	3	1	2	0	2	0	1	17
Gealer		3-7	1-4	0-0	4	4	7	1	1	1	0	22
Murrell		0-0	0-0	0-0	2	2	0	0	0	0	1	11
Keefe		0-0	0-0	1-2	1	0	1	0	0	0	0	4
<u>Thompson</u>		0-0	0-0	0-0	0	1	0	0	0	0	0	1
TEAM					2				3			
Totals	1	20-49	3-20	17-19	32	17	60	11	16	3	2	200
San Dieao	Stat	e FG	3FG	FT	R	F	TP	A	TO	s	В	MP
<u>San Diego</u> Parrish	Stat	te FG 4-9	3FG 1-4	<b>FT</b> 1-3	<b>R</b> 5	<b>F</b> 4	<b>TP</b> 10	<b>A</b> 3	<b>TO</b> 0	<b>S</b> 2	<b>B</b> 0	<u>MP</u> 30
						-					-	
Parrish	*	4-9	1-4	1-3	5	4	10	3	0	2	0	30
Parrish LeDee	*	4-9 5-8	1-4 0-1	1-3 6-8	5	4	10 16	3 2	0	2 1	0	30 22
Parrish LeDee Saunders	* * *	4-9 5-8 1-4	1-4 0-1 0-3	1-3 6-8 0-0	5 4 5	4 3 2	10 16 2	3 2 0	0 0 0	2 1 0	0 1 0	30 22 20
Parrish LeDee Saunders Butler	* * *	4-9 5-8 1-4 7-13	1-4 0-1 0-3 3-6	1-3 6-8 0-0 1-4	5 4 5 0	4 3 2 1	10 16 2 18	3 2 0 4	0 0 0 1	2 1 0 4	0 1 0 1	30 22 20 32
Parrish LeDee Saunders Butler Waters	* * *	4-9 5-8 1-4 7-13 4-12	1-4 0-1 0-3 3-6 0-4	1-3 6-8 0-0 1-4 0-0	5 4 5 0 3	4 3 2 1 1	10 16 2 18 8	3 2 0 4 3	0 0 0 1	2 1 0 4 0	0 1 0 1 0	30 22 20 32 33
Parrish LeDee Saunders Butler Waters Heide Pal	* * *	4-9 5-8 1-4 7-13 4-12 0-2	1-4 0-1 0-3 3-6 0-4 0-0	1-3 6-8 0-0 1-4 0-0 0-0	5 4 5 0 3 7	4 3 2 1 1 1	10 16 2 18 8 0	3 2 0 4 3 0	0 0 1 1 0	2 1 0 4 0 0	0 1 0 1 0 1 0	30 22 20 32 33 17
Parrish LeDee Saunders Butler Waters Heide	* * *	4-9 5-8 1-4 7-13 4-12 0-2 2-2	1-4 0-1 0-3 3-6 0-4 0-0 2-2	1-3 6-8 0-0 1-4 0-0 0-0 0-0	5 4 5 0 3 7 2	4 3 2 1 1 1 3	10 16 2 18 8 0 6	3 2 0 4 3 0 0	0 0 1 1 0 3	2 1 0 4 0 0 0	0 1 0 1 0 1 0	30 22 20 32 33 17 12
Parrish LeDee Saunders Butler Waters Heide Pal Trammell	* * *	4-9 5-8 1-4 7-13 4-12 0-2 2-2 1-4	1-4 0-1 0-3 3-6 0-4 0-0 2-2 0-3	1-3 6-8 0-0 1-4 0-0 0-0 0-0 0-0 0-0 4-4	5 4 5 0 3 7 2 1	4 3 2 1 1 1 3 2	10 16 2 18 8 0 6 6	3 2 0 4 3 0 0 2	0 0 1 1 0 3 0	2 1 0 4 0 0 0 0 0	0 1 0 1 0 1 0 0 0	30 22 20 32 33 17 12 25
Parrish LeDee Saunders Butler Waters Heide Pal Trammell Byrd	* * *	4-9 5-8 1-4 7-13 4-12 0-2 2-2 1-4 3-6	1-4 0-1 0-3 3-6 0-4 0-0 2-2 0-3 2-4	1-3 6-8 0-0 1-4 0-0 0-0 0-0 4-4 0-0	5 4 5 0 3 7 2 1 2	4 3 2 1 1 1 3 2 3	10 16 2 18 8 0 6 6 8	3 2 0 4 3 0 0 0 2 0	0 0 1 1 0 3 0 1	2 1 0 4 0 0 0 0 0 2	0 1 0 1 0 1 0 0 0 0	30 22 20 32 33 17 12 25 9

Halftime: San Diego State 34, Stanford 32. FG%: San Diego State 45.0, Stanford 40.8. 3FG%: San Diego State 29.6, Stanford 15.0. FT%: Stanford 89.5, San Diego State 63.2. Officials: Paul Szelc, Deron White, Glen Mayberry. Technicals: None.



## GAME 13 San Diego State 84 No. 13 Gonzaga 74

Dec. 29, 2023 | Spokane, Wash. McCarthey Athletic Center | Att.: 6,000

**SPOKANE, Wash.** - Reese Waters scored 15 of his 22 points in the second half, Jaedon LeDee added 20 points, and San Diego State used a big second half to beat No. 13 Gonzaga 84-74 on Friday night.

The Aztecs (11-2) won their fourth straight and dominated long stretches late in the first half and early in the second half to take the nonconference matchup between two of the better programs on the West Coast.

"We're definitely happy. We came into a hostile environment, a team that's really good, ranked high and we came out and did what we were supposed to do," Waters said. "I think we're a really good team. We had two losses unfortunately but I don't think that defines who we are as a team."

San Diego State handed Gonzaga (9-4) its first nonconference loss on its home floor since falling to UCLA on Dec. 12, 2015. It was just the third home loss overall for the Zags since the start of the 2017 season and their first double-digit home loss since falling to Illinois 85-74 in December 2012.

"I thought we fought and hung in there and battled and played with great spirit, but we didn't play smart enough during this whole game," Gonzaga coach Mark Few said. "They deserve a lot of credit to come on the road and they played great."

After reaching the national title game last season, the Aztecs played a difficult nonconference schedule and lost road games at No. 14 BYU and at Grand Canyon. Winning at Gonzaga will likely be significant for San Diego State's NCAA tournament resume come March.

"We challenged ourselves. Most teams play a lot of these games at neutral sites and we decided we were going to go to Grand Canyon, we were going to go to BYU, we were going to go to Gonzaga and challenge ourselves," San Diego State head coach Brian Dutcher said.

Darrion Trammell added a season-high 17 points, including 15 in the first half and kept the Aztecs hanging around through some early struggles. But it was the end of the first half and start of the second half where the Aztecs took control and built a big enough lead to withstand Gonzaga's late rally.

San Diego S	State	e FG	3FG	FT	R	F	TP	A	TO	S	В	MP
Parrish	*	1-6	0-3	0-0	1	2	2	1	0	0	1	16
LeDee	*	5-12	1-1	9-12	7	3	20	3	3	0	0	33
Saunders	*	2-5	0-3	0-0	5	3	4	1	1	1	0	15
Butler	*	2-4	0-1	0-0	2	4	4	1	3	1	0	11
Waters	*	8-11	3-5	3-4	5	0	22	2	0	2	0	35
Pal		2-4	0-1	0-0	4	2	4	0	0	0	1	26
Trammell		7-13	3-7	0-0	1	1	17	1	1	0	1	33
Byrd		4-8	1-4	0-0	4	1	9	0	1	1	0	23
Heide		1-1	0-0	0-0	2	1	2	0	1	0	0	- 7
TEAM					2				1			
Totals		32-64	8-25	12-16	33	17	84	9	11	5	3	200
Gonzaga		FG	3FG	FT	R	F	TP	A	TO	s	В	MP
lke	*	8-13	0-0	4-6	10	2	20	0	3	2	0	31
Watson	*	6-10	1-1	3-5	4	4	16	3	1	3	0	40
Nembhard	*	5-14	0-5	5-7	5	2	15	9	5	1	0	40
		J-14			<u> </u>	<u> </u>	1.2	9	2			
Stromer	*	1-3	1-2	2-2	4	1	5	9	1	0	0	21
					-				-	<u> </u>		
Stromer	*	1-3	1-2	2-2	4	1	5	1	1	Ö	0	21
<u>Stromer</u> Hickman	*	1-3 2-9	1-2 2-4	2-2 1-1	4	1	5 7	1	1	0	0 0	21 39
Stromer Hickman Gregg	*	1-3 2-9 2-6	1-2 2-4 1-5	2-2 1-1 4-4	4 4 2	1 1 3	5 7 9	1 1 0	1 2 1	0 1 0	0 0 1	21 39 20
<u>Stromer</u> Hickman Gregg Huff	*	1-3 2-9 2-6 1-4	1-2 2-4 1-5 0-2	2-2 1-1 4-4 0-0	4 4 2 1	1 1 3 0	5 7 9 2	1 1 0 0	1 2 1 0	0 1 0 0	0 0 1	21 39 20 8

Halftime: San Diego State 38, Gonzaga 37. FG%: San Diego State 50.0, Gonzaga 42.4. 3FG%: San Diego State 32.0, Gonzaga 26.3. FT%: Gonzaga 76.0, San Diego State 75.0. Officials: Mike Reed, Michael Irving, Doug Shows. Technicals: Stromer, Gonzaga (2nd, 15:09), Pal, San Diego State (2nd, 0:05).



## GAME 14 San Diego State 74 Fresno State 47

Jan. 3, 2024 | San Diego, Calif. Viejas Arena | Att.: 12,414

SAN DIEGO - San Diego State opened Mountain West play with a commanding 74-47 win over Fresno State on Wednesday night. The 27-point victory is the second-largest margin of victory for the Aztecs in series history.

The Aztecs (12-2, 1-0 Mountain West) had three scorers in double-figures led by Jaedon LeDee's 21, his eighth 20-point game this season. Micah Parrish and Lamont Butler each added 11 points in the victory. Parrish also pulled down a game high seven rebounds while Butler dished out a game high four assists.

As a team, SDSU shot 53% from the field while holding Fresno State to 35% shooting. The Aztecs also dominated the glass, 39-28 with 31 coming on the defensive end.

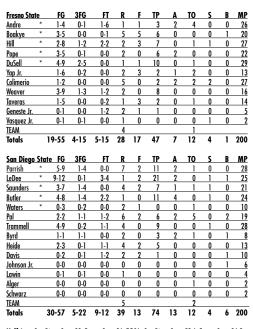
Fresno State (7-7, 0-1 MW) put points on the board first, but the Scarlet and Black responded with a 9-0 run to put them in front by eight. From there, SDSU never looked back taking a 13-point lead into halftime.

Similar to how the night started, the Bulldogs scored first coming out of the break, but the Aztecs responded with another huge scoring run to give themselves a 20-point advantage by the first media timeout of the second half.

The lead never dropped below 20 the rest of the night as the Aztecs cruised to a 74-47 win for their ninth consecutive victory over Fresno State.

It also marks the largest margin of victory over the Bulldogs since Jan 6, 1940, the second-ever meeting between the two programs.

Up next for San Diego State is UNLV on Saturday. Tip-off from Steve Fisher Court at Viejas Arena will be at 1 p.m. on CBS.



Halftime: San Diego State 39, Fresno State 26. FG%: San Diego State 52.6, Fresno State 34.5. 3FG%: Fresno State 26.7, San Diego State 22.7. FT%: San Diego State 75.0, Fresno State 33.3 Officials: Gregory Nixon, DG Nelson, Mike Littlewood. Technicals: None.

## SAN DIEGO STATE SCHEDULE/RESULTS

Record: 12-2 (Home: 7-0, Away: 2-2, Neutral: 3-0) Mountain West: 1-0 (Home: 1-0, Away: 0-0)

Dute	SDSU	0	Decula	W-L	Descul	AR14/	San Diego State High							
Date Nov. 6	NR 17/15		SDSU Res ERTON W 83			Record 1-0	MW	Scorer LeDee - 27	Rebounder LeDee - 10	Assists Butler - 7	Attendance 12,414			
Nov. 0 Nov. 10	17/15	at Brigham Young			W1 L1	1-0 ]-]		LeDee - 27 LeDee - 21	LeDee - 70 LeDee - 7	Butler - 3	12,414			
Nov. 10 Nov. 14	rv/rv	0 0	W	65-74 88-76	W1	2-1		LeDee - 21 LeDee - 27	LeDee - 11	Trammell - 6	12,414			
Nov. 14 Nov. 17	rv/rv		W	79-54	W2	3-1		LeDee - 27 LeDee - 25	LeDee - 8	Byrd, Parish, Trammell - 4	2,307			
Nov. 17 Nov. 19	rv/rv		vv ot-W	79-54 100-97	WZ W3	3-1 4-1		LeDee - 23 LeDee - 34	LeDee - 0 LeDee - 17	Byra, Parisi, frammell - 4 Butler, Trammell - 4				
Nov. 19 Nov. 25	rv/rv		ot-W	76-67	 W4	5-1		Waters - 27	LeDee, Waters - 7	LeDee, Saunders - 2	<u>2,064</u> 2,293			
Nov. 23 Nov. 27	rv/rv		W	70-07 71-51	W4 W5	6-1		LeDee - 15	LeDee - 13	Trammell - 5				
Nov. 27 Dec. 1	rv/rv		W	63-62	W5 W6	0-1 7-1		Parrish - 15	LeDee - 13 LeDee, Parrish - 10	Butler, Trammell - 5	12,240			
Dec. 1 Dec. 5	25/rv	U U	vv	03-02 73-79	L1	7-1		LeDee - 24	LeDee, Parisii - To LeDee - 10	Butler - 6	4,000			
		at Grand Canyon	L		W1	7-2 8-2		Levee - 24 Pal - 15		Parrish - 3	7,282			
Dec. 9	25/rv		W	63-62		<u>8-2</u> 9-2			Waters- 12 Heide - 9		12,414			
Dec. 19	rv/rv		W	91-57	W2			LeDee - 17 Butler - 18		Butler, Saunders - 3 Butler - 4	11,932			
Dec. 21	rv/rv		W	74-60	W3	10-2			Heide- 7		12,414			
Dec. 29	rv/rv	U	W	84-74	W4	11-2	1.0	Waters - 24	LeDee - 7	LeDee - 3	6,000			
Jan. 3	rv/rv		W	74-47	W5	12-2	1-0	LeDee - 21	Parrish - 7	Butler - 4	12,414			
Jan. 6		*UNLV												
Jan. 9		*at San Jose State												
Jan. 13		*at New Mexico												
Jan. 17		*NEVADA												
Jan. 20		*at Boise State												
Jan. 23		*WYOMING												
Jan. 30		*at Colorado State												
Feb. 3		*UTAH STATE												
Feb. 6		*at Air Force												
Feb. 9		*at Nevada												
Feb. 13		*COLORADO STATE												
Feb. 16		*NEW MEXICO												
Feb. 20		*at Utah State												
Feb. 24		*at Fresno State												
Feb. 27		*SAN JOSE STATE												
March 5		*at UNLV												
March 9		*BOISE STATE												
March 14		+MW Quarterfinal												
March 15		+MW Semifinal												
March 16		+MW Championship												

Caps denotes home game. # - Continental Tires Main Event (Las Vegas, Maui). ^ - SoCal Showcase (San Juan Capistrano, Calif.). \* – Mountain West Game. + - Mountain West Men's Basketball Championship (Thomas & Mack Center; Las Vegas, Nevada). SDSU NR - San Diego State national ranking (Associated Press and USA Today coaches polls at game time). Time to the right of opponent name indicates time remaining on a game-winning shot. D - Indicates game played during the afternoon.

## **Record/Attendance Summary**

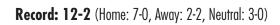
G	W-L	Total	Average	High
7	7-0	86,242	12,320	12,414 vs. Cal State Fullerton (Nov. 6), Long Beach State (Nov.14), UC Irvine (Dec. 9), Stanford (Dec. 21), Fresno State (Jan. 3
1	1-0	12,414	12,414	12,414 vs. Fresno State (Jan. 1)
4	2-2	32,971	8,243	15,689 at Brigham Young (Nov. 10)
3	3-0	6,664	2,221	2,307 vs. Saint Mary's (Nov. 17)
14	12-2	125,868	8,991	15,689 at Brigham Young (Nov. 10)
1	1-0	12,414	12.414	12,414 vs. Fresno State (Jan. 1)
	7 1 4 3	7 7-0 1 1-0 4 2-2 3 3-0	7         7-0         86,242           1         1-0         12,414           4         2-2         32,971           3         3-0         6,664           14         12-2         125,868	7         7-0         86,242         12,320           1         1-0         12,414         12,414           4         2-2         32,971         8,243           3         3-0         6,664         2,221           14         12-2         125,868         8,991

## Win/Loss Margin

•••••																													
	1	2	3	4	5	6	7	8	9	10	11	12	13	14	15	16	17	18	19	20	21	22	25	26	27	34	=<3	=<5	=<10
Win	2		1						1	1		1		1						1			1	1	1	1	1	2	2
Loss						1			1																			1	

### 2023-24 STATISTICS

## **SEASON STATISTICS**



							TOTAL			3-PTS						REBO	UNDS									
No.	Player	GP	GS	Min	Avg	FG	FGA	Pct	3FG	FGA	Pct	FT	FTA	Pct	Off	Def	Tot	Avg	PF	FO	A	TO	Blk	Stl	Pts	Avg
13	LEDEE, Jaedon	13	13	406	31.2	97	169	.574	9	22	.409	76	100	.760	43	68	111	8.5	27	0	20	23	9	14	279	21.5
14	WATERS, Reese	14	13	403	28.8	60	133	.451	23	53	.434	43	44	.977	2	53	55	3.9	18	0	21	13	4	13	186	13.3
03	PARRISH, Micah	14	14	408	29.1	50	115	.435	21	56	.375	22	36	.611	11	53	64	4.6	39	1	30	15	4	22	143	10.2
05	BUTLER, Lamont	14	14	363	25.9	45	114	.395	12	41	.293	12	30	.400	5	22	27	1.9	33	1	49	18	4	18	114	8.1
12	TRAMMELL, Darrion	13	1	316	24.3	32	89	.360	13	46	.283	25	32	.781	5	21	26	2.0	11	0	30	14	1	12	102	7.8
25	SAUNDERS, Elijah	14	14	323	23.1	36	83	.434	12	40	.300	15	16	.938	18	47	65	4.6	33	0	16	13	5	10	99	7.1
04	PAL, Jay	14	0	189	13.5	23	41	.561	5	10	.500	14	19	.737	13	24	37	2.6	24	0	12	15	9	1	65	4.6
21	BYRD, Miles	11	0	138	12.5	14	39	.359	6	27	.222	8	10	.800	3	25	28	2.5	17	0	10	10	3	10	42	3.8
40	HEIDE, Miles	14	1	148	10.6	16	28	.571	0	3	.000	2	5	.400	23	19	42	3.0	17	0	3	8	7	4	34	2.4
08	LAWIN, Cam	5	0	15	3.0	2	6	.333	1	4	.250	1	2	.500	0	1	1	0.2	0	0	1	0	0	0	6	1.2
10	DAVIS, BJ	7	0	53	7.6	1	12	.083	1	10	.100	5	6	.833	0	4	4	0.6	9	0	1	3	1	2	8	1.1
11	JOHNSON, Demarshay	7	0	54	7.7	2	4	.500	0	0	.000	0	3	.000	5	8	13	1.9	9	0	1	3	3	3	4	0.6
02	ALGER, Cade	4	0	14	3.5	0	5	.000	0	2	.000	2	2	1.000	1	1	2	0.5	1	0	1	2	0	0	2	0.5
24	SCHWARZ, Ryan	3	0	13	4.3	0	3	.000	0	2	.000	0	0	.000	0	1	1	0.3	0	0	0	3	0	0	0	0.0
32	LOPEZ, Desai	2	0	7	3.5	0	1	.000	0	0	.000	0	0	.000	0	1	1	0.5	0	0	0	1	0	0	0	0.0
	TEAM														25	32	57	4.1	0			12			0	
SAN	DIEGO STATE	14				378	842	.449	103	316	.326	225	305	.738	154	380	534	38.1	238	2	195	153	50	109	1084	77.4
OPP	ONENTS	14				323	821	.393	100	343	.292	171	237	.722	138	343	481	34.4	265	7	163	187	34	79	917	65.5
sco	RE BY PERIODS:		1 st		2nd		OT	Total																		
-	DIEGO STATE		523		533		28	-1084																		
	INENTS		447		454		16	-1004																		
UIT	MENIS		44/		474		10	-717																		

### Mountain West: 1-0 (Home: 1-0, Away: 0-0)

							TOTAL			3-PTS						REBO	UNDS									
No.	Player	GP (	S I	Ain	Avg	FG	FGA	Pct	3FG	FGA	Pct	FT	FTA	Pct	Off	Def	Tot	Avg	PF	FO	Α	TO	Blk	Sti	Pts	Avg
13	LEDEE, Jaedon	1	1	25	25.0	9	12	.750	0	1	.000	3	4	.750	0	1	1	1.0	2	0	2	0	1	1	21	21.0
03	PARRISH, Micah	1	1	29	29.0	5	9	.556	1	4	.250	0	0	.000	1	6	7	7.0	2	0	2	1	0	0	11	11.0
05	BUTLER, Lamont	1	1	23	23.0	4	8	.500	1	4	.250	2	2	1.000	0	1	1	1.0	0	0	4	0	0	1	11	11.0
12	TRAMMELL, Darrion	1	0	28	28.0	4	9	.444	0	2	.000	1	1	1.000	2	2	4	4.0	0	0	0	0	0	1	9	9.0
25	SAUNDERS, Elijah	1	1	21	21.0	3	7	.429	1	4	.250	0	0	.000	1	3	4	4.0	2	0	1	1	0	1	7	7.0
04	PAL, Jay	1	0	19	19.0	2	2	1.000	1	1	1.000	1	2	.500	2	4	6	6.0	2	0	2	5	2	0	6	6.0
40	HEIDE, Miles	1	0	13	13.0	2	3	.667	0	1	.000	1	1	1.000	2	2	4	4.0	2	0	0	0	0	0	5	5.0
21	BYRD, Miles	1	0	8	8.0	1	1	1.000	1	1	1.000	0	0	.000	0	2	2	2.0	0	0	2	1	1	0	3	3.0
10	DAVIS, BJ	1	0	10	10.0	0	2	.000	0	1	.000	1	2	.500	0	2	2	2.0	2	0	0	0	1	0	1	1.0
24	SCHWARZ, Ryan	1	0	2	2.0	0	0	.000	0	0	.000	0	0	.000	0	0	0	0.0	0	0	0	0	0	0	0	0.0
14	WATERS, Reese	1	1	10	10.0	0	3	.000	0	2	.000	0	0	.000	0	2	2	2.0	1	0	0	1	0	0	0	0.0
11	JOHNSON, Demarshay	1	0	6	6.0	0	0	.000	0	0	.000	0	0	.000	0	0	0	0.0	0	0	0	0	1	0	0	0.0
08	LAWIN, Cam	1	0	4	4.0	0	1	.000	0	1	.000	0	0	.000	0	1	1	1.0	0	0	0	0	0	0	0	0.0
02	ALGER, Cade	1	0	2	2.0	0	0	.000	0	0	.000	0	0	.000	0	0	0	0.0	0	0	0	1	0	0	0	0.0
	TEAM														0	5	5	5.0	0			2			0	
SAN	DIEGO STATE	1				30	57	.526	5	22	.227	9	12	.750	8	31	39	39.0	13	0	13	12	6	4	74	74.0
OPP	ONENTS	1				19	55	.345	4	15	.267	5	15	.333	9	19	28	28.0	17	1	7	12	1	4	47	47.0

SCORE BY PERIODS:	<u>l st</u>	2nd	<u>Total</u>
SAN DIEGO STATE	39	35	-74
OPPONENTS	26	21	-47

# HOME/AWAY STATISTICS

Home: 7-0

							TOTAL			3-PTS						REBO	UNDS									
No.	Player	GP	GS	Min	Avg	FG	FGA	Pct	3FG	FGA	Pct	FT	FTA	Pct	Off	Def	Tot	Avg	PF	FO	A	TO	Blk	Stl	Pts	Avg
13	LEDEE, Jaedon	6	6	158	26.3	42	63	.667	4	9	.444	35	44	.795	15	30	45	7.5	11	0	7	11	4	8	123	20.5
14	WATERS, Reese	7	7	172	24.6	27	64	.422	12	27	.444	12	12	1.000	1	26	27	3.9	8	0	12	8	0	5	78	11.1
03	PARRISH, Micah	7	7	195	27.9	29	60	.483	11	30	.367	8	15	.533	5	30	35	5.0	19	0	18	6	2	10	77	11.0
05	BUTLER, Lamont	7	7	187	26.7	27	62	.435	7	26	.269	8	14	.571	1	11	12	1.7	12	0	26	9	3	10	69	9.9
12	TRAMMELL, Darrion	6	0	139	23.2	14	36	.389	5	18	.278	14	18	.778	5	7	12	2.0	6	0	14	8	0	8	47	7.8
04	PAL, Jay	7	0	107	15.3	16	23	.696	5	8	.625	11	14	.786	4	17	21	3.0	14	0	9	12	6	0	48	6.9
25	SAUNDERS, Elijah	7	7	140	20.0	16	41	.390	4	21	.190	8	8	1.000	8	23	31	4.4	13	0	9	6	0	4	44	6.3
21	BYRD, Miles	6	0	72	12.0	6	17	.353	4	13	.308	4	5	.800	1	13	14	2.3	9	0	5	7	2	5	20	3.3
40	HEIDE, Miles	7	1	85	12.1	8	17	.471	0	2	.000	2	4	.500	17	14	31	4.4	11	0	2	6	6	3	18	2.6
10	DAVIS, BJ	5	0	48	9.6	1	12	.083	1	10	.100	5	6	.833	0	4	4	0.8	9	0	1	3	1	2	8	1.6
08	LAWIN, Cam	4	0	14	3.5	2	6	.333	1	4	.250	1	2	.500	0	1	1	0.3	0	0	1	0	0	0	6	1.5
11	JOHNSON, Demarshay	6	0	51	8.5	2	3	.667	0	0	.000	0	3	.000	4	7	11	1.8	9	0	1	3	3	3	4	0.7
02	ALGER, Cade	3	0	12	4.0	0	5	.000	0	2	.000	2	2	1.000	1	1	2	0.7	1	0	1	1	0	0	2	0.7
24	SCHWARZ, Ryan	3	0	13	4.3	0	3	.000	0	2	.000	0	0	.000	0	1	1	0.3	0	0	0	3	0	0	0	0.0
32	LOPEZ, Desai	2	0	7	3.5	0	1	.000	0	0	.000	0	0	.000	0	1	1	0.5	0	0	0	1	0	0	0	0.0
	TEAM														13	13	26	3.7	0			7			0	
SAN	DIEGO STATE	7				190	413	.460	54	172	.314	110	147	.748	75	199	274	39.1	122	0	106	91	27	58	544	77.7
OPP	ONENTS	7				145	392	.370	45	158	.285	75	105	.714	55	161	216	30.9	133	3	67	106	15	42	410	58.6
					0 1	-																				
	RE BY PERIODS:		<u>1st</u>		2nd		otal																			
	DIEGO STATE		283		261		544																			
OPPO	DNENTS		204		206	-4	410																			

### Away/Neutral: 5-2 (Away: 2-2, Neutral: 3-0)

							TOTAL			3-PTS						REBO	UNDS									
No.	Player	GP	GS	Min	Avg	FG	FGA	Pct	3FG	FGA	Pct	FT	FTA	Pct	Off	Def	Tot	Avg	PF	FO	Α	TO	Blk	Stl	Pts	Avg
13	LEDEE, Jaedon	7	7	248	35.4	55	106	.519	5	13	.385	41	56	.732	28	38	66	9.4	16	0	13	12	5	6	156	22.3
14	WATERS, Reese	7	6	231	33.0	33	69	.478	11	26	.423	31	32	.969	1	27	28	4.0	10	0	9	5	4	8	108	15.4
03	PARRISH, Micah	7	7	213	30.4	21	55	.382	10	26	.385	14	21	.667	6	23	29	4.1	20	1	12	9	2	12	66	9.4
12	TRAMMELL, Darrion	7	1	177	25.3	18	53	.340	8	28	.286	11	14	.786	0	14	14	2.0	5	0	16	6	1	4	55	7.9
25	SAUNDERS, Elijah	7	7	183	26.1	20	42	.476	8	19	.421	7	8	.875	10	24	34	4.9	20	0	7	7	5	6	55	7.9
05	BUTLER, Lamont	7	7	176	25.1	18	52	.346	5	15	.333	4	16	.250	4	11	15	2.1	21	1	23	9	1	8	45	6.4
21	BYRD, Miles	5	0	66	13.2	8	22	.364	2	14	.143	4	5	.800	2	12	14	2.8	8	0	5	3	1	5	22	4.4
04	PAL, Jay	7	0	82	11.7	7	18	.389	0	2	.000	3	5	.600	9	7	16	2.3	10	0	3	3	3	1	17	2.4
40	HEIDE, Miles	7	0	63	9.0	8	11	.727	0	1	.000	0	1	.000	6	5	11	1.6	6	0	1	2	1	1	16	2.3
08	LAWIN, Cam	1	0	1	1.0	0	0	.000	0	0	.000	0	0	.000	0	0	0	0.0	0	0	0	0	0	0	0	0.0
02	ALGER, Cade	1	0	2	2.0	0	0	.000	0	0	.000	0	0	.000	0	0	0	0.0	0	0	0	1	0	0	0	0.0
<u>11</u>	JOHNSON, Demarshay	1	0	3	3.0	0	1	.000	0	0	.000	0	0	.000	1	1	2	2.0	0	0	0	0	0	0	0	0.0
10	DAVIS, BJ	2	0	5	2.5	0	0	.000	0	0	.000	0	0	.000	0	0	0	0.0	0	0	0	0	0	0	0	0.0
	TEAM														12	19	31	4.4	0			5			0	
SAN	DIEGO STATE	7				188	429	.438	49	144	.340	115	158	.728	79	181	260	37.1	116	2	89	62	23	51	540	77.1
OPP	ONENTS	7				178	429	.415	55	185	.297	96	132	.727	83	182	265	37.9	132	4	96	81	19	37	507	72.4
sco	RE BY PERIODS:		<u>l st</u>		2nd		OT	Total																		
SAN	DIEGO STATE		240		272		28	-540																		
OPPO	DNENTS		243		248		16	-507																		

# WIN/LOSS STATISTICS

Wins: 12

							TOTAL			3-PTS						REBC	UNDS									
No.	Player	GP	GS	Min	Avg	FG	FGA	Pct	3FG	FGA	Pct	FT	FTA	Pct	Off	Def	Tot	Avg	PF	FO	A	TO	Blk	Stl	Pts	Avg
13	LEDEE, Jaedon	11	11	339	30.8	79	137	.577	7	16	.438	69	89	.775	34	60	94	8.5	24	0	19	18	8	12	234	21.3
14	WATERS, Reese	12	11	334	27.8	53	113	.469	21	46	.457	33	34	.971	2	45	47	3.9	13	0	18	11	2	10	160	13.3
03	PARRISH, Micah	12	12	350	29.2	45	101	.446	17	46	.370	21	31	.677	10	45	55	4.6	30	0	28	11	4	17	128	10.7
05	BUTLER, Lamont	12	12	302	25.2	39	97	.402	10	35	.286	11	24	.458	5	21	26	2.2	27	0	40	16	4	17	99	8.3
12	TRAMMELL, Darrion	11	1	274	24.9	26	76	.342	11	40	.275	21	28	.750	5	19	24	2.2	10	0	29	11	1	10	84	7.6
25	SAUNDERS, Elijah	12	12	276	23.0	31	69	.449	11	35	.314	15	16	.938	16	43	59	4.9	26	0	14	12	5	6	88	7.3
04	PAL, Jay	12	0	164	13.7	21	37	.568	5	9	.556	14	18	.778	12	21	33	2.8	19	0	10	15	8	0	61	5.1
21	BYRD, Miles	10	0	129	12.9	13	35	.371	6	25	.240	8	10	.800	2	23	25	2.5	15	0	10	9	3	8	40	4.0
40	HEIDE, Miles	12	1	133	11.1	15	27	.556	0	3	.000	2	5	.400	22	18	40	3.3	15	0	3	7	7	3	32	2.7
10	DAVIS, BJ	6	0	49	8.2	1	12	.083	1	10	.100	5	6	.833	0	4	4	0.7	9	0	1	3	1	2	8	1.3
08	LAWIN, Cam	5	0	15	3.0	2	6	.333	1	4	.250	1	2	.500	0	1	1	0.2	0	0	1	0	0	0	6	1.2
11	JOHNSON, Demarshay	6	0	51	8.5	2	3	.667	0	0	.000	0	3	.000	4	7	11	1.8	9	0	1	3	3	3	4	0.7
02	ALGER, Cade	4	0	14	3.5	0	5	.000	0	2	.000	2	2	1.000	1	1	2	0.5	1	0	1	2	0	0	2	0.5
24	SCHWARZ, Ryan	3	0	13	4.3	0	3	.000	0	2	.000	0	0	.000	0	1	1	0.3	0	0	0	3	0	0	0	0.0
32	LOPEZ, Desai	2	0	7	3.5	0	1	.000	0	0	.000	0	0	.000	0	1	1	0.5	0	0	0	1	0	0	0	0.0
	TEAM														21	26	47	3.9	0			12			0	
SAN	DIEGO STATE	12				327	722	.453	90	273	.330	202	268	.754	134	336	470	39.2	198	0	175	134	46	88	946	78.8
OPP	ONENTS	12				273	710	.385	82	291	.282	136	190	.716	116	283	399	33.2	225	6	137	160	27	67	764	63.7
<u>sco</u>	RE BY PERIODS:		<u>1 st</u>		<u>2nd</u>		<u>0T</u>	<u>Total</u>																		
SAN	DIEGO STATE		467		451		28	-946																		
OPPO	ONENTS		379		369		16	-764																		

### Losses: 2

							TOTAL			3-PTS						REBO	UNDS									
No.	Player	GP	GS	Min	Avg	FG	FGA	Pct	3FG	FGA	Pct	FT	FTA	Pct	Off	Def	Tot	Avg	PF	FO	Α	TO	Blk	Stl	Pts	Avg
13	LEDEE, Jaedon	2	2	67	33.5	18	32	.563	2	6	.333	7	11	.636	9	8	17	8.5	3	0	1	5	1	2	45	22.5
14	WATERS, Reese	2	2	69	34.5	7	20	.350	2	7	.286	10	10	1.000	0	8	8	4.0	5	0	3	2	2	3	26	13.0
12	TRAMMELL, Darrion	2	0	42	21.0	6	13	.462	2	6	.333	4	4	1.000	0	2	2	1.0	1	0	1	3	0	2	18	9.0
05	BUTLER, Lamont	2	2	61	30.5	6	17	.353	2	6	.333	1	6	.167	0	1	1	0.5	6	1	9	2	0	1	15	7.5
03	PARRISH, Micah	2	2	58	29.0	5	14	.357	4	10	.400	1	5	.200	1	8	9	4.5	9	1	2	4	0	5	15	7.5
25	SAUNDERS, Elijah	2	2	47	23.5	5	14	.357	1	5	.200	0	0	.000	2	4	6	3.0	7	0	2	1	0	4	11	5.5
21	BYRD, Miles	1	0	9	9.0	1	4	.250	0	2	.000	0	0	.000	1	2	3	3.0	2	0	0	1	0	2	2	2.0
04	PAL, Jay	2	0	25	12.5	2	4	.500	0	1	.000	0	1	.000	1	3	4	2.0	5	0	2	0	1	1	4	2.0
40	HEIDE, Miles	2	0	15	7.5	1	1	1.000	0	0	.000	0	0	.000	1	1	2	1.0	2	0	0	1	0	1	2	1.0
<u>11</u>	JOHNSON, Demarshay	1	0	3	3.0	0	1	.000	0	0	.000	0	0	.000	1	1	2	2.0	0	0	0	0	0	0	0	0.0
10	DAVIS, BJ	1	0	4	4.0	0	0	.000	0	0	.000	0	0	.000	0	0	0	0.0	0	0	0	0	0	0	0	0.0
	TEAM														4	6	10	5.0	0			0			0	
SAN	DIEGO STATE	2				51	120	.425	13	43	.302	23	37	.622	20	44	64	32.0	40	2	20	19	4	21	138	69.0
OPP	ONENTS	2				50	111	.450	18	52	.346	35	47	.745	22	60	82	41.0	40	1	26	27	7	12	153	76.5
					_																					
<u>SCO</u>	RE BY PERIODS:		<u>1 st</u>		<u>2nd</u>	To	tal																			
SAN	DIEGO STATE		56		82	-	38																			

SAN DIEGO STATE 56 82 **OPPONENTS** 

68 85 -153

#### 2023-24 STATISTICS

## **2023 CONTINENTAL TIRE MAIN EVENT**

							TOTAL			3-PTS						REBO	UNDS									
No.	Player	GP	GS	Min	Avg	FG	FGA	Pct	3FG	FGA	Pct	FT	FTA	Pct	Off	Def	Tot	Avg	PF	FO	A	TO	Blk	Stl	Pts	Avg
13	LEDEE, Jaedon	2	2	77	38.5	20	37	.541	1	3	.333	18	23	.783	12	13	25	12.5	5	0	5	3	1	3	59	29.5
14	WATERS, Reese	2	2	70	35.0	10	20	.500	4	9	.444	8	8	1.000	0	4	4	2.0	4	0	4	1	1	1	32	16.0
03	PARRISH, Micah	2	2	68	34.0	6	14	.429	3	7	.429	11	12	.917	0	6	6	3.0	4	0	7	3	1	3	26	13.0
25	SAUNDERS, Elijah	2	2	59	29.5	6	11	.545	3	4	.750	5	6	.833	5	8	13	6.5	5	0	1	3	5	1	20	10.0
05	BUTLER, Lamont	2	2	54	27.0	6	15	.400	1	3	.333	2	8	.250	3	3	6	3.0	5	0	7	2	1	5	15	7.5
04	PAL, Jay	2	0	12	6.0	3	8	.375	0	0	.000	1	2	.500	2	1	3	1.5	1	0	1	0	0	0	7	3.5
21	BYRD, Miles	2	0	21	10.5	3	6	.500	1	4	.250	0	1	.000	1	3	4	2.0	4	0	5	0	1	2	7	3.5
12	TRAMMELL, Darrion	2	0	39	19.5	2	9	.222	2	6	.333	1	3	.333	0	5	5	2.5	2	0	8	1	0	0	7	3.5
40	HEIDE, Miles	2	0	21	10.5	3	5	.600	0	0	.000	0	1	.000	4	2	6	3.0	3	0	0	0	1	0	6	3.0
10	DAVIS, BJ	1	0	1	1.0	0	0	.000	0	0	.000	0	0	.000	0	0	0	0.0	0	0	0	0	0	0	0	0.0
08	LAWIN, Cam	1	0	1	1.0	0	0	.000	0	0	.000	0	0	.000	0	0	0	0.0	0	0	0	0	0	0	0	0.0
02	ALGER, Cade	1	0	2	2.0	0	0	.000	0	0	.000	0	0	.000	0	0	0	0.0	0	0	0	1	0	0	0	0.0
	TEAM														3	7	10	5.0	0			3			0	
SAN	DIEGO STATE	2				59	125	.472	15	36	.417	46	64	.719	30	52	82	41.0	33	0	38	17	11	15	179	89.5
OPP	ONENTS	2				57	129	.442	13	47	.277	24	35	.686	24	44	68	34.0	44	2	37	23	5	10	151	75.5
			_																							
-	RE BY PERIODS:		<u>1 st</u>		<u>2nd</u>		<u>0T</u>	<u>Total</u>																		
SAN I	DIEGO STATE		77		87		15	-179																		
OPPO	NENTS		73		66		12	-151																		

### Record: 2-0 (Neutral: 2-0)

### 2023 SOCAL SHOWCASE

### Record: 1-0 (Neutral: 1-0)

							TOTAL			3-PTS						REBO	UNDS									
No.	Player	GP	GS	Min	Avg	FG	FGA	Pct	3FG	FGA	Pct	FT	FTA	Pct	Off	Def	Tot	Avg	PF	FO	A	TO	Blk	Stl	Pts	Avg
14	WATERS, Reese	1	1	40	40.0	6	11	.545	2	3	.667	10	10	1.000	0	7	7	7.0	0	0	0	1	0	2	24	24.0
13	L <u>E</u> DEE, Jaedon	1	1	42	42.0	6	13	.462	0	2	.000	7	10	.700	2	5	7	7.0	3	0	2	0	1	1	19	19.0
12	TRAMMELL, Darrion	1	0	30	30.0	2	7	.286	1	5	.200	4	4	1.000	0	3	3	3.0	0	0	1	1	0	2	9	9.0
<u>03</u>	PARRISH, Micah	1	1	34	34.0	3	9	.333	1	1	1.000	1	3	.333	0	3	3	3.0	3	0	1	0	0	2	8	8.0
25	SAUNDERS, Elijah	1	1	30	30.0	2	6	.333	1	3	.333	2	2	1.000	1	4	5	5.0	4	0	2	0	0	0	7	7.0
<u>21</u>	BYRD, Miles	1	0	13	13.0	0	4	.000	0	4	.000	4	4	1.000	0	3	3	3.0	1	0	0	1	0	0	4	4.0
04	PAL, Jay	1	0	11	11.0	0	1	.000	0	0	.000	2	2	1.000	3	0	3	3.0	1	0	0	2	0	0	2	2.0
40	HEIDE, Miles	1	0	7	7.0	1	1	1.000	0	0	.000	0	0	.000	0	0	0	0.0	0	0	0	0	0	0	2	2.0
05	BUTLER, Lamont	1	1	18	18.0	0	5	.000	0	1	.000	1	2	.500	1	3	4	4.0	3	0	1	0	0	1	1	1.0
	TEAM														0	3	3	3.0	0			0			0	
SAN	DIEGO STATE	1				20	57	.351	5	19	.263	31	37	.838	7	31	38	38.0	15	0	7	5	1	8	76	76.0
<u>OPP</u>	ONENTS	1				23	72	.319	9	38	.237	12	18	.667	21	31	52	52.0	25	1	7	14	1	3	67	<u>67.0</u>
SCO	RE BY PERIODS:		l st		2nd		OT	Tota	ıl																	
SAN	DIEGO STATE		39		24		13	-7	6																	
OPPC	DNENTS		34		29		4	-6	7																	

### 2023-24 STATISTICS

# QUADRANT 1 & 2 GAMES

Record: 4-2 (Home: 1-0, Away: 1-2, Neutral: 2-0)

							TOTAL			3-PTS						REBO	UNDS									
No.	Player	GP	GS	Min	Avg	FG	FGA	Pct	3FG	FGA	Pct	FT	FTA	Pct	Off	Def	Tot	Avg	PF	FO	Α	TO	Blk	Stl	Pts	Avg
13	LEDEE, Jaedon	5	5	177	35.4	43	81	.531	4	10	.400	34	46	.739	23	26	49	9.8	11	0	9	11	2	5	124	24.8
14	WATERS, Reese	6	6	209	34.8	28	58	.483	10	22	.455	25	26	.962	1	28	29	4.8	9	0	10	4	3	7	91	15.2
03	PARRISH, Micah	6	6	178	29.7	16	43	.372	9	25	.360	16	22	.727	2	19	21	3.5	18	1	13	8	2	9	57	9.5
12	TRAMMELL, Darrion	6	0	137	22.8	17	43	.395	9	25	.360	9	11	.818	1	9	10	1.7	4	0	11	8	1	3	52	8.7
25	SAUNDERS, Elijah	6	6	142	23.7	16	36	.444	5	15	.333	5	6	.833	8	20	28	4.7	18	0	6	7	5	6	42	7.0
05	BUTLER, Lamont	6	6	151	25.2	15	43	.349	3	11	.273	3	14	.214	3	7	10	1.7	18	1	18	7	1	8	36	6.0
04	PAL, Jay	6	0	87	14.5	11	22	.500	2	5	.400	6	10	.600	6	9	15	2.5	9	0	5	1	2	1	30	5.0
21	BYRD, Miles	5	0	61	12.2	8	19	.421	2	11	.182	2	3	.667	2	9	11	2.2	9	0	5	3	1	7	20	4.0
40	HEIDE, Miles	6	1	56	9.3	5	8	.625	0	0	.000	0	1	.000	7	6	13	2.2	10	0	0	4	4	1	10	1.7
11	JOHNSON, Demarshay	2	0	19	9.5	1	3	.333	0	0	.000	0	0	.000	1	1	2	1.0	4	0	1	2	0	0	2	1.0
08	LAWIN, Cam	1	0	1	1.0	0	0	.000	0	0	.000	0	0	.000	0	0	0	0.0	0	0	0	0	0	0	0	0.0
02	ALGER, Cade	1	0	2	2.0	0	0	.000	0	0	.000	0	0	.000	0	0	0	0.0	0	0	0	1	0	0	0	0.0
10	DAVIS, BJ	2	0	5	2.5	0	0	.000	0	0	.000	0	0	.000	0	0	0	0.0	0	0	0	0	0	0	0	0.0
	TEAM														9	13	22	3.7	0			4			0	
SAN	DIEGO STATE	6				160	356	.449	44	124	.355	100	139	.719	63	147	210	35.0	110	2	78	60	21	47	464	77.3
OPP	ONENTS	6				155	356	.435	43	139	.309	87	122	.713	67	152	219	36.5	116	3	86	75	15	35	440	73.3
			1.4		01		<b>0</b> T	Τ																		
	RE BY PERIODS:		1st		2nd		OT	Tot																		
	DIEGO STATE		204		245		15	-4(																		
UPPO	DNENTS		202		226		12	-44	40																	

## TEAM GAME-BY-GAME

Opponent	Site/Date	FG-FGA	Pct	3P-3PA	Pct	FT-FTA	Pct	Off-Def	Tot	PF	AT	TO	ST	BS	1 st-2nd	Pts
at (17/15) SDSU	H	28-62	.452	9-31	.290	18-28	.643	11-31	42	21	19	14	12	5	37-46	83
Cal State Fullerton	11/6	20-61	.328	5-24	.208	12-18	.667	13-29	42	22	9	18	7	2	35-22	57
(17/15) SDSU	A	28-56	.448	5-18	.278	8-13	.615	7-25	32	18	10	13	11	3	28-37	65
at Brigham Young	11/10	26-61	.426	10-27	.370	12-16	.750	12-30	42	19	13	14	6	2	33-41	74
at (rv/rv) SDSU	H	28-58	.483	9-24	.375	23-30	.767	12-22	34	19	20	18	11	3	47-41	88
Long Beach State	11/14	27-54	.500	7-17	.412	15-20	.750	3-21	24	25	10	18	12	4	39-37	76
(rv/rv) SDSU	N	29-56	.518	6-14	.429	15-23	.652	13-27	40	14	19	9	5	7	34-45	79
vs. (rv/rv) Saint Mary's	11/17	21-61	.344	6-24	.250	6-14	.429	16-17	33	17	10	10	3	3	33-21	54
(rv/rv) SDSU	N	30-69	.435	9-22	.409	31-41	.756	17-25	42	19	19	8	10	4	43-42-15	100
vs. Washington	11/19	36-68	.529	7-23	.304	18-21	.857	8-27	35	27	27	13	7	2	40-45-12	97
(rv/rv) SDSU	N	20-57	.351	5-19	.263	31-37	.838	7-31	38	15	7	5	8	1	39-24-13	76
vs. California	11/25	23-72	.319	9-38	.237	12-18	.667	21-31	52	26	7	14	3	1	34-29-4	67
at (rv/rv) SDSU	H	26-57	.456	8-25	.320	11-16	.688	12-33	45	15	17	14	8	3	41-30	71
Point Loma Nazarene	11/27	17-58	.293	9-33	.273	8-9	.889	9-22	31	17	11	12	6	3	26-25	51
(rv/rv) SDSU	A	26-63	.413	8-21	.381	3-4	.750	14-29	43	11	15	10	2	4	30-33	63
at UC San Diego	12/1	23-58	.397	10-29	.345	6-7	.857	5-23	28	10	12	4	5	4	31-31	62
(25/rv) SDSU	A	25-62	.403	8-25	.320	15-24	.625	13-19	32	22	10	6	10	1	28-45	73
at Grand Canyon	12/5	24-50	.480	8-25	.320	23-31	.742	10-30	40	21	13	13	6	5	35-44	79
at (25/rv) SDSU	H	18-47	.383	8-20	.400	19-22	.864	5-26	31	20	11	13	6	3	33-30	63
UC Irvine	12/9	23-57	.404	7-21	.333	9-15	.600	10-24	34	19	9	12	6	1	24-38	62
at (rv/rv) SDSU	H	33-72	.458	7-23	.304	18-20	.900	19-31	50	14	12	13	8	4	52-39	91
Saint Katherine	12/19	19-58	.328	10-28	.357	9-9	1.000	5-20	25	16	10	18	4	2	22-35	57
at (rv/rv) SDSU	H	27-60	.450	8-27	.296	12-19	.632	8-25	33	20	14	7	9	3	34-40	74
Stanford	12/21	20-49	.408	3-20	.150	17-19	.895	6-26	32	17	11	16	3	2	32-24	60
(rv/rv) SDSU	A	32-64	.500	8-25	.320	12-16	.750	8-25	33	17	9	11	5	3	38-46	84
at (13/16) Gonzaga	12/29	25-59	.424	5-19	.263	19-25	.760	11-24	35	13	14	13	7	2	37-37	74
at (rv/rv) SDSU	H	30-57	.526	5-22	.227	9-12	.750	8-31	39	13	13	12	4	6	39-35	74
Fresno State	1/3	19-55	.345	4-15	.267	5-15	.333	9-19	28	17	7	12	4	1	26-21	47

### **INDIVIDUAL GAME-BY-GAME (POINTS/REBOUNDS/ASSISTS)**

	0	2	3	4	5	8	10	11	12	13	14 D	21 Miles	24	25 Elijah	32	40 Miles	42
Opponent	Magoon Gwath	Cade Alger	Micah Parrish	Jay Pal	Lamont Butler	Cam Lawin	BJ Davis	Demarshay Johnson Jr.	Darrion Trammell	Jaedon LeDee	Reese Waters	Byrd	Ryan Schwarz	Saunders	Desai Lopez	Heide	Ryan Radd
CAL STATE FULLERTON	INJ	INJ	17/6/3	3/1/1	8/4/7	0/0/1	0/0/0	0/2/0	INJ	27/10/1	15/3/3	1/3/2	0/0/0	9/5/1	DNP	3/5/0	DNP
at Brigham Young	DNT	DNT	5/6/1	2/2/1	9/0/3	DNP	0/0/0	INJ	7/1/0	21/7/1	15/4/2	INJ	DNP	6/4/2	DNT	0/1/0	DNT
LONG BEACH STATE	INJ	INJ	13/5/2	2/2/3	14/2/4	DNP	0/0/0	INJ	4/2/6	27/11/2	15/2/1	INJ	INJ	11/6/0	DNP	2/2/2	DNP
#vs. Saint Mary's	DNT	0/0/0	11/5/4	2/2/0	8/3/3	0/0/0	0/0/0	INJ	4/2/4	25/8/2	19/4/2	2/2/4	DNT	4/5/0	DNT	4/4/0	DNT
#vs. Washington	DNT	DNP	15/1/3	5/1/1	7/3/4	DNP	DNP	INJ	3/3/4	34/17/3	13/0/2	5/2/1	DNT	16/8/1	DNT	2/2/0	DNT
^vs. California	INJ	DNP	8/3/1	2/3/0	1/4/1	DNP	DNP	DNP	9/3/1	19/7/2	24/7/0	4/3/0	INJ	7/5/2	DNT	2/0/0	DNT
POINT LOMA NAZARENE	INJ	0/0/0	5/5/4	6/3/1	10/3/3	0/0/0	2/0/0	0/1/0	8/3/5	15/13/0	14/4/2	3/1/0	INJ	4/4/2	0/0/0	4/1/0	DNP
at UC San Diego	INJ	DNP	15/10/1	0/2/0	10/2/5	DNP	DNP	DNP	4/3/5	13/10/2	4/4/0	INJ	DNP	13/5/1	DNP	4/1/1	DNP
at Grand Canyon	INJ	DNT	10/3/1	2/2/1	6/1/6	DNP	DNP	0/2/0	11/1/1	24/10/0	11/4/1	2/3/0	DNP	5/2/0	DNT	2/1/0	DNT
UC IRVINE	INJ	INJ	14/5/3	15/4/2	2/1/2	DNP	DNP	2/0/1	10/2/1	INJ	11/12/1	2/0/0	DNP	7/4/2	DNP	0/3/0	DNP
SAINT KATHERINE	INJ	2/2/1	7/2/1	10/3/0	6/1/3	6/0/0	5/2/1	2/8/0	10/0/0	17/6/0	15/1/2	3/6/1	0/1/0	4/3/3	0/1/0	4/9/0	DNP
STANFORD	INJ	DNP	10/5/3	6/2/0	18/0/4	DNP	DNP	0/0/0	6/1/2	16/4/2	8/3/3	8/2/0	DNP	2/5/0	DNP	0/7/0	DNP
at Gonzaga	INJ	DNP	2/1/1	4/4/0	4/2/1	DNP	DNP	DNP	17/1/1	20/7/3	22/5/2	9/4/0	DNP	4/5/1	DNT	2/2/0	DNT
*FRESNO STATE	INJ	0/0/0	11/7/2	6/6/2	11/1/4	0/1/0	1/2/0	0/0/0	9/4/0	21/1/2	0/2/0	3/2/2	0/0/0	7/4/1	DNP	5/4/0	DNP
<u>*UNLV</u>																	
*at San Jose State																	
*at New Mexico																	
*NEVADA																	
*at Boise State																	
*WYOMING																	
*at Colorado State																	
*UTAH STATE																	
*at Air Force																	
*at Nevada																	
*COLORADO STATE																	
*NEW MEXICO																	
*at Utah State																	
*at Fresno State																	
*SAN JOSE STATE																	
<u>*at UNLV</u>																	
*BOISE STATE																	
+vs. (MWC-QF)																	
+vs. MWC-SF)																	
+vs. (MWC-CH)																	

Red indicates players started. CD – Did Not Play-Coach's Decision. DND - Did Not Dress. DNT - Did Not Travel. INJ – Did Not Play-Injured. SUSP - Suspension. Caps denotes home game. # - Continental Tires Main Event (T-Mobile Arena; Las Vegas, Nev.). ^ - SoCal Showcase (The Pavillion; San Juan Capistrano, Calif.). \* - Mountain West Game. + - Mountain West Men's Basketball Championship (Thomas & Mack Center; Las Vegas, Nevada).

### **STARTING LINEUPS**

F	F	G	G	G	W-L	<b>Record As SDSU Starter</b>	Season	Career*
LeDee	Saunders	Waters	Parrish	Butler	10-2	Lamont Butler	12-2	63-16
LeDee	Saunders	Trammell	Parrish	Butler	1-0	Miles Heide	1-0	1-0
Pal	Saunders	Waters	Parrish	Butler	1-0	Jaedon LeDee	11-2	12-2
						Micah Parrish	12-2	13-2

Elijah Saunders

Darrion Trammell

**Reese Waters** 

\* - Aztec career

12-2

1-0

11-2

12-2

31-8

11-2

## **INDIVIDUAL SUPERLATIVES**

Category	San Diego State	Opponent
Points Scored	34, Jaedon LeDee vs. Washington (11-19-23)	23 - 3x; last: Maur Tablada, Saint Katherine (12-19-23)
Field Goals	10 - 2x; last: Jaedon LeDee vs. Washington (11-19-23)	9 - 2x; last: Jaylon Tyson, California (11-25-23)
Field Goals Attempted	20, Jaedon LeDee vs. Washington (11-19-23)	21, Jaylon Tyson, California (11-25-23)
Highest FG Percentage (min. 5 made)	.833 (5-of-6), Elijah Saunders at UC San Diego (12-1-23)	.667 (6-of-9), Maxime Raynaud, Stanford (12-21-23)
Highest FG Percentage (min. 10 made)	.588 (10-17), Jaedon LeDee vs. Saint Mary's (11-17-23)	
3-Point Field Goals Made	5, Micah Parrish vs. Cal State Fullerton (11-6-23)	5 -2x; last Maur Tablada, Saint Katherince (12-19-23)
3-Point Field Goals Attempted	7 - 2x; last: Darrion Trammell at Gonzaga (12-29-23)	11, Moses Wood, Washington (11-19-23)
3-Point Field Goal Percentage (min. 4 made)	.833 (5-of-6), Micah Parrish vs. Cal State Fullerton (11-6-23)	.714 (5-of-7), Luke Smith, Point Loma Nazarene (11-27-23)
3-Point Field Goal Percentage (min. 5 made)	.833 (5-of-6), Micah Parrish vs. Cal State Fullerton (11-6-23)	.714 (5-of-7), Luke Smith, Point Loma Nazarene (11-27-23)
Free Throws	14, Jaedon LeDee vs. Washington (11-19-23)	9, Ray Harrison, Grand Canyon (12-5-23)
Free Throws Attempted	18, Jaedon LeDee vs. Washington (11-19-23)	10, Ray Harrison, Grand Canyon (12-5-23)
Free Throw Percentage (min. 7 made)	1.000 (10-of-10) - 2x; last: Reese Waters vs. California (11-25-23)	.900 (9-of-10) Ray Harrison, Grand Canyon (12-5-23)
Free Throw Percentage (min. 10 made)	1.000 (10-of-10) - 2x; last: Reese Waters vs. California (11-25-23)	
Offensive Rebounds	9, Jaedon LeDee vs. Washington (11-19-23)	8, Fardaws Aimaq, California (11-25-23)
Defensive Rebounds	12, Reese Waters vs. UC Irvine (12-9-23)	10, Fardaws Aimaq, California (11-25-23)
Total Rebounds	17, Jaedon LeDee vs. Washington (11-19-23)	18, Fardaws Aimaq, California (11-25-23)
Assists	7, Lamont Butler vs. Cal State Fullerton (11-6-23)	13, Paul Mulcahy, Washington (11-19-23)
Blocked Shots	4, Elijah Saunders vs. Saint Mary's (11-17-23)	2 - 6x; last: Tyon Grant-Foster, Grand Canyon (12-5-23)
Steals	5, Lamont Butler vs. Washington (11-19-23)	4 - 3x; last: Derin Saran, UC Irvine (12-9-23)
Minutes Played	42:22, Jaedon LeDee vs. California (11-25-23)	42:28, Sahvir Wheeler, Washington (11-19-23)

### TEAM SUPERLATIVES

		( - to	One of the liter	0
SDSU High	SDSU Low	Category	Opponent High	Opponent Low
100, vs. Washington (11-19-23)	63 - 2x; last: vs. UC Irvine (12-9-23)	Points Scored	97, Washington (11-19-23)	47, Fresno State (1-3-24)
33, vs. Saint Katherine (12-19-23)	18, vs. UC Irvine (12-9-23)	Field Goals	36, Washington (11-19-23)	17, Point Loma Nazarene (11-27-23)
72, vs. Saint Katherine (12-19-23)	47, vs. UC Irvine (12-9-23)	Field Goals Attempted	72, California (11-25-23)	49, Stanford (12-21-23)
.526, vs. Fresno State (1-3-24)	.351, vs. California (11-25-23)	FG Percentage	.529, Washington (11-19-23)	.293, Point Loma Nazarene (11-27-23)
9 - 3x; last: vs. Washington (11-19-23)	5 - 3x; last: vs. Fresno State (1-3-24)	3-Point Field Goals Made	10 - 3x; last: Saint Katherine (12-19-23)	3, Stanford (12-21-23)
31, vs. Cal State Fullerton (11-6-23)	14, vs. Saint Mary's (11-17-23)	3-Point Field Goals Attempted	38, California (11-25-23)	15, Fresno State (1-3-24)
.429, vs. Saint Mary's (11-17-23)	.227, vs. Fresno State (1-3-24)	<b>3-Point Field Goal Percentage</b>	.412, Long Beach State (11-14-23)	.150, Stanford (12-21-23)
31 - 2x; last: vs. California (11-25-23)	3, at UC San Diego (12-1-23)	Free Throws Made	23, Grand Canyon (12-5-23)	5, Fresno State (1-3-24)
41, vs. Washington (11-19-23)	4, at UC San Diego (12-1-23)	Free Throws Attempted	31, Grand Canyon (12-5-23)	7, UC San Diego (12-1-23)
.900, vs. Saint Katherine (12-19-23)	.615, at Brigham Young (11-10-23)	Free Throw Percentage	1.000, Saint Katherine (12-19-23)	.333, Fresno State (1-3-24)
19, vs. Saint Katherine (12-19-23)	5, vs. UC Irvine (12-9-23)	Offensive Rebounds	21, California (11-25-23)	3, Long Beach State (11-14-23)
33, vs. Point Loma Nazarene (11-27-23)	22, vs. Long Beach State (11-14-23)	Defensive Rebounds	31, California (11-25-23)	17, Saint Mary's (11-17-23)
50, vs. Saint Katherine (12-19-23)	31, vs. UC Irvine (12-9-23)	Total Rebounds	52, California (11-25-23)	24, Long Beach State (11-14-23)
22, at Grand Canyon (12-5-23)	11, at UC San Diego (12-1-23)	Fouls	27, Washington (11-19-23)	10, UC San Diego (12-1-23)
1 - 2x; last: at Grand Canyon (12-5-23)	0 - 11x; last: vs. Fresno State (1-3-24)	Fouled Out	2 - 2x; last: Washington (11-19-23)	0 - 8x; last: Gonzaga (12-29-23)
20, vs. Long Beach State (11-14-23)	7, vs. California (11-25-23)	Assists	27, Washington (11-19-23)	7 - 2x; last: Fresno State (1-3-24)
18, vs. Long Beach State (11-14-23)	5, vs. California (11-25-23)	Turnovers	18 - 3x; last: Saint Katherine (12-19-23)	4, UC San Diego (12-1-23)
7, vs. Saint Mary's (11-17-23)	1 - 2x; last: at Grand Canyon (12-5-23)	Blocked Shots	5, Grand Canyon (12-5-23)	1 - 3x; last: Fresno State (1-3-24)
12, vs. Cal State Fullerton (11-6-23)	2, at UC San Diego (12-1-23)	Steals	12, Long Beach State (11-14-23)	3 - 3x; last: Stanford (12-21-23)
			• •	
52 (1st), vs. Saint Katherine (12-19-23)	24 (1st), vs. California (11-25-23)	Points/Half	45 (2nd), Washington (11-19-23)	21 - 2x: last: (2nd), Fresno State (1-3-24)
.594, vs. Saint Mary's (11-17-23)	.222 (2nd), vs. California (11-25-23)	FG Percentage/Half	.600 (2nd), Grand Canyon (12-5-23)	.241 (1st), Point Loma Nazarene (11-27-23)
5, vs. Long Beach State (11-14-23)	2 - 2x; last: vs. California (11-25-23)	Double-Figure Scorers	5 - 2x; last: Washington (11-19-23)	1, Fresno State (1-3-24)
+25, vs. Saint Katherine (12-19-23)	-14, vs. California (11-25-23)	Rebound Margin	+14, California (11-25-23)	-25, Saint Katherine (12-19-23)
+30, vs. Saint Katherine (12-19-23)	-7, at Grand Canyon (12-5-23)	Halftime Scoring Margin	7, Grand Canyon (12-5-23)	-30, Saint Katherine (12-19-23)

## **BIGGEST LEADS/TIME IN LEAD/SPECIALTY STATISTICS**

				SDSU Big	Opp Big			SDSU in	Opp in		Pa	lint	Off	TOs	2nd	Ch.	Be	ench
Date	Opponent	SI	DSU Result	Lead	Lead	Ties	LC	Lead	Lead	Tied	SD	Орр	SD	Орр	SD	Орр	SD	Орр
Nov. 6	CAL STATE FULLERTON	W	83-57	27	0	1	0	<mark>!</mark> 39:18	0:00	0:42	36	30	22	16	7	12	7	17
Nov. 10	at Brigham Young	L	65-74	7	11	6	9	16:49	20:07	3:04	22	26	10	11	8	6	9	42
Nov. 14	LONG BEACH STATE	W	88-76	16	0	1	0	<mark>!</mark> 38:19	0:00	1:41	38	34	19	20	13	5	8	27
Nov. 17	#vs. Saint Mary's	W	79-54	28	6	6	8	22:38	14:01	3:21	44	30	11	11	12	11	12	11
Nov. 19	#vs. Washington	W	ot-100-97	12	7	11	13	22:45	15:46	6:29	28	46	22	13	17	12	15	17
Nov. 25	^vs. California	W	ot-76-67	12	5	7	5	35:34	2:58	6:28	14	26	15	8	7	8	17	11
Nov. 27	POINT LOMA NAZARENE	W	71-51	26	4	0	1	<mark>!</mark> 35:30	3:06	1:24	36	14	14	4	4	5	23	8
Dec. 1	at UC San Diego	W	63-62	2	14	6	3	0:28	35:38	3:54	32	18	10	13	13	0	8	10
Dec. 5	at Grand Canyon	L	73-79	3	13	7	10	4:17	32:58	2:45	20	26	11	5	9	16	17	3
Dec. 9	UC IRVINE	W	63-62	16	6	4	5	24:05	13:10	2:45	18	30	10	13	9	20	29	26
Dec. 19	SAINT KATHERINE	W	91-57	37	7	1	1	34:15	4:34	1:11	46	12	33	2	19	2	42	4
Dec. 21	STANFORD	W	74-60	15	5	9	10	22:52	11:16	5:52	32	28	15	6	10	4	20	10
Dec. 29	at Gonzaga	W	84-74	15	8	8	6	<b>24</b> :11	12:49	3:00	40	36	21	19	10	11	32	11
Jan. 3	*FRESNO STATE	W	74-47	31	2	0	3	38:33	0:39	0:48	38	30	18	12	9	9	24	15

Caps denotes home game. ! - Game in which San Diego State never trailed in the second half. D - Game what was played during the day (tip prior to 5 p.m. local time). # - Continental Tire Main Event (T-Mobile Arena; Las Vegas, Nev.). ^ - SoCal Showcase (The Pavillion; San Juan Capistrano, Calif.). \* – Mountain West Game. + - Mountain West Men's Basketball Championship (Thomas & Mack Center; Las Vegas, Nevada).

## LARGEST SAN DIEGO STATE RUNS (runs of at least 10-0)

					SDSU First	Opponent	SDSU	SDSU	SDSU	Opp.	Opp.	Opp.	San Diego State
Date	Opponent	Run	H Tim	e Elapsed	Scored	Scored	FGM-A	3FG-A	FTM-A	FGM-A	3FG-A	FTM-A	Points By:
Nov. 6	CAL STATE FULLERTON	14-0	1 st	4:42	19:18	14:36	5-8	2-4	2-3	0-9	0-5	0-0	LeDee 6, Saunders, 5, Waters 3
Nov 14	LONG BEACH STATE	10-0	1 st	1:56	12:14	10:18	4-4	2-2	0-1	0-2	0-0	0-0	Butler 5, Parrish 3, Pal 2
Nov. 17	#vs. Saint Mary's	11-0	2nd	3:28	16:38	13:10	4-5	1-1	2-2	0-4	0-3	0-1	LeDee 8, Waters 3
		14-0	2nd	3:47	6:49	3:02	5-5	1-1	0-0	0-7	0-4	0-0	LeDee 5, Trammell 3, Butler 2, Saunders 2, Waters 2
Nov. 27	POINT LOMA NAZARENE	14-0	1 st	3:59	17:35	13:36	6-7	4-4	0-0	0-6	0-5	0-0	Waters 8, LeDee 5, Butler 3
		10-0	2nd	6:22	11:29	5:07	4-11	4-7	0-0	0-10	0-5	0-0	Trammell 5, Waters 3, Butler 2
Dec. 1	at UC San Diego	13-0	2nd	5:13	6:57	1:46	5-7	2-3	1-1	0-8	0-4	0-0	Butler 8, Parrish 3, LeDee 2
Dec. 9	UC IRVINE	11-0	1st/2nd	4:26	1:27/1st	17:01/2nd	3-6	1-2	2-2	0-8	0-5	0-0	Saunders 7, Johnson Jr. 2, Trammell 2
Dec. 19	SAINT KATHERINE	20-0	1 st	6:54	11:22	4:28	9-18	2-6	0-0	0-9	0-6	0-0	Waters 8, Heide 4, Pal 4, LeDee 2, Saunders 2
		12-0	1st/2nd	5:01	3:10/1st	18:09/2nd	3-6	0-1	6-7	0-5	0-1	0-0	Waters 4, Butler 2, Pal 2, Saunders 2, Trammell 2
Dec. 21	STANFORD	11-0	2nd	4:16	18:37	14:21	5-8	0-2	1-2	0-5	0-3	0-0	LeDee 5, Waters 4, Butler 2
Dec. 29	at Gonzaga	10-0	1 st	2:17	13:22	11:05	3-4	2-2	2-2	0-2	0-1	0-0	Trammell 6, LeDee 2, Parrish 2
		11-0	1st/2nd	2:55	1:25/1st	18:30/2nd	5-7	1-3	0-0	0-4	0-2	0-0	Butler 4, Trammell 3, Saunders 2, Waters 2
Jan. 3	*FRESNO STATE	12-0	2nd	3:50	18:08	14:18	5-5	1-1	1-1	0-6	0-2	0-0	Butler 7, LeDee 5

Caps denotes home game. D - Game what was played during the day. # - Continental Tires Main Event (T-Mobile Arena; Las Vegas, Nev.). ^ - SoCal Showcase (The Pavillion; San Juan Capistrano, Calif.). \* – Mountain West Game. + - Mountain West Men's Basketball Championship (Thomas & Mack Center; Las Vegas, Nevada).

## LARGEST LEADS/DEFICITS

LEADS AND DEFICITS	SEASON	MOUNTAIN WEST GAME
SDSU Biggest Halftime Lead	30, vs. Saint Katherine (12-19-23)	13, vs. Fresno State (1-3-24)
SDSU Biggest Halftime Lead Lost	9, vs. UC Irvine (12-9-23)	
SDSU Biggest Halftime Lead Lost in a Loss		
SDSU Biggest Halftime Deficit	7, at Grand Canyon (12-5-23)	
SDSU Biggest Halftime Deficit Overcome	7, at Grand Canyon (12-5-23)	
SDSU Biggest Halftime Deficit Overcome for Victory	1, at UC San Diego (12-1-23)	
SDSU Biggest Lead	37, vs. Saint Katherine (12-19-23)	31, vs. Fresno State (1-3-24)
SDSU Biggest Lead Lost	16, vs. UC Irvine (12-9-23)	
SDSU Biggest Lead Lost in a Loss	7, at Brigham young (11-10-23)	
SDSU Biggest Deficit	14, at UC San Diego (12-1-23)	
SDSU Biggest Deficit Overcome	14, at UC San Diego (12-1-23)	
SDSU Biggest Deficit Overcome in a Victory	14, at UC San Diego (12-1-23)	

# **MISCELLANEOUS STATISTICS**

2

23

22

4

1

2

3

3

3

2

23

1

32

29

51

3

71

27

	SDSU Team	Leader		Games With					Double-Doubles-	
SEASON	Points	Rebounds	Assists	10+ Pts	20+Pts	30+Pts	10+Rebs	10+Ast	Point/Reb.	Point/Ast.
ALGER, Cade										
BUTLER, Lamont	1		8	5						
BYRD, Miles			1							
DAVIS, BJ										
GWATH, Magoon										
HEIDE, Miles		2								
JOHNSON JR., Demarshay										
LAWIN, Cam										
LEDEE, Jaedon	9	10	2	13	8	1	6		6	
PAL, Jay	1			2						
PARRISH, Micah	1	2	2	9			1		1	
RAAD, Ryan										
SAUNDERS, Elijah			2	3						
SCHWARZ, Ryan										
TRAMMELL, Darrion			5	4						
WATERS, Reese	2	2		11	2		1		1	
	SDSU/Team	Leader		Games With					Double-Doubles-	
CAREER	Points	Rebounds	Assists	10+ Pts	20+Pts	30+Pts	10+Rebs	10+Ast	Point/Reb.	Point/Ast.
ALGER, Cade										
BUTLER, Lamont	7		30	31	1					
BYRD, Miles			1							
DAVIS, BJ										

11

3

3

26

3

5

### **SEASON BESTS**

GWATH, Magoon HEIDE, Miles

PAL, Jay

PARRISH, Micah

SCHWARZ, Ryan TRAMMELL, Darrion

WATERS, Reese

RAAD, Ryan SAUNDERS, Elijah

JOHNSON JR., Demarshay LAWIN, Cam LEDEE, Jaedon

DUNKS	Season	Gm. High
Jaedon LeDee	9	2
Elijah Saunders		2
Lamont Butler	5	2
Miles Heide		2
Jay Pal		1
Micah Parrish	2	2
Reese Waters		ī
Miles Byrd	1	1
Demarshay Johnson Jr.	1	i
TOTAL	33	2

14

10

3

6

6

#### **TOP SCORING PERFORMANCES**

TOF SCORING FERFORMANCES	
Jaedon LeDee vs. Washington (11-19-23)	
Jaedon LeDee vs. Long Beach State (11-14-23)	27
Jaedon LeDee vs. Cal Štate Fullerton (11-6-23)	
Jaedon LeDee vs. Saint Mary's (11-17-23)	25
Jaedon LeDee at Grand Canyon (12-5-23)	
Reeese Waters vs. California (11-25-23)	
Reese Waters at Gonzaga (12-29-23)	
Jaedon LeDee vs. *Fresno State (1-3-24)	
Jaedon LeDee at Brigham Young (11-10-23)	21
Jaedon LeDee at Gonzaga (12-29-23)	20
Jaedon LeDee vs. California (11-25-23)	
Reese Waters vs. Saint Mary's (11-17-23)	19
Lamont Butler vs. Stanford (12-21-23)	18
Darrion Trammell at Gonzaga (12-29-23)	17
Jaedon LeDee vs. Saint Katherine (12-19-23)	17

	Micah Parrish vs. Cal State Fullerton (11-6-23) Jaedon LeDee vs. Stanford (12-21-23) Elijah Saunders vs. Washington (11-19-23)	16
	TOP REBOUNDING PERFORMANCES	
	Jaedon LeDee vs. Washington (11-19-23)	17
	Jaedon LeDee vs. Point Loma Nazarene (11-27-23)	13
	Reese Wateres vs. UC Irvine (12-9-23)	12
	Jaedon LeDee vs. Long Beach State (11-14-23)	11
	Jaedon LeDee at Grand Canyon (12-5-23)	
	Jaedon LeDee at UC San Diego (12-1-23)	10
	Micah Parrish at UC San Diego (12-1-23)	10
	Jaedon LeDee vs. Cal State Fullerton (11-6-23)	10
	Miles Heide vs. Saint Katherine (12-19-23)	
	Demarshay Johnson Jr. vs. Saint Katherine (12-19-23)	8
	Elijah Saunders vs. Washington (11-19-23)	8
	Jaedon LeDee vs. Saint Mary's (11-17-23)	8
	TOP ASSISTS PERFORMANCES	
	Lamont Butler vs. Cal State Fullerton (11-6-23)	
	Lamont Butler at Grand Canyon (12-5-23)	6
I	Darrion Trammell vs. Long Beach State (11-14-23)	
I	Lamont Butler at UC San Diego (12-1-23)	5
I	Darrion Trammell at UC San Diego (12-1-23)	5

Darrion Trammell vs. Point Loma Nazarene (11-27-23)..

**TOP 3-POINT FG PERFORMANCES** 

Micah Parrish vs. Cal State Fullerton (11-6-23)

#### Reese Waters at Gonzaga (12-29-23). Darrion Trammell at Gonzaga (12-29-23) Lamont Butler vs. Stanford (12-21-23). Reese Waters vs. Saint Katherine (12-19-23). Elijah Saunders at UC San Diego (12-1-23).... Elijah Saunders vs. Washington (11-19-23) ... Reese Waters vs. Point Loma Nazarene (11-27-23) Reese Waters vs. Saint Mary's (11-17-23). Reese Waters vs. Long Beach State (11-14-23).

8

7

5

#### TOP STEALS PERFORMANCES

Lamont Butler vs. Washington (11-19-23)	5
Lamont Butler vs. Stanford (12-21-23)	4
Micah Parrish at Grand Canyon (12-5-23)	4
Micah Parrish vs. Cal State Fullerton (11-6-23)	4
Elijah Saunders at Brigham Young (11-10-23)	
Darrion Trammell vs. Point Loma Nazarene (11-27-23)	
Miles Heide vs. Long Beach State (11-14-23)	
Jaedon LeDee vs. Long Beach State (11-14-23)	

#### GAMES MISSED

. 5

5

10

8

6

JAMIES MISSED	
14 Nagoon Gwath	ł
van Schwarz	5
, Jemarshay Johnson Jr4	ł
ade Alaer 5	5
Ailes Byrd	3
arrion Trammell	

\* - conference game. ^ - conference tournament game. red - career high

## **SEASON/CAREER HIGHS**

#### #2 • CADE ALGER

	Season	Career
Points	2 vs. Saint Katherine, 12-19-23	6 vs. Wyoming*, 1-30-21
Rebounds	2 vs. Saint Katherine, 12-19-23	2 - 3x; last: vs. Saint Katherine, 12-19-23
Assists	1 vs. Saint Katherine, 12-19-23	1 vs. Saint Katherine, 12-19-23
Steals		1 - 2x; last: vs. Long Beach State, 11-30-21
Blocked Shots		1 vs. UNLV*, 1-24-22
Minutes	7:50 vs. Saint Katherine, 12-19-23	7:50 vs. Saint Katherine, 12-19-23
10+ Scoring Games		

#### #3 • MICAH PARRISH (+ - at Oakland)

	Season	Career
Points	17 vs. Cal State Fullerton, 11-6-23	20 - 3x; last Wright State+, 3-3-22
Rebounds	10 at UC San Diego, 12-1-23	12 - 3x; last: at West Virginia+, 11-9-21
Assists	4 - 2x; last: vs. PLNU, 11-27-23	4 - 7x; last: vs. PLNU, 11-27-23
Steals	4 - 3x; last: at Grand Canyon, 12-5-23	4 - 10x; last: at Grand Canyon, 12-5-23
Blocked Shots	2 vs. Long Beach State, 11-14-23	2 - 8x; last: vs. Long Beach State, 11-14-23
Minutes	37:11, vs. Washington, 11-19-23	48:09 at Milwaukee+, 2-20-21
20+ Scoring Games		3 times (1-2)
10+ Scoring Games	9 times (8-1)	51 times (32-19)
10+ Rebounding Games	1 time (1-0)	6 times (1-5)
Double Doubles	1 time (1-0)	5 times (1-4)

#### **#4 • JAY PAL** (+- at Campbell. ^ - at Jacksonville State)

	Season	Career
Points	15 vs. UC Irvine, 12-9-23	26 vs. UNC Ashville+, 3-5-23
Rebounds	6 vs. Fresno State*, 1-3-24	12 at Radford+, 2-25-23
Assists	3 vs. Long Beach State, 11-14-23	5 vs. Tennessee State^, 1-14-21
Steals	1 at Brigham Young, 11-10-23	4 vs. Jacksonville+, 11-23-22
Blocked Shots	2 - 3x; last: vs. Fresno State*, 1-3-24	4 - 2x: last: vs. Jacksonville+, 11-23-22
Minutes	26:07 at Gonzaga, 12-29-23	41 vs. Charleston Southern+, 1-21-23
20+ Scoring Games		3 times (2-1)
10+ Scoring Games	2 times (2-0)	29 times (16-13)
10+ Rebounding Games		8 times (4-4)
Double Doubles		7 times (3-4)

#### **#5 • LAMONT BUTLER**

	Season	Career
Points	18 vs. Stanford, 12-21-23	23 at Wyoming*, 1-7-23
Rebounds	4 - 2x; last: vs. California, 11-25-23	7 vs. UNLV*, 2-11-23
Assists	7 vs. Cal State Fullerton, 11-6-23	7 - 2x; last: vs. Cal State Fullerton, 11-6-23
Steals	5 vs. Washington, 11-19-23	6 vs. Brigham Young, 11-11-22
Blocked Shots	1 - 3x; last: vs. Washington, 11-19-23	1 - 11x; last: vs. Long Beach State, 11-14-23
Minutes	33:54 vs. Long Beach State, 11-14-23	36:12 at Utah State*, 2-8-23
20+ Scoring Games	-	1 time (1-0)
10+ Scoring Games	5 times (5-0)	31 times (26-5)

#### #8 • CAM LAWIN

	Season	Career
Points	6 vs. Saint Katherine, 12-19-23	6 vs. Saint Katherine, 12-19-23
Rebounds	1 vs. Fresno State*, 1-3-24	1 vs. Fresno State*, 1-3-24
Assists	1 vs. Cal State Fullerton, 11-6-23	1 vs. Cal State Fullerton, 11-6-23
Steals		
Blocked Shots		
Minutes	6:29 vs. Saint Katherine, 12-19-23	6:29 vs. Saint Katherine, 12-19-23
10+ Scoring Games		

#### #10 • BJ DAVIS

	Season	Career
Points	5 vs. Saint Katherine, 12-19-23	5 vs. Saint Katherine, 12-19-23
Rebounds	2 - 2x; last: vs. Fresno State*, 1-3-24	2 - 2x; last: vs. Fresno State*, 1-3-24
Assists	1 vs. Saint Katherine, 12-19-23	1 vs. Saint Katherine, 12-19-23
Steals	2 vs. Point Loma Nazarene, 11-27-23	2 vs. Point Loma Nazarene, 11-27-23
Blocked Shots	1 vs. Fresno State*, 1-3-24	1 vs. Fresno State*, 1-3-24
Minutes	13:38 vs. Cal State Fullerton, 11-6-23	13:38 vs. Cal State Fullerton, 11-6-23
10+ Scoring Games		

#### #11 • DEMARSHAY JOHNSON JR.

	Season	Career
Points	2 - 2x; last: vs. Saint Katherine, 12-19-23	8 vs. Occidental, 12-2-22
Rebounds	8 vs. Saint Katherine, 12-19-23	8 vs. Saint Katherine, 12-19-23
Assists	1 vs. UC Irvine, 12-9-23	1 - 2x; last: vs. UC Irvine, 12-9-23
Steals	2 vs. Saint Katherine, 12-19-23	2 vs. Saint Katherine, 12-19-23
Blocked Shots	2 vs. Saint Katherine, 12-19-23	2 vs. Saint Katherine, 12-19-23
Minutes	16:39 vs. UC Irvine, 12-9-23	16:39 vs. UC Irvine, 12-9-23
10+ Scoring Games		

#### #12 • DARRION TRAMMELL (+ - at Seattle U)

	Season	Career
Points	17 at Gonzaga, 12-29-23	39 vs. Abilene Christian+, 3-11-22
Rebounds	4 vs. Fresno State*, 1-3-24	8 vs. Utah Valley+, 1-12-22
Assists	6 vs. Long Beach State, 11-14-23	13 vs. Portland+, 12-30-20
Steals	3 vs. Point Loma Nazarene, 11-27-23	6 - 3x; last: at Stanford, 11-15-22
Blocked Shots	1 at Gonzaga, 12-29-23	2 - 2x; last: vs. UNLV*, 2-11-23
Minutes	33:54 vs. Long Beach State, 11-14-23	41 at Cal Baptist+, 1-17-22
30+ Scoring Games	-	5 times (2-3)
20+ Scoring Games		26 times (15-11)
10+ Scoring Games	4 times (3-1)	71 times (49-22)
10+ Assist Games		1 time (1-0)
Double Doubles		1 time (1-0)

#### **#13 • JAEDON LeDEE** (+- at Ohio State)

	Season	Career
Points	34 vs. Washington, 11-19-23	34 vs. Washington, 11-19-23
Rebounds	17 vs. Washington, 11-19-23	17 vs. Washington, 11-19-23
Assists	3 - 2x; last: at Gonzaga, 12-29-23	3 - 5x; last: at Gonzaga, 12-29-23
Steals	3 vs. Long Beach State, 11-14-23	3 - 3x; last: vs. Long Beach State, 11-14-23
Blocked Shots	2 at UC San Diego, 12-1-23	4 vs. Purdue Fort Wayne+, 11-11-18
Minutes	42:22 vs. California, 11-25-23	40:56 vs. Washington, 11-19-23
30+ Scoring Games	1 time (1-0)	1 time (1-0)
20+ Scoring Games	8 times (6-2)	11 times (8-3)
10+ Scoring Games	13 times (11-2)	32 times (26-6)
10+ Rebounding Games	6 times (5-1)	10 times (9-1)
Double Doubles	6 times (5-1)	8 times (7-1)

#### #14 • REESE WATERS (+- at Southern California)

	Season	Career
Points	24 vs. California, 11-25-23	24 vs. California, 11-25-23
Rebounds	12 vs. UC Irvine, 12-9-23	12 vs. UC Irvine, 12-9-23
Assists	3 - 2x; last: vs. Stanford, 12-21-23	4 - 2x; last: vs. Utah+, 1-14-23
Steals	2 - 4x; last: at Gonzaga, 12-29-23	3 - 2x; last: at Washington State+, 12-4-21
Blocked Shots	2 at Brigham Young, 11-10-23	2 - 5x; last: at Brigham Young, 11-10-23
Minutes	39:55 vs. California, 11-25-23	40 vs. Tennessee+, 11-24-22
20+ Scoring Games	2 time (2-0)	3 times (3-0)
10+ Scoring Games	11 times (9-2)	27 times (20-7)
10+ Rebounding Games	1 time (1-0)	1 time (1-0)
Double Doubles	1 time (1-0)	1 time (1-0)

#### #21 • MILES BYRD

	Season	Career
Points	9 at Gonzaga, 12-29-23	9 at Gonzaga, 12-29-23
Rebounds	6 vs. Saint Katherine, 12-19-23	6 vs. Saint Katherine, 12-19-23
Assists	4 vs. Saint Mary's, 11-17-23	6 vs. Occidental, 12-2-22
Steals	2 - 3x; last: vs. Stanford, 12-21-23	2 - 3x; last: vs. Stanford, 12-21-23
Blocked Shots	1 - 2x; last: vs. Saint Mary's, 11-17-23	1 - 2x; last: vs. Saint Mary's, 11-17-23
Minutes	22:57 at Gonzaga, 12-29-23	22:57 at Gonzaga, 12-29-23
10+ Scoring Games		

#### **#24 • RYAN SCHWARZ**

	Season	Career
Points		
Rebounds	1 vs. Saint Katherine, 12-19-23	1 vs. Saint Katherine, 12-19-23
Assists		
Steals		
Blocked Shots		
Minutes	8:59 vs. Saint Katherine, 12-19-23	8:59 vs. Saint Katherine, 12-19-23
10+ Scoring Games		

\* - Mountain West game; ^ - Mountain West Tournament game.

### **SEASON/CAREER HIGHS**

#### **#25 • ELIJAH SAUNDERS**

	Season	Career	
Points	16 vs. Washington, 11-19-23	16 vs. Washington, 11-19-23	
Rebounds	8 vs. Washington, 11-19-23	8 - 2x; last: vs. Washington, 11-19-23	
Assists	3 vs. Saint Katherine, 12-19-23	3 - 3x; last: vs. Saint Katherine, 12-19-23	
Steals	4 at Brigham Young, 11-10-23	4 at Brigham Young, 11-10-23	
Blocked Shots	4 vs. Saint Mary's, 11-17-23	4 vs. Saint Mary's, 11-17-23	
Minutes	35:23 vs. Washington, 11-19-23	35:23 vs. Washington, 11-19-23	
10+ Scoring Games	3 times (3-0)	3 times (3-0)	

#### #40 • MILES HEIDE

	Season	Career	
Points	5 vs. Fresno State*, 1-3-24	5 vs. Fresno State*, 1-3-24	
Rebounds	9 vs. Saint Katherine, 12-19-23	9 vs. Saint Katherine, 12-19-23	
Assists	2 vs. Long Beach State, 11-14-23	2 vs. Long Beach State, 11-14-23	
Steals	3 vs. Long Beach State, 11-14-23	3 vs. Long Beach State, 11-14-23	
Blocked Shots	3 vs. UC Irvine, 12-9-23	3 vs. UC Irvine, 12-9-23	
Minutes	16:32 vs. Stanford, 12-21-23	16:32 vs. Stanford, 12-21-23	
10+ Scoring Games			

\* - Mountain West game; ^ - Mountain West Tournament game.

## **MISCELLANEOUS STATISTICS**

#### San Diego State's Record When...

	2023-24	Dutcher	SDSU	
Category Home	Season 7-0	<b>Era</b> 90-10	Streak Won 13	Note SDSU is 44-2 in its last 46, 62-5 in its last 67 and 71-6 in its last 77 home games; 16-game homecourt win streak snapped vs. New Mexico (1-14-23)
Away	2-2	41-25	Won 1	SDSU is 34-12 in its last 44 road games and 96-54 in its last 150 road games; Aztecs are 93-44 in last 137 road games vs. non-AP top 25 teams.
Neutral	3-0	32-14	Won 3	Aztecs have won 65 of the last 96 games at neutral sites (65-31); 8-game win streak snapped by Connecticut (4-3-23); Won six of last 12 meetings with AP Top 25 teams
Scoring First	5-1	109-21	Won 4	SDSU is 227-57 in its last 284 games in which it has scored first. Last loss: at Brigham Young (11-10-23)
Opponent Scores First	7-1	54-26	Won 3	SDSU is 43-14 in its last 57 and 125-52 in its last 177 games in which the opponent has scored first
Leading at Half Trailing at Half	<u>11-0</u> 1-2	146-16 22-30	Won 17 Lost 1	SDSU is 77-5 in its last 82; 115-8 in its last 123 and 209-24 in its last 233 games when ahead at half; 155-8 in last 163 at home when leading at half SDSU is 27-42 the last 69 times trailing at the half and 53-71 since the start of '10-11
Tied at Half	1-2	1-3	Lost 1	SDSU is 27-42 the fusi of mines induing at the hain and SS-71 since the start of To-11 SDSU is 8-6 in last 14 games that have been tied at half
		15	LUJI I	
Leading with 5:00 Left	10-0	146-10	Won 17	Won 399 of last 413; 164-game win streak snapped vs. Boise (2-27-16); Last loss before 164-game win streak: at WYO (1-9-10); 37-game streak snapped vs. Creighton (3-17-22)
Trailing with 5:00 Left	2-2	13-35	Lost 1	SDSU is 20-78 in its last 98; 2022-23 wins: vs. FAU (4-1-23), vs. Creighton (3-26-23), vs. CSU (1-19-23), at Wyoming (1-7-23), vs. UC Irvine (11-29-22), vs. BYU (11-11-22)
Tied with 5:00 Left		4-4	Won 1	SDSU is 7-7 in last 14 outings
In Overtime	2-0	5-2	Won 3	SDSU is 26-3 in its last 29 in OT; Last loss: vs. Arkansas (11-23-22); Won last nine OT home games
SDSU Outrebounds Opp.	8-0	118-12	Won 19	SDSU is 70-3 in its last 73; 87-4 in its last 91; 149-19 in its last 168 and 259-38 in its last 297 games
SDSU is Outrebounded	2-2	37-37	Won 2	SDSU is 27-22 in its last 49 and 77-67 in its last 144 games when outrebounded; Last win: at Gonzaga (12-29-23)
SDSU Commits Fewer TOs	7-2	112-28	Won 4	SDSU is 84-16 in its last 100 and 157-29 in its last 186 when committing fewer furnovers. Last loss: at Grand Canyon (12-5-23)
Opp. Commits Fewer TOs	2-0	37-24	Won 9	SDSU is 100-58 in its last 158 games when committing more turnovers; Last win: at UC San Diego (12-1-23)
SDSU More FT Attempts	7-0	109-8	Won 29	SDSU is 80-3 in its last 83 and 247-33 in its last 280 games in the category. Last loss: vs. Arizona (11-22-22)
Opp. More FT Attempts	3-2	50-35	Won 2	SDSU is 93-66 in its last 159 games in this category. Last win: vs. Fresno State (1-3-24)
	0.1	100.0		
SDSU Shoots Better than Opp. Opp. Shoots Better than SDSU	<u>9-1</u> 3-1	132-9 31-40	Won 8 Won 1	SDSU is 51-3 in last 54; 105-5 in last 110; 135-9 in last 144; 295-19 in last 314 with higher FG pct. Last loss: at Brigham Young (11-10-23) SDSU is 63-88 since the start of '10-11 when the opponent has a higher FG pct.; Last win: vs. UC Irvine (12-9-23)
SDSU Shoots 50% or Better	3-1	<u> </u>	Won 1 Won 44	70-aame vin streak snapped at California (12-8-18). Have won 97 straight at home when FG pct. >= 50.0 pct. (last loss; UNLV, 1-26-02)
SDSU Shoots Between 40-50%	7-2	75-25	Won 2	Since March 3, 2010, SDSU is 171-43 overall and 92-11 at home
SDSU Shoots 40% or Less	1-0	31-23	Won 1	SDSU is 165-32 when shooting 38.9 pct. or better (since Jan. 31, 2015); SDSU is 124-9 since Feb. 22, 2012, at home, when shooting at least 38.9 pct.
Opp. Shoots 50% or Better	2-0	5-13	Won 2	Last win: vs. Washington (11-19-23)
Opp. Shoots Between 40-50%	2-2	53-27	Won 2	Last loss: at Grand Canyon (12-5-23); Last win: at Gonzaga (12-29-23)
Opp. Shoots 40% or Less	7-0	105-9	Won 24	SDSU is 81-6 in last 87; 314-39 in last 353 times the opponent has shot 40 pct. or less; Last loss: vs. Arkansas (11-23-22)
Opp. Shoots 35% or Less	6-0	53-2	Won 17	Had won 35 straight until vs. Boise State (1-22-22); Prior last loss in the category was at CSU (2-25-17); SDSU 43-1 in last 44 gms. at Viejas dating back to 12-18-15 (GCU)
SDSU Bench Outscores Opp.	7-1	108-23	Won 4	SDSU is 86-16 in its last 102 and 234-48 in this category since the beginning of the 2010-11 season; Aztecs are 202-44 in last 246 games
Opp. Bench Outscores SDSU	4-1	51-25	Won 3	SDSU is lot for in its loar for and 24440 in this category since the beginning of the 2010-11 season, Aziels are 202444 in last 240 games
		0.20		
SDSU Scores Less Than 60		4-17	Lost 1	SDSU is 27-45 in its last 72 games when scoring less than 60 pts; Last wins: vs. Creighton (3-26-23), at Fresno St. (2/15/23), vs. Fresno St. (3-10-22) - snapped 9-gm losing streak
SDSU Scores At Least 60 & Less Than 70		44-21	Won 2	SDSU is 100-44 in its last 144 games. Last loss: at Brigham Young (11-10-23); 18-4 since March 15, 2019 at home
SDSU Scores Between 70-79	5-1	61-8	Won 2	SDSU is 63-8 in last 71, 150-16 in its last 166 when scoring 70-79; 31-game win streak snapped vs. Arizona (11-22-22); 108-8 at home in last 116
SDSU Scores Between 80-89	3-0	37-3	Won 30	SDSU is 58-5 in its last 63 games when scoring between 80-89 points The Aztecs have won 30 straight games and are 35-2 since 1999-2000 when scoring 90+ points
SDSU Scores Between 90-99 SDSU Scores 100+	<u>1-0</u> 1-0	15-0 2-0	Won 28 Won 28	The Aztecs have won 30 straight games and are 35-2 since 1999-2000 when scoring 90+ points The Aztecs have won 28 straight games when reaching triple digits. SDSU is 5-0 in games where it has scored 100+ points since the 1999-2000 season
2020 20162 100+	1-0	2-0		The Aziets have won zo straight guines when reaching inple agains, 5050 is 5-0 in guines where it has scored too-r points since the 1777-2000 season
Opp. Scores Less Than 50	2-0	18-1	Won 7	SDSU is 22-1 in last 23; 86-5 in last 91 in this category (losses: at UW, 12-7-14; vs. Wyo., 3-14-15; Little Rock, 11-21-15; vs. Boise 1-22-22)
Opp. Scores Less Than 60	4-0	87-7	Won 21	SDSU is 94-8 in its last 102 games in the category; Last loss: vs. Boise State (3-12-22)
				SDSU is 175-7 the last 182 & has won 18 straight home games when holding the opponent to 60 points or less (last loss: vs. Boise State, 1-22-22)
Opp. Scores Between 50-59	4-0	67-5	Won 17	SDSU is 82-8 in its last 90 games and 163-18 in last 181 games in this category
Opp. Scores Between 60-69	3-0	48-10	Won 6	SDSU is 31-4 in last 35 games; 103-32 in the category since the start of 2010-11 & 171-68 in the Dutcher/Fisher era.
Opp. Scores Between 70-79 Opp. Scores Between 80-89	2-2	<u>26-17</u> 1-12	Won 1 Lost 5	SDSU is 43-39 in its last 82 games when allowing between 70-79 points SDSU is 3-16 since the beginning of the 2010-11 season in this category.
Opp. Scores Between 90-99	1-0	1-12	Won 1	SDSU start while the beginning of the 2010-11 season in this category. SDSU snapped a 24-game losing streak in the category by winning at TCU (3-3-12); Last win: vs. Washington (11-19-23)
Opp. Scores 100+			Lost 9	The Aztes of 0.3 in this category since the 1999-00 serson.
				······································
Wearing Black	2-2	50-31	Won 1	SDSU is 36-14 in last 50 and 93-62 in its last 155 in the black uniforms; Last worn at home: vs. Air Force (2-12-22)
Wearing Alternate Black (Red Writin	g)	19-6	Lost 1	Worn for first time of season at Colorado St. (1-18-23; Last loss vs. Connecticut (4-3-23)
Wearing Red	0.0	2-0	Won 3	Aztecs are 17-5 in their last 22 when wearing red since the start of 2010-11; Last worn: vs. Nevada (1-18-20)
Wearing White Wearing Retro White	9-0	104-16	Won 22	Aztecs are 74-7 in last 81; Last worn on the road at Stanford (11-15-22); Last neutral: vs. California (11-25-23); 15-game win streak ended vs. Utah State (3-7-20) Wore vs. USD and vs. No. 2/3 Kansas in 2015-16; vs. Alabama State, Wyoming, Air Force in 2016-17; vs. Georgia and California, USU, CSU in 2017-18
Wearing Retro White Shorts		<u>3-1</u> 7-0	Won 2 Won 7	wore vs. usu ana vs. no. 2/3 Kansas in 2015-10; vs. Alabama state, wyoming, Air Force in 2016-17; vs. Georgia and Cairfornia, Usu, Csu in 2017-18 Debuted vs. Colorado State (1-4-21)
Wearing Camouflage		70	Lost 1	SDSU lost to 00.976 Syracuse (11-11-12)
Wearing Pewter Gray			Won 2	Uniforms made its debut vs. USD (12-15-12); Also worn against UNLV (1-16-13), FS (2-9-13), BSU (3-13-13)
Wearing Turquoise	1-0	7-1	Won 1	Made its debut vs. Bakersfield (11-20-14); Also vs. SD Christian (11-18-15), vs. Savannah St. (11-28-16), vs. McNeese (11-17-17), vs. Jackson St. (11-27-18),
				vs. Tennessee State (11-25-19), vs. UC Irvine (11-27-20), vs. UT Arlington (11-20-21), vs. UC Irvine (11-29-22), vs. Saint Mary's (12-10-22), vs. Long Beach State (11-14-23)
0.11.1		10.0		
On Monday On Tuesday	2-0	12-2	Won 2	Aztecs are 24-4 on Monday since the beginning of 2010-11. Last loss: vs. Connecticut (4-3-23) which snapped a 10-game win streak on the day
On Tuesday On Wednesday	<u>2-1</u> 1-0	<u>26-10</u> 27-7	Won 1 Won 6	SDSU is 58-17 in its last 75 games played on Tuesday. Last loss: at Grand Canyon (12-5-23) SDSU is 42-11 in last 53 and 72-19 in its last 91 games played on Wednesday
On Thursday	1-0	27-7	Won 6 Won 3	Aztecs played just 45 Thursday games since the start of the 2010-11 season and only once this regular season (12-21-23 vs. Stanford)
On Friday	3-1	20-3	Won 3	SDSU is 44-11 in its last 55 games played on the day
On Saturday	2-0	46-20	Won 10	SDSU is 100-44 in its last 144 aames plaved on Saturday
On Sunday	1-0	9-1	Won 9	The Aztecs have played only 32 Sunday games since the beginning of the 2010-11 campaign (22-8)
In November	6-1	36-9	Won 5	SDSU is 70-18 in November since the beginning of the 2010-11 campaign
In December	5-1	29-9	Won 4	The Aztecs are 73-18 in their last 91 games played in December. Last loss: at Grand Canyon (12-5-23)
In January In February	1-0	35-14 37-8	Won 1 Lost 1	SDSU is 63-21 in last 84 and 79-25 in last 104 January games SDSU is 64-21 in its last 85 games played during the month
In Hebruary		25-8	Won 8	The Aztecs are 71-25 in their last 96 March aames
In April		1-1	Lost 1	SDSU beat Florida Atlantic (4-1-23) in first-ever April game, but lost to Connecticut (4-3-23) in the national championship game
		••		· · · · · · · · · · · · · · · · · · ·