IEGO STATE BASKETB

15 NCAA Tournament Appearances (8 times in last 12 years) • Record 14-Time Mountain West Conference Champion

Contacts: Mike May, Senior Associate AD of Communications and Media Relations (e-mail: mmay@sdsu.edu) • Richard Stern, Assistant Media Relations Director (e-mail: rstern@sdsu.edu)

LIVE COVERAGE

TV/Stream: CBS Sports Network

Rich Waltz (play-by-play) Dan Bonner (analyst) Evan Washburn (sideline) John Segal (producer)



Aztec Radio Network: 101.5 KGB | XTRA 1360 XM Channel 382 | SiriusXMApp Channel 972

(pregame starts at 8 p.m. PT) Ted Letiner (play-by-play) Jon Schaeffer (pre-half-post)



Live Stats: GoAztecs.com

101KGB

SCHEDULE / RESULTS

Record: 21-7 | Home: 14-1, Away: 5-5, Neutral: 2-1 MW Record: 13-4 | Home: 8-1, Away: 5-3

| | | | - | |
|-----------------------|-------------------|------------|------------------------------------------|--------------|
| Date | SDSU | Орр. | Opponent (TV/Stream) | Time/Results |
| <u>N.9</u> | rv/ | | UC RIVERSIDE (YurView) | W, 66-53 |
| N.12 | rv/ | rv/ | at Brigham Young (BYUtv) | L, 60-66 |
| N.18 | | | ARIZONA STATE (CBSSN) | W, 65-63 |
| N.20 | | | UT ARLINGTON (YurView) | W, 68-62 |
| N.25 | | | ^vs. Georgetown (ESPN2) | W, 73-56 |
| N.26 | | 24/25 | ^vs. Southern California (ESPN2) | L, 43-58 |
| N.30 | | | LONG BEACH STATE (Stadium) | W, 72-47 |
| D.4 | | 24/24 | at Michigan (CBS) | L, 58-72 |
| D.8 | | | CAL STATE FULLERTON (YurView) | W, 66-56 |
| D.17 | | /rv | | W, 63-53 |
| D.22 | | • | UC SAN DIEGO (Stadium) | W, 78-57 |
| D.28 | | | SAN DIEGO CHRISTIAN (YurView) | Canceled |
| J.1 | | | *at UNLV (CBS) | W, 62-55 |
| J.8 | | 20/19 | *COLORADO STATE (CBS) | W, 79-49 |
| J.15 | rv/ | | *at New Mexico (CBSSN) | Postponed |
| J.22 | rv/rv | /rv | *BOISE STATE (CBSSN) | L, 37-42 |
| J.24 | , | , | *UNLV (CBSSN) | W, 80-55 |
| J.26 | | | *at Utah State (FS1) | L, 57-75 |
| J.31 | | | *NEW MEXICO (FS1) | W, 72-47 |
| F.4 | | rv/rv | *at Colorado State (FS1) | L, 57-58 |
| F.6 | | , | *Nevada (CBSSN) | W, 65-63 |
| F.9 | | | *at San Jose State (CBSSN) | W, 72-62 |
| F.12 | | | *AIR FORCE (CBSSN) | W, 76-64 |
| F.15 | | | *UTAH STATE (CBSSN) | W, 75-56 |
| F.19 | | | *at Fresno State (CBSSN) | W, 61-44 |
| F.22 | rv/rv | rv/rv | | L, 57-58 |
| F.25 | rv/rv | 17/17 | *SAN JOSE STATE (FS1) | W, 77-52 |
| F.28 | rv/rv | rv/rv | | W, 73-66 |
| M.3 | rv/rv | 17/17 | *FRESNO STATE (CBSSN) | 2ot-W, 65-64 |
| M.5 | rv/rv | | *at Nevada (CBSSN) | W, 79-78 |
| M.10 | rv/rv | | +MWT Quarterfinal (CBSSN) | 8:30 p.m. PT |
| M.10 M.11 | | | +MWT Quarterfillal (CBSSN) | |
| | rv/rv | | | 9 p.m. PT |
| NI. I Z ^ - Paycoi | rv/rv n Wooden | Legacy (Aı | +MWT Championship (CBS) naheim, Calif.). | 3 p.m. PT |
| | | | | |

- # Jerry Colangelo Classic (Phoenix, Ariz.). + - MW Tournament (Thomas & Mack Center, Las Vegas Nev.) - Mountain West Game

GAME 29 | MOUNTAIN WEST QUARTERFINAL

(rv/rv)[3-SEED] SAN DIEGO STATE AZTECS (21-7, 13-4 MW) vs. [6] FRESNO STATE /[11] SAN JOSE STATE

Thur., March 10 • 8:30 p.m. PT/(possible 5 minute slide) • Thomas & Mack Center • Las Vegas, Nev.



SAN DIEGO STATE

Head Coach: Brian Dutcher Career Record: 117-38 (5th season) Record at San Diego State: Same Record vs. FS: 7-4; SJ: 9-0



FRESNO STATE

Head Coach: Justin Hutson



SAN JOSE STATE Head Coach: Tim Miles

Away (Save Mart Center).....

Neutral (Thomas & Mack)......

SDSU as Top 25 Team.....

Home (Viejas Arena)......

Away (Event Center)......

vs. Top 25 SJSU Team

MWC Era ..

Neutral (Thomas & Mack Center)

MWC Era

vs. Top 25 Fresno Team

SERIES INFORMATION: FRESNO STATE

Series: San Diego State leads, 68-56/6 gm. win streak

Home (Vieigs Areng).......41-20 (8-5)

SERIES INFORMATION: SAN JOSE STATE

Series: San Diego State leads, 45-35 / SDSU won 9 strt.

SDSU as Top 25 Team..... 2-0 (H: 1-0, A: 1-0)

Dutcher vs. San Jose State.......9-0 (H: 6-0, A: 3-0)

... 2-3 (1-2)

. 31-8 (11-0)

..... 13-26 (6-4)

...... 1-1 (0-0)

.... 0-0

..... 7-0 (H: 2-0, A: 5-0)

..San Dieao State leads, 14-8

...San Diego State leads, 15-1

OFF THE TOP (through games of Tuesday, Mar. 8)

- Riding a Mountain West Conference best four game win streak, San Diego State, the tournament's third-seed and defending tournament champions, opens play against either the sixth-seed Fresno State or 11th-seed San Jose State in Thursday's fourth avarterfinal round game at 8:30 p.m. PT.
- This marks just the second time since joining the Mountain West Conference that the Aztecs have been the third seed (2007). The Aztecs are 0-1 in the event on the third line.
- San Diego State has won this event a record six times (2002, 2006, 2010, 2011, 2018 and 2021).
- San Diego State has won the event as the one seed (twice), two seed, four seed and five seed (twice).
- · Amazingly, San Diego State has played for the tournament title in seven of the last eight years and in 11 of the last 13 seasons (2009, 2010, 2011, 2012, 2014, 2015, 2016, 2018, 2019, 2020 and 2021).
- The Aztecs are 17-5 in the quarterfinal round of the event and have won their last 14 quarterfinal games.
- San Diego State has opened conference tournament play with a victory in each of its last 14 league tourney appearances. That is tied for the fourth longest active win streak nationally (see below).
- Overall, San Diego State is 37-16 in the Mountain West tournament for a winning percentage of 69.8 percent. The Aztecs' 37 tournament wins are the most by any team - current or former - in league history. This is particularly impressive because 10 of SDSU's 53 tournament games have been played on the road (8-2 at UNLV), while UNLV has played 39 of its 46 tournament games at home.
- San Diego State owns 39 victories in Thomas & Mack Center since the start of the 2008-09 campaign. That is the most victories by any school in any venue in which it has not played a home game in the past 14 seasons. What is particularly impressive is that 17 of those 39 victories came as the road team playing at UNLY. Villanova is second with 32 victories at Madison Square Garden (see below).
- San Diego State won its 21st game in the season finale, marking the fifth straight season the Aztecs have reached that milestone (every year under Brian Dutcher), with a 79-78 victory at Nevada on Saturday. The game concluded a stretch of three games (two on the road) in six days and seven games in 15 days to end the regular season for the Aztecs.
- San Diego State has won four straight games and is 9-1 in its last 10 games.
- San Diego State is playing its best basketball of the season. The Aztecs are 10-2 in their last 12 games with just a pair of one-point road losses at NET No. 28 Colorado State (57-58) and at NET No. 30 Boise State (57-58).
- San Diego State continues to boast an impressive NCAA metric profile. The Aztecs are 29th in the NET (2nd in the MWC), 23rd in KenPom (tops in the MWC), 29th in BPI (tops in the MWC) and 31st in Sagarin Rating (tops in the MWC).
- SDSU head coach Brian Dutcher is in his fifth season as San Diego State's head coach and his 23rd season on the Aztec sidelines. In his

MEET THE OFFFENSE

Below is a look at San Diego State offensive numbers from the first 19 games of the season and the last nine games.

| Statistic | First 19 | Last 9 |
|--------------------------|----------|--------|
| Scoring | 65.1 | 70.6 |
| Field Goal Percentage | 43.3 | 47.7 |
| 3-Point FG Percentage | 35.2 | 41.8 |
| Free Throw Percentage | 69.1 | 74.1 |
| Free Throws Attempt/Game | 16.8 | 18.0 |
| Turnovers Per Game | 12.5 | 12.1 |
| KenPom Game Avg. | 95.8 | 108.3 |

SECOND HOME

Below is a list of most victories by a team in a venue since the start of the 2008-09 campaign in which the team has not played a home game.

| Rk. | Team | Venue | N-A | Wins |
|-----|------------------|-------|-------|------|
| 1. | SDSU | TMC | 22-17 | 39 |
| 2. | Villanova | MSG | 21-11 | 32 |
| 3. | Gonzaga | 0A | 30-0 | 30 |
| | Kansas | TM | 30-0 | 30 |
| 5. | New Mexico State | 0A | 25-0 | 25 |

H-A - indicates how many of the victories have been on a neutral and away. TMC - Thomas & Mack Center, TM - T-Mobile Center, TMSG - Madison Square Garden, OA - Orleans Arena.

WIN THE OPENER

Below is a look at the longest active conference tournament opening game win streaks in conference tournaments. The Aztecs have won their first game of the league event each of the last 14 seasons.

| Rk. | Team | Years | Streak |
|-----|------------------|---------|--------|
| 1. | Gonzaga | 1998-22 | 25 |
| 2. | Akron | 2005-21 | 16 |
| 3. | New Mexico State | 2006-21 | 15 |
| 4. | San Diego State | 2008-21 | 14 |
| | Michigan | 2007-21 | 14 |

San Diego State Aztecs

14-Time MW Champions, 13 Postseason Berths in Last 15 Years

- SDSU has won at least 19 games in 17 straight seasons SDSU has advanced to the postseason in 13 of the last 15 seasons in which a champions was crowned (2006 NCAA, 2007-09 NIT, 2010-15 NCAA, 2016 NIT, 2018 NCAA, 2021 NCAA).
- SDSU is 35-1 last 36x when outrebounding its opp.
- SDSU is 72-3 last 75x it has had a higher FG pct.
- SDSU is 34-1 last 35x when leading at the half.
- SDSU is 3rd nationally in win percentage (84.1) since start of '19-20 season and 8th in win percentage (75.5) since start of the '09-10 season.
- Since its founding in 1999, no men's basketball program has won more Mountain West championships (regular-season and tournament) than San Diego State's 14.
- SDSU's 17 MW wins in 2019-20 are the most in MW history.

Keshad Johnson

Forward, 6-7, 210, Jr.-2L Oakland, Calif. (San Leandro HS)

PPG FG 3FG FT RPG ΔPG 2021-22 7.8 4.8 1.0 .565 .214 .662 MW 5.1 0.8 .573 5-18 8.6 .727 Career Highs: Pts: 15, vs. Wyoming (1-30-21) | Rebs: 13, vs. San Jose State (2-8-21) | Asts: 4, vs. UC San Diego (12-22-21)

MW POW (Jan. 3)... Scored in double figures in five of his last seven games and nine of his <u>last 18 games (did it three times in his first 52 games)</u>... Last 9 gms.: 10.0 ppg, 4.2 rpg, 0.8 apg, 34-49 FGs (69.4 pct)... Has 50 pct.+ FG pct. in 13 of last 14 gms (61.5 pct.)... SDSU is 12-0 when he scores 10+... Made his last 4 3FGA after going 2-for-24 to open the season.. 1 of 3 players to start all 28 gms. this season (previous 42 gms. were all of the bench).

Adam Seiko Guard, 6-3, 210 Sr.-3L Boston, Mass. (Sierra Canyon HS (Calif.))

Guard, 6-4, 220, Sr.-TR

Guard, 6-3, 180, Sr.-2L

(SAY-coe)

RPG 2021-22 5.1 1.9 0.8 .422 .418 8-12 MW 4.5 1.8 0.9 .414 .400 6-9 Career Highs: Pts: 14. at Air Force (1-22-21) | Rebs: 7. at UNLV (1-1-22) | Asts: 5, 2x last: vs. SJSU (2-8-21)

Last 19 gms.: 5.6 ppg, 28-59 3FGs (47.5 pct.), 19 asts... 24 career gms. w/multiple treys (20-4), including 4 of last 11... Made 10 straight 3s from CSUF (12-8) to UCSD (12-22) ... Only 69 TOs in 1,872 career mins. (1 TO every 27.1 minutes)... 77.0 pct. of career FGs are threes (94-of-122)... Has a career 1.38:1 A/TO ratio... Competed for the Ugandan NT in AfroBasket 2021 this summer & avg 13.0 pts, 3.4 rebs, 2.5 assts.

Newcomer of the Yi (coaches & media All-MW 1st Team (coaches) 2nd Team (media) San Bernardino, Calif. (Wasatch Academy/Cal)

PPG RPG ΔPG FG FT 2021-22 5.3 453 417 794 17 8 26 57 MW 197 28 471 483 798 Career Highs: Pts: 30, at Wyoming (2-28-22) | Rebs: 10, 4x, last :vs. Fresno St. (3-3-22) | Asts: 6, 5x, last: at Utah State (1-26-22)

On Wooden, Naismith & Jerry West Award Watch Lists... ESPN & NCAA National PoW (Mar. 7)... MW PoW (Jan. 10 & Mar. 6)... Last 14 gms.: 20.4 ppg, 5.5 rpg, 3.2 apg, 95-192 FG (49.5 pct.), 35-68 3FG (51.5 pct.)... Has a trey in 16 of last 18 games (45 total)... Multiple treys in 9 of last 12 games (32 total)... 16 rebs. in last 2 gms. (8.0 rpg)... Has a steal in 11 of the last 13 games (16 total)... Career: 10+ point games: 95; 20+ point games: 35.

Trev Pulliam

(pull-EE-yum)

FT APG 3FG PPG RPG FG 2021-22 8.4 2.6 3.4 .387 .327 700 69 23 31 366 276 Career Highs: Pts: 18, 3x, vs. Boise State (2-25-21) | Rebs: 7, vs. CS Fullerton (12-8-21) | <u>Asts:</u> 8, 3x, last: at Fresno State (2-19-22)

2020-21 HM All-MW... Has 17 double-digit scoring efforts in last 37 games after posting two in his first 49 games... 42 asts. in his last 12 games... 3 or more assists in 10 of last 12 gms... Last 38 gms.: 9.0 ppg, 2.7 rpg, 3.6 apg, 1.4 spg... 32 rebs in last 13 gms... Hit GW runner as time expired to lift SDSU past Nevada (1-9-21)... First SDSU GW shot at the buzzer since Jamaal Franklin (3-8-12)... Career 1.99 assist-to-turnover ratio.

Lamont Butler

All-Defensive Team Guard, 6-2, 200, So.-1L Moreno Valley, Calif. (Riverside Poly HS)

Bryan, Texas (Consolidated HS /Navarro College)

2021-22 7.2 2.2 2.1 .375 .322 743 .339 .262 10-13 MW 6.1 2.2 2.1 Career Highs: Pts: 16, vs. Georgetown (11-25-21) | Rebs: 6 2x, last vs. New Mexico (1-31-22) | Asts: 6, vs. Wyoming (1-28-21)

FG

3FG

3FG

FT

FG

FG 3FG

RPG

11 pts., 4-7 FG, 2-3 3FG at Nevada (Sat.)... Last 19 gms.: 7.0 ppg, 2.2 rpg, 2.2 apg, 1.9 spa... Has multiple steals in 11 of last 17 games (33 total)... 27 assists in his last 13 games... One turnover or less in seven of his last 12 games... 1st Aztec in the last 26 yrs w/ a perfect shooting night (6-of-6 FG & 3-of-3 3FG vs. Georgetown, 11-25-21) w/ those minimums

Keith Dinwiddie Jr.

2021-22 28 09 0.4 286 270 2020-21 1.4 1.0 0.6 2-14 2-10 Guard. 6-0. 185. So.-SQ Career Highs: Pts: 13, at Air Force (1-22-21) | Rebs: 2, 6x, Los Angeles, Calif. (Fairfax Senior HS) last: vs. Boise State (1-22-22) | Asts: 2, 2x, last: at UNLV (1-1-22)

> PPG RPG APG

PPG RPG ΔPG

3-4 1-2

Has a trey in 11-of-23 appearances and multiple 3s in three of the last 10 games... No TOS in his last 5 gms. (43 mins.)... Has already played 180 mins. this season (played 44 all of last season)... A class of 2020's top-50 shooting guards nationally (No. 47) by Rivals.com... As a senior earned co-POY for both the All-City Open Division & All-CIF LA City Section... As a junior, led team to LA City Section Open Div. title. , No. 5 state & No. 22 nat'l ranking.

Cade Alger

Forward, 6-9, 190, So-SQ (AL-jer like Alger Hiss) Ripon, Calif. (Ripon Christian HS/Seattle U)

2021-22 0.6 0.3 0.0 2-8 0-3 1.0 2-5 0-1 0.5 0.0 Career Highs: Pts: 6, vs. Wyoming (1-30-21) | Rebs: 2, at Air Force (1-24-21) | Asts:

ΔPG

Has 17 career points in 15 career gms... Scored his first career points on a dunk and subsequent free throw at Air Force (1-22-21)... Non-scholarship forward who spent 2019-20 as a redshirt at Seattle U... As a HS sr. avg. 18.0 pts, 13.2 rebs & 3.0 assists & finished with more than 1,000-career points... Named a first-team Front Row Preps All-Region and CalHiSports.com All-State performer as well as D5 Scholar AoY following sr. campaign.

Chad Baker-Mazara

Sixth Man of the Year Santo Domingo, D.R. (SPIRE Academy/Duquesne)

2021-22 1.9 0.6 .421 .385 6.2 7.9 .432 MW 21 0.6 473 Career Highs: Pts: 23, at Fordham (1-27-21) | Rebs: 6, 2x, last: vs. UCR (11-9-21) | Asts: 5, vs. Rhode Island (1-20-21)

Last 6 gms.: 8.8 ppg, 2.5 rpg, 17-36 FG (47.2), 7-13 3FG (53.8)... Has 5 double-digit scoring gms. in his last 16 outings (no double-digit scoring gms. in his first 11 gms. w/SDSU)... Last 17 gms.: 7.8 ppg, 2.0 rpg, 1.0 spg, 0.5 bpg, 46-97 FG (47.4 pct.), 16-38 3FG (42.1 pct.)... Multiple steals in 5 of last 17 gms. (17 total)... Last season was 1-of-15 players nationally to avg. 15.6 pts, 4.7 rebs, 1.9 assists, 1.6 steals and 1.4 blocks per 40 mins. played.

Jared Barnett

Guard, 6-7, 190, So.-TR

Guard. 6-1. 145. Jr.-SQ Los Angeles, Caif. (Westchester HS) 2021-22 0.5 0.3 0.1 2-4 MW 0.8 0.4 0.2 2-2 Career Highs: Pts: 2, 4x, last: vs. New Mexico (1-31-22) | Rebs: 1, 4x last: vs. UNLV (1-24-22) | Asts: 1, 6x, last: vs. New Mexico (1-31-22)

Walk on player who has seen action in eight games this season and 26 games in his career (SDSU is 25-1 in those games)... Made his only FGA in two of last three games he has played (UNLV (1-24-22) and New Mexico (1-31-22))... Career totals: 11 points, 7 assists, 5 steals, 4 rebounds in 51 minutes... An academic all-Mountain West Conference student-athlete.. Was an all-Western League performer at Westchester High.

Tahirou Diabate

Bamako, Mali (Teikyo Nagaoka HS/Portland)

Lanzarote, Spain (Canarias Academy/Maryland)

(tuh-HERO dee-ah-BOT-aye) Forward, 6-9, 225, Sr.-TR

2021-22 2.2 2.4 0.1 .383 0-2 12-24 .387 2.6 0.1 0-1 9-18 Career Highs: Pts: 25, at Pepperdine (1-25-20) | Rebs: 11 vs. Santa Clara (2-15-18) | Asts: 2, 2x, last: vs. Pacific (1-16-20)

Had a SH 7 rebs. vs. Fresno (Thurs.)... Scored in nine of his last 13 games... Last 13 gms.: 2.5 ppg, 2.5 rpg, 9.2 mpg... Has a blocked shot in 10 of the last 17 games... Season averages per 40 minutes: 10.4 points, 11.5 rebounds and 2.4 blocked shots... Career totals: 719 points, 437 rebounds and 53.8 percent field goal shooter... Played in 22 games this season... Did not compete in 2020-21 after opting out of the season.

Joshua Tomaić

(toe-MY-itch) Forward, 6-9, 230, Sr.-1L

PPG RPG APG FG 3FG FT 16-22 2021-22 3.0 2.1 0.4 .475 8-23 9-10 MW 3.3 0.4 .543 2.3 4-9 Career Highs: Pts: 12, vs. San Jose State (2-8-21) | Rebs: 8, 2x, last at San Jose St. (2-9-22) | Asts: 3, vs. UC Irvine (11-27-20)

Playing his best basketball of late... Last 10 gms.: 4.0 ppg, 3.0 rpg, 0.4 apg, 3 BS in 124 mins... Has 80 points this season (3.0), 52 have come in his last 14 gms. (3.7)... 57 rebounds this season (20 on the offensive glass)... Career totals: 291 points, 221 rebounds, 36 assists, 34 blocked shots, 23 steals, 1,156 minutes, 52.7 percent field goal shooting (109-of-207)... Had 28 assists the last two seasons (zero in 71 mins. in 2019-20).

Nathan Mensah (MEN-suh)

Def PoY (c & m) All-MW: 3rd Tm (medic

RPG ΔPG 2021-22 0.6 74 480 549 7.0 1-4 MW 6.8 6.2 0.6 .456 0-1 .600 Career Highs: Pts: 19, vs. UC San Diego (12-22-21) | Rebs: 15, at Arizona St. (12-10-20) | Asts: 4, vs. San Jose St. (3-2-19)

Last 9 gms.: 7.8 ppg, 7.3 rpg, 1.9 bpg, 0.7 spg, 29-51 FGs (56.9 pct.)... No. 3 on SDSU career blocks list (159)... Had a 4-block, 5-steal gm. vs. UNM (1-31-22)... 1st Aztec to do that in the Dutcher/Fisher era... Shot 50 percent or better from the field in six of his last nine games (29-51 FG, 56.9 pct.)... When he shoots at least 50.0 pct., SDSU is 49-13 (79.0 pct)... Has 11 games this season with 3 or more blocked shots.

Aguek Arop

Forward, 6-10, 230, Sr.-3L Accra, Ghana (Findlay Prep (Nev.))

Forward, 6-6, 220, Sr.-3L (ah-GWUK ah-ROPE) Omaha, Neb. (Omaha South HS)

RPG APG FG 3FG FT 2021-22 3.2 3.4 0.5 .458 2-7 11-24 3 2 3.6 0.7 457 0-3 9-18 Career Highs: Pts: 14, at Air Force (1-22-21) | Rebs: 8, 3x, last: at Colorado St. (2-4-22) | Asts: 3, 5x, last: vs. Colorado St. (1-8-22)

Last 19 gms. played: 63 pts. (3.3 ppg), 25-56 (44.6 pct.) FGs, 66 rebs (30 off.) in 267 mins... 6 pts., 2-3 FGs, 2 rebs. in 8 mins. vs. Fresno (Thurs.)... This season, is averaging 9.4 pts. and 9.9 rebs. per 40 minutes played... 89-of-167 rebs since 2019-20 are on off. glass... Multiple offensive rebounds in 18 of the last 35 games he has played... Avg. 4.3 off rehounds per 40 mins last season. Has a 7-foot wingspan. Good mid-range game

5th year Head Coach / 117-38 23rd season at SDSU / 33rd seasons overall

- At least 21 victories in each of his first 4 seasons as HC.
- A member of all of SDSU's record 14 MW championships.
- Helped Michigan to 3 NCAA national championship game app. including the program's first national title in 1989. Only first year coach in the country to guide his team to the

NCAA Tournament in 2017-18 season.

- His teams are 100-7 when owning a higher FG pct.
- His teams are 79-7 when the opponent shoots 40 pct. or less from the floor.
- His teams are 67-9 at home & 41-4 in its last 45 hm games

| SCHE | DULE/RESULTS | | |
|-------------|----------------------------------------|------------------------------|--------------------------------------------------------------------------------------------------------------------------------------------------------------------------------------------------------------------------------------------------------------------------------------------------------------------------------------------------------------------------------------------------------------------------------------------------------------------------------------------------------------------------------------------------------------------------------------------------------------------------------------------------------------------------------------------------------------------------------------------------------------------------------------------------------------------------------------------------------------------------------------------------------------------------------------------------------------------------------------------------------------------------------------------------------------------------------------------------------------------------------------------------------------------------------------------------------------------------------------------------------------------------------------------------------------------------------------------------------------------------------------------------------------------------------------------------------------------------------------------------------------------------------------------------------------------------------------------------------------------------------------------------------------------------------------------------------------------------------------------------------------------------------------------------------------------------------------------------------------------------------------------------------------------------------------------------------------------------------------------------------------------------------------------------------------------------------------------------------------------------------|
| Date | Opponent (Television/Stream) | | Note |
| N.3 | ST. KATHERINE (exhibition) | W, 65-44 | » SDSU is 3-0 vs. the Firebirds and have won 28 consecutive exhibition contest |
| N.9 | UC RIVERSIDE (YurView) | W, 66-53 | » San Diego State is 12-0 all-time; 8-0 in four matchups in Viejas and have an average margin of victory of 21.3 points in those games |
| <u>N.12</u> | at Brigham Young (BYUtv) | L, 60-66 | » The Aztecs defeated the Cougars 76-71 in its previous game in Provo (11/9/19), but after this loss are just 4-30 all time at BYU |
| <u>N.18</u> | ARIZONA STATE (CBSSN) | W, 65-63 | » ASU leads the series 18-12, incl. 2-1 in the last three in Viejas; the Aztecs won at ASU last season (80-68) when the Sun Devils were ranked No. 23 |
| N.20 | UT ARLINGTON (YurView) | W, 68-62 | » This was the first meeting between these programs; SDSU is 3-3 at home against Sun Belt Conference teams |
| N.25 | ^vs. Georgetown (ESPN2) | W, 73-56 | » San Diego State has evened the series, 1-1, and has won six straight vs. Big East opponents |
| N.26 | ^vs. (24/25) Southern Calif. (ESPN2) | L, 43-58 | » USC leads the series 11-3, and snapped SDSU's two game winning streak against the Trojans |
| N.30 | LONG BEACH STATE (Stadium) | W, 72-47 | » The Aztecs have won 15 of the last 16 matchups, including the last seven straight; Overall SDSU has a 39-22 advantage in the all-time series |
| <u>D.4</u> | at (24/24) Michigan (CBS) | L, 58-72 | » The Aztecs are 0-1 against Michigan; Coach Dutcher recruited Coach Howard to Michigan & was on the bench for the team's 1989 national title |
| D.8 | CAL STATE FULLERTON (YurView) | W, 66-56 | » San Diego State is 22-10 all-time against Cal State Fullerton; On its home floor, SDSU is 13-4 against the Titans |
| D.17 | #vs. Saint Mary's (FloSports) | W, 63-53 | » The Aztecs have won 7 of the 13 all-time meetings & improve to 2-2 on a neutral court following back-to-back win in the last two seasons |
| D.22 | UC SAN DIEGO (Stadium) | W, 78-57 | » SDSU improves 12-0 in the all-time series (all games played on the Aztecs home court); SDSU leads the series 1-0 as Division I opponents |
| D.28 | SAN DIEGO CHRISTIAN (YurView) | Canceled | » Aztecs are 9-0 vs. San Diego Christian; SDSU has outscored SDCC 762-to-448 in the series, an average of 84.6-to-54.2 points per game. |
| <u>J.1</u> | *at UNLV (CBS) | W, 62-55 | » Aztecs are 18-2 in last 20 vs. UNLV (any location); SDSU 12-1 in its last 13 games vs. UNLV at Thomas & Mack Center |
| <u>J.8</u> | *(20/19) COLORADO STATE (CBS) | W, 79-49 | » SDSU's 30-pt win is its largest margin of victory against a top-25 opponent in program history. 19-4 vs. Colorado State all-time in Viejas Arena |
| <u>J.15</u> | *at New Mexico (CBSSN) | Postponed | » The 28-point win (85-57 on 1-29-20) in its last game at New Mexico is SDSU's largest in The Pit in 42 all-time games (12-30 record at UNM) |
| J.22 | *BOISE STATE (CBSSN) | L, 37-42 | » San Diego State is 7-3 all-time at home against the Broncos & has won the last five of the last six at Viejas Arena |
| <u>J.24</u> | *UNLV (CBSSN) | W, 80-55 | » SDSU had gone 342 days without a loss & had a 26-game win streak snapped the last time UNLV was in Viejas (2-22-20). SDSU is 7-1 in the last 8 in VA |
| J.26 | *at Utah State (FS1) | L, 57-75 | » SDSU is 4-4 at USU in the MW era & last season handed SDSU back-to-back losses for the first time in 48 games (March 6 & 9, 2019) |
| <u>J.31</u> | *NEW MEXICO (FS1) | W, 72-47 | » The Aztecs are the only team in the last 42 yrs to defeat New Mexico by 20 or more points in three consecutive games; 7-1 in last 8 vs. UNM at home |
| <u>F.4</u> | *at Colorado State (FS1) | L, 57-58 | » SDSU is 11-5 in its last 16 at CSU. The 2 of the last 4 times CSU lost by double digits in Moby Arena, it has been at the hands of the Aztecs |
| F.6 | *NEVADA (CBSSN) | W, 65-63 | » SDSU is 10-0 vs. Nevada at home in the MW era, including last year's series sweep, and is 12-1 all-time at home vs. the Wolf Pack |
| F.9 | *at San Jose State (CBSSN) | W, 72-62 | » San Diego State's first game in San Jose since 2-2-19; Aztecs are 14-1 in the last 15 vs. SJSU including 6-1 on the Spartans court |
| <u>F.12</u> | *AIR FORCE (CBSSN) | W, 76-64 | » SDSU is 34-6 vs. Air Force in games played in San Diego; Aztecs are 15-0 in Viejas against the Falcons since the 2005 season |
| <u>F.15</u> | *UTAH STATE (CBSSN) | W, 75-56 | » SDSU is 8-0 vs. Utah State at home since Aggies joined the league in '13-14 & overall have not lost to USU in San Diego since Nov. 24, 1998 |
| F.19 | *at Fresno State (CBSSN) | W, 61-44 | » Dating back to 1941, SDSU is 25-33 in Fresno, but in the 13 games since the Save Mart Center opened the Aztecs are 9-4 |
| F.22 | *at Boise State (CBSSN) | L, 57-58 | » SDSU lost for just the seventh time in the Brian Dutcher era when his team held a high shooting percentage than its opponent |
| F.25 | *SAN JOSE STATE (FS1) | W, 77-52 | » The Aztecs are 31-8 all-time vs. SJSU at home and 13-1 in their last 14, including 10 in a row |
| F.28 | *at Wyoming (CBSSN) | W, 73-66 | » The Aztecs snapped the Cowboys 14-game home win streak & is 10-1 vs. the Cowboys in last 11 games regardless of location |
| M.3 | *FRESNO STATE (CBSSN) 20 | T W, 65-64 | » SDSU is 7-2 in its last 9 contests vs. the Bulldogs regardless of location & 8-3 in it last 11 vs. Fresno State in Viejas |
| M.5 | *at Nevada (CBSSN) | W, 79-78 | » San Diego State has won eight straight against the Wolfpack and are 7-5 all-time in Reno |
| Mountai | in West Championship (Thomas & | Mack Center; | Las Vegas, Nev.) |
| <u>M.10</u> | [6] Fresno State / [11] San Jose State | (CBSSN) 8:30 p.m. P 7 | San Diego State is 17-5 in MW quarterfinal games and has won 14 straight in the round (last loss: vs. [6] Colorado State, March 8, 2007) |
| <u>M.11</u> | Semifinal (CBSSN) | | » SDSU has won tourney titles in 2002, 2006, 2010, 2011, 2018, and 2021 and is in search of its seventh Mountain West title. |
| M.12 | Championship (CBS) | | » SDSU is 37-16 all-time at the MW Championship, representing the best overall record in league history. |
| | | | a man and the second se |

| M.10 | [6] Fresno State / [11] San Jose S | tate (cossin 8:30 p.m. PT » San Diego State is 17-5 in MW quarterfinal games and has won 14 straight in the round (last loss: vs. [6] Colorado State, March 8, 2007) |
|------|------------------------------------|----------------------------------------------------------------------------------------------------------------------------------------------------------------------|
| M.11 | Semifinal (CBSSN) | » SDSU has won tourney titles in 2002, 2006, 2010, 2011, 2018, and 2021 and is in search of its seventh Mountain West title. |
| M.12 | Championship (CBS) | » SDSU is 37-16 all-time at the MW Championship, representing the best overall record in league history. |
| | | » San Diego State has won a Mountain West-high 14 conference crowns (regular season, tournament). |

^{^ -} Payom Wooden Legacy, Anaheim Arena, Anaheim, Calif.; # - Jerry Colangelo Classic, Footprint Center, Phoenix, Ariz.; * - Mountain West game. All times are local to the site. Games and times are subject to change.

four plus seasons as head coach, he has led the Aztecs to four conference titles, a 117-38 overall record and has already been named the national coach of the year and twice named Mountain West Conference Coach of the Year. Among first time head coaches who started in the 2017-18 season, Dutcher's 117 wins are the most and he is one of two head coaches in the group to reach triple-digit victories (also: Bob Richey of Furman with 109 victories).

THE AWARDS

- . Senior guard Matt Bradley earned first-team all-conference by the coaches and was named newcomer of the year by the coaches and media. Bradley, who announced last week that he plans to return to school next season, is averaging 17.8 points, 5.3 rebounds and 2.6 assists per game for the season. He is playing sensational of late, averaging 20.4 points, 5.5 rebounds, 3.2 assists, while connecting on 36-of-68 (51.5 percent) of his three-point field goal attempts over his last 14 games.
- If that was not enough, Bradley was named ESPN and NCAA national player of the week last week for scoring 80 points and adding 21 rebounds in helping the Aztecs go 3-0 in a six-day period last week.
- Senior forward Nathan Mensah swept the Mountain West Conference Defensive Player of the Year honors. The anchor of the nation's number two ranked defense (per KenPom), led the league in blocked shots and is 10th nationally in points allowed per possession (per Synergy). Mensah, who was a third-team all-conference selection by the media, is averaging 7.4 points, 7.0 rebounds and 2.1 blocked shots.
- Sophomore guard Chad Baker-Mazara earned sixth man of the year honors by the coaches. He is averaging 6.2 points, 1.9 rebounds for the season but has seen his number rise considerably of late. In his last six outings, Baker-Mazara is averaging 8.8 points, 2.5 rebounds and has made 7-of-13 (53.8 percent) from bonus distance.
- Sophomore guard Lamont Butler earned inclusion on the all-defensive team. He ranks second in the league in steals, averaging 1.9 per game, which is No. 61 nationally and his 43 total steals rank No. 188 in the nation.

MEDIA RELATIONS

MEDIA RELATIONS OFFICE

Fowler Athletics Center 5302 55th Street, Suite 3014 San Diego, CA 92182 Office: 619.594.5547 Fax: 619.582.6541

Senior Associate A.D. of Communications and Media Relations

Coaching Staff Interviews E-Mail: mmav@sdsu.edu Office: 619.594.5547 Cell: 619.957.8372

RICHARD STERN

Assistant Media Relations Director

Student-Athlete Interviews E-Mail: rstern@sdsu.edu Office: 619.594.5548 Cell: 408.318.8111

SFRIFS VS. FRESNO STATE

| Series: San Diego State leads, 68-56 | | | | | | | |
|--------------------------------------|-------------------------|-----------------------------|---------|-----------|--------------|-------------------------|----------|
| Home (Vi | ejas Arena |) | | | 41-20 | (8-5 | i) |
| | ive Mart Co Thomas & | | | | | | |
| SDSU as T | on 25 Te | MUCK) 11111 | •••••• | 7-0 (H· | 2-3 2-0 Δ | · 5-0 |))) |
| vs. Top 25 | Fresno 1 | eam | | | 1-0 (H | . J-0 |))) |
| vs. Top 25 MWC Era | | | San Die | ego State | leads, | 14- | 8 |
| <u>Dutcher vs</u> | . Fresno | | 7-4 (H | : 2-2, A: | 4-2, N | : 1-0 |)) |
| Date SD | FS L | ocation an Diego | | | | cor | |
| J.5.40 J.6.40 | *S | an Diego <u>an Diego</u> | (AG) | W W | | 42-2 62-2 | |
| J.10.41 | *S | an Diego | (AG) | V | | <u>02-2</u> 45-3 | |
| J.11.41 | *\$ | an Diego | (AG) | W | | 45-3 | |
| J.24.41 | * F i | resno | | W | - | 46-3 | - |
| J.25.41 | *h | resno | /AC\ | W W | | 52-3 36-3 | |
| F.6.42 F.7.42 | *C | an Diego an Diego | (AG) | V V | | აი-ა 37-2 | |
| F.20.42 | | resno | (AO) | ï | | 30-5 | |
| <u>F.21.42</u> | | resno | | V | • | <u> 48-4</u> | |
| J.18.46 | | n Diego (| | W | | 48-2 | |
| J.19.46 F.8.46 | 2a | n Diego (esno | AG) | W W | - | 57-3 38-3 | |
| F.9.46 | _ | SNO | | W | | 30-3 52-4 | |
| J.10.47 | | resno | | W | | 51-2 | |
| F.14.47 | *\$ | an Diego | (AG) | W | | 45-3 | |
| F.15.47 | *Si | an Diego | (AG) | | | 35-3 | |
| F.6.48 F.7.48 | *C | an Diego an Diego | (AG) | W W | | 43-3 57-4 | |
| F.27.48 | رد Fi*Fi | resno | (AU) | V. | | 64-7 | |
| J.14.49 | *Fi | resno | | V | | 63-5 | |
| F.25.49 | <u>*S</u> | <u>an Diego</u> | (AG) | W | | <u>71-5</u> | _ |
| F.18.50 | *Fı | resno | /AC\ | | | 55-6 | |
| F.25.50 J.13.51 | *6 | <u>an Diego</u> an Diego | (AG) | W W | | <u>84-6</u> 69-5 | |
| J.27.51 | *Fi | esno | (AU) | W | | 54-4 | |
| J.12.53 | *\$ | an Diego | (AG) | V | | 71-5 | |
| M.2.53 | *Fı | resno | | W | | <u>82-7</u> | |
| J.9.54 | *Si *E | an Diego | (AG) | W | | 66-5 | - |
| J.30.54 J.29.55 | *Fı | resno resno | | W W | | <u>78-6</u> 73-5 | |
| F.11.55 | *\$ | an Diego | (AG) | W | | 82-6 | |
| J.27.56 | Fre | esno | | W | l | 96-8 | 8 |
| J.28.56 | | sno | // 01 | | | <u>86-8</u> | |
| F.8.57 <u>F.9.57</u> | *C | an Diego an Diego | (AG) | | _ | 78-8 <u>55-7</u> | _ |
| J.10.58 | *S | an Diego | (AG) | ot-V | | 33-7 73-7 | |
| J.31.58 | * F i | resno | | | | 65-9 | |
| M.4.58 | ^/ | I-Los Ang | eles | ot-l | | <u>73-7</u> | |
| J.30.59 | * - 1 | resno | /AC\ | V | | 59-7 74-6 | |
| F.20.59 J.23.60 | *5 | <u>an Diego</u> an Diego | (AG) | | | 74-0 57-6 | |
| J.29.60 | *Fi | resno | (AO) | | | 62-8 | |
| J.14.61 | * F i | resno | | | L | 53-5 | 4 |
| F.18.61 | <u>*S</u> | <u>an Diego</u> | (AG) | | | <u>60-6</u> | |
| J.13.62 <u>F.17.62</u> | *F | an Diego resno | (PG) | | | 65-7 69-7 | |
| J.11.63 | *\$ | an Diego | (PG) | ot-V | | 65-6 | |
| F.15.63 | *F: | resno | | | | <u>56-6</u> | |
| J.11.64 | * F ı | resno | | | | 63-7 | |
| F.15.64 | *5 | an Diego | (PG) | | | 61-6 | |
| J.16.65 <u>F.20.65</u> | *F | an Diego resno | (۲0) | W | | 69-6 72-9 | |
| J.14.66 | *Fi | resno | | | | 72-7 49-8 | |
| <u>F.18.66</u> | *\$(| an Diego | (PG) | V | 1 | <u>69-6</u> | |
| J.14.67 | * <u>\$</u> | an Diego | (PG) | W | | 84-6 | |
| <u>F.18.67</u> J.12.68 | | resno resno | | I | <u> </u> | <u>62-7</u> 71-6 | <u>ნ</u> |
| J.12.00 F.16.68 | ۲۱ *۲ | resno <u>an Diego</u> | (PG) | V\ V | | 7 1-0 86-7 | |
| J.11.69 | Sa | n Diego (| PG) | | - | 78-9 | |
| | | | | | | | |

HOW WE WIN

- Once again this season San Diego State ranks among the nation's best in defense. For the entire season, the Aztecs are 2nd in scoring
 defense (58.3), 3rd in field goal percentage defense (37.9), 4th in two-point field goal percentage (42.4) and 7th in effective field goal
 percentage (43.7). In addition, the Aztecs are 2nd in Kenpom adjusted defensive efficiency (86.8).
- San Diego State has won 34 straight games when scoring at least 65 points.
- San Diego State has won 31 consecutive games when shooting 50 percent or better from the field (something the Aztecs have done in four of their last eight games).
- San Diego State is 35-1 the last 36 times it has outrebounded its opponent.
- San Diego State is 10-0 this season and 12-0 in his career when Keshad Johnson scores in double figures.
- San Diego State is 17-2 in Trey Pulliam's career when he scores 10 or more points.
- San Diego State is 12-1 in Nathan Mensah's career when he reaches double figures in rebounds.

OUR RESUME

Below is a look at some highlights from San Diego State's NCAA tournament resume.

- San Diego State continues to boast an impressive NCAA metric profile. The Aztecs are 29th in the NET (2nd in the MWC), 23rd in KenPom
 (tops in the MWC), 29th in BPI (tops in the MWC) and 31st in Sagarin Rating (tops in the MWC).
- San Diego State is playing its best basketball of the season. The Aztecs are 10-2 in their last 12 games with just a pair of one-point road losses at NET No. 28 Colorado State (57-58) and at NET No. 30 Boise State (57-58).
- San Diego State has quality wins, including a 10-point neutral court win over No. 19 Saint Mary's (63-53), a 30-point win over No. 28
 Colorado State (79-49), a 7-point win at No. 48 Wyoming, 19-point win over No. 63 Utah State (75-56) and a 17-point win at No. 69
 Fresno State (61-44).
- San Diego State is 17-0 in games against teams currently in Quadrants 2, 3 and 4. As of Wednesday, San Diego State is one of eight teams
 nationally that is perfect in games outside of Q1 (No. 1 Gonzaga 16-0, No. 2 Arizona 25-0, No. 4 Kentucky 17-0, No. 8 Tennessee 15-0,
 No. 10 Auburn 19-0. No. 12 Texas Tech 17-0. No. 19 Saint Mary's 19-0 and No. 29 San Diego State 17-0).
- San Diego State has played its most games in Quadrant 1, with 11 Quad 1 games played out of 28 total contests.
- The Aztecs are 4-7 in Q1 games, but it is worth noting that only two of those 11 games were played at home.
- San Diego State has suffered two one-point road losses (at NET No. 28 Colorado State and at No. 30 Boise State).
- San Diego State has suffered three losses in which it held a lead in the final 66 seconds of the game.
- San Diego State has the number two ranked defense in the nation (per KenPom).
- In three of San Diego State's four conference losses, the Aztecs have held a lead inside the final 64 seconds of the game (vs. Boise, at Colorado State and at Boise State). By contrast, three of San Diego State's 13 conference victories have come by at least 25 points (Colorado State. UNIV and New Mexico) and eight have been by double-fraure margins.
- That is a major reason San Diego State owns the league's best scoring margin in conference play at +9.2 (second is Boise State at +6.6).

AND THE AWARD GOES TO.....

With the 2022 Air Force Reserve Mountain West Men's Basketball Championship underway, its award season. For the second day in a row, members of the San Diego State men's basketball team have been honored for their play. Four Aztecs have been included in the Mountain West's postseason awards, which are based on the conference's regular-season schedule and are voted on by the league's 11 head courbes.

Senior guard Matt Bradley was named the Mountain West Newcomer of the Year and a first-team All-Mountain West performer. Senior forward Nathan Mensah is the League's Defensive Player of the Year, a member of the All-Defensive Team and an honorable mention All-Mountain West selection. Sophomore guards Lamont Butler and Chad Baker-Mazara were named to the All-Defensive Team and Newcomer of the Year, respectively.

Bradley, who was named Newcomer of the Year and a second-team performer by the media that regularly cover the Mountain West, led San Diego State in his initial season on The Mesa in points (497), points per game (17.8), field goal (170), field goal attempts (375), 3-point field goals (53), 3-point field goal attempts (127), free throws (104) and free throw attempts (131), and was second in rebounds (147), rebounds per game (5.3), assists (75) and steals (31).

In league contests, his 19.7 points were third best and he was No. 4 in free throw percentage (.798) and 3-point field goals (2.47 per game), No. 6 in field goal percentage (.471), No. 9 in steals (1.18 per game) and defensive rebounds (5.00 per game), No. 12 in rebounding (5.71 per game), No. 14 in assists (2.82 per game).

Overall, in the Mountain West, he was No. 4 in free throw percentage (.794), No. 6 in 3-point field goals, No. 9 in scoring, No. 10 in field goal percentage (.453), No. 13 in rebounding and defensive boards (4.54 per game).

Twice this season in league play, Bradley totaled at least 80 points in a three-game stretch, including the last three games of the regular season (80 points), which helped secure his second Mountain West Player of the Week honor as well as ESPN National Player of the Week and Andy Katz's NCAA Digital March Madness Player of the Week.

Bradley has scored in double figures 24 times in 28 games, had 16 games of 15 or more points, 20 or more points in 12 games and set a career-high with 30 points at Wyoming on Feb. 28. He led the Aztecs in scoring on 17 occasions (SDSU was 14-3 in those games), in assists 12 times (8-4) and in rebounds six times (5-1). He knocked down multiple three pointers in 16 games and San Diego State went 13-3 in those contests. He shot over 50.0 percent in eight of the team's last 14 games and over 40.0 percent in 18-of-28 games.

Mensah, the media poll's Defensive Player of the Year and a third-team performer, was the black line stopper on the best defense in the nation. His 59 blocks led the league, as did his average of 2.11 per game, which ranks No. 38 nationally and he was more than half a block per game clear of his nearest league rival. He was No. 7 in rebounds (7.04 per game), No. 6 in offensive boards (2.25 per game) and No. 9 in defensive rebounds (4.79 per game).

In conference games, he averaged 1.94 blocks per contest (33 total in 17 games), again more than half a block better than his nearest conference rival. His 2.12 offensive rebounds per game ranked fifth and was ninth in rebounding (6.24 per game), which includes No. 15 in defensive boards (4.12 per game).

Mensah recorded at least one block in 15-of-17 league games and had multiple blocks in 10 Mountain West contests. He swatted a season-best four shots in three occasions, and he is just one of four players in the Dutcher/Fisher era to score at least 700 points, grab 600 rebounds and block 100 shots. Entering the Mountain West tournament he has 713 points, 643 rebounds and 159 blocks in his Aztec career and those 159 blocks rank third on the program's career list.

Mensah recorded five games of 10 or more rebounds, had a double double, and led the Aztecs in rebounds 14 times (the Aztecs were 10-4 in those games). In the Aztecs 62-55 victory at UNLV on Jan. 1, defensively according to Synergy Sports, Mensah did not allow a point, with his defensive assignment going 0-for-6 from the field in 28:43 of action. Against New Mexico, on Jan. 31, he recorded five steals and four blocks, and is the only player in the nation, who stands 6-10 or taller to have those two stats in a game this season.

Offensively he reached double figures in seven games, including two games of 15 or more points, one of which, against UC San Diego, saw him set a career-high with 19 points.

Butler led the Aztecs, who boast the No. 2-rated adjusted defensive efficiency in the nation according to KenPom.com, with 43 steals, including 29 in Mountain West play, and ranked No. 2 and No. 3 in those categories, respectively. His 1.87 steals per game are the 61st best average in the nation and his 43 total steals are No. 184 in the nation.

He totaled a season-best four steals in three league games this season, including the Aztecs 30-point blowout of then No. 20/19 Colorado State on Jan. 8, 2022.

A starter in 20-of-22 appearances, he set career-bests in nearly every statistical category and in Mountain West games he averaged 6.1 points, 2.2 rebounds, and dished out 34 assists.

Baker-Mazara, who transferred to SDSU from Duquesne after last season, appeared in 16 of the team's 17 conference games and came off the bench in all.

He averaged 7.9 points and 2.1 rebounds in league play while shooting 47.3 from the floor (43-of-91), 43.2 percent from beyond the arc (16-of-37) and 88.9 percent from the line (24-of-27). In addition, he had 15 steals, 11 assists, and eight blocks.

All five of his double-digit scoring games came in conference play including a game and season-high 20 points at Fresno State on Feb.

ONE WEEK...THREE PLAYER OF THE WEEK HONORS FOR BRADLEY

Senior guard Matt Bradley, in leading the Aztecs to a 3-0 record in the final week of the regular season, was named the Mountain West Player of the Week as well as the ESPN National Player of the Week and Andy Katz's NCAA Digital March Madness Player of the Week.

The San Bernardino, Calif., native averaged 26.7 points, 7.0 rebound and 2.3 assists last week. He was 24-of-48 from the field (50.0 percent), 8-of-19 from distance (42.1 percent) and knocked down 24-of-29 attempts from the charity stripe (82.8 percent).

In the three games: at Wyoming on Monday (2/28), vs. Fresno State on Thursday (3/3) and at Nevada on Saturday (3/5) he totaled 80 points, marking the second time this season, in a three-game stretch he scored 80 or more points. Bradley scored 81 points in three games from Feb. 4-9, the most since Jamaal Franklin scored 84 in three games from Feb. 25-March 3, 2012.

The Aztecs started the week in Laramie Wyo., where Bradley led all scorers with 30 points on 10-of-20 shooting from the field, hit 5-of-9 triples and sank 5-of-7 free throws. He snatched five rebounds and led the team with four assists on the way to a 73-66 win. It is the only loss the Cowboys suffered at home this season and snapped a 14-game win streak for Wyoming on its home floor.

In an epic double overtime win over Fresno State, Bradley recorded his first double-double as an Aztec with a game-high 26 points and 10 rebounds. He was successful on 8-of-18 shots, including a 2-of-7 mark from beyond the arc and sank 8-of-10 free throws. His 10 boards matched a career-best and he added a pair of assists, a steal and a block as the Aztecs defeated the Bulldoas 65-64.

Less than 48 hours later, San Diego State was in Reno for its final regular season game, a matchup against the Wolf Pack. The transfer from Cal, who earlier in the week announced that he would be returning to San Diego State next year, was 6-of-10 from the floor, including a 3-pointer and knocked down 11-of-12 free throws, including a pair with just 26 seconds remaining to give SDSU a 79-75 lead. Bradley shared the team lead with six rebounds and had an assist, as San Diego State held off a furious rally from Nevada to win 79-78.

This is the first time Bradley has been recognized as player of the week by either outlet and is the first time an Aztec has been recognized by either this year.

WHAT HAPPENS IN LAS VEGAS...IS USUALLY GOOD FOR SAN DIEGO STATE

- Since the start of the 2008-09 campaign, San Diego State has 39 victories at Thomas & Mack Center. That is the most victories by any
 school in the nation in any venue in which they have not played a home game during that span. In second place is Villanova in Madison
 Square Garden with 32 victories
- San Diego State is 12-1 in its last 13 games at UNLV (games played at Thomas & Mack Center)...

ROAD (AND NEUTRAL) WARRIORS

With San Diego State playing its 14 road/neutral contest of the season, in its quarterfinal game of the Mountain West Championship, here are some road and neutral site facts about SDSU:

- Since the start of the 2009-10 season, San Diego State's 93-57 (.620) record in road games is the ninth best in the nation.
- Since the start of the 2009-10 season, San Diego State's 146-83 (.638) record in road/neutral games is the eighth best in the nation.
- Since the start of the 2009-10 season, San Diego State's 66-43 (.605) in road games against the Mountain West, which leads the conference.

IT STARTS WITH DEFENSE

The Aztecs' calling card is defense. Entering the Mountain West Championship tournament...

- San Diego State is No. 2 in adjusted defensive efficiency according to KenPom.
- San Diego State is No. 4 in 2-point percentage defense according to KenPom.
- San Diego State is No. 7 in effective field goal percentage defense according to KenPom.
- San Diego State is No. 17 in block percentage according to KenPom.
- San Diego State is No. 32 in turnover percentage according to KenPom.
- San Diego State is No. 36 in steal percentage according to KenPom.
- San Diego State is No. 38 in 3-point percentage defense according to KenPom.
- San Diego State's .379 field goal percentage defense is No. 3 in the nation, leads the Mountain West and the Aztecs have held five of
 its last 11 opponents to under .320 shooting from the floor and only six times this season, has allowed a better than .400 field goal
 percentage.
- San Diego State is ranked 2nd nationally in scoring defense (58.2 ppg), leads the Mountain West and has held its opponents to 60 or fewer points 17 times in 28 games and has allowed more than 66 points just three times this season.
- San Diego State ranks 34th nationally & 1st in the Mountain West in blocked shots per game (4.8).
- San Diego State ranks 41st in the nation and No. 1 the Mountain West in 3-point field goal defense (.306) and held Long Beach State (11/30) without a three on 11 attempts.
- San Diego State's 133 total blocked shots are 47th in the nation & the second most in the Mountain West.
- San Diego State ranks 66th nationally and No. 1 in the Mountain West in steals per game (7.8).

| Fresho | SERIE | s vs | . FR | ESNO STATE (continue | ed) | |
|----------------------------------------------------------------------------------------------------------------------------------------------------------------------------------------------------------------------------------------------------------------------------------------------------------------------------------------------------------------------------------------------------------------------------------------------------------------------------------------------------------------------------------------------------------------------------------------------------------------------------------------------------------------------------------------------------------------------------------------------------------------------------------------------------------------------------------------------------------------------------------------------------------------------------------------------------------------------------------------------------------------------------------------------------------------------------------------------------------------------------------------------------------------------------------------------------------------------------------------------------------------------------------------------------------------------------------------------------------------------------------------------------------------------------------------------------------------------------------------------------------------------------------------------------------------------------------------------------------------------------------------------------------------------------------------------------------------------------------------------------------------------------------------------------------------------------------------------------------------------------------------------------------------------------------------------------------------------------------------------------------------------------------------------------------------------------------------------------------------------|---------|------|------|----------------------|-------|----------------|
| J.30.70 | F.15.69 | | | Fresno | L | 69-87 |
| J.30.71 | | | | *San Diego (PG) | L | 86-88 |
| F13.71 | | | | *Fresno | | |
| F.4.72 | | | | *Fresno | _ | |
| M.4.72 | | | | *San Diego (PG) | | |
| J.13.73 | I | | | *Erocno | ••• | |
| M.3.73 | | | | *Fresno | | |
| J.19.74 | | | | | | |
| F16.74 | | | | *San Diego (PG) | | |
| J.30.75 | I | | | *Fresno | W | |
| 1.31.76 | | | | *San Diego (PG) | W | |
| F.26.76 | | | | *Fresno (d) | | |
| J.27.77 *Fresno L 61-77 E19.77 *San Diego (PG) W 80-58 M.2.77 ^San Diego (PG) (1R) W 51-41 J.21.78 *Fresno L 49-59 E16.78 *San Diego (SA) W 45-41 D.28.85 San Diego (SA) (HB) L 49-61 J.30.93 *San Diego (PG) (d) L 67-72 E6.93 *Fresno L 70-78 J.27.94 *Fresno L 59-76 E3.94 *San Diego (PG) L 79-93 J.21.95 *San Diego (PG) L 79-93 J.21.95 *Fresno L 58-66 M.8.95 ^N-Albuquerque (1R) W 71-57 J.18.96 *Fresno L 67-79 E8.96 *San Diego (SA) Ot-L 89-99 J.30.97 *Fresno L 70-88 M.1.97 *San Diego (SA) (d) L 92-103 J.31.98 *San Diego (SA) (d) L 92-103 J.31.98 *San Diego (CA) L 94-97 E26.98 *Fresno L 70-86 M.5.98 ^N-Las Vegas (QF) L 57-92 J.28.99 *Fresno L 62-70 D.8.01 21 San Diego (CA) W 93-78 M.11.07 Fresno (1) (WV) W 89-72 M.22.08 San Diego (CA) W 93-78 M.23.09 Fresno L 62-70 D.3.15 16 *Fresno W 65-62 E9.13 *San Diego (VA) W 80-56 E9.13 *San Diego (VA) W 80-56 E9.13 *San Diego (VA) W 80-60 M.1.14 13 *Fresno L 57-59 J.27.15 *San Diego (VA) W 58-47 J.19.16 *San Diego (VA) W 58-47 J.19.16 *San Diego (VA) U 57-53 J.77.15 *San Diego (VA) U 57-54 M.2.16 ^N-Las Vegas (QF) (d) W 73-67 E6.18 *Fresno L 61-79 M.8.18 ^N-Las Vegas (QF) (d) W 64-52 J.22.17 *San Diego (VA) L 73-77 E6.18 *Fresno L 61-79 M.8.18 ^N-Las Vegas (QF) (d) W 64-52 J.22.19 *Fresno L 62-66 M.6.19 *San Diego (VA) L 73-77 E6.18 *Fresno L 61-79 M.8.18 ^N-Las Vegas (QF) (d) W 64-52 J.22.19 *Fresno L 62-66 M.6.19 *San Diego (VA) L 74-76 E7.50 Fresno U 67-53 E7.50 Fresno W 61-54 | | | | *San Diego (PG) | | |
| F.19.77 | | | | *Fresno | | |
| M.2.77 | | | | *Fresno | - | |
| J.21.78 | | | | San Diego (PG) | | |
| F.16.78 | | | | *Fraction | | |
| D.28.85 San Diego (SA) (HB) L 49-61 | | | | *San Dieao (SA) | _ | |
| J.30.93 | | | | | | |
| Fresho | | | | | | |
| J.27.94 | F.6.93 | | | *Fresno | Ĺ | |
| F.3.94 | | | | *Fresno | L | 59-76 |
| F.11.95 | | | | *San Diego (PG) | | |
| M.8.95 | | | | *San Diego (PG) | - | |
| J.18.96 | | | | | _ | |
| F.8.96 | | | | ^N-Albuquerque (TR) | | |
| J.30.97 | | | | | - | |
| M.1.97 | | | | *Erospo | | |
| J.31.98 | | | | *Can Dieao (CV) (4) | _ | |
| F.26.98 | | | | *San Diego (SA) (u) | | |
| M.5.98 | | | | *Fresno | _ | |
| J.28.99 | | | | ^N-Las Vegas (QF) | Ĺ | 57-92 |
| N.27.00 | | | | *Fresno | L | |
| D.8.01 21 San Diego (CA) W 93-78 | | | | *San Diego (CA) | L | |
| N.11.07 | | | | | | |
| N.22.08 San Diego (CA) (d) W 80-56 N.23.09 Fresno (WW) W 62-58 J.9.13 16 *Fresno (WW) W 65-62 F.9.13 *San Diego (VA) (d) W 75-53 J.15.14 10 *San Diego (VA) W 68-60 M.1.14 13 *Fresno W 52-67 J.3.15 *Fresno L 57-59 J.27.15 *San Diego (VA) W 58-47 J.19.16 *San Diego (VA) ot-W 73-67 F.10.16 *Fresno L 57-58 M.12.16 *N-Las Vegas (CH) (d) L 63-68 F.4.17 *Fresno (d) W 70-67 F.22.17 *San Diego (VA) L 55-63 J.17.18 *San Diego (VA) L 73-77 F.6.18 *Fresno L 61-79 M.8.18 ^N-Las Vegas (QF) (d) W 64-52 J.22.19 *Fresno L 62-66 <td></td> <td></td> <td>21</td> <td></td> <td></td> <td></td> | | | 21 | | | |
| N.23.09 | | | | | | 89-72 |
| 1.9.13 | | | | | | 40-00 40-00 |
| F.9.13 *San Diego (VA) (d) W 75-53 J.15.14 10 *San Diego (VA) W 68-60 M.1.14 13 *Fresno W 82-67 J.3.15 *Fresno L 57-59 J.27.15 *San Diego (VA) W 58-47 J.19.16 *San Diego (VA) ot-W 73-67 F.10.16 *Fresno L 57-58 M.12.16 ^N-Las Vegas (CH) (d) L 63-68 F.4.17 *Fresno (d) W 70-67 F.22.17 *San Diego (VA) L 55-63 J.17.18 *San Diego (VA) L 73-77 F.6.18 *Fresno L 61-79 M.8.18 ^N-Las Vegas (QF) (d) W 64-52 J.22.19 *Fresno L 62-66 M.6.19 *San Diego (VA) L 74-76 J.1.20 13 *San Diego (VA) (d) W 61-52 J.14.20 7 *Fresno W | | 16 | | | | |
| J.15.14 10 | | 10 | | | | |
| M.1.14 13 *Fresno W 82-67 J.3.15 *Fresno L 57-59 J.27.15 *San Diego (VA) W 58-47 J.19.16 *San Diego (VA) ot-W 73-67 F.10.16 *Fresno L 57-58 M.12.16 ^N-Las Vegas (CH) (d) L 63-68 F.4.17 *Fresno (d) W 70-67 F.22.17 *San Diego (VA) L 55-63 J.17.18 *San Diego (VA) L 73-77 F.6.18 *Fresno L 61-79 M.8.18 ^N-Las Vegas (QF) (d) W 64-52 J.22.19 *Fresno L 62-66 M.6.19 *San Diego (VA) L 74-76 J.1.20 13 *San Diego (VA) (d) W 61-52 J.14.20 7 *Fresno W 64-55 F.18.21 25 *Fresno W 67-53 F.20.21 25 *Fresno W <td< td=""><td></td><td>10</td><td></td><td>*San Diego (VA)</td><td></td><td></td></td<> | | 10 | | *San Diego (VA) | | |
| J.3.15 | | | | | W | |
| J.19.16 *San Diego (VA) ot-W 73-67 F.10.16 *Fresno L 57-58 M.12.16 ^N-Las Vegas (CH) (d) L 63-68 F.4.17 *Fresno (d) W 70-67 F.22.17 *San Diego (VA) L 55-63 J.17.18 *San Diego (VA) L 73-77 F.6.18 *Fresno L 61-79 M.8.18 ^N-Las Vegas (QF) (d) W 64-52 J.22.19 *Fresno L 62-66 M.6.19 *San Diego (VA) L 74-76 J.1.20 13 *San Diego (VA) (d) W 61-52 J.14.20 7 *Fresno W 64-55 F.18.21 25 *Fresno W 67-53 F.20.21 25 *Fresno W 75-57 F.19.22 *Fresno W 61-44 | | | | *Fresno | L | |
| F.10.16 *Fresno L 57-58 M.12.16 ^N-Las Vegas (CH) (d) L 63-68 F.4.17 *Fresno (d) W 70-67 F.22.17 *San Diego (VA) L 55-63 J.17.18 *San Diego (VA) L 73-77 F.6.18 *Fresno L 61-79 M.8.18 ^N-Las Vegas (QF) (d) W 64-52 J.22.19 *Fresno L 62-66 M.6.19 *San Diego (VA) L 74-76 J.1.20 13 *San Diego (VA) (d) W 61-52 J.14.20 7 *Fresno W 64-55 F.18.21 25 *Fresno W 67-53 F.20.21 25 *Fresno W 75-57 F.19.22 *Fresno W 61-44 | | | | | | |
| M.12.16 ^N-Las Vegas (CH) (d) L 63-68 F.4.17 *Fresno (d) W 70-67 F.22.17 *San Diego (VA) L 55-63 J.17.18 *San Diego (VA) L 73-77 F.6.18 *Fresno L 61-79 M.8.18 ^N-Las Vegas (QF) (d) W 64-52 J.22.19 *Fresno L 62-66 M.6.19 *San Diego (VA) L 74-76 J.1.20 13 *San Diego (VA) (d) W 61-52 J.14.20 7 *Fresno W 64-55 F.18.21 25 *Fresno W 67-53 F.20.21 25 *Fresno W 75-57 F.19.22 *Fresno W 61-44 | | | | | | |
| F.4.17 *Fresno (d) W 70-67 F.22.17 *San Diego (VA) L 55-63 J.17.18 *San Diego (VA) L 73-77 F.6.18 *Fresno L 61-79 M.8.18 ^N-Las Vegas (QF) (d) W 64-52 J.22.19 *Fresno L 62-66 M.6.19 *San Diego (VA) L 74-76 J.1.20 13 *San Diego (VA) (d) W 61-52 J.14.20 7 *Fresno W 64-55 F.18.21 25 *Fresno W 67-53 F.20.21 25 *Fresno W 75-57 F.19.22 *Fresno W 61-44 | | | | | _ | |
| F.22.17 *San Diego (VA) L 55-63 J.17.18 *San Diego (VA) L 73-77 F.6.18 *Fresno L 61-79 M.8.18 ^N-Las Vegas (QF) (d) W 64-52 J.22.19 *Fresno L 62-66 M.6.19 *San Diego (VA) L 74-76 J.1.20 13 *San Diego (VA) (d) W 61-52 J.14.20 7 *Fresno W 64-55 F.18.21 25 *Fresno W 67-53 F.20.21 25 *Fresno W 75-57 F.19.22 *Fresno W 61-44 | | | | | | |
| J.17.18 *San Diego (VA) L 73-77 F.6.18 *Fresno L 61-79 M.8.18 ^N-Las Vegas (QF) (d) W 64-52 J.22.19 *Fresno L 62-66 M.6.19 *San Diego (VA) L 74-76 J.1.20 13 *San Diego (VA) (d) W 61-52 J.14.20 7 *Fresno W 64-55 F.18.21 25 *Fresno W 67-53 F.20.21 25 *Fresno W 75-57 F.19.22 *Fresno W 61-44 | | | | | | |
| F.6.18 *Fresno L 61-79 M.8.18 ^N-Las Vegas (QF) (d) W 64-52 J.22.19 *Fresno L 62-66 M.6.19 *San Diego (VA) L 74-76 J.1.20 13 *San Diego (VA) (d) W 61-52 J.14.20 7 *Fresno W 64-55 F.18.21 25 *Fresno W 67-53 F.20.21 25 *Fresno W 75-57 F.19.22 *Fresno W 61-44 | | | | | | |
| M.8.18 ^N-Las Vegas (QF) (d) W 64-52 J.22.19 *Fresno L 62-66 M.6.19 *San Diego (VA) L 74-76 J.1.20 13 *San Diego (VA) (d) W 61-52 J.14.20 7 *Fresno W 64-55 F.18.21 25 *Fresno W 67-53 F.20.21 25 *Fresno W 75-57 F.19.22 *Fresno W 61-44 | | | | | _ | |
| J.22.19 | | | | | _ | |
| M.6.19 *San Diego (VA) L 74-76 J.1.20 13 *San Diego (VA) (d) W 61-52 J.14.20 7 *Fresno W 64-55 F.18.21 25 *Fresno W 67-53 F.20.21 25 *Fresno W 75-57 F.19.22 *Fresno W 61-44 | | | | *Fresno | | |
| J.1.20 13 *San Diego (VA) (d) W 61-52 J.14.20 7 *Fresno W 64-55 F.18.21 25 *Fresno W 67-53 F.20.21 25 *Fresno W 75-57 F.19.22 *Fresno W 61-44 | | | | *San Diego (VA) | | |
| J.14.20 7 *Fresno W 64-55 F.18.21 25 *Fresno W 67-53 F.20.21 25 *Fresno W 75-57 F.19.22 *Fresno W 61-44 | J.1.20 | 13 | | *San Diego (VA) (d) | W | |
| F.20.21 25 *Fresno W 75-57 F.19.22 *Fresno W 61-44 | | | | *Fresno | | |
| F.19.22 *Fresno W 61-44 | | | | | | |
| | | 25 | | *Fresno | | |
| M.3.22 San Diego (VA) Zot-W 65-64 | | | | | | |
| | M.3.22 | | | Sau Diego (VA) | ZOT-W | 00-64 |

d - day; AG - Aztec Gym; PG - Peterson Gym, SA - Sports Arena; CA - Cox Arena; VA - Viejas Arena; HB - Holiday Bowl Classic; WV - World Vision Classic; QF - Quarterfinal; CH - Championship; N - Neutral site; 1R - First Round; * - conference game; ^ - conference tournament

2021-22 PLAYER HONORS

Matt Bradley

Mountain West Newcomer of the Year (coaches & media)
First-Team All-Mountain West (coaches)

Second-Team All-Mountain West (media)

Preseason Mountain West Newcomer of the Year Mountain West Player of the Week (Jan. 10 & March 6)

ESPN National Player of the Week (March 7)

NCAA Digital March Madness Player of the Week (March 7)

Jerry West Shooting Guard Award Preseason Watch List John R. Wooden Award Preseason Watch List Naismith Trophy Preseason Watch List

No. 24 among returning players in 2021-22 -Andy Katz (360 Podcast)

Preseason First-team All-Mountain West No. 10 Impact Transfer (nationally)

-Jon Rothstein

Chad Baker-Mazara

Mountain West Sixth Man of the Year (coaches)

No. 10 Under the Radar Transfer (nationally)
-Jon Rothstein

Lamont Butler

Mountain West All-Defensive Team (coaches) All-Tournament Team - Paycom Wooden Legacy

Keshad Johnson

Mountain West Player of the Week (Jan. 3)

Nathan Mensah

Defensive Player of the Year (coaches & media) Mountain West All-Defensive Team (coaches) Honorable Mention All-Mountain West (coaches) Third-Team All-Mountain West (media)

No. 5 Breakout Player (nationally)

-Jon Rothstein

Purple - denotes Mountain West honors (preseason, in-season & postseason) Black - denotes preseason honors

Red - denotes other in-season honors

BEST ROAD & NEUTRAL RECORDS

Below is a look at the best road & neutral records in the nation since the start of the 2009-10 campaign. (through the games of March 7)

| Rk. | Team | W | L_ | Pct. |
|------|-----------------|-----|----|------|
| _1. | Gonzaga | 199 | 49 | .802 |
| 2. | Duke | 170 | 71 | .705 |
| _3. | Kansas | 171 | 72 | .704 |
| _4. | Villanova | 170 | 79 | .683 |
| _5. | Wichita State | 149 | 75 | .665 |
| _ 6. | Kentucky | 158 | 82 | .658 |
| _7. | Belmont | 161 | 90 | .641 |
| 8. | San Diego State | 146 | 83 | .638 |
| 9. | Saint Mary's | 130 | 74 | .637 |
| 10. | Virginia | 136 | 79 | .633 |

KEYS TO VICTORY

- San Diego State is 20-1 this season when leading at the half. (SDSU is 166-20 (.892) in the last 186)
- San Diego State is 19-0 this season when leading with five minutes to play. (SDSU is 361-12 (.968) in the last 373)
- San Diego State 16-4 this season when scoring first. (SDSU is 199-52 (.793) in the last 251)
- San Diego State is 17-1 this season when it has outrebounded its opponent. (SDSU is 224-36 (.862) in the last 260)
- San Diego State is 18-2 this season when it shoots a higher field goal percentage. (SDSU is 261-17 (.935) in the last 279)
- San Diego State is 17-3 this season when it limits its opponent to a 40% or lower shooting percentage. (SDSU is 288-37 (.886) in the last 325)
- San Diego State is 12-4 this season when it holds its opponent to under 60 points. (SDSU is 73-6 (.924) in the last 79)
- San Diego State is 13-2 this season when it commits fewer turnovers than its opponent. (SDSU is 127-21 (.858) in the last 148)
- In 2019-20, the Aztecs' 16 road/neutral road wins were the most in the nation.

STREAKS ON THE LINE FOR THE AZTECS ON THURSDAY

When the Aztecs play its Quarterfinal game on Thursday here are the streaks that are on the line for SDSU:

- 35-game win streak when San Diego State is leading with five minutes to play.
- 31-game win streak when San Diego State shoots 50% or better.
- 14-game win streak in MW tournament quarterfinal games
- 12-game win streak when San Diego State scores 65 points against Nevada.
- 11-game win streak when San Diego State leads at the half.
- 9-game win streaks against San Jose State, regardless of location.
- 7-game win streak in games played on Thursday.
- 6-game win streak against Fresno State, regardless of location.
- 5-game win streak when San Diego State outrebounds its opponent.

74 WINS IN LESS THAN THREE YEARS...AND MORE

Since the start of the 2019-20 season, San Diego State, through the games of March 5 has a 74-14 record.

- The 74 victories are tied for the seventh most in three seasons in program history and its 84.1 percent winning percentage is the best for any Aztec teams over a three-year period since the start of its Division I era (1970-71).
- In four seasons, SDSU has racked up 95 wins which is the 10th most for San Diego State in its Division I era and its 77.9 percent winning
 percentage (95-27) is the third best in that time frame.
- In the five seasons Brian Dutcher has been at the helm of the program, his Aztecs 117 triumphs are the fourth most in program history and his 75.5 win percentage (117-38), is the best of any head coach in the 101 years of San Diego State basketball and the 12th best in the nation in that timeframe.

AZTECS DON'T MISS A BEAT WITH DUTCHER

Brian Dutcher has been on The Mesa for 23 seasons, 18 of them as the top man on San Diego State Hall of Fame Head Coach Steve Fisher's bench. In that time, he experienced 384 victories, 10 Mountain West titles and helped the Aztecs to 13 postseason tournaments, including 10 NCAA appearances and a pair of Sweet 16 berths (2011, 2014).

- Since his ascension to the top job prior to the 2017-18 season, he has captured four Mountain West crowns and guided his team to the championship game in the league tournament each year.
- In his inaugural campaign, in 2017-18, he was the only first-year Division I head coach to guide his team to the NCAA Tournament.
- He is the only head coach in program history to win at least 20 games in each of his first five seasons.
- His 117 wins in his first five seasons are a program record for victories in a coach's initial five campaigns.
- His 117 wins to date are the most of any first-time head coach who started at his current institution at the start of the 2017-18 season, and he is one of two in that group who has reached triple digit wins (also: Bob Richey, Furman).

CALIFORNIA DREAMIN' FOR SDSU...CALIFORNIA NIGHTMARE FOR IN-STATE OPPONENTS

- San Diego State opened the 2021-22 season defeating in-state foe in UC Riverside and played six of its 11 non-conference games against
 California opponents, going 5-1 in those contests and 4-0 against its two in-state conference opponents (Fresno State & San Jose State).
- Since the start of the Coach Dutcher/Fisher era (1999-2000), the Aztecs are 122-34 (.782) against 24 of the other 25 current Division I schools in California (SDSU has not played Cal Baptist), and have a winning record against all but four of those 24 opponents, including a 18-9 record against Fresno State and 15-1 against San Jose State.
- In the last 94 home games against those same 24 opponents, and starting in 1999-2000, San Diego State is 83-11 (.883).
- In program history against the 24 schools, the Aztecs are 456-324 (.585) overall.

SAN DIEGO STATE VS. THE MOUNTAIN WEST CONFERENCE

- San Diego State is 409-308 vs. current members of the Mountain West Conference and had won 16-straight matchups against its conference
 opponents, prior to its loss to Boise State (Jan. 22).
- The Aztecs are 98-95 away from home against members of the Mountain West since the start of the 1999-00 season. Of those 98 victories,
 50 have come by 10 or more points.
- On its home floor, the SDSU has a 240-90 (72.7 percent) record against the Mountain West, has won 17 of its last 18 league games and
 has outscored its opponents by 15.6 points per game in those contests.
- Overall San Diego State has won 57.0 percent (409-308) of its games against the current Mountain West teams (H: 240-90, A: 135-198, N: 34-20).

FAST BREAKS

- With its 65-64 win vs. Fresno State & 79-78 win at Nevada, it is the first time in the Brian Dutcher/Steve Fisher era that San Diego State
 has won consecutive one-point games in back-to-back games.
- Against Fresno State, San Diego State won its 20th game of the season. It is the fifth consecutive 20-win season (every season with Brian Dutcher as head coach), the 15th in the last 16 seasons and the 26th in school history.
- Versus Fresno State, San Diego State won in double overtime, and it was the first double OT game for the Aztecs since a Nov.24, 2014, victory against Brigham Young in Maui (92-87).

- San Diego State has won at least 19 games in each of the last 17 seasons, which is tied for the third-longest active Division I streak of consecutive seasons with at least 19 victories (1. Kansas 39, 2. Gonzaga 25, 3. San Diego State, Belmont and Brigham Young 17, list includes this season with all teams on the list having reached at least 19 wins).
- San Diego State is the only team to defeat Wyoming in 14 games in the Arena-Auditorium this year (13-1) and snaps Wyoming's 14-game
 homecourt win streak, tied for the 13th longest streak nationally, dating to March 6, 2021 vs. UNLY.
- Matt Bradley scored a career-high 30 points, 5 rebounds and 4 assists at Wyoming. It is the most points for an Aztec player since Matt
 Mitchell scored 35 against Brigham Young (12-18-20) Fresno State's 41 points scored on Feb. 19 are the fewest points for the Bulldogs
 in any game since scoring 43 points against Colorado on Dec. 12, 2012 and the fewest points Fresno State has scored in the series since
 Feb. 16, 1978.
- San Diego State has won its ninth conference game. This is the 17th straight season the Aztecs have won at least nine Mountain West
 Conference games, which is far and away the longest such streak in the league (next is Nevada at 6, entering this season).
- San Diego State defeated Fresno State for the fifth consecutive time (four of those games have been played in Fresno).
- Since the start of the 2019-20 campaign, San Diego State is 4-0 at Fresno State while the rest of the nation is 12-24 playing against the Bulldoas at the Save Mart Center.
- San Diego State has handed Fresno State three of its last seven home losses and four of its last 13 losses at the Save Mart Center.
- This is the fifth consecutive season that the Aztecs have won at least four consecutive games during the month of February, which is tied for the third-longest active streak nationally (Duke 16, Gonzaga 6).
- The 19-point deficit (75-56 on 2/15) was tied for Utah State's largest loss of the season (also vs. Iowa on Dec. 18).
- San Diego State shot 62.5 percent from the field vs. Air Force (2/12), its highest field goal percentage in a game since shooting 68.2
 percent against Wyoming on 2-19-13.
- Matt Bradley's 81 points in the three games from Feb. 4 to Feb. 9 are the highest three-game total for an Aztec since Jamaal Franklin scored 84 points, Feb. 25-Mar. 3, 2012.
- San Diego State is 31-7 during the month of February in the Brian Dutcher era.
- San Diego State has won 34 straight games when scoring at least 65 points and is 67-1 the last 68 times when reaching that point total.
- Against Nevada (2/6), Matt Bradley became just the fourth player in the Brian Dutcher/Steve Fisher era to post a game with at least 26 points, seven rebounds, three assists and three steals (also: Jalen McDaniels (1-26-19), Jamaal Franklin (12-30-11) and Brandon Heath (2-24-07).
- San Diego State rallied from a 13-point deficit to win vs. Nevada (2/6). It is the largest deficit overcome for a victory since rallying from 16 down to defeat Pepperdine on 12-6-21.
- The Aztecs have won 90 consecutive games at home when shooting 50 percent or better from the floor.
- Vs. Air Force (2/12) SDSU had six players score nine or more points and had a season-high seven dunks: Keshad Johnson 3, Nathan Mensah 3, Joshua Tomaic (1).

A LOOK BACK ON THE LAST NINE GAMES

In its last nine games beginning at San Jose State (2/9) and running through Nevada (3/5), the Aztecs, known for stifling defense, have shown some offensive fire.

- During the nine games (8-1), San Diego State won five contests by 10 or more points, one by seven, a pair of one-point victories, and fell by a point in a Quad 1 game at Boise State.
- San Diego State has shot 47.7 percent (228-of-478) from the field, and 41.8 percent (59-of-141) from distance.
- San Diego State has outscored its opponent 635-544 (+91 points), outrebounded them 305-273 (+32 rebounds), and had more
 assists, 107-92 (+15 assists).
- San Diego State has never trailed in the second half in seven of its eight wins.

PLAYER TIDBITS

Senior Guard Matt Bradley

Overall: 17.8 points, 5.3 rebounds, 2.6 assists, 45.3 FG%

2021-22 Mountain West Newcomer of the Year (coaches & media)

2021-22 First-Team All-Mountain West (coaches)

2021-22 Second-Team All-Mountain West (media)

Mountain West Player of the Week (Jan. 10 & March 6)

ESPN National Player of the Week (March 7)

Andy Katz's NCAA March Madness Player of the Week (March 7)

Two-time second-team All-Pac-12 (2019-20 & 2020-21)

- 81 points in the three games from Feb. 4-9 are the most in a three game stretch for an Aztec since Jamaal Franklin scored 84 points, Feb. 25-Mar. 3, 2012.
- In the final three games of the regular season, he totaled 80 points, including a career-high 30 points at Wyoming, (26.7 ppg) and averaged 7.0 rebounds and 2.3 assists.
- Has shot over 50 percent from the field in 8 of the last 14 games and over 40 percent in 18-of-28 games this season.
- Since Jan. 24, (12 games) is one of six players in the nation to average at least 20.4 points, 5.5 rebounds, 3.2 assists.
- Against UNLV (1/24) & at Utah State (1/26), he was 18-of-23 from the field (.783), it is the highest two-game shooting percentage (min. 20 field goal attempts) for an Aztec since Aerick Sanders went 20-of-21 (.952) in back-to-back games against Cal Poly (12/18/03) and Eastern Washington (12/20/03).
- In 22 career games against MW competition, 5 of which were at California, he has averaged 18.9 points, 5.2 rebounds and 2.5 assists &
 has a 17-5 record.
- In 2020-21, was 1-of-5 players in Division I to average 18.0 points per game, while shooting at least .455 from the field, .364 from the bonus distance, a minimum of .821 from the line, and grabbing 4.6 rebounds per game.
- 1,292 pts. in 85 career games entering 2021-22 (1-of-12 players nationally to score at least 1,290 points in the last three seasons).
- Among active Division I players, ranks No. 36 in points per game (15.8), No. 39 in free throws made (399) & No. 50 in total points (1,786).
- Led the Aztecs w/23 points vs. UC Riverside (11/9) the most in an Aztec debut since Jerome Habel scored 23 points vs. California on Nov. 18, 2006.
- In the last 77 games has reached double figures 71 times, including 24 times (20-3) in 28 games as an Aztec.
- The only active player in Division I, whose first collegiate season was in 2018-19, to have at least 1,786 points, 519 rebounds and has shot
 at least .400 in both the field and 3-point range

AZTEC COACHING STAFF

BRIAN DUTCHER, HEAD COACH

- 5th season as head coach (117-38 record, 66-22 MW)
- 23rd year at SDSU
- 1989 NCAA champion
- 3 NCAA title game appearances
- 18 NCAA tournament appearances
- 14-time Mountain West champion
- 2020 USA Today National Coach of the Year
- 2020 & 2021 MW Coach of the Year (coaches & media)
- 2020 & 2021 NABC District 17 Coach of the Year
- 2020 USBWA District IX Coach of the Year

DAVE VELASQUEZ, ASSISTANT COACH

- 9th season as assistant coach (222-76 record, 121-39 MW)
- 20th season at San Diego State, 9th as AC
- Started as a student manager in 2002-03, then head manager, walk-on, scholarship athlete, director of player development and now AC

CHRIS ACKER, ASSISTANT COACH

- 3rd season as assistant coach (74-14 record, 44-8 MW)
- 7th year as a Division I AC
- Was 92-9 in six years as HC at Citrus College in Los Angeles
- Won a state title w/ Citrus College in 2008
- Played professionally in both internationally and domestically

JAYDEE LUSTER, ASSISTANT COACH

- 1st season as assistant coach (21-7 record, 13-4 MW)
- 6th season as a Division I AC

BEST OF THE BEST...OF THE BEST

Below is a look at the best records since the start of the 2009-10 campaign. (through the games of March 7)

| Rk. | Team | W | L | Pct. |
|-----|-----------------|-----|-----|------|
| 1. | Gonzaga | 391 | 62 | .863 |
| 2. | Kansas | 378 | 84 | .818 |
| 3. | Duke | 363 | 92 | .798 |
| 4. | Kentucky | 364 | 99 | .786 |
| _5. | Wichita State | 334 | 102 | .766 |
| 6. | Villanova | 335 | 105 | .761 |
| 7. | Saint Mary's | 327 | 103 | .760 |
| 8. | San Diego State | 330 | 107 | .755 |
| 9. | Belmont | 321 | 105 | .754 |
| 10. | Arizona | 330 | 112 | .747 |

SERIES HISTORY VS. MOUNTAIN WEST

vs. CURRENT MEMBERSHIP

vs. MW: 409-308 (H: 240-90, A: 135-198, N: 34-20)

Streak: W4 (last: M.5.22 at Nevada)

| | All-Time | MWC | |
|----------------|-----------------|---------|--------|
| School | W-L | W-L | Streak |
| Air Force | 62-24 | 32-14 | Won 6 |
| Boise State | 17-9 | 16-9 | Lost 2 |
| Colorado State | 47-43 | 35-16 | Lost 2 |
| Fresno State | 68-56 | 14-8 | Won 6 |
| <u>Nevada</u> | 24-6 | 19-3 | Won 8 |
| New Mexico | 43-48 | 26-22 | Won 3 |
| San Jose State | 45-35 | 15-1 | Won 9 |
| UNLV | 40-37 | 36-20 | Won 3 |
| Utah State | 15-9 | 16-6 | Won 1 |
| Wyoming | 48-41 | 30-17 | Won 8 |
| TOTALS | 409-308 | 238-116 | Won 4 |

SERIES VS. SAN JOSE STATE

| | iego State leads, 45-3 | | |
|--------------------------|------------------------------|-----------|-----------------|
| Home (Viejo | ıs Ārena) | | 31-8 (11-0) |
| | nt Center) | | |
| Neutral (Th | omas & Mack Center) | | 1-1 (0-0) |
| SDSU as Top | 25 Team | 2-0 (H | l: 1-0, A: 1-0) |
| vs. Top 25 S | JSU Team | | 0-0 |
| MWC Era | San [| Diego Sta | te leads, 15-1 |
| Dutcher vs. | San Jose State | 9-0 (H | l: 6-0, Á: 3-0) |
| Date SD | | | Score |
| D.22.36 | San Jose | L | 32-34 |
| D.23.36 | San Jose | W | 37- <u>35</u> |
| M.3.39 | San Diego | W | 38-33 |
| M.4.39 | San Diego | W | 57-28 |
| M.1.40 | *San Jose | L | 27-46 |
| M.2.40 | *San Jose | Ī | 18-31 |
| J.20.41 | *San Diego | L | 27-44 |
| J.21.41 | *San Diego | W | 50-39 |
| F.24.41 | *San Jose | ï | 48-53 |
| F.25.41 | *San Jose | Ī | 37-41 |
| M.2.42 | *San Diego | W | 35-33 |
| M.3.42 | *San Diego | W | 40-34 |
| M.4.42 | *San Diego | ï | 45-46 |
| M.5.42 | *San Diego | w | 66-47 |
| J.11.46 | San Jose | W | 40-32 |
| J.12.46 | San Jose | ï | 40-51 |
| F.22.46 | San Diego | W | 54-42 |
| F.23.46 | San Diego | W | 47-35 |
| J.13.47 | *San Jose | L | 25-48 |
| F.17.47 | *San Diego | W | 42-39 |
| F.9.48 | *San Diego | L | 39-55 |
| M.1.48 | *San Jose | Ĺ | 49-61 |
| J.7.49 | *San Diego | 2ot-L | 52-55 |
| F.5.49 | *San Jose | Z01-L | 55-65 |
| J.13.50 | *San Diego | <u> </u> | 52-60 |
| F.17.50 | *San Jose | Ĺ | 48-59 |
| F.23.51 | San Jose | Ĺ | 37-68 |
| F.24.51 | San Jose | Ĺ | 46-50 |
| F.29.52 | San Diego | <u>i</u> | 53-64 |
| M.1.52 | San Diego | W | 61-60 |
| F.27.53 | San Jose | vv L | 54-66 |
| F.28.53 | San Jose | Ĺ | 61-77 |
| J.28.55 | *San Jose | Ĺ | 46-59 |
| D.19.55 | San Diego | W | 57-50 |
| <u>D.19.55</u> F.1.58 | San Jose | w L | 60-63 |
| D.12.58 | San Diego (PO) | W | 63-50 |
| J.31.59 | San Jose | vv L | 39-48 |
| J.30.60 | San Jose | <u>L</u> | 52-57 |
| J.31.70 | *San Diego (PG) | W | 85-74 |
| F.14.70 | - | W | 85-74 |
| J.29.71 | *San Jose *San Jose | W | 102-83 |
| F.12.71 | *San Diego (PG) | W | 115-102 |
| | *San Jose | ot-L | • |
| J.29.72 | | OI-L W | 63-65 |
| <u>F.19.72</u> | *San Diego (PG) | | 80-73 |
| J.6.73 | *San Jose *San Diago (PG) | L | 50-52 |
| <u>F.17.73</u> | *San Diego (PG) | W | 76-73 40 01 |
| J.10.74 | *San Jose | L | 69-81 72-71 |
| M.2.74 | *San Diego (PG) | W | 73-71 |
| F.8.75 | *San Jose | L | 73-77 |
| F.13.75 | *San Diego (PG) | W | 95-77 72 71 |
| F.5.76 | *San Jose | W | 73-71 |
| F.14.76 | *San Diego (PG) | DC) W | 74-82 |
| M.6.76 | N-Stockton (SF) (| | 67-64 |
| J.22.77 | *San Diego (PG) | W | 88-80 |
| | | | |

Senior Guard Trey Pulliam

Overall: 8.4 points, 2.6 rebounds, 3.4 assists, 1.1 steals, 38.7 FG%

2020-21 Honorable Mention All-Mountain West (media)

- In 12 away/neutral games this season, is averaging 8.4 points, 3.6 assists and 2.6 rebounds.
- When he reaches double figure scoring, SDSU is 17-2 in his Aztec career.
- In his last 38 games, has averaged 9.0 points, 3.6 assists, 2.7 rebounds compared to 4.0 points, 2.3 assists and 2.3 rebounds in his first 49 games as an Aztec.
- Can play both point and shooting guard & scores from all three levels.
- In 57 career games vs. Mountain West competition (48-9) is averaging 5.9 points with 2.4 rebounds, 2.7 assists and 1.0 steals.
- His combined 30 points vs. Cal State Fullerton (12/8) & Saint Mary's (12/17) is the highest two-game output of his major college career.
- At the start of this season, among players who began their DI career in 2019-20 and are still competing, his 53 victories and .883 winning
 percentage (53-7) in his first two seasons ranked 2nd in the NCAA and his 159 assists are tops among the group.
- Equaled a major college career-bests with 8 assists vs. Georgetown (11/25) & at Fresno State (2/19) and 7 rebounds vs. Cal State Fullerton (12/8)
- In his SDSU career, when he totals at least four assists in a game, the Aztecs are 24-4 and he averages 5.3 dimes in those contests.
- Missed the first game of his Aztecs career at UNLV (1/1), snapping a 71-game streak, which included 39 straight starts.
- For his career (87 games) has a 1.99:1 assist-to-turnover ratio.
- 17 of his 19 career double figure scoring games have come in the last 37 contests.
- In 2019-20 scored a career-high 18 points on 6-of-6 shooting from the floor at UNLV (1/26), becoming the fifth player in the Dutcher/ Fisher era, and first since Zylan Cheatham (vs. Savannah State, 11-28-16), to score at least 18 points without missing a shot from the field (previous four players: Cheatham, Aerick Sanders, Kyle Spain and Billy White).
- Has played 30+ minutes in 17-of-27 games this year, including six in a row to start the season..

Sophomore Guard Lamont Butler

Overall: 7.2 points, 2.2 rebounds, 2.1 assists, 1.9 steals, 37.5 FG%

2021-22 Mountain West All-Defensive Team

Paycom Wooden Legacy All-Tournament Team

- No. 2 in the MW & No. 61 in the nation in steals per game (1.9).
- In his last 15 games against Mountain West opponents is averaging 5.7 points, 1.9 rebounds, 2.1 assists, 1.7 steals and has two blocked shots.
- Scored in double figures (10.7 ppg) vs. Long Beach State, Colorado State & Boise State, the longest streak of consecutive double digit
 games in his career.
- When he has three or more steals in a game, he averages 9.4 points, 3.6 steals, 2.6 rebounds, 2.9 assists.
- The team is 40-11 in games in which he has played, and is 18-5 in his starts where he is averaging 7.2 points, 2.4 rebounds & 2.3
 assists
- Appeared in the first 35 games of his college career, including two starts in 2020-21 and five games this year before an injury vs. Long Beach State shelved him for 40 days/5 games.
- In games in which he has a minimum of 3 assists, SDSU is 14-2, and he averages 8.3 points, 2.8 assists, 2.8 rebounds and 4.0 steals.
- Dished out a career-high 6 assists vs. Wyoming (1/28/21).
- Scored a career-best 16 points (6-of-6 FG & 3-of-3 3FG) vs. Georgetown (11/25) in the semifinal of the Paycom Wooden Legacy (the
 first SDSU player in 26 seasons to post a perfect night shooting from the field with at least six field goal attempts and at least three
 3--point field goal attempts).
- Was the only freshman to appear in all 28 games last year & earned his first two starts at Air Force (1/22/21 & 1/24/21), and this
 season has played in 20 games, including earning a starting assignment in each of the last 18 contests.
- His 13 points at Utah State (1/16/21) are the most by a San Diego State true freshman since Matt Mitchell scored 17 points at Air Force on Feb. 21, 2018.
- Combine his 13 pts & 5 steals at Utah State (1/16/21) and he is just the third San Diego State true freshman to have at least that many
 points and steals in a game since the start of the 1996-97 season (Kyle Spain & Richie Williams in 2005-06).
- Is the first Aztec true freshman to start back-to-back games (1/22/21 & 1/24/21 vs. Air Force) since Nathan Mensah on Match 15 & 16 in the 2018-19 season and is just the third freshman in the last four-plus seasons to start a game for SDSU (Matt Mitchell & Nathan Mensah).
- Is the only player to compile at least 13 points & 5 five rebounds off the bench (at Utah State on 1/16/21) for SDSU, regardless of
 class, in the last 25 years.
- Passed NBA Hall of Famer Reggie Miller as Riverside Poly High School's all-time leading scorer with more than 1,800-career points, shooting .432 (642-of-1,485) from the floor, with 559 assists and 271 steals.

Senior Forward Nathan Mensah

Overall: 7.4 points, 7.0 rebounds, 2.1 blocks, 48.0 FG%

2021-22 Mountain West Defensive Player of the Year (coaches & media)

2021-22 Third-Team All-Mountain West (media)

2021-22 Honorable Mention All-Mountain West (coaches)

2021-22 Mountain West All-Defensive Team

2020-21 Honorable Mention All-Mountain West (coaches & media)

2020-21 Mountain West All-Defensive Team

- Leads the MW & No. 38 nationally in blocks per game (2.1)
- Has at least one block in 43-of-54 MW games & has multiple blocks in 24 of those 43, including matching his career-high 4 in a MW game: at UNIV (1/1) & vs. New Mexico (1/31).
- The only player who stands 6-10 or taller with a game with at least five steals and four blocks (vs. New Mexico, 1/31/22) and since the 1996-97 season is the second Aztec (Matt Watts vs. San Jose State, 2/27/99).
- Enters the Mountain West quarterfinal game No. 3 on the program's career blocks list with 159 and is No. 38 among active Division I shot blockers
- One of four 6-10 or taller players nationally who in 28 or fewer games has blocked at least 57 shots and has at least one made 3-pointer.
- Against Long Beach State grabbed 11 rebounds without scoring a point. He is the only Aztec, since the start of the 1996-97 season, to
 grab double digit rebounds in a game but not appear in the scoring column.

- His 1.53 blocks per game for his career is the fourth highest among Aztecs who have at least 100 rejections in their career and is higher than San Diego State Hall of Fame inductee Michael Cage (1.05).
- Had at least one block (50 total) in 24 straight games, snapped at Colorado State (2/4), & has at least one block in 36 of his last 39 contests.
- Has recorded multiple blocks in 18 of the last 25 games for a total of 55 swats in that time (2.2 blocks per contest).
- With 11 rebounds vs. Long Beach State (11/30) became the seventh player in the Dutcher/Fisher era (since the start of the 1999-00 season) to score 500 points, grab 500 rebounds and block 100 shots as an Aztec.
- Established a career-best w/ 19 points (9-of-12 FGs) vs. UC San Diego (12/22).
- In 2020-21, was one of three players in Division I to record at least 18 points, 13 rebounds and 6 blocks in a game and among them had
 the best shooting .889 (8-of-9 FGs) & free throw percentage 1.000 (2-of-2).
- In his career when he grabs double digit boards, the Aztecs are 13-1.

Junior Forward Keshad Johnson

Overall: 7.8 points, 4.8 rebounds, 1.0 assists, 56.5 FG% Mountain West Player of the Week (Jan. 3)

- In his last 8 games, is averaging 10.3 pts on 30-of-43 FG (.698) with 4.0 rebounds & 0.9 assists.
- In road/neutral games in 2021-22 is averaging 6.8 points on 35-of-68 FG (.515) with 4.9 rebounds and 0.7 steals.
- In 4 career games against Fresno State is 4-0 and averages 7.3 points (12-of-21 FG, .571), 3.5 rebounds and 1.0 blocks.
- In 5 career games against San Jose State is 5-0 and averages 6.6 points (12-of-25 FG, .480), 5.0 rebounds and 0.6 blocks. In 15 home games in 2021-22, he averages 8.5 pts, 4.6 rebs., 1.6 assists, 0.7 steals & 0.7 blocks.
- Best three-game offensive stretch of his career came from Air Force (2/12) to Fresno State (2/19) where he averaged 12.4 points, 4.3
 rebounds and 1.3 assists and the Aztecs went 3-0 over those games.
- In 18 games as a freshman, played double digit minutes three times. In the last two seasons (52 games), has done it 47 times, including
 in 39 of the last 40 games.
- In his career, when he has at least 4 rebounds in a game the Aztecs are 26-5, and he averages 7.4 points, 6.0 rebounds and 1.1 assists
 in those games.
- When he grabs multiple offensive boards in a game, including the Aztecs 79-49 win over No. 20 Colorado State (1/8), he averages 6.8
 points & 5.8 rebounds and SDSU is 17-5 in those games.
- Leads the team in dunks (30), including a single-game team high 4 vs. Long Beach State (11/30).
- Recorded the second double double of the season & his career with 14 pts & 10 rebs. vs. New Mexico (1/31).
- Has broken into the starting lineup this year with an opening tip nod in each of the team's first 28 contests.

Senior Guard Adam Seiko

Overall: 5.1 points, 1.9 rebounds, 0.6 assists, 0.6 steals, 42.2 FG%

- His calling card is "3 and D"... 3-pointers and defense.
- Made 10 consecutive 3-pointers from the Cal State Fullerton game to the UC San Diego contest. In available information he is the only
 player to reach double digits consecutive made 3-pointers this year and the first to do so since Kyle Guy (Virginia) made 11 in a row in
 the 2018-19 season.
- 94-of-122 career buckets (77.0 percent) have been from distance and 248-of-305 shots (81.3) percent) have come from beyond the
 three-point line.
- Entered 2021-22 averaging 1.5:1 assist-to-turnover ratio and 1.4 turnovers per 40 minutes played.
- In 5 games competing for the Ugandan National Team in AfroBasket 2021, averaged 13.0 points (.488 FG%, .469 3FG% & 1.000 FT%), 3.4 rebounds, 2.5 assists & 1.2 steals.
- His 4-of-4 shooting from beyond the arc vs. Saint Mary's (12/17) marks the ninth time in the Dutcher/Fisher era that an SDSU player has been perfect from three-point range, minimum four attempts, in a game.
- San Diego State is 45-12 (.789) in games in which Seiko has at least one 3-pointer and is 41-8 (.837) when he shoots at least 50.0 percent from the field.
- Has 24 career games with multiple 3-pointers & the Aztecs are 20-4 in those games and have won 10 of the last 11.
- Has committed one or fewer turnovers in 97-of-113 (85.8 percent) career games and he has two or fewer turnovers in 111-of-113 career games.
- Missed two games (vs. Southern California & Long Beach State) due to a leg injury. It was the first time in his 97-game career that he has
 missed consecutive games.

Sophomore Guard Chad Baker-Mazara

Overall: 6.2 points, 1.9 rebounds, 0.6 assists, 0.7 steals, 42.1 FG%

2021-22 Mountain West Sixth Man of the Year

- In 8 conference road games this year is shooting .511 (23-of-45) from the field and .529 (9-of-17) while averaging 8.6 points, 2.3 rebounds. 0.6 blocks & 0.6 steals.
- In his lone game gaginst Fresno State scored 20 points (6-of-7 FG. .857 & 4-of-5 3FG. .800) with 3 rebounds, 1 assist and 1 steal.
- In his lone game against San Jose State scored 16 points (6-of-12 FG, .500 & 2-of-5 3FG, .400) with 4 boards, 3 steals and an assist.
- In 14 true career road games averages 8.9 points & 2.4 rebounds while shooting 43-of-94 (.457) from the field, 21-of-45 (.467) from beyond the arc and 18-of-23 (.783) from the line.
- In eight MW home games is shooting .435 (20-of-46) & averaging 7.1 points, 2.0 boards & 0.9 assists.
- In his last six contests has averaged 8.8 points, 2.5 rebounds and 0.7 steals compared to 5.5 points, 1.7 boards and 0.7 steals in his first 21 games as an Aztec.
- In 16 MW games, he averaged 7.9 points, 2.1 boards, 0.6 assists and 0.9 steals, while shooting 43-of-91 FG (.473).
- Has scored 154 of his 168 points this season in the last 21 games and 126 in the last 16 games.
- Has appeared in the scoring column in 36 of his 42 career games, including 22-of-27 games as an Aztec.
- In 22 career games in which he has made at least one 3-pointer his team is 16-6, including 9-3 as an Aztec, and in those games he is shooting .549 from the bonus distance (45-of-82)

SERIES HISTORY VS. FRESNO STATE

- This could be the 125th meeting between Fresno State and San Diego State with the Aztecs owning a 68-56 advantage in the series.
- Since 2013, when Fresno State joined the Mountain West, San Diego State has won 14 of the 22 meetings (14-8) with the Bulldogs.

| SERIES | S VS. SAI | N JOSE STATE (con | tinued) | |
|---------|-----------|---------------------|-----------|-------|
| F.24.77 | | *San Jose | W | 73-64 |
| M.5.77 | | N-Anaheim (SF) (PC) | L | 74-75 |
| J.14.78 | | *San Jose | W | 68-66 |
| F.23.78 | | *San Diego (SA) | W | 81-77 |
| F.1.97 | | *San Jose | L | 72-76 |
| F.27.97 | | *San Diego (SA) | L | 63-65 |
| J.29.98 | | *San Diego (CA) | W | 88-75 |
| F.28.98 | | *San Jose | L | 66-74 |
| J.30.99 | | *San Jose (d) | L | 57-82 |
| F.27.99 | | *San Diego (CA) | W | 75-72 |
| J.22.14 | 7 | *San Jose | W | 75-50 |
| F.25.14 | 13 | *San Diego (VA) | W | 90-64 |
| F.21.15 | | *San Jose | W | 74-56 |
| J.6.16 | | *San Diego (VA) | W | 77-62 |
| F.21.16 | | *San Jose (d) | W | 78-56 |
| J.10.17 | | *San Diego (VA) | W | 76-61 |
| F.7.17 | | *San Jose | L | 71-76 |
| J.9.18 | | *San Diego (VA) | W | 85-49 |
| F.24.18 | | *San Jose | W | 71-59 |
| F.2.19 | | *San Jose | W | 67-56 |
| M.2.19 | | *San Diego (VA) | W | 84-56 |
| D.8.19 | | *San Diego (d) (VA) | W (:00.9) | 59-57 |
| F.8.20 | | *San Diego (VA) | W | 85-54 |
| F.10.20 | | *San Diego (VA) | W | 77-55 |
| F.9.22 | | *San Jose | W | 72-62 |
| F.25.22 | | *San Diego (VA) | W | 77-52 |
| | | - | | |

d - day; PG - Peterson Gym; SA - Sports Arena; CA - Cox Arena; VA - Viejas Arena; PO - Poinsettia Tournament; PC - PCAA Tournament; SF - Semifinal; * - conference game; 0:00 — Time remaining when winning shot was made in the final 10 seconds; The number under the team's initials is its AP ranking at game time.

700. 600. 100 CLUB

Among players who have competed for the Aztecs in the Dutcher/Fisher era, four have scored at least 700 points, grabbed at least 600 rebounds and rejected at least 100 shots. (Listed by total blocks)

| | Pts. | Rebs. | Blks. |
|--------------------------|-----------|-------|-------|
| Nathan Mensah (2019-Pre | sent) 713 | 643 | 159 |
| Malik Pope (2015-18) | 1,111 | 636 | 113 |
| Aerick Sanders (2001-04) | 806 | 686 | 105 |
| Billy White (2008-11) | 1.294 | 614 | 102 |

MOUNTAIN WEST TOURNEY STANDINGS

Below is a list of the highest winning percentages in Mountain West tournament history (entering the 2022 tournament).

| Rk. | Team | W | L | Pct. | Champs |
|-----|-----------------|----|-----|------|------------------------|
| 1. | San Diego State | 37 | 16 | .698 | 02, 06, 10, 11, 18, 21 |
| 2. | Utah State | 13 | 6 | .684 | 19 |
| 3. | UNLV | 28 | 18 | .607 | 00, 07, 08 |
| 4. | BYU | 15 | -11 | .577 | 01 |
| 5. | Utah | 13 | 10 | .565 | 04, 09 |
| 6. | New Mexico | 20 | 18 | .526 | 05, 12, 13, 14 |
| 7. | Nevada | 7 | 8 | .467 | 17 |
| | Fresno State | 7 | 8 | .467 | 16 |
| 9. | Colorado State | 15 | 21 | .417 | 03 |
| | Wyoming | 15 | 21 | .417 | 15 |
| 11. | Boise State | 5 | 9 | .357 | |
| 12. | TCU | 2 | 7 | .222 | |
| 13. | Air Force | 6 | 22 | .214 | |
| 14. | San José State | 0 | 7 | .000 | |

AZTECS NATIONALLY IN 2021-22 (through games of March 7)

TEAM RANKINGS

| Scoring Defense (No. 2)Field Goal Percentage Defense (No. 4) | |
|--------------------------------------------------------------|--------|
| Blocked Shots per Game (No. 34) | 4.8 |
| 3-Point Field Goals Percentage Defense (No. 41) | |
| W/L Percentage (No. 41) | |
| Blocks (No. 47) | 133 |
| Scoring Margin (No. 58) | +8.0/g |
| Steals per Game (No. 66) | 7.8 |
| Turnovers Forced (No. 67) | 14.3/g |
| Turnover Margin (No. 74) | +1.8/g |
| 3-Point Field Goal Percentage (No. 75) | 356 |
| Fewest Turnovers (No. 84) | 352 |
| | |

PLAYER RANKINGS

Matt Bradley (Guard)

| Points per Game (No. 80) | 17.8 |
|----------------------------------------|------|
| Points (No. 122) | 497 |
| Free Throws Made (No. 124) | 104 |
| Field Goals Made (No. 139) | 170 |
| Field Goal Attempts (No. 150) | 375 |
| Free Throw Attempts (No. 157) | 131 |
| Free Throw Percentage (No. 166) | |
| Field Goal Percentage (No. 179) | |
| Defensive Rebounds per Game (No. 305) | 4.5 |
| 3-Point Field Goals per Game (No. 313) | 1.9 |
| 3-Point Field Goals (No. 345) | 53 |
| | |
| | |

Lamont Butler (Guard)

| Steals per Game (No. 61)1.9 | |
|-----------------------------|--|
| Total Steals (No. 188)43 | |

Nathan Mensah (Forward)

| Blocked Shots (No. 37) | 59 |
|---------------------------------------|-----|
| Blocked Shots per Game (No. 38) | 2.1 |
| Rebounds per Game (No. 161) | 7.0 |
| Offensive Rebounds per Game (No. 182) | 2.3 |
| Rebounds (No. 206) | 197 |
| Defensive Rebounds per Game (No. 233) | 4.8 |
| | |

Trey Pulliam (Guard)

| Assist-to-Turnover Ratio (No. 209)1 | .64:1 |
|-------------------------------------|-------|
| Assists per Game (No. 238) | 3.4 |
| Assists (No. 302) | 92 |

BEST HOME RECORDS

Below is a look at the best home records in the nation since the start of the 2009-10 campaign. (through the games of March 5)

| Rk. | Team | W | L | Pct. |
|-----|--------------------|-----|----|------|
| _1. | Kansas | 207 | 12 | .945 |
| 2. | Gonzaga | 192 | 13 | .937 |
| 3. | Kentucky | 206 | 17 | .924 |
| 4. | Belmont | 160 | 15 | .914 |
| 5. | South Dakota State | 161 | 17 | .904 |
| 6. | Duke | 193 | 21 | .902 |
| 7. | San Diego State | 184 | 24 | .885 |
| 8. | Stephen F. Austin | 174 | 23 | .883 |
| 9. | Murray State | 171 | 24 | .877 |
| 10. | Arizona | 192 | 27 | .873 |
| | | | | |

STAY CONNECTED

- ► Athletics Website: gogztecs.com
- ► Twitter: @GoAztecs / @Aztec MBB
- ► Facebook: facebook.com/goaztecs
- ► Instagram: @goaztecs
- ► YouTube: voutube.com/aoaztecscom

- Since the 1992-93 campaign, Fresno State has won 24 of the 43 meetings (24-19).
- Brian Dutcher has been on the Aztec sideline for the last 11 games against the Bulldogs and is 7-4 against Fresno State.
- Since Justin Hutson took the helm at Fresno State, the Aztecs are 6-2 and have an average margin of victory of 7.8 points per game and San Diego State has shot .457 (190-of-416) from the field.
- San Diego State won eight straight and 29 of the first 33 (29-4) in the series vs. Fresno State which began in the 1939-40 season.
- Six of the last 11 meetings between San Diego State and Fresno State, at the Save Mart Center, have been decided by 10 points or less
 and in those games the Aztecs are 7-4.
- In the Mountain West tournament, the Aztecs and Bulldogs have met twice with Fresno State earning a win in the 2016 championship game (68-63) and SDSU downing them in the quarterfinal in 2018 (64-52).
- All-time series meetings against Fresno State can be found in the columns on page four and five.
- Career stats of current San Diego State student-athletes against the Bulldogs are located below

| Player | Record | GP | GS | MinAvg. | FG-A | Pct. | 3FG-A | Pct. | FT-A | Pct. | OR | DR | TR | RPG | Ast. | T0 | Blk. | Stl. | Pts. | PPG |
|-----------------|----------|----|----|----------|-------|------|-------|------|-------|-------|-----|----|----|-----|------|----|------|------|------|------|
| Matt Bradley | 3-1 | 4 | 3 | 126-31.5 | 20-48 | .417 | 5-17 | .294 | 13-17 | .765 | - 1 | 21 | 22 | 5.5 | 9 | 6 | 1 | 5 | 58 | 14.5 |
| Chad Baker-Ma | zara 2-0 | 2 | 0 | 37-17.0 | 7-11 | .636 | 4-5 | .800 | 4-4 | 1.000 | 0 | 5 | 5 | 2.5 | 2 | 1 | 0 | 1 | 22 | 11.0 |
| Trey Pulliam | 6-0 | 6 | 4 | 164-27.3 | 21-51 | .412 | 4-12 | .333 | 6-9 | .667 | 2 | 10 | 12 | 2.0 | 21 | 9 | 0 | 6 | 52 | 8.7 |
| Keshad Johnson | 1 4-0 | 4 | 2 | 96-24.0 | 12-21 | .571 | 1-6 | .167 | 4-6 | .667 | 3 | 11 | 14 | 3.5 | 1 | 3 | 4 | 0 | 29 | 7.3 |
| Nathan Mensah | 4-2 | 6 | 6 | 112-18.7 | 11-24 | .458 | 0-1 | .000 | 6-8 | .750 | 8 | 17 | 25 | 4.2 | 2 | 4 | 9 | 3 | 28 | 4.7 |
| Lamont Butler | 4-0 | 4 | 2 | 79-19.8 | 4-15 | .267 | 1-6 | .167 | 5-11 | .455 | 0 | 7 | 7 | 1.5 | 6 | 4 | 0 | 4 | 14 | 3.5 |
| Joshua Tomaic | 4-0 | 4 | 0 | 59-14.8 | 5-9 | .556 | 1-3 | .333 | 2-2 | 1.000 | 1 | 8 | 9 | 2.3 | 1 | 6 | 3 | 1 | 13 | 3.3 |
| Tahirou Diabate | 2-0 | 2 | 0 | 30-15.0 | 1-4 | .250 | 0-0 | .000 | 3-8 | .375 | 5 | 2 | 7 | 3.5 | 0 | 2 | 1 | 0 | 5 | 2.5 |
| Aguek Arop | 4-2 | 6 | 0 | 54-9.0 | 5-9 | .556 | 0-0 | .000 | 3-7 | .750 | 3 | 3 | 6 | 1.0 | 4 | 3 | 1 | - 1 | 13 | 2.2 |
| Adam Seiko | 6-2 | 8 | 0 | 117-14.6 | 2-12 | .417 | 5-12 | .417 | 0-0 | .000 | 0 | 11 | 11 | 1.4 | 3 | 5 | 0 | 0 | 15 | 1.9 |

LAST TIME VS. FRESNO STATE

San Diego State 65, Fresno State 64 (20T)

March 3, 2022 | Steve Fisher Court at Viejas Arena | San Diego, Calif. | Attn: 12,414

SAN DIEGO - San Diego State celebrated Senior Night festivities with a thrilling 65-64 victory over Fresno State in double overtime on Thursday in front of a sellout crowd at Viejas Arena.

Matt Bradley recorded his first double-double in an Aztec uniform with a team-high 24 points and 10 rebounds, helping SDSU (20-7, 12-4 MW) secure its fifth straight 20-win season. Conversely, the Bulldogs (18-11, 8-8 MW) had their modest two-game winning streak snapped.

In addition, the Aztecs received nine points apiece from Keshad Johnson and Trey Pulliam, while Tahirou Diabate grabbed a season-high seven rebounds, including five on the offensive glass.

Bradley accounted for SDSU's winning margin after sinking two free throws with 2:17 left in the second overtime period. Neither team scored for the remainder of the game, as the Aztecs survived some nervous moments down the stretch.

Johnson blocked Isaiah Hill's jumper in the paint with 14 seconds remaining. However, Pulliam missed two free throws following a back-court foul, setting the stage for one final shot. After pushing the ball to halfcourt, Fresno State quickly called timeout with seven ticks on the clock. Unfazed, the SDSU defense held firm, forcing an off-target three-point attempt from Hill as the horn sounded.

The teams were locked in a defensive battle for most of the game, combining for five ties and 12 lead changes. Neither side was efficient from the floor, as the Aztecs connected on 36.1 percent of their field-goal attempts (22-61), compared to the Bulldogs' 33.9 percent clip (19-56).

SDSU built a pair of 10-point leads in the first half, including a 20-10 spread following a Bradley triple at the 9:52 mark. However, Fresno State responded with eight straight points over the next 4:21 to crawl back into contention, as the Scarlet and Black missed five shots and committed two turnovers during that span.

The Bulldags cut the margin to one on three occasions but could not seize the upper hand. After two Braxton Meah free throws pulled the visitors to within 25-24, Johnson's bucket in the lane with 53 seconds remaining gave the Aztecs a 27-24 advantage heading into the locker room.

SDSU led by as many as seven points in the second half but could not give itself further separation. Still, the Aztecs owned a 39-34 bulge after Pulliam hit a jumper at the 12:34 mark.

Fresno State responded with a 12-2 blitz over the next 5:24 to build its biggest lead of the night at 46-41 by the 7:10 mark. Jordan Campbell and Anthony Holland accounted for all the points in the run as each played drained a pair of triples.

SDSU was plagued by inconsistency at the free-throw line down the stretch, missing four shots from the charity stripe. However, the Aztecs still managed to fight back, reclaiming a 52-49 advantage with 1:17 left in regulation after Bradley connected on a pair of baskets.

Orlando Robinson hit a layup on the Bulldogs' next foray down the court to narrow the gap with 43 seconds to go, but Pulliam answered with a floater 13 seconds later to give the host school a precarious 54-51 lead.

Whatever fears the festive crowd had were soon realized when Junior Ballard hit a three-pointer with goose eggs on the scoreboard to send the game into overtime.

In the first extra period, SDSU maintained a slim 60-57 lead, but Robinson's old-fashioned three-point play knotted the score with 47 seconds to go. Fresno State had another chance to win at the buzzer, but Deon Stroud's three-point attempt went awry, as the scoreboard reset to five more minutes for the second overtime.

The Bulldogs had three players reach double figures, including a career-high 19 points from Campbell, while Robinson notched a double-double with 17 points of his own to go with 11 rebounds. Not to be outdone, Holland finished with 14 points of his own on 4-for-7 shooting from beyond the arc.

Prior to Thursday's game, seniors Aguek Arop, Tahirou Diabate, Nathan Mensah, Trey Pulliam and Joshua Tomaic were honored in a special ceremony at center court for their contributions to the Aztec basketball program.

SERIES HISTORY VS. SAN JOSE STATE

- This could be the 81st meeting between San Jose State and San Diego State with the Aztecs owning a 45-35 advantage in the series.
- Since 2014, when SJSU joined the Mountain West, San Diego State has won 15 of the 16 meetings (15-1) with San Jose State.
- Since the 1976-77 campaign, San Diego State has won 21 of the last 27 meetings (21-6).
- Brian Dutcher has been on the Aztec sideline for all of SDSU's 15 games against the Spartans since SJSU joined the league (2013-14), and as head coach is 9-0 (H: 6-0, A: 3-0) against San Jose State.
- San Diego State has won 11 straight and 13 of the last 14 (13-1) at home vs. San Jose State.
- Eight of the last 11 meetings between SDSU and SJSU at Vieigs Arena have been decided by 10 points or more in the Aztecs favor.

- The Aztecs have held San Jose State to 38.8 percent shooting or less in 12 of the last 16 meetings between the teams. During that stretch San Jose State is 313-of-855 from the field (36.6 percent) including 100-of-335 (29.8 percent) from 3-point range.
- No current Aztec has ever lost a game to San Jose State and are a combined 50-0 against the Spartans.
- San Diego State and San Jose State have never played in the Mountain West tournament.
- All-time series meetings against San Jose State can be found in the columns on page eight and nine.
- Career stats of current San Diego State student-athletes against the Spartans are located below.

| <u>Player</u> | Record | GP | GS | MinAvg. | FG-A | Pct. | 3FG-A | Pct. | FT-A | Pct. | OR | DR | TR | RPG | Ast. | T0 | Blk. | Stl. | Pts. | PPG |
|------------------|--------|----|----|----------|-------|-------|-------|------|-------|-------|----|----|----|-----|------|----|------|------|------|------|
| Matt Bradley | 3-0 | 3 | 2 | 89-29.7 | 19-36 | .528 | 8-12 | .667 | 13-14 | .929 | 1 | 10 | 11 | 3.7 | 6 | 3 | 1 | 3 | 59 | 19.7 |
| Baker-Mazara | 2-0 | 2 | 0 | 35-17.5 | 9-18 | .500 | 2-6 | .333 | 4-4 | 1.000 | 1 | 5 | 6 | 3.0 | 1 | 1 | 2 | 3 | 24 | 12.0 |
| Nathan Mensah | 7-0 | 7 | 7 | 168-24.0 | 24-42 | .571 | 0-0 | .000 | 8-16 | .500 | 31 | 32 | 63 | 9.0 | 8 | 6 | 12 | 7 | 56 | 8.0 |
| Joshua Tomaic | 4-0 | 4 | 0 | 66-16.2 | 9-14 | .643 | 1-2 | .500 | 10-12 | .833 | 10 | 12 | 22 | 5.5 | 3 | 3 | 2 | 2 | 29 | 7.3 |
| Tahirou Diabate | 2-0 | 2 | 1 | 31-15.5 | 6-9 | .667 | 0-0 | .000 | 2-3 | .667 | 2 | 4 | 6 | 3.0 | 0 | 3 | 1 | - 1 | 14 | 7.0 |
| Trey Pulliam | 5-0 | 5 | 4 | 109-21.8 | 12-34 | .353 | 1-5 | .200 | 10-10 | 1.000 | 1 | 10 | 11 | 2.2 | 14 | 6 | 0 | 8 | 35 | 7.0 |
| Keshad Johnson | 5-0 | 5 | 2 | 93-18.6 | 12-25 | .480 | 0-3 | .000 | 9-13 | .692 | 9 | 16 | 25 | 5.0 | 3 | 6 | 3 | 2 | 33 | 6.6 |
| Lamont Butler | 4-0 | 4 | 1 | 94-23.5 | 8-29 | .276 | 1-13 | .077 | 5-6 | .833 | 0 | 12 | 12 | 3.0 | 9 | 5 | 0 | 11 | 22 | 5.5 |
| Aguek Arop | 4-0 | 4 | 0 | 46-11.5 | 6-10 | .600 | 0-2 | .000 | 0-5 | .000 | 10 | 4 | 14 | 3.5 | 3 | 0 | 1 | 1 | 12 | 3.0 |
| Adam Seiko | 5-0 | 5 | 1 | 91-18.2 | 3-15 | .176 | 3-15 | .200 | 2-2 | 1.000 | 0 | 6 | 6 | 1.2 | 7 | 3 | 0 | - 1 | -11 | 2.2 |
| Jared Barnett | 2-0 | 2 | 0 | 4-2.0 | 1-1 | 1.000 | 0-0 | .000 | 0-0 | .000 | 0 | 1 | 1 | 0.5 | 0 | 0 | 0 | 1 | 2 | 1.0 |
| Cade Alger | 2-0 | 2 | 0 | 4-2.0 | 1-2 | .500 | 0-0 | .000 | 0-0 | .000 | 0 | 1 | 1 | 0.5 | 0 | 0 | 0 | 0 | 2 | 1.0 |
| Keith Dinwiddie | 1-0 | 1 | 0 | 3-3.0 | 0-3 | .000 | 0-3 | .000 | 0-0 | .000 | 0 | 0 | 0 | 0.0 | 0 | 0 | 0 | 0 | 0 | 0.0 |
| Tyler Broughton | 2-0 | 2 | 0 | 3-1.5 | 0-0 | .000 | 0-0 | .000 | 0-0 | .000 | 1 | 0 | 1 | 0.5 | 2 | 0 | 0 | 1 | 0 | 0.0 |
| Triston Broughto | on 2-0 | 2 | 0 | 3-1.5 | 0-1 | .000 | 0-1 | .000 | 0-0 | .000 | 0 | 1 | 1 | 0.5 | 0 | 0 | 0 | 0 | 0 | 0.0 |

LAST TIME VS. SAN JOSE STATE

San Diego State 77, San Jose State 52

Feb. 25, 2022 | Steve Fisher Court at Viejas Arena | San Diego, Calif. | Attn: 12,071

SAN DIEGO - Four Aztecs scored in double figures and as a team, San Diego State shot over 50 percent en route to a 77-52 win over the San Jose State Spartans on Friday night at Steve Fisher Court at Viejas Arena.

Chad Baker-Mazara led the charge with 16 points, on 6-of-12 shooting from the field, including 2-of-5 from distance. He added four rebounds, three steals and an assist. Matt Bradley was 7-of-13 from the floor, totaled 15 points and dished out a game-high 3 assists to equal Keshad Johnson in that category. Johnson finished with 14 points, made 4-of-5 shots, was a perfect 6-of-6 from the line and added five boards. Trey Pulliam reached double figures for the first time in 10 games, finishing with 13 points. It's his highest total in the last 14 games.

Nathan Mensah recorded double-digit rebounds for the fifth time this season and second straight game and added eight points and a block. It's the third time in his career he has back-to-back games with at least 10 rebounds. He finished with 13 boards. He has recorded at least one block in 40 of his 51 career Mountain West games.

The Aztecs took control of the contest with 14:10 to play in the first half.

Leading 13-11, San Diego State (18-7, 10-4 Mountain West) went on an 11-4 run sparked by seven points from Baker-Mazara and capped by a 3-pointer from the sophomore from Santo Domingo, Dominican Republic.

San Jose State (8-20, 1-15 Mountain West) hung around, getting as close as seven points twice, before Lamont Butler and Bradley hit back-to-back buckets to send the Aztecs to the intermission up by 11 points, 36-25.

A 10-4 run to open the second half, led by four points from Pulliam, made it 46-29 with 17:22 to play. The Spartans got as close as 13 points before the first media timeout, but from there it was all Aztecs. SDSU led by as many as 26, 75-49, with just over two minutes to go and won by 25, 77-52.

The Aztecs shot over 50 percent for the fifth time this year, and fourth time in Mountain West play, hitting on 30-of-59 attempts.

San Diego State used a suffocating defense and offensive rebounding to keep the Spartans in check. SDSU forced 11 turnovers in the first half, 19 for the game, which it used to score 18 points. It had a 12-to-6 advantage on the offensive glass which resulted in a 13-to-2 difference in second chance points.

BRADLEY & SEIKO TO RETURN IN 2022-23

On Tuesday, senior guards Matt Bradley and Adam Seiko announced they will not participate in senior ceremonies on Thursday evening and intend to return to San Diego State for the 2022-23 school year and compete for the Aztec men's basketball program, taking advantage of the NCAA's offer of an additional year of eligibility due to the COVID-19 pandemic.

The duo has been instrumental in the Aztecs posting a 19-7 record, 11-4 in Mountain West play in 2021-22, after Monday night's 73-66 victory at Wyoming.

A starter in all 26 games this season, Bradley is averaging 17.2 points, 5.0 rebounds, 2.7 assists, 1.2 steals in 31.2 minutes per game. He has shot 45.0 percent (156-of-347) from the field, 42.7 percent (50-of-117) from beyond the arc and 78.0 percent (85-of-109) from the line through Monday's win.

He leads the Aztecs in points per game, field goals, field goal attempts, 3-point field goals, 3-point field goal attempts, free throws, free throw attempts and ranks second in rebounds (131), defensive rebounds (112), rebounds per game, assists (72), and steals (30). The San Bernardino, Calif. native, has reached double digit scoring 22 times this season and in those games the Aztecs are 18-4 and when he scores 15 or more points, the team is 12-2. He has led San Diego State in scoring 15 times (12-3), in rebounds 4 times (3-1) and in assists 12 times (8-4).

Seiko ranks No. 13 on the program's career 3-point field goal percentage list making 37.4 percent (91-of-243) of his attempts and 77.1 percent (91-of-118) of his converted buckets are from the bonus distance. He is tied for fifth place on the career conference win list with 49 through the team's Monday win at Wyoming.

Earlier this year, over the course of three games, Seiko hit 10 consecutive 3-point field goals. In available information, it is the longest consecutive successful 3-point field goal streak since the 2018-19 season, when Virginia's Kyle Guy made 11 in a row. In addition, earlier this season his 4-of-4 shooting from beyond the arc vs. Saint Mary's marked the ninth time in the Dutcher/Fisher era that an SDSU player has been perfect from three-point range, minimum four attempts, in a game.

MATT BRADLEY NAMED MOUNTAIN WEST PLAYER OF THE WEEK

SAN DIEGO — San Diego State guard Matt Bradley has been named the Mountain West Player of the Week for the week ending on Jan. 9. The announcement was made from the league office in Colorado Springs, Colo., on Monday morning.

AZTECS IN THE MOUNTAIN WEST (through games of March 5)

| TEAM RANKINGS | |
|---------------------------------------------------------------|--------------------|
| Scoring Offense (No. 8) | 66.3/g |
| Scoring Defense (No. 1) | 58.3/g |
| Scoring Margin (No. 4) | +8.0/g |
| Field Goal Percentage (No. 9) | 435 |
| Field Goal Percentage Defense (No. 1) | 3/9 |
| Three-Point Field Goal Percentage (No. 2) | 356 |
| Three-Point Field Goal Percentage Defense (No. 1) | |
| Rebounding Offense (No. 3) | |
| Rebounding Defense (No. 6) | 33.0/g 33.0/n |
| Rebounding Margin (No. 5) | |
| Offensive Rebounds per Game (No. 3) | |
| Defensive Rebounds per Game (No. 5) | 25.8/q |
| Assists (No. 7) | 11.9/g |
| Assist-to-Turnover Ratio (No. 10) | 0.94: <u>1</u> |
| Turnover Margin (No. 2) | +1.8/g |
| Steals (No. 1) | 7.8/g |
| Blocked Shots (No. 1) | 4.8/g |
| Aguek Arop (Forward) Offensive Rebounds (No. 10) | 1.57/g |
| Matt Bradley (Guard) | |
| Free Throw Percentage (No. 4) | |
| 3-Point Field Goals (No. 6) | 1.89/g |
| Scoring (No. 9) | 17.8/g |
| Field Goal Percentage (No. 10) Defensive Rebounds (No. 13) | 433 4 54 /a |
| Rebounding (No. 13) | |
| Steals (No. 14) | |
| | 1.11/ y |
| Lamont Butler (Guard) Steals (No. 2) | 1.87/g |
| Keshad Johnson (Forward) | |
| Blocked Shots (No. 15) | 0 64/n |
| Rebounding (No. 20) | 0.04/ g 4 75/n |
| • | 1., 3, g |
| Nathan Mensah (Forward) | 011/ |
| Blocked Shots (No. 1) | |
| Offensive Rebounds (No. 6) | 2.25/g -/ na |
| Defensive Rebounds (No. 9) | / .U4/g // 70/a |
| | 1 .17/y |
| Trey Pulliam (Guard) | 1/41 |

2021-22 MW PLAYERS OF THE WEEK

.1.64:1

. 3.41/g

Assist-to-Turnover Ratio (No. 7).....

Assists (No. 10)

| Player of the Week | |
|--------------------|-----------------------------------------|
| Nov. 15 | Justin Bean, Sr., F, Utah State |
| Nov. 22 | Justin Bean, Sr., F, Utah State |
| Nov. 29 | A.J. Walker, Sr., G, Air Force |
| Dec. 6 | Graham Ike, So., F, Wyoming |
| Dec. 13 | David Roddy, Jr., F, Colorado State |
| Dec. 20 | Grant Sherfield, Jr., G, Nevada |
| Dec. 27 | Hunter Maldonado, Sr., G, Wyoming |
| | Keshad Johnson, Jr., F, San Diego State |
| Jan. 10 | Matt Bradley, Sr., G, San Diego State |
| Jan. 17 | Orlando Robinson, Jr., F, Fresno State |
| Jan. 24 | Hunter Maldonado, Sr., G, Wyoming |
| Jan. 31 | Bryce Hamilton, Sr., G, UNLV |
| Feb. 7 | Hunter Maldonado, Sr., G, Wyoming |
| Feb. 14 | Graham Ike, So., F, Wyoming |
| Feb. 21 | Grant Sherfield, Jr., G, Nevada |
| | Abu Kigab, Sr., F, Boise State |
| Mar. 6 | Matt Bradley, Sr., G, San Diego State |

2021-22 MW STANDINGS (Regular Season Final)

| | Co | nferen | ce | Overall | | | | | | | |
|-------------------------|----|--------|------|---------|----|------|--|--|--|--|--|
| | W | L | Pct. | W | L | Pct | | | | | |
| Boise State (rv/rv) | 15 | 3 | .833 | 24 | 7 | .774 | | | | | |
| Colorado State (23/24 | 14 | 4 | .778 | 24 | 4 | .857 | | | | | |
| San Diego State (rv/rv) | 13 | 4 | .765 | 21 | 7 | .750 | | | | | |
| Wyoming (rv/rv) | 13 | 5 | .722 | 24 | 7 | .774 | | | | | |
| UNLV | 10 | 8 | .556 | 18 | 13 | .581 | | | | | |
| Fresno State | 8 | 9 | .471 | 18 | 12 | .600 | | | | | |
| Utah State | 8 | 10 | .444 | 17 | 14 | .548 | | | | | |
| <u>Nevada</u> | 6 | 11 | .333 | 12 | 17 | .414 | | | | | |
| New Mexico | 5 | 12 | .294 | 13 | 18 | .419 | | | | | |
| Air Force | 4 | 13 | .235 | - 11 | 17 | .393 | | | | | |
| San Jose State | 1 | 17 | .056 | 8 | 22 | .267 | | | | | |

2021-22 MW PREDICTED ORDER OF FINISH

| Place | Team | Points (1st place votes) |
|-------|-----------------|--------------------------|
| 1. | Colorado State | 207 (11) |
| 2. | San Diego State | 201 (7) |
| 3. | Nevada | 189 (2) |
| 4. | Boise State | 147 |
| 5. | Utah State | 127 |
| 6. | Fresno State | 119 |
| 7. | UNLV | 109 |
| 8. | New Mexico | 79 |
| | Wyoming | 79 |
| 10. | San Jose State | 40 |
| 11. | Air Force | 23 |

AP APPEARANCES (since 2010-11)

California schools ranked by total number of appearances.

| Rk. | Team | No. |
|-----|-----------------|-----|
| 1. | San Diego State | 88 |
| 2. | UCLA | 66 |
| 3. | Saint Mary's | 43 |
| 4. | USC | 34 |
| 5. | California | 11 |

300 WINS IN VIEJAS

With its win against UNLV on Monday, San Diego State won its 300th game in Viejas Arena. Since Viejas Arena opened on Nov. 17, 1997, San Diego State is 300-88 (.773) on its home floor.

| First Game | Nov. 17, 1997 vs. Brigham Young Brigham Young 73, San Diego State 59 |
|---------------|-------------------------------------------------------------------------|
| First Win | Nov. 26, 1997 vs. Southwest Texas |
| | San Diego State 79, Southwest Texas 57 |
| 100th Victory | Dec. 17, 2007 vs. Navy |
| | San Diego State 86, Navy 76 |
| 200th Victory | Dec. 14, 2014 vs. San Diego |
| | San Diego State 57, San Diego 48 |
| 300th Victory | Jan. 24, 2022 vs. UNLV |
| | San Diego State 80 UNIV 55 |

ELITE LEADERS

Now in his fifth season, head coach Brian Dutcher has led the Aztecs to 117 wins, the most by any SDSU coach in his first four-plus campaigns in the 101 seasons of men's basketball on The Mesa.

Since the start of the 2017-18 season only two first time head coach who were hired that year, have amassed at least 100 victories:

1. Brian Dutcher, San Diego State (117)

2. Bob Richey, Furman (111)

In dismantling the previously unbeaten and 20th-ranked Colorado State Rams, 79-49, Bradley scored a game and season-high 26 points, pulled down seven rebounds and had a pair of steals in 31:47 of court action.

The San Bernardino, Calif., native was 10-of-17 (.588) from the field, including 4-of-6 (.667) from the bonus distance, and 2-of-2 from the line. His 10 field goals and four 3-pointers are season-bests, and his two steals matched his season best. His 26 points were just three off his career high. Bradley scored in double figures for the seventh straight game and the 11th time this season.

The senior guard's first two points came on a pair of free throws just over two minutes into the game, but he then missed three of his first four field goal attempts, including a 3-pointer. He made his second bucket, a layup with 6:34 to play before intermission to give SDSU a 24-22 lead, and over his succeeding 22:10 went 8-of-12 (.667) from the floor, including 4-of-5 (.800) from distance.

With less than two minutes to play in the first half, his jumper in the lane put San Diego State up 32-30, a lead that the Aztecs would never relinquish.

He missed his first field goal attempt of the second half, but on the ensuing two possessions, banged home a pair of 3-pointers to extend SDSU's lead to nine, 43-34. He scored twice more, on a pair of jumpers as the route was on.

The 30-point victory is the largest against an opponent ranked in the AP Top 25 in program history. SDSU improved to 7-3 against ranked Mountain West teams and in its last two games held its opponents, both Mountain West teams, to less than 30.0 percent shooting.

This is Bradley's first Mountain West Player of the Week honor, the third conference player of the week distinction of his collegiate career, having won two Pac-12 Player of the Week awards while he was at California, and the second for an Aztec in as many weeks.

KESHAD JOHNSON NAMED MOUNTAIN WEST PLAYER OF THE WEEK

SAN DIEGO — San Diego State's Keshad Johnson has been named the Mountain West Conference's Player of the Week for the week ending on Jan. 2. The announcement was made from the league office in Colorado Springs, Colo., on Monday morning.

In winning its conference opener on Saturday, 62-55 over UNLV at Thomas & Mack Center in Las Vegas, he scored 10 points, grabbed 11 rebounds and had a block to help improve the Aztecs record to 9-3 on the year and 1-0 in league games.

Johnson's 11 boards led the team and are a season high, and his three offensive rebounds matches his season best. The three offensive boards, all pulled down in the first half, were turned into seven of the Aztecs 16 second chance points in the game.

Four of those 16 points were scored by the Oakland, Calif., native himself. His first two offensive rebounds led to both the Aztecs first bucket of the game, a Matt Bradley 3-pointer, and a Johnson putback with 1:01 to play in the first half to push SDSU's advantage to six points, 35-29.

The first of Johnson's 10 points came on a pair of free throws w/ 5:14 left in the first half and tied the game at 25-25. From there San Diego State trailed just once more in the game. In the contest, he shot .500 from the floor (4-of-8), knocked down 2-of-3 from the line, and committed just one turnover in 30 minutes of game action.

Johnson predominantly covered UNIV's Bryce Hamilton when he was on the floor and held the 44.0 percent shooter to just 31.5 percent and more than three points below his season average of 18.6 points per outing. For the game, the Aztecs limited the Runnin' Rebels to just 29.7 percent shooting, a season-low for UNIV which came into the game hitting 42.6 percent from the floor.

This is the first Mountain West weekly award of the season for an Aztec this season, and the first of Johnson's career.

AZTECS INK TWO 4-STAR PROSPECTS

SAN DIEGO — One of the most exciting days of the year is National Signing Day and fans of San Diego State men's basketball have a lot to be excited about. The Aztecs have inked a pair of 4-start recruits in Elijah Saunders and Miles Byrd. Head men's basketball coach Brian Dutcher made the announcement on Wednesday afternoon.

Saunders is a 6-8, 220-pound forward who will graduate from Sunnyslope High School in Phoenix, Ariz., this year. He is a 4-star recruit, nationally ranked No. 115 at his position and No. 23 at power forward and No. 8 in Arizona according to 247Sports, who has a big body and is equally comfortable down on the block as well as beyond the 3-point line. Saunders can run the floor, has a quick release, and scores with his back to the basket as well as off the bounce. He has shown the ability to attack closeouts, handle the ball, & finish thru contact.

As a junior, the No. 145 ranked recruit in the nation, according to Rivals, averaged 15.7 points, 6.5 rebounds, and 2.0 assists in 22 games according to Maxpreps. Sunnyslope finished the season on an 11-game winning streak and were 21-1 overall on its way to the 2021 Arizona Interscholastic Association (AIA) Conference 6A Boys Basketball State Championship and were ranked No. 4 in the state. Saunders was named to The Arizona Republic All-Arizona team.

In 2019-20, Saunders sophomore season, Sunnyslope was 23-6, including 9-3 in 5A League action. The team finished the year ranked No. 11 in the state. In his freshman year, Saunders played at Rancho Solano Prep in Scottsdale, Ariz., and averaged 5.8 points and 3.6 rebounds.

Saunders chose San Diego State over 24 other offers, including Miami, Notre Dame, South Carolina, St. John's and Virginia, as well as Mountain West programs UNLY. New Mexico, Nevada, Fresno State and San Jose State.

Byrd is a 6-7, 185-pound shooting guard who will graduate this year from Lincoln High School in Stockton, Calif. A four-star prospect, according to 247 Sports, Byrd is nationally rated as the No. 162 recruit, the No. 20 shooting guard and No. 15 in California. The lefty is the prototypical Aztec shooting guard.

He averaged a team-leading 19.0 points, 3.5 steals and 2.2 blocks in an eight-game COVID-19 shortened 2020-21 season. His 5.7 rebounds and 3.5 assists ranked second on the squad.

In a 28-game sophomore campaign his numbers were 12.3 points, 6.4 rebounds, 2.8 assists, 2.4 steals per game. Per 32 minutes played, he averaged 17.8 points, 9.3 rebounds, 4.0 assists, and 3.2 steals. Lincoln posted a 25-4 overall record, including 10-2 in Tri-City Athletic League play and competed in the CIF-Sac Joaquin Section 2020 Division I Boys Basketball Championship. Combined he shot better than 40 percent from the floor over the last two seasons.

His father, Calvin Byrd, is a former college basketball player and coach, most recently working at The University of the Pacific in Stockton.

Byrd chose the Aztecs over ten other programs, including Washington, California, Stanford, Villanova, Saint Mary's, and Minnesota, as well as Mountain West programs Colorado State, New Mexico, and San Jose State.

021-22 SAN DIEGO STATE ALPHABETICAL ROSTER

| Most R | Recent Division I Se | ason | | | | | | | | |
|--------|----------------------|-------|------|-----|------|------|------|-----|-----|-------------------------------------------------------------------|
| No. | Name | Pos. | Ht. | Wt. | Yr. | Exp. | PPG | RPG | APG | Hometown (High School/Previous School) |
| 14 | Cade Alger | F | 6-9 | 190 | So. | SQ | 1.6 | 0.3 | 0.0 | Ripon, Calif. (Ripon Christian High/Seattle University) |
| 33 | Aguek Arop | F | 6-6 | 220 | Sr. | 3L | 4.2 | 2.3 | 0.7 | Omaha, Neb. (Omaha South High) |
| 20 | Chad Baker-Mazara | ^ G | 6-7 | 190 | So. | TR | 9.5 | 2.9 | 1.1 | Santo Domingo, Dominican Republic (SPIRE Academy (Ohio)/Duquesne) |
| 21 | Jared Barnett | G | 6-1 | 145 | Jr. | SQ | 0.5 | 0.3 | 0.5 | Los Angeles, Calif. (Westchester High) |
| 3 | Matt Bradley^ | G | 6-4 | 220 | Sr. | TR | 18.0 | 4.6 | 1.7 | San Bernardino, Calif. (Wasatch (Utah) Academy/California) |
| 42 | Triston Broughton | G | 6-4 | 190 | So. | SQ | 0.0 | 0.0 | 0.0 | Ladera Ranch, Calif. (Tesoro High) |
| 24 | Tyler Broughton | G | 6-4 | 190 | So. | SQ | 0.0 | 0.0 | 0.3 | Ladera Ranch, Calif. (Tesoro High) |
| 5 | Lamont Butler | G | 6-0 | 200 | So. | 1L | 4.3 | 1.7 | 1.5 | Moreno Valley, Calif. (Riverside Poly High) |
| 22 | Tahirou Diabate^ | F | 6-9 | 225 | *Sr. | TR | 9.6 | 5.1 | 0.4 | Bamako, Mali (Teikyo Nagaoka High (Niigate, Japan)/Portland) |
| 10 | Keith Dinwiddie Jr. | G | 6-0 | 185 | So. | SQ | 5.1 | 0.3 | 0.4 | Los Angeles, Calif. (Fairfax Senior High) |
| 11_ | Demarshay Johnson | Jr. G | 6-10 | 210 | Fr. | HS | | | | Richmond, Calif. (Salesian College Prep) |
| 0 | Keshad Johnson | F | 6-7 | 210 | Jr. | 2L | 4.0 | 2.8 | 0.5 | Oakland, Calif. (San Leandro High) |
| 13 | Jaedon LeDee^+ | F | 6-9 | 240 | Sr. | TR | 5.8 | 3.9 | 0.3 | Houston, Texas (The Kindaid School/TCU) |
| 31 | Nathan Mensah | F | 6-10 | 230 | Sr. | 3L | 8.1 | 5.9 | 0.5 | Labadi, Accra, Ghana (Findlay Prep (Nev.)) |
| 4 | Trey Pulliam | G | 6-3 | 180 | *Sr. | 2L | 7.3 | 2.4 | 2.7 | Bryan, Texas (Consolidated High/Navarro College) |
| 2 | Adam Seiko | G | 6-3 | 210 | Sr. | 3L | 4.2 | 1.3 | 0.8 | Boston, Mass. (Sierra Canyon High (Calif.)) |
| 23 | Joshua Tomaić | F | 6-9 | 230 | *Sr. | 1L | 4.6 | 3.3 | 0.6 | Lanzarote, Spain (Canarias Academy/University of Maryland) |

^{^ -} Stats from the final full season at his previous Division I institution. * - utilizing the extra year of eligibility offered by the NCAA due to COVID-19. + - Will sit out the 2021-22 season due to NCAA transfer rules

2021-22 SAN DIEGO STATE NUMERICAL ROSTER

| Most R | Recent Division I Se | eason | | | | | | | | |
|--------|----------------------|-------|------|-----|------|------|------|-----|-----|-------------------------------------------------------------------|
| No. | Name | Pos. | Ht. | Wt. | Yr. | Exp. | PPG | RPG | APG | Hometown (High School/Previous School) |
| 0 | Keshad Johnson | F | 6-7 | 210 | Jr. | 2L | 4.0 | 2.8 | 0.5 | Oakland, Calif. (San Leandro High) |
| 2 | Adam Seiko | G | 6-3 | 210 | Sr. | 3L | 4.2 | 1.3 | 0.8 | Boston, Mass. (Sierra Canyon High (Calif.)) |
| 3 | Matt Bradley^ | G | 6-4 | 220 | Sr. | TR | 18.0 | 4.6 | 1.7 | San Bernardino, Calif. (Wasatch (Utah) Academy/California) |
| 4 | Trey Pulliam | G | 6-3 | 180 | *Sr. | 2L | 7.3 | 2.4 | 2.7 | Byron, Texas (Consolidated High/Navarro College) |
| 5 | Lamont Butler | G | 6-0 | 200 | So. | 1L | 4.3 | 1.7 | 1.5 | Moreno Valley, Calif. (Riverside Poly High) |
| 10 | Keith Dinwiddie | G | 6-0 | 185 | So. | SQ | 5.1 | 0.3 | 0.4 | Los Angeles, Calif. (Fairfax Senior High) |
| 11_ | Demarshay Johnson | Jr. G | 6-10 | 210 | Fr. | HS | | | | Richmond, Calif. (Salesian College Prep) |
| 13 | Jaedon LeDee^+ | F | 6-9 | 240 | Sr. | TR | 5.8 | 3.9 | 0.3 | Houston, Texas (The Kindaid School/TCU) |
| 14 | Cade Alger | F | 6-9 | 190 | So. | SQ | 1.6 | 0.3 | 0.0 | Ripon, Calif. (Ripon Christian High/Seattle University) |
| 20 | Chad Baker-Mazar | a^ G | 6-7 | 190 | So. | TR | 9.5 | 2.9 | 1.1 | Santo Domingo, Dominican Republic (SPIRE Academy (Ohio)/Duquesne) |
| 21 | Jared Barnett | G | 6-1 | 145 | Jr. | SQ | 0.5 | 0.3 | 0.5 | Los Angeles, Calif. (Westchester High) |
| 22 | Tahirou Diabate^ | F | 6-9 | 225 | *Sr. | TR | 9.6 | 5.1 | 0.4 | Bamako, Mali (Teikyo Nagaoka High (Niigate, Japan)/Portland) |
| 23 | Joshua Tomaić | F | 6-9 | 230 | *Sr. | 1L | 4.6 | 3.3 | 0.6 | Lanzarote, Spain (Canarias Academy/University of Maryland) |
| 24 | Tyler Broughton | G | 6-4 | 190 | So. | SQ | 0.0 | 0.0 | 0.3 | Ladera Ranch, Calif. (Tesoro High) |
| 31 | Nathan Mensah | F | 6-10 | 230 | Sr. | 3L | 8.1 | 5.9 | 0.5 | Labadi, Accra, Ghana (Findlay Prep (Nev.)) |
| 33 | Aguek Arop | F | 6-6 | 220 | Sr. | 3L | 4.2 | 2.3 | 0.7 | Omaha, Neb. (Omaha South High) |
| 42 | Triston Broughton | G | 6-4 | 190 | So. | SQ | 0.0 | 0.0 | 0.0 | Ladera Ranch, Calif. (Tesoro High) |

^{^ -} Stats from the final full season at his previous Division I institution. * - utilizing the extra year of eligibility offered by the NCAA due to COVID-19. + - Will sit out the 2021-22 season due to NCAA transfer rules

Brian Dutcher (Minnesota, 1982), Fifth Season (23rd Season Overall at SDSU) Head Coach: **Assistant Coaches:**

David Velasquez (San Diego State, 2007), Ninth Season (20th Season Overall at SDSU)

Chris Acker (Chaminade, 2004), Third Season (Third Season Overall at SDSU) JayDee Luster (Wyoming, 2011) First Season (First Season Overall at SDSU) Mark Fisher (Michigan, 2001), Ninth Season (20th Season Overall at SDSU) Matt Soria (San Diego State, 2002), 15th Season (22nd Season Overall at SDSU)

Director of Player Development: JD Pollock (Kennesaw State, 2009), Fifth Season (Fifth Season Overall at SDSU) Michael Sohikish (San Diego State, 2019) Second Season (Sixth Season Overall at SDSU) **Graduate Assistant:**

PRONOUNCIATIONS


Assistant to the Head Coach:

Assistant A.D. - Director of Operations:

Keshad Johnson Nathan **Mensah** Cade Alger Triston & Tyler Broughton Adam **Seiko** AL-jer (like Alger Hiss) BROUGHT-in KEY-shawd MENSE-ah SAY-coe Tahirou Diabate **Trey Pulliam Aguek Arop** Jaedon LeDee Joshua Tomaić uh-GWUK uh-ROPE Tah-HERO DEE-uh-BOT-aye JAY-den tray pull-EE-um toe-MY-itch

SDSU BROADCAST ROSTER

San Diego State in the MWT Quarterfinal | Thomas & Mack Center | Las Vegas, Nev. | March 10, 2022



0 **Keshad Johnson**

Forward 6-7. 210. Junior - 2L Oakland, Calif. San Leandro High

PPG: **7.8** RPG: **4.8** APG: **1.0** FG%: 56.5 3FG: 21.4 FT%: 66.7



Adam Seiko

Guard 6-3. 210. Senior - 3L Boston, Mass. Sierra Canyon High (Calif.)

PPG: 5.1 RPG: 1.9 APG: 0.9 FG%: 42.2 3FG%: 41.8 FT%: 66.7



#3 Matt Bradlev

Guard 6-4, 220, Senior - TR San Bernardino, Calif. Wasatch Academy/California

PPG: 17.8 RPG: 5.3 APG: 2.6 FG%: 45.3 3FG%: 41.7 FT%: 79.4



Trey Pulliam

Guard 6-3, 180, Senior - 2L Bryan, Texas Consolidated High/Navarro College PPG: **8.4** RPG: **2.6** APG: **3.4** FG%: **38.7** 3FG%: **32.7** FT%: **70.0**



5 **Lamont Butler**

Guard 6-2, 200, Sophomore - 1L Moreno Valley, Calif. Riverside Poly High

PPG: 7.2 RPG: 2.2 APG: 2.1 FG%: **37.5** 3FG%: **32.2** FT%: **74.3**



10 Keith Dinwiddie Jr.

Guard 6-0, 185, Sophomore - SQ Los Angeles, Calif. Fairfax Senior High

PPG: 2.8 RPG: 0.9 APG: 0.4 FG%: 28.6 3FG%: 27.0 FT%: 75.0



#11 Demarshay Johnson Jr.

6-9, 210, Freshman - HS Richmond, Calif. Salesian College Prep

- RPG: - APG: - 3FG%: FG%: - FT%:



14 Cade Alaer

Forward 6-9, 190, Sophomore - SQ Ripon, Calif. Ripon Christian High/Seattle U

PPG: **0.6** RPG: **0.3** APG: **0.0** FG%: **25.0** 3FG%: **00.0** FT%:



20 Chad Baker-Mazara

6-7, 190, Sophomore - TR Santo Domingo, Dominican Republic SPIRE Academy/Duquesne

PPG: **6.2** RPG: **1.9** APG: **0.6** FG%: **42.1** 3FG%: **38.5** FT%: **90.0**



21 Jared Barnett

Guard 6-1, 165, Junior - SQ Los Angeles, Calif. Westchester High

PPG: 0.5 RPG: 0.3 APG: 0.1 FG%: **50.0** 3FG%: - FT%:



22 Tahirou Diabate

Forward 6-9, 225, Senior - TR Bamako, Mali Teikyo Nagaoka High/Portland

PPG: 2.3 RPG: 2.4 APG: 0.1 FG%: 38.3 3FG%: 0.0 FT%: 50.0



23 Joshua Tomaić

Forward 6-9, 230, Senior - 1L Lanzarote, Canary Islands, Spain Canarias Academy/Maryland

PPG: 3.0 RPG: 2.1 APG: 0.4 FG%: 47.5 3FG%: 34.8 FT%: 72.7



#31 Nathan Mensah

Forward 6-10, 230, Senior - 3L Labadi, Accra, Ghana Findley Prep (Nev.)

PPG: 7.4 RPG: 7.0 APG: 0.6 FG%: **48.0** 3FG%: **25.0** FT%: **54.9**



33 Aguek Arop

Forward 6-6, 220, Senior - 3L Omaha, Neb. Omaha South High

PPG: **3.2** RPG: **3.4** APG: **0.5** FG%: **45.8** 3FG%: **28.6** FT%: **45.8**



Head Coach

Brian Dutcher

5th season (117-38, 66-22 MW) USA Today National Coach of the Year 2x NABC Divison I District 17 Coach of the Year IISRWA District IX Couch of the Year 2x MW Coach of the Year Naismith Coach of the Year Finalist



Assistant Coach

Dave Velasquez

9th season (222-76, 121-39 MW) Defensive emphasis 20th season overall at SDSU

In 2002-03 was a student manager, then head manager, walk-on, scholarship athlete, director of player development and



Assistant Coach

Chris Acker 3rd season (74-14, 44-8 MW)

Offensive emphasis 7th season as a Division 1 AC In 6 seasons as HC at Citrus College (92-9), and led Citrus to a California state title in



Assistant Coach

JayDee Luster 1st season (21-7, 13-4 MW) Recruiting emphasis





BRIAN DUTCHER

Head Coach
Fifth Season ● 23rd Season Overall at SDSU ● Minnesota, 1982

Brian Dutcher enters his fifth season as San Diego State head coach after four years in which he led the Aztecs to four Mountain West title games, its conference-record 11th, 12th, 13th and 14th Mountain West crowns and two NCAA tournament bids. He is the only coach in the 100-year history of San Diego State men's basketball to win at least 20 games in each of his first four seasons at the helm of the program.

In the COVID-affected season of 2020-21, the Aztecs were once again the cream of the Mountain West crop posting a 23-5 record, including a 14-3 mark in league play. San Diego State won the league's regular season and tournament crowns to earn an automatic bid to the NCAA tournament, where it was a 6-seed. For the second straight year, Dutcher was named Coach of the Year of both the Mountain West and NABC Division I District 17.

The Aztecs opened the season with a win over No. 22 UCLA and just over two weeks later won at No. 23 Arizona State. The team reached the Mountain West title game for the fourth straight season and earned a measure of revenge in the championship game, defeating Utah State, 68-57, the team that had knocked them off in the previous two league title games.

In 2019-20 his squad ripped off a program-record 26 straight wins to open the season and peaked, for eight weeks, at a No. 4 ranking in both the Associated Press and USA Today Coaches top-25 polls, before finishing the regular season at No. 6. The Aztecs went 30-2 on the year, including 17-1 in Mountain West play and Dutcher earned USA Today National Coach of the Year, Mountain West Coach of the Year (in both the coaches and media polls), National Association of Basketball Coaches (NABC) Division I District 17 Coach of the Year and United States Basketball Writers Association (USBWA) District IX Coach of the Year. In addition, he was one of five finalists for the 2020 Werner Ladder Naismith Men's College Coach of the Year Award.

In program history, his team's 30 wins in 2019-20 are the third most in a season and its two defeats are the fewest. SDSU's 17 wins in conference play are the most in program history, and its one loss is the fewest in the Aztecs' Division I era and equals the fewest since 1926-27, when it moved from junior college competition to the National Association of Intercollegiate Athletics (NAIA). San Diego State opened the 2019-20 league slate with a 15-game winning streak which set a new Mountain West record.

Led by junior guard and consensus All-American Malachi Flynn, the team won the Continental Tires Las Vegas Invitational with a blow out victory over Creighton and a 16-point comeback win against lowa in the championship game. A month later, the Aztecs handed Utah a 28-point drubbing in the Basketball Hall of Fame Classic three days after the Utes defeated then No. 6 Kentucky.

In addition to Flynn, forwards Matt Mitchell and Yanni Wetzell and guard KJ Feagin, were recognized by the MW in its postseason awards as well as numerous national outlets.

With the expected return for the postseason of forward Nathan Mensah, who had been sidelined for the final 19 games of the year, San Diego State was poised for a deep run in the NCAA Tournament. The Aztecs were projected to be either a No. 1 or No. 2 seed and some felt were a Final Four team, but the coronavirus pandemic put an end to the postseason and fans were left to wonder what could have been.

In 2017-18, his inaugural season as Aztecs head coach, Dutcher was the only Division I head coach to guide his team to the NCAA Tournament after going 22-10 in the regular season, including winning the 2018 Mountain West Tournament championship.

Dutcher, who took the helm of the program following Steve Fisher's retirement announcement on April 11, 2017, was on The Mesa for all 18 of Fisher's seasons. He held the title of associate head coach/head coach in waiting for the six years prior to his ascension to the top job and is the 15th head coach in the program's history.

Over the course of his 21 years at San Diego State, Dutcher has helped the Aztecs reach the postseason 14 times, including nine trips to the NCAA tournament, win a conference-best 12 Mountain West titles and record 15 seasons of at least 20 victories

Since 2008-09, Dutcher and SDSU twice advanced to the NCAA Sweet 16 (2011, 2014) and NIT semifinal round (2009, 2016), won at least 25 games eight times and captured nine MW championships (six regular season, three tournament)

Dutcher arrived at San Diego State shortly after Fisher was hired on March 26, 1999. In his first year in "America's Finest City," the Aztecs won only five games, but improved upon their win total from the season before. After that, San Diego State posted a 14-14 record in 2000-01, before winning the 2002 MW Championship, earning an NCAA tournament bid, and finishing with a 21-12 record. The 2002-03 campaign saw SDSU receive an NIT invitation, which culminated in the program's first Division I postseason victory.

After helping attract the program's first McDonald's All-American to the 2002-03 squad, Dutcher assisted in securing the signatures of future starters and all-league performers Brandon Heath and Marcus Slaughter. The duo started their first two seasons on The Mesa, leading to the 2005-06 campaign that produced the school's first MW regular-season and tournament title sweep.

The Aztecs advanced to the NCAA tournament and ultimately won a then-school-record 24 games. That appearance led to a string of 10 consecutive postseason berths.

From the 2006-07 campaign through 2008-09, San Diego State registered 20 or more wins and went to three straight NITs. In 2009, the Aztecs advanced to the NIT semifinals and broke the previous school record with 26 victories. That run to the 2009 NIT semifinals was a springboard to the most successful run in SDSU basketball history. Led by future NBA first-round draft pick and two-time NBA champion Kawhi Leonard, the 2009-10 Aztecs won the MW Championship, advanced to the NCAA tournament and fell four points shy of moving on to the second round before finishing with a 25-9 record.

The NCAA experience from the 2009-10 squad proved fruitful in 2010-11, when it returned all five starters, including Leonard, and freshman Jamaal Franklin, who would turn out to be a future MW Player of the Year and NBA draft selection. With Dutcher on staff, SDSU won its first 20 games of the year, shared the MW regular-season title,

and captured the MW tournament crown. The Aztecs moved on to the NCAA tournament as a No. 2 seed and won the program's first Division I NCAA tournament game. San Diego State, which was ranked as high as No. 4 and received first-place votes at one point in the season, advanced to the Sweet 16 and fell to the eventual national champion, finishing with a school-record 34 wins, a mark that still stands today. The Aztecs' also found themselves in the final top-25 polls, ranking sixth in the AP and 11th in the USA Today Coaches Poll. Five months after SDSU's record-setting 2010-11 campaian. the University elevated Dutcher to associate head coach/head coach in waiting.

In his first season with his new title, Dutcher and the Aztecs advanced to the 2012 NCAA fournament as an at-large team and recorded 26 wins. The next season, San Diego State was again an at-large selection to the NCAA tournament, moved on to the round of 32 for the second time in three years and finished with 23 victories.

Another NCAA Sweet 16 run was in the cards in Dutcher's third season as the head coach in waiting. The Aztecs opened the campaign by winning 21 of their first 22 games, including 20 in a row at one point, and were led by seniors Xavier Thames, who would become an NBA draft pick, and Josh Davis. SDSU won the program's second outright Mountain West regular-season title and later swept through two games in Spokane, Washington, to secure its second Sweet 16 appearance in four seasons. San Diego State compiled 31 wins and finished the season ranked 13th in the AP and 12th in the Coaches after rising to as high as fifth nationally in both polls.

The 2014-15 campaign saw the Aztecs spend their fifth straight season in the top 25. In the process of winning 27 games, San Diego State grabbed its second straight MW regular-season crown and earned an at-large invitation to the NCAA tournament where they defeated St. John's in the round of 64. One season later, the Aztecs found themselves in the NIT after winning the MW by three games with a 16-2 record. Nevertheless, San Diego State won three games and qualified for the NIT national semifinals, eventually logging 28 victories.

SDSU completed the 2016-17 slate with a 19-14 record despite experiencing a rash of injuries. The 2016 Hawaiian Airlines Diamond Head Classic champions entered 2017-18 as one of 12 teams to have won at least 19 games in 12 consecutive seasons, which was a sign of things to come in Dutcher's first year.

Dutcher's first roster as head coach featured a pair of seniors that had won multiple Mountain West titles and owned NCAA tournament experience in Trey Kell and Malik Pope.

Prior to coming to SDSU, Dutcher spent 10 seasons on Steve Fisher's bench at Michigan, where the program reached the postseason each year and participated in the NCAA Tournament eight times, including three trips to the Final Four and the championship game including a national championship in 1989.

Brian Dutcher Year-By-Year (Division I Only)

32-Season Career Totals

| | | Ove | rall | Conte | erence | |
|-----------|---------------------|--------|------|--------|--------|------------------------------------------------------------------------------------------|
| Year | School (Position) | W-L | Pct. | W-L | Pct. | Postseason/Championships |
| 10 Seasor | ns at Michigan (AC) | 233-98 | .704 | 111-67 | .624 | 8 NCAAs, 10 Postseason Appearances, NCAA Champion (1989), NCAA Runner Un (1992-93) |

| | | | | | | 7 . 7 |
|-------------------|-------------------|---------|------|---------|-------|-----------------------------------------|
| | | Ove | rall | Confe | rence | |
| Year | School (Position) | W-L | Pct. | W-L | Pct. | Postseason/Championships |
| 1999-00 | SDSU (Asst. HC) | 5-23 | .179 | 0-14 | .000 | • |
| 2000-01 | SDSU (Asst. HC) | 14-14 | .500 | 4-10 | .286 | |
| 2001-02 | SDSU (Asst. HC) | 21-12 | .636 | 7-7 | .500 | NCAA 1st round; MW Tournament |
| 2002-03 | SDSU (Asst. HC) | 16-14 | .533 | 6-8 | .429 | NIT second round |
| 2003-04 | SDSU (Asst. HC) | 14-16 | .467 | 5-9 | .357 | |
| 2004-05 | SDSU (Asst. HC) | 11-18 | .379 | 4-10 | .286 | |
| 2005-06 | SDSU (Asst. HC) | 24-9 | .727 | 13-3 | .813 | NCAA 1st Round; MW RS, Tournament |
| 2006-07 | SDSU (Asst. HC) | 22-11 | .667 | 10-6 | .625 | NIT 2nd Round |
| 2007-08 | SDSU (Asst. HC) | 20-13 | .606 | 9-7 | .563 | NIT 1st Round |
| 2008-09 | SDSU (Asst. HC) | 26-10 | .722 | 11-5 | .688 | NIT Semifinals |
| 2009-10 | SDSU (Asst. HC) | 25-9 | .735 | 11-5 | .688 | NCAA 1st Round; MW Tournament |
| 2010-11 | SDSU (Asst. HC) | 34-3 | .919 | 14-2 | .875 | NCAA Sweet 16; MW RS, Tournament |
| 2011-12 | SDSU (HCIW) | 26-8 | .765 | 10-4 | .714 | NCAA 2nd Round; MW RS |
| 2012-13 | SDSU (HCIW) | 23-11 | .676 | 9-7 | .563 | NCAA 3rd Round |
| 2013-14 | SDSU (HCIW) | 31-5 | .861 | 16-2 | .889 | NCAA Sweet 16; MW RS |
| 2014-15 | SDSU (HCIW) | 27-9 | .750 | 14-4 | .778 | NCAA 3rd Round; MW Co-RS |
| 2015-16 | SDSU (HCIW) | 28-10 | .737 | 16-2 | .889 | NIT Semifinals; MW RS |
| 2016-17 | SDSU (HCIW) | 19-14 | .576 | 9-9 | .500 | |
| 2017-18 | SDSU (HC) | 22-11 | .667 | 11-7 | .611 | NCAA 1st Round; MW Tournament |
| 2018-19 | SDSU (HC) | 21-13 | .617 | 11-7 | .611 | |
| 2019-20 | SDSU (HC) | 30-2 | .966 | 17-1 | .944 | MW Regular Season (postseason canceled) |
| 2020-21 | SDSU (HC) | 23-5 | .821 | 14-3 | .824 | NCAA 1st Round, MW RS & Tournament |
| 2021-22 | SDSU (HC) | 21-7 | .720 | 13-4 | .765 | |
| 4+ Seasons | as HC | 117-38 | .755 | 66-22 | .750 | |
| 22 Season at SDSU | | 504-247 | .671 | 234-136 | .632 | 10 NCAAs, 15 Postseason Appearances |
| | | Ove | | Confe | | |
| | | W-L | Pct. | W-L | Pct. | Postseason |

345-203 .630

18 NCAAs, 25 Postseason Appearances

INSIDE THE SERIES All-Time Series History Overall SDSU, 68-56 At San Diego, Calif. SDSU, 41-20 SDSU, 8-5 At Viejas Arena At Fresno, Calif. FS, 33-25 SDSU, 9-4 At Save Mart Center **At Neutral Sites** FS, 3-2 SDSU, 54-48 Pre-MW MW SDSU, 14-8 **MW Tournament** tied, 1-1 <u>Streaks</u> Current SDSU, 6 **Longest SDSU Streak** 10 Longest FS Streak 10 **Current Streak At SDSU** SDSU, 2 Current Streak At FS SDSU, 4 **Current MW Tourney** SDSU, 1 Coaching Records Brian Dutcher vs. Fresno State 7-4 Justin Hutson vs. SDSU 2-6 San Diego State **Most Points** 106 (106-95), Feb. 13, 1971 Most Points At SDSU 106 (106-95), Feb. 13, 1971 Most Points At FS 96 (96-88), Jan. 27, 1956; (96-97), Jan. 30, 1971 Most Points in MW Tourney 64 (64-52), March 8, 2018 Largest Margin of Victory 25 (113-88), Dec. 3, 1977 Largest Margin At SDSU 38 (62-24), Jan. 6, 1940 Largest Margin At FS 22 (51-29), Jan. 10, 1947 Largest Margin in MW Tourney 12 (64-52), March 8, 2018

| 103 (103-92), March 1, 1997 |
|------------------------------|
| Most Points At FS |
| 101 (101-80), Jan. 28, 1999 |
| Most Points in MW Tourney |
| 68 (68-63), March 12, 2016 |
| Largest Margin of Victory |
| 35 (92-57), March 5, 1998 |
| Largest Margin At SDSU |
| 16 (71-55), Feb. 9, 1957 |
| Largest Margin At FS |
| 29 (59-30), Feb. 20, 1942 |
| Largest Margin in MW Tourney |
| 5 (68-63), March 12, 2016 |
| |

1.10.58

1.31.58

3.4.58

1.30.59

2.20.59

1.23.60

1.29.60

SDSU (ot)

FS

FS

FS

FS

SDSU

FS (ot)

AG-H

AG-H

AG-H

73 71

65

73 76

59 73

74 69

57 61

62

93

80

2.16.78

12.28.85

1.30.93

2.6.93

2.3.94

1.21.95

1.27.94

SDSU

FS

FS

FS

FS

FS

FS

SA-H

SA-H

PG-H

PG-H

PG-H

45 41

49

67 72

70 78

59 76

79 93

65 69

61

Fresno State

Most Points

103 (103-92), March 1, 1997

Most Points At SDSU

SDSU vs. FRESNO STATE

ALL-TIME SERIES HISTORY AND RESULTS





| SERIES | - SDSU | LEADS, | 68 | -56 | (H: 41-20; | A: 25-33 | ; N: 2-3 |) | | | | | | |
|---------------|------------|--------|----|-----|------------|-----------|----------|-----|-----|----------|-----------|-------|----|-----|
| Date | Winner | Site | SD | FS | Date | Winner | Site | SD | FS | Date | Winner | Site | SD | FS |
| 1.5.40 | SDSU | AG-H | 42 | 29 | 1.14.61 FS | A | 53 | 54 | | 2.11.95 | FS | Α | 58 | 66 |
| 1.6.40 | SDSU | AG-H | 62 | 24 | 2.18.61 | FS | AG-H | 60 | 64 | 3.8.95 | SDSU | WAC-N | 71 | 57 |
| 1.10.41 | SDSU | AG-H | 45 | 31 | 1.13.62 | FS | PG-H | 65 | 77 | 1.18.96 | FS | Α | 67 | 79 |
| 1.11.41 | SDSU | AG-H | 45 | 31 | 2.17.62 | FS | Α | 69 | 73 | 2.8.96 | FS (ot) | SA-H | 89 | 99 |
| 1.24.41 | SDSU | А | 46 | 39 | 1.11.63 | SDSU (ot) | PG-H | 65 | 60 | 1.30.97 | FS | Α | 71 | 87 |
| 1.25.41 | SDSU | Α | 52 | 38 | 2.15.63 | FS | Α | 56 | 64 | 3.1.97 | FS | SA-H | 92 | 103 |
| 2.6.42 | SDSU | AG-H | 36 | 35 | 1.11.64 | FS | Α | 63 | 74 | 1.31.98 | FS | CA-H | 94 | 97 |
| 2.7.42 | SDSU | AG-H | 37 | 26 | 2.15.64 | FS | PG-H | 61 | 68 | 2.26.98 | FS | Α | 70 | 86 |
| 2.20.42 | FS | Α | 30 | 59 | 1.16.65 | SDSU | PG-H | 69 | 67 | 3.5.98 | FS | WAC-N | 57 | 92 |
| 2.21.42 | SDSU | Α | 48 | 46 | 2.20.65 | FS | Α | 72 | 90 | 1.28.99 | FS | Α | 80 | 101 |
| 1.18.46 | SDSU | AG-H | 48 | 29 | 1.14.66 | FS | Α | 49 | 86 | 2.25.99 | FS | CA-H | 84 | 95 |
| 1.19.46 | SDSU | AG-H | 57 | 33 | 2.18.66 | SDSU | PG-H | 69 | 66 | 11.27.00 | FS | Α | 62 | 70 |
| 2.8.46 | SDSU | Α | 38 | 33 | 1.14.67 | SDSU | PG-H | 84 | 63 | 12.8.01 | 21-SDSU | CA-H | 93 | 78 |
| 2.9.46 | SDSU | Α | 52 | 40 | 2.18.67 | FS | Α | 62 | 76 | 11.11.07 | SDSU | Α | 89 | 72 |
| 1.10.47 | SDSU | Α | 51 | 29 | 1.12.68 | SDSU | Α | 71 | 60 | 11.22.08 | SDSU | CA-H | 80 | 56 |
| 2.14.47 | SDSU | AG-H | 45 | 31 | 2.16.68 | SDSU | PG-H | 86 | 70 | 11.23.09 | SDSU | Α | 62 | 58 |
| 2.15.47 | FS | AG-H | 35 | 37 | 1.11.69 | FS | PG-H | 78 | 91 | 1.9.13 | SDSU-16 | A | 65 | 62 |
| 2.6.48 | SDSU | AG-H | 43 | 38 | 2.15.69 | FS | Α | 69 | 87 | 2.9.13 | SDSU | VA-H | 75 | 53 |
| 2.7.48 | SDSU | AG-H | 57 | 47 | 1.30.70 | FS | PG-H | 86 | 88 | 1.15.14 | SDSU-10 | VA-H | 68 | 60 |
| 2.27.48 | FS | A | 64 | 70 | 2.13.70 | FS | A | 91 | 100 | 3.1.14 | SDSU-13 | Α | 82 | 67 |
| 1.14.49 | SDSU | Α | 63 | 54 | 1.30.71 | FS | Α | 96 | 97 | 1.3.15 | FS | Α | 57 | 59 |
| 2.25.49 | SDSU | AG-H | 71 | 51 | 2.13.71 | SDSU | PG-H | 106 | 95 | 1.27.15 | SDSU | VA-H | 58 | 47 |
| 2.18.50 | FS | A | 55 | 61 | 2.4.72 | SDSU | SA-H | 73 | 72 | 1.19.16 | SDSU (ot) | VA-H | 73 | 67 |
| 2.25.50 | SDSU | AG-H | 84 | 65 | 3.4.72 | SDSU | Α | 90 | 80 | 2.10.16 | FS | Α | 57 | 58 |
| 1.13.51 | SDSU | AG-H | 69 | 52 | 1.13.73 | SDSU | Α | 79 | 71 | 3.12.16 | FS | MW-N | 63 | 68 |
| 1.27.51 | SDSU | Α | 54 | 49 | 3.3.73 | SDSU | SA-H | 76 | 75 | 2.4.17 | SDSU | Α | 70 | 67 |
| 1.12.53 | SDSU | AG-H | 71 | 56 | 1.19.74 | SDSU | PG-H | 57 | 56 | 2.22.17 | FS | VA-H | 55 | 63 |
| 3.2.53 | SDSU | Α | 82 | 79 | 2.16.74 | SDSU | Α | 80 | 78 | 1.17.18 | FS | VA-H | 73 | 77 |
| 1.9.54 | SDSU | AG-H | 66 | 51 | 1.30.75 | SDSU | PG-H | 73 | 60 | 2.6.18 | FS | Α | 61 | 79 |
| 1.30.54 | SDSU | Α | 78 | 67 | 3.2.75 | FS | Α | 64 | 68 | 3.8.18 | SDSU | MW-N | 64 | 52 |
| 1.29.55 | SDSU | Α | 73 | 56 | 1.31.76 | SDSU | PG-H | 103 | 84 | 1.22.19 | FS | Α | 62 | 66 |
| 2.11.55 | SDSU | AG-H | 82 | 64 | 2.26.76 | FS | Α | 82 | 87 | 3.7.6.19 | FS | VA-H | 74 | 76 |
| 1.27.56 | SDSU | A | 96 | 88 | 1.27.77 | FS | A | 61 | 77 | 1.1.20 | SDSU-13 | VA-H | 61 | 52 |
| 1.28.56 | FS | A | 86 | 88 | 2.19.77 | SDSU | PG-H | 80 | 58 | 1.14.20 | SDSU-7 | A | 64 | 55 |
| 2.8.57 | FS | AG-H | 78 | 83 | 3.2.77 | SDSU | PCAA-H | 51 | 41 | 2.18.21 | SDSU-25 | A | 67 | 53 |
| 2.9.57 | FS | AG-H | 55 | 71 | 1.21.78 | FS | А | 49 | 59 | 2.20.21 | SDSU-25 | A | 75 | 57 |
| 1 10 50 | CDCII / -/ | 40.11 | 70 | | 0.17.70 | CDCII | 64.11 | 4.5 | 41 | 0.10.00 | CDCII | | /1 | 4.4 |

Opponent national ranking to the left of winning team name. SDSU national ranking to the right of winning team name.

20T-VA-H

61 44

SDSU

SDSU

2.19.22

3.3.22

| SAN DIEGO | STATE | vs. | FRESNO S | TATE C | AREE | r stati | STICS | | | | | | | | | | | | |
|------------------|--------|-----|----------|--------|------|---------|-------|-------|-------|-----|----|----|-----|------|----|------|------|------|------|
| Player F | Record | G-S | MinAvg. | FG-A | Pct. | 3FG-A | Pct. | FT-A | Pct. | OR | DR | TR | RPG | Ast. | TO | Blk. | Stl. | Pts. | PPG |
| Matt Bradley | 3-1 | 4-3 | 126-31.5 | 20-48 | .417 | 5-17 | .294 | 13-17 | .765 | _1_ | 21 | 22 | 5.5 | 9 | 6 | 1 | 5 | 58 | 14.5 |
| Chad Baker-Mazar | a 2-0 | 2-0 | 37-17.0 | 7-11 | .636 | 4-5 | .800 | 4-4 | 1.000 | 0 | 5 | 5 | 2.5 | 2 | 1 | 0 | 1 | 22 | 11.0 |
| Trey Pulliam | 6-0 | 6-4 | 164-27.3 | 21-51 | .412 | 4-12 | .333 | 6-9 | .667 | 2 | 10 | 12 | 2.0 | 21 | 9 | 0 | 6 | 52 | 8.7 |
| Keshad Johnson | 4-0 | 4-2 | 96-24.0 | 12-21 | .571 | 1-6 | .167 | 4-6 | .667 | 3 | 11 | 14 | 3.5 | 1 | 3 | 4 | 0 | 29 | 7.3 |
| Nathan Mensah | 4-2 | 6-6 | 112-18.7 | 11-24 | .458 | 0-1 | .000 | 6-8 | .750 | 8 | 17 | 25 | 4.2 | 2 | 4 | 9 | 3 | 28 | 4.7 |
| Lamont Butler | 4-0 | 4-2 | 79-19.8 | 4-15 | .267 | 1-6 | .167 | 5-11 | .455 | 0 | 7 | 7 | 1.5 | 6 | 4 | 0 | 4 | 14 | 3.5 |
| Joshua Tomaic | 4-0 | 4-0 | 59-14.8 | 5-9 | .556 | 1-3 | .333 | 2-2 | 1.000 | 1 | 8 | 9 | 2.3 | 1 | 6 | 3 | 1 | 13 | 3.3 |
| Tahirou Diabate | 2-0 | 2-0 | 30-15.0 | 1-4 | .250 | 0-0 | .000 | 3-8 | .375 | 5 | 2 | 7 | 3.5 | 0 | 2 | 1 | 0 | 5 | 2.5 |
| Aguek Arop | 4-2 | 6-0 | 54-9.0 | 5-9 | .556 | 0-0 | .000 | 3-7 | .750 | 3 | 3 | 6 | 1.0 | 4 | 3 | 1 | 1 | 13 | 2.2 |
| Adam Seiko | 6-2 | 8-0 | 117-14.6 | 2-12 | .417 | 5-12 | .417 | 0-0 | .000 | 0 | 11 | 11 | 1.4 | 3 | 5 | 0 | 0 | 15 | 1.9 |

SAN DIEGO STATE VS. FRESNO STATE: MOUNTAIN WEST ERA

| JAN DIL | | <u> </u> | | IIVLJ | | JIAIL | | 0011 | | | <u>.JI</u> | LIVA | | | | |
|-------------------|--------------|----------|------|--------|------|--------|------|---------|-----|----|------------|------|----|----|-----------|-----|
| | Site/Date | FG-FGA | Pct | 3P-3PA | Pct | FT-FTA | Pct | Off-Def | Tot | PF | AT | TO | BS | ST | 1st-2nd | Pts |
| (16/15) SDSU | A | 26-54 | .481 | 6-18 | .333 | 7-12 | .583 | 11-27 | 38 | 15 | 16 | 11 | 6 | 5 | 33-32 | 65 |
| at Fresno State | 1/9/13 | 21-58 | .362 | 6-18 | .333 | 14-17 | .824 | 12-19 | 31 | 11 | 9 | 5 | 3 | 7 | 26-36 | 62 |
| at (rv/T-25) SDSU | H | 26-52 | .500 | 8-16 | .500 | 15-25 | .600 | 11-32 | 43 | 14 | 14 | 12 | 6 | 4 | 25-50 | 75 |
| Fresno State | 2/9/13 | 17-58 | .293 | 4-19 | .211 | 15-23 | .652 | 13-20 | 33 | 18 | 8 | 9 | 1 | 6 | 17-36 | 53 |
| at (10/11) SDSU | H | 18-54 | .333 | 6-17 | .353 | 26-41 | .634 | 13-24 | 37 | 14 | 6 | 4 | 7 | 6 | 31-37 | 68 |
| Fresno State | 1/15/14 | 21-55 | .382 | 7-22 | .318 | 11-15 | .733 | 9-29 | 38 | 25 | 13 | 11 | 3 | 3 | 32-28 | 60 |
| (13/13) SDSU | A | 27-45 | .600 | 9-15 | .600 | 19-30 | .633 | 9-25 | 34 | 19 | 12 | 11 | 4 | 4 | 40-42 | 82 |
| at Fresno State | 3/1/14 | 24-50 | .480 | 4-12 | .333 | 15-22 | .682 | 7-14 | 21 | 17 | 8 | 8 | 5 | 8 | 35-32 | 67 |
| (rv/25) SDSU | A | 21-50 | .420 | 8-15 | .533 | 7-13 | .538 | 10-31 | 41 | 21 | 8 | 18 | 5 | 3 | 19-38 | 57 |
| at Fresno State | 1/3/15 | 21-54 | .389 | 3-13 | .231 | 14-19 | .737 | 3-21 | 24 | 15 | | 6 | 6 | 11 | 34-25 | 59 |
| at SDSU | H | 18-50 | .360 | 2-6 | .333 | 20-28 | .714 | 17-23 | 40 | 9 | 4 | 17 | 7 | 4 | 32-26 | 58 |
| Fresno State | 1/27/15 | 19-52 | .365 | 1-10 | .100 | 8-9 | .889 | 9-19 | 28 | 21 | 4 | 14 | 5 | 9 | 22-25 | 47 |
| at SDSU | H | 23-57 | .404 | 5-17 | .294 | 22-36 | .611 | 16-30 | 46 | 14 | 10 | 14 | 8 | 5 | 34-23-16 | 73 |
| Fresno State | 1/19/16 | 28-72 | .389 | 4-15 | .267 | 7-10 | .700 | 16-24 | 40 | 27 | 16 | 10 | 7 | 8 | 26-31-10 | 67 |
| (rv/) SDSU | A | 19-50 | .380 | 6-19 | .316 | 13-21 | .619 | 10-31 | 41 | 19 | 9 | 18 | 8 | 6 | 30-27 | 57 |
| at Fresno State | 2/10/16 | 19-54 | .352 | 4-15 | .267 | 16-21 | .762 | 7-22 | 29 | 19 | 8 | 11 | | 10 | 29-29 | 58 |
| SDSU | N | 24-57 | .421 | 3-13 | .231 | 12-16 | .750 | 13-24 | 37 | 14 | 11 | 15 | 6 | 6 | 36-27 | 63 |
| vs. Fresno State | 3/12/16 | 21-54 | .389 | 10-24 | .417 | 16-18 | .889 | 9-21 | 30 | 14 | 9 | 12 | 3 | 11 | 39-29 | 68 |
| SDSU | A | 23-52 | .442 | 5-18 | .278 | 19-24 | .792 | 10-21 | 31 | 16 | 8 | 15 | 7 | 6 | 27-43 | 70 |
| at Fresno State | 2/4/17 | 22-54 | .407 | 7-18 | .389 | 16-21 | .762 | 13-22 | 35 | 22 | 11 | 14 | 3 | 6 | 26-41 | 67 |
| at SDSU | H | 18-52 | .346 | 4-19 | .211 | 15-22 | .682 | 9-18 | 27 | 16 | 7 | 10 | 5 | 4 | 24-31 | 55 |
| Fresno State | 2/22/17 | 22-51 | .431 | 6-15 | .400 | 13-19 | .684 | 12-25 | 37 | 21 | 11 | 9 | 4 | 6 | 30-33 | 63 |
| at SDSU | H | 23-47 | .489 | 3-9 | .333 | 24-36 | .667 | 6-23 | 29 | 20 | 12 | 10 | 3 | 6 | 40-33 | 73 |
| Fresno State | 1/17/18 | 27-56 | .482 | 5-13 | .385 | 18-22 | .818 | 7-22 | 29 | 24 | 15 | 9 | 4 | 3 | 36-41 | 77 |
| SDSU | A | 25-56 | .446 | 4-12 | .333 | 7-13 | .538 | 14-18 | 32 | 17 | 7 | 16 | 2 | 4 | 26-35 | 61 |
| at Fresno State | 2/6/18 | 31-59 | .525 | 5-14 | .357 | 12-14 | .857 | 10-18 | 28 | 18 | 16 | 10 | | 7 | 37-42 | 79 |
| SDSU | N - MWC (QF) | 22-52 | .423 | 3-13 | .231 | 17-24 | .708 | 7-29 | 36 | 20 | 8 | 12 | 5 | 3 | 29-35 | 64 |
| vs. Fresno State | 3/8/18 | 20-53 | .377 | 3-14 | .214 | 9-14 | .643 | 7-23 | 30 | 21 | 6 | 14 | 4 | 3 | 26-26 | 52 |
| SDSU | A | 24-53 | .453 | 5-22 | .227 | 9-15 | .600 | 4-24 | 28 | 23 | 8 | 11 | 2 | 6 | 38-24 | 62 |
| at Fresno State | 1/22/19 | 21-54 | .389 | 10-27 | .370 | 14-22 | .636 | 14-27 | 41 | 20 | 11 | 17 | | 4 | 26-40 | 66 |
| at SDSU | H | 24-59 | .407 | 5-18 | .278 | 21-28 | .750 | 12-31 | 43 | 21 | 14 | 15 | 2 | 4 | 32-42 | 74 |
| Fresno State | 3/7/19 | 26-62 | .419 | 10-29 | .345 | 14-19 | .737 | 8-24 | 32 | 21 | 11 | 12 | | 9 | 39-37 | 76 |
| (13/12) SDSU | H | 24-51 | .471 | 5-17 | .167 | 13-14 | .929 | 7-24 | 31 | 15 | 12 | 14 | 3 | 5 | 25-36 | 61 |
| Fresno State | 1/1/20 | 18-52 | .346 | 4-20 | .200 | 12-16 | .750 | 13-21 | 34 | 15 | 4 | 18 | 4 | 5 | 17-35 | 52 |
| (7/6) SDSU | A | 24-51 | .471 | 3-18 | .167 | 13-14 | .929 | 5-26 | 31 | 14 | 9 | 10 | 3 | 1 | 26-38 | 64 |
| at Fresno State | 1/14/20 | 20-55 | .364 | 5-17 | .294 | 10-11 | .909 | 10-22 | 32 | 14 | 7 | 12 | 2 | 4 | 21-34 | 55 |
| (25/) SDSU | A | 26-54 | .481 | 5-15 | .333 | 10-14 | .714 | 5-27 | 32 | 18 | 8 | 10 | 3 | 7 | 32-35 | 67 |
| at Fresno State | 2/18/21 | 18-54 | .333 | 6-18 | | 11-15 | .733 | 11-25 | 36 | 16 | 10 | 15 | 0 | 6 | 20-33 | 53 |
| (25/) SDSU | A | 25-41 | .610 | 8-12 | .667 | 17-24 | 708 | 3-20 | 23 | 20 | 7 | 11 | 3 | 9 | 36-39 | 75 |
| at Fresno State | 2/20/21 | 22-51 | .451 | 5-20 | .250 | 8-16 | .500 | 14-14 | 28 | 19 | 9 | 15 | 1 | 4 | 26-31 | 57 |
| SDSU | A | 23-48 | .479 | 9-20 | .450 | 6-7 | .857 | 6-20 | 26 | 16 | 14 | 11 | 7 | 4 | 30-31 | 61 |
| at Fresno State | 2/19/22 | 14-41 | .341 | 6-20 | .300 | 10-17 | .588 | 9-20 | 29 | 12 | 7 | 14 | 2 | | 20-24 | 44 |
| at (rv/rv) SDSU | H | 22-61 | .361 | 5-20 | .250 | 16-27 | .593 | 10-34 | 44 | 20 | 9 | 14 | 6 | 5 | 27-27-6-5 | 65 |
| Fresno State | 3/3/22 | 19-56 | .339 | 8-22 | .364 | 18-26 | .692 | 6-33 | 39 | 25 | 10 | 16 | 8 | 2 | 24-30-6-4 | 64 |

INSIDE THE SERIES All-Time Series History Overall SDSU, 45-35 At San Diego, Calif. SDSU, 31-8 At Viejas Arena SDSU, 11-0 At San Jose, Calif. SJSU, 26-13 At The Event Center SDSU, 6-4 **At Neutral Sites** Tied, 1-1 SJSU, 34-30 Pre-MW MW SDSU, 15-1 **MW Tournament** NA Streaks Current SDSU, 9 Longest SDSU Streak Longest SJSU Streak **Current Streak At SDSU** SDSU, 11 Current Streak At SJSU SDSU, 3 **Current MW Tourney** NA **Coaching Records** Brian Dutcher vs. SJSU 9-0 Tim Miles vs. SDSU 1-13 San Diego State **Most Points** 115 (115-102), Feb. 12, 1971 Most Points At SDSU 115 (115-102), Feb. 12, 1971 Most Points At SJSU 102 (102-83), Jan. 29, 1971 Most Points in MW Tourney Largest Margin of Victory 29 (57-28), March 4, 1939 Largest Margin At SDSU 29 (57-28), March 4, 1939 Largest Margin At SJSU 25 (75-50), Jan. 22, 2014 Largest Margin in MW Tourney San Jose State **Most Points** 102 (102-115), Feb. 12, 1971 Most Points At SDSU 102 (102-115), Feb. 12, 1971 Most Points At SJSU 83 (102-83), Jan. 29, 1971 Most Points in MW Tourney Largest Margin of Victory 36 (85-49), Jan. 9, 2018 Largest Margin At SDSU 36 (85-49), Jan. 9, 2018 Largest Margin At SJSU

31 (68-37), Feb. 23, 1951 Largest Margin in MW Tourney

SDSU vs. SAN JOSE STATE

ALL-TIME SERIES HISTORY AND RESULTS





| SERIES | - SDSU | LEADS | 45- | 35 (| H: 31-8; A: | 13-26; N | l: 1-1) | | | |
|---------------|--------|--------------|-----|-------------|-------------|----------|---------|----|----|-----|
| Date | Winner | Site | SD | SJ | Date | Winner | Site | SD | SJ | |
| D.22.36 | SJSU | Α | 32 | 34 | D.19.55 | SDSU | Н | 57 | 50 | F.2 |
| D.23.36 | SDSU | A | 37 | 35 | F.1.58 | SJSU | Α | 60 | 63 | |
| M.3.39 | SDSU | Н | 38 | 33 | D.12.58 | SDSU | Н | 63 | 50 | |
| M.4.39 | SDSU | Н | 57 | 28 | J.31.59 | SJSU | Α | 39 | 48 | |
| 14 1 40 | CICII | Α. | 07 | | 1.00 /0 | CICII | Α | | | |

| Date | Winner | Site | SD | SJ | | Date | Winner | Site | SD | SJ |
|---------|------------|------|----|----|---|---------|-----------|------|-----|-----|
| D.22.36 | SJSU | Α | 32 | 34 | | D.19.55 | SDSU | Н | 57 | 50 |
| D.23.36 | SDSU | Α | 37 | 35 | | F.1.58 | SJSU | Α | 60 | 63 |
| M.3.39 | SDSU | Н | 38 | 33 | | D.12.58 | SDSU | Н | 63 | 50 |
| M.4.39 | SDSU | Н | 57 | 28 | | J.31.59 | SJSU | A | 39 | 48 |
| M.1.40 | SJSU | Α | 27 | 46 | | J.30.60 | SJSU | Α | 52 | 57 |
| M.2.40 | SJSU | Α | 18 | 31 | | J.31.70 | SDSU | PG-H | 85 | 74 |
| J.20.41 | SJSU | Н | 27 | 44 | _ | F.14.70 | SDSU | Α | 85 | 74 |
| J.21.41 | SDSU | Н | 50 | 39 | | J.29.71 | SDSU | Α | 102 | 83 |
| F.24.41 | SJSU | Α | 48 | 53 | | F.12.71 | SDSU | PG-H | 115 | 102 |
| F.25.41 | SJSU | Α | 37 | 41 | | J.29.72 | SJSU (ot) | Α | 63 | 65 |
| M.2.42 | SDSU | Н | 35 | 33 | | F.19.72 | SDSU | PG-H | 80 | 73 |
| M.3.42 | SDSU | Н | 40 | 34 | | J.6.73 | SJSU | Α | 50 | 52 |
| M.4.42 | SJSU | Н | 45 | 46 | | F.17.73 | SDSU | PG-H | 76 | 73 |
| M.5.42 | SDSU | Н | 66 | 47 | | J.10.74 | SJSU | Α | 69 | 81 |
| J.11.46 | SDSU | Α | 40 | 32 | | M.2.74 | SDSU | PG-H | 73 | 71 |
| J.12.46 | SJSU | Α | 40 | 51 | | F.8.75 | SJSU | Α | 73 | 77 |
| F.22.46 | SDSU | Н | 54 | 42 | | F.13.75 | SDSU | PG-H | 95 | 77 |
| F.23.46 | SDSU | Н | 47 | 35 | | F.5.76 | SDSU | Α | 73 | 71 |
| J.13.47 | SJSU | Α | 25 | 48 | | F.14.76 | SJSU | PG-H | 74 | 82 |
| F.17.47 | SDSU | Н | 42 | 39 | | M.6.76 | SDSU | PC-N | 67 | 64 |
| F.9.48 | SJSU | Н | 39 | 55 | | J.22.77 | SDSU | PG-H | 88 | 80 |
| M.1.48 | SJSU | Α | 49 | 61 | | F.24.77 | SDSU | Α | 73 | 64 |
| J.7.49 | SJSU (2ot) | Н | 52 | 55 | | M.5.77 | SJSU | PC-N | 74 | 75 |
| F.5.49 | SJSU | Α | 55 | 65 | | J.14.78 | SDSU | Α | 68 | 66 |
| J.13.50 | USLS | Н | 52 | 60 | | F.23.78 | SDSU | SA-H | 81 | 77 |
| F.17.50 | SJSU | Α | 48 | 59 | | F.1.97 | SJSU | Α | 72 | 76 |
| F.23.51 | SJSU | Α | 37 | 68 | _ | F.27.97 | SJSU | SA-H | 63 | 65 |
| F.24.51 | SJSU | Α | 46 | 50 | | J.29.98 | SDSU | CA-H | 88 | 75 |
| F.29.52 | USLS | Н | 53 | 64 | | F.28.98 | SJSU | A | 66 | 74 |
| M.1.52 | SDSU | Н | 61 | 60 | | J.30.99 | SJSU | Α | 57 | 82 |
| F.27.53 | SJSU | Α | 54 | 66 | | F.27.99 | SDSU | CA-H | 75 | 72 |
| F.28.53 | SJSU | Α | 61 | 77 | | J.22.14 | SJSU-7 | Α | 75 | 50 |
| J.28.55 | SJSU | Α | 46 | 59 | | F.25.14 | SDSU-13 | VA-H | 90 | 64 |

| Date | Winner | Site | SD | SJ |
|-------------|--------|------|----|----|
| F.21.15SDSU | Α | 74 | 56 | |
| J.6.16 | SDSU | VA-H | 77 | 62 |
| F.21.16 | SDSU | Α | 78 | 56 |
| J.10.17 | SDSU | VA-H | 76 | 61 |
| F.7.17 | SJSU | Α | 71 | 76 |
| J.9.18 | SDSU | VA-H | 85 | 49 |
| F.24.18 | SDSU | Α | 71 | 59 |
| F.2.19 | SDSU | Α | 67 | 56 |
| M.2.19 | SDSU | VA-H | 84 | 56 |
| D.8.19 | SDSU | VA-H | 59 | 57 |
| F.8.21 | SDSU | VA-H | 85 | 54 |
| F.10.21 | SDSU | VA-H | 77 | 55 |
| F.9.22 | SDSU | Α | 72 | 62 |
| F.25.22 | SDSU | VA-H | 77 | 52 |
| | | | | |

Opponent national ranking to the left of winning team name. SDSU national ranking to the right of winning team name.

PG - Peterson Gym, CA- Cox Arena, VA - Viejas Arena, N- neutral site, PC - PCAA Tournament

| SAN DIEGO STATE vs. SAN JOSE STATE CAREER STATISTICS | | | | | | | | | | | | | | | | | | | |
|------------------------------------------------------|--------|-----|----------|-------|-------|-------|------|-------|-------|-----|----|----|-----|------|----|------|------|------|------|
| Player | Record | G-S | MinAvg. | FG-A | Pct. | 3FG-A | Pct. | FT-A | Pct. | OR | DR | TR | RPG | Ast. | TO | Blk. | Stl. | Pts. | PPG |
| Matt Bradley | 3-0 | 3-2 | 89-29.7 | 19-36 | .528 | 8-12 | .667 | 13-14 | .929 | 1 | 10 | 11 | 3.7 | 6 | 3 | 1_ | 3 | 59 | 19.7 |
| Baker-Mazara | 2-0 | 2-0 | 35-17.5 | 9-18 | .500 | 2-6 | .333 | 4-4 | 1.000 | 1 | 5 | 6 | 3.0 | 1 | 1 | 2 | 3 | 24 | 12.0 |
| Nathan Mensah | 7-0 | 7-7 | 168-24.0 | 24-42 | .571 | 0-0 | .000 | 8-16 | .500 | 31 | 32 | 63 | 9.0 | 8 | 6 | 12 | 7 | 56 | 8.0 |
| Joshua Tomaic | 4-0 | 4-0 | 66-16.2 | 9-14 | .643 | 1-2 | .500 | 10-12 | .833 | 10 | 12 | 22 | 5.5 | 3 | 3 | 2 | 2 | 29 | 7.3 |
| <u>Tahirou Diabate</u> | 2-0 | 2-1 | 31-15.5 | 6-9 | .667 | 0-0 | .000 | 2-3 | .667 | 2 | 4 | 6 | 3.0 | 0 | 3 | 1 | 1 | 14 | 7.0 |
| Trey Pulliam | 5-0 | 5-4 | 109-21.8 | 12-34 | .353 | 1-5 | .200 | 10-10 | 1.000 | 1 | 10 | 11 | 2.2 | 14 | 6 | 0 | 8 | 35 | 7.0 |
| Keshad Johnson | 5-0 | 5-2 | 93-18.6 | 12-25 | .480 | 0-3 | .000 | 9-13 | .692 | 9 | 16 | 25 | 5.0 | 3 | 6 | 3 | 2 | 33 | 6.6 |
| Lamont Butler | 4-0 | 4-1 | 94-23.5 | 8-29 | .276 | 1-13 | .077 | 5-6 | .833 | 0 | 12 | 12 | 3.0 | 9 | 5 | 0 | 11 | 22 | 5.5 |
| Aguek Arop | 4-0 | 4-0 | 46-11.5 | 6-10 | .600 | 0-2 | .000 | 0-5 | .000 | 10 | 4 | 14 | 3.5 | 3 | 0 | 1_ | _1_ | 12 | 3.0 |
| Adam Seiko | 5-0 | 5-1 | 91-18.2 | 3-15 | .176 | 3-15 | .200 | 2-2 | 1.000 | 0 | 6 | 6 | 1.2 | 7 | 3 | 0 | 1 | - 11 | 2.2 |
| Jared Barnett | 2-0 | 2-0 | 4-2.0 | 1-1 | 1.000 | 0-0 | .000 | 0-0 | .000 | 0 | 1 | 1 | 0.5 | 0 | 0 | 0 | 1 | 2 | 1.0 |
| Cade Alger | 2-0 | 2-0 | 4-2.0 | 1-2 | .500 | 0-0 | .000 | 0-0 | .000 | 0 | 1 | 1 | 0.5 | 0 | 0 | 0 | 0 | 2 | 1.0 |
| Keith Dinwiddie | 1-0 | 1-0 | 3-3.0 | 0-3 | .000 | 0-3 | .000 | 0-0 | .000 | 0 | 0 | 0 | 0.0 | 0 | 0 | 0 | 0 | 0 | 0.0 |
| Tyler Broughton | 2-0 | 2-0 | 3-1.5 | 0-0 | .000 | 0-0 | .000 | 0-0 | .000 | _1_ | 0 | 1 | 0.5 | 2 | 0 | 0 | _1_ | 0 | 0.0 |
| Triston Broughton | 1 2-0 | 2-0 | 3-1.5 | 0-1 | .000 | 0-1 | .000 | 0-0 | .000 | 0 | 1 | 1 | 0.5 | 0 | 0 | 0 | 0 | 0 | 0.0 |

SAN DIEGO STATE VS. SAN JOSE STATE: MOUNTAIN WEST ERA

| | Site/Date | FG-FGA | Pct | 3P-3PA | Pct | FT-FTA | Pct | Off-Def | Tot | PF | AT | TO | BS | ST | 1st-2nd | Pts |
|-------------------|-----------|--------|------|--------|------|--------|------|---------|-----|----|----|----|----|----|---------|-----|
| (7/7) SDSU | A | 24-61 | .393 | 2-13 | .154 | 25-39 | .641 | 20-26 | 46 | 21 | 10 | 11 | 3 | 7 | 29-46 | 75 |
| at San Jose State | 1/22/14 | 18-54 | .333 | 5-19 | .263 | 9-17 | .529 | 12-24 | 36 | 26 | 6 | 18 | 4 | 4 | 19-31 | 50 |
| at (13/13) SDSU | H | 32-65 | .492 | 5-18 | .278 | 21-31 | .677 | 13-26 | 39 | 20 | 16 | 12 | 6 | 14 | 44-46 | 90 |
| San Jose State | 2/25/14 | 20-53 | .377 | 10-27 | .370 | 14-19 | .737 | 9-21 | 30 | 25 | 10 | 22 | 4 | 1 | 30-34 | 64 |
| (rv/25) SDSU | A | 28-47 | .596 | 3-10 | .300 | 15-28 | .536 | 10-21 | 31 | 12 | 14 | 12 | 1 | 9 | 35-39 | 74 |
| at San Jose State | 2/21/15 | 19-43 | .442 | 11-23 | .478 | 7-9 | .778 | 4-18 | 22 | 20 | 6 | 21 | | 5 | 36-20 | 56 |
| at SDSU | H | 25-52 | .481 | 8-22 | .364 | 19-31 | .613 | 11-25 | 36 | 15 | 12 | 8 | 5 | 5 | 37-40 | 77 |
| San Jose State | 1/6/16 | 21-57 | .368 | 7-26 | .269 | 13-16 | .813 | 11-20 | 31 | 23 | 6 | 9 | 2 | 3 | 35-27 | 62 |
| (rv/) SDSU | A | 27-55 | .491 | 8-16 | .500 | 16-21 | .762 | 8-30 | 38 | 20 | 17 | 10 | 7 | 6 | 33-45 | 78 |
| at San Jose State | 2/21/16 | 20-56 | .357 | 6-23 | .261 | 10-15 | .667 | 9-23 | 32 | 16 | 10 | 13 | 3 | 4 | 29-27 | 56 |
| at SDSU | H | 25-52 | .481 | 8-23 | .348 | 18-26 | .692 | 7-35 | 42 | 18 | 17 | 18 | 8 | 6 | 42-34 | 76 |
| San Jose State | 1/10/17 | 25-66 | .376 | 3-20 | .150 | 8-12 | .667 | 7-23 | 30 | 22 | 13 | 15 | 4 | 7 | 23-38 | 61 |
| SDSU | H | 25-67 | .373 | 7-24 | .292 | 14-21 | .667 | 17-23 | 40 | 20 | 10 | 15 | 7 | 4 | 29-42 | 71 |
| at San Jose State | 2/7/17 | 25-57 | .439 | 3-13 | .231 | 23-26 | .885 | 9-24 | 33 | 19 | 15 | 10 | 2 | | 33-43 | 76 |
| SDSU | H | 35-66 | .530 | 8-27 | .296 | 7-9 | .778 | 10-25 | 35 | 20 | 25 | 9 | 7 | 10 | 32-53 | 85 |
| San Jose State | 1/9/18 | 16-52 | .308 | 1-11 | .091 | 16-23 | .696 | 13-22 | 35 | 12 | 4 | 18 | 1 | 6 | 23-26 | 49 |
| SDSU | A | 22-56 | .393 | 12-34 | .353 | 15-21 | .714 | 7-26 | 33 | 20 | 17 | 9 | 4 | 6 | 30-41 | 71 |
| at San Jose State | 2/24/18 | 19-49 | .388 | 6-16 | .375 | 15-21 | .714 | 8-27 | 35 | 24 | 13 | 14 | | 1 | 21-32 | 59 |
| SDSU | A | 24-58 | .414 | 10-29 | .345 | 9-12 | .750 | 9-22 | 31 | 16 | 14 | 8 | 2 | 5 | 25-42 | 67 |
| at San Jose State | 2/2/19 | 19-54 | .352 | 7-21 | .333 | 11-13 | .846 | 12-26 | 38 | 16 | 14 | 13 | 1 | 3 | 21-35 | 56 |
| at SDSU | H | 32-66 | .485 | 14-33 | .424 | 6-13 | .462 | 10-31 | 41 | 18 | 23 | 12 | 6 | 7 | 41-43 | 84 |
| San Jose State | 3/2/19 | 19-59 | .322 | 5-16 | .313 | 13-20 | .650 | 11-28 | 39 | 17 | 12 | 15 | 0 | 6 | 29-27 | 56 |
| at (rv/rv) SDSU | H | 20-63 | .317 | 5-16 | .313 | 14-20 | .700 | 18-26 | 44 | 17 | 8 | 8 | 5 | 5 | 30-29 | 59 |
| San Jose State | 12/8/19 | 21-55 | .382 | 8-26 | .308 | 7-11 | .636 | 11-28 | 39 | 18 | 13 | 11 | 4 | 6 | 25-32 | 57 |
| at (rv/rv) SDSU | H | 26-71 | .366 | 6-27 | .222 | 27-35 | .771 | 26-28 | 54 | 18 | 14 | 5 | 2 | 13 | 47-38 | 85 |
| San Jose State | 2/8/21 | 17-50 | .340 | 7-21 | .333 | 13-18 | .722 | 7-23 | 30 | 23 | 9 | 15 | 5 | 3 | 29-25 | 54 |
| at (rv/rv) SDSU | H | 29-73 | .397 | 10-32 | .313 | 9-17 | .529 | 14-37 | 51 | 19 | 18 | 6 | 4 | 8 | 33-44 | 77 |
| San Jose State | 2/10/21 | 14-51 | .275 | 10-28 | .357 | 17-23 | .739 | 3-36 | 39 | 18 | 8 | 14 | 3 | 3 | 27-28 | 55 |
| SDSU | A | 226-57 | .456 | 5-15 | .333 | 15-19 | .789 | 7-27 | 34 | 17 | 9 | 9 | 5 | 8 | 28-44 | 72 |
| at San Jose State | 2/9/22 | 21-51 | .412 | 9-26 | .346 | 11-18 | .611 | 8-25 | 33 | 13 | 10 | 17 | 1 | 2 | 22-40 | 62 |
| at (rv/rv) SDSU | H | 30-59 | .508 | 5-15 | .333 | 12-15 | .800 | 12-24 | 36 | 14 | 14 | 10 | 13 | 2 | 36-41 | 77 |
| San Jose State | 2/25/22 | 19-48 | .396 | 2-19 | .105 | 12-14 | .857 | 6-19 | 25 | 16 | 9 | 19 | 5 | | 25-27 | 52 |

14 vs. Utah State (2/15/22) 14 vs. New Mexico (1/31/22)

Career 15 vs. Wyoming (1/30/21)

Rebounds

11 nt IINIV (1/1/22) Season

Career 13 vs. San Jose State (2/8/21)

Assists

4 vs. UC San Diego (12/22/21) Season Career 4 vs. UC San Diego (12/22/21)

Field Goals

6 at Fresno State (2/19/22) Season 6 vs. New Mexico (1/31/22)

6 vs. UC San Diego (12/22/21)

Career 6 at Fresno State (2/19/22) 6 vs. New Mexico (1/31/22)

> 6 vs. UC San Diego (12/22/21) 6 vs. Wyoming (1/30/21)

Field Goals Attempted

10 at Fresno State (2/19/22) 10 vs. New Mexico (1/31/22) Career 12 vs. Texas Southern (11/5/19)

Three-Point Field Goals

2 at Wyoming (2/28/22) Season 3 vs. UC Irvine (11/27/20)

Three-Point FG Attempted

4 at Fresno State (2/19/22) 7 vs. Texas Southern (11/5/19) Career

Free Throws

6 vs. San Jose State (2/25/22) Season Career 6 vs. San Jose State (2/25/22)

Free Throws Attempted

6 vs. San Jose State (2/25/22) 6 vs. Colorado State (1/8/22) 6 vs. San Jose State (2/25/22) Caree 6 vs. Colorado State (1/8/22)

Steals

3 at Colorado State (2/4/22) Season 3 at Colorado State (2/4/22) 3 vs. Texas Southern (11/5/19)

Blocked Shots

3 at Nevada (3/5/22) 3 vs. UC San Diego (12/22/21) Caree 3 at Nevada (3/5/22)

3 vs. UC San Diego (12/22/21)

Minutes Played

42:06 vs. Fresno State (3/3/22) Season 42:06 vs. Fresno State (3/3/22) Career



KESHAD JOHNSON

FORWARD • 6-7 • 210 • JUNIOR - 2L OAKLAND, CALIF. (SAN LEANDRO HIGH)

2021-22 - Mountain West Player of the Week (Jan. 3)

Rankings (through the games of March 7)

MW - No. 15 - Blocks (0.64/g), No. 20 - Rebounding (4.75/g)

- In 2020-21, averaged 11.8 pts., 10.7 rebs., 2.0 assists, 1.6 blocks per 40 minutes played.
- Has earned a starting role in his junior campaign.
- A tremendous leaper whose game is played above the rim.
- A four-star prospect (ESPN) and one of the top-25 high school players in the state of California in his senior season.

Season Highlights

- Made the first start of his career vs. UC Riverside (11/9), his 43rd game as an Aztec.
- Grabbed a season-best 6 rebounds at Brigham Young (11/12).
- Enjoyed his best college game with 10 pts (4-of-6 FG), 2 asst, 1 steal & 1 block vs. Arizona State
- Led the team w/7 rebs & recorded career-highs in minutes (25:10), assists (4) and free throws (4) vs. UT Arlington (11/20)
- Against Georgetown (11/25) scored 8 pts & combined w/ his 18 points in the previous two games, it marked the second highest three game scoring stretch of his career. (He scored 29 points in the three games between Jan. 28-to-Feb. 8 in the 2020-21 season).
- Produced season bests w/ two steals and four field goals vs. Long Beach State (11/30).
- Equaled a season-best w/7 boards at Michigan (12/4).
- Played a career-high 30:24 vs. Saint Mary's (12/17).
- Set career-bests in FGs (6), assists (4), FTs (4) & blocks (3) vs. UC San Diego (12/22) as well as scoring a season-high 13 pts.
- Named Mountain West Player of the Week for his 10-point & 11-rebound double double at UNLV (1/1)...it is the first double double of his collegiate career.
- Reached double digit points for the third straight game, 10 pts vs. Colorado St. (1/8).
- Has his second double double in six games with 14 points & 10 rebs vs. New Mexico (1/31) where he set or equaled SHs w/ 14 pts, 6 FG & 10 FGA.
- Played a career-high 30:53 vs. Nevada (2/6) & picked up his second multi-block game of the
- Had his fourth double-digit scoring game in his last five with 14 points vs. San Jose State (2/25).

- In his last 8 games, is averaging 10.3 pts on 30-of-43 FG (.698) with 4.0 rebounds & 0.9 assists.
- In road/neutral games in 2021-22 is averaging 6.8 points on 35-of-68 FG (.515) with 4.9 rebounds and 0.7 steals.
- In 4 career games against Fresno State is 4-0 and averages 7.3 points (12-of-21 FG, .571), 3.5 rebounds and 1.0 blocks.
- In 5 career games against San Jose State is 5-0 and averages 6.6 points (12-of-25 FG, .480), 5.0 rebounds and 0.6 blocks.
- In his career, when he has at least 4 rebounds in a game the Aztecs are 26-5, and he averages 7.4 points, 6.0 rebounds and 1.1 assists in those games.
- Leads the team with 30 dunks including a single-game high 4 vs. Long Beach State (11/30).
- Has played in 44 consecutive games, the longest streak of his collegiate career.
- When he grabs multiple offensive boards in a game, including the Aztecs 79-49 win over No. 20 Colorado State (1/8), he averages 6.8 points & 5.8 rebounds and SDSU is 17-5 in
- 28 starts this year are the first of his college career.
- Has reached double figure scoring 10 times this year and is in the scoring column in 27-of-28 appearances overall.
- In nine MW home games is shooting .604 (29-of-48) & averaging 9.2 points, 5.0 boards & 1.2 assists.

2021-22 GAME-BY-GAME STATISTICS Opponent MP FG 3FG FT O-D-R PF TP A TO S UC RIVERSIDE 2-4 0-1 0-3 2-0-2 1-4 0-1 1-2 2-4-6 at Brigham Young

(KEY-shawd)

| ARIZONA STATE | * | 23 | 4-6 | 0-2 | 2-2 | 1-2-3 | 3 | 10 | 2 | 1 | 1 | 1 |
|-------------------------|---|--------|------|-----|-----|--------|---|----|-----|---|----|----|
| UT ARLINGTON | * | 25 | 2-4 | 0-0 | 4-4 | 2-5-7 | 2 | 8 | 3 | 0 | 0 | 1 |
| vs. Georgetown | * | 20 | 3-4 | 0-0 | 2-3 | 0-4-4 | 2 | 8 | 0 | 1 | 0 | 0 |
| vs. Southern California | * | 22 | 1-3 | 0-1 | 1-3 | 1-2-3 | 1 | 3 | 1_ | 0 | 0 | 0 |
| LONG BEACH STATE | * | 18 | 4-6 | 0-0 | 0-0 | 0-3-3 | 4 | 8 | 1 | 1 | 2 | 0 |
| at Michigan | * | 22 | 2-6 | 0-2 | 12 | 3-4-7 | 0 | 5 | 0 | 1 | 0 | 1 |
| CAL STATE FULLERTON | * | 16 | 1-3 | 0-1 | 0-0 | 0-2-2 | 4 | 2 | 3 | 2 | 1_ | 1 |
| vs. Saint Mary's | * | 30 | 2-3 | 0-0 | 2-3 | 0-2-2 | 0 | 6 | 0 | 1 | 2 | 0 |
| UC SAN DIEGO | * | 27 | 6-8 | 1-2 | 0-2 | 1-6-7 | 0 | 13 | 4 | 1 | 0 | 3 |
| SAN DIEGO CHRISTIAN | | celed | | | | | | | | | | |
| at UNLV | * | 30 | 4-8 | 0-1 | 2-3 | 3-8-11 | 3 | 10 | 0 | 1 | 0 | _1 |
| COLORADO STATE | * | 27 | 3-4 | 0-0 | 4-6 | 2-1-3 | 2 | 10 | _1_ | 2 | 1_ | 1 |
| at New Mexico | | tponed | | | | | | | | | | |
| BOISE STATE | * | 16 | 0-6 | 0-1 | 0-0 | 2-3-5 | 1 | 0 | 0 | 2 | 0 | 0 |
| UNLV | * | 21 | 1-2 | 0-0 | 2-2 | 1-6-7 | 0 | 4 | 1_ | 0 | 2 | 0 |
| at Utah State | * | 21 | 3-5 | 0-1 | 1-2 | 0-2-2 | 0 | 7 | 0 | 0 | 0 | 0 |
| NEW MEXICO | * | 26 | 6-10 | 0-1 | 2-3 | 4-6-10 | 1 | 14 | 2 | 1 | 1 | 0 |
| at Colorado State | * | 20 | 1-6 | 0-3 | 3-5 | 3-3-6 | 1 | 5 | 1_ | 3 | 3 | 0 |
| NEVADA | * | 31 | 3-6 | 0-1 | 1-1 | 1-4-5 | 0 | 7 | 1_ | 0 | 1 | 2 |
| at San Jose State | * | 33 | 4-6 | 0-1 | 0-2 | 1-5-6 | 1 | 8 | 0 | 2 | 2 | 1 |
| AIR FORCE | * | 30 | 4-4 | 0-0 | 3-4 | 0-4-4 | 2 | 11 | 3 | 2 | 0 | 0 |
| UTAH STATE | * | 19 | 5-6 | 0-0 | 4-4 | 2-2-4 | 2 | 14 | 0 | 0 | 0 | 0 |
| at Fresno State | * | 31 | 6-10 | 1-4 | 0-0 | 1-4-5 | 0 | 13 | 1_ | 1 | 0 | 1 |
| at Boise State | * | 25 | 2-3 | 1-1 | 0-0 | 0-3-3 | 2 | 5 | 0 | 1 | 0 | 0 |
| SAN JOSE STATE | * | 23 | 4-5 | 0-0 | 6-6 | 2-3-5 | 1 | 14 | 3 | 2 | 0 | 1 |
| at Wyoming | * | 18 | 2-4 | 2-2 | 0-0 | 0-3-3 | 2 | 6 | 0 | 0 | 1_ | 0 |
| FRESNO STATE | * | 42 | 3-5 | 0-0 | 3-4 | 1-1-2 | 0 | 9 | 0 | 2 | 0 | _1 |
| at Nevada | * | 30 | 4-6 | 1-1 | 1-2 | 3-3-6 | 1 | 10 | 0 | 3 | 1 | 3 |
| | | | | | | | | | | | | |
| | | | | | | | | | | | | |

| MISCELLANEOUS STATS/SAN DIEGO STATE RECORD | | | | | | | | | | | | | | |
|--------------------------------------------|--------------------|----------|-----------------|----------|--|--|--|--|--|--|--|--|--|--|
| 2021-: | 22 Season Games | SDSU W/L | Career Games | SDSU W/L | | | | | | | | | | |
| Double-Figure Scoring | 10 | 10-0 | 12 | 12-0 | | | | | | | | | | |
| 15-Point Games | 0 | 0-0 | i | 1-0 | | | | | | | | | | |
| Double-Figure Rebounding | 2 | 2-0 | 4 | 4-0 | | | | | | | | | | |
| Led SDSU in Scoring | 1 | 1-0 | 1 | 1-0 | | | | | | | | | | |
| Led SDSU in Rebounding | 6 | 5-1 | 10 | 8-2 | | | | | | | | | | |
| Led SDSU in Assists | 2 | 2-0 | 2 | 2-0 | | | | | | | | | | |
| Multiple Steals | 5 | 4-1 | 8 | 7-1 | | | | | | | | | | |
| One Turnover or Less | 17 | 13-4 | 56 | 47-9 | | | | | | | | | | |

| Consecutive Games | Current | Long |
|------------------------------|---------|------|
| Consecutive Games Played | 45 | 45* |
| Scoring A Point | 14 | 21 |
| Scoring in Double Digits | 1 | 3 |
| One Turnover or Less | - | 27 |
| * - Denotes an active streak | | |

| • | Recorded the second double double of the season & his career with 14 pts & 10 rebs. vs. New Mexico (1/31). |
|---|------------------------------------------------------------------------------------------------------------------------------------------------------------------------------|
| • | Best three-game offensive stretch of his career came from Air Force (2/12) to Fresno State (2/19) where he averaged 12.4 points, 4.3 rebounds and 1.3 assists and the Aztecs |
| | went 3.0 over those games |

In 15 home games in 2021-22, he averages 8.5 pts, 4.6 rebs., 1.6 assists, 0.7 steals & 0.7 blocks.

IOHNCON CAREED STATISTICS

| JUIII | <u> 13011 </u> | CANLLY | <u> Alijika</u> | | | | | | | | | | | | | | | | |
|-------|------------------------------------------------|------------|-----------------|------|--------|------|--------|------|----|-----|-----|------|------|----|----|----|----|-----|------|
| Year | G-GS | MinAvg. | FG-FGA | Pct. | 3P-3PA | Pct. | FT-FTA | Pct. | OR | DR | Reb | Avg. | PF-D | AT | TO | BS | ST | Pts | Avg. |
| 19-20 | 18-0 | 107-5.9 | 12-34 | .353 | 4-18 | .222 | 6-16 | .375 | 12 | 18 | 30 | 1.7 | 12-0 | 4 | 8 | 1 | 5 | 34 | 1.9 |
| 20-21 | 24-0 | 321-13.4 | 33-73 | .452 | 7-21 | .333 | 22-40 | .550 | 25 | 61 | 86 | 3.6 | 26-1 | 16 | 12 | 13 | 6 | 95 | 4.0 |
| 21-22 | 28-28 | 682-24.4 | 83-147 | .565 | 6-28 | .214 | 45-68 | .662 | 38 | 95 | 133 | 4.8 | 38-0 | 27 | 35 | 18 | 19 | 217 | 7.8 |
| ΤΟΤΔΙ | 70-28 | 1.110-15.9 | 128-254 | .504 | 17-67 | .254 | 73-124 | .589 | 75 | 174 | 249 | 3.6 | 76-1 | 47 | 55 | 32 | 30 | 346 | 49 |

Points

12 vs. Saint Mary's (12/17/21) Season 14 at Air Force (1/22/21) Career

Rebounds

7 at UNLV (1/1/22) Season Career 7 at UNLV (1/1/22)

Assists

3 at UNLV (1/1/22) Season 5 vs. San Jose State (2/8/21) Career 5 at Air Force (1/22/21)

Field Goals

Career

4 vs. Utah State (2/15/22) 4 vs. UC San Diego (12/22/21) 4 vs. Saint Mary's (12/17/21) 4 vs. Cal State Fullerton (12/8/21)

5 at Air Force (1/22/21)

Field Goals Attempted

10 vs. UC San Diego (12/22/21) Career 10 vs. UC San Diego (12/22/21)

Three-Point Field Goals

4 vs. Saint Mary's (12/17/21) 4 vs. Saint Mary's (12/17/21) Career 4 at Air Force (1/22/21) 4 vs. Colorado State (1/2/21)

Three-Point FG Attempted

6 vs. UC San Diego (12/22/21) Season Career 6 vs. UC San Diego (12/22/21) 6 at Air Force (1/22/21) 6 vs. Colorado State (1/2/21)

Free Throws

2 vs. Nevada (2/6/22) 2 at UNLV (1/1/22) 2 vs. UT Arlington (11/20/21) Career 6 vs. Pepperdine (12/6/20)

Free Throws Attempted

4 vs. Nevada (2/6/22) 8 vs. Pepperdine (12/6/20)

Steals

2 at Nevada (3/5/22) Season 2 vs. Cal State Fullerton (12/8/21) Career

3 vs. Jackson State (11/27/18)

Blocked Shots

1 at New Mexico (2/5/19) 1 at San Jose State (2/2/19)

Minutes Played

SINGLE SEASON

No. 29 - 27 (2019-20)

Victories

38:06 at UNLV (1/1/22) Season 38:06 at UNLV (1/1/22) Career

2 ● ADAM SEIKO GUARD • 6-3 • 210 • SENIOR - 3L

BOSTON, MASS. (SIERRA CANYON HIGH (CALIF.))

(SAY-coe)

Quick Hits

- One of the team's top on-ball defenders.
- His calling card is "3 and D"... 3-pointers and defense.
- After redshirting in 2017-18, has appeared in 101-of-107 games.
- 94-of-122 career buckets (77.0 percent) have been from distance and 248-of-305 shots (81.3) percent) have come from beyond the three-point line.
- Entering 2021-22 has averaged 1.5:1 assist-to-turnover ratio and 1.48 turnovers per 40 minutes
- In 5 games, averaged 13.0 points (.488 FG%, .469 3FG% & 1.000 FT%), 3.4 rebounds, 2.5 assists & 1.2 steals while competing for the Ugandan National Team in AfroBasket 2021.
- His 4-of-4 shooting from beyond the arc vs. Saint Mary's (12/17) marks the ninth time in the Dutcher/Fisher era that an SDSU player has been perfect from three-point range, minimum four attempts, in a game.

Season Highlights

- Grabbed four rebounds in the season opener vs. UC Riverside (11/9).
- Scored his first points (5) of the season at Brigham Young (11/12).
- Made a pair of threes and totaled a season-best 6 points vs. Arizona State (11/18).
- Logged a season-high 32:20 at Michigan (12/4).
- Scored a season-best 11 pts vs. Cal State Fullerton (12/8) & added season-highs in buckets (4), 3-pointers (3), steals (2) and assists (1).
- Scored a season-high 12 points on 4-of-4 shooting from the bonus distance vs. Saint Mary's
- Hit his first three 3-pointers against UC San Diego (12/22) and went on to score in double figures for the third straight game, the longest such streak in his career.
- Played a career-high 38:06 at UNLV (1/1) as the team's point guard, not his normal position.
- Hit multiple 3-pointers at Utah State (1/26), it was the 5th time this season and 20th of his career.
- Scored 7 straight points in under 30 seconds vs. New Mexico (1/31)

As a Junior in 2020-21

- Appeared in 27 games and earned the first start of his career vs. Colorado State (1/2).
- Averaged career-bests of 4.2 points and 2.0 rebounds in 20.1 minutes per game.
- Set career-highs with 14 pts and five assists at Air Force (1/22).
- Hit a career-high 26 3-pointers & had seven games in which he hit multiple threes.

As a Sophomore in 2019-20

- Appeared in 29 games off the bench, including a career-high 23 straight from Nov. 22-to-Feb. 22.
- A team high 71.4 percent of his field goals were from the bonus distance (20-of-28).
- Opened the season with 22 straight games with one turnover of less.

As a Redshirt Freshman in 2018-19

- Made his collegiate debut vs. Arkansas-Pine Bluff on Nov. 6, 2018, scoring two points in 11 minutes.
- Played at least 10 minutes in 22-of-32 games in which he appeared.
- Scored 13 points off the bench, a 4.3 point average, in the three games (most points off the *- Denotes an active streak bench for SDSU) at the Maui Jim Maui Invitational (MJMI), including going 3-for-5 (.600) from three-point range.

As a Freshman (2017-18)

Utilized his redshirt season.

Trending

- Made 10 consecutive 3-pointers over the course of three games (from the Cal State Fullerton game to the UC San Diego contests). In available information, is the only player to reach double digits consecutive made 3-pointers this year and the first to do so since Kyle Guy (Virginia) made 11 in a row in the 2018-19 season.
- Has 24 career games with multiple 3-pointers & the Aztecs are 20-4 in those games and have won 13 of the last 14.
- For his career, he averages 1.5 turnovers per 40 minutes played & has a 1.38:1 assist-to-turnover ratio.
- His 4-of-4 shooting from beyond the arc vs. Saint Mary's (12/17) marks the ninth time in the Dutcher/Fisher era that an SDSU player has been perfect from three-point range, minimum four attempts, in a game.
- San Diego State is 45-12 (.789) in games in which Seiko has at least one 3-pointer and is 41-8 (.837) when he shoots at least 50.0 percent from the field.

SEIKO CAREER STATISTICS

IN THE SDSU RECORD BOOK

| Year | G-GS | MinAvg. | FG-FGA | Pct. | 3P-3PA | Pct. | FT-FTA | Pct. | OR | DR | Reb | Avg. | PF-D | AT | TO | BS | ST | Pts | Avg. |
|-------|--------|------------|---------|------|--------|------|--------|------|----|-----|-----|------|-------|----|----|----|----|-----|------|
| 18-19 | 32-0 | 389-12.2 | 17-40 | .425 | 14-33 | .424 | 21-28 | .750 | 3 | 28 | 31 | 1.0 | 27-0 | 20 | 19 | 1 | 9 | 69 | 2.2 |
| 19-20 | 29-0 | 359-12.4 | 28-65 | .431 | 20-54 | .370 | 7-9 | .778 | 4 | 26 | 30 | 1.0 | 27-0 | 16 | 10 | 0 | 10 | 83 | 2.9 |
| 20-21 | 27-7 | 542-20.1 | 34-98 | .347 | 27-82 | .329 | 18-23 | .783 | 6 | 48 | 54 | 2.0 | 39-0 | 37 | 19 | 0 | 15 | 113 | 4.2 |
| 21-22 | 25-7 | 592-23.7 | 43-102 | .422 | 33-79 | .418 | 8-12 | .667 | 5 | 42 | 47 | 1.9 | 25-0 | 22 | 21 | 0 | 14 | 127 | 5.1 |
| TOTAL | 113-14 | 1,882-16.7 | 122-305 | .400 | 94-248 | .379 | 54-72 | .750 | 18 | 144 | 162 | 1.4 | 118-0 | 95 | 69 | 1 | 48 | 392 | 3.5 |

| | 2021- | 22 (| SAME | -BY- | GAN | NE STA | TIST | ICS | | | | |
|-------------------------|-------|---------|------|------|-----|--------|------|-----|---|----|---|---|
| Opponent | GS | MP | FG | 3FG | FT | O-D-R | PF | TP | | TO | s | В |
| UC RIVERSIDE | * | 29 | 0-2 | 0-2 | 0-0 | 0-4-4 | _1_ | 0 | 1 | 1 | 0 | 0 |
| at Brigham Young | * | 30 | 2-7 | 1-5 | 0-0 | 0-3-3 | _1_ | 5 | 1 | 0 | 1 | 0 |
| ARIZONA STATE | | 22 | 2-4 | 2-4 | 0-0 | 0-1-1 | 1 | 6 | 0 | 0 | 1 | 0 |
| UT ARLINGTON | | 16 | 0-4 | 0-3 | 2-2 | 0-1-1 | 0 | 2 | 0 | 0 | 0 | 0 |
| vs. Georgetown | | 10 | 2-2 | 1-1 | 0-0 | 0-2-2 | 1 | 5 | 0 | 0 | 1 | 0 |
| vs. Southern California | | INJ | | | | | | | | | | |
| LONG BEACH STATE | | INJ | | | | | | | | | | |
| at Michigan | * | 32 | 1-5 | 1-5 | 0-0 | 1-1-2 | 0 | 3 | 1 | 1 | 1 | 0 |
| CAL STATE FULLERTON | * | 35 | 4-6 | 3-4 | 0-0 | 1-2-3 | 0 | 11 | 1 | 0 | 2 | 0 |
| vs. Saint Mary's | * | 32 | 4-4 | 4-4 | 0-1 | 0-2-2 | 2 | 12 | 1 | 1 | 0 | 0 |
| UC SAN DIEGO | * | 30 | 4-10 | 3-6 | 0-0 | 1-0-1 | 1 | 11 | 2 | 0 | 1 | 0 |
| SAN DIEGO CHRISTIAN | Ca | nceled | | | | | | | | | | |
| at UNLV | * | 38 | 1-2 | 0-1 | 2-2 | 0-7-7 | 2 | 4 | 3 | 2 | 0 | 0 |
| COLORADO STATE | | INJ | | | | | | | | | | _ |
| at New Mexico | Po | stponed | | | | | | | | | | |
| BOISE STATE | | 27 | 1-4 | 1-4 | 0-0 | 0-2-2 | 2 | 3 | 1 | 1 | 0 | 0 |
| UNLV | | 21 | 2-4 | 0-2 | 0-0 | 0-2-2 | -1 | 4 | 1 | 2 | 0 | 0 |
| at Utah State | | 26 | 2-5 | 2-5 | 0-0 | 0-1-1 | -1 | 6 | 0 | 0 | 1 | 0 |
| NEW MEXICO | | 16 | 2-5 | 2-4 | 1-1 | 0-0-0 | 0 | 7 | 1 | 1 | 0 | 0 |
| at Colorado State | | 14 | 0-1 | 0-0 | 1-2 | 0-2-2 | 0 | - 1 | 1 | 2 | 1 | 0 |
| NEVADA | | 21 | 0-5 | 0-3 | 2-4 | 0-1-1 | 0 | 2 | 2 | 0 | 1 | 0 |
| at San Jose State | | 15 | 1-3 | 1-3 | 0-0 | 0-1-1 | 2 | 3 | 0 | 0 | 0 | 0 |
| AIR FORCE | | 17 | 1-1 | 1-1 | 0-0 | 0-0-0 | 1 | 3 | 0 | 1 | 1 | 0 |
| UTAH STATE | | 22 | 4-5 | 3-4 | 0-0 | 1-1-2 | 1 | 11 | 2 | 1 | 0 | 0 |
| at Fresno State | | 14 | 1-3 | 1-3 | 0-0 | 0-0-0 | 0 | 3 | 0 | 0 | 0 | 0 |
| at Boise State | | 19 | 1-2 | 0-1 | 0-0 | 0-1-1 | 2 | 2 | 0 | 3 | 0 | 0 |
| SAN JOSE STATE | | 19 | 1-4 | 1-3 | 0-0 | 0-2-2 | 1 | 3 | 1 | 2 | 1 | 0 |
| at Wyoming | | 27 | 3-6 | 3-4 | 0-0 | 0-2-2 | - 1 | 9 | 1 | 0 | 0 | 0 |
| FRESNO STATE | | 33 | 2-4 | 2-4 | 0-0 | 0-4-4 | 2 | 6 | 0 | 1 | 0 | 0 |
| at Nevada | | 26 | 2-4 | 1-3 | 0-0 | 1-0-1 | 2 | 5 | 2 | 2 | 2 | 0 |

| MISCELLANEOUS | STATS/SA | IN DIEGO STA | TE RECORD | |
|------------------------|--------------------|--------------|-----------------|----------|
| 2021- | 22 Season Games | SDSU W/L | Career Games | SDSU W/L |
| Double-Figure Scoring | 4 | 4-0 | 7 | 6-1 |
| 15-Point Games | 0 | 0-0 | 0 | 0-0 |
| Led SDSU in Scoring | 0 | 0-0 | 0 | 0-0 |
| Led SDSU in Rebounding | 0 | 0-0 | 0 | 0-0 |
| Led SDSU in Assists | 1 | 1-0 | 3 | 2-1 |
| Multiple Steals | 2 | 2-0 | 9 | 8-1 |

15-4

| Consecutive Games | Current | Long |
|----------------------------|---------|------|
| Consecutive Games Played | 15 | 36 |
| Scoring A Point | 24 | 24* |
| One Turnover or Less | - | 22 |
| At least One Three-Pointer | 4 | 5 |

19

One Turnover or Less

Points

Season 30 at Wyoming (2/28/22) Career 30 at Wyoming (2/28/22)

Rebounds

Assists

Season 6 at Utah State (1/26/22)
6 vs. UC San Diego (12/22/21)
Career 6 at Utah State (1/26/22)
6 vs. UC San Diego (12/22/21)
6 vs. Stan Diego (12/22/21)
6 vs. Washington State (3/2/19)*
6 vs. Stanford (2/3/19)*

Field Goals

Season 10 at Wyoming (2/28/22) 10 vs. UNLV (1/24/22) 10 vs. Colorado State (1/8/22) Career 10 at Wyoming (2/28/22) 10 vs. UNLV (1/24/22)

10 vs. Colorado State (1/8/22) 10 vs. Washington State (1/9/20)*

Field Goals Attempted

Season 20 at Wyoming (2/28/22)
Career 21 vs. Arizona State (12/3/20)*

Three-Point Field Goals

Season 5 at Wyoming (2/28/22) 5 vs. Nevada (2/6/22) Career 5 - 7x; last at Wyoming (2/28/22)

Three-Point FG Attempted

Season 9 at Wyoming (2/28/22) 9 vs. Nevada (2-6-22) Career 9 at Wyoming (2/28/22) 9 vs. Nevada (2-6-22) 9 vs. Arizona State (12/3/20)* 9 at UCLA (1/19/20)*

Free Throws

Season 11 at Nevada (3/5/22) Career 11 at Nevada (3/5/22) 11 vs. Texas (11/22/19)*

Free Throws Attempted

Season 12 at Nevada (3/5/22) Career 12 at Nevada (3/5/22)

Steals

Season 3 at Fresno State (2/19/22) 3 vs. Nevada (2/6/22) Career 4 vs. Colorado (3/13/19)*

Blocked Shots

Season 1 6x; last vs. Fresno State (3/3/22)
Career 2 vs. San Francisco (12/5/18)*
2 at Saint Mary's (12/1/18)*

Minutes Played

Season 39:09 vs. Fresno State (3/3/22) Career 42 vs. Washington (2/27/20)*

*-at California



3 • MATT BRADLEY

GUARD ● 6-4 ● 220 ● SENIOR - TR SAN BERNARDINO, CALIF. (WASATCH ACADEMY (UTAH)/CALIFORNIA)

2021-22 - Mountain West Newcomer of the Year (coaches & media), First-Team All-Mountain West (coaches) Second-Team All-Mountain West (media), Mountain West Player of the Week (Jan. 10 & March 6), ESPN National Player of the Week & NCAA March Madness Player

of the Week (March 7)

2020-21 - Second-Team All-Pac-12

2019-20 - Second-Team All-Pac-12, two-time Pac-12 Player of the Week

Rankings (through the games of March 7)

- NCÃA No. 80 Points per Game (17.8), No. 122 Points (497), No. 124 Free Throws Made (104), No. 139 Field Goals Made (170), No. 150 Field Goal Attempts (375), No. 157 Free Throw Attempts (131), No. 166 Free Throw Percentage (.794), No. 179 Field Goal Percentage (.453), No. 305 Defensive Rebounds per Game (4.5), No. 313 3-Point Field Goals per Game (1.9), No. 345 3-Point Field Goals (53)
- MW No. 4 Free Throw Percentage (.794), No. 6 3-Point Field Goals (1.89/g), No. 9 Scoring (17.8/g), No. 10 Field Goal Percentage (.453), No. 13 Defensive Rebounds (4.54/g), No. 13 Rebounding (5.25/g), No. 14 Steals (1.11/g)

Quick Hits

- In 2020-21, was 1-of-5 players in Division I to average 18.0 points per game, while shooting at least .455 from the field, .364 from the bonus distance, a minimum of .821 from the line, and grabbing 4.6 rebounds per game.
- 1,292 pts. in 85 career games entering 2021-22 (1-of 12 players nationally to score at least 1,290 points in the last three seasons) & left Cal as the No. 21 career scorer.
- Included on the Preseason Wooden, Naismith & Jerry West Shooting Guard Award watch lists.
- Among active Division I players, ranks No. 36 in points per game (15.8), No. 39 in free throws made (399) & No. 50 in total points (1,786).
- Vs. UNLV (1/24) became the first Aztec since at least 1996-97 to record the following in a game: 25+ points, 5+ rebounds, 4+ assists, 3+ 3PFG, 70.0+ FG Pct.

Season Highlights

- Led the Aztecs w/23 points vs. UC Riverside (11/9) the most in an Aztec debut since Jerome Habel scored 23 points vs. California on Nov. 18, 2006.
- Grabbed a season high 8 rebounds vs. Arizona State (11/18).
- Led SDSU w/ a then season-best 26 points vs. No. 20 Colorado State.
- Surpassed 1,500-career points vs. Boise State (1/22), 1,600 vs. Nevada (2/6) & 1,700 vs. San Jose State (2/25).
- Equaled his season-high with 27 points at Colorado State (2/4).
- Vs. Nevada (2/6), became just the fourth player in the Brian Dutcher/Steve Fisher era to post a
 game with at least 26 points, seven rebounds, three assists and three steals (also: Jalen McDaniels
 (1-26-19), Jamaal Franklin (12-30-11) and Brandon Heath (2-24-07).
- Set a new career-high with 30 points at Wyoming (2/28).
- Matched his career-best with 10 rebounds vs. Fresno State (3/3)

As a Junior at California (2020-21 Season)

<u>Pac-12 Rankings:</u> No. 3 in scoring, No. 8 in free throw percentage, No. 9 in 3-point field goals, No. 24 in 3-point field goal percentage

NCAA Rankings (top-200): No. 66 in points per game, No. 78 in free throws, No. 114 in free throw percentage, No. 115 in free throw attempts, No. 145 in points, No. 198 in field goal percentage

As a Sophomore at California (2019-20 Season)

Pac-12 Rankings: No. 2 in free throw percentage, No. 5 in scoring, No. 7 in 3-point field goals, No. 8 in minutes, No. 10 in 3-point field goal percentage

NCAA Rankings (top-200): No. 81 in points, No. 84 in free throws, No. 98 in points per game, No. 115

in field goal attempts, No. 144 in field goals, No. 161 in free throw attempts, No. 162 in minutes, No. 169 in 3-point field goals, No. 195 in field goal percentage

As a Freshman at California (2018-19 Season)

Pac-12 Rankings: No. 1 in 3-point field goal percentage, No. 10 in free throw percentage

Trending

- Has shot over 50 percent from the field in 8 of the last 14 games and over 40 percent in 18-of-28 games this season.
- Since Jan. 24, is one of six players in the nation to average at least 20.4 points, 5.5 rebounds, 3.2 assists.
- The only active player in Division I, whose first collegiate season was in 2018-19, to have at least 1,786 points, 519 rebounds and has shot at least .400 in both the field and 3-point range.
- In 22 career games against MW competition, 5 of which were at California, he has averaged 18.9 points, 5.2 rebounds and 2.5 assists & has a 17-5 record.
- 81 points in the three games from 2/4-2/9 are the most in a three game stretch for an Aztec since Jamaal Franklin scored 84 points, Feb. 25-Mar. 3, 2012.

| | 2021- | 22 G | SAME | -BY- | GAM | E STA | TIST | ICS | | | | |
|-------------------------|-------|--------|-------|------|-------|--------|------|-----|---|-----|---|----|
| Opponent | GS | MP | FG | 3FG | FT | O-D-R | PF | TP | Α | TO | s | В |
| UC RIVERSIDE | * | 33 | 8-13 | 0-0 | 7-9 | 1-1-2 | 1 | 23 | 1 | 3 | 1 | 1 |
| at Brigham Young | * | 23 | 4-11 | 0-2 | 0-0 | 2-1-3 | 3 | 8 | 2 | 2 | 0 | 0 |
| ARIZONA STATE | * | 30 | 3-11 | 0-4 | 6-10 | 1-7-8 | 3 | 12 | 1 | - 1 | 2 | 0 |
| UT ARLINGTON | * | 33 | 3-9 | 2-5 | 7-7 | 1-5-6 | 3 | 15 | 3 | 2 | 0 | 0 |
| vs. Georgetown | * | 31 | 7-16 | 1-5 | 3-5 | 0-7-7 | 2 | 18 | 3 | 4 | 0 | _1 |
| vs. Southern California | * | 24 | 1-7 | 0-4 | 1-1 | 0-4-4 | 4 | 3 | 2 | 1 | 0 | 0 |
| LONG BEACH STATE | * | 25 | 4-8 | 1-2 | 3-4 | 0-7-7 | 4 | 12 | 2 | 3 | 1 | 0 |
| at Michigan | * | 33 | 9-16 | 2-5 | 2-3 | 0-4-4 | 3 | 22 | 2 | 5 | 2 | 0 |
| CAL STATE FULLERTON | * | 35 | 8-18 | 2-4 | 4-4 | 1-1-2 | 1 | 22 | 3 | 2 | 1 | 0 |
| vs. Saint Mary's | * | 36 | 5-14 | 0-3 | 4-4 | 1-1-2 | 1 | 14 | 2 | 3 | 2 | 0 |
| UC SAN DIEGO | * | 31 | 5-12 | 3-6 | 0-0 | 1-4-5 | 1 | 13 | 6 | 3 | 2 | 0 |
| SAN DIEGO CHRISTIAN | Car | nceled | | | | | | | | | | |
| at UNLV | * | 34 | 5-18 | 2-7 | 5-6 | 4-3-7 | 3 | 17 | 0 | 1 | 2 | 0 |
| COLORADO STATE | * | 32 | 10-17 | 4-6 | 2-2 | 1-6-7 | 2 | 26 | 0 | 3 | 2 | 0 |
| at New Mexico | Pos | tponed | | | | | | | | | | |
| BOISE STATE | * | 35 | 3-13 | 1-6 | 0-0 | 2-4-6 | 2 | 7 | 2 | 3 | 0 | 0 |
| UNLV | * | 28 | 10-11 | 3-3 | 4-5 | 0-6-6 | 2 | 27 | 4 | 4 | 0 | _1 |
| at Utah State | * | 31 | 8-12 | 0-1 | 3-4 | 0-6-6 | 1 | 19 | 6 | 1 | 2 | _1 |
| NEW MEXICO | * | 26 | 6-13 | 2-5 | 0-0 | 0-5-5 | 1 | 14 | 3 | 3 | 1 | 0 |
| at Colorado State | * | 31 | 7-18 | 4-7 | 9-10 | 1-3-4 | 3 | 27 | 0 | 2 | 1 | _1 |
| NEVADA | * | 33 | 7-15 | 5-9 | 7-10 | 1-6-7 | 3 | 26 | 3 | 3 | 3 | 0 |
| at San Jose State | * | 38 | 9-17 | 4-6 | 6-4 | 0-7-7 | 1 | 28 | 1 | 1 | 1 | 0 |
| AIR FORCE | * | 28 | 4-8 | 2-4 | 3-4 | 1-4-5 | 2 | 13 | 5 | 4 | 1 | 0 |
| UTAH STATE | * | 35 | 8-16 | 4-6 | 2-2 | 0-3-3 | 1 | 22 | 5 | 1 | 1 | 0 |
| at Fresno State | * | 33 | 1-8 | 0-2 | 0-0 | 0-7-7 | 1 | 2 | 4 | 1 | 3 | 0 |
| at Boise State | * | 30 | 4-13 | 2-4 | 2-5 | 1-5-6 | 3 | 12 | 5 | 3 | 1 | 0 |
| SAN JOSE STATE | * | 29 | 7-13 | 1-2 | 0-0 | 0-0-0 | 2 | 15 | 3 | 0 | 1 | 0 |
| at Wyoming | * | 33 | 10-20 | 5-9 | 5-7 | 0-5-5 | 2 | 30 | 4 | 4 | 0 | 0 |
| FRESNO STATE | * | 39 | 8-18 | 2-7 | 8-10 | 1-9-10 | 3 | 26 | 2 | 2 | 1 | _1 |
| at Nevada | * | 33 | 6-10 | 1-3 | 11-12 | 0-6-6 | 2 | 24 | 1 | 4 | 0 | 0 |

| 2021- | 22 Season | | Career | |
|-------------------------|-----------|----------|--------|--------------|
| Category | Games | SDSU W/L | Games | SDSU/Cal W/L |
| Double-Figure Scoring | 24 | 20-4 | 95 | 45-50 |
| 15-Point Games | 16 | 14-2 | 59 | 32-27 |
| | | | | |
| Led SDSU in Scoring | 17 | 14-3 | 62 | 29-33 |
| Led SDSU in Rebounding | 6 | 5-1 | 19 | 10-9 |
| Led SDSU in Assists | 12 | 8-4 | 27 | 15-12 |
| | | | | |
| Multiple Three-Pointers | 16 | 13-3 | 64 | 31-33 |
| One Turnover or Less | 8 | 6-2 | 38 | 14-24 |

| Consecutive Games | Current | Long |
|----------------------------|---------|------|
| Consecutive Games Played | 40 | 70 |
| Without Fouling Out | 28 | 28* |
| Scoring A Point | 94 | 94* |
| At Least One Three-Pointer | 5 | 20 |

^{* -} Denotes an active streak

| BRAI | DLEY C | AREER STA | <u> ATISTICS</u> | | | | | | | | | | | | | | * | - at Californ | nia |
|--------|--------|------------|------------------|------|---------|------|---------|------|----|-----|-----|------|-------|-----|-----|----|----|---------------|------|
| Year | G-GS | MinAvg. | FG-FGA | Pct. | 3P-3PA | Pct. | FT-FTA | Pct. | OR | DR | Reb | Avg. | PF-D | AT | TO | BS | ST | Pts | Avg. |
| 18-19* | 31-19 | 880-28.0 | 108-263 | .412 | 50-106 | .472 | 68-86 | .763 | 28 | 84 | 112 | 3.4 | 84-3 | 63 | 58 | 11 | 27 | 334 | 10.8 |
| 19-20* | 32-30 | 1065-33.2 | 181-414 | .437 | 66-172 | .384 | 131-151 | .868 | 22 | 136 | 158 | 4.9 | 89-3 | 49 | 75 | 7 | 15 | 559 | 17.5 |
| 20-21* | 22-19 | 666-30.2 | 130-286 | .455 | 40-110 | .364 | 96-117 | .821 | 23 | 79 | 102 | 4.6 | 59-2 | 37 | 61 | 4 | 8 | 396 | 18.0 |
| 21-22 | 28-28 | 887-31.7 | 170-375 | .453 | 53-127 | .417 | 104-131 | .794 | 20 | 127 | 147 | 5.3 | 60-0 | 75 | 69 | 6 | 31 | 497 | 17.8 |
| TOTAL | 113-96 | 3,494-30.9 | 589-1,338 | .440 | 209-515 | .406 | 399-485 | .823 | 93 | 426 | 519 | 4.6 | 292-8 | 223 | 263 | 28 | 81 | 1,786 | 15.8 |

Points

16 vs. Long Beach State (11/30/21) Season 18 vs. Boise State (2/25/21) 18 at Fresno State (2/18/21) 18 at UNLV (1/26/20)

Rebounds

7 vs. Cal State Fullerton (12/8/21) Season Career 7 vs. Cal State Fullerton (12/8/21)

Assists

8 at Fresno State (2/19/22) 8 vs. Georgetown (11/25/21) 8 at Fresno State (2/19/22) Career 8 vs. Georgetown (11/25/21) 8 at UNLV (3/3/21)

Field Goals

7 vs. Long Beach State (11/30/21) 7 vs. UC Riverside (11/9/21) Career 8 at Fresno State (2/18/21)

Field Goals Attempted

16 vs. UC Riverside (11/9/21) Season Career 16 vs. UC Riverside (11/9/21)

Three-Point Field Goals

2 at Wyoming (2/28/22) Season 2 vs. UT Arlington (11/20/21) Career 2 at Wyoming (2/28/22) 2 vs. UT Arlington (11/20/21) 2 vs. Boise State (2/25/21) 2 at Fresno State (2/18/21) 2 at UNLV (1/26/20)

Three-Point FG Attempted

6 at Brigham Young (11/12/21) Career 6 at Brigham Young (11/12/21)

Free Throws

5 vs. Air Force (2/12/22) Season 5 vs. UT Arlington (11/20/21) 5 vs. Air Force (2/12/22) 5 vs. UT Arlington (11/20/21)

Free Throws Attempted

7 vs. Air Force (2/12/22) Season Career 7 vs. Air Force (2/12/22)

Steals

Season

4 vs. Cal State Fullerton (12/8/21) 4 vs. Cal State Fullerton (12/8/21) 4 vs. St. Katherine (12/2/20)

Blocked Shots

1 vs. Cal State Fullerton (12/8/21) 1 vs. Georgetown (11/25/21) Caree 1 vs. New Mexico (1/31/22) 1 vs. Cal State Fullerton (12/8/21) 1 vs. Georgetown (11/25/21)

1 vs. New Mexico (1/31/22)

1 vs. Boise State (1/11/20) 1 vs. San Diego Christian (12/18/19)

Minutes Played

SINGLE SEASON

No. 11 - 30 (2019-20)

Victories

38:45 vs. Fresno State (3/3/22) 38:45 vs. Fresno State (3/3/22) Career

IN THE SDSU RECORD BOOK

4 ● TREY PULLIAM

GUARD • 6-3 • 180 • SENIOR - 2L BRYAN, TEXAS (CONSOLIDATED HIGH/NAVARRO COLLEGE)

2020-21 - Honorable Mention All-Mountain West

Rankings (through the games of March 7)

- NCAA No. 209 Assists-to-Turnover Ratio (1.64:1), No. 238 Assists per Game (3.4), No. 302 - Assists (92)
- MW No. 7 Assist-to-Turnover Ratio (1.64:1), No. 10 Assists (3.41/g)

Quick Hits

- Can play both point and shooting guard & scores from all three levels.
- At the start of the 2021-22 season, among players who began their DI career in 2019-20 and are still competing, his 53 victories and .883 winning percentage (53-7) in his first two seasons rank 2nd in the NCAA and his 159 assists are tops among the group.
- Competed at Navarro College (Corsicana, Texas) for two seasons where he averaged 11.6 points, 4.9 assists and 3.6 rebounds in 58 games.
- Reached the NJCAA Division I Region XIV championship game in 2018-19.
- Finished his Navarro career ranked second in assists (283), fifth in steals (101) and 11th in scoring

Season Highlights

- Scored 15 pts in the season opener vs. UC Riverside (11/9).
- In a career-high 35:55, he scored 12 points at Brigham Young (11/2) and it was the first time in his major college career the team lost when he reached double digits (8-1).
- Snatched a career-best six rebs. vs. Arizona State (11/18).
- Against UT Arlington (11/20) was 5-of-5 from the line, the first time in his major college career he had been perfect from the line w/ more than two attempts in a game & the 5 makes are a
- Recorded a season-high 16 points on 7-of-9 from the field, including 1-of-1 from the bonus distance and 1-of-2 from the line.
- Played a career-high 37:29 at Michigan (12/4).
- Grabbed a career-best 7 boards vs. Cal State Fullerton (12/8).
- Totaled 15 points each in the two games against vs. Cal State Fullerton (12/8) & Saint Mary's (12/17).
- Led the team with 7 assists vs. UC San Diego (12/22).
- Reached double-digit scoring for the 8th time this season, with 11 points vs. UNLV (1/24).
- Matched his career-high with 8 assists at Fresno State (2/19).
- Scored in double figures, 13 pts vs. San Jose State (2/25), for the first time in 10 games.

<u>As a Senior (202</u>0-21)

MW Rankings: 1st in assist-to-turnover ratio, 5th in steals, 6th in assists

NCAA Rankings: 43rd assist-to-turnover ratio, 102nd in steals, 117th in assists, 220th in assists per game, 225th in steals per game

As a Junior (2019-20)

- Made his major college debut vs. Texas Southern (11/5).
- Appeared in all 32 games as a reserve; one of six players who appeared in every contest.
- Scored a season-high 18 points on 6-of-6 shooting from the floor at UNLV (1/26), becoming the fifth player in the Dutcher/Fisher era, and first since Zylan Cheatham (vs. Savannah State, 11-28-16), to score at least 18 points without missed a shot from the field (previous four players: Cheatham, Aerick Sanders, Kyle Spain and Billy White).

Consecutive Games Consecutive Games Played 16 28 Scoring A Point One Turnover or Less

2021-22 Season

(tray pull-EE-yum)

2021-22 GAME-BY-GAME STATISTICS

31 7-16 1-3 0-0 1-3-4

1-5 0-1 2-4

3-9 1-3 0-2

2-9 0-2 3-4

5-10 1-3 4-4

24 7-9 1-1 1-2

36 6-11 1-1 2-2

20 2-6 0-1 0-0

36 2-7 0-2 0-0

30 2-4 0-0 5-7

30 1-6 0-0 0-0

34 3-8 1-2 2-2

28 6-11 2-5 0-0

39 4-13 1-4 0-2

MISCELLANEOUS STATS/SAN DIEGO STATE RECORD

0

16

22 1-4 0-0 2-2 0-1-1

26 4-7 1-1 4-4 0-1-1

30 5-10 0-3 2-4 0-3-3

4-0

0-1

13-3

4-9 1-4 0-0

1-6 1-2

2-6 2-2 5-5 0-1-1

1-2 2-4

1-6 1-2 1-2 0-2-2

1-4 0-0 0-0 0-2-2 4

4-8 1-3 2-4 0-2-2

0-4 0-1 0-0 0-3-3

1-8 0-1 4-4 0-1-1

28 1-3 1-2 0-0 0-4-4

FT O-D-R PF

0-3-3

0-1-1

0-3-3

1-4-5

0-7-7

0-1-1

0-0-0

0-4-4

0-1-1

0-4-4

0-2-2

1-0-1

0-2-2

0-1-1

0-6-6

12

11

16

15

13

Career

36

SDSU W/L

8-0

0-1

28-8

17-4

FG 3FG

36 5-14

34 4-10

37

33

23

27

26

Canceled

Postponed

Opponent

UC RIVERSIDE

at Brigham Young

ARIZONA STATE

UT ARLINGTON

vs. Georgetown

LONG BEACH STATE

at Michigan CAL STATE FULLERTON

SAN DIEGO CHRISTIAN

COLORADO STATE

at New Mexico

BOISE STATE

at Utah State

NEW MEXICO

NEVADA

AIR FORCE

UTAH STATE

at Fresno State

at Boise State

SAN JOSE STATE

at Wyoming

at Nevada

FRESNO STATE

Double-Figure Scoring

Led SDSU in Scoring

Led SDSU in Assists

One Turnover or Less

Multiple Steals

Led SDSU in Rebounding

15-Point Games

at Colorado State

at San Jose State

vs. Saint Mary's

UC SAN DIEGO

vs. Southern California

* - Denotes an active streak

Trending

- In 12 away/neutral games this season, is averaging 8.4 points, 3.6 assists and 2.6 rebounds.
- For his career (87 games) has a 1.99:1 assist-to-turnover ratio.
- When he reaches double figure scoring, SDSU is 17-2 in his Aztec career.
- In his last 38 games, has averaged 9.0 points, 3.6 assists, 2.7 rebounds compared to 4.0 points, 2.3 assists and 2.3 rebounds in his first 49 games as an Aztec.
- In his SDSU career, when he totals at least four assists in a game, the Aztecs are 24-4 and he averages 5.3 dimes in those contests.
- In 57 career games vs. Mountain West competition (48-9) is averaging 5.9 points with 2.4 rebounds, 2.7 assists and 1.0 steals.
- His 30 points in the two games vs. Cal State Fullerton & Saint Mary's, is the highest two-game output of his major college career.
- 17 of his 19 career double figure scoring games have come in the last 37 contests.
- Has played 30+ minutes in 17-of-27 games this year, including six in a row to start the season.
- Missed the first game of his Aztecs career at UNLV (1/1), snapping a 71-game streak, which included 39 straight starts.

PHILLIAM CARFFR STATISTICS

| IOLL | IAIII V | ANLLN JIF | 11131163 | | | | | | | | | | | | | | | | |
|-------|---------|------------|----------|------|--------|------|--------|------|----|-----|-----|------|-------|-----|-----|----|----|-----|------|
| Year | G-GS | MinAvg. | FG-FGA | Pct. | 3P-3PA | Pct. | FT-FTA | Pct. | OR | DR | Reb | Avg. | PF-D | AT | TO | BS | ST | Pts | Avg. |
| 19-20 | 32-0 | 561-17.5 | 43-98 | .439 | 7-21 | .333 | 14-22 | .636 | 12 | 48 | 60 | 1.9 | 42-1 | 60 | 28 | 2 | 19 | 107 | 3.3 |
| 20-21 | 28-28 | 730-26.1 | 85-207 | .411 | 13-48 | .271 | 20-30 | .667 | 15 | 70 | 85 | 3.0 | 55-0 | 99 | 42 | 0 | 39 | 203 | 7.3 |
| 21-22 | 27-27 | 822-30.4 | 84-217 | .387 | 18-55 | .327 | 42-60 | .700 | 5 | 65 | 70 | 2.6 | 71-0 | 92 | 56 | 3 | 29 | 228 | 8.4 |
| TOTAL | 87-55 | 2.113-24.3 | 212-522 | .406 | 38-124 | .306 | 76-112 | .679 | 32 | 183 | 215 | 2.5 | 168-1 | 251 | 126 | 5 | 87 | 538 | 6.2 |

Points

Season 16 vs. Georgetown (11/25/21) Career 16 vs. Georgetown (11/25/21)

Rebounds

Season 6 vs. New Mexico (1/31/22) 6 vs. Colorado State (1/8/22) Career 6 vs. New Mexico (1/31/22)

6 vs. Colorado State (1/8/22)

Assists

Season 5 at Utah State (1/26/22) Career 6 vs. Wyoming (1/28/21)

Field Goals

Season 6 vs. Georgetown (11/25/21) Career 6 vs. Georgetown (11/25/21) 6 at Utah State (1/16/21)

Field Goals Attempted

Season 14 vs. Southern California (11/26/21) Career 10 vs. Arizona State (11/18/21)

Three-Point Field Goals

Season 3 vs. Georgetown (11/25/21)
Career 3 vs. Georgetown (11/25/21)

Three-Point FG Attempted

Season 6 vs. Arizona State (11/18/21) Career 6 vs. Arizona State (11/18/21)

Free Throws

Season 5 vs. UC Riverside (11/9/12) Career 5 vs. UC Riverside (11/9/12) 5 vs. Nevada (3/12/21)

Free Throws Attempted

Season 6 vs. Arizona State (11/18/21) 6 vs. UC Riverside (11/9/12) Career 7 vs. Nevada (3/12/21) 7 at Fresno State (2/20/21)

Steals

Season 4 vs. San Jose State (2/25/22) 4 at San Jose State (2/9/22) 4 vs. Colorado State (1/8/22) Career 5 at Utah State (1/16/21)

Blocked Shots

| Season | 1 at Utah State (1/26/22) | 1 vs. Boise State (1/22/22) | 1 vs. Colorado State (1/8/22) | 1 vs. Long Beach State (11/30/21) | 1 at Utah State (1/26/22) | 1 vs. Boise State (1/22/22) | 1 vs. Colorado State (1/8/22) | 1 vs. Long Beach State (1/1/30/21) | 1 vs. Long Beach State (1/1/30/21) | 1 vs. Long Beach State (1/1/30/21) | 1 vs. Long Beach State (11/30/21) | 1 vs. Long Beach

Minutes Played

Season 35:15 at San Jose State (2/9/22) Career 35:15 at San Jose State (2/9/22))

1 vs. Pepperdine (12/6/20)



5 • LAMONT BUTLER

GUARD ◆ 6-2 ◆ 200 ◆ SOPHOMORE - 1L MORENO VALLEY, CALIF. (RIVERSIDE POLY HIGH)

2021-22- Mountain West All-Defensive Team

2021-22 - Paycom Wooden Legacy All-Tournament Team

2020-21 - Mountain West Scholar-Athlete, Academic All-Mountain West

Rankings (through the games of March 7)

- NCAA No. 61 Steals per Game (1.9), No. 188 Steals (43)
- MW No. 2 Steals (1.87/g)

Quick Hits

- A physical point guard, who is equally comfortable getting to the rim, shooting from midrange or dishing the ball to his teammates.
- Rated a four-star recruit by ESPN and three-star talent by Rivals.com and 247Sports.com.
- Named one of the class of 2020's top-50 point guards nationally by ESPN (No. 30).
- Passed NBA Hall of Famer Reggie Miller as Poly's all-time leading scorer with more than 1,800-career points, shooting .432 (642-of-1,485) from the floor, with 559 assists and 271 steals.
- Earned inclusion on the Paycom Wooden Legacy all-tournament team where he averaged 12.5
 points, 2.5 rebounds, 2.0 assists & had a 4.0:1 assist to turnover ratio.

Season Highlights

- Equaled a career-high 5 FTs in the season-opener vs. UC Riverside (11/9).
- Scored a career-best 14 points vs. Arizona State (11/18), including a career-high 2 threes & 5
 FTs in 28:50
- Played a career-high 30:00 & led the team w/ 3 steals vs. UT Arlington (11/20).
- Scored a career-best 16 points (6-of-6 FG & 3-of-3 3FG) vs. Georgetown in the semifinal of the Paycom Wooden Legacy (the first SDSU player in 26 seasons to post a perfect night shooting from the field with at least six field goal attempts and at least three three-point field goal attempts).
- Against Long Beach State reached double figure scoring for the third time this year (3-0) & eighth time as an Aztec (7-1).
- Returned to action vs. No. 20 Colorado State (1/8) after a 40 day/5 game stretch due to a fractured wrist & finished with a career-high 6 rebounds and added 11 points.
- Led the team with 10 pts & 3 assists vs. Boise State (1/22).
- Notched a season-high 5 assists at Utah State (1/26).
- Equaled a season & career-best with 6 rebounds vs. New Mexico (1/31).

As a Freshman (2020-21 Season)

- Is the only player to compile at least 13 points & five steals off the bench (at Utah State on 1/16) for SDSU, regardless of class, in the last 25 years.
- Combine his 13 pts & 5 steals at Utah State & he is just the third San Diego State true freshman
 to have at least that many points and steals in a game since the start of the 1996-97 season
 (Kyle Spain & Richie Williams in 2005-06).
- Was the first Aztec true freshman to start back-to-back games since Nathan Mensah on March 15
 & 16, 2019 and is just the third freshman in the previous four seasons to start a game for SDSU (Matt Mitchell & Nathan Mensah).

Trendina

- The team is 40-11 in games in which he has played, and is 18-5 in his starts where he is averaging 7.2 points. 2.4 rebounds & 2.3 assists.
- In four career games against Fresno State is 4-0 and averages 3.5 points, 1.8 rebounds & 1.5
 assists
- In four career games against San Jose State is 4-0 and averages 5.5 points, 3.0 rebounds & 2.3 assists.
- In 23 career road/neutral games is averaging 5.6 points, 2.0 rebounds and 1.6 assists.
- In his last 15 games against Mountain West opponents is averaging 5.7 points, 1.9 rebounds, 2.1 assists, 1.7 steals and has two blocked shots.
- When he has three or more steals in a game, he averages 9.4 points, 3.6 steals, 2.6 rebounds, 2.9 assists.
- In games in which he has a minimum of 3 assists, SDSU is 14-2, and he averages 8.3 points, 2.8 assists, 2.8 rebounds and 4.0 steals.
- Scored in double figures (10.7 ppg) vs. Long Beach State, Colorado State & Boise State, the longest streak of consecutive double-digit scoring games in his career.
- Appeared in the first 35 games of his college career, including two starts in 2020-21 and five games this year before an injury vs. Long Beach State shelved him for 40 days/5 games.
- Scored in 25 straight games, the longest such streak in his college career and averaged 7.0 points, 2.1 assists, 2.0 rebounds and 1.8 steals, prior to the streak being snapped vs.
 Fresno State (3/3).
- In 19 Mountain West home games averages 5.7 points, 2.2 assists & 2.2 rebounds.

2021-22 GAME-BY-GAME STATISTICS FT O-D-R FG 3FG Opponent UC RIVERSIDE 0-1 0-0 5-6 0-1-1 2-5 0-1 0-1 0-1-1 ARIZONA STATE 29 4-10 2-6 4-6 0-3-3 UT ARLINGTON 30 3-7 1-2 2-3 0-4-4 20 6-6 3-3 1-2 vs. Georgetown 0-2-2 vs. Southern California 4-14 1-3 0-0 0-3-3 LONG BEACH STATE 25 3-5 1-2 4-4 0-1-1 at Michigan CAL STATE FULLERTON vs. Saint Mary's INJ UC SAN DIEGO INJ SAN DIEGO CHRISTIAN Canceled at UNLV IN. COLORADO STATE 28 4-12 1-3 2-2 1-5-6 3 11 3 at New Mexico Postponed BOISE STATE 2-5 0-0 1-1-2 UNLV 24 4-7 1-2 0-0 0-0-0 at Utah State 2-7 0-2 0-0 0-1-1 NEW MEXICO 27 4-8 1-2 0-0 1-5-6 at Colorado State 3-9 2-4 0-0 2-3-5 NEVADA 2-5 0-2 3-3 0-0-0 at San Jose State 35 29 0-3 0-0 0-0-0 AIR FORCE 26 1-5 0-2 2-3 0-0-0 UTAH STATE 1-6 0-2 0-1 at Fresno State 1-4 1-2 0-0 0-2-2 20 at Boise State 26 2-4 1-2 0-0 0-0-0 SAN JOSE STATI 2-6 0-3 0-0 0-2-2 23 2-6 0-1 2-2 3-2-5 FRESNO STATE 0-5 0-4 0-0 0-2-2

| 2021- | 22 Season | | Career | |
|--------------------------|-----------|----------|--------|----------|
| Category | Games | SDSU W/L | Games | SDSU W/I |
| Double-Figure Scoring | 6 | 5-1 | 11 | 9-2 |
| Led SDSU in Scoring | 2 | 1-1 | 2 | 1-1 |
| Led SDSU in Rebounding | 0 | 0-0 | 0 | 0-0 |
| Led SDSU in Assists | 3 | 2-1 | 7 | 6-1 |
| Multiple Three-Pointers | 4 | 3-1 | 5 | 4-1 |
| One Turnover or Less | 9 | 6-3 | 30 | 25-5 |
| Consecutive Games | Current | Long | | |
| Consecutive Games Played | 16 | 35 | | |

28*

2-3 1-2 0-3-3

Scoring A Point

at Nevada

RIITIFR CARFFR STATISTICS

| POIL | FIX AVI | VEEN SIVI | 131143 | | | | | | | | | | | | | | | | |
|-------|---------|-----------|---------|------|--------|------|--------|------|----|----|-----|------|-------|----|----|----|----|-----|------|
| Year | G-GS | MinAvg. | FG-FGA | Pct. | 3P-3PA | Pct. | FT-FTA | Pct. | OR | DR | Reb | Avg. | PF-D | AT | TO | BS | ST | Pts | Avg. |
| 20-21 | 28-2 | 347-12.4 | 40-101 | .396 | 9-31 | .290 | 32-48 | .667 | 5 | 43 | 48 | 1.7 | 49-1 | 43 | 35 | 1 | 24 | 121 | 4.3 |
| 21-22 | 23-21 | 594-25.8 | 60-160 | .375 | 19-59 | .322 | 26-35 | .743 | 9 | 41 | 50 | 2.2 | 58-1 | 48 | 46 | 4 | 43 | 165 | 7.2 |
| TOTAL | 51-23 | 941-18.5 | 100-261 | .383 | 28-90 | .311 | 58-83 | .699 | 14 | 84 | 98 | 1.9 | 107-2 | 91 | 81 | 5 | 67 | 286 | 5.6 |

One Turnover or Less
* - Denotes an active streak

12 vs. Long Beach State (11/30/21) 13 at Air Force (1/22/21) Career

Rebounds

2 vs. Boise State (1/22/22) 2 at UNLV (1/1/22) 2 vs. Saint Mary's (12/17/21) 2 at Michigan (12/4/21) 2 vs. Long Beach State (11/30/21) 2 vs. UT Arlington (11/20/21) Career 2 vs. Boise State (1/22/22)

2 at UNLV (1/1/22) 2 vs. Saint Mary's (12/17/21) 2 at Michigan (12/4/21) 2 vs. Long Beach State (11/30/21) 2 vs. UT Arlington (11/20/21)

Assists

2 at UNLV (1/1/22) Season Career 2 at UNLV (1/1/22) 2 at Air Force (1/22/21)

Field Goals

4 vs. Long Beach State (11/30/21) Season 5 at Air Force (1/22/21) Career

Field Goals Attempted

9 vs. Long Beach State (11/30/21) 9 vs. Long Beach State (11/30/21) Career 9 at Air Force (1/22/21) 9 vs. St. Katherine (12/2/20)

Three-Point Field Goals

2 vs. Colorado State (1/8/22) 2 at Michigan (12/4/21) 2 vs. Long Beach State (11/30/21) 4 vs. St. Katherine (12/2/20) Caree

Three-Point FG Attempted

7 vs. Long Beach State (11/30/21) Season 8 vs. St. Katherine (12/2/20) Career

Free Throws

2 vs. Long Beach State (11/30/21) Season Career 2 vs. Long Beach State (11/30/21)

Free Throws Attempted

2 at UNLV (1/1/22) 2 vs. Long Beach State (11/30/21) 2 at UNLV (1/1/22) 2 vs. Long Beach State (11/30/21)

Steals

Censon

Season 1 at Michigan (12/4/21) 1 vs. Long Beach State (11/30/21) 1 at Brigham Young (11/12/21) 1 vs. UC Riverside (11/9/21) 2 at Air Force (1/24/21) Career

Blocked Shots

Season

Career

Minutes Played

21:03 vs. Long Beach State (11/30/21) 21:03 vs. Long Beach State (11/30/21)



KEITH DINWIDDIE JR.

GUARD • 6-0 • 185 • SOPHOMORE - SQ LOS ANGELES, CALIF. (FAIRFAX SENIOR HIGH)

Quick Hits

- A shooting award who can provide instant offense off the bench.
- Named a three-star recruit and one of the class of 2020's top-50 shooting guards nationally (No. 47) by Rivals.com.
- As a HS senior, he earned Western League Most Valuable Player honors as well as co-Player of the Year for both the All-City Open Division & All-CIF LA City Section.
- In two varsity seasons, as a junior and senior, his team went 53-8 overall, including 22-0 in Western League action which resulted in back-to-back league championships.
- As a junior, led his team to the Los Angeles City Section Open Division championship, the No. 5 ranking in the state and No. 22 in the nation.

Season Highlights

- Played 6 mins in the season opener vs. UC Riverside (11/9) and had one steal.
- Scored his first bucket of the campaign, a 3-pointer, at Brigham Young (11/12).
- Grabbed a career-high 2 rebounds vs. UT Arlington (11/20).
- Scored a season-high 12 points, one off his career best, vs. Long Beach State (11/30).
- Hit multiple 3-pointers in back-to-back games (vs. Long Beach State & at Michigan) for just the second time in his college career. (two in each game).
- Matched his career-best with two rebounds vs. Saint Mary's (12/17).
- Equaled his career-high with two assists at UNLV (1/1) where he also got his first career start.
- Versus No. 20 Colorado State (1/8), sank multiple 3-pointers (3rd time this season).

As A Freshman (2020-21 Season)

- Made his college debut vs. UC Irvine (11/27) & knocked down two 3-ptrs in just over a
- Averaged 0.818 points per minutes played, which was tops on the squad.
- Averaged 32.7 points per 40 minutes played.

Trendina

- For his career 69.0 percent of his buckets are from the bonus distance (20-of-29) and 69.4 percent of his shots (59-of-85) are from downtown.
- His .448 field goal & .455 3-point field goal percentages were the highest among SDSU's scholarship freshmen last season.
- Had appeared in 15 consecutive games to open the season, and including the NCAA tournament last year, had appeared in 16 straight games, a career-high, before missing the game at Utah
- Has played double figure minutes in eight of the last 13 games, including a run of five straight and a career-high 21:03 vs. Long Beach State (11/30).
- Per 40 minutes played, is averaging 14.5 points, 3.0 rebounds, 1.8 assists and 1.1 steals in 23
- In six games in which he has hit multiple 3-pointers during his career, the Aztecs are 5-1.
- In 8 career games against MW competition (7-1), is averaging 2.8 points with 5-of-8 made FGs Denotes an active streak coming from the bonus distance, and 0.8 assists and 0.8 rebounds.
- In three true MW road games (3-0), has averaged 5.3 points, 1.7 assists and 1.0 rebounds and set his single game career-high with 13 points at Air Force (1/22/21).

| 7 | 2021-22 G | AMI | F-R J- | GAN | IF 214 | 1121 | IC2 | | | | |
|-------------------------|-----------|-----|--------|-----|--------|------|-----|---|-----|---|---|
| Opponent | GS MP | FG | 3FG | FT | O-D-R | PF | TP | Α | TO | s | В |
| UC RIVERSIDE | 6 | 0-1 | 0-0 | 0-0 | 0-0-0 | 1 | 0 | 0 | 0 | 1 | 0 |
| at Brigham Young | 11 | 1-4 | 1-4 | 0-0 | 0-0-0 | 0 | 3 | 1 | 0 | 1 | 0 |
| ARIZONA STATE | 4 | 1-1 | 0-0 | 0-0 | 0-0-0 | 0 | 2 | 0 | 1 | 0 | 0 |
| UT ARLINGTON | 12 | 1-3 | 1-2 | 0-0 | 0-2-2 | 0 | 3 | 0 | 0 | 0 | 0 |
| vs. Georgetown | 18 | 1-3 | 1-1 | 0-0 | 0-0-0 | 2 | 3 | 0 | 1 | 0 | 0 |
| vs. Southern California | 20 | 0-5 | 0-4 | 0-0 | 0-0-0 | 2 | 0 | 1 | 1 | 0 | 0 |
| LONG BEACH STATE | 21 | 4-9 | 2-7 | 2-2 | 0-2-2 | 1 | 12 | 1 | 1 | 1 | 0 |
| at Michigan | 14 | 3-8 | 2-6 | 0-0 | 0-2-2 | 2 | 8 | 0 | 1 | 1 | 0 |
| CAL STATE FULLERTON | 5 | 0-1 | 0-1 | 0-0 | 0-1-1 | 2 | 0 | 0 | _1_ | 0 | 0 |
| vs. Saint Mary's | 8 | 1-4 | 0-0 | 0-0 | 0-2-2 | 1 | 2 | 0 | 0 | 0 | 0 |
| UC SAN DIEGO | 16 | 2-3 | 1-2 | 0-0 | 0-1-1 | 1 | 5 | 1 | 1 | 0 | 0 |
| SAN DIEGO CHRISTIAN | Canceled | | | | | | | | | | _ |
| at UNLV | * 15 | 0-5 | 0-3 | 1-2 | 0-2-2 | _1_ | _1_ | 2 | 0 | 0 | 0 |
| COLORADO STATE | 10 | 2-3 | 2-3 | 0-0 | 0-0-0 | _1_ | 6 | 1 | 0 | 0 | 0 |
| at New Mexico | Postponed | | | | | | | | | | |
| BOISE STATE | 3 | 0-1 | 0-0 | 0-0 | 0-2-2 | 0 | 0 | 0 | 0 | 0 | 0 |
| UNLV | 8 | 0-4 | 0-3 | 0-0 | 0-1-1 | 1 | 0 | 0 | 0 | 0 | 0 |
| at Utah State | DNP | | | | | | | | | | |
| NEW MEXICO | 9 | 0-1 | 0-1 | 0-0 | 0-0-0 | 0 | 0 | 0 | 0 | 0 | 0 |
| at Colorado State | DNP | | | | | | | | | | |
| NEVADA | DNP | | | | | | | | | | |
| at San Jose State | DNP | | | | | | | | | | |
| AIR FORCE | DNP | | | | | | | | | | |
| UTAH STATE | DNP | | | | | | | | | | _ |
| at Fresno State | DNT | | | | | | | | | | |
| at Boise State | DNT | | | | | | | | | | |
| SAN JOSE STATE | DNP | | | | | | | | | | |
| at Wyoming | DNT | | | | | | | | | | _ |
| FRESNO STATE | DNP | | | | | | | | | | _ |
| at Nevada | DNT | | | | | | | | | | _ |
| | | | | | | | | | | | |

2021 22 CAME BY CAME STATISTICS

MISCELLANEOUS STATS/SDSU RECORD

| 2021- | 22 Season | | Career | |
|-------------------------|-----------|----------|--------|----------|
| Category | Games | SDSU W/L | Games | SDSU W/L |
| Double-Figure Scoring | 11 | 1-0 | 3 | 3-0 |
| Led SDSU in Scoring | 0 | 0-0 | 0 | 0-0 |
| Led SDSU in Rebounding | 0 | 0-0 | 0 | 0-0 |
| Led SDSU in Assists | 0 | 0-0 | 0 | 0-0 |
| Multiple Three-Pointers | 3 | 2-1 | 6 | 5-1 |
| One Turnover or Less | 15 | 12-3 | 22 | 18-4 |

| Consecutive Games | Current | Lone |
|--------------------------|---------|------|
| Consecutive Games Played | | 10 |
| Scoring A Point | - | |
| One Turnover or Less | 23 | 23 |

DINWIDDIE IR CARFER STATISTICS

| | HIPPIE | AIV. AUVE | FIX SIVII | 21162 | | | | | | | | | | | | | | | |
|-------|--------|-----------|-----------|-------|--------|------|--------|------|----|----|-----|------|------|----|----|----|----|-----|------|
| Year | G-GS | MinAvg. | FG-FGA | Pct. | 3P-3PA | Pct. | FT-FTA | Pct. | OR | DR | Reb | Avg. | PF-D | AT | TO | BS | ST | Pts | Avg. |
| 20-21 | 7-0 | 44-6.3 | 13-29 | .448 | 10-22 | .455 | 0-0 | .000 | 1 | 1 | 2 | 0.3 | 1-0 | 3 | 1 | 0 | 2 | 36 | 5.1 |
| 21-22 | 16-1 | 179-11.2 | 16-56 | .286 | 10-37 | .270 | 3-4 | .750 | 0 | 15 | 15 | 0.9 | 15-0 | 7 | 7 | 0 | 4 | 45 | 2.8 |
| TOTAL | 23-1 | 223-9.7 | 29-85 | .341 | 20-59 | .339 | 3-4 | .750 | 1 | 16 | 17 | 0.7 | 16-0 | 10 | 8 | 0 | 6 | 81 | 3.5 |

SEASON/CAREER HIGHS Season Career Rebounds Season Career **Assists** Season Career **Field Goals** Career **Field Goals Attempted** Season **Three-Point Field Goals** Season Career **Three-Point FG Attempted** Career Free Throws Season Career **Free Throws Attempted** Season Career <u>Steals</u> Season Career **Blocked Shots** Season Career

Minutes Played Season



11 • DEMARSHAY JOHNSON JR.

FORWARD ● 6-9 ● 225 ● FRESHMAN - HS RICHMOND, CALIF. (SALESIAN COLLEGE PREP)

Quick Hits

- A 2021 graduate of Salesian College Prep in Richmond, Calif.
- A three-star recruit according to Rivals and 247Sports, who also had him rated as the No. 27
 center in the nation.
- In four seasons, he helped his team to a 101-12 record, including a 37-0 mark in Tri-County Athletic League (TCAL) play.
- The program won three TCAL championships and back-to-back (2017-18 & 2018-19) CIF North Coast Section Division III titles.
- As a sophomore earned honorable mention All-TCAL distinction as Salesian went 31-1, including 10-0 in league play.
- As a junior (2019-20) Salesian posted a 25-7 record, were TCAL champions with a 10-0 mark, and reached the semifinals of the CIF North Coast Section Open Division playoffs.
- In each of his first three years, Salesian finished the season nationally ranked No. 16 (2017-18),
 No. 14 (2018-19) and No. 31 (2019-20) according to maxpreps.com.

| 2021-22 GAME-BY-GAME STATISTICS | | | | | | | | | | | | | |
|---------------------------------|-----|---------|----|-----|----|-------|----|----|------|---|---|--|--|
| Opponent | GS | MP | FG | 3FG | FT | O-D-R | PF | TP | A TO | s | В | | |
| UC RIVERSIDE | | DNP | | | | | | | | | | | |
| at Brigham Young | | DNP | | | | | | | | | | | |
| ARIZONA STATE | | DNP | | | | | | | | | _ | | |
| UT ARLINGTON | | DNP | | | | | | | | | | | |
| vs. Georgetown | | DND | | | | | | | | | | | |
| vs. Southern California | | DND | | | | | | | | | _ | | |
| LONG BEACH STATE | | DNP | | | | | | | | | _ | | |
| at Michigan | | DND | | | | | | | | | _ | | |
| CAL STATE FULLERTON | | DNP | | | | | | | | | | | |
| vs. Saint Mary's | | DNP | | | | | | | | | | | |
| UC SAN DIEGO | | DNP | | | | | | | | | _ | | |
| SAN DIEGO CHRISTIAN | Car | nceled | | | | | | | | | _ | | |
| at UNLV | | DNT | | | | | | | | | _ | | |
| COLORADO STATE | | INJ | | | | | | | | | | | |
| at New Mexico | Pos | stponed | | | | | | | | | | | |
| BOISE STATE | | DNP | | | | | | | | | | | |
| UNLV | | DNP | | | | | | | | | _ | | |
| at Utah State | | DNP | | | | | | | | | _ | | |
| NEW MEXICO | | DNP | | | | | | | | | _ | | |
| at Colorado State | | DNP | | | | | | | | | | | |
| NEVADA | | DND | | | | | | | | | | | |
| at San Jose State | | DND | | | | | | | | | _ | | |
| AIR FORCE | | DND | | | | | | | | | _ | | |
| UTAH STATE | | DND | | | | | | | | | _ | | |
| at Fresno State | | DND | | | | | | | | | | | |
| at Boise State | | DND | | | | | | | | | | | |
| SAN JOSE STATE | | DND | | | | | | | | | _ | | |
| at Wyoming | | DND | | | | | | | | | _ | | |
| FRESNO STATE | | DND | | | | | | | | | | | |
| at Nevada | | DNP | | | | | | | | | _ | | |

| MISCELLANEOUS STATS/SAN DIEGO STATE RECORD | | | | | | | | | | | | |
|--------------------------------------------|-----------|----------|--------|----------|--|--|--|--|--|--|--|--|
| 2021- | 22 Season | | Career | | | | | | | | | |
| Category | Games | SDSU W/L | Games | SDSU W/L | | | | | | | | |
| Double-Figure Scoring | 0 | 0-0 | 0 | 0-0 | | | | | | | | |
| 15-Point Games | 0 | 0-0 | 0 | 0-0 | | | | | | | | |
| 20-Point Games | 0 | 0-0 | 0 | 0-0 | | | | | | | | |
| | | | | | | | | | | | | |
| Led SDSU in Scoring | 0 | 0-0 | 0 | 0-0 | | | | | | | | |
| Led SDSU in Rebounding | 0 | 0-0 | 0 | 0-0 | | | | | | | | |
| Led SDSU in Assists | 0 | 0-0 | 0 | 0-0 | | | | | | | | |
| | | | | | | | | | | | | |
| Multiple Steals | 0 | 0-0 | 0 | 0-0 | | | | | | | | |
| One Turnover or Less | 0 | 0-0 | 0 | 0-0 | | | | | | | | |
| | | | | | | | | | | | | |

| Consecutive Games | Current | Long |
|--------------------------|---------|------|
| Double-Figure Scoring | - | |
| Consecutive Games Played | - | |
| Without Fouling Out | - | |
| With A Steal | - | |
| One Turnover or Less | - | |

^{* -} Denotes an active streak

| IOIINIC | VII ID | | CTATICTICS |
|---------|--------|--------|-------------------|
| JUHNS | UN JK. | CAREER | STATISTICS |

| 30111 | 15011 3 | III SAILEE | I DIMIID | 1145 | | | | | | | | | | | | | | | |
|-------|---------|------------|----------|------|--------|------|--------|------|----|----|-----|------|------|----|----|----|----|-----|------|
| Year | G-GS | MinAvg. | FG-FGA | Pct. | 3P-3PA | Pct. | FT-FTA | Pct. | OR | DR | Reb | Avg. | PF-D | AT | TO | BS | ST | Pts | Avg. |
| 21-22 | 0-0 | 0-0.0 | 0-0 | .000 | 0-0 | .000 | 0-0 | .000 | 0 | 0 | 0 | 0.0 | 0-0 | 0 | 0 | 0 | 0 | 0 | 0.0 |

Points

Season 2 vs. San Jose State (2/25/22) 2 vs. UNLV (1/24/22) Career 6 vs. Wyoming (1/30/21)

Rebounds

Season 1 vs. San Jose State (2/25/22) 1 vs. Colorado State (1/8/22)

Career 2 at Air Force (1/24/21)

<u>Assists</u>

Season Career

Field Goals

Season 1 vs. San Jose State (2/25/22) 1 vs. UNLV (1/24/22) Career 2 vs. Wyoming (1/30/21)

Field Goals Attempted

Season 3 vs. Long Beach State (11/30/21)
Career 3 vs. Long Beach State (11/30/21)
3 vs. Long Beach State (11/30/21)
3 at Air Force (1/24/21)

2 at Air Force (1/24/21)

Three-Point Field Goals

Season Career

Three-Point FG Attempted

Season 1 vs. UNLV (1/24/22) Career 2 vs. Long Beach State (11/30/21)

Free Throws

Season

Career 2 vs. Wyoming (1/30/21)

Free Throws Attempted

Season Career

2 vs. Wyoming (1/30/21) 2 at Air Force (1/24/21)

<u>Steals</u>

| Season | 1 vs. Long Beach State (11/30/21) | 1 vs. Georgetown (11/25/21) | Career | 1 vs. Long Beach State (11/30/21) | 1 vs. Georgetown (11/25/21) |

Blocked Shots

Season 1 vs. UNLV (1/24/22) Career 1 vs. UNLV (1/24/22)

Minutes Played

Season 3:13 vs. New Mexico (1/31/22) Career 3:44 vs. St. Katherine (12/2/20)



14 • CADE ALGER

FORWARD • 6-9 • 190 • SOPHOMORE - SQ RIPON, CALIF. (RIPON CHRISTIAN HIGH/SEATTLE U)

2020-21 - Academic All-Mountain West

Quick Hits

A non-scholarship player in his second season and has 15 appearances as an Aztec.

Season Highlights

- Made his season debut vs. Georgetown (11/25) and picked up the first steal of his career.
- Played a season-best 2:53 vs. Long Beach State (11/30), where he matched his career-high with three shots.
- Scored his first bucket of the year vs. UNLV (1/24)

As a Sophomore (2021-22 Season)

Made his season debut vs. Georgetown (11/25) where he picked up the first steal of his career.

As a Redshirt Freshman (2020-21 Season)

- Made his collegiate debut vs. UC Irvine (11/27).
- Saw a season-high 3:44 of action vs. St. Katherine (12/2).
- Recorded his first collegiate points at Air Force (1/22).
- Scored four points and grabbed the first two rebounds of his career at Air Force (1/24).
- Went 2-of-2 from the floor & the line against Wyoming (1/30) to set a career-high w/ 6 pts.
- Scored in back-to-back games (at Air Force 1/22 & 1/24) for the first time in his college career.
- Five consecutive appearances (Jan. 22 at Air Force-to-Feb. 8 vs. San Jose State) are a career-high.

As a Freshman at Seattle U (2019-20 Season)

Utilized his redshirt season.

High School

- A graduate of Ripon (Calif.) Christian High School.
- As a senior averaged 18.0 points, 13.2 rebounds and 3.0 assists (according to MaxPreps.com) and finished his career with more than 1,000 points.
- Led his team to a 20-11 record, 10-2 in Trans Valley League (TVL) play, and a berth in the CIF state tournament in 2018-19 and a two-time first-team All-TVL selection.
- In his senior year (2018-19) was named a first-team Front Row Preps All-Region and CalHiSports.
 com All-State performer as well as D5 Scholar Athlete of the Year.
- As a junior, led the team to the CIF Sac-Joaquin Division 6 Section championship, was named Modesto Bee All-District Team and earned the CIF Sac-Joaquin Sportsmanship Award.

Trending

Per 40 minutes played this year is averaging 11.4 points, 5.7 rebounds, 5.7 steals and 2.9 blocks.

| Opponent | GS MP | FG | 3FG | FT | O-D-R | PF | TP | Δ | TO | s | В |
|-------------------------|-----------|-----|-----|-----|-------|----|----|---|-----|---|----|
| UC RIVERSIDE | DNP | | 0.0 | | UDR | | | | | _ | _ |
| at Brigham Young | DNP | | | | | | | | | | |
| ARIZONA STATE | DNP | | | | | | | | | | _ |
| UT ARLINGTON | DNP | | | | | | | | | | |
| vs. Georgetown | 1 | 0-0 | 0-0 | 0-0 | 0-0-0 | 0 | 0 | 0 | 0 | 1 | 0 |
| vs. Southern California | DNP | | | | | | | | | | |
| LONG BEACH STATE | 3 | 0-3 | 0-2 | 0-0 | 0-0-0 | 1 | 0 | 0 | 0 | 1 | 0 |
| at Michigan | DNP | | | | | | | | | | |
| CAL STATE FULLERTON | DNP | | | | | | | | | | |
| vs. Saint Mary's | DNP | | | | | | | | | | |
| UC SAN DIEGO | 1 | 0-0 | 0-0 | 0-0 | 0-0-0 | 0 | 0 | 0 | _1_ | 0 | 0 |
| SAN DIEGO CHRISTIAN | Canceled | | | | | | | | | | |
| at UNLV | DNP | | | | | | | | | | |
| COLORADO STATE | 2 | 0-0 | 0-0 | 0-0 | 0-1-1 | 0 | 0 | 0 | 0 | 0 | 0 |
| at New Mexico | Postponed | | | | | | | | | | _ |
| BOISE STATE | DNP | | | | | | | | | | _ |
| UNLV | 2 | 1-2 | 0-1 | 0-0 | 0-0-0 | 0 | 2 | 0 | 0 | 0 | _1 |
| at Utah State | DNP | | | | | | | | | | |
| NEW MEXICO | 3 | 0-1 | 0-0 | 0-0 | 0-0-0 | 0 | 0 | 0 | 0 | 0 | 0 |
| at Colorado State | DNP | | | | | | | | | | |
| NEVADA | DNP | | | | | | | | | | |
| at San Jose State | DNP | | | | | | | | | | |
| AIR FORCE | DNP | | | | | | | | | | |
| UTAH STATE | DNP | | | | | | | | | | |
| at Fresno State | DNP | | | | | | | | | | _ |
| at Boise State | DNP | | | | | | | | | | _ |
| SAN JOSE STATE | 2 | 1-2 | 0-0 | 0-0 | 0-1-1 | 0 | 2 | 0 | 0 | 0 | 0 |
| at Wyoming | DNP | | | | | | | | | | _ |
| FRESNO STATE | DNP | | | | | | | | | | _ |
| at Nevada | DNP | | | | | | | | | | _ |

2021-22 GAME-RY-GAME STATISTICS

(AL-jer)

| MISCELLANEOUS STATS/SAN DIEGO STATE RECORD | | | | | | | | | | | | | |
|--------------------------------------------|--------------------|----------|-----------------|----------|--|--|--|--|--|--|--|--|--|
| 2020- ategory | 21 Season Games | SDSU W/L | Career Games | SDSU W/I | | | | | | | | | |
| ouble-Figure Scoring | 0 | 0-0 | 0 | 0-0 | | | | | | | | | |
| 5-Point Games | 0 | 0-0 | 0 | 0-0 | | | | | | | | | |
| ed SDSU in Scoring | 0 | 0-0 | 0 | 0-0 | | | | | | | | | |
| ed SDSU in Rebounding | 0 | 0-0 | 0 | 0-0 | | | | | | | | | |
| ed SDSU in Assists | 0 | 0-0 | 0 | 0-0 | | | | | | | | | |
| Aultiple Three-Pointers | 0 | 0-0 | 0 | 0-0 | | | | | | | | | |

| Consecutive Games | Current | Long |
|----------------------------|---------|------|
| Consecutive Games Played | - | 5 |
| Without Fouling Out | 15 | 15* |
| Scoring A Point | 1 | 2 |
| At Least One Three-Pointer | - | |
| One Turnover or Less | 15 | 15* |

^{* -} Denotes an active streak

ALGER CAREER STATISTICS

| ALVE | II SUII | FEIL SIVII | <u> </u> | | | | | | | | | | | | | | | | |
|-------|---------|------------|----------|------|--------|------|--------|------|----|----|-----|------|------|----|----|-----|----|-----|------|
| Year | G-GS | MinAvg. | FG-FGA | Pct. | 3P-3PA | Pct. | FT-FTA | Pct. | OR | DR | Reb | Avg. | PF-D | AT | TO | BS | ST | Pts | Avg. |
| 20-21 | 8-0 | 17-2.1 | 5-6 | .833 | 0-0 | .000 | 3-5 | .600 | 2 | 0 | 2 | 0.3 | 1-0 | 0 | 1 | 0 | 0 | 13 | 1.6 |
| 21-22 | 7-0 | 15-2.1 | 2-8 | .250 | 0-3 | .000 | 0-0 | .000 | 0 | 2 | 2 | 0.3 | 1-0 | 0 | 1 | 1 | 2 | 4 | 0.6 |
| TOTAL | 15-0 | 32-2.1 | 7-14 | .500 | 0-3 | .000 | 3-5 | .600 | 2 | 2 | 4 | 0.3 | 2-0 | 0 | 2 | - 1 | 2 | 17 | 1.1 |

Points

Season 20 at Fresno State (2/19/22) Career 23 at Fordham (1/27/21)*

Rebounds

Season 6 vs. UC Riverside (11/9/21) Career 6 vs. UC Riverside (11/9/21)

6 vs. Rhode Island (2/27/21)*

Assists

Season 2 vs. Utah State (2/15/22) 2 at Utah State (1/26/22) 2 vs. Colorado State (1/8/22)

2 vs. UC San Diego (12/22/21) 2 vs. Cal State Fullerton (12/8/21)

Career 5 vs. Rhode Island (2/27/21)*

Field Goals

Career

Season 6 vs. San Jose State (2/25/22) 6 at Fresno State (2/19/22) Career 8 at Fordham (1/27/21)*

Field Goals Attempted

12 vs. San Jose State (2/25/22) 15 at Fordham (1/27/21)*

Three-Point Field Goals

Season 4 at Fresno State (2/19/22) Career 7 at Fordham (1/27/21)*

Three-Point FG Attempted

Season 5 vs. San Jose State (2/25/22)
5 at Fresno State (2/19/22)
5 at Utah State (1/26/22)
Career 11 at Fordham (1/27/21)*

Free Throws

Season 5 vs. Colorado State (1/8/22) Career 8 vs. Rhode Island (2/27/21)*

Free Throws Attempted

Season 6 vs. Colorado State (1/8/22) Career 9 vs. Rhode Island (2/27/21)*

<u>Steals</u>

Season 3 vs. San Jose State (2/25/22) 3 vs. New Mexico (1/31/22)

Career 3 vs. San Jose State (2/25/22)

3 vs. New Mexico (1/31/22)

3 vs. Richmond (3/4/21)*

Blocked Shots

Season 2 vs. Colorado State (1/8/22)

2 at UNLV (1/1/22)

2 vs. Long Beach State (11/30/21)

Career 3 vs. Rhode Island (2/27/21)*

Minutes Played

Season 22:26 vs. San Jose State (2/25/22)
Career 34 vs. Rhode Island (2/27/21)*

* - at Duauesne



20 • CHAD BAKER-MAZARA

GUARD ● 6-7 ● 190 ● SOPHOMORE - TR

SANTO DOMINGO, DOMINICAN REPUBLIC (SPIRE ACADEMY (OHIO)/DUQUESNE)

2021-22- Mountain West Sixth Man of the Year

Quick Hits

- One of 15 players nationally to average 15.6 points, 4.7 rebounds, 1.9 assists, 1.6 steals and
 1.4 blocks per 40 minutes played, 1-of-4 to return this season and the only underclassman in
 the group.
- His 41.7 percent from the bonus distance last year was the second highest for a freshman in Duquesne history, led the team, and would have ranked No. 4 on SDSU's Division I freshman record book
- One of two players in the nation last year to go at least 5-of-5 from distance, dish out at least five assists and nab at least three steals in a game. Baker-Mazara did it against Rhode Island (1/20/21)
- Is believed to be the first Aztecs basketball player to hail from the Dominican Republic.
- A pure scorer who can score points in bunches

Season Highlights

- Made his Aztec debut vs. UC Riverside (11/9) where he equaled his career-best w/ 6 rebs.
- Against UT Arlington (11/20), picked up his first assist as an Aztec.
- Recorded season-bests in points (7), 3-pointers (1), minutes (18) & blocks (2) vs. Long Beach State (11/30)
- Matched his season bests w/ 7 points & one 3-pointer at Michigan (12/4).
- Set season-highs in FGs (3) & assists (2) vs. UC San Diego (12/22).
- Notched a season-high with 11 points at UNLV (1/1) where he was 5-of-6 from the floor, including going 1-of-1 from thet bonus distance.
- Set new season-best w/ 14 points vs. No. 20 Colorado State (1/8).
- Matched a season-best with two steals vs. UNLV (1/24).
- Notched a season-best 15 points and sank multiple 3-pointers for the first time as an Aztec at Utah State (1/26).
- Totaled a season-best 20 points at Fresno State (2/19) on 6-of-7 shooting, including 4-of-5 from distance and 4-of-4 from the line equaling his best percentage shooting effort)also: vs. Rhode Island - 1/20/21)

As a Freshman at Duquesne (2020-21 Season)

<u>A-10 Rankings:</u> 3rd in 3-point field goal percentage. 11th in blocked shots NCAA Rankings: 268 in blocked shots per game

Trending

- In 8 conference road games this year is shooting .511 (23-of-45) from the field and .529 (9-of-17) while averaging 8.6 points, 2.3 rebounds, 0.6 blocks & 0.6 steals.
- In his lone game against Fresno State scored 20 points (6-of-7 FG, .857 & 4-of-5 3FG, .800) with 3 rebounds, 1 assist and 1 steal.
- In his lone game against San Jose State scored 16 points (6-of-12 FG, .500 & 2-of-5 3FG, .400) with 4 boards, 3 steals and an assist.
- In 14 true career road games averages 8.9 points & 2.4 rebounds while shooting 43-of-94 (.457) from the field, 21-of-45 (.467) from beyond the arc and 18-of-23 (.783) from the line.
- In eight MW home games is shooting .435 (20-of-46) & averaging 7.1 points, 2.0 boards & 0.9 assists.
- In his last six contests has averaged 8.8 points, 2.5 rebounds and 0.7 steals compared to 5.5 points, 1.7 boards and 0.7 steals in his first 21 games as an Aztec.
- In 16 MW games, he averaged 7.9 points, 2.1 boards, 0.6 assists and 0.9 steals, while shooting 43-of-91 FG (.473).
- Has scored 154 of his 168 points this season in the last 21 games and 126 in the last 16 games.
- Has appeared in the scoring column in 36 of his 42 career games, including 22-of-27 games as an Aztec.
- In 22 career games in which he has made at least one 3-pointer his team is 16-6, including 9-3 as an Aztec, and in those games he is shooting .549 from the bonus distance (45-of-82).

| | 2021-22 | GAM | E-BY- | GAN | AE STA | TIST | ICS | | | | |
|-------------------------|-----------|------|-------|-----|--------|------|-----|---|-----|---|----|
| Opponent | GS MP | FG | 3FG | FT | O-D-R | PF | TP | Α | TO | S | В |
| UC RIVERSIDE | 14 | 1-4 | 0-1 | 4-5 | 0-6-6 | 0 | 6 | 0 | 0 | 0 | _1 |
| at Brigham Young | 7 | 1-5 | 0-2 | 0-0 | 0-1-1 | 2 | 2 | 0 | 1 | 0 | 0 |
| ARIZONA STATE | 11 | 1-4 | 0-1 | 2-2 | 1-1-2 | _1_ | 4 | 0 | 0 | 1 | _1 |
| UT ARLINGTON | 10 | 0-3 | 0-1 | 2-2 | 0-0-0 | 2 | 2 | 1 | 1 | 0 | 1 |
| vs. Georgetown | 6 | 0-1 | 0-0 | 0-0 | 0-1-1 | 0 | 0 | 0 | 0 | 0 | 0 |
| vs. Southern California | 6 | 0-1 | 0-1 | 0-0 | 0-0-0 | 1 | 0 | 0 | 0 | 0 | 0 |
| LONG BEACH STATE | 18 | 2-7 | 1-3 | 2-2 | 0-2-2 | 0 | 7 | 1 | _1_ | 1 | 2 |
| at Michigan | 8 | 2-4 | 1-2 | 2-2 | 0-1-1 | _1_ | 7 | 0 | 0 | 0 | 0 |
| CAL STATE FULLERTON | 13 | 2-5 | 1-2 | 0-0 | 0-3-3 | 1 | 5 | 2 | 1 | 0 | 0 |
| vs. Saint Mary's | 8 | 1-2 | 1-1 | 0-0 | 0-1-1 | 2 | 3 | 0 | 0 | 0 | 0 |
| UC SAN DIEGO | 10 | 3-6 | 0-1 | 0-0 | 0-0-0 | 0 | 6 | 2 | 0 | 2 | 0 |
| SAN DIEGO CHRISTIAN | Canceled | | | | | | | | | | |
| at UNLV | 18 | 5-6 | 1-1 | 0-0 | 0-5-5 | 2 | 11 | 0 | 3 | 1 | 2 |
| COLORADO STATE | 21 | 4-8 | 1-4 | 5-6 | 2-0-2 | 2 | 14 | 2 | 1 | 1 | 2 |
| at New Mexico | Postponed | ł | | | | | | | | | |
| BOISE STATE | DNP | | | | | | | | | | |
| UNLV | 9 | 1-3 | 0-1 | 0-0 | 0-2-2 | 2 | 2 | 1 | _1_ | 2 | _1 |
| at Utah State | 17 | 5-9 | 3-5 | 2-4 | 0-0-0 | 2 | 15 | 2 | _1_ | 2 | _1 |
| NEW MEXICO | 11 | 3-6 | 2-3 | 0-0 | 0-2-2 | 2 | 8 | 0 | 2 | 3 | 0 |
| at Colorado State | 8 | 0-4 | 0-2 | 0-0 | 1-1-2 | _1_ | 0 | 0 | 0 | 1 | 0 |
| NEVADA | 10 | 0-2 | 0-2 | 0-0 | 0-2-2 | _1_ | 0 | 0 | 0 | 0 | 0 |
| at San Jose State | 13 | 3-6 | 0-1 | 2-2 | 0-2-2 | 3 | 8 | 0 | 0 | 0 | 2 |
| AIR FORCE | 15 | 2-5 | 2-3 | 3-3 | 0-0-0 | _1_ | 9 | 0 | _1_ | 0 | 0 |
| UTAH STATE | 14 | 3-6 | 0-2 | 0-0 | 0-2-2 | 1 | 6 | 2 | 0 | 1 | 0 |
| at Fresno State | 21 | 6-7 | 4-5 | 4-4 | 0-3-3 | 2 | 20 | 1 | _1_ | 1 | 0 |
| at Boise State | 19 | 2-5 | 1-2 | 2-2 | 0-1-1 | 2 | 7 | 0 | 0 | 0 | 0 |
| SAN JOSE STATE | 22 | 6-12 | 2-5 | 2-2 | 1-3-4 | 3 | 16 | 1 | _1_ | 3 | 0 |
| at Wyoming | 9 | 0-4 | 0-0 | 0-0 | 1-2-3 | 0 | 0 | 1 | 2 | 0 | 0 |
| FRESNO STATE | 13 | 1-4 | 0-0 | 0-0 | 0-2-2 | 1 | 2 | 1 | 0 | 0 | 0 |
| at Nevada | 10 | 2-4 | 0-1 | 4-4 | 0-2-2 | 3 | 8 | 0 | 2 | 0 | 0 |
| | | | | | | | | | | | |

MISCELLANEOUS STATS/SAN DIEGO STATE & DUQUESNE RECORD

| 2021- | 22 Season | | Career | |
|-------------------------|-----------|----------|--------|---------------|
| Category | Games | SDSU W/L | Games | SDSU & DU W/L |
| Double-Figure Scoring | 5 | 4-1 | 10 | 8-2 |
| 15-Point Games | 3 | 2-1 | 7 | 6-1 |
| | | | | |
| Led SDSU in Scoring | 2 | 2-0 | 5 | 5-0 |
| Led SDSU in Rebounding | 0 | 0-0 | 0 | 0-0 |
| Led SDSU in Assists | 0 | 0-0 | 1 | 1-0 |
| | | | | |
| Multiple Three-Pointers | 5 | 4-1 | 11 | 8-3 |
| One Turnover or Less | 21 | 16-5 | 33 | 21-12 |

| | Consecutive Games | Current | Lone |
|---|----------------------------|---------|------|
| | Consecutive Games Played | 14 | 10 |
| ١ | Without Fouling Out | 29 | 29 |
| | Scoring A Point | 2 | 12 |
| | At Least One Three-Pointer | - | |
| | One Turnover or Less | | 11 |

* - Denotes an active streak

ng 43-ot-91 FG (.473).

BAKER-MAZARA CAREER STATISTICS at Duavesne G-GS Min.-Avg. FG-FGA Pct. 3P-3PA Pct. FT-FTA Pct. OR DR PF-D ΑT TO BS ST Pts Year Reb Avg. Avg. 20-21 25-60 15-13 366-24.4 46-105 438 26-32 813 10 33 43 2.9 45-4 17 13 13 15 143 .417 9.5 21-22 27-0 337-12.5 56-133 .421 20-52 .385 36-40 900 45 51 1.9 38-0 17 19 13 19 168 6.2 TOTAL 42-13 705-16.8 102-238 .429 45-112 .402 62-72 .861 16 78 94 2.2 83-4 32 32 26 34 311

Points

Season 2 vs. New Mexico (1/31/22) 2 vs. UNLV (1/24/22) Career 2 vs. New Mexico (1/31/22)

2 vs. New Mexico (1/31/22) 2 vs. UNLV (1/24/22) 2 vs. San Jose State (2/8/21)

2 vs. Texas Southern (11/5/19)

Rebounds

Season 1 vs. UNLV (1/24/22) 1 vs. Colorado State (1/8/22) Career 1 vs. UNLV (1/24/22)

1 vs. Colorado State (1/8/22) 1 vs. San Jose State (2/8/21)

1 vs. UC Irvine (11/27/20)

Assists

Season 1 vs. New Mexico (1/31/22)
Career 1 vs. New Mexico (1/31/22)
1 vs. New Mexico (1/30/21)
1 dt Air Force (1/22/21)
1 vs. St. Katherine (12/2/20)
1 vs. New Mexico (2/11/20)

1 vs. Cal Poly (12/28/19)

Field Goals

Career

Season 1 vs. New Mexico (1/31/22) 1 vs. UNLV (1/24/22)

1 vs. New Mexico (1/31/22) 1 vs. UNLV (1/24/22)

1 vs. San Jose State (2/8/21) 1 vs. Wyoming (1/28/21) 1 vs. Texas Southern (11/5/19)

Field Goals Attempted

Season 1 vs. New Mexico (1/31/22) 1 vs. UNLV (1/24/22)

1 vs. Long Beach State (11/30/21) 1 vs. Georgetown (11/25/21) 2 vs. San Diego Christian (12/18/19)

2 vs. Texas Southern (11/5/19)

Three-Point Field Goals

Season Career

Three-Point FG Attempted

Season

Career 1 vs. San Diego Christian (12/18/19)

Free Throws

Season Career

1 vs. Cal Poly (12/28/19)

Free Throws Attempted

Season

Career 2 vs. Cal Poly (12/28/19)

Steals

Season 1 vs. UNLV (1/24/22) Career 1 vs. UNLV (1/24/22)

1 vs. San Jose State (2/8/21) 1 vs. Wyoming (1/30/21)

1 at Air Force (1/22/21) 1 vs. Texas Southern (11/5/19)

Blocked Shots

Season Career

Minutes Played

Season 3:13 vs. New Mexico (1/31/22)
Career 4 vs. San Diego Christian (12/18/19)



21 • JARED BARNETT

GUARD ● 6-1 ● 145 ● JUNIOR - SQ PLAYA VISTA, CALIF. (WESTCHESTER HIGH)

2020-21 - Mountain West Scholar-Athlete, Academic All-Mountain West

Quick Hits

A non-scholarship player who has appeared in 26 games in two-plus seasons as an Aztec.

Season Highlights

- Made his season debut vs. Georgetown (11/25) and attempted his first shot of the campaign.
- Played a season-best 2:53 vs. Long Beach State (11/30).
- Scored his first bucket of the season vs. UNLV (1/24).

As a Junior (2021-22 Season)

Made his season debut vs. Georgetown (11/25) where he attempted his first shot of the campaign.

As A Sophomore (2020-21 Season)

- Made his season debut vs. UC Irvine (11/27) and grabbed his first collegiate rebound.
- In a season-high 3:44 vs. St. Katherine (12/2) picked up his first assist and attempted his first shot of the season.
- Scored vs. Wyoming (1/28) & vs. San Jose State (2/8).

As A Freshman (2019-20 Season)

- Made his collegiate debut vs. Texas Southern (11/5).
- Bucket came vs. Texas Southern where he also picked up his steal.

High School

- A 2019 graduate of Westchester High School in Los Angeles, Calif.
- Earned second-team All-Western League honors as a senior after averaging 13.0 points, 6.0 assists and 3.0 rebounds per game.

Trending

Per 40 minutes played this year is averaging 9.4 points, 4.7 rebounds, 2.4 assists and 2.4 steals.

| 2021-22 GAME-BY-GAME STATISTICS | | | | | | | | | | | |
|---------------------------------|-----------|-----|-----|-----|-------|----|----|----|----|----|---|
| Opponent | GS MP | FG | 3FG | FT | O-D-R | PF | TP | Α | TO | S | В |
| UC RIVERSIDE | DNP | | | | | | | | | | |
| at Brigham Young | DNP | | | | | | | | | | |
| ARIZONA STATE | DNP | | | | | | | | | | |
| UT ARLINGTON | DNP | | | | | | | | | | |
| vs. Georgetown | 11 | 0-1 | 0-0 | 0-0 | 0-0-0 | 0 | 0 | 0 | 0 | 0 | 0 |
| vs. Southern California | DNP | | | | | | | | | | |
| LONG BEACH STATE | 3 | 0-1 | 0-0 | 0-0 | 0-0-0 | 0 | 0 | 0 | 0 | 0 | 0 |
| at Michigan | DNP | | | | | | | | | | |
| CAL STATE FULLERTON | DNP | | | | | | | | | | |
| vs. Saint Mary's | DNT | | | | | | | | | | |
| UC SAN DIEGO | 2 | 0-0 | 0-0 | 0-0 | 0-0-0 | 0 | 0 | 0 | 0 | 0 | 0 |
| SAN DIEGO CHRISTIAN | Canceled | | | | | | | | | | |
| at UNLV | 2 | 0-0 | 0-0 | 0-0 | 0-0-0 | 0 | 0 | 0 | 1_ | 0 | 0 |
| COLORADO STATE | 2 | 0-0 | 0-0 | 0-0 | 0-1-1 | 0 | 0 | 0 | 0 | 0 | 0 |
| at New Mexico | Postponed | | | | | | | | | | |
| BOISE STATE | DNP | | | | | | | | | | |
| UNLV | 2 | 1-1 | 0-0 | 0-0 | 1-0-1 | 0 | 2 | 0 | 0 | 1_ | 0 |
| at Utah State | DNP | | | | | | | _ | | | _ |
| NEW MEXICO | 3 | 1-1 | 0-0 | 0-0 | 0-0-0 | 0 | 2 | _1 | 0 | 0 | 0 |
| at Colorado State | DNP | | | | | | | | | | |
| NEVADA | DNP | | | | | | | | | | |
| at San Jose State | DNP | | | | | | | | | | |
| AIR FORCE | DNP | | | | | | | | | | |
| UTAH STATE | DNP | | | | | | | | | | |
| at Fresno State | DNP | | | | | | | | | | |
| at Boise State | DNP | | | | | | | _ | | _ | _ |
| SAN JOSE STATE | 2 | 0-0 | 0-0 | 0-0 | 0-0-0 | 0 | 00 | 0 | 0 | 0 | 0 |
| at Wyoming | DNP | | | | | | | | | | |
| FRESNO STATE | DNP | | | | | | | | | | |
| at Nevada | DNP | | | | | | | | | | |
| | | | | | | | | | | | |

2021 22 CAME DV CAME CTATICTICS

MISCELLANEOUS STATS/SAN DIEGO STATE RECORD 2020-21 Season Caree <u>Category</u> <u>Double-Figure Scoring</u> SDSU W/L Games SDSU W/I Games 0-0 0-0 15-Point Games 0-0 0-0 Led SDSU in Scoring 0-0 0-0 Led SDSU in Rebounding 0-0 0-0 Led SDSU in Assists 0-0 0-0 **Multiple Three-Pointers** 0-0 0-0 One Turnover or Less 8-0 **Consecutive Games** Current Long Consecutive Games Played Without Fouling Out 26* 26 Scoring A Point 2* At Least One Three-Pointer 26* One Turnover or Less

BARNETT CAREER STATISTICS

| PANI | TELL O | ANLLN JIF | 11121162 | | | | | | | | | | | | | | | | |
|-------|--------|-----------|----------|------|--------|------|--------|------|----|----|-----|------|------|----|----|----|----|-----|------|
| Year | G-GS | MinAvg. | FG-FGA | Pct. | 3P-3PA | Pct. | FT-FTA | Pct. | OR | DR | Reb | Avg. | PF-D | AT | TO | BS | ST | Pts | Avg. |
| 19-20 | 10-0 | 16-1.6 | 1-6 | .167 | 0-1 | .000 | 1-2 | .500 | 0 | 0 | 0 | 0.0 | 5-0 | 2 | 2 | 0 | 1 | 3 | 0.3 |
| 20-21 | 8-0 | 17-2.1 | 2-3 | .667 | 0-0 | .000 | 0-0 | .000 | 0 | 2 | 2 | 0.3 | 1-0 | 4 | 3 | 0 | 3 | 4 | 0.5 |
| 21-22 | 8-0 | 18-2.3 | 2-4 | .500 | 0-0 | .000 | 0-0 | .000 | 1 | 1 | 2 | 0.3 | 0-0 | 1 | 1 | 0 | 1 | 4 | 0.5 |
| TOTAL | 26-0 | 51-2.0 | 5-13 | .385 | 0-1 | .000 | 1-2 | .500 | 1 | 3 | 4 | 0.2 | 6-0 | 7 | 6 | 0 | 5 | 11 | 0.4 |

Points

Season 9 vs. Air Force (2/12/22)
Career 25 at Pepperdine (1/25/20)*

Rebounds

Season 7 vs. Fresno State (3/3/22) Career 11 vs. Santa Clara (2/15/18)*

<u>Assists</u>

Season 1 at Utah State (1/26/22)
Career 2 vs. Pacific (1/16/20)*
2 vs. Grambling (12/15/18)*

Field Goals

Season 4 vs. Georgetown (11/25/21)
Career 9 at Pepperdine (1/25/20)*
9 vs. Maine (11/16/19)*

Field Goals Attempted

Season 7 vs. Georgetown (11/25/21) Career 12 at Pepperdine (1/25/20)*

Three-Point Field Goals

Season Career

1 at San Francisco (2/27/20)* 1 at Pepperdine (1/25/20)* 1 vs. Pepperdine (2/1/18)*

Three-Point FG Attempted

Season 1 at Wyoming (2/28/22)
1 vs. UC Riverside (11/9/21)
Career 1 at Wyoming (2/28/22)
1 vs. UC Riverside (11/9/21)
1 vs. Santa Clara (3/5/20)*
1 at San Francisco (2/27/20)*
1 at Pepperdine (1/25/20)*
1 vs. Pepperdine (2/1/18)*
1 at San Diego (1/18/18)*
1 vs. Oklahoma (11/24/17)*
1 vs. Walla Walla (11/14/17)*

Free Throws

Season 3 vs. Fresno State (3/3/22) 3 vs. Air Force (2/12/22) 3 vs. New Mexico (1/31/22) Career 6 at Pepperdine (1/25/20)* 6 at San Diego (2/21/19)*

Free Throws Attempted

Season 8 vs. Fresno State (3/3/22) Career 12 vs. Florida A&M (12/16/19)*

Steals

Season 1 vs. Utah State (2/15/22) 1 at Utah State (1/26/22) Career 4 vs. Ball State (12/25/19)*

Blocked Shots

Season 111x; last vs. Fresno State (3/3/22)
Career 4 at Saint Mary's (1/30/20)*
4 at Santa Clara (1/6/18)*

Minutes Played

Season 22:23 vs. Fresno State (3/3/22) Career 38 at Santa Clara (1/6/18)*

* - at Portland

22 • TAHIROU DIABATE

FORWARD • 6-9 • 225 • SENIOR - TR (tuh-HERO DEE-uh-BOT-aye)
BAMAKO, MALI (TEIKYO NAGAOKA HIGH (NIIGATA, JAPAN)/PORTLAND)

Quick Hits

- A transfer who is immediately available and has one year of eligibility remaining.
- Opted out of the 2020-21 season.
- Has appeared in the scoring column in 100-of-111 career games & 67 of the last 73 games in which he has competed
- Speaks five languages: Bambara (native language of Mali), English, French, Spanish and Japanese.

Season Highlights

- Made his Aztec debut vs. UC Riverside (11/9) with a block, two boards and one point.
- Versus Georgetown (11/25), had his best outing as an Aztec with 8 pts (4-of-7 FG) & 3 rebs (2 on the offensive glass) in 11 mins.
- Grabbed a season-high four rebounds vs. Long Beach State (11/30).
- Equaled his season-best with four rebounds at UNLV (1/1).
- Played a season-high 11:21 vs. UNLV (1/24) where he also grabbed a season-best 5 boards.
- Set a season-high playing 11:23 at Utah State (1/26) where he also established season-highs in steals and equaled a season-best in blocks.
- Played a season-high 15:03 vs. New Mexico (1/31).
- Snatched season-best of five offensive and seven boards overall against Fresno State (3/3) where
 he also recorded a season-high 22:23 of floor time.

As A Senior at Portland (2020-21 Season)

Did not compete.

As A Junior at Portland (2019-20 Season)

WCC Rankings: No. 7 in offensive rebounds, No. 8 in blocks, No. 17 in rebounds

- A starter in all 31 games in which he appeared.
- Shot .500+ in 23 games, including a streak of 15 games from: at San Jose State (11/10)-to-vs. San Francisco (1/4).
- Led the team in offensive boards and ranked No. 2 in FG%, blocks, rebounds, defensive boards, FTA, FTM & FGM.

As A Sophomore at Portland (2018-19 Season)

WCC Rankings: No. 13 in blocks

- Led the team with a .544 FG% and ranked No. 2 in offensive rebounds & blocks.
- Ranked in the top-5 on the squad in steals, rebounds, points, FGA, FGM, FTM.

As A Freshman at Portland (2017-18 Season)

WCC Rankings: No. T-11 in blocks

- Made his collegiate debut vs. Portland State (11/11).
- Reached double-figure scoring eight times, including a season-high 19 points vs. Pepperdine (2/1).

Trending

- Per 40 minutes played this season is averaging 10.4 points, 11.5 rebounds and 2.4 blocks.
- In 19 career games against Mountain West opposition, four of which came while he was at Portland, shoots 47.7 percent (21-of-44 FG) and averages 2.9 points and 2.8 rebounds.
- In two career games against Fresno State is 2-0 and averages 2.5 points, 3.5 rebounds with one block
- In two career games against San Diego State is 2-0 and averages 7.0 points, 3.0 rebounds with one block.
- One of four active 6-9 or taller players who began their collegiate career in 2017-18 to have a career field goal percentage of at least .538, 3-point percentage of at least .333 and a minimum of 437 rebounds.
- In 42 career true road games, is shooting .513 (115-of-224) and averages 6.7 points & 3.9 rebounds with 29 blocked shots.
- In games in which he has at least one block, averages 7.0 points, 4.4 boards, and 1.5 swats.
- Did not play from Dec. 4 (at Michigan) to Dec. 17 (vs. Saint Mary's), a span of three games. It's the first time in his collegiate career that he had missed consecutive games.

| | 2021-22 G | AMI | E-BY- | GAN | NE STA | TIST | ICS | | | | |
|-------------------------|-----------|-----|-------|-----|--------|------|-----|-----|-----|----|----|
| Opponent | GS MP | FG | 3FG | FT | O-D-R | PF | TP | Α | TO | s | В |
| UC RIVERSIDE | 10 | 0-1 | 0-1 | 1-2 | 0-2-2 | 1 | 1 | 0 | 0 | 0 | 1 |
| at Brigham Young | 10 | 0-1 | 0-0 | 1-2 | 0-3-3 | _1_ | _1_ | 0 | 0 | 0 | 0 |
| ARIZONA STATE | 4 | 0-2 | 0-0 | 0-0 | 0-0-0 | _1_ | 0 | 0 | 0 | 0 | 0 |
| UT ARLINGTON | DNP | | | | | | | | | | |
| vs. Georgetown | 11 | 4-7 | 0-0 | 0-0 | 2-1-3 | 2 | 8 | 0 | _1_ | 0 | 0 |
| vs. Southern California | 3 | 0-0 | 0-0 | 0-0 | 0-1-1 | 1 | 0 | 0 | _1_ | 0 | 0 |
| LONG BEACH STATE | 10 | 1-4 | 0-0 | 1-2 | 2-2-4 | _1_ | 3 | 0 | 0 | 0 | _1 |
| at Michigan | INJ | | | | | | | | | | |
| CAL STATE FULLERTON | INJ | | | | | | | | | | |
| vs. Saint Mary's | DNP | | | | | | | | | | |
| UC SAN DIEGO | 5 | 1-1 | 0-0 | 0-0 | 1-0-1 | 0 | 2 | 0 | 0 | 0 | 1 |
| SAN DIEGO CHRISTIAN | Canceled | | | | | | | | | | |
| at UNLV | 5 | 0-4 | 0-0 | 0-0 | 2-2-4 | 0 | 0 | 0 | 0 | 0 | 0 |
| COLORADO STATE | 8 | 0-0 | 0-0 | 0-0 | 0-2-2 | 4 | 0 | 0 | 0 | 0 | _1 |
| at New Mexico | Postponed | | | | | | | | | | |
| BOISE STATE | 5 | 1-1 | 0-0 | 0-0 | 0-1-1 | 0 | 2 | 0 | 0 | 0 | 1 |
| UNLV | 11 | 1-1 | 0-0 | 0-0 | 1-4-5 | 4 | 2 | 0 | 0 | 0 | _1 |
| at Utah State | 11 | 1-2 | 0-0 | 0-0 | 0-2-2 | 2 | 2 | _1_ | _1_ | 1_ | 0 |
| NEW MEXICO | 15 | 1-3 | 0-0 | 3-4 | 0-3-3 | 4 | 5 | 0 | 0 | 0 | _1 |
| at Colorado State | 9 | 2-6 | 0-0 | 0-0 | 3-1-4 | 3 | 4 | 0 | 1 | 0 | 0 |
| NEVADA | 6 | 1-3 | 0-0 | 0-0 | 1-0-1 | 2 | 2 | 0 | 1 | 0 | 1 |
| at San Jose State | DNT | | | | | | | | | | |
| AIR FORCE | 9 | 3-3 | 0-0 | 3-4 | 1-4-5 | 2 | 9 | 0 | _1_ | 0 | _1 |
| <u>utah state</u> | 6 | 0-2 | 0-0 | 0-0 | 0-1-1 | _1_ | 0 | 0 | 0 | 1 | 0 |
| at Fresno State | 8 | 0-1 | 0-0 | 0-0 | 0-0-0 | 2 | 0 | 0 | 0 | 0 | 0 |
| at Boise State | 4 | 0-0 | 0-0 | 0-0 | 0-1-1 | 1 | 0 | 0 | 0 | 0 | 0 |
| SAN JOSE STATE | DNP | | | | | | | | | | |
| at Wyoming | 9 | 1-2 | 0-1 | 0-2 | 0-1-1 | _1_ | 2 | 0 | 0 | 0 | _1 |
| FRESNO STATE | 22 | 1-3 | 0-0 | 3-8 | 5-2-7 | 4 | 5 | 0 | 2 | 0 | _1 |
| at Nevada | 5 | 0-0 | 0-0 | 0-0 | 1-1-2 | 0 | 0 | 0 | 1 | 0 | 0 |
| | | | | | | | | | | | |

MISCELLANEOUS STATS/PORTLAND & SAN DIEGO STATE RECORD

| 2021- | 22 Season | | Career | |
|------------------------|-----------|----------|--------|---------------|
| Category | Games | SDSU W/L | Games | SDSU & UP W/L |
| Double-Figure Scoring | 0 | 0-0 | 26 | 7-19 |
| 15-Point Games | 0 | 0-0 | 7 | 2-5 |
| | | | | |
| Led SDSU in Scoring | 0 | 0-0 | 8 | 1-7 |
| Led SDSU in Rebounding | 0 | 0-0 | 20 | 4-16 |
| Led SDSU in Assists | 0 | 0-1 | 1 | 0-1 |
| | | | | |
| One Turnover or Less | 21 | 15-6 | 70 | 33-37 |
| | | | | |

| Consecutive Games | Current | Long |
|--------------------------|---------|------|
| Consecutive Games Played | 3 | 74 |
| Without Fouling Out | 22 | 28 |
| Scoring A Point | - | 35 |
| One Turnover or Less | 1 | 20* |

^{* -} Denotes an active streat

| DIAB | <u>ate ca</u> | REER STAT | <u> </u> | | | | | | | | | | | | | | | * - at Po | rtland_ |
|--------|---------------|------------|----------|------|--------|------|---------|------|-----|-----|-----|------|-------|----|-----|------|----|-----------|---------|
| Year | G-GS | MinAvg. | FG-FGA | Pct. | 3P-3PA | Pct. | FT-FTA | Pct. | OR | DR | Reb | Avg. | PF-D | ΑT | TO | BS | ST | Pts | Avg. |
| 17-18* | 30-22 | 593-19.8 | 80-142 | .563 | 1-4 | .250 | 30-57 | .526 | 43 | 82 | 125 | 4.2 | 73-2 | 4 | 34 | 24 | 19 | 191 | 6.4 |
| 18-19* | 32-17 | 443-13.8 | 74-136 | .544 | 0-0 | .000 | 33-65 | .508 | 32 | 70 | 102 | 3.2 | 85-2 | 4 | 45 | 24 | 17 | 181 | 5.7 |
| 19-20* | 31-31 | 635-20.5 | 118-214 | .551 | 2-3 | .667 | 61-107 | .570 | 55 | 102 | 157 | 5.1 | 93-5 | 13 | 62 | 25 | 19 | 299 | 9.6 |
| 21-22 | 22-0 | 186-8.5 | 18-47 | .383 | 0-2 | .000 | 12-24 | .500 | 19 | 34 | 53 | 2.4 | 37-0 | 1 | 9 | - 11 | 2 | 48 | 2.2 |
| TOTAL | 115-70 | 1,855-16.2 | 290-539 | .538 | 3-9 | .333 | 136-253 | .538 | 149 | 288 | 437 | 3.8 | 288-9 | 22 | 150 | 84 | 57 | 719 | 6.3 |

SFASON/CARFFR HIGHS

9 vs. UT Arlington (11/20/21) Season 12 vs. San Jose State (2/8/21)

Rebounds

8 at San Jose State (2/9/22) 8 at San Jose State (2/9/22) 8 vs. Catholic University (12/12/17)*

Assists

2 vs. Utah State (2/15/22) 2 at San Jose State (2/9/22) 3 vs. UC Irvine (11/27/20) Career

Field Goals

3 at Boise State (2/22/22) 3 at Fresno State (2/19/22) 3 at San Jose State (2-9-22) 3 vs. Nevada (2/6/22) 5 vs. Pepperdine (12/6/20)

Field Goals Attempted

5 vs. Cal State Fullerton (12/8/21) 7 at Utah State (1/16/21)

Three-Point Field Goals

1 at Boise State (2/22/22) 1 at Fresno State (2/19/22) 1 vs. New Mexico (1/31/22) 1 vs. UNLV (1/24/22) 1 vs. Saint Mary's (12/17/21) 1 vs. Cal State Fullerton (12/8/21) 1 vs. Arizona State (11/18/21) 1 vs. UC Riverside (11/9/21)

1-19x; last: at Boise State (2/22/22)

Three-Point FG Attempted

Career

3 vs. Cal State Fullerton (12/8/21) 3 vs. Georgetown (11/25/21) 3 vs. UC Riverside (11/9/21) 3 vs. Cal State Fullerton (12/8/21) Career 3 vs. Georgetown (11/25/21) 3 vs. UC Riverside (11/9/21) 3 vs. Boise State (2/25/21) 3 at Utah State (1/14/21) 3 vs. UC Irvine (11/27/20)

Free Throws

5 vs. UT Arlington (11/20/21) Season 8 vs. San Jose State (2/8/21) Career

Free Throws Attempted

6 vs. UT Arlington (11/20/21) Season Career 10 vs. San Jose State (2/8/21)

Steals 1 at Wyoming (2/28/22) Season 1 vs. San Jose State (2/25/22) 1 vs. Utah State (2/15/22)

> 1 at San Jose State (2/9/22) 1 vs. Boise State (1/22/22) 1 vs. Saint Mary's (12/17/21)

1 vs. Cal State Fullerton (12/8/21) Career 3 vs. Pepperdine (12/6/20)

Blocked Shots

3 vs. UC Riverside (11/9/21) 3 vs. UC Riverside (11/9/21)

Minutes Played

29:20 vs. Cal State Fullerton (12/8/21) 29:20 vs. Cal State Fullerton (12/8/21)

*-at Maryland

23 • JOSHUA TOMAIC

FORWARD • 6-9 • 230 • SENIOR - 1L LANZAROTE, CANARY ISLANDS, SPAIN (CANARIAS ACADEMY/MARYLAND)

2020-21 - Mountain West Scholar-Athlete, Academic All-Mountain West, Aztec Scholar-Athlete

Quick Hits

- Is reported to be the first Canarian to compete for an NCAA collegiate basketball program.
- Speaks Spanish, English, German and Croatian.
- Has a 7-1 wing span and can play with his back to the basket, step out and hit from long range as well as run the floor.
- In his first 28 games at SDSU had 128 pts. versus 83 total points in 62 appearances in his three seasons at Maryland and, through his first 24 games as an Aztec had more than doubled his highest single-season point total (57 pts as a freshman in 26 games).

Season Highlights

- Set a career-high with three blocks in the season opener vs. UC Riverside (11/9).
- Was 5-of-6 from the line, scored 9 points and grabbed 4 boards, all season-bests vs. UT Arlington
- Logged a career-high 29:20 vs. Cal State Fullerton (12/8).
- Scored seven points in nine minutes vs. UNLV (1/24) where he was 2-of-4 from the floor, had a 3-pointer and was 2-of-2 from the charity stripe.
- Against New Mexico (1/31), had his third game of the year with multiple blocks 2 vs. the Lobos.
- Had arguably his best game of the year vs. Nevada (2/6) with 8 points, 5 boards and a block and shots .750 (3-of-4) FG.
- At San Jose State (2/9) equaled his career-high with 8 rebounds.
- Was 3-of-3 at Fresno State (2/19), his best percentage shooting game of the season.

As a Senior (2020-21 Season)

- Made Aztec debut vs. No. 22/21 UCLA (11/25) & in 15 minutes grabbed 3 rebs, had one assist and one steal along with 9 pts.
- Set a career-best with 12 points vs. San Jose State (2/8), including going 8-of-10 from the line and equaled his season-high with 7 rebounds.
- .505 FG percentage ranked No. 2 on the team among those with at least double-digit FG attempts.

As a Junior at Maryland (2019-20 Season)

- Appeared in 16 games, all off the bench.
- Shot .727 (8-of-11) from the floor.
- Scored eight of his 18 points on the season (44.4 percent) in the final three games of the year.
- Played a key role in helping Maryland win a share of the 2020 Big Ten RS championship.

As A Sophomore at Maryland (2018-19 Season)

- Appeared in 21 games with one starting assignment, vs. Radford.
- Grabbed a season-high five boards vs. North Carolina A&T, which included a season-best two on the offensive glass.

As A Redshirt Freshman at Maryland (2017-18 Season)

- Appeared in 26 games with one start coming at Indiana.
- Totaled four games with five or more rebounds, including a career-best eight vs. Catholic University.
- In three games, vs. Catholic University, Iowa and Wisconsin, ripped down a season and career-high three offensive rebounds.

As A Freshman at Maryland (2016-17 Season)

- Utilized his redshirt season.
- Represented Spain in the 2017 FIBA Americas U19 Championships in Cairo, Egypt.

- In his last 11 games is averaging 4.0 points on 16-of-23 FG (.696), 2-of-3 from distance and 6-of-7 FT (.857), with 3.0 rebounds and 0.4 blocks.
- This season, per 40 minutes, averages 9.4 points, 6.7 rebounds, 1.4 blocks and 1.3 assists.
- In four games vs. Fresno State (4-0), averages 3.3 points, 2.3 rebounds with three blocks.
- In four games against San Jose State (4-0), averages 7.0 points (9-of-14, .643 10-12 FT, .833) and 5.5 rebounds.
- When he has multiple blocks in his career, the team is undefeated (8-0), and shoots .563 from the field, averages 2.1 blocks.
- In games in which he has grabbed a minimum of 4 rebounds, his team is 20-4 & he is averaging 6.0 points on 50-of-78 shooting (.641) in those contests & 5.2 boards.

| | 2021-22 | GAM | E-BY- | GAN | AE STA | TIST | ICS | | | | |
|-------------------------|----------|-----|-------|-----|--------|------|-----|----|-----|---|----|
| Opponent | GS MP | FG | 3FG | FT | O-D-R | PF | TP | Α | TO | s | В |
| UC RIVERSIDE | 18 | 1-3 | 1-3 | 1-2 | 0-1-1 | 1 | 4 | 1 | 1 | 0 | 3 |
| at Brigham Young | 15 | 0-1 | 0-1 | 0-0 | 0-3-3 | 0 | 0 | 0 | 0 | 0 | 0 |
| ARIZONA STATE | 11 | 1-2 | 1-1 | 0-0 | 1-0-1 | 1 | 3 | 0 | 1 | 0 | 0 |
| UT ARLINGTON | 22 | 2-2 | 0-0 | 5-6 | 3-1-4 | 2 | 9 | 0 | 3 | 0 | 0 |
| vs. Georgetown | 10 | 0-3 | 0-3 | 0-0 | 0-1-1 | 0 | 0 | 0 | 0 | 0 | _1 |
| vs. Southern California | 8 | 0-3 | 0-1 | 0-0 | 0-0-0 | _1_ | 0 | 1 | 0 | 0 | 0 |
| LONG BEACH STATE | 17 | 0-1 | 0-1 | 0-0 | 1-0-1 | 2 | 0 | 0 | 0 | 0 | 2 |
| at Michigan | 16 | 1-2 | 0-0 | 0-1 | 1-1-2 | 1 | 2 | 1 | 1 | 0 | _1 |
| CAL STATE FULLERTON | 29 | 2-5 | 1-3 | 0-2 | 2-2-4 | 1 | 5 | 1 | 1 | 1 | 0 |
| vs. Saint Mary's | 8 | 1-1 | 1-1 | 0-0 | 0-0-0 | 3 | 3 | 0 | 1 | 1 | 0 |
| UC SAN DIEGO | 12 | 1-1 | 0-0 | 0-0 | 1-2-3 | 0 | 2 | 1 | 0 | 0 | 0 |
| SAN DIEGO CHRISTIAN | Canceled | | | | | | | | | | |
| at UNLV | 8 | 0-0 | 0-0 | 0-0 | 0-0-0 | 2 | 0 | 0 | 0 | 0 | 0 |
| COLORADO STATE | INJ | | | | | | | | | | |
| at New Mexico | Postpone | | | | | | | | | | |
| BOISE STATE | 6 | 0-2 | 0-1 | 0-0 | 1-0-1 | _1_ | 0 | 0 | 0 | 1 | 0 |
| UNLV | 9 | 2-4 | 1-2 | 2-2 | 1-2-3 | 0 | 7 | _1 | _1_ | 0 | 0 |
| at Utah State | 6 | 0-0 | 0-0 | 0-0 | 0-0-0 | 1 | 0 | 0 | 2 | 0 | 0 |
| NEW MEXICO | 14 | 1-3 | 1-2 | 2-2 | 0-2-2 | 2 | 5 | 1 | 0 | 0 | 2 |
| at Colorado State | 7 | 0-3 | 0-1 | 0-0 | 0-1-1 | 0 | 0 | 0 | _1_ | 0 | 0 |
| NEVADA | 21 | 3-4 | 0-0 | 2-3 | 2-3-5 | 0 | 8 | 0 | 0 | 0 | _1 |
| at San Jose State | 17 | 3-4 | 0-0 | 2-2 | 2-6-8 | 4 | 8 | 2 | _1_ | 0 | _1 |
| AIR FORCE | 9 | 2-3 | 0-0 | 0-0 | 0-2-2 | 1 | 4 | 0 | 2 | 0 | 0 |
| UTAH STATE | 5 | 1-1 | 0-0 | 0-0 | 1-0-1 | 1 | 2 | 2 | _1_ | 1 | _1 |
| at Fresno State | 12 | 3-3 | 1-1 | 0-0 | 1-1-2 | 2 | 7 | 0 | 2 | 0 | 0 |
| at Boise State | 13 | 3-3 | 1-1 | 0-0 | 2-0-2 | 3 | 7 | 0 | 3 | 0 | 0 |
| SAN JOSE STATE | 14 | 1-2 | 0-0 | 0-0 | 0-1-1 | 2 | 2 | 0 | 1 | 1 | 0 |
| at Wyoming | 5 | 0-0 | 0-0 | 0-0 | 0-0-0 | 3 | 0 | 0 | 0 | 1 | 0 |
| FRESNO STATE | 11 | 0-2 | 0-1 | 0-0 | 0-3-3 | 0 | 0 | 0 | 1 | 0 | 0 |
| at Nevada | 17 | 0-1 | 0-0 | 2-2 | 1-5-6 | 5 | 2 | 0 | 0 | 0 | 0 |
| | | | | | | | | | | | |

(toe-MY-itch)

MISCELLANEOUS STATS/MARYLAND & SAN DIEGO STATE RECORD

| 2021- | ·22 Season | | Career | |
|------------------------|------------|----------|--------|---------------|
| Category | Games | SDSU W/L | Games | UM & SDSU W/L |
| Double-Figure Scoring | 0 | 0-0 | 3 | 2-1 |
| 15+ Point Games | 0 | 0-0 | 0 | 0-0 |
| | | | | |
| Led SDSU in Scoring | 0 | 0-0 | 0 | 0-0 |
| Led SDSU in Rebounding | 2 | 2-0 | 5 | 5-0 |
| Led SDSU in Assists | 0 | 0-0 | 1 | 1-0 |
| | | | | |
| 10+ Rebound Games | 0 | 0-0 | 0 | 0-0 |

| Consecutive Games | Current | Long |
|--------------------------|---------|------|
| Consecutive Games Played | 15 | 43 |
| Without Fouling Out | - | 75 |
| Scoring A Point | 1 | 14 |
| Double Figure Scoring | - | 1 |
| With At Least One Assist | - | 4 |
| Consecutive Starts | - | 1 |

^{* -} Denotes an active streak

| TOM | TOMAIC CAREER STATISTICS *-at Mary | | | | | | | | | | | | | | | Maryland | | | |
|--------|-------------------------------------|-----------|---------|------|--------|------|--------|------|----|-----|-----|------|-------|----|----|----------|----|-----|------|
| Year | G-GS | MinAvg. | FG-FGA | Pct. | 3P-3PA | Pct. | FT-FTA | Pct. | OR | DR | Reb | Avg. | PF-D | AT | TO | BS | ST | Pts | Avg. |
| 17-18* | 26-1 | 230-8.8 | 20-31 | .645 | 7-15 | .467 | 10-17 | .588 | 17 | 30 | 47 | 1.8 | 21-0 | 8 | 10 | 6 | 0 | 57 | 2.2 |
| 18-19* | 20-1 | 71-3.6 | 4-9 | .444 | 0-1 | .000 | 0-1 | .000 | 5 | 11 | 16 | 0.8 | 10-0 | 0 | 5 | 3 | 0 | 8 | 0.4 |
| 19-20* | 16-0 | 71-4.4 | 8-11 | .727 | 0-2 | .000 | 2-4 | .500 | 4 | 4 | 8 | 0.5 | 12-0 | 0 | 0 | 1 | 0 | 18 | 1.1 |
| 20-21 | 28-1 | 443-15.8 | 49-97 | .505 | 5-23 | .217 | 25-36 | .694 | 40 | 53 | 93 | 3.3 | 74-1 | 17 | 22 | 12 | 17 | 128 | 4.6 |
| 21-22 | 27-0 | 339-12.6 | 28-59 | .475 | 8-23 | .348 | 16-22 | .727 | 20 | 37 | 57 | 2.1 | 39-1 | 11 | 23 | 12 | 6 | 80 | 3.0 |
| TOTAL | 117-3 | 1,156-9.9 | 109-207 | .527 | 20-64 | .313 | 53-80 | .663 | 86 | 135 | 221 | 1.9 | 156-1 | 36 | 60 | 34 | 23 | 291 | 2.5 |

Season 19 vs. UC San Diego (12/22/21) Career 19 vs. UC San Diego (12/22/21)

Rebounds

13 vs. San Jose State (2/25/22) Season 13 vs. Saint Mary's (12/17/21) Career 15 at Arizona State (12/10/20)

<u>Assists</u>

2 vs. Air Force (2/12/22) 2 at Colorado State (2/4/22) 2 vs. Cal State Fullerton (12/8/21) 2 vs. Long Beach State (11/30/21) 2 vs. UC Riverside (11/9/21)

4 vs. San José State (3/2/19)

Field Goals

9 vs. UC San Diego (12/22/21) Season Career 9 vs. UC San Diego (12/22/21)

Field Goals Attempted

14 at UNLV (1/1/22) Season Career 14 at UNLV (1/1/22)

Three-Point Field Goals

1 vs. Arizona State (11/18/21) Season 1 vs. Arizona State (11/18/21)

Three-Point FG Attempted

1 at Fresno State (2/19/22) 1 at Michigan (12/4/21) 1 vs. Long Beach State (11/30/21) 1 vs. Arizona State (11/18/21) 2 at Arizona State (12/10/20) Career

Free Throws

6 at Wyoming (2/28/22) 6 at Brigham Young (11/12/21) 8 vs. Nevada (1/7/21) Caree

Free Throws Attempted

12 at Brigham Young (11/12/21) 10 vs. Nevada (1/7/21) Career

Steals

5 vs. New Mexico (1/31/22) Season 5 vs. New Mexico (1/31/22) Career

Blocked Shots

4 vs. New Mexico (1/31/22) 4 at UNLV (1/1/22) 4 vs. Georgetown (11/25/21) Career 6 vs. Saint Mary's (12/22/20)

Minutes Played

34:12 vs. Utah State (2/15/22) Season 34-12 vs. Iltah State (2/15/22) Career

IN THE SDSU RECORD BOOK

CAREER

Blocked Shots

No. 3 - 159

FRESHMAN

Blocked Shots

No 4 - 39

Rebounds

No. 8 - 187

NATHAN MENSAH

FORWARD • 6-10 • 230 • SENIOR - 3L LABADI, ACCRA, GHANA (FINDLEY PREP (NEV.))

2021-22 - Mountain West Defensive Player of the Year (coaches & media). Mountain West All-Defensive Team (coaches). Third-Team All-Mountain West (media), Honorable Mention All-Mountain West

Rankings (through the games of March 7)

- NCAA No. 37 Blocks (59), No. 38 Blocks per Game (2.1), No. 161 Rebounds per Game (7.0). No. 182 - Offensive Rebounds per Game (2.3). No. 206 - Rebounds (197). No. 233 -Defensive Rebounds per Game (4.8)
- MW No. 1 Blocks (2.11/g), No. 6 Offensive Rebounds (2.25/g), No. 7 Rebounds (7.04/q), No. 9 - Defensive Rebounds (4.79/q)

Quick Hits

- With 11 rebounds vs. Long Beach State (11/30) became the seventh player in the Dutcher/Fisher era (since the start of the 1999-00 season) to score 500 points, grab 500 rebounds and block 100 shots as an Aztec.
- Enters the Mountain West quarterfinal game No. 3 on the program's career blocks list with 159 and is No. 38 among active Division I shot blockers.
- Against Long Beach State grabbed 11 rebounds without scoring a point. He is the only Aztec, since the start of the 1996-97 season, to grab double-digit rebounds in a game but not appear in the scoring column.
- At UNLV (1/1), defensively, according to Synergy Sports, did not allow a point, with his defensive assignment going 0-for-6 from the field in 28:43 of action.

Season Highlights

- Led the team, and equaled his career-high with 18 points at Brigham Young (11/12).
- Was a rebound shy of a double double (10 pts, 9 rebs) vs. Arizona State (11/18).
- In two games in the Paycom Wooden Legacy averaged 6.0 pts, 6.5 rebounds, 3.5 blocks & 1.0 steals in 25 mins per game and shot .455 from the floor.
- Had seven blocks in two games (50 minutes played) in the Paycom Wooden Legacy, an average of 5.6 blocks per 40 minutes played.
- Snatched a then season-best 11 rebounds vs. Long Beach State (11/30).
- Pulled down a season-high 13 boards vs. Saint Mary's (12/17).
- Set a career-best with 19 points vs. UC San Diego (12/22) where he sank a single-game high 9 FGs. MISCELLANEOUS STATS/SAN DIEGO STATE RECORD
- Scored 10 points & grabbed 9 boards vs. Boise State (1/22).
- Established a career-best with 5 steals vs. New Mexico (1/31) and added four blocks.
- Had back-to-back double digit rebounding games (at Boise State 2/22 & vs. San Jose State 2/25).

As A Junior (2020-21 Season)

MW Rankings: 3rd in blocks, 9th in offensive rebounds, 9th in rebounds, 14th in defensive rebounds NCAA Rankings: 64th in blocks, 97th in blocks per game, 170th in rebounds, 251st in offensive rebounds per game, 314th in rebounds per game, 333rd in double doubles

Was one of three players in Div. I to record at least 18 points, 13 rebounds and 6 blocks in a game (vs. Saint Mary's, 12/22) and among them had the best shooting .889 (8-of-9 FGs) & free throw percentage 1.000 (2-of-2).

As A Sophomore (2019-20 Season)

- Due to an injury, was limited to competition in the first 13 games of the season, all starts.
- Despite the limited number of games he played, his 22 blocks would have still ranked ninth in the MW and extrapolated out to 32 games, he would have led the league with 54 blocks.

As A Freshman (2018-19 Season)

MW Rankings: 5th in blocks, 10th in offensive rebounds, 16th in rebounds.

- Made his collegiate debut against Arkansas-Pine Bluff.
- 187 rebounds and a team-leading 39 blocks rank eighth and fourth, respectively, in SDSU's Division I freshman record book.

- One of five players overall, and one of four 6-10 or taller players nationally who in 28 or fewer games has blocked at least 57 shots and has at least one made 3-pointer.
- The only player who stands 6-10 or taller with a game with at least five steals and four blocks (vs. New Mexico, 1/31/22) and since the 1996-97 season is the second Aztec (Matt Watts vs. San Jose State. 2/27/99).
- Had at least one block (50 total) in 24 straight games, snapped at Colorado State (2/4), & has at least one block in 36 of his last 39 contests.
- His 1.53 blocks per game for his career is the fourth highest among Aztecs who have at least 100 rejections and is higher than SDSU Hall of Fame inductee Michael Cage (1.05). Has recorded multiple blocks in 18 of the last 25 games for a total of 55 swats in that time (2.2 blocks per contest).
- Has at least one block in 43-of-54 MW games & has multiple blocks in 24 of those 43, including matching his career-high 4 in a MW game: at UNLY (1/1) & vs. New Mexico (1/31).

MENSAH CARFER STATISTICS

| MILIA | <u>Jaii Cf</u> | ANLLN JI <i>P</i> | | | | | | | | | | | | | | | | | |
|-------|----------------|-------------------|---------|------|--------|------|---------|------|-----|-----|-----|------|-------|----|-----|-----|----|-----|------|
| Year | G-GS | MinAvg. | FG-FGA | Pct. | 3P-3PA | Pct. | FT-FTA | Pct. | OR | DR | Reb | Avg. | PF-D | AT | TO | BS | ST | Pts | Avg. |
| 18-19 | 34-20 | 642-18.9 | 72-133 | .541 | 0-0 | .000 | 46-65 | .708 | 80 | 107 | 187 | 5.5 | 94-4 | 20 | 22 | 39 | 9 | 190 | 5.6 |
| 19-20 | 13-13 | 263-20.2 | 37-60 | .617 | 0-0 | .000 | 16-25 | .640 | 27 | 62 | 89 | 6.8 | 30-0 | 4 | 14 | 22 | 10 | 90 | 6.9 |
| 20-21 | 28-27 | 600-21.4 | 88-152 | .579 | 0-3 | .000 | 51-85 | .600 | 56 | 114 | 170 | 6.1 | 75-2 | 16 | 32 | 39 | 16 | 227 | 8.1 |
| 21-22 | 28-28 | 697-24.9 | 83-173 | .480 | 1-4 | .250 | 39-71 | .549 | 63 | 134 | 197 | 7.0 | 75-2 | 18 | 37 | 59 | 25 | 206 | 7.4 |
| TOTAL | 103-88 | 2,203-21.4 | 280-518 | .541 | 1-7 | .143 | 152-246 | .618 | 226 | 417 | 643 | 6.2 | 274-8 | 58 | 105 | 159 | 60 | 713 | 6.9 |

(MENSE-ah)

2020-21 - Honorable Mention All-Mountain West, Mountain West All-Defensive Team, Dr. Jim Malik Academic Achievement Award. Aztec Scholar-Athlete; 2019-20 - Aztec Scholar-Athlete; 2018-19 - Aztec Scholar-Athlete

2021-22 GAME-RY-GAME STATISTICS

| | ZUZ 1- | ٠۷۷ ر | JAWI | :-DI- | UAN | IE SIA | шы | ıcı | | | | |
|-------------------------|--------|---------|------|-------|------|--------|-----|-----|---|-----|----|----|
| Opponent | GS | MP | FG | 3FG | FT | O-D-R | PF | TP | Α | TO | S | В |
| UC RIVERSIDE | * | 24 | 4-4 | 0-0 | 0-2 | 1-9-10 | 1 | 8 | 2 | -1 | 1 | 2 |
| at Brigham Young | * | 23 | 6-7 | 0-0 | 6-12 | 4-4-8 | 4 | 18 | 0 | 2 | 0 | 1 |
| ARIZONA STATE | * | 30 | 3-5 | 1-1 | 3-4 | 2-7-9 | 2 | 10 | 1 | -1 | 0 | 1 |
| UT ARLINGTON | * | 21 | 3-8 | 0-0 | 3-5 | 2-2-4 | 3 | 9 | 1 | 5 | 0 | 3 |
| vs. Georgetown | * | 23 | 1-5 | 0-0 | 2-2 | 2-4-6 | 2 | 4 | 0 | 2 | 1 | 4 |
| vs. Southern California | * | 27 | 4-6 | 0-0 | 0-3 | 1-6-7 | 2 | 8 | 0 | 0 | 1 | 3 |
| LONG BEACH STATE | * | 22 | 0-3 | 0-1 | 0-0 | 2-9-11 | 4 | 0 | 2 | 2 | 2 | 2 |
| at Michigan | * | 26 | 2-5 | 0-1 | 0-0 | 1-4-5 | 2 | 4 | 0 | 2 | 0 | 2 |
| CAL STATE FULLERTON | * | 32 | 2-5 | 0-0 | 2-4 | 5-4-9 | 1 | 6 | 2 | 4 | 2 | 3 |
| vs. Saint Mary's | * | 30 | 2-10 | 0-0 | 1-2 | 5-8-13 | 3 | 5 | 0 | 2 | 2 | 3 |
| UC SAN DIEGO | * | 26 | 9-12 | 0-0 | 1-2 | 2-7-9 | 1 | 19 | 0 | 0 | 0 | 2 |
| SAN DIEGO CHRISTIAN | Car | nceled | | | | | | | | | | |
| at UNLV | * | 29 | 3-14 | 0-0 | 4-8 | 5-2-7 | 2 | 10 | 1 | _1_ | 0 | 4 |
| COLORADO STATE | * | 23 | 0-2 | 0-0 | 0-0 | 0-3-3 | 4 | 0 | 0 | 1 | 2 | 1 |
| at New Mexico | Pos | stponed | | | | | | | | | | |
| BOISE STATE | * | 33 | 5-11 | 0-0 | 0-1 | 2-7-9 | 2 | 10 | 0 | _1_ | 0 | _1 |
| UNLV | * | 24 | 4-10 | 0-0 | 0-0 | 0-5-5 | 2 | 8 | 1 | _1_ | 0 | 3 |
| at Utah State | * | 19 | 2-3 | 0-0 | 0-0 | 0-4-4 | 4 | 4 | 0 | _1_ | 2 | 2 |
| NEW MEXICO | * | 20 | 1-4 | 0-0 | 3-4 | 1-2-3 | 2 | 5 | 1 | 3 | 5 | 4 |
| at Colorado State | * | 23 | 2-5 | 0-0 | 0-0 | 4-3-7 | 3 | 4 | 2 | 0 | 1 | 0 |
| NEVADA | * | 17 | 1-3 | 0-0 | 2-2 | 1-1-2 | 4 | 4 | 0 | 3 | 0 | _1 |
| at San Jose State | * | 23 | 3-4 | 0-0 | 1-2 | 3-3-6 | 2 | 7 | 0 | 2 | 1_ | _1 |
| AIR FORCE | * | 28 | 6-7 | 0-0 | 2-2 | 4-2-6 | 2 | 14 | 2 | 0 | 1 | 3 |
| UTAH STATE | * | 34 | 4-7 | 0-0 | 0-2 | 3-5-8 | 1 | 8 | 0 | 1 | 1 | 0 |
| at Fresno State | * | 20 | 2-4 | 0-1 | 0-1 | 1-2-3 | 4 | 4 | 0 | 1 | 2 | 3 |
| at Boise State | * | 27 | 6-10 | 0-0 | 1-2 | 3-8-11 | 5 | 13 | 0 | 0 | 1_ | 3 |
| SAN JOSE STATE | * | 25 | 4-6 | 0-0 | 0-2 | 4-9-13 | _1_ | 8 | 1 | 0 | 0 | _1 |
| at Wyoming | * | 27 | 0-2 | 0-0 | 6-6 | 1-8-9 | 3 | 6 | 0 | 0 | 0 | 2 |
| FRESNO STATE | * | 18 | 1-4 | 0-0 | 1-1 | 2-4-6 | 5 | 3 | 1 | 1 | 0 | 2 |
| at Nevada | * | 22 | 3-7 | 0-0 | 1-2 | 2-2-4 | 4 | 7 | 1 | 0 | 0 | 2 |
| | | | | | | | | | | | | |

2021-22 Sonson

| 2021 | ZZ Jeuson | | Cuicei | |
|------------------------|-----------|----------|--------|----------|
| Category | Games | SDSU W/L | Games | SDSU W/L |
| Double-Figure Scoring | 7 | 4-3 | 27 | 22-5 |
| 15-Point Games | 2 | 1-1 | 7 | 6-1 |
| Double-Doubles | 1 | 0-1 | 6 | 5-1 |
| 10-Rebounding Games | 5 | 4-1 | 14 | 13-1 |
| Led SDSU in Scoring | 5 | 2-3 | 8 | 4-4 |
| Led SDSU in Rebounding | 14 | 10-4 | 38 | 29-9 |
| Led SDSU in Assists | 1 | 1-0 | 1 | 1-0 |
| One Turnover or Less | 18 | 13-5 | 74 | 54-20 |

| Consecutive Games | Current | Long |
|--------------------------|---------|------|
| Double-Figure Scoring | - | 4 |
| Double-Figure Rebounding | - | 2 |
| Consecutive Games Played | 56 | 56* |
| Without Fouling Out | 1 | 24 |
| Scoring A Point | 15 | 33 |
| With A Block | 6 | 24 |
| One Turnover or Less | 8 | 15 |

^{* -} Denotes an active streak

Points

Season 10 vs. Colorado State (1/8/22) Career 14 at Air Force (1/22/21)

Rebounds

Season 8 at Colorado State (2/4/22) 8 vs. Colorado State (1/8/22) 8 at UNLV (1/1/22)

8 at Colorado State (2/4/22) 8 vs. Colorado State (1/8/22) 8 at UNLV (1/1/22)

<u>Assists</u>

Career

Season 3 vs. Colorado State (1/8/22)
Career 3 vs. Colorado State (1/8/22)
3 vs. Pepperdine (12/6/20)
3 at UNIV (3/14/19)
3 at Utah State (2/26/19)
3 at Colorado State (2/12/19)

Field Goals

Season 4 vs. Colorado State (1/8/22) 4 at UNLV (1/1/22) 4 vs. Southern California (11/26/21)

Career 5 at Air Force (1/22/21)

Field Goals Attempted

Season 8 vs. Colorado State (1/8/22) 8 at UNLV (1/1/22) Career 9 vs. UCLA (11/25/20) 9 at Brigham Young (11/9/19)

Three-Point Field Goals

| Season | 1 vs. Long Beach State (11/30/21) |
| 1 vs. Southern California (11/26/21) |
| 1 vs. Long Beach State (11/30/21) |
| 1 vs. Southern California (11/26/21) |
| 1 vs. Nevada (11/7/21) |
| 1 vs. Pepperdine (12/6/20) |
| 1 vs. UNLV (1/26/19) |
| 1 vs. New Mexico (1/15/19) |
| 1 vs. Brown (12/29/18) |

Three-Point FG Attempted

Season 2 vs. Long Beach State (11/30/21)
Career 3 vs. Pepperdine (12/6/20)

Free Throws

Season 2 vs. UNLV (1/24/22) 2 vs. Colorado State (1/8/22) Career 4 at Air Force (1/22/21) 4 vs. UC Irvine (11/27/20) 4 vs. Brown (12/29/18)

Free Throws Attempted

Season 4 vs. Boise State (1/22/22) 4 vs. Colorado State (1/8/22) Career 8 vs. UC Irvine (11/27/20)

<u>Steals</u>

Season 4 at UNLV (1/1/22) Career 4 at UNLV (1/1/22) 4 at Colorado State (2/12/19)

Blocked Shots

Season 2 at Wyoming (2/28/22) 2 vs. Colorado State (1/8/22) Career 2 - 8x; last: at Wyoming (2/28/22)

Minutes Played

Season 26:23 vs. Colorado State (1/8/22) Career 26:23 vs. Colorado State (1/8/22)



33 • AGUEK AROP

FORWARD ● 6-6 ● 220 ● SENIOR - 3L OMAHA, NEB. (OMAHA SOUTH HIGH) (ah-GWUK ah-ROPE)

Rankings (through the games of March 7)

MW - No. 10 - Offensive Rebounds (1.57/g)

Quick Hits

- Only Aztec in the previous two years (2019-20 & 2020-21) to grab more offensive than defensive rebounds (56 offensive, 40 defensive).
- Grabbed 56 offensive rebounds in 496 minutes in the last two seasons, an average of 4.5 offensive boards per 40 minutes played.
- For his career, has offensive (123) and defensive rebounds (127).
- Named the 2016 Nebraska Gatorade Player of the Year after leading Omaha South Prep to a Class
 A state title and a 28-1 record as a junior in high school.

Season Highlights

- Made his season debut at Brigham Young (11/12) where he was 2-of-2 from the field (4 pts), grabbed three boards, had two steals and an assist.
- In the Paycom Wooden Legacy averaged 6.5 pts. 4.5 rebs. & 1.5 steals in 17.5 minutes & shot .600 from the floor, incl. his first 3-pointer in the last 15 appearances.
- Played a season-high 22:06 at UNLV (1/1), grabbed a career-high 8 rebs & matched a career-high 4 steals.

As a Junior in 2020-21

- Limited to 20 games, including earning his first seven career starts.
- In 9-of-20 games, totaled more offensive than defensive boards, including a season and career-high five offensive boards vs. San Jose State (2/8).
- For the second consecutive season grabbed more offensive (30) than defensive rebounds (16).
- Scored a career-high 14 points at Air Force (1/22) where he went 5-of-5 from the floor and 4-of-6 from the line

As a Sophomore in 2019-20

- Due to injury was limited to 22 games, all off the bench.
- From the floor shot 50.0 percent (32-of-64).
- The only Aztec to record more offensive rebounds (26) than defensive boards (24).
- In 11-of-22 games he had either more offensive than defensive rebounds or the two stats were
 equal.
- In the final six games of the season went 12-of-17 (70.6 percent) from the floor with 12 rebounds, seven on the offensive alass, four blocks and three steals in 12.4 minutes per game.

As a Freshman in 2018-19

- Made his collegiate debut in the opener vs. Arkansas Pine-Bluff grabbing 2 boards in nine minutes.
- Had at least one offensive rebound in 10-of-11 games to finish the season.
- Had 83 rebounds in just 453 minutes during the season (7.3 rebounds per 40 minutes).

Trendin

- In 13 MW games this year, is averaging 3.2 points, 3.6 rebounds, 0.9 steals, 0.7 assists & 0.5 blocks in 14.9 minutes per game.
- In his last 18 games has gone 23-of-53 (.434) from the field, has grabbed 63 rebounds (3.5/g), 28 on the offensive glass, and totaled 18 steals.
- In 55-of-94 career games, his defensive boards are fewer than or equal to his offensive rebounds.
- When he totals more offensive than defensive boards in a game (29 times), SDSU is 24-5 and in games where his offensive rebounds are greater than or equal his defensive numbers (55 times) SDSU is 44-11.
- Per 40 minutes played this year, is averaging 9.4 points, 9.9 rebounds, 2.9 steals & 1.5 assists.

| | 2021-22 G | AML | E-BY- | GAN | NE STA | IISI | ICS | | | | |
|-------------------------|-----------|-----|-------|-----|--------|------|-----|---|----|---|----|
| Opponent | GS MP | FG | 3FG | FT | O-D-R | PF | TP | Α | TO | s | В |
| UC RIVERSIDE | DNP | | | | | | | | | | |
| at Brigham Young | 13 | 2-2 | 0-0 | 0-0 | 1-2-3 | 3 | 4 | 1 | 0 | 2 | 0 |
| ARIZONA STATE | 6 | 0-1 | 0-1 | 0-0 | 2-0-2 | 0 | 0 | 0 | 2 | 0 | 0 |
| UT ARLINGTON | DNP | | | | | | | | | | _ |
| vs. Georgetown | 14 | 2-3 | 0-0 | 0-3 | 2-1-3 | 0 | 4 | 0 | 1 | 1 | 0 |
| vs. Southern California | 21 | 4-7 | 1-1 | 0-0 | 3-3-6 | 4 | 9 | 0 | 0 | 2 | 0 |
| LONG BEACH STATE | 10 | 1-3 | 1-2 | 0-0 | 1-0-1 | 1 | 3 | 0 | 0 | 0 | 0 |
| at Michigan | 11 | 0-1 | 0-0 | 0-0 | 1-3-4 | 0 | 0 | 0 | 1 | 0 | 0 |
| CAL STATE FULLERTON | INJ | | | | | | | | | | _ |
| vs. Saint Mary's | 11 | 1-5 | 0-0 | 1-2 | 3-2-5 | 1 | 3 | 1 | 2 | 2 | 0 |
| UC SAN DIEGO | 7 | 1-2 | 0-0 | 1-1 | 0-0-0 | 2 | 3 | 0 | 1 | 2 | 0 |
| SAN DIEGO CHRISTIAN | Canceled | | | | | | | | | | _ |
| at UNLV | 22 | 4-8 | 0-1 | 1-3 | 2-6-8 | 3 | 9 | 0 | 1 | 4 | 0 |
| COLORADO STATE | 26 | 4-8 | 0-1 | 2-4 | 5-3-8 | 2 | 10 | 3 | 2 | 1 | 2 |
| at New Mexico | Postponed | | | | | | | | | | |
| BOISE STATE | 22 | 0-1 | 0-1 | 1-4 | 1-1-2 | 4 | _1_ | 2 | 0 | 3 | 0 |
| UNLV | 10 | 0-0 | 0-0 | 2-2 | 1-2-3 | 0 | 2 | 1 | 1 | 0 | 0 |
| at Utah State | 8 | 0-0 | 0-0 | 0-0 | 0-0-0 | 1 | 0 | 0 | 0 | 0 | 0 |
| NEW MEXICO | INJ | | | | | | | | | | |
| at Colorado State | 23 | 2-4 | 0-0 | 0-0 | 4-4-8 | 4 | 4 | 0 | 2 | 0 | 1 |
| NEVADA | DNP | | | | | | | | | | |
| at San Jose State | DND | | | | | | | | | | _ |
| AIR FORCE | 8 | 0-0 | 0-0 | 0-0 | 0-1-1 | 1 | 0 | 0 | 1 | 0 | _1 |
| UTAH STATE | 16 | 3-3 | 0-0 | 2-2 | 2-3-5 | 2 | 8 | 1 | 0 | 0 | 0 |
| at Fresno State | 8 | 0-0 | 0-0 | 0-0 | 0-0-0 | 0 | 0 | 0 | 0 | 0 | 0 |
| at Boise State | 15 | 1-4 | 0-0 | 0-0 | 1-3-4 | 0 | 2 | 0 | 0 | 2 | 0 |
| SAN JOSE STATE | 10 | 0-1 | 0-0 | 0-1 | 2-0-2 | 0 | 0 | 2 | 0 | 0 | 0 |
| at Wyoming | 20 | 0-3 | 0-0 | 0-0 | 1-3-4 | 1 | 0 | 0 | 1 | 1 | 2 |
| FRESNO STATE | 7 | 2-3 | 0-0 | 1-2 | 1-1-2 | 0 | 5 | 0 | 1 | 1 | 0 |
| at Nevada | DND | | | | | | | | | | |
| | | | | | | | | | | | |

| MISCELLANEOUS STATS/SAN DIEGO STATE RECORD | | | | | | | | | | | | | |
|--------------------------------------------|-----------|----------|--------|----------|--|--|--|--|--|--|--|--|--|
| 2021- | 22 Season | | Career | | | | | | | | | | |
| Category | Games | SDSU W/L | Games | SDSU W/L | | | | | | | | | |
| Double-Figure Scoring | 1 | 1-0 | 5 | 4-1 | | | | | | | | | |
| 15-Point Games | 0 | 0-0 | 0 | 0-0 | | | | | | | | | |
| Led SDSU in Scoring | 0 | 0-0 | 0 | 0-0 | | | | | | | | | |
| Led SDSU in Rebounding | 2 | 1-1 | 4 | 2-2 | | | | | | | | | |
| Led SDSU in Assists | 0 | 0-0 | 3 | 2-1 | | | | | | | | | |
| Multiple Steals | 7 | 3-4 | 12 | 7-5 | | | | | | | | | |
| One Turnover or Less | 17 | 12-5 | 74 | 54-20 | | | | | | | | | |

| Consecutive Games | Current | Long |
|--------------------------|---------|------|
| Consecutive Games Played | 7 | 17 |
| Without Fouling Out | 91 | 91* |
| Scoring A Point | 1 | 16 |
| One Turnover or Less | 7 | 12 |

^{&#}x27; - Denotes an active streak

AROP CAREER STATISTICS

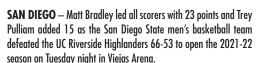
| Year | G-GS | MinAvg. | FG-FGA | Pct. | 3P-3PA | Pct. | FT-FTA | Pct. | OR | DR | Reb | Avg. | PF-D | AT | TO | BS | ST | Pts | Avg. |
|-------|------|------------|---------|------|--------|------|--------|------|-----|-----|-----|------|-------|------|----|----|----|-----|------|
| 18-19 | 31-0 | 453-14.6 | 37-83 | .446 | 3-15 | .200 | 19-31 | .613 | 34 | 49 | 83 | 2.7 | 48-1 | 30 | 26 | 18 | 17 | 96 | 3.1 |
| 19-20 | 22-0 | 218-9.9 | 32-64 | .500 | 0-6 | .000 | 5-8 | .625 | 26 | 24 | 50 | 2.3 | 23-0 | 8 | 13 | 5 | 8 | 69 | 3.1 |
| 20-21 | 20-7 | 278-13.9 | 33-68 | .485 | 2-13 | .154 | 15-31 | .484 | 30 | 16 | 46 | 2.3 | 45-0 | 13 | 18 | 3 | 14 | 83 | 4.2 |
| 21-22 | 21-0 | 287-13.7 | 27-59 | .458 | 2-7 | .286 | 11-24 | .458 | 33 | 38 | 71 | 3.4 | 29-0 | - 11 | 16 | 6 | 21 | 67 | 3.2 |
| TOTAL | 94-7 | 1,236-13.1 | 129-274 | .471 | 7-41 | .171 | 50-94 | .532 | 123 | 127 | 250 | 2.7 | 145-1 | 62 | 73 | 32 | 60 | 315 | 3.4 |



GAME 1

San Diego State 66 UC Riverside 53

Nov. 9, 2021 | San Diego, Calif. Vieias Arena | Att: 11.729



"Obviously, it's a very good Riverside team and we knew this would be a test,"Aztecs coach Brian Dutcher said. "We prepared hard for it. They were good, but our defense over the years has been good and it was good again tonight. We knew they had to make a lot of threes to beat us. They caught us in some help situations where they kicked it out. They're well coached and they're disciplined, and they play the right way. We had enough grit and toughness about us to be productive at both ends of the floor. I thought Trey Pulliam did a good job getting to his mid-range game and Matt Bradley attacked the paint well. We played downhill against them and we weren't just stuck on the perimeter. We were aggressive getting downhill to the basket and I thought that helped us."

Bradley's 23 points are the most for an Aztecs (1-0) in his debut since Jerome Habel scored 23 against California on Nov. 18, 2006. Bradley has scored in double figures in 14 straight games.

San Diego State's win over UC Riverside (0-1) was its 12th in as many tries and is the second longest active winning streak for the program against any opponent. It is also the 16th straight victory against an in-state opponent, the 20th straight against a Big West foe and the ninth consecutive season opening win.

The lead changed five times in the first 13 minutes, but a layup by Keshad Johnson with 6:55 to go in the half gave San Diego State a 22-20 lead, one it would not relinquish. The Aztecs used a 10-0 run late in the half to build a double-digit lead and took a 40-30 advantage into halftime.

UC Riverside got the lead down to four points three times in the second half before the Aztecs put the game away and won by 13.

Pulliam reached double figure scoring for the fifth time in the last six games and Nathan Mensah added eight points, 10 rebounds and a pair of blocks. He has 102 blocks in his career and is now tied with Billy White for No. 8 on the program's career blocked shots list.

San Diego State next travels to Brigham Young for a Friday matchup with the Cougars in Provo. The tip is scheduled for 7 p.m. MT.

| UC Riverside | FG | 3FG | FT | R | F | TP | Α | TO | S | В | MP |
|------------------------------------------------------------------------------------------------------------------------------------------------------------------------------------------------------------------|---------------------------------------------------------------|------------------------------------------------------|-------------------------------------------------------------|--------------------------------------------|--------------------------------------|-----------------------------------|--------------------------------------|--------------------------------------|---------------------------------|---------------------------------|----------------------------------------------|
| Moorman II * | 4-11 | 1-6 | 0-1 | 5 | 4 | 9 | 2 | 1 | 2 | 0 | 33 |
| McRae * | 6-10 | 0-0 | 1-1 | 4 | 2 | 13 | 1 | _1_ | 0 | 0 | 26 |
| Pullin * | 3-8 | 1-3 | 2-2 | 5 | 2 | 9 | 4 | 5 | 0 | 0 | 37 |
| Cameron * | 1-7 | 0-4 | 2-2 | 4 | 4 | 4 | 1 | 3 | 1 | 0 | 33 |
| Pickett * | 2-3 | 2-2 | 1-2 | 4 | 4 | 7 | 1_ | 1_ | 2 | 0 | 36 |
| Mading | 1-3 | 1-3 | 0-0 | 0 | 0 | 3 | 0 | 1 | 0 | 0 | 6 |
| Tattersall | 1-4 | 1-4 | 1-1 | 1 | 2 | 4 | _1_ | _1_ | 1 | 0 | 12 |
| Martinez | 2-5 | 0-0 | 0-0 | 3 | 2 | 4 | 0 | 2 | 0 | 0 | 14 |
| Elkaz | 0-0 | 0-0 | 0-0 | 0 | 1 | 0 | 0 | 0 | 0 | 0 | 3 |
| TEAM | | | 0 | | | | | 0 | | | |
| Totals 20-51 | 6-22 | 7-9 | 26 | 21 | 53 | 12 | 15 | 6 | 0 | 0 | 200 |
| | | | | | | | | | | | |
| | | | | | | | | | | | |
| San Diego St | | 3FG | FT | R | F | TP | A | TO | S | В | MP |
| Johnson * | 2-4 | 0-1 | 0-3 | 2 | F 2 | 4 | 0 | TO 2 | 1 | 0 | 18 |
| Johnson * Mensah * | | | | | | 4 8 | | | | | 18 24 |
| Johnson * | 2-4 | 0-1 | 0-3 | 2 | 2 | 4 | 0 | 2 | 1 | 0 | 18 |
| Johnson * Mensah * Seiko * Bradley * | 2-4 4-4 | 0-1 0-0 | 0-3 0-2 | 2 10 | 2 | 4 8 | 0 2 | 2 | 1 | 0 | 18 24 |
| Johnson * Mensah * Seiko * | 2-4 4-4 0-2 | 0-1 0-0 0-2 | 0-3 0-2 0-0 | 2 10 4 | 2 1 | 4 8 0 | 0 2 1 | 2 1 1 | 1 0 | 0 2 0 1 | 18 24 29 |
| Johnson * Mensah * Seiko * Bradley * | 2-4 4-4 0-2 8-13 | 0-1 0-0 0-2 0-0 | 0-3 0-2 0-0 7-9 | 2 10 4 2 | 1 1 | 4 8 0 23 | 0 2 1 | 2 1 1 3 | 1 1 0 | 0 2 0 | 18 24 29 33 |
| Johnson * Mensah * Seiko * Bradley * Pulliam * | 2-4 4-4 0-2 8-13 7-16 | 0-1 0-0 0-2 0-0 1-3 | 0-3 0-2 0-0 7-9 0-0 | 2 10 4 2 4 | 2 1 1 1 3 | 4 8 0 23 15 | 0 2 1 1 | 2 1 1 3 2 | 1 0 1 0 | 0 2 0 1 | 18 24 29 33 31 |
| Johnson | 2-4 4-4 0-2 8-13 7-16 1-3 | 0-1 0-0 0-2 0-0 1-3 1-3 | 0-3 0-2 0-0 7-9 0-0 1-2 | 2 10 4 2 4 1 | 2 1 1 1 3 | 4 8 0 23 15 4 | 0 2 1 1 1 | 2 1 1 3 2 | 1 0 1 0 0 | 0 2 0 1 0 3 | 18 24 29 33 31 18 |
| Johnson * Mensah * Seiko * Bradley * Pulliam * Tomaic Butler | 2-4 4-4 0-2 8-13 7-16 1-3 0-1 | 0-1 0-0 0-2 0-0 1-3 1-3 0-0 | 0-3 0-2 0-0 7-9 0-0 1-2 5-6 | 2 10 4 2 4 1 1 | 2 1 1 1 3 1 3 | 4 8 0 23 15 4 5 | 0 2 1 1 1 1 | 2 1 3 2 1 2 | 1 0 1 0 0 | 0 2 0 1 0 3 | 18 24 29 33 31 18 |
| Johnson * Mensah * Seiko * Bradley * Pulliam * Tomaic * Butler * Diabate * | 2-4 4-4 0-2 8-13 7-16 1-3 0-1 | 0-1 0-0 0-2 0-0 1-3 1-3 0-0 | 0-3 0-2 0-0 7-9 0-0 1-2 5-6 1-2 | 2 10 4 2 4 1 1 2 | 2 1 1 3 1 3 | 4 8 0 23 15 4 5 | 0 2 1 1 1 1 1 0 | 2 1 1 3 2 1 2 0 | 1 0 1 0 0 0 | 0 2 0 1 0 3 0 | 18 24 29 33 31 18 16 |
| Johnson | 2-4 4-4 0-2 8-13 7-16 1-3 0-1 0-1 1-4 | 0-1 0-0 0-2 0-0 1-3 1-3 0-0 0-1 | 0-3 0-2 0-0 7-9 0-0 1-2 5-6 1-2 4-5 | 2 10 4 2 4 1 1 2 6 | 2 1 1 1 3 1 3 1 | 4 8 0 23 15 4 5 | 0 2 1 1 1 1 1 0 | 2 1 1 3 2 1 2 0 | 1 0 1 0 0 0 0 | 0 2 0 1 0 3 0 | 18 24 29 33 31 18 16 10 |

Halftime: San Diego State 40, UC Riverside 30. FG%: San Diego State 46.9, UC Riverside 39.2. 3FG%: UC Riverside 27.3, San Diego State 18.2. FT%: UC Riverside 77.8, San Diego State 62.1 Officials: Tony Padilla. James Ford. Johnny Harrinaton. Technicals: none.



GAME 2

Brigham Young 66 San Diego State 60

Nov. 12, 2021 | Provo, Utah Marriott Center | Att.: 16,470

PROVO, Utah -- Aztec senior Nathan Mensah tied a career-high with 18 points and eight rebounds and classmate Trey Pulliam added 12 points and four assists but it was not enough as Brigham Young defeated San Diego State 66-60 on Friday evening.

"Well, obviously this is a major road game played in second game of the year," Aztec head coach Brian Dutcher said. "And I knew we weren't playing up to what we're going to be down this down the road, but I thought we competed hard enough to keep ourselves in the game and give ourselves a chance to win. We have to execute better at times. But I liked our grit. I liked our fight, like the way we got on the ball after loose balls, got on the floor, dove after it, and competed at a high level. Obviously, the keys of the game were trying to contain Barcello. He made the big basket at the end and to keep Lohner off the glass and he had the big tip and at the end. So we worked hard all game to prevent those things, but at the end those are the two players that made the plays that kind of sealed the victory for them."

In a closely contested game in which neither team led by more than six points, sophomore Keith Dinwiddie Jr. connected on a three-point field goal to give the Aztecs a 54-53 lead with 6:19 to play. It was San Diego State's final lead of th evening.

Brigham Young responded with an 8-2 run. Alex Barcello, who scored a team-high 17 points, scored six points during that spurt that put the Cougars up 61-56.

The Aztecs cut the deficit to three points on two occasions but was unable to draw any closer.

NATHAN CAN'T MISS

As previously mentioned, Nathan Mensah tied a career-high with 18 points on the strength of 6-of-7 shooting from the field. The senior is now 10-for-11 from the floor in his two games this season. He went 4-for-4 from the field in the season opener against UC Riverside.

DEFENSE RULES

San Diego State limited Brigham Young to 38.6 percent field goal shooting. It marked just the second time in the last 43 games (41-2) that the Aztecs have lost when limiting the opposition to 40 percent or less from the field.

| San Diego S | State | FG | 3FG | FT | R | F | TP | Α | TO | S | В | MP |
|-----------------------------------------------------------------|----------|----------------------------------------------------------------|-------------------------------------------------------------|-------------------------------------------------------------|--------------------------------------|--------------------------------------|----------------------------------------|--------------------------------------|---------------------------------|---------------------------------|--------------------------------------|---------------------------------------------------|
| Johnson | * | 1-4 | 0-1 | 1-2 | 6 | 1 | 3 | 0 | 3 | 0 | 0 | 19 |
| Mensah | * | 6-7 | 0-0 | 6-12 | 8 | 4 | 18 | 0 | 2 | 0 | -1 | 23 |
| Seiko | * | 2-7 | 1-5 | 0-0 | 3 | 1 | 5 | 1 | 0 | 1 | 0 | 30 |
| Bradley | * | 4-11 | 0-2 | 0-0 | 3 | 3 | 8 | 2 | 2 | 0 | 0 | 23 |
| Pulliam | * | 5-14 | 1-6 | 1-2 | 3 | 3 | 12 | 4 | 0 | 0 | 0 | 36 |
| Butler | | 2-5 | 0-1 | 0-1 | 1 | 5 | 4 | 0 | 2 | 2 | 0 | 13 |
| Baker-Mazar | α | 1-5 | 0-2 | 0-0 | 1 | 2 | 2 | 0 | - 1 | 0 | 0 | 7 |
| Tomaic | | 0-1 | 0-1 | 0-0 | 3 | 0 | 0 | 0 | 0 | 0 | 0 | 15 |
| Diabate | | 0-1 | 0-0 | 1-2 | 3 | 1 | 1 | 0 | 0 | 0 | 0 | 10 |
| Arop | | 2-2 | 0-0 | 0-0 | 3 | 3 | 4 | 1 | 0 | 2 | 0 | 12 |
| Dinwiddie Jr. | | 1-4 | 1-4 | 0-0 | 0 | 0 | 3 | 1 | 0 | 1 | 0 | 11 |
| TEAM | | | | | 4 | | | | _1_ | | | |
| Totals | 2 | 4-61 | 3-22 | 9-19 | 38 | 23 | 60 | 9 | 11 | 6 | 1 | 200 |
| | | | | | | | | | | | | |
| | | | | | | | | | | | | |
| Brigham Yo | ung | FG | 3FG | FT | R | F | TP | Α | TO | s | В | MP |
| Brigham Yo George | ung * | FG | 3FG 0-1 | FT 2-4 | R | F 1 | TP 4 | A | TO | S | B | MP 17 |
| | | | | | | | | | | | | |
| George | * | 1-3 | 0-1 | 2-4 | 3 | i | 4 | 1 | 1 | 0 | 2 | 17 |
| George Lohner | * | 1-3 3-12 | 0-1 0-4 | 2-4 1-2 | 3 8 4 3 | 1 4 | 4 7 | 1 0 | 1 2 0 | 0 | 2 | 17 31 |
| George Lohner Baxter | * * * | 1-3 3-12 3-4 | 0-1 0-4 0-0 | 2-4 1-2 0-0 | 3 8 4 | 1 4 2 | 4 7 6 | 0 | 1 2 0 | 0 0 | 2 0 1 | 17 31 10 |
| George Lohner Baxter Lucas | * * * * | 1-3 3-12 3-4 2-12 | 0-1 0-4 0-0 1-3 | 2-4 1-2 0-0 8-8 | 3 8 4 3 | 1 4 2 | 4 7 6 13 | 1 0 1 5 | 1 2 0 | 0 0 0 | 2 0 1 0 | 17 31 10 32 |
| George Lohner Baxter Lucas Barcello | * * * * | 1-3 3-12 3-4 2-12 6-10 | 0-1 0-4 0-0 1-3 3-5 | 2-4 1-2 0-0 8-8 2-2 | 3 8 4 3 2 | 1 4 2 1 | 4 7 6 13 | 1 0 1 5 | 1 2 0 1 3 | 0 0 0 0 | 2 0 1 0 | 17 31 10 32 34 |
| George Lohner Baxter Lucas Barcello Knight | * * * * | 1-3 3-12 3-4 2-12 6-10 3-7 | 0-1 0-4 0-0 1-3 3-5 0-2 | 2-4 1-2 0-0 8-8 2-2 2-4 | 3 8 4 3 2 6 | 1 4 2 1 1 | 4 7 6 13 17 8 | 1 0 1 5 3 0 | 1 2 0 1 3 | 0 0 0 0 0 | 2 0 1 0 0 | 17 31 10 32 34 24 |
| George Lohner Baxter Lucas Barcello Knight Traore | * * * * | 1-3 3-12 3-4 2-12 6-10 3-7 4-6 | 0-1 0-4 0-0 1-3 3-5 0-2 0-0 | 2-4 1-2 0-0 8-8 2-2 2-4 1-1 | 3 8 4 3 2 6 8 | 1 4 2 1 1 1 3 | 4 7 6 13 17 8 9 | 1 0 1 5 3 0 | 1 2 0 1 3 1 0 | 0 0 0 0 1 | 2 0 1 0 0 | 17 31 10 32 34 24 27 14 7 |
| George Lohner Baxter Lucas Barcello Knight Traore Knell | * * * * | 1-3 3-12 3-4 2-12 6-10 3-7 4-6 0-3 | 0-1 0-4 0-0 1-3 3-5 0-2 0-0 | 2-4 1-2 0-0 8-8 2-2 2-4 1-1 | 3 8 4 3 2 6 8 | 1 4 2 1 1 1 3 3 | 4 7 6 13 17 8 9 | 1 0 1 5 3 0 2 | 1 2 0 1 3 1 0 | 0 0 0 0 1 0 0 | 2 0 1 0 0 1 | 17 31 10 32 34 24 27 14 |
| George Lohner Baxter Lucas Barcello Knight Traore Knell Johnson | * * * * | 1-3 3-12 3-4 2-12 6-10 3-7 4-6 0-3 0-0 | 0-1 0-4 0-0 1-3 3-5 0-2 0-0 0-3 0-0 | 2-4 1-2 0-0 8-8 2-2 2-4 1-1 0-0 2-2 | 3 8 4 3 2 6 8 2 | 1 4 2 1 1 1 3 3 | 4 7 6 13 17 8 9 0 | 1 0 1 5 3 0 2 0 | 1 2 0 1 3 1 0 | 0 0 0 0 1 0 0 | 2 0 1 0 0 1 0 0 | 17 31 10 32 34 24 27 14 7 |

Halftime: Brigham Young 32, San Diego State 30. FG%: San Diego State 39.3, Brigham Young 38.6. 3FG%: Brigham Young 22.2, San Diego State 13.6. FT%: Brigham Young 78.3, San Diego State 47.4. Officials: David Hall, Eric Curry, Larry Spaulding. Technicals: none.



GAME 3 San Diego State 65 Arizona State 63

Nov. 18, 2021 | San Diego, Calif. Viejas Arena | Att.: 12,414

SAN DIEGO — Trey Pulliam made a go-ahead floater in the lane with 1:05 left and San Diego State held off Arizona State 65-63 Thursday night.

"All right. Good game. That's my statement," Aztec head coach Brian Dutcher said. "No, no, it was a hard-fought game. You know, I don't know if either team played up to what the coaches think their potential is, but both teams played hard and they competed at a high level. Sometimes that's enough and it was tonight. We competed and fought and toughed out a win. So we have lessons to learn, we'll get better, but it's an exciting way in front of a fantastic crowd. I forget what this crowd is like when you miss it for a whole year and then to get into the building and have this kind of Aztec support, I don't think anyone in the country has it like this. It was fantastic. You think the back-toback games, we had at BYU 20,000 and 12,000 plus here tonight. That's the kind of atmosphere any kid dreams to play in front of and you know, our team had it back-to-back games."

Lamont Butler scored 14 points for SDSU (2-1), which beat the Sun Devils (2-2) for the second straight year. Matt Bradley scored 12 and Keshad Johnson and Nathan Mensah had 10 each for the Aztecs.

Pulliam's floater gave the Aztecs a 64-63 lead.

ASU missed three 3-pointers in the final 16 seconds, including a desperation shot by Jamiya Neal with three seconds left, after Bradley made one of two free throws.

Marreon Jackson scored 16 and Kimani Lawrence had 14 points and 12 rebounds for ASU.

Arizona State took a 39-30 lead early in the second half before SDSU used a 12-0 run to take the lead. Butler and Adam Seiko had 3-pointers and Mensah a slam dunk after rebounding a missed free throw by Butler.

ASU worked the lead back to four before SDSU came back on 3-pointers by Butler and Seiko. ASU's last lead was 63-61 on Jackson's jumper with 1:43 left.

Both teams shot poorly. SDSU shot 39.2% while ASU shot 37.3%. ASU made only 6 of 28 3-pointers (21.4%) while SDSU made 6 of 21 (28.6%).

ASU led 30-28 at halftime.

| Arizona Sta | te | FG | 3FG | FT | R | F | TP | Α | TO | S | В | MP |
|---------------|----|-------|------|-------|-----|-----|----|-----|-----|----|-----|-----|
| Graham | * | 3-8 | 0-2 | 0-4 | 4 | 4 | 6 | 1 | 2 | 0 | 2 | 26 |
| Lawrence | * | 7-10 | 0-0 | 0-0 | 12 | 2 | 14 | 3 | 2 | 0 | 1 | 33 |
| Horne | * | 3-8 | 1-5 | 2-2 | - 1 | 4 | 9 | 0 | 2 | 0 | 0 | 25 |
| Muhammad | * | 2-8 | 2-5 | 3-3 | 1 | 2 | 9 | 0 | 0 | 2 | 0 | 30 |
| Jackson | * | 5-18 | 2-12 | 4-5 | 7 | 1 | 16 | 7 | 2 | 3 | 0 | 35 |
| Heath | | 1-5 | 1-3 | 2-2 | - 1 | 2 | 5 | 0 | 2 | 1 | 0 | 14 |
| Gaffney | | 0-0 | 0-0 | 0-0 | 1 | 4 | 0 | - 1 | - 1 | 2 | - 1 | 19 |
| Neal | | 1-2 | 0-1 | 2-2 | _1_ | 1 | 4 | _1_ | 0 | 0 | 0 | 17 |
| Boakye | | 0-0 | 0-0 | 0-0 | 1 | 0 | 0 | 0 | 0 | 0 | 0 | 2 |
| TEAM | | | | | 2 | | | | 0 | | | |
| Totals | | 22-59 | 6-28 | 13-18 | 31 | 20 | 63 | 13 | 11 | 8 | 4 | 200 |
| | | | | | | | | | | | | |
| San Diego S | | | 3FG | FT | R | F | TP | A | TO_ | S | В | MP |
| Jounzon | * | 4-6 | 0-2 | 2-2 | 3 | 3 | 10 | 2 | 1 | 1 | 1 | 23 |
| mensan | * | 3-5 | 1-1 | 3-4 | 9 | 2 | 10 | 1 | 1 | 0 | 1 | 30 |
| bradiey | * | 3-11 | 0-4 | 6-10 | 8 | 3 | 12 | 1 | 1 | 2 | 0 | 30 |
| ruiliam | * | 1-5 | 0-1 | 2-4 | 6 | 3 | 4 | 4 | 1_ | 1 | 0 | 31 |
| DUITEL | * | 4-10 | 2-6 | 4-6 | 3 | 2 | 14 | 3 | 3 | 2 | 0 | 29 |
| <u>Seiko</u> | | 2-4 | 2-4 | 0-0 | _1_ | 1 | 6 | 0 | 0 | 1 | 0 | 22 |
| Tomaic | | 1-2 | 1-1 | 0-0 | _1_ | _1_ | 3 | 0 | 1 | 0 | 0 | 11 |
| Baker-Mazara | _ | 1-4 | 0-1 | 2-2 | 2 | 1 | 4 | 0 | 0 | 1_ | 1 | 11 |
| Diabate | | 0-2 | 0-0 | 0-0 | 0 | 0 | 0 | 0 | 0 | 0 | 0 | 4 |
| Dinwiddie Jr. | | 1-1 | 0-0 | 0-0 | 0 | 0 | 2 | 0 | 1 | 0 | 0 | 3 |
| Arop | | 0-1 | 0-1 | 0-0 | 2 | 0 | 0 | 0 | 2 | 0 | 0 | 6 |
| TEAM | | | | | 2 | | | | 0 | | | |
| Totals | | 20-51 | 6-21 | 19-28 | 37 | 17 | 65 | 11 | 11 | 8 | 3 | 200 |

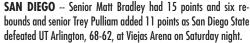
Halftime: Arizona State 30, San Diego State 28. FG%: San Diego State 39.2, Arizona State 37.3.
3FG%: San Diego State 28.6, Arizona State 21.4. FT%: Arizona State 72.2, San Diego State
67.9. Officials: Randy McCall. Chris Rastatter. Mike Reed. Technicals: Bradley (San Diego State).



GAME 4

San Diego State 68 UT Arlington 62

Nov. 20, 2021 | San Diego, Calif. Viejas Arena | Att.: 11,903



"We did everything we had to do to try to get them ready to play tonight," Aztec head coach Brian Dutcher said. "It's the first time in a long time where we've actually played live (at shootaround), because I didn't think they were engaged enough and mentally ready to play and that's on me. That's my job as the head coach. One of my job's is to get them ready to play and the other is to put them in a position to win and I have to do a better job of both. I always say it's better to learn in a win rather than a defeat, and that's what we did. We have a lot of lessons to learn."

The Aztecs (3-1) connected on 30-of-34 free throw attempts in the contest. The 30 makes were the most since March 1, 2006 and the 88.2 percent from the line on at least 30 attempts was its highest in the last 26 seasons.

The Mavs (1-4) kept the game close throughout, with San Diego State never building an advantage greater than 10 points.

The game was tied at 46 with 8:38 to play, when the Aztecs went on a 9-0 run. Nathan Mensah and Bradley combined for three free throws and Lamont Butler followed with a three-pointer in transition and Bradley capped the run with a trey of his own.

"We've just got to pay respects to Texas Arlington," senior guard Matt Bradley said. "They came in here and really battled. It was a battle from the start to the end and, I think it took certain plays for us to wake up. They were crashing the glass hard, something we've been working on throughout the season. And I think we've just got to continue to keep our mental (state) right, and just get better every day."

For the fourth game this season, San Diego State held its opponent to under 70 points, and less than 40 percent shooting from the floor. The Aztecs are 65-5 in the Dutcher era (since the start of the 2017-18 season) when they limit the opponents to less than 40 percent shooting and are 31-8 when they hold an opponent to between 60-69 points.

THE NOTE

San Diego State is now 35-1 the last 36 times it has attempted more free throws than its opponent.

| UT Arling | ton | FG | 3FG | FT | R | F | TP | Α | TO | S | В | MP |
|------------------------------------------------------------|---------------------|------------------------------------------------------|------------------------------------------------------|------------------------------------------------------|--------------------------------------|---------------------------------|----------------------------------------|---------------------------------|--------------------------------------|---------------------------------|---------------------------------|----------------------------------------------|
| Ehiogu | * | 0-3 | 0-0 | 0-0 | _1 | 4 | 0 | 0 | _1_ | 0 | 4 | 20 |
| Young Jr. | * | 0-6 | 0-1 | 0-0 | 10 | 0 | 0 | 3 | _1_ | 2 | 0 | 26 |
| Levi | * | 2-8 | 0-0 | 1-4 | 4 | 2 | 5 | 4 | 2 | 2 | 0 | 32 |
| Azore | * | 5-16 | 0-2 | 5-7 | 2 | 5 | 15 | 0 | 4 | 1 | 0 | 37 |
| Castro | * | 7-15 | 3-7 | 0-0 | 5 | 1 | 17 | 2 | 3 | 1 | 1 | 35 |
| Wilson | | 2-2 | 0-0 | 0-0 | 2 | 5 | 4 | 0 | - 1 | 0 | 0 | 12 |
| Hoiberg | | 3-6 | 2-3 | 0-0 | 2 | 2 | 8 | _1_ | 0 | 0 | 0 | 19 |
| Elame | | 5-8 | 0-1 | 1-2 | 3 | 4 | 11 | 0 | 1 | 0 | 0 | 11 |
| Rojas | | 1-1 | 0-0 | 0-0 | 0 | 3 | 2 | 0 | 0 | 0 | 0 | 8 |
| TEAM | | | | | 5 | | | | 0 | | | |
| Totals | | 25-65 | 5-14 | 7-13 | 34 | 26 | 62 | 10 | 13 | 56 | 5 | 200 |
| | | | | | | | | | | | | |
| | | | | | | | | | | | | |
| San Diego | Sta | te FG | 3FG | FT | R | F | TP | Α | TO | s | В | MP |
| San Diego Johnson | Sta | te FG 2-4 | 3FG 0-0 | FT 4-4 | R 7 | F 2 | <u>TP</u> | A 3 | TO | S | B | MP 25 |
| | | | | | | | | | | | 1 3 | |
| Johnson | * | 2-4 | 0-0 | 4-4 | 7 | 2 | 8 | 3 | 0 | 0 | 1 | 25 |
| Johnson Mensah | * | 2-4 3-8 | 0-0 0-0 | 4-4 3-5 | 7 4 | 2 | 8 9 | 3 1 | 0 5 | 0 | 1 3 | 25 21 |
| Johnson Mensah Bradley | * | 2-4 3-8 3-9 | 0-0 0-0 2-5 | 4-4 3-5 7-7 | 7 4 6 | 3 3 | 8 9 15 | 3 1 3 | 0 5 2 | 0 0 | 1 3 0 | 25 21 33 |
| Johnson Mensah Bradley Pulliam | * * * | 2-4 3-8 3-9 2-6 | 0-0 0-0 2-5 2-2 | 4-4 3-5 7-7 5-5 | 7 4 6 | 2 3 3 4 | 8 9 15 11 | 3 1 3 2 | 0 5 2 | 0 0 0 | 1 3 0 | 25 21 33 31 |
| Johnson Mensah Bradley Pulliam Butler | * * * * * | 2-4 3-8 3-9 2-6 3-7 | 0-0 0-0 2-5 2-2 1-2 | 4-4 3-5 7-7 5-5 2-3 | 7 4 6 1 4 | 2 3 3 4 2 | 8 9 15 11 9 | 3 1 3 2 3 | 0 5 2 1 5 | 0 0 0 1 3 | 1 3 0 0 | 25 21 33 31 30 |
| Johnson Mensah Bradley Pulliam Butler Seiko | * * * * * | 2-4 3-8 3-9 2-6 3-7 0-4 | 0-0 0-0 2-5 2-2 1-2 0-3 | 4-4 3-5 7-7 5-5 2-3 2-2 | 7 4 6 1 4 | 2 3 3 4 2 | 8 9 15 11 9 | 3 1 3 2 3 0 | 0 5 2 1 5 | 0 0 0 1 3 | 1 3 0 0 0 | 25 21 33 31 30 16 |
| Johnson Mensah Bradley Pulliam Butler Seiko Baker-Mazi | * * * * | 2-4 3-8 3-9 2-6 3-7 0-4 0-3 | 0-0 0-0 2-5 2-2 1-2 0-3 0-1 | 4-4 3-5 7-7 5-5 2-3 2-2 2-2 | 7 4 6 1 4 1 0 | 2 3 3 4 2 0 2 | 8 9 15 11 9 2 | 3 1 3 2 3 0 | 0 5 2 1 5 0 | 0 0 0 1 3 0 | 1 3 0 0 0 0 | 25 21 33 31 30 16 10 |
| Johnson Mensah Bradley Pulliam Butler Seiko Baker-Mazi | * * * * | 2-4 3-8 3-9 2-6 3-7 0-4 0-3 2-2 | 0-0 0-0 2-5 2-2 1-2 0-3 0-1 0-0 | 4-4 3-5 7-7 5-5 2-3 2-2 2-2 5-6 | 7 4 6 1 4 1 0 4 | 2 3 3 4 2 0 2 | 8 9 15 11 9 2 2 9 | 3 1 3 2 3 0 1 | 0 5 2 1 5 0 1 3 | 0 0 0 1 3 0 0 | 1 3 0 0 0 0 0 | 25 21 33 31 30 16 10 22 |

Halftime: San Diego State 31, UT Arlington 28. FG%: UT Arlington 38.5, San Diego State 34.8. 3FG%: San Diego State 40.0, UT Arlington 35.7. FT%: San Diego State 88.2, UT Arlington 53.8. Officials: Tony Padilla, Glen Mayberry, Shawn Lehigh. Technicals: Johnson, Mensah (San Diego State); Wilson (UT Arlington).



GAME 5

San Diego State 73 Georgetown 56

Nov. 25, 2021 | Anaheim, Calif. Anaheim Arena | Att.: 1.402

ANAHEIM, Calif. — Matt Bradley scored 18 points, Lamont Butler added a career-high 16 and the San Diego State Aztecs used a 15-to-1 second half run to pull away from the Georgetown Hoyas and give head coach Brian Dutcher the 100th victory of his career in a 73-56 win in the semifinal game of the Paycom Wooden Legacy in Anaheim Arena.

Coach Dutcher reached the milestone in his 132nd game leading the Aztecs. In comparison, Aztec Hall of Fame coach Steve Fisher reached 100 victories at San Diego State in his 205th game on the Mesa.

San Diego State (4-1) shot a season-high 48.3 percent (29-of-60) from the floor which included seven three pointers. Butler was perfect from the field going 6-of-6, including three 3-pointers. He is the first Aztec in 26 seasons to be perfect from the field, sinking at least six field goals, three from the bonus distance.

The game went back and forth for the first 15 minutes. But tied at 28-28 and 4:07 to go before the intermission, the Aztecs went on a 12-4 run to close the half and take a 40-32 lead into the break. Four players contributed to the run with the last five coming from Adam Seiko, who hit a three at the buzzer. SDSU shot 54.8 percent in the first 20 minutes and had 12 assists on 17 made buckets.

The second half saw SDSU open with a 14-7 spurt to increase the advantage to 15 points, 54-39 with 15:14 to play. Butler contributed 10 points in the run. The game looked to be in hand, but the Hoyas made a run over the following five and a half minutes and cut the lead to 57-53 with 9:39 to play.

However, from there the vaunted Aztec defense took over. San Diego State did not surrender a field goal for the remainder of the game. The Hoyas (2-2) missed seven shots, SDSU forced them into seven turnovers and used a 15-1 run to blow the game open, en route to the 17-point victory.

San Diego State will play for the championship of the Paycom Wooden Legacy on Friday, Nov. 26 against Southern California. Tip is scheduled for 8:30 p.m. and the game will be broadcast on ESPN2.

| Georgetown | FG | 3FG | FT | R | F | TP | Α | TO | S | В | MP |
|------------------------------------------------------------------------------------------------------------|-----------------------------------------------------------------------------------|---------------------------------------------------------------------------|---------------------------------------------------------------------------|-----------------------------------------------------|-----------------------------------------------------|-------------------------------------------------------|-------------------------------------------|----------------------------------------------------------|------------------------------------------------|------------------------------------------------|---------------------------------------------------------|
| Ighoefe * | 0-2 | 0-0 | 0-0 | 7 | 2 | 0 | 0 | 2 | 0 | 3 | 17 |
| Mohammed * | 8-12 | 1-4 | 3-5 | 4 | 2 | 20 | 0 | 1 | 1 | 0 | 32 |
| Harris * | 8-17 | 1-6 | 2-2 | 2 | 3 | 19 | 3 | 4 | 2 | 0 | 35 |
| Rice * | Z-9 | 2-7 | 2-3 | 4 | 2 | 8 | 0 | 0 | 0 | 1 | 29 |
| Carey * | 0-7 | 0-2 | 4-4 | 9 | 1 | 4 | 3 | 2 | 1 | 0 | 32 |
| Wilson | 0-0 | 0-0 | 0-1 | 1 | 0 | 0 | 0 | 0 | 0 | 0 | 7 |
| Billingsley | 1-2 | 0-0 | 1-2 | 1 | 5 | 3 | 0 | 0 | 0 | 0 | 12 |
| Riley | 0-2 | 0-1 | 0-0 | 1 | 0 | 0 | 0 | 0 | 0 | 0 | 9 |
| Mutombo | 1-4 | 0-0 | 0-1 | 4 | 1 | 2 | 0 | 1 | 0 | 2 | 13 |
| Beard | 0-0 | 0-0 | 0-0 | 1 | 0 | 0 | 0 | 1 | 0 | 0 | 4 |
| <u>Holloway</u> | 0-2 | 0-0 | 0-0 | 1 | 5 | 0 | 0 | 3 | 1 | 0 | 9 |
| <u>Clark</u> | 0-0 | 0-0 | 0-0 | 1 | 0 | 0 | 0 | 1 | 0 | 0 | 1 |
| TEAM | | | | 2 | | | | 0 | | | |
| Totals | 20-57 | 4-20 | 12-18 | 38 | 21 | 56 | 6 | 15 | 5 | 6 | 200 |
| | | | | | | | | | | | |
| C D' C | | 250 | | | | TD | | το. | | | |
| San Diego St | | 3FG | FT | R | F | TP | <u>A</u> | TO | S | В | MP |
| Johnson * | 3-4 | 0-0 | 2-3 | 4 | 2 | 8 | 0 | 1 | 0 | 0 | 20 |
| Johnson * Mensah * | 3-4 1-5 | 0-0 0-0 | 2-3 2-2 | 4 | 2 | 8 | 0 | 1 2 | 0 | 0 4 | 20 23 |
| Johnson * Mensah * Bradley * | 3-4 1-5 7-16 | 0-0 0-0 1-5 | 2-3 2-2 3-5 | 4 6 7 | 2 2 2 | 8 4 18 | 0 0 3 | 1 2 4 | 0 1 0 | 0 4 1 | 20 23 31 |
| Johnson * Mensah * Bradley * Pulliam * | 3-4 1-5 7-16 3-9 | 0-0 0-0 1-5 1-3 | 2-3 2-2 3-5 0-2 | 4 6 7 | 2 2 2 2 | 8 4 18 7 | 0 0 3 8 | 1 2 4 1 | 0 1 0 3 | 0 4 1 | 20 23 31 35 |
| Johnson * Mensah * Bradley * Pulliam * Butler * | 3-4 1-5 7-16 3-9 6-6 | 0-0 0-0 1-5 1-3 3-3 | 2-3 2-2 3-5 0-2 1-2 | 4 6 7 1 2 | 2 2 2 2 4 | 8 4 18 7 16 | 0 0 3 8 3 | 1 2 4 1 | 0 1 0 3 3 | 0 4 1 1 0 | 20 23 31 35 20 |
| Johnson | 3-4 1-5 7-16 3-9 6-6 0-3 | 0-0 0-0 1-5 1-3 3-3 0-3 | 2-3 2-2 3-5 0-2 1-2 0-0 | 4 6 7 1 2 | 2 2 2 2 4 0 | 8 4 18 7 16 0 | 0 0 3 8 3 0 | 1 2 4 1 1 0 | 0 1 0 3 3 | 0 4 1 1 0 | 20 23 31 35 20 10 |
| Johnson * Mensah * Bradley * Pulliam * Butler * Tomaic Seiko | 3-4 1-5 7-16 3-9 6-6 0-3 2-2 | 0-0 0-0 1-5 1-3 3-3 0-3 | 2-3 2-2 3-5 0-2 1-2 0-0 0-0 | 4 6 7 1 2 1 2 | 2 2 2 2 4 0 | 8 4 18 7 16 0 | 0 0 3 8 3 0 | 1 2 4 1 1 0 0 | 0 1 0 3 3 0 | 0 4 1 1 0 1 | 20 23 31 35 20 10 |
| Johnson * Mensah * Bradley * Pulliam * Butler * Tomaic Seiko Dinwiddie Jr. | 3-4 1-5 7-16 3-9 6-6 0-3 2-2 1-3 | 0-0 0-0 1-5 1-3 3-3 0-3 1-1 | 2-3 2-2 3-5 0-2 1-2 0-0 0-0 | 4 6 7 1 2 1 2 | 2 2 2 2 4 0 | 8 4 18 7 16 0 5 | 0 0 3 8 3 0 0 | 1 2 4 1 1 0 0 | 0 1 0 3 3 0 | 0 4 1 1 0 1 0 | 20 23 31 35 20 10 10 |
| Johnson * Mensah * Bradley * Pulliam * Butler * Tomaic Seiko Dinwiddie Jr. Diabate | 3-4 1-5 7-16 3-9 6-6 0-3 2-2 1-3 4-7 | 0-0 0-0 1-5 1-3 3-3 0-3 1-1 1-1 0-0 | 2-3 2-2 3-5 0-2 1-2 0-0 0-0 0-0 | 4 6 7 1 2 1 2 0 3 | 2 2 2 2 4 0 1 2 | 8 4 18 7 16 0 5 3 | 0 0 3 8 3 0 0 | 1 2 4 1 1 0 0 | 0 1 0 3 3 0 1 | 0 4 1 1 0 1 0 0 | 20 23 31 35 20 10 10 18 |
| Johnson * Mensah * Bradley * Pulliam * Butler * Tomaic Seiko Dinwiddie Jr. Diabate Baker-Mazara | 3-4 1-5 7-16 3-9 6-6 0-3 2-2 1-3 4-7 0-1 | 0-0 0-0 1-5 1-3 3-3 0-3 1-1 1-1 0-0 | 2-3 2-2 3-5 0-2 1-2 0-0 0-0 0-0 0-0 | 4 6 7 1 2 1 2 0 3 | 2 2 2 2 4 0 1 2 2 | 8 4 18 7 16 0 5 3 8 | 0 0 3 8 3 0 0 0 | 1 2 4 1 1 0 0 0 | 0 1 0 3 3 0 1 0 | 0 4 1 1 0 1 0 0 0 | 20 23 31 35 20 10 10 18 11 6 |
| Johnson * Mensah * Bradley * Pulliam * Butler * Tomaic Seiko Dinwiddie Jr. Diabate Baker-Mazara Arop | 3-4 1-5 7-16 3-9 6-6 0-3 2-2 1-3 4-7 0-1 2-3 | 0-0 0-0 1-5 1-3 3-3 0-3 1-1 1-1 0-0 0-0 | 2-3 2-2 3-5 0-2 1-2 0-0 0-0 0-0 0-0 0-0 | 4 6 7 1 2 1 2 0 3 1 3 | 2 2 2 2 4 0 1 2 2 0 | 8 4 18 7 16 0 5 3 8 0 4 | 0 0 3 8 3 0 0 0 0 | 1 2 4 1 1 0 0 0 1 1 1 0 | 0 1 0 3 3 0 1 0 0 | 0 4 1 1 0 1 0 0 0 | 20 23 31 35 20 10 10 18 11 6 |
| Johnson * Mensah * Bradley * Pulliam * Butler * Tomaic Seiko Dinwiddie Jr. Diabate Baker-Mazara Arop Alger | 3-4 1-5 7-16 3-9 6-6 0-3 2-2 1-3 4-7 0-1 2-3 0-0 | 0-0 0-0 1-5 1-3 3-3 0-3 1-1 1-1 0-0 0-0 0-0 | 2-3 2-2 3-5 0-2 1-2 0-0 0-0 0-0 0-0 0-0 0-3 | 4 6 7 1 2 1 2 0 3 1 3 | 2 2 2 2 4 0 1 2 2 0 0 | 8 4 18 7 16 0 5 3 8 0 4 | 0 0 3 8 3 0 0 0 0 | 1 2 4 1 1 0 0 0 1 1 1 0 | 0 1 0 3 3 0 1 0 0 0 | 0 4 1 1 0 1 0 0 0 0 | 20 23 31 35 20 10 10 18 11 6 |
| Johnson * Mensah * Bradley * Pulliam * Butler * Tomaic Seiko Dinwiddie Jr. Diabate Baker-Mazara Arop | 3-4 1-5 7-16 3-9 6-6 0-3 2-2 1-3 4-7 0-1 2-3 | 0-0 0-0 1-5 1-3 3-3 0-3 1-1 1-1 0-0 0-0 | 2-3 2-2 3-5 0-2 1-2 0-0 0-0 0-0 0-0 0-0 | 4 6 7 1 2 1 2 0 3 1 3 | 2 2 2 2 4 0 1 2 2 0 | 8 4 18 7 16 0 5 3 8 0 4 | 0 0 3 8 3 0 0 0 0 | 1 2 4 1 1 0 0 0 1 1 1 0 | 0 1 0 3 3 0 1 0 0 | 0 4 1 1 0 1 0 0 0 | 20 23 31 35 20 10 10 18 11 6 |

Halftime: San Diego State 40, Georgetown 32. FG%: San Diego State 48.3, Georgetown 35.1. 3FG%: San Diego State 43.8, Georgetown 20.0. FT%: Georgetown 66.7, San Diego State 47.1. Officials: Pat Driscoll, Darron George, Deron White. Technicals: none.



GAME 6

No. 24 Southern California 58 San Diego State 43

Nov. 26, 2021 | Anaheim, Calif. Anaheim Arena | Att.: 2,890

ANAHEIM, Calif. - Trey Pulliam scored 11 points, while Lamont Butler and Aguek Arop each had nine, but the No. 24 Southern California Trojans, were able to limit the San Diego State Aztecs to 32.1 percent shooting and defeated SDSU 58-43 in the championship game of the Paycom Wooden Legacy on Friday night.

"It was a defensive struggle in the first half, no question about that," Aztec head coach Brian Dutcher said. "The only separation we gave them was that we missed three one-on-ones in a row and they had a basket right before the half, which gave them a little lead. I tried to encourage the team, a seven-point game at halftime is nothing in college basketball. But we let them come out and get a run on us early in the second half and they built a 15-point lead. We fought, cut it back to eight, but they're a good defensive team, they played good defense on us."

Isaiah Mobley scored 18 points and had 12 rebounds, Drew Peterson added 16 points and Chevez Goodwin finished with 10 as the Trojans improved to 6-0. They held the Aztecs to just 15 points in the first half.

San Diego State (4-2) was held to its lowest-scoring opening half since 14 points against Air Force on Jan. 12, 2019.

The Aztecs had just one first-half assist on six made baskets, and seven total assists in the game. San Diego State also lost the rebounding battle, with USC pulling down 49 to SDSU's 33.

Both teams struggled to score before halftime, but the Trojans went on an 8-0 run in the final 5:29 to lead 22-15 at the break. San Diego State shot just 23.1% from the field in the first half, while USC was not much better at 33.3%.

USC started the second half on a 10-2 run to take a 32-17 lead with 15:56 remaining in the game. The Aztecs didn't reach the 20-point mark until a 3-pointer by Aguek Arop with 15:03 to play.

Boogie Ellis, who started the game leading USC in scoring at 17.0 points per game, was held to just two points on 1-of-6 shooting.

BIG PICTURE

San Diego State: A three-game winning streak against Top 25 teams came to an end for the Aztecs, who face Long Beach State at home Tuesday before a trip to Ann Arbor to face No. 20 Michigan on Dec. 4.. San Diego State had a 10-2 record in neutral-site games before losing Friday.

Southern California FG 3FG FT R F TP A TO S

| Goodwin | * | 5-6 | 0-0 | 0-4 | 5 | 2 | 10 | 0 | 1 | 0 | 2 | 19 |
|-------------------------------------------------------------------------------------------|-----|-------------------------------------------------|------------------------------------------------------|------------------------------------------------------|---------------------------------|----------------------------|-----------------------------|---------------------------------|----------------------------|---------------------------------|----------------------------|---------------------------------------|
| Mobley | * | 7-19 | 1-5 | 3-8 | 12 | 2 | 18 | 1 | 0 | 1 | 2 | 37 |
| Ellis | * | 1-6 | 0-2 | 0-2 | 4 | 3 | 2 | 0 | 1 | 0 | 0 | 35 |
| Peterson | * | 6-10 | 1-2 | 3-3 | 6 | 3 | 16 | 3 | 3 | 2 | 1 | 36 |
| Anderson | * | 3-8 | 2-3 | 0-0 | 6 | _1_ | 8 | 4 | 1 | 1 | 0 | 30 |
| <u>Agbonkpolo</u> | | 1-3 | 0-1 | 0-0 | _1_ | _1_ | 2 | 0 | 2 | 0 | _1_ | 12 |
| Morgan | | 1-3 | 0-0 | 0-0 | 8 | 2 | 2 | 1 | 0 | 0 | _1_ | 20 |
| Dixon-Water | s | 0-2 | 0-1 | 0-1 | 3 | 2 | 0 | 1 | 0 | 0 | 0 | 10 |
| TEAM | | | | | 4 | | | | 0 | | | |
| Totals | | 24-57 | 4-14 | 6-18 | 49 | 16 | 58 | 10 | 8 | 4 | 7 | 200 |
| | | | | | | | | | | | | |
| San Diego | Sta | te FG | 3FG | FT | R | F | TP | Α | TO | S | В | MP |
| Johnson | * | 1-3 | 0-1 | 1-3 | 3 | - 1 | 3 | - 1 | 0 | 0 | 0 | 00 |
| Journson | | 1-0 | U-1 | 1-3 | <u> </u> | | <u> </u> | | <u> </u> | U | U | 22 |
| Mensah | * | 4-6 | 0-1 | 0-3 | 7 | 2 | 8 | 0 | 0 | 1 | 3 | 27 |
| Mensah Bradley | * | | | | 7 | 2 | 8 | | 0 | | | 27 24 |
| Mensah | | 4-6 | 0-0 | 0-3 | 7 | 2 | 8 | 0 | 0 | 1 | 3 | 27 |
| Mensah Bradley | * | 4-6 1-7 | 0-0 0-4 | 0-3 1-1 | 7 | 2 | 8 | 0 | 0 | 1 | 3 | 27 24 |
| Mensah Bradley Pulliam | * | 4-6 1-7 4-10 | 0-0 0-4 1-2 | 0-3 1-1 2-4 | 7 4 3 | 2 4 4 | 8 3 11 9 | 2 | 0 1 3 | 1 0 1 1 0 | 3 0 0 | 27 24 34 35 20 |
| Mensah Bradley Pulliam Butler | * | 4-6 1-7 4-10 4-14 | 0-0 0-4 1-2 1-3 | 0-3 1-1 2-4 0-0 | 7 4 3 3 | 2 4 4 | 8 3 11 9 | 2 | 0 1 3 | 1 0 1 | 3 0 0 | 27 24 34 35 20 21 |
| Mensah Bradley Pulliam Butler Dinwiddie Jr. | * | 4-6 1-7 4-10 4-14 0-5 | 0-0 0-4 1-2 1-3 0-4 | 0-3 1-1 2-4 0-0 0-0 | 7 4 3 3 0 | 2 4 4 1 2 | 8 3 11 9 | 0 2 1 1 | 0 1 3 0 | 1 0 1 1 | 3 0 0 0 | 27 24 34 35 20 21 3 |
| Mensah Bradley Pulliam Butler Dinwiddie Jr. Arop | * * | 4-6 1-7 4-10 4-14 0-5 4-7 | 0-0 0-4 1-2 1-3 0-4 1-1 | 0-3 1-1 2-4 0-0 0-0 0-0 | 7 4 3 3 0 6 | 2 4 4 1 2 4 | 8 3 11 9 0 9 | 0 2 1 1 1 0 | 0 1 3 0 1 | 1 0 1 1 0 2 | 3 0 0 0 0 | 27 24 34 35 20 21 |
| Mensah Bradley Pulliam Butler Dinwiddie Jr. Arop Diabate | * * | 4-6 1-7 4-10 4-14 0-5 4-7 0-0 | 0-0 0-4 1-2 1-3 0-4 1-1 0-0 | 0-3 1-1 2-4 0-0 0-0 0-0 0-0 | 7 4 3 3 0 6 | 2 4 4 1 2 4 | 8 3 11 9 0 9 | 0 2 1 1 0 0 | 0 1 3 0 1 0 | 1 0 1 1 0 2 | 3 0 0 0 0 0 | 27 24 34 35 20 21 3 |
| Mensah Bradley Pulliam Butler Dinwiddie Jr. Arop Diabate Baker-Mazai | * * | 4-6 1-7 4-10 4-14 0-5 4-7 0-0 | 0-0 0-4 1-2 1-3 0-4 1-1 0-0 0-1 | 0-3 1-1 2-4 0-0 0-0 0-0 0-0 0-0 | 7 4 3 3 0 6 1 | 2 4 4 1 2 4 | 8 3 11 9 0 9 | 0 2 1 1 1 0 0 | 0 1 3 0 1 0 | 1 0 1 1 0 2 0 | 3 0 0 0 0 0 | 27 24 34 35 20 21 3 |

Halftime: Southern California 22, San Diego State 15. FG%: Southern California 42.1, San Diego State 32.1. 3FG%: Southern California 28.6, San Diego State 17.6. FT%: San Diego State 36.4, Southern California 33.3. Officials: Larry Spaulding, Deron White, Chris Rastatter. Technicals: name



GAME 7

San Diego State 72 Long Beach State 47

Nov. 30, 2021 | San Diego, Calif. Viejas Arena | Att.: 11,917

SAN DIEGO - Trey Pulliam scored 16 points, including the first four in an 18-2 run in the first half that gave San Diego State control en route to a 72-47 win against Long Beach State on Tuesday night at Viejas Arena.

"It was nice to have a little breathing room today," Aztecs head coach Brian Dutcher said. "We created a lead, maintained it, built on it, so we weren't playing in a nail-biter like we've played in the last couple of games. It was good to get out on the break; we worked hard on that. I told the guys if we got stops and rebounds, we'd have the opportunity to run. We've been getting stops, but we haven't been rebounding. We did a little better job of rebounding until the very end, and that allowed us to get out on the fast break."

Matt Bradley had 12 points and Keith Dinwiddie scored 12 off the bench for SDSU (5-2), which beat Long Beach State (2-5) for the seventh straight time and the 15th time in 16 games. Lamont Butler scored 11.

Colin Slater led Long Beach State with eight points.

The Aztecs bounced back from a rough performance in a 58-43 loss to No. 20 Southern California on Friday night in the title game of the Wooden Legacy in Anaheim.

San Diego State will play at No. 24 Michigan on Saturday. It will be coach Brian Dutcher's first time back at Crisler Center since he was on the staffs of Bill Frieder and Steve Fisher from the 1988-89 season until Fisher was fired before the 1997-98 season. Dutcher had a hand in recruiting the Fab Five, including Juwan Howard, who is in his third season as Michigan's coach.

Dutcher followed Fisher to SDSU in 1999 and was elevated to head coach after Fisher retired following the 2016-17 season.

The Aztecs trailed 13-12 when they went on an 18-2 run to take control. Pulliam scored the first four points of the run, on a reverse layup off a turnover and a floater after Lamont Butler stole the ball.

Butler and Chad Baker-Mazara made 3-pointers and Keshad Johnson had a windmill slam dunk to make it 28-15. Dinwiddie made two free throws to finish the run.

| Long Beach Sta | | 3FG | FT | R | <u>F_</u> | TP | <u> A</u> | <u>TO</u> | S | В | MP |
|-----------------------------------------------------------------------------------------------------------------|----------------------------------------------------------------------------------|----------------------------------------------------------------------------------|----------------------------------------------------------------------------------|------------------------------------------------------|----------------------------------------------------------|--------------------------------------------------------------|----------------------------------------------------------|----------------------------------------------------------|-----------------------------------------------------|----------------------------------------------------------|--------------------------------------------------------------------|
| Roberts * | 2-5 | 0-0 | 1-3 | 6 | 0 | 5 | 0 | 2 | 0 | 0 | 20 |
| CODD | 1-2 | 0-1 | 2-2 | 4 | 0 | 4 | 0 | _1_ | 0 | 0 | 20 |
| Murray | 3-13 | 0-1 | 0-0 | | 0 | 6_ | 2 | 3 | _1_ | 0_ | 26 |
| Jones | 3-9 | 0-4 | 0-0 | 4 | 2 | 6 | 0 | 3 | _1_ | _1_ | 24 |
| Traore * | 3-5 | 0-0 | 0-4 | 7 | 4 | 6 | _1_ | _1_ | 0 | _1_ | 20 |
| <u>Hampton</u> | 1-5 | 0-1 | 3-5 | 4 | 2 | 5 | 0 | 4 | 1 | 0 | 19 |
| Scott | 1-1 | 0-0 | 0-0 | 1 | 3 | 2 | 1 | 0 | 0 | 0 | 11 |
| <u>Slater</u> | 3-8 | 0-2 | 2-2 | _1_ | 1_ | 8 | 0 | 3 | 0 | 0 | 21 |
| Mansel | 1-2 | 0-0 | 0-2 | _1_ | _1_ | 2 | 2 | 0 | 0 | 0 | 12 |
| Rotegaard | 0-1 | 0-1 | 1-2 | _1_ | _1_ | 1_ | 0 | 0 | 0 | 0 | 9 |
| Neal | 0-3 | 0-1 | 2-2 | 1 | 1 | 2 | 0 | 1 | 1 | 0 | 11 |
| Rhoden | 0-0 | 0-0 | 0-0 | 0 | 0 | 0 | 0 | 1 | 0 | 0 | 4 |
| Yan | 0-1 | 0-0 | 0-0 | 1_ | 0 | 0 | 0 | 0 | 0 | 0 | 4 |
| TEAM | | | | 4 | | | | 0 | | | |
| Totals | 18-55 | 0-11 | 11-22 | 36 | 15 | 47 | 6 | 19 | 4 | 2 | 200 |
| | | | | | | | | | | | |
| San Diego St | ate FG | 3FG | FT | R | F | TP | Α | TO | s | В | MP |
| San Diego St Johnson * | ate FG | 3FG 0-0 | FT 0-0 | R | <u>F</u> | TP 8 | A | TO | S | B | <u>MP</u> |
| | | | | | | | | | | | MP 18 22 |
| Johnson * | 4-6 | 0-0 | 0-0 | 3 | 4 | 8 | 1 | 1 | 2 | 0 | 18 22 |
| Johnson * Mensah * | 4-6 0-3 | 0-0 0-1 | 0-0 0-0 | 3 | 4 | 8 | 1 2 | 1 | 2 | 0 | 18 22 25 |
| Johnson * Mensah * Bradley * | 4-6 0-3 4-8 | 0-0 0-1 1-2 | 0-0 0-0 3-4 | 3 11 7 | 4 4 | 8 0 12 | 1 2 2 | 1 2 3 | 2 2 | 0 0 | 18 22 |
| Johnson * Mensah * Bradley * Pulliam * | 4-6 0-3 4-8 7-9 | 0-0 0-1 1-2 1-1 | 0-0 0-0 3-4 1-2 | 3 11 7 | 4 4 2 | 8 0 12 16 | 1 2 2 5 | 1 2 3 2 | 2 2 1 2 | 0 0 0 | 18 22 25 24 |
| Johnson * Mensah * Bradley * Pulliam * Butler * | 4-6 0-3 4-8 7-9 3-5 | 0-0 0-1 1-2 1-1 1-2 | 0-0 0-0 3-4 1-2 4-4 | 3 11 7 1 | 4 4 4 2 | 8 0 12 16 | 1 2 2 5 3 | 1 2 3 2 3 | 2 2 1 2 3 | 0 0 0 0 | 18 22 25 24 25 |
| Johnson | 4-6 0-3 4-8 7-9 3-5 0-1 | 0-0 0-1 1-2 1-1 1-2 0-0 | 0-0 0-0 3-4 1-2 4-4 0-0 | 3 11 7 1 1 | 4 4 4 2 1 2 | 8 0 12 16 11 0 | 1 2 2 5 3 | 1 2 3 2 3 0 | 2 2 1 2 3 0 | 0 0 0 0 1 2 | 18 22 25 24 25 17 |
| Johnson * Mensah * Bradley * Pulliam * Butler * Tomaic Dinwiddie | 4-6 0-3 4-8 7-9 3-5 0-1 4-9 | 0-0 0-1 1-2 1-1 1-2 0-0 2-7 | 0-0 0-0 3-4 1-2 4-4 0-0 2-2 | 3 11 7 1 1 1 2 | 4 4 4 2 1 2 | 8 0 12 16 11 0 | 1 2 2 5 3 0 | 1 2 3 2 3 0 | 2 2 1 2 3 0 | 0 0 0 0 1 2 | 18 22 25 24 25 17 21 |
| Johnson * Mensah * Bradley * Pulliam * Butler * Tomaic Dinwiddie Diabate | 4-6 0-3 4-8 7-9 3-5 0-1 4-9 1-4 | 0-0 0-1 1-2 1-1 1-2 0-0 2-7 0-0 | 0-0 0-0 3-4 1-2 4-4 0-0 2-2 1-2 | 3 11 7 1 1 1 2 4 | 4 4 4 2 1 2 1 | 8 0 12 16 11 0 12 3 | 1 2 2 5 3 0 | 1 2 3 2 3 0 1 | 2 2 1 2 3 0 1 | 0 0 0 0 1 2 0 | 18 22 25 24 25 17 21 |
| Johnson * Mensah * Bradley * Pulliam * Butler * Tomaic Dinwiddie Diabate Baker-Mazara | 4-6 0-3 4-8 7-9 3-5 0-1 4-9 1-4 2-7 | 0-0 0-1 1-2 1-1 1-2 0-0 2-7 0-0 1-3 | 0-0 0-0 3-4 1-2 4-4 0-0 2-2 1-2 2-2 | 3 11 7 1 1 1 2 4 | 4 4 4 2 1 2 1 1 0 | 8 0 12 16 11 0 12 3 | 1 2 2 5 3 0 1 0 | 1 2 3 2 3 0 1 0 | 2 2 1 2 3 0 1 0 | 0 0 0 0 1 2 0 | 18 22 25 24 25 17 21 10 18 |
| Johnson * Mensah * Bradley * Pulliam * Butler * Tomaic Dinwiddie Diabate Baker-Mazara Arop | 4-6 0-3 4-8 7-9 3-5 0-1 4-9 1-4 2-7 1-3 | 0-0 0-1 1-2 1-1 1-2 0-0 2-7 0-0 1-3 1-2 | 0-0 0-0 3-4 1-2 4-4 0-0 2-2 1-2 2-2 0-0 | 3 11 7 1 1 1 2 4 2 | 4 4 4 2 1 2 1 0 | 8 0 12 16 11 0 12 3 7 | 1 2 2 5 3 0 1 0 | 1 2 3 2 3 0 1 0 | 2 2 1 2 3 0 1 0 | 0 0 0 0 1 2 0 1 2 | 18 22 25 24 25 17 21 10 18 10 |
| Johnson * Mensah * Bradley * Pulliam * Butler * Tomaic Dinwiddie Diabate Baker-Mazara Arop Alger | 4-6 0-3 4-8 7-9 3-5 0-1 4-9 1-4 2-7 1-3 0-3 | 0-0 0-1 1-2 1-1 1-2 0-0 2-7 0-0 1-3 1-2 0-2 | 0-0 0-0 3-4 1-2 4-4 0-0 2-2 1-2 2-2 0-0 | 3 11 7 1 1 1 2 4 2 1 | 4 4 4 2 1 2 1 0 1 | 8 0 12 16 11 0 12 3 7 | 1 2 2 5 3 0 1 0 1 0 | 1 2 3 2 3 0 1 0 1 0 | 2 2 1 2 3 0 1 0 1 | 0 0 0 0 1 2 0 1 2 0 | 18 22 25 24 25 17 21 10 18 |
| Johnson * Mensah * Bradley * Pulliam * Butler * Tomaic Dinwiddie Diabate Baker-Mazara Arop Alger Broughton, Ty. | 4-6 0-3 4-8 7-9 3-5 0-1 4-9 1-4 2-7 1-3 0-3 | 0-0 0-1 1-2 1-1 1-2 0-0 2-7 0-0 1-3 1-2 0-2 | 0-0 0-0 3-4 1-2 4-4 0-0 2-2 1-2 2-2 0-0 0-0 | 3 11 7 1 1 1 2 4 2 1 0 | 4 4 4 2 1 2 1 1 0 1 | 8 0 12 16 11 0 12 3 7 3 0 | 1 2 2 5 3 0 1 0 1 0 0 | 1 2 3 2 3 0 1 0 1 0 0 | 2 2 1 2 3 0 1 0 1 0 | 0 0 0 0 1 2 0 1 2 0 0 | 18 22 25 24 25 17 21 10 18 10 3 |
| Johnson * Mensah * Bradley * Pulliam * Butler * Tomaic Dinwiddie Diabate Baker-Mazara Arop Alger Barnett | 4-6 0-3 4-8 7-9 3-5 0-1 4-9 1-4 2-7 1-3 0-3 0-0 | 0-0 0-1 1-2 1-1 1-2 0-0 2-7 0-0 1-3 1-2 0-2 0-0 | 0-0 0-0 3-4 1-2 4-4 0-0 2-2 1-2 2-2 0-0 0-0 0-0 | 3 11 7 1 1 2 4 2 1 0 0 | 4 4 4 2 1 2 1 1 0 1 1 0 | 8 0 12 16 11 0 12 3 7 3 0 0 | 1 2 2 5 3 0 1 0 1 0 0 0 | 1 2 3 2 3 0 1 0 1 0 0 0 | 2 2 1 2 3 0 1 0 1 0 1 | 0 0 0 0 1 2 0 1 2 0 0 0 | 18 22 25 24 25 17 21 10 18 10 3 3 |

Halftime: San Diego State 35, Long Beach State 21. FG%: San Diego State 43.3, Long Beach State 32.7. 3FG%: San Diego State 33.3, Long Beach State 00.0. FT%: San Diego State 81.3, Long Beach State 50.0 Officials: Gregory Nixon, Shawn Lehigh, Nate Harris. Technicals: none.



GAME 8

No. 24 Michigan 72 San Diego State 58

Dec. 4, 2021 | Ann Arbor, Mich Crisler Center | Att.: 12.523

ANN ARBOR, Mich. - Matt Bradley scored 22 points, one of his season high, but it wasn't enough in San Diego State's 72-58 loss at No. 24 Michigan on Saturday afternoon in the Crisler Center.

"I've challenged this team," Aztecs head coach Brian Dutcher said. "I've given us a really difficult schedule. We set a game plan. Michigan had been struggling from three; they were shooting I think 29 percent for the year. (Michigan center Hunter) Dickinson had made one three all year and people basically weren't guarding him. And to his credit, he stepped up and made three today. They (average) five as a team. I think they hit 11 today...11-for-20. So when you run into a team that shoots that high percentage from three, especially in their home gym, it's hard to get a win."

Aztec senior forward Nathan Mensah had two blocks and moved into a tie with San Diego State Hall of Famer Michael Cage for fourth place on the program's career blocks list with 118.

Dickinson had 23 points and 14 rebounds, freshman Caleb Houstan scored a season-high 17 points for the Wolverines.

The Wolverines (5-3) led by just two points at halftime, coming off a 21-point loss at North Carolina. They bounced back and pulled away with a 17-2 run to take a 64-45 lead.

The Aztecs (5-3) were led by Bradley's 22 points and Keshad Johnson had seven rebounds to lead SDSU.

"We played a solid first half," Dutcher said. "We wore down. Trey (Pulliam) wore down. All the things we put on the board; win the free throw battle, we led that at half (and) won that for the game. Win the rebounding war. We were up two rebounds in the first half, and I think they outrebounded us by three. So, we had some keys to the game. Taking away the three was not one of them. That was intentional. Obviously, we rolled the dice, and they made a lot of threes today and that always wins college games. I don't think we give up more than five a game when we concentrate on that. We had a different set of thoughts about this game. We're going to give them some threes, and to their credit they stepped up and made them."

FAMILIAR FACE

San Diego State coach Brian Dutcher helped recruit Michigan coach Juwan Howard to play for the Wolverines three decades ago when he was an assistant under Steve Fisher. Dutcher 10 seasons as an assistant at Michigan from 1988-89 through 1997-98. He succeeded Fisher at San Diego State in 2017.

| San Diego S | tate FG | 3FG | FT | R | F | TP | Α | TO | S | В | MP |
|------------------------|------------|------|------|-----|----|----|-----|-----|---|---|-----|
| Johnson 3 | 2-6 | 0-2 | 1-2 | 7 | 0 | 5 | 0 | 1 | 0 | 1 | 22 |
| Mensah 3 | 2-5 | 0-1 | 0-0 | 5 | 2 | 4 | 0 | 2 | 0 | 2 | 26 |
| Seiko ³ | 1-5 | 1-5 | 0-0 | 2 | 0 | 3 | 1 | 1 | 1 | 0 | 32 |
| Bradley 3 | 9-16 | 2-5 | 2-3 | 4 | 3 | 22 | 2 | 5 | 2 | 0 | 33 |
| Pulliam ³ | 2-9 | 0-2 | 3-4 | 5 | 4 | 7 | 2 | 2 | 2 | 0 | 37 |
| Dinwiddie Jr. | 3-8 | 2-6 | 0-0 | 2 | 2 | 8 | 0 | 1 | 1 | 0 | 14 |
| Tomaic | 1-2 | 0-0 | 0-1 | 2 | 1 | 2 | 1 | 1 | 0 | 1 | 16 |
| Arop | 0-1 | 0-0 | 0-0 | 4 | 0 | 0 | 0 | 1 | 0 | 0 | 11 |
| Baker-Mazara | 2-4 | 1-2 | 2-2 | 1 | 1 | 7 | 0 | 0 | 0 | 0 | 8 |
| TEAM | | | | 1 | | | | 2 | | | |
| Totals | 22-56 | 6-23 | 8-12 | 33 | 13 | 58 | 6 | 16 | 6 | 4 | 200 |
| Michigan | FG | 3FG | FT | R | F | TP | Α | TO | S | В | MP |
| Diabate 3 | 1-3 | 0-0 | 0-0 | 0 | 0 | 2 | 0 | - 1 | 0 | 1 | 7 |
| Dickinson 3 | 10-16 | 3-3 | 0-0 | 14 | 3 | 23 | 3 | 0 | 3 | 1 | 39 |
| Jones ' | 2-4 | 0-1 | 0-0 | - 1 | 3 | 4 | - 1 | - 1 | 0 | 0 | 17 |
| Houstan 3 | 6-10 | 4-5 | 1-2 | 5 | 2 | 14 | 1 | 2 | 2 | 0 | 35 |
| Brooks 3 | 3-11 | 2-6 | 2-3 | 4 | 2 | 10 | 5 | 3 | 3 | 1 | 39 |
| Johns Jr. | 1-2 | 1-2 | 0-0 | 0 | 1 | 3 | 0 | - 1 | 0 | 0 | 14 |
| Collins | 3-7 | 0-0 | 2-6 | 4 | 2 | 8 | 3 | - 1 | 1 | 0 | 24 |
| Williams II | 0.5 | 1.0 | 0.0 | 6 | 1 | 5 | 0 | 2 | 0 | 0 | 21 |
| | 2-5 | 1-2 | 0-0 | 0 | | | | | | | |
| Jackson | 2-5 0-2 | 0-1 | 0-0 | 0 | 0 | 0 | 0 | 0 | 0 | 0 | 3 |
| <u>Jackson</u> TEAM | | | | | _ | | | | | | |

Halftime: Michigan 36, San Diego State 34. FG%: Michigan 46.7, San Diego State 39.3. 3FG%: Michigan 55.0, San Diego State 26.1. FT%: San Diego State 66.7, Michigan 45.5. Officials: Kelly Pfeifer, Lewis Garrison, Deldre Carr. Technicals: none.



GAME 9 San Diego State 66 Cal State Fullerton 56

Dec. 8, 2021 | San Diego, Calif. Vieigs Arena | Att.: 11.823

SAN DIEGO - Three Aztecs scored in double figures and the San Diego State men's basketball team hit a season-best eight three pointers in a 66-56 victory over the Cal State Fullerton Titans on Wednesday night in Vieias Arena.

"I know I've said this before and I'm going say it again. 'It's hard to win a college basketball game,'" Aztec head coach Brian Dutcher said. "I don't care where you're playing, who you're playing, it's hard to win a game. And to our credit, we found a way to win. Everybody deals with adversity. You know, not having Lamont (Butler); Tairou (Daibate) is out; AG (Aguek Arop), he couldn't go. At pregame meal today, Josh (Tomaic) said he didn't think he could play because his hip was bothering him. He missed two days of practice and just went to walk-through today and he found a way to gut it out and give us valuable minutes when Keshad got in foul trouble. So, can we play better? 100 percent we can play better. But did we play good enough to win tonight? Yes, we did. And so, I'm happy with that."

Matt Bradley led the offensive charge with his second consecutive game with 22 points. He also chipped in with a share of the team lead with three assists and added two rebounds and a steal. Trey Pulliam finished with 15 points, career-bests with seven boards and four steals as well as three assists and a block. Adam Seiko with 11 points, his first double digit scoring effort of the year and chipped in with three rebounds, two steals and an assist.

Leading by a point, 52-51 with 3:57 to play, Bradley took over. He made the second and third of three straight buckets from the San Bernardino native, and he then assisted on a Seiko 3-pointer to give San Diego State (6-3) a six-point cushion which it pushed to double digits by the final horn.

The Aztecs limited the Cal State Fullerton (4-5) to 38.9 percent shooting in the game; the sixth time in eight games this season SDSU has held its opponent to less than 40 percent from the floor. San Diego State equaled a season-best with 15 assists and used those on 24 made baskets.

Both its 11 steals and 16 turnovers forced are the second most in a game this year by the Aztecs and led to 21 points for San Diego State.

The Titan offense was led by Tray Maddox Jr.'s 15 points and Vincent Lee topped the squad with seven rebounds.

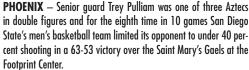
| Cal State Fu | ılle | rton FG | 3FG | FT | R | F | TP | Α | TO | S | В | MP |
|--------------------------|------|---------|------|------------|----|--------|--------|--------|-----|-----|---|-----|
| Lee | * | 3-4 | 0-0 | 1-2 | 7 | 2 | 7 | 1 | 1 | 0 | 0 | 35 |
| Anosike | * | 4-9 | 0-1 | 1-2 | 6 | 4 | 9 | 3 | 4 | - 1 | 0 | 34 |
| Maddox Jr., T | * | 6-14 | 3-8 | 0-0 | 0 | 4 | 15 | - 1 | 2 | 1 | 0 | 29 |
| Milstead | * | 1-4 | 0-2 | 2-2 | 0 | 4 | 4 | 3 | 2 | 1 | 0 | 17 |
| San Antonio | * | 1-3 | 1-2 | 0-0 | 2 | 0 | 3 | 1 | 1 | 1 | 0 | 20 |
| Wrightsell Jr. | | 0-5 | 0-3 | 2-2 | 4 | 2 | 2 | 0 | 5 | 1 | 0 | 26 |
| Maddox Jr., | D | 4-8 | 3-5 | 0-0 | 3 | 3 | -11 | - 1 | 0 | - 1 | 0 | 22 |
| Doumbia | | 0-1 | 0-1 | 0-0 | 0 | 0 | 0 | 0 | - 1 | 1 | 0 | 6 |
| Laku | | 1-1 | 0-0 | 0-0 | 0 | 0 | 2 | 0 | 0 | 0 | 0 | 5 |
| Harris | | 1-5 | 0-0 | 1-2 | 2 | 0 | 3 | 0 | 0 | 1 | 0 | 6 |
| ΓΕΑΜ | | | | | 5 | | | | 0 | | | |
| Totals | | 21-54 | 7-22 | 7-10 | 29 | 19 | 56 | 10 | 16 | 8 | 0 | 200 |
| | | | | | | | | | | | | |
| San Diego | Sto | ate FG | 3FG | FT | R | F | TP | Α | TO | S | В | MP |
| Johnson | * | 1-3 | 0-1 | 0-0 | 2 | 4 | 2 | 3 | 2 | 1 | 1 | 16 |
| Mensah | * | 2-5 | 0-0 | 2-4 | 9 | 1 | 6 | 2 | 4 | 2 | 3 | 32 |
| Seiko | * | 4-6 | 3-4 | 0-0 | 3 | 0 | -11 | _1_ | 0 | 2 | 0 | 35 |
| Bradley | * | 8-18 | 2-4 | 4-4 | 2 | 1 | 22 | 3 | 2 | 1 | 0 | 35 |
| Pulliam | * | 5-10 | 1-3 | 4-4 | 7 | 2 | 15 | 3 | 5 | 4 | 1 | 37 |
| | | 2-5 | 1-3 | 0-2 | 4 | - 1 | 5 | 1 | 1 | 1 | 0 | 29 |
| Tomaic | | | | | | | | | | | | - |
| Iomaic Dinwiddie | | 0-1 | 0-1 | 0-0 | 1 | 2 | 0 | 0 | 1 | 0 | 0 | 5 |
| | a | | | 0-0 0-0 | 3 | 2 1 | 0 5 | 0 2 | 11_ | 0 | 0 | 13 |
| Dinwiddie | a | 0-1 | 0-1 | | _ | | | | 1 0 | | | |
| Dinwiddie Baker-Mazar | a | 0-1 | 0-1 | | 3 | | | | 1 | | | |

Halftime: San Diego State 32, Cal State Fullerton 22. FG%: San Diego State 45.3, Cal State Fullerton 38.9. 3FG%: San Diego State 44.4, Cal State Fullerton 31.8. FT%: San Diego State 71.4, Cal State Fullerton 70.0 Officials: Mike Scyphers, Frank Harvey III, Casey McCellan. Technicals: none



GAME 10 San Diego State 63 Saint Mary's 53

Dec. 17, 2021 | Phoenix, Ariz. Footpring Center | Att.: 1,500



Pulliam led all scorers with 15 points on 6-of-11 shooting from the field, including going 1-of-1 from the bonus distance and was 2-of-2 from the line. In addition, he totaled a game-high six assists and had a steal. Matt Bradley recorded 14 points to go along with two assists, two rebounds and two steals and Adam Seiko equaled a career-best four 3-pointers on four attempts and finished with a season-high 12 points.

Leading 26-25 at the half, San Diego State (7-3) came out in the second half and built an 11-point advantage, 46-35 with 14:23 to play. It looked like SDSU would run away with the game, but Saint Mary's (10-3) had other ideas.

The Gaels went on a 13-3 run over the next seven minutes to slice the Aztecs' lead to a single point, 49-48 with 7:33 to go.

SDSU then sank five free throws followed by a Seiko three to push its advantage back to nine points. Saint Mary's then hit five unanswered points to cut its deficit to four, 57-53 with 2:49 left. From there Bradley hit a layup, and Pulliam added two free throws and another layup to secure the 63-53 victory.

Senior Forward Nathan Mensah dominated on the defensive end finishing with 13 rebounds, five points and three blocks. In two games against Saint Mary's, in the last two years, Mensah scored 23 points, grabbed 26 rebounds and blocked nine shots.

San Diego State returns to action on Wednesday, Dec. 22, when it hosts UC San Diego in Viejas Arena.

| San Diego St | ate FG | 3FG | FT | R | F | TP | Α | TO | S | В | MP |
|---------------------------------------------------------------------|-------------------------------------------------------|------------------------------------------------------|------------------------------------------------------|---------------------------------|---------------------------------|--------------------------|---------------------------------|--------------------------------------|--------------------------------------|----------------------------|----------------------------------------------|
| Johnson * | 2-3 | 0-0 | 2-3 | 2 | 0 | 6 | 0 | 1 | 2 | 0 | 30 |
| Mensah * | 2-10 | 0-0 | 1-2 | 13 | 3 | 5 | 0 | 2 | 2 | 3 | 30 |
| Seiko * | 4-4 | 4-4 | 0-1 | 2 | 2 | 13 | 1 | 1 | 0 | 0 | 32 |
| Bradley * | 5-14 | 0-3 | 4-4 | 2 | 1 | 14 | 2 | 3 | 2 | 0 | 36 |
| Pulliam * | 6-11 | 1-1 | 2-2 | 1 | 3 | 15 | 6 | 4 | 1 | 0 | 37 |
| Dinwiddie Jr. | 1-4 | 0-0 | 0-0 | 2 | _1_ | 2 | 0 | 0 | 0 | 0 | 8 |
| Tomaic | 1-1 | 1-1 | 0-0 | 0 | 3 | 3 | 0 | 1_ | _1_ | 0 | 8 |
| Arop | 1-5 | 0-0 | 1-2 | 5 | 1 | 3 | 1 | 2 | 2 | 0 | 11 |
| Baker-Mazara | 1-2 | 1-1 | 0-0 | 1 | 2 | 3 | 0 | 0 | 0 | 0 | 8 |
| TEAM | | | | 7 | | | | 0 | | | |
| Totals | 23-54 | 7-10 | 10-14 | 35 | 16 | 63 | 10 | 14 | 10 | 3 | 200 |
| | | | | | | | | | | | |
| | | | | | | | | | | | |
| Saint Mary's | FG | 3FG | FT | R | F | TP | A | TO | s | В | MP |
| Tass * | FG 4-7 | 3FG 0-0 | FT 4-4 | 4 | F | | A 2 | TO | 0 | B | |
| Tass * Bowen * | | | | 4 8 | 3 | TP 12 3 | | | | | MP 29 38 |
| Tass * | 4-7 | 0-0 | 4-4 | 4 | 3 | TP | 2 | 4 | 0 | 3 | MP 29 |
| Tass * Bowen * | 4-7 1-4 | 0-0 1-2 | 4-4 0-0 | 4 8 | 3 | TP 12 3 | 2 | 4 0 | 0 | 3 | MP 29 38 |
| Tass * Bowen * Johnson * | 4-7 1-4 2-6 | 0-0 1-2 0-0 | 4-4 0-0 0-2 | 4 8 7 | 3 0 4 | TP 12 3 4 | 2 2 0 | 4 0 1 | 0 2 0 | 3 0 0 | MP 29 38 23 |
| Tass * | 4-7 1-4 2-6 6-14 | 0-0 1-2 0-0 1-3 | 4-4 0-0 0-2 0-0 | 4 8 7 3 | 3 0 4 3 | TP 12 3 4 13 | 2 2 0 2 | 4 0 1 2 | 0 2 0 | 3 0 0 | MP 29 38 23 31 |
| Tass * Bowen * Johnson * Kuhse * Ducas * | 4-7 1-4 2-6 6-14 1-6 | 0-0 1-2 0-0 1-3 1-5 | 4-4 0-0 0-2 0-0 2-2 | 4 8 7 3 6 | 3 0 4 3 | TP 12 3 4 13 | 2 2 0 2 0 | 4 0 1 2 | 0 2 0 0 | 3 0 0 0 | MP 29 38 23 31 29 |
| Tass * Bowen * Johnson * Kuhse * Ducas * | 4-7 1-4 2-6 6-14 1-6 0-4 | 0-0 1-2 0-0 1-3 1-5 0-3 | 4-4 0-0 0-2 0-0 2-2 2-4 | 4 8 7 3 6 | 3 0 4 3 3 | TP 12 3 4 13 5 | 2 2 0 2 0 0 | 4 0 1 2 1 4 | 0 2 0 0 0 | 3 0 0 0 0 | MP 29 38 23 31 29 |
| Tass * Bowen * Johnson * Kuhse * Ducas * Fotu Marciulionis | 4-7 1-4 2-6 6-14 1-6 0-4 4-9 | 0-0 1-2 0-0 1-3 1-5 0-3 1-5 | 4-4 0-0 0-2 0-0 2-2 2-4 0-0 | 4 8 7 3 6 1 2 | 3 0 4 3 3 1 | TP 12 3 4 13 5 2 | 2 0 2 0 0 0 | 4 0 1 2 1 4 | 0 2 0 0 0 0 | 3 0 0 0 0 0 | MP 29 38 23 31 29 12 26 |
| Tass * Bowen * Johnson * Kuhse * Ducas * Fotu Marciulionis Mullins | 4-7 1-4 2-6 6-14 1-6 0-4 4-9 1-2 | 0-0 1-2 0-0 1-3 1-5 0-3 1-5 1-2 | 4-4 0-0 0-2 0-0 2-2 2-4 0-0 2-2 | 4 8 7 3 6 1 2 | 3 0 4 3 3 1 3 | TP 12 3 4 13 5 2 9 | 2 2 0 2 0 0 0 | 4 0 1 2 1 4 1 0 | 0 2 0 0 0 0 4 1 | 3 0 0 0 0 0 | 29 38 23 31 29 12 26 |

Halftime: San Diego State 26, Saint Mary's 25. FG%: San Diego State 42.6, Saint Mary's 36.5. 3FG%: San Diego State 70.0, Saint Mary's 25.0. FT%: San Diego State 71.4, Saint Mary's 71.4. Officials: Keith Kimble, DJ Carstensen, Rob Riley. Technicals: none.



GAME 11

San Diego State 78 UC San Diego 57

Dec. 22, 2021 | San Diego, Calif. Viejas Arena | Att.: 10,912

SAN DIEGO — Four Aztecs scored in double figures led by Nathan Mensah's career-high 19 points as the San Diego State men's basketball team cruised to a 78-57 victory over the UC San Diego Tritons 78-57 on Wednesday night at Viejas Arena.

"We shot the ball very well," Aztec head coach Brain Dutcher said. "I think it's the third or fourth game in a row where we really shot the three well. When we do that, we're a lot more dangerous. It opens everything up. Nathan Mensah was good around the basket today. He had the same looks against Saint Mary's and couldn't get them to fall. But to his credit, he kept his confidence up."

Mensah scored the game's first bucket, six of the team's first 10 points and finished the night 9-of-12 from the floor and 1-of-2 from the line. He added a game-high nine rebounds and blocked two shots. It was the 18th consecutive game the Accra, Ghana native has had at least one blocked shot and the eighth straight with multiple blocked shots.

In the first 20 minutes, San Diego State (8-3) hit 19-of-33 field goals for a season-best 57.6 percent for the half and finished the game shooting 54.1 percent (33-of-61), also a season high.

The Aztecs had 23 assists on 33 made baskets and hit a season-high nine 3-pointers. They outrebounded the Tritons 33-to-29, including 8-to-7 on the offensive glass and had a 7-to-2 advantage in second-chance points. SDSU forced 18 UCSD turnovers which they converted into 21 points.

SDSU used a 10-0 run in the first half to turn a seven-point game, 33-26 with 4:07 to go before halftime into a 17-point advantage with just under a 1:30 to go before intermission and took a 15 point, 45-30 lead into the break.

The Aztecs maintained its double-digit lead throughout the second half, with UC San Diego (6-5) get as close as 10 points with just under 12 minutes to play, but SDSU then went on a 14-0 run to blow the game open and cruised to the 21-point victory.

Joining Mensah in double figures were Keshad Johnson with 13 points on 6-of-8 from the field, including 1-of-2 from distance. He added seven rebounds, four assists and a career-best with three blocks. Matt Bradley also finished with 13 points, five rebounds, six assists and two steals. Adam Seiko wound up with 11 points, two assists, a steal.

UC San Diego

| OC 3011 Diego | ru e | JIU. | rı_ | | r_ | IF | A_ | 10 | | D_ | INL |
|-----------------|--------|------|-----|-----|-----|-----|-----|-----|-----|----|-----|
| Rocak * | 4-15 | 0-1 | 2-2 | 6 | 2 | 10 | 2 | 4 | 0 | 0 | 27 |
| Nwaokorie * | 4-6 | 1-3 | 0-0 | 4 | 5 | 9 | 0 | 4 | 1 | 0 | 21 |
| Pope * | 2-5 | 1-1 | 5-5 | 4 | 0 | 10 | 0 | 1 | 0 | 1 | 31 |
| Killingsworth * | 2-5 | 0-2 | 0-0 | 6 | 2 | 4 | 2 | 2 | 0 | 0 | 32 |
| Roquemore * | 1-4 | 0-2 | 1-1 | - 1 | - 1 | 3 | 4 | 2 | 1 | 0 | 32 |
| Kosakowski | 6-9 | 6-9 | 0-1 | 1 | 0 | 18 | 0 | 3 | 0 | 0 | 26 |
| Gray | 0-1 | 0-0 | 0-0 | 0 | 0 | 0 | 2 | 0 | 0 | 0 | 13 |
| Vulikic | 1-6 | 1-4 | 0-0 | 0 | 1 | 3 | 2 | 0 | 0 | 0 | 16 |
| Pearson Jr. | 0-0 | 0-0 | 0-0 | 0 | 0 | 0 | 0 | 0 | _1_ | 0 | 1 |
| DeGraaf | 0-0 | 0-0 | 0-0 | 0 | 0 | 0 | _1_ | 0 | 0 | 0 | 1 |
| TEAM | | | | 7 | | | | 2 | | | |
| Totals | 20-51 | 9-22 | 8-9 | 29 | 11 | 57 | 13 | 18 | 3 | 1 | 200 |
| | | | | | | | | | | | |
| San Diego St | ate FG | 3FG | FT | R | F | TP | Α | TO | S | В | MP |
| Johnson * | 6-8 | 1-2 | 0-2 | 7 | 0 | 13 | 4 | 1 | 0 | 3 | 27 |
| Mensah * | 9-12 | 0-0 | 1-2 | 9 | 1 | 19 | 0 | 0 | 0 | 2 | 26 |
| Seiko * | 4-10 | 3-6 | 0-0 | 1 | 1 | -11 | 2 | 0 | 1 | 0 | 30 |
| Bradley * | 5-12 | 3-6 | 0-0 | 5 | 1 | 13 | 6 | 3 | 2 | 0 | 31 |
| Pulliam * | 1-6 | 1-2 | 1-1 | 2 | 2 | 4 | 7 | 2 | 1_ | 0 | 33 |
| Dinwiddie Jr. | 2-3 | 1-2 | 0-0 | 1 | 1 | 5 | 1 | 1 | 0 | 0 | 16 |
| Baker-Mazara | 3-6 | 0-1 | 0-0 | 0 | 0 | 6 | 2 | 0 | 2 | 0 | 10 |
| Tomaic | 1-1 | 0-0 | 0-0 | 3 | 0 | 2 | 1 | 0 | 0 | 0 | 12 |
| Arop | 1-2 | 0-0 | 1-1 | 0 | 2 | 3 | 0 | 1 | 2 | 0 | 8 |
| <u>Diabate</u> | 1-1 | 0-0 | 0-0 | 1 | 0 | 2 | 0 | 0 | 0 | 1 | 5 |
| Barnett | 0-0 | 0-0 | 0-0 | 0 | 0 | 0 | 0 | 0 | 0 | 0 | 2 |
| Alger | 0-0 | 0-0 | 0-0 | 0 | 0 | 0 | 0 | _1_ | 0 | 0 | 1 |
| Broughton, Ty. | 0-0 | 0-0 | 0-0 | 1 | 0 | 0 | 0 | 0 | 0 | 0 | 1 |
| TEAM | | | | 3 | | | | 0 | | | |
| Totals | 33-61 | 9-19 | 3-7 | 33 | 8 | 78 | 23 | 9 | 8 | 6 | 200 |

Halftime: San Diego State 45, UC San Diego 30. FG%: San Diego State 54.1, UC San Diego 39.2. 3FG%: San Diego State 47.4, UC San Diego 40.9. FT%: UC San Diego 88.9, San Diego State 42.9. Officials: Eric Curry, Scott Brown, Ryan Holmes. Technicals: none.



GAME 12

San Diego State 62 UNLV 55

Jan. 1, 2022 | Las Vegas, Nev. Thomas & Mack Center | Att.: 5,082

LAS VEGAS - Matt Bradley had 17 points and seven rebounds and Keshad Johnson recorded his first career double double, 10 points and 11 rebounds, to carry San Diego State to a 62-55 win over UNLV on Saturday in each program's Mountain West Conference opener. The victory was San Diego State's 15th-straight against Mountain West Conference opponents and its 12th win against UNLV in Thomas & Mack Center in its last 13 tries.

San Diego State (9-3, 1-0) earned its fourth consecutive victory. Chad Baker added 11 points. Nathan Mensah had 10 points, seven rebounds and four blocks to move in to third place on the program's career blocked shots list. He has 130 rejections in his Aztecs career.

The Aztecs held UNLV to 29.7 percent field goal shooting. That is the lowest for the Runnin' Rebels since they shot 29.0 percent against No. 14 North Carolina on Nov. 30, 2020 (neutral site game). The last time they were held to this percentage or lower at Thomas & Mack Center was Jan. 4, 2017, against Boise State

Trailing by as many as seven points, 20-13, midway through the first half, SDSU used a 22-12 run in the final nine minutes to take a three-point, 35-32 advantage into the intermission.

The San Diego State defense limited UNLV to 23 points in the second half, a season low for the team, and built a 10-point lead with just over half a minute to play before earning the seven point victory.

SDSU dominated the paint, outscoring UNLV 30-16 and it outrebounded the Runnin' Rebels, 55-42. For the Aztecs, it enjoyed season highs in offensive rebounds (19), defensive rebounds (36), total rebounds (55) and rebound margin (+13).

Donovan Williams had 16 points and three blocks for the Runnin' Rebels (8-6, 0-1), whose four-game win streak ended. Bryce Hamilton added 15 points. Royce Hamm Jr. had 14 rebounds.

San Diego State won the game despite being with out two starting guards in Trey Pulliam and Lamont Butler. The pair are averaging 20.3 of the team's 64.5 points per game.

THE BIG NOTE

Brian Dutcher has been on the SDSU sidelines for 35 of SDSU's 39 victories in the series. Those 35 wins have come against 10 different UNLV head coaches (Bill Bayno, Max Good, Charlie Spoonhour, Jay Spoonhour, Lon Kruger, Dave Rice, Todd Simon, Marvin Menzies, T.J. Otzelberger and Kevin Kruger).

| San Diego | Sto | ate FG | 3FG | FT | R | F | TP | Α | TO | S | В | MP |
|------------------------------------------------------------|------|--------------------------------------------------------|------------------------------------------------|-----------------------------------------------|----------------------------------|---------------------------------|-----------------------------------|---------------------------------|----------------------------|---------------------------------|--------------------------------------|----------------------------------------|
| Johnson | * | 4-8 | 0-2 | 2-3 | 11 | 3 | 10 | 0 | 1 | 0 | 1 | 30 |
| Mensah | * | 3-14 | 0-0 | 4-8 | 7 | 2 | 10 | 1 | 1 | 0 | 4 | 29 |
| Seiko | * | 1-2 | 0-1 | 2-2 | 7 | 2 | 4 | 3 | 2 | 0 | 0 | 38 |
| Bradley | * | 5-18 | 2-7 | 5-6 | 7 | 3 | 17 | 0 | 1 | 2 | 0 | 34 |
| Dinwiddie J | r. * | 0-5 | 0-3 | 1-2 | 2 | _1_ | _1_ | 2 | 0 | 0 | 0 | 15 |
| Baker-Maza | ıra | 5-6 | 1-1 | 0-0 | 5 | 2 | 11 | 0 | 3 | 1 | 2 | 18 |
| Arop | | 4-8 | 0-1 | 1-3 | 8 | 3 | 9 | 0 | 1 | 4 | 0 | 22 |
| Tomaic | | 0-0 | 0-0 | 0-0 | 0 | 2 | 0 | 0 | 0 | 0 | 0 | 8 |
| Barnett | | 0-0 | 0-0 | 0-0 | 0 | 0 | 0 | 0 | _1_ | 0 | 0 | 2 |
| Diabate | | 0-4 | 0-0 | 0-0 | 4 | 0 | 0 | 0 | 0 | 0 | 0 | 5 |
| TEAM | | | | | 4 | | | | 0 | | | |
| Totals | | 22-65 | 3-15 | 15-24 | 55 | 18 | 62 | 6 | 10 | 7 | 7 | 200 |
| | | | | | | | | | | | | |
| UNLV | | FG | 3FG | FT | R | F | TP | Α | то | s | В | MP |
| | * | FG 5-13 | 3FG | FT 5-9 | <u>R</u> | | TP | A 1 | TO | S | B | <u>MP</u> 26 |
| UNLV Williams Hamm Jr. | * | | | | | | | | | | | 26 |
| Williams | _ | 5-13 | 1-1 | 5-9 | 4 | 2 | 16 | 1 | 1 | 0 | 3 | |
| Williams Hamm Jr. | * | 5-13 2-5 | 1-1 0-1 | 5-9 1-3 | 14 | 2 | 16 5 | 1 | 1 2 | 0 | 3 | 26 22 |
| Williams Hamm Jr. McCabe | * | 5-13 2-5 1-8 | 1-1 0-1 1-5 | 5-9 1-3 0-0 | 14 | 2 5 3 | 16 5 3 | 1 1 5 | 1 2 3 | 0 0 | 3 0 0 | 26 22 36 |
| Williams Hamm Jr. McCabe Hamilton | * | 5-13 2-5 1-8 6-19 | 1-1 0-1 1-5 3-11 | 5-9 1-3 0-0 0-0 | 14 1 1 3 | 2 5 3 2 | 16 5 3 15 | 1 5 3 | 1 2 3 3 | 0 0 0 0 | 3 0 0 | 26 22 36 37 |
| Williams Hamm Jr. McCabe Hamilton Baker Iwuakor | * | 5-13 2-5 1-8 6-19 2-6 | 1-1 0-1 1-5 3-11 1-5 | 5-9 1-3 0-0 0-0 2-2 | 14 1 1 3 | 2 5 3 2 | 16 5 3 15 7 | 1 1 5 3 2 | 1 2 3 3 | 0 0 0 0 0 | 3 0 0 0 | 26 22 36 37 26 |
| Williams Hamm Jr. McCabe Hamilton Baker | * | 5-13 2-5 1-8 6-19 2-6 0-1 | 1-1 0-1 1-5 3-11 1-5 0-0 | 5-9 1-3 0-0 0-0 2-2 0-0 | 4 14 1 3 1 4 | 2 5 3 2 1 4 | 16 5 3 15 7 | 1 1 5 3 2 | 1 2 3 3 1 0 | 0 0 0 0 0 | 3 0 0 0 0 0 | 26 22 36 37 26 13 21 |
| Williams Hamm Jr. McCabe Hamilton Baker Iwuakor Nuga | * | 5-13 2-5 1-8 6-19 2-6 0-1 3-9 | 1-1 0-1 1-5 3-11 1-5 0-0 1-5 | 5-9 1-3 0-0 0-0 2-2 0-0 0-0 | 4 14 1 3 1 4 5 | 2 5 3 2 1 4 2 | 16 5 3 15 7 0 | 1 1 5 3 2 0 | 1 2 3 3 1 0 | 0 0 0 0 0 1 | 3 0 0 0 0 0 2 | 26 22 36 37 26 13 |
| Williams Hamm Jr. McCabe Hamilton Baker Iwuakor Nuga Muoka | * | 5-13 2-5 1-8 6-19 2-6 0-1 3-9 0-2 | 1-1 0-1 1-5 3-11 1-5 0-0 1-5 | 5-9 1-3 0-0 0-0 2-2 0-0 0-0 | 4 14 1 3 1 4 5 | 2 5 3 2 1 4 2 | 16 5 3 15 7 0 7 | 1 1 5 3 2 0 0 | 1 2 3 3 1 0 | 0 0 0 0 1 1 1 | 3 0 0 0 0 2 0 2 | 26 22 36 37 26 13 21 |

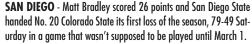
Halftime: San Diego State 35, UNLV 32. FG%: San Diego State 33.8, UNLV 29.7. 3FG%: UNLV 25.0, San Diego State 20.0. FT%: San Diego State 62.5, UNLV 62.5. Officials: Eric Curry, Gergory Nixon, Rob Kueneman. Technicals: none.



GAME 13

San Diego State 79 No. 20 Colorado State 49

Jan. 8, 2022 | San Diego, Calif. Viejas Arena | Att.: 10,323



Chad Baker-Mazara added 14 points for SDSU, (10-3, 2-0 Mountain West), which outscored the Rams 43-17 in the second half for its largest victory margin ever against a ranked team. Colorado State had been one of three undefeated teams left in Division I coming into Saturday.

The Aztecs originally were scheduled to play Nevada on Saturday but that game was postponed due to COVID-19 issues with the Wolf Pack. The Rams (11-1, 1-1) were supposed to have played at Boise State on Friday night, but that game was postponed due to COVID-19 concerns with the Broncos. The Mountain West adjusted the schedule on Wednesday and sent the Rams to San Diego.

Isaiah Stevens had 19 and David Roddy 17 for Colorado State. Lamont Butler, who returned from a broken wrist, had 11 for SDSU while Aguek Arop had 10.

SDSU held the Rams to just 27.9% shooting from the field.

Bradley, a transfer from California, came on strong late in the first half and stayed hot in the second half in his highest-scoring game of the year. He hit consecutive 3-pointers to help SDSU push a four-point halftime lead to 40-34, and just a few minutes later made consecutive turnaround jumpers to push the lead to 49-36.

Bradley hit a 3-pointer to give SDSU a 19-12 lead with just more than nine minutes left. The Rams came back to tie it several times, the last at 30-30 on two free throws by Roddy with 2:03 left. Bradley then hit a jumper to put the Aztecs ahead and then had a layup right before the buzzer to give him 14 points at the break.

Baker-Mazara scored seven straight points late in the game, on consecutive dunks and then a 3-pointer. The first dunk was set up when Butler blocked a 3-pointer by John Tonje and the second one came after Baker-Mazara's steal.

BIG PICTURE

San Diego State: Butler returned after missing five games with a broken left wrist. But Adam Seiko and Joshua Tomaic, regulars in the rotation, were among several members of the SDSU program who missed the game due to the COVID-19 protocol.

| Colorado Sta | | 3FG | FT | R | F | TP | Α | TO | S | В | MP |
|-----------------------------------------------------------------------------------------------|-----------------------------------------------------------------------|--------------------------------------------------------------------|-------------------------------------------------------------|------------------------------------------------|------------------------------------------------|------------------------------------------------|-------------------------------------------|-------------------------------------------|-------------------------------------------|--------------------------------------|---------------------------------------------------|
| Thomas * | 0-4 | 0-2 | 0-0 | 0 | 2 | 0 | 1 | _1_ | 2 | 2 | 20 |
| Roddy * | 4-9 | 1-3 | 8-10 | 4 | 3 | 17 | 1 | 5 | 1 | 2 | 33 |
| Thistlewood * | U-1 | 0-1 | 0-0 | _1_ | 3 | 0 | 0 | 0 | 0 | 0 | 11 |
| Moore * | 1-3 | 0-2 | 0-0 | 3 | 2 | 2 | 0 | 1_ | _1_ | 0 | 22 |
| Stevens * | J-11 | 2-5 | 7-7 | 3 | 2 | 19 | 0 | 2 | _1_ | 0 | 36 |
| <u>Tonje</u> | 2-7 | 0-4 | 4-5 | 0 | 2 | 8 | 0 | 2 | 0 | 0 | 20 |
| Moors | 0-0 | 0-0 | 1-2 | 2 | _1_ | _1_ | _1_ | 2 | _1_ | 0 | 7 |
| Jacobs | 0-5 | 0-2 | 2-2 | 3 | 3 | 2 | 0 | 2 | 2 | 1 | 24 |
| Lake | 0-2 | 0-1 | 0-0 | 0 | _1_ | 0 | 0 | 1_ | 0 | 0 | 12 |
| Rivera | 0-0 | 0-0 | 0-0 | 0 | 0 | 0 | 2 | 0 | _1_ | 0 | 13 |
| Baylor | 0-1 | 0-0 | 0-0 | 0 | 0 | 0 | 0 | 0 | 0 | 0 | 2 |
| TEAM | | | | 5 | | | | 1 | | | |
| Totals | 12-43 | 3-20 | 22-26 | 21 | 19 | 49 | 5 | 17 | 9 | 5 | 200 |
| | | | | | | | | | | | |
| | | | | | | | | | | | |
| San Diego St | | 3FG | FT | R | F | TP | A | то | s | В | MP |
| Johnson * | 3-4 | 0-0 | 4-6 | 3 | 2 | 10 | 1 | 2 | 1 | 1 | 27 |
| Johnson * Mensah * | 3-4 0-2 | 0-0 0-0 | 4-6 0-0 | 3 | 2 | 10 | 1 0 | 2 | 1 2 | 1 | 27 23 |
| Johnson * Mensah * Bradley * | 3-4 0-2 10-17 | 0-0 0-0 4-6 | 4-6 0-0 2-2 | 3 3 7 | 2 4 2 | 10 0 26 | 1 0 0 | 1 3 | 1 2 2 | 1 0 | 27 23 32 |
| Johnson * Mensah * | 3-4 0-2 10-17 | 0-0 0-0 | 4-6 0-0 | 3 | 2 4 2 4 | 10 | 1 0 0 4 | 2 1 3 3 | 1 2 | 1 | 27 23 |
| Johnson * Mensah * Bradley * | 3-4 0-2 10-17 1-4 4-12 | 0-0 0-0 4-6 | 4-6 0-0 2-2 | 3 3 7 2 6 | 2 4 2 4 3 | 10 0 26 | 1 0 0 4 3 | 1 3 | 1 2 2 | 1 0 | 27 23 32 23 28 |
| Johnson * Mensah * Bradley * Pulliam * Butler * Baker-Mazara | 3-4 0-2 10-17 1-4 4-12 4-8 | 0-0 0-0 4-6 0-0 1-3 1-4 | 4-6 0-0 2-2 0-0 | 3 3 7 2 6 2 | 2 4 2 4 3 2 | 10 0 26 2 11 | 1 0 0 4 3 2 | 2 1 3 3 2 | 1 2 2 0 4 | 1 1 0 0 1 2 | 27 23 32 23 28 21 |
| Johnson * Mensah * Bradley * Pulliam * Butler * | 3-4 0-2 10-17 1-4 4-12 | 0-0 0-0 4-6 0-0 1-3 | 4-6 0-0 2-2 0-0 2-2 | 3 3 7 2 6 | 2 4 2 4 3 2 4 | 10 0 26 2 | 1 0 0 4 3 2 | 2 1 3 3 2 1 0 | 1 2 2 0 4 | 1 1 0 0 | 27 23 32 23 28 |
| Johnson * Mensah * Bradley * Pulliam * Butler * Baker-Mazara | 3-4 0-2 10-17 1-4 4-12 4-8 | 0-0 0-0 4-6 0-0 1-3 1-4 | 4-6 0-0 2-2 0-0 2-2 5-6 | 3 3 7 2 6 2 | 2 4 2 4 3 2 | 10 0 26 2 11 | 1 0 0 4 3 2 | 2 1 3 3 2 | 1 2 2 0 4 | 1 1 0 0 1 2 | 27 23 32 23 28 21 |
| Johnson * Mensah * Bradley * Pulliam * Butler * Baker-Mazara Diabate | 3-4 0-2 10-17 1-4 4-12 4-8 0-0 | 0-0 0-0 4-6 0-0 1-3 1-4 0-0 | 4-6 0-0 2-2 0-0 2-2 5-6 0-0 | 3 3 7 2 6 2 2 | 2 4 2 4 3 2 4 | 10 0 26 2 11 14 0 | 1 0 0 4 3 2 | 2 1 3 3 2 1 0 | 1 2 2 0 4 1 | 1 1 0 0 1 2 | 27 23 32 23 28 21 8 |
| Johnson * Mensah * Bradley * Pulliam * Butler * Baker-Mazara Diabate Arop | 3-4 0-2 10-17 1-4 4-12 4-8 0-0 4-8 | 0-0 0-0 4-6 0-0 1-3 1-4 0-0 | 4-6 0-0 2-2 0-0 2-2 5-6 0-0 2-4 | 3 3 7 2 6 2 2 8 | 2 4 2 4 3 2 4 2 | 10 0 26 2 11 14 0 | 1 0 0 4 3 2 0 | 2 1 3 3 2 1 0 | 1 2 2 0 4 1 0 | 1 0 0 1 2 1 | 27 23 32 23 28 21 8 26 |
| Johnson * Mensah * Bradley * Pulliam * Butler * Baker-Mazara Diabate Arop Dinwiddie Jr. | 3-4 0-2 10-17 1-4 4-12 4-8 0-0 4-8 2-3 | 0-0 0-0 4-6 0-0 1-3 1-4 0-0 0-1 2-3 | 4-6 0-0 2-2 0-0 2-2 5-6 0-0 2-4 0-0 | 3 3 7 2 6 2 2 8 0 | 2 4 2 4 3 2 4 2 1 | 10 0 26 2 11 14 0 | 1 0 0 4 3 2 0 3 | 2 1 3 3 2 1 0 2 | 1 2 2 0 4 1 0 | 1 0 0 1 2 1 2 | 27 23 32 23 28 21 8 26 |
| Johnson * Mensah * Bradley * Pulliam * Butler * Baker-Mazara Diabate Arop Dinwiddie Jr. Alger | 3-4 0-2 10-17 1-4 4-12 4-8 0-0 4-8 2-3 0-0 | 0-0 0-0 4-6 0-0 1-3 1-4 0-0 0-1 2-3 0-0 | 4-6 0-0 2-2 0-0 2-2 5-6 0-0 2-4 0-0 | 3 3 7 2 6 2 2 2 8 0 | 2 4 2 4 3 2 4 2 1 0 | 10 0 26 2 11 14 0 10 6 | 1 0 0 4 3 2 0 3 1 | 2 1 3 3 2 1 0 2 0 | 1 2 2 0 4 1 0 1 0 | 1 0 0 1 2 1 2 0 | 27 23 32 23 28 21 8 26 10 |

Halltime: San Diego State 36, Colorado State 32. FG%: San Diego State 48.3, Colorado State 27.9. 3FG%: San Diego State 47.1, Colorado State 15.0. FT%: Colorado State 84.6, San Diego State 75.0. Officials: David Hall, Michael Irving, Eric Curry . Technicals: none.



GAME 14 Boise State 42 San Diego State 37

Jan. 22, 2022 | San Diego, Calif. Viejas Arena | Att.: 11,357

SAN DIEGO — Playing its first game since Jan. 8, San Diego State dropped a 42-37 decision to visiting Boise State in a defensive struggle Saturday night at Vieias Arena.

The Aztecs (10-4, 2-1 MW) utilized a 13-0 run, capped by Lamont Butler's three-pointer to grab a 37-35 lead with 2:48 to go. However, the Broncos (15-4, 6-0 MW) closed with seven straight points over the final 1:04 to escape with their 12th straight victory and remain undefeated in conference play.

SDSU was led by Nathan Mensah and Lamont Butler, who scored 10 points apiece, while Matt Bradley finished with seven points in the defeat. Mensah just missed out on a double-double, leading all players with nine rebounds while Butler grabbed seven boards.

Neither team shot the ball well, with the Aztecs connecting on 28.1 percent of their field goals (16-57), while Boise State mustered a 31.1 percent clip from the floor (14-45). Despite committing four more turnovers for the contest (16-12), the Broncos maintained a 39-33 rebounding advantage and sank 9 of 11 free throws to help snap a six-game slide against SDSU.

The Aztecs trailed 6-0 after missing their first eight shots of the first half while committing three turnovers. However, SDSU battled back, forging a trio of ties, including a 17-17 deadlock on a three-pointer by Adam Seiko at the 3:51 mark and took its first lead on a Trey Pulliam floater with two tick left on the clock for a 23-22 halftime lead.

SDSU misfired on its first nine shots of teh second half, as Boise State fashioned a 13-1 run to surge in front, 35-24, by the 10:55

The Aztecs then flashed their resiliency, erupting for 13 straight points over an eight-minute stretch to forge a slim 37-35 advantage. Butler scored five points during the run, including the aforementioned triple that put the Scarlet and Black in front, while Mensah and Bradley added four points each.

Tyson Degenhart then drew a foul and drained both free throws to tie the game at 37-37 with 1:04 to go.

The Aztecs came up empty on their next trip down the court, setting the stage for Shavers' heroics. Degenhart then sank two foul shot to account for the final score.

With the loss, SDSU had its 16-game home court winning streak halted, as well as a 16-game victory streak against Mountain West Conference opponents, including the 2021 league tournament.

| Boise State | FG | 3FG | FT | R | F | TP | Α | TO | S | В | MP |
|-------------------------------------------------------------------------------|--------------------------------------------------------------------------|------------------------------------------------------|------------------------------------------------------|-------------------------------------------|--------------------------------------|----------------------------------------|--------------------------------------|--------------------------------------|---------------------------------|---------------------------------|---------------------------------------------|
| Degenhart 3 | 3-6 | 0-0 | 8-8 | 4 | 4 | 14 | 0 | 5 | 1 | 1 | 29 |
| Kigab | 2-5 | 0-3 | 1-3 | 4 | 0 | 5 | 1 | 2 | 0 | 0 | 28 |
| Armus 3 | 0-5 | 0-0 | 0-0 | 8 | 3 | 0 | 0 | 2 | 1 | 2 | 24 |
| Shaver Jr. | 5-12 | 3-6 | 0-0 | 4 | 2 | 13 | 0 | _1_ | 0 | 0 | 37 |
| Akot | * 3-13 | 1-5 | 0-0 | 8 | _1_ | 7 | 2 | 4 | 2 | 0 | 34 |
| Rice | 1-4 | 1-2 | 0-0 | 2 | 0 | 3 | 0 | 1 | 0 | 0 | 17 |
| Smith | 0-0 | 0-0 | 0-0 | 1 | 0 | 0 | 1 | 0 | 0 | 1 | 18 |
| Milner | 0-0 | 0-0 | 0-0 | 2 | 0 | 0 | 1 | 0 | 0 | 1 | 8 |
| Prior | 0-0 | 0-0 | 0-0 | 2 | 0 | 0 | 0 | 0 | 0 | 1 | 4 |
| TEAM | | | | 4 | | | | 1_ | | | |
| Totals | 14-45 | 5-16 | 9-11 | 39 | 10 | 42 | 5 | 16 | 4 | 5 | 200 |
| | | | | | | | | | | | |
| San Diego S | | 3FG | FT | R | F | TP | Α | TO | S | В | MP |
| Johnson 3 | * 0-6 | 0-1 | 0-0 | 5 | i | 0 | 0 | TO 2 | 0 | 0 | 16 |
| Johnson 'Mensah | * 0-6 * 5-11 | 0-1 0-0 | 0-0 0-1 | 5 | 1 2 | 0 10 | 0 | 2 1 | 0 | 0 | 16 33 |
| Johnson 3 Mensah 3 Bradley 3 | * 0-6 * 5-11 * 3-13 | 0-1 0-0 1-6 | 0-0 | 5 9 6 | 2 | 0 10 7 | 0 0 2 | 2 1 3 | 0 0 | 0 1 0 | 16 33 35 |
| Johnson 'Mensah 'Bradley 'Pulliam ' | * 0-6 * 5-11 * 3-13 * 2-6 | 0-1 0-0 1-6 0-1 | 0-0 0-1 0-0 0-0 | 5 9 6 0 | 1 2 2 | 0 10 7 4 | 0 0 2 | 2 1 3 2 | 0 0 0 0 | 0 1 0 | 16 33 35 20 |
| Johnson Mensah Bradley Pulliam Butler | * 0-6 * 5-11 * 3-13 * 2-6 * 4-12 | 0-1 0-0 1-6 0-1 2-5 | 0-0 0-1 0-0 0-0 0-0 | 5 9 6 0 | 1 2 2 1 2 | 0 10 7 4 10 | 0 0 2 1 3 | 2 1 3 2 3 | 0 0 0 1 2 | 0 1 0 0 | 16 33 35 20 35 |
| Johnson 'Mensah 'Bradley 'Pulliam ' | 0-6 5-11 3-13 2-6 4-12 1-4 | 0-1 0-0 1-6 0-1 2-5 1-4 | 0-0 0-1 0-0 0-0 0-0 0-0 | 5 9 6 0 2 | 1 2 2 1 2 | 0 10 7 4 10 3 | 0 0 2 1 3 | 2 1 3 2 3 1 | 0 0 0 1 2 | 0 1 0 0 1 | 16 33 35 20 35 27 |
| Johnson Mensah Bradley Pulliam Butler | * 0-6 * 5-11 * 3-13 * 2-6 * 4-12 1-4 0-1 | 0-1 0-0 1-6 0-1 2-5 | 0-0 0-1 0-0 0-0 0-0 | 5 9 6 0 2 2 2 | 1 2 2 1 2 2 2 | 0 10 7 4 10 3 | 0 0 2 1 3 | 2 1 3 2 3 1 0 | 0 0 0 1 2 0 3 | 0 1 0 0 1 0 | 16 33 35 20 35 27 27 |
| Johnson Mensah Bradley Pulliam Butler Seiko Arop Diabate | 0-6 5-11 3-13 2-6 4-12 1-4 | 0-1 0-0 1-6 0-1 2-5 1-4 | 0-0 0-1 0-0 0-0 0-0 0-0 | 5 9 6 0 2 | 1 2 2 1 2 | 0 10 7 4 10 3 | 0 0 2 1 3 | 2 1 3 2 3 1 | 0 0 0 1 2 | 0 1 0 0 1 | 16 33 35 20 35 27 22 5 |
| Johnson Mensah Bradley Pulliam Butler Seiko Arop | * 0-6 * 5-11 * 3-13 * 2-6 * 4-12 1-4 0-1 | 0-1 0-0 1-6 0-1 2-5 1-4 0-1 | 0-0 0-1 0-0 0-0 0-0 0-0 1-4 | 5 9 6 0 2 2 2 | 1 2 2 1 2 2 2 | 0 10 7 4 10 3 | 0 0 2 1 3 | 2 1 3 2 3 1 0 | 0 0 0 1 2 0 3 | 0 1 0 0 1 0 | 16 33 35 20 35 27 22 5 |
| Johnson Mensah Bradley Pulliam Butler Seiko Arop Diabate Dinwiddie Jr. Tomaic | * 0-6 * 5-11 * 3-13 * 2-6 * 4-12 1-4 0-1 1-1 | 0-1 0-0 1-6 0-1 2-5 1-4 0-1 | 0-0 0-1 0-0 0-0 0-0 0-0 1-4 | 5 9 6 0 2 2 2 1 2 | 1 2 2 1 2 2 4 0 | 0 10 7 4 10 3 1 | 0 0 2 1 3 1 2 | 2 1 3 2 3 1 0 0 | 0 0 0 1 2 0 3 | 0 1 0 0 1 0 0 | 16 33 35 20 35 27 22 5 |
| Johnson Mensah Bradley Pulliam Butler Seiko Arop Diabate Dinwiddie Jr. | * 0-6 * 5-11 * 3-13 * 2-6 * 4-12 1-4 0-1 1-1 0-1 | 0-1 0-0 1-6 0-1 2-5 1-4 0-1 0-0 | 0-0 0-1 0-0 0-0 0-0 0-0 1-4 0-0 | 5 9 6 0 2 2 2 1 | 1 2 2 1 2 2 4 0 | 0 10 7 4 10 3 1 2 | 0 0 2 1 3 1 2 0 | 2 1 3 2 3 1 0 0 | 0 0 0 1 2 0 3 | 0 1 0 0 1 0 0 | 16 33 35 20 35 27 22 5 |

Halftime: San Diego State 23, Boise State 22. FG%: Boise State 31.1, San Diego State 28.1.
3FG%: Boise State 31.3, San Diego State 21.1. FT%: Boise State 81.8, San Diego State 20.0.
Officials: Tony Padilla, Kevin Brill, Nate Harris . Technicals: none.



GAME 15 San Diego State 80

Jan. 24, 2022 | San Diego, Calif. Viejas Arena | Att.: 10,528

UNLV 55

SAN DIEGO — Bolstered by Matt Bradley's season-high 27 points, San Diego State earned an impressive 80-55 victory over UNLV on Monday at Vieias Arena.

The Aztecs connected on 52.9 percent of their field-goal attempts (31-of-59) and outscored the Runnin' Rebels 48-20 in the paint to improve their record to 11-4 on the season and 3-1 in Mountain West play.

In addition, SDSU maintained a comfortable 43-33 advantage in rebounds, including a 34-21 spread on the defensive glass, while recording a season-best 15 steals to secure the program's 300th win at Viejas Arena, which opened for the 1997-98 campaign.

Bradley tied his career high with 10 field goals, matching the highest shooting percentage (10-of-11, .909) by an Aztec (min. 11 FG att.) since Nov. 28, 2009, when Matt Thomas put up the same numbers in a 21-point effort vs. Northern Arizona.

Along with Bradley's heroics, SDSU got double-digits from Trey Pulliam, who scored 11 points, while Lamont Butler finished with nine. The SDSU cause was also aided by Keshad Johnson's teamhigh seven rebounds, while Nathan Mensah came through with three blocks.

The Aztecs, who never trailed in the contest, raced to a 15-5 lead on a Pulliam layup with nearly six minutes elapsed in the first half. UNLV (11-9, 3-4 MW) responded with six straight points over a 2:37 span to cut the deficit to four points but could draw no closer.

SDSU shifted into overdrive at that juncture with a 27-12 surge over the final 11:33 of the half to build a comfortable 42-33 advantage by intermission. Bradley fueled the blitz with 12 points, while Butler tallied all nine of his points in that stretch.

The Aztecs headed into the locker room with their biggest halftime lead of the season, while their 42 points were more than they scored in the entire game vs. Boise State (37) two nights early. In addition, the Scarlet and Black posted its highest first-half field-goal percentage of the year (.621) after draining 18 of 29 attempts.

UNLV was led by Bryce Hamilton's 23 points.

With the victory, SDSU raised its record to 12-1 in its last 13 games immediately following a loss and improved to 19-2 in is last 21outings against UNLV.

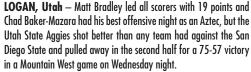
| NUga | U-5 | U-3 | <u>U-U</u> | <u> </u> | | U | | <u> </u> | U | U | |
|-----------------|---------|------|------------|----------|-----|----|-----|----------|---|-----|-----|
| McCabe . | * 4-8 | 2-6 | 0-0 | 0 | 4 | 10 | 5 | 3 | 0 | 0 | 29 |
| <u>Hamilton</u> | * 8-17 | 4-9 | 3-5 | 6 | 2 | 23 | 0 | 1 | 2 | 0 | 32 |
| Webster | 2-7 | 1-4 | 2-2 | 2 | 1_ | 7 | 0 | 0 | 0 | 0 | 18 |
| Gilbert | 1-7 | 0-2 | 3-6 | 5 | 4 | 5 | _1_ | 2 | 2 | 0 | 21 |
| Muoka | 1-3 | 0-0 | 0-0 | 8 | 0 | 2 | 0 | 0 | 3 | 1 | 17 |
| <u>lwuakor</u> | 1-2 | 0-0 | 1-3 | 0 | 3 | 3 | 1 | 2 | 1 | 1 | 19 |
| Brown | 0-0 | 0-0 | 0-0 | 2 | 0 | 0 | 0 | 0 | 0 | 0 | 2 |
| TEAM | | | | 2 | | | | 1 | | | |
| Totals | 19-60 | 7-25 | 10-18 | 33 | 17 | 55 | 11 | 15 | 9 | 3 | 200 |
| San Diego S | tate FG | 3FG | FT | R | F | TP | Α | TO | s | В | MP |
| | * 1-2 | 0-0 | 2-2 | 7 | 0 | 4 | 1 | 0 | 1 | 0 | 21 |
| Mensah | * 4-10 | 0-0 | 0-0 | 5 | 2 | 8 | 1 | 1 | 0 | 3 | 24 |
| Bradley | * 10-11 | 3-3 | 4-5 | 6 | 2 | 27 | 4 | 4 | 0 | 1 | 28 |
| Pulliam | * 4-8 | 1-3 | 2-4 | 2 | 3 | 11 | 2 | 3 | 0 | 0 | 25 |
| Butler ** | * 4-7 | 1-2 | 0-0 | 0 | 2 | 9 | 1 | 2 | 2 | 0 | 24 |
| <u>Seiko</u> | 2-4 | 0-2 | 0-0 | 2 | 1 | 4 | 1 | 2 | 0 | 0 | 21 |
| Arop | 0-0 | 0-0 | 2-2 | 3 | 0 | 2 | 1 | 1 | 0 | 0 | 10 |
| Baker-Mazara | 1-3 | 0-1 | 0-0 | 2 | 2 | 2 | 1 | 1 | 2 | 1 | 9 |
| <u>Diabate</u> | 1-1 | 0-0 | 0-0 | 5 | 4 | 2 | 0 | 0 | 0 | 1 | 11 |
| Tomaic | 2-4 | 1-2 | 2-2 | 3 | 0 | 7 | _1_ | 1 | 0 | 0 | 9 |
| Dinwiddie Jr. | 0-4 | 0-3 | 0-0 | _1_ | _1_ | 0 | 0 | 0 | 0 | 0 | 8 |
| <u>Alger</u> | 1-2 | 0-1 | 0-0 | 0 | 0 | 2 | 0 | 0 | 0 | _1_ | 2 |
| Barnett | 1-1 | 0-0 | 0-0 | _1_ | 0 | 2 | 0 | 0 | 1 | 0 | 2 |
| Broughton, Ty | | 0-0 | 0-0 | _1_ | 0 | 0 | 0 | 0 | 0 | 0 | 2 |
| Broughton, Tr. | 0-2 | 0-0 | 0-0 | 0 | 1 | 0 | 1 | 0 | 0 | 0 | 2 |
| TEAM | | | | 5 | | | | 0 | | | |
| Totals | 31-59 | 6-17 | 12-15 | 43 | 18 | 80 | 14 | 15 | 7 | 7 | 200 |
| | | | | | | | | | | | |

Halftime: San Diego State 42, UNLV 23. FG%: San Diego State 52.5, UNLV 31.7. 3FG%: San Diego State 35.3, UNLV 28.0. FT%: San Diego State 80.0, UNLV 55.6. Officials: David Hall, Kelly Pfeofer. Scott Brown. Technicals: Gilbert (UNLV). Baker-Mazara (San Diego State).



GAME 16 Utah State 75 San Jose State 57

Jan. 26, 2022 | Logan, Utah Dee Glen Smith Spectrum | Att.: 7,312



"They put six days of work to good use," Aztec coach Brian Duthcer said. "They moved at a pace they hadn't moved at all year. They were sensational and we did what you can't do on the road. We let them get out early on the break, build an early lead and to our credit, we fought our way back into it. It was a one-point game at halftime, and they have struggled in close games. We used two timeouts in the first half. We started the second half, and they get off running again. So, I burned a time out and you can't start like that on the road. We chipped our way back and I think maybe we got as close as seven with maybe six minutes to go. We had a chance to get back in the game and then they went on another run, and it was over after that because they were running the clock, and they spread us out."

In addition to Bradley's 19 points, he added six rebounds and six assists to lead the team in all three categories.

Utah State shot 49.1 percent from the field (27-of-55), becoming just the fourth team in 16 games to crack the 40 percent mark against SDSU and just the second team this season to amass more than 66 points against the Aztecs, who rank second in the nation in scoring defense, allowing 56.4 points per game in its first 15 contest.

Both teams shot the ball well, SDSU finished the game at 48.9 percent (23-of-47), but Utah State 10 3-pointers to the Aztecs five and beat SDSU on second chance points 9-to-0.

Utah State was up 32-31, but the Aggies opened the second half with a 13-2 run in the first four minutes to build a 12-point advantage. SDSU cut the lead to seven points on three occasions, the last coming at 62-55 with 5:19 to play, but could not get any closer.

Utah State, led by 17 points from Steven Ashworth, closed the contest with its second 13-2 run of the half and won the game 75-57.

| San Diego | Sto | ate FG | 3FG | FT | R | F | TP | <u> </u> | TO. | S | В | MP |
|---------------------------------------------------------------------|-------|--------------------------------------------------|------------------------------------------------|-----------------------------------------------|---------------------------------------|----------------------------|--------------------------------------|---------------------------------|----------------------------------|---------------------------------------|----------------------------|---------------------------------------|
| Johnson | * | 3-5 | 0-1 | 1-2 | 2 | 0 | 7 | 0 | 0 | 0 | 0 | 21 |
| Mensah | * | 2-3 | 0-0 | 0-0 | 4 | 4 | 4 | 0 | _1_ | 2 | 2 | 19 |
| Bradley | * | 8-12 | 0-1 | 3-4 | 6 | 1 | 19 | 6 | 1_ | 2 | 1 | 31 |
| Pulliam | * | 0-4 | 0-1 | 0-0 | 3 | 2 | 0 | 0 | 4 | 2 | 0 | 28 |
| Butler | * | 2-7 | 0-2 | 0-0 | _1_ | 3 | 4 | 5 | 5 | _1_ | 1_ | 34 |
| Seiko | | 2-5 | 2-5 | 0-0 | 1 | 1 | 6 | 0 | 0 | 1 | 0 | 26 |
| <u>Diabate</u> | | 1-2 | 0-0 | 0-0 | 2 | 2 | 2 | _1_ | _1_ | _1_ | 0 | 11 |
| Arop | | 0-0 | 0-0 | 0-0 | 0 | 1 | 0 | 0 | 0 | 0 | 0 | 8 |
| Baker-Mazar | a | 5-9 | 3-5 | 2-4 | 0 | 2 | 15 | 2 | 1_ | 2 | 1 | 16 |
| Tomaic | | 0-0 | 0-0 | 0-0 | 0 | _1_ | 0 | 0 | 2 | 0 | 0 | 6 |
| TEAM | | | | | 2 | | | | 0 | | | |
| | | | | | | | | | | | | |
| Totals | | 23-47 | 5-15 | 6-10 | 21 | 17 | 57 | 14 | 15 | 11 | 5 | 200 |
| | | | | | | | | | | | - | |
| Utah State | * | FG | 3FG | FT | R | F | TP | Α | TO | s | В | MP |
| Utah State Horvath | | FG 5-11 | 3FG | FT 1-1 | R | F | TP | A | TO | S | B | MP 30 |
| Utah State Horvath Bean | * | FG 5-11 4-11 | 3FG 1-4 1-3 | FT 1-1 4-4 | R 5 | F 1 | TP 12 13 | A 1 5 | TO | S 0 2 | B 0 | MP 30 37 |
| Utah State Horvath Bean Bairstow | * | FG 5-11 4-11 4-7 | 3FG 1-4 1-3 0-0 | FT 1-1 4-4 2-2 | R 5 13 2 | F | TP 12 13 10 | A 1 5 | TO 5 1 | \$ 0 2 | B 0 0 0 | MP 30 37 25 |
| Utah State Horvath Bean Bairstow Ashworth | * | FG 5-11 4-11 4-7 5-10 | 3FG 1-4 1-3 | FT 1-1 4-4 2-2 2-2 | R 5 | F 1 1 3 | TP 12 13 | A 1 5 | TO 5 | S 0 2 | B 0 | MP 30 37 25 37 |
| Utah State Horvath Bean Bairstow Ashworth Eytle-Rock | * * * | 5-11 4-11 4-7 5-10 3-8 | 3FG 1-4 1-3 0-0 5-10 | FT 1-1 4-4 2-2 2-2 0-1 | R 5 13 2 | F 1 1 3 1 | TP 12 13 10 17 | A 1 5 2 5 | 10 5 1 1 2 | \$ 0 2 2 | B 0 0 0 0 | MP 30 37 25 37 32 |
| Utah State Horvath Bean Bairstow Ashworth Eytle-Rock Hamoda | * * * | 5-11 4-11 4-7 5-10 3-8 0-1 | 3FG 1-4 1-3 0-0 5-10 1-4 | 1-1 4-4 2-2 2-2 0-1 0-0 | R 5 13 2 2 4 | F 1 3 1 2 | TP 12 13 10 17 7 | A 1 5 2 5 4 | 5 1 2 4 | \$ 0 2 2 2 2 | B 0 0 0 0 0 0 0 | MP 30 37 25 37 32 5 |
| Utah State Horvath Bean Bairstow Ashworth Eytle-Rock Hamoda Dorius | * * * | 5-11 4-11 4-7 5-10 3-8 0-1 3-4 | 3FG 1-4 1-3 0-0 5-10 1-4 0-1 | 1-1 4-4 2-2 2-2 0-1 0-0 2-4 | R 5 13 2 2 4 0 | F 1 3 1 2 0 | TP 12 13 10 17 7 | A 1 5 2 5 4 | 10 5 1 2 4 0 | \$ 0 2 2 2 2 | B 0 0 0 0 | MP 30 37 25 37 32 5 |
| Utah State Horvath Bean Bairstow Ashworth Eytle-Rock Hamoda | * * * | 5-11 4-11 4-7 5-10 3-8 0-1 | 3FG 1-4 1-3 0-0 5-10 1-4 0-1 | 1-1 4-4 2-2 2-2 0-1 0-0 | R 5 13 2 2 4 0 4 | F 1 3 1 2 0 | TP 12 13 10 17 7 0 | A 1 5 2 5 4 1 | 10 5 1 1 2 4 0 | \$ 0 2 2 2 2 2 0 | B 0 0 0 0 0 | MP 30 37 25 37 32 5 |

Halftime: Utah State 32, San Diego State 31. FG%: Utah State 49.1, San Diego State 48.9.
3FG%: Utah State 41.7, San Diego State 33.3. FT%: Utah State 78.6, San Diego State 60.0.
Officials: Randy McCall, Chris Rastatter, Michael Irving. Technicals: Odom (Utah State).



GAME 17

San Diego State 72 New Mexico 47

Jan. 31, 2022 | San Diego, Calif. Viejas Arena | Att.: 10,951

SAN DIEGO — San Diego State got a dominating performance on its return to Viejas Arena Monday, cruising past New Mexico, 72-47, as the duo of Keshad Johnson and Matt Bradley scored 14 points apiece to help spark the victory.

With the win, the Aztecs (12-5, 4-2 Mountain West) won 15 of the last 19 meetings against the Lobos and became the first team in the last 42 seasons to defeat UNM by 20 or more points in three consecutive meetings. In addition, SDSU improves to 13-1 in its last 14 games immediately following a loss.

Johnson, who set a season-best for points on 6-of-10 shooting, also pulled down 10 rebounds for his second career double-double. Lamont Butler finished with nine points and matched his personal best with six boards while adding four assists.

In addition, Trey Pulliam led all players with six assists, while Nathan Mensah came up with a career-best five steals to go with a aame-high four blocks.

Collectively, SDSU connected on 26-of-58 of its field-goal attempts (.448) while sinking 11-of-14 free throws (.786). The Aztecs also had a 19-8 advantage in assists and while outscoring UNM on the fastbreak by a 25-1 margin.

San Diego State led throughout, but the Lobos (8-14, 1-8 MW) remained within striking distance for much of the first half, narrowing the gap to 25-20 on a three-pointer by Jamal Mashburn, Jr. with just under eight minutes left.

The Aztec defense clamped down for the rest of the periodas the visitors misfired on six straight shots and sank just two free throws during an 11-2 surge that gave the SDSU a 36-22 lead by intermission.

SDSU maintained the momentum in the early stages of the second half, using 13-4 run over the first 4:16 to build an insurmountable 49-26 advantage.

The Aztecs enjoyed their biggest lead of the night at 67-39 following a Chad Baker-Mazara dunk with 4:27 remaining.

New Mexico was led by KJ Jenkins' game-high 16 points, while Mashburn, Jr. added 10 points in the defeat.

| New Mexico | FG | 3FG | FT | R | F | TP | Α | TO | S | В | MP |
|----------------|--------|------|-------|-----|-----|----|-----|-----|-----|-----|-----|
| Allen-Tovar * | 1-6 | 1-3 | 0-0 | 3 | 0 | 3 | 1 | 1 | 0 | 1 | 26 |
| Forsling * | 1-3 | 0-0 | 0-0 | 6 | 2 | 2 | 1_ | 3 | 0 | 0 | 21 |
| Mashburn Jr. * | 3-11 | 1-5 | 3-4 | 2 | 2 | 10 | 3 | 4 | 1 | 0 | 28 |
| House * | 1-4 | 1-3 | 0-0 | 2 | 3 | 3 | 0 | 5 | _1_ | 0 | 19 |
| Johnson * | 1-4 | 1-2 | 0-0 | 2 | 1 | 3 | 1 | 0 | 0 | 0 | 19 |
| Jenkins | 6-13 | 3-8 | 1-1 | 9 | 1 | 16 | 0 | 2 | _1_ | 0 | 28 |
| Singleton | 0-3 | 0-0 | 0-0 | 2 | 4 | 0 | 0 | 1_ | 2 | 0 | 20 |
| Arroyo | 0-0 | 0-0 | 0-0 | _1_ | 2 | 0 | 0 | 0 | _1_ | 2 | 8 |
| Seck | 0-2 | 0-0 | 0-0 | 2 | _1_ | 0 | _1_ | 1_ | 0 | 0 | 13 |
| Todd | 2-4 | 0-0 | 4-5 | 1 | 0 | 8 | 0 | 0 | 1 | 0 | 10 |
| <u>Francis</u> | 1-2 | 0-1 | 0-0 | 1 | 0 | 2 | 1 | 0 | 0 | 0 | 7 |
| TEAM | | | | 2 | | | | 2 | | | |
| Totals | 16-52 | 7-22 | 8-10 | 33 | 16 | 47 | 8 | 19 | 7 | 3 | 200 |
| San Diego St | ate FG | 3FG | FT | R | F | TP | Α | TO | s | В | MP |
| Johnson * | 6-10 | 0-1 | 2-3 | 10 | 1 | 14 | 2 | 1 | 1 | 0 | 26 |
| Mensah * | 1-4 | 0-0 | 3-4 | 3 | 2 | 5 | 1 | 3 | 5 | 4 | 20 |
| Bradley * | 6-13 | 2-5 | 0-0 | 5 | 1 | 14 | 3 | 3 | 1 | 0 | 26 |
| Pulliam * | 1-3 | 1-2 | 0-0 | 4 | 0 | 3 | 6 | - 1 | 0 | - 1 | 28 |
| Butler * | 4-8 | 1-2 | 0-0 | 6 | 3 | 9 | 4 | 1 | 2 | 0 | 27 |
| Seiko | 2-5 | 2-4 | 1-1 | 0 | 0 | 7 | 1 | 1 | 0 | 0 | 16 |
| Baker-Mazara | 3-6 | 2-3 | 0-0 | 2 | 2 | 8 | 0 | 2 | 3 | 0 | 11 |
| Diabate | 1-3 | 0-0 | 3-4 | 3 | 4 | 5 | 0 | 0 | 0 | 1 | 15 |
| Tomaic | 1-3 | 1-2 | 2-2 | 0 | 2 | 5 | 1 | 0 | 0 | 2 | 14 |
| Dinwiddie Jr. | 0-1 | 0-1 | 0-0 | 0 | 0 | 0 | 0 | 0 | 0 | 0 | 9 |
| Alger | 0-1 | 0-0 | 0-0 | 0 | 0 | 0 | 0 | 0 | 0 | 0 | 3 |
| Barnett | 1-1 | 0-0 | 0-0 | 0 | 0 | 2 | 1 | 0 | 0 | 0 | 3 |
| Broughton, Ty. | 0-0 | 0-0 | 0-0 | 0 | 0 | 0 | 0 | 0 | 0 | 0 | 1 |
| Broughton, Tr. | 0-0 | 0-0 | 0-0 | 0 | 0 | 0 | 0 | 0 | 0 | 0 | 1 |
| TEAM | | | | 1 | | | | 0 | | | |
| Totals | 2 | 9-20 | 11-14 | 36 | 15 | 72 | 19 | 12 | 12 | 8 | 200 |

Halftime: San Diego State 36, New Mexico 22. FG%: San Diego State 44.8, New Mexico 30.8. 3FG%: San Diego State 45.0, New Mexico 31.8. FT%: New Mexico 80.0, San Diego State 78.6. Officials: Vern Harris, David Hall, Nate Harris. Technicals: Singleton (New Mexico), Baker-Mazara (San Diego State).



GAME 18 Colorado State 58 San Diego State 57

Feb. 4, 2022 | Fort Collins, Colo. Moby Arena | Att.: 8,083

FORT COLLINS, Colo. — Lamont Butler hit a go-ahead 3-pointer with 14 seconds to play to give the San Diego State men's basket-ball team a 57-56 lead, but Colorado State answered five seconds later and defeated the Aztecs 58-57 on Friday night in Moby Arena.

The Aztecs (12-6, 4-3 MW) trailed by 20 points, 47-27 with 10:15 to play. But a 27-to-9 run over the next 10 minutes, led by 15 of Matt Bradley's game-high 27 points, trimmed the Colorado State advantage to just a bucket, 56-54 with 1:05 to play.

Butler, who finished 2-of-4 from the bonus distance and had eight points, then drained a three from the wing to give SDSU its first lead of the game, 57-65, with 14 seconds to go. Colorado State (17-3, 7-3 MW) came right back down the floor and got a David Roddy jumper in the lane with nine ticks left on the clock to regain the lead for the Rams.

On the ensuing possession, Bradley then got the ball on the right wing, drove to the bucket and appeared to get fouled on his shot attempt, but there was no whistle and Colorado State escaped losing its third game in a row with the one-point victory.

"Lamont hit a big three to take the lead," Aztec head coach Brian Dutcher said "Their last play, they fumbled the ball, and it went right to (David) Roddy. He had a little runner in the front (of the basket) and then I couldn't seethe play at the end. Matt (Bradley) thought he was fouled. I don't know if he was or not. I'll look at the tape. I tried to take a timeout but that'sprobably what I would try to draw up anyway; a guard downhill to the basket through contact to try to win the game. We had Matt with the ball downhill in contact and we didn't aet the call. So that's basketball."

The Aztecs dominated the boards 43-to-31 and had won 29 straight games in which it outrebounded its opponent before to-night. Aguek Arop led San Diego State and equaled his career high with eight rebounds. Nathan Mensah had seven, Keshad Johnson six, Butler finished with five and Bradley, Trey Pulliam and Tahirou Diabate grabbed four each.

Offensively the Aztecs suffered their second toughest shooting night of the season hitting 19-of-63 shots (30.2 percent) including just 6-of-28 in the first half (21.4 percent).

| Johnson | * | 1-6 | 0-3 | 3-5 | 6 | | 5 | | 3 | 3 | 0 | 20 |
|---------------------------------------------------------------|-------|--------------------------------------------------------------|------------------------------------------------------|------------------------------------------------------|-------------------------------------------|--------------------------------------|------------------------------------|--------------------------------------|--------------------------------------|--------------------------------------|--------------------------------------|--------------------------------------------|
| Mensah | * | 2-5 | 0-0 | 0-0 | 7 | 3 | 4 | 2 | 0 | 1 | 0 | 23 |
| Bradley | * | 7-18 | 4-7 | 9-10 | 4 | 3 | 27 | 0 | 2 | 1 | - 1 | 34 |
| Pulliam | * | 2-7 | 0-2 | 0-0 | 4 | 1 | 4 | 3 | 4 | 1 | 0 | 36 |
| Butler | * | 3-9 | 2-4 | 0-0 | 5 | 2 | 8 | 1 | 1 | 1 | 0 | 26 |
| Arop | | 2-4 | 0-0 | 0-0 | 8 | 4 | 4 | 0 | 2 | 0 | 1 | 24 |
| Seiko | | 0-1 | 0-0 | 1-2 | 2 | 0 | 4 | 4 | 2 | _1_ | 0 | 14 |
| Diabate | | 2-6 | 0-0 | 0-0 | 4 | 3 | 4 | 0 | _1_ | 0 | 0 | 9 |
| Baker-Maza | ra | 0-4 | 0-2 | 0-0 | 2 | 1 | 0 | 0 | 0 | 1 | 0 | 8 |
| Tomaic | | 0-3 | 0-1 | 0-0 | 1 | 0 | 0 | 0 | 1 | 0 | 0 | 7 |
| TEAM | | | | | 0 | | | | 1 | | | |
| Totals | | 19-63 | 6-19 | 13-17 | 43 | 18 | 57 | 8 | 17 | 9 | 2 | 200 |
| | | | | | | | | | | | | |
| | | | | | | | | | | | | |
| Colorado S | tate | FG | 3FG | FT | R | F | TP | Α | TO | S | В | MP |
| Colorado S Thomas | tate | FG 0-1 | 3FG 0-1 | FT 0-0 | R | F 2 | TP 0 | A 2 | TO | S | B | MP 12 |
| | | | | | | | | | | | | |
| Thomas | * | 0-1 | 0-1 | 0-0 | 1 9 2 | 2 | 0 22 16 | 2 4 0 | 1 5 1 | 1 | 0 | 12 33 30 |
| Thomas Roddy | * | 0-1 9-17 | 0-1 2-5 | 0-0 2-3 | 1 9 | 2 | 0 22 | 2 4 | 1 5 | 1 | 0 | 12 33 |
| Thomas Roddy Tonje | * | 0-1 9-17 4-8 | 0-1 2-5 3-4 | 0-0 2-3 5-6 | 1 9 2 | 2 2 | 0 22 16 | 2 4 0 | 1 5 1 | 1 1 0 | 0 3 0 | 12 33 30 |
| Thomas Roddy Tonje Moore | * * * | 0-1 9-17 4-8 1-3 | 0-1 2-5 3-4 0-2 | 0-0 2-3 5-6 0-0 | 1 9 2 2 | 2 2 1 | 0 22 16 2 | 2 4 0 3 | 1 5 1 2 | 1 1 0 | 0 3 0 | 12 33 30 26 |
| Thomas Roddy Tonje Moore Stevens | * * * | 0-1 9-17 4-8 1-3 1-8 | 0-1 2-5 3-4 0-2 0-3 | 0-0 2-3 5-6 0-0 2-4 | 1 9 2 2 | 2 2 1 1 3 | 0 22 16 2 4 | 2 4 0 3 4 | 1 5 1 2 2 | 1 1 0 0 | 0 3 0 0 | 12 33 30 26 32 22 6 |
| Thomas Roddy Tonje Moore Stevens Moors | * * * | 0-1 9-17 4-8 1-3 1-8 3-3 | 0-1 2-5 3-4 0-2 0-3 0-0 | 0-0 2-3 5-6 0-0 2-4 4-5 | 1 9 2 2 1 8 | 2 2 1 1 3 2 | 0 22 16 2 4 10 | 2 4 0 3 4 | 1 5 1 2 2 | 1 1 0 0 0 | 0 3 0 0 1 | 12 33 30 26 32 22 |
| Thomas Roddy Tonje Moore Stevens Moors Lake | * * * | 0-1 9-17 4-8 1-3 1-8 3-3 0-2 | 0-1 2-5 3-4 0-2 0-3 0-0 0-1 | 0-0 2-3 5-6 0-0 2-4 4-5 0-0 | 1 9 2 2 1 8 | 2 2 1 1 3 2 0 | 0 22 16 2 4 10 | 2 4 0 3 4 0 | 1 5 1 2 2 1 | 1 0 0 0 1 | 0 3 0 0 1 1 | 12 33 30 26 32 22 6 |
| Thomas Roddy Tonje Moore Stevens Moors Lake Rivera | * * * | 0-1 9-17 4-8 1-3 1-8 3-3 0-2 0-1 | 0-1 2-5 3-4 0-2 0-3 0-0 0-1 | 0-0 2-3 5-6 0-0 2-4 4-5 0-0 0-0 | 1 9 2 2 1 8 1 2 | 2 2 1 1 3 2 0 | 0 22 16 2 4 10 0 | 2 4 0 3 4 0 0 | 1 5 1 2 2 1 1 | 1 0 0 0 1 0 | 0 3 0 0 1 1 0 | 12 33 30 26 32 22 6 9 |
| Thomas Roddy Tonje Moore Stevens Moors Lake Rivera Jacobs | * * * | 0-1 9-17 4-8 1-3 1-8 3-3 0-2 0-1 1-3 | 0-1 2-5 3-4 0-2 0-3 0-0 0-1 0-0 | 0-0 2-3 5-6 0-0 2-4 4-5 0-0 0-0 | 1 9 2 2 1 8 1 2 3 | 2 2 1 1 3 2 0 2 | 0 22 16 2 4 10 0 | 2 4 0 3 4 0 0 0 | 1 5 1 2 2 1 1 1 | 1 1 0 0 0 1 0 0 | 0 3 0 0 1 1 0 0 | 12 33 30 26 32 22 6 9 |

Halftime: Colorado State 23, San Diego State 18. FG%: Colorado State 40.8, San Diego State 30.2. 3FG%: San Diego State 31.6, Colorado State 26.3. FT%: San Diego State 76.5, Colorado State 72.2. Officials: Chris Rastater, Eric Curry, Paul Szelc. Technicals: Tonje, Stevens (Colorado State), Arop, Pulliam (San Diego State).



GAME 19 San Diego State 65

Nevada 63

Feb. 6. 2022 | San Diego, Calif. Viejas Arena | Att.: 10,330

SAN DIEGO — Behind Matt Bradley's game-high 26 points, San Diego State defeated Nevada, 65-63, on Sunday at Viejas Arena.

The Aztecs (13-6, 5-3 MW) overcame a pair of 13-point deficits in the first half to post their seventh consecutive victory over the Wolf Pack and raise their record to 14-1 in their last 15 games immediately following a loss.

Bradley tied his career-high with five 3-pointers and sank seven of 10 free throws. In addition, he pulled down a team-high seven rebounds and totaled three assists and three steals, becoming just the fourth Aztec player in the Brian Dutcher/Steve Fisher era to post a game with at least 26 points, seven rebounds, three assists and three steals.

SDSU got nine points and three assists from Trey Pulliam, while Joshua Tomaic scored eight and had a season-best five boards.

San Diego State found itself trailing 22-9 with 12:46 left in the first half. But, SDSU used a 19-2 run over the next 8:48 to take a 28-24 lead. Bradley exploded for 12 points during the outburst, highlighted by a pair of triples. Conversely, the Wolf Pack connected on just one of nine in that span and committed seven turnovers.

Nevada pulled to within 28-27 following a free throw and a layup by Alem Huseinovic as time expired in the half.

The second half was another closely contested affair, as the two sides combined for eight lead changes and four ties.

Desmond Cambridge Jr. hit a layup to give the visitors a 43-39 advantage by the 13:52 mark.

The Aztecs responded outscoring Nevada 19-7 over the next 7:07 to grab a 58-50 lead.

The Wolf Pack kept within striking distance with a 7-0 spurt. Clinging to a 58-57 lead, SDSU gave itself some more breathing room on a pair of Butler free throws and a dunk by Nathan Mensah with 2:59 to go which increased the host school's advantage to 62-

The Aztecs were held without a field goal for the remainder of the contest; however, two more Butler foul shots and one other by Bradley with nine seconds left were enough to keep the Wolf Pack

Nevada had one last chance to win the game, but Baker stepped out of bounds attempting a three-point shot from the right corner, which allowed the Scarlet and Black to escape with a 65-63 victory.

| Nevada | | FG | 3FG | FT | R | F | TP | Α | TO | S | В | MP |
|--------------------------------------------------------------------------|-----------|-------------------------------------------------------|-----------------------------------------------|------------------------------------------------|---------------------------------|--------------------------------------|----------------------------------|--------------------------------------|---------------------------------|--------------------------------------|----------------------------|---------------------------------------------------|
| Coleman | * | 2-9 | 1-2 | 2-2 | 8 | 4 | 7 | 4 | 2 | 1 | 0 | 33 |
| Baker | * | 6-8 | 2-3 | 0-0 | 8 | 0 | 14 | 2 | 3 | 0 | 0 | 31 |
| Blackshear | * | 4-12 | 2-4 | 0-0 | 3 | 4 | 10 | 6 | 3 | 0 | 1 | 33 |
| Cambridge | * | 6-16 | 5-10 | 1-2 | 4 | 3 | 18 | _1_ | 2 | _1_ | 2 | 40 |
| Foster | * | 2-3 | 0-0 | 2-2 | _1_ | 5 | 6 | _1_ | _1_ | 0 | _1_ | 20 |
| Huseinovic | | 1-1 | 0-0 | 0-0 | 1 | 3 | 2 | 0 | 2 | 1 | 0 | 16 |
| Hymes | | 1-1 | 0-0 | 1-2 | 3 | 3 | 3 | 0 | 1 | 0 | 0 | 11 |
| Henry | | 1-1 | 0-0 | 1-1 | 3 | 0 | 3 | 0 | 0 | 0 | 0 | 9 |
| Weaver | | 0-1 | 0-0 | 0-0 | 0 | 0 | 0 | 0 | 0 | _1_ | 0 | 7 |
| TEAM | | | | | 4 | | | | 2 | | | |
| Totals | | 23-52 | 10-19 | 7-9 | 35 | 22 | 63 | 14 | 16 | 4 | 4 | 200 |
| | | | | | | | | | | | | |
| | | | | | | | | | | | | |
| San Diego | Sto | ite FG | 3FG | FT | R | F | TP | A | TO | s | В | MP |
| San Diego Johnson | Sto | ite FG 3-6 | 3FG 0-1 | FT | R 5 | F | TP 7 | A | TO | S | B | |
| | | | | | | | | | | | | MP |
| Johnson | * | 3-6 | 0-1 | 1-1 | 5 | 0 | 7 | 1 | 0 | 1 | 2 | MP 31 |
| Johnson Mensah | * * * | 3-6 1-3 | 0-1 0-0 | 1-1 2-2 | 5 | 0 4 3 3 | 7 4 26 9 | 1 0 3 3 | 0 | 0 | 2 | MP 31 17 33 36 |
| Johnson Mensah Bradley | * | 3-6 1-3 7-15 | 0-1 0-0 5-9 | 1-1 2-2 7-10 | 5 2 7 | 0 4 3 | 7 4 26 | 1 0 3 | 3 | 0 3 | 1 0 | MP 31 17 33 |
| Johnson Mensah Bradley Pulliam | * * * | 3-6 1-3 7-15 4-9 | 0-1 0-0 5-9 1-4 | 1-1 2-2 7-10 0-0 | 5 2 7 1 | 0 4 3 3 | 7 4 26 9 | 1 0 3 3 | 0 3 3 1 | 1 0 3 0 | 2 1 0 | MP 31 17 33 36 |
| Johnson Mensah Bradley Pulliam Butler | * * * * * | 3-6 1-3 7-15 4-9 2-5 | 0-1 0-0 5-9 1-4 0-2 | 1-1 2-2 7-10 0-0 3-3 | 5 2 7 1 | 0 4 3 3 | 7 4 26 9 7 | 1 0 3 3 | 0 3 3 1 | 1 0 3 0 | 2 1 0 0 | MP 31 17 33 36 24 |
| Johnson Mensah Bradley Pulliam Butler Seiko | * * * * * | 3-6 1-3 7-15 4-9 2-5 0-5 | 0-1 0-0 5-9 1-4 0-2 0-3 | 1-1 2-2 7-10 0-0 3-3 2-4 | 5 2 7 1 0 | 0 4 3 3 3 0 | 7 4 26 9 7 2 | 1 0 3 3 2 2 | 0 3 3 1 1 0 | 1 0 3 0 1 | 2 1 0 0 0 | MP 31 17 33 36 24 21 |
| Johnson Mensah Bradley Pulliam Butler Seiko Baker-Maza | * * * * * | 3-6 1-3 7-15 4-9 2-5 0-5 0-2 | 0-1 0-0 5-9 1-4 0-2 0-3 0-2 | 1-1 2-2 7-10 0-0 3-3 2-4 0-0 | 5 2 7 1 0 1 2 | 0 4 3 3 3 0 | 7 4 26 9 7 2 | 1 0 3 3 2 2 0 | 0 3 3 1 1 0 | 1 0 3 0 1 1 | 2 1 0 0 0 | MP 31 17 33 36 24 21 |
| Johnson Mensah Bradley Pulliam Butler Seiko Baker-Maza Diabate | * * * * * | 3-6 1-3 7-15 4-9 2-5 0-5 0-2 1-3 | 0-1 0-0 5-9 1-4 0-2 0-3 0-2 | 1-1 2-2 7-10 0-0 3-3 2-4 0-0 | 5 2 7 1 0 1 2 | 0 4 3 3 3 0 1 2 | 7 4 26 9 7 2 0 | 1 0 3 3 2 2 2 0 | 0 3 3 1 1 0 0 | 1 0 3 0 1 1 0 0 | 2 1 0 0 0 0 | MP 31 17 33 36 24 21 10 5 |

Halftime: San Diego State 28, Nevada 27. FG%: Nevada 44.2, San Diego State 40.4. 3FG%: Nevada 52.6, San Diego State 28.6. FT%: Nevada 77.8, San Diego State 73.9. Officials: Tony Padilla, Mike Reed, Frank Harvey III. Technicals: Blackshear (Nevada).



GAME 20

San Diego State 72 San Jose State 62

Feb. 9. 2022 | San Jose, Calif. Provident Credit Union Event Center | Att.: 2,541

SAN JOSE, Calif. — Matt Bradley, scored a season-high 28 points and the San Diego State men's basketball team shot 45.6 percent from the field to secure a 72-62 road win in the Provident Credit Union Event Center on Wednesday night.

Bradlev led all scorers on 9-of-17 shooting, including 4-of-6 from distance, was 6-of-7 from the line and arabbed seven rebounds. His 81 points in his last three games are the highest threegame total for an Aztec since Jamaal Franklin scored 84 points, Feb. 25-Mar. 3, 2012.

Bradley hit the first bucket of the contest, a jumper in the paint 12 seconds in and SDSU never looked back securing its fifth win overall and third in conference play without trailing in the contest.

By the second media timeout, at the 11:15 mark, San Diego State (14-6, 6-3 MW) built its first double digit lead, 14-3, and had limited the Spartans to 1-of-7 shooting and had forced seven

It looked like it was going to be an easy night, but SJSU would not make it easy.

They went on a 9-3 mini spurt to cut the lead to five, 18-13 with 7:19 to go before the break. The Aztecs responded with a 7-0 run to push the lead back to double digits at 25-13 with Bradley picking up five of the seven points.

SDSU was up 11 with 3:05 to go before intermission, but the Spartans (7-16, 0-11 MW) scored seven of the last nine points in the half and trailed by six, 28-22 at the intermission.

SJSU got the lead down to four points three times early in the second half and at the first media timeout trailied, 38-34. Bradley then hit back-to-back threes, converting a four-point play on the second triple to push the advantage back to double digits at 45-34 with 12:50 to play.

San Diego State had as high as a 15-point lead with just over five minutes to play and from there cruised to the 10-point victory.

The Aztecs forced the Spartans into 17 turnovers, eight coming on steals, and used those to score 22 points and its bench outscored SJSU 19-to-1.

In addition to Bradley's season high in points, Joshua Tomaic equaled his career-high with eight rebounds and also had a season-best two assists. Lamont Butler tied his season high with four steals and Chad Baker-Mazara's two blocks were the most for him in a game this season.

| San Diego | State | | 3FG | FT | R | F | TP | A | TO. | S | В | MP |
|-----------------------------------------------------------------|------------|-------------------------------------------------|-----------------------------------------------|----------------------------------------|-----------------------------|----------------------------|-------------------------------------|----------------------------|-----------------------------|----------------------------|----------------------------|---------------------------------------------|
| <u>Johnson</u> | * | 4-6 | 0-1 | 0-2 | 6 | 1 | 8 | 0 | 2 | 2 | 1 | 33 |
| Mensah | * | 3-4 | 0-0 | 1-2 | 6 | 2 | 7 | 0 | 2 | 1 | 1 | 23 |
| Bradley | * | 9-17 | 4-6 | 6-7 | 7 | 1 | 28 | 1 | - 1 | 1 | 0 | 38 |
| Pulliam | * | 1-8 | 0-1 | 4-4 | 1 | 4 | 6 | 3 | 1 | 0 | 0 | 26 |
| Butler | * | 2-9 | 0-3 | 0-0 | 0 | 0 | 4 | 3 | 2 | 4 | 0 | 35 |
| Tomaic | | 3-4 | 0-0 | 2-2 | 8 | 4 | 8 | 2 | 1 | 0 | 1 | 17 |
| Seiko | | 1-3 | 1-3 | 0-0 | 1 | 2 | 3 | 0 | 0 | 0 | 0 | 15 |
| Baker-Maz | ara | 3-6 | 0-1 | 2-2 | 2 | 3 | 8 | 0 | 0 | 0 | 2 | 13 |
| TEAM | | | | | 3 | | | | 0 | | | |
| Totals | 2 | 6-57 | 5-15 | 15-19 | 34 | 17 | 72 | 9 | 9 | 8 | 5 | 200 |
| | | | | | | | | | | | | |
| | | | | | | | | - | • | • | - | |
| San Jose | State | FG | 3FG | FT | R | F | TP | A | TO | s | В | MP |
| San Jose Anderson | State * | FG 3-7 | 3FG | FT 3-5 | R 4 | F | | A 2 | - | - | B | |
| | | | | | | | TP | | - | s | | MP |
| Anderson | * | 3-7 | 1-4 | 3-5 | 4 | 3 | TP | 2 | TO | S | 0 | MP 37 |
| Anderson Gorener | * | 3-7 3-8 | 1-4 2-7 | 3-5 0-0 | 4 | 3 | TP 10 8 | 2 | TO | \$ 1 0 | 0 | MP 37 34 |
| Anderson Gorener Amey Jr. | * * | 3-7 3-8 8-16 | 1-4 2-7 3-6 | 3-5 0-0 4-5 | 4 7 12 | 3 3 1 | TP 10 8 23 | 1 2 | 10 1 | \$ 1 0 | 0 0 | MP 37 34 37 |
| Anderson Gorener Amey Jr. Moore | * * * * | 3-7 3-8 8-16 4-10 | 1-4 2-7 3-6 1-3 | 3-5 0-0 4-5 2-5 | 4 7 12 2 | 3 3 1 3 | TP 10 8 23 11 | 2 1 2 3 | 1 1 1 4 | \$ 1 0 0 | 0 0 0 | MP 37 34 37 38 |
| Anderson Gorener Amey Jr. Moore Cardenas | * * * * | 3-7 3-8 8-16 4-10 3-8 | 1-4 2-7 3-6 1-3 2-6 | 3-5 0-0 4-5 2-5 1-1 | 4 7 12 2 2 | 3 3 1 3 3 | TP 10 8 23 11 9 | 2 1 2 3 | 1 1 1 4 4 | \$ 1 0 0 1 1 0 | 0 0 0 1 | MP 37 34 37 38 30 |
| Anderson Gorener Amey Jr. Moore Cardenas Simmons O'Garro | * * * * | 3-7 3-8 8-16 4-10 3-8 0-0 | 1-4 2-7 3-6 1-3 2-6 0-0 | 3-5 0-0 4-5 2-5 1-1 0-0 | 4 7 12 2 2 0 | 3 3 1 3 3 0 | TP 10 8 23 11 9 0 | 2 1 2 3 1 0 | 10 1 1 4 4 2 | \$ 1 0 0 1 0 0 0 0 | 0 0 0 1 0 | MP 37 34 37 38 30 2 |
| Anderson Gorener Amey Jr. Moore Cardenas Simmons | * * * * | 3-7 3-8 8-16 4-10 3-8 0-0 0-0 | 1-4 2-7 3-6 1-3 2-6 0-0 0-0 | 3-5 0-0 4-5 2-5 1-1 0-0 | 4 7 12 2 2 0 | 3 3 1 3 3 0 | TP 10 8 23 11 9 0 | 2 1 2 3 1 0 | 10 1 1 4 4 2 | \$ 1 0 0 1 0 0 0 0 0 0 0 0 | 0 0 0 1 0 0 | MP 37 34 37 38 30 2 12 |

Halftime: San Diego State 28, San Jose State 22. FG%: San Diego State 45.6, San Jose State 41.2. 3FG%: San Jose State 34.6, San Diego State 33.3. FT%: San Diego State 78.9, San Jose State 61.1. Officials: Gregory Nixon, Kevin Brill, Mike Scyphers. Technicals: none.



GAME 21

San Diego State 76 Air Force 64

Feb. 12. 2022 | San Diego, Calif. Vieigs Arena | Att.: 10.784

SAN DIEGO — San Diego State utilized a 12-0 second-half blitz to en route to a 76-64 win over Air Force on Saturday at Viejas Arena.

SDSU (15-6, 7-3 MW) got balanced scoring as six players scored at least nine points, including Nathan Mensah's team highs of 14 points, six rebounds and three blocked shots. Matt Bradley added 13 points and a game-best five assists to go with five boards.

Keshad Johnson had 11 points and four rebounds, while Trey Pulliam, Tahirou Diabate and Chad Baker-Mazara chipped in nine points, helping the Aztecs claim its sixth consecutive victory over the Falcons (10-13, 3-9 MW) and 15th straight in San Diego dating back to Feb. 28, 2005.

The Aztecs posted their highest field-goal percentage in a game since Feb. 19, 2013, draining 25-of-40 shots for a .625 clip, while Air Force finished with a .490 pace.

In addition to their offensive efficiency, SDSU had a 29-to-18 advantage in rebounds, including a 23-to-14 on the offensive glass.

The first half saw the teams combine for seven ties and eight lead changes. Off a Johnson dunk, the Aztecs built a four-point bulge at 12-8 with just over six minutes elapsed but could not extend the advantage, as the teams traded proverbial punches for the remainder of the period.

With Air Force clinging to a 33-32 lead at the 2:00 mark, SDSU scored the final five points of the half on Baker-Mazara's triple from the right wing followed by Pulliam's buzzer-beating jumper, which gave SDSU a 37-33 lead at intermission.

After the Falcons shot 63.2 percent from the field in the first half, the Aztec defense clamped down and limited the visitors to a 40 percent pace in the second period.

Air Force remained close to open the second half before SDSU scored 12 straight points over a span of 5:44 to seize control at 51-36. Mensah keyed the run with six points during that stretch, while the Falcons committed four turnovers and missed four shots.

The Aztecs eventually expanded their lead to 56-40 by the 10:43 mark. Air Force utilized a 6-1 spurt to trim the margin to 57-46 with just under nine minutes to go. However, Baker-Mazara converted a four-point play on the ensuing possession, which cast a pall on the Falcons' comeback hopes.

SDSU enjoyed its largest lead of the night at 68-50 after two additional free throws by Baker-Mazara with 4:31 to go.

Air Force managed to whittle the deficit to single digits at 68-59, but would get no closer in the 12-point Aztecs win.

| Air Force | | FG | 3FG | FT | R | F | TP | Α | TO | S | В | MP |
|----------------|-----|--------|------|-------|----|-----|------|----|----|---|---|-----|
| Jackson | * | 4-6 | 0-1 | 5-6 | 2 | 3 | 13 | 3 | 1 | 0 | 1 | 33 |
| Heidbreder | * | 5-9 | 0-2 | 0-0 | 5 | 4 | 10 | 2 | 3 | 0 | 0 | 33 |
| Taylor | * | 2-7 | 2-5 | 0-0 | 2 | 4 | 6 | 3 | 3 | 4 | 1 | 39 |
| Walker | * | 10-16 | 2-5 | 5-6 | 3 | 2 | 27 | 0 | 2 | 0 | 0 | 40 |
| Vander Zwaag | * | 1-2 | 0-1 | 2-2 | 0 | _1_ | 4 | 0 | 1 | 0 | 0 | 22 |
| Murphy | | 0-4 | 0-3 | 0-1 | 0 | 1 | 0 | 0 | 0 | 1 | 0 | 7 |
| Moerman | | 0-0 | 0-0 | 0-0 | 1 | 4 | 0 | 0 | 0 | 1 | 0 | 7 |
| Mills | | 2-5 | 0-1 | 0-0 | 3 | 2 | 4 | 3 | 1_ | 0 | 0 | 19 |
| TEAM | | | | | 2 | | | | 0 | | | |
| Totals | | 24-49 | 4-18 | 12-15 | 18 | 21 | 64 | 11 | 11 | 6 | 2 | 200 |
| | | | | | | | | | | | | |
| San Diego | Sto | ate FG | 3FG | FT | R | F | TP | Α | TO | S | В | MP |
| <u>Johnson</u> | * | 4-4 | 0-0 | 3-4 | 4 | 2 | - 11 | 3 | 2 | 0 | 0 | 30 |
| Mensah | * | 6-7 | 0-0 | 2-2 | 6 | 2 | 14 | 2 | 0 | 1 | 3 | 28 |
| Bradley | * | 4-8 | 2-4 | 3-4 | 5 | 2 | 13 | 5 | 4 | 1 | 0 | 28 |
| Pulliam | * | 2-4 | 0-0 | 5-7 | 4 | 2 | 9 | 4 | 2 | 1 | 0 | 30 |
| Butler | * | 1-5 | 0-2 | 2-3 | 0 | 4 | 4 | 3 | 2 | 1 | 0 | 26 |
| Seiko | | 1-1 | 1-1 | 0-0 | 0 | 1 | 3 | 0 | 1 | 1 | 0 | 17 |
| Baker-Mazar | α | 2-5 | 2-3 | 3-3 | 0 | 1 | 9 | 0 | 1 | 0 | 0 | 15 |
| <u>Tomaic</u> | | 2-3 | 0-0 | 0-0 | 2 | 1 | 4 | 0 | 2 | 0 | 0 | 9 |
| Arop | | 0-0 | 0-0 | 0-0 | 1 | 1 | 0 | 0 | 1 | 0 | 1 | 8 |
| Diabate | | 3-3 | 0-0 | 3-4 | 5 | 2 | 9 | 0 | 1 | 0 | 1 | 9 |
| TEAM | | | | | 2 | | | | 0 | | | |
| Totals | | 25-40 | 5-10 | 21-27 | 29 | 18 | 76 | 17 | 16 | 5 | 5 | 200 |

Halftime: San Diego State 37, Air Force 33. FG%: San Diego State 62.5, Air Force 49.0. 3FG%: San Diego State 50.0, Air Force 22.2. FT%: Air Force 80.0, San Diego State 77.8. Officials: Randy McCall, Larry Spaulding, Ruben Ramos. Technicals: none.



GAME 22 San Diego State 75 Utah State 56

Feb. 15, 2022 | San Diego, Calif. Viejas Arena | Att.: 10,516



With the win, the Aztecs (16-6, 8-3 MW) nearly flipped the score from a road loss to the Aggies last month, avenging a 75-57 defeat on Jan. 26, to pull within 1 $\frac{1}{2}$ games of first place in the Mountain West standings. In addition, SDSU extended its winning streak against Utah State (15-12, 6-8 MW) in San Diego to eight games.

Bradley recorded his ninth 20-point game of the season and 19th of his career.

In addition, the Aztecs received another consistent performance from Keshad Johnson, who tied his season high with 14 points, while Adam Seiko finished with 11 points, highlighted by a 3-for-4 effort from 3-point territory.

Nathan Mensah totaled eight points and a game-high eight rebounds, while Aguek Arop led the SDSU bench with eight points and five boards.

The Scarlet and Black drained 51.7 percent of its attempts from the field, including a 7-for-14 clip from distance.

The Aggies, who drained 10 triples in the Jan. 26 victory in Logan, made just 5-of-18 shots from beyond the arc on Tuesday. After shooting 47.8 percent in the first half, the SDSU defense limited Utah State to a 34.5 percent in the second period and 40.4 percent for the game.

The Aztecs, who committed two turnovers and missed four of six shots in the first five minutes, overcame an early 10-4 deficit with a 10-2 run in just 1:40, vaulting in front, 14-12, following a Mensah layup at the 13:30 mark.

Later in the period, SDSU found itself down 26-23 after a 3-pointer by the Aggies' Justin Bean with 8:18 left. The Aztecs responded with a 17-3 run to grab a 40-29 lead. Bradley sparked the run with 13 points, punctuated by a triple with 1:35 remaining.

Utah State trimmed the margin to 42-34 by intermission and remained in contention during the early stages of the second half. The Aggies twice narrowed the gap to six, including a 48-42 spread at the 14:39 mark.

SDSU withstood the challenge, going on a 9-0 blitz over the ensuing 3:44 to seize control, 57-42.

The Aztecs quashed any comeback hopes with a stifling defense, to earn the 75-56 victory.

| Utah State | 9 | FG | 3FG | FT | R | F | TP | Α | TO | S | В | MP |
|---------------------------------------------------------------------|-----------|--------------------------------------------------------------|-------------------------------------------------------------|-------------------------------------------------------------|--------------------------------------|--------------------------------------|-----------------------------------------|--------------------------------------|--------------------------------------|---------------------------------|----------------------------|----------------------------------------------|
| Horvath | * | 3-10 | 1-5 | 3-4 | 4 | 1 | 10 | - 1 | 3 | 0 | - 1 | 33 |
| Bean | * | 7-14 | 1-3 | 3-4 | 8 | 1 | 18 | 4 | 2 | 2 | 1 | 37 |
| Bairstow | * | 4-7 | 0-0 | 1-2 | 2 | 2 | 9 | 0 | 2 | 0 | 0 | 33 |
| Ashworth | * | 2-8 | 1-4 | 0-0 | 4 | 0 | 5 | 4 | 0 | 0 | 0 | 31 |
| Eytle-Rock | * | 2-7 | 1-4 | 0-0 | _1_ | 2 | 5 | 0 | 4 | 0 | 0 | 21 |
| Shulga | | 0-1 | 0-1 | 2-2 | 1 | 1 | 2 | 0 | 2 | 0 | 0 | 13 |
| Jones | | 2-4 | 1-1 | 0-0 | 4 | 0 | 5 | 5 | 0 | 0 | 0 | 22 |
| Dorius | | 0-0 | 0-0 | 0-0 | 0 | 2 | 0 | 0 | 1 | 0 | 0 | 1 |
| Zapala | | 1-1 | 0-0 | 0-0 | 1 | 1 | 2 | 0 | 0 | 0 | 1 | 9 |
| TEAM | | | | | 3 | | | | 1 | | | |
| Totals | | 21-52 | 5-18 | 9-12 | 28 | 11 | 56 | 14 | 15 | 2 | 3 | 200 |
| | | | | | | | | | | | | |
| | | | | | | | | | | | | |
| San Diego | | | 3FG | FT | R | F | TP | A | TO | s | В | MP |
| Johnson | * | 5-6 | 0-0 | 4-4 | 4 | 2 | 14 | 0 | 0 | 0 | 0 | 19 |
| Johnson Mensah | * | 5-6 4-7 | 0-0 0-0 | 4-4 0-2 | 4 8 | 2 | 14 8 | 0 | 0 | 0 | 0 | 19 34 |
| Johnson Mensah Bradley | * | 5-6 | 0-0 | 4-4 | 4 8 3 | 1 | 14 8 22 | 0 0 5 | 0 1 1 | 0 | 0 0 | 19 34 35 |
| Johnson Mensah | * | 5-6 4-7 | 0-0 0-0 | 4-4 0-2 | 4 8 | 2 | 14 8 | 0 | 0 | 0 | 0 | 19 34 |
| Johnson Mensah Bradley Pulliam Butler | * | 5-6 4-7 8-16 1-6 1-6 | 0-0 0-0 4-6 0-0 0-2 | 4-4 0-2 2-2 | 4 8 3 2 | 2 1 1 3 | 14 8 22 2 2 | 0 0 5 3 4 | 0 1 1 | 0 1 1 | 0 0 0 0 | 19 34 35 29 20 |
| Johnson Mensah Bradley Pulliam | * * * | 5-6 4-7 8-16 1-6 1-6 4-5 | 0-0 0-0 4-6 0-0 | 4-4 0-2 2-2 0-0 | 4 8 3 2 1 2 | 2 1 1 3 1 | 14 8 22 2 2 11 | 0 0 5 3 4 2 | 0 1 1 2 | 0 1 1 1 2 0 | 0 0 0 0 0 | 19 34 35 29 20 22 |
| Johnson Mensah Bradley Pulliam Butler Seiko Arop | * * * * * | 5-6 4-7 8-16 1-6 1-6 | 0-0 0-0 4-6 0-0 0-2 | 4-4 0-2 2-2 0-0 0-1 | 4 8 3 2 1 2 5 | 2 1 1 3 | 14 8 22 2 2 2 11 8 | 0 0 5 3 4 2 | 0 1 1 2 | 0 1 1 1 2 | 0 0 0 0 | 19 34 35 29 20 22 16 |
| Johnson Mensah Bradley Pulliam Butler Seiko | * * * * * | 5-6 4-7 8-16 1-6 1-6 4-5 | 0-0 0-0 4-6 0-0 0-2 3-4 | 4-4 0-2 2-2 0-0 0-1 0-0 | 4 8 3 2 1 2 | 2 1 1 3 1 | 14 8 22 2 2 11 | 0 0 5 3 4 2 | 0 1 1 2 1 | 0 1 1 1 2 0 | 0 0 0 0 0 | 19 34 35 29 20 22 |
| Johnson Mensah Bradley Pulliam Butler Seiko Arop | * * * * * | 5-6 4-7 8-16 1-6 1-6 4-5 3-3 | 0-0 0-0 4-6 0-0 0-2 3-4 0-0 | 4-4 0-2 2-2 0-0 0-1 0-0 2-2 | 4 8 3 2 1 2 5 | 2 1 1 3 1 1 2 | 14 8 22 2 2 2 11 8 | 0 0 5 3 4 2 | 0 1 1 2 1 1 0 | 0 1 1 1 2 0 | 0 0 0 0 0 | 19 34 35 29 20 22 16 |
| Johnson Mensah Bradley Pulliam Butler Seiko Arop Baker-Maza | * * * * * | 5-6 4-7 8-16 1-6 1-6 4-5 3-3 3-6 | 0-0 0-0 4-6 0-0 0-2 3-4 0-0 0-2 | 4-4 0-2 2-2 0-0 0-1 0-0 2-2 0-0 | 4 8 3 2 1 2 5 2 | 2 1 1 3 1 1 2 | 14 8 22 2 2 11 8 6 | 0 0 5 3 4 2 1 | 0 1 1 2 1 1 0 | 0 1 1 1 2 0 0 | 0 0 0 0 0 0 | 19 34 35 29 20 22 16 14 |
| Johnson Mensah Bradley Pulliam Butler Seiko Arop Baker-Maza Diabate | * * * * * | 5-6 4-7 8-16 1-6 1-6 4-5 3-3 3-6 0-2 | 0-0 0-0 4-6 0-0 0-2 3-4 0-0 0-2 0-2 | 4-4 0-2 2-2 0-0 0-1 0-0 2-2 0-0 0-0 | 4 8 3 2 1 2 5 2 | 2 1 1 3 1 1 2 1 | 14 8 22 2 2 11 8 6 | 0 0 5 3 4 2 1 2 | 0 1 1 2 1 1 0 0 | 0 1 1 1 2 0 0 | 0 0 0 0 0 0 | 19 34 35 29 20 22 16 14 |

Halftime: San Diego State 42, Utah State 34. FG%: San Diego State 51.7, Utah State 40.4.
3FG%: San Diego State 50.0, Utah State 27.8. FT%: Utah State 75.0, San Diego State 72.7.
Officials: Tony Padilla. Mike Reed. Deron White. Technicals: Odom (Utah State).



GAME 23

San Diego State 61 Fresno State 44

Feb. 19, 2022 | Fresno, Calif. Save Mart Center | Att.: 7.261

FRESNO, Calif. — Chad Baker-Mazara scored a season-high 20 points, the San Diego State Aztecs held the Fresno State Bulldogs to its fourth lowest shooting performance of the season and SDSU cruised to a 61-44 victory on Saturday night in the Save Mart Center.

Baker-Mazara was 6-of-7 from the field, including 4-of-5 from the bonus distance and 4-of-4 from the line. Keshad Johnson also reached double figures finishing with 13 points on 6-of-10 shooting, including his second 3-pointer of the campaign.

"To be honest," Baker-Mazara said, "the way Fresno (State) was playing defense they were really tilting toward Matt Bradley. That left guys wide open. Matt made the right play every time and got us wide open shots and we were ready to knock them down."

Bradley, the team's top scorer, at 17.6 points per game, was limited to two against Fresno State on 1-of-8 shooting from the field and 0-of-2 from distance. He did contribute a team-high seven rebounds. had four assists and three steals.

"This is not a one man team," Baker-Mazara added. "Everybody can come any day and drop 20 and have the best performance because we are all training for that."

San Diego State (17-6, 9-3 Mountain West) missed eight of its first 11 shots and found itself down 13-6 at the 10:32 mark. The Aztecs then hit eight of its next 10 shots. They put together an 11-point run which was sparked by a Baker-Mazara jumper. He totaled five points in the run and his first of three triples in the half.

By the 2:54 mark, SDSU completed a 22-4 run and led 28-17 and by the time the half had expired, the Aztecs led 30-20.

Fresno State (16-10, 6-7 Mountain West) cut the lead to single digits twice early in the second half, the last at 33-25 with 16:35 to play.

From there San Diego State built an 18-point advantage, 43-25, with 13:45 to play and cruised to the 17-point victory.

Trey Pulliam equaled his career-best with eight assists and added nine points and a steal and off the bench Joshua Tomaic was 3-of-3, including knocking down a 3-pointer on his way to seven points.

The Aztecs held Fresno State to just 34.1 percent shooting (14-of-41), marking the seventh time this season, SDSU's opponent failed to reach at 35.0 percent and the 15th time its opponent failed to shoot at least 40.0 percent.

| San Diego | Sto | ite FG | 3FG | FT | R | F | TP | Α | TO | S | В | MP |
|----------------------------------------------------------------------|-------|--------------------------------------------------------------|-------------------------------------------------------------|-------------------------------------------------------------|--------------------------------------|--------------------------------------|---------------------------------------|--------------------------------------|--------------------------------------|---------------------------------|---------------------------------|---------------------------------------------------|
| Johnson | * | 6-10 | 1-4 | 0-0 | 5 | 0 | 13 | 1 | - 1 | 0 | 1 | 31 |
| Mensah | * | 2-4 | 0-1 | 0-0 | 3 | 4 | 4 | 0 | 1 | 2 | 3 | 20 |
| Bradley | * | 1-8 | 0-2 | 0-0 | 7 | _1_ | 2 | 4 | _1_ | 3 | 0 | 33 |
| Pulliam | * | 3-8 | 1-2 | 2-2 | 1 | 2 | 9 | 8 | 2 | 1 | 0 | 34 |
| Butler | * | 1-4 | 1-2 | 0-0 | 2 | 3 | 3 | 0 | 1 | 0 | 0 | 20 |
| Diabate | | 0-1 | 0-0 | 0-0 | 0 | 2 | 0 | 0 | 0 | 0 | 0 | 8 |
| Seiko | | 1-3 | 1-3 | 0-0 | 0 | 0 | 3 | 0 | 0 | 0 | 0 | 14 |
| Arop | | 0-0 | 0-0 | 0-0 | 0 | 0 | 0 | 0 | 0 | 0 | 0 | 7 |
| Baker-Maza | ıra | 67 | 4-5 | 4-4 | 3 | 2 | 20 | 1 | 1 | 1 | 0 | 21 |
| Tomaic | | 3-3 | 1-1 | 0-0 | 2 | 2 | 7 | 0 | 2 | 0 | 0 | 12 |
| TEAM | | | | | 3 | | | | 2 | | | |
| Totals | | 23-48 | 9-20 | 6-7 | 26 | 16 | 61 | 14 | -11 | 7 | 4 | 200 |
| | | | | | | | | | | | | |
| | | | | | | | | | | | | |
| Fresno Sto | ate | FG | 3FG | FT | R | F | TP | A | TO | s | В | MP |
| Robinson | * | FG 3-10 | 0-2 | FT 3-7 | 8 | i | TP 9 | 1 | 4 | S | B | 38 |
| | | | | | | | | | | | | |
| Robinson | * | 3-10 | 0-2 | 3-7 | 8 | i | 9 | 1 | 4 | 0 | 1 | 38 |
| Robinson Hill | * | 3-10 4-9 | 0-2 4-8 | 3-7 3-4 | 8 | 1 2 | 9 15 | 1 2 | 4 | 0 | 1 0 | 38 37 |
| Robinson Hill Campbell | * | 3-10 4-9 2-8 | 0-2 4-8 0-3 | 3-7 3-4 0-0 | 8 3 1 | 1 2 2 | 9 15 4 | 1 2 0 | 4 3 3 | 0 0 | 1 0 1 | 38 37 23 |
| Robinson Hill Campbell Colimerio | * * * | 3-10 4-9 2-8 1-3 | 0-2 4-8 0-3 0-0 | 3-7 3-4 0-0 0-0 | 8 3 1 3 | 1 2 2 | 9 15 4 2 | 1 2 0 | 4 3 3 1 | 0 0 0 0 | 1 0 1 0 | 38 37 23 15 |
| Robinson Hill Campbell Colimerio Holland | * * * | 3-10 4-9 2-8 1-3 2-4 | 0-2 4-8 0-3 0-0 2-4 | 3-7 3-4 0-0 0-0 1-2 | 8 3 1 3 5 | 1 2 2 1 | 9 15 4 2 7 0 4 | 1 2 0 1 0 | 4 3 3 1 0 | 0 0 0 2 | 1 0 1 0 | 38 37 23 15 33 |
| Robinson Hill Campbell Colimerio Holland Ballard | * * * | 3-10 4-9 2-8 1-3 2-4 0-2 | 0-2 4-8 0-3 0-0 2-4 0-1 | 3-7 3-4 0-0 0-0 1-2 0-0 | 8 3 1 3 5 | 1 2 2 1 1 2 | 9 15 4 2 7 0 | 1 2 0 1 0 | 4 3 3 1 0 | 0 0 0 2 1 | 1 0 1 0 0 | 38 37 23 15 33 15 |
| Robinson Hill Campbell Colimerio Holland Ballard Vaihola | * * * | 3-10 4-9 2-8 1-3 2-4 0-2 2-2 | 0-2 4-8 0-3 0-0 2-4 0-1 0-0 | 3-7 3-4 0-0 0-0 1-2 0-0 0-0 | 8 3 1 3 5 1 2 | 1 2 2 1 1 2 | 9 15 4 2 7 0 4 | 1 2 0 1 0 | 4 3 3 1 0 0 | 0 0 0 2 1 0 | 1 0 1 0 0 | 38 37 23 15 33 15 |
| Robinson Hill Campbell Colimerio Holland Ballard Vaihola Stroud | * * * | 3-10 4-9 2-8 1-3 2-4 0-2 2-2 0-2 | 0-2 4-8 0-3 0-0 2-4 0-1 0-0 0-2 | 3-7 3-4 0-0 0-0 1-2 0-0 0-0 3-4 | 8 3 1 3 5 1 2 | 1 2 2 1 1 2 | 9 15 4 2 7 0 4 3 | 1 2 0 1 0 1 0 2 | 4 3 3 1 0 0 1 | 0 0 0 2 1 0 0 | 1 0 1 0 0 0 | 38 37 23 15 33 15 17 |
| Robinson Hill Campbell Colimerio Holland Ballard Vaihola Stroud Meah | * * * | 3-10 4-9 2-8 1-3 2-4 0-2 2-2 0-2 0-0 | 0-2 4-8 0-3 0-0 2-4 0-1 0-0 0-2 0-2 | 3-7 3-4 0-0 0-0 1-2 0-0 0-0 3-4 0-0 | 8 3 1 3 5 1 2 1 | 1 2 2 1 1 2 1 1 | 9 15 4 2 7 0 4 3 | 1 2 0 1 0 1 0 2 | 4 3 3 1 0 0 1 1 | 0 0 0 2 1 0 0 | 1 0 1 0 0 0 0 | 38 37 23 15 33 15 17 17 2 |

Halftime: San Diego State 30, Fresno State 20. FG%: San Diego State 47.9, Fresno State 34.1.
3FG%: San Diego State 45.0, Fresno State 30.0. FT%: San Diego State 85.7, Fresno State 58.8.
Officials: Chris Rastatter, Kevin Brill, Jim Schipper. Technicals: none.



GAME 24 Boise State 58 San Diego State 57

Feb. 22, 2022 | Boise, Idaho ExtraMile Arena | 9,193

BOISE, Idaho - The San Diego State men's basketball team had a one-point lead with 24 second to play but couldn't convert a pair of free throws with seven seconds left, which would have given it a three-point lead and lost 58-57 to the Boise State Broncos on Tuesday night in ExtraMile Arena.

Nine of the 10 Aztecs who played appeared in the scoring column led by Nathan Mensah's first double double of the season, 13 points and 11 rebounds, and Matt Bradley added 12 points, six boards and a team-leading five assists.

SDSU jumped on the Broncos early and had an 8-2 lead at the first timeout, sinking four of its first seven shots, but for the remainder of the half hit just six of 18 finishing the first period shooting 40.0 percent. The Broncos matched SDSU's shooting percentage, 40.7 percent, but also knocked down four 3-pointers and made four free throws. San Diego State was 0-4 from distance and did not attempt a free throw in the first half and trailed by as many as 12 points before heading to the break, down 30-20.

In the second half, the Aztecs slowly chipped away at the Bronco advantage. Boise State had its last double-digit lead, 36-25, with 17:18 to play. From there it was like a pair of heavyweight boxers trading punches and from the 12:35 mark on, neither team had more than a five-point lead.

San Diego State, which had not led since the 10:41 mark of the first half, drew even twice in the second half, at 44-44 with 7:21 to play and again at 47-47 with 5:23 to go.

SDSU retook the lead, 55-53, on a Chad Baker-Mazara three from the corner with 1:04 to play. The Broncos retook the lead, 56-55 off a triple from Emmanuel Akot with just 35 seconds to go.

Aztec coach Brian Dutcher called timeout and on the ensuing play, Bradley drove into the lane from the right elbow. As the defense collapsed on him he lobbed the ball up and Mensah slammed it home to give SDSU a 56-57 lead with 24 seconds left.

After a Broncos' timeout, Marcus Shaver Jr. missed a stepback jumper with 11 ticks on the clock. Bradley grabbed the rebound, was fouled and went to the line with seven seconds left.

He could not convert on either of his attempts and with no timeouts the Broncos had to go the length of the court. But Mensah's feet got tangled up with a Bronco and he was whistled for his fifth foul with just 1.7 seconds to go and SDSU still leading 57-56. Boise State's Abu Kigab made both of his free throws to give the lead back to the Broncos. A last second half-court shot by Bradley came up short as did the Aztecs 58-57.

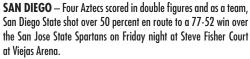
| San Diego | Sto | ate FG | 3FG | FT | R | F | TP | Α | TO | S | В | MP |
|-------------------------------------------------------------------------|--------|-----------------------------------------|-----------------------------------------------|----------------------------------|---------------|---------------------------------|------------------|----------------------------|-----------------------|-----------------------------|----------------------------|----------------------------------------|
| Johnson | * | 2-3 | 1-1 | 0-0 | 3 | 2 | 5 | 0 | 1 | 0 | 0 | 25 |
| Mensah | * | 6-10 | 0-0 | 1-2 | 11 | 5 | 13 | 0 | 0 | 1 | 3 | 27 |
| Bradley | * | 4-13 | 2-4 | 2-5 | 6 | 3 | 12 | 5 | 3 | 1 | 0 | 30 |
| Pulliam | * | 1-4 | 0-0 | 2-2 | _1_ | 3 | 4 | _1_ | 0 | 0 | 0 | 22 |
| Butler | * | 2-4 | 1-2 | 0-0 | 0 | 3 | 5 | 0 | 1 | 0 | 0 | 26 |
| Seiko | | 1-2 | 0-1 | 0-0 | 1 | 2 | 2 | 0 | 3 | 0 | 0 | 19 |
| Baker-Maza | ra | 2-5 | 1-2 | 2-2 | 1 | 2 | 7 | 0 | 0 | 0 | 0 | 19 |
| Diabate | | 0-0 | 0-0 | 0-0 | 1 | 1 | 0 | 0 | 0 | 0 | 0 | 4 |
| Arop | | 1-4 | 0-0 | 0-0 | 4 | 0 | 2 | 0 | 0 | 2 | 0 | 15 |
| Tomaic | | 3-3 | 1-1 | 0-0 | 2 | 3 | 7 | 0 | 3 | 0 | 0 | 13 |
| TEAM | | | | | -1 | | | | - 1 | | | |
| | | | | | | | | | | | | |
| Totals | | 22-48 | 6-11 | 7-11 | 31 | 24 | 57 | 6 | 12 | 4 | 3 | 200 |
| Totals Boise Stat | e | 22-48 FG | 6-11 3FG | 7-11 FT | 31 R | 24 F | 57 TP | 6 A | 12 TO | 4 S | 3 B | 200 MP |
| | e * | | | | | | | - | | | - | |
| Boise Stat Degenhart | | FG | 3FG | FT | R | F | TP | A | TO | s | В | MP |
| Boise Stat | * | FG 2-8 | 3FG | FT 1-1 | R 7 | F | TP 6 | A | TO | S | B | MP 33 |
| Boise Stat Degenhart Kigab | * | FG 2-8 5-8 | 3FG 1-3 2-3 | FT 1-1 9-11 | R 7 3 | F 1 2 | TP 6 21 | A 0 | TO | S 0 | B 0 | MP 33 33 |
| Boise Stat Degenhart Kigab Armus | * | FG 2-8 5-8 1-3 | 3FG 1-3 2-3 0-0 | FT 1-1 9-11 0-2 | R 7 3 7 | F 1 2 4 | TP 6 21 2 | A 0 1 | 1 1 1 3 | \$ 0 1 | 0 0 | MP 33 33 25 |
| Boise Stat Degenhart Kigab Armus Shaver Jr. | * * * | FG 2-8 5-8 1-3 4-14 | 3FG 1-3 2-3 0-0 1-4 | 9-11 0-2 3-4 | R 7 3 7 7 | F 1 2 4 2 | TP 6 21 2 12 | A 0 1 0 2 | 1 1 3 0 | \$ 0 1 0 3 | B 0 0 1 0 0 | MP 33 33 25 38 |
| Boise Stat Degenhart Kigab Armus Shaver Jr. Rice | * * * | FG 2-8 5-8 1-3 4-14 0-4 | 3FG 1-3 2-3 0-0 1-4 0-3 | 9-11 0-2 3-4 0-0 | R 7 3 7 7 3 | F 1 2 4 2 | TP 6 21 2 12 1 | A 0 1 0 2 0 0 | 1 1 3 0 | \$ 0 1 0 3 | B 0 0 1 0 0 0 0 | MP 33 33 25 38 27 |
| Boise Stat Degenhart Kigab Armus Shaver Jr. Rice Akot | * * * | 2-8 5-8 1-3 4-14 0-4 1-7 | 3FG 1-3 2-3 0-0 1-4 0-3 1-1 | 9-11 0-2 3-4 0-0 1-3 | R 7 3 7 7 3 1 | F 1 2 4 2 1 4 | TP 6 21 2 12 1 4 | A 0 1 0 2 0 | 1 1 3 0 0 | \$ 0 1 0 3 0 | B 0 0 1 0 0 | MP 33 33 25 38 27 23 |

Halftime: Boise State 30, San Diego State 20. FG%: San Diego State 45.8, Boise State 34.0.
3F6%: San Diego State 54.5, Boise State 43.8. FT%: Boise State 65.4, San Diego State 63.6
Officials: Verne Harris, Eric Curry, Gregory Nixon. Technicals: none.



GAME 25 San Diego State 77 San Jose State 52

Feb. 25, 2022 | San Diego, Calif. Viejas Arena | Att.: 12,071



Chad Baker-Mazara led the charge with 16 points, on 6-of-12 shooting from the field, including 2-of-5 from distance. He added four rebounds, three steals and an assist. Matt Bradley was 7-of-13 from the floor, totaled 15 points and dished out a game-high 3 assists to equal Keshad Johnson in that category. Johnson finished with 14 points, made 4-of-5 shots, was a perfect 6-of-6 from the line and added five boards. Trey Pulliam reached double figures for the first time in 10 games, finishing with 13 points. It's his highest total in the last 14 games.

Nathan Mensah recorded double-digit rebounds for the fifth time this season and second straight game and added eight points and a block. It's the third time in his career he has back-to-back games with at least 10 rebounds. He finished with 13 boards. He has recorded at least one block in 40 of his 51 career Mountain West games.

The Aztecs took control with 14:10 to play in the first. Leading 13-11, San Diego State (18-7, 10-4 Mountain West) went on an 11-4 run sparked by seven points from Baker-Mazara and capped by a 3-pointer from the sophomore.

San Jose State (8-20, 1-15 Mountain West) hung around, getting as close as seven points twice, before Lamont Butler and Bradley hit back-to-back buckets to send the Aztecs to the intermission up by 11 points, 36-25.

A 10-4 run to open the second half, led by four points from Pulliam, made it 46-29 with 17:22 to play. The Spartans got as close as 13 points before the first media timeout, but from there it was all Aztecs. SDSU led by as many as 26, 75-49, with just over two minutes to go and won by 25, 77-52.

The Aztecs shot over 50 percent for the fifth time this year, and fourth time in Mountain West play, hitting on 30-of-59 attempts.

San Diego State used a suffocating defense and offensive rebounding to keep the Spartans in check. SDSU forced 11 turnovers in the first half, 19 for the game, which it used to score 18 points. It had a 12-to-6 advantage on the offensive glass which resulted in a 13-to-2 difference in second chance points.

| u 10 10 | - " | | | | u | uco | P | ٠. | | | | |
|--------------|------|-------|------|-------|-----|-----|----|-----|-----|-----|---|-----|
| San Jose S | tate | FG | 3FG | FT | R | F | TP | Α | TO | S | В | MP |
| Anderson | * | 3-6 | 0-0 | 1-2 | 2 | 3 | 7 | 1 | 2 | 0 | 0 | 29 |
| Gorener | * | 1-5 | 0-4 | 4-5 | 2 | 1 | 6 | 1 | 1 | 0 | 0 | 35 |
| Diallo | * | 3-6 | 0-0 | 0-0 | 6 | 2 | 6 | 0 | 2 | 0 | 2 | 26 |
| Moore | * | 7-11 | 1-3 | 5-5 | 2 | 1 | 20 | 2 | 5 | 2 | 1 | 37 |
| Cardenas | * | 4-13 | 1-8 | 0-0 | 3 | 5 | 9 | 1 | 3 | 3 | 0 | 33 |
| Robinson | | 1-3 | 0-2 | 2-2 | 5 | 3 | 4 | 3 | 2 | 0 | 0 | 25 |
| Simmons | | 0-2 | 0-1 | 0-0 | 1 | 1 | 0 | 1 | 1 | 0 | 0 | 9 |
| O'Garro | | 0-2 | 0-1 | 0-0 | 2 | 0 | 0 | 0 | 2 | 0 | 0 | 4 |
| Dhaliwal | | 0-0 | 0-0 | 0-0 | 0 | 0 | 0 | 0 | 0 | 0 | 0 | 2 |
| TEAM | | | | | 2 | | | | 1_ | | | |
| Totals | | 19-48 | 2-19 | 12-14 | 25 | 16 | 52 | 9 | 19 | 5 | 3 | 200 |
| | | | | | | | | | | | | |
| San Diego | Stat | e FG | 3FG | FT | R | F | TP | Α | TO | S | В | MP |
| Johnson | * | 4-5 | 0-0 | 6-6 | 5 | 1 | 14 | 3 | 2 | 0 | 1 | 23 |
| Mensah | * | 4-6 | 0-0 | 0-2 | 13 | _1_ | 8 | _1_ | 0 | 0 | 1 | 25 |
| Bradley | * | 7-13 | 1-2 | 0-0 | 0 | 2 | 15 | 3 | 0 | 1 | 0 | 29 |
| Pulliam | * | 4-7 | 1-1 | 4-4 | 1 | 2 | 13 | 0 | 2 | 2 | 0 | 26 |
| Butler | * | 2-6 | 0-3 | 0-0 | 2 | 2 | 4 | 2 | 2 | 4 | 0 | 23 |
| Seiko | | 1-4 | 1-3 | 0-0 | 2 | _1_ | 3 | _1_ | 2 | _1_ | 0 | 19 |
| Baker-Maza | ra | 6-12 | 2-5 | 2-2 | 4 | 3 | 16 | _1_ | _1_ | 3 | 0 | 22 |
| Tomaic | | 1-2 | 0-0 | 0-0 | 1 | 2 | 2 | 0 | 1_ | 1 | 0 | 14 |
| Arop | | 0-1 | 0-0 | 0-1 | 2 | 0 | 0 | 2 | 0 | 0 | 0 | 10 |
| Alger | | 1-2 | 0-0 | 0-0 | _1_ | 0 | 2 | 0 | 0 | 0 | 0 | 2 |
| Barnett | | 0-0 | 0-0 | 0-0 | 0 | 0 | 0 | 0 | 0 | 0 | 0 | 2 |
| Broughton, 1 | ſy. | 0-0 | 0-0 | 0-0 | _1_ | 0 | 0 | 1 | 0 | 1 | 0 | 2 |
| Broughton, 1 | ſr. | 0-1 | 0-1 | 0-0 | 1 | 0 | 0 | 0 | 0 | 0 | 0 | 2 |
| TEAM | | | | | 3 | | | | 0 | | | |
| Totals | | 30-59 | 5-15 | 12-15 | 36 | 14 | 77 | 14 | 10 | 13 | 2 | 200 |

Halftime: San Diego State 36, San Jose State 25. FG%: San Diego State 50.8, San Jose State 39.6. 3FG%: San Diego State 33.3, San Jose State 10.5. FT%: San Jose State 85.7, San Diego State 80.0. Officials: Tony Padilla, John Higgins, Larry Spaulding. Technicals: none.



GAME 26

San Diego State 73 Wyoming 66

Feb. 28, 2022 | Laramie, Wyo. Arena-Auditorium | Att.: 5,438

LARAMIE, Wyo. - Matt Bradley matched his career-best with five 3-pointers and totaled 30 points, a career-best, to lead the San Diego State men's basketball team to a 73-66 victory at the Arena-Auditorium on Monday night.

With the victory, the Aztecs are in a three-way tie in the loss column for second place in Mountain West Conference play, but now hold the tiebreaker over the Cowboys and split its series with Colorado State, the two teams with which it is tied. In addition, SDSU is the only team to defeat the Cowboys on their home court in its last 14 games this year (13-1), and snaps Wyoming's 14 home game win streak which was tied for 13th best nationally. The Cowboys had not lost a home game since March 6, 2021.

The Aztecs (19-7, 11-4 Mountain West) have won at least 19 games for the 17th straight season. SDSU is tied for the third longest active Division I streak for consecutive seasons with at least 19 victories, trailing only Kansas (35 seasons) and Gonzaga (25 seasons) and tied with Belmont and Brigham Young with 17. All five schools on the list have reached at least 19 wins this season.

Both teams came out firing, shooting a combined 28-of-56 (50.0 percent) in the first 20 minutes. Eighteen of the 28 field goals came from beyond the arc with the Aztecs hitting 10 of the 18. SDSU equaled the team's season-high for threes in a game, nine, in first 16:16 and finished the period with 10. Ultimately, San Diego State had 12 threes for the game.

Bradley started off red hot connecting on his first five shots, including his first four from distance, and was in double figures with 7:08 to play in the half.

At the break, San Diego State was shooting 53.6 percent from the field (15-of-28) and held a 16-to-12 advantage on the boards. Wyoming (23-6, 12-4 Mountain West) was nearly as accurate from the floor, connecting 13-of-28 shots (46.7 percent) and 8-of-17 three-pointers (47.1 percent). Despite the Cowboys hot shooting and a raucous crowd to cheer them on, SDSU led by as many as 10 points before taking a 44-37 lead into the intermission.

In the second half, the team's shooting cooled off, but the Aztecs never relinquished the lead. San Diego State took its largest advantage of the game, 11 points at 50-39, with 17:45 to play and still held a nine-point lead, 58-49, with 9:14 remaining.

Wyoming trimmed its deficit to a single point with with 1:20 to go, but Pulliam took over. He scored four of the team's final six points to secure the 73-66 victory.

| San Diego St | ate FG | 3FG | FT | R | F | TP | Α | TO | S | В | MP |
|--------------------|------------|------------|------------|--------|--------|----|-----|--------|-----|-----|-----|
| Johnson * | 2-4 | 2-2 | 0-0 | 3 | 2 | 6 | 0 | 0 | _1_ | 0 | 18 |
| Mensah * | 0-2 | 0-0 | 6-6 | 9 | 3 | 6 | 0 | 0 | 0 | 2 | 27 |
| Bradley * | 10-20 | 5-9 | 5-7 | 5 | 2 | 30 | 4 | 4 | 0 | 0 | 33 |
| Pulliam * | 6-11 | 2-5 | 0-0 | 5 | 2 | 14 | 3 | 1_ | _1_ | 0 | 28 |
| Butler * | 2-6 | 0-1 | 2-2 | 5 | 3 | 6 | 1_ | 1_ | 2 | 0 | 23 |
| Seiko | 3-6 | 3-4 | 0-0 | 2 | _1_ | 9 | _1_ | 0 | 0 | 0 | 27 |
| <u>Diabate</u> | 1-2 | 0-1 | 0-2 | 1 | 1 | 2 | 0 | 0 | 0 | 1 | 9 |
| Arop | 0-3 | 0-0 | 0-0 | 4 | 1 | 0 | 0 | 14 | 1 | 2 | 20 |
| Baker-Mazara | 0-4 | 0-0 | 0-0 | 3 | 0 | 0 | 1 | 2 | 0 | 0 | 9 |
| Tomaic | 0-0 | 0-0 | 0-0 | 0 | 3 | 0 | 0 | 0 | _1_ | 0 | 5 |
| TEAM | | | | 3 | | | | 1_ | | | |
| Totals | 24-58 | 12-22 | 13-17 | 40 | 18 | 73 | 10 | 10 | 6 | 5 | 200 |
| | | | | | | | | | | | |
| Wyoming | FG | 3FG | FT | R | F | TP | Α | TO | S | В | MP |
| Oden * | 5-10 | 3-8 | 4-4 | _1_ | 0 | 17 | 0 | 0 | _1_ | _1_ | 24 |
| Ike * | 4-12 | 0-0 | 2-2 | 10 | 3 | 10 | 0 | 2 | _1_ | 0 | 39 |
| Jeffries * | 4-8 | 4-8 | 2-2 | 2 | 1 | 14 | 0 | 0 | 0 | 2 | 40 |
| Maldonado * | 6-17 | 0-2 | 1-4 | 11 | 4 | 13 | -11 | 3 | 1 | 0 | 40 |
| DuSell * | | | | | | | | | | | 0.1 |
| DOZEII | 0-3 | 0-3 | 0-0 | 1_ | 2 | 0 | 1_ | 0 | 0 | 0 | 21 |
| Wenzel | 0-3 2-3 | 0-3 2-3 | 0-0 0-0 | 1 6 | 2 0 | 6 | 1 | 0 1 | 0 | 0 | 16 |
| | U-3 | | | | | | | | | | |
| Wenzel | 2-3 | 2-3 | 0-0 | 6 | 0 | 6 | i | 1 | 0 | 0 | 16 |
| Wenzel Reynolds | 2-3 2-5 | 2-3 1-3 | 0-0 1-3 | 6 | 0 | 6 | 1 | 1 2 | 0 | 0 | 16 |

Halftime: San Diego State 44, Wyoming 37. FG%: San Diego State 41.4, Wyoming 39.7.
3FG%: San Diego State 54.5, Wyoming 37.0. FT%: San Diego State 76.5, Wyoming 66.7.
Officials: David Hall, Michael Irving, Mike Reed. Technicals: none.



GAME 27

20T - San Diego State 65 Fresno State 64

March 3, 2022 | San Diego, Calif. Viejas Arena | Att.: 12,414

SAN DIEGO — San Diego State celebrated Senior Night with a thrilling 65-64 victory over Fresno State in double overtime on Thursday in front of a sellout crowd at Viejas Arena.

Matt Bradley recorded his first double-double as an Aztec with a team-high 24 points and 10 rebounds, helping SDSU (20-7, 12-4 MW) secure its fifth straight 20-win season.

In addition, the Aztecs received nine points apiece from Keshad Johnson and Trey Pulliam, while Tahirou Diabate grabbed a season-high seven rebounds, including five on the offensive glass.

Bradley accounted for SDSU's winning margin after sinking two free throws with 2:17 left in the second overtime period.

Johnson blocked Isaiah Hill's jumper in the paint with 14 seconds remaining. However, Pulliam missed two free throws following a backcourt foul, setting the stage for one final shot. The SDSU defense held firm, forcing an off-target three-point attempt from Hill as the horn sounded.

The teams were locked in a defensive battle for most of the game, combining for five ties and 12 lead changes. Neither side was efficient from the floor, as the Aztecs connected on 36.1 percent of their shots, compared to the Bulldogs' 33.9 percent clip. SDSU built a pair of 10-point leads in the first half. However, Fresno State responded with eight straight points over the next 4:21 to crawl back into contention..

The Bulldogs cut the margin to one on three occasions but could not seize the upper hand and the Aztecs a 27-24 led heading into the locker room.

SDSU led by as many as seven points in the second half but could not give itself further separation.

Fresno State built its biggest lead of the night at 46-41 by the 7:10 mark.

SDSU was plagued by inconsistency at the free-throw line down the stretch, missing four shots from the charity stripe. However, the Aztecs still managed to fight back, reclaiming a 52-49 advantage with 1:17 left in regulation. But when Junior Ballard hit a 3-pointer with no time on the clock to the game was headed to overtime.

After the first extra period, in which the teams combined to score 12 points, Fresno State had another chance to win at the buzzer of the second extra period, but Deon Stroud's three-point attempt, with senior Joshua Tomaic's hand in his face went awry and San Diego State came away with the 65-64 victory.

 Fresno State
 FG
 3FG
 FT
 R
 F
 TP
 A
 TO

 Robinson
 *
 4-13
 0-3
 9-12
 11
 2
 17
 1
 4

| | | 4-13 | U-J | 7-12 | | | | | | | | 40 |
|-------------------------------------------------------------|-----|-------------------------------------------------|-----------------------------------------------|------------------------------------------------|--------------------------------------------|-----------------------|-----------------------------|----------------------------|---------------------------------|----------------------------|----------------------------|---------------------------------------|
| Hill | * | 1-10 | 0-3 | 2-2 | 4 | 4 | 4 | 4 | 4 | 0 | 0 | 45 |
| Campbell | * | 7-13 | 3-5 | 2-2 | 0 | 4 | 19 | 0 | _1_ | 2 | 0 | 31 |
| Colimerio | * | 0-2 | 0-0 | 0-0 | 2 | 3 | 0 | 0 | 0 | 0 | 0 | 9 |
| Holland | * | 4-8 | 4-7 | 2-2 | 8 | 2 | 14 | 1 | 2 | 1 | 0 | 37 |
| Ballard | | 1-3 | 1-2 | 0-2 | 1 | 2 | 3 | 1 | 0 | 1 | 0 | 25 |
| Vaihola | | 0-0 | 0-0 | 0-0 | 0 | 0 | 0 | 0 | 0 | 0 | 0 | 2 |
| Meah | | 1-1 | 0-0 | 2-2 | 8 | 4 | 4 | 0 | 3 | 0 | 2 | 28 |
| Stroud | | 1-6 | 0-2 | 0-2 | 1 | 3 | 2 | 3 | 0 | 0 | 0 | 22 |
| Yap | | 0-0 | 0-0 | 1-2 | 1 | 1 | 1 | 0 | 1 | 2 | 0 | 4 |
| TEAM | | | | | 3 | | | | 1 | | | |
| Totals | | 19-56 | 8-22 | 18-26 | 39 | 25 | 64 | 10 | 16 | 8 | 2 | 200 |
| | | | | | | | | | | | | |
| San Diego | Sta | te FG | 3FG | FT | R | F | TP | Α | TO | S | В | MP |
| <u>Johnson</u> | * | 3-5 | 0-0 | 3-4 | 2 | 0 | 9 | 0 | 2 | 0 | 1 | 42 |
| Mensah | * | 1-4 | 0-0 | 1-1 | 6 | 5 | 3 | 1 | 1 | 0 | 2 | 18 |
| | | 1179 | 0-0 | 1-1 | | | | | | | | |
| Bradley | * | 8-18 | 2-7 | 8-10 | 10 | 3 | 26 | 2 | 2 | 1 | 1 | 39 |
| | * | | | | | 3 | | | | | | |
| Bradley | _ | 8-18 | 2-7 | 8-10 | 10 | | 26 | 2 | 2 | 1 | ì | 39 |
| Bradley Pulliam | * | 8-18 4-13 | 2-7 1-4 | 8-10 0-2 | 10 | 3 | 26 9 | 2 | 2 | 1 2 | 1 0 | 39 39 |
| Bradley Pulliam Butler | * | 8-18 4-13 0-5 | 2-7 1-4 0-4 | 8-10 0-2 0-0 | 10 2 | 3 | 26 9 0 | 2 4 1 | 2 2 | 2 2 | 0 | 39 39 27 |
| Bradley Pulliam Butler Diabate | * | 8-18 4-13 0-5 1-3 | 2-7 1-4 0-4 0-0 | 8-10 0-2 0-0 3-8 | 10 2 2 7 | 3 2 4 | 26 9 0 5 | 2 4 1 0 | 2 2 2 2 | 1 2 2 0 | 0 0 | 39 39 27 22 |
| Bradley Pulliam Butler Diabate Seiko | * | 8-18 4-13 0-5 1-3 2-4 | 2-7 1-4 0-4 0-0 2-4 | 8-10 0-2 0-0 3-8 0-0 | 10 2 2 7 4 | 3 2 4 2 | 26 9 0 5 | 2 4 1 0 | 2 2 2 2 2 | 1 2 2 0 0 | 1 0 0 1 | 39 39 27 22 33 |
| Bradley Pulliam Butler Diabate Seiko Arop | * | 8-18 4-13 0-5 1-3 2-4 2-3 | 2-7 1-4 0-4 0-0 2-4 0-0 | 8-10 0-2 0-0 3-8 0-0 1-2 | 10 2 2 7 4 2 | 3 2 4 2 0 | 26 9 0 5 6 5 | 2 4 1 0 0 | 2 2 2 2 1 | 1 2 2 0 0 | 1 0 0 1 0 | 39 39 27 22 33 7 |
| Bradley Pulliam Butler Diabate Seiko Arop Baker-Maze | * | 8-18 4-13 0-5 1-3 2-4 2-3 1-4 | 2-7 1-4 0-4 0-0 2-4 0-0 0-0 | 8-10 0-2 0-0 3-8 0-0 1-2 0-0 | 10 2 2 7 4 2 2 | 3 2 4 2 0 | 26 9 0 5 6 5 | 2 4 1 0 0 0 | 2 2 2 2 1 1 | 1 2 2 0 0 1 | 1 0 0 1 0 0 | 39 39 27 22 33 7 13 |
| Bradley Pulliam Butler Diabate Seiko Arop Baker-Maze Tomaic | * | 8-18 4-13 0-5 1-3 2-4 2-3 1-4 | 2-7 1-4 0-4 0-0 2-4 0-0 0-0 | 8-10 0-2 0-0 3-8 0-0 1-2 0-0 | 10 2 2 7 4 2 2 2 3 | 3 2 4 2 0 | 26 9 0 5 6 5 | 2 4 1 0 0 0 | 2 2 2 2 1 1 0 | 1 2 2 0 0 1 | 1 0 0 1 0 0 | 39 39 27 22 33 7 13 |

Halftime: San Diego State 27, Fresno State 24. FG%: San Diego State 36.1, Fresno State 33.9.
3FG%: Fresno State 36.4, San Diego State 25.0. FT%: Fresno State 69.2, San Diego State 59.3
Officials: Mike Scyphers, D.G. Nelson, Tommy Nunez. Technicals: none.



GAME 28 San Diego State 79 Nevada 78

March 5, 2022 | Reno, Vev. Lawlor Event Center | Att.: 8,173

RENO, Nev. — The San Diego State men's basketball team built an 18-point lead with 12:03 to play in the second half and then held off a furious Nevada comeback to defeat the Wolf Pack 79-78 on Saturday night in the Lawlor Event Center.

"We played a good second half and then they put a run on us. We looked like we are not use to dealing with the press and we have been pressed all year and have been pretty good. There was stress and that is a good thing. We want to win so bad and we found a way to win at the end of the day. This is probably the hardest month we have ever played in Aztec Basketball. Game after game after game and we played Monday in Wyoming, played Thursday at home and Saturday in Reno. That is hard. We found a way to gut out a win, against a team that had a couple days off and was waiting for us on senior night. They are never as pretty as you want them but when you put the win at the end of the column, its everything you wanted."

With the win and in combination with a Colorado State victory over Boise State earlier in the day, the Aztecs (21-7, 13-4 Mountain West) will be the third seed in next week's 2022 Mountain West Men's Basketball Championship.

Up 79-78 with seven seconds to play, Nathan Mensah blocked a Grant Sherfield shot from the baseline which would have given the Wolf Pack the lead. Sherfield got the rebound and attempted a three-point shot with just under two seconds left, but Keshad Johnson blocked that shot out of bounds. Nevada (12-17, 6-12 Mountain West) had one last chance with two-tenths of a second to go, but its inbounds pass for an alley oop was knocked away by the Aztec defense and San Diego State took home the victory in its regular season finale.

Matt Bradley, one of four Aztecs to finish in double figures, led the team with 24 points, including going 11-of-12 from the line and scored the team's last four points to secure the win. He also had a team-high tying six rebounds. Joining the San Bernardino native in double figures were Trey Pulliam, Lamont Butler and Johnson.

Pulliam finished with 12 points on 5-of-10 shooting and a pair of free throws. He led the team with four assists and grabbed three rebounds. Butler was 4-of-7 from the field, including 2-of-3 from downtown, pulled down three rebounds and had an assist. Johnson made 4-of-6 from the floor which included one 3-pointer grabbed a team-high tying six rebounds and blocked three shots.

| San Diego | State | FG | 3FG | FT | R | F | TP | Α | TO. | S | В | MP |
|-----------------|-------|------------|------------|------------|-----|--------|---------|-----|--------|-----|-----|----------|
| Johnson | * | 4-6 | 1-1 | 1-2 | 6 | 1 | 10 | 0 | 3 | 1 | 3 | 30 |
| Mensah | * | 3-7 | 0-0 | 1-2 | 4 | 4 | 7 | 1 | 0 | 0 | 2 | 22 |
| Bradley | * | 6-10 | 1-3 | 11-12 | 6 | 2 | 24 | 1 | 4 | 0 | 0 | 33 |
| Pulliam | * | 5-10 | 0-3 | 2-4 | 3 | 4 | 12 | 4 | 3 | 1 | 0 | 30 |
| Butler | * | 4-7 | 2-3 | 1-2 | 3 | 4 | -11 | _1_ | 2 | _1_ | 0 | 27 |
| Seiko | | 2-4 | 1-3 | 0-0 | 1 | 2 | 5 | 2 | 2 | 2 | 0 | 26 |
| Diabate | | 0-0 | 0-0 | 0-0 | 2 | 0 | 0 | 0 | 1 | 0 | 0 | 5 |
| Tomaic | | 0-1 | 0-0 | 2-2 | 6 | 5 | 2 | 0 | 0 | 0 | 0 | 17 |
| Baker-Mazar | a | 2-4 | 0-1 | 4-4 | 2 | 3 | 8 | 0 | 2 | 0 | 0 | 10 |
| TEAM | | | | | 1 | | | | 1 | | | |
| Totals | 26 | 5-49 | 5-14 | 22-28 | 34 | 25 | 79 | 9 | 19 | 5 | 5 | 200 |
| Nevada | | FG | 3FG | FT | R | F | TP | Α | TO | S | В | MP |
| Washington | * | 4-8 | 0-0 | 3-4 | 10 | _1_ | _11_ | 2 | 0 | 0 | _1_ | 27 |
| Coleman | * | 1-1 | 0-0 | 0-0 | _1_ | 5 | 2 | 0 | _1_ | 0 | 0 | 14 |
| Blackshear | * | 2-11 | 1-3 | 3-3 | 2 | 4 | 8 | 0 | 0 | 2 | 0 | 35 |
| Cambridge Jr. | * | 3-12 | 2-7 | 4-4 | 6 | 4 | 12 | 2 | 2 | 4 | 1 | 35 |
| Sherfield | * | 9-19 | 3-8 | 9-12 | 2 | 2 | 30 | 7 | 4 | 1 | 0 | 39 |
| | | | | | | | | | | | | |
| Foster | | 1-3 | 1-1 | 0-0 | 3 | 4 | 3 | 0 | 1_ | 0 | 0 | 23 |
| Foster Baker | | 1-3 3-7 | 1-1 2-3 | 0-0 3-5 | 3 | 4 1 | 3 11 | 0 | 1 3 | 0 | 0 | 23 16 |
| | | | | | | 1 1 | | | | | | |
| Baker | | 3-7 | 2-3 | 3-5 | 3 | 1 | | 1 | 3 | 0 | 0 | 16 |

Halftime: San Diego State 36, Nevada 33. FG%: San Diego State 53.1, Nevada 37.7. 3FG%: Nevada 40.9, San Diego State 35.7. FT%: San Diego State 78.6, San Jose State 76.7. Officials: Shawn Lehigh, Larry Spoulding, Wilson Holland. Technicals: Baker-Mazara (San Diego State).

| | | | R | | |
|--|--|--|---|--|--|
| | | | | | |
| | | | | | |

| Mountai | n W | est Tournam | ont | | песоп | |
|---------------------|------------------|----------------------------------------------|--------------------------------------------|-----------|----------------|------------------------------------------------------------------------------------------------------|
| 2000 Seed: #8 | | esi iooriiaiii | <u>em</u> | | | 2019 Coods #5 Mountain Wort Ch |
| Quarters | M.9 | Las Vegas, Nev. (TM) | (#1) UNLV | L | 72-77 | 2018 Seed: #5 Mountain West Cho Quarters M.8 Las Vegas, Nev Semis M.9 Las Vegas, Nev |
| 2001 Seed: #7 | | | | | | Champ M.10 Las Vegas, Nev |
| Quarters | M.8 | Las Vegas, Nev. (TM) | (#3) Wyoming | L | 58-73 | 2019 Seed: #4 |
| 2002 Seed: #5 | 5 I Moun | rtain West Champion | | | | Quarters M.14 Las Vegas, Nev |
| Quarters | M.7 | Las Vegas, Nev. (TM) | (#4) BYU | W | 62-51 | Semis M.15 Las Vegas, Nev |
| Semis | M.8 | Las Vegas, Nev. (TM) | (#1) Wyoming | W | 70-69 | Champ M.16 Las Vegas, Nev |
| Champ | M.9 | Las Vegas, Nev. (TM) | (#3) UNLV | W | 78-75 | 2020 Seed: #1 |
| 2003 Seed: #5 | 5 | | | | | Quarters M.4 Las Vegas, Nev |
| Quarters | M.13 | Las Vegas, Nev. (TM) | (#4) UNLV | L | 67-83 | Semis M.5 Las Vegas, Nev |
| 2004 Seed: #6 | 4 | | | | | Champ M.6 Las Vegas, Nev |
| Quarters | M.11 | Denver, Colo. (PC) | (#3) Utah | L | 69-75 | 2021 Seed: #1 Mountain West Cha |
| | | | | | | Quarters M.11 Las Vegas, Nev |
| 2005 Seed: #6 | 6 M.10 | Denver, Colo. (PC) | (#3) Air Force | W | 73-68 | Semis M.12 Las Vegas, Nev Champ M.13 Las Vegas, Nev |
| Semis | M.10 M.11 | Denver, Colo. (PC) | (#2) New Mexico | W L | 67-77 | Champ m. 13 Lus vegus, Nev |
| | | , | | | - | AA - Arena-Auditorium (Laramie, Wyo.); DC - Delt |
| | | tain West Champion | (#0) Calamala Con | W | 44 FO | HC - Huntsman Center (Salt Lake City, Utah); MC - Pit (Albuquerque, N.M.); TM - Thomas & Mack Cer |
| Quarters Semis | M.9 M.10 | Denver, Colo. (PC) Denver, Colo. (PC) | (#8) Colorado State (#4) UNLV | W W | 64-52 63-60 | , , , |
| Champ | M.11 | Denver, Colo. (PC) | (#7) Wyoming | ot-W | 69-64 | MW Tournament Composite |
| | | • | | | | School W L |
| 2007 Seed: #3 | | Lac Vogas Nov. (TM) | 1#6) Colorado Stato | L | 41 40 | San Diego State 37 16 |
| Quarters | M.8 | Las Vegas, Nev. (TM) | (#6) Colorado State | L | 64-69 | Utah State 13 6 UNLV 28 18 |
| 2008 Seed: #4 | 1 | | | | | New Mexico 20 18 |
| Quarters | M.13 | Las Vegas, Nev. (TM) | (#5) Air Force | W | 53-49 | Fresno State 7 8 |
| Semis | M.14 | Las Vegas, Nev. (TM) | (#1)(24/23) BYU | L | 54-63 | Nevada 7 8 Colorado State 15 21 |
| 2009 Seed: #4 | 1 | | | | | Colorado State 15 21 Wyoming 15 21 |
| Quarters | M.12 | Las Vegas, Nev. (TM) | (#5) UNLV | W | 71-57 | Boise State 5 9 |
| Semis | M.13 | Las Vegas, Nev. (TM) | (#1)(25/-) BYU | W | 64-62 | Air Force 6 22 |
| Champ | M.14 | Las Vegas, Nev. (TM) | (#2) Utah | L | 50-52 | San Jose State 0 7 |
| 2010 Seed: #4 | l Mour | ntain West Champion | | | | |
| Quarters | M.11 | Las Vegas, Nev. (TM) | (#5) Colorado State | W | 72-71 | SDSU Record By MW Seed SDSU C |
| Semis Champ | M.12 M.13 | Las Vegas, Nev. (TM) Las Vegas, Nev. (TM) | (#1)(8/8) New Mexico (#3) UNLV | W W | 72-69 55-45 | SDSU C Seed Yrs. W-L CH 1 2 |
| ciump | m. I J | Lus vegus, Nev. (IMI) | (#J) UNLY | *** | 73-43 | No. 1 5 11-4 1 - 0-4 |
| | | rtain West Champion | | | | No. 1 6 14-4 2 - 1-4 |
| Quarters Comic | M.10 | Las Vegas, Nev. (TM) | (#7) Utah (#3) UNIV | W | 64-50 | No. 2 2 5-1 1 1-0 - No. 3 1 0-1 |
| Semis Champ | M.11 M.12 | Las Vegas, Nev. (TM) Las Vegas, Nev. (TM) | (#3) UNLV (#1)(8/8) BYU | W W | 74-72 72-54 | No. 4 5 9-4 1 3-1 0-2 |
| winh | 12 | -as rogas, nor. (IIII) | V" 1 1 (O) D 1 O | | , , , , , | No. 5 3 6-1 2 2-0 |
| 2012 Seed: #1 | | . v | ///01 D • C • | w | /- /- | No. 6 3 3-3 0-2 |
| Quarters Semis | M.8 M.9 | Las Vegas, Nev. (TM) Las Vegas, Nev. (TM) | (#8) Boise State (#4) Colorado State | W W | 65-62 79-69 | No. 7 1 0-1 No. 8 1 0-1 0-1 |
| Champ | M.10 | Las Vegas, Nev. (TM) | (#2) New Mexico | W L | 79-69 59-68 | Totals 22 37-16 6 6-3 1-8 |
| • | | | | | | Points |
| 2013 Seed: #4 | | Les Vous- No. (TU) | /#E\ Da: Caa | W | 70 /7 | 152 by Malik Pope, 2015-18 (12 games) |
| Quarters Semis | M.13 M.14 | Las Vegas, Nev. (TM) Las Vegas, Nev. (TM) | (#5) Boise State (#1)(15/14) New Mexico | W | 73-67 50-60 | Coring Avor |
| Johns | WI. 1 T | 243 10gus, 1101. (1111) | W I M I S/ I I I HOW MOXICO | - | 30.00 | Scoring Average 20.4 by Brandon Heath, 2004-07 (7 games |
| 2014 Seed: #1 | | | 1//03 H. 1. 0 | | 70.0- | |
| Quarters Somic | M.13 | Las Vegas, Nev. (TM) | (#8) Utah State | W W | 73-39 50 51 | Rebounds |
| Semis Champ | M.14 M.15 | Las Vegas, Nev. (TM) Las Vegas, Nev. (TM) | (#4) UNLV (#2) (20/20) New Mexico | | 59-51 58-64 | 73 by Marcus Slaughter, 2004-06 (6 games |
| in- | | rogus, nor. (iiii) | ," 1, (10, 10, Hou movico | - | 50 01 | Dahaund Aussum |
| 2015 Seed: #2 | | | ///71 11111/ | w | (7.44 | Rebound Average 12.2 by Marcus Slaughter, 2004-06 (6 gam |
| Quarters Semis | M.12 M.13 | Las Vegas, Nev. (TM) Las Vegas, Nev. (TM) | (#7) UNLV (#3) Colorado State | W W | 67-64 56-43 | |
| Semis Champ | M.13 M.14 | Las Vegas, Nev. (TM) Las Vegas, Nev. (TM) | (#4) Wyoming | W L | 30-43 43-45 | Assists |
| · | | | g | - | | 31 by Richie Williams, 2006-09 (9 games) |
| 2016 Seed: #1 | | 1 W N (711) | //0. II. 1 C | w | 71 /5 | |
| Quarters Semis | M.10 M.11 | Las Vegas, Nev. (TM) Las Vegas, Nev. (TM) | (#9) Utah State (#5) Nevada | W W | 71-65 67-55 | Assist Average 4.3 by Lorrenzo Wade, 2007-09 (6 games) |
| Champ | M.11 | Las Vegas, Nev. (TM) | (#2) Fresno State | W L | 63-68 | T.3 Dy LUTTETIZO WALLE, ZUOT-U7 (O GAMES) |
| · | | | , , | | | Minutes Played |
| 2017 Seed: #6 | | Les Vous- No. (TU) | /#11\ IMIV | a 141 | 40 FO | 350, Matt Mitchell, 2018-21 (12 gms.) |
| Opening Quarters | M.8 M.9 | Las Vegas, Nev. (TM) Las Vegas, Nev. (TM) | (#1 1) UNLV (#3) Boise State | ot-W W | 62-52 87-68 | |
| Semis | M.10 | Las Vegas, Nev. (TM) | (#2) Colorado State | Ľ | 63-71 | |
| | | | | | | |
| | | | | | | |

| 2018 Seed: #5 | 5 I Mount | ain West Champion | | | |
|-----------------|-----------|----------------------|-------------------------|---|-------|
| Quarters | M.8 | Las Vegas, Nev. (TM) | (#4) Fresno State | W | 64-52 |
| Semis | M.9 | Las Vegas, Nev. (TM) | (#1) (22/22) Nevada | W | 90-73 |
| Champ | M.10 | Las Vegas, Nev. (TM) | (#3) New Mexico | W | 82-75 |
| 2019 Seed: # | 4 | | | | |
| Quarters | M.14 | Las Vegas, Nev. (TM) | (#5) UNLV | W | 63-55 |
| Semis | M.15 | Las Vegas, Nev. (TM) | (#1) (14/17) Nevada | W | 65-56 |
| Champ | M.16 | Las Vegas, Nev. (TM) | (#2) (rv/rv) Utah State | L | 57-64 |
| 2020 Seed: # | 1 | | | | |
| Quarters | M.4 | Las Vegas, Nev. (TM) | (#9) Air Force | W | 73-60 |
| Semis | M.5 | Las Vegas, Nev. (TM) | (#5) Boise State | W | 81-68 |
| Champ | M.6 | Las Vegas, Nev. (TM) | (#2) Utah State | L | 56-59 |
| 2021 Seed: # | 1 Mount | tain West Champion | | | |
| Quarters | M.11 | Las Vegas, Nev. (TM) | (#8) Wyoming | W | 69-66 |
| Semis | M.12 | Las Vegas, Nev. (TM) | (#5) Nevada | W | 77-70 |
| Champ | M.13 | Las Vegas, Nev. (TM) | (#2) Utah State | W | 68-57 |

orium (Laramie, Wyo.); DC - Delta Center (Salt Lake City, Utah); HA - Don Haskins Center (El Paso, Texas); enter (Salt Lake City, Utah); MC - Marriott Center (Provo, Utah); PC - Pepsi Center (Denver, Colo.); PI - The . N.M.); TM - Thomas & Mack Center (Las Vegas, Nev.).

| MW Tournament Co | mposit | е | | | | | | |
|------------------|--------|----|------|-----|------|------|-----|--------|
| School | ·W | L | Pct. | OR | QF | SF | CH | SD vs. |
| San Diego State | 37 | 16 | .698 | 1-0 | 17-5 | 13-4 | 6-7 | - |
| Utah State | 13 | 6 | .684 | 4-0 | 4-4 | 3-1 | 2-1 | 3-2 |
| UNLV | 28 | 18 | .607 | 4-1 | 13-7 | 8-5 | 3-5 | 6-5 |
| New Mexico | 20 | 18 | .526 | 2-3 | 8-11 | 6-2 | 4-2 | 2-4 |
| Fresno State | 7 | 8 | .467 | 2-1 | 3-5 | 1-2 | 1-0 | 1-1 |
| Nevada | 7 | 8 | .467 | 0-3 | 5-1 | 1-4 | 1-0 | 4-0 |
| Colorado State | 15 | 21 | .417 | 3-5 | 9-8 | 2-7 | 1-1 | 3-3 |
| Wyoming | 15 | 21 | .417 | 4-6 | 8-8 | 2-6 | 1-1 | 4-1 |
| Boise State | 5 | 9 | .357 | 2-0 | 3-6 | 0-3 | 0-0 | 5-0 |
| Air Force | 6 | 22 | .214 | 6-4 | 0-18 | 0-0 | 0-0 | 2-0 |
| Can Jose State | | 7 | በበበ | 0.7 | 0.0 | 0.0 | 0.0 | 0.0 |

| SDSU | Recor | d By M | W See | ed | | | | | | | | | | |
|-------|-------|--------|-------|------------|-----|--------|---------|-----|-----|-----|-----|-----|-----|-----|
| SDSU | | • | | | (|)ppone | ent See | d | | | | | | |
| Seed | Yrs. | W-L | CH | 1 | 2 | . 3 | 4 | 5 | 6 | 7 | 8 | 9 | 10 | 11 |
| No. 1 | 5 | 11-4 | 1 | - | 0-4 | | 3-0 | 2-0 | | 1-0 | 3-0 | 2-0 | | |
| No. 1 | 6 | 14-4 | 2 | - | 1-4 | | 3-0 | 3-0 | | 1-0 | 4-0 | 2-0 | | |
| No. 2 | 2 | 5-1 | 1 | 1-0 | - | 2-0 | 0-1 | | | 2-0 | | | | |
| No. 3 | 1 | 0-1 | | | | - | | | 0-1 | | | | | |
| No. 4 | 5 | 9-4 | 1 | 3-1 | 0-2 | 1-0 | - | 5-0 | | | | | | |
| No. 5 | 3 | 6-1 | 2 | 2-0 | | 2-0 | 2-1 | - | | | | | | |
| No. 6 | 3 | 3-3 | | | 0-2 | 2-1 | | | - | | | | | 1-0 |
| No. 7 | 1 | 0-1 | | | | 0-1 | | | | - | | | | |
| No. 8 | 1 | 0-1 | | 0-1 | | | | | | | - | | | |
| T . I | -00 | 07.1/ | | <i>'</i> ^ | 1.0 | 7.0 | | 0.0 | ^ 1 | 0.0 | 4.0 | 0.0 | ^ ^ | 1 0 |

| Totals | 22 | 37-16 | 6 | 6-3 | 1-8 | 7-2 | 5-2 | 8-0 | 0-1 | 3-0 | 4-0 | 2-0 | 0-0 | 1-0 |
|--------|----|-------|---|-----|-----|-----|-----|-----|-----|-----|-----|-----|-----|-----|
| No. 8 | 1 | 0-1 | | 0-1 | | | | | | | - | | | |
| No. 7 | 1 | 0-1 | | | | 0-1 | | | | - | | | | |
| No. 6 | 3 | 3-3 | | | 0-2 | 2-1 | | | - | | | | | 1-0 |
| No. 5 | 3 | 6-1 | 2 | 2-0 | | 2-0 | 2-1 | - | | | | | | |
| No. 4 | | 9-4 | | 3-I | 0-2 | 1-0 | - | 5-0 | | | | | | |

Slaughter, 2004-06 (6 games)

Average Minutes Played 36.6 by Brandon Heath, 2004-07 (7 games)

Field Goals 57 by Malik Pope, 2015-18 (12 games)

Free Throws 42, Matt Mitchell, 2018-21 (12 gms.)

Three-Point Field Goals

22 by Chase Tapley, 2010-13 (11 games) **Blocked Shots**

22 by Skylar Spencer, 2013-16 (11 games)

19 by Chase Tapley, 2010-13 (11 games)

Mountain West Tournament Game Records/Superlatives

Individual

Points Scored

28, Trey Kell vs. New Mexico, 3-10-18 Billy White vs. New Mexico, 3-12-10 Brandon Heath vs. Air Force, 3-10-05

11, Billy White vs. New Mexico, 3-12-10

Field Goals Attempted

27, Brandon Heath vs. Wyoming, 3-11-06

Highest Field Goal Percentage (min. 5 made)

.875 (7-8), Max Hoetzel vs. Boise State, 3-9-17 Jerome Habel vs. Colorado State, 3-8-07

3-Point Field Goals

5, Aqeel Quinn at UNLV, 3-12-15 Chase Tapley vs. New Mexico, 3-10-12 Brandon Heath vs. Colorado State, 3-8-07

3-Point Field Goals Attempted

10, Brandon Heath vs. Colorado State, 3-8-07

3-Point Field Goal Percentage (min. 3 made)

.833 (5-6), Max Hoetzel vs. Boise State, 3-9-17 Ageel Quinn at UNLV, 3-12-15

11, Lorrenzo Wade vs. Brigham Young, 3-13-09

Free Throws Attempted

14, Matt Mitchell vs. Nevada, 3-12-21

Free-Throw Percentage (min. 5 made)

1.000 (11-11), Lorrenzo Wade vs. BYU, 3-13-09 (10-10), Brandon Heath vs. Air Force, 3-10-05 (7-7), Billy White vs. BYU, 3-12-11

(6-6), Matt Mitchell vs. Utah State, 3-13-21, Matt Mitchell vs. Wyoming, 3-11-21, JJ O'Brien at UNLV, 3-12-15 Mike Mackell vs. UNLV. 3-7-02

(5-5), Devin Watson vs. Nevada, 3-9-18 Xavier Thames at UNLV, 3-14-14 Billy White vs. New Mexico, 3-12-10

Offensive Rebounds

8, Marcus Slaughter vs. Colorado State, 3-9-06

Defensive Rebounds

14, Kawhi Leonard at UNLV, 3-13-10

Total Rebounds

21, Kawhi Leonard at UNLV, 3-13-10

9, Lorrenzo Wade vs. Colorado State, 3-8-07

5, Valentine Izundu at UNLV, 3-8-17

6, Josh Davis vs. Utah State, 3-13-14

Minutes Played

41, Brandon Heath vs. Wyoming, 3-11-06

Team

Points Scored

90, vs. Nevada, 3-9-18

Fewest Points

43, vs. Wyoming, 3-14-15

Fewest Points in Win

55, at UNLV, 3-13-10

Winning Margin

34, vs. Utah State, 3-13-14

Losing Margin

16. at UNLV. 3-13-03

Field Goals

33, at UNLV, 3-9-02

Field Goals Attempted

68, vs. Colorado State, 3-9-06

Highest Field Goal Percentage

.547 (29-53), vs. Boise State, 3-9-17

Three-Point Field Goals

10, vs. New Mexico, 3-12-10

Three-Point Field Goals Attempted

24, vs. Colorado State, 3-8-07

Three-Point Field Goal Percentage

.643 (9-14), vs. Boise State, 3-9-17

Free Throws

28, vs. Wyoming, 3-11-06

Free Throws Attempted

37, vs. Wyoming, 3-11-06

Free-Throw Percentage (min. 5 made)

.923 (12-13), vs. Wyoming, 3-11-21

Offensive Rehounds

24, vs. Colorado State, 3-9-06

Defensive Rebounds

32, at UNLV, 3-8-17 vs. Boise State, 3-13-13

Total Rebounds

51, vs. Wyoming, 3-11-06

20, vs. Colorado St., 3-8-07

Blocked Shots

10, at UNLV, 3-8-17

Steals

11. vs. Nevada, 3-11-16 vs. New Mexico, 3-15-14 Utah State, 3-13-14

Turnovers

19, vs. Boise State, 3-13-13, vs. UNLV, 3-9-02

Fewest Turnovers

4, vs. Wyoming, 3-14-15, vs. New Mexico, 3-15-15

Opponent Individual

Points Scored

31, Marcus Bailey, Wyoming, 3-8-02

Highest Field Goal Percentage (min. 5 made)

.778 (7-9), Stuart Creason, Colorado State, 3-8-07

Three-Point Field Goals

7, Nick Jacobson, Utah, 3-11-04

Three-Point Field Goal Percentage (min. 4

1.000 (4-4), Marcus Bailey, Wyoming, 3-8-02

17, Kaspars Kambala, UNLV, 3-9-00

9, Mark Dickel, UNLV, 3-9-00

Blocked Shots

6, Justin Williams, Wyoming, 3-11-06 Michael Harrison, Colorado State, 3-9-06

Steals

7, Tim Anderson, Air Force, 3-13-08

Opponent Team

Points Scored

83. UNLV. 3-13-03

Highest Field Goal Percentage

.558 (29-52), UNLV, 3-13-03

Three-Point Field Goals

13, Air Force, 3-10-05

Three-Point Field Goal Percentage

.533 (8-15), Colorado State, 3-11-10

Rebounds

45, Brigham Young, 3-7-02

Assists

20, UNLV, 3-9-00

Blocked Shots

10, Colorado State, 3-9-06, Wyoming, 3-8-01

11, Fresno State, 3-12-1

SDSU Composite Mountain West Tournament Statistics

| | | • | | | | T01 | | | B-PTS | | | | | BOUNDS | | | | | | | | |
|------------------------------------------------------------------------------------------------------------------------------------------------------------------------------------------------------------------------------------------------------------------------------------------------------------------------------------------------------------------------------------------------------------------------------------------------------------------------------------------------------------------------------------------------------------------------------------------------------------------------------------------------------------------------------------------------------------------------------------------------------------------------------------------------------------------------------------------------------------------------------------------------------------------------------------------------------------------------------------------------------------------------------------------------------------------------------------------------------------------------------------------------------------------------------------------------------------------------------------------------------------------------------------------------------------------------------------------------------------------------------------------------------------------------------------------------------------------------------------------------------------------------------------------------------------------------------------------------------------------------------------------------------------------------------------------------------------------------------------------------------------------------------------------------------------------------------------------------------------------------------------------------------------------------------------------------------------------------------------------------------------------------------------------------------------------------------------------------------------------------------------------------------------------------------------------------------------------------------------------------------------------------------------------------------------------------------------------------------------------------------------------------------------------------------|---------------------------------------|-----------|----------|-----|-------------|-----------------|------|---------|---------|---------------|------------|----------|----------|--------------|------------|--------------|-----|----------|----------|----------|-----------|------------------|
| The specimen of the control of the c | Player Ahramowitz David | <u>GP</u> | | | Avg 30.5 | FG-FGA 10-22 | | | Pct 273 | FT-FTA 0-0 | Pct 000 | Off 2 | Def 5 | <u>Tot</u> 7 | Avg 3.5 | PF-FO 5-0 | A 8 | TO 2 | Blk 0 | Stl 1 | Pts 23 | Avg |
| The section of the control of the co | Abukar, Mohamed | 4 | 4 | 136 | 34.0 | 15-48 | .313 | 0-12 | | 10-14 | .714 | | 12 | | 4.5 | 12-0 | 4 | 7 | | | 40 | 10. |
| The section of the se | Allen, Dakarai | | | | | | | | | | | | | | | | | | 5 | | | 5. |
| contribution: 1 | | | | | | | | | | | | | | | | | | | | | | 3.0 |
| series 30 | Berokoff, Jeffrey | 1 | 1 | | | | | | | | | 1 | | | | | | 1 | | | | 5. |
| referentement 3 0 30 1700 p. 157 600 365 A690 p. 57 Jr. 11 1 3 1 4 13 5-56 4 7 2 6 3 7 20 5 A690 p. 157 A690 p. 15 | Bland, Tony | 4 | 4 | | | | | | | | | | | | | | | | 1 | 3 | | 10. |
| Section Sect | Burns, Evan | 1 | 1 | | | | | | | | | 3 | | | | | | | | 1 | | 7. |
| seed blane | Camara, Mohamed | | | | | | | | | | | 1 | | | | | | | | | | 0. |
| New York 1964 1975 1975 1975 1975 1975 1975 1975 1975 1975 1975 1975 1975 1975 1975 1975 1975 1975 1975 1975 1975 1975 1975 1975 1975 1975 1975 1975 1975 1975 1975 1975 1975 1975 1975 1975 1975 1975 1975 1975 1975 1975 1975 1975 1975 1975 1975 1975 1975 1975 1975 1975 1975 1975 1975 1975 1975 1975 1975 1975 1975 1975 1975 1975 1975 1975 1975 1975 1975 1975 1975 1975 1975 1975 1975 1975 1975 1975 1975 1975 1975 1975 1975 1975 1975 1975 1975 1975 1975 1975 1975 1975 1975 1975 1975 1975 1975 1975 1975 1975 1975 1975 1975 1975 1975 1975 1975 1975 1975 1975 1975 1975 1975 1975 1975 1975 1975 1975 1975 1975 1975 1975 1975 1975 1975 1975 1975 1975 1975 1975 1975 1975 1975 1975 1975 1975 1975 1975 1975 1975 1975 1975 1975 1975 1975 1975 1975 1975 1975 1975 1975 1975 1975 1975 1975 1975 1975 1975 1975 1975 1975 1975 1975 1975 1975 1975 1975 1975 1975 1975 1975 1975 1975 1975 1975 1975 1975 1975 1975 1975 1975 1975 1975 1975 1975 1975 1975 1975 1975 1975 1975 1975 1975 1975 1975 1975 1975 1975 1975 1975 1975 1975 1975 1975 1975 1975 1975 1975 1975 1975 1975 1975 1975 1975 1975 1975 1975 1975 1975 1975 1975 1975 1975 1975 1975 1975 1975 1975 1975 1975 1975 1975 1975 1975 1975 1975 1975 1975 1975 1975 1975 1975 1975 1975 1975 1975 1975 1975 1975 1975 1975 1975 1975 1975 1975 1975 1975 1975 1975 1975 1975 1975 1975 1975 1975 1975 1975 1975 1975 1975 1975 1975 1975 1975 1975 1975 1975 1975 1975 1975 1975 1975 1975 1975 1975 1975 1975 1975 1975 1975 197 | Carlwell, Brian | | | | 10.3 | | | | | | | | | | | | | | 11 | | | 2. |
| 11 sharph. 1 | | | - | | | | | | | | | | | | | | | | | | | 7. |
| real Referch 9 2 97 98 5 744 638 949 940 4.4 1909 4 11 17 15 7.70 7 2 6 4 1 10 19 19 19 19 19 19 19 19 19 19 19 19 19 | | | | | | | | | | | | | | | | | | | | | | 3. |
| no fights 1 2 10 714 - 729 391 - 13 307 1-1 200 1 4 5 10 10 10 4 5 0 7 11 3 10 11 4 5 1 0 7 11 3 10 11 4 5 1 0 7 11 3 10 11 4 5 1 0 7 11 3 10 11 4 5 1 0 7 11 3 10 11 4 5 1 0 7 11 3 10 11 4 5 1 0 7 11 3 10 11 4 5 1 0 7 11 3 10 11 4 5 1 0 7 11 3 10 11 4 1 1 1 1 1 1 1 1 1 1 1 1 1 1 1 1 | Correa, Marcelo | | | 57 | 28.5 | 7-16 | .438 | 0-0 | .000 | 4-4 | 1.000 | | - 11 | 17 | 8.5 | 7-0 | 2 | | 4 | Ī | 18 | 9. |
| no. Denotes | Davis, Josh | | | | | | | | | | | 5 | | | | | | | | 8 | | 4. |
| ya. Myers | | | | | | | | | | | | I | | | | | | | | 7 | | 3. |
| in and 4 | Epps, Myron | | | | | | | | | | | | | | | | | | | | | 4. |
| sum Absorbis 3 | Faux, Al | | | | | | | | | | | | | | | | | 9 | | 2 | | 15. |
| substituting 1 0 37 197 25 400 130 300 000 1 1 7 20 77 26 4 3 0 0 0 5 1 1 1 1 1 1 1 1 1 1 1 1 1 1 1 1 | Feagin, KJ | | | | | | | | | | | | | | | | | 1 | | 1 | | 12. |
| selfs hemsel 8 3 95 244 7247 323 1479 540 2753 778 12 73 40 54 790 77 18 1 7 5 77 170 770 770 770 770 770 770 770 770 | | | | | | | | | | | | 1 | | | | | | | | | | 18. |
| | Franklin, Jamaal | | | | | | | | | | | 12 | | | | | | | 1 | | | 12. |
| some handl | Gay, D.J. | 11 | | | | | | | .275 | | | | | | 1.4 | | | | | | | 5. |
| and factured 3 0 98 1912 4-8 760 11 1000 2-7 714 3 10 13 4-3 50 1 2 3 0 11 4 1 1 1 1 1 1 1 1 1 1 1 1 1 1 1 1 | Gill-Caesar, Montaque | 1 | | | | | | | | | | | | | | | | | | 0 | | 0. 12 |
| and Janeses 1 38 380 73 375 49 500 52 500 4 3 7 7 7 30 9 9 1 9 14 14 14 15 15 15 15 15 | Green, Garrett | | | | | | | | | | | | | | | | | | | | | 12. 6. |
| such Bornoon 7 7 7 256 366 49:127 A07 11:14 20 20 20 21 22 45 7.0 20 17 0 11:14 20 20 20 20 20 20 20 20 20 20 20 20 20 | Habel, Jerome | 1 | 1 | 36 | 36.0 | 7-8 | .875 | 0-0 | .000 | 0-2 | .000 | 4 | 3 | 7 | 7.0 | 3-0 | 0 | 0 | ì | 0 | 14 | 14. |
| search (Membrish) Mars. 9 | Heath, Brandon | 7 | | 256 | 36.6 | 49-122 | .402 | | | | | | | | | 7-0 | | | | | | 20. |
| skook houdy 4 4 141 253 2253 599 25 690 7248 A54 11 19 20 7,5 1828 8 13 4 1 73 19 10 17 12 14 10 10 17 12 14 10 10 17 12 14 10 10 17 12 14 10 10 17 12 14 10 10 17 12 14 10 10 17 12 14 10 10 17 12 14 10 10 17 12 14 10 10 17 12 14 10 10 17 12 14 10 10 17 12 14 10 10 17 12 14 10 10 17 12 14 10 10 17 12 14 10 10 17 12 14 10 10 17 12 14 10 10 17 12 14 10 10 17 12 14 10 10 17 12 14 10 10 10 10 10 10 10 10 10 10 10 10 10 | Hemsley, Jeremy | | | | | | | | | | | | | | | | | | 3 | | | 6. |
| unde Niembers 3 3 4 1 203 5 5 8 267 5 20 9 000 7 3 2 667 5 7 7 23 6 9 0 2 10 0 12 4 6 6 6 6 6 6 6 6 6 6 6 6 6 6 6 6 6 6 | Holcomb, Randy | | | | | | | | | | | | | | | | | | 4 | 1 | | <u>6.</u> 18. |
| Anterse American 2 | Izundu, Valentine | 3 | | | | | | | | | | | | | | | 0 | | 10 | 0 | | 4. |
| James, Kringels 1 0 3 10 90 100 90 90 90 90 9 | Jackson, Bradley | 1 | 1 | | | | | | | | | 1 | | 3 | | | | | 0 | | | 6. |
| Alterna Personal 3 0 28 9.3 2-6 333 0-72 000 3-4 770 1 5 6 2.0 4-0 0 0 7 7 0 7 1 1 1 1 1 1 1 1 1 1 1 1 1 | | <u>2</u> | | | | | | | | | | | | I | | | | | I | | | 1. 0. |
| Almone, Demony 3 0 35 11.2 \$7 556 3.5 \$60 9.1 \$000 0 2 2 2 0.7 \$40 \$ 5 1 0 0 12 3.4 \$10 12 \$10 12 \$10 12 \$10 12 \$10 12 \$10 12 \$10 12 \$10 12 \$10 12 \$10 12 \$10 12 \$10 12 \$10 12 \$10 12 \$10 12 \$10 12 \$10 12 \$10 12 \$10 12 \$10 12 \$10 12 \$10 12 \$10 12 \$10 12 \$10 12 \$10 12 \$10 12 \$10 12 \$10 12 \$10 12 \$10 12 \$10 12 \$10 12 \$10 12 \$10 12 \$10 12 \$10 12 \$10 12 \$10 12 \$10 12 \$10 12 \$10 12 \$10 12 \$10 12 \$10 12 \$10 12 \$10 12 \$10 12 \$10 12 \$10 12 \$10 12 \$10 12 \$10 12 \$10 12 \$10 12 \$10 12 \$10 12 \$10 12 \$10 12 \$10 12 \$10 12 \$10 12 \$10 12 \$10 12 \$10 12 \$10 12 \$10 12 \$10 12 \$10 12 \$10 12 \$10 12 \$10 12 \$10 12 \$10 12 \$10 12 \$10 12 \$10 12 \$10 12 \$10 12 \$10 12 \$10 12 \$10 12 \$10 12 \$10 12 \$10 12 \$10 12 \$10 12 \$10 12 \$10 12 \$10 12 \$10 12 \$10 12 \$10 12 \$10 12 \$10 12 \$10 12 \$10 12 \$10 12 \$10 12 \$10 12 \$10 12 \$10 12 \$10 12 \$10 12 \$10 12 \$10 12 \$10 12 \$10 12 \$10 12 \$10 12 \$10 12 \$10 12 \$10 12 \$10 12 \$10 12 \$10 12 \$10 12 \$10 12 \$10 12 \$10 12 \$10 12 \$10 12 \$10 12 \$10 12 \$10 12 \$10 12 \$10 12 \$10 12 \$10 12 \$10 12 \$10 12 \$10 12 \$10 12 \$10 12 \$10 12 \$10 12 \$10 12 \$10 12 \$10 12 \$10 12 \$10 12 \$10 12 \$10 12 \$10 12 \$10 12 \$10 12 \$10 12 \$10 12 \$10 12 \$10 12 \$10 12 \$10 12 \$10 12 \$10 12 \$10 12 \$10 12 \$10 12 \$10 12 \$10 12 \$10 12 \$10 12 \$10 12 \$10 12 \$10 12 \$10 12 \$10 12 \$10 12 \$10 12 \$10 12 \$10 12 \$10 12 \$10 12 \$10 12 \$10 12 \$10 12 \$10 12 \$10 12 \$10 12 \$10 12 \$10 12 \$10 12 \$10 12 \$10 12 \$10 12 \$10 12 \$10 12 \$10 12 \$10 12 \$10 12 \$10 12 \$10 12 \$10 12 \$10 12 \$10 12 \$10 12 \$10 12 \$10 12 \$10 12 \$10 12 \$10 12 \$10 12 \$10 12 \$10 12 \$10 12 \$10 12 \$10 12 \$10 12 \$10 12 \$10 12 \$10 12 \$10 12 \$10 12 \$10 12 \$10 12 \$10 12 \$10 12 \$10 12 \$10 12 \$10 12 \$10 12 \$10 12 \$10 12 \$10 12 \$10 12 \$10 12 \$10 12 \$10 12 \$10 12 \$10 12 \$10 12 \$10 12 \$10 12 \$10 12 \$10 12 \$10 12 \$10 12 \$10 12 \$10 12 \$10 12 \$10 12 \$10 12 \$10 12 \$10 12 \$10 12 \$10 12 \$10 12 \$10 12 \$10 12 \$10 12 \$10 12 \$10 12 \$10 12 \$10 12 \$10 12 \$10 12 \$10 12 \$10 12 \$10 12 \$10 12 \$10 12 \$10 12 \$10 12 \$10 12 \$10 12 \$10 12 \$10 12 \$10 12 \$10 12 \$10 12 \$10 12 \$10 12 \$10 12 \$10 12 \$10 12 \$10 12 \$10 12 \$10 12 \$10 12 \$10 12 \$10 12 \$1 | Johnson, Keshad | 3 | | | | | | | | | | 1 | | | | | | | | | | 2. |
| more, forche 1 | Johnson, Tommy | | | 35 | 11.3 | 5-9 | .556 | 3-5 | .600 | 0-1 | .000 | | | 2 | 0.7 | 4-0 | 5 | 1 | | | | 4. |
| mak (first | Kell, Trey | 12 | | | | | | | | | | | | | | | | | | | | 11. |
| someth festions | | 1 | | | | | | | | | | <u> </u> | | <u>0</u> 1 | | | | <u> </u> | | | | <u>0.</u> 1. |
| seled like 4 4 99 248 1735 486 040 000 9-11 818 5 10 15 38 15-1 0 5 1 0 43 11 12 10 11 12 10 11 12 10 11 12 10 11 12 10 11 12 10 11 12 10 11 12 10 11 12 10 11 12 10 11 12 10 11 12 10 11 12 10 11 12 10 11 12 10 11 12 10 11 12 10 11 12 10 11 12 10 11 12 10 11 12 10 11 12 10 11 12 10 11 12 10 11 12 10 11 12 10 11 12 10 11 12 10 11 12 10 11 12 10 11 12 10 11 12 10 11 12 10 11 12 10 11 12 10 11 12 10 11 12 10 11 12 10 11 12 10 11 12 10 11 12 10 11 12 10 11 12 10 11 12 10 11 12 10 11 12 10 11 12 10 11 12 10 11 12 10 11 12 10 11 12 10 11 12 10 11 12 10 11 12 10 11 12 10 11 12 10 11 12 10 11 12 10 11 12 10 11 12 10 11 12 10 11 12 10 11 12 10 11 12 10 11 12 10 11 12 10 11 12 10 11 12 10 11 12 10 11 12 10 11 12 10 11 12 10 11 12 10 11 12 10 11 12 10 11 12 10 11 12 10 11 12 10 11 12 10 11 12 10 11 12 10 11 12 10 11 12 10 11 12 10 11 12 10 11 12 10 11 12 10 11 12 10 11 12 10 11 12 10 11 12 10 11 12 10 11 12 10 11 12 10 11 12 10 11 12 10 11 12 10 11 12 10 11 12 10 11 12 10 11 12 10 11 12 10 11 12 10 11 12 10 11 12 10 11 12 10 11 12 10 11 12 10 11 12 10 11 12 10 11 12 10 11 12 10 11 12 10 11 12 10 11 12 10 11 12 10 11 12 10 11 12 10 11 12 10 11 12 10 11 12 10 11 12 10 11 12 10 11 12 10 11 12 10 11 12 10 11 12 10 11 12 10 11 12 10 11 12 10 11 12 10 11 12 10 11 12 10 11 12 10 11 12 10 11 12 10 11 12 10 11 12 10 11 12 10 11 12 10 11 12 10 11 12 10 11 12 10 11 12 10 11 12 10 11 12 10 11 12 10 11 12 10 11 12 10 11 12 10 11 12 10 11 12 10 11 12 10 11 12 10 11 12 10 11 12 10 11 12 10 11 12 10 11 12 10 11 12 10 11 12 10 11 12 10 11 12 10 11 12 10 11 12 10 11 12 10 11 12 10 11 12 10 11 12 10 11 12 10 11 12 10 11 12 10 11 12 10 11 12 10 11 12 10 11 12 10 11 12 10 11 12 10 11 12 10 11 12 10 11 12 10 11 12 10 11 12 10 11 12 10 11 12 10 11 12 10 11 12 10 11 12 10 11 12 10 11 12 10 11 12 10 11 12 10 11 12 10 11 12 10 11 12 10 11 12 10 11 12 10 11 12 10 11 12 10 11 12 10 11 12 10 11 12 10 11 12 10 11 12 10 11 12 10 11 12 10 11 12 10 11 12 10 11 12 10 11 12 10 11 12 10 11 12 10 11 12 10 11 12 10 11 12 10 11 12 10 11 12 10 11 12 10 11 12 10 | Leonard, Kawhi | | | | | | | | | | | 23 | | 67 | | | | 16 | | | | 15. |
| seen. June 1 0 13 130 0 2 000 0 0 0 000 2 7 1 1000 2 1 3 30 7 2 0 1 0 0 0 2 7 0 0 0 0 0 0 0 0 0 0 0 0 0 0 0 | Mackell, Mike | | | | | | .486 | | | | | | | | | | | | 1 | 0 | | 10. |
| untern Methods 1 | Manker, Chris | 3 | | | | | | | | | | | | | | | | | | 1 | | 4.0 |
| Columbia, John 6 | | 1 | | | | | | | | | | | | | | | | | | | | 2.0 0.0 |
| incheal hard | McDaniels, Jalen | 6 | | | | | | | | | | | | | | | | | | | | 12.8 |
| seen Demodre 5 5 134 26.8 11.72 393 415 267 6.8 750 2 5 7 1.4 11.0 13 4 1 7 32 6 more inclined 4 0 33 8.3 35 400 0.9 0.00 1.0 1 6 1 7 18 1 1 7 32 6 more inclined 4 0 33 8.8 222 29.0 21.53 395 1.4 1.4 1.7 15.20 7.70 9 13 72 28 17.1 12 7 0 7 5.8 7 forth Trivers 1 0 13 1.3 0.2 1.2 1.3 0.2 1.3 0.2 1.3 0.2 1.3 0.2 1.3 0.2 1.3 0.2 1.3 0.2 1.3 0.2 1.3 0.2 1.3 0.2 1.3 0.2 1.3 0.2 1.3 0.2 1.3 0.2 1.3 0.2 1.3 0.2 1.3 0.2 1.3 0.2 1.3 0.2 1.3 0.2 1.3 0.2 1.3 0.2 1.3 0.2 1.3 0.2 1.3 0.2 1.3 0.2 1.3 0.2 1.3 0.3 0.3 0.3 0.3 0.3 0.3 0.3 0.3 0.3 0 | Mensah, Nathan | | | | | | | | | | | | | | | | | | | | | 4.5 |
| urain, Nelland 4 0 33 8.3 9.5 4.690 9.0 9.0 9.00 9.1 9.000 2 3 5 1.3 5 0 0 1 0 1 6 1 7 1 1 1 1 1 1 1 1 1 1 1 1 1 1 1 1 | | | | | | | | | | | | | | | | | | | 4 1 | 10 7 | | 10. |
| Perior 8 | Narain, Nolan | | | | | | | | | | | | | | | | | 1 | 0 | 1 | | 1 |
| nstersk, June 2 0 3 1.5 0-9 000 0-0 0.00 0-0 0.0 0 0 0 0 0 0 0 0 0 | O'Brien, JJ | | | | 29.0 | 21-53 | .396 | 1-6 | .167 | 15-20 | .750 | 9 | | | 2.8 | | | 7 | 0 | 7 | 58 | 7.3 |
| late II, Designer 7 | Okotie, Vincent | 1 | | | | | | | | | | | | | | | | 11 | | | | 8.0 |
| | | 7 | 0 | | | | | | | | | | | | | | | | | | | 0.0 |
| uinn, Agend 6 3 121 202 16-34 A71 9-18 500 4-6 667 0 9 9 1.5 12-0 6 2 1 3 4-5 7 moles, James 8 3 182 22.8 15-50 300 5-25 200 0-0 000 7 2 9 11 1.4 14-0 8 2 0 4 35 4 4 0 oks, Kameron 3 0 6 45 15.0 3-5 600 0-0 000 7-10 700 7 8 15 5.0 8-0 1 3 2 0 13 4 oks, Jameson 1 1 0 12 12.0 0-2 000 0-1 000 0-0 000 0 1 1 1 0 2 1 0 0 0 1 0 0 0 oks, Jameson 1 1 0 12 12 0 0-2 000 0-1 000 0-0 000 0 1 1 1 1 0 1 0 0 0 1 0 0 0 oks, Jameson 1 1 0 1 12 1 0 0 0 1 0 0 0 0 0 0 1 1 1 0 0 0 0 | Pope, Malik | 12 | 9 | | | | | | | | | | | | | | | | 6 | | | 12. |
| plane, James 8 3 182 228 1550 300 525 220 0-0 000 2 9 11 1.4 14-0 8 2 0 4 35 4 oben, James 6 0 150 3.5 600 0-0 000 7-10 700 7 8 15 5.0 8-0 1 3 2 0 13 4 oben, James 1 0 12 12.0 0-2 0.00 0-1 000 0-0 000 0 1 1 1 0.0 2-0 1 0 0 1 1 0 0 1 0 0 1 0 0 0 1 0 0 0 1 0 0 1 0 0 1 0 0 0 1 0 0 0 1 0 0 0 1 0 0 0 1 0 0 0 1 0 0 0 1 0 0 1 0 0 0 1 0 0 0 1 0 0 0 0 1 0 1 0 0 0 1 0 0 0 1 0 0 0 1 0 0 0 0 1 0 0 0 0 0 0 0 0 0 0 0 0 0 0 0 0 0 0 0 0 | Pulliam, Trey | 6 | | | 21.7 | | .537 | | | | .250 | | | | 2.0 | | | | 0 | | | 7. |
| ooks, fammorn 3 | Quinn, Aqeel | | | | | | | | | | | | | | | | | | 1 | | | 7 |
| polen, lim 1 | | | | | | | | | | | | | | | | | 1 | | | | | 4. |
| naders, Aerick 5 2 99 19.6 18-35 514 0-0 .000 1-3 .333 10 11 21 4.2 16-1 4 3 8 4 37 7 16-1 16-1 16-1 16-1 16-1 16-1 16-1 1 | | 1 | | | | | | | | | | 0 | 1 | 1 | | | i | 0 | 0 | 1 | | 0.0 |
| eitho, Addram 9 0 103 11.4 4-11 364 3-10 300 4-4 1,000 1 3 4 0.4 12-0 6 3 0 4 15 1 15 10 10 10 7 370 733 304 8-8 1,000 1 4 5 0.7 11-0 5 6 0 4 35 5 1 10 10 10 1 1 0 27 370 733 304 8-8 1,000 1 4 5 0.7 11-0 5 6 0 4 35 5 1 10 10 10 1 1 1 0 3 5 0 7 1 1 0 5 6 0 1 4 35 5 1 10 10 1 1 1 1 1 1 1 1 1 1 1 1 1 1 | Sanders, Aerick | | | 98 | 19.6 | 18-35 | .514 | 0-0 | .000 | 1-3 | .333 | | | | 4.2 | 16-1 | | | 8 | 4 | | 7. |
| Integree, John 7 2 153 21,9 10-27 370 7-23 304 8-8 1,000 1 4 5 0.7 11-0 5 6 0 4 35 5 5 1 | | | | | | | | | | | | 8 | | | | | | | 1_ | | | 6. |
| telley, Tyrone 3 0 23 7,7 34 750 0-0 000 22 1,000 0 1 1 0.3 5-0 2 2 0 1 8 2 2 1 1 1 8 1 1 1 1 1 1 1 1 1 1 1 1 | Sharper, John | | | | | | | | | | | 1 | | | | | | | | | | 1. 5. |
| helton, Time 9 3 120 13.3 17.33 515 3-6 500 3-7 4.99 10 9 19 2.1 19-1 5 3 1 1 40 4 4 19 19 19 19 19 19 19 19 19 19 19 19 19 | Shelley, Tyrone | 3 | 0 | 23 | 7.7 | 3-4 | | | | 2-2 | | 0 | 1 | 1 | | 5-0 | | 2 | | i | 8 | 2. |
| Trigley, Mott | Shelton, Tim | | | | | | .515 | | | | | | | | | | | | 1 | 1 | | 4. |
| r. Stere 1 0 1 0 10 10.0 2.4 500 1.2 500 0.0 0.0 0.0 0 0 0 0.0 1.0 1.0 1 0 0 5 5 5 1 waghter Marcus 6 6 6 203 33.8 32.64 500 0.1 0.00 40.53 .755 28 45 73 12.2 22.1 7 16 3 12 104 17 mith, lyter 2 0 16 8.0 0.1 0.00 0.1 0.00 0.2 0.00 0 0 1 1 0.5 0.0 1 1 0 0 0 0 0 0 0 0 0 0 0 0 0 0 0 0 | | | | | | | | | | | | | | | | | | | /1 | | | 10. 2. |
| Bughter, Marcus 6 6 6 203 33.8 32.64 500 0-1 000 40.53 .755 28 45 73 12.2 22-1 7 16 3 12 104 17 minh, Fyler 2 0 16 8.0 0-1 000 0-1 0.00 0-2 0.00 0 1 1 0.5 0-0 1 1 0 0 0 0 0 0 0 0 0 0 0 0 0 0 0 0 | Sir, Steve | 1 | | | | | | | | | | | | | | | | 1 | 0 | | | Z. 5. |
| blikish, Michele | Slaughter, Marcus | | 6 | 203 | 33.8 | 32-64 | .500 | 0-1 | .000 | 40-53 | .755 | 28 | 45 | 73 | 12.2 | 22-1 | 7 | | 3 | 12 | 104 | 17. |
| lokes, Wesley 1 1 35 35.0 3.13 231 0.5 .000 0.0 .000 0 0 0 0 0.0 1.0 7 3 0 0 6 6 6 6 6 6 6 6 6 6 6 6 6 6 6 6 6 | Smith, Tyler | 2 | | | | | | | | | | | | | | | - | - | | | | 0. |
| mith, Brandon 3 0 20 6.7 1.2 5.00 1.1 1.000 0.0 1.000 2 2 2 4 1.3 5.0 0 1 0 0 3 1 1 0 0 0 3 1 1 1 1 1 1 1 1 | | 1 | 0 | | | | | | | | | | | | | | | | | | | <u>0.</u> 6. |
| pain, Kyle 7 6 187 26.7 18.58 310 5.18 278 15.24 6.25 17 21 38 5.4 13.0 9 10 4 9 56 8 penere, Kylor 11 9 253 23.0 12.25 480 0.0 000 1.4 250 23 23 23 46 4.2 30.1 2 8 22 10 25 2 9 6 19.2 6.13 462 0.0 000 2.5 400 7 20 27 5.4 14.0 1 3 4 2 14 2 pley, Chase 11 8 302 27.5 55.110 500 22.45 489 8.11 .727 3 31 31 34 3.1 15.0 26 13 0 19 140 12 atoms, Xovier 8 8 8 260 32.5 33.80 413 10.29 3.45 28.33 8.48 5 25 30 3.8 19.1 30 17 1 12 104 13 atoms, Xovier 8 8 8 260 32.5 33.80 413 10.29 3.45 28.33 8.48 5 25 30 3.8 19.1 30 17 1 12 104 13 10 atoms, Molth 10 4 186 18.6 7.35 2.00 2.7 2.86 2.6 .333 14 17 31 3.1 18.0 25 10 10 5 64 10 atoms, Molth 10 4 186 18.6 7.35 2.00 2.7 2.86 2.6 .333 14 17 31 3.1 18.0 11 7 1 7 1 7 18 10 atoms, Loshur 3 0 39 13.0 3.8 375 0.1 0.00 16.28 571 15 29 44 8 8 2.7 8.0 0 3 0 3 0 2 6 6 2 10 atoms, Loshur 3 3 0 39 13.0 3.8 375 0.1 0.00 0 0.2 0.00 4 4 8 8 2.7 8.0 0 3 0 3 0 2 6 6 2 12 84 10 atoms, Loshur 3 3 13 19.0 12.37 3.24 516 3.31 3.5 600 5 19 24 3.4 17.0 13 3 3 3 3 3 3 2 4 4 tardrop, Ben 2 0 2 1.0 0.0 0.0 0.0 0.0 0.0 0.0 0.0 0.0 0.0 | Smith, Brandon | 3 | 0 | | | | | | | | | | | | | | | <u>J</u> | | | | 0. 1. |
| Exphers, DeShawn 5 2 96 19.2 6-13 462 0-0 .000 2-5 .400 7 20 27 5.4 14-0 1 3 4 2 14 2 14 2 14 2 14 2 14 2 14 2 14 2 14 2 14 2 14 2 14 2 14 2 14 2 14 2 14 2 14 2 14 2 14 2 14 2 14 2 14 2 14 2 14 2 14 2 14 2 14 2 14 2 14 2 14 2 14 2 14 2 14 2 14 2 14 2 14 2 14 2 14 2 14 2 14 2 14 2 14 2 14 2 14 2 14 2 14 2 14 2 14 2 14 2 14 2 14 2 14 2 14 2 14 2 14 2 14 2 14 2 14 2 14 2 14 2 14 2 14 2 14 2 14 2 14 2 14 2 14 2 14 2 14 2 14 2 14 2 14 2 14 2 14 2 14 2 14 2 14 2 14 2 14 2 14 2 14 2 14 2 14 2 14 2 14 2 14 2 14 2 14 2 14 2 14 2 14 2 14 2 14 2 14 2 14 2 14 2 14 2 14 2 14 2 14 2 14 2 14 2 14 2 14 2 14 2 14 2 14 2 14 2 14 2 14 2 14 2 14 2 14 2 14 2 14 2 14 2 14 2 14 2 14 2 14 2 14 2 14 2 14 2 14 2 14 2 14 2 14 2 14 2 14 2 14 2 14 2 14 2 14 2 14 2 14 2 14 2 14 2 14 2 14 2 14 2 14 2 14 2 14 2 14 2 14 2 14 2 14 2 14 2 14 2 14 2 14 2 14 2 14 2 14 2 14 2 14 2 14 2 14 2 14 2 14 2 14 2 14 2 14 2 14 2 14 2 14 2 14 2 14 2 14 2 14 2 14 2 14 2 14 2 14 2 14 2 14 2 14 2 14 2 14 2 14 2 14 2 14 2 14 2 14 2 14 2 14 2 14 2 14 2 14 2 14 2 14 2 14 2 14 2 14 2 14 2 14 2 14 2 14 2 14 2 14 2 14 2 14 2 14 2 14 2 14 2 14 2 14 2 14 2 14 2 14 2 14 2 14 2 14 2 14 2 14 2 | Spain, Kyle | 7 | 6 | 187 | 26.7 | 18-58 | .310 | 5-18 | .278 | 15-24 | .625 | 17 | 21 | 38 | 5.4 | 13-0 | 9 | | 4 | 9 | 56 | 8. |
| puley, Chase 11 8 302 27.5 55-110 500 22-45 489 8-11 7/27 3 3 31 34 3.1 15-0 26 13 0 19 140 12 12 12 13 12 11 16 18 18 18 18 18 18 18 18 18 18 18 18 18 | Spencer, Skylar | | | | | | | | | | | | | | | | | | | | | 2. |
| Names, Xavier 8 8 2 260 32.5 33.80 4.13 10.29 .345 28.33 .848 5 25 30 3.8 19.1 30 17 1 12 104 13 10 10 10 10 10 10 10 10 10 10 10 10 10 | | | | | | | | | | | | | | | | | | | | | | 2. 12. |
| Normes, Marke | Thames, Xavier | | | | | | | | | | | | | | | | | | 1 | | | 13. |
| Seminary | Thomas, Malcolm | 6 | 6 | 208 | 34.7 | 24-48 | .500 | 0-0 | .000 | 16-28 | .571 | 15 | 29 | 44 | 7.3 | 13-0 | 25 | 10 | 10 | 5 | 64 | 10. |
| folder, Christon Fig. Fi | Thomas, Matt | 10 | 4 | | | | | | | | | | | | | | | | 1 | | | l. |
| Calton, Chris 7 3 133 19.0 12.37 324 5.16 3.13 3.5 6.00 5 19 24 3.4 17.0 13 3 3 3 3 3 3 2 4 | | - 3 6 | <u>0</u> | | | | | | | | | | | | | | | | | | | 2. 14. |
| Tardrop, Ben 2 0 2 1.0 0.0 0.00 0.0 0.0 0.0 0.0 0.0 0.0 0. | Walton, Chris | 7 | 3 | | | | | | | | | | | | | | | | | | | 4. |
| Verzell Yanni 3 3 84 28.0 14.26 5.38 0.1 0.00 6.8 7.50 8 14 22 7.3 10.0 3 5 2 4 34 11 Integration 1 9 318 28.9 47.84 5.59 1.5 2.00 27.35 7.71 24 30 54 4.9 22.0 14 18 7 13 122 11 Integration 1 9 9 268 29.8 23.54 4.26 10.26 3.85 9.14 6.43 12 19 31 3.4 31.2 31 22 1 15 65 7 Integration 1 1 20 20.0 5.7 7.14 3.4 7.50 1.2 5.00 1 1 2 2.0 4.0 1 1 0 0 14 14 Integration 1 1 20 20.0 5.7 7.14 3.4 7.50 1.2 5.00 1 1 2 2.0 4.0 1 1 0 0 14 14 Integration 1 1 2 2.0 3.0 3.4 3.12 3.1 3.4 3.12 3.1 3.4 3.12 3.1 3.4 Integration 1 1 2 2.0 4.0 1 1 0 0 14 14 Integration 1 1 2 2.0 3.0 3.4 3.12 3.1 3.4 Integration 1 2 3.0 3.4 3.12 3.1 3.4 Integration 1 3 3 3.4 3.12 3.1 3.4 Integration 1 3 3.4 3.12 3.1 3.4 Integration 1 3 3.4 3.12 3.1 3.4 Integration 1 3 3.4 3.12 3.1 Integration 1 3 3.4 3.12 Integration 3 3 3.4 3.12 Integration 3 3 3 3 Integration 3 Integration 3 3 Integration 3 Integration 3 3 Integration 3 Integration 3 Integration 3 Integration 3 Integration 3 | Wardrop, Ben | | | 2 | 1.0 | 0-0 | .000 | 0-0 | .000 | 0-0 | .000 | | 0 | 0 | 0.0 | 0-0 | 0 | | | | 0 | 0. |
| Thite, Billy 11 9 318 28.9 47.84 .559 1.5 .200 27.35 .771 24 30 54 4.9 22.0 14 18 7 13 122 11 11 11 11 11 11 11 11 11 11 11 11 | Watson, Devin | | | | | | | | | | | | | | | | | | | | | 15. |
| fillioms, D'Erryl 5 0 47 9.4 4.9 .444 0-1 .000 4-5 .800 1 3 4 0.8 4-0 5 2 0 1 12 2 (1) 1 1 1 1 1 1 1 1 1 1 1 1 1 1 1 1 1 1 | <u>Wetzell, Yanni</u> White, Billy | | | | | | | | | | | | | | | | | | | | | 11. 11. |
| fillioms, Rithie 9 9 268 29.8 23.54 .426 10.26 .385 9.14 .643 12 19 31 3.4 31.2 31 22 1 15 65 7 filson, Donte 1 1 20 20.0 5.7 .714 3.4 .750 1.2 .500 1 1 2 2.0 4.0 1 1 0 0 14 14 14 14 14 14 14 14 14 14 14 14 14 | Williams, D'Erryl | | | | | | | | | | | | | | | | | | | | | 2. |
| eam 67 71 138 2.6 14 DSU Totals 53 1,242-2,956 .420 300-883 .340 733-1,024 .716 586 1,242 1,828 34.5 933-18 634 573 171 343 3,517 66 | Williams, Richie | | | 268 | 29.8 | 23-54 | .426 | 10-26 | .385 | 9-14 | .643 | | 19 | 31 | 3.4 | 31-2 | 31 | 22 | 1 | | 65 | 7. |
| DSU Totals 53 1,242-2,956 .420 300-883 .340 733-1,024 .716 586 1,242 1,828 34.5 933-18 634 573 171 343 3,517 66 | Wilson, Donte | 1 | 1 | 20 | 20.0 | 5-7 | ./14 | 3-4 | .750 | 1-2 | .500 | | | | | 4-0 | 1 | <u> </u> | 0 | 0 | 14 | 14. |
| | leam SDSU Totals | 53 | | | | 1,242-2.956 | .420 | 300-883 | .340 | 733-1.024 | .716 | | | | | 933-18 | 634 | | 171 | 343 | 3,517 | 66.4 |
| | Opponents | | | | | | | | | | | | | | | | | | | | | 62.3 |

Individual Season Records

| Poi | nts | | | |
|-----|-----|------------------------|------|-----|
| Rk | DI | Name | Pts. | Yr. |
| 1. | 1. | Michael Cage (Sr.) | 686 | 84 |
| 2. | 2. | Brandon Heath (Sr.) | 637 | 07 |
| 3. | 3. | Xavier Thames (Sr.) | 633 | 14 |
| 4. | 4. | Anthony Watson (Sr.) | 630 | 86 |
| 5. | 5. | Brandon Heath (Jr.) | 607 | 06 |
| 6. | - | Bob Brady (Jr.) | 585 | 53 |
| 7. | 6. | Malachi Flynn (Jr.) | 564 | 20 |
| 8. | 7. | Jamaal Franklin (Jr.) | 560 | 13 |
| 9. | 8. | Randy Holcomb (Sr.) | 558 | 02 |
| 10. | 9. | Jamaal Franklin (So.) | 557 | 12 |
| | | Kawhi Leonard (So.) | 557 | 11 |
| 12. | 11. | Michael Cage (Jr.) | 547 | 83 |
| 13. | 12. | Anthony Watson (Jr.) | 544 | 85 |
| 14. | 13. | Devin Watson (Sr.) | 543 | 19 |
| 15. | 14. | Jalen McDaniels (So.) | 541 | 19 |
| 16. | 15. | Chase Tapley (Jr.) | 537 | 12 |
| 17. | 16. | Brandon Heath (So.) | 532 | 05 |
| | | Kim Goetz (Sr.) | 532 | 79 |
| 19. | - | Tony Pinkins (Sr.) | 529 | 57 |
| 20. | - | Bernie Finlay (Sr.) | 522 | 60 |
| | - | Tony Pinkins (Jr.) | 522 | 56 |
| 22. | 18. | Shawn Jamison (Jr.) | 520 | 90 |
| | | Steve Copp (Sr.) | 520 | 76 |
| 24. | 20. | Tony Bland (Jr.) | 519 | 02 |
| 25. | 21. | Mohamed Abukar (Sr.) | 505 | 07 |
| 26. | 22. | Kyle Spain (Sr.) | 504 | 09 |
| 27. | 23. | Matt Bradley (Sr.) | 497 | 22 |
| 28. | 24. | Marcus Slaughter (Jr.) | 494 | 06 |
| | | Al Faux (Sr.) | 494 | 02 |
| | | Marty Dow (Sr.) | 494 | 91 |
| 31. | 27. | Tony Bland (Sr.) | 493 | 03 |
| | | | | |

| • | • | | | |
|-------------|------|--------------|-----|-----|
| \ rn | ring | Λv | Or | ANN |
| JLU | ш | \mathbf{A} | CI. | uyc |
| | | | | |

| JU | my | Average | | |
|-----|-----|---------------------------------------|-------|-----|
| Rk | DI | Name (Class) | PPG | Yr. |
| 1. | 1. | Michael Cage (Sr.) | 24.5 | 84 |
| 2. | 2. | Anthony Watson (Sr.) | 22.5 | 86 |
| 3. | - | Bob Brady (Jr.) | 20.9 | 53 |
| 4. | 3. | Kim Goetz (Sr.) | 20.5 | 79 |
| 5. | - | Bernie Finlay (Sr.) | 20.1 | 60 |
| 6. | - | Tony Pinkins (Sr.) | 19.6 | 57 |
| 7. | 4. | Michael Cage (Jr.) | 19.5 | 83 |
| 8. | 5. | Brandon Heath (Sr.) | 19.3 | 07 |
| 9. | - | Bob Brady (Sr.) | 18.7 | 54 |
| 10. | 6. | Brandon Heath (Jr.) | 18.4 | 06 |
| | - | Von Jacobsen (So.) | 18.4 | 69 |
| 12. | 7. | Brandon Heath (So.) | 18.34 | 05 |
| 13. | 8. | Carlus Groves (Sr.) | 18.27 | 94 |
| 14. | - | Tony Pinkins (Jr.) | 18.0 | 56 |
| 15. | 9. | Steve Copp (Sr.) | 17.9 | 76 |
| 16. | 10. | Marcus Slaughter (So.) | 17.8 | 05 |
| 17. | 11. | Matt Bradley (Sr.) | 17.75 | 22 |
| 18. | 12. | Will Connelly (So.) | 17.7 | 75 |
| 19. | 13. | Malachi Flynn (Jr.) | 17.63 | 20 |
| 20. | 14. | Jason Richey (Jr.) | 17.6 | 97 |
| 21. | 15. | Xavier Thames (Sr.) | 17.58 | 14 |
| 22. | 16. | Anthony Watson (Jr.) | 17.5 | 85 |
| 23. | 17. | Steve Malovic (Sr.) | 17.44 | 79 |
| 24. | 18. | Jamaal Franklin (So.) | 17.41 | 12 |
| 25. | 19. | Jason Richey (Sr.) | 17.36 | 98 |
| 26. | 20. | Zach Jones (Jr.) | 17.1 | 81 |
| 27. | 21. | Al Faux (Sr.) | 17.0 | 02 |
| 28. | | Marty Dow (Sr.) | 17.0 | 91 |
| 29. | 23. | Jamaal Franklin (Jr.) | 16.97 | 13 |
| 30. | 24. | Randy Holcomb (Sr.) | 16.91 | 02 |
| 31. | 25. | Kim Goetz (Jr.) | 16.89 | 78 |
| 32. | 26. | Shawn Jamison (Jr.) | 16.8 | 90 |
| 33. | 27. | Will Connelly (Jr.) | 16.6 | 76 |
| | | · · · · · · · · · · · · · · · · · · · | | |

Rebounds

| Rk | DI | Name (Class) | Rebs. | Yr. |
|-----|----|----------------------|-------|------|
| _1. | - | Al Skalecky (Jr.) | 394 | 67 |
| 2. | 1. | Kawhi Leonard (So.) | 380 | - 11 |
| 3. | - | Al Skalecky (So.) | 356 | 66 |
| 4. | 2. | Michael Cage (Fr.) | 355 | 81 |
| 5. | 3. | Michael Cage (Jr.) | 354 | 83 |
| 6. | 4. | Michael Cage (Sr.) | 352 | 84 |
| 7. | 5. | Chris McMurray (Jr.) | 350 | 72 |

| 8. | - | Tony Pinkins (Jr.) | 346 | 56 |
|------|-----|------------------------|-----|----|
| 9 | 6. | Josh Davis (Sr.) | 342 | 14 |
| _10. | - | Al Skalecky (Sr.) | 340 | 68 |
| _11. | 7. | Kawhi Leonard (Fr.) | 336 | 10 |
| 12. | 8. | Marcus Slaughter (Jr.) | 329 | 06 |
| 13. | 9. | Jamaal Franklin (Jr.) | 312 | 13 |
| 14. | 10. | Malcolm Thomas (Sr.) | 301 | 11 |
| 15. | 11. | Randy Holcomb (Sr.) | 296 | 02 |
| _16. | 12. | Aerick Sanders (Sr.) | 295 | 04 |
| 17. | 13. | Jalen McDaniels (So.) | 281 | 19 |
| 18. | - | Eric Martensen (Jr.) | 278 | 69 |
| 19. | - | Larry Meek (So.) | 277 | 63 |
| 20. | 14. | Marty Dow (Sr.) | 274 | 91 |
| 21. | 15. | Steve Malovic (Sr.) | 265 | 79 |
| 22. | 16. | Malcolm Thomas (Jr.) | 260 | 10 |
| 23. | 17. | Will Connelly (Jr.) | 258 | 76 |
| 24. | 18. | Joel Kramer (Jr.) | 257 | 77 |
| 25. | 19. | Michael Cage (So.) | 256 | 82 |
| 26. | 20. | Joel Kramer (Sr.) | 255 | 78 |
| 27. | 21. | Jamaal Franklin (So.) | 252 | 12 |
| | | Leonard Allen (Sr.) | 252 | 85 |
| 29. | 23. | Jalen McDaniels (Fr.) | 248 | 18 |
| | | Steve Copp (Sr.) | 248 | 76 |
| | | Will Connelly (So.) | 248 | 75 |
| | | | | |
| | | Nathan Mensah (Sr.) | 197 | 22 |

Rebound Average

| Rk | DI | Name (Class) | RPG | Yr |
|-----|-----|------------------------|--------|-----|
| _1. | - | Al Skalecky (So.) | 13.7 | 66 |
| 2. | - | Al Skalecky (Jr.) | 13.6 | 67 |
| 3. | 1. | Michael Cage (Fr.) | 13.1 | 81 |
| 4. | 2. | Michael Cage (Jr.) | 12.64 | 83 |
| 5. | - | Al Skalecky (Sr.) | 12.59 | 68 |
| 6. | 3. | Michael Cage (Sr.) | 12.57 | 84 |
| 7 | 4. | Chris McMurray (Jr.) | 12.50 | 72 |
| 8. | - | Tony Pinkins (Jr.) | 11.9 | 56 |
| 9. | 5. | Marcus Slaughter (Jr.) | 11.0 | 06 |
| 10. | - | Larry Meek (Sr.) | 10.68 | 6.5 |
| 11. | - | Larry Meek (So.) | 10.654 | 63 |
| 12. | 6. | Kawhi Leonard (So.) | 10.56 | 11 |
| 13. | 7. | Chris McMurray (Sr.) | 10.1 | 73 |
| 14. | 8. | Josh Davis (Sr.) | 10.06 | 14 |
| 15. | 9. | Kawhi Leonard (Fr.) | 9.9 | 10 |
| 16. | 10. | Aerick Sanders (Sr.) | 9.83 | 04 |
| 17. | 11. | Steve Malovic (Sr.) | 9.81 | 79 |
| 18. | 12. | Jamaal Franklin (Jr.) | 9.45 | 13 |
| 19. | 13. | Marty Dow (Sr.) | 9.4 | 91 |
| 20. | 14. | Will Connelly (So.) | 9.19 | 75 |
| 21. | 15. | Joel Kramer (Jr.) | 9.18 | 77 |
| 22. | 16. | Steve Copp (Jr.) | 9.15 | 75 |
| 23. | 17. | Joel Kramer (Sr.) | 9.11 | 78 |
| 24. | 18. | Randy Holcomb (Sr.) | 8.97 | 02 |
| 25. | 19. | Marcus Slaughter (So.) | 8.96 | 0.5 |
| 26. | 20. | Will Connelly (Jr.) | 8.90 | 76 |
| 27. | 21. | Eddy Gordon (Fr.) | 8.85 | 80 |
| 28. | 22. | Michael Cage (So.) | 8.83 | 82 |
| 29. | 23. | Gary Schneider (Sr.) | 8.80 | 71 |
| 30. | 24. | Larry Jones (Jr.) | 8.7 | 72 |
| 31. | 25. | Steve Copp (Sr.) | 8.6 | 76 |
| | | | - | |

| Assists | in existence since 1972-73 season | Rk | Name (Class) | Assts. Yr. | 1. | Tony Gwynn (Jr.) | 221 | 80

| _1 | Tony Gwynn (Jr.) | 221 | 80 |
|------|-----------------------|-----|----|
| 2. | Keith Smith (Jr.) | 212 | 82 |
| 3. | Dean Decker (Sr.) | 176 | 78 |
| 4. | Wesley Stokes (Jr.) | 175 | 04 |
| _ 5. | Creon Dorsey (Jr.) | 171 | 85 |
| 6. | Tony Gwynn (Sr.) | 164 | 81 |
| _ 7. | Malachi Flynn (Jr.) | 163 | 20 |
| | Ray Leary (Sr.) | 163 | 76 |
| 9. | Tony Gwynn (So) | 153 | 79 |
| 10. | Richie Williams (So.) | 151 | 07 |
| 11. | Raymond King (Fr.) | 150 | 96 |
| 12. | Bryan Williams (Jr.) | 148 | 88 |
| 13. | Devin Watson (Sr.) | 142 | 19 |
| 14. | Arthur Massey (Sr.) | 139 | 91 |
| 15. | Keith Smith (Sr.) | 137 | 83 |
| 16. | Jeff Konek (Jr.) | 132 | 84 |
| 17. | Dean Decker (Jr.) | 131 | 77 |

| 18. | Xavier Thames (So.) | 128 | 12 | | | |
|-----|-----------------------|-----|----|--|--|--|
| 19. | Richie Williams (Fr.) | 127 | 06 | | | |
| 20. | Richie Williams (Sr.) | 126 | 09 | | | |
| 21. | Michael Best (Sr.) | 125 | 90 | | | |
| 22. | Devin Watson (Jr.) | 124 | 18 | | | |
| | Deandre Moore (So.) | 124 | 03 | | | |
| 24. | Deandre Moore (Sr.) | 122 | 01 | | | |
| | Chad Nelson (Jr.) | 122 | 96 | | | |
| *** | | | | | | |
| | Trey Pulliam (Sr.) | 92 | 22 | | | |

| Assist | Average | in existence since 1972-7 | 3 season |
|---------------|----------------------|---------------------------|----------|
| Rk | Name (Class) | APG | Yr. |
| _1. | Tony Gwynn (Jr.) | 8.2 | 80 |
| 2. | Keith Smith (Jr.) | 7.3 | 82 |
| 3. | Tony Gwynn (Sr.) | 6.31 | 81 |
| 4. | Dean Decker (Sr.) | 6.28 | 78 |
| 5. | Wesley Stokes (Jr.) | 5.8 | 04 |
| 6. | Bryan Williams (Jr.) | 5.8 | 88 |
| 7. | Keith Smith (Sr.) | 5.71 | 83 |
| 8. | Tony Gwynn (So.) | 5.67 | 79 |
| 9. | Ray Leary (Sr.) | 5.6 | 76 |
| 10. | Creon Dorsey (Jr.) | 5.5 | 85 |

Field Goals

| Rk | DI | Name (Class) | FG | Yr. |
|-----|-----|-----------------------|-----|-----|
| 1. | 1. | Michael Cage (Sr.) | 250 | 84 |
| 2. | 2. | Anthony Watson (Sr.) | 246 | 86 |
| 3. | 3. | Kim Goetz (Sr.) | 229 | 79 |
| 4. | 4. | Brandon Heath (Sr.) | 225 | 07 |
| 5. | 5. | Anthony Watson (Jr.) | 222 | 85 |
| 6. | 6. | Randy Holcomb (Sr.) | 220 | 02 |
| 7. | 7. | Jalen McDaniels (So.) | 212 | 19 |
| 8. | 8. | Kawhi Leonard (So.) | 211 | 11 |
| 9. | 9. | Marty Dow (Sr.) | 207 | 91 |
| | | Steve Copp (Sr.) | 207 | 76 |
| 11. | 11. | Kim Goetz (Jr.) | 206 | 78 |
| 12. | 12. | Brandon Heath (Jr.) | 204 | 06 |
| 13. | 13. | Shawn Jamison (Jr.) | 203 | 90 |
| 14. | 14. | Chase Tapley (Jr.) | 200 | 12 |
| | | Aerick Sanders (Sr.) | 200 | 04 |
| 16. | 16. | Will Connelly (So.) | 196 | 75 |
| 17. | 17. | Steve Malovic (Sr.) | 192 | 79 |
| 18. | 18. | Michael Cage (Jr.) | 191 | 83 |
| 19. | 19. | Xavier Thames (Sr.) | 188 | 14 |
| 20. | 20. | Will Connelly (Jr.) | 187 | 76 |
| 21. | 21. | Mohamed Abukar (Sr.) | 185 | 07 |
| 22. | 22. | Tony Bland (Jr.) | 185 | 02 |
| 23. | 23. | Malachi Flynn (Jr.) | 184 | 20 |
| 24. | 24. | Zach Jones (Jr.) | 183 | 81 |
| 25. | 25. | Tony Bland (Sr.) | 180 | 03 |
| 26. | 26. | Jimmy Harris (Sr.) | 179 | 72 |
| | | Matt Bradley (Sr.) | 170 | 22 |

Field Goal Attempts

| DI | Name (Class) | FGA | Yr. |
|-----|-----------------------|-----|-----|
| 1. | Brandon Heath (Sr.) | 534 | 07 |
| 2. | Anthony Watson (Sr.) | 520 | 86 |
| 3. | Brandon Heath (Jr.) | 481 | 06 |
| 4. | Kawhi Leonard (So.) | 475 | 11 |
| | Anthony Watson (Jr.) | 475 | 85 |
| 6. | Xavier Thames (Sr.) | 457 | 14 |
| 7. | Jalen McDaniels (So.) | 455 | 19 |
| 8. | Kim Goetz (Sr.) | 451 | 79 |
| 9. | Michael Cage (Sr.) | 445 | 84 |
| 10. | Chase Tapley (Jr.) | 440 | 12 |
| 11. | Brandon Heath (So.) | 432 | 05 |
| 12. | Chris McMurray (Jr.) | 428 | 72 |
| 13. | Randy Holcomb (Sr.) | 426 | 02 |
| 14. | Devin Watson (Sr.) | 421 | 19 |
| 15. | Malachi Flynn (Jr.) | 417 | 20 |
| | Steve Copp (Sr.) | 417 | 76 |
| 17. | Tony Bland (Jr.) | 416 | 02 |
| 18. | Jimmy Harris (Sr.) | 413 | 72 |
| 19. | Will Connelly (So.) | 410 | 75 |
| 20. | Jamaal Franklin (Jr.) | 409 | 13 |
| 21. | Kim Goetz (Jr.) | 401 | 78 |
| | | | |

Individual Season Records

| 22. | Jamaal Franklin (So.) | 400 | 12 |
|-----|-----------------------|-----|----|
| 23. | Will Connelly (Jr.) | 397 | 76 |
| 24. | Mohamed Abukar (Sr.) | 392 | 07 |
| 25. | Tony Bland (Sr.) | 392 | 03 |
| 26. | Trey Kell (So.) | 390 | 16 |
| | | | |

| Fiel | d G | oal Percentage | min. 5 FGA pe | r game |
|------|-----|-----------------------|---------------|--------|
| Rk | DI | Name (Class) | Pct. | Yr. |
| 1. | - | Danny Newport (Fr.) | 79.9 | 54 |
| 2. | 1. | Billy White (So.) | 66.3 | 09 |
| 3. | 2. | Billy White (Fr.) | 61.5 | 08 |
| 4. | 3. | Leon Carter (Sr.) | 60.5 | 96 |
| 5. | 4. | Leonard Allen (Sr.) | 60.1 | 85 |
| 6. | 5. | Kevin Betts (Sr.) | 59.8 | 98 |
| 7. | 6. | Jerome Habel (Jr.) | 59.6 | 07 |
| 8. | 7. | Yanni Wetzell (Sr.) | 59.2 | 20 |
| 9 | Ω | Ialan McDanials (Fr.) | 58.6 | 18 |

| J. | ۷. | Dilly Willie (11.) | 01.3 | 00 |
|-----|-----|-----------------------|-------|----|
| 4. | 3. | Leon Carter (Sr.) | 60.5 | 96 |
| 5. | 4. | Leonard Allen (Sr.) | 60.1 | 85 |
| 6. | 5. | Kevin Betts (Sr.) | 59.8 | 98 |
| 7. | 6. | Jerome Habel (Jr.) | 59.6 | 07 |
| 8. | 7. | Yanni Wetzell (Sr.) | 59.2 | 20 |
| 9. | 8. | Jalen McDaniels (Fr.) | 58.6 | 18 |
| 10. | 9. | Billy White (Jr.) | 58.3 | 10 |
| 11. | 10. | Mitch McMullen (Sr.) | 58.0 | 89 |
| 12. | 11. | Joe McNaull (So.) | 57.9 | 92 |
| 13. | 12. | Nathan Mensah (Jr.) | 57.8 | 21 |
| 14. | 13. | Von Jacobsen (Sr.) | 57.3 | 71 |
| 15. | 14. | Marty Dow (Sr.) | 57.2 | 91 |
| 16. | 15. | Michael Cage (Jr.) | 57.0 | 83 |
| 17. | 16. | Kevin Betts (Jr.) | 56.9 | 97 |
| 18. | 17. | Shawn Jamison (Jr.) | 56.23 | 90 |
| 19. | 18. | Leonard Allen (So.) | 56.20 | 83 |
| 20. | 19. | Billy White (Sr.) | 56.18 | 11 |
| | | Michael Cage (Sr.) | 56.18 | 84 |
| 22. | 21. | Steve Malovic (Jr.) | 56.0 | 78 |
| 23. | 22. | Michael Kennedy (Sr.) | 55.93 | 85 |
| 24. | 23. | Leonard Allen (Jr.) | 55.88 | 84 |
| 25. | 24. | Roy Kruiswyk (Sr.) | 55.84 | 98 |
| 26 | 25 | Michael Cage (Er.) | EE 02 | 01 |

| | Nathai | ı Mensah (Sr.) | 47.98 | 22 |
|---|--------|----------------|-------|----|
| | | | | |
| | | | | |
| _ | | | | |

| Ihree | -Point FG | in existence since 1986-8 | 7 season |
|-------|----------------------|---------------------------|----------|
| Rk | Name (Class) | 3FGs | Yr. |
| 1. | Tony Ross (Fr.) | 104 | 87 |
| 2. | Tony Ross (So.) | 100 | 88 |
| 3. | Brandon Heath (Jr.) | 98 | 06 |
| 4. | Devin Watson (Sr.) | 89 | 19 |
| 5. | Brandon Heath (Sr.) | 87 | 07 |
| 6. | Jordan Schakel (Sr.) | 83 | 21 |
| 7. | John Sharper (Sr.) | 79 | 06 |
| 8. | Chase Tapley (Jr.) | 77 | 12 |
| 9. | Malachi Flynn (Jr.) | 76 | 20 |
| 10. | D.J. Gay (Sr.) | 73 | 11 |
| 11. | Jason Richey (Sr.) | 72 | 98 |
| 12. | Jordan Schakel (Jr.) | 71 | 20 |
| | Trey Kell (So.) | 71 | 16 |
| 14. | Chase Tapley (Sr.) | 70 | 13 |
| 15. | Kyle Spain (Sr.) | 67 | 09 |
| 16. | Al Faux (Sr.) | 66 | 02 |
| | Tony Ross (Jr.) | 66 | 89 |
| 18. | Jason Richey (Jr.) | 64 | 97 |
| 19. | Xavier Thames (Sr.) | 61 | 14 |
| | D.J. Gay (Jr.) | 61 | 10 |
| 21. | Jeremy Hemsley (So. |) 56 | 17 |
| | Michael Best (Sr.) | 56 | 90 |
| 23. | Josko Visnjic (Jr.) | 55 | 98 |
| 24. | Ageel Quinn (Sr.) | 54 | 15 |
| 25. | Matt Bradley (Sr.) | 53 | 22 |
| | James Rahon (So.) | 53 | 11 |
| | | | |

| Three-F | Point FGA | in existence since 19 | 86-87 | season |
|---------|---------------------|-----------------------|-------|--------|
| Rk | Name (Class) | 3 | FGA | Yr. |
| _1. | Brandon Heath (Sr.) | | 247 | 07 |
| 2. | Brandon Heath (Jr.) | | 240 | 06 |
| 3. | Devin Watson (Sr.) | | 233 | 19 |
| 4. | Tony Ross (Fr.) | | 223 | 87 |
| 5. | Tony Ross (So.) | | 213 | 88 |
| 6. | Malachi Flynn (Jr.) | | 204 | 20 |
| | D.J. Gay (Sr.) | | 204 | 11 |
| 8. | Jason Richey (Sr.) | | 202 | 98 |
| 9. | John Sharper (Sr.) | | 188 | 06 |

| _10. | Chase Tapley (Sr.) | 186 | 13 |
|------|-----------------------|-----|----|
| _11. | Trey Kell (So.) | 185 | 16 |
| 12. | Jordan Schakel (Sr.) | 180 | 21 |
| 13. | Josko Visnjic (Jr.) | 179 | 98 |
| | Jason Richey (Jr.) | 179 | 97 |
| _15. | Chase Tapley (Jr.) | 178 | 12 |
| 16. | Michael Best (Sr.) | 173 | 90 |
| 17. | Kyle Spain (Sr.) | 171 | 09 |
| 18. | Xavier Thames (Sr.) | 164 | 14 |
| 19. | Jordan Schakel (Jr.) | 163 | 20 |
| 20. | Al Faux (Sr.) | 161 | 02 |
| 21. | D.J. Gay (Jr.) | 160 | 10 |
| | Brandon Heath (Fr.) | 160 | 04 |
| 23. | Jamaal Franklin (So.) | 157 | 12 |
| 24. | Tony Ross (Jr.) | 153 | 89 |
| 25. | Derric Croft (Jr.) | 152 | 94 |
| | | | |
| | Matt Bradley (Sr.) | 127 | 22 |
| | | | |

Three-Point FG Percentage

| min. 20 | 3FGs; in existence since 1986-87 | ⁷ season | |
|---------|----------------------------------|---------------------|-----|
| Rk | Name (Class) | Pct. | Yr. |
| _1 | Jason Hamilton (Fr.) | 50.0 | 93 |
| 2. | Tony Ross (So.) | 46.9 | 88 |
| 3. | Chad Nelson (Fr.) | 46.7 | 94 |
| 4. | Tony Ross (Fr.) | 46.6 | 87 |
| 5. | Jordan Schakel (Sr.) | 46.1 | 21 |
| 6. | Richie Williams (So.) | 45.8 | 07 |
| 7. | Jordan Schakel (Jr.) | 43.6 | 20 |
| 8. | James Rahon (So.) | 43.4 | 11 |
| 9. | Chase Tapley (Jr.) | 43.3 | 12 |
| 10. | Tony Ross (Jr.) | 43.1 | 89 |
| 11. | Michael Best (Jr.) | 42.9 | 89 |
| 12. | Adam Seiko (Sr.) | 42.2 | 22 |
| 13. | Al Faux (Jr.) | 42.1 | 01 |
| 14. | John Sharper (Sr.) | 42.0 | 06 |
| 15. | Matt Bradley (Sr.) | 41.7 | 22 |
| 16. | Jordan Schakel (So.) | 41.5 | 19 |
| 17. | Al Faux (Sr.) | 41.0 | 02 |
| 18. | Brady Trenkle (So.) | 40.84 | 97 |
| 19. | Brandon Heath (Jr.) | 40.83 | 06 |
| 20. | Steve Sir (Fr.) | 40.4 | 03 |
| 21. | Terrell Gomez (Sr.) | 40.2 | 21 |
| 22. | John Sharper (So.) | 40.0 | 04 |
| 23. | Matt Mitchell (Jr.) | 39.3 | 20 |
| 24. | Malik Pope (Jr.) | 39.21 | 17 |
| 25. | Kyle Spain (Sr.) | 39.18 | 09 |
| 26. | Deandre Moore (Jr.) | 39.0 | 02 |
| 27. | Devin Watson (Jr.) | 38.9 | 18 |
| | | | |

Free Throws

| Rk | DI | Name (Class) | FT | Yr. |
|-----|-----|------------------------|-----|-----|
| _1. | - | Bob Brady (Jr.) | 213 | 53 |
| 2. | 1. | Xavier Thames (Sr.) | 196 | 14 |
| 3. | 2. | Marcus Slaughter (Jr.) | 192 | 06 |
| 4. | 3. | Michael Cage (Sr.) | 186 | 84 |
| | - | Bernie Finlay (Sr.) | 186 | 60 |
| 6. | 4. | Jamaal Franklin (Jr.) | 180 | 13 |
| 7. | - | Tony Pinkins (So.) | 170 | 55 |
| 8. | 5. | Michael Cage (Jr.) | 165 | 83 |
| | - | Tony Pinkins (Sr.) | 165 | 57 |
| 10. | 6. | Jamaal Franklin (So.) | 160 | 12 |
| | - | Tony Pinkins (Jr.) | 150 | 56 |
| 12. | - | Bob Brady (Sr.) | 145 | 54 |
| 13. | 7. | Chad Nelson (Sr.) | 142 | 97 |
| 14. | 8. | Marcus Slaughter (So.) | 141 | 05 |
| 15. | 9. | Anthony Watson (Sr.) | 138 | 86 |
| 16. | 10. | Winston Shepard (Sr.) | 137 | 16 |
| | | Kyle Spain (Sr.) | 137 | 09 |
| | | Leonard Allen (Sr.) | 137 | 85 |
| 19. | 13. | Brandon Heath (So.) | 132 | 05 |
| 20. | 14. | John Martens (Sr.) | 130 | 86 |
| 21. | 15. | Matt Mitchell (Sr.) | 123 | 21 |
| 22. | 16. | Jason Richey (Jr.) | 122 | 97 |
| | | Chad Nelson (So.) | 122 | 95 |
| 24. | 18. | Malachi Flynn (Jr.) | 120 | 20 |
| | | Tony Bland (Jr.) | 120 | 02 |
| | | Devin Watson (Sr.) | 118 | 19 |
| | | | | |
| | | Matt Bradley (Sr.) | 104 | 22 |
| | | · | | |

Free Throw Attempts

| DI | Name (Class) | FTA | Yı |
|-----|------------------------|-----|----|
| 1. | Marcus Slaughter (Jr.) | 252 | 0 |
| 2. | Michael Cage (Sr.) | 251 | 8 |
| 3. | Xavier Thames (Sr.) | 235 | 14 |
| 4. | Shawn Jamison (Jr.) | 232 | 9 |
| 5. | Jamaal Franklin (Jr.) | 229 | 13 |
| 6. | Michael Cage (Jr.) | 221 | 8 |
| 7. | Leonard Allen (Sr.) | 204 | 8. |
| 8. | Winston Shepard (So.) | 202 | 14 |
| | Marcus Slaughter (So.) | 202 | 0. |
| 10. | Jamaal Franklin (So.) | 200 | 12 |
| 11. | Winston Shepard (Sr.) | 194 | 1 |
| 12. | John Martens (Sr.) | 183 | 8 |
| 13. | Anthony Watson (Sr.) | 182 | 8 |
| 14. | Mitch McMullen (Jr.) | 181 | 8 |
| 15. | Mitch McMullen (Sr.) | 175 | 8 |
| 16. | Lorrenzo Wade (Jr.) | 173 | 0 |
| 17. | Myron Epps (So.) | 172 | 0 |
| 18. | Tony Bland (Sr.) | 171 | 0 |
| 19. | Tony Bland (Jr.) | 169 | 0 |
| 20. | Malcolm Thomas (Jr.) | 167 | 1 |
| | Randy Holcomb (Sr.) | 167 | 0: |
| 22. | Chad Nelson (Sr.) | 166 | 9 |
| 23. | Kyle Spain (Sr.) | 164 | 0 |
| 24. | Mike Mackell (Sr.) | 164 | 0 |
| 25. | Malcolm Thomas (Sr.) | 162 | 1 |
| | Matt Rradley (Sr.) | 131 | 2 |

Free Throw Percentage

| | | min. 3 | FTA per game | |
|-----|-----|-----------------------|--------------|-----|
| Rk | DI | Name (Class) | Pct. | Yr. |
| _1. | 1. | Kim Goetz (Sr.) | 90.2 | 79 |
| 2. | 2. | Matt Mitchell (Jr.) | 87.3 | 20 |
| 3. | 3. | Jason Richey (Sr.) | 85.7 | 98 |
| 4. | 4. | Malachi Flynn (Jr.) | 85.7 | 20 |
| 5. | 5. | Chad Nelson (Sr.) | 85.5 | 97 |
| 6. | 6. | Gary Schneider (Sr.) | 85.2 | 71 |
| _7. | 7. | Brandon Heath (Jr.) | 84.9 | 06 |
| 8. | 8. | Steve Malovic (Sr.) | 83.7 | 79 |
| 9. | 9. | Kyle Spain (Sr.) | 83.5 | 09 |
| 10. | 10. | Xavier Thames (Sr.) | 83.4 | 14 |
| 11. | - | Mike Spilger (Sr.) | 83.3 | 70 |
| | - | Bob Brady (Sr.) | 83.3 | 54 |
| 13. | 11. | Mohamed Abukar (Sr.) | 82.9 | 07 |
| 14. | 12. | Xavier Thames (So.) | 82.8 | 12 |
| 15. | - | Bernie Finlay (So.) | 82.6 | 59 |
| 16. | 13. | Brandon Heath (So.) | 82.0 | 05 |
| 17. | 14. | Courtie Miller (Jr.) | 81.7 | 93 |
| 18. | 15. | Mark Delsman (Sr.) | 81.3 | 77 |
| 19. | 16. | Courtie Miller (Sr.) | 81.1 | 94 |
| | | Steve Malovic (Jr.) | 81.1 | 78 |
| 21. | 18. | Matt Mitchell (Sr.) | 80.9 | 21 |
| 22. | 19. | Jamaal Franklin (So.) | 80.0 | 12 |
| | | Kyle Spain (Jr.) | 80.0 | 08 |
| 24. | 21. | Chad Nelson (Jr.) | 79.8 | 96 |
| 25. | 22. | Matt Bradley (Sr.) | 79.4 | 22 |
| 26. | 23. | Tony Gwynn (Jr.) | 79.0 | 80 |
| | | | | |

| Blocks | | in existence since | 1978-79 | season |
|--------|------------------------|--------------------|---------|--------|
| Rk | Name (Class) | | Blks. | Yr. |
| 1. | Skylar Spencer (Jr.) | | 91 | 15 |
| 2. | Skylar Spencer (So.) | | 89 | 14 |
| 3. | Leonard Allen (Sr.) | | 82 | 85 |
| 4. | Malcolm Thomas (Sr.) | | 75 | 11 |
| 5. | Skylar Spencer (Sr.) | | 72 | 16 |
| 6. | Nathan Mensah (Sr.) | | 59 | 22 |
| 7. | Valentine Izundu (Sr.) | | 53 | 17 |
| 8. | Malcolm Thomas (Jr.) | | 52 | 10 |
| 9. | Skylar Spencer (Fr.) | | 51 | 13 |
| 10. | Michael Cage (Sr.) | | 47 | 84 |
| 11. | Marty Dow (Sr.) | | 46 | 91 |
| | Leonard Allen (Jr.) | | 46 | 84 |
| 13. | Leonard Allen (Fr.) | · | 45 | 82 |
| 14. | Eddy Gordon (Fr.) | | 43 | 80 |

Individual Season Records

| Steals | | in existence since | 1978-79 | season |
|--------|-----------------------|--------------------|---------|--------|
| Rk | Name (Class) | | Stls. | Yr. |
| 1. | Richie Williams (Sr.) | | 77 | 09 |
| 2. | Anthony Watson (Jr.) | | 74 | 85 |
| 3. | Richie Williams (So.) | | 69 | 07 |
| 4. | Matt Watts (Sr.) | | 65 | 99 |
| | Michael Best (Sr.) | | 65 | 90 |
| 6. | Brandon Heath (Sr.) | | 64 | 07 |
| 7. | Brandon Heath (So.) | | 63 | 05 |
| | Raymond King (Fr.) | | 63 | 96 |
| | Creon Dorsey (Jr.) | | 63 | 85 |
| 10. | Lorrenzo Wade (So.) | | 62 | 07 |

| Minu | tes Played | since 1978-79 | season |
|------|-----------------------|---------------|--------|
| Rk | Name (Class) | Min. | Yr. |
| 1. | D.J. Gay (Sr.) | 1,302 | 11 |
| 2. | Brandon Heath (Sr.) | 1,217 | 07 |
| 3. | JJ O'Brien (Sr.) | 1,183 | 15 |
| 4. | D.J. Gay (Jr.) | 1,175 | 10 |
| 5. | Kawhi Leonard (So.) | 1,172 | - 11 |
| 6. | Brandon Heath (Jr.) | 1,164 | 06 |
| 7. | Chase Tapley (Jr.) | 1,157 | 12 |
| 8. | Devin Watson (Sr.) | 1,155 | 19 |
| 9. | Tony Bland (Jr.) | 1,140 | 02 |
| 10. | Malcolm Thomas (Sr.) | 1,126 | 11 |
| 11. | Xavier Thames (Sr.) | 1,126 | 14 |
| 12. | Richie Williams (So.) | 1,123 | 07 |
| 13. | Jamaal Franklin (Jr.) | 1,091 | 13 |
| 14. | Richie Williams (Sr.) | 1,090 | 09 |
| 15. | Michael Cage (Sr.) | 1,085 | 84 |
| 16. | Trey Kell (So.) | 1,084 | 16 |
| 17. | Shawn Jamison (Jr.) | 1,082 | 90 |
| 18. | Michael Cage (So.) | 1,076 | 82 |
| 19. | Malachi Flynn (Jr.) | 1,072 | 20 |
| 20. | Michael Cage (Jr.) | 1,070 | 83 |
| 21. | Winston Shepard (Sr.) | 1,067 | 16 |
| | Randy Holcomb (Sr.) | 1,067 | 02 |
| 23. | Kawhi Leonard (Fr.) | 1,064 | 10 |
| 24. | Malcolm Thomas (Jr.) | 1,063 | 10 |
| 25. | Mohamed Abukar (Sr.) | 1,061 | 07 |
| | Matt Rradley (Sr.) | 884 | 22 |

| Effici | ency Points | since 1978-79 s | nosnos |
|--------|------------------------|-----------------|--------|
| Rk | Name (Class) | Pts. | Yr. |
| 1. | Michael Cage (Sr.) | 820 | 84 |
| 2. | Kawhi Leonard (So.) | 725 | 11 |
| 3. | Michael Cage (Jr.) | 717 | 83 |
| 4. | Jamaal Franklin (Jr.) | 659 | 13 |
| 5. | Marcus Slaughter (Jr.) | 643 | 06 |
| 6. | Aerick Sanders (Sr.) | 634 | 04 |
| 7. | Malcolm Thomas (Sr.) | 628 | 11 |
| 8. | Steve Malovic (Sr.) | 620 | 79 |
| 9. | Malachi Flynn (Sr.) | 619 | 20 |
| 10. | Kawhi Leonard (Fr.) | 597 | 10 |
| 11. | Jalen McDaniels (So.) | 589 | 19 |
| | Marty Dow (Sr.) | 589 | 91 |
| 13. | Randy Holcomb (Sr.) | 584 | 02 |
| 14. | Leonard Allen (Sr.) | 584 | 85 |
| 15. | Xavier Thames (Sr.) | 558 | 14 |
| 16. | Jamaal Franklin (So.) | 545 | 12 |
| 17. | Michael Cage (Fr.) | 537 | 81 |
| 18. | Anthony Watson (Sr.) | 527 | 86 |
| 19. | Malcolm Thomas (Jr.) | 525 | 10 |
| 20. | Jalen McDaniels (Fr.) | 519 | 18 |
| 21. | Chase Tapley (Jr.) | 517 | 12 |
| 22. | Leon Carter (Sr.) | 504 | 96 |
| 23. | Brandon Heath (Sr.) | 503 | 07 |
| 24. | Rodney Hawkins (Sr.) | 503 | 98 |
| 25. | Marcus Slaughter (So.) | 492 | 05 |
| | Matt Bradley (Sr.) | 455 | 22 |
| | Nathan Mensah (Sr.) | 346 | 22 |

| Effici | ency Average | since 1978-79 s | eason |
|--------|--------------------|-----------------|-------|
| Rk | Name (Class) | EPG | Yr. |
| 1. | Michael Cage (Sr.) | 29.29 | 84 |
| 2. | Michael Cage (Jr.) | 25.61 | 83 |

| 3. | Steve Malovic (Sr.) | 22.96 | 79 |
|-----|------------------------|-------|------|
| 4. | Marcus Slaughter (Jr.) | 21.43 | 06 |
| 5. | Aerick Sanders (Sr.) | 21.13 | 04 |
| 6. | Marty Dow (Sr.) | 20.31 | 91 |
| 7. | Kawhi Leonard (So.) | 20.14 | - 11 |
| 8. | Jamaal Franklin (Jr.) | 19.97 | 13 |
| 9. | Michael Cage (Fr.) | 19.89 | 81 |
| 10. | Malachi Flynn (Jr.) | 19.34 | 20 |
| 11. | Leonard Allen (Sr.) | 18.84 | 85 |
| 12. | Anthony Watson (Sr.) | 18.82 | 86 |
| 13. | Kim Goetz (Sr.) | 18.23 | 79 |
| 14. | Marcus Slaughter (So.) | 18.22 | 05 |
| 15. | Randy Holcomb (Sr.) | 17.70 | 02 |
| 16. | Kawhi Leonard (Fr.) | 17.55 | 10 |
| 17. | Leon Carter (Sr.) | 17.38 | 96 |
| 18. | Rodney Hawkins (Sr.) | 17.34 | 88 |
| 19. | Jalen McDaniels (So.) | 17.32 | 19 |
| 20. | Jamaal Franklin (So.) | 17.03 | 12 |
| 21. | Malcolm Thomas (Sr.) | 16.97 | 11 |
| 22. | Eddy Gordon (Fr.) | 16.78 | 80 |
| 23. | Matt Bradley (Sr.) | 16.25 | 22 |
| 24. | Joe McNaull (So.) | 15.93 | 92 |
| 25. | Michael Cage (So.) | 15.86 | 82 |
| 26. | Jalen McDaniels (Fr.) | 15.73 | 18 |
| | | | |
| | Nathan Mensah (Sr.) | 12.36 | 22 |
| | | | |

| Pts | RebsAssists (PRA) | since 1972-73 | season |
|------|------------------------|---------------|--------|
| Rk . | Name (Class) | PRA | Yr. |
| 1. | Michael Cage (Sr.) | 1.050 | 84 |
| 2. | Kawhi Leonard (So.) | 1,028 | 11 |
| 3. | Jamaal Franklin (Jr.) | 981 | 13 |
| 4. | Michael Cage (Jr.) | 932 | 83 |
| 5. | Randy Holcomb (Sr.) | 911 | 02 |
| 6. | Jalen McDaniels (So.) | 894 | 19 |
| 7. | Brandon Heath (Sr.) | 884 | 07 |
| 8. | Marcus Slaughter (Jr.) | 879 | 06 |
| 9. | Malachi Flynn (Jr.) | 870 | 20 |
| 10. | Anthony Watson (Sr.) | 868 | 86 |
| 11. | Jamaal Franklin (So.) | 856 | 12 |
| 12. | Xavier Thames (Sr.) | 853 | 14 |
| 13. | Kawhi Leonard (Fr.) | 834 | 10 |
| 14. | Brandon Heath (Jr.) | 832 | 06 |
| | Steve Copp (Sr.) | 832 | 76 |
| 16. | Aerick Sanders (Sr.) | 808 | 04 |
| 17. | Malcolm Thomas (Sr.) | 807 | 11 |
| 18. | Steve Malovic (Sr.) | 793 | 79 |
| 19. | Devin Watson (Sr.) | 791 | 19 |
| 20. | Marty Dow (Sr.) | 786 | 91 |
| 21. | Will Connelly (Jr.) | 771 | 76 |
| 22. | Winston Shepard (Sr.) | 768 | 16 |
| 23. | Tony Bland (Jr.) | 762 | 02 |
| 24. | Chase Tapley (Jr.) | 760 | 12 |
| 25. | Shawn Jamison (Jr.) | 759 | 90 |
| | | | |
| | Matt Bradley (Sr.) | 719 | 22 |
| | Nathan Monsah (Sr.) | 421 | 22 |

PRA Average

| | • | since 1972-73 season | |
|------|------------------------|----------------------|-----|
| Rk | Name (Class) | PRA/G | Yr. |
| 1. | Michael Cage (Sr.) | 37.50 | 84 |
| 2. | Michael Cage (Jr.) | 33.29 | 83 |
| 3. | Anthony Watson (Sr.) | 31.00 | 86 |
| 4. | Jamaal Franklin (Jr.) | 29.73 | 13 |
| _ 5. | Steve Malovic (Sr.) | 29.37 | 79 |
| 6. | Marcus Slaughter (Jr.) | 29.30 | 06 |
| 7. | Steve Copp (Sr.) | 28.69 | 76 |
| 8. | Chris McMurray (Jr.) | 28.64 | 72 |
| 9. | Kawhi Leonard (So.) | 28.56 | 11 |
| 10. | Marcus Slaughter (So.) | 28.04 | 05 |
| 11. | Randy Holcomb (Sr.) | 27.61 | 02 |
| 12. | Will Connelly (So.) | 27.52 | 75 |
| 13. | Malachi Flynn (Jr.) | 27.19 | 20 |
| 14. | Marty Dow (Sr.) | 27.10 | 91 |
| 15. | Aerick Sanders (Sr.) | 26.93 | 04 |
| 16. | Brandon Heath (Sr.) | 26.78 | 07 |
| 17. | Kim Goetz (Sr.) | 26.77 | 79 |
| 18. | Jamaal Franklin (So.) | 26.75 | 12 |
| 19. | Will Connelly (Jr.) | 26.59 | 76 |

| 20. | Jalen McDaniels | 26.29 | 19 |
|-----|----------------------|-------|----|
| 21. | Carlus Groves (Sr.) | 25.95 | 94 |
| 22. | Matt Bradley (Sr.) | 25.68 | 22 |
| 23. | Brandon Heath (So.) | 25.52 | 05 |
| 24. | Jason Richey (Jr.) | 25.48 | 97 |
| 25. | Brandon Heath (Jr.) | 25.21 | 06 |
| 26. | Steve Copp (Jr.) | 25.11 | 75 |
| | | | |
| | Marthan Managh (Cu) | 15.04 | 22 |

| Victori | | 140 | v |
|---------|-----------------------|------|------|
| DI | Name (Class) | Wins | Yr. |
| 1 | Brian Carlwell (Sr.) | 34 | |
| | D.J. Gay (Sr.) | 34 | 11 |
| | James Rahon (So.) | 34 | 11 |
| | Malcolm Thomas (Sr.) | 34 | 11 |
| 5. | Kawhi Leonard (So.) | 33 | 11 |
| | Billy White (Sr.) | 33 | 11 |
| 7 | Matt Shrigley (Fr.) | 31 | 14 |
| | Skylar Spencer (So.) | 31 | 14 |
| | Xavier Thames (Sr.) | 31 | 14 |
| | Chase Tapley (So.) | 31 | - 11 |
| 11 | Josh Davis (Sr.) | 30 | 14 |
| | JJ O'Brien (So.) | 30 | 14 |
| | Winston Shepard (So.) | 30 | 14 |
| | KJ Feagin (Sr.) | 30 | 20 |
| | Malachi Flynn (Jr.) | 30 | 20 |
| | Matt Mitchell (Jr.) | 30 | 20 |
| | Jordan Schakel (Jr.) | 30 | 20 |
| | Yanni Wetzell (Sr.) | 30 | 20 |
| 19. | Dwayne Polee II (Jr.) | 29 | 14 |
| | Ageel Quinn (Jr.) | 29 | 14 |
| 21. | Dakarai Allen (Jr.) | 28 | 16 |
| | Angelo Chol (Sr.) | 28 | 16 |
| | Zylan Cheatham (Fr.) | 28 | 16 |
| | Trey Kell (So.) | 28 | 16 |
| | Malik Pope (So.) | 28 | 16 |
| | Skylar Spencer (Sr.) | 28 | 16 |
| | Tim Shelton (Jr.) | 28 | 11 |
| | Jeremy Hemsley (Fr.) | 27 | 16 |
| | Winston Shepard (Sr.) | 27 | 16 |
| | JJ O'Brien (Sr.) | 27 | 16 |
| | Winston Shepard (Jr.) | 27 | 16 |
| | Skylar Spencer (Jr.) | 27 | 16 |

Individual Career Records

| Po | ints | | | | |
|-----|------|------------------|-------------|-----|--------|
| Rk | DI | Name | Years | GP | Points |
| 1. | 1. | Brandon Heath | 04-05-06-07 | 125 | 2,189 |
| 2. | 2. | Michael Cage | 81-82-83-84 | 112 | 1,846 |
| 3. | 3. | Anthony Watson | 83-84-85-86 | 110 | 1,735 |
| 4. | 4. | Chase Tapley | 10-11-12-13 | 134 | 1,526 |
| 5. | - | Tony Pinkins | 55-56-57 | 82 | 1,475 |
| 6. | 5. | Matt Mitchell | 18-19-20-21 | 124 | 1,471 |
| 7. | 6. | Trey Kell | 15-16-17-18 | 134 | 1,403 |
| 8. | 7. | Winston Shepard | 13-14-15-16 | 139 | 1,401 |
| 9. | 8. | Jeremy Hemsley | 16-17-18-19 | 134 | 1,392 |
| 10. | - | Bob Brady | 52-53-54 | 74 | 1,389 |
| 11. | 9. | Steve Copp | 73-74-75-76 | 93 | 1,307 |
| 12. | 10. | Billy White | 08-09-10-11 | 134 | 1,294 |
| 13. | - | Al Skalecky | 66-67-68 | 82 | 1,271 |
| 14. | 11. | Tony Ross | 87-88-89 | 85 | 1,259 |
| 15. | 12. | Xavier Thames | 12-13-14 | 97 | 1,232 |
| 16. | 13. | Kyle Spain | 06-07-08-09 | 115 | 1,230 |
| 17. | 14. | Chad Nelson | 94-95-96-97 | 112 | 1,225 |
| 18. | 15. | Marcus Slaughter | 04-05-06 | 87 | 1,211 |
| 19. | 16. | Lorrenzo Wade | 07-08-09 | 92 | 1,200 |
| 20. | 17. | Will Connelly | 75-76-77 | 82 | 1,188 |
| | - | Von Jacobsen | 69-70-71 | 78 | 1,188 |
| 22. | 18. | Jamaal Franklin | 11-12-13 | 87 | 1,181 |
| 23. | 19. | D.J. Gay | 08-09-10-11 | 140 | 1,178 |
| 24. | 20. | Malik Pope | 15-16-17-18 | 125 | 1,111 |
| 25. | - | Bernie Finlay | 58-59-60 | 73 | 1,110 |
| 26. | 21. | Myron Epps | 99-00-01-02 | 113 | 1,090 |
| 27. | 22. | Eddie Morris | 80-81-82-83 | 105 | 1.089 |
| 28. | - | Danny Newport | 54-55-56 | 76 | 1,048 |
| 29. | - | Milton Phelps | 39-40-41 | 97 | 1,043 |
| 30. | 23. | Jordan Schakel | 18-19-20-21 | 121 | 1,034 |
| | - | Dave Miller | 66-67-68 | 82 | 1,034 |
| 32. | 24. | Leonard Allen | 82-83-84-85 | 116 | 1,019 |
| 33. | 25. | Tony Bland | 02-03 | 63 | 1,012 |
| 34. | 26. | Kim Goetz | 78-79 | 54 | 1,005 |
| 35. | 27. | Randy Holcomb | 01-02 | 61 | 1,002 |
| 36. | 28. | Kawhi Leonard | 10-11 | 70 | 990 |
| | | | | | |

| Sco | orino | Average | | min. 60 | 00 points |
|-----|-------|----------------|-------------|---------|-----------|
| Rk | DI ` | Name | Years | GP | PPG |
| _1. | - | Bob Brady | 52-53-54 | 74 | 18.8 |
| 2. | 1. | Kim Goetz | 78-79 | 54 | 18.6 |
| 3. | - | Tony Pinkins | 55-56-57 | 83 | 18.1 |
| 4. | 2. | Brandon Heath | 04-05-06-07 | 125 | 17.51 |
| 5. | 3. | Jason Richey | 97-98 | 52 | 17.46 |
| 6. | 4. | Michael Cage | 81-82-83-84 | 112 | 16.5 |
| 7. | 5. | Randy Holcomb | 01-02 | 61 | 16.4 |
| 8. | 6. | Tony Bland | 02-03 | 63 | 16.1 |
| 9. | 7. | Anthony Watson | 83-84-85-86 | 110 | 15.8 |
| 10. | - | Al Skalecky | 66-67-68 | 82 | 15.5 |
| 11. | - | Von Jacobsen | 69-70-71 | 77 | 15.4 |
| 12. | 8. | Chris McMurray | 72-73 | 42 | 15.238 |
| 13. | 9. | Steve Malovic | 78-79 | 55 | 15.236 |
| 14. | - | Bernie Finlay | 58-59-60 | 73 | 15.205 |
| 15. | 10. | Mohamed Abukar | 06-07 | 54 | 15.167 |
| 16. | - | Dick Maureau | 61-62 | 49 | 15.1 |
| 17. | 11. | Marty Dow | 90-91 | 52 | 14.9 |
| 18. | 12. | Jimmy Harris | 71-72 | 54 | 14.814 |
| 19. | 13. | Tony Ross | 87-88-89 | 85 | 14.812 |
| 20. | 14. | Zack Jones | 81-82 | 54 | 14.7 |
| 21. | 15. | Will Connelly | 75-76-77 | 82 | 14.5 |
| 22. | - | Bob Lundgren | 67-68 | 45 | 14.3 |
| 23. | 16. | Devin Watson | 18-19 | 67 | 14.18 |
| 24. | 17. | Kawhi Leonard | 10-11 | 70 | 14.14 |
| 25. | 18. | Steve Copp | 73-74-75-76 | 93 | 14.054 |

Nathan Mensah 19-20-21-22 103 713

Rebounds

| Rk | DI | Name | Years | GP | Rebs. |
|----|----|------------------|-------------|-----|-------|
| 1. | 1. | Michael Cage | 81-82-83-84 | 112 | 1,317 |
| 2. | - | Al Skalecky | 66-67-68 | 82 | 1,090 |
| 3. | 2. | Marcus Slaughter | 04-05-06 | 87 | 775 |
| 4. | - | Larry Meek | 63-64-65 | 75 | 764 |
| 5. | 3. | Steve Copp | 73-74-75-76 | 93 | 737 |
| 6. | 4. | Leonard Allen | 82-83-84-85 | 116 | 724 |
| 7. | 5. | Kawhi Leonard | 10-11 | 70 | 716 |
| 8. | 6. | Joel Kramer | 74-76-77-79 | 99 | 711 |

| 9. | 7. | Winston Shepard | 13-14-15-16 | 139 | 708 |
|-----|-----|-----------------|----------------|-----|-----|
| 10. | 8. | Aerick Sanders | 01-02-03-04 | 109 | 686 |
| 11. | 9. | Skylar Spencer | 13-14-15-16 | 144 | 652 |
| 12. | 10. | Nathan Mensah | 19-20-21-22 | 103 | 643 |
| 13. | - | Noel Mickelsen | 54-55-56 | 79 | 642 |
| 14. | 11. | Will Connelly | 75-76-77 | 82 | 641 |
| 15. | 12. | Malik Pope | 15-16-17-18 | 125 | 636 |
| 16. | 13. | Eddy Gordon | 80-81-82-83 | 107 | 631 |
| 17. | 14. | Billy White | 08-09-10-11 | 134 | 614 |
| 18. | 15. | Jamaal Franklin | 11-12-13 | 87 | 605 |
| 19. | - | Tony Pinkins | 55-56-57 | 82 | 604 |
| 20. | 16. | Kyle Spain | 06-07-08-09 | 115 | 596 |
| 21. | 17. | Joe McNaull | 91-92-93 | 86 | 572 |
| 22. | 18. | Matt Mitchell | 18-19-20-21 | 124 | 564 |
| 23. | 19. | Malcolm Thomas | 10-11 | 71 | 561 |
| 24. | 20. | Jalen McDaniels | 18-19 | 67 | 529 |
| 25. | 21. | Marcelo Correa | 97-98-99-00-01 | 112 | 522 |
| | | | | | |

Rebound Average

| | - | ,,,,,,,,,,,,,,,,,,,,,,,,,,,,,,,,,,,,,, | | | |
|-----|-----|----------------------------------------|-------------|-----|--------|
| Rk | DI | Name | Years | GP | RPG |
| 1. | - | Al Skalecky | 66-67-68 | 82 | 13.3 |
| 2. | 1. | Michael Cage | 81-82-83-84 | 112 | 11.8 |
| 3. | 2. | Kawhi Leonard | 10-11 | 70 | 10.2 |
| 4. | 3. | Marcus Slaughter | 04-05-06 | 87 | 8.9 |
| 5. | 4. | Steve Malovic | 78-79 | 55 | 8.8 |
| 6. | 5. | Marty Dow | 90-91 | 52 | 7.98 |
| 7. | 6. | Steve Copp | 73-74-75-76 | 93 | 7.9247 |
| 8. | 7. | Larry Jones | 72-73 | 53 | 7.9245 |
| 9. | 8. | Malcolm Thomas | 10-11 | 71 | 7.90 |
| 10. | 9. | Jalen McDaniels | 18-19 | 67 | 7.896 |
| 11. | 10. | Randy Holcomb | 01-02 | 61 | 7.89 |
| 12. | 11. | Will Connelly | 75-76-77 | 82 | 7.82 |
| 13. | 12. | Joel Kramer | 74-76-77-78 | 99 | 7.2 |
| 14. | 13. | Mitch McMullen | 88-89 | 58 | 7.03 |
| 15. | 14. | Jamaal Franklin | 11-12-13 | 87 | 6.95 |
| 16. | 15. | Leon Carter | 95-96 | 57 | 6.93 |
| 17. | 16. | John Anderson | 73-74 | 52 | 6.8 |
| 18. | 17. | Joe McNaull | 91-92-93 | 86 | 6.7 |
| 19. | 18. | Aerick Sanders | 01-02-03-04 | 109 | 6.294 |
| 20. | 19. | Roy Kruiswyk | 97-98 | 55 | 6.290 |
| | | · | | | |

| Assis | its | sin | ice 1972- | 73 season |
|-------|-----------------|-------------|-----------|-----------|
| Rk | Name | Years | GP | Assists |
| _1 | Tony Gwynn | 78-79-80-81 | 107 | 590 |
| 2. | Richie Williams | 06-07-08-09 | 127 | 479 |
| 3. | Chad Nelson | 94-95-96-97 | 112 | 412 |
| 4. | Brandon Heath | 04-05-06-07 | 125 | 394 |
| _ 5. | Mark Delsman | 74-75-76-77 | 109 | 376 |
| 6. | Anthony Watson | 83-84-85-86 | 110 | 356 |
| 7. | Keith Smith | 82-83 | 53 | 349 |
| 8. | D.J. Gay | 08-09-10-11 | 140 | 344 |
| 9. | Deandre Moore | 01-02-03 | 88 | 339 |
| 10. | Trey Kell | 15-16-17-18 | 134 | 320 |
| 11. | Xavier Thames | 12-13-14 | 97 | 316 |
| 12. | Winston Shepard | 13-14-15-16 | 139 | 315 |
| 13. | Dean Decker | 77-78 | 56 | 307 |
| 14. | Chase Tapley | 10-11-12-13 | 134 | 303 |
| 15. | Jeremy Hemsley | 16-17-18-19 | 134 | 286 |
| 16. | Ray Leary | 74-75-76 | 76 | 279 |
| 17. | Lorrenzo Wade | 07-08-09 | 92 | 275 |
| 18. | Mike Dodd | 76-77-78-79 | 91 | 271 |
| 19. | Devin Watson | 18-19 | 67 | 266 |
| 20. | Creon Dorsey | 85-86 | 59 | 263 |
| | , | | | |
| | Trey Pulliam | 20-21-22 | 86 | 251 |

Assist Average

| | min. 50 games: since 1972-73 season | | | |
|----|-------------------------------------|-------------|-----|------|
| Rk | Name | Years | GP | APG |
| 1. | Keith Smith | 82-83 | 53 | 6.6 |
| 2. | Tony Gwynn | 78-79-80-81 | 107 | 5.51 |
| 3. | Dean Decker | 77-78 | 56 | 5.48 |
| 4. | Creon Dorsey | 85-86 | 59 | 4.5 |
| 5. | Michael Best | 89-90 | 56 | 4.3 |
| 6. | Devin Watson | 18-19 | 67 | 3.97 |
| 7. | Deandre Moore | 01-02-03 | 88 | 3.85 |
| 8. | Richie Williams | 06-07-08-09 | 127 | 3.77 |
| | | | | |

| 9. | Jeff Konek | 85 | 57 | 3.702 |
|----|-------------|-------------|-----|-------|
| 10 | Chad Nelson | 94-95-96-97 | 112 | 3 679 |

Field Goals

| Rk | DI | Name | Years | GP | FG |
|-----|-----|-----------------|-------------|-----|-----|
| 1. | 1. | Brandon Heath | 04-05-06-07 | 125 | 749 |
| 2. | 2. | Anthony Watson | 83-84-85-86 | 110 | 702 |
| 3. | 3. | Michael Cage | 81-82-83-84 | 112 | 679 |
| 4. | 4. | Chase Tapley | 10-11-12-13 | 134 | 573 |
| 5 | 5. | Billy White | 08-09-10-11 | 134 | 529 |
| 6. | 6. | Steve Copp | 73-74-75-76 | 93 | 507 |
| _7. | - | Tony Pinkins | 55-56-57 | 82 | 495 |
| 8. | 7. | Jeremy Hemsley | 16-17-18-19 | 134 | 483 |
| | | Eddie Morris | 80-81-82-83 | 105 | 483 |
| 10. | - | Al Skalecky | 66-67-68 | 82 | 481 |
| 11. | 9. | Will Connelly | 75-76-77 | 82 | 477 |
| 12. | 10. | Matt Mitchell | 18-19-20-21 | 124 | 472 |
| 13. | 11. | Winston Shepard | 13-14-15-16 | 139 | 466 |
| 14. | 12. | Trey Kell | 15-16-17-18 | 134 | 461 |
| | - | Bob Brady | 52-53-54 | 74 | 461 |
| 15. | 13. | Von Jacobsen | 69-70-71 | 78 | 457 |
| 16. | 14. | Lorrenzo Wade | 07-08-09 | 92 | 448 |
| 17. | 15. | Kim Goetz | 78-79 | 54 | 435 |
| 18. | 16. | Malik Pope | 15-16-17-18 | 125 | 421 |
| 19. | 17. | Tony Ross | 87-88-89 | 85 | 413 |
| 20. | 18. | Myron Epps | 99-00-01-02 | 113 | 407 |
| | | | | | |
| | | Nathan Mensah | 19-20-21-22 | 103 | 280 |

Field Goal Attempts

| rielu doui Affellipis | | | | |
|-----------------------|-----------------|-------------|-----|-------|
| Rk | Name " | Years | GP | FGA |
| 1. | Brandon Heath | 04-05-06-07 | 125 | 1,815 |
| 2. | Anthony Watson | 83-84-85-86 | 110 | 1,576 |
| 3. | Chase Tapley | 10-11-12-13 | 134 | 1,247 |
| 4. | Michael Cage | 81-82-83-84 | 112 | 1,238 |
| 5. | Trey Kell | 15-16-17-18 | 134 | 1,212 |
| 6. | Winston Shepard | 13-14-15-16 | 139 | 1,164 |
| 7. | Jeremy Hemsley | 16-17-18-19 | 134 | 1,135 |
| 8. | Steve Copp | 73-74-75-76 | 93 | 1,126 |
| 9. | Eddie Morris | 80-81-82-83 | 105 | 1,098 |
| 10. | Matt Mitchell | 18-19-20-21 | 124 | 1,075 |
| 11. | D.J. Gay | 08-09-10-11 | 140 | 1,046 |
| 12. | Will Connelly | 75-76-77 | 82 | 1,020 |
| 13. | Lorrenzo Wade | 07-08-09 | 92 | 977 |
| 14. | Xavier Thames | 12-13-14 | 97 | 949 |
| 15. | Tony Ross | 87-88-89 | 85 | 933 |
| 16. | Kyle Spain | 06-07-08-09 | 115 | 912 |
| 17. | Malik Pope | 15-16-17-18 | 125 | 910 |
| 18. | Billy White | 08-09-10-11 | 134 | 881 |
| 19. | Jamaal Franklin | 11-12-13 | 87 | 857 |
| 20. | Kim Goetz | 78-79 | 54 | 852 |
| | | | | |
| | Nathan Mensah | 19-20-21-22 | 103 | 518 |

| Fie | ld | Goal Percen | tage min | ı. 500 care | er attempts |
|-----|-----|--------------------|----------------|-------------|-------------|
| Rk | DI | | Years | FG/FGA | FG% |
| 1. | 1. | Billy White | 08-09-10-11 | 529/881 | 60.0 |
| 2. | 2. | Leonard Allen | 82-83-84-85 | 396/692 | 57.2 |
| 3. | 3. | Mitch McMullen | 88-89 | 296/527 | 56.2 |
| 4. | 4. | Marty Dow | 90-91 | 309/557 | 55.5 |
| 5. | 5. | Steve Malovic | 78-79 | 337/609 | 55.3 |
| 6. | _ | Danny Newport | 54-55-56 | 379/686 | 55.2 |
| _7 | 6. | Michael Cage | 81-82-83-84 | 679/1,238 | 54.8 |
| 8. | 7. | Nathan Mensah | 19-20-21-22 | 280/518 | 54.1 |
| 9. | 8. | Aerick Sanders | 01-02-03-04 | 334/619 | 54.0 |
| 10. | 9. | Malcolm Thomas | 10-11 | 298/553 | 53.9 |
| 11. | 10. | Mike Mackell | 02-03 | 291/543 | 53.6 |
| 12. | 11. | Joe McNaull | 91-92-93 | 333/627 | 53.1 |
| 13. | 12. | Joel Kramer | 74-76-77-78 | 406/779 | 52.1 |
| 14. | 13. | Mike Dodd | 76-77-78-79 | 392/758 | 51.7 |
| 15. | 14. | Kim Goetz | 78-79 | 435/852 | 51.1 |
| 16. | 15. | Myron Epps | 99-00-01-02 | 407/803 | 50.7 |
| 17. | 16. | Jalen McDaniels | 18-19 | 338/670 | 50.4 |
| 18. | 17. | Marcelo Correa | 97-98-99-00-01 | 273/546 | 50.0 |
| 19. | 18. | Jimmy Wilkins | 71-72 | 253/517 | 48.9 |
| 20. | 19. | Zach Jones | 81-82 | 323/668 | 48.4 |
| 21. | 20. | | 13-14-15 | 361/751 | 48.1 |
| 22. | 21. | Mohamed Abukar | 06-07 | 303/634 | 47.8 |

Individual Career Records

| 3FG | | in existence since '86-87 | | |
|-----|-----------------|---------------------------|-----|-----|
| Rk | Name | Years | GP | 3FG |
| 1. | Brandon Heath | 04-05-06-07 | 125 | 281 |
| 2. | Tony Ross | 87-88-89 | 85 | 270 |
| 3. | Jordan Schakel | 18-19-20-21 | 121 | 225 |
| 4. | Chase Tapley | 10-11-12-13 | 134 | 223 |
| 5. | D.J. Gay | 08-09-10-11 | 140 | 219 |
| 6. | Matt Mitchell | 18-19-20-21 | 124 | 166 |
| 7. | John Sharper | 03-04-05-06 | 119 | 166 |
| 8. | Jeremy Hemsley | 16-17-18-19 | 134 | 153 |
| 9. | Trey Kell | 15-16-17-18 | 134 | 150 |
| 10. | Devin Watson | 18-19 | 67 | 138 |
| | Matt Shrigley | 14-15-16-17 | 113 | 138 |
| 12. | Jason Richey | 97-98 | 52 | 136 |
| 13. | Kyle Spain | 06-07-08-09 | 115 | 130 |
| 14. | James Rahon | 11-12-13 | 100 | 129 |
| 15. | Chad Nelson | 94-95-96-97 | 112 | 122 |
| 16. | Xavier Thames | 12-13-14 | 97 | 114 |
| 17. | Richie Williams | 06-07-08-09 | 127 | 112 |
| 18. | Michael Best | 89-90 | 56 | 107 |
| 19. | Al Faux | 01-02 | 57 | 106 |
| 20. | Jamaal Franklin | 11-12-13 | 87 | 100 |
| | | | | |
| | Adam Seiko | 19-20-21-22 | 113 | 94 |

| 14. | James Rahon | 11-12-13 | 100 | 129 |
|-----|-----------------|-------------|-----|-----|
| 15. | Chad Nelson | 94-95-96-97 | 112 | 122 |
| 16. | Xavier Thames | 12-13-14 | 97 | 114 |
| 17. | Richie Williams | 06-07-08-09 | 127 | 112 |
| 18. | Michael Best | 89-90 | 56 | 107 |
| 19. | Al Faux | 01-02 | 57 | 106 |
| 20. | Jamaal Franklin | 11-12-13 | 87 | 100 |
| | | | | |
| | Adam Seiko | 19-20-21-22 | 113 | 94 |
| | | | | |
| | | | | |

3FGA in existence since '86-87

| Rk | Name | Years | GP | 3FGA |
|-----|------------------|-------------|-----|------|
| 1. | Brandon Heath | 04-05-06-07 | 125 | 798 |
| 2. | D.J. Gay | 08-09-10-11 | 140 | 607 |
| 3. | Tony Ross | 87-88-89 | 85 | 589 |
| 4. | Chase Tapley | 10-11-12-13 | 134 | 565 |
| 5. | Jordan Schakel | 18-19-20-21 | 121 | 527 |
| 6. | Trey Kell | 15-16-17-18 | 134 | 485 |
| 7. | Matt Mitchell | 18-19-20-21 | 124 | 469 |
| 8. | Jeremy Hemsley | 16-17-18-19 | 134 | 443 |
| 9. | Matt Shrigley | 14-15-16-17 | 113 | 420 |
| 10. | John Sharper | 03-04-05-06 | 119 | 412 |
| 11. | Jason Richey | 97-98 | 52 | 381 |
| 12. | James Rahon | 11-12-13 | 100 | 368 |
| 13. | Devin Watson | 18-19 | 67 | 359 |
| 14. | Chad Nelson | 94-95-96-97 | 112 | 337 |
| 15. | Kyle Spain | 06-07-08-09 | 115 | 332 |
| 16. | Jamaal Franklin | 11-12-13 | 87 | 328 |
| 17. | Xavier Thames | 12-13-14 | 97 | 320 |
| 18. | Richie Williams | 06-07-08-09 | 127 | 303 |
| 19. | Michael Best | 89-90 | 56 | 292 |
| 20. | David Abramowitz | 99-00-01 | 79 | 284 |
| | | | | |
| | Adam Seiko | 19-20-21-22 | 113 | 248 |

| | Percentage | min. 40 career | | |
|-----|-----------------|----------------|---------|-------|
| Rk | Name | Years 3 | FG/3FGA | 3FG% |
| 1. | Tony Ross | 87-88-89 | 270/589 | 45.84 |
| 2. | Jordan Schakel | 18-19-20-21 | 225/527 | 42.69 |
| 3. | Matt Bradley | 22 | 53/127 | 41.73 |
| 4. | Al Faux | 01-02 | 106/256 | 41.41 |
| 5. | John Sharper | 03-04-05-06 | 166/412 | 40.29 |
| 6. | Terrell Gomez | 21 | 51/127 | 40.15 |
| 7. | Steve Sir | 03-04 | 47/118 | 39.83 |
| 8. | Chase Tapley | 10-11-12-13 | 223/565 | 39.47 |
| 9. | Kyle Spain | 06-07-08-09 | 130/332 | 39.16 |
| 10. | Devin Watson | 18-19 | 138/359 | 38.44 |
| 11. | KJ Feagin | 20 | 58/151 | 38.41 |
| 12. | Malik Pope | 15-16-17-18 | 92/241 | 38.17 |
| 13. | Adam Seiko | 19-20-21-22 | 94/248 | 37.90 |
| 14. | Malachi Flynn | 20 | 76/204 | 37.25 |
| 15. | Richie Williams | 06-07-08-09 | 112/303 | 36.96 |
| 16. | Michael Best | 89-90 | 107/292 | 36.64 |
| 17. | Tony Clark | 92-93 | 52/142 | 36.62 |
| 18. | Chad Nelson | 94-95-96-97 | 122/337 | 36.20 |
| 19. | D.J. Gay | 08-09-10-11 | 219/607 | 36.08 |
| 20. | Ageel Quinn | 14-15 | 82/228 | 35.96 |
| 21. | Jason Richev | 97-98 | 136/381 | 35.70 |

Free Throws Rk DI Name 1. 1. Michael Cage **Years** 81-82-83-84

| _ 2. | - | Tony Pinkins | 55-56-57 | 82 | 485 |
|------|-----|------------------|----------------|-----|-----|
| 3. | - | Bob Brady | 52-53-54 | 74 | 467 |
| 4. | 2. | Winston Shepard | 13-14-15-16 | 139 | 428 |
| | | Chad Nelson | 94-95-96-97 | 112 | 415 |
| 6. | 4. | Brandon Heath | 04-05-06-07 | 125 | 410 |
| 7. | 5. | Marcus Slaughter | 04-05-06 | 87 | 388 |
| 8. | 6. | Xavier Thames | 12-13-14 | 97 | 372 |
| 9. | 7. | Matt Mitchell | 18-19-20-21 | 124 | 361 |
| 10. | - | Bernie Finlay | 58-59-60 | 73 | 352 |
| 11. | 8. | Jamaal Franklin | 11-12-13 | 87 | 349 |
| 12. | 9. | Kyle Spain | 06-07-08-09 | 115 | 336 |
| 13. | 10. | Trey Kell | 15-16-17-18 | 134 | 331 |
| | | Anthony Watson | 83-84-85-86 | 110 | 331 |
| 15. | - | Al Skalecky | 66-67-68 | 82 | 309 |
| 16. | 12. | Courtie Miller | 90-91-92-93-94 | 101 | 302 |
| 17. | 13. | Steve Copp | 73-74-75-76 | 93 | 293 |
| 18. | - | Danny Newport | 54-55-56 | 76 | 290 |
| 19. | 14. | Myron Epps | 99-00-01-02 | 113 | 274 |
| 20. | 15. | Jeremy Hemsley | 16-17-18-19 | 134 | 273 |
| 21. | 16. | Tony Gwynn | 78-79-80-81 | 107 | 245 |
| 22. | 17. | Lorrenzo Wade | 07-08-09 | 92 | 240 |
| 23. | 18. | Will Connelly | 75-76-77 | 82 | 234 |
| 24. | 19. | Tony Bland | 02-03 | 63 | 233 |
| 25. | 20. | Leonard Allen | 82-83-84-85 | 116 | 227 |
| | | | | | |
| | | Nathan Mensah | 19-20-21-22 | 103 | 152 |
| | | _ | | | |

Free Throw Attempts

| DI | Name | - Years | GP | FTA |
|-----|------------------|----------------|-----|-----|
| 1. | Michael Cage | 81-82-83-84 | 112 | 667 |
| 2. | Winston Shepard | 13-14-15-16 | 139 | 653 |
| 3. | Marcus Slaughter | 04-05-06 | 87 | 530 |
| 4. | Brandon Heath | 04-05-06-07 | 125 | 524 |
| 5. | Chad Nelson | 94-95-96-97 | 112 | 519 |
| 6. | Trey Kell | 15-16-17-18 | 134 | 468 |
| 7. | Myron Epps | 99-00-01-02 | 113 | 466 |
| 8. | Matt Mitchell | 18-19-20-21 | 124 | 449 |
| 9. | Jamaal Franklin | 11-12-12 | 87 | 446 |
| | Anthony Watson | 83-84-85-86 | 110 | 446 |
| 11. | Xavier Thames | 12-13-14 | 97 | 443 |
| 12. | Steve Copp | 73-74-75-76 | 93 | 439 |
| 13. | Kyle Spain | 06-07-08-09 | 115 | 434 |
| 14. | Jeremy Hemsley | 16-17-18-19 | 134 | 406 |
| 15. | Courtie Miller | 90-91-92-93-94 | 101 | 398 |
| 16. | Will Connelly | 75-76-77 | 82 | 376 |
| 17. | Leonard Allen | 82-83-84-85 | 116 | 369 |
| 18. | Mitch McMullen | 88-89 | 58 | 356 |
| 19. | Lorrenzo Wade | 07-08-09 | 92 | 341 |
| 20. | Tony Bland | 02-03 | 63 | 340 |
| | - | | | |
| | Nathan Mensah | 19-20-21-22 | 103 | 246 |

Free Throw Percentage min. 40 career free throws Rk DI Name Years FT/FTA FT%

| KK | וע | Name | tears | ri/ria | F1% |
|------|-----|---------------------|-------------|---------|-------|
| 1. | 1. | Jordan Schakel | 18-19-20-21 | 147/169 | 86.98 |
| 2. | 2. | Malachi Flynn | 20 | 120/140 | 85.71 |
| 3. | 3. | Kim Goetz | 78-79 | 135/158 | 85.44 |
| 4. | - | Mike Spigler | 69-70 | 112/134 | 83.58 |
| 5. | 4. | LaBradford Franklin | 11-12-13 | 45/54 | 83.33 |
| _ 6. | 5. | Xavier Thames | 12-13-14 | 372/449 | 82.85 |
| _7. | 6. | Steve Malovic | 78-79 | 164/199 | 82.41 |
| 8. | 7. | Mohamed Abukar | 06-07 | 186/226 | 82.30 |
| 9. | 8. | Jason Richey | 97-98 | 218/271 | 80.44 |
| 10. | 9. | Matt Mitchell | 18-19-20-21 | 361/449 | 80.40 |
| 11. | 10. | Tony Ross | 87-88-89 | 163/203 | 80.30 |
| 12. | 11. | Chad Nelson | 94-95-96-97 | 415/519 | 79.96 |
| 13. | 12. | Matt Bradley | 22 | 104/131 | 79.39 |
| 14. | 13. | Jamaal Franklin | 11-12-13 | 349/446 | 78.25 |
| 15. | 14. | Brandon Heath | 04-05-06-07 | 410/524 | 78.24 |
| 16. | 15. | Mike Dodd | 76-77-78-79 | 144/185 | 77.84 |
| 17. | - | Bernie Finlay | 58-59-60 | 352/453 | 77.70 |
| 18. | 16. | Kyle Spain | 06-07-08-09 | 336/434 | 77.42 |
| 19. | 17. | Max Montana | 17-18 | 54/70 | 77.14 |
| 20. | 18. | Chris McMurray | 72-73 | 130/169 | 76.92 |
| | | - ' - | | | |
| | | | | | |

| | Adam Seiko | 19-20-21-22 | 54/72 | 75.0 |
|---|------------|-------------|-------|------|
| | | | | |
| | | | | |
| _ | | | | |

| Blocks | | | since 1978-7 | 9 season |
|--------|----------------|-------------|--------------|----------|
| Rk | Name | Years | GP | Blk. |
| 1. | Skylar Spencer | 13-14-15-16 | 144 | 303 |

| 2. | Leonard Allen | 82-83-84-85 | 116 | 214 |
|-----|------------------|----------------|-----|-----|
| 3. | Nathan Mensah | 19-20-21-22 | 103 | 159 |
| 4. | Malcolm Thomas | 10-11 | 71 | 127 |
| 5. | Michael Cage | 81-82-83-84 | 112 | 118 |
| 6. | Joe McNaull | 91-92-93 | 86 | 114 |
| 7. | Malik Pope | 15-16-17-18 | 125 | 113 |
| 8. | Aerick Sanders | 01-02-03-04 | 109 | 105 |
| 9. | Billy White | 08-09-10-11 | 134 | 102 |
| 10. | Marcelo Correa | 97-98-99-00-01 | 112 | 100 |
| 11. | Marcus Slaughter | 04-05-06 | 87 | 78 |
| 12. | Lorrenzo Wade | 07-08-09 | 92 | 72 |
| 13. | Eddy Gordon | 80-81-82-83 | 107 | 71 |
| 14. | Marty Dow | 90-91 | 52 | 68 |
| | Rodney Hawkins | 86-87-88 | 70 | 68 |
| 16. | Dakarai Allen | 14-15-16-17 | 133 | 66 |
| 17. | Leon Carter | 95-96 | 57 | 58 |
| 18. | Marc Carter | 94-95 | 56 | 55 |
| 19. | Chase Tapley | 10-11-12-13 | 134 | 54 |
| 20. | Valentine Izundu | 17 | 30 | 53 |
| | | | | |

| Steals | | s | ince 1978-7 | 9 season |
|--------|-----------------|-------------|-------------|----------|
| Rk | Name | Years | GP | Steals |
| 1. | Richie Williams | 06-07-08-09 | 127 | 246 |
| 2. | Brandon Heath | 04-05-06 | 125 | 217 |
| 3. | Anthony Watson | 83-84-85-86 | 110 | 192 |
| 4. | Chase Tapley | 10-11-12-13 | 134 | 187 |
| 5. | Chad Nelson | 94-95-96-97 | 112 | 175 |
| 6. | Billy White | 08-09-10-11 | 134 | 149 |
| 7. | Tony Gwynn | 78-79-80-81 | 107 | 141 |
| 8. | Kyle Spain | 06-07-08-09 | 115 | 137 |
| 9. | Eddie Morris | 80-81-82-83 | 105 | 131 |
| 10. | Matt Mitchell | 18-19-20-21 | 124 | 129 |
| 11. | Trey Kell | 15-16-17-18 | 134 | 126 |
| | D.J. Gay | 08-09-10-11 | 140 | 126 |
| | Matt Watts | 98-99 | 53 | 126 |
| | Michael Best | 89-90 | 56 | 126 |
| | Michael Cage | 81-82-83-84 | 112 | 126 |
| 16. | Lorrenzo Wade | 07-08-09 | 92 | 125 |
| 17. | Dakarai Allen | 14-15-16-17 | 133 | 121 |
| 18. | Xavier Thames | 12-13-14 | 97 | 120 |
| 19. | Deandre Moore | 01-02-03 | 88 | 114 |
| 20. | Eddy Gordon | 80-81-82-83 | 107 | 111 |
| | | | | |
| | | | | |

Games Played

| _Rk | DI | Name | Years | GP |
|-----|-----|-----------------|----------------|-----|
| _1. | 1. | Skylar Spencer | 13-14-15-16 | 144 |
| 2. | 2. | D.J. Gay | 08-09-10-11 | 140 |
| 3. | 3. | Winston Shepard | 13-14-15-16 | 139 |
| 4. | 4. | Jeremy Hemsley | 16-17-18-19 | 134 |
| | | Trey Kell | 15-16-17-18 | 134 |
| | | Chase Tapley | 10-11-12-13 | 134 |
| | | Billy White | 08-09-10-11 | 134 |
| 8. | 8. | Dakarai Allen | 14-15-16-17 | 133 |
| 9. | 9. | Richie Williams | 06-07-08-09 | 127 |
| 10. | 10. | Malik Pope | 15-16-17-18 | 125 |
| | | Brandon Heath | 04-05-06-07 | 125 |
| 12. | 12. | Matt Mitchell | 18-19-20-21 | 124 |
| 13. | 13. | Matt Thomas | 05-06-07-08-09 | 124 |
| 14. | 14. | Jordan Schakel | 18-19-20-21 | 121 |
| 15. | 15. | John Sharper | 03-04-05-06 | 119 |
| 16. | 16. | Leonard Allen | 82-83-84-85 | 116 |
| 17. | 17. | Kyle Spain | 06-07-08-09 | 115 |
| 18. | 18. | Adam Seiko | 19-20-21-22 | 113 |
| | | Matt Shrigley | 14-15-16-17 | 113 |
| | | Myron Epps | 99-00-01-02 | 113 |
| | | Berry Randle | 93-94-95-96 | 113 |
| | | • | | |
| | | Nathan Mensah | 19-20-21-22 | 103 |

| Games | | Started | | since 1978-79 | |
|-------|----|---------------|-------------|---------------|-----|
| | Rk | Name | Years | GP | GS |
| | 1. | Billy White | 08-09-10-11 | 134 | 124 |
| | 2. | D.J. Gay | 08-09-10-11 | 140 | 120 |
| | | Brandon Heath | 04-05-06-07 | 125 | 120 |
| | 4. | Chase Tapley | 10-11-12-13 | 134 | 114 |
| | 5. | Trev Kell | 15-16-17-18 | 134 | 112 |

Individual Career Records

| | Michael Cage | 81-82-83-84 | 112 | 112 |
|-----|-----------------|----------------|-----|-----|
| 7. | Leonard Allen | 82-83-84-85 | 116 | 110 |
| 8. | Richie Williams | 06-07-08-09 | 127 | 109 |
| 9. | Matt Mitchell | 18-19-20-21 | 124 | 108 |
| 10. | JJ O'Brien | 13-14-15 | 105 | 104 |
| 11. | Chad Nelson | 94-95-96-97 | 112 | 103 |
| 12. | Skylar Spencer | 13-14-15 | 144 | 102 |
| 13. | Winston Shepard | 13-14-15 | 139 | 101 |
| 14. | Jeremy Hemsley | 16-17-18-19 | 134 | 95 |
| | Kyle Spain | 06-07-08-09 | 115 | 95 |
| 16. | Anthony Watson | 83-84-85-86 | 110 | 93 |
| 17. | Xavier Thames | 12-13-14 | 97 | 91 |
| | Marcelo Correa | 97-98-99-00-01 | 112 | 91 |
| 19. | Nathan Mensah | 19-20-21-22 | 103 | 88 |
| 20. | Myron Epps | 99-00-01-02 | 113 | 81 |

| | cutive Gms. | | since 1980-81 | |
|-----|-----------------|-------------|---------------|-----|
| Rk | Name | Years | GP | CGS |
| _1 | Michael Cage | 81-82-83-84 | 112 | 112 |
| 2. | Chad Nelson | 94-95-96-97 | 112 | 103 |
| 3. | Brandon Heath | 04-05-06-07 | 125 | 85 |
| 4. | Skylar Spencer | 13-14-15-16 | 144 | 76 |
| 5. | D.J. Gay | 08-09-10-11 | 140 | 71 |
| 6. | Leonard Allen | 82-83-84-85 | 116 | 70 |
| 7. | Malcolm Thomas | 10-11 | 71 | 68 |
| 8. | Devin Watson | 2018-19 | 67 | 67 |
| 9. | Trey Kell | 15-16-17 | 106 | 66 |
| 10. | Kawhi Leonard | 10-11 | 70 | 64 |
| 11. | Winston Shepard | 13-14-15-16 | 139 | 62 |
| | JJ O'Brien | 13-14-15 | 105 | 62 |
| 13. | Randy Holcomb | 01-02 | 61 | 61 |
| 14. | Matt Mitchell | 18-19 | 67 | 60 |
| | Aerick Sanders | 01-02-03-04 | 109 | 60 |
| 16. | Myron Epps | 99-00-01-02 | 113 | 58 |
| 17. | Chris Walters | 1993-94 | 57 | 57 |
| | Joe McNaull | 91-92-93 | 86 | 57 |
| 19. | Jamaal Franklin | 11-12-13 | 87 | 55 |
| | Kevin Betts | 97-98 | 55 | 55 |
| | Anthony Watson | 83-84-85-86 | 110 | 55 |
| | , | | | |
| | Nathan Mensah | 19-20-21-22 | 103 | 33 |

| Winu | ites Played | sin | since 1978-79 season | | | | | | | | |
|------|-----------------|-------------|----------------------|-------|--|--|--|--|--|--|--|
| Rk | Name | Years | GP | Min. | | | | | | | |
| 1. | Brandon Heath | 04-05-06-07 | 125 | 4,275 | | | | | | | |
| 2. | Michael Cage | 81-82-83-84 | 112 | 4,262 | | | | | | | |
| 3. | D.J. Gay | 08-09-10-11 | 140 | 4,222 | | | | | | | |
| 4. | Chase Tapley | 10-11-12-13 | 134 | 3,813 | | | | | | | |
| 5. | Richie Williams | 06-07-08-09 | 127 | 3,780 | | | | | | | |
| 6. | Chad Nelson | 94-95-96-97 | 103 | 3,692 | | | | | | | |
| 7. | Trey Kell | 15-16-17-18 | 134 | 3,640 | | | | | | | |
| 8. | Jeremy Hemsley | 16-17-18-19 | 134 | 3,632 | | | | | | | |
| 9. | Winston Shepard | 13-14-15-16 | 139 | 3,583 | | | | | | | |
| 10. | Billy White | 08-09-10-11 | 134 | 3,532 | | | | | | | |
| 11. | Matt Mitchell | 18-19-20-21 | 124 | 3,340 | | | | | | | |
| 12. | Anthony Watson | 83-84-85-86 | 110 | 3,330 | | | | | | | |
| 13. | Leonard Allen | 82-83-84-85 | 116 | 3,191 | | | | | | | |
| 14. | Skylar Spencer | 13-14-15-16 | 144 | 3,100 | | | | | | | |
| 15. | JJ O'Brien | 13-14-15 | 105 | 3,077 | | | | | | | |
| 16. | Xavier Thames | 12-13-14 | 97 | 3,035 | | | | | | | |
| 17. | Myron Epps | 99-00-01-02 | 113 | 2,971 | | | | | | | |
| 18. | Kyle Spain | 06-07-08-09 | 115 | 2,948 | | | | | | | |
| 19. | Lorrenzo Wade | 07-08-09 | 92 | 2,911 | | | | | | | |
| 20. | Jordan Schakel | 18-19-20-21 | 121 | 2,771 | | | | | | | |
| | | | | | | | | | | | |
| | Nathan Mensah | 19-20-21-22 | 103 | 2,203 | | | | | | | |
| | Trey Pulliam | 20-21-22 | 87 | 2,113 | | | | | | | |
| | | | | | | | | | | | |

| Effic | iency Points | sin | ce 1978- | 79 season |
|-------|------------------|-------------|----------|-----------|
| Rk | Name | Years | GP | Eff. Pts. |
| 1. | Michael Cage | 81-82-83-84 | 112 | 2,534 |
| 2. | Brandon Heath | 04-05-06-07 | 125 | 1,652 |
| 3. | Billy White | 08-09-10-11 | 134 | 1,635 |
| 4. | Chase Tapley | 10-11-12-13 | 134 | 1,574 |
| 5. | Marcus Slaughter | 04-05-06 | 87 | 1,495 |
| 6. | Matt Mitchell | 18-19-20-21 | 124 | 1,485 |
| 7. | Steve Copp | 73-74-75-76 | 93 | 1,450 |

| 8. | Joel Kramer | 74-76-77-78 | 99 | 1,407 |
|-----|-----------------|-------------|-----|-------|
| 9. | Leonard Allen | 82-83-84-85 | 116 | 1,395 |
| 10. | Chad Nelson | 94-95-96-97 | 112 | 1,351 |
| 11. | Winston Shepard | 13-14-15-16 | 139 | 1,343 |
| 12. | Anthony Watson | 83-84-85-86 | 110 | 1,337 |
| 13. | Kawhi Leonard | 10-11 | 70 | 1,322 |
| 14. | Malik Pope | 15-16-17-18 | 125 | 1,311 |
| 15. | Kyle Spain | 06-07-08 | 115 | 1,308 |
| 16. | Trey Kell | 15-16-17-18 | 134 | 1,302 |
| 17. | Aerick Sanders | 01-02-03-04 | 109 | 1,276 |
| 18. | Jamaal Franklin | 11-12-13 | 87 | 1,282 |
| 19. | Skylar Spencer | 13-14-15-16 | 144 | 1,252 |
| 20. | Lorrenzo Wade | 07-08-09 | 92 | 1,244 |
| 21. | Richie Williams | 06-07-08-09 | 127 | 1,220 |
| | | | | |
| | Nathan Mensah | 19-20-21-22 | 103 | 1,196 |
| | Trev Pulliam | 20-21-22 | 87 | 624 |
| | | | | |

| Effici | ency Avg. | min. 50 games; sin | ce 1978-7 | 9 season |
|---------------|------------------|--------------------|-----------|----------|
| Rk | Name | Years | GP | EPG |
| _1 | Michael Cage | 81-82-83-84 | 112 | 22.63 |
| 2. | Steve Malovic | 78-79 | 55 | 20.67 |
| 3. | Kawhi Leonard | 10-11 | 70 | 18.89 |
| 4. | Marty Dow | 90-91 | 52 | 17.52 |
| 5. | Marcus Slaughter | 04-05-06 | 87 | 17.18 |
| 6. | Jalen McDaniels | 18-19 | 67 | 16.54 |
| 7. | Malcolm Thomas | 10-11 | 71 | 16.24 |
| 8. | Kim Goetz | 78-79 | 54 | 16.09 |
| 9. | Steve Copp | 73-74-75-76 | 93 | 15.59 |
| 10. | Randy Holcomb | 01-02 | 61 | 15.34 |
| 11. | Will Connelly | 75-76-77 | 82 | 14.83 |
| 12. | Jamaal Franklin | 11-12-13 | 87 | 14.74 |
| 13. | Jason Richey | 97-98 | 52 | 14.40 |
| 14. | Joel Kramer | 74-76-77-78 | 99 | 14.21 |
| 15. | Mohamed Abukar | 06-07 | 54 | 14.20 |
| 16. | Leon Carter | 95-96 | 57 | 13.82 |
| 17. | Mitch McMullen | 88-89 | 58 | 13.78 |
| 18. | Lorrenzo Wade | 07-08-09 | 92 | 13.52 |
| 19. | Tony Bland | 02-03 | 63 | 13.27 |
| 20. | Brandon Heath | 04-05-06-07 | 125 | 13.22 |
| | Nathan Moncah | 10-20-21-22 | 103 | 11.61 |

| Point | s-Rebounds- | Assists sin | ce 1972-7 | 3 season |
|-------|------------------|-------------|-----------|----------|
| Rk | Name | Years | GP | PRA |
| 1. | Michael Cage | 81-82-83-84 | 112 | 3,261 |
| 2. | Brandon Heath | 04-05-06-07 | 125 | 3,002 |
| 3. | Anthony Watson | 83-84-85-86 | 110 | 2,453 |
| 4. | Winston Shepard | 13-14-15-16 | 139 | 2,424 |
| 5. | Matt Mitchell | 18-19-20-21 | 124 | 2,259 |
| 6. | Trey Kell | 15-16-17-18 | 134 | 2,241 |
| 7. | Chase Tapley | 10-11-12-13 | 134 | 2,238 |
| 8. | Steve Copp | 73-74-75-76 | 93 | 2,215 |
| 9. | Marcus Slaughter | 04-05-06 | 87 | 2,099 |
| 10. | Billy White | 08-09-10-11 | 134 | 2,069 |
| 11. | Chad Nelson | 94-95-96-97 | 112 | 2,007 |
| 12. | Jeremy Hemsley | 16-17-18-19 | 134 | 2,000 |
| 13. | Kyle Spain | 06-07-08-09 | 115 | 1,959 |
| 14. | Jamaal Franklin | 11-12-13 | 87 | 1,952 |
| 15. | Lorrenzo Wade | 07-08-09 | 92 | 1,918 |
| 16. | Will Connelly | 75-76-77 | 82 | 1,901 |
| 17. | Malik Pope | 15-16-17-18 | 124 | 1,869 |
| 18. | Kawhi Leonard | 10-11 | 70 | 1,862 |
| 19. | Xavier Thames | 12-13-14 | 97 | 1,833 |
| 20. | Joel Kramer | 74-76-77-78 | 99 | 1,822 |
| | | | | • |
| | Nathan Mensah | 19-20-21-22 | 103 | 1,414 |
| | Troy Pulliam | 20-21-22 | 87 | 1 004 |

| Victo | ries | | since | 1975-76 |
|-------|-----------------|-------------|-------|---------|
| Rk | Name | Years | GP | Wins |
| 1. | Skylar Spencer | 13-14-15-16 | 144 | 109 |
| 2. | D.J. Gay | 08-09-10-11 | 140 | 105 |
| 3. | Winston Shepard | 13-14-15-16 | 139 | 104 |
| 4. | Chase Tapley | 10-11-12-13 | 134 | 103 |
| 5. | Billy White | 08-09-10-11 | 134 | 101 |
| 6. | Dakarai Allen | 14-15-16-17 | 133 | 99 |
| 7. | Matt Mitchell | 18-19-20-21 | 124 | 96 |

| 8. | Trey Kell | 15-16-17-18 | 134 | 92 |
|-----|-----------------|----------------|-----|----|
| 9. | Jordan Schakel | 18-19-20-21 | 121 | 90 |
| 10. | Adam Seiko | 19-20-21-22 | 113 | 88 |
| 11. | Jeremy Hemsley | 16-17-18-19 | 134 | 87 |
| 12. | Malik Pope | 15-16-17-18 | 125 | 86 |
| 13. | Matt Shrigley | 14-15-16-17 | 113 | 85 |
| | Tim Shelton | 08-09-10-11-12 | 109 | 85 |
| | Richie Williams | 06-07-08-09 | 127 | 85 |
| 15. | JJ O'Brien | 13-14-15 | 105 | 80 |
| | Kyle Spain | 06-07-08-09 | 115 | 80 |
| 17. | James Rahon | 11-12-13 | 100 | 78 |
| 18. | Leonard Allen | 82-83-84-85 | 116 | 76 |
| 19. | Xavier Thames | 12-13-14 | 97 | 75 |
| | | | | |
| | Trey Pulliam | 20-21-22 | 87 | 73 |
| | | | | |

| Conf | erence Victori | since 1975-76 | | | | | |
|------|-----------------|---------------|-----|------|--|--|--|
| Rk | Name | Years | CGP | Wins | | | |
| 1. | Winston Shepard | 13-14-15-16 | 70 | 55 | | | |
| | Skylar Spencer | 13-14-15-16 | 70 | 55 | | | |
| 3. | Adam Seiko | 19-20-21-22 | 65 | 51 | | | |
| | Dakarai Allen | 14-15-16-17 | 68 | 51 | | | |
| 5. | Matt Mitchell | 18-19-20-21 | 66 | 50 | | | |
| 6. | Matt Shrigley | 14-15-16-17 | 64 | 49 | | | |
| 7. | Trey Kell | 15-16-17-18 | 68 | 48 | | | |
| | Malik Pope | 15-16-17-18 | 67 | 48 | | | |
| 9. | Jordan Schakel | 18-19-20-21 | 63 | 47 | | | |
| 10. | Jeremy Hemsley | 16-17-18-19 | 69 | 45 | | | |
| | D.J. Gay | 08-09-10-11 | 64 | 45 | | | |
| 12. | Trey Pulliam | 20-21-22 | 51 | 43 | | | |
| | Billy White | 08-09-10-11 | 56 | 43 | | | |
| 14. | Chase Tapley | 10-11-12-13 | 59 | 41 | | | |
| 15. | Nathan Mensah | 19-20-21-22 | 54 | 40 | | | |
| | Aguek Arop | 19-20-21-22 | 54 | 40 | | | |
| 17. | JJ O'Brien | 13-14-15 | 51 | 39 | | | |
| | Richie Williams | 06-07-08-09 | 60 | 39 | | | |
| 19. | Kyle Spain | 06-07-08-09 | 51 | 36 | | | |
| | Leonard Allen | 82-83-84-85 | 64 | 36 | | | |

SAN DIEGO STATE SCHEDULE/RESULTS

Record: 21-7 (Home: 14-1, Away: 5-5, Neutral: 2-1) / 2 games lost due to COVID-19 Mountain West: 13-4 (Home: 8-1, Away: 5-3) / 1 games lost due to COVID-19

| Date | SDSU NR | Opponent | SDSU | Dacula | W-L | Record | MW | Sa Scorer | n Diego State High Rebounder | Assists | Attendance |
|---------|------------|------------------------------------|-------|--------|-----|--------|---------------|-----------------------------|----------------------------------------|-------------------------------|------------|
| Nov. 9 | ry/ | UC RIVERSIDE | W | 66-53 | W1 | 1-0 | MINA | Bradley - 23 | Mensah - 10 | Mensah - 2 | 11,729 |
| Nov. 12 | rv/ | at (rv/) Brigham Young | ï | 60-66 | LI | 1-1 | | Mensah - 18 | Mensah - 8 | Pulliam - 4 | 16,470 |
| Nov. 18 | , | ARIZONA STATE | w | 65-63 | W1 | | | Butler - 14 | Mensah - 9 | Pulliam - 4 | 12,414 (c) |
| Nov. 22 | | TEXAS ARLINGTON | W | 68-62 | W2 | 3-1 | | Bradley - 15 | Johnson - 7 | Johnson, Bradley, Butler - 3 | 11,903 |
| Nov. 25 | | #vs. Georgetown | w | 73-56 | W3 | 4-1 | | Bradley - 18 | Bradley - 7 | Pulliam - 8 | 1,402 |
| Nov. 26 | | #vs. (24/25) Southern California | i i | 43-58 | LI | 4-2 | | Pulliam - 11 | Mensah - 7 | Bradley - 2 | 2,890 |
| Nov. 30 | | LONG BEACH STATE | w | 72-47 | W1 | 5-2 | | Pulliam - 16 | Mensah - 11 | Pulliam - 5 | 11,917 |
| Dec. 4 | | at (24/24) Michigan (D) | ï | 58-72 | LI | 5-3 | | Bradley - 22 | Johnson - 7 | Bradley, Pulliam - 2 | 12,523 |
| Dec. 8 | | CAL STATE FULLERTON | w | 66-56 | W1 | 6-3 | | Bradley - 22 | Mensah - 9 | Bradley, Johnson, Pulliam - 3 | 11,823 |
| Dec. 17 | | ^vs. (/rv) Saint Mary's | W | 63-53 | W2 | 7-3 | | Pulliam - 15 | Mensah - 13 | Pulliam - 6 | 1,500 |
| Dec. 22 | | UC SAN DIEGO | w | 78-57 | W3 | 8-3 | | Mensah - 19 | Mensah - 9 | Pulliam - 7 | 10,912 |
| Dec. 28 | | SAN DIEGO CHRISTIAN | •• | | | | ed concerns v | | n men's basketball program | 7 | |
| Jan. 1 | | *at UNLY (D) | W | 62-55 | W4 | 9-3 | 1-0 | Bradley - 17 | Johnson - 11 | Seiko - 3 | 5,082 |
| Jan. 8 | | *(20/19) COLORADO STATE | W | 79-49 | W5 | 10-3 | 2-0 | Bradley - 26 | Arop - 8 | Pulliam - 4 | 10,323 |
| Jan. 15 | rv/ | *at New Mexico | •• | | | | | n the San Diego State men's | | Tomain T | 10,020 |
| Jan. 22 | rv/rv | *(/rv) BOISE STATE (:29.8) | L | 37-42 | L1 | 10-4 | 2-1 | Butler, Mensah - 10 | Mensah - 9 | Butler - 3 | 11,357 |
| Jan. 24 | , | *UNLY | w | 80-55 | W1 | 11-4 | 3-1 | Bradley - 27 | Johnson - 7 | Bradley - 4 | 10,528 |
| Jan. 26 | | *at Utah State | Ľ | 57-75 | LI | 11-5 | 3-2 | Bradley - 19 | Bradley - 6 | Bradley - 5 | 7,312 |
| Jan. 31 | | *NEW MEXICO | w | 72-47 | wi | 12-5 | 4-2 | Bradley, Johnson - 14 | Johnson - 10 | Pulliam - 6 | 10,951 |
| Feb. 4 | | *at (rv/rv) Colorado State (:06.8) | ï. | 57-58 | LI | 12-6 | 4-3 | Bradley - 27 | Arop - 8 | Pulliam - 3 | 8,083 (c) |
| Feb. 6 | | *NEVADA (D) | w | 65-63 | W1 | 13-6 | 5-3 | Bradley - 26 | Bradley - 7 | Bradley, Pulliam - 3 | 10,330 |
| Feb. 9 | | *at San Jose State | W | 72-62 | W2 | 14-6 | 6-3 | Bradlev - 28 | Tomaic - 8 | Butler, Pulliam - 3 | 2,541 |
| Feb. 12 | | *AIR FORCE (D) | W | 76-64 | W3 | 15-6 | 7-3 | Mensah - 14 | Mensah - 6 | Bradley - 5 | 10,784 |
| Feb. 15 | | *UTAH STATE | W | 75-56 | W4 | 16-6 | 8-3 | Bradley - 22 | Mensah - 8 | Bradley - 5 | 10,516 |
| Feb. 19 | | *at Fresno State | W | 61-44 | W5 | 17-6 | 9-3 | Baker-Mazara - 20 | Bradley - 7 | Pulliam - 8 | 7,261 |
| Feb. 22 | rv/rv | *at (rv/rv) Boise State (:01.7) | L | 57-58 | LI | 17-7 | 9-4 | Mensah - 13 | Mensah - 11 | Bradley - 5 | 9,193 |
| Feb. 25 | rv/rv | *SAN JOSE STATE | w | 77-52 | W1 | 18-7 | 10-4 | Baker-Mazara - 16 | Mensah - 13 | Bradley, Johnson - 3 | 12,071 |
| Feb. 28 | rv/rv | *at (/rv) Wyoming | W | 73-66 | W2 | 19-7 | 11-4 | Bradley - 30 | Mensah - 9 | Bradley - 4 | 5,438 |
| March 3 | rv/rv | *Fresno State | W-2ot | | W3 | 20-7 | 12-4 | Bradley - 26 | Bradley - 10 | Pulliam - 4 | 12,414 (c) |
| March 5 | rv/rv | *at Nevada | W | 79-78 | W4 | 21-7 | 13-4 | Bradley - 24 | Bradley, Johnson, Tomaic - 6 | | 8,173 |
| Maidi J | | 5/) F | | | | | | J. Galloj A. | standli somisoni ioman. o | rement I | 0,170 |

March 10 +[6] Fresno State or [11] San Jose State MWQuarterfinal

March 11 +Mountain West Semifinal

March 12 +Mountain West Championship

Caps denotes home game. # - Paycom Wooden Legacy (Anaheim, Calif.). ^ - Footprint Center (Phoenix, Ariz.). * — Mountain West Game. + - Mountain West Men's Basketball Championship (Thomas & Mack Center; Las Vegas, Nevada).

SDSU NR - San Diego State national ranking (Associated Press and USA Today coaches polls at game time). Time to the right of opponent name indicates time remaining on a game-winning shot. D - Indicates game played during the afternoon.

Record/Attendance Summary

| | G | W-L | Total | Average | High |
|----------------|----|------|---------|---------|---------------------------------------------------------------|
| Home | 15 | 14-1 | 169,972 | 11,331 | 12,414 vs. Fresno State (Mar. 3); vs. Arizona State (Nov. 18) |
| Mountain West | 9 | 8-1 | 99,274 | 11,030 | 12,414 vs. Fresno State (Mar. 3) |
| Away | 10 | 5-5 | 82,076 | 8,2077 | 16,470 at Brigham Young (Nov. 12) |
| Mountain West | 8 | 5-3 | 53,083 | 6,635 | 9,193 at Boise State (Feb. 22) |
| <u>Neutral</u> | 3 | 2-1 | 5,792 | 1,931 | 2,890 vs. Southern Califrnia (Nov. 26) |
| Total | 28 | 21-7 | 257,840 | 9,209 | 16,470 at Brigham Young (Nov. 12) |
| Mountain West | 17 | 13-4 | 152.375 | 8.962 | 12.414 vs. Fresno State (Mar. 3): |

Win/Loss Margin

| | 1 | 2 | 3 | 4 | 5 | 6 | 7 | 8 | 9 | 10 | 11 | 12 | 13 | 14 | 15 | 16 | 17 | 18 | 19 | 20 | 21 | 22 | 23 | 25 | 30 | =< | 3 =<5 | =<10 |
|------|---|---|---|---|---|---|---|---|---|----|----|----|----|----|----|----|----|----|----|----|----|----|----|----|----|----|-------|------|
| Win | 2 | 2 | | | | 1 | 2 | | | 3 | | 1 | 1 | | | | 2 | | 1 | 1 | | | 1 | 3 | 1 | | 4 4 | 10 |
| Loss | 2 | | | | 1 | 1 | | | | | | | | 1 | 1 | | | 1 | | | | | | | | | 2 3 | 4 |

SEASON STATISTICS

Record: 21-7 (Home: 14-1, Away: 5-5, Neutral: 2-1) / 2 games lost due to COVID-19

| | | | | | | | TOTAL | | | 3-PTS | | REBOUNDS | | | | | | | | | | | | | | |
|-----|----------------------|----|----|-----|------|-----|-------|------|-----|-------|------|----------|-----|------|-----|-----|-----|------|-----|----|-----|-----|-----|-----|-------|------|
| No. | Player | GP | GS | Min | Avg | FG | FGA | Pct | 3FG | FGA | Pct | FT | FTA | Pct | Off | Def | Tot | Avg | PF | FO | Α | TO | Blk | Stl | Pts | Avg |
| 03 | BRADLEY, Matt | 28 | 28 | 887 | 31.7 | 170 | 375 | .453 | 53 | 127 | .417 | 104 | 131 | .794 | 20 | 127 | 147 | 5.3 | 60 | 0 | 75 | 69 | 6 | 31 | 497 | 17.8 |
| 04 | PULLIAM, Trey | 27 | 27 | 822 | 30.4 | 84 | 217 | .387 | 18 | 55 | .327 | 42 | 60 | .700 | 5 | 65 | 70 | 2.6 | 71 | 0 | 92 | 56 | 3 | 29 | 228 | 8.4 |
| 00 | JOHNSON, Keshad | 28 | 28 | 682 | 24.4 | 83 | 147 | .565 | 6 | 28 | .214 | 45 | 68 | .662 | 38 | 95 | 133 | 4.8 | 38 | 0 | 27 | 35 | 18 | 19 | 217 | 7.8 |
| 31 | MENSAH, Nathan | 28 | 28 | 697 | 24.9 | 83 | 173 | .480 | 1 | 4 | .250 | 39 | 71 | .549 | 63 | 134 | 197 | 7.0 | 75 | 2 | 18 | 37 | 59 | 25 | 206 | 7.4 |
| 20 | BAKER-MAZARA, Chad | 27 | 0 | 337 | 12.5 | 56 | 133 | .421 | 20 | 52 | .385 | 36 | 40 | .900 | 6 | 45 | 51 | 1.9 | 38 | 0 | 17 | 19 | 13 | 19 | 168 | 6.2 |
| 05 | BUTLER, Lamont | 23 | 21 | 594 | 25.8 | 60 | 160 | .375 | 19 | 59 | .322 | 26 | 35 | .743 | 9 | 41 | 50 | 2.2 | 58 | 1 | 48 | 46 | 4 | 43 | 165 | 7.2 |
| 02 | SEIKO, Adam | 25 | 7 | 592 | 23.7 | 43 | 102 | .422 | 33 | 79 | .418 | 8 | 12 | .667 | 5 | 42 | 47 | 1.9 | 25 | 0 | 22 | 21 | 0 | 14 | 127 | 5.1 |
| 23 | TOMAIC, Joshua | 27 | 0 | 339 | 12.6 | 28 | 59 | .475 | 8 | 23 | .348 | 16 | 22 | .727 | 20 | 37 | 57 | 2.1 | 39 | 1 | -11 | 23 | 12 | 6 | 80 | 3.0 |
| 33 | AROP, Aguek | 21 | 0 | 287 | 13.7 | 27 | 59 | .458 | 2 | 7 | .286 | 11 | 24 | .458 | 33 | 38 | 71 | 3.4 | 29 | 0 | -11 | 16 | 6 | 21 | 67 | 3.2 |
| 22 | DIABATE, Tahirou | 22 | 0 | 186 | 8.5 | 18 | 47 | .383 | 0 | 2 | .000 | 12 | 24 | .500 | 19 | 34 | 53 | 2.4 | 37 | 0 | 1 | 9 | 11 | 2 | 48 | 2.2 |
| 10 | DINWIDDIE JR., Keith | 16 | 1 | 179 | 11.2 | 16 | 56 | .286 | 10 | 37 | .270 | 3 | 4 | .750 | 0 | 15 | 15 | 0.9 | 15 | 0 | 7 | 7 | 0 | 4 | 45 | 2.8 |
| 21 | BARNETT, Jared | 8 | 0 | 18 | 2.3 | 2 | 4 | .500 | 0 | 0 | .000 | 0 | 0 | .000 | 1 | 1 | 2 | 0.3 | 0 | 0 | 1 | 1 | 0 | 1 | 4 | 0.5 |
| 14 | ALGER, Cade | 7 | 0 | 15 | 2.1 | 2 | 8 | .250 | 0 | 3 | .000 | 0 | 0 | .000 | 0 | 2 | 2 | 0.3 | 1 | 0 | 0 | 1 | 1 | 2 | 4 | 0.6 |
| 24 | BROUGHTON, Tyler | 5 | 0 | 8 | 1.6 | 0 | 0 | .000 | 0 | 0 | .000 | 0 | 0 | .000 | 3 | 1 | 4 | 0.8 | 0 | 0 | 1 | 1 | 0 | 1 | 0 | 0.0 |
| 42 | BROUGHTON, Triston | 4 | 0 | 7 | 1.8 | 0 | 4 | .000 | 0 | 1 | .000 | 0 | 0 | .000 | 0 | 1 | 1 | 0.3 | 2 | 0 | 1 | 0 | 0 | 0 | 0 | 0.0 |
| | TEAM | | | | | | | | | | | | | | 46 | 43 | 89 | 3.2 | 0 | | | -11 | | | 0 | |
| SAN | DIEGO STATE | 28 | | | | 672 | 1544 | .435 | 170 | 477 | .356 | 342 | 491 | .697 | 268 | 721 | 989 | 35.3 | 488 | 4 | 332 | 352 | 133 | 217 | 1,856 | 66.3 |
| OPP | ONENTS | 28 | | | | 570 | 1504 | .379 | 175 | 572 | .306 | 316 | 460 | .687 | 266 | 659 | 925 | 33.0 | 477 | 9 | 291 | 401 | 89 | 159 | 1,631 | 58.2 |

| SCORE BY PERIODS: | <u>1 s t</u> | 2nd | OT | 20T | <u>Total</u> |
|-------------------|--------------|-----|----|-----|--------------|
| SAN DIEGO STATE | 905 | 940 | 6 | 5 | - 1,856 |
| OPPONENTS | 779 | 842 | 6 | 4 | - 1,631 |

Mountain West: 13-4 (Home: 8-1, Away: 5-3) / 1 games lost due to COVID-19

| | | | | | | TOTAL | | | 3-PTS | | | | | | REBO | UNDS | | | | | | | | | |
|-----|----------------------|-------|-------|------|-----|-------|-------|-----|-------|------|-----|-----|------|-----|------|------|------|-----|----|-----|-----|-----|-----|-------|------|
| No. | Player | GP G | S Min | Avg | FG | FGA | Pct | 3FG | FGA | Pct | FT | FTA | Pct | Off | Def | Tot | Avg | PF | FO | Α | TO | Blk | Stl | Pts | Avg |
| 03 | BRADLEY, Matt | 17 17 | 7 551 | 32.4 | 113 | 240 | .471 | 42 | 87 | .483 | 67 | 84 | .798 | 12 | 85 | 97 | 5.7 | 34 | 0 | 48 | 40 | 4 | 20 | 335 | 19.7 |
| 00 | JOHNSON, Keshad | 17 17 | 7 444 | 26.1 | 55 | 96 | .573 | 5 | 18 | .278 | 32 | 44 | .727 | 26 | 61 | 87 | 5.1 | 19 | 0 | 13 | 22 | 11 | 12 | 147 | 8.6 |
| 20 | BAKER-MAZARA, Chad | 16 (| 0 227 | 14.2 | 43 | 91 | .473 | 16 | 37 | .432 | 24 | 27 | .889 | 5 | 29 | 34 | 2.1 | 28 | 0 | 11 | 15 | 8 | 15 | 126 | 7.9 |
| 31 | MENSAH, Nathan | 17 17 | 7 412 | 24.2 | 47 | 103 | .456 | 0 | 1 | .000 | 21 | 35 | .600 | 36 | 70 | 106 | 6.2 | 50 | 2 | 10 | 16 | 33 | 16 | 115 | 6.8 |
| 04 | PULLIAM, Trey | 16 10 | 6 457 | 28.6 | 41 | 112 | .366 | 8 | 29 | .276 | 21 | 29 | .724 | 3 | 33 | 36 | 2.3 | 39 | 0 | 49 | 33 | 1 | 13 | 111 | 6.9 |
| 05 | BUTLER, Lamont | 16 10 | 6 426 | 26.6 | 38 | 112 | .339 | 11 | 42 | .262 | 10 | 13 | .769 | 9 | 26 | 35 | 2.2 | 40 | 0 | 34 | 30 | 3 | 29 | 97 | 6.1 |
| 02 | SEIKO, Adam | 16 | 1 356 | 22.3 | 24 | 58 | .414 | 18 | 45 | .400 | 6 | 9 | .667 | 2 | 26 | 28 | 1.8 | 18 | 0 | 15 | 18 | 0 | 7 | 72 | 4.5 |
| 23 | TOMAIC, Joshua | 16 (| 0 174 | 10.9 | 19 | 35 | .543 | 4 | 9 | .444 | 10 | 11 | .909 | 11 | 26 | 37 | 2.3 | 27 | 1 | 6 | 15 | 5 | 4 | 52 | 3.3 |
| 33 | AROP, Aguek | 13 (| 0 193 | 14.8 | 16 | 35 | .457 | 0 | 3 | .000 | 9 | 18 | .500 | 20 | 27 | 47 | 3.6 | 18 | 0 | 9 | 9 | 6 | 12 | 41 | 3.2 |
| 22 | DIABATE, Tahirou | 15 (| 0 134 | 8.9 | 12 | 31 | .387 | 0 | 1 | .000 | 9 | 18 | .500 | 14 | 25 | 39 | 2.6 | 30 | 0 | 1 | 7 | 8 | 2 | 33 | 2.2 |
| 10 | DINWIDDIE Jr., Keith | 5 | 1 44 | 8.8 | 2 | 14 | .143 | 2 | 10 | .200 | 1 | 2 | .500 | 0 | 5 | 5 | 1.0 | 3 | 0 | 3 | 0 | 0 | 0 | 7 | 1.4 |
| 21 | BARNETT, Jared | 5 (| 0 12 | 2.4 | 2 | 2 | 1.000 | 0 | 0 | .000 | 0 | 0 | .000 | 1 | 1 | 2 | 0.4 | 0 | 0 | 1 | 1 | 0 | 1 | 4 | 0.8 |
| 14 | ALGER, Cade | 4 (| 0 10 | 2.5 | 2 | 5 | .400 | 0 | 1 | .000 | 0 | 0 | .000 | 0 | 2 | 2 | 0.5 | 0 | 0 | 0 | 0 | 1 | 0 | 4 | 1.0 |
| 24 | BROUGHTON, Tyler | 3 (| 0 5 | 1.7 | 0 | 0 | .000 | 0 | 0 | .000 | 0 | 0 | .000 | 1 | 1 | 2 | 0.7 | 0 | 0 | 1 | 0 | 0 | 1 | 0 | 0.0 |
| 42 | BROUGHTON, Triston | 3 (| 0 5 | 1.7 | 0 | 3 | .000 | 0 | 1 | .000 | 0 | 0 | .000 | 0 | 1_ | 1 | 0.3 | 1 | 0 | 1_ | 0 | 0 | 0 | 0 | 0.0 |
| | TEAM | | | | | | | | | | | | | 21 | 23 | 44 | 2.6 | 0 | | | 8 | | | 0 | |
| SAN | DIEGO STATE | 17 | | | 414 | 937 | .442 | 106 | 284 | .373 | 210 | 290 | .724 | 161 | 441 | 602 | 35.4 | 307 | 3 | 202 | 214 | 80 | 132 | 1,144 | 67.3 |
| OPP | ONENTS | 17 | | | 331 | 886 | .374 | 114 | 361 | .316 | 212 | 295 | .719 | 149 | 393 | 542 | 31.9 | 279 | 4 | 180 | 248 | 54 | 98 | 988 | 58.1 |
| | | | | | | | | | | | | | | | | | | | | | | | | | |

| SCORE BY PERIODS: | <u>1st</u> | 2nd | OT | 20T | <u>Total</u> |
|--------------------------|------------|-----|----|-----|--------------|
| SAN DIEGO STATE | 549 | 584 | 6 | 5 | - 1,144 |
| OPPONENTS | 471 | 507 | 6 | 4 | - 988 |

HOME/AWAY STATISTICS

Home: 14-1

| | | | | | | | TOTAL | | | 3-PTS | | | | | | REBO | UNDS | | | | | | | | | |
|-----|----------------------|----|----|-----|------|------|-------|------|------|-------|------|------|-----|-------|------|------|------|------|------|----|-----|-----|-----|-----|------|------|
| No. | Player | GP | GS | Min | Avg | FG | FGA | Pct | 3FG | FGA | Pct | FT | FTA | Pct | Off | Def | Tot | Avg | PF | FO | Α | TO | Blk | Stl | Pts | Avg |
| 03 | BRADLEY, Matt | 15 | 15 | 474 | 31.6 | 94 | 195 | .482 | 32 | 69 | .464 | 53 | 67 | .791 | 11 | 68 | 79 | 5.3 | 31 | 0 | 43 | 37 | 3 | 17 | 273 | 18.2 |
| 00 | JOHNSON, Keshad | 15 | 15 | 362 | 24.1 | 48 | 79 | .608 | 1 | 9 | .111 | 31 | 41 | .756 | 21 | 48 | 69 | 4.6 | 24 | 0 | 24 | 18 | 11 | 10 | 128 | 8.5 |
| 04 | PULLIAM, Trey | 15 | 15 | 440 | 29.3 | 46 | 112 | .411 | - 11 | 27 | .407 | 24 | 34 | .706 | 1 | 38 | 39 | 2.6 | 37 | 0 | 49 | 31 | 2 | 16 | 127 | 8.5 |
| 31 | MENSAH, Nathan | 15 | 15 | 379 | 25.3 | 47 | 91 | .516 | 1 | 2 | .500 | 17 | 31 | .548 | 31 | 76 | 107 | 7.1 | 35 | 1 | 14 | 24 | 29 | 14 | 112 | 7.5 |
| 05 | BUTLER, Lamont | 13 | 12 | 333 | 25.6 | 32 | 89 | .360 | 9 | 35 | .257 | 22 | 28 | .786 | 4 | 24 | 28 | 2.2 | 30 | 0 | 33 | 29 | 3 | 28 | 95 | 7.3 |
| 20 | BAKER-MAZARA, Chad | 14 | 0 | 188 | 13.4 | 29 | 75 | .387 | 9 | 29 | .310 | 20 | 22 | .909 | 4 | 25 | 29 | 2.1 | 17 | 0 | 13 | 9 | 8 | 14 | 87 | 6.2 |
| 02 | SEIKO, Adam | 13 | 3 | 308 | 23.7 | 23 | 58 | .397 | 18 | 44 | .409 | 5 | 7 | .714 | 3 | 20 | 23 | 1.8 | - 11 | 0 | 12 | 10 | 0 | 7 | 69 | 5.3 |
| 23 | TOMAIC, Joshua | 14 | 0 | 197 | 14.1 | 17 | 35 | .486 | 5 | 14 | .357 | 12 | 17 | .706 | 13 | 19 | 32 | 2.3 | 14 | 0 | 7 | 12 | 9 | 4 | 51 | 3.6 |
| 33 | AROP, Aguek | 10 | 0 | 123 | 12.3 | - 11 | 22 | .500 | 1 | 5 | .200 | 9 | 16 | .563 | 15 | 11 | 26 | 2.6 | 12 | 0 | 9 | 8 | 3 | 7 | 32 | 3.2 |
| 22 | DIABATE, Tahirou | 12 | 0 | 111 | 9.3 | 10 | 24 | .417 | 0 | 1 | .000 | - 11 | 20 | .550 | - 11 | 21 | 32 | 2.7 | 24 | 0 | 0 | 4 | 10 | 1 | 31 | 2.6 |
| 10 | DINWIDDIE JR., Keith | 10 | 0 | 91 | 9.1 | 10 | 27 | .370 | 6 | 19 | .316 | 2 | 2 | 1.000 | 0 | 9 | 9 | 0.9 | 7 | 0 | 3 | 4 | 0 | 2 | 28 | 2.8 |
| 21 | BARNETT, Jared | 6 | 0 | 15 | 2.5 | 2 | 3 | .667 | 0 | 0 | .000 | 0 | 0 | .000 | 1 | 1 | 2 | 0.3 | 0 | 0 | 1 | 0 | 0 | 1 | 4 | 0.7 |
| 14 | ALGER, Cade | 6 | 0 | 14 | 2.3 | 2 | 8 | .250 | 0 | 3 | .000 | 0 | 0 | .000 | 0 | 2 | 2 | 0.3 | 1 | 0 | 0 | 1 | 1 | 1 | 4 | 0.7 |
| 24 | BROUGHTON, Tyler | 5 | 0 | 8 | 1.6 | 0 | 0 | .000 | 0 | 0 | .000 | 0 | 0 | .000 | 3 | 1 | 4 | 0.8 | 0 | 0 | 1 | 1 | 0 | 1 | 0 | 0.0 |
| 42 | BROUGHTON, Triston | 4 | 0 | 7 | 1.8 | 0 | 4 | .000 | 0 | 1 | .000 | 0 | 0 | .000 | 0 | 1 | 1 | 0.3 | 2 | 0 | 1 | 0 | 0 | 0 | 0 | 0.0 |
| | TEAM | | | | | | | | | | | | | | 21 | 24 | 45 | 3.0 | 0 | | | 2 | | | 0 | |
| SAN | DIEGO STATE | 15 | | | | 371 | 822 | .451 | 93 | 258 | .360 | 206 | 285 | .723 | 139 | 388 | 527 | 35.1 | 245 | 1 | 210 | 190 | 79 | 123 | 1041 | 69.4 |
| OPP | ONENTS | 15 | | | | 293 | 792 | .370 | 84 | 298 | .282 | 160 | 222 | .721 | 125 | 331 | 456 | 30.4 | 268 | 5 | 151 | 236 | 42 | 89 | 830 | 55.3 |

| SCORE BY PERIODS: | <u>1 st</u> | 2nd | OT | 20T | <u>Total</u> |
|-------------------|-------------|-----|----|-----|--------------|
| SAN DIEGO STATE | 518 | 512 | 6 | 5 | - 1,041 |
| OPPONENTS | 403 | 417 | 6 | 4 | - 830 |

Away/Neutral: 7-6 (Away: 4-5, Neutral: 3-1)

| | | | | | TOTAL | | | 3-PTS | | | | | | REBO | UNDS | | | | | | | | | |
|-----|----------------------|-------|---------|------|-------|------|-----|-------|------|-----|-----|------|-----|------|------|------|-----|----|-----|------|-----|-----|-----|------|
| No. | Player | GP GS | Min Av | j FG | FGA | Pct | 3FG | FGA | Pct | FT | FTA | Pct | Off | Def | Tot | Avg | PF | FO | Α | TO | Blk | Stl | Pts | Avg |
| 03 | BRADLEY, Matt | 13 13 | 413 31. | 3 76 | 180 | .422 | 21 | 58 | .362 | 51 | 64 | .797 | 9 | 59 | 68 | 5.2 | 29 | 0 | 32 | 32 | 3 | 14 | 224 | 17.2 |
| 04 | PULLIAM, Trey | 12 12 | 382 31. | 38 | 105 | .362 | 7 | 28 | .250 | 18 | 26 | .692 | 4 | 27 | 31 | 2.6 | 34 | 0 | 43 | 25 | 1 | 13 | 101 | 8.4 |
| 31 | MENSAH, Nathan | 13 13 | 318 24. | 36 | 82 | .439 | 0 | 2 | .000 | 22 | 40 | .550 | 32 | 58 | 90 | 6.9 | 40 | 1 | 4 | 13 | 30 | 11 | 94 | 7.2 |
| 00 | JOHNSON, Keshad | 13 13 | 320 24. | 35 | 68 | .515 | 5 | 19 | .263 | 14 | 27 | .519 | 17 | 47 | 64 | 4.9 | 14 | 0 | 3 | 17 | 7 | 9 | 89 | 6.8 |
| 20 | BAKER-MAZARA, Chad | 13 0 | 149 11. | 5 27 | 58 | .466 | 11 | 23 | .478 | 16 | 18 | .889 | 2 | 20 | 22 | 1.7 | 21 | 0 | 4 | 10 | 5 | 5 | 81 | 6.2 |
| 05 | BUTLER, Lamont | 10 9 | 261 26. | 28 | 71 | .394 | 10 | 24 | .417 | 4 | 7 | .571 | 5 | 17 | 22 | 2.2 | 28 | 1 | 15 | 17 | 1 | 15 | 70 | 7.0 |
| 02 | SEIKO, Adam | 12 4 | 284 23. | 7 20 | 44 | .455 | 15 | 35 | .429 | 3 | 5 | .600 | 2 | 22 | 24 | 2.0 | 14 | 0 | 10 | - 11 | 0 | 7 | 58 | 4.8 |
| 33 | AROP, Aguek | 11 0 | 164 14. | 9 16 | 37 | .432 | 1 | 2 | .500 | 2 | 8 | .250 | 18 | 27 | 45 | 4.1 | 17 | 0 | 2 | 8 | 3 | 14 | 35 | 3.2 |
| 23 | TOMAIC, Joshua | 13 0 | 142 10. |) 11 | 24 | .458 | 3 | 9 | .333 | 4 | 5 | .800 | 7 | 18 | 25 | 1.9 | 25 | 1 | 4 | - 11 | 3 | 2 | 29 | 2.2 |
| 10 | DINWIDDIE Jr., Keith | 6 1 | 88 14. | 7 6 | 29 | .207 | 4 | 18 | .222 | 1 | 2 | .500 | 0 | 6 | 6 | 1.0 | 8 | 0 | 4 | 3 | 0 | 2 | 17 | 2.8 |
| 24 | DIABATE, Tahirou | 10 0 | 75 7. | 5 8 | 23 | .348 | 0 | 1 | .000 | 1 | 4 | .250 | 8 | 13 | 21 | 2.1 | 13 | 0 | 1 | 5 | 1 | 1 | 17 | 1.7 |
| 21 | BARNETT, Jared | 2 0 | 3 1. | 5 0 | 1 | .000 | 0 | 0 | .000 | 0 | 0 | .000 | 0 | 0 | 0 | 0.0 | 0 | 0 | 0 | 1 | 0 | 0 | 0 | 0.0 |
| 14 | ALGER, Cade | 1 0 | 1 1. | 0 0 | 0 | .000 | 0 | 0 | .000 | 0 | 0 | .000 | 0 | 0 | 0 | 0.0 | 0 | 0 | 0 | 0 | 0 | 1 | 0 | 0.0 |
| | TEAM | | | | | | | | | | | | 25 | 19 | 44 | 3.4 | 0 | | | 9 | | | 0 | |
| SAN | DIEGO STATE | 13 | | 301 | 722 | .417 | 77 | 219 | .352 | 136 | 206 | .660 | 129 | 333 | 462 | 35.5 | 243 | 3 | 122 | 162 | 54 | 94 | 815 | 62.7 |
| OPP | ONENTS | 13 | | 277 | 712 | .389 | 91 | 274 | .332 | 156 | 238 | .655 | 141 | 328 | 469 | 36.1 | 209 | 4 | 140 | 165 | 47 | 70 | 801 | 61.6 |

| SCORE BY PERIODS: | <u>1 s t</u> | 2nd | <u>Total</u> |
|--------------------------|--------------|-----|--------------|
| SAN DIEGO STATE | 387 | 428 | - 815 |
| OPPONENTS | 376 | 425 | - 801 |

WIN/LOSS STATISTICS

Wins: 21

| | | | | | | TOTAL | | | 3-PTS | | | | | | REBO | UNDS | | | | | | | | | |
|------------|----------------------|------|-------|------|-----|-------|------|-----|-------|------|-----|-----|------|-----|------|------|------|-----|----|-----|-----|-----|-----|------|-------------|
| No. | Player | GP G | S Min | Avg | FG | FGA | Pct | 3FG | FGA | Pct | FT | FTA | Pct | Off | Def | Tot | Avg | PF | FO | Α | TO | Blk | Stl | Pts | Avg |
| 03 | BRADLEY, Matt | 21 2 | 1 677 | 32.2 | 134 | 285 | .470 | 44 | 98 | .449 | 87 | 108 | .806 | 14 | 100 | 114 | 5.4 | 41 | 0 | 56 | 52 | 4 | 25 | 399 | 19.0 |
| 00 | JOHNSON, Keshad | 21 2 | 1 538 | 25.6 | 73 | 114 | .640 | 5 | 18 | .278 | 38 | 54 | .704 | 27 | 74 | 101 | 4.8 | 32 | 0 | 25 | 25 | 17 | 16 | 189 | 9.0 |
| 04 | PULLIAM, Trey | 20 2 | 0 611 | 30.6 | 68 | 163 | .417 | 16 | 41 | .390 | 34 | 48 | .708 | 4 | 47 | 51 | 2.6 | 53 | 0 | 80 | 41 | 3 | 22 | 186 | 9.3 |
| 31 | MENSAH, Nathan | 21 2 | 1 518 | 24.7 | 56 | 126 | .444 | 1 | 3 | .333 | 32 | 53 | .604 | 48 | 98 | 146 | 7.0 | 53 | 1 | 16 | 31 | 47 | 20 | 145 | 6.9 |
| 20 | BAKER-MAZARA, Chad | 21 | 0 272 | 13.0 | 46 | 105 | .438 | 15 | 38 | .395 | 30 | 32 | .938 | 5 | 41 | 46 | 2.2 | 29 | 0 | 15 | 17 | 12 | 16 | 137 | 6.5 |
| 05 | BUTLER, Lamont | 17 1 | 6 425 | 25.0 | 43 | 109 | .394 | 13 | 42 | .310 | 26 | 34 | .765 | 6 | 32 | 38 | 2.2 | 42 | 0 | 38 | 34 | 2 | 36 | 125 | 7.4 |
| 02 | SEIKO, Adam | 19 | 5 442 | 23.3 | 36 | 78 | .462 | 28 | 59 | .475 | 7 | 10 | .700 | 4 | 32 | 36 | 1.9 | 19 | 0 | 18 | 14 | 0 | 10 | 107 | 5.6 |
| 23 | TOMAIC, Joshua | 20 | 0 269 | 13.5 | 24 | 45 | .533 | 7 | 18 | .389 | 16 | 21 | .762 | 16 | 32 | 48 | 2.4 | 32 | 1 | 9 | 16 | 11 | 5 | 71 | 3.6 |
| 33 | AROP, Aguek | 14 | 0 176 | 12.6 | 18 | 40 | .450 | 1 | 5 | .200 | 10 | 20 | .500 | 22 | 22 | 44 | 3.1 | 13 | 0 | 8 | 13 | 5 | 12 | 47 | 3.4 |
| 22 | DIABATE, Tahirou | 16 | 0 144 | 9.0 | 14 | 37 | .378 | 0 | 2 | .000 | 11 | 22 | .500 | 16 | 25 | 41 | 2.6 | 29 | 0 | 0 | 6 | 10 | 1 | 39 | 2.4 |
| 10 | DINWIDDIE JR., Keith | 12 | 1 130 | 10.8 | 12 | 38 | .316 | 7 | 23 | .304 | 3 | 4 | .750 | 0 | - 11 | - 11 | 0.9 | 11 | 0 | 5 | 5 | 0 | 2 | 34 | 2.8 |
| <u>21</u> | BARNETT, Jared | 8 | 0 18 | 2.3 | 2 | 4 | .500 | 0 | 0 | .000 | 0 | 0 | .000 | 1 | 1 | 2 | 0.3 | 0 | 0 | 1 | 1 | 0 | 1 | 4 | 0.5 |
| 14 | ALGER, Cade | 7 | 0 15 | 2.1 | 2 | 8 | .250 | 0 | 3 | .000 | 0 | 0 | .000 | 0 | 2 | 2 | 0.3 | 1 | 0 | 0 | 1 | 1 | 2 | 4 | 0.6 |
| 24 | BROUGHTON, Tyler | 5 | 0 8 | 1.6 | 0 | 0 | .000 | 0 | 0 | .000 | 0 | 0 | .000 | 3 | 1 | 4 | 0.8 | 0 | 0 | 1 | 1 | 0 | 1 | 0 | 0.0 |
| 42 | BROUGHTON, Triston | 4 | 0 7 | 1.8 | 0 | 4 | .000 | 0 | 1 | .000 | 0 | 0 | .000 | 0 | 1 | 1 | 0.3 | 2 | 0 | 1 | 0 | 0 | 0 | 0 | 0.0 |
| | TEAM | | | | | | | | | | | | | 36 | 36 | 72 | 3.4 | 0 | | | 6 | | | 0 | |
| SAN | DIEGO STATE | 21 | | | 528 | 1156 | .457 | 137 | 351 | .390 | 294 | 406 | .724 | 202 | 555 | 757 | 36.0 | 357 | 2 | 273 | 263 | 112 | 169 | 1487 | 70.8 |
| <u>OPP</u> | ONENTS | 21 | | | 418 | 1131 | .370 | 129 | 445 | .290 | 237 | 339 | .699 | 196 | 465 | 661 | 31.5 | 376 | 9 | 213 | 312 | 61 | 119 | 1202 | <u>57.2</u> |

| SCORE BY PERIODS: | <u>l st</u> | 2nd | O T | 20T | <u>Total</u> |
|-------------------|-------------|-----|------------|-----|--------------|
| SAN DIEGO STATE | 734 | 742 | 6 | 5 | - 1,487 |
| OPPONENTS | 582 | 610 | 6 | 4 | - 1,202 |

Loses: 7

| | | | | | | | TOTAL | | | 3-PTS | | | | | | REBO | UNDS | | | | | | | | | |
|-----|----------------------|----|----|-----|------|-----|-------|------|-----|-------|------|----|-----|------|------|------|------|------|-----|----|----|----|-----|-----|-----|-------------|
| No. | Player | GP | GS | Min | Avg | FG | FGA | Pct | 3FG | FGA | Pct | FT | FTA | Pct | Off | Def | Tot | Avg | PF | FO | Α | TO | Blk | Stl | Pts | Avg |
| 03 | BRADLEY, Matt | 7 | 7 | 210 | 30.0 | 36 | 90 | .400 | 9 | 29 | .310 | 17 | 23 | .739 | 6 | 27 | 33 | 4.7 | 19 | 0 | 19 | 17 | 2 | 6 | 98 | 14.0 |
| 31 | MENSAH, Nathan | 7 | 7 | 179 | 25.6 | 27 | 47 | .574 | 0 | 1 | .000 | 7 | 18 | .389 | 15 | 36 | 51 | 7.3 | 22 | 1 | 2 | 6 | 12 | 5 | 61 | 8.7 |
| 04 | PULLIAM, Trey | 7 | 7 | 211 | 30.1 | 16 | 54 | .296 | 2 | 14 | .143 | 8 | 12 | .667 | 1 | 18 | 19 | 2.7 | 18 | 0 | 12 | 15 | 0 | 7 | 42 | 6.0 |
| 05 | BUTLER, Lamont | 6 | 5 | 169 | 28.2 | 17 | 51 | .333 | 6 | 17 | .353 | 0 | 1 | .000 | 3 | 9 | 12 | 2.0 | 16 | 1 | 10 | 12 | 2 | 7 | 40 | 6.7 |
| 20 | BAKER-MAZARA, Chad | 6 | 0 | 65 | 10.8 | 10 | 28 | .357 | 5 | 14 | .357 | 6 | 8 | .750 | 1 | 4 | 5 | 0.8 | 9 | 0 | 2 | 2 | 1 | 3 | 31 | 5.2 |
| 00 | JOHNSON, Keshad | 7 | 7 | 144 | 20.6 | 10 | 33 | .303 | 1 | 10 | .100 | 7 | 14 | .500 | - 11 | 21 | 32 | 4.6 | 6 | 0 | 2 | 10 | 1 | 3 | 28 | 4.0 |
| 02 | SEIKO, Adam | 6 | 2 | 150 | 25.0 | 7 | 24 | .292 | 5 | 20 | .250 | 1 | 2 | .500 | 1 | 10 | - 11 | 1.8 | 6 | 0 | 4 | 7 | 0 | 4 | 20 | 3.3 |
| 33 | AROP, Aguek | 7 | 0 | 111 | 15.9 | 9 | 19 | .474 | 1 | 2 | .500 | 1 | 4 | .250 | 11 | 16 | 27 | 3.9 | 16 | 0 | 3 | 3 | 1 | 9 | 20 | 2.9 |
| 10 | DINWIDDIE Jr., Keith | 4 | 0 | 49 | 12.3 | 4 | 18 | .222 | 3 | 14 | .214 | 0 | 0 | .000 | 0 | 4 | 4 | 1.0 | 4 | 0 | 2 | 2 | 0 | 2 | 11 | 2.8 |
| 23 | TOMAIC, Joshua | 7 | 0 | 70 | 10.0 | 4 | 14 | .286 | 1 | 5 | .200 | 0 | 1 | .000 | 4 | 5 | 9 | 1.3 | 7 | 0 | 2 | 7 | 1 | 1 | 9 | 1.3 |
| 24 | DIABATE, Tahirou | 6 | 0 | 42 | 7.0 | 4 | 10 | .400 | 0 | 0 | .000 | 1 | 2 | .500 | 3 | 9 | 12 | 2.0 | 8 | 0 | 1 | 3 | 1 | 1 | 9 | 1.5 |
| | TEAM | | | | | | | | | | | | | | 10 | 7 | 17 | 2.4 | 0 | | | 5 | | | 0 | |
| SAN | DIEGO STATE | 7 | | | | 144 | 388 | .371 | 33 | 126 | .262 | 48 | 85 | .565 | 66 | 166 | 232 | 33.1 | 131 | 2 | 59 | 89 | 21 | 48 | 369 | 52.7 |
| OPP | ONENTS | 7 | | | | 152 | 373 | .408 | 46 | 127 | .362 | 79 | 121 | .653 | 70 | 194 | 264 | 37.7 | 101 | 0 | 78 | 89 | 28 | 40 | 429 | 61.3 |

| SCORE BY PERIODS: | <u>1 s t</u> | <u>2nd</u> | <u>Total</u> |
|-------------------|--------------|------------|--------------|
| SAN DIEGO STATE | 171 | 198 | - 369 |
| OPPONENTS | 197 | 232 | - 429 |

PAYCOM WOODEN LEGACY

Record: 1-1

| | | | | | | | TOTAL | | | 3-PTS | | | | | UNDS | | | | | | | | | | | |
|-----|--------------------|----|----|-----|------|----|-------|-------|-----|-------|-------|----|-----|------|------|-----|------|------|----|----|-----|----|-----|-----|-----|------|
| No. | Player | GP | GS | Min | Avg | FG | FGA | Pct | 3FG | FGA | Pct | FT | FTA | Pct | Off | Def | Tot | Avg | PF | FO | Α | TO | Blk | Stl | Pts | Avg |
| 05 | BUTLER, Lamont | 2 | 2 | 55 | 27.5 | 10 | 20 | .500 | 4 | 6 | .667 | 1 | 2 | .500 | 0 | 5 | 5 | 2.5 | 5 | 0 | 4 | 1 | 0 | 4 | 25 | 12.5 |
| 03 | BRADLEY, Matt | 2 | 2 | 56 | 28.0 | 8 | 23 | .348 | 1 | 9 | .111 | 4 | 6 | .667 | 0 | 11 | - 11 | 5.5 | 6 | 0 | 5 | 5 | 1 | 0 | 21 | 10.5 |
| 04 | PULLIAM, Trey | 2 | 2 | 69 | 34.5 | 7 | 19 | .368 | 2 | 5 | .400 | 2 | 6 | .333 | 0 | 4 | 4 | 2.0 | 6 | 0 | 9 | 4 | 1 | 4 | 18 | 9.0 |
| 33 | AROP, Aguek | 2 | 0 | 35 | 17.5 | 6 | 10 | .600 | 1 | 1 | 1.000 | 0 | 3 | .000 | 5 | 4 | 9 | 4.5 | 4 | 0 | 0 | 1 | 0 | 3 | 13 | 6.5 |
| 31 | MENSAH, Nathan | 2 | 2 | 50 | 25.0 | 5 | 11 | .455 | 0 | 0 | .000 | 2 | 5 | .400 | 3 | 10 | 13 | 6.5 | 4 | 0 | 0 | 2 | 7 | 2 | 12 | 6.0 |
| 00 | JOHNSON, Keshad | 2 | 2 | 42 | 21.0 | 4 | 7 | .571 | 0 | 1 | .000 | 3 | 6 | .500 | 1 | 6 | 7 | 3.5 | 3 | 0 | 1 | 1 | 0 | 0 | 11 | 5.5 |
| 02 | SEIKO, Adam | 1 | 0 | 10 | 10.0 | 2 | 2 | 1.000 | 1 | 1 | 1.000 | 0 | 0 | .000 | 0 | 2 | 2 | 2.0 | 1 | 0 | 0 | 0 | 0 | 1 | 5 | 5.0 |
| 22 | DIABATE, Tahirou | 2 | 0 | 13 | 6.5 | 4 | 7 | .571 | 0 | 0 | .000 | 0 | 0 | .000 | 2 | 2 | 4 | 2.0 | 3 | 0 | 0 | 2 | 0 | 0 | 8 | 4.0 |
| 10 | DINWIDDIE, Keith | 2 | 0 | 38 | 19.0 | 1 | 8 | .125 | 1 | 5 | .200 | 0 | 0 | .000 | 0 | 0 | 0 | 0.0 | 4 | 0 | 1 | 2 | 0 | 0 | 3 | 1.5 |
| 23 | TOMAIC, Joshua | 2 | 0 | 18 | 9.0 | 0 | 6 | .000 | 0 | 4 | .000 | 0 | 0 | .000 | 0 | 1 | 1 | 0.5 | 1 | 0 | - 1 | 0 | 1 | 0 | 0 | 0.0 |
| 21 | BARNETT, Jared | 1 | 0 | 1 | 1.0 | 0 | 1 | .000 | 0 | 0 | .000 | 0 | 0 | .000 | 0 | 0 | 0 | 0.0 | 0 | 0 | 0 | 0 | 0 | 0 | 0 | 0.0 |
| 14 | ALGER, Cade | 1 | 0 | 1 | 1.0 | 0 | 0 | .000 | 0 | 0 | .000 | 0 | 0 | .000 | 0 | 0 | 0 | 0.0 | 0 | 0 | 0 | 0 | 0 | 1 | 0 | 0.0 |
| 20 | BAKER-MAZARA, Chad | 2 | 0 | 12 | 6.0 | 0 | 2 | .000 | 0 | 1 | .000 | 0 | 0 | .000 | 0 | 1 | 1 | 0.5 | 1 | 0 | 0 | 0 | 0 | 0 | 0 | 0.0 |
| | TEAM | | | | | | | | | | | | | | 10 | 5 | 15 | 7.5 | 0 | | | 0 | | | 0 | |
| SAN | DIEGO STATE | 2 | | | | 47 | 116 | .405 | 10 | 33 | .303 | 12 | 28 | .429 | 21 | 51 | 72 | 36.0 | 38 | 0 | 21 | 18 | 10 | 15 | 116 | 58.0 |
| OPP | ONENTS | 2 | | | | 44 | 114 | .386 | 8 | 34 | .235 | 18 | 36 | .500 | 27 | 60 | 87 | 43.5 | 37 | 2 | 16 | 23 | 13 | 9 | 114 | 57.0 |

 SCORE BY PERIODS:
 1st
 2nd
 Total

 SAN DIEGO STATE
 55
 61
 - 116

 OPPONENTS
 54
 60
 - 114

JERRY COLANGELO CLASSIC

Record: 1-0 (Neutral: 1-0)

| | | | | | | | TOTAL | | | 3-PTS | | | | | | REBO | UNDS | | | | | | | | | |
|-----|----------------------|----|----|-----|------|----|-------|-------|-----|-------|-------|----|-----|-------|------|------|------|------|----|----|----|----|-----|-----|-----|------|
| No. | Player | GP | GS | Min | Avg | FG | FGA | Pct | 3FG | FGA | Pct | FT | FTA | Pct | Off | Def | Tot | Avg | PF | FO | Α | TO | Blk | Stl | Pts | Avg |
| 04 | PULLIAM, Trey | 1 | 1 | 36 | 36.0 | 6 | - 11 | .545 | 1 | 1 | 1.000 | 2 | 2 | 1.000 | 0 | 1 | 1 | 1.0 | 3 | 0 | 6 | 4 | 0 | 1 | 15 | 15.0 |
| 03 | BRADLEY, Matt | 1 | 1 | 36 | 36.0 | 5 | 14 | .357 | 0 | 3 | .000 | 4 | 4 | 1.000 | 1 | 1 | 2 | 2.0 | 1 | 0 | 2 | 3 | 0 | 2 | 14 | 14.0 |
| 02 | SEIKO, Adam | 1 | 1 | 32 | 32.0 | 4 | 4 | 1.000 | 4 | 4 | 1.000 | 0 | 1 | .000 | 0 | 2 | 2 | 2.0 | 2 | 0 | 1 | 1 | 0 | 0 | 12 | 12.0 |
| 00 | JOHNSON, Keshad | 1 | 1 | 30 | 30.0 | 2 | 3 | .667 | 0 | 0 | .000 | 2 | 3 | .667 | 0 | 2 | 2 | 2.0 | 0 | 0 | 0 | 1 | 0 | 2 | 6 | 6.0 |
| 31 | MENSAH, Nathan | 1 | 1 | 29 | 29.0 | 2 | 10 | .200 | 0 | 0 | .000 | 1 | 2 | .500 | 5 | 8 | 13 | 13.0 | 3 | 0 | 0 | 2 | 3 | 2 | 5 | 5.0 |
| 23 | TOMAIC, Joshua | 1 | 0 | 8 | 8.0 | 1 | 1 | 1.000 | 1 | 1 | 1.000 | 0 | 0 | .000 | 0 | 0 | 0 | 0.0 | 3 | 0 | 0 | 1 | 0 | 1 | 3 | 3.0 |
| 33 | AROP, Aguek | 1 | 0 | 12 | 12.0 | 1 | 5 | .200 | 0 | 0 | .000 | 1 | 2 | .500 | 3 | 2 | 5 | 5.0 | 1 | 0 | 1 | 2 | 0 | 2 | 3 | 3.0 |
| 20 | BAKER-MAZARA, Chad | 1 | 0 | 8 | 8.0 | 1 | 2 | .500 | 1 | 1 | 1.000 | 0 | 0 | .000 | 0 | 1 | 1 | 1.0 | 2 | 0 | 0 | 0 | 0 | 0 | 3 | 3.0 |
| 10 | DINWIDDIE Jr., Keith | 1 | 0 | 9 | 9.0 | 1 | 4 | .250 | 0 | 0 | .000 | 0 | 0 | .000 | 0 | 2 | 2 | 2.0 | 1 | 0 | 0 | 0 | 0 | 0 | 2 | 2.0 |
| | TEAM | | | | | | | | | | | | | | 2 | 5 | 7 | 7.0 | 0 | | | 0 | | | 0 | |
| SAN | DIEGO STATE | 1 | | | | 23 | 54 | .426 | 7 | 10 | .700 | 10 | 14 | .714 | - 11 | 24 | 35 | 35.0 | 16 | 0 | 10 | 14 | 3 | 10 | 63 | 63.0 |
| OPP | ONENTS | 1 | | | | 19 | 52 | .365 | 5 | 20 | .250 | 10 | 14 | .714 | 10 | 23 | 33 | 33.0 | 17 | 0 | 6 | 14 | 3 | 7 | 53 | 53.0 |

 SCORE BY PERIODS:
 1st
 2nd
 Total

 SAN DIEGO STATE
 26
 37
 -63

 OPPONENTS
 25
 28
 -53

TEAM GAME-BY-GAME

| | Site/Date | FG-FGA | Pct | 3P-3PA | Pct | FT-FTA | Pct | Off-Def | Tot | PF | AT | TO | ST | BS | 1st-2nd | Pts |
|---------------------------------|-----------|--------|------|--------|------|--------|------|---------|-----|----|----|----|----|----|---------|-----|
| at SDSU | H | 23-49 | .469 | 2-11 | .182 | 18-29 | .621 | 7-27 | 34 | 14 | 7 | 12 | 8 | 4 | 40-26 | 66 |
| UC Riverside | 11/25 | 20-51 | .392 | 6-22 | .273 | 7-9 | .778 | 3-23 | 26 | 21 | 12 | 15 | | 6 | 30-23 | 53 |
| (rv/) SDSU | A | 26-61 | .393 | 3-22 | .136 | 9-19 | .474 | 13-25 | 38 | 23 | 9 | 11 | 6 | 1 | 30-30 | 60 |
| at (rv/) Brigham Young | 11/12 | 22-57 | .386 | 4-18 | .222 | 18-23 | .783 | 13-29 | 42 | 18 | 12 | 11 | 1 | 4 | 32-34 | 66 |
| at SDSU | H | 20-51 | .392 | 6-21 | .286 | 19-28 | .679 | 10-27 | 37 | 17 | 11 | 11 | 8 | 3 | 28-37 | 65 |
| Arizona State | 11/18 | 22-59 | .373 | 6-28 | .214 | 13-18 | .722 | 9-22 | 31 | 20 | 13 | 11 | | 4 | 30-33 | 63 |
| at SDSU | H | 16-46 | .348 | 6-15 | .400 | 30-34 | .882 | 11-23 | 34 | 18 | 13 | 17 | 4 | 5 | 31-37 | 68 |
| UT Arlington | 11/20 | 25-65 | .385 | 5-14 | .357 | 7-13 | .538 | 17-17 | 34 | 26 | 10 | 13 | 6 | 5 | 28-34 | 62 |
| SDSU | N | 29-60 | .483 | 7-16 | .438 | 8-17 | .471 | 11-28 | 39 | 17 | 14 | 12 | 10 | 7 | 40-33 | 73 |
| vs. Georgetown | 11/25 | 20-57 | .351 | 4-20 | .200 | 11-18 | .667 | 12-26 | 38 | 21 | 6 | 15 | 5 | 6 | 32-24 | 56 |
| SDSU | N | 18-56 | .321 | 3-17 | .176 | 4-11 | .364 | 10-23 | 33 | 21 | 7 | 6 | 5 | 3 | 15-28 | 43 |
| vs. (24/25) Southern California | 11/26 | 24-57 | .421 | 4-14 | .286 | 6-18 | .333 | 15-34 | 49 | 16 | 10 | 8 | 4 | 7 | 22-36 | 58 |
| at SDSU | H | 26-60 | .443 | 7-21 | .333 | 13-16 | .831 | 8-30 | 38 | 22 | 15 | 14 | 13 | 8 | 35-37 | 72 |
| Long Beach State | 11/30 | 18-55 | .327 | 0-11 | .000 | 11-22 | .500 | 11-25 | 36 | 15 | 6 | 19 | 4 | 2 | 21-26 | 47 |
| SDSU | A | 22-56 | .393 | 6-23 | .261 | 8-12 | .667 | 9-24 | 33 | 13 | 6 | 16 | 6 | 4 | 34-24 | 58 |
| at (24/24) Michigan | 12/4 | 28-60 | .467 | 11-20 | .550 | 5-11 | .455 | 10-26 | 36 | 14 | 13 | 13 | 9 | 3 | 36-36 | 72 |
| at SDSU | H | 24-53 | .453 | 8-18 | .444 | 10-14 | .714 | 9-24 | 33 | 12 | 15 | 16 | 11 | 5 | 32-34 | 66 |
| Cal State Fullerton | 12/8 | 21-54 | .389 | 7-22 | .318 | 7-10 | .700 | 10-19 | 29 | 19 | 10 | 16 | 8 | 0 | 22-34 | 56 |
| SDSU | N | 23-54 | .426 | 7-10 | .700 | 10-14 | .714 | 11-24 | 35 | 16 | 10 | 14 | 10 | 3 | 26-37 | 63 |
| vs. (/rv) Saint Mary's | 12/17 | 19-52 | .365 | 2-50 | .250 | 10-14 | .714 | 10-23 | 33 | 17 | 6 | 14 | 3 | 3 | 25-28 | 53 |
| at SDSU | H | 33-61 | .541 | 9-19 | .474 | 3-7 | .429 | 8-25 | 33 | 8 | 23 | 9 | 8 | 6 | 45-33 | 78 |
| UC San Diego | 12/22 | 20-51 | .392 | 9-22 | .409 | 8-9 | .889 | 7-22 | 29 | 11 | 13 | 18 | | 1 | 30-27 | 57 |
| SDSU | A | 22-65 | .338 | 3-15 | .200 | 15-24 | .625 | 19-36 | 55 | 18 | 6 | 10 | 7 | 7 | 35-27 | 62 |
| at UNLV | 1/1 | 19-64 | .297 | 7-28 | .250 | 10-16 | .625 | 14-28 | 42 | 21 | 12 | 12 | 4 | 7 | 32-23 | 55 |
| at SDSU | H | 28-58 | .483 | 8-17 | .471 | 15-20 | .750 | 14-24 | 38 | 24 | 14 | 15 | 11 | 8 | 36-43 | 79 |
| (20/19) Colorado State | 1/8 | 12-43 | .279 | 3-20 | .150 | 22-26 | .846 | 7-14 | 21 | 19 | 5 | 17 | 9 | 5 | 32-17 | 49 |
| at (rv/rv) SDSU | H | 16-57 | .281 | 4-19 | .211 | 1-5 | .200 | 9-24 | 33 | 15 | 9 | 12 | 3 | 7 | 23-14 | 37 |
| (/rv) Boise State | 1/22 | 14-45 | .311 | 5-16 | .313 | 9-11 | .818 | 6-33 | 39 | 10 | 5 | 16 | 4 | 5 | 22-20 | 42 |
| at SDSU | H | 31-59 | .525 | 6-17 | .353 | 12-15 | .800 | 9-34 | 43 | 18 | 14 | 15 | 7 | 7 | 42-38 | 80 |
| UNLV | 1/24 | 19-60 | .317 | 7-25 | .280 | 10-18 | .556 | 12-21 | 33 | 17 | 11 | 15 | 3 | 9 | 23-32 | 55 |
| SDSU | A | 23-47 | .489 | 5-15 | .333 | 6-10 | .600 | 0-21 | 21 | 17 | 14 | 15 | 11 | 5 | 31-26 | 57 |
| at Utah State | 1/26 | 27-55 | .491 | 10-24 | .417 | 11-14 | .786 | 9-26 | 35 | 14 | 20 | 15 | 9 | 1 | 32-43 | 75 |
| at SDSU | H | 26-58 | .448 | 9-20 | .450 | 11-14 | .786 | 6-30 | 36 | 15 | 19 | 12 | 8 | 12 | 36-36 | 72 |
| New Mexico | 1/31 | 16-52 | .308 | 7-22 | .318 | 8-10 | .800 | 6-27 | 33 | 16 | 8 | 19 | | 7 | 22-25 | 47 |
| SDSU | A | 19-63 | .302 | 6-19 | .316 | 13-17 | .765 | 18-25 | 43 | 18 | 8 | 17 | 9 | 2 | 18-39 | 57 |
| at (rv/rv) Colorado State | 1/14 | 20-49 | .408 | 5-19 | .263 | 13-18 | .722 | 6-25 | 31 | 16 | 13 | 15 | 5 | 5 | 23-35 | 58 |
| at SDSU | H | 21-52 | .404 | 6-21 | .286 | 17-23 | .739 | 9-19 | 28 | 16 | 11 | 9 | 5 | 6 | 28-37 | 65 |
| Nevada | 2/6 | 23-52 | .442 | 10-19 | .526 | 7-9 | .778 | 10-25 | 35 | 22 | 14 | 16 | 4 | 4 | 28-37 | 65 |
| SDSU | A | 226-57 | .456 | 5-15 | .333 | 15-19 | .789 | 7-27 | 34 | 17 | 9 | 9 | 5 | 8 | 28-44 | 72 |
| at San Jose State | 2/9 | 21-51 | .412 | 9-26 | .346 | 11-18 | .611 | 8-25 | 33 | 13 | 10 | 17 | 1 | 2 | 22-40 | 62 |
| at SDSU | H | 25-40 | .625 | 5-10 | .500 | 21-27 | .778 | 6-23 | 29 | 18 | 17 | 16 | 5 | 5 | 37-39 | 76 |
| Air Force | 2/12 | 24-49 | .490 | 4-18 | .222 | 12-15 | .800 | 4-14 | 18 | 21 | 11 | 11 | 2 | 6 | 33-31 | 65 |
| | | | | | | | | | | | | | | | | |

2021-22 STATISTICS

TEAM GAME-BY-GAME

| Opponent | Site/Date | FG-FGA | Pct | 3P-3PA | Pct | FT-FTA | Pct | Off-Def | Tot | PF | AT | TO | ST | BS | 1st-2nd | Pts |
|------------------------|-----------|--------|------|--------|------|--------|------|---------|-----|----|----|----|----|-----|-----------|-----|
| at SDSU | H | 30-58 | .517 | 7-14 | .500 | 8-11 | .727 | 11-20 | 31 | 14 | 19 | 8 | 8 | 1 3 | 42-33 | 75 |
| Utah State | 2/15 | 21-52 | .404 | 5-18 | .278 | 9-12 | .750 | 11-17 | 28 | 11 | 14 | 15 | 2 | | 34-22 | 56 |
| SDSU | A | 23-48 | .479 | 9-20 | .450 | 6-7 | .857 | 6-20 | 26 | 16 | 14 | 11 | 7 | 4 | 30-31 | 61 |
| at Fresno State | 2/19 | 14-41 | .341 | 6-20 | .300 | 10-17 | .588 | 9-20 | 29 | 12 | 7 | 14 | 2 | 4 | 20-24 | 44 |
| (rv/rv) SDSU | A | 22-48 | .458 | 6-11 | .545 | 7-11 | .636 | 7-24 | 31 | 24 | 6 | 12 | 4 | 3 | 20-37 | 57 |
| at (rv/rv) Boise State | 2/22 | 17-50 | .340 | 7-16 | .438 | 17-26 | .654 | 11-21 | 32 | 14 | 5 | 11 | 8 | | 30-28 | 58 |
| at (rv/rv) SDSU | H | 30-59 | .508 | 5-15 | .333 | 12-15 | .800 | 12-24 | 36 | 14 | 14 | 10 | 13 | 2 | 36-41 | 77 |
| San Jose State | 2/25 | 19-48 | .396 | 2-19 | .105 | 12-14 | .857 | 6-19 | 25 | 16 | 9 | 19 | 5 | | 25-27 | 52 |
| (rv/rv) SDSU | A | 24-58 | .414 | 12-22 | .545 | 13-17 | .765 | 10-30 | 40 | 18 | 10 | 10 | 5 | 6 | 44-29 | 73 |
| at (rv/) Wyoming | 2/28 | 23-58 | .397 | 10-27 | .370 | 10-15 | .667 | 8-25 | 33 | 12 | 14 | 8 | 3 | 5 | 37-29 | 66 |
| at (rv/rv) SDSU | H | 22-61 | .361 | 5-20 | .250 | 16-27 | .593 | 10-34 | 44 | 20 | 9 | 14 | 6 | 5 | 27-27-6-5 | 65 |
| Fresno State | 3/3 | 19-56 | .339 | 8-22 | .364 | 18-26 | .692 | 6-33 | 39 | 25 | 10 | 16 | 8 | 2 | 24-30-6-4 | 64 |
| (rv/rv) SDSU | A | 26-49 | .531 | 5-14 | .357 | 22-28 | .786 | 8-26 | 34 | 25 | 9 | 19 | 5 | 5 | 36-43 | 79 |
| at (rv/) Nevada | 3/5 | 23-61 | .377 | 9-22 | .409 | 23-30 | .767 | 16-20 | 36 | 22 | 12 | 12 | 7 | 2 | 33-45 | 78 |

INDIVIDUAL GAME-BY-GAME (POINTS/REBOUNDS/ASSISTS)

| 0 | 0 Keshad | 2 Adam | 3 Matt | 4 Trey | 5 Lamont | 10 Keith | 14 Cade | 20 Chad | 21 Jared | 22 Tahirov | 23 Joshua | 24 Tyler | 31 Nathan | 33 Aguek | 42 Triston | |
|----------------------------------|------------------|----------------|-----------|-------------------|---------------------|--------------------|-------------------|------------------------|-------------------|----------------------|------------------------|-----------------|------------------|-------------|-----------------|--|
| Opponent UC RIVERSIDE | Johnson 4/2/0 | Seiko 0/4/1 | 23/2/1 | Pulliam 15/4/1 | Butler 5/1/1 | Dinwiddie 0/0/0 | Alger (D | Baker-Mazara 6/6/0 | Barnett CD | Diabate 1/2/0 | Tomaić 4/1/1 | Broughton (D | Mensah 8/10/2 | Arop (D | Broughton CD | |
| | | | | | | | | | | | | | | | | |
| at (rv/) Brigham Young | 3/6/0 | 5/3/1 | 8/3/2 | 12/3/4 | 4/1/0 | 3/0/1 | CD | 2/1/0 | CD | 1/3/0 | 0/3/0 | DNT | 18/8/0 | 4/3/1 | DNT | |
| ARIZONA STATE | 10/3/2 | 6/1/0 | 12/8/1 | 4/6/4 | 14/3/3 | 2/0/0 | CD | 4/2/0 | CD | 0/0/0 | 3/1/0 | CD | 10/9/1 | 0/2/0 | CD CD | |
| UT ARLINGTON | 8/7/3 | 2/1/0 | 15/6/3 | 11/1/2 | 9/4/3 | 3/2/0 | CD o /o /o | 2/0/1 | CD o (o (o | CD | 9/4/0 | CD | 9/4/1 | CD | | |
| vs. Georgetown# | 8/4/0 | 5/2/0 | 18/7/3 | 7/1/8 | 16/2/3 | 3/0/0 | 0/0/0 | 0/1/0 | 0/0/0 | 8/3/0 | 0/1/0 | DNT | 4/6/0 | 4/3/0 | DNT | |
| vs. (24/25) Southern California# | 3/3/1 | INJ | 3/4/2 | 11/3/1 | 9/3/1 | 0/0/1 | CD | 0/0/0 | CD | 0/1/0 | 0/0/1 | DNT | 8/7/0 | 9/6/0 | DNT | |
| LONG BEACH STATE | 8/3/1 | INJ | 12/7/2 | 16/1/5 | 11/1/3 | 12/2/1 | 0/0/0 | 7/2/1 | 0/0/0 | 3/4/0 | 0/1/0 | 0/1/0 | 0/11/2 | 3/1/0 | 0/0/0 | |
| at (24/24) Michigan | 5/7/0 | 3/2/1 | 22/4/2 | 7/5/2 | INJ | 8/2/0 | CD | 7/1/0 | CD | INJ | 2/2/1 | DNT | 4/5/0 | 0/4/0 | DNT | |
| CAL STATE FULLERTON | 2/2/3 | 11/3/1 | 22/2/3 | 15/7/3 | INJ | 0/1/0 | CD | 5/3/2 | CD | INJ | 5/4/1 | CD | 6/9/2 | INJ | CD | |
| vs. (/rv) Saint Mary's^ | 6/2/0 | 12/2/1 | 14/2/2 | 15/1/6 | INJ | 2/2/0 | CD | 3/1/0 | DNT | CD | 3/0/0 | DNT | 5/13/0 | 3/5/1 | DNT | |
| UC SAN DIEGO | 13/7/4 | 11/1/2 | 13/5/6 | 4/2/7 | INJ | 5/1/1 | 0/0/0 | 6/0/2 | 0/0/0 | 2/1/0 | 2/3/1 | 0/1/0 | 19/9/0 | 3/0/0 | CD | |
| SAN DIEGO CHRISTIAN | | | | | | | | the San Diego | | | | | | | | |
| at UNLV* | 10/11/0 | 4/7/3 | 17/7/0 | INJ | INJ | 1/2/2 | CD | 11/5/0 | 0/0/0 | 0/4/0 | 0/0/0 | CD | 10/7/1 | 9/8/0 | CD | |
| (20/19) COLORADO STATE* | 10/3/1 | INJ | 26/7/0 | 2/2/4 | 11/6/3 | 6/0/1 | 0/1/0 | 14/2/2 | 0/1/0 | 0/2/0 | INJ | INJ | 0/3/0 | 10/8/3 | INJ | |
| at New Mexico* | | | | | | | <u>erns withi</u> | <u>in the San Dieg</u> | <u>jo State m</u> | | | | | | | |
| BOISE STATE* | 0/5/0 | 3/2/1 | 7/6/2 | 4/0/1 | 10/2/3 | 0/2/0 | CD | INJ | CD | 2/1/0 | 0/1/0 | CD | 10/9/0 | 1/2/2 | CD | |
| UNLV* | 4/7/1 | 4/2/1 | 27/6/4 | 11/2/2 | 9/0/1 | 0/1/0 | 2/0/0 | 2/2/1 | 2/1/0 | 2/5/0 | 7/3/1 | 0/1/0 | 8/5/1 | 2/3/1 | 0/0/1 | |
| at Utah State* | 7/2/0 | 6/1/0 | 19/6/6 | 0/3/0 | 4/1/5 | CD | CD | 15/0/2 | CD | 2/2/1 | 0/0/0 | DNT | 4/4/0 | 0/0/0 | DNT | |
| NEW MEXICO* | 14/10/2 | 7/0/1 | 14/5/3 | 3/4/6 | 9/6/4 | 0/0/0 | 0/0/0 | 8/2/0 | 2/0/1 | 5/3/0 | 5/2/1 | 0/0/0 | 5/3/1 | INJ | 0/0/0 | |
| at Colorado State* | 5/6/1 | 1/2/1 | 27/4/0 | 4/4/3 | 8/5/1 | CD | CD | 0/2/0 | CD | 4/4/0 | 0/1/0 | DNT | 4/7/2 | 4/8/0 | DNT | |
| NEVADA* | 7/5/1 | 2/1/2 | 26/7/3 | 9/1/3 | 7/0/2 | CD | CD | 0/2/0 | CD | 2/1/0 | 8/5/0 | DNT | 4/2/0 | INJ | DNT | |
| at San Jose State* | 8/6/0 | 3/1/0 | 28/7/1 | 6/1/3 | 4/0/3 | CD | CD | 8/2/0 | CD | DNT | 8/8/2 | DNT | 7/6/0 | INJ | DNT | |
| AIR FORCE* | 11/4/3 | 3/0/0 | 13/5/5 | 9/4/4 | 4/0/3 | CD | CD | 9/0/0 | CD | 9/5/0 | 4/2/0 | DNT | 14/6/2 | 0/1/0 | CD | |
| UTAH STATE* | 14/4/0 | 11/2/2 | 22/3/5 | 2/2/3 | 2/1/4 | CD | CD | 6/2/2 | CD | 0/1/0 | 2/1/2 | CD | 8/8/0 | 8/5/1 | CD | |
| at Fresno State* | 13/5/1 | 3/0/0 | 2/7/4 | 9/1/8 | 3/2/0 | CD | CD | 20/3/1 | CD | 0/0/0 | 7/2/0 | DNT | 4/3/0 | 0/0/0 | DNT | |
| at Boise State* | 5/3/0 | 2/1/0 | 12/6/5 | 4/1/1 | 5/0/0 | DND | CD | 7/1/0 | CD | 0/1/0 | 7/2/0 | DNT | 13/11/0 | 2/4/0 | DNT | |
| SAN JOSE STATE* | 14/5/3 | 3/2/1 | 15/0/3 | 13/1/0 | 4/2/2 | DND | 2/1/0 | 16/4/1 | 0/0/0 | INJ | 2/1/0 | 0/1/1 | 8/13/1 | 0/2/2 | 0/1/1 | |
| at Wyoming* | 6/3/0 | 9/2/1 | 30/5/4 | 14/5/3 | 6/5/1 | DNT | CD | 0/3/1 | CD | 2/1/0 | 0/0/0 | DNT | 6/9/0 | 0/4/0 | DNT | |
| FRESNO STATE* | 9/2/0 | 6/4/0 | 26/10/2 | 9/2/4 | 0/2/1 | DND | CD | 2/2/1 | CD | 5/7/0 | 0/3/0 | CD | 3/6/1 | 5/2/0 | CD | |
| at Nevada* | 10/6/0 | 5/1/2 | 24/6/1 | 12/3/4 | 11/3/1 | DND | CD | 8/2/0 | CD | 0/2/0 | 2/6/0 | CD | 7/4/1 | INJ | CD | |

vs. [6] Fresno State / [11] San Jose State (MWC-QF)

Red indicates players started. CD — Did Not Play-Coach's Decision. DND - Did Not Dress. DNT - Did Not Travel. INJ — Did Not Play-Injured. SUSP - Suspension. Caps denotes home game. # - Anaheim Arena (Anaheim, Calif.). ^ - Footprint Center, (Phoenix, Ariz.).
* - Mountain West Game. ` - Mountain West Men's Basketball Championship (Thomas & Mack Center; Las Vegas, Nevada).

STARTING LINEUPS

| F Johnson Johnson Johnson | F Mensah Mensah Mensah | G Seiko Butler Seiko | G Bradley Bradley Bradley | G Pulliam Pulliam Dinwiddie Jr. | W-L 4-2 16-4 1-0 | Record As SDSU Starter Matt Bradley Lamont Butler Keith Dinwiddie Jr. Keshad Johnson | Season 21-7 16-5 1-0 21-7 | 21-7 18-5 1-0 21-7 | |
|-------------------------------------------|---------------------------------|--------------------------------------|-------------------------------------------|-------------------------------------------------|----------------------------------|---------------------------------------------------------------------------------------|----------------------------------|-----------------------------|--|
| | | | | | | Nathan Mensah Trey Pulliam Adam Seiko | 21-6 20-7 5-2 | 72-18 43-12 9-5 | |

^{* -} Aztec career

INDIVIDUAL SUPERLATIVES

| Category | San Diego State | Opponent |
|---------------------------------------------|-----------------------------------------------------------------------------|----------------------------------------------------------------------------------------|
| Points Scored | 30, Matt Bradley at Wyoming (2-28-22) | 30, Grant Sherfield, Nevada (3-5-22) |
| Field Goals | 10, Matt Bradley - three times; last: at Wyoming (2-28-22) | 10, AJ Walker, Air Force (2-13-22); Hunter Dickinson, Michigan (12-4-21) |
| Field Goals Attempted | 20, Matt Bradley at Wyoming (2-28-22) | 19, Sherfield, Nevada (3-5-22), Hamilton, UNLV (1-1-22); Mobley, USC (11-26-21) |
| Highest FG Percentage (min. 5 made) | .909 (10-11), Matt Bradley vs. UNLV (2-24-22) | .700 (7-10), Kimani Lawrence, Arizona State (11-18-21) |
| Highest FG Percentage (min. 10 made) | .909 (10-11), Matt Bradley vs. UNLV (2-24-22) | .625 (10-16), AJ Walker, Air Force (2-13-22) ; Hunter Dickinson, Michigan (12-4-21) |
| 3-Point Field Goals Made | 5, Matt Bradley at Wyoming (2-28-22); vs. Nevada (2-6-22) | 6, Jake Kosakowski, UC San Diego (12-22-21) |
| 3-Point Field Goals Attempted | 9, Matt Bradley at Wyoming (2-28-22); vs. Nevada (2-6-22) | 12, Marreon Jackson, Arizona State (11-18-21) |
| 3-Point Field Goal Percentage (min. 4 made) | 100.0 (4-4), Adam Seiko vs. Saint Mary's (12-17-21) | .800 (4-5) Caleb Houstan, Michigan (12-4-21) |
| 3-Point Field Goal Percentage (min. 5 made) | .833 (5-6), Keshad Johnson vs. Utah State (2-15-22) | .667 (6-9) Jake Kosakowski, UC San Diego (12-22-21) |
| Free Throws | 11, Matt Bradley at Nevada (3-5-22) | 9, Sherfield, Nevada (3-5-22); Robinson vs. FSU (3-4-22); Kigab, Boise State (2-22-22) |
| Free Throws Attempted | 12, Matt Bradley at Nevada (3-5-22); Nathan Mensah at BYU (11-12-21) | 12, Grant Sherfield, Nevada (3-5-22); Orlando Robinson vs. Fresno State (3-4-22) |
| Free Throw Percentage (min. 7 made) | 100.0 (7-7), Matt Bradley vs. UT Arlington (11-20-21) | 100.0 (8-8); three times; last: Tyson Degenhart vs. Boise State (1-22-22) |
| Free Throw Percentage (min. 10 made) | .917 (11-12), Matt Bradley at Nevada (3-5-22) | |
| Offensive Rebounds | 5 - four times; last Aguek Arop vs. Colorado State (1-8-22) | 5 - five times; last: Graham Ike, Wyoming (2-28-22) |
| Defensive Rebounds | 9 - four times; last Matt Bradley vs. Fresno State (3-4-22) | 12, Justin Bean, Utah State (1-26-22) |
| Total Rebounds | 13, Nathan Mensah vs. San Jose State (2-25-22); vs. Saint Mary's (12-17-21) | 13, Justin Bean, Utah State (1-26-22) |
| Assists | 8, Trey Pulliam at Fresno State (2-19-22), vs. Georgetown (11-25-21) | 11, Hunter Maldonado at Wyoming (2-28-22) |
| Blocked Shots | 4, Nathan Mensah vs. UNM (1-31-22), at UNLV (1-1-22), vs. G'town (11-25-21 |) 4, Kaodirichi Alobundu-Ehiogu, UT Arlington (11-20-21) |
| Steals | 5, Nathan Mensah vs. New Mexico (1-31-22) | 4 - four times; last: Grant Sherfield, Nevada (3-5-22) |
| Minutes Played | 42:06, Keshad Johnson vs. Fresno State (3-4-22) | 47:38, Orlando Robinson vs. Fresno State (3-4-22) |

TEAM SUPERLATIVES

| SDSU High | SDSU Low | Category | Opponent High | Opponent Low |
|------------------------------------------------|-------------------------------------------------|-------------------------------|--------------------------------------------------|--------------------------------------------------|
| 80, vs. UNLV (2-24-22) | 37, Boise State (1-22-22) | Points Scored | 78, at Nevada (3-5-22) | 42, Boise State (1-22-22) |
| 33, UC San Diego (12-22-21) | 16, Boise State (1-22-22); UT Arlington (11-20 | | 28, at Michigan (12-4-21) | 12, Colorado State (1-8-22) |
| 65, at UNLV (1-1-22) | 40, Air Force (2-12-22) | Field Goals Attempted | 65, UT Arlington (11-20-21) | 41, at Fresno State (2-19-22) |
| .625, Air Force (2-12-22) | .281, Boise State (1-22-22) | FG Percentage | .491, at Utah State (1-26-22) | .279, Colorado State (1-8-22) |
| 12, at Wyoming (2-28-22) | 2, UC Riverside (11-9-21) | 3-Point Field Goals Made | 11, at Michigan (12-4-21) | 0, Long Beach State (11-30-21) |
| 23, Michigan (12-4-21) | | -Point Field Goals Attempted | 28, two times; last: at UNLV (1-1-22) | 11, Long Beach State (11-30-21) |
| .700, vs. Saint Mary's (12-17-21) | | 3-Point Field Goal Percentage | .550, at Michigan (12-4-21) | .000, Long Beach State (11-30-21) |
| 30, UT Arlington (11-20-21) | 1, Boise State (1-22-22) | Free Throws Made | 23, at Nevada (3-5-22) | 5, at Michigan (12-4-21) |
| 34, UT Arlington (11-20-21) | 5, Boise State (1-22-22) | Free Throws Attempted | 30, at Nevada (3-5-22) | 9 - three times; last: Nevada (2-6-22) |
| .882, UT Arlington (11-20-21) | .200, Boise State (1-22-22) | Free Throw Percentage | .889, UC San Diego (12-22-21) | .333, vs. Southern California (11-26-21) |
| 19, at UNLV (1-1-22) | 0, at Utah State (1-26-22) | Offensive Rebounds | 17, UT Arlington (11-20-21) | 3, UC Riverside (11-9-21) |
| 36, at UNLV (1-1-22) | 19, Nevada (2-6-22) | Defensive Rebounds | 34, vs. Southern California (11-26-21) | 14, Air Force (2-12-22); Colorado State (1-8-22) |
| 55, at UNLV (1-1-22) | 21, at Utah State (1-26-22) | Total Rebounds | 49, vs. Southern California (11-26-21) | 18, Air Force (2-12-22) |
| 25, at Nevada (3-5-22) | 8, UC San Diego (12-22-21) | Fouls | 26, UT Arlington (11-20-21) | 10, Boise State (1-22-22) |
| 1 - four times; at Nevada (3-5-22) | 0 - 23 times; last: at Wyoming (2-28-22) | Fouled Out | 2 - two times; last, Georgetown (11-25-21) | 0 - 21 times; last: vs. Fresno State (3-4-22) |
| 23, UC San Diego (12-22-21) | 6 - 2 times; last: at UNLV (1-1-22) | Assists | 20, at Utah State (1-26-22) | 5 - three times; last: at Boise State (2-22-22) |
| 19, at Nevada (3-5-22) | 6, at Boise State (2-22-22); vs. USC (11-26-21 |) Turnovers | 19 - three times; last: San Jose State (2-25-22) | 8, at Wyoming (2-28-22); vs. USC (11-26-21) |
| 8 - four times; last: New Mexico (1-31-22) | 1, Utah State (2-15-22); at BYU (11-12-21) | Blocked Shots | 7 - two times; last: at UNLV (1-1-22) | 0, two times; last: CSUF (12-8-21) |
| 13 - two times; last: San Jose State (2-26-22) | 4 - three times; last: at Boise State (2-22-22) | Steals | 9 - three times; last: at Utah State (1-26-22) | 1, at Brigham Young (11-12-21) |
| | | | | |
| 45 (1st), UC San Diego (12-22-21) | 14 (2nd), Boise State (1-22-22) | Points/Half | 45 (2nd), at Nevada (3-5-22) | 17 (2nd), Colorado State (1-8-22) |
| .636 (1st), Air Force (2-12-22) | .214 (1st), at Colorado State (2-4-22) | FG Percentage/Half | .632 (1st), Air Force (2-12-22) | .238 (2nd), Colorado State (1-8-22) |
| 5, Colorado State (1-8-22)) | 1 - six times; last: vs. Fresno State (3-4-22) | Double-Figure Scorers | 4, at Wyoming (2-28-22); at Utah State (1-26-22) | 0, Long Beach State (11-30-21) |
| +17, Colorado State (1-8-22) | -16, vs. Southern California (11-26-21) | Rebound Margin | +16, vs. Southern California (11-26-21) | -17, Colorado State (1-8-22) |
| +19, vs. UNLV (2-24-22) | -10, at Boise Staet (2-22-22) | Halftime Scoring Margin | +10, Boise State (2-22-22) | -19, vs. UNLV (2-24-22) |

BIGGEST LEADS/TIME IN LEAD/SPECIALTY STATISTICS

| | | | | SDSU Big | Opp Big | | | SDSU in | Opp in | | Po | int | Off | TOs | 2nd | Ch. | Bei | nch |
|----------------|--------------------------|-------|----------|----------|---------|------|----|---------|--------|-------|----|-----|-----|-----|------|-----|-----|-----|
| Date | Opponent | SDS | U Result | Lead | Lead | Ties | LC | Lead | Lead | Tied | SD | Орр | SD | Орр | SD | Орр | SD | Орр |
| Nov. 9 | UC RIVERSIDE | W | 66-53 | 13 | 5 | 5 | 6 | ! 30:29 | 5:49 | 3:42 | 24 | 22 | 17 | 11 | 12 | 5 | 16 | 11 |
| Nov. 12 | at Brigham Young | L | 60-66 | 3 | 6 | 10 | 5 | 4:02 | 27:28 | 8:30 | 28 | 32 | 8 | 13 | 10 | 17 | 14 | 19 |
| Nov. 18 | ARIZONA STATE | W | 65-63 | 7 | 9 | 6 | 10 | 23:48 | 13:06 | 3:06 | 28 | 24 | 17 | 8 | 7 | 16 | 15 | 9 |
| Nov. 20 | UT ARLINGTON | W | 68-62 | 10 | 5 | 4 | 2 | ! 31:10 | 6:41 | 2:09 | 16 | 28 | 14 | 20 | 11 | 13 | 16 | 25 |
| Nov. 25 | vs. Georgetown# | W | 73-56 | 18 | 4 | 6 | 4 | ! 29:03 | 5:17 | 5:40 | 32 | 22 | 18 | 8 | 14 | 10 | 20 | 5 |
| Nov. 26 | vs. Southern California# | L | 43-58 | 6 | 17 | 1 | 3 | 11:28 | 27:58 | 0:34 | 26 | 32 | 6 | 6 | 7 | 18 | 9 | 4 |
| Nov. 30 | LONG BEACH STATE | W | 72-47 | 28 | 1 | 4 | 6 | ! 36:08 | 2:50 | 1:02 | 24 | 32 | 11 | 11 | 10 | 10 | 25 | 20 |
| Dec. 4 | at Michigan (D) | L | 58-72 | 3 | 21 | 3 | 7 | 5:12 | 31:03 | 3:45 | 22 | 30 | 10 | 15 | 7 | 12 | 17 | 16 |
| Dec. 8 | CAL STATE FULLERTON | W | 66-56 | 14 | 0 | 3 | 0 | ! 38:30 | 0:00 | 1:30 | 22 | 20 | 21 | 9 | 5 | 6 | 10 | 18 |
| Dec. 17 | vs. Saint Mary's@ | W | 63-53 | 11 | 5 | 8 | 5 | ! 27:12 | 6:42 | 6:06 | 30 | 28 | 7 | 14 | 12 | 11 | 11 | 16 |
| Dec. 22 | UC SAN DIEGO | W | 78-57 | 27 | 0 | 0 | 0 | ! 39:40 | 0:00 | 0:20 | 36 | 22 | 21 | 11 | 7 | 2 | 18 | 21 |
| Jan. 1 | at UNLV* (D) | W | 62-55 | 10 | 7 | 3 | 5 | 23:05 | 15:23 | 1:32 | 30 | 16 | 10 | 5 | 16 | 5 | 20 | 9 |
| Jan. 8 | COLORADO STATE* (D) | W | 79-49 | 30 | 3 | 6 | 6 | ! 30:24 | 3:42 | 5:54 | 34 | 14 | 22 | 9 | 15 | 8 | 30 | 11 |
| Jan. 22 | BOISE STATE* | L | 37-42 | 2 | - 11 | 4 | 4 | 4:26 | 31:16 | 4:18 | 20 | 16 | 17 | -11 | 6 | 5 | 6 | 3 |
| <u>Jan. 24</u> | UNLV* | W | 80-55 | 28 | 0 | 0 | 0 | ! 39:15 | 0:00 | 0:45 | 48 | 20 | 18 | 10 | 11 | 5 | 21 | 17 |
| Jan. 26 | at Utah State* | L | 57-75 | 1 | 18 | 1 | 4 | 0:55 | 38:27 | 0:38 | 26 | 32 | 12 | 16 | 0 | 9 | 23 | 16 |
| Jan. 31 | NEW MEXICO* | W | 72-47 | 28 | 0 | 0 | 1 | ! 39:25 | 0:00 | 0:35 | 30 | 16 | 17 | 6 | 4 | 7 | 27 | 26 |
| Feb. 4 | at Colorado State* | L | 57-58 | 1 | 20 | 2 | 2 | 0:05 | 35:23 | 4:32 | 22 | 24 | 18 | 10 | 12 | 6 | 9 | 14 |
| Feb. 6 | NEVADA* (D) | W | 65-63 | 8 | 13 | 11 | 5 | 17:34 | 18:51 | 3:35 | 22 | 20 | 15 | 9 | 8 | 9 | 12 | 8 |
| Feb. 10 | at San Jose State* | W | 72-62 | 15 | 0 | 0 | 0 | ! 39:48 | 0:00 | 0:12 | 38 | 24 | 22 | 6 | 6 | 9 | 19 | 1 |
| Feb. 12 | AIR FORCE* (D) | W | 76-64 | 18 | 1 | 7 | 8 | ! 34:12 | 2:07 | 3:41 | 38 | 36 | 15 | 15 | 9 | 7 | 25 | 4 |
| Feb. 15 | UTAH STATE* | W | 75-56 | 22 | 6 | 6 | 5 | ! 29:11 | 6:02 | 4:47 | 36 | 26 | 23 | 11 | 12 | 10 | 27 | 9 |
| Feb. 19 | at Fresno State* | W | 61-44 | 18 | 7 | 2 | 1 | ! 27:01 | 9:37 | 3:22 | 20 | 14 | 14 | 8 | 7 | 11 | 30 | 7 |
| Feb. 22 | at Boise State* | L | 57-58 | 6 | 12 | 4 | 5 | 9:53 | 27:53 | 2:14 | 20 | 14 | 13 | 17 | - 11 | 15 | 18 | 17 |
| Feb. 25 | SAN JOSE STATE* | W | 77-52 | 26 | 0 | 1 | 0 | ! 39:11 | 0:00 | 0:49 | 40 | 28 | 18 | 8 | 13 | 2 | 23 | 4 |
| Feb. 28 | at Wyoming* | W | 73-66 | 11 | 5 | 2 | 2 | ! 33:43 | 4:19 | 1:58 | 18 | 22 | 11 | 8 | 12 | 9 | 11 | 12 |
| Mar. 3 | FRESNO STATE* | W-2ot | 65-64 | 10 | 5 | 5 | 12 | 35:18 | 10:41 | 14:01 | 24 | 20 | 16 | 9 | 12 | 7 | 18 | 10 |
| Mar. 5 | at Nevada* | W | 79-78 | 18 | 5 | 8 | 6 | ! 22:29 | 12:21 | 5:10 | 24 | 14 | 6 | 21 | 13 | 15 | 15 | 15 |

Caps denotes home game. ! - Game in which San Diego State never trailed in the second half. D - Game what was played during the day. # - Paycom Wooden Legacy. @ - Footprint Center (Phoenix, Ariz.). * — Mountain West Game. ` - Mountain West Men's Basketball Championship (Thomas & Mack Center; Las Vegas, Nevada).

LARGEST LEADS/DEFICITS

| LEADS AND DEFICITS | SEASON | MOUNTAIN WEST GAME |
|----------------------------------------------------|----------------------------------------------------------------|---------------------------------|
| SDSU Biggest Halftime Lead | 19, vs. UNLV (1-25-22) | 19, vs. UNLV (1-25-22) |
| SDSU Biggest Halftime Lead Lost | 1, vs. Nevada (2-8-22), vs. Boise State (1-22-22) | 3, vs. Fresno State (3-3-22) |
| SDSU Biggest Halftime Lead Lost in a Loss | 1, vs. Boise State (1-22-22) | 1, vs. Boise State (1-22-22) |
| SDSU Biggest Halftime Deficit | 10, at Boise Staet (2-22-22) | 10, at Boise Staet (2-22-22) |
| SDSU Biggest Halftime Deficit Overcome | 10, at Boise Staet (2-22-22) | 10, at Boise Staet (2-22-22) |
| SDSU Biggest Halftime Deficit Overcome for Victory | 2, vs. Arizona State (11-18-21) | none |
| SDSU Biggest Lead | 30, vs. Colorado State (1-8-22) | 30, vs. Colorado State (1-8-22) |
| SDSU Biggest Lead Lost | 10, vs. Fresno State (3-3-22) | 10, vs. Fresno State (3-3-22) |
| SDSU Biggest Lead Lost in a Loss | 6, at Boise Staet (2-22-22) vs. Southern California (11-26-21) | 6, at Boise Staet (2-22-22) |
| SDSU Biggest Deficit | 21, at Michigan (12-4-21) | 20, at Colorado State (2-4-22) |
| SDSU Biggest Deficit Overcome | 20, at Colorado State (2-4-22) | 20, at Colorado State (2-4-22) |
| SDSU Biggest Deficit Overcome in a Victory | 13, vs. Nevada (2-6-22) | 13, vs. Nevada (2-6-22) |

MISCELLANEOUS STATISTICS

| | SDSU Team | Leader | | Games With | | | | | Double-Doubles | |
|-----------------------|-----------|----------|---------|------------|--------|--------|---------|--------|----------------|------------|
| SEASON | Points | Rebounds | Assists | 10+ Pts | 20+Pts | 30+Pts | 10+Rebs | 10+Ast | Point/Reb. | Point/Ast. |
| Cade Alger | | | | | | | | | | |
| Aguek Arop | | 2 | | | | | | | | |
| Chad Baker-Mazara | 2 | | | 5 | 1 | | | | | |
| Jared Barnett | | | | | | | | | | |
| Matt Bradley | 17 | 6 | 12 | 24 | 12 | 1 | 1 | | 1 | |
| Triston Broughton | | | | | | | | | | |
| Tyler Broughton | | | | | | | | | | |
| Lamont Butler | 2 | | 2 | 6 | | | | | | |
| Tahirou Diabate | | | | | | | | | | |
| Keith Dinwiddie Jr. | | | | 1 | | | | | | |
| Demarshay Johnson Jr. | | | | | | | | | | |
| Keshad Johnson | 1 | 6 | 3 | 10 | | | 2 | | 2 | |
| Jaedon LeDee | | | | | | | | | | |
| Nathan Mensah | 5 | 14 | 1 | 7 | | | 5 | | 1 | |
| Trey Pulliam | 3 | | 16 | 11 | | | | | | |
| Adam Seiko | | | 1 | 4 | · | · | · | | · | |
| Joshua Tomaić | • | 2 | · | · | | | | | | |
| Max Wilson | | | | | - | | | | | |

| CAREER | SDSU Team | Leader | | Games With | | | | | Double-Doubles- | |
|-----------------------|-----------|----------|---------|------------|--------|--------|---------|--------|-----------------|------------|
| CAREER | Points | Rebounds | Assists | 10+ Pts | 20+Pts | 30+Pts | 10+Rebs | 10+Ast | Point/Reb. | Point/Ast. |
| Cade Alger | | | | | | | | | | |
| Aguek Arop | | 4 | 3 | 4 | | | | | | |
| Chad Baker-Mazara | 2 | | | 10 | 3 | | | | | |
| Jared Barnett | | | | | | | | | | |
| Matt Bradley | 17 | 6 | 12 | 95 | 35 | 1 | 4 | | 4 | |
| Triston Broughton | | | | | | | | | | |
| Tyler Broughton | | | | | | | | | | |
| Lamont Butler | 2 | | 3 | 11 | | | | | | |
| Tahirou Diabate | | | | 26 | 1 | | 5 | | 3 | |
| Keith Dinwiddie Jr. | | | | 2 | | | | | | |
| Demarshay Johnson Jr. | | | | | | | | | | |
| Keshad Johnson | 1 | 6 | 3 | 12 | | | 2 | | 2 | |
| Jaedon LeDee | | | | | | | | | | |
| Nathan Mensah | 6 | 33 | 1 | 27 | | | 14 | | 6 | |
| Trey Pulliam | 3 | 1 | 36 | 19 | | | | | | |
| Adam Seiko | | | 1 | 7 | | | | | | |
| Joshua Tomaić | • | 2 | 1 | 3 | · | · | • | · | | |
| May Wilson | - | | | | • | - | • | - | | |

SEASON BESTS

| DONI/2 26 | ason | Gm. riign |
|-----------------------------------------------|----------|-----------|
| Keshad Johnson | 30 | 4 |
| Nathan Mensah | 27 | 4 |
| Chad Baker-Mazara | 8 | 2 |
| Lamont Butler | 7 | 2 |
| Aguek Arop | 4 | 2 |
| Tahirou Diabate | | 3 |
| Joshua Tomaic | 3 | 2 |
| Matt Bradley | <u>1</u> | 1 |
| TOTAL | 84 | 7 |
| TOP SCORING PERFORMANCES | | |
| Matt Bradley at Wyoming* (2-28-22) | | 30 |
| Matt Bradley at San Jose State* (2-9-22) | | 28 |
| Matt Bradley at Colorado State* (2-4-22) | | |
| Matt Bradley vs. UNLV* (1-24-22) | | |
| Matt Bradley vs. Fresno State* (3-3-22) | | |
| Matt Bradley vs. Nevada* (2-6-22) | | |
| Matt Bradley vs. Colorado State* (1-8-22) | | |
| Matt Bradley at Nevada* (3-5-22) | | |
| Matt Bradley vs. UC Riverside (11-9-21) | | 23 |
| Matt Bradley vs. Utah State* (2-15-22) | | |
| Matt Bradley vs. Cal State Fulleron (12-8-21) | | |
| Matt Bradley at Michigan (12-4-21) | | |
| Chad Baker-Mazara at Fresno State* (2-19-22) | | |
| Matt Bradley at Utah State (1-26-22) | | |
| Nathan Mensah vs. UC San Diego (12-22-21) | | |
| • • • • • • • • • • • • • • • • • • • • | | |

| TOP REBOUNDING PERFORMANCES |
|-------------------------------------------------|
| Nathan Mensah vs. San Jose State* (1-25-22) |
| Nathan Mensah vs. Saint Mary's (12-17-21) |
| Nathan Mensah at Boise State* (2-22-22) |
| Keshad Johnson at UNLV* (1-1-22) |
| Nathan Mensah vs. Long Beach State (11-30-21)11 |
| Matt Bradley vs. Fresno State* (3-3-22) |
| Keshad Johsnon vs. New Mexico* (1-31-22) |
| Nathan Mensah vs. UC Riverside (11-9-21) |
| Nathan Mensah at Wyoming* (2-28-22)9 |
| Nathan Mensah vs. Boise State* (1-22-22)9 |
| Nathan Mensah vs. UC San Diego (12-22-21)9 |
| Nathan Mensah vs. Cal State Fulleron (12-8-21)9 |
| Nathan Mensah vs. Arizona State (11-18-21)9 |
| TOP ASSISTS PERFORMANCES |
| Trey Pulliam at Fresno State* (2-19-22) |
| Trey Pulliam vs. Georgetown (11-25-21) |
| Trey Pulliam vs. UC San Diego (12-22-21) |
| Trey Pulliam vs. New Mexico* (1-31-22) |
| Matt Bradley at Utah State (1-26-22) |
| Matt Bradley vs. UC San Diego (12-22-21)6 |
| Trey Pulliam vs. Saint Mary's (12-17-21) |
| TOP 3-POINT FG PERFORMANCES |
| Matt Bradley at Wyoming * (2-28-22) |
| Matt Bradley vs. Nevada* (2-6-22) |

| had Baker-Mazara at Fresno State* (2-19-22) | 4 |
|----------------------------------------------|---|
| Natt Bradley vs. Utah State* (2-15-22) | 4 |
| Natt Bradley at San Jose State* (2-9-22) | |
| Natt Bradley at Colorado State* (2-4-22) | 4 |
| Natt Bradley vs. Colorado State* (1-8-22) | 4 |
| dam Seiko vs. Saint Mary's (12-17-21) | 4 |
| | |
| OP STEALS PERFORMANCES | |
| lathan Mensah vs. New Mexico* (1-31-22) | |
| amont Butler vs. San Jose State* (1-25-22) | 4 |
| amont Butler at San Jose State* (2-9-22) | 4 |
| amont Butler vs. Colorado State*(1-8-22) | 4 |
| guek Arop at UNLV* (1-1-22) | 4 |
| rey Pulliam vs. Cal State Fulleron (12-8-21) | 4 |
| GAMES MISSED | |
| guek Aropguek Arop | |
| amont Butler | |
| | |
| ahirou Diabate | |
| eith Dinwiddie Jr | |
| dam Seikodam Seiko | 3 |
| had Raker-Mazara | 1 |

25

Jared Barnett . Trey Pulliam ... Joshua Tomaic

TOTAL

SEASON/CAREER HIGHS

#0 • KESHAD JOHNSON

| | Season | Career |
|----------------------|-----------------------------------|------------------------------------------|
| Points | 14 - 3x; last: vs. SJSU*, 2-25-22 | 15 vs. Wyoming*, 1-30-21 |
| Rebounds | 11 at UNLV*, 1-1-22 | 13 vs. San Jose State*, 2-8-21 |
| Assists | 4 vs. UC San Diego, 12-22-21 | 4 vs. UC San Diego, 12-22-21 |
| Steals | 3 at Colorado State*, 2-4-22 | 3 - 2x; last: at Colorado State*, 2-4-22 |
| Blocked Shots | 3 at Nevada*, 3-5-22 | 3 at Nevada*, 3-5-22 |
| Minutes | 42:06 vs. Fresno State*, 3-3-22 | 42:06 vs. Fresno State*, 3-3-22 |
| 10+ Scoring Games | 10 times (10-0) | 12 times (12-0) |
| 10+ Rebounding Games | 2 times (2-0) | 4 times (4-0) |
| Double-Doubles | 2 times (2-0) | 2 times (2-0) |

#2 • ADAM SEIKO

| | Season | Career |
|-------------------|-----------------------------------------|-------------------------------------------|
| Points | 12 vs. Saint Mary's, 12-17-21 | 14 at Air Force*, 1-22-21 |
| Rebounds | 7 at UNLV*, 1-1-22 | 7 at UNLV*, 1-1-22 |
| Assists | 3 at UNLV*, 1-1-22 | 5 - 2x; last: vs. San Jose State*, 2-8-21 |
| Steals | 2 - two times; last: at Nevada*, 3-5-22 | 3 vs. Jackson State, 11-27-18 |
| Blocked Shots | | 1 at New Mexico*, 2-5-19 |
| Minutes | 38:06 at UNLV*, 1-1-22 | 38:06 at UNLV*, 1-1-22 |
| 10+ Scoring Games | 4 times (4-0) | 7 times (6-1) |

#3 • MATT BRADLEY

| | Season | Career |
|-------------------|-----------------------------------------|-------------------------------------------|
| Points | 30 at Wyoming* (2-28-22) | 30 at Wyoming* (2-28-22) |
| Rebounds | 10 vs. Fresno State*, 3-3-22 | 10 - 4x; last: vs. Fresno State*, 3-3-22 |
| Assists | 6 - 2x; last: at Utah State.*, 1-26-22 | 6 - 4x; last: vs. UC San Diego, 12-22-21 |
| Steals | 3 - 2x; last: at Fresno State*, 2-19-22 | 4 vs. Colorado~, 2-13-21 |
| Blocked Shots | 1 - 6x; last: vs. Fresno State*, 3-3-22 | 2 - 2x; last: vs. San Francisco~, 12-5-18 |
| Minutes | 39:09 vs. Fresno State*, 3-3-22 | 42 vs. Washington~, 1-11-20 |
| 20+ Scoring Games | 12 times (10-2) | 35 times (19-16) |
| 10+ Scoring Games | 24 times (20-4) | 95 times (45-50) |
| Double-Doubles | 1 time (1-0) | 4 times (2-2) |
| | · · · | · · · |

#4 • TREY PULLIAM

| | Season | Career |
|-------------------|-----------------------------------------|------------------------------------------------|
| Points | 16 vs. Long Beach State, 11-30-21 | 18 - 3x; last vs. Boise State*, 2-25-21 |
| Rebounds | 7 vs. Cal State Fullerton, 12-8-21 | 7 vs. Cal State Fullerton, 12-8-21 |
| Assists | 8 - 2x; last: at Fresno State*, 2-19-22 | 8 - 3x; last: at Fresno State*, 2-19-22 |
| Steals | 4 vs. Cal State Fullerton, 12-8-21 | 4 - 2x; last: vs. Cal State Fullerton, 12-8-21 |
| Blocked Shots | 1 - 3x; last: vs. New Mexico*, 1-31-22 | 1 - 4x; last: vs. New Mexico*, 1-31-22 |
| Minutes | 38:45 vs. Fresno State*, 3-3-22 | 38:45 vs. Fresno State*, 3-3-22 |
| 10+ Scoring Games | 11 times (9-2) | 19 times (17-2) |

#5 • LAMONT BUTLER

| | Season | Career |
|-----------------------------------------------------------|--------------------------------------------------------------------------------------------------------------------------------------------------------------------------------------------------------------|------------------------------------------------------------------------------------------------------------------------------------------------------------------------------|
| Points | 16 vs. Georgetown, 11-25-21 | 16 vs. Georgetown, 11-25-21 |
| Rebounds | 6 - 2x; last: vs. New Mexico*, 1-31-22 | 6 - 2x; last: vs. New Mexico*, 1-31-22 |
| Assists | 4 - 2x; last: vs. Utah State*, 2-15-22 | 6 vs. Wyoming*, 1-28-21 |
| Steals | 4 - 3x; last: vs. San Jose State*, 2-25-22 | 5 at Utah State*, 1-16-21 |
| Blocked Shots | 1 - 4x; last: at Utah State.*, 1-26-22 | 1 - 4x; last: at Utah State.*, 1-26-22 |
| Minutes | 35:16 at San Jose State*, 2-9-22 | 35:16 at San Jose State*, 2-9-22 |
| 10+ Scoring Games | 6 times (5-1) | 11 times (9-2) |
| Rebounds Assists Steals Blocked Shots Minutes | 6 - 2x; last: vs. New Mexico*, 1-31-22 4 - 2x; last: vs. Utah State*, 2-15-22 4 - 3x; last: vs. San Jose State*, 2-25-22 1 - 4x; last: at Utah State.*, 1-26-22 35:16 at San Jose State*, 2-9-22 | 6 - 2x; last: vs. New Mexico*, 1-31-22 6 vs. Wyoming*, 1-28-21 5 at Utah State*, 1-16-21 1 - 4x; last: at Utah State.*, 1-26-22 35:16 at San Jose State*, 2-9-22 |

#10 • KEITH DINWIDDIE JR.

| | Season | Career |
|-----------------------------------------------------------|--------------------------------------------------------------------------------------------------------------------------------------------|-----------------------------------------------------------------------------------------------------------------------------------------------|
| Points | 12 vs. Long Beach State, 11-30-21 | 13 at Air Force*, 1-22-21 |
| Rebounds | 2 - 6x; last: vs. Boise State*, 1-22-22 | 2 - 6x; last: vs. Boise State*, 1-22-22 |
| Assists | 2 at UNLV*, 1-1-22 | 2 - 2x; last: at UNLV*, 1-1-22 |
| Steals | 1 - 4x; last at Michigan, 12-4-21 | 2 at Air Force*, 1-24-21 |
| Blocked Shots | | |
| Minutes | 21:03 vs. Long Beach State, 11-30-21 | 21:03 vs. Long Beach State, 11-30-21 |
| 10+ Scoring Games | 1 time (1-0) | 3 times (3-0) |
| Rebounds Assists Steals Blocked Shots Minutes | 2 - 6x; last: vs. Boise State*, 1-22-22 2 at UNLV*, 1-1-22 1 - 4x; last at Michigan, 12-4-21 21:03 vs. Long Beach State, 11-30-21 | 2 - 6x; last: vs. Boise State*, 1-22-22 2 - 2x; last: at UNLV*, 1-1-22 2 at Air Force*, 1-24-21 21:03 vs. Long Beach State, 11-30-21 |

#14 • CADE ALGER

| | Season | Career |
|---------------|--------------------------------------------|----------------------------------|
| Points | 2 - 2x; last: vs. San Jose State*, 2-25-22 | 2 6 vs. Wyoming*, 1-30-21 |
| Rebounds | 1 - 2x; last: vs. San Jose State*, 2-25-22 | 2 2 at Air Force*, 1-24-21 |
| Assists | | |
| Steals | 1 vs. Long Beach State, 11-30-21 | 1 vs. Long Beach State, 11-30-21 |
| Blocked Shots | 1 vs. UNLV*, 1-24-22 | 1 vs. UNLV*, 1-24-22 |
| Minutes | 2:53 vs. Long Beach State, 11-30-21 | 4 vs. Saint Katherine, 12-2-20 |

#20 • CHAD BAKER-MAZARA

| | Season | Career |
|-------------------|------------------------------------------|-----------------------------------------|
| Points | 20 at Fresno State*, 2-19-22 | 23 at Fordham#, 1-27-21 |
| Rebounds | 6 vs. UC Riverside, 11-9-21 | 6 - 2x; last :vs. UC Riverside, 11-9-21 |
| Assists | 2 - 5x; last: vs. Utah State*, 2-15-22 | 5 vs. Rhode Island#, 1-20-21 |
| Steals | 3 vs. New Mexico*, 1-31-22 | 3 - 4x; last: vs. New Mexico*, 1-31-22 |
| Blocked Shots | 2 - 4x; last: at San Jose State*, 2-9-22 | 3 vs. Rhode Island#, 2-27-21 |
| Minutes | 20:42 at Fresno State*, 2-19-22 | 34 vs. Rhode Island#, 1-20-21 |
| 10+ Scoring Games | 4 times (3-1) | 9 times (7-2) |

#21 • JARED BARNETT

| | Season | Career |
|---------------|----------------------------------------|----------------------------------------|
| Points | 2 - 2x; last: vs. New Mexico*, 1-31-22 | 2 - 5x; last: vs. New Mexico*, 1-31-22 |
| Rebounds | 1 - 2x; last: vs. UNLV*, 1-24-22 | 1 - 4x; last: vs. UNLV*, 1-24-22 |
| Assists | 1 vs. New Mexico*, 1-31-22 | 1 - 7x; last: vs. New Mexico*, 1-31-22 |
| Steals | 1 vs. UNLV*, 1-24-22 | 1 - 5x; last: vs. UNLV*, 1-24-22 |
| Blocked Shots | | • |
| Minutes | 3:13 vs. New Mexico*. 1-31-22 | 4 - 3x: last: at Air Force*. 1-22-21 |

#22 • TAHIROU DIABATE

| | Season | Career |
|-------------------|------------------------------------------|-----------------------------------------|
| Points | 9 vs. Air Force*, 2-12-22 | 25 at Pepperdine@, 1-25-20 |
| Rebounds | 7 vs. Fresno State*, 3-3-22 | 11 vs. Santa Clara@, 2-15-18 |
| Assists | 1 at Utah State.*, 1-26-22 | 2 - 2x; last vs. Pacific@, 1-16-20 |
| Steals | 1 - 2x; Last: vs. Utah State*, 2-15-22 | 4 vs. Ball State@, 12-25-19 |
| Blocked Shots | 1 - 11x; last: vs. Fresno State*, 3-3-22 | 4 - 2x; last: at Saint Mary's@, 1-30-20 |
| Minutes | 22:23 vs. Fresno State*, 3-3-22 | 38 at Santa Clara@, 1-6-18 |
| 20+ Scoring Games | | 1 time (0-1) |
| 10+ Scoring Games | | 26 times (7-19) |
| Double-Doubles | | 3 times (0-3) |

#23 • JOSHUA TOMAIC

| | Season | Career |
|-------------------|----------------------------------------|------------------------------------------|
| Points | 9 vs. UT Arlington, 11-20-21 | 12 vs. San Jose State*, 2-8-21 |
| Rebounds | 8 at San Jose State*, 2-9-22 | 8 - 2x; last: at San Jose State*, 2-9-22 |
| Assists | 2 - 2x; last: vs. Utah State*, 2-15-22 | 3 vs. UC Irvine, 11-27-20 |
| Steals | 1 - 5x; last: at Wyoming* (2-28-22) | 3 vs. Pepperdine, 12-6-20 |
| Blocked Shots | 3 vs. UC Riverside, 11-9-21 | 3 vs. UC Riverside, 11-9-21 |
| Minutes | 29:20 vs. Cal State Fullerton, 12-8-21 | 29:20 vs. Cal State Fullerton, 12-8-21 |
| 10+ Scoring Games | | 3 times (2-1) |

#31 • NATHAN MENSAH

| | Season | Career |
|----------------------|---------------------------------------|--------------------------------|
| Points | 19 vs. UC San Diego, 12-22-21 | 19 vs. UC San Diego, 12-22-21 |
| Rebounds | 13 vs. Saint Mary's, 12-17-21 | 15 at Arizona State, 12-10-20 |
| Assists | 2 - 5x; last: vs. Air Force*, 2-12-22 | 4 vs. San José State*, 3-2-19 |
| Steals | 5 vs. New Mexico*, 1-31-22 | 5 vs. New Mexico*, 1-31-22 |
| Blocked Shots | 4 -3x; last: vs. New Mexico*, 1-31-22 | 6 vs. Saint Mary's, 12-22-20 |
| Minutes | 34:12 vs. Utah State*, 2-15-22 | 34:12 vs. Utah State*, 2-15-22 |
| 10+ Scoring Games | 7 times (4-3) | 27 times (22-5) |
| 10+ Rebounding Games | 4 times (3-1) | 13 times (12-1) |
| Double-Doubles | 1 time (0-1) | 6 times (5-1) |

#33 • AGUEK AROP

| | Season | Career |
|-------------------|------------------------------------------|-------------------------------------------|
| Points | 10 vs. Colorado State*, 1-8-22 | 14, at Air Force*, 1-22-21 |
| Rebounds | 8 - 3x; last: at Colorado State*, 2-4-22 | 8 - 3x; last: at Colorado State*, 2-4-22 |
| Assists | 3 vs. Colorado State*, 1-8-22 | 3 - 5x; last: vs. Colorado State*, 1-8-22 |
| Steals | 4 at UNLV*, 1-1-22 | 4 - 2x; last:: at UNLV*, 1-1-22 |
| Blocked Shots | 2 - 2x; last: at Wyoming* (2-28-22) | 2 - 8x; last: at Wyoming* (2-28-22) |
| Minutes | 26:23 vs. Colorado State*, 1-8-22 | 26:23 vs. Colorado State*, 1-8-22 |
| 10+ Scoring Games | 1 time (1-0) | 5 times (4-1) |

* - Mountain West game; ^ - Mountain West Tournament game; + - at Maryland; # - at Duquesne; @ - at Portland; ~ - at California.

LARGEST SAN DIEGO STATE RUNS (18 runs of at least 10-0)

| _ | _ | | | | SDSU First | ••• | SDSU | SDSU | SDSU | Орр. | Орр. | Орр. | San Diego State |
|---------|---------------------|------|------|-----------|------------|--------|-------|-------|-------|-------|-------|-------|------------------------------------------|
| Date | Opponent | Run | | e Elapsed | Scored | Scored | FGM-A | 3FG-A | FTM-A | FGM-A | 3FG-A | FTM-A | Points By: |
| Nov. 18 | ARIZONA STATE | 12-0 | 2nd | 3:43 | 16:32 | 12:49 | 4-5 | 2-2 | 2-4 | 0-4 | 0-1 | 0-0 | Butler 6, Seiko 3, Mensah 2, Pulliam 1 |
| Nov. 25 | vs. Georgetown# | 10-0 | 2nd | 1:45 | 16:43 | 14:58 | 4-6 | 2-2 | 0-0 | 0-1 | 0-0 | 0-0 | Butler 8, Arop 2 |
| Nov. 30 | LONG BEACH STATE | 11-0 | 1 st | 6:48 | 13:28 | 6:40 | 4-11 | 1-4 | 2-2 | 0-7 | 0-2 | 0-0 | Pulliam 4, Butler 3, Dinwiddie Jr. 2, |
| | | | | | | | | | | | | | Baker-Mazara 2 |
| Dec. 17 | vs. Saint Mary's@ | 11-0 | 1st | 5:12 | 13:50 | 8:38 | 5-11 | 1-1 | 0-0 | 0-5 | 0-3 | 0-2 | Tomaic, 3, Arop 2, Dinwiddie Jr. 2, |
| | | | | | | | | | | | | | Mensah 2, Pulliam 2 |
| Dec. 22 | UC SAN DIEGO | 10-0 | 1 st | 3:02 | 4:07 | 1:05 | 4-6 | 1-1 | 1-1 | 0-2 | 0-1 | 0-0 | Bradley 3, Mensah 3, Johnson 2, |
| | | | | | | | | | | | | | Tomaic 2 |
| Dec. 22 | UC SAN DIEGO | 14-0 | 2nd | 7:53 | 11:36 | 3:43 | 5-12 | 2-5 | 2-4 | 0-6 | 0-0 | 0-0 | Bradley 5, Pulliam 4, Arop 3, Mensah 2 |
| Jan. 8 | COLORADO STATE* (D) | 10-0 | 2nd | 4:57 | 18:02 | 13:05 | 4-4 | 2-2 | 0-0 | 0-4 | 0-4 | 0-0 | Bradley 8, Butler 2 |
| Jan. 8 | COLORADO STATE* (D) | 14-0 | 2nd | 4:16 | 4:16 | N/A | 5-7 | 2-2 | 2-2 | 0-4 | 0-3 | 0-0 | Baker-Mazara 7, Dinwiddie 3, Bradley 2, |
| | | | | | | | | | | | | | Johnson 2 |
| Jan. 22 | BOISE STATE* | 13-0 | 2nd | 8:44 | 9:48 | 1:04 | 6-11 | 1-3 | 0-2 | 0-6 | 0-2 | 0-1 | Butler 5, Bradley 4, Mensah 4 |
| Jan. 24 | UNLV* | 11-0 | 1st | 2:16 | 10:05 | 7:49 | 6-8 | 1-2 | 0-0 | 0-3 | 0-1 | 0-0 | Bradley 5, Butler 4, Mensah 2, Johnson 2 |
| Jan. 31 | NEW MEXICO* | 11-0 | 1st | 5:02 | 7:20 | 2:18 | 5-6 | 1-2 | 0-0 | 0-4 | 0-2 | 0-0 | Bradley 7, Johnson 4 |
| Feb. 4 | at Colorado State* | 13-0 | 2nd | 1:57 | 2:06 | 0:09 | 4-4 | 1-1 | 4-4 | 0-4 | 0-0 | 0-0 | Bradley 5, Butler 5, Johnson 3 |
| Feb. 6 | NEVADA* (D) | 12-0 | 1st | 7:10 | 7:40 | 0:30 | 3-9 | 1-3 | 5-8 | 0-8 | 0-4 | 0-0 | Bradley 8, Tomaic 4 |
| Feb. 12 | AIR FORCE* (D) | 12-0 | 2nd | 4:59 | 17:43 | 12:44 | 5-7 | 0-0 | 2-3 | 0-4 | 0-3 | 0-0 | Mensah 6, Butler 4, Bradley 2 |
| Feb. 15 | UTAH STATE* | 12-0 | 1st | 4:08 | 8:01 | 3:53 | 5-7 | 0-0 | 2-2 | 0-2 | 0-1 | 0-0 | Bradley 6, Arop 2, Baker-Mazara 2, |
| | | | | | | | | | | | | | Tomaic 2 |
| Feb. 19 | at Fresno State* | 10-0 | 2nd | 2:41 | 15:59 | 13:18 | 4-4 | 2-2 | 0-1 | 0-3 | 0-2 | 0-0 | Mensah 4, Baker-Mazara 3, Johnson 3 |
| Feb. 19 | at Fresno State* | 11-0 | 1st | 3:09 | 9:05 | 5:56 | 5-6 | 1-1 | 0-0 | 0-3 | 0-1 | 0-0 | Baker-Mazara 5, Johnson 4, Pulliam 2 |
| Mar. 3 | FRESNO STATE* | 11-0 | 1st | 4:10 | 14:54 | 10:44 | 4-6 | 2-3 | 1-1 | 0-2 | 0-1 | 0-0 | Arop 5, Pulliam 3, Seiko 3 |
| | | | | | | | | | | | • • | - 0 | p -, |

Caps denotes home game. D - Game what was played during the day. # - Paycom Wooden Legacy. @ - Footprint Center (Phoenix, Ariz.). * — Mountain West Game. ` - Mountain West Men's Basketball Championship (Thomas & Mack Center; Las Vegas, Nevada).

MISCELLANEOUS STATISTICS

San Diego State's Record When...

| | 2021-22 | Dutcher | SDSU | |
|-------------------------------------------------------------------|--------------|---------------|-----------------|-------------------------------------------------------------------------------------------------------------------------------------------------------------------------------------------------------------------------------------------------------------------------------------------------------------|
| Category | Season | Era | Streak | Note |
| Home | 14-1 | 67-9 | Won 7 | SDSU is 23-1 in its last 24, 41-4 in its last 45 and 50-5 in its last 55 home games; 16-game homecourt win streak snapped vs. Boise State (1-22-22) |
| Away | 5-5 | 31-21 | Won 2 | SDSU is 23-7 in its last 30 road games and 86-50 in its last 136 road games; Aztecs are 83-40 in last 123 road games vs. non-AP top 25 teams. |
| Neutral | 2-1 | 18-8 | Won 1 | Aztecs have won 51 of the last 76 games at neutral sites (51-26); Won three of last six meetings with AP Top 25 teams |
| Scoring First | 16-4 | 82-18 | Won 4 | SDSU is 199-52 in its last 251 games in which it has scored first. Last loss: at Boise State (2-22-22) |
| Opponent Scores First | 5-3 | 35-20 | Won 3 | SDSU is 24-8 in its last 32 and 106-46 in its last 152 games in which the opponent has scored first |
| Leading at Half | 20-1 | 103-12 | Won 11 | SDSU is 34-1 in its last 35; 72-4 in its last 76 and 166-20 in its last 186 games when ahead at half; 135-8 in last 143 at home when leading at half |
| Trailing at Half Tied at Half | 1-6 | 12-24 1-2 | Lost 5 Won 1 | SDSU is 17-35 the last 52 times trailing at the half and 43-64 since the start of '10-11 SDSU is 8-5 in last 13 games that have been tied at half |
| neu ui nun | | 1-2 | WUII I | וומו זו וופט וויפט וויפט וויפט וויפט ווויי פאוווען כי דו נעו זוו כי סי מ עכעכ |
| Leading with 5:00 Left | 19-0 | 108-7 | Won 35 | Won 361 of last 373; 164-game winning streak snapped vs. Boise (2-27-16); Last loss before 164-game winning streak: at UW (1-9-10); 35-game streak snapped vs. CSU (1-2-21) |
| Trailing with 5:00 Left | 2-6 | 6-28 | Won 1 | SDSU is 13-71 in its last 84; Last wins: vs. Fresno State (3-4-22), vs. Arizona State (11-18-21) |
| Tied with 5:00 Left | 0-1 | 3-3 | Lost 2 | SDSU is 6-6 in last 12 outlings |
| In Overtime | 1-0 | 2-0 | Won 5 | SDSU is 23-2 in its last 25 in OT; Last loss: at Cincinnati (12-17-14); Won last nine OT home games |
| SDSU Outrebounds Opp. | 17-1 | 83-10 | Won 6 | SDSU is 35-1 in its last 36; 52-2 in its last 54; 114-17 in its last 131 and 224-36 in its last 260 games |
| SDSU is Outrebounded | 2-7 | 28-28 | Lost 2 | SDSU is 18-13 in its last 31 and 68-58 in its last 126 games when outrebounded; Last win: at Nevada (3-5-22) |
| SDSU Commits Fewer TOs | 13-2 | 82-14 | Won 7 | SDSU is 54-8 in its last 62 and 127-21 in its last 148 when committing fewer turnovers. Last loss: vs. Boise State (1-22-22) |
| Opp. Commits Fewer TOs | 4-3 12-1 | 25-21 73-7 | Won 2 Won 9 | SDSU is 88-55 in its last 143 games when committing more turnovers; Last win: at Nevada (3-5-22) |
| SDSU More FT Attempts Opp. More FT Attempts | 8-6 | 40-26 | Won 1 | SDSU is 44-2 in its last 46 and 211-32 in its last 243 games in the category. Last loss: at Michigan (12-4-21) SDSU is 83-57 in its last 140 games in this category. Last win: at Nevada (3-5-22) |
| opp. moro i i zmompio | - 00 | 10 20 | 110111 | Joseph See St. In Total City St. Int. Carago, J. Cast. Inn. di Hottada (G. S. Z.) |
| SDSU Shoots Better than Opp. | 19-2 | 100-7 | Won 4 | SDSU is 18-1 in last 19; 72-3 in last 75; 102-7 in last 109; 262-17 in last 279 with higher FG pct. Last loss: at Boise State (2-22-22) |
| Opp. Shoots Better than SDSU | 2-5 | 16-31 | Won 1 | SDSU is 50-79 since the start of '10-11 when the opponent has a higher FG pct.; Last win: vs. Nevada (2-6-22) |
| SDSU Shoots 50% or Better SDSU Shoots Between 40-50% | 6-0 11-2 | 43-1 54-17 | Won 31 Won 1 | 70-game win streak snapped at California (12-8-18). Won 90 straight at home when FG pct. >= 50.0 pct. (last loss: UNLV, 1-26-02) Since March 3, 2010, SDSU is 149-35 overall and 79-10 at home |
| SDSU Shoots 40% or Less | 4-5 | 20-20 | Won 1 | SDSU is 150-27 when shooting 38.9 pct. or better (since Jan. 31, 2015); SDSU is 115-8 since Feb. 22, 2012, at home, when shooting at least 38.9 pct. |
| 220 0110013 1070 01 2033 | | 20 20 | | |
| Opp. Shoots 50% or Better | | 2-11 | Lost 1 | Last win: at Air Force (1-22-21) |
| Opp. Shoots Between 40-50% | 4-4 | 36-20 | Won 4 | Last loss: at Colorado State (2-4-22); Last win: vs. Utah State (2-15-22) |
| Opp. Shoots 40% or Less Opp. Shoots 35% or Less | 17-3 7-2 | 79-7 37-2 | Won 4 Won 1 | SDSU is 57-4 in last 61; 288-37 in last 325 times the opponent has shot 40 pct. or less;. Last loss: at Boise State (2-22-22) Had won 35 straight until vs. Boise State (1-22-22); Prior last loss in the category was at CSU (2-25-17); SDSU 34-1 in last 35 gms. at Viejas dating back to 12-18-15 (GCU) |
| Орр. 3110013 03/8 01 1633 | 1-2 | 37-Z | WUILI | Titul Wolf 35 shruight trillin vs. Dobe Stute (1-22-22), Thor tusi toss in the tulegory was at Cot (2-25-17), 3000-371 in tusi 35 gins. (if repus during back to 12-10-17 (OCC) |
| SDSU Bench Outscores Opp. | 15-5 | 71-16 | Won 2 | SDSU is 50-8 in its last 58 and 198-40 in this category since the beginning of the 2010-11 season; Aztecs are 166-36 in last 202 games |
| Opp. Bench Outscores SDSU | 5-2 | 43-21 | Won 1 | SDSU is 99-55 in this category since the beginning of the 2010-11 season |
| CDCII C I Tl (0 | 0.7 | 1.15 | 10 | CDCII : 04.43 : 3: ha /7 |
| SDSU Scores Less Than 60 SDSU Scores At Least 60 & Less Than 7 | 0-6 0 9-1 | 1-15 33-15 | Lost 9 Won 8 | SDSU is 24-43 in its last 67 games when scoring less than 60 points; Last win: vs. San Jose State (12-8-19) SDSU is 89-38 in its last 127 games. Last loss: at Brigham Young (11-12-21); SDSU has won 34 straight games when scoring at least 65 points and 67-1 since March 15, 2019 |
| SDSU Scores Between 70-79 | 11-0 | 43-5 | Won 30 | SDSU is 45-5 in last 50, 132-13 in its last 145 when scoring 70-79. Last loss: vs. Fresno State (3-6-19); 47-3 at home in last 50 |
| SDSU Scores Between 80-89 | 1-0 | 26-3 | Won 19 | SDSU is 47-5 in its last 52 games when scoring between 80-89 points |
| SDSU Scores Between 90-99 | | 13-0 | Won 28 | The Azters have won 28 straight games and are 38-2 since 1999-2000 when scoring 90+ points |
| SDSU Scores 100+ | | 1-0 | Won 27 | The Aztecs have won 27 straight games when reaching triple digits. SDSU is 4-0 in games where it has scored 100+ points since the 1999-2000 season. |
| Opp. Scores Less Than 50 | 4-1 | 13-1 | Won 2 | SDSU is 17-1 in last 18; 66-4 in last 70 in this category (losses: at UW, 12-7-14; vs. Wyo., 3-14-15; Little Rock, 11-21-15; vs. Boise 1-22-22) |
| Opp. Scores Less Than 60 | 13-4 | 64-6 | Won 1 | SDSU is 73-6 in its last 79 games in the category; Last loss: at Boise State (2-22-22) |
| | | | | SDSU is 130-4 the last 134 home games when holding the opponent to 60 points or less (last loss: vs. Boise State, 1-22-22) |
| Opp. Scores Between 50-59 | 8-2 | 50-4 | Won 1 | SDSU is 50-4 in its last 54 games and 90-12 in last 102 games in this category; 76-2 in last 78 home games |
| Opp. Scores Between 60-69 Opp. Scores Between 70-79 | 7-1 1-2 | 36-8 16-11 | Won 7 Won 1 | SDSU is 19-2 in last 21 games; 91-30 in the category since the start of 2010-11. SDSU is 32-32 in its last 64 games when allowing between 70-79 points |
| Opp. Scores Between 80-89 | 1.2 | 1-10 | Lost 4 | SDSU is 3-15 since the beginning of the 2010-11 season in this category. |
| Opp. Scores Between 90-99 | | 0-3 | Lost 3 | SDSU snapped a 24-game losing streak in the category by winning at TCU (3-3-12) |
| Opp. Scores 100+ | | | Lost 9 | The Aztecs are 0-3 in this category since the 1999-2000 season. |
| Wearing Black | 6-5 | 39-25 | Won 2 | SDSU is 25-8 in last 33 and 82-56 in its last 138 in the black uniforms: Last worn at home: vs. Air Force (2-12-22) |
| Wearing Alternate Black (Red Writi | | 14-4 | Lost 1 | Worn at San Diego, vs. Creighton, at CSU, at USU, at WYO, at Fresno State, at UNLY, at UNM, at AFA at Boise State, vs. UNLY, at NEV, at ASU, vs. SMC |
| Wearing Red | g, . c | 2-0 | Won 3 | Aztecs are 17-5 in their last 22 when wearing red since the start of 2010-11; Last worn: vs. Nevada (1-18-20) |
| Wearing White | 14-2 | 71-13 | Won 7 | 42-4 in last 46; Last worn on the road at Fresno State (2-20-21); Last neutral: vs. Southern California (11-26-21); 15-game win streak ended vs. Utah State (3-7-20) |
| Wearing Retro White | | 3-1 | Won 2 | Wore vs. USD and vs. No. 2/3 Kansas in 2015-16; vs. Alabama State, Wyoming, Air Force in 2016-17; vs. Georgia and California, USU, CSU in 2017-18 |
| Wearing Retro White Shorts Wearing Camouflage | | 7-0 | Won 7 Lost 1 | Debuted vs. Colorado State (1-4-21) SDSU lost to No. 9/9 Syracuse (11-11-12) |
| Wearing Pewter Gray | | | Won 2 | Uniforms made its debut vs. USD (12-15-12); Also worn against UNLV (1-16-13), FS (2-9-13), BSU (3-13-13) |
| Wearing Turquoise | 1-0 | 5-0 | Won 8 | Made its debut vs. Bakersfield (11-20-14); Also vs. SD Christian (11-18-15), vs. Savannah St. (11-28-16), vs. McNeese (11-17-17), Jackson St. (11-27-18), |
| | | | | Tennessee State (11-25-19), UC Irvine (11-27-20), UT Arlington (11-20-21) |
| On Manday | 2.0 | 7 1 | Wan 4 | Aztecs are 19-3 on Monday since the beginning of 2010-11. Last loss: vs. (1/1) Duke (11-19-18) |
| On Monday On Tuesday | 3-0 3-1 | 7-1 19-6 | Won 6 Lost 1 | SDSU is 51-13 in its last 64 games played on Tuesday. Last loss: at Utah State (2-26-19) |
| On Wednesday | 3-1 | 21-6 | Won 1 | SDSU is 36-10 in last 46 and 66-18 in its last 84 agmes played on Wednesday |
| On Thursday | 3-0 | 16-2 | Won 7 | Aztecs played just 40 Thursday games since the start of the 2010-11 season. |
| On Friday | 2-3 | 13-5 | Won 1 | SDSU is 35-10 in its last 45 games played on the day |
| On Saturday On Sunday | 6-2 1-0 | 34-17 7-1 | Won 3 Won 7 | SDSU is 88-41 in its last 129 games played on Saturday. Seven-game win streak snapped vs. UNLY (2-22-20) The Azters have played only 28 Sunday games since the beginning of the 2010-11 campaign (20-8) |
| On Junuay | 1-0 | 1-1 | WUII / | The Aziets have have only 20 soliday gaines since the beginning of the 2010-11 campaigh (20-0) |
| In November | 5-2 | 25-6 | Won 1 | SDSU is 59-15 in November since the beginning of the 2010-11 campaign |
| In December | 3-1 | 18-7 | Won 3 | The Aztecs are 62-16 in their last 78 games played in December. Last loss: at Michigan (12-4-21) |
| In January | 4-2 | 28-12 | Won 1 | SDSU is 56-19 in last 74 and 72-23 in last 95 January games |
| In February In March | 7-2 2-0 | 31-7 15-6 | Won 2 Won 2 | SDSU is 58-20 in its last 78 games played during the month The Aztecs are 61-23 in their last 84 March games |
| | 2.0 | 130 | 11311 2 | me meet the extra main tool or more species |