

UC San Diego Intercollegiate Athletics • 9500 Gilman Drive, RIMAC 4th Floor • La Jolla, CA 92093-0531



Athletic Communications (MBB) Jeff Tourial • jtourial@ucsd.edu O: 858-246-5393 • C: 650-483-0877

### 2022-23 SCHEDULE & RESULTS

DATE OPPONENT TIME/RESULTS

### **NOVEMBER**

7	SEATTLE (ESPN+)	L, 71-85
12	SACRAMENTO STATE (ESPN+)	L, 55-65
15	CAL (ESPN+)	W, 64-62
18	at Navy (ESPN+) L	69-78 (OT)
19	vs. Youngstown State	L, 54-73
22	at George Washington (ESPN+	) W, 75-70
27	at Fastern Michigan (FSPN+)	W 66-63

### **DECEMBER**

1	at San Diego	PPD
2	BETHESDA (ESPN+)	W, 81-76
12	at San Diego	L, 58-84
14	at Nevada	L, 56-64
17	OCCIDENTAL (ESPN+)	W, 91-55
20	at San Diego State (FS1)	7:30 PM
29	-+   D - C+-+-* (ECDN -)	7.00 DM
25	at Long Beach State* (ESPN+)	7:00 PM

### **JANUARY**

5	HAWAI'I* (ESPN+)	7:00 PM
11	UC RIVERSIDE* (ESPN+)	7:00 PM
14	at CSU Bakersfield* (ESPN+)	2:00 PM
16	UC DAVIS* (ESPN+)	3:00 PM
19	at Cal Poly* (ESPN+)	7:00 PM
21	Long Beach State* (Spectrum)	3:00 PM
26	at CSUN* (ESPN+)	7:00 PM
28	at UC Riverside* (Spectrum)	1:00 PM

### FEBRUARY

2	UC IRVINE* (ESPN+)	7:00 PM
4	CSU BAKERSFIELD* (ESPN+)	7:00 PM
9	at Hawai'i*	9:00 PM
15	CAL STATE FULLERTON* (ESPN+)	7:00 PM
18	CSUN* (ESPN+)	7:00 PM
20	at UC Davis* (ESPN+)	3:00 PM
23	at UC Irvine* (ESPN+)	7:00 PM
25	UC SANTA BARBARA* (ESPN+)	7:00 PM

### MARCH

2	CAL POLY* (ESPN+)	7:00 PM
4	at Cal State Fullerton*	6:00 PM

\* – Big West opponent; All times Pacific and subject to change; Home games in **BOLD**; [#] - Indicates national ranking (AP) (ESPN+) - Game broadcast on ESPN+ (FS1) - Televised on Fox Sports 1 (Spectrum) - Televised on Spectrum SportsNet

### **REFERENCE TO UC SAN DIEGO**

When referring to the University, please use UC San Diego or the institution's full title, University of California San Diego. No hyphens or commas should be used when spelling out the full name of the University. Graphics and score bugs may read "UCSD" if there are space limitations.

### **GAME 12**



# UC San Diego (5-6) at San Diego State (8-3)

Dec. 20, 2022 • 7:30 p.m.
Viejas Arena (12,414) • San Diego
Broadcast: FS1
Live Stats: UCSDTritons.com



### **SERIES HISTORY**

All-Time vs. San Diego State	0-11
at UC San Diego	0-0
at San Diego State	0-10
Neutral	0-1
Streak	L11
Last UC San Diego Win	N/A
Last SDSU Win78-57	7 (12/22/21)

### LAST TIME VS. SAN DIEGO STATE

UC San Diego sophomore Jake Kosakowski scored a then-career-high 18 points and three Tritons scored in double figures, but it wasn't enough as San Diego State downed UC San Diego, 78-57, inside Viejas Arena in front of 10,912 on Dec. 22, 2021.

### **TONIGHT'S MATCHUP**

The UC San Diego men's basketball team wraps up non-conference play on Tuesday night when the Tritons travel 19 miles southeast to face the San Diego State Aztecs. Last time out, the Tritons got back on track with a resounding 91-55 victory over Occidental, scoring a season-high points while surrendering the fewest points in any game so far this season.

Meantime, San Diego State last played on Dec. 12 in a 33-point home win over Kennesaw State. The Aztecs and Tritons have squared off just once as Division I foes – a 78-57 San Diego State victory last season.

### **LAST TIME OUT**

UC San Diego drained a season-high 16 three-pointers and the Tritons rolled to a 91-55 victory over visiting Occidental Saturday afternoon at LionTree Arena. Bryce Pope scored a game-high 20 and Jake Kosakowski scored 18 and knocked down a season-high six from beyond the arc in the victory for the Tritons (5-6). Francis Nwaokorie scored 16 and grabbed nine rebounds for UC San Diego, which snapped a two-game slide.

### **NWAOKORIE IS UCU ATHLETE OF THE WEEK**

UC San Diego sophomore **Francis Nwaokorie** was named University Credit Union Athlete of the Week on Monday. He averaged 13.3 points and 6.7 rebounds per contest over three games last week,

UC SAN DIEGO'S LAST GAME STARTERS								
No.	Player	Pos.	Ht.	Wt.	Yr.	PPG	RPG	APG
0	Roddie Anderson III	G	6-2	190	Fr.	9.6	3.1	3.3
22	Jace Roquemore	G	6-5	170	RS-Jr.	5.8	2.5	3.0
4	Bryce Pope	G	6-3	185	RS-Jr.	18.6	3.2	1.4
35	Francis Nwaokorie	F	6-7	220	So.	9.1	7.1	1.3
25	Emmanuel Tshimanga	С	7-0	270	RS-Jr.	8.0	7.8	0.8

### UC SAN DIEGO OFF THE BENCH

No.	Player	Pos.	Ht.	Wt.	Yr.	PPG	RPG	APG
1	Jake Kosakowski	F	6-6	200	RS-Jr.	6.2	1.9	0.5
2	Michael Pearson, Jr.	G	5-9	160	So.			
3	Justin DeGraaf	F	6-7	210	So.	2.9	2.2	0.4
5	Cade Pendleton	F	6-10	210	Fr.			
10	Camden McCormick	G	6-3	190	Fr.	0.8	1.0	0.5
15	Quin Patterson	G/F	6-7	205	Fr.	1.8	1.0	0.0
20	Vuk Vulikic	G	6-5	205	Jr.	1.4	0.7	1.0
33	J'Raan Brooks	F	6-9	215	Sr.	9.9	6.0	1.5
43	Fallou Cisse	F	6-7	216	RS-Fr.			

# **QUICK FACTS**

## **University** Location .....La Jolla, Calif. Enrollment ...... 42,968 (total enrollment, fall 2022) Nickname ...... Tritons Colors......Blue (PMS 2767 C), Gold (PMS 116 C) Affiliation....NCAA Division I (transition until 2024) Conference.....Big West Chancellor......Pradeep K. Khosla Director of Athletics.....Earl W. Edwards Faculty Representative ......Cliff Kubiak Senior Women's Administrator.....Sara Allard Athletic Dept. Phone......858-534-4211 Triton Box Office ...... 858-534-1430 Assoc. AD Ticket Sales & Operations... Steven Gilmore Home Facility .....LionTree Arena Website .....www.UCSDTritons.com

# **UC San Diego Men's Basketball History**

1965-66
2020-21
783-722
25-32
0/0
6/4
2020

### **Staff Information**

Head CoachEric Olen (10th Season)
Alma MaterSpring Hill College, '04
UC San Diego Record184-88
Career RecordSame
Associate Head CoachClint Allard (13th Season)
Alma MaterUC San Diego, '08
Assistant CoachNick Booker (3rd Season)
Alma Maters Davidson College, '04
Assistant CoachTom Tankelewicz (1st Season)
Alma Mater Western Carolina, '14
Director of RecruitingSam Stapleton (2nd Season)
Alma MaterOccidental '13
Director of OperationsMikey Howell (1st Season)
Alma MaterUC San Diego '21
Sports Performance Matt Gould
Athletic TrainerLiam Higginson
Basketball Office Phone 858-822-6553

### **Team Information**

<u>realli illiorillation</u>	
Starters Returning/Lost	3/2
Newcomers	5
2021-22 Record	13-16
Home	9-4
Away	4-11
Neutral	0-1
2021-22 Conference Record (Big West)	7-11*
Finish	N/A
*Pacardus Pia Wast sch	odulo

\*Record vs. Big West schedule

shooting 55.6% overall and 40% from beyond the arc. Nwaokorie has established a new season-high in points scored in each of his last four games, including a 16-point, nine rebound effort over 22 minutes in Saturday's win over Occidental.

### **BRYCE IS A STAR!**

UC San Diego redshirt junior guard **Bryce Pope** was recognized by the San Diego Sports Association as a Star of the Month for November. Pope averaged 19.3 points per game over seven November games. Pope drained 18 three-pointers in the month and shot 79.2% (19-24) at the free throw line while posting a 2.00 assist-to-turnover ratio. In the Tritons' win at George Washington, Pope connected on 11-of-16 field goal tries, scoring a career-high 31 points. It was the second-ever 30-plus point effort by a Triton in UC San Diego's Division I era.

### POPE POURS 'EM IN

**Bryce Pope's** 31-point game in the win at George Washington (Nov. 22) was second-most in a single game scored by a Triton during the program's Division I era. He ranks third in The Big West in scoring with 18.5 points per game.

Name	Date	Opponent	Points	Game Score
Toni Rocak	Dec. 30, 2021	vs. UC Santa Barbara	34	W, 85-83 (OT)
Bryce Pope	Nov. 22, 2022	at George Washington	31	W, 75-70

### **BROOKS COMES UP BIG**

Senior forward **J'Raan Brooks** scored 16 points and corralled 13 rebounds – both career highs – in UC San Diego's win over Bethesda (Dec. 2). His seven field goals and two steals that night were also new personal bests. He was named UCU Athlete of the Week on Dec. 5.

### **TSHIMANGA POSTS UP**

Junior transfer **Emmanuel Tshimanga** pulled down a career-high 13 rebounds, blocked a pair of shots, and scored six points over 21 minutes in the Tritons' win at Eastern Michigan (Nov. 27).

### **POPE PUTS IT AWAY**

In UC San Diego's victory over Cal (Nov. 15), **Bryce Pope** hit a contested three-pointer with just 10.9 seconds to play, lifting the Tritons to a 64-62 win. This wasn't the first Time the shooting guard came up big late in a game. Last season at CSU Bakersfield, Pope hit the game winning jumper in the paint with 1.4 seconds on the clock (March 3).

### TIME TRAVEL

The Nov. 18 game at Navy marked UC San Diego's first in the Eastern time zone since the then-Division II Tritons played an exhibition game at Pittsburgh in October 2013. That game marked **Eric Olen**'s first as Tritons' head coach. This year's schedule features games in five states plus Washington, D.C.

### PRODUCTION OFF THE BENCH

In UC San Diego's season opener vs. Seattle U (Nov. 7), the Tritons received a combined 25 points off the bench from a pair of newcomers: freshman point guard **Roddie Anderson III** scored 10 while adding six rebounds and five assists in his first collegiate game. Playing his first game as a Triton, junior center **Emmanuel Tshimanga** added 15 points and a pair of blocked shots over 15 minutes.

### **KOS AND EFFECT**

Junior forward **Jake Kosakowski** led the nation in three-point field goal percentage last season, connecting on 47.3% of his attempts from beyond the arc. His 70 made threes led The Big West. He knocked down a career-best eight at Long Beach State (Feb. 24).

### MAKING THEIR MARK FROM DISTANCE

UC San Diego led The Big West in three-point field goals (265) and three-point field goal percentage (.370) last season.

### A BIG WELCOME TO NWAOKORIE

Sophomore forward **Francis Nwaokorie** was a finalist for the Kyle Macy Award in 2022, given to the nation's top Division I freshman. In his first season at UC San Diego, Nwaokorie made quite an impact. He started 24 games, averaging 11.8 points and 5.8 boards per contest. In a win over then-first place Cal State Fullerton on Feb. 26, he scored a career-high 23 points while grabbing nine rebounds.

Nwaokorie was named to the Zootown Classic All-Tournament Team and at season's end, he was named the top freshman in the Big West by the web site hoopshd.com.

### **NEW LOOK TO BIG WEST STANDINGS**

Now in year three of its four-year NCAA reclassification to Division I, UC San Diego will be included in The Big West standings for the first time. The conference elected to exclude the Tritons from the standings and conference statistics in each of the last two seasons.

202	2-23 UC SAN DII	EGO M	IEN'S B	ASKET	BALL R	OSTER	
NO.	NAME	POS.	HT.	WT.	YR.	MAJOR	HOMETOWN/PREVIOUS SCHOOL
0	Roddie Anderson III	G	6-2	190	Fr.	Education Services	Huntington Beach, Calif./Fountain Valley HS
1	Jake Kosakowski	F	6-6	200	R-Jr.	Communication	Las Vegas, Nev./Whitney Young HS
2	Michael Pearson, Jr.	G	5-9	160	So.	Communication	Tracy, Calif./Modesto Christian HS
3	Justin DeGraaf	F	6-7	210	So.	Math-Computer Science	Hudsonville, Mich./Bosco Institute
4	Bryce Pope	G	6-3	185	R-Jr.	Real Estate and Development	San Diego, Calif./Torrey Pines HS
5	Cade Pendleton	F	6-10	210	Fr.	International Business	Chattanooga, Tenn./East Hamilton HS
10	Camden McCormick	G	6-3	190	Fr.	International Business	San Diego, Calif./Francis W. Parker School
15	Quin Patterson	G/F	6-7	205	Fr.	Undeclared	Snoqualmie, Wash./Mount Si HS
20	Vuk Vulikic	G	6-5	205	Jr.	Communication	Belgrade, Serbia/Sveti Nikola Secondary
22	Jace Roquemore	G	6-5	170	R-Jr.	Communication	Henderson, Nev./Foothill HS
25	Emmanuel Tshimanga	С	7-0	270	R-Jr.	Sociology	Montreal, Quebec/Bella Vista Prep (Ariz.)
33	J'Raan Brooks	F	6-9	215	Sr.	Ethnic Studies	Seattle, Wash./Garfield HS
35	Francis Nwaokorie	F	6-7	220	So.	Public Health	Brooklyn Park, Minn./Champlin Park HS
43	Fallou Cisse	F	6-7	216	R-Fr.	Communication	Thies, Senegal/Prolific Prep(Calif.)

# **2022-23 COACHING STAFF**

COACH	POSITION	YEARS	ALMA MATER (YR. GRADUATED)
Eric Olen	Head Coach	10th Season	Spring Hill College (2004)
Clint Allard	Associate Head Coach	13th Season	UC San Diego (2008); Concordia Irvine (2010)
Nick Booker	Assistant Coach	3rd Season	Davidson (2004); Azusa Pacific (2010)
Tom Tankelewicz	Assistant Coach	1st Season	Western Carolina (2014); North Carolina-Greensboro (2018)
Sam Stapleton	Director of Recruiting	2nd Season	Occidental College (2013)
Mikey Howell	Director of Operations	1st Season	UC San Diego (2021)

# **PRONUNCIATION GUIDE**

NAME	PRONUNCIATION	N/
1 Jake Kosakowski	KAHZ-uh-COW-skee	35
3 Justin DeGraaf	de-GRAF	43
20 Vuk Vulikic	VOOK VOOL-ih-kitch	43 Co
22 Jace Roquemore	ROCK-uh-more	Co
25 Emmanuel Tshimanga	che-MANG-uh	Co
33 J'Raan Brooks	juh-RON	

NAME	PRONUNCIATION
35 Francis Nwaokorie	wuh-CORE-e-uh
43 Fallou Cisse	fah-LOO SEE-say
Coach Eric Olen	OH-lin
Coach Clint Allard	(rhymes with "mallard")
Coach Tom Tankelewicz	TANK-uh-wits

# **ROSTER BREAKDOWN**

<u>By Counti</u>	<u>ry/State</u>	<u>By Year</u>				
<b>Canada (1)</b> Emmanuel Tshimanga	<b>Minnesota (1)</b> Francis Nwaokorie	<b>Seniors (1)</b> J'Raan Brooks	<b>Sophomores (3)</b> Justin DeGraaf Francis Nwaokorie			
<b>Senegal (1)</b> Fallou Cisse	<b>Nevada (2)</b> Jake Kosakowski	Juniors (5) Jake Kosakowski	Michael Pearson, Jr.			
<b>Serbia (1)</b> Vuk Vulikic	Jace Roquemore  Tennessee (1)  Cade Pendleton	Bryce Pope Jace Roquemore Emmanuel Tshimanga Vuk Vulikic	Freshmen (5) Roddie Anderson III Fallou Cisse Camden McCormick			
California (4) Roddie Anderson III Camden McCormick Michael Pearson, Jr. Bryce Pope	<b>Washington (2)</b> J'Raan Brooks Quin Patterson	Vakvamite	Quin Patterson Cade Pendleton			
<b>Michigan (1)</b> Justin DeGraaf						

2022-23 F	RECO	RD W	VHEN		UC	SAN	DIEGO B	Y THE NUMBERS		
CATEGORY	Н	R	N	0	LED TEAM IN SCORING (TII	ES INCLUD	ED)	LED TEAM IN BLOCKS (1	IES INCLUD	ED)
						2022-23	CAREER		2022-23	CAREER
Scoring First	1-1	1-3 1-0	0-0	2-4 3-2	Bryce Pope	9	20	Francis Nwaokorie	4	12
Opponents Scoring First	2-1	1-0	0-1	3-2	Francis Nwaokorie		4	Emmanuel Tshimanga	5	5
Lead at Half	3-0	2-1	0-1	5-2	Jake Kosakowski		3	Jace Roquemore	1	5
Trail at Half	0-2	0-2	0-0	0-4	Roddie Anderson III	1	1	Bryce Pope	1	2
Tied at Half	0-0	0-0	0-0	0-0	J'Raan Brooks	1	1	Jake Kosakowski		2
Overtime	0-0	0-1	0-0	0-1	Michael Pearson Jr.		1	Roddie Anderson III	1	1
vs. Top-25	0-0	0-0	0-0	0-0	Vuk Vulikic		1	Justin DeGraaf	1	2
D :	1.0	1.0						Vuk Vulikic		1
Decided by 1-4 Points Decided by 5-9 Points	1-0 1-0	1-0 1-2	0-0	2-0 2-2	LED TEAM IN REBOUNDING	G (TIES IN	CLUDED)			
Decided by 10-20 Points	0-2	0-0	0-0	0-3		2022-23		DOUBLE-DOUBLES	2022-23	CAREER
Decided by 21+ Points	1-0	0-1	0-0	1-1	Francis Nwaokorie	1	14	Francis Nwaokorie	1	3
					Emmanuel Tshimanga	7	7	J'Raan Brooks	1	1
Scoring 100+	0-0	0-0	0-0	0-0	Jace Roquemore	•	4			
Scoring 90-99	1-0	0-0	0-0	1-0	J'Raan Brooks	3	3	DOUBLE-FIGURE POINTS		CAREER
Scoring 80-89	1-0	0-0	0-0	1-0	Roddie Anderson III	1	1	Bryce Pope	9	33
Scoring 70-79	0-1	1-0	0-0	1-1	Bryce Pope	'	1	Francis Nwaokorie	4	21
Scoring 60-69	1-0	1-1 0-2	0-0	<u>2-1</u> 0-4	bryce r ope		'	Jake Kosakowski	1 1	12
Scoring 50-59 Scoring 40-49	0-1 0-0	0-2	0-1 0-0	0-4	LED TEAM IN ASSISTS (TIE	SINCLUD	:D)	Jace Roquemore Roddie Anderson III	1 5	8 5
Jeoning TU-47	U-U	0-0	0-0	U-U	LED I EVINI III WOOIDID (IIE	2022-23		J'Raan Brooks	5 5	5 5
Opp. Scoring 100+	0-0	0-0	0-0	0-0	Jace Roguemore	6	26	Emmanuel Tshimanga	2	2
Opp. Scoring 90-99	0-0	0-0	0-0	0-0	Roddie Anderson III		-	Justin DeGraaf	_	1
Opp. Scoring 80-89	0-1	0-1	0-0	0-2		7	7	Michael Pearson Jr.		1
Opp. Scoring 70-79	1-0	1-1	0-1	2-2	Francis Nwaokorie	1	5	menaeri carson sii		·
Opp. Scoring 60-69	1-1	1-1	0-0	2-2	Bryce Pope	1	3	20-PLUS POINT GAMES	2022-23	CAREER
Opp. Scoring 50-59	1-0	0-0	0-0	1-0	Vuk Vulikic		2	Bryce Pope	5	10
Opp. Scoring 49 or less	0-0	0-0	0-0	0-0	Emmanuel Tshimanga	1	1	Francis Nwaokorie		3
50 L 5C D-t	1.0	1.0	0.0	2.0	Michael Pearson Jr.		1	Jake Kosakowski		2
50-plus FG Pct. 40-49.9 FG Pct.	1-0 1-1	1-0 1-2	0-0	2-0 2-3						
39.9-minus FG Pct.	1-1	0-1	0-0	1-3	LED TEAM IN STEALS (TIES	INCLUDE	D)	DOUBLE-FIGURE REBOUN	DS 2022-23	CAREER
33.5 IIIIII 43 I G I Ct.	- ' '	01	01			2022-23	CAREER	Francis Nwaokorie	2	4
Opp. 50-plus FG Pct.	0-0	0-1	0-1	0-2	Jace Roquemore	4	15	Emmanuel Tshimanga	3	3
Opp. 40-49.9 FG Pct.	2-2	1-1	0-0	3-3	Bryce Pope	3	9	Jace Roquemore		2
Opp. 39.9-minus FG Pct.	1-0	1-1	0-0	2-1	Francis Nwaokorie Roddie Anderson III	3 5	10 5	J'Raan Brooks	1	1
					Jake Kosakowski	Э	3			
Better FG Pct. than Opp.	1-1	2-1	0-0	3-2	Vuk Vulikic	1	2			
FG Pct. is Equal	0-0	0-0	0-0	0-0	J'Raan Brooks	1	1			
Opp. Better FG Pct.	2-1	0-2	0-1	2-4	Camden McCormick	1	1			
80-plus FT Pct.	2-0	0-1	0-0	2-1	Quin Patterson	1	1			
70-79 FT Pct.	0-1	0-2	0-0	0-3	Emmanuel Tshimanga	1	1			
69-minus FT Pct.	1-1	2-0	0-1	3-2	WINS VS. LOSSES					
					CATEGORY		WINS	LOSSES		
Better FT Pct. than Opp.	2-2	0-2	0-0	2-4	Points per game		75.4	60.5		
FT Pct. is Equal	0-0	0-0	0-0	0-0	Opponents points per o	namo	65.2	74.8		
Opp. Better FT Pct.	1-0	2-1	0-1	3-2	Field goal percentage	yanne	.439	.396		
Outrobounding Opp	2.0	1 1	0.1	4.2						
Outrebounding Opp. Rebounds are Equal	3-0 0-0	1-1 0-0	0-1 0-0	<u>4-2</u> 0-0	Opponent field goal pe	rcentage	.411	.454		
Outrebounded by Opp.	0-0	1-2	0-0	1-4	3-point FG percentage		.338	.276		
outresourace by Opp.	0 2	1 4	0 0		Opponent 3-point FG p			.422		
Fewer TO than Opp.	2-1	0-1	0-0	2-2	Free-Throw Percentage		.692	.734		
Turnovers are Equal	0-0	0-0	0-1	0-1	Rebounds per game		39.8	34.7		
More TO than Opp.	1-1	2-2	0-0	3-3	Rebound Margin		+6.6	-1.7		
					Assists per game		12.8	12.3		
5 in Double Figures	0-0	0-0	0-0	0-0	Turnovers per game		11.8	12.7		
4 in Double Figures	1-1	0-0	0-0	1-1	Turnover margin		+0.4	-3.0		
3 in Double Figures	2-0	1-0	0-0	3-0	Steals per game		7.6	4.8		
2 in Double Figures 1 in Double Figures	0-1 0-0	0-3 1-0	0-0 0-1	<u>0-4</u> 1-1	Blocks per game		1.8	2.2		
i iii Double rigures	U-U	1-0	U-1	1-1	Diocito per garrie		1.0	۷,۲		
Bench Scores More	2-1	2-1	0-0	4-2	SCORING MARGIN TRA	CKED				
Bench Scoring Is Equal	0-0	0-0	0-0	0-0	SCORING WARGIN TRA	TCREK				
Opp. Bench Scores More	1-1	0-2	0-1	1-4	Total	1-5	6-10	11-15 16-20 2°	l+	
					Win	4			1	
Wearing Blue	1-0	2-3	0-0	3-3	Loss		3		<u> </u>	
Wearing White	2-2	0-0	0-1	2-3						



In the third year of their NCAA-mandated four-year reclassification to Division I, the Tritons are not eligible to compete in NCAA postseason events. However, beginning this season, The Big West has chosen to include UC San Diego in the conference standings and statistics.

### 2022-23 BIG WEST STANDINGS

	Big \	Vest	Games	All Games			
Team	w	L	Pct.	w	L	Str	
UC Santa Barbara	0	0	.000	8	2	W4	
Hawai'i	0	0	.000	6	3	W1	
UC Davis	0	0	.000	7	4	L1	
UC Irvine	0	0	.000	7	4	L1	
UC Riverside	0	0	.000	6	4	L1	
Cal Poly	0	0	.000	5	5	L2	
UC San Diego	0	0	.000	5	6	W1	
CSU Bakersfield	0	0	.000	4	6	L3	
Cal State Fullerton	0	0	.000	4	6	L5	
Long Beach State	0	0	.000	4	6	L3	
CSUN	0	0	.000	2	7	L2	

### **BIG WEST PLAYERS OF THE WEEK**

Week	.Player	Team
N14	.DJ Davis	UC Irvine
N21	.Latrell Wrightsell	Cal State Fullerton
N28	.Flynn Cameron	UC Riverside
D05	Brantly Stevenson	Cal Poly
D12	.Zyon Pullin	UC Riverside
D19	.Elijah Pepper	UC Davis

### 2022-23 BIG WEST COACHES' POLL

Team (First Place Votes)	Points
1. UC Santa Barbara (9)	99
2. Hawai'i (1)	86
3. Long Beach State (1)	84
4. UC Irvine	73
5. UC Riverside	56
6. UC Davis	54
7. Cal State Fullerton	51
8. CSU Bakersfield	32
9. Cal Poly	29
10. UC San Diego	23
11. CSUN	18

### SEVEN NAMED TO NABC HONORS COURT FOR ACADEMIC SUCCESS

Seven UC San Diego men's basketball scholar-athletes were named to the National Association of Basketball Coaches (NABC) Honors Court for excelling in the classroom. **J'Raan Brooks, Matt Gray, Jake Killingsworth, Jake Kosakowski, Justin Pratt, Jace Roquemore** and **Lunden Taylor** represent the Tritons on this year's Honors Court. UC San Diego is also a recipient of the 2021-22 NABC Team Academic Excellence Award.

The NABC Team Academic Excellence Awards recognize men's basketball programs that completed the 2021-22 academic year with a team GPA of 3.0 or higher. The NABC Honors Court, meanwhile, includes junior, senior and graduate student men's basketball players who finished the 2021-22 year with a cumulative GPA of 3.2 or higher.

### **OUR HOME HAS A NEW NAME!**

UC San Diego's basketball home has been named **LionTree Arena** in recognition of a \$5 million gift for scholar-athletes from LionTree, an independent investment and merchant bank with expertise in technology, media and the digital economy. LionTree was founded by UC San Diego alumnus Aryeh B. Bourkoff, who also serves as the firm's CEO. LionTree's gift is the largest ever received by UC San Diego Athletics, establishing the LionTree Endowed Scholarship Fund to support scholar-athletes. The gift total contributed to the Campaign for UC San Diego, which concluded on June 30, 2022. Bourkoff also serves as co-chair of the Campaign for UC San Diego Cabinet.

### **DIVISION I FIRSTS**

First Season 2020-21

First Game Dec. 22, 2020 vs. Saint Katherine First Win over Division I Opponent Jan. 22, 2021 vs. UC Davis

First Basket vs. D1 Opponent Jace Roquemore (1/8/21) vs. UC Irvine

First Division I Road Win Nov. 9, 2021 at Cal First Big West Road Win Feb. 3, 2022 at CSUN

### ON THE MOVE

After 20 seasons playing as an NCAA Division II team, the entire athletics program is in its third year of a four-year transition to NCAA Division I, culminating in full DI status as a member of The Big West for the 2024-25 academic year. At that time, all sports will be eligible for conference and NCAA postseason play.

### WHY THE TRITONS?

The Triton is described as the offspring of Poseidon and Amphitrite, a demigod of the sea with a lower part of the body like that of a fish. It is known as a mighty and fierce sea warrior. Given UC San Diego's close proximity to the Pacific Ocean and its connections with the world-famous Scripps Institution of Oceanography, the Triton became our mascot in 1964.

### WHAT'S NEXT

UC San Diego begins Big West play for the third time Dec. 29 with a pair of games on the road. The Tritons will play at Long Beach State (Dec. 29, 7 p.m.) and at UC Santa Barbara (Dec. 31, 4 p.m.) next week. Both games can be seen on ESPN+ with live stats on UCSDTritons.com.

### UC SAN DIEGO ON THE WORLDWIDE LEADER

Most UC San Diego home men's and women's basketball games, men's and women's soccer matches, men's and women's volleyball matches, baseball and softball games are broadcast live on ESPN+. For more information on where to watch UC San Diego basketball, visit **UCSDTritons.com/live**.

### HOOPS TALK ON UC SAN DIEGO ATHLETICS' PODCAST

As part of UC San Diego's transition to Division I, the Athletics Department launched a weekly podcast, **Tritoncast**. Produced by UC San Diego Athletics Communications, Tritoncast features in-depth interviews with UC San Diego personalities including scholar-athletes, alums, coaches, and administrators. Triton fans will get an inside look at the UC San Diego Athletics Department as the program transitions to NCAA Division I and The Big West. New episodes of Tritoncast are available each week on the most popular podcasting apps. In addition, each episode can be heard and downloaded on UCSDTritons.com. For individual show information and listen links, follow Tritoncast on Twitter @Tritoncast.

To listen, visit **ucsdtritons.com/podcasts**.

### MEN'S BASKETBALL ON TRITONCAST

<b>EPISODE</b>	PUBLISHED	GUEST(S)
08	8/19/20	Adam Klie '17, program's D2 leading scorer
13	9/23/20	John Saintignon, impact of John Wooden
23	12/02/20	Jordan Lawley '10, NBA training center
30	1/20/21	Gabe Hadley '21, pro in Australia
67	11/02/22	Head Coach Eric Olen, season preview

# **About UC San Diego**

### **Campus**

Founded as an experiment in 1960, UC San Diego scholars aren't afraid to challenge convention if it means we can accelerate answers to our society's most pressing issues. As one of the top 20 research universities in the world, we are driving change far beyond our walls to advance society and propel economic growth. And the world has taken notice.

UC San Diego's main campus is located near the Pacific Ocean on approximately 1,200 acres of coastal woodland in La Jolla, California. The campus sits on the ancestral homelands of the Kumeyaay Nation. Kumeyaay people continue to have an important and thriving presence in the region. UC San Diego's rich academic portfolio includes seven undergraduate colleges, six academic divisions and six graduate and professional schools.

### Rankings

### Get Your Money's Worth

UC San Diego nabbed 12th place in Money's annual ranking of best public colleges in the U.S. ranked by value. The rankings take into account tuition fees, career earnings, and more to find the best quality and affordable universities.

### **National Acclaim**

UC San Diego has been ranked among the top 20 universities in the world, according to U.S. News and World Report's 2022-2023 Best Global Universities.

In the newly released list, UC San Diego maintained its rank as No. 6 among the nation's top public colleges. UC San Diego was also ranked as the No. 15 university in the U.S. and No. 20 in the world—rising one spot both nationally and globally from the previous year.

### Love for LGBTO+ Students

Campus Pride and BestColleges collaborated to provide a list of the best colleges for LGBTQ+ students. UC San Diego was tabbed the ninth best public university. Its LGBT Resource Center plays a large role, helping to foster relationships among LGBTQ+ students, staff, faculty, alumni, and the UC San Diego community.

### **Value for Veterans**

UC San Diego was ranked 15th in the U.S. News and World Report Best Colleges Guidebook for best colleges for veterans. The ranking is based on UC San Diego's efforts in participating in federal initiatives to help veterans and active-duty service members pay for their degrees.



# **ERIC OLEN • Head Coach**

10th Season

Following nine seasons as an assistant coach with the UC San Diego men's basketball team, Eric Olen was named the program's 12th head coach on Oct. 1, 2013.

Over his nine years as head coach, Olen has transformed the program, guiding the Tritons into their Division I transition with victories over three of the Big West Conference opponents UC San Diego faced in its debut Division I campaign. In the team's second Division I season, the Tritons strung together 13 victories, including a season-opening win at Cal -- UC San Diego's first triumph over a Pac-12 opponent. The Tritons won seven games against Big West

opponents.

In Division II, Olen led the Tritons to three California Collegiate Athletic Association (CCAA) regular season titles, four conseuctive CCAA tournament crowns over seven seasons. In Division II, he posted a 159-56 (.740) overall record with a 110-40 (.733) mark in CCAA play.

In 2019-20, Olen was named NABC West Region Coach of the Year for the first time after leading the Tritons to a 30-1 record and the top seed in the NCAA West Region. Ranked fourth nationally by the NABC in Division II, UC San Diego won 22 consecutive games to end the season. Posting a 21-1 mark in conference play, the Tritons captured their second straight CCAA regular season and fourth straight CCAA Tournament title. In addition, the Tritons were 16-0 away from home, including a perfect 14-0 mark in true road games. Along the way, Olen became the fastest UC San Diego head coach to reach 150 career wins, and his .740 winning percentage is the best in program annals. He was recognized as the CCAA Coach of the Year for the second time in his career.

Olen joined the UC San Diego coaching staff as a second assistant under head coach Bill Carr for the 2004-05 season. Just one year later, he was promoted to first assistant.

While at UC San Diego, Olen has helped coach players to 20 All-CCAA selections and four Tritons have garnered league Freshman of the Year accolades.

As a player at Spring Hill College in Mobile, Ala., Olen helped the Badgers to three straight appearances in the NAIA National Tournament, including trips to the NAIA Elite Eight in 2000 and 2001.

He graduated from Spring Hill in 2004 with a degree in Finance.

Olen and his wife Lauren have two daughters, Avery and Madeline.

# **UC San Diego All-Time Coaching Victories**

 Tom Marshall
 1983-1994
 185

 Eric Olen
 2013-present
 184

 Greg Lanthier
 1999-2004
 111

### **Coaching Honors and Awards**

2020 NABC West Region Coach of the Year 2020 CCAA Coach of the Year • 2017 CCAA Coach of the Year

Year	Overall	Pct.	Conf.	Pct.	Conf. Finish
2013-14	15-11	.577	11-11	.500	7th
2014-15	16-11	.593	14-8	.636	T-4th
2015-16	24-8	.750	15-5	.750	2nd
2016-17	27-6	.818	17-3	.850	1st
2017-18	21-11	.656	15-7	.682	T-3rd
2018-19	26-8	.765	17-5	.773	T-1st
2019-20	30-1	.968	21-1	.955	1st
2020-21	7-10	.412			
2021-22	13-16	.444			
2022-23	5-6	.455	0-0	.000	
Totals	184-88	.676	111-41	.730	

# **OVERALL STATS**



# 2022-23 UC San Diego Men's Basketball Combined Team Statistics All games

Page 1/1 as of Dec 18, 2022

Game Records											
Record	Overall	Home	Away	Neutral							
ALL GAMES	5-6	3-2	2-3	0-1							
CONFERENCE	0-0	0-0	0-0	0-0							
NON-CONFERENCE	5-6	3-2	2-3	0-1							

Score by Periods				
Team	1st	2nd	ОТ	тот
UC San Diego	367	362	11	740
Opponents	334	421	20	775

### **Team Box Score**

					Tota	I	3-Poi	nt	F-Thr	ow		Rebo	unds	3								
No.	Player	GP-GS	MIN	AVG	FG-FGA	FG%	3FG-3FGA	3FG%	FT-FTA	FT%	OFF	DEF	TOT	AVG	PF	DQ	Α	то	BLK	STL	PTS	AVG
4	POPE, Bryce	11-11	350:00	31.8	71-171	.415	27-78	.346	36-41	.878	7	28	35	3.2	18	0	15	12	1	11	205	18.6
33	BROOKS, J'Raan	8-8	178:44	22.3	32-61	.525	4-18	.222	11-21	.524	13	35	48	6.0	26	1	12	14	0	4	79	9.9
0	ANDERSON III, Roddie	11-10	319:42	29.1	39-111	.351	8-26	.308	20-32	.625	3	31	34	3.1	32	2	36	29	1	15	106	9.6
35	NWAOKORIE, Francis	10-10	303:25	30.3	34-73	.466	6-22	.273	17-28	.607	25	46	71	7.1	28	0	13	14	4	11	91	9.1
25	TSHIMANGA, Emmanuel	9-3	176:31	19.6	27-48	.563	0-0	.000	18-22	.818	25	45	70	7.8	18	0	7	14	13	2	72	8.0
1	KOSAKOWSKI, Jake	10-1	205:26	20.5	20-67	.299	19-64	.297	3-4	.750	3	16	19	1.9	16	0	5	8	0	2	62	6.2
22	ROQUEMORE, Jace	11-11	333:60	30.4	24-52	.462	7-18	.389	9-14	.643	2	26	28	2.5	8	0	33	20	1	9	64	5.8
3	DEGRAAF, Justin	9-1	112:41	12.5	6-21	.286	2-10	.200	12-16	.750	10	10	20	2.2	16	1	4	7	2	4	26	2.9
15	PATTERSON, Quin	9-0	73:03	8.1	5-15	.333	4-14	.286	2-2	1.000	0	9	9	1.0	5	0	0	1	0	3	16	1.8
20	VULIKIC, Vuk	9-0	134:43	15.0	5-14	.357	3-9	.333	0-0	.000	3	3	6	0.7	5	0	9	4	0	3	13	1.4
10	MCCORMICK, Camden	8-0	36:45	4.6	2-4	.500	0-1	.000	2-3	.667	1	7	8	1.0	10	0	4	3	0	3	6	0.8
Tea	am										25	34	59					9				
To	tal	11	2225		265-637	.416	80-260	.308	130-183	.710	117	290	407	37.0	182	4	138	135	22	67	740	67.3
Ор	ponents	11	2225		275-633	.434	90-244	.369	135-189	.714	97	287	384	34.9	196	5	154	119	31	68	775	70.5

### **Team Statistics**

	UCSD	OP
Scoring	740	775
Points per game	67.3	70.5
Scoring margin	-3.2	
Field goals-att	265-637	275-633
Field goal pct	.416	.434
3 point fg-att	80-260	90-24
3-point FG pct	.308	.369
3-pt FG made per game	7.3	8.2
Free throws-att	130-183	135-189
Free throw pct	.710	.71
F-Throws made per game	11.8	12.3
Rebounds	407	384
Rebounds per game	37.0	34.
Rebounding margin	+2.1	
Assists	138	154
Assists per game	12.5	14.0
Turnovers	135	119
Turnovers per game	12.3	10.
Turnover margin	-1.5	
Assist/turnover ratio	1.0	1
Steals	67	6
Steals per game	6.1	6.
Blocks	22	3:
Blocks per game	2.0	2.
Winning streak	1	
Home win streak	3	
Attendance	7994	1149
Home games-Avg/Game	5-1599	5-229
Neutral site-Avg/Game	-	1-12

### **Team Results**

11/12/2022     Sacramento St.     L     55-65     2259       11/15/2022     California     W     64-62     3071       11/18/2022     at Navy     Lot     69-78     688       11/19/2022     vs Youngstown St.     L     54-73     124       11/22/2022     at George Washington     W     75-70     841       11/27/2022     at Eastern Mich.     W     66-63     2340       12/02/2022     Bethesda (CA)     W     81-76     541       12/12/2022     at San Diego     L     58-84     934	Date	Opponent		Score	Att.
11/15/2022     California     W     64-62     3071       11/18/2022     at Navy     Lot     69-78     688       11/19/2022     vs Youngstown St.     L     54-73     124       11/22/2022     at George Washington     W     75-70     841       11/27/2022     at Eastern Mich.     W     66-63     2340       12/02/2022     Bethesda (CA)     W     81-76     541       12/12/2022     at San Diego     L     58-84     934	11/07/2022	Seattle U	L	71-85	1386
11/18/2022     at Navy     Lot     69-78     688       11/19/2022     vs Youngstown St.     L     54-73     124       11/22/2022     at George Washington     W     75-70     841       11/27/2022     at Eastern Mich.     W     66-63     2340       12/02/2022     Bethesda (CA)     W     81-76     541       12/12/2022     at San Diego     L     58-84     934	11/12/2022	Sacramento St.	L	55-65	2259
11/19/2022     vs Youngstown St.     L     54-73     124       11/22/2022     at George Washington     W     75-70     841       11/27/2022     at Eastern Mich.     W     66-63     2340       12/02/2022     Bethesda (CA)     W     81-76     541       12/12/2022     at San Diego     L     58-84     934	11/15/2022	California	W	64-62	3071
11/22/2022     at George Washington     W     75-70     841       11/27/2022     at Eastern Mich.     W     66-63     2340       12/02/2022     Bethesda (CA)     W     81-76     541       12/12/2022     at San Diego     L     58-84     934	11/18/2022	at Navy	Lot	69-78	688
11/27/2022     at Eastern Mich.     W     66-63     2340       12/02/2022     Bethesda (CA)     W     81-76     541       12/12/2022     at San Diego     L     58-84     934	11/19/2022	vs Youngstown St.	L	54-73	124
12/02/2022     Bethesda (CA)     W     81-76     541       12/12/2022     at San Diego     L     58-84     934	11/22/2022	at George Washington	W	75-70	841
12/12/2022 at San Diego L 58-84 934	11/27/2022	at Eastern Mich.	W	66-63	2340
	12/02/2022	Bethesda (CA)	W	81-76	541
12/14/2022   at Nevada	12/12/2022	at San Diego	L	58-84	934
12/14/2022   dt Nevada   E   50-04   0055	12/14/2022	at Nevada	L	56-64	6693
12/17/2022 Occidental W 91-55 737	12/17/2022	Occidental	W	91-55	737

# **2022 CONFERENCE STATS**



# 2021-22 UC San Diego Men's Basketball Combined Team Statistics Specific games

Page 1/1 as of Mar 07, 2022

Game Records					_ Score by Periods									
Record	Overall	Home	Away	Neutral	Team	1st	2nd	ОТ	ТОТ					
ALL GAMES	7-11	5-4	2-7	0-0	UC San Diego	600	643	1.4	1257					
CONFERENCE	0-0	0-0	0-0	0-0	UC Sall Diego			14	1237					
NON-CONFERENCE	7-11	5-4	2-7	0-0	Opponents	614	714	12	1340					

Tea	m Box Score																					
Na	Player				Tota	I	3-Poi	nt	F-Thr	ow		Rebo	ounds	;								
NO.	Player	GP-GS	MIN	AVG	FG-FGA	FG%	3FG-3FGA	3FG%	FT-FTA	FT%	OFF	DEF	TOT	AVG	PF	DQ	Α	то	BLK	STL	PTS	AVG
10	ROCAK, Toni	18-18	509:43	28.3	107-223	.480	7-26	.269	69-103	.670	20	91	111	6.2	60	3	41	62	10	22	290	16.1
4	POPE, Bryce	17-16	525:56	30.9	73-182	.401	25-78	.321	55-63	.873	6	32	38	2.2	28	0	26	15	3	11	226	13.3
35	NWAOKORIE, Francis	18-18	491:47	27.3	72-139	.518	21-52	.404	46-58	.793	41	72	113	6.3	65	3	34	28	10	18	211	11.7
13	KOSAKOWSKI, Jake	17-0	329:43	19.4	52-109	.477	46-101	.455	12-12	1.000	1	24	25	1.5	23	0	10	13	2	9	162	9.5
14	KILLINGSWORTH, Jake	17-17	563:26	33.1	48-108	.444	35-84	.417	6-8	.750	9	53	62	3.6	24	0	33	18	2	11	137	8.1
22	ROQUEMORE, Jace	17-17	534:59	31.5	33-80	.413	12-36	.333	21-26	.808	4	55	59	3.5	18	0	62	29	0	16	99	5.8
23	RASHEED, Kaden	14-2	244:38	17.5	19-51	.373	12-35	.343	1-4	.250	3	17	20	1.4	14	0	20	11	0	5	51	3.6
11	GRAY, Matt	14-0	95:53	6.8	14-34	.412	4-16	.250	2-4	.500	1	8	9	0.6	7	0	6	6	4	1	34	2.4
20	VULIKIC, Vuk	10-1	158:46	15.9	8-30	.267	2-19	.105	2-3	.667	2	7	9	0.9	9	0	12	10	1	4	20	2.0
0	TAYLOR, Lunden	3-0	13:17	4.4	1-1	1.000	0-0	.000	3-4	.750	0	1	1	0.3	1	0	0	1	0	0	5	1.7
2	PEARSON, JR., Michael	11-0	119:25	10.9	6-27	.222	3-15	.200	3-5	.600	0	7	7	0.6	10	0	11	2	0	5	18	1.6
12	PRATT, Justin	4-1	21:05	5.3	1-4	.250	0-1	.000	2-2	1.000	0	3	3	0.8	0	0	0	1	0	1	4	1.0
3	DEGRAAF, Justin	5-0	31:12	6.2	0-0	.000	0-0	.000	0-0	.000	0	2	2	0.4	1	0	1	1	1	0	0	0.0
Tea	im										19	35	54					13				
Tot	:al	18	3640		434-988	.439	167-463	.361	222-292	.760	106	407	513	28.5	260	6	256	210	33	103	1257	69.8
Op	ponents	18	3625		519-1068	.486	126-364	.346	176-236	.746	172	478	650	36.1	304	4	264	210	42	108	1340	74.4

### **Team Statistics**

	UCSD	OPF
Scoring	1257	1340
Points per game	69.8	74.4
Scoring margin	-4.6	-
Field goals-att	434-988	519-1068
Field goal pct	.439	.486
3 point fg-att	167-463	126-364
3-point FG pct	.361	.346
3-pt FG made per game	9.3	7.0
Free throws-att	222-292	176-236
Free throw pct	.760	.746
F-Throws made per game	12.3	9.8
Rebounds	513	650
Rebounds per game	28.5	36.1
Rebounding margin	-7.6	-
Assists	256	264
Assists per game	14.2	14.7
Turnovers	210	210
Turnovers per game	11.7	11.7
Turnover margin	0.0	-
Assist/turnover ratio	1.2	1.3
Steals	103	108
Steals per game	5.7	6.0
Blocks	33	42
Blocks per game	1.8	2.3
Winning streak	0	-
Home win streak	1	-
Attendance	4116	9137
Home games-Avg/Game	9-457	9-1015
Neutral site-Avg/Game	-	0-0

### **Team Results**

Date	Opponent		Score	Att.
12/30/2021	UC Santa Barbara	Wot	85-83	0
01/01/2022	CSUN	W	72-64	0
01/06/2022	at UC Riverside	L	51-59	0
01/08/2022	at UC Davis	L	71-78	0
01/15/2022	at Hawaii	L	56-79	3376
01/20/2022	Long Beach St.	L	69-87	0
01/22/2022	at Cal St. Fullerton	L	80-83	389
01/27/2022	Cal Poly	L	55-59	0
01/29/2022	CSU Bakersfield	W	83-75	0
02/03/2022	at CSUN	W	83-77	240
02/05/2022	at UC Santa Barbara	L	48-84	999
02/12/2022	UC Riverside	W	85-62	724
02/15/2022	UC Irvine	L	50-56	1753
02/17/2022	Hawaii	L	53-65	831
02/24/2022	at Long Beach St.	L	87-103	1284
02/26/2022	Cal St. Fullerton	W	81-76	808
03/03/2022	at CSU Bakersfield	W	72-70	1207
03/05/2022	at Cal Poly	L	76-80	1642

# **HIGHS/LOWS**



2022-23 UC San Diego Men's Basketball Team High/Low Analysis All games

Page 1/4 as of Dec 18, 2022

UC San Diego - Game Highs			
POINTS	91		Occidental (12/17/2022)
	81		Bethesda (CA) (12/02/2022)
	75		at George Washington (11/22/2022)
	71		Seattle U (11/07/2022)
	69		at Navy (11/18/2022)
FIELD GOALS MADE	29		Occidental (12/17/2022)
	28		at George Washington (11/22/2022)
FIELD GOAL ATTEMPTS	71		Bethesda (CA) (12/02/2022)
	64		vs Youngstown St. (N) (11/19/2022)
FIELD GOAL PERCENTAGE	.519	(28-54)	at George Washington (11/22/2022)
	.500	(29-58)	Occidental (12/17/2022)
3 PT FG MADE	16		Occidental (12/17/2022)
	10		at Navy (11/18/2022)
3 PT FG ATTEMPTS	36		Occidental (12/17/2022)
	35		Bethesda (CA) (12/02/2022)
3 PT FG PERCENTAGE	.471	(8-17)	at George Washington (11/22/2022)
	.444	(16-36)	Occidental (12/17/2022)
FREE THROWS MADE	25		Bethesda (CA) (12/02/2022)
	17		Occidental (12/17/2022)
FREE THROW ATTEMPTS	37		Bethesda (CA) (12/02/2022)
	21		at George Washington (11/22/2022)
	21		Seattle U (11/07/2022)
FREE THROW PERCENTAGE	.900	(9-10)	California (11/15/2022)
	.875	(7-8)	at Nevada (12/14/2022)
REBOUNDS	50		Bethesda (CA) (12/02/2022)
	45		at Eastern Mich. (11/27/2022)
ASSISTS	19		Occidental (12/17/2022)
	17		Seattle U (11/07/2022)
STEALS	11		Bethesda (CA) (12/02/2022)
	9		Occidental (12/17/2022)
	9		at George Washington (11/22/2022)
BLOCKED SHOTS	5		at Navy (11/18/2022)
	3		Occidental (12/17/2022)
TURNOVERS	20		at San Diego (12/12/2022)
	18		at Navy (11/18/2022)
FOULS	22		Bethesda (CA) (12/02/2022)
	20		California (11/15/2022)



### 2022-23 UC San Diego Men's Basketball Team High/Low Analysis All games

Page 2/4 as of Dec 18, 2022

POINTS	85		Seattle U (11/07/2022)
	84		at San Diego (12/12/2022)
	78		at Navy (11/18/2022)
	76		Bethesda (CA) (12/02/2022)
	73		vs Youngstown St. (N) (11/19/2022)
FIELD GOALS MADE	32		at San Diego (12/12/2022)
	30		Seattle U (11/07/2022)
FIELD GOAL ATTEMPTS	75		at Navy (11/18/2022)
	68		Bethesda (CA) (12/02/2022)
FIELD GOAL PERCENTAGE	.540		vs Youngstown St. (N) (11/19/2022)
	.516	(32-62)	at San Diego (12/12/2022)
3 PT FG MADE	14		Sacramento St. (11/12/2022)
	14		Seattle U (11/07/2022)
3 PT FG ATTEMPTS	34		Seattle U (11/07/2022)
	31		at Navy (11/18/2022)
3 PT FG PERCENTAGE	.560	(14-25)	Sacramento St. (11/12/2022)
	.520	(13-25)	at San Diego (12/12/2022)
FREE THROWS MADE	21		California (11/15/2022)
	15		at Nevada (12/14/2022)
	15		at Eastern Mich. (11/27/2022)
FREE THROW ATTEMPTS	24		California (11/15/2022)
	23		at Nevada (12/14/2022)
	23		at Eastern Mich. (11/27/2022)
FREE THROW PERCENTAGE	.875	(21-24)	
	.846	(11-13)	at Navy (11/18/2022)
REBOUNDS	47		Bethesda (CA) (12/02/2022)
	45		at Navy (11/18/2022)
ASSISTS	24		Seattle U (11/07/2022)
	19		at San Diego (12/12/2022)
STEALS	9		at San Diego (12/12/2022)
	8		Occidental (12/17/2022)
	8		at Eastern Mich. (11/27/2022)
	8		at George Washington (11/22/2022)
	8		at Navy (11/18/2022)
BLOCKED SHOTS	5		at Eastern Mich. (11/27/2022)
	5		at George Washington (11/22/2022)
TURNOVERS	17		Bethesda (CA) (12/02/2022)
	14		vs Youngstown St. (N) (11/19/2022)
FOULS	29		Bethesda (CA) (12/02/2022)
	21		at George Washington (11/22/2022)



2022-23 UC San Diego Men's Basketball Team High/Low Analysis All games

Page 3/4 as of Dec 18, 2022

UC San Diego - Game Lows			
POINTS	54		vs Youngstown St. (N) (11/19/2022)
	55		Sacramento St. (11/12/2022)
	56		at Nevada (12/14/2022)
	58		at San Diego (12/12/2022)
	64		California (11/15/2022)
FIELD GOALS MADE	21		at Nevada (12/14/2022)
	21		at San Diego (12/12/2022)
	21		Sacramento St. (11/12/2022)
FIELD GOAL ATTEMPTS	52		at San Diego (12/12/2022)
	53		Seattle U (11/07/2022)
FIELD GOAL PERCENTAGE	.352	(25-71)	Bethesda (CA) (12/02/2022)
	.356	(21-59)	at Nevada (12/14/2022)
3 PT FG MADE	2		Sacramento St. (11/12/2022)
	4		vs Youngstown St. (N) (11/19/2022)
3 PT FG ATTEMPTS	16		Sacramento St. (11/12/2022)
	17		at George Washington (11/22/2022)
3 PT FG PERCENTAGE	.125	(2-16)	Sacramento St. (11/12/2022)
	.171	(6-35)	Bethesda (CA) (12/02/2022)
FREE THROWS MADE	4		vs Youngstown St. (N) (11/19/2022)
	7		at Nevada (12/14/2022)
FREE THROW ATTEMPTS	7		vs Youngstown St. (N) (11/19/2022)
	8		at Nevada (12/14/2022)
FREE THROW PERCENTAGE	.524	(11-21)	at George Washington (11/22/2022)
	.571	(4-7)	vs Youngstown St. (N) (11/19/2022)
REBOUNDS	30		Seattle U (11/07/2022)
	31		at George Washington (11/22/2022)
ASSISTS	7		at Eastern Mich. (11/27/2022)
	7		vs Youngstown St. (N) (11/19/2022)
STEALS	3		at Nevada (12/14/2022)
	3		at Navy (11/18/2022)
BLOCKED SHOTS	0		at George Washington (11/22/2022)
	1		at Nevada (12/14/2022)
	1		vs Youngstown St. (N) (11/19/2022)
TURNOVERS	7		Sacramento St. (11/12/2022)
	8		at Nevada (12/14/2022)
FOULS	10		Occidental (12/17/2022)
	13		at San Diego (12/12/2022)



2022-23 UC San Diego Men's Basketball Team High/Low Analysis All games

Page 4/4 as of Dec 18, 2022

POINTS	55		Occidental (12/17/2022)
	62		California (11/15/2022)
	63		at Eastern Mich. (11/27/2022)
	64		at Nevada (12/14/2022)
	65		Sacramento St. (11/12/2022)
FIELD GOALS MADE	19		Sacramento St. (11/12/2022)
	20		California (11/15/2022)
FIELD GOAL ATTEMPTS	46		California (11/15/2022)
	47		Sacramento St. (11/12/2022)
FIELD GOAL PERCENTAGE	.373	(28-75)	at Navy (11/18/2022)
	.375	(21-56)	at Eastern Mich. (11/27/2022)
3 PT FG MADE	1		California (11/15/2022)
	5		Occidental (12/17/2022)
	5		at Nevada (12/14/2022)
	5		vs Youngstown St. (N) (11/19/2022)
3 PT FG ATTEMPTS	8		California (11/15/2022)
	11		vs Youngstown St. (N) (11/19/2022)
3 PT FG PERCENTAGE	.125		California (11/15/2022)
	.227	(5-22)	
FREE THROWS MADE	6		Occidental (12/17/2022)
	7		at San Diego (12/12/2022)
FREE THROW ATTEMPTS	8		Occidental (12/17/2022)
	12		at San Diego (12/12/2022)
FREE THROW PERCENTAGE	.583		
		(11-18)	
REBOUNDS	27		California (11/15/2022)
	28		Occidental (12/17/2022)
ASSISTS	9		Bethesda (CA) (12/02/2022)
	9		at Eastern Mich. (11/27/2022)
	9		California (11/15/2022)
STEALS	2		Bethesda (CA) (12/02/2022)
	4		vs Youngstown St. (N) (11/19/2022)
	4		California (11/15/2022)
	4		Sacramento St. (11/12/2022)
BLOCKED SHOTS	0		Sacramento St. (11/12/2022)
	1		vs Youngstown St. (N) (11/19/2022)
	1		at Navy (11/18/2022)
TURNOVERS	5		at San Diego (12/12/2022)
	7		Seattle U (11/07/2022)
FOULS	11		at Navy (11/18/2022)
	14		California (11/15/2022)

# **GAME BY GAME COMPARISON**



### 2022-23 UC San Diego Men's Basketball Team Game-by-Game All games

Page 1/1 as of Dec 18, 2022

				Tota	I	3-Pointe	ers	Free thi	ows		Rebo	ounds								
Opponent	Date	Score		FG-FGA	PCT	3FG-3FGA	PCT	FT-FTA	PCT	OFF	DEF	TOT	AVG	PF	Α	то	BLK	STL	PTS	AVG
Seattle U	11/07/2022	71-85	L	25-53	.472	5-20	.250	16-21	.762	6	24	30	30.0	16	17	9	2	5	71	71.0
Sacramento St.	11/12/2022	55-65	L	21-55	.382	2-16	.125	11-16	.688	11	23	34	32.0	17	12	7	2	7	55	63.0
California	11/15/2022	64-62	W	23-56	.411	9-22	.409	9-10	.900	12	22	34	32.7	20	11	11	2	4	64	63.3
at Navy	11/18/2022	69-78	Lot	24-58	.414	10-27	.370	11-15	.733	8	30	38	34.0	18	15	18	5	3	69	64.8
vs Youngstown St.	11/19/2022	54-73	L	23-64	.359	4-23	.174	4-7	.571	18	19	37	34.6	16	7	14	1	7	54	62.6
at George Washington	11/22/2022	75-70	W	28-54	.519	8-17	.471	11-21	.524	9	22	31	34.0	15	12	13	0	9	75	64.7
at Eastern Mich.	11/27/2022	66-63	W	25-57	.439	6-23	.261	10-16	.625	13	32	45	35.6	17	7	15	2	5	66	64.9
Bethesda (CA)	12/02/2022	81-76	W	25-71	.352	6-35	.171	25-37	.676	16	34	50	37.4	22	15	9	2	11	81	66.9
at San Diego	12/12/2022	58-84	L	21-52	.404	7-21	.333	9-12	.750	10	27	37	37.3	13	13	20	2	4	58	65.9
at Nevada	12/14/2022	56-64	L	21-59	.356	7-20	.350	7-8	.875	5	27	32	36.8	18	10	8	1	3	56	64.9
Occidental	12/17/2022	91-55	W	29-58	.500	16-36	.444	17-20	.850	9	30	39	37.0	10	19	11	3	9	91	67.3
Total		740		265-637	.416	80-260	.308	130-183	.710	117	290	407	37.0	182	138	135	22	67	740	67.3
Opponents		775		275-633	.434	90-244	.369	135-189	.714	97	287	384	34.9	196	154	119	31	68	775	70.5

## **UC San Diego Averages**

Games Played	Points/ game	FG Pct	3FG Pct	FT Pct	Rebounds/ game	Assists/ game	Turnovers/ game	Assist/Turnover ratio	Steals/ game	Blocks/ game
11	67.3	41.6	30.8	71.0	37.0	12.5	12.3	1.0	6.1	2.0


# **POINTS • REBOUNDS • ASSISTS**



### 2022-23 UC San Diego Men's Basketball Points-rebounds-assists All games

Page 1/1 as of Dec 18, 2022

O	D-4-	Score		0	1	3	4	10	15	20	22	25	33	35
Opponent	Date	Score		ANDERSON	KOSAKOWSKI	DEGRAAF,JU	POPE, BRYCE	MCCORMICK,	PATTERSON	VULIKIC,VU	ROQUEMORE,	TSHIMANGA,	BROOKS,J'R	NWAOKORIE,
Seattle U	11/07/2022	71-85	L	10-6-5	6-3-0	1-2-0	23-3-3	0-0-1	2-1-0	2-1-1	1-1-4	15-1-1	11-5-2	DNP
Sacramento St.	11/12/2022	55-65	L	8-1-2	DNP	0-1-0	17-1-3	0-0-0	0-0-0	0-0-1	4-2-0	7-4-3	11-5-2	8-12-1
California	11/15/2022	64-62	W	6-2-3	6-0-1	DNP	19-4-1	0-0-0	0-0-0	0-1-0	11-4-3	12-6-1	5-6-1	5-3-1
at Navy	11/18/2022	69-78	Lot	17-4-6	6-3-2	DNP	18-6-2	0-0-0	0-0-0	0-0-0	7-3-3	8-9-0	8-3-1	5-5-1
vs Youngstown St.	11/19/2022	54-73	L	5-3-2	3-1-1	9-6-1	7-2-0	0-0-0	0-0-0	3-1-0	7-5-2	DNP	12-9-1	8-5-0
at George Washington	11/22/2022	75-70	W	8-3-3	6-1-0	0-0-0	31-3-0	DNP	0-0-0	0-1-0	9-3-3	8-7-1	6-5-3	7-5-2
at Eastern Mich.	11/27/2022	66-63	W	12-6-5	6-2-0	0-1-0	20-4-1	DNP	DNP	DNP	4-0-1	6-13-0	10-2-0	8-9-0
Bethesda (CA)	12/02/2022	81-76	W	11-3-3	3-2-0	4-3-1	27-2-2	2-4-2	3-2-0	DNP	5-4-2	DNP	16-13-2	10-12-3
at San Diego	12/12/2022	58-84	L	18-4-0	3-3-1	3-0-0	9-5-1	0-1-0	5-1-0	3-1-3	2-2-5	4-10-0	DNP	11-5-3
at Nevada	12/14/2022	56-64	L	5-0-3	5-2-0	6-6-0	14-4-0	DNP	DNP	0-0-1	9-4-4	4-8-1	DNP	13-6-1
Occidental	12/17/2022	91-55	W	6-2-4	18-2-0	3-1-2	20-1-2	4-3-1	6-5-0	5-1-3	5-0-6	8-12-0	DNP	16-9-1



RODDIE ANDERSON III
GUARD • 6-2 • 190
FRESHMAN
Education Sciences
Huntington Beach, Calif.

Fountain Valley HS



JAKE KOSAKOWSKI
FORWARD • 6-6 • 2000
REDSHIRT JUNIOR
Communication
Las Vegas, Nev.
Whitney Young HS



2022-23 UC San Diego Men's Basketball Individual Game-by-Game All games

Page 1/11 as of Dec 18, 2022

				Tota	al	3-Point	ers	Free ti	rows	1	Rebo	und	5							
Opponent	Date	GS	MIN	FG-FGA	PCT	3FG-3FGA	PCT	FT-FTA	PCT	OFF	DEF	TOT	AVG	PF	Α	TO	BLK	STL	PTS	AVG
Seattle U	11/07/2022		30:34	4-11	.364	0-1	.000	2-3	.667	1	5	6	6.0	3	5	2	0	1	10	10.0
Sacramento St.	11/12/2022	*	34:14	4-10	.400	0-1	.000	0-0	.000	0	1	1	3.5	3	2	3	0	3	8	9.0
California	11/15/2022	*	29:40	2-8	.250	0-1	.000	2-2	1.000	1	1	2	3.0	2	3	1	0	2	6	8.0
at Navy	11/18/2022	*	29:56	6-10	.600	2-3	.667	3-6	.500	0	4	4	3.3	5	6	5	0	0	17	10.3
vs Youngstown St.	11/19/2022	*	27:06	2-11	.182	0-2	.000	1-2	.500	0	3	3	3.2	2	2	5	0	2	5	9.2
at George Washington	11/22/2022	*	32:54	3-10	.300	1-4	.250	1-2	.500	0	3	3	3.2	5	3	1	0	3	8	9.0
at Eastern Mich.	11/27/2022	*	34:04	5-12	.417	0-2	.000	2-5	.400	1	5	6	3.6	4	5	3	0	2	12	9.4
Bethesda (CA)	12/02/2022	*	26:34	3-9	.333	2-5	.400	3-5	.600	0	3	3	3.5	3	3	1	1	1	11	9.6
at San Diego	12/12/2022	*	24:22	7-12	.583	1-2	.500	3-4	.750	0	4	4	3.6	3	0	5	0	0	18	10.6
at Nevada	12/14/2022	*	28:01	2-12	.167	1-2	.500	0-0	.000	0	0	0	3.2	2	3	1	0	0	5	10.0
Occidental	12/17/2022	*	22:18	1-6	.167	1-3	.333	3-3	1.000	0	2	2	3.1	0	4	2	0	1	6	9.6
Totals		10	319:42	39-111	.351	8-26	.308	20-32	.625	3	31	34	3.1	32	36	29	1	15	106	9.6

	Player A	Averages										
	Games Played	Minutes/ game	Points/ game	FG Pct	3FG Pct	FT Pct	Rebounds/ game	Assists/ game	Turnovers/ game	Assist/Turnover ratio	Steals/ game	Blocks/ game
ĺ	11	29.1	9.6	35.1	30.8	62.5	3.1	3.3	2.6	1.2	1.4	0.1

# NCAA

2022-23 UC San Diego Men's Basketball Individual Game-by-Game All games

Page 2/11 as of Dec 18, 2022

				Tota	al	3-Pointe	ers	Free th	rows	- 1	Rebo	und	5							
Opponent	Date	GS	MIN	FG-FGA	PCT	3FG-3FGA	PCT	FT-FTA	PCT	OFF	DEF	TOT	AVG	PF	Α	то	BLK	STL	PTS	AVG
Seattle U	11/07/2022	*	26:15	2-6	.333	2-6	.333	0-0	.000	0	3	3	3.0	3	0	1	0	0	6	6.0
California	11/15/2022		14:20	2-4	.500	2-4	.500	0-0	.000	0	0	0	1.5	3	1	1	0	0	6	6.0
at Navy	11/18/2022		28:07	2-8	.250	2-7	.286	0-0	.000	1	2	3	2.0	1	2	2	0	0	6	6.0
vs Youngstown St.	11/19/2022		17:56	1-4	.250	1-4	.250	0-0	.000	0	1	1	1.8	0	1	1	0	0	3	5.3
at George Washington	11/22/2022		13:56	2-3	.667	2-3	.667	0-0	.000	0	1	1	1.6	1	0	1	0	1	6	5.4
at Eastern Mich.	11/27/2022		19:36	2-10	.200	1-9	.111	1-2	.500	0	2	2	1.7	3	0	1	0	0	6	5.5
Bethesda (CA)	12/02/2022		22:13	1-8	.125	1-8	.125	0-0	.000	1	1	2	1.7	2	0	0	0	0	3	5.1
at San Diego	12/12/2022		19:39	1-6	.167	1-5	.200	0-0	.000	1	2	3	1.9	0	1	0	0	0	3	4.9
at Nevada	12/14/2022		21:46	1-4	.250	1-4	.250	2-2	1.000	0	2	2	1.9	1	0	0	0	0	5	4.9
Occidental	12/17/2022		21:39	6-14	.429	6-14	.429	0-0	.000	0	2	2	1.9	2	0	1	0	1	18	6.2
Totals		1	205:26	20-67	.299	19-64	.297	3-4	.750	3	16	19	1.9	16	5	8	0	2	62	6.2

Player A	Averages										
Games Played	Minutes/ game	Points/ game	FG Pct	3FG Pct	FT Pct	Rebounds/ game	Assists/ game	Turnovers/ game	Assist/Turnover ratio	Steals/ game	Blocks/ game
10	20.5	6.2	20.0	20.7	75.0	1.0	0.5	0.8	0.6	0.2	0.0

### Anderson's Career & 2022-23 Game Highs


Career (Last)	Category	22-23 (Last)
18 at San Diego (12/12/22)	Points	Same
6 multiple times	Rebounds	6 at Eastern Michigan (11/27/22)
5 vs. Seattle U (11/07/22)	Assists	Same
3 at George Washington (11/22/22)	Steals	Same
1 vs. Bethesda (12/02/22)	Blocks	Same
7 at San Diego (12/12/22)	FG Made	Same
12 multiple times	FG Att.	12 at San Diego (12/12/22)
2 multiple times	3PT Made	2 vs. Bethesda (12/02/22)
5 vs. Bethesda (12/02/22)	3 PT Att.	Same
3 multiple times	FT Made	3 vs. Occidental (12/17/22)
6 at Navy (11/18/22)	FT Att.	Same
34 multiple times	Minutes	34 at Eastern Michigan (11/27/22)

### Kosakowski's Career & 2022-23 Game Highs

Career (Last)	Category	22-23 (Last)
26 at Long Beach State (2/24/22)	Points	18 vs. Occidental (12/17/22)
3 multiple times	Rebounds	3 at San Diego (12/12/22)
3 at Long Beach State (2/24/22)	Assists	2 at Navy (11/18/22)
2 multiple times	Steals	1 vs. Occidental (12/17/22)
1 multiple times	Blocks	
9 at Long Beach State (2/24/22)	FG Made	6 vs. Occidental (12/17/22)
15 at Long Beach State (2/24/22)	FG Att.	14 vs. Occidental (12/17/22)
8 at Long Beach State (2/24/22)	3PT Made	6 vs. Occidental (12/17/22)
14 multiple times	3 PT Att.	14 vs. Occidental (12/17/22)
3 at CSUN (2/03/22)	FT Made	2 at Nevada (12/14/22)
3 at CSUN (2/03/22)	FT Att.	2 at Nevada (12/14/22)
28 multiple times	Minutes	28 at Navy (11/18/22)



MICHAEL PEARSON, JR.
GUARD • 5-9 • 160
SOPHOMORE
Communication
Tracy, Calif.
Modesto Christian HS



JUSTIN DEGRAAF
FORWARD • 6-7 • 210
SOPHOMORE
Math - Computer Science
Hudsonville, Mich.
Bosco Institute



Page 3/11 as of Dec 18, 2022

				Tot	al	3-Point	ers	Free ti	rows	- 1	Rebo	und	5							
Opponent	Date	GS	MIN	FG-FGA	PCT	3FG-3FGA	PCT	FT-FTA	PCT	OFF	DEF	TOT	AVG	PF	Α	то	BLK	STL	PTS	AVC
Seattle U	11/07/2022	*	11:28	0-3	.000	0-2	.000	1-2	.500	2	0	2	2.0	1	0	1	0	0	1	1.0
Sacramento St.	11/12/2022		05:57	0-0	.000	0-0	.000	0-0	.000	1	0	1	1.5	2	0	0	0	0	0	0.5
vs Youngstown St.	11/19/2022		21:11	3-5	.600	1-1	1.000	2-3	.667	3	3	6	3.0	3	1	1	0	0	9	3.3
at George Washington	11/22/2022		03:48	0-0	.000	0-0	.000	0-0	.000	0	0	0	2.3	0	0	0	0	0	0	2.5
at Eastern Mich.	11/27/2022		03:07	0-0	.000	0-0	.000	0-0	.000	1	0	1	2.0	1	0	1	0	0	0	2.0
Bethesda (CA)	12/02/2022		11:15	0-4	.000	0-4	.000	4-4	1.000	1	2	3	2.2	5	1	0	0	2	4	2.3
at San Diego	12/12/2022		14:16	1-1	1.000	1-1	1.000	0-0	.000	0	0	0	1.9	0	0	0	0	0	3	2.4
at Nevada	12/14/2022		22:40	2-3	.667	0-0	.000	2-2	1.000	1	5	6	2.4	4	0	1	0	0	6	2.9
Occidental	12/17/2022		18:58	0-5	.000	0-2	.000	3-5	.600	1	0	1	2.2	0	2	3	2	2	3	2.9
Totals		1	112:41	6-21	.286	2-10	.200	12-16	.750	10	10	20	2.2	16	4	7	2	4	26	2.9

riayei r	werayes										
Games Played	Minutes/ game	Points/ game	FG Pct	3FG Pct	FT Pct	Rebounds/ game	Assists/ game	Turnovers/ game	Assist/Turnover ratio	Steals/ game	Blocks/ game
9	12.5	2.9	28.6	20.0	75.0	2.2	0.4	0.8	0.6	0.4	0.2

### Pearson, Jr.'s Career & 2022-23 Game Highs


Career (Last)	Category	22-23 (Last)
18 vs. San Diego Christian (11/16/21)	Points	
3 multiple times	Rebounds	
4 vs. Caltech (12/18/21)	Assists	
4 vs. San Diego Christian (11/16/21)	Steals	
	Blocks	
6 vs. San Diego Christian (11/16/21)	FG Made	
12 vs. San Diego Christian (11/16/21)	FG Att.	
4 vs. San Diego Christian (11/16/21)	3PT Made	
5 vs. San Diego Christian (11/16/21)	3 PT Att.	
4 at Seattle U (12/12/21)	FT Made	
4 at Seattle U (12/12/21)	FT Att.	
22 at Hawai'i (1/15/22)	Minutes	

### DeGraaf's Career & 2022-23 Game Highs

Career (Last)	Category	22-23 (Last)
10 vs. San Diego Christian (11/16/21)	Points	9 vs. Youngstown State (11/19/22)
6 multiple times	Rebounds	6 at Nevada (12/14/22)
2 vs. Occidental (12/17/22)	Assists	Same
2 multiple times	Steals	2 vs. Occidental (12/17/22)
2 vs. Occidental (12/17/22)	Blocks	Same
4 vs. San Diego Christian (11/16/21)	FG Made	3 vs. Youngstown State (11/19/22)
6 vs. San Diego Christian (11/16/21)	FG Att.	5 vs. Occidental (12/17/22)
1 multiple times	3PT Made	1 at San Diego (12/12/22)
4 vs. Bethesda (12/02/22)	3 PT Att.	Same
4 vs. Bethesda (12/02/22)	FT Made	Same
7 at Seattle U (12/12/21)	FT Att.	5 vs. Occidental (12/17/22)
23 at Nevada (12/14/22)	Minutes	Same



BRYCE POPE
GUARD • 6-3 • 185
RS JUNIOR
Real Estate and Development
San Diego, Calif.
Torrey Pines HS



CADE PENDLETON
FORWARD • 6-10 • 210
FRESHMAN
International Business
Chattanooga, Tenn.
East Hamilton HS



Page 4/11 as of Dec 18, 2022

				Tota	al	3-Point	ers	Free t	nrows		Rebo	und	s							
Opponent	Date	GS	MIN	FG-FGA	PCT	3FG-3FGA	PCT	FT-FTA	PCT	OFF	DEF	TOT	AVG	PF	Α	TO	BLK	STL	PTS	AVG
Seattle U	11/07/2022	*	32:55	8-16	.500	3-8	.375	4-4	1.000	0	3	3	3.0	2	3	0	0	1	23	23.0
Sacramento St.	11/12/2022	*	37:24	8-21	.381	1-7	.143	0-0	.000	0	1	1	2.0	2	3	0	0	1	17	20.0
California	11/15/2022	*	38:58	7-15	.467	5-8	.625	0-0	.000	2	2	4	2.7	2	1	0	0	0	19	19.7
at Navy	11/18/2022	*	43:02	5-20	.250	3-13	.231	5-5	1.000	0	6	6	3.5	1	2	0	0	2	18	19.3
vs Youngstown St.	11/19/2022	*	19:36	3-10	.300	1-6	.167	0-0	.000	0	2	2	3.2	2	0	0	0	0	7	16.8
at George Washington	11/22/2022	*	36:09	11-16	.688	3-5	.600	6-11	.545	0	3	3	3.2	1	0	3	0	2	31	19.2
at Eastern Mich.	11/27/2022	*	34:22	7-18	.389	2-6	.333	4-4	1.000	2	2	4	3.3	2	1	2	0	1	20	19.3
Bethesda (CA)	12/02/2022	*	32:07	8-19	.421	0-5	.000	11-11	1.000	2	0	2	3.1	2	2	2	1	2	27	20.3
at San Diego	12/12/2022	*	26:19	3-11	.273	1-5	.200	2-2	1.000	1	4	5	3.3	1	1	2	0	1	9	19.0
at Nevada	12/14/2022	*	26:55	5-13	.385	4-8	.500	0-0	.000	0	4	4	3.4	2	0	3	0	0	14	18.5
Occidental	12/17/2022	*	22:13	6-12	.500	4-7	.571	4-4	1.000	0	1	1	3.2	1	2	0	0	1	20	18.6
Totals		11	350:00	71-171	.415	27-78	.346	36-41	.878	7	28	35	3.2	18	15	12	1	11	205	18.6

Player A	Averages										
Games Played	Minutes/ game	Points/ game	FG Pct	3FG Pct	FT Pct	Rebounds/ game	Assists/ game	Turnovers/ game	Assist/Turnover ratio	Steals/ game	Blocks/ game
11	31.8	18.6	41.5	34.6	87.8	3.2	1.4	1.1	1.3	1.0	0.1

# Pope's Career & 2022-23 Game Highs

Career (Last)	Category	22-23 (Last)
31 at George Washington (11/22/22)	Points	Same
6 at Navy (11/18/22)	Rebounds	Same
5 at Long Beach State (2/24/22)	Assists	3 vs. Sacramento State (11/12/22)
3 vs. Caltech (12/18/21)	Steals	2 vs. Bethesda (12/02/22)
1 multiple times	Blocks	1 vs. Bethesda (12/02/22)
11 at George Washington (11/22/22)	FG Made	Same
21 vs. Sacramento State (11/12/22)	FG Att.	Same
4 multiple times	3PT Made	3 vs. Seattle U (11/07/22)
13 at Navy (11/18/22)	3 PT Att.	Same
12 at CSUN (2/03/22)	FT Made	11 vs. Bethesda (12/02/22)
12 at CSUN (2/03/22)	FT Att.	11 vs. Bethesda (12/02/22)
43 at Navy (11/18/22)	Minutes	Same

### Pendleton's Career & 2022-23 Game Highs

Career (Last)	Category	22-23 (Last)
	Points	
	Rebounds	
	Assists	
	Steals	
	Blocks	
	FG Made	
	FG Att.	
	3PT Made	
	3 PT Att.	
	FT Made	
	FT Att.	
	Minutes	



**#10**CAMDEN MCCORMICK

GUARD • 6-3 • 190

FRESHMAN

International Business

San Diego, Calif.

Francis W. Parker School



Page 5/11 as of Dec 18, 2022

#10 MCCORMI	CK, Camo	len																		
				Tota	ıl	3-Point	ers	Free ti	nrows		Rebo	und	5							
Opponent	Date	GS	MIN	FG-FGA	PCT	3FG-3FGA	PCT	FT-FTA	PCT	OFF	DEF	тот	AVG	PF	Α	то	BLK	STL	PTS	AVG
Seattle U	11/07/2022		05:18	0-0	.000	0-0	.000	0-0	.000	0	0	0	0.0	0	1	0	0	0	0	0.0
Sacramento St.	11/12/2022		00:18	0-0	.000	0-0	.000	0-0	.000	0	0	0	0.0	1	0	0	0	0	0	0.0
California	11/15/2022		01:21	0-0	.000	0-0	.000	0-0	.000	0	0	0	0.0	1	0	0	0	0	0	0.0
at Navy	11/18/2022		00:23	0-0	.000	0-0	.000	0-0	.000	0	0	0	0.0	1	0	0	0	0	0	0.0
vs Youngstown St.	11/19/2022		03:04	0-0	.000	0-0	.000	0-0	.000	0	0	0	0.0	1	0	0	0	0	0	0.0
Bethesda (CA)	12/02/2022		10:02	1-2	.500	0-0	.000	0-1	.000	1	3	4	0.7	2	2	1	0	1	2	0.3
at San Diego	12/12/2022		03:39	0-0	.000	0-0	.000	0-0	.000	0	1	1	0.7	0	0	1	0	1	0	0.3
Occidental	12/17/2022		12:40	1-2	.500	0-1	.000	2-2	1.000	0	3	3	1.0	4	1	1	0	1	4	0.8
Totals		0	36:45	2-4	.500	0-1	.000	2-3	.667	1	7	8	1.0	10	4	3	0	3	6	0.8

ı	Player A	verages										
	Games Played	Minutes/ game	Points/ game	FG Pct	3FG Pct	FT Pct	Rebounds/ game	Assists/ game	Turnovers/ game	Assist/Turnover ratio	Steals/ game	Blocks/ game
ı	8	4.6	0.8	50.0	0.0	66.7	1.0	0.5	0.4	1.3	0.4	0.0



# **#15 QUIN PATTERSON** *GUARD/FORWARD • 6-7 • 205 FRESHMAN*Undeclared Snoqualmie, Wash. Mount Si HS



2022-23 UC San Diego Men's Basketball Individual Game-by-Game All games

Page 6/11 as of Dec 18, 2022

				Tota	al	3-Pointe	ers	Free ti	nrows	1	Rebo	unds	5							
Opponent	Date	GS	MIN	FG-FGA	PCT	3FG-3FGA	PCT	FT-FTA	PCT	OFF	DEF	тот	AVG	PF	Α	то	BLK	STL	PTS	AVG
Seattle U	11/07/2022		14:34	1-3	.333	0-2	.000	0-0	.000	0	1	1	1.0	0	0	0	0	1	2	2.0
Sacramento St.	11/12/2022		05:41	0-0	.000	0-0	.000	0-0	.000	0	0	0	0.5	0	0	0	0	0	0	1.0
California	11/15/2022		06:56	0-1	.000	0-1	.000	0-0	.000	0	0	0	0.3	2	0	0	0	1	0	0.7
at Navy	11/18/2022		01:07	0-0	.000	0-0	.000	0-0	.000	0	0	0	0.3	0	0	0	0	0	0	0.5
vs Youngstown St.	11/19/2022		06:22	0-1	.000	0-1	.000	0-0	.000	0	0	0	0.2	0	0	0	0	1	0	0.4
at George Washington	11/22/2022		02:14	0-0	.000	0-0	.000	0-0	.000	0	0	0	0.2	0	0	0	0	0	0	0.3
Bethesda (CA)	12/02/2022		09:05	1-2	.500	1-2	.500	0-0	.000	0	2	2	0.4	1	0	0	0	0	3	0.7
at San Diego	12/12/2022		10:01	1-4	.250	1-4	.250	2-2	1.000	0	1	1	0.5	1	0	0	0	0	5	1.3
Occidental	12/17/2022		17:04	2-4	.500	2-4	.500	0-0	.000	0	5	5	1.0	1	0	1	0	0	6	1.8
Totals		0	73:03	5-15	.333	4-14	.286	2-2	1.000	0	9	9	1.0	5	0	1	0	3	16	1.8

F	Player /	Averages										
	Games Played	Minutes/ game	Points/ game	FG Pct	3FG Pct	FT Pct	Rebounds/ game	Assists/ game	Turnovers/ game	Assist/Turnover ratio	Steals/ game	Blocks/ game
П	q	8.1	1.8	33.3	28.6	100.0	1.0	0.0	0.1	0.0	0.3	0.0

### McCormick's Career & 2022-23 Game Highs

Career (Last)	Category	22-23 (Last)
4 vs. Occidental (12/17/22)	Points	Same
4 vs. Bethesda (12/02/22)	Rebounds	Same
2 vs. Bethesda (12/02/22)	Assists	Same
1 multiple times	Steals	1 vs. Occidental (12/17/22)
	Blocks	
1multiple times	FG Made	1 vs. Occidental (12/17/22)
2 multiple times	FG Att.	2 vs. Occidental (12/17/22)
	3PT Made	
1 vs. Occidental (12/17/22)	3 PT Att.	Same
2 vs. Occidental (12/17/22)	FT Made	Same
2 vs. Occidental (12/17/22)	FT Att.	Same
13 vs. Occidental (12/17/22)	Minutes	Same

### Patterson's Career & 2022-23 Game Highs

Career (Last)	Category	22-23 (Last)
6 vs. Occidental (12/17/22)	Points	Same
5 vs. Occidental (12/17/22)	Rebounds	Same
	Assists	
1 multiple times	Steals	1 vs. Youngstown State (11/19/22)
	Blocks	
2 vs. Occidental (12/17/22)	FG Made	Same
4 multiple times	FG Att.	4 vs. Occidental (12/17/22)
2 vs. Occidental (12/17/22)	3PT Made	Same
4 multiple times	3 PT Att.	4 vs. Occidental (12/17/22)
2 at San Diego (12/12/22)	FT Made	Same
2 at San Diego (12/12/22)	FT Att.	Same
17 vs. Occidental (12/17/22)	Minutes	Same




**#20 VUK VULIKIC GUARD • 6 - 5 • 205 JUNIOR**Communication
Belgrade, Serbia
Sveti Nikola Secondary



Page 7/11 as of Dec 18, 2022

				Tot	al	3-Point	ers	Free th	rows	F	Rebo	unds	5							
Opponent	Date	GS	MIN	FG-FGA	PCT	3FG-3FGA	PCT	FT-FTA	PCT	OFF	DEF	тот	AVG	PF	Α	то	BLK :	STL	PTS	AVG
Seattle U	11/07/2022		13:26	1-1	1.000	0-0	.000	0-0	.000	1	0	1	1.0	0	1	0	0	0	2	2.0
Sacramento St.	11/12/2022		18:43	0-0	.000	0-0	.000	0-0	.000	0	0	0	0.5	0	1	1	0	0	0	1.0
California	11/15/2022		06:37	0-2	.000	0-1	.000	0-0	.000	1	0	1	0.7	0	0	1	0	0	0	0.7
at Navy	11/18/2022		03:08	0-0	.000	0-0	.000	0-0	.000	0	0	0	0.5	0	0	0	0	0	0	0.5
vs Youngstown St.	11/19/2022		23:50	1-4	.250	1-3	.333	0-0	.000	1	0	1	0.6	3	0	0	0	0	3	1.0
at George Washington	11/22/2022		08:31	0-1	.000	0-0	.000	0-0	.000	0	1	1	0.7	0	0	0	0	0	0	0.8
at San Diego	12/12/2022		23:05	1-1	1.000	1-1	1.000	0-0	.000	0	1	1	0.7	0	3	1	0	0	3	1.1
at Nevada	12/14/2022		12:42	0-2	.000	0-2	.000	0-0	.000	0	0	0	0.6	1	1	0	0	0	0	1.0
Occidental	12/17/2022		24:41	2-3	.667	1-2	.500	0-0	.000	0	1	1	0.7	1	3	1	0	3	5	1.4
Totals		0	134:43	5-14	.357	3-9	.333	0-0	.000	3	3	6	0.7	5	9	4	0	3	13	1.4

Player I	Averages										
Games Played	Minutes/ game	Points/ game	FG Pct	3FG Pct	FT Pct	Rebounds/ game	Assists/ game	Turnovers/ game	Assist/Turnover ratio	Steals/ game	Blocks/ game
9	15.0	1.4	35.7	33.3	0.0	0.7	1.0	0.4	2.3	0.3	0.0



JACE ROQUEMORE
GUARD • 6-5 • 170
RS JUNIOR
Communication
Henderson, Nev.
Foothill HS



2022-23 UC San Diego Men's Basketball Individual Game-by-Game All games

Page 8/11 as of Dec 18, 2022

				Tota	al	3-Point	ers	Free ti	rows		Rebo	unds	5							
Opponent	Date	GS	MIN	FG-FGA	PCT	3FG-3FGA	PCT	FT-FTA	PCT	OFF	DEF	тот	AVG	PF	Α	то	BLK	STL	PTS	AVC
Seattle U	11/07/2022	*	25:58	0-0	.000	0-0	.000	1-2	.500	0	1	1	1.0	2	4	1	0	1	1	1.0
Sacramento St.	11/12/2022	*	27:55	1-5	.200	0-1	.000	2-2	1.000	1	1	2	1.5	0	0	2	1	0	4	2.5
California	11/15/2022	*	33:23	4-6	.667	1-2	.500	2-3	.667	0	4	4	2.3	1	3	1	0	0	11	5.3
at Navy	11/18/2022	*	35:59	2-5	.400	1-1	1.000	2-2	1.000	0	3	3	2.5	2	3	4	0	0	7	5.8
vs Youngstown St.	11/19/2022	*	32:44	3-7	.429	0-1	.000	1-2	.500	1	4	5	3.0	0	2	2	0	1	7	6.0
at George Washington	11/22/2022	*	28:58	3-5	.600	2-3	.667	1-3	.333	0	3	3	3.0	1	3	3	0	1	9	6.5
at Eastern Mich.	11/27/2022	*	33:08	2-3	.667	0-1	.000	0-0	.000	0	0	0	2.6	1	1	0	0	1	4	6.1
Bethesda (CA)	12/02/2022	*	33:43	2-8	.250	1-4	.250	0-0	.000	0	4	4	2.8	0	2	2	0	3	5	6.0
at San Diego	12/12/2022	*	29:03	1-5	.200	0-1	.000	0-0	.000	0	2	2	2.7	1	5	3	0	1	2	5.6
at Nevada	12/14/2022	*	33:58	4-5	.800	1-2	.500	0-0	.000	0	4	4	2.8	0	4	1	0	1	9	5.9
Occidental	12/17/2022	*	19:11	2-3	.667	1-2	.500	0-0	.000	0	0	0	2.5	0	6	1	0	0	5	5.8
Totals		11	333:60	24-52	.462	7-18	.389	9-14	.643	2	26	28	2.5	8	33	20	1	9	64	5.8

Player	Averages										
Games Played		Points/ game	FG Pct	3FG Pct	FT Pct	Rebounds/ game	Assists/ game	Turnovers/ game	Assist/Turnover ratio	Steals/ game	Blocks/ game
11	30.4	5.0	46.2	20.0	64.3	2.5	2.0	1.0	1.7	0.0	0.1

### Vulikic's Career & 2022-23 Game Highs

Career (Last)	Category	22-23 (Last)
9 vs. Caltech (12/18/21)	Points	5 vs. Occidental (12/17/22)
8 vs. Benedictine (12/20/20)	Rebounds	1 vs. Occidental (12/17/22)
4 multiple times	Assists	3 vs. Occidental (12/17/22)
3 vs. Occidental (12/17/22)	Steals	Same
1 at Cal State Fullerton (1/22/22)	Blocks	
3 multiple times	FG Made	2 vs. Occidental (12/17/22)
9 at Hawai'i (1/15/22)	FG Att.	4 vs. Youngstown State (11/19/22)
1 multiple times	3PT Made	1 vs. Occidental (12/17/22)
6 at Hawai'i (1/15/22)	3 PT Att.	3 vs. Youngstown State (11/19/22)
3 at Montana (11/24/21)	FT Made	
4 at Montana (11/24/21)	FT Att.	
36 at Hawai'i (1/15/22)	Minutes	24 vs. Occidental (12/17/22)

### Roquemore's Career & 2022-23 Game Highs

Career (Last)	Category	22-23 (Last)
14 at Sacramento St. (11/20/21)	Points	11 vs. California (11/15/22)
12 at CSUN (2/03/22)	Rebounds	5 vs. Youngstown State (11/19/22)
10 vs. UC Riverside (2/12/22)	Assists	6 vs. Occidental (12/17/22)
3 multiple times	Steals	3 vs. Bethesda (12/02/22)
1 multiple times	Blocks	1 vs. Sacramento State (11/12/22)
6 vs. UC Davis (1/22/21)	FG Made	4 at Nevada (12/14/22)
12 at Denver (12/15/21)	FG Att.	8 vs. Bethesda (12/02/22))
3 at UC Riverside (1/06/22)	3PT Made	2 at George Washington (11/22/22)
7 vs. Southern Miss (11/25/21)	3 PT Att.	4 vs. Bethesda (12/02/22)
5 vs. George Washington (11/13/21)	FT Made	2 at Navy (11/18/22)
6 vs. George Washington (11/13/21)	FT Att.	3 at George Washington (11/22/22)
41 vs. UC Santa Barbara (12/30/21)	Minutes	37 at Navy (11/18/22)




#25
EMMANUEL TSHIMANGA
CENTER • 7-0 • 270
RS JUNIOR
Sociology
Montréal, Québec
Bella Vista Prep (Ariz.)



Page 9/11 as of Dec 18, 2022

				Tot	al	3-Point	ers	Free t	hrows	1	Rebo	unds	5							
Opponent	Date	GS	MIN	FG-FGA	PCT	3FG-3FGA	PCT	FT-FTA	PCT	OFF	DEF	тот	AVG	PF	A	то	BLK	STL	PTS	AVG
Seattle U	11/07/2022		14:23	6-8	.750	0-0	.000	3-4	.750	0	1	1	1.0	1	1	1	2	0	15	15.0
Sacramento St.	11/12/2022		16:33	0-3	.000	0-0	.000	7-8	.875	4	0	4	2.5	1	3	0	0	0	7	11.0
California	11/15/2022		18:55	5-6	.833	0-0	.000	2-2	1.000	1	5	6	3.7	2	1	3	1	1	12	11.3
at Navy	11/18/2022		22:33	4-6	.667	0-0	.000	0-0	.000	1	8	9	5.0	2	0	1	5	0	8	10.5
at George Washington	11/22/2022		19:00	3-8	.375	0-0	.000	2-3	.667	5	2	7	5.4	3	1	2	0	0	8	10.0
at Eastern Mich.	11/27/2022		21:24	2-3	.667	0-0	.000	2-2	1.000	5	8	13	6.7	2	0	1	2	0	6	9.3
at San Diego	12/12/2022	*	23:54	2-3	.667	0-0	.000	0-0	.000	3	7	10	7.1	3	0	4	2	0	4	8.6
at Nevada	12/14/2022	*	20:43	1-7	.143	0-0	.000	2-3	.667	2	6	8	7.3	4	1	1	0	1	4	8.0
Occidental	12/17/2022	*	19:06	4-4	1.000	0-0	.000	0-0	.000	4	8	12	7.8	0	0	1	1	0	8	8.0
Totals		3	176:31	27-48	.563	0-0	.000	18-22	.818	25	45	70	7.8	18	7	14	13	2	72	8.0

	Player A	verages										
	Games Played	Minutes/ game	Points/ game	FG Pct	3FG Pct	FT Pct	Rebounds/ game	Assists/ game	Turnovers/ game	Assist/Turnover ratio	Steals/ game	Blocks/ game
ı	9	19.6	8.0	56.3	0.0	81.8	7.8	0.8	1.6	0.5	0.2	1.4



J'RAAN BROOKS
FORWARD • 6-9 • 215
SENIOR
Ethnic Studies
Seattle, Wash.
Garfield HS



2022-23 UC San Diego Men's Basketball Individual Game-by-Game All games

Page 10/11 as of Dec 18, 2022

				Tota	al	3-Point	ers	Free th	rows		Rebo	unds	5							
Opponent	Date	GS	MIN	FG-FGA	PCT	3FG-3FGA	PCT	FT-FTA	PCT	OFF	DEF	тот	AVG	PF	Α	то	BLK	STL	PTS	AVG
Seattle U	11/07/2022	*	25:09	3-5	.600	0-1	.000	5-6	.833	1	4	5	5.0	4	2	2	0	1	11	11.0
Sacramento St.	11/12/2022	*	18:12	4-9	.444	1-5	.200	2-4	.500	1	4	5	5.0	4	2	0	0	1	11	11.0
California	11/15/2022	*	16:32	2-6	.333	1-3	.333	0-0	.000	2	4	6	5.3	5	1	1	0	0	5	9.0
at Navy	11/18/2022	*	22:27	3-6	.500	1-2	.500	1-2	.500	0	3	3	4.8	3	1	2	0	0	8	8.8
vs Youngstown St.	11/19/2022	*	26:12	6-12	.500	0-2	.000	0-0	.000	5	4	9	5.6	2	1	3	0	0	12	9.4
at George Washington	11/22/2022	*	19:51	3-4	.750	0-0	.000	0-0	.000	1	4	5	5.5	3	3	2	0	0	6	8.8
at Eastern Mich.	11/27/2022	*	18:23	4-7	.571	1-2	.500	1-3	.333	1	1	2	5.0	2	0	2	0	0	10	9.0
Bethesda (CA)	12/02/2022	*	31:58	7-12	.583	0-3	.000	2-6	.333	2	11	13	6.0	3	2	2	0	2	16	9.9
Totals		8	178:44	32-61	.525	4-18	.222	11-21	.524	13	35	48	6.0	26	12	14	0	4	79	9.9


	Player A	Averages										
	Games Played	Minutes/ game	Points/ game	FG Pct	3FG Pct	FT Pct	Rebounds/ game	Assists/ game	Turnovers/ game	Assist/Turnover ratio	Steals/ game	Blocks/ game
-	0	22.3	0.0	52.5	22.2	52.4	6.0	1.5	1.0	0.0	0.5	0.0

### Tshimanga's Career & 2022-23 Game Highs

Career (Last)	Category	22-23 (Last)
15 vs. Seattle U (11/07/22)	Points	Same
13 at Eastern Michigan (11/27/22)	Rebounds	Same
3 vs. Sacramento State (11/12/22)	Assists	Same
1 multiple times	Steals	1 at Nevada (12/14/22)
5 at Navy (11/18/22)	Blocks	Same
6 vs. Seattle U (11/07/22)	FG Made	Same
9 vs. Bethesda (11/28/20)	FG Att.	8 at George Washington (11/22/22)
1 vs. Pepperdine (11/25/20)	3PT Made	
1 multiple times	3 PT Att.	
7 vs. Sacramento State (11/12/22)	FT Made	Same
8 vs. Sacramento State (11/12/22)	FT Att.	Same
24 at San Diego (12/12/22)	Minutes	Same

### Brooks' Career & 2022-23 Game Highs

Career (Last)	Category	22-23 (Last)
16 vs. Bethesda (12/02/22)	Points	Same
13 vs. Bethesda (12/02/22)	Rebounds	Same
3 at George Washington (11/22/22)	Assists	Same
2 vs. Bethesda (12/02/22)	Steals	Same
1 multiple times	Blocks	
7 vs. Bethesda (12/02/22)	FG Made	Same
12 multiple times	FG Att.	vs. Bethesda (12/02/22)
1 multiple times	3PT Made	1 at Eastern Michigan (11/27/22)
5 vs. Sacramento State (11/12/22)	3 PT Att.	Same
5 vs. Seattle U (11/07/22)	FT Made	Same
6 multiple times	FT Att.	6 vs. Bethesda (12/02/22)
32 vs. Bethesda (12/02/22)	Minutes	Same



FRANCIS NWAOKORIE
FORWARD • 6-7 • 220
SOPHOMORE
Public Health
Brooklyn Park, Minn.
Champlin Park HS



FALLOU CISSE
FORWARD • 6-7 • 216
RS FRESHMAN
Communication
Thies, Senegal
Prolific Prep (Calif.)



Page 11/11 as of Dec 18, 2022

				Total		3-Pointers		Free throws		Rebounds										
Opponent	Date	GS	MIN	FG-FGA	PCT	3FG-3FGA	PCT	FT-FTA	PCT	OFF	DEF	TOT	AVG	PF	Α	TO	BLK	STL	PTS	AVG
Sacramento St.	11/12/2022	*	35:03	4-7	.571	0-2	.000	0-2	.000	3	9	12	12.0	4	1	1	1	2	8	8.0
California	11/15/2022	*	33:18	1-8	.125	0-2	.000	3-3	1.000	1	2	3	7.5	2	1	0	1	0	5	6.5
at Navy	11/18/2022	*	38:18	2-3	.667	1-1	1.000	0-0	.000	2	3	5	6.7	3	1	3	0	1	5	6.0
vs Youngstown St.	11/19/2022	*	21:60	4-10	.400	0-3	.000	0-0	.000	3	2	5	6.3	3	0	0	1	3	8	6.5
at George Washington	11/22/2022	*	34:39	3-7	.429	0-2	.000	1-2	.500	3	2	5	6.0	1	2	0	0	2	7	6.6
at Eastern Mich.	11/27/2022	*	35:57	3-4	.750	2-3	.667	0-0	.000	2	7	9	6.5	2	0	5	0	1	8	6.8
Bethesda (CA)	12/02/2022	*	23:03	2-7	.286	1-4	.250	5-10	.500	6	6	12	7.3	4	3	1	0	0	10	7.3
at San Diego	12/12/2022	*	25:42	4-9	.444	1-2	.500	2-4	.500	2	3	5	7.0	4	3	3	0	1	11	7.8
at Nevada	12/14/2022	*	33:15	6-13	.462	0-2	.000	1-1	1.000	1	5	6	6.9	4	1	1	1	1	13	8.3
Occidental	12/17/2022	*	22:10	5-5	1.000	1-1	1.000	5-6	.833	2	7	9	7.1	1	1	0	0	0	16	9.1
Totale		10	202.25	24 72	466	6 22	272	17 20	607	25	46	71	7.1	20	12	14	4	11	01	0.1

Player <i>I</i>	Averages										
Games Played	Minutes/ game	Points/ game	FG Pct	3FG Pct	FT Pct	Rebounds/ game	Assists/ game	Turnovers/ game	Assist/Turnover ratio	Steals/ game	Blocks/ game
10	30.3	9.1	46.6	27.3	60.7	7.1	1.3	1.4	0.9	1.1	0.4

### Nwaokorie's Career & 2022-23 Game Highs

Career (Last)         Category         22-23 (Last)           23 vs. Cal State Fullerton (2/26/22)         Points         16 vs. Occidental (12/17/22)           13 at UC Davis (1/08/22)         Rebounds         12 vs. Bethesda (12/02/22)           5 vs. UC Riverside (2/12/22)         Assists         3 at San Diego (12/12/22)           4 vs. Cal State Fullerton (2/26/22)         Steals         3 vs. Youngstown State (11/19/22)           3 vs. UC Irvine (2/15/22)         Blocks         1 at Nevada (12/14/22)           8 vs. Cal Poly (3/5/22)         FG Made         6 at Nevada (12/14/22)
13 at UC Davis (1/08/22)       Rebounds       12 vs. Bethesda (12/02/22)         5 vs. UC Riverside (2/12/22)       Assists       3 at San Diego (12/12/22)         4 vs. Cal State Fullerton (2/26/22)       Steals       3 vs. Youngstown State (11/19/22)         3 vs. UC Irvine (2/15/22)       Blocks       1 at Nevada (12/14/22)
5 vs. UC Riverside (2/12/22)       Assists       3 at San Diego (12/12/22)         4 vs. Cal State Fullerton (2/26/22)       Steals       3 vs. Youngstown State (11/19/22)         3 vs. UC Irvine (2/15/22)       Blocks       1 at Nevada (12/14/22)
4 vs. Cal State Fullerton (2/26/22)       Steals       3 vs. Youngstown State (11/19/22)         3 vs. UC Irvine (2/15/22)       Blocks       1 at Nevada (12/14/22)
3 vs. UC Irvine (2/15/22) Blocks 1 at Nevada (12/14/22)
8 vs. Cal Poly (3/5/22) FG Made 6 at Nevada (12/14/22)
14 at UC Riverside (1/06/22) FG Att. 13 at Nevada (12/14/22)
4 vs. UC Riverside (2/12/22) 3PT Made 2 at Eastern Michigan (11/27/22)
9 at UC Riverside (1/06/22) 3 PT Att. 4 vs. Bethesda (12/02/22))
8 at Montana (11/24/21) FT Made 5 vs. Occidental (12/17/22)
11 at Montana (11/24/21) FT Att. 10 vs. Bethesda (12/02/22))
38 at Navy (11/18/22) Minutes Same

# Cisse's Career & 2022-23 Game Highs

Career (Last)	Category	22-23 (Last)
	Points	
	Rebounds	
	Assists	
	Steals	
	Blocks	
	FG Made	
	FG Att.	
	3PT Made	
	3 PT Att.	
	FT Made	
	FT Att.	
	Minutes	