
Season In Review



Inside:

Season Review	98
Results and Statistics	99
MWC Statistics	104
Game Recaps	100

2008 Season Recap



2008 Individual Honors

All-MWC, Honorable Mention

Russell Allen, LB Corey Boudreaux, S B.J. Williams, DL

MWC Players of the Week

Ryan Lindley (Sept. 29, Offense) Luke Laolagi (Nov. 24, Defense)

Phil Steele's Mid-Season All-MWC

Russell Allen (First Team) B.J. Williams (Second Team) Vincent Brown (Third Team) Aaron Moore (Third Team) Jonathan Soto (Third Team)

Phil Steele's All-MWC Team

Russell Allen (First Team) B.J. Williams (Second Team) Corey Boudreaux (Second Team) Vincent Brown (Third Team)

Rivals.com All-MWC Team

Corey Boudreaux (First Team) Russell Allen (Second Team) Vincent Brown (Second Team)

MWC All-Academic

Russell Allen Aaron Brewer Miles Burris Tyler Campbell Matthew Kawulok **Darren Mougey**

National Award Watch Lists

Russell Allen (Dick Butkus, Lombardi)

San Diego State's 2008 campaign was one of near misses and heartbreaking defeat.

The Aztecs opened the season with a pair of devastating losses. In the season's opening game, the Aztecs rallied from a nine-point deficit to take a fourth quarter lead, only to watch Cal Poly take a 29-27 victory on the final play of the game.

The following week, San Diego State traveled to Notre Dame for a nationally-televised game against the Irish. Despite being a three-touchdown underdog, the Aztec owned a 13-7 fourth-quarter lead and were just inches away from taking a two-score lead only to see the Irish rally for a 21-13 win.

Later in the season, SDSU took bowlbound Colorado State to the closing moments before suffering a 38-34 defeat.

Despite all the turmoil and frustrations of injuries and near misses, San Diego State still stepped up in the final game of the season and sent 17 seniors out in style by eliminating UNLV from bowl competition with an impressive 42-21 victory over the Rebels.

Although the near misses provided for a frustrating 2009 campaign, the Aztec program showed that it may have a shorter path to the return of the school's glory days than a 2-10 record would indicate.

INJURIES A STORY, AGAIN

San Diego State suffered through a rash of injuries once again during the 2008 season. The Aztecs had only seven players start all 12 games (RG Ikaika Aken-Moleta, LB Russell Allen, WR Vincent Brown, C Trask Iosefa, LB Luke Laolagi, LT Peter Nelson and DE Jonathan Soto).

A mere 16 players saw action in all 12 contests for the Aztecs.

In 2008, 40 different players started at least one game.

THREE AZTECS EARN ALL-MOUN-**TAIN WEST CONFERENCE HONORS**

Three San Diego State football players, senior linebacker Russell Allen, senior safety Corey Boudreaux and sophomore defensive end B.J. Williams, earned honorable mention all-league honors for their performances during the 2008 season. Allen was tabbed an honorable mention pick for the second straight campaign, it was the first such honor for both Boudreaux and Williams.

Allen finished his Aztec career as a fouryear starter and two-time team captain, posting 375 career tackles, 22.0 tackles for loss, three forced fumbles, four recovered fumbles and three interceptions in playing all 48 games since 2005. This past season, Allen led the team in tackles with 107, including 9.5 behind the line of scrimmage, to rank fourth in the MWC and tie for 34th nationally. He was also tied for first in the league in fumbles recovered (3) and was fourth in fumbles forced (3).

A two-time nominee for the Dick Butkus Award. Allen is the school's all-time leader in career assisted tackles with 161 and is second in career solo stops with 214. He finished his stint at SDSU with 10 games with 10 or more tackles, including five such efforts

In only his second season as a starter, Boudreaux averaged a league-best 11.2 tackles per MWC game, marking the sixth consecutive year that an Aztec has led or ranked second in the conference in tackles in either overall or league-only outings.

Boudreaux finished 2008 with a careerhigh 101 stops, including 61 solo efforts. He also had four pass break-ups, two forced fumbles and two interceptions, including one in the team's finale with UNLV which he returned 82 yards for his first career touchdown. Boudreaux had four picks in the last two seasons and ended his career with 185

Williams was the Aztecs' starter at defensive end for the second year in a row, posting a team-best 10.5 tackles for loss, which ranked him eighth in the Mountain West. He ended up fifth on the team in tackles with a career-high 74 and also recovered a pair of fumbles. Williams had 10 stops against TCU and a career-high 11 vs. BYU, including four for a loss of 10 yards.

WE FOUND A QUARTERBACK

Many Aztec fans were worried entering the 2008 campaign as San Diego State looked to replace four-year starter Kevin O'Connell at quarterback.

Redshirt freshman Ryan Lindley proved more than ready for the challenge. Lindley started 11 games, completing 56.7 percent of his passes and throwing for an Aztec and Mountain West Conference freshman class record 2,653 yards.

Lindley got stronger as the season went on, throwing a touchdown pass in each of his final six games, while posting four 300-yard passing performances during the season.



LOUIS IS LATEST AZTEC TO BE DRAFTED INTO THE NFL

Lance Louis, a four-year letterwinner who logged 39 games and 17 career starts at San Diego State from 2004-08, was selected by the Chicago Bears in the 2008 NFL Draft. Louis was selected with the 37th pick in the seventh round.

A native of New Orleans, Louis became the 18th former Aztec player this decade to be drafted. At least one San Diego State player has been selected in the NFL Draft in seven of the last eight years and 43 of the last 47 drafts dating back to 1963.

Louis played his first two seasons (2004-05) at tight end before suffering a devastating knee injury prior to the 2006 season. Following a lengthy rehabilitation, Louis returned to play on the offensive line in his final two campaigns (2007-08).

As a tight end, Louis played in 19 games, catching 14 passes for 195 yards and one touchdown. He posted career highs with five receptions for 93 yards at Hawai'i on Dec. 3, 2005. Following his return, Louis played in 19 games on the offensive line, including all 12 games this past season making 11 starts at right tackle.



2008 Season Results and Statistics

MOUNTA	GO STATE (IN WEST C 1-4; AWAY: 0	ONFERE					
D. 0							Орр.
	pponent		Result	Sco		Att.	Rk
	al Poly		<u> </u>	27-2		26,851	
	t Notre Dam		<u>L</u> _	13-2		80,795	rv/rv
	t San Jose S	St.	L_	10-3		19,854	
S.27 Id	laho		W	45-1	17	21,401	
0.4 *	at TCU		L	7-4	11	30,620	rv/rv
0.11 *	Air Force		L	10-3	35	43,630	
	at New Mex	cico	L	7-7	70	26,695	
0.25 *	Colorado S	t. (HC)	Ē	34-3		17,185	
N.1 *	at Wyoming	1	Ē	10-3		11,779	
N.8 *	at Brigham	Vouna		12-4		64,107	17/16
	at Drignam	Tourig					
	Utah		L	14-6		19,342	8/7
	UNLV		W	42-2		17,846	
	tain West (AP/USA Too						
SCORE		1st	2nd	3rd	4th	OT	Total
San Dieg		24	72	92	43	-	231
Opponen	its	85	138	77	146	-	446
	TATISTICS		San	Diego		0	pponents
SCORIN	G				231		446
Points	Per Game				17.2		38.6
FIRST D	OWNS				207		280
Rushii					59		157
Passir					129		113
Penalt					19		10
	G Yardagi				878		2970
	gained rush				1129		3150
	lost rushing				251		180
	ng Attempts				284		583
	ge Per Rush				3.1		5.1
Averag	ge Per Gam	е			73.2		247.5
	lushing				11		35
PASSING	YARĎAGE				2871		2559
	mp-Int			489-27	'1-11	3	11-205-9
Averag	ge Per Pass				5.9		8.2
	ge Per Catcl				10.6		12.5
	ge Per Gam			2	239.2		213.2
	assing				16		21
TOTAL O					3749		5529
Total F					773		894
	ge Per Play				4.8		6.2
	ge Per Gam				312.4		460.8
	TURNS: #-				1209		49-964
PUNT RE	ETURNS: #-	-Yards		25	-115		27-324
INT RET	URNS: #-Ya	ırds		9	-176		11-208
KICK RE	TURN AVEI	RAGE			20.5		19.7
PUNT RE	TURN AVE	RAGE			4.6		12.0
INT RET	URN AVER	AGF			19.6		18.9
FUMBLE				1	7-14		15-10
	ES: #-Yards				-612		64-573
	ne Per Gam			70	51.0		47.8
PUNTS:		E		70	2812		51-1915
				12-			
	ge Per Punt				39.1		37.5
	int average	1011/0			32.9		34.1
	POSSESS		10		26:14		33:45
	WN Conver	sions		54	1/166		86/172
3rd-Do	own Pct				33%		50%
4TH-DO\	WN Convers	sions			7/15		11/18
4th-Do	own Pct				47%		61%
SACKS E	3Y: #-Yards			1	3-71		21-124
MISC YA					4		16
	OWNS SC	ORFD			30		60
	OALS-ATTE				8-12		8-14
ON-SIDE		1411 1.0			0-0		1-1
		0		22 22		AC	
	NE SCORE			23-30			3-58 83%
	NE TOUCH	SNWOU		18-30			2-58 72%
PAT-ATTE				27-29		60-	60 100%
ATTEND/					6255		233850
Game	s/Avg Per G	ame		6/2	4376		6/38975

RUSHING												
Player	G	Att.	Gain	Loss	Net	Avg.	TD	Long	YPG	10+	5+	Hi Gm
HENDERSON, A.	11	120	542	52	490	4.1	4	72	44.5	15	37	177
SULLIVAN, B.	8	48	205	20	185	3.9	1	17	23.1	4	17	66
CAMPBELL, T.	12	33	157	5	152	4.6	2	23	12.7	3	11	40
WESLEY, M.	10	11	46	4	42	3.8	1	9	4.2	0	4	9
BROWN, V.	12	3	37	0	37	12.3	0	25	3.1	2	2	36
MOUGEY, D.	10	13	37	12	25	1.9	1	21	2.5	1	2	17
STAHOVICH, B.	12	1	21	0	21	21.0	0	21	1.8	1	1	21
DAVIS, B.	11	2	5	0	5	2.5	0	5	0.5	0	1	5
SHAW, J.	12	2	5	0	5	2.5	0	3	0.4	0	0	5
ALLEN, R.	12	1	5	0	5	5.0	0	5	0.4	0	1	5
BROWN, D.	6	2	2	1	1	0.5	0	2	0.2	0	0	2
SOKOLOSKI, K.	12	1	0	2	-2	-2.0	0	0	-0.2	0	0	
WESTLING, D.	4	16	19	45	-26	-1.6	1	5	-6.5	0	3	
LINDLEY, R.	11	31	48	110	-62	-2.0	1	15	-5.6	1	2	25
SDSU TOTALS	12	284	1,129	251	878	3.1	11	72	73.2			
OPPONENTS	12	583	3,150	180	2,970	5.1	35	64	247.5			

PASSING										
Player	G	Effic.	Cmp.	Att.	Int.	Pct.	Yds.	TD	Long	YPG
LINDLEY, R.	11	117.01	242	427	9	56.7	2,653	16	51	241.2
WESTLING, D.	4	71.97	27	56	2	48.2	206	0	34	51.5
MOUGEY, D.	10	75.20	2	4	0	50.0	12	0	10	1.2
WALLACE, R.	11	0.00	0	2	0	0.0	0	0	0	0.0
SDSU TOTALS	12	111.04	271	489	-11	55.4	2,871	16	51	239.2
OPPONENTS	12	151.53	205	311	9	65.9	2,559	21	69	213.2

G	No.	Yds.	Avg.	TD	Long	YPG	20+	10+	Hi Re.	Hi Yd.
12	64	631	9.9	5	51	52.6	10	22	11	183
11	36	228	6.3	1	20	20.7	1	12	7	54
10	34	437	12.9	4	43	43.7	7	17	5	97
11	31	405	13.1	1	34	36.8	5	19	7	66
11	21	231	11.0	0	23	21.0	3	10	9	60
8	21	205	9.8	2	45	25.6	3	9	9	64
10	14	110	7.9	0	20	11.0	1	4	8	74
10	12	151	12.6	0	39	15.1	2	5	6	109
11	11	111	10.1	1	20	10.1	1	5	2	20
12	11	90	8.2	0	33	7.5	1	3	4	33
12	9	163	18.1	2	37	13.6	3	7	3	71
10	6	73	12.2	0	20	7.3	1	4	2	20
5	1	36	36.0	0	36	7.2	1	1	1	36
12	271	2,871	10.6	16	51	239.2				
12	205	2,559	12.5	21	69	213.2				
	12 11 10 11 11 8 10 10 11 12 12 10 5	12 64 11 36 10 34 11 31 11 21 8 21 10 14 10 12 11 11 12 11 12 9 10 6 5 1 12 271	12 64 631 11 36 228 10 34 437 11 31 405 11 21 231 8 21 205 10 14 110 10 12 151 11 11 111 12 11 90 12 9 163 10 6 73 5 1 36 12 271 2,871	12 64 631 9.9 11 36 228 6.3 10 34 437 12.9 11 31 405 13.1 11 21 231 11.0 8 21 205 9.8 10 14 110 7.9 10 12 151 12.6 11 11 111 10.1 12 11 90 8.2 12 9 163 18.1 10 6 73 12.2 5 1 36 36.0 12 271 2,871 10.6	12 64 631 9.9 5 11 36 228 6.3 1 10 34 437 12.9 4 11 31 405 13.1 1 11 21 231 11.0 0 8 21 205 9.8 2 10 14 110 7.9 0 10 12 151 12.6 0 11 11 111 10.1 1 12 11 90 8.2 0 12 9 163 18.1 2 10 6 73 12.2 0 5 1 36 36.0 0 12 271 2,871 10.6 16	12 64 631 9.9 5 51 11 36 228 6.3 1 20 10 34 437 12.9 4 43 11 31 405 13.1 1 34 11 21 231 11.0 0 23 8 21 205 9.8 2 45 10 14 110 7.9 0 20 10 12 151 12.6 0 39 11 11 111 10.1 1 20 12 11 90 8.2 0 33 12 9 163 18.1 2 37 10 6 73 12.2 0 20 5 1 36 36.0 0 36 12 271 2,871 10.6 16 51	12 64 631 9.9 5 51 52.6 11 36 228 6.3 1 20 20.7 10 34 437 12.9 4 43 43.7 11 31 405 13.1 1 34 36.8 11 21 231 11.0 0 23 21.0 8 21 205 9.8 2 45 25.6 10 14 110 7.9 0 20 11.0 10 12 151 12.6 0 39 15.1 11 11 111 10.1 1 20 10.1 12 11 90 8.2 0 33 7.5 12 9 163 18.1 2 37 13.6 10 6 73 12.2 0 20 7.3 5 1 36 36.0 <td< td=""><td>12 64 631 9.9 5 51 52.6 10 11 36 228 6.3 1 20 20.7 1 10 34 437 12.9 4 43 43.7 7 11 31 405 13.1 1 34 36.8 5 11 21 231 11.0 0 23 21.0 3 8 21 205 9.8 2 45 25.6 3 10 14 110 7.9 0 20 11.0 1 10 12 151 12.6 0 39 15.1 2 11 11 111 10.1 1 20 10.1 1 12 11 90 8.2 0 33 7.5 1 12 9 163 18.1 2 37 13.6 3 10 6</td><td>12 64 631 9.9 5 51 52.6 10 22 11 36 228 6.3 1 20 20.7 1 12 10 34 437 12.9 4 43 43.7 7 17 11 31 405 13.1 1 34 36.8 5 19 11 21 231 11.0 0 23 21.0 3 10 8 21 205 9.8 2 45 25.6 3 9 10 14 110 7.9 0 20 11.0 1 4 10 12 151 12.6 0 39 15.1 2 5 11 11 111 10.1 1 20 10.1 1 5 12 11 90 8.2 0 33 7.5 1 3 12</td><td>12 64 631 9.9 5 51 52.6 10 22 11 11 36 228 6.3 1 20 20.7 1 12 7 10 34 437 12.9 4 43 43.7 7 17 5 11 31 405 13.1 1 34 36.8 5 19 7 11 21 231 11.0 0 23 21.0 3 10 9 8 21 205 9.8 2 45 25.6 3 9 9 10 14 110 7.9 0 20 11.0 1 4 8 10 12 151 12.6 0 39 15.1 2 5 6 11 11 111 10.1 1 20 10.1 1 5 2 12 11 9</td></td<>	12 64 631 9.9 5 51 52.6 10 11 36 228 6.3 1 20 20.7 1 10 34 437 12.9 4 43 43.7 7 11 31 405 13.1 1 34 36.8 5 11 21 231 11.0 0 23 21.0 3 8 21 205 9.8 2 45 25.6 3 10 14 110 7.9 0 20 11.0 1 10 12 151 12.6 0 39 15.1 2 11 11 111 10.1 1 20 10.1 1 12 11 90 8.2 0 33 7.5 1 12 9 163 18.1 2 37 13.6 3 10 6	12 64 631 9.9 5 51 52.6 10 22 11 36 228 6.3 1 20 20.7 1 12 10 34 437 12.9 4 43 43.7 7 17 11 31 405 13.1 1 34 36.8 5 19 11 21 231 11.0 0 23 21.0 3 10 8 21 205 9.8 2 45 25.6 3 9 10 14 110 7.9 0 20 11.0 1 4 10 12 151 12.6 0 39 15.1 2 5 11 11 111 10.1 1 20 10.1 1 5 12 11 90 8.2 0 33 7.5 1 3 12	12 64 631 9.9 5 51 52.6 10 22 11 11 36 228 6.3 1 20 20.7 1 12 7 10 34 437 12.9 4 43 43.7 7 17 5 11 31 405 13.1 1 34 36.8 5 19 7 11 21 231 11.0 0 23 21.0 3 10 9 8 21 205 9.8 2 45 25.6 3 9 9 10 14 110 7.9 0 20 11.0 1 4 8 10 12 151 12.6 0 39 15.1 2 5 6 11 11 111 10.1 1 20 10.1 1 5 2 12 11 9

SCORING									
				PAT:	s				
Player	TD	FGs	Kick	Rush	Rcv.	Pass	DXP	Safety	Points
YOSHIDA, L.	0	8-12	27-29	0-0	0	0-0	0	0	51
BROWN, V.	5	0-0	0-0	0-0	0	0-0	0	0	30
HENDERSON, A.	5	0-0	0-0	0-0	0	0-0	0	0	30
MOUGEY, D.	5	0-0	0-0	0-0	0	0-0	0	0	30
SULLIVAN, B.	3	0-0	0-0	0-0	0	0-0	0	0	18
SHAW, J.	2	0-0	0-0	0-0	0	0-0	0	0	12
CAMPBELL, T.	2	0-0	0-0	0-0	0	0-0	0	0	12
WALLACE, R.	1	0-0	0-0	0-0	0	0-0	0	0	6
SAMPSON, D.	1	0-0	0-0	0-0	0	0-0	0	0	6
WESLEY, M.	1	0-0	0-0	0-0	0	0-0	0	0	6
MOORE, A.	1	0-0	0-0	0-0	0	0-0	0	0	6
MAULDIN, D.	1	0-0	0-0	0-0	0	0-0	0	0	6
WESTLING, D.	1	0-0	0-0	0-0	0	0-0	0	0	6
LINDLEY, R.	1	0-0	0-0	0-0	0	0-1	0	0	6
BOUDREAUX, C.	1	0-0	0-0	0-0	0	0-0	0	0	6
SDSU TOTALS	30	8-12	27-29	0-0	0	0-1	0	0	231
OPPONENTS	60	8-14	60-60	0-0	0	0-0	0	1_	446

2008 Season Statistics

PUNT RETURNS					
Player	No.	Yards	Avg.	TD	Long
WESLEY, M.	12	93	7.8	0	21
MAULDIN, D.	9	12	1.3	0	10
SAMPSON, D.	2	2	1.0	0	1
BROWN, V.	1	5	5.0	0	5
PEREZ, J.	1	3	3.0	0	3
SDSU TOTALS	25	115	4.6	0	21
OPPONENTS	27	324	12.0	0	50

KICKOFF RETURNS


Player	No.	Yards	Avg.	TD	Long
MAULDIN, D.	26	588	22.6	1	93
WESLEY, M.	20	407	20.4	0	34
SAMPSON, D.	7	110	15.7	0	27
BROWN, D.	6	104	17.3	0	28
SDSU TOTALS	59	1,209	20.5	1	93
OPPONENTS	49	964	19.7	0	41

INTERCEPTION RETURNS

Player	No.	Yards	Avg.	TD	Long
BOUDREAUX, C.	2	120	60.0	1	82
PEREZ, J.	2	9	4.5	0	9
MCKAY, T.J.	1	16	16.0	0	16
LAOLAGI, L.	1	3	3.0	0	3
HORN, R.	1	0	0.0	0	0
MOORE, A.	1	28	28.0	1	28
HOLMES, V.	1	0	0.0	0	0
SDSU TOTALS	9	176	19.6	2	82
OPPONENTS	11	208	18.9	3	89

FUMBLE RETURNS

Player	No.	Yards	Avg.	TD	Long
WILLIAMS, B.J.	1	10	10.0	0	10
FIFITA, S.	1	8	8.0	0	8
KAWULOK, M.	1	0	0.0	0	0
ALLEN, R.	1	0	0.0	0	0
SDSU TOTALS	4	18	4.5	0	10
OPPONENTS	3	33	11.0	1	28



PUNTING

Player	No.	Yards	Avg.	Lg.	In.20	50+	Blk.	Net yds.	Net Avg.
STAHOVICH, B.	71	2,807	39.5	65	14	8	1	2,373	33.4
TEAM	1	5	5.0	5	0	0	0	-1	-1.0
SDSU TOTALS	72	2,812	39.1	65	14	8	1	2,372	32.9
OPPONENTS	51	1,915	37.5	54	15	2	0	1,739	34.1

FIELD GOALS

Player	FGM-A	Pct.	10-19	20-29	30-39	40-49	50-59	60+	Lg.
YOSHIDA, L.	8-12	66.7	0-0	1-2	4-5	3-4	0-1	0-0	49
CP: none; ND: non	e; SJSU: <u>36</u> 9	gd; UI: <u>26</u> g	d; TCU: noi	ne; AFA: 4	5gd, 34wl;	UNM: nor	e; CSU: 4	3gd, 33g	<u>id</u> ;
WYO: 35gd, 26bl; E	3YU: 49gd; 3	4 gd ; UTAF	l: 47wr ; UN	LV: 52sh					
SDSU TOTALS	8-12	66.7	0-0	1-2	4-5	3-4	0-1	0-0	49
OPPONENTS	8-14	57.1	0-0	5-5	1-2	2-6	0-1	0-0	43

TOTAL OFFENSE

Player	G	Plays	Rush	Pass	Total	YPG
LINDLEY, R.	11	458	-62	2,653	2,591	235.5
HENDERSON, A.	11	120	490	0	490	44.5
SULLIVAN, B.	8	48	185	0	185	23.1
WESTLING, D.	4	72	-26	206	180	45.0
CAMPBELL, T.	12	33	152	0	152	12.7
WESLEY, M.	10	11	42	0	42	4.2
BROWN, V.	12	3	37	0	37	3.1
MOUGEY, D.	10	17	25	12	37	3.7
STAHOVICH, B.	12	1	21	0	21	1.8
ALLEN, R.	12	1	5	0	5	0.4
DAVIS, B.	11	2	5	0	5	0.5
SHAW, J.	12	2	5	0	5	0.4
BROWN, D.	6	2	1	0	1	0.2
SOKOLOSKI, K.	12	1	-2	0	-2	-0.2
SDSU TOTALS	12	773	878	2,871	3,749	312.4
OPPONENTS	12	894	2,970	2,559	5,529	460.8

ALL-PURPOSE YARDAGE

Player	G	Rush	Rec.	PR	KOR	IR	Total	YPG
HENDERSON, A.	11	490	228	0	0	0	718	65.3
WESLEY, M.	10	42	151	93	407	0	693	69.3
BROWN, V.	12	37	631	5	0	0	673	56.1
MAULDIN, D.	9	0	0	12	588	0	600	66.7
MOUGEY, D.	10	25	437	0	0	0	462	46.2
WALLACE, R.	11	0	405	0	0	0	405	36.8
SULLIVAN, B.	8	185	205	0	0	0	390	48.8
CAMPBELL, T.	12	152	90	0	0	0	242	20.2
KAWULOK, M.	11	0	231	0	0	0	231	21.0
SAMPSON, D.	11	0	111	2	110	0	223	20.3
SHAW, J.	12	5	163	0	0	0	168	14.0
BROWN, D.	6	1	36	0	104	0	141	23.5
BOUDREAUX, C.	11	0	0	0	0	120	120	10.9
UMUOLO, A.	10	0	110	0	0	0	110	11.0
SPENCER, W.	10	0	73	0	0	0	73	7.3
MOORE, A.	12	0	0	0	0	28	28	2.3
STAHOVICH, B.	12	21	0	0	0	0	21	1.8
MCKAY, T.J.	12	0	0	0	0	16	16	1.3
PEREZ, J.	10	0	0	3	0	9	12	1.2
DAVIS, B.	11	5	0	0	0	0	5	0.5
ALLEN, R.	12	5	0	0	0	0	5	0.4
LAOLAGI, L.	12	0	0	0	0	3	3	0.2
SOKOLOSKI, K.	12	-2	0	0	0	0	-2	-0.2
WESTLING, D.	4	-26	0	0	0	0	-26	-6.5
LINDLEY, R.	11	-62	0	0	0	0	-62	-5.6
SDSU TOTALS	12	878	2871	115	1209	176	5249	437.4
OPPONENTS	12	2970	2559	324	964	208	7025	585.4

n	ы	rr	NC	ш	
			M		

DEI ENGIVE			Tackles			Sacks	IPass [)efl		Fumble	sl	Blk	
Player	GP	Solo	Ast.	Total	TFL/Yds.	NoYards	IntYds	BrUp	QBH	RcvYds	FF	Kick	Saf.
ALLEN, R.	12	63	44	107	9.5-23	2.5-12		3		3-0	3		
BOUDREAUX, C.	11	61	40	101	1.0-4		2-120	4			2		
LAOLAGI, L.	12	54	45	99	4.0-13		1-3	2		1-0	3		
PRESTON, A.	12	48	34	82	3.5-12	1.0-9		1			1	1	
WILLIAMS, B.J.	11	36	38	74	10.5-31	3.5-19				2-10			
SOTO, J.	12	27	30	57	4.5-14	2.5-10					1		
MOORE, A.	12	32	16	48	3.0-11		1-28	6					
SANDFORD, N.	9	29	15	44	2.0-7								
McKAY, T.J.	12	22	16	38	0.5-0		1-16			1-0			
HOLMES, V.	12	32	5	37	1.0-3		1-0	6	1		1		
LONG, J.	11	14	23	37	2.0-8	1.0-7			· ·				
YARBROUGH. M.	10	17	11	28				· ·	·				
MILLING. J.	4	12	16	28	1.5-3	· · · · · · · · · · · · · · · · · · ·		1		1-0			
IKONNE, E.	10	17	7	24	4.5-10	•	•						
BURRIS, M.	12	11	8	19	1.5-2	•	•			•			
HEMMINGS. D.	12	13	4	17	1.0 2		•		•	· ·		•	
PEREZ. J.	10	7	9	16	1.0-1		2-9	2	•	· ·	•	•	
FIFITA, S.	7	7	6	13	1.0-3	•	2 3			1-8			
MAULDIN, D.	9	10		10	1.0-1	•	•			10			
LAWSON, E.	6	4	6	10	3.0-9	1.0-7							
ARMSTRONG, G.	11	5	4	9	5.0-9	1.0-7	•			•			
KETCHUM, L.	5	<u>5</u>	4	9	•		•						
WILLIAMS, R.	3	<u>5</u>	3	<u>9</u> 8	1.0-2	0.5-1	•						
CLARKE, Z.	10	7		7	1.0-2	0.5-1	•	•					
LEWIS, D.	9	4	2	6	•								
DAVIS, B.		2	3	5	•								
CAMPBELL, T.	12	4	<u>3</u> 1	<u>5</u>	•								
SIMON, H.	5	1	3	4	•								
	<u>5</u> 7		<u>3</u> 1	4									
HORN, R.	9	3	2	4			1-0						
SMITH, A.	<u>9</u> 11	2	1										
KAWULOK, M.		2		3	•					1-0			
SHAW, J.	12	2	1	3	•								
STAHOVICH, B.	12	3		3	•								
EDWARDS, K.	9	3	- :	3									
AUTELE, J.J.	5	2	1	3									
YOSHIDA, L.	12	2		2									
LOUIS, L.	12	2		2									
JONES, D.	8	1	1	2									
BREWER, A.	12			1									
CRAWFORD, T.	8		1	1									
DEMARTINIS, T.	1	1		1	1.0-6	1.0-6							
SHAPIRO, Z.	7	1		1									
BROWN, V.	12	1		1_									
BROWN, D.	6	1		1									
MOUGEY, D.	10	1		1									
SDSU TOTALS	12	576	402	978	57-163	13-71	9-176	25	1	10-18	11	1	
OPPONENTS	12	446	291	737	73.0-255	21-124	11-208	60	15	14-33	14	2	- 1

GAME SUMMARIES

		Sco	re By	/ Qua	arters	Fi	rst D	owns	;	F	Rushing			Passing			Total Off.	Return	Punting	Fumbles	Pen.	Third	Avg.	
Game S	core	1	2	3	4	Tot	Ru	Pa I	Pn	Att	Yards	TD	A-C-I	Yards	TD	Att	Yards	Yards	No-Avg	No-Lost	No-Yds	Downs	F. Pos	ToP
Cal Poly	29	9	7	7	6	21	13	8	0	51	263	2	21-12-0	220	1	72	483	168	6-37.2	2-1	5-50	2-13	CP 31	38:00
at SDSU	27	0	7	14	6	23	6	16	1	23	27	1	45-27-2	352	3	68	379	79	4-39.5	4-3	2-10	2-11	SD 35	22:00
at Notre Dame	21	0	7	0	14	20	6	11	3	34	105	0	34-21-2	237	3	68	342	117	5-39.8	2-2	7-58	3-12	ND 43	30:52
SDSU	13	0	7	6	0	19	4	12	3	15	71	1	59-29-1	274	1	74	345	71	9-30.2	1-1	11-100	5-16	SD 23	29:08
at SJSU	35	7	14	0	7	22	12	9	1	55	293	5	27-21-1	183	0	82	476	35	5-30.6	0-0	5-26	7-17	SJ 27	40:10
SDSU	10	0	7	3	0	7	2	5	0	17	6	0	29-10-0	140	0	46	146	104	9-45.8	1-1	8-62	1-12	SD 24	19:50
Idaho	17	0	3	0	14	20	11	7	2	40	182	2	34-16-3	169	0	74	351	135	7-39.7	2-1	2-25	7-17	UI 31	30:57
at SDSU	45	7	17	14	7	23	8	15	0	35	158	2	40-26-1	445	4	75	603	133	4-29.5	1-1	8-62	6-15	SD 31	29:03
at TCU	41	3	17	7	14	28	23	5	0	71	383	4	19-10-0	115	1	90	498	125	4-40.0	1-1	9-105	9-17	TC 37	43:29
SDSU	7	0	0	7	0	4	0	3	1	15	-13	1	26-10-0	98	0	41	85	130	10-36.1	1-1	3-30	1-11	SD 27	16:31
Air Force	35	7	0	14	14	30	27	3	0	77	401	3	7-5-0	72	1	84	473	68	4-32.5	2-2	4-43	9-14	AF 32	34:20
at SDSU	10	0	10	0	0	12	3	8	1	27	35	1	38-19-2	130	0	65	165	92	7-38.9	0-0	6-55	7-18	SD 29	25:40
at UNM	70	21	28	7	14	28	19	8	1	63	419	8	15-10-0	146	1	78	565	117	2-51.5	2-1	8-47	11-16	NM 43	33:57
SDSU	7	0	0	7	0	13	3	8	2	22	66	0	39-19-1	161	1	61	227	131	8-40.9	3-2	6-45	3-13	SD 23	26:03
Colorado St.	38	3	7	21	7	25	10	14	1	33	211	2	34-25-0	296	3	67	507	139	3-38.0	1-0	3-40	7-12	CS 23	30:37
at SDSU	34	7	10	14	3	23	13	8	2	34	226	2	33-24-1	166	1	67	392	179	3-38.7	0-0	4-47	7-13	SD 33	29:23
at Wyoming	35	7	21	7	0	22	16	5	1	59	378	4	10-6-0	166	1	69	655	73	6-31.8	0-0	7-56	8-14	WY 25	31:39
SDSU	10	3	0	7	0	19	2	14	3	19	17	0	52-28-0	311	1	71	328	128	5-49.6	1-1	9-68	5-15	SD 28	28:21
at BYU	41	7	13	7	14	18	6	12	2	37	104	2	30-25-0	317	3	67	421	108	4-41.2	1-1	5-50	6-13	BY 34	31:30
SDSU	12	0	0	6	6	18	8	8	2	28	120	0	37-21-1	160	1	65	280	130	4-35.8	3-3	2-20	5-15	SD 31	28:30
Utah	63	14	21	0	28	30	13	16	1	40	198	2	40-28-1	322	5	80	520	250	0-0.0	0-0	6-55	13-14	UT 34	33:17
at SDSU	14	0	7	7	0	19	4	12	3	19	73	0	41-23-2	247	2	60	320	161	5-43.2	0-0	10-72	4-12	SD 25	26:43
UNLV	21	7	0	7	7	16	1	15	0	23	33	1	40-26-2	316	2	63	349	171	5-39.8	2-1	3-18	4-14	LV 29	26:22
at SDSU	42	7	7	7	21	27	6	20	1	30	92	3	50-35-0	387	2	80	479	162	4-42.2	1-0	4-41	8-15	SD 29	33:38

2008 Season Statistics

OFFENSIVE STARTERS

Position	Cal Poly	UND	SJSU	Idaho	TCU	AFA	UNM	CSU	Wyo.	BYU	Utah	UNLV
LT	Nelson											
LG	Schmidt	Rivera	Rivera	Schmidt								
С	losefa	Iosefa	Iosefa	losefa	Iosefa	Iosefa	losefa	losefa	Iosefa	losefa	Iosefa	losefa
RG	AMoleta											
RT	Louis	Louis	Louis	Louis	Louis	Gunther	Louis	Louis	Louis	Louis	Louis	Louis
R		Wallace	Wallace	Wallace	Wallace	Wesley	Wesley	Wallace	Wallace	Wallace	Wallace	Wallace
W	Mougey	Mougey	Mougey	Wesley	Wesley	Mougey						
Χ	Brown, V.											
TE/WR	Kawulok	Kawulok	Kawulok		Shaw	Kawulok	Umuolo		Kawulok	Spencer	Wesley	Umuolo
RB	Sullivan	Sullivan	Sullivan	Henderson	Henderson	Henderson	Sullivan	Henderson	Henderson	Henderson	Henderson	Henderson
QB	Lindley	Lindley	Lindley	Lindley	Lindley	Westling	Lindley	Lindley	Lindley	Lindley	Lindley	Lindley
FB	Campbell		•	Campbell	•			Campbell	•	•		

DEFENSIVE STARTERS

Position	Cal Poly	UND	SJSU	Idaho	TCU	AFA	UNM	CSU	Wyo.	BYU	Utah	UNLV
DE	DeMartinis	Allen	Allen	Soto	Soto	Autele	Soto	Soto	Autele	Soto	Soto	Soto
DT	Lawson	Lawson	Lawson	Fifita	Fifita	Fifita	Lawson	Ikonne	Long	Fifita	Fifita	Fifita
DT	Soto	Soto	Soto	Long	Long	Soto	Long	Long	Soto	Long	Lawson	Long
DE	Williams, B.J.	Ikonne	Williams, B.J.									
WLB	Preston	Milling	Milling	Preston	Preston	Preston	Preston	Preston	Yarbrough	Preston	Preston	Preston
MLB	Laolagi	Laolagi	Laolagi	Laolagi	Laolagi	Laolagi	Laolagi	Laologi	Laologi	Laologi	Laologi	Laologi
SLB	Allen	Preston	Preston	Allen	Allen	Allen	Allen	Allen	Allen	Allen	Allen	Allen
CB	Moore	Moore	Moore	Sandford	Moore	Moore	Moore	Moore	Moore	Moore	Moore	Perez
FS	Boudreaux	Boudreaux	Sandford	Boudreaux	Boudreaux	Boudreaux	Boudreaux	Sandford	Boudreaux	Boudreaux	Boudreaux	Boudreaux
SS	McKay	McKay	McKay	Perez	Sandford	Sandford	Sandford	McKay	Sandford	McKay	McKay	McKay
СВ	Holmes	Holmes	Holmes	Holmes	Holmes	Holmes	Holmes	Mauldin	Holmes	Holmes	Holmes	Holmes

DRIVE ENGINEERING

	Drives				Drives	Ended By				Points	Pts./	QB
Quarterback	Started	TD	FG	MFG	Punts	Downs	TO	SF	Clock	Yielded	Drive	Efficiency
Ryan Lindley	129	25	7	3	57	6	21	1	9	193	1.50	29.2
Drew Westling	26	2	1	1	15	1	3	0	3	17	0.65	17.4
Kelsey Sokoloski	1	0	0	0	0	0	0	0	1	0	0.00	0.0
SAN DIEGO STATE	156	27	8	4	72	7	24	1	13	210	1.35	27.3
OPPONENTS	155	57	8	6	51	7	18	0	8	430	2.77	48.3

QB Efficiency is drives that resulted in scores or missed field goals divided by number of drives minus drives ended by the clock. When two quarterbacks are involved in a drive, the quarterback that began the drive will receive credit for points yielded.

RED ZONE

	Times				Drives	Ended By				Total	TD	Scoring
	Inside Opp. 20	TD	FG	MFG	Punts	Downs	TO	SF	Clock	Points	Pct.	Pct.
SAN DIEGO STATE	30	18	5	2	0	1	4	0	141	60.0	76.7	4.70
OPPONENTS	58	42	6	1	0	2	5	2	312	72.4	82.8	5.38

AVERAGE STARTING FIELD POSITION

	Times	Total	Average	Started									Total
	Started	Yard Line	Field Pos	in Opp.	Scores	TD	FG	MFG	Punts	Downs	TO	Clock	Points
SAN DIEGO STATE	156	4,402	28.22	10	6	5	1	1	2	0	1	0	37
OPPONENTS	155	5,142	33.17	24	17	14	3	1	2	1	1	2	107
Does not include defens	ive returns for to	ouchdowns.											

TURNOVERS


San Diego State's 25 turnovers led to 128 Opponent points: 17 TD: 28.7% of Opponents' total points (446). Opponent's 19 turnovers led to 61 San Diego State points: 8 TD: 26.4% of San Diego State's total points (231).

	Own Territo	ory				Oppone	nt Territor	у				Returned		ТО Ву	Quarter-		
Line of Scrimmage	EZ/G-10	11-20	21-30	31-40	41-50	49-40	39-30	29-20	19-10	9-G/EZ	Total	for TD	1	2	3	4	
SAN DIEGO STATE TOs	0	3	4	1	6	4	3	1	1	2	25	4	5	8	5	7	
OPPONENTS TOs	2	0	2	1	1	4	2	1	0	6	19	2	1	8	7	3	

Yard line refers to where opponent took over possession.

SDSU SCORING DRIVES

		Drive		Туре о	f	Drive	
Opponent	Plays	Yds.	Time	Score	Qtr/Time	Start	Scoring Play
Cal Poly	8	70	2:16	TD	2nd/5:41	CP30	Sullivan 16-yd from Lindley
	7	66	2:18	TD	3rd/12:42	CP34	Wallace 30-yd from Lindley
	3	56	0:40	TD	3rd/2:19	CP44	V. Brown 23-yd from Lindley
	6	77	2:23	TD	4th/6:51	CP23	Sullivan 5-yd run
Notre Dame	2	44	0:29	TD	2nd/5:32	ND44	Lindley 1-yd run
	9	80	4:31	TD	3rd/8:31	SD20	Mougey 15-yd from Lindley
San Jose St.	7	35	2:02	FG	3rd/5:18	SD47	Yoshida 36-yd FG
Idaho	8	56	3:51	TD	1st/6:27	SD44	Henderson 3-yd run
	5	18	1:43	FG	2nd/13:09	UI27	Yoshida 26-yd FG
	4	83	1:47	TD	2nd/10:20	SD17	V. Brown 41-yd from Lindley
	4	62	1:35	TD	2nd/4:32	SD38	V. Brown 48-yd from Lindley
	6	86	2:42	TD	3rd/8:57	SD14	V. Brown 51-yd from Lindley
	9	89	3:23	TD	3rd/3:58	SD11	Henderon 4-yd run
	3	66	1:26	TD	4th/11:02	SD34	Sullivan 45-yd from Lindley
TCU	2	1	0:39	TD	3rd/12:11	TC01	Wesley 2-yd run
Air Force	14	73	5:54	TD	2nd/9:53	SD27	Westling 1-yd run
	10	29	3:51	FG	2nd/3:08	SD44	Yoshida 45-yd FG
at UNM	7	61	2:53	TD	3rd/7:30	SD39	Mougey 15-yd from Lindley
Colorado St.	13	54	5:26	TD	1st/5:00	SD46	
	8	46	3:23	FG	2nd/12:07	SD28	Yoshida 43-yd FG
	12	77	5:26	TD	2nd/2:10	SD23	V. Brown 51-yd from Lindley
	3	80	1:13	TD	3rd/1:03	SD20	Henderson 72-yd run
	15	60	5:34	FG	4th/7:09	SD24	Yoshida 33-yd FG
at Wyoming	12	43	5:33	FG	1st/8:20	WY18	Yoshida 35-yd FG
, ,	6	60	3:04	TD	3rd/1:43	SD40	Shaw 26-yd from Lindley
at BYU	12	42	5:16	FG	3rd/4:18	SD26	Yoshida 49-yd FG
	6	42	2:16	FG	3rd/1:10	SD42	Yoshida 34-yd FG
	5	31	2:12	TD	4th/0:49	BY31	Mougey 31-yd from Lindley
Utah	2	41	0:49	TD	2nd/11:01	UT41	Mougey 31-yd from Lindley
	17	95	7:07	TD	3rd/3:14	SD05	Shaw 16-yd from Lindley
UNLV	7	71	2:21	TD	1st/2:21	SD29	Sampson 6-yd from Lindley
	11	86	4:20	TD	2nd/4:06	SD14	Campbell 1-yd run
	3	29	1:20	TD	3rd/3:46	LV71	Mougey 3-yd run
	9	72	3:52	TD	4th/11:25	SD28	Henderson 12-yd from Lindley
	11	74	5:32	TD	4th/4:16	SD26	Campbell 7-yd run
SUPPLY A	4 100	200	100	100	220	100	Realiza.



OPPONENT SCORING DRIVES

		Drive		Туре	of	Drive	
Opponent	Plays	Yds.	Time	Score	Qtr/Time	Start	Scoring Play
Cal Poly	7	63	3:44	TD	1st/3:07	SD37	Barden 22-yd from Dally
	4	58	1:12	TD	2nd/1:32	SD42	Mole 8-yd run
	4	35	1:40	TD	3rd/6:34	CP35	Dally 1-yd run
	6 9	61 63	2:29 3:39	FG FG	4th/14:50 4th/0:00	SD39 SD37	Gardner 23-yd FG Gardner 21-yd FG
Notre Dame	3	21	0:17	TD	2nd/1:14	SD21	Floyd 22-yd from Clausen
Houro Barrio	6	80	2:12	TD	4th/9:43	ND20	Tate 38-yd from Clausen
	11	55	6:30	TD	4th/2:08	ND45	Grimes 6-yd from Clausen
San Jose St.	6	56	2:36	TD	1st/2:45	SJ44	Reed 2-yd run
	7	89	3:22		2nd/11:38	SJ11	Davis 35-yd run
	9	76	3:49	TD	2nd/6:37	SJ24	Reed 4-yd run
	9 12	80 42	3:10 5:29	TD TD	4th/14:07 4th/0:25	SJ20 SD42	Reed 2-yd run Eden 1-yd run
Idaho	4	0	0:43	FG	2nd/1:04	SD17	Amancio 28-yd FG
Idano	8	66	3:26	TD	4th/12:28	UI34	Vital 2-yd run
	8	74	3:49	TD	4th/7:13	UI26	McCarty 12-yd run
TCU	15	55	7:00	FG	1st/2:56	TC42	Ross 20-yd FG
	7	10	2:36		2nd/14:03	SD35	Ross 42-yd FG
	9	69	3:56	TD	2nd/5:45	TC31	Christian 10-yd run
	10 8	55 52	4:08	TD TD	2nd/0:22	TC45 TC48	Reagan 3-yd from Jackson
	4	47	3:51 1:50	TD	3rd/3:47 4th/9:17	SD47	Jackson 9-yd run Turner 5-yd run
	8	40	4:13	TD	4th/3:21	SD40	Jackson 3-yd run
Air Force	16	78	5:21	TD	1st/9:39	AF22	Jefferson 1-yd run
	11	74	3:20	TD	3rd/9:11	AF26	Clark 9-yd run
	- 11	54	3:32	TD	3rd/0:38	AF46	Newell 1-yd run
	4	47	1:51	<u>TD</u>	4th/9:27	SD47	Cousins 32-yd from Smith
New Mexico	4	46	1:26	TD	1st/12:46	SD46	Gruner 20-yd run
	4 2	67 9	1:30 0:36	TD	1st/9:11 2nd/13:17	NM33 SD09	Ferguson 4-yd run
	12	42	4:36	TD	2nd/6:41	SD42	Ferguson 4-yd run Ferguson 5-yd run
	4	22	1:12	TD	2nd/5:20	SD22	Gruner 13-yd run
	8	80	2:41	TD	2nd/0:23	NM20	Mark 19-yd from Gruner
	11	80	4:31	TD	3rd/10:29	NM20	Ferguson 35-yd run
	9	60	4:03	TD	4th/14:28	NM40	Quillen 4-yd run
Calarada Ct	6	71	3:29	TD	4th/8:20	NM29	Brown 37-yd run
Colorado St.	10 9	51 79	4:30 4:31	FG TD	1st/0:30 2nd/7:36	CS24 CS21	Smith 43-yd FG Sperry 20-yd from Farris
	5	70	2:23	TD	3rd/12:37	CS30	Morton 12-yd run
	8	72	4:29	TD	3rd/7:50	CS28	Sperry 6-yd from Farris
	6	86	2:58	TD	3rd/2:16	CS14	Morton 24-yd run
	4	74	1:07	TD	4th/14:56	CS26	Sperry 9-yd from Farris
at Wyoming	12	89	5:31	TD	1st/2:49	WY11	Moore 35-yd run
	8	61	2:41	TD	2nd/6:12	WY39	Moore 2-yd run
	4 4	80 66	1:25 1:03	TD TD	2nd/2:25 2nd/0:22	WY20 WY34	Stewart 69-yd from Stutzriem Moore 1-yd run
	7	88	2:41	TD	4rd/4:47	WY12	
at BYU	7	49	2:50	TD	1st/9:42	SD49	Vakapuna 7-yd run
	10	38	4:03	FG	2nd/8:37	BY46	Payne 34-yd FG
	5	80	1:48	TD	2nd/5:19	BY20	George 6-yd from Hall
	6	25	3:06	FG	2nd/0:36	SD32	Payne 25-yd FG
	5	29	1:57	TD	3rd/12:55	SD29	Latu 3-yd run
	6 7	78 51	2:00 2:58	TD TD	4th/14:03 4th/10:07	BY22 BY49	Collie 61-yd from Hall Collie 9-yd from Hall
Utah	7	53	3:17	TD	1st/11:33	UT47	Sampson 2-yd from Johnson
J	12	70	4:20	TD	1st/2:41	UT30	Brown 4-yd from Johnson
	2	40	0:35	TD	1st/14:55	SD40	Reed 32-yd from Johnson
	11	44	5:50	TD	2nd/5:11	SD44	Brown 5-yd from Johnson
	- 11	83	2:13	TD	2nd/0:15	UT17	Reed 3-yd from Johnson
	11	77 65	5:32	TD	3rd/12:42	UT23	Asiata 1-yd run
UNLV	<u>5</u> 5	65 50	2:08 1:27	TD TD	4th/9:00	UT35 SD50	Stowers 1-yd run Wolfe 33-yd from Clausen
JINLV	8	58	3:29	TD	1st/9:22 3rd/0:17	LV42	Trotter 1-yd run
	7	77	1:37	TD	4th/9:48	LV 42	Wolfe 34-yd from Clausen
							,

	SDSU			
Distance	TD	FG	TD	FG
(minus)	0	0	0	0
0-9	2	-	2	1
10-19	-	1	-	1
20-29	1	1	3	1
30-39	1	-	2	1
40-49	2	4	8	-
50-59	3	-	10	2
60-69	5	1	8	2
70-79	7	-	13	-
80-89	6	-	11	-
90-99	1	-	-	-

GAME OPENING DRIVES										
	Op	pone	nt							
Game	Pts.	FD	Yds.	Pts.	FD	Yds.				
Cal Poly	0	2	24	0	0	2				
at Notre Dame	0	1	28	0	1	8				
at SJSU	0	1	9	0	3	38				
Idaho	0	2	25	0	0	9				
at TCU	0	0	-7	0	0	9				
Air Force	0	0	-3	7	6	78				
at New Mexico	0	0	-5	7	2	46				
Colorado St.	0	0	2	0	2	33				
at Wyoming	3	3	43	0	0	6				
at BYU	0	0	-2	3	0	-4				
Utah	0	1	33	7	4	53				
UNLV	0	0	7	0	0	9				

2ND-HALF OPENING DRIVES										
	Opp	Opponent								
Game	Pts.	FD	Yds.	Pts.	FD	Yds.				
Cal Poly	7	4	66	0	0	4				
at Notre Dame	0	0	-5	0	0	0				
at SJSU	0	0	-7	0	3	54				
Idaho	7	3	86	0	1	26				
at TCU	7	0	1	0	0	-21				
Air Force	0	1	10	7	5	74				
at New Mexico	7	3	61	7	4	80				
Colorado State	0	2	29	7	3	70				
at Wyoming	0	2	66	0	1	38				
at BYU	3	0	4	7	2	29				
Utah	7	7	95	0	3	62				
UNLV	0	3	44	0	0	5				

■ 2008 MWC Final Standings

2008 MWC Season Statistics

= 2000 IVI	W O 1	ıııaı			ys		•		
			/lountain			141	Ove		D.4
d Hadi		W	L		oct.	W		L	Pct.
1. Utah		8	0		000	13)	1.000
2. TCU		7	1		875	11		2	.846
3. BYU		6	2		750	10		3	.769
4. Air Force		5	3		625	8		5	.615
5. Colorado St.		4	4		500	7		3	.539
6. UNLV		2	6		250	5	7	7	.417
7. New Mexico		2	6		250	4	8	3	.333
8. San Diego St.		1	7		125	2	10)	.167
9. Wyoming		1	7		125	4	8	3	.333
SCORING OFFENS								_	
	G	TD	XP	2XP	DXP	FG	Saf		Avg
1. Utah	13	59	56	1	0	22	1	480	
2. BYU	13	59	56	1	0	11	0	445	34.2
3. TCU	13	56	49	1	0	16	1	437	
4. Air Force	13	39	36	1	0	24	2	348	
5. UNLV	12	39	37	0	0	12	0	307	
Colorado St.	13	40	37	1	0	16	0	327	
New Mexico	12	29	25	0	0	18	0	253	21.1
8. San Diego St.	12	30	27	0	0	8	0	231	19.2
9. Wyoming	12	19	17	0	0	7	0	152	12.7
SCORING DEFENS									
	G	TD	XP	2XP	DXP	FG	Saf		Avg
1. TCU	13	18	18	0	0	7	0	147	
2. Utah	13	28	23	0	0	11	0	224	
3. BYU	13	37	33	0	0	10	0	285	21.9
Air Force	13	36	35	0	0	12	1	289	22.2
New Mexico	12	34	33	0	0	12	0	273	22.8
Wyoming	12	40	37	0	0	18	1	333	27.8
Colorado St.	13	51	49	1	0	12	0	393	30.2
8. UNLV	12	50	45	2	0	14	0	391	32.6
9. San Diego St.	12	60	60	0	0	8	1	446	37.2
PASS OFFENSE									
	G	Att-Cn	np-Int	Pct	Y	ds	Avg	TD	Yds/g
1. BYU	13	493-33	88-14	68.6	4,0)35	8.2	35	310.4
Colorado St.	13	427-25	6-16	60.0	3,2	227	7.6	19	248.2
3. Utah	13	414 -2	79-9	67.4	3,	178	7.7	29	244.5
San Diego St.	12	489-27	'1-11	55.4	2,8	371	5.9	16	239.2
5. UNLV	12	385-22	23-6	57.9	2,6	680	7.0	23	223.3
6. TCU	13	371-21	7-8	58.5	2,6	314	7.0	14	201.1
New Mexico	12	289-15	9-14	55.0	1,	576	5.5	4	131.3
Wyoming	12	277-14	3-17	51.6	1,4	412	5.1	8	117.7
9. Air Force	13	138-74	l-6	53.6	1,0	068	7.7	9	82.2
PASS DEFENSE									
	G	Att-Cn	np-Int	Pct	Y	ds	Avg	TD	Yds/g
1. TCU	13	384-19	93-15	50.3	3 2,2	19	5.8	8	170.7
Wyoming	12	359-2	00-9	55.7	7 2,2	74	6.3	18	189.5
3. Utah	13	409-22	25-19	55.0	2,4	70	6.0	15	190.0
4. Air Force	13	375-2	19-12	58.4	4 2,5	99	6.9	15	199.9
5. UNLV	12	312-1	91-7	61.2	2 2,5	21	8.1	24	210.1
6. San Diego St.	12	311-2	05-9	65.9			8.2	21	213.2
7. New Mexico	12	366-2		57.7			7.0	24	213.5
8. BYU	13	409-2		61.1			6.9	17	215.6
9. Colorado St.	13	396-2		63.9			7.2	23	220.0
					, -				

)								
TU	RNOVER RATIO			Gained		Los	•			
	TOU	G	Fi	ım-Int-To		Fum-In	it-Tot	Mai		Per/g
1.	TCU Utah	13 13		3-15-28 2 -19-3		7-8-1 9-9-1		+13 +13		1.00 1.00
	Air Force	13		8-12-30		11-6-		+13		1.00
4. 5.	New Mexico Colorado St.	12 12		3-12-25 2-10-22		8-14- 4-16-		+3 +2		0.25 0.15
	BYU	13	2	1-9-30		14-14	1-28	+2		0.15
7. 8.	UNLV San Diego St.	12 12		6-7-13 0-9-19		7-6-1 14-1		+0 -6		0.00 -0.50
9.	Wyoming	12		5-9-14		19-17		-22		-1.83
RU	SHING OFFENS	E								
1.	Air Force			G 13	No 777	Yds 3,470	Avg 4.5	TD 27		Yds/g 266.9
2.	TCU			13	642	2,863	4.5	39		220.2
3.	New Mexico			12	540	2,499	4.6	23		208.2
4.	Wyoming			12	502	2,140	4.3	9		178.3
5. 6.	Utah Colorado St.			13 13	499 456	2,034 1,919	4.1 4.2	24 18		156.5 147.6
7.	BYU			13	424	1,747	4.1	21		134.4
8.	UNLV			12	404	1,460	3.6	15		121.7
9.	San Diego St.			12	284	878	3.1	11		73.2
RU	ISHING DEFENS	E		G	No	Yds	Δια	TD		Yds/g
1.	TCU				355	612	Avg 1.7	9		47.1
2.	Utah				415	1,289	3.1	10		99.2
3.	New Mexico				439	1,467	3.3	6		122.2
4. 5.	Wyoming BYU				453 473	1,682 1,824	3.7 3.9	13 18		140.2 140.3
6.	Air Force				500	1,840	3.7	19		141.5
7.	Colorado St.				470	2,471	5.3	22		190.1
8. 9.	UNLV San Diego St.				510 583	2,557 2,970	5.0 5.1	24 35		213.1 247.5
ΤN	TAL OFFENSE									
			G	Rush	Pass		Yds	Avg/P	TD	Yds/g
1. 2.	BYU TCU		13 13	1,747 2,863	4,035 2,614		5,782 5,477	6.3 5.4	56 53	444.8 421.3
3.	Utah		13	2,003	3,178		5,212	5.7	53	400.9
4.	Colorado St.		13	1,919	3,227	883	5,146	5.8	37	395.8
5.	Air Force			3,470			4,538		36	349.1
6. 7.	UNLV New Mexico		12 12	1,460	2,680 1,576		4,140 4,075	5.2 4.9	38 27	345.0 339.6
8.	San Diego St.			878	2,871			4.8	27	312.4
9.	Wyoming		12	2,140	1,412	779	3,552	4.6	17	296.0
T0	TAL DEFENSE									
1.	TCU		G 13	Rush 612	Pass 2219		Yds 2,831	Avg/P 3.8	TD 17	Yds/g 217.8
2.	Utah		13	1,289	2470		3,759	4.6	25	289.2
3.	Wyoming		12	1,682	2274		3,956	4.9	31	329.7
4. 5	New Mexico		12	1,467	2562			5.0 5.1	30	335.8
5. 6.	Air Force BYU		13 13	1,840 1,824	2599 2803		4,439 4,627	5.1 5.2	34 35	341.5 355.9
7.	Colorado St.		13	2,471	2860		5,331	6.2	45	410.1
8.	UNLV		12	2,557	2521	822	5,078	6.2	48	423.2

12 2,970 2559 894 5,529 6.2 56 460.8

9. San Diego St.

BYILD STATE STAT	PASS EFFICIENCY			RECEPTIONS/GAME	
A firenome	2. Utah	13 493 338 13 414 279	.686 14 4,035 35 155.1 .674 9 3,178 29 150.6	2. Wolfe LV	13 106 1,538 15 14.5 8.15 12 88 1,040 6 11.8 7.33
RECEPTION VARIANS/CAME 13 37 217 585 8 261 14 271 61 61 61 61 61 61 61	4. Air Force	13 138 74	.536 6 1,068 9 131.5	4. Brown UT	13 77 900 7 11.7 5.92
PASS EFFICIENCY DEFINISE PASS EFFICIENCY DEF	 TCU San Diego St. 	13 371 217 12 489 271	.585 8 2,614 14 125.8 .554 11 2,871 16 111.0	RECEPTION YARDS/GAME	
Septembly Sept	9. Wyoming	12 277 143	,		13 106 1,538 15 14.5 118.3
2. Ulah	PASS EFFICIENCY DEFENSI		Int Pct Yds TD Effic	3. Greer CS	13 63 1,114 3 17.7 85.7
A. Fireforce	2. Utah	13 409 225	19 55.0 2,470 15 108.6		
6. New Mexico 12 366 211 12 577 2.582 24 131.5 9. Collie BY 13 77 1.538 2 495 2112 182.5 2. Collie BY 13 77 1.538 2 495 2112 182.5 2. B. UNIV 12 312 191 7 612 2.521 24 150.0 9. San Diago St. 12 312 191 7 612 2.521 24 150.0 9. San Diago St. 12 312 105 9 65.9 2.529 21 151.0 9. San Diago St. 12 312 105 9 65.9 2.529 21 151.0 9. San Diago St. 12 312 105 9 65.9 2.529 21 151.0 9. San Diago St. 12 312 105 9 65.9 2.529 21 151.0 9. San Diago St. 12 312 105 9 65.9 2.529 21 151.0 9. San Diago St. 12 312 105 9 65.9 2.529 21 151.0 9. San Diago St. 12 312 105 9 65.9 2.529 21 151.0 9. San Diago St. 12 312 105 9 65.9 2.529 21 151.0 9. San Diago St. 12 312 105 9 65.9 2.529 21 151.0 9. San Diago St. 12 312 105 9 65.9 2.529 21 151.0 9. San Diago St. 12 312 105 9 65.9 2.529 21 151.0 9. San Diago St. 12 312 105 9 65.9 2.529 21 151.0 9. San Diago St. 12 312 105 9 65.9 2.529 21 151.0 9. San Diago St. 12 312 105 9 65.9 2.529 21 151.0 9. San Diago St. 12 312 105 9 65.9 2.220 21 151.0 9. San Diago St. 12 312 105 9 65.9 2.220 21 151.1 151.0 9. San Diago St. 12 312 105 9 65.9 2.220 21 151.1 151.0 9. San Diago St. 12 312 105 9 65.9 2.220 21 151.1 151.0 9. San Diago St. 12 312 105 9 65.9 2.220 151.1 151.0 9. San Diago St. 12 312 105 9 65.9 2.220 151.1 151.0 9. San Diago St. 12 312 105 9 65.9 2.220 151.1 151.0 9. San Diago St. 12 312 105 9 65.9 2.220 151.1 151.0 9. San Diago St. 12 312 105 9 65.9 2.220 151.0 9. San Diago St. 12 312 105 9 65.9 2.220 151.0 9. San Diago St. 12 312 105 9 65.9 2.220 151.0 9. San Diago St. 12 312 105 9 65.9 2.220 151.0 9. San Diago St. 12 312 105 9 65.9 2.220 151.0 9. San Diago St. 12 312 105 9 65.9 2.220 151.0 9. San Diago St. 12 312 105 9 65.9 2.220 151.0 9. San Diago St. 12 312 105 9 65.9 2.220 151.0 9. San Diago St. 12 312 105 9 65.9 2.220 151.0 9. San Diago St. 12 312 105 9 65.9 2.220 151.0 9. San Diago St. 12 312 105 9 65.9 2.220 151.0 9. San Diago St. 12 312 105 9 65.9 2.220 151.0 9 7. San Diago St. 12 312 105 9 65.9 2.220 151.0 9 7. San Diago St. 12 312 105 9 65.0 9 7. San Diago St. 12 312 105 9 7. San Diag	4. Air Force	13 375 219	12 58.4 2,599 15 123.4		G Rush Rcv PR KR Yds Avg/g
8. UNIV	6. New Mexico	12 366 211	12 57.7 2,562 24 131.5	2. Collie BY	13 77 1,538 2 495 2,112 162.5
1. UNIDAY 1. U	8. UNLV	12 312 191	7 61.2 2,521 24 150.0	4. Brown TC	10 547 95 20 526 1,188 118.8
1. MINU		D7 D44	TD- D/D FO AT F//D/O	PASS EFFICIENCY	
3	1. UNLV 12	35-37 94.6	29 14/15 6-6 1/1/0/0		13 477-330-14 69.2 3,957 35 157.2
Bell 13 53-65 81.5 46 19/27 7.1 3/41/10 7. San Diego St. 12 23-30 76.7 18 10/18 57-8 21/12/12/10 9. New Mexico 12 32-43 74.4 19 16/3 13-14 1/3/4/2 1/3/4	3. TCU 13	58-65 89.2	46 37/9 12-15 1/1/1/1	3. Clayton LV	9 258-152-4 58.9 1,894 18 140.5
8. Wyoming 12 18-24 75.0 13 7.6 5-8 0/1/20 9. New Mexico 12 32-43 74.4 19 16/3 13-14 1/3/4/2 1. Halz CS 113 44 1,940 44.1 1. Halz CS 113 56 2,357 44.1 1. Halz CS 113 56 2. Harison TC 13 56 2. Harison TM 13 56 4. 2,300 41.3 1. Halz CS 113 56 2. Harison TM 13 56 2,237 41.8 1. Halz CS 113 56 2. Harison TM 13 56 4. 2,300 41.3 1. Halz CS 113 56 2. Harison TM 13 56 4. 2,300 41.3 1. Halz CS 113 56 2. Harison TM 13 50 56 22 122 9. Harison TM 13 50 56 22 122 122 9. Harison TM 13 50 56 22 122 122 9. Harison TM 13 50 56 22 122 122 9. Harison TM 13 50 56 22 122 9. Harison TM 13 50 56 22 122 122 9. Harison TM 13 50 56 22 122 122 9. Harison TM 13 50 56 22 122 122 9. Harison TM 13 50 56 2. Harison TM 13 50 56 22 122 122 9. Harison TM 13 50 56 22 122 122 9. Harison TM 13 50 56 22 122 122 9. Harison TM 13 50 56 22 122 122 9. Harison TM 13 50 56 22 122 122 9. Harison TM 13 50 56 22 122 122 9. Harison TM 13 50 56 22 122 122 9. Harison TM 13 50	6. BYU 13	53-65 81.5	46 19/27 7-11 3/4/1/0		11 307-182-5 59.3 2,242 11 129.2
RED ZONE DEFENSE G RZ Pct. TDs R/P FG-AT FA/D/O 1. TCU 13 15-21 71.4 9 5/4 6-7 2/21/0 2. Air Force 13 32-43 74.4 26 18/8 6-8 2/31/22 3. Utah 13 24-52 75.0 19 9/10 5-9 0/22/0 4. BYU 13 35-44 79.5 26 17/9 9-11 1/22/1 5. San Diego St. 1 2 48-58 82.8 42 50/12 6-7 2/21/0 6. Wyoming 12 34-40 85.0 21 12/9 13-14 1/03/1 7. Colorado State 13 40-47 85.1 29 14/15 11-11 2/11/22 8. New Mexico 12 2 7-31 87.1 22 9/14/15 11-11 2/11/22 9. UNLV 12 2 42-45 93.3 31 18/13 11-12 0/11/01 RUSHING YARDS/GAME TRUSHING YARDS/GAME RESULTING WY 12 249 1.301 5.2 77 108.4 4. Unga By 13 240 1.132 2.47 111 87.1 5. Summers LV 12 183 740 4.0 8.0 2.3957 35 304.4 4. Unga By 13 240 1.132 2.47 11 87.1 5. Summers LV 12 183 740 4.0 8.0 2.3957 35 304.4 4. Unga By 13 240 1.132 2.47 11 87.1 5. Summers LV 12 183 740 4.0 8.0 2.3957 35 304.4 5. Summers LV 12 183 477-330-14 69.2 3.957 35 304.4 5. Summers LV 12 183 477-330-14 69.2 3.957 35 304.4 6. Hall By 13 477-330-14 69.2 3.957 35 304.4 6. Hall By 13 477-330-14 69.2 3.957 35 304.4 6. Hall By 13 477-330-14 69.2 3.957 35 304.4 6. Hall By 13 477-330-14 69.2 3.957 35 304.4 6. Hall By 13 477-330-14 69.2 3.957 35 304.4 6. Hall By 13 477-330-14 69.2 3.957 35 304.4 6. Hall By 13 477-330-14 69.2 3.957 35 304.4 6. Hall By 13 477-330-14 69.2 3.957 35 304.4 6. Hall By 13 477-330-14 69.2 3.957 35 304.4 6. Hall By 13 477-330-14 69.2 3.957 35 304.4 6. Hall By 13 477-330-14 69.2 3.957 35 304.4 6. Hall By 13 477-330-14 69.2 3.957 55 304.4 6. Hall By 13 477-330-14 69.2 3.957 55 304.4 6. Hall By 13 477-330-14 69.2 3.957 55 304.4 6. Hall By 13 477-330-14 69.2 3.957 55 304.4 6. Hall By 13 477-330-14 69.2 3.957 55 304.4 6. Hall By 13 477-330-14 69.2 3.957 55 304.4 6. Hall By 13 477-330-14 69.2 3.957 55 304.4 6. Hall By 13 477-330-14 69.2 3.957 55 304.4 6. Hall By 13 477-330-14 69.2 3.957 55 304.4 6. Hall By 13 477-330-14 69.2 3.957 55 304.4 6. Hall By 13 477-330-14 69.2 3.957 55 304.4 6. Hall By 13 477-330-14 69.2 3.957 55 304.4 6. Hall By 13 477-330-14 69.2 3.957 55 304.4 6. Hall By 13 477-330-14 69.2 6. By 141.1 11.11 11.1	8. Wyoming 12	18-24 75.0	13 7/6 5-8 0/1/2/0		•
Tell		32-40 74.4	13 10/3 10-14 1/3/4/2	2. Sakoda UT	13 56 2,357 42.1
3. Utah 13 24-32 75.0 19 9/10 5-9 0/2/20 4. BYU 13 35-44 79.5 26 17/9 9-11 1/2/3/1 5. San Diego St. 12 48-58 82.8 42 30/12 6-7 2/3/2/2 6. Wyoming 12 34-40 85.0 21 12/9 13-14 1/0/3/1 7. Colorado State 13 40-47 85.1 29 14/15 11-11 2/1/2/2 8. New Mexico 12 27-31 87.1 22 6/16 5-7 0/1/1/0 9. UNLY 12 42-45 93.3 31 18/13 11-12 0/1/0/1 8. New Mexico 12 27-31 87.1 22 6/16 5-7 0/1/1/0 9. UNLY 12 42-45 93.3 31 18/13 11-12 0/1/0/1 8. New Mexico 12 27-31 87.1 22 6/16 5-7 0/1/1/0 9. UNLY 12 42-45 93.3 31 18/13 11-12 0/1/0/1 8. New Mexico 12 27-31 87.1 22 6/16 5-7 0/1/1/0 9. UNLY 12 42-45 93.3 31 18/13 11-12 0/1/0/1 8. New Mexico 12 27-31 87.1 22 6/16 5-7 0/1/1/0 9. UNLY 12 42-45 93.3 31 18/13 11-12 0/1/0/1 8. New Mexico 12 27-31 87.1 22 6/16 5-7 0/1/1/0 9. UNLY 12 42-45 93.3 31 18/13 11-12 0/1/0/1 8. New Mexico 12 47-31 87.1 22 6/16 5-7 0/1/1/0 9. UNLY 12 42-45 93.3 31 18/13 11-12 0/1/0/1 8. Seans TC 13 0 49 16 97 7.5 9. Unga BY 13 12 24 24 53 91.7 9. UNLY 12 249 1,301 5.2 7 108.4 1. Sakoda UT 13 0 0 6 24 108 1. Seans TC 13 0 49 16 97 7.5 1. Sakoda UT 13 22 24 53 91.7 1. Sakoda UT 13 0 0 6 24 108 1. Seans TC 13 0 49 16 97 7.5 1. Sakoda UT 13 22 24 53 91.7 1. Sakoda UT 13 0 0 6 78 FGA Long PC 1. Sakoda UT 13 10.5 50 80.0 48 82.8 1. Sakoda UT 13 13 22 24 29 48 82.8 1. Sakoda UT 13 16 20 50 80.0 1. Sakoda UT 13 13 22 24 53 91.7 1. Sakoda UT 13 16 20 50 80.0 1. Sakoda UT 13 13 22 24 53 91.7 1. Sakoda UT 13 0 0 6 62 4 108 1. Sakoda UT 13 13 22 24 53 91.7 1. Sakoda UT 13 0 0 6 78 7.1 1. Sakoda UT 13 0 0 6 78 7.1 1. Sakoda UT 13 0 0 6 62 24 108 1. Sakoda UT 13 13 22 24 29 48 82.8 1. Sakoda UT 13 15 0 0 0 0 92 7.1 1. Sakoda UT 13 0 0 6 78 7.1 1. Sakoda UT 13 0 0 6 78 7.1 1. Sakoda UT 13 0 0 6 78 7.1 1. Sakoda UT 13 0 0 6 78 7.1 1. Sakoda UT 13 0 0 6 78 7.1 1. Sakoda UT 13 0 0 6 78 7.1 1. Sakoda UT 13 16 20 70 70 70 70 70 70 70 70 70 70 70 70 70	1. TCU 13	15-21 71.4	9 5/4 6-7 2/2/1/0	4. Kelton TC	13 54 2,230 41.3
5. San Diego St. 12 48-58 82.8 42 30/12 6-7 2/3/2/2 6. Wyyming 12 34-40 85.0 21 12/9 13-14 1/0/3/1 7. Colorado State 13 40-47 85.1 29 14/15 11-11 2/1/2/2 8. New Mexico 12 27-31 87.1 22 6/16 5-7 0/1/1/0 9. UNLV 12 42-45 93.3 31 18/13 11-12 0/1/0/1 4. Ferguson NM 11 13 0 0 66 22 122 9.4	3. Utah 13	24-32 75.0	19 9/10 5-9 0/2/2/0	SCORING/GAME	O TO VOT FO Die Die
7. Colorado State 13 40-47 85.1 29 14/15 11-11 21/12/2 8. New Mexico 12 27-31 87.1 22 6/16 5-7 0/11/10 9. UNLV 12 42-45 93.3 31 18/13 11-12 0/11/11 5. Unga BY 13 15 0 0 78 7.1 9. Unga BY 13 15 0 0 0 92 7.1 9. Unga BY 13 15 0 0 0 92 7.1 9. Unga BY 13 15 0 0 0 92 7.1 9. Unga BY 13 15 0 0 0 92 7.1 9. Unga BY 13 15 0 0 0 92 7.1 9. Unga BY 13 15 0 0 0 92 7.1 9. Unga BY 13 15 0 0 0 92 7.1 9. Unga BY 13 15 0 0 0 92 7.1 9. Unga BY 13 15 0 0 0 92 7.1 9. Unga BY 13 15 0 0 0 92 7.1 9. Unga BY 13 240 1,132 4.7 11 87.1 5. Summers LV 12 183 740 4.0 8 61.7 9. Summers LV 12 183 740 4.0 8 61.7 9. Summers LV 12 183 740 4.0 8 61.7 9. Summers LV 12 183 394-268-9 68.0 2,972 27 228.6 4. Farris CS 13 379-233-13 61.5 2,934 19 225.7 5. Clayton LV 9 258-152-4 58.9 1,894 18 210.4 10. INTERCEPTIONS	5. San Diego St. 126. Wyoming 12	48-58 82.8 34-40 85.0	42 30/12 6-7 2/3/2/2 21 12/9 13-14 1/0/3/1		13 0 56 22 122 9.4
RUSHING YARDS/GAME G No Yds Avg TD Yds/g 1. Johnson CS 13 278 1,476 5.3 12 113.5 2. Moore WY 12 249 1,301 5.0 7 108.4 3. Ferguson NM 11 223 1,105 5.0 13 100.5 4. Unga BY 13 240 1,132 4.7 11 87.1 5. Summers LV 12 183 740 4.0 8 61.7 PASSING AVERAGE/GAME G A-C-I Pct Yds TD Avg/g 1. Hall BY 13 477-330-14 69.2 3,957 35 304.4 2. Lindley SD 11 427-242-9 56.7 2,653 16 241.2 3. Johnson UT 13 394-268-9 68.0 2,972 27 228.6 4. Farris CS 13 379-233-13 61.5 2,934 19 225.7 5. Clayton LV 9 258-152-4 58.9 1,894 18 210.4 INTERCEPTIONS FIELD GOAL PERCENTAGE FIELD GOAL PERCENTAGE G PG FGA Long Pct 1. Sakoda UT 13 22 24 53 91.7 2. Harrison AF 13 24 29 48 82.8 3. Evans TC 13 16 20 50 80.0 4. Aho NM 12 18 24 48 75.0 TACKLES FIELD GOAL PERCENTAGE I. Sakoda UT 13 3 24 29 48 82.8 4. Aho NM 12 12 18 24 48 75.0 4. Aho NM 12 18 24 48 75.0 5. Beauchamp LV 12 LB 54 73 127 10.6 2.0 2. Boudreaux SD 11 DB 61 40 101 9.2 0.0 3. Lamendola AF 13 LB 47 71 118 9.1 3.0 3. Lamendola AF 13 LB 47 77 1118 9.1 3.0 4. Allen SD 12 LB 63 44 107 8.9 2.5 5. Clayton LV 9 258-152-4 58.9 1,894 18 210.4 INTERCEPTIONS	8. New Mexico 12	27-31 87.1	22 6/16 5-7 0/1/1/0	3. Evans TC	13 0 49 16 97 7.5
1. Johnson CS 13 278 1,476 5.3 12 113.5 2. Moore WY 12 249 1,301 5.2 7 108.4 3. Ferguson NM 11 223 1,105 5.0 13 100.5 4. Unga BY 13 240 1,132 4.7 11 87.1 5. Summers LV 12 183 740 4.0 8 61.7 A-C-I Pct Yds TD Avg/g 1. Hall BY 13 477-330-14 69.2 3,957 35 304.4 2. Lindley SD 11 427-242-9 56.7 2,653 16 241.2 3. Johnson UT 13 394-268-9 68.0 2,972 27 228.6 4. Farris CS 13 379-233-13 61.5 2,934 19 225.7 TOTAL OFFENSE/GAME CS 13 Table		42-45 93.3	31 16/13 11-12 0/1/0/1		13 15 0 0 92 7.1
2. Moore WY 12 249 1,301 5.2 7 108.4 3. Ferguson NM 11 223 1,105 5.0 13 100.5 4. Unga BY 13 240 1,132 4.7 11 87.1 5. Summers LV 12 183 740 4.0 8 61.7 PASSING AVERAGE/GAME CG A-C-I Pct Yds TD Avg/g 1. Hall BY 13 477-330-14 69.2 3,957 35 304.4 2. Lindley SD 11 427-242-9 56.7 2,653 16 241.2 3. Johnson UT 13 394-268-9 68.0 2,972 27 228.6 4. Farris CS 13 379-233-13 61.5 2,934 19 225.7 5. Clayton LV 9 258-152-4 58.9 1,894 18 210.4 TOTAL OFFENSE/GAME LV 12 249 1,301 5.2 7 108.4 3. Larrison AF 13 24 29 48 82.8 3. Evans TC 13 16 20 50 80.0 NM 12 18 24 48 75.0 TACKLES TACKLES LV 12 LB 54 73 127 10.6 2.0 2.0 8.0 0.0 0.0 0.0 0.0 0.0 0.0 0.0 0.0 0					•
FASSING AVERAGE/GAME G A-C-I Pct Yds TD Avg/g 1. Hall BY 13 477-330-14 69.2 3,957 35 304.4 2. Lindley SD 11 427-242-9 56.7 2,653 16 241.2 3. Johnson UT 13 394-268-9 68.0 2,972 27 228.6 4. Farris CS 13 379-233-13 61.5 2,934 19 225.7 5. Clayton LV 9 258-152-4 58.9 1,894 18 210.4 TOTAL OFFENSE/GAME TACKLES TACKLES TACKLES TACKLES TACKLES TACKLES TACKLES G Pos Solo Ast Tot Avg/g Sk 1. Beauchamp LV 12 LB 54 73 127 10.6 2.0 2. Boudreaux SD 11 DB 61 40 101 9.2 0.0 3. Lamendola AF 13 LB 47 71 118 9.1 3.0 4. Allen SD 12 LB 63 44 107 8.9 2.5 5. Brewer CS 12 LB 56 48 104 8.7 0.0 INTERCEPTIONS	3. Ferguson NM	11 223	1,105 5.0 13 100.5	2. Harrison AF	13 24 29 48 82.8
Cale Pick	· ·				12 18 24 48 75.0
1. Hall BY 13 477-330-14 69.2 3,957 35 304.4 2. Lindley SD 11 427-242-9 56.7 2,653 16 241.2 3. Johnson UT 13 394-268-9 68.0 2,972 27 228.6 4. Farris CS 13 379-233-13 61.5 2,934 19 225.7 5. Clayton LV 9 258-152-4 58.9 1,894 18 210.4 SD 12 LB 63 44 107 8.9 2.5 Brewer CS 12 LB 56 48 104 8.7 0.0 SD 12 LB 56 48 104 8.7 0.	PASSING AVERAGE/GAME	G A-C-I	Pct Yds TD Avg/g		
3. Johnson UT 13 394-268-9 68.0 2,972 27 228.6 4. Farris CS 13 379-233-13 61.5 2,934 19 225.7 5. Clayton LV 9 258-152-4 58.9 1,894 18 210.4 TOTAL OFFENSE/GAME 4. Allen SD 12 LB 63 44 107 8.9 2.5 5. Brewer CS 12 LB 56 48 104 8.7 0.0	2. Lindley SD	13 477-330- 11 427-242	-14 69.2 3,957 35 304.4 -9 56.7 2,653 16 241.2	2. Boudreaux SD	11 DB 61 40 101 9.2 0.0
TOTAL OFFENSE/GAME INTERCEPTIONS G Int Vds TD Int/o	4. Farris CS	13 379-233-	13 61.5 2,934 19 225.7		
G III YOS ID INVI		0 200 102		INTERCEPTIONS	C Int Vdo TD India
G Hush Pass Plays lotal Yds/g 1. Quin NM 12 5 95 0 0.42 1. Hall BY 13 115 3957 542 4,072 313.2 2 Smith UT 13 5 151 1 0.38	1. Hall BY		,		12 5 95 0 0.42
2. Dalton TC 11 432 2242 420 2,674 243.1 3. Johnson UT 12 4 7 0 0.33 3. Johnson UT 13 128 2972 502 3,100 238.5 4. Richard UT 12 3 138 2 0.25	3. Johnson UT	13 128	2972 502 3,100 238.5	3. Johnson UT 4. Richard UT	12 4 7 0 0.33 12 3 138 2 0.25
4. Lindley SD 11 -62 2653 458 2,591 235.5 5. Clayton LV 9 163 1894 325 2,057 228.6 Dobbs WY 12 3 70 2 0.25 Prosinski WY 12 3 8 0 0.25	•				

2008 Game Recaps

CALE POLY

29

- San Diego State

Aug. 30, 2008 | Qualcomm Stadium | San Diego, Calif.

SAN DIEGO - Despite overcoming a nine-point deficit in the second half, San Diego State's five turnovers proved to be too costly as the Aztecs fell to Cal Poly, 29-27, at Qualcomm Sta-

SDSU took its first lead of the game at 27-26 in the fourth quarter and held that advantage until the Mustangs converted a 21-yard field goal with the clock winding down, dashing the Scarlet and Black's hopes of securing a season-opening win for the first time since 2004.

In his first collegiate start, Aztec redshirt freshman quarterback Ryan Lindley racked up an impressive 352 passing yards and three touchdowns, but it was Cal Poly who held a lopsided advantage in rushing yards (263-27) and won the battle in total offense (483-379).

GAME STATISTICS

Cal Poly 9 7 7 6 0 7 14 6 San Diego State

CP - Team safety, no drive (6:58, 1st) CP - Barden 22-yd pass from Dally (Gardner kick) - 7 plays, 63 yards, 3:44 (3:07, 1st)

SDSU - Sullivan 16-yd pass from Lindley (Yoshida kick) - 8 plays, 70 yards, 2:16 (5:41,

CP - Mole 8-yd run (Gardner kick) - 4 plays, 58 vards 1:12 (1:32 2nd)

SDSU - Wallace 30-yd pass from Lindley (Yoshida kick) - 7 plays, 66 yards, 2:18 (12:42,

CP - Dally 1-yd run (Gardner kick) - 4 plays, 35 vards. 1:40 (6:34, 3rd)

SDSU - V. Brown 23-yd pass from Lindley (Yoshida kick) - 3 plays, 56 yards, 0:40 (2:19,

CP - Gardner 23-yd FG - 6 plays, 61 yards, 2:29 (14:50, 4th)

SDSU - Sullivan 5-yd run (Lindley pass failed) - 6 plays, 77 yards, 2:23 (6:51, 4th)

CP - Gardner 21-yd FG - 9 plays, 63 yards, 3:39 (0:00, 4th)

	CP	SDSU
First Downs	21	23
Rushes-Yards	51-263	23-27
Passing Yards	220	352
C-A-I	12-21-0	27-45-2
Total Offense	483	379
Fumbles-Lost	2-1	4-3
Penalties-Yards	5-50	2-10
Possession Time	38:00	22:00
Turnovers	1	5
Average Field Pos.	31	35

Rushing (Atts.-Yards-TDs): SDSU: Sullivan 15-43-1; D. Brown 1-2; Wesley 1-(-2); Lindley 6-(-16). CP: Noble 11-89; Mole 12-84-1; Dally 17-40-1; Yocum 3-20; Grayson 4-17; Hall 4-13.

Passing (Att.-Comp.-Int., Yards, TDs): SDSU: Lindley 45-27-2, 352, 3. CP: Dally 20-12-0, 220, 1; Breaux 1-0-0, 0, 0.

Receiving (No.-Yards-TDs): SDSU: Sullivan 9-64-1; V. Brown 7-98-1; Kawulok 3-52; Mougey 3-44; Wallace 2-41-1; Spencer 2-17; D. Brown 1-36. CP: Barden 7-161-1; Tolver 3-25; Grayson 1-24: Noble 1-10.

On Cal Poly's second drive of the game, SDSU senior linebacker Russell Allen forced a fumble and also recovered it at the Aztec 3-yard line, but three plays later, sophomore running back Brandon Sullivan was tackled in the end zone for a safety, giving the Mustangs a 2-0

Cal Poly gained momentum from there, going up 9-0 on a 22-yard touchdown pass from Jonathan Dally to Ramses Barden with 3:07 left in the first quarter. Barden finished with a game-high 161 yards on seven catches.

San Diego State was able to get on the board and cut its deficit to two at the 5:41 mark in the second quarter on a 16-yard TD reception by Sullivan, but the Mustangs would eventually tack on one more before the end of the half to take a 16-7 lead.

The Aztecs came out of the break on fire, putting together a 7-play, 66-yard drive that ate up 2:12 on the clock and ended with a 30-yard touchdown catch by Roberto Wallace.

After Cal Poly got back on the board, SDSU closed out the third frame with a 23-yard TD pass from Lindley to Vincent Brown, and the Aztecs trailed by just two points (23-21) heading into the final 15 minutes of action.

The Mustangs opened the fourth quarter with a field goal, but the Aztecs would eventually take their first lead of the game on Sullivan's 5-yard touchdown run with 6:51 on the clock. Unable to convert an extra two-point attempt, SDSU held a narrow 27-26 advantage.

After a successful defensive effort on Cal Poly's subsequent drive, the Scarlet and Black took control of the ball with 4:24 left to play, but were unable to maintain possession, allowing the Mustangs to start their final drive at the 3:39 mark. Cal Poly took advantage of the opportunity, using up the clock to set up Andrew Gardner's game-winning field goal.

Lindley finished the evening 27-for-45, while Brown led the way on the receiving end with 98 yards and a touchdown on seven catches. Sullivan also had a strong showing with two touchdowns, a team-leading 43 yards on the ground and nine catches for 64 yards.

- San Diego State Notre Dame

Sept. 6, 2008 | Notre Dame Stadium | Notre Dame, Ind. | NBC

NOTRE DAME, Ind. - San Diego State held a six-point lead late in the fourth quarter, but the Fighting Irish came back to score two touchdowns in the final 10 minutes to pull off a 21-13 win in front of a sold-out crowd at Notre Dame Stadium.

SDSU finished the game with a slight advantage in total offense (345-342), but was unable to overcome 11 penalties and a costly turnover. Aztec redshirt freshman quarterback Ryan Lindley had another fine start, throwing for 274 yards, while Notre Dame signal caller Jimmy Clausen totaled 237 yards.

It was a defensive battle in the opening quarter with both teams coming up short on their first three drives of the game.

Notre Dame started off the second frame by moving down the field and into Aztec territory. On second and goal, the Irish attempted to run the ball, but Luke Laolagi forced a fumble before recovering it at the 3-yard line to prevent a UND touchdown.

The Scarlet and Black finally dented the scoreboard on a 1-yard touchdown run by Lindley. T.J. McKay came up big for SDSU on the defensive end, intercepting a Clausen pass and returning it 16 yards to the Notre Dame 44-yard line. Lindley then completed a 43-yard pass to Darren Mougey to set up the Aztecs' first score.

After getting excellent field position on a blocked punt, the Fighting Irish evened the game

GAME STATISTICS San Diego State 0 7 6 0

SDSU - Lindley 1-yd run (Yoshida kick) - 2 plays, 44 yards, 0:29 (5:32, 2nd)

ND - Floyd 22-yd pass from Clausen (Walker kick) - 3 plays, 21 yards, 0:17 (1:14, 2nd) SDSU - Mougey 15-yd pass from Lindley (Yoshida kick failed) - 9 plays, 80 yards, 4:31

ND - Tate 38-yd pass from Clausen (Walker kick) - 6 plays, 80 yards, 2:12 (9:43, 4th) ND - Grimes 6-yard pass from Clausen (Walker kick) - 11 plays, 55 yards, 6:30 (2:08, 4th)

	3230	IND
First Downs	19	20
Rushes-Yards	15-71	34-105
Passing Yards	274	237
C-A-I	29-59-1	21-34-2
Total Offense	345	342
Fumbles-Lost	1-1	2-2
Penalties-Yards	11-100	7-58
Possession Time	29:08	30:52
Turnovers	2	4
Average Field Pos.	23	43

Rushing (Atts.-Yards-TDs): SDSU: Sullivan 10-66; Henderson 2-12; Mougey 1-(-1); Lindley 2-(-6). ND: Allen 17-59; Hughes 16-54; Maust

Passing (Att.-Comp.-Int., Yards, TDs): SDSU: Lindley 59-29-1, 274, 1. ND: Clausen 34-21-2, 237. 3.

Receiving (No.-Yards-TDs): SDSU: Kawulok 9-60; Mougey 5-97-1; Wallace 4-40; Henderson 4-37; V. Brown 3-19; Sullivan 2-7; Umuolo 1-7; Shaw 1-7. ND: Tate 6-93-1: Grimes 5-35-1: Hughes 3-32; Allen 3-18; Kamara 1-28; Floyd 1-22-1; Rudolph 1-5; Yeatman 1-4.

on a 22-vard touchdown pass from Clausen to Michael Floyd. With just 1:14 left on the clock, the Aztecs had to let the time run down and went into the break with the score knotted at 7-

San Diego State regained the lead at the 8:31 mark in the third quarter with a 9-play, 80yard drive that ended in a 15-yard TD catch by Mougey. A missed extra point gave the Aztecs a 13-7 advantage that held up going into the final 15 minutes of action.

Things were looking up for SDSU as it started the fourth quarter by making its way down to the Notre Dame 4-yard line. On first and goal, running back Brandon Sullivan was stopped short of the goal line, with the Irish forcing a fumble and recovering it for a touch-

Notre Dame capitalized on the opportunity, taking its first lead on its ensuing possession. The Irish then put the game out of reach when Clausen found David Grimes in the endzone to go ahead by eight points with 2:08 left to play.

Clausen finished the day 21-for-34 with two interceptions and three touchdowns, while his prime target was Golden Tate, who racked up 93 yards on a team-high six catches.

Lindley completed 29 of his 59 pass attempts, with one interception and one touchdown. Mougey recorded a career-high 97 yards on five catches, while Matthew Kawulok added a career-best nine receptions for 60 yards. Sullivan led the Aztec rush with 66 yards on 10 attempts. Laolagi paced the defense with 13 tackles, a forced fumble and a fumble recov-

- San Diego State 10



San Jose State

Sept. 13, 2008 | Spartan Stadium | San Jose, Calif.

SAN JOSE, Calif. - San Jose State, which piled up 476 yards of total offense, jumped out to an early 21-point lead and never looked back as it went on to defeat San Diego State, 35-10.

0.5		OTA	TIO	FIOC
154	IVI -	STA	11121	шњ

San Diego State 0 7 3 0 San Jose State 7 14 0 14

SJSU - Reed 2-yd run (Strubeck kick) - 6 plays, 56 yards, 2:36 (2:45, 1st)

SJSU - Davis 35-yd run (Strubeck kick) - 7 plays, 89 yards, 3:22 (11:38, 2nd)

SJSU - Reed 4-yd run (Strubeck kick) - 9 plays, 76 yards, 3:49 (6:37, 2nd)

SDSU - Moore 28-yd interception return (Yoshida kick) – no drive (1:15, 2nd)

SDSU - Yoshida 36-yd FG - 7 plays, 35 yards, 2:02 (5:18, 3rd) SJSU - Reed 2-yd run (Strubeck kick) - 9 plays,

80 yards, 3:10 (14:07, 4th)

SJSU - Eden 1-yd run (Strubeck kick) - 12 plays, 42 yards, 5:29 (0:25, 4th)

	SDSU	SJSU
First Downs	7	22
Rushes-Yards	17-6	55-293
Passing Yards	140	183
C-A-I	10-29-0	21-27-1
Total Offense	146	476
Fumbles-Lost	1-1	0-0
Penalties-Yards	8-62	5-26
Possession Time	19:50	40:10
Turnovers	1	1
Average Field Pos.	24	27

Rushing (Atts.-Yards-TDs): SDSU: Sullivan 6-22; Wesley 1-7; Henderson 2-1; Campbell 1-0; D. Brown 1-(-1); Lindley 6-(-23). SJSU: Davis 18-143-1; Rutley 10-95; Richmond 2-24; Reed 13-15-3; Liaina 7-12; Avila 1-3; Eden 2-1-1;

Passing (Att.-Comp.-Int., Yards, TDs): SDSU: Lindley 29-10-0, 140, 0. SJSU: Reed 25-20-1, 178, 0; Eden 1-1-0, 5, 0; Richmond 1-0-0, 0, 0.

Receiving (No.-Yards-TDs): SDSU: Kawulok 4-55: V. Brown 2-15: Sullivan 1-41: Sampson 1-20: Wallace 1-7; Umuolo 1-2. SJSU: Richmond 8-83; Beauchman 4-39; Williams 3-16; Harrison 2-20; Hunsucker 2-19; Elledge 1-7; Rutley 1-(-1). SDSU was unable to find any offensive rhythm, posting just 140 yards on a 10-for-29 passing effort and with four Spartan sacks, they were limited to just six rushing yards.

SJSU dented the scoreboard first with 2:45 remaining in the opening quarter on a 2-yard touchdown run by quarterback Kyle Reed.

The Spartans continued to pick up momentum, scoring on their first two drives of the second period to take a 21-0 lead. Yonus Davis ran 35 yards for a TD before San Jose State put together a 9-play, 76-yard drive that ended in a 4-yard touchdown run by Reed.

The Scarlet and Black finally got on the board with 1:15 left to play in the first half when Aaron Moore grabbed his first interception of the year and returned it 28 yards for the score.

SDSU was responsible for the only points of the third frame as Lane Yoshida converted the Aztecs' first field goal attempt of the season from 36 yards out. The Scarlet and Black, trailing 21-10 heading into the final 15 minutes of action, appeared to be within striking distance, but the Spartans would soon end any notion of an SDSU comeback.


Continuing its drive that started late in the third quarter, San Jose State quickly found the end zone on fourth and goal as Reed ran four yards for his third TD of the evening with 14:07 left to play. The Spartans then tacked on one more score with 25 seconds on the clock to claim the 35-10 victory.

SJSU, which had more than three times as many rushing attempts as SDSU, recorded 293 yards on the ground compared to the Aztecs' six. The Spartans also won the battle in the air with a 183-140 advantage in passing yards.

Reed finished the evening 20-for-25 with one interception and 178 yards, while adding three rushing TDs. Davis paced SJSU's running game with 143 yards and a touchdown, while Brandon Rutley added 95 yards on the ground.

San Diego State quarterback Ryan Lindley completed 10 of his 29 pass attempts for 140

yards and tight end Matthew Kawulok was his prime target with 55 yards on five catches. Andrew Preston led the Aztec defense with 15 tackles, including a sack for a loss of nine, while Russell Allen compiled 14 stops with 4.5 TFLs.





Idaho

- San Diego State

Sept. 27, 2008 I Qualcomm Stadium I San Diego, Calif. I Go Vandals

SAN DIEGO – Coming off a bye week and playing at home for the first time since late August, San Diego State picked up its first win of the season as it compiled over 600 yards en route to a 45-17 victory over Idaho.

The Scarlet and Black held a lopsided 445-169 advantage in passing yards and easily won the battle in total offense (603-351). Aztec guarterback Ryan Lindley had a memorable game, setting Mountain West Conference and SDSU freshman records with 433 passing yards and four touchdowns.

Sophomore Vincent Brown also had a record-setting game, establishing career-highs in receiving yards (183) and receiving TDs (3). Junior Atiyyah Henderson, meanwhile, paced the SDSU running game with his third career 100-yard rushing performance.

San Diego State quickly got on the board when Henderson ran three yards for a touchdown on the Aztecs' second drive of the game. Junior Lane Yoshida then tacked on three more points early in the second frame, converting a 26-yard field goal.

SDSU would eventually take a commanding 24-0 lead with 4:32 remaining in the first half as Lindley completed back-to-back 40-plus yard touchdown passes to Brown. Idaho was able

to get its first points before the end of the second quarter with a field goal, giving the Aztecs a 24-3 lead at intermission.

Coming out of the break, the Scarlet and Black picked up right where it left off with Lindley finding Brown once again, this time connecting for 51 yards. On its next drive, SDSU took a 38-3 lead on a 4-yard touchdown run by Henderson.

Idaho found the end zone for the first time with 12:28 left in the game as Troy Vital completed an 8-play, 66-yard drive with a 2-yard TD run. The Aztecs quickly responded, however, when Sullivan caught a 45-yard touchdown pass from Lindley just 1:26 later. The Vandals would tack on one more score before the end of the game for the final 45-17 margin.

Idaho guarterback Nathan Enderle finished the evening 11-for-26 for 112 yards with two interceptions. Eddie Williams led the Vandal receivers with 71 yards, while Prince McCarty totaled 82 yards and one touchdown on the

Lindley completed 24 of his 38 pass attempts with one interception and four TDs. In addition to Brown's 183-yard performance, junior Mekell Wesley compiled 109 yards on six catches. Henderson, meanwhile, kept Idaho on its toes with 100 rushing yards on a seasonhigh 21 attempts.

On the defensive side, senior Corey Boudreaux had an interception and returned it for 38 yards, while sophomores Romeo Horn and Jose Perez recorded their first career picks.

GAME STATISTICS

Idaho	0	3	0	14	-	17
San Diego State	7	17	14	14 7	-	45

SDSU - Henderson 3-yd run (Yoshida kick) - 8

plays 56 yards, 3:51 (6:27, 1st) SDSU - Yoshida 26-yd FG - 5 plays, 18 yards, 1:43 (13:09, 2nd)

SDSU - V. Brown 41-yd pass from Lindley (Yoshida kick) - 4 plays, 83 yards, 1:47 (10:20, 2nd)

SDSU - V. Brown 48-yd pass from Lindley (Yoshida kick) - 4 plays, 62 yards, 1:35 (4:32, 2nd)

IDAHO - Amancio 28-yd FG - 4 plays, 0 yards, 0:43 (1:04, 2nd)

SDSU - V. Brown 51-yd pass from Lindley (Yoshida kick) - 6 plays, 86 yards, 2:42 (8:57, 3rd)

SDSU - Henderson 4-yd run (Yoshida kick) - 9 plays, 89 yards, 3:23 (3:58, 3rd) IDAHO - Vital 2-yd run (Amancio kick) - 8 plays,

66 yards, 3:26 (12:28, 4th) SDSU - Sullivan 45-yd pass from Lindley (Yoshida kick) - 3 plays, 66 yards, 1:26 (11:02, 4th)

IDAHO - McCarty 12-yd run (Amancio kick) - 8 plays, 74 yards, 3:49 (7:13, 4th)

IDVHU

	IDAIIO	0200
First Downs	20	23
Rushes-Yards	40-182	35-158
Passing Yards	169	445
C-A-I	16-34-3	26-40-1
Total Offense	351	603
Fumbles-Lost	2-1	1-1
Penalties-Yards	2-25	8-62
Possession Time	30:57	29:03
Turnovers	4	2
Average Field Pos.	31	31

Rushing (Atts.-Yards-TDs): SDSU: Henderson 21-100-2; Lindley 3-25; Campbell 8-24; Sullivan 2-11; Sokoloski 1- (-2). Idaho: McCarty 12-82-1; Vital 12-46-1; Davis 1-19; Jackson 5-13; Enderle 7-12; Williams 2-10; Ashley 1-0.

Passing (Att.-Comp.-Int., Yards, TDs): SDSU: Lindley 38-24-1, 433, 4; Westling 2-2-0, 12, 0. Idaho: Enderle 26-11-2, 112, 0; Joseph 8-5-1,

Receiving (No.-Yards-TDs): SDSU: V. Brown 8-183-3; Wesley 6-109; Sullivan 4-53-1; Wallace 3-47; Henderson 3-18; Shaw 1-26; Sampson 1-9. Idaho: Williams 7-71; Jackson 2-15; Vital 2-9; Greenwood 1-22; Brown 1-20; Komar 1-18; Davis 1-8; McCarty 1-6.

2008 Game Recaps

- San Diego State



Oct. 4, 2008 | Amon G. Carter Stadium | Ft. Worth, Texas | The Mtn.

FORT WORTH, Texas - San Diego State was unable to overcome a first-half 20-point deficit as it dropped its Mountain West opener to TCU, 41-7, at Amon G. Carter Stadium.

The Horned Frogs, who entered the game as the No. 1 team in the nation in rushing defense, held the Aztecs to minus 13 yards on the ground. The Scarlet and Black finished the evening with just four first downs and 85 yards of total offense.

San Diego State hung tough with the home team in the early going and trailed just 3-0 at the end of the opening guarter. The Horned Frogs got on the board when a 15-play, 55-yard drive that ate up seven minutes on the clock set up a 20-yard field goal by Ross Evans.

TCU added to its lead at the start of the second frame with another field goal from Evans, this time from 42 yards out. The Frogs then found the end zone on its final two drives of the half as Ryan Christian had a 10-yard touchdown run before Marcus Jackson completed a 3yard TD pass to Shae Reagan to give TCU a 20-0 lead at the break.

The Aztecs got off to a good start in the third period when Russell Allen recovered a fumble

GAME STATISTICS San Diego State 0 0 7 0 TCU 3 17 7 14

TCU - Evans 20-yd FG - 15 plays, 55 yards, 7:00 (2:56, 1st)

TCU - Evans 42-yd FG - 7 plays, 10 yards, 2:36 (14:03, 2nd)

TCU - Christian 10-yd run (Evans kick) - 9 plays, 69 yards, 3:56 (5:45, 2nd)

TCU - Reagan 3-yd pass from Jackson (Evans kick) - 9 plays, 69 yards, 3:56 (5:45, 2nd)

SDSU - Wesley 2-yd run (Yoshida kick) - 2 plays, 1 yard, 0:39 (12:11, 3rd)

TCU - Jackson 9-yd run (Evans kick) - 8 plays, 52 yards, 3:51 (3:47, 3rd)

TCU – Turner 5-yd run (Evans kick) – 4 plays, 47 yards, 1:50 (9:17, 4th)

TCU - Jackson 3-yd run (Evans kick) - 8 plays, 40 yards, 4:13 (3:21, 4th)

	SDSU	TCU
First Downs	4	28
Rushes-Yards	15-(-13)	71-383
Passing Yards	98	115
C-A-I	10-26-0	10-19-0
Total Offense	85	498
Fumbles-Lost	1-1	1-1
Penalties-Yards	3-30	9-105
Possession Time	16:31	43:29
Turnovers	1	1
Average Field Pos.	27	39

Rushing (Atts.-Yards-TDs): SDSU: Henderson 4-5; Campbell 1-3; Wesley 1-2-1; Lindley 3-(-7); Westling 6-(-16). TCU: Jackson 27-131-2; Brown 10-66; Turner 16-63-1; Christian 10-56-1; Kerley 4-40; Smith 1-17; Young 1-7; Cavness 1-3; Watts

Passing (Att.-Comp.-Int., Yards, TDs): SDSU: Westling 17-6-0, 61, 0; Lindley 8-4-0, 37, 0; Wallace 1-0-0, 0, 0. TCU: Jackson 19-10-0, 115, 1.


Receiving (No.-Yards-TDs): SDSU: V. Brown 6-52; Wallace 1-34; Shaw 1-13; Sullivan 1-3; Henderson 1-(-4). TCU: Reagan 4-53-1; Kerley 2-23; Johnson 1-14; Clay 1-11; Brown 1-9; Shivers 1-5.

iu perioù wrien nussell Allen lecovereu a lumb	IIC
by TCU quarterback Marcus Jackson at the	ne
Horned Frogs' 1-yard line. Mekell Wesley the	en
ran the ball in from two yards out for the Scarl	et
and Black's first touchdown of the evening	g.
TCU would not let up, however, as it scored 2	21
unanswered points to close out the game.	

Jackson led the Frogs' attack, finishing the evening 10-for-19 with 115 yards and one touchdown, while also racking up a game-high 131 yards and two TDs on the ground.

San Diego State struggled to find its rhythm on offense after starting quarterback Ryan Lindley (4-for-8, 37 yards) left the game in the second quarter with a shoulder injury. Backup Drew Westling finished the game completing just six of his 17 pass attempts for 61 yards. Vincent Brown led the SDSU receivers with 52 yards on six catches.

Four Aztecs ended up with double digits in tackles, led by Corey Boudreaux's game- and career-high 14 stops. Allen (11 tackles), B.J. Williams (10) and Luke Laolagi (10) were also among the SDSU defensive leaders.





Air Force

- San Diego State

Oct. 11, 2008 | Qualcomm Stadium | San Diego, Calif. | The Mtn.

SAN DIEGO - San Diego State held a three-point lead at halftime, but it was unable to secure its first Mountain West Conference victory of the season as the Aztecs eventually fell to Air Force, 35-10, at Qualcomm Stadium.

The Falcons controlled the running game with a lopsided 401-35 advantage in rushing, while also winning the battle in total offense (473-165).

SDSU put up a solid first half with junior quarterback Drew Westling completing 15 of his 21 pass attempts, but the Air Force defense shut down the Scarlet and Black after the break, allowing the Aztecs to pick up only three first downs and 13 total yards in the final 30 minutes of action.

The Falcons got on the board on their first series as they drove 78 yards down the field to score on a 1-yard touchdown run by Tim Jefferson.

San Diego State responded in the second quarter and tied the game at seven after putting together a 14-play, 73-yard drive that ended in a 1-yard TD run by Westling. SDSU then took a 10-7 advantage on its following series when Lane Yoshida converted a season-long 45yard field goal.

GAME STATISTICS

7 0 14 14 San Diego State 0 10 0 0

AFA - Jefferson 1-yd run (Harrison kick) - 16 plays, 78 yards, 5:21 (9:39, 1st)

SDSU - Westling 1- yd run (Yoshida kick) - 14 plays, 73 yards, 5:54 (9:53, 2nd) SDSU - Yoshida 45-yd FG - 10 plays, 29 yards,

3:51 (3:08, 2nd) AFA - Clark 9-yd run (Harrison kick) - 11 plays,

74 yards, 3:20 (9:11, 3rd) AFA - Newell 1-yd run (Harrison kick) - 11 plays,

54 yards, 3:32 (0:38, 3rd) AFA - Moore 25-yd interception return (Harrison

kick) - no drive (11:37, 4th)

AFA - Cousins 32-yd pass from Smith (Harrison kick) - 4 plays, 47 yards, 1:51 (9:27, 4th)

	AHA	SDSU
First Downs	30	12
Rushes-Yards	77-401	27-35
Passing Yards	72	130
C-A-I	5-7-0	19-38-2
Total Offense	473	165
Fumbles-Lost	2-2	0-0
Penalties-Yards	4-43	6-55
Possession Time	34:20	25:40
Turnovers	2	2
Average Field Pos.	32	29

Rushing (Atts.-Yards-TDs): SDSU: Henderson 9-28; Mougey 5-17; Sullivan 3-0; Westling 10-(-10)-1. AFA: Clark 15-109-1; Newell 19-77-1; Lumpkin 14-71; Jefferson 12-55-1; Southworth 5-28; Tew 3-23; Stephens 3-19; Halderman 2-18; Paffett 4-1.

Passing (Att.-Comp.-Int., Yards, TDs): SDSU: Westling 35-18-2, 128, 0; Mougey 3-1-0, 2, 0. AFA: Jefferson 5-3-0, 34, 0; Smith 2-2-0, 38, 1.

Receiving (No.-Yards-TDs): SDSU: Henderson 7-41; V. Brown 4-14; Sampson 2-18; Umuolo 2-17; Wesley 2-12; Spencer 1-20; Mougey 1-8. AFA: Cousins 3-41-1; Halderman 1-25; Dekker

The Scarlet and Black kept its momentum going on the defensive end as junior Jonathan Soto forced a fumble on Air Force's ensuing drive, and senior Russell Allen recovered the ball at the Falcons' 32-yard line. SDSU was unable to take advantage of the opportunity, however, as Yoshida's 34-yard FG attempt missed

After an unsuccessful three-point attempt by Air Force at the end of the period, the Aztecs maintained their 10-7 lead heading into the

The Scarlet and Black was unable to find its rhythm on either side of the ball following the intermission as Air Force went on to score 28 unanswered points. The Falcons regained the lead with 9:11 left in the third frame when Asher Clark ran nine yards for the touchdown.

Trailing by only four points (14-10), Allen forced another Falcon fumble and sophomore B.J. Williams recovered it at the Aztecs' 12-yard line, but SDSU went three and out to turn the momentum back to Air Force. After tacking on one more score at the end of the quarter, the Falcons went on to find the end zone twice in the final 15 minutes of play for the 35-10 victory.

In his first Division I start, Westling compiled 128 passing yards on an 18-for-35 effort. Junior Atiyyah Henderson led the way on the receiving end with seven catches for 41 yards.

The San Diego State defense had four players record double-digit tackles for the second straight game. Senior Corey Boudreaux once again led the effort with a career-high 21 tackles, which tied him for second in SDSU single-game history.

-- San Diego State **New Mexico**

Oct. 18, 2008 I University Stadium I Albuquerque, N.M. I The Mtn.

ALBUQUERQUE, N.M. - San Diego State traveled to Albuquerque in search of its first Mountain West Conference victory but was unable to turn the tide as New Mexico ran away with

GAME STATISTICS

San Diego State 0 0 7 0 21 28 7 14 - 70 New Mexicio

UNM - Gruner 20-yd run (Aho kick) - 4 plays, 46 yards, 1:26 (12:46, 1st)

UNM - Ferguson 4-yd run (Aho kick) - 4 plays, 67 yards, 1:30 (9:11, 1st)

UNM - Latchison 28-yd fumble recover (Aho kick) - no drive (8:07, 1st)

UNM - Ferguson 4-yd run (Aho kick) - 2 plays, 9 yards, 0:36 (13:17, 2nd) UNM - Ferguson 5-yd run (Aho kick) - 12 plays,

42 yards, 4:36 (6:41, 2nd)

UNM - Gruner 13-yd run (Aho kick) - 4 plays, 22 yards, 1:12 (5:20, 2nd)

UNM - Mark 19-yd pass from Gruner (Aho kick) - 8 plays, 80 yards, 2:41 (0:23, 2nd)

UNM - Ferguson 35-yd run (Aho kick) - 11 plays, 80 yards, 4:31 (10:29, 3rd)

SDSU - Mougey 15-yd pass from Lindley (Yoshida kick) - 7 plays, 61 yards, 2:53 (7:30, 3rd)

UNM - Quillen 4-yd run (Aho kick) - 9 plays, 60 yards, 4:03 (14:28, 4th)

UNM - Brown 37-yd run (Shakir kick) - 6 plays, 71 yards, 3:29 (8:20, 4th)

	SDSU	UNM
First Downs	13	28
Rushes-Yards	22-66	63-419
Passing Yards	161	146
C-A-I	19-39-1	10-15-0
Total Offense	227	565
Fumbles-Lost	3-2	2-1
Penalties-Yards	6-45	8-47
Possession Time	26:03	33:57
Turnovers	3	1
Average Field Pos.	23	43

Rushing (Atts.-Yards-TDs): SDSU: Sullivan 9-39; Henderson 8-31; Wesley 2-10; Mougey 1-(-4); Lindley 2-(-10). UNM: Ferguson 25-149-4; Wright 16-110: Brown 3-62-1: Gruner 7-42-2: Quillen 7-41-1; Smith 3-7; James 1-7; Fussell 1-1.

Passing (Att.-Comp.-Int., Yards, TDs): SDSU: Lindley 37-18-1, 156, 1; Westling 2-1-0, 5, 0. UNM: Gruner 11-8-0, 92, 1; Smith 3-1-0, 14, 0; Scarlett 1-1-0, 40, 0,

Receiving (No.-Yards-TDs): SDSU: V. Brown 5-15; Mougey 4-53-1; Sullivan 3-28; Wallace 2-27; Wesley 2-12; Sampson 1-16; Umuolo 1-5; Henderson 1-5. UNM: Bruno 3-58; Williams 3-39; Mark 2-27-1: McQueen 2-22.

the game early and claimed a 70-7 victory at University Stadium.

The Aztecs, who fell to the Lobos by just three points in 2007, were unable to match that effort as UNM dominated the battle in total offense (565-227). Rodney Ferguson and James Wright led the New Mexico attack as both rushed for over 100 yards, with Ferguson finding the end zone four times on the afternoon.

UNM came out of the gates aggressively, jumping out to a 21-0 lead in the first seven minutes of action. The Lobos opened the game by picking off Aztec quarterback Ryan Lindley's third pass attempt of the day at the SDSU 46yard line and eventually got on the board with a 20-yard run by Brad Gruner.


After scoring on its next drive, UNM's Jaymar Latchison recovered an Aztec fumble and returned it 28 yards for the Lobos' third touchdown of the first quarter.

In the second frame, Ferguson had back-toback rushing TDs before New Mexico tacked on two more scores to take a commanding 49-0 lead into the break.

The Scarlet and Black's lone touchdown came in the third period when Lindley completed a 15-yard pass to Darren Mougey to conclude a 7-play, 61-yard drive that ate up 2:53 on the clock. SDSU was unable to get much else going, however, as the Lobos scored two more times in the final 15 minutes for the

Lindley, who had not played since suffering a shoulder injury in the first half of the TCU game, completed 18 of his 37 pass attempts for 156 yards. Mougey led the Aztec receivers with 53 yards and a touchdown on four catches.

Safety Corey Boudreaux, meanwhile, recorded his third consecutive double-digit tackle performance with a game-high 10 stops.





Colorado State

- San Diego State

Oct. 26, 2008 I Qualcomm Stadium I San Diego, Calif. I The Mtn.

SAN DIEGO - In a back and forth battle that saw four ties, it was Colorado State who was able to take the lead late in the game and hold off the Aztecs, 38-34, at Qualcomm Stadium.

San Diego State recorded a season-best 226 rushing yards, but lost the battle in total offense (507-392). Junior Atiyyah Henderson led the Scarlet and Black with a career-high 177 yards on 25 carries.

After going three and out on its first drive, SDSU appeared to be in the same situation during its next possession, but freshman Brian Stahovich pulled off a fake punt and ran 21 yards for the first down. The Aztecs capitalized on their second chance as Henderson eventually reached the end zone on a 1-yard rush.

CSU got on the board before the end of the first 15 minutes of play when Jason Smith converted a 43-yard field goal, but junior Lane Yoshida responded with a field goal of his own from the same distance, giving the Scarlet and Black a 10-7 lead early in the second period.

Just under five minutes later, the Rams recorded their first TD of the evening to tie the

game, but the Aztecs responded once again, this time with a 10-yard touchdown pass from redshirt freshman Ryan Lindley to sophomore

CSU evened the playing field (17-17) in the third frame when Dion Morton ran 12 yards for the score at the 12:37 mark. It didn't take long for SDSU to regain the lead, however, as junior Davion Mauldin tallied his first career touchdown on a 93-yard kickoff return. The return

the longest overall since 1997. The Rams then took their first lead of the night after Morton and Kory Sperry notched their second TDs of the game, but the Aztecs would not be outdone as Henderson tied it up at 31 with a 72-yard touchdown run with 1:03

was the eighth-longest in school history and

remaining in the quarter. CSU went ahead 38-31 early in the final period before SDSU closed the gap to four on a 33-yard FG by Yoshida. After getting a key defensive stop, the Scarlet and Black was primed to complete a come-from-behind victory as Lindley found Campbell down the field to get to the Rams' 41-yard line, but the Aztecs' run was stopped short on the following play when Jake Galusha picked off Lindley's pass to se-

cure the win for Colorado State.

GAME STATISTICS

Colorado State 3 7 21 San Diego State 7 10 14 3

SDSU - Henderson 1-yd run (Yoshida kick) - 13 plays, 54 yards, 5:26 (5:00, 1st) CSU - Smith 43-yd FG - 10 plays, 51 yards,

4:30 (0:30, 1st) SDSU - Yoshida 43-yd FG - 8 plays, 46 yards,

3:23 (12:07, 2nd)

CSU - Sperry 20-yd pass from Farris (Smith kick) - 9 plays, 79 yards, 4:31 (7:36, 2nd) SDSU - V. Brown 10-yd pass from Lindley (Yoshida

kick) - 12 plays, 77 yards, 5:26 (2:10, 2nd) CSU - Morton 12-yd run (Smith kick) - 5 plays, 70 yards, 2:23 (12:37, 3rd)

SDSU - Mauldin 93-yd kickoff return (Yoshida kick) - no drive (12:19, 3rd)

CSU - Sperry 6-yd pass from Farris (Smith kick) - 8 plays, 72 yards, 4:29 (7:50, 3rd)

CSU - Morton 24-yd run (Smith kick) - 6 plays, 86 yards, 2:58 (2:16, 3rd)

SDSU - Henderson 72-yd run - 3 plays, 80 yards, 1:13 (1:03, 3rd) CSU - Sperry 9-yd pass from Farris (Smith kick)

- 4 plays, 74 yards, 1:07 (14:56, 4th) SDSU - Yoshida 33-yd FG - 15 plays, 60 yards, 5:34 (7:09, 4th)

	650	อมอบ
First Downs	25	23
Rushes-Yards	33-211	34-226
Passing Yards	296	166
C-A-I	25-34-0	24-33-1
Total Offense	507	392
Fumbles-Lost	1-0	0-0
Penalties-Yards	3-40	4-47
Possession Time	30:37	29:23
Turnovers	0	1
Average Field Pos.	23	33

Rushing (Atts.-Yards-TDs): SDSU: Henderson 25-177-2; Campbell 5-22; Stahovich 1-21; Wesley 1-9; V. Brown 1-1; Lindley 1-(-4). CSU: Johnson 26-130; Morton 3-61-2; Stucker 1-15; Mosure 2-7; Farris 1-(-2).

Passing (Att.-Comp.-Int., Yards, TDs): SDSU: Lindley 33-24-1, 166, 1. CSU: Farris 34-25-0,

Receiving (No.-Yards-TDs): SDSU: V. Brown 11-40-1; Mougey 5-41; Henderson 3-6; Wallace 2-30; Sampson 2-16; Campbell 1-33. CSU: Sperry 5-61-3; Johnson 5-28; Greer 4-78; Morton 4-43; Pauga 3-23; Mosure 2-54; Liggett 1-7; Peitz 1-2.



2008 Game Recaps

- San Diego State

Wyoming

Nov. 1, 2008 I War Memorial Stadium I Laramie, Wyo. I The Mtn.

LARAMIE, Wyo. – San Diego State received a 311-yard passing performance from redshirt freshman Ryan Lindley and drove inside the Wyoming 18-yard line five times but was denied victory in a 35-10 loss to Wyoming at War Memorial Stadium.

The Aztecs struck first, driving 43 yards on their opening series before settling for a 35yard field goal from Lane Yoshida. It marked the first time in 2008 that San Diego State had scored on its opening drive of the game.

The Cowboys responded on their second series of the game by driving 89 yards in 12 plays and converting three third-down situations en route to a Devin Moore 35-yard touchdown run.

The Aztec defense forced two three-and-out series in Wyoming's first three possessions to keep the score in check. But the Cowboys struck for three second quarter touchdowns, including two scores in the final 2:25 of the first half to open up a 28-3 halftime lead.

Wyoming completed just six passes on the afternoon and was held to 166 total passing yards, but completed two big pass plays, one each on its final two drives of the half, to help set up the touchdowns.

time lead.

ception.

After starting at its own 20-yard line,

Wyoming converted a third-and-2 to set up a

69-yard touchdown pass play from Stutzrien to

Stewart. That gave the Cowboys a 21-3 advan-

struck for a big play, this time converting a 58-

yard pass play to take the ball from the Cowboy

37-vard line to the Aztec five. Two plays later.

Devin Moore had his third rushing touchdown

of the half and Wyoming had a 25-point half-

second half and drove to the Cowboy 5-yard

line, before the drive stalled. Later in the quar-

ter, the Aztecs would secure a touchdown for

their 23rd consecutive game, when Lindley

found Justin Shaw from 26 yards out. It marked

campaign, recording his third 300-yard passing

game and setting a school freshman record for

most pass attempts without throwing an inter-

high 13 tackles, including 11 solo stops, while senior linebacker Russell Allen posted his 10th

career double-digit tackle game with 11.

Senior Corey Boudreaux posted a game-

Lindley continued his remarkable freshman

the first career score for the senior Shaw.

The Aztecs took the opening kickoff of the

Following an SDSU punt, Wyoming again

GAME STATISTICS

San Diego State 3 0 7 Wyoming 7 21

SDSU - Yoshida 35-yd FG - 12 plays, 43 yards, 5:33 (8:20, 1st)

WYO - Moore 35-yd run - 12 plays, 89 yards, 5:31 (2:49, 1st)

WYO - Moore 2-yd run - 8 plays, 61 yards, 2:41 (6:12, 2nd)

WYO - Stewart 69-yd pass from Stutzriem - 4 plays, 80 yards, 1:25 (2:25, 2nd)

WYO - Moore 1-yd run - 4 plays, 66 yards, 1:03 (0:22, 2nd)

WYO - Seldon 14-yd run - 7 plays, 88 yards, 2:41 (4:47, 3rd)

SDSU - Shaw 26-yd pass from Lindley, 3:04 (1:43, 3rd)

	SDSU	WYO
First Downs	18	22
Rushes-Yards	19-17	59-378
Passing Yards	311	166
C-A-I	28-52-0	6-10-0
Total Offense	328	544
Fumbles-Lost	1-1	0-0
Penalties-Yards	9-68	7-56
Possession Time	28:21	31:39
Turnovers	1	0
Average Field Pos.	28	25

Rushing (Atts.-Yards-TDs): SDSU: Henderson 9-27: Shaw 2-5: Sullivan 3-4: Campbell 1-(-1): Lindley 4-(-18). WYO: Moore 24-234-3; Seldon 23-124-1; Stutzriem 3-10; Terry 3-5; Hetrick 1-3; Genho 1-3; Stewart 2-1; Team 2-(-2).

Passing (Att.-Comp.-Int., Yards, TDs): SDSU: Lindley 52-28-0, 311, 1. WYO: Stutzriem 10-6-0. 166. 1.

Receiving (No.-Yards-TDs): SDSU: Wallace 7-66; Mougey 4-52; Campbell 4-25; Shaw 3-71-1; Kawulok 3-52; Henderson 2-19; Sampson 2-14; Spencer 1-16; Sullivan 1-9; V. Brown 1-7. WYO: Stewart 3-132-1; Bolling 1-13; Salyards 1-11;

- San Diego State No. 17/16 BYU

Nov. 8, 2008 | LaVell Edwards Stadium | Provo, Utah | The Mtn.

PROVO, Utah - San Diego State held Brigham Young to seven first-quarter points and allowed only 10 with less than nine minutes to go in the first half, but could not get going offensively as the Aztecs dropped a 41-12 decision to the No. 17/16 Cougars at LaVell Edwards Sta-

The start of the game was promising for SDSU as it forced the high-powered BYU offense to a three-and-out situation. On the ensuing Aztec drive, quarterback Ryan Lindley had the first snap bounce off of his face mask and the Cougars recovered on San Diego State's first play of the game. The turnover set up Fui Vakapuna's seven-yard touchdown run nearly three minutes later to give the home team a 7-0 lead.

GAME STATISTICS

San Diego State 0 0 6 6 7 13

BYU - Vakapuna 7-yd run - 7 plays, 49 yards, 2:50 (9:42, 1st)

BYU - Payne 34-yd FG - 10 plays, 38 yards, 4:03 (8:37, 2nd)

BYU - George 6-yd pass from Hall - 5 plays, 80 yards, 1:48 (5:19, 2nd)

BYU - Payne 25-yd FG - 6 plays, 25 yards, 3:06 (0:36, 2nd)

BYU - Latu 3-yd run - 5 plays, 29 yards, 1:57 (12:55, 3rd)

SDSU - Yoshida 49-yd FG - 12 plays, 42 yards, 5:16 (4:18, 3rd)

SDSU - Yoshida 34-yd FG, 6 plays, 42 yards, 2:16 (1:10, 3rd)

BYU - Collie 61-yd pass from Hall - 6 plays, 78 yards, 2:00 (14:03, 4th)

BYU - Collie 9-yd pass from Hall - 7 plays, 51 vards, 2:58 (10:07, 4th)

SDSU - Mougey 9-yd pass from Lindley - 5 plays, 31 yards, 2:12 (0:49, 4th)

	2020	BYU
First Downs	18	18
Rushes-Yards	28-120	37-104
Passing Yards	160	317
C-A-I	37-21-1	25-30-0
Total Offense	280	421
Fumbles-Lost	3-3	1-1
Penalties-Yards	2-20	5-50
Possession Time	28:30	31:30
Turnovers	4	1
Average Field Pos.	31	34

Rushing (Atts.-Yards-TDs): SDSU: Campbell 4-41; Brown 2-36; Wesley 4-18; Mougey 5-10; Henderson 9-10; Allen 1-5; Lindley 3-0. BYU: Unga 11-37; Hall 9-22; Vakapuna 8-18-1; Latu 3-15-1; Collie 1-11; Kariya 3-3; Gaskins 1-(-1); Team 1-(-1).

Passing (Att.-Comp.-Int., Yards, TDs): SDSU: Lindley 36-21-1, 160, 1; Wallace 1-0-0, 0, 0. BYU: Hall 30-25-0, 317, 3.

Receiving (No.-Yards-TDs): SDSU: Brown 7-52; Wallace 4-33; Mougey 4-32-1; Henderson 4-23; Spencer 2-20. BYU: Collie 9-127-2; Reed 5-95, Pitta 5-59; Unga 2-14; George 2-12-1; Kariya 1-8; White 1-2.

The game remained a defensive battle until Cougar kicker Mitch Payne was successful from 34 yards out with 8:37 to go in the half, putting BYU up 10-0. Brigham Young would pull away at the end of the half as it scored on a six-yard pass from Max Hall to Andrew George and a 25-yard field goal after consecutive three-and-out possessions for SDSU.

Leading 27-0 coming out of halftime, BYU kicked off to Aztec returner Mekell Wesley and he promptly fumbled the ball after a 23-yard return, which was recovered by the Cougars at the SDSU 29.

Hall took it from there and took advantage of the short field as he hit Dennis Pitta for a 13yard gain, gave the ball to Wayne Latu, who picked up five yards, and then took it himself for an eight-yard gain, setting the stage for Latu's three-yard scoring run.

The game remained at 27-0 until the Aztecs dented the scoreboard thanks to Lane Yoshida's career-long 49-yard field goal.

On BYU's next possession, Corey Boudreaux knocked the ball away from Latu on 2nd and 3, giving the Aztecs excellent field position at their own 42. Six plays and 2:16 later, Yoshida was perfect from 34 yards out to cut the Cougar lead to 27-6 entering the fourth quarter.

Following six unanswered San Diego State points, the Cougars struck fast in the final stanza and went ahead 34-6 after Hall connected on a deep ball to Austin Collie for a 61yard scoring pass. After that, Darren Mougev had the ball jarred loose, again giving BYU excellent field position, this time at their own 49. Seven plays later, Hall found Collie again for a nine-yard toss, making the score 41-6.

With 3:01 left in the game, Lindley directed a five-play, 2:12-drive that covered 31 yards and ended with Mougey grabbing a nine-yard TD pass in the back of the endzone. The extra point failed and BYU ran out the rest of the clock to emerge with its ninth win of the year.



Utah

💯 No. 8/7 Utah 63

San Diego State

Nov. 15, 2008 I Qualcomm Stadium I San Diego, Calif. I The Mtn.

SAN DIEGO - The San Diego State football team showed off a strong passing attack but it was not enough as the Aztecs fell to eighth-ranked and eventual Sugar Bowl champion Utah, 63-14, at Qualcomm Stadium. The game marked the second straight contest for San Diego State against a Mountain West Conference opponent ranked in the Top 25.

The Aztecs trailed by 21 points entering the fourth quarter but the Utes piled on 28 points in the final stanza, including a pair of lengthy interception returns for touchdowns to provide

Utah quarterback Brian Johnson, who later earned Mountain West Conference Offensive Player of the Year honors, connected on 27-of-38 passes for 283 yards and five touchdowns. Freddie Brown, who this past April was selected in the NFL Draft by the Cincinnati Bengals, caught 11 passes for 110 yards and two touchdown strikes.

Utah ended the game with 520 yards of total offense and an additional 250 yards on re-

turns

GAME STATISTICS 14 21 San Diego State 0

UTAH - Sampson 2-yd pass from Johnson - 7 plays, 53 yards, 3:17 (11:33, 1st)

UTAH - Brown 4-yd pass from Johnson - 12 plays, 70 yards, 4:20 (2:41, 1st)

UTAH - Reed 32-yd pass from Johnson - 2 plays, 40 yards, 0:35 (14:55, 2nd)

SDSU - Mougey 31-yd pass from Lindley - 2 plays, 41 yards, 0:49 (11:01, 2nd)

UTAH - Brown 5-yd pass from Johnson - 11 plays, 44 yards, 5:50 (5:11, 2nd)

UTAH - Reed 3-yd pass from Johnson - 11 plays, 83 yards, 2:13 (0:15, 2nd)

SDSU - Shaw 16-yd pass from Lindley - 17 plays, 95 yards, 7:07 (3:14, 3rd)

UTAH - Asiata 1-yd run - 11 plays, 77 yards, 5:32

UTAH - Stowers 1-yd run - 5 plays, 65 yards, 2:08 (9:00 4th)

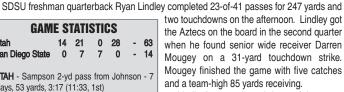
UTAH - Richard 89-yd interception return (5:59, 4th) UTAH - Richard 38-yd interception return (4:49, 4th)

	UTAH	SDSU
First Downs	30	19
Rushes-Yards	40-190	19-73
Passing Yards	322	247
C-A-I	28-40-1	23-41-2
Total Offense	520	320
Fumbles-Lost	0-0	1-1
Penalties-Yards	6-55	10-72
Possession Time	33:17	26:43
Turnovers	1	3
Average Field Pos.	34	25

Rushing (Atts.-Yards-TDs): UTAH: Asiata 14-83; Stowers 9-51; Johnson 7-31; Brooks 3-18; Mack 6-16; Louks 1-(-1). SDSU: Campbell 5-40; Henderson 13-35; Wesley 1-(-2).

Passing (Att.-Comp.-Int., Yards, TDs): UTAH: Johnson 27-38-1, 283, 5, Louks 1-2-0, 39, 0. SDSU: Lindley 41-23-2, 247, 2.


Receiving (No.-Yards-TDs): UTAH: Brown 11-110-2: Reed 4-87-2: Casteel 3-53: Godfrev 3-33; Brooks 3-28; Sampson 2-5-1, Asiata 1-5, Mack 1-1. SDSU: Henderson 6-29; Mougey 5-85-1; Wallace 3-47; Wesley 2-18; Campbell 2-18; Brown, V. 2-17; Shaw 1-16; Sampson 1-12; Umuolo 1-5.



Lindley's second touchdown of the game proved to be the only points scored for either team in the third quarter. San Diego State capped a 17-play, 95-yard drive with a 16-yard pass from Lindley to senior wide receiver Justin

San Diego State had additional opportunities to put points on the board, but missed a field goal and had two turnovers in Utah terri-

A pair of Aztecs reached double figures in tackles as Andrew Preston recorded 12 stops and senior Russell Allen added 11 tackles and in the process became SDSU's all-time leading tackler in assisted tackles.





- San Diego State

Nov. 22, 2008 I Qualcomm Stadium I San Diego, Calif. I CBS C

SAN DIEGO - Ryan Lindley completed 35 of 50 passes for 387 yards and two touchdowns as San Diego State snapped a seven-game losing streak by beating visiting UNLV, 42-21.

GAME STATISTICS

UNLY San Diego State

UNLY - Wolfe 33-yd pass from Clausen - 5 plays, 50 yards, 1:27 (9:22, 1st)

SDSU - Sampson 6-yd pass from Lindley - 7 plays, 71 yards, 2:21 (7:01, 1st)

SDSU - Campbell 1-yd run - 11 plays, 86 yards, 4:20 (4:06, 2nd)

SDSU - Mougey 3-yd run - 3 plays, 29 yards, 1:20 (3:46, 3rd)

UNLY - Trotter 1-yd run - 8 plays, 58 yards, 3:29 (0:17, 3rd)

SDSU - Henderson 12-yd pass from Lindley - 9 plays, 72 yards, 3:52 (11:25, 4th)

UNIV - Wolfe 24-yd pass from Clausen - 7 plays, 77 yards, 1:37 (9:48, 4th)

SDSU - Campbell 7-yd run - 11 plays, 74 yards, 5:32 (4:16, 4th)

SDSU - Boudreaux 82-yd interception return (3:24, 4th)

	UNLV	อมอบ
First Downs	16	27
Rushes-Yards	23-47	30-98
Passing Yards	316	387
C-A-I	26-40-2	35-50-0
Offense	349	479
Fumbles-Lost	2-1	1-0
Penalties-Yards	3-18	4-41
Possession Time	26:22	33:38
Turnovers	3	0
Average Field Pos.	29	29

Rushing (Atts.-Yards-TDs): SDSU: Henderson 18-64; Campbell 8-23-2; Davis 2-5; Mougey 1-3-1; Lindley 1-(-3). UNLV: Clausen 11-18; Cox 8-8; Summers 2-6; Trotter 2-1-1.

Passing (Att.-Comp.-Int., Yards, TDs): SDSU: Lindley 50-35-0, 387, 2. UNLV: Clausen 40-26-

Receiving (No.-Yards-TDs): SDSU: Brown 8-119; Umuolo 8-74; Henderson 5-54-1; Campbell 4-14; Mougey 3-25; Wallace 2-33; Kawulok 2-32; Shaw 2-30; Sampson 1-6-1. UNLV: Wolfe 11-144-2; Anthony 5-65; Robinson 3-57; Flair 3-37; Cox 2-9; Trotter 1-3; Johnson 1-1.

With the victory, the Aztecs finished the season at 2-10 (1-7 Mountain West Conference) and won its final conference contest for the seventh time in the last eight years. UNLV, which was trying to become bowl eligible, finished at 5-7 (2-6 MWC).

Although UNLV took an early 7-0 lead in the first quarter, the Aztecs would even the score when Lindley hit DeMarco Sampson with a sixvard pass for the touchdown.

San Diego State continued to roll as the Aztecs scored two unanswered touchdowns in the second quarter on runs by seniors Tyler Campbell and Darren Mougey.

The Rebels, who trailed 21-7, pulled to within a touchdown at 21-14 when Channing Trotter scored with 17 seconds left in the third quarter. San Diego State, however, exploded with 21 fourth-quarter points.

Lindley, who broke his own freshman record for completions, hooked up with Atiyyah Henderson on a 12-yard scoring strike, making it 28-14. After UNLV's Mike Clausen threw his second TD pass to Ryan Wolfe making it 28-21, Campbell added his second rushing touchdown with 4:16 left in the game.

Free safety Corey Boudreaux capped the night with an 82-yard interception for a touchdown for the 42-21 Aztecs' win.

Vincent Brown led San Diego State receivers with eight receptions for 119 yards and notched his second career 100-yard receiving game of his career in the first half alone. Alston Umuolo, meanwhile, finished the game with a career-best eight grabs for 74 yards. Luke Laolagi anchored the SDSU defense with 12 tackles and a forced fumble and recorded his first career interception in the fourth quarter.

Lindley became the 14th Aztec in school history with three or more 300-yard passing games after throwing for 387 yards. His 35 completions also tied him for third in the SDSU single-game record book.

Clausen was 26-for-40 for 316 yards and Wolfe had 11 receptions for 144 yards for



To be the best you must beat the best



It's all about competing and winning.

Over the past five seasons, the Mountain West Conference owns the best win percentage in bowl games with a 14-7 mark. Breaking new ground and striving to be the best, that's why the Mountain West Conference and our member institutions continue to be "Above The Rest"



www.TheMWC.com

















