NEVADA WOLF PACK

2022-23 MEN'S BASKETBALL GAME NOTES

9 NCAA TOURNAMENT APPEARANCES **22 CONFERENCE CHAMPIONSHIPS** 16 NBA DRAFT PICKS | 6 ALL-AMERICANS

SCHEDULE (16-6, 6-3 MW)

GAME 23

Tuesday, Jan. 31 - 8:00 p.m. • Lawlor Events Center - Reno, Nev.

Utah Tech 7 W, 84-71 **Grand Canyon** W, 59-46 12 15 **William Jessup** W, 98-54 18 at UT Arlington W, 62-43 W, 75-66 21 # vs. Tulane 22 # vs. Kansas State L, 87-96 (OT) 23 # vs. Akron

W, 62-58 W, 78-60 RENO, Nev. - On Tuesday night, the University of Nevada Men's Basketball team

NEVADA WOLF PACK

16-6 | 6-3 Mountain West

17-4 | 8-1 Mountain West

ALL-TIME SERIES Series......6-25 Current Streak.....

SAN DIEGO STATE AZTECS

will seek to win their second consecutive Last Meeting.....L, 65-74 (1/10/2023) home game against a ranked opponent forSan Diego, Calif. the first time in program history, as they

are set to host the conference-leading San Diego State Aztecs at 8pm.

Tuesday's contest will be broadcast on CBS Sports. The game will also be carried over the airwaves in Reno on ESPN Radio 94.5 FM and online through the Varsity Network app, featuring the radio call of play-by-play broadcaster John Ramey.

STAT COMPARISON	NEV	SDSU
Points per game	73.5	75.4
Points per game allowed	66.7	66.0
Scoring margin	+6.7	+9.4
FG percentage	44.2	45.6
FG percentage allowed	41.5	42.7
3FG percentage	34.1	36.5
3FG percentage allowed	33.5	30.8
FT percentage	79.4	73.0
Rebounds per game	34.5	35.5
Rebounding margin	+0.6	+4.3
Assists per game	14.0	13.8
Assist/Turnover ratio	1.3	1.2
Steals per game	6.4	7.8
1		

DECEMBER

Sam Houston

28

at Loyola Marymount L, 52-64 3 6 at Pepperdine W, 85-77 10 at Oregon L, 65-78 W, 64-56 14 **UC San Diego Norfolk State** W, 78-66 21 W, 74-72 * Boise State W, 75-69 * at Air Force

TAMITARY

4			
4	*	Colorado State	W, 80-69
7	*	at San Jose State	W, 67-40
		at San Diego State	L, 65-74
13	*	Utah State	W, 85-70
17	*	at Boise State	L, 62-77
23	*	New Mexico	W, 97-94 (20T)
28	*	at UNLV	L, 62-68
31	*	San Diego State	8 p.m.

FEBRUARY

* Air Force 8 p.m. * at New Mexico 7 7:30 p.m. Fresno State 10 8 p.m. * at Utah State 5 p.m. 18 * San Jose State 21 7 p.m. at Fresno State 8 p.m. * at Wyoming 27 6 p.m.

MARCH

* UNLV 2 p.m.

8-11 at Mountain West Tournament

Home games in **bold**; All times listed in Pacific * Mountain West contest # Cayman Island Classic (Grand Cayman Island)

PROJECTED STARTERS

Current streak



Jarod Lucas Sr. | 6-4 | G

GP/GS	PPG	RPG	Α	В	S
22/22	17.0	2.3	31	0	7

W4



Kenan Blackshear Sr. | 6-6 | G

GP/GS	PPG	RPG	Α	В	S
22/22	14.8	4.4	102	5	39



Darrion Williams Fr. | 6-6 | F

GP/GS	PPG	RPG	Α	В	9
22/19	7.2	7.4	56	9	34



Tré Coleman Jr. | 6-7 | F

GP/GS PPG **RPG** S В 22/22 5.8 3.4 58 18 20



Will Baker R-Jr. | 7-0 | C GP/GS PPG **RPG** S Α В 21/21 13.1 5.0 20 8 14

MEDIA COVERAGE

TV......CBSSN PxP/Analyst......Chris Lewis/Bob Wenzel Radio.....ESPN Radio 95.4 FM PxP/Analyst.....John Ramey/Len Stevens

NEVADA COMMUNICATIONS Legacy Hall/MS 232

20	22-23 NEVADA ME	N'S	BAS	KET	BALL I	ROSTER
#	Name	Yr.	Pos.	Ht.	Wt.	Hometown/Last School
0	Hunter McIntosh	G	Sr.	6-2	180	Snellville, Ga. (Elon/Greater Atlanta Christian)
1	Tyler Powell	G/F	So.	6-5	220	Los Angeles, Calif. (Seton Hall/Ribbet Academy)
2	Jarod Lucas	G	Sr.	6-4	195	Hacienda Heights, Calif. (Oregon State/Los Altos)
3	Trey Pettigrew	G	Fr.	6-3	175	Chicago, Ill. (Kenwood Academy)
5	Darrion Williams	F	Fr.	6-6	210	Sacramento, Calif. (Bishop Gorman HS)
10	Snookey Wigington	G	Fr.	5-8	140	Los Angeles, Calif. (Ribbet Academy)
11	Nick Davidson	F	R-Fr.	6-9	215	Mission Viejo, Calif. (Mater Dei High School)
13	Kenan Blackshear	G	Sr.	6-6	215	Orlando, Fla. (FAU/Jones HS)
14	Tre Coleman	F	Jr.	6-7	185	Jeffersonville, Ind. (Jeffersonville HS)
20	Daniel Foster	G	Jr.	6-6	215	Melbourne, Australia (Golden State Preparatory School)
23	Michael Folarin	C	So.	6-11	210 Lond	lon, England (Bella Vista College Preparatory School/Eastern
						Washington)
34	John Flannigan	F	Fr.	6-8	175	Concord, Calif. (De La Salle)
42	K.J. Hymes	F	Sr.	6-10	210	Phoenix, Ariz. (Hillcrest Prep)
50	Will Baker	C	R-Jr.	7-0	245	Austin, Texas (Texas/Westlake HS)

NEVADA MEN'S BASKETBALL COACHING STAFF

Head Coach: Steve Alford (Indiana, 1987) - Fourth season at Nevada, 32nd overall

Associate Head Coach: Craig Neal (Georgia Tech, 1988) – Fourth season

Assistant Coach: Kory Barnett (Indiana, 2012) – Fourth season **Assistant Coach:** Bil Duany (Indiana, 2009) – Fourth season

Director of Player Development: Justin Hawkins (UNLV, 2013) – First season **Director of Operations:** Aubrie Warkentien (Arizona, 2012) – Fourth season **Video Coordinator:** Michael Furlong (Hillsdale College, 2015) - First Season

Strength & Conditioning Coach: Matt Eck (Kansas State, 2008 - Nevada, 2010) – 22nd season

Pronunciation Guide

Kenan Blackshear KEE-nin Tré Coleman TRAY K.J. Hymes Hime-zz

Nevada neh-VA-duh (NOT: Neh-VAH-duh; and not UNR or Nevada, Reno for athletics)

PROPER BRANDING

For the purpose of athletics branding, please **<u>DO NOT</u>** refer to the team as Reno, Nevada Reno, or UNR; it is simply "Nevada." When using an abbreviation please use either NV or NEV. The team mascot should be two words, Wolf Pack. Also, pronunciation of the state should be pronounced in the following way: neh-VA-duh.

QUICK FACTS

ABOUT NEVADA
LocationReno, Nev.
Reno/Sparks Population273,516
Enrollment21,657
NicknameWolf Pack (two words)
Colors
Conference
PresidentBrian Sandoval
Athletics DirectorStephanie Rempe
SWACasey Stangel
Athletic Dept. Phone775-784-6900
Ticket Office Phone775-348-PACK
WebsiteNevadaWolfPack.com
MEN'S BASKETBALL STAFF
Head CoachSteve Alford
Alma MaterIndiana '87
Record at Nevada62-44 (Fourth year)
Career Record659-343 (32nd year)
Mountain West Record101-54 (10th year)
Assoc. Head CoachCraig Neal (Georgia Tech '88)
Asst. CoachKory Barnett (Indiana '12)
Asst. Coach
Dir. of Player Development Justin Hawkins (UNLV
'13)
Director of OperationsAubrie Warkentien (Arizona'12)
Video CoordinatorMichael Furlong (Hillsdale
College, '15)
COMMUNICATIONS
COMMUNICATIONS
MBB ContactTrevor Marbut
Emailtmarbut@unr.edu
Cell(843) 422-4752
PROGRAM HISTORY
First Season1913
First Season

PREVIEW

Nevada is coming off of a 68-62 road loss to UNLV this past Saturday; however, they have been exceptional in games following a loss this season, as they own a perfect mark of 5-0 while outscoring their opponents by an average of 7.6 points per game after each loss.

Jarod Lucas led the way offensively for the Pack against the Rebels, scoring 15 points on 2-3 shooting from behind the arc and 5-5 at the free throw line, while also tallying a season-high two steals.

Following the 15-point outing, Lucas has now reached double figures in scoring in 20 straight games and in 21 of 22 contests this season. Lucas has also drained at least two 3-pointers in 19 of 22 games this season for Nevada, including hitting three or more 3-pointers in 12 contests for the Pack.

Lucas continues to be one of the top scorers in the Mountain West, as he ranks fourth in total points scored (373 points) and fifth in points per game (17.0 PPG). Lucas also ranks third in made 3-pointers per contest (2.7 per game) and fifth in free throw percentage (84.3%).

Kenan Blackshear scored 14 points, dished out six assists, pulled down five rebounds, and recorded two steals against UNLV. Blackshear has now reached double figures in scoring in 13 straight games and in 19 of 22 contests this season. The senior guard has also dished out at least three assists in 20 of 22 games this year.

Blackshear ranks in the top-15 of the Mountain West in a multitude of categories this season. After tallying six assists against UNLV, Blackshear has recorded 102 assists this season, which ranks fourth best in the league. Blackshear is also currently fourth in steals per game (1.8 SPG), fifth in assists per game (4.6 APG), ninth in free throw percentage (81.2%), and 10th in points per game (14.8 PPG).

Blackshear has been particularly exceptional in games following a loss this season, as he is averaging 19.8 points per game on 57.6 percent shooting from the field, in addition to 4.2 assists, 3.2 rebounds and 2.4 steals per game in five contests after a loss this season.

Freshman forward Darrion Williams had another solid performance for the Pack against UNLV, scoring 13 points on 4-9 shooting from the field and 3-7 from behind the arc. His three made 3-pointers matched a career-high for Williams, and the freshman also recorded three rebounds in the game.

Williams was named Mountain West Freshman of the Week on Monday for the third time this season after averaging 13.0 points, 8.5 rebounds, 2.0 assists, and 1.5 steals per game last week.

Williams continues to rank at the top of the Mountain West in rebounding and steals, as he is currently sixth in the conference in rebounds per game (7.4 RPG) and seventh in steals per game (1.7 SPG).

Will Baker struggled offensively against the Rebels; but, he pulled down a team-high 10 rebounds in the contest, marking the first time this season that he has achieved double figures in rebounding.

Similar to Blackshear, Baker has been sensational in games following a loss this season. In five games after a loss this year, Baker has averaged 19.6 points per game on 63.9 percent shooting from the field and 37.5 percent from behind the arc, while grabbing 5.2 boards per contest.

MEDIA INFORMATION

SOCIAL MEDIA

Nevada Wolf Pack Athletics Twitter: @NevadaWolfPack Facebook.com/NevadaWolfPack Instagram: NevadaWolfPack

Nevada Men's Basketball Twitter: @NevadaHoops Facebook.com/NevadaMBB Instagram: nevadahoops

ON THE AIR

Head coach Steve Alford will make appearances on the Wolf Pack Coaches Show throughout the season. The show airs live from Legend's Bay Casino in Sparks on ESPN 94.5 FM from 6-7 p.m.

University of Nevada athletics are also featured each week on "Wolf Pack All Access" on KRNV Channel 4 every Sunday night. The show generally airs at 6:30 p.m. (check listings weekly) and is also available later in the week.

POSTGAME INTERVIEWS

Nevada's locker room is closed to the media. Interview requests should be directed to director of communications Trevor Marbut. Head coach Steve Alford and selected players will be available to the media following a 10-minute cooling off period.

For home contests, Nevada will be returning to in-person, postgame press conferences, located in the Lawlor Media Room.

For road contests, postgame pressers will be held virtually, on Zoom. This will remain subject to change, based on mandate and policy updates.

BRAND USAGE

For the purpose of athletics branding, please do not refer to the team as Reno, Nevada Reno or UNR. Also, pronunciation of the state should be stated in the following way: neh-VA-duh. Baker enters Tuesday night's contest ranked sixth in the conference in both field goal percentage (54.5%) and free throw percentage.

Nevada received solid play from their bench against UNLV, as Nick Davidson, Tyler Powell, and Trey Pettigrew combined to score 15 points for the Pack.

Davidson scored seven points while knocking down 5-5 shots at the free throw line, and Powell chipped in six points, draining 2-3 shots from behind the arc.

As a team, Nevada has continued to excel at the free throw line this season, most recently knocking down 15 of 17 attempts against UNLV. Nevada currently ranks fifth in the country in free throw percentage (79.4%), while also being tied for 10th in made free throws and tied for 28th in total attempts.

Defensively, Nevada ranks in the top-five of the Mountain West in an abundance of statistical categories entering Tuesday night's game. The Pack is currently third in opponent field goal percentage (41.5%), fourth in turnovers forced (289), fourth in steals per game (6.4 SPG), fifth in defensive rebounding (26.5 per game), and fifth in opponent 3-point field goal percentage (33.5%).

Nevada will commence Tuesday night's matchup with a perfect record of 10-0 at the Lawlor Events Center; however, they will face arguably their most difficult test yet, as they look to improve to 11-0 at home and knock off another ranked opponent.

SCOUTING SAN DIEGO STATE

San Diego State comes into Tuesday night's matchup with an overall record of 17-4, including a mark of 8-1 in Mountain West play, as they currently sit in first place in the conference standings.

The Aztecs have been impressive on both ends of the court this season, as they rank fourth in the conference in points per game (74.5 PPG) and third in opponent points per game (66.0 PPG).

The Aztecs have been outstanding at forcing turnovers, as they rank second in the league in turnovers forced this season with 303. San Diego State has also been lethal from behind the arc this year, holding an impressive clip of 36.5 percent from three as a team this season.

Individually, senior guard Matt Bradley has paced the Aztecs offense this season, as he enters Tuesday's game leading the team in scoring at 13.1 points per game on 35.6 percent shooting from three, while ranking third on the team in rebounding (4.1 RPG).

Fellow senior guard Darrion Trammell is also having a strong season for San Diego State, as he ranks second on the team in scoring (11.2 PPG) and first in assists (3.6 APG).

Junior guard Lamont Butler completes the San Diego State starting backcourt, and he is averaging 9.9 points per game on 45.0 percent shooting from the and 33.7 percent from behind the arc this year.

6'10" forward Nathan Mensah has provided a strong presence in the paint on both ends of the floor for the Aztecs this season. He is averaging 6.7 points per game, a team-leading 6.0 rebounds per contest, and is recording 1.5 blocks per game this year.

Nevada will need to have an efficient offensive outing, preventing the Aztecs from getting open looks from deep in transition while also winning the

rebounding battle, if the Pack hopes to achieve an 11-0 record at the Lawlor Events Center this season.

WILLIAMS DOMINATING THE GLASS

Freshman forward Darrion Williams has been outstanding on the glass all season for Nevada, as he currently ranks sixth in the entire Mountain West in rebounds per game (7.4 RPG) and fifth in total rebounds (162).

Williams has reached double figures in rebounding in 8 of 22 games this season, and has led Nevada in rebounding in 13 of 22 contests this year.

Williams ranks first out of all freshmen in the conference in rebounds and steals per game (1.5 SPG).

PACK AT THE TOP OF THE COUNTRY IN FREE THROW PERCENTAGE

Nevada has been phenomenal at the free throw line all season, and they currently rank first in the conference and fifth in the country in free throw percentage (79.4%).

The Pack have four different players that hold a clip of 80 percent or better from the line this season, and seven different players who are shooting 70 percent or better.

Nevada also ranks tied for 10th in the nation in total free throw makes (381) and tied for 28th in total attempts (480).

LATE GAME BRILLIANCE

Nevada has been exceptional down the stretch of games this season, as they are outscoring their opponents 246-177 (+69) over the final five minutes of contests this year.

The Pack has outscored 16 of 22 opponents this year over the final five minutes of regulation, and they are outscoring their opponents by an average of 3.1 points per game down the stretch.

LUCAS CONTINUES TO PACE PACK OFFENSE

Just as he has done for the majority of the season, Jarod Lucas continues to lead Nevada in scoring.

Lucas currently ranks first on the team and fifth overall in the Mountain West in points per game, as the senior guard is pouring in 17.0 per contest.

Lucas also ranks third in the league in total points scored, as he has put up 373 points across 22 games this season.

After scoring 15 points against UNLV, the senior has now managed to reach double-figures in scoring in 21 of 22 games this season, and he has made multiple 3-pointers in all but three games this year, including making three or more in 12 contests.



	Tough		•		
School	MW	Pct.	Overall	Pct.Sti	reak
San Diego State	8-1	.889	17-4	.810	W4
Boise State	7-2	.778	17-5	.773	W2
New Mexico	6-3	.667	19-3	.864	W1
Utah State	6-3	.667	17-5	.773	W1
Nevada	6-3	.667	16-6	.727	L1
San José State	4-5	.444	13-9	.591	L1
UNLV	3-6	.333	14-7	.667	W2
Air Force	3-6	.333	12-10	.545	L3
Fresno State	3-6	.333	7-13	.350	L2
Colorado State	2-7	.222	10-12	.455	L3
Wyoming	1-7	.125	6-14	.300	L1

AROUND THE MOUNTAIN WEST (times in PST)

Tuesday, January 31

UNLV vs Colorado State 6 p.m.
Boise State vs Air Force 6 p.m.
Fresno State vs Wyoming 7 p.m.

Wednesday, February 1

New Mexico vs Utah State 7:30 p.m.

2022-23 STATISTICAL RANKINGS Actual MW NCAA Scoring Offense 73.5 6 141 Scoring Defense 66.7 6 99 Field Goal Pct. 44.2 10 203 Field Goal Pct. Defense 3 41.5 74 9 3-Pt FG Pct. 34.1 181 3-Pt FG Pct. Defense 33.5 5 183 Free Throw Pct. 79.4 1 5 Rebounds per game 34.5 6 214 Assists per game 14.1 116 Steals per game 6.4 4 196 +2.2 3 59 Turnover Margin

NEVADA WHEN...

	2022-23	MW	Under
			Alford
Playing at HOME	10-0	0-0	39-12
Playing on the ROAD	4-5	0-0	14-28
Playing on a NEUTRAL court	2-1	0-0	12-5
Leading at halftime	10-1	0-0	47-12
Trailing at halftime	5-4	0-0	15-31
Tied at halftime	1-1	0-0	1-2
the Wolf Pack			
Shoots 50% or higher	4-1	0-0	23-5
Shoots less than 50%	10-5	0-0	38-40
Shoots better than opponent	10-0	0-0	54-8
Shoots worse than opponent	3-6	0-0	7-36
Shoots same as opponent	0-0	0-0	0-0
the opponent	1.2	0.0	2.16
Shoots 50% or higher	1-3 15-3	0-0	2-16 62-29
Shoots less than 50%	15-3	0-0	62-29
the Wolf Pack scores			
	5-5	0.0	11 20
Under 70 points		0-0	11-28
70-79 points	5-0	0-0	23-14
80-89 points	4-1	0-0	20-2
90-99 points	2-0	0-0	9-1
100+ points	0-0	0-0	1-0
More bench pts than opp.	6-4	0-0	29-21
Fewer or same bench pts than opp.	10-2	0-0	35-24
the Welf Deale allance			
the Wolf Pack allows	11-2	0.0	40.10
Under 70 points		0-0	40-10
70-79 points	4-3	0-0	20-21
80-89 points	0-0	0-0	3-8
90-99 points	1-1	0-0	1-5
100+ points	0-0	0-0	0-1
Game decided			
By five points or less	3-0	0-0	13-13
By 10 points or less	4-3	0-0	14-15
By 19 points or less	7-3	0-0	27-9
By 20 points or more	2-0	0-0	10-8
In overtime	1-1	0-0	2-1
iii overtiiiie	1-1	0-0	2-1
Making more FGs than opponent	11-0	0-0	55-10
Making fewer FGs than opponent		0-0	7-33
FGs are equal	0-0	0-0	2-2
Making more 3s than opponent	8-2	0-0	35-15
Making fewer 3s than opponent	6-4	0-0	26-25
3s are equal	2-0	0-0	3-5
Making more FTs than opponent	14-2	0-0	39-14
Making fewer FTs than opponent	2-3	0-0	25-26
FTs are equal	0-1	0-0	0-5
i is are equal	0-1	0-0	0-5
Out-rebounding opponent	10-2	0-0	44-13
Out-rebounded	5-4	0-0	18-30
Rebounds are even	1-0	0-0	2-2
TEDOUTIOS die even	10	0 0	
Committing fewer turnovers	11-4	0-0	34-17
Committing more turnovers	4-2	0-0	26-24
Turnovers are even	1-0	0-0	4-4
Playing in the month of			
November	7-1	0-0	19-8
December	5-2	0-0	14-8
January	4-3	0-0	16-14
February	0-0	0-0	12-10
March	0-0	0-0	3-4

WILLIAMS EARNS THIRD MW FOTW AWARD

After an outstanding week of play in which he averaged 13.0 points, 8.5 rebounds, 2.0 assists, and 1.5 steals per game across Nevada's contests against #25 New Mexico and UNLV, University of Nevada Men's Basketball Player Darrion Williams was named the Mountain West Freshman of Week for the third time this season.

In the Pack's 97-94 double-overtime victory over #25 New Mexico, Williams recorded the first double-double of his collegiate career, scoring 13 points and pulling down a careerhigh 13 rebounds. Williams also recorded three assists and tallied three steals while finishing the game with a plus/minus of +3 in 42 minutes of action. Williams was particularly effective down the stretch, most notably draining a clutch corner 3-pointer with just 1:02 remaining in the first overtime period and the Pack trailing by five, cutting the deficit to just two points, as Nevada went on to force a second overtime period where they secured their first victory at home against a ranked opponent since 2003.

Against UNLV, Williams scored 13 points on 4-9 shooting from the field, including 3-7 from behind the arc, in addition to pulling down four rebounds. Williams was one of two Pack players to finish with a positive plus/minus, as Nevada outscored UNLV by two points in 27 minutes of game time with Williams on the court.

ALFORD CONTINUES TO ECLIPSE NEW MARKS

Nevada Men's Basketball Head Coach Steve Alford reached 101 career wins in Mountain West play following the Pack's victory over New Mexico.

He currently ranks third all-time among Mountain West coaches in conference victories, and second among active coaches.

Earlier this season, Alford surpassed 650 wins for his career, and he is currently 14th among all active coaches in career victories.

BLACKSHEAR THRIVING AT POINT GUARD

Senior guard Kenan Blackshear made the transition to point guard this past offseason and has continued to excell in the role.

Blackshear has scored in double figures in 19 of 22 contests this season, including 13 straight games. He has also dished out at least three assists in 20 of 22 games this season.

Blackshear recorded the first triple double since 1979 earlier this season against William Jessup, and he ecplised the 100-assist mark for the season against UNLV.

Blackshear is also just 119 points shy of eclipsing the 1,000-point scoring mark for his career.

COLEMAN DISPLAYS FULL ARSENAL

Tre Coleman's skillset was on full display against New Mexico, as the junior forward, typically known as a lockdown defender scored seven points and dished out a career-high nine assists against the Lobos.

Defensively, Coleman recorded three steals and tallied three critical blocks in what was an all-around brilliant performance.

TV/RADIO ROSTER













































HEAD COACH STEVE ALFORD



STEVE ALFORD FOURTH SEASON

Head Coach

Hometown: New Castle, Ind.

Birthdate: Nov. 23, 1964 in Franklin, Ind.

Family: Wife – Tanya

Sons – Kory & Bryce Daughter – Kayla

Education: Indiana, 1987

Playing Career:

1983-87 – Indiana University

1987-91 - NBA (Dallas, Golden State)

Honors:

2009, 2010, 2013 Mountain West Coach of the Year 1993, 1994, 1995 Heartland Conference Coach of the Year

NCAA Champion, All-American, and Olympic Gold Medalist Steve Alford enters his fourth season leading the Wolf Pack in 2022-23, and his 32nd season overall as a head coach, boasting a career record of 635-338 (.653).

Over his three seasons at the Wolf Pack helm, Alford has mentored two Mountain West Newcomers of the Year (Jalen Harris, 2019-20; Grant Sherfield, 2020-21), a Mountain West Sixth Man of the Year (Nisré Zouzoua, 2019-20), and six All-Mountain West selections, including first-teamers Harris and Sherfield.

Alford has also bolstered Lawlor Events Center's reputation as one of the most formidable arenas in the country, with records of 29-12 overall, and 21-8 against Mountain West competition, in Reno.

The 2020-21 campaign showcased Alford's ability to tap the full potential of his roster. Entering the season returning just 20 percent of the scoring output from the previous year's team, Alford's young Wolf Pack squad opened up by capturing the Golden Window Classic title, highlighted by a last-second victory over Nebraska on the Cornhuskers' home court.

Nevada would navigate the challenges and turns of a season operating under the increased safety protocols as a result of the COVID-19 pandemic, going 16-10 overall and reaching the Mountain West Championship semifinals.

Sherfield, an offseason transfer from Wichita State, was named the season's Mountain West Newcomer of the Year as well as to the All-Mountain West First Team, while fellow guard Desmond Cambridge, Jr., in his debut season with the Pack after transferring from Brown, earned a spot on the Third Team.

Sherfield paced the Mountain West in assists (158 total and 6.08 apg) and steals (42 total and 1.62 per game), while finishing second in scoring (18.6 ppg) and assist-to-turnover ratio (2.16), and third in free-throw percentage (85.5 percent). He was also in the conference's top 10 in field-goal percentage (43.3 percent, eighth).

Cambridge, Jr. scored in double figures in 20 of 26 games, including eight 20-point performances and a season-high 31 points in the Mountain West Tournament guarterfinal win over Boise State.

He averaged 16.4 points a game, fifth-best in the Mountain West, and also ranked in the top 10 in 3-point field-goal percentage (34.8, fourth), 3-pointers made (69, third), and field-goal percentage (40.9, 10th).

The 2019-20 campaign was highlighted by Alford winning his 600th-career game Jan. 25, 2020, when Nevada defeated New Mexico 96-74 at Lawlor Events Center. The win made him, at the time, the 16th active NCAA Division I coach to reach the 600-win mark.

Alford became the first coach to win two Paradise Jam titles as the Pack swept the field, winning all three games by double figures in the U.S. Virgin Islands. In 2012, he led his New Mexico squad to the title. Junior Jalen Harris was the MVP and was joined on the All-Tournment Team by

Jazz Johnson.

Four members of Alford's first Nevada team garnered postseason honors led by Harris. Harris was named to the NABC and USBWA all-district teams after leading the Mountain West in scoring at 21.6 points per game. He was also a Mountain West coaches and media first team selection. Three times he was named the Mountain West Player of the Week, and on Feb. 9 was the Oscar Robertson Player of the Week. He scored 30 or more points six times including becoming the first Pack player with four-consecutive games of 30 or more points.

Johnson was named to the Mountain West coaches second team and media third team. Senior Nizre Zouzoua was the Mountain West Sixth Man of the Year as selected by the coaches and media. Johnson earned the Sixth Man of the Year honor in 2019. Another of the Pack seniors, Lindsey Drew, was named the Mountain West All-Defensive team for the second time in his career and was an honorable mention pick by the coaches and media. He was named the Mountain West Player of the Week the first week of the season.

On April 11, 2019 University of Nevada director of athletics Doug Knuth announced the hiring of Alford as the head coach of the nationally-ranked Wolf Pack men's basketball program.

Alford, a highly successful coach with 11 NCAA Tournament berths and four Sweet 16 appearances, signed a 10-year deal to lead Nevada.

Alford is the 19th coach in the history of the Nevada program. Alford has a career record of 635-337 (.655) in 30-plus seasons as a collegiate head coach and is 557-307 (.647) in 27-plus seasons as a Division I head coach. Over his 26 previous seasons as a Division I head coach, Alford's teams have averaged 21 wins per year with only two losing seasons.

Alford is no stranger to the Mountain West, having coached New Mexico to four Mountain West regular season titles and two Mountain West Tournament championships, with six postseason appearances in his six seasons in Albuquerque. With Alford now coaching the Wolf Pack, seven of the last 13 Mountain West championships have been won by Nevada, or Nevada's current coach.

Alford joined the Wolf Pack after five-plus seasons at UCLA, where he led the Bruins to four NCAA Tournament appearances, three Sweet 16s (2014, 2015 and 2017), and the 2014 Pac-12 Tournament title. During his tenure at UCLA, he posted a record of 124-63.

Nevada is Alford's fifth Division I head coaching job after making stops at Missouri State (1995-1999), Iowa (1999-2007), New Mexico (2007-2013), and UCLA (2013-2018). He began his collegiate coaching career at Division III Manchester College (1991-1995) and led the team to a runner-up national finish in 1995 as the squad ended the year 31-1.

In each of his previous coaching jobs he led his teams to NCAA Tournament victories, making 14 tournament appearances overall (11 at the Division I level, three at Division III). In addition to leading UCLA to three Sweet 16 appearances, he guided Missouri State to its first Sweet

HEAD COACH STEVE ALFORD

16 in 1999. Seven times he has led squads to the National Invitation Tournament.

A proven winner, Alford's teams have won eight conference tournaments: the Big 10 twice (2001, 2006), the Mountain West twice (2012, 2013), Pac-12 (2014) and the Indiana Collegiate Conference (1993, 1994, 1995) thrice during his time at Manchester.

No stranger to the Mountain West, Alford led New Mexico to four regular season and two tournament titles in six seasons as the Lobos head coach. In 2009, 2010 and 2013 he was named the Mountain West Coach of the Year. He posted a record of 155-52 at New Mexico and was 68-26 in conference play. Three of his New Mexico players; JR Giddens (2008), Darington Hobson (2010) and Kendal Williams (2013) were named Mountain West Player of the Year. The Lobos 30 wins in 2012 and 29 in 2013 are the two highest win totals in program history. The 2012 and 2013 teams secured No. 3 seeds in the NCAA Tournament, which tied New Mexico's record for highest-seeded team.

In 15 seasons he has led his teams to 20 or more wins, and thrice to 30 or more victories. His 2016-17 UCLA squad posted a 31-5 record with the 28 regular-season victories tying the Bruins' record for wins.

During his UCLA tenure he coached 11 NBA Draft picks, including seven first-rounders: Zach Lavine, Jordan Adams, and Kyle Anderson (2014), Kevon Looney (2015), Lonzo Ball and TJ Leaf (2017), and Aaron Holiday (2018). While at New Mexico, JR Giddens and Tony Snell were first-round NBA picks.

At Manchester College, Alford earned conference coach of the year honors three times. The 1994-95 team was inducted into the school's hall of fame and in 1999 Alford was inducted into the Manchester Hall of Fame.

As a college senior Alford led Indiana to the 1987 NCAA Championship. Playing his Hoosier career under legendary head coach Bob Knight, the 1983 Indiana Mr. Basketball was a two-time consensus NCAA All-American (1986-87), a three-time selection to the All-Big Ten First Team, and the Big Ten MVP in 1987. He ended his collegiate career as Indiana's all-time leading scorer, with 2,438 points, and ranks second in the Hoosier record book through the 2020-21 season.

At the 1984 Olympic Games in Los Angeles, Alford earned gold with the United States team coached by Knight, which was also the last United States' amateur team to win Olympic Gold.

Against France Aug. 3, 1984, Alford set the USA Basketball Olympic single-game record for field-goal percentage, going a perfect 8-for-8 from the field.

In 1997 he was inducted into the Indiana University Hall of Fame and in 2001 was one 15 players named to Indiana's All-Century team.

Following his career at Indiana he was selected 26th overall in 1987 NBA Draft by the Dallas Mavericks. He played four years from 1987-1991 in the NBA for Dallas and Golden State.

He is married to the former Tanya Frost. The couple has two sons Kory and Bryce and a daughter Kayla.

Collegiate Coach	ning Record			
College	Year	Overall Record	Conference Record/Finish	Postseason
Manchester	1991-92	4-16	3-11 (Heartland-T6th)	
Manchester	1992-93	20-8	7-5 (Heartland-T2nd)	NCAA III Trny - First Round (0-1)
Manchester	1993-94	23-4	10-2 (Heartland-1st)	NCAA III Trny - First Round (0-1)
Manchester	1994-95	31-1	12-0 (Heartland-1st)	NCAA III Trny - Runner-up (5-1)
Missouri State	1995-96	16-12	11-7 (Missouri Valley-4th)	
Missouri State	1996-97	24-9	12-6 (Missouri Valley-T2nd)	NIT First Round (0-1)
Missouri State	1997-98	16-16	11-7 (Missouri Valley-T3rd)	
Missouri State	1998-99	22-11	11-7 (Missouri Valley-T2nd)	NCAA Sweet 16 (2-1)
lowa	1999-00	14-16	6-10 (Big Ten-T7th)	
Iowa	2000-01	23-12	7-9 (Big Ten-T6th/Big Ten Trny Champs)	NCAA Second Round (1-1)
lowa	2001-02	19-16	5-11 (Big Ten-T8th)	NIT First Round (0-1)
lowa	2002-03	17-14	7-9 (Big Ten-T8th)	NIT Second Round (2-1)
lowa	2003-04	16-13	9-7 (Big Ten-4th)	NIT First Round (0-1)
lowa	2004-05	21-12	7-9 (Big Ten-7th)	NCAA First Round (0-1)
lowa	2005-06	25-9	11-5 (Big Ten-T2nd/Big Ten Trny Champs)	NCAA First Round (0-1)
lowa	2006-07	17-14	9-7 (Big Ten-4th)	
New Mexico	2007-08	24-9	11-5 (Mountain West-3rd)	NIT First Round (0-1)
New Mexico	2008-09	22-12	12-4 (Mountain West-T1st)	NIT Second Round (1-1)
New Mexico	2009-10	30-5	14-2 (Mountain West-1st)	NCAA Second Round (1-1)
New Mexico	2010-11	22-13	8-8 (Mountain West-5th)	NIT Second Round (1-1)
New Mexico	2011-12	28-7	10-4 (Mountain West-T1st/MW Trny Champs)	NCAA Second Round (1-1)
New Mexico	2012-13	29-6	13-3 (Mountain West-1st/MW Trny Champs)	NCAA First Round (0-1)
UCLA	2013-14	28-9	12-6 (Pac-12-2nd/Pac-12 Trny Champs)	NCAA Sweet 16 (2-1)
UCLA	2014-15	22-14	11-7 (Pac-12-4th)	NCAA Sweet 16 (2-1)
UCLA	2015-16	15-17	6-12 (Pac-12-10th)	
UCLA	2016-17	31-5	15-3 (Pac-12-3rd)	NCAA Sweet 16 (2-1)
UCLA	2017-18	21-12	11-7 (Pac-12-T3rd)	NCAA First Round (0-1)
UCLA	2018	7-6	n/a	
Nevada	2019-20	19-12	12-6 (Mountain West -T2nd)	
Nevada	2020-21	16-10	10-7 (Mountain West - 5th)	
Nevada	2021-22	13-18	6-12 (Mountain West - 8th)	
Nevada	2022-23	16-6	6-3	
Totals (32 years)	1991-Pres.	659-344	295-201	14 NCAA Tournaments (11 at NCAA I level)

WINNINGEST ACTIVE DI COACHES

ACTIVE Rank	DIVISION I COACHES WIN TOTALS Coach	Current School	Overall Record
1	Jim Boeheim	Syracuse	1,010-432
2	Bob Huggins	West Virginia	926-405
3	Cliff Ellis	Coastal Carolina	902-559
4	John Calipari	Kentucky	778-245
5	Bill Self	Kansas	773-230
6	Rick Barnes	Tennessee	767-396
7	Dana Altman	Oregon	720-376
8	Kelvin Sampson	Houston	715-342
9	Jim Larranaga	Miami	710-478
10	Rick Pitino	lona	696-288
11	Tom Izzo	Michigan State	678-272
12	Mark Few	Gonzaga	673-132
13	Greg Kampe	Oakland	663-506
14	Steve Alford	Nevada	659-344
15	Bruce Pearl	Auburn	642-246

WINNINGEST MW COACHES

WINNING Rank	GEST COACHES IN MOUNTAIN Coach	WEST CONFERENCE HISTORY School(s)	MW Record
1	Steve Fisher	San Diego State	386-209
2	*Leon Rice	Boise State	238-137
3	*Steve Alford	Nevada/New Mexico	219-98
4	Lon Kruger	UNLV	161-71
5	Dave Rose	BYU	159-45
6	Steve McClain	Wyoming	139-105
7	*Brian Dutcher	San Diego State	135-44
8	Larry Eustachy	Colorado State	121-74
9	Steve Cleveland	BYU	117-71
10	Rodney Terry	Fresno State	113-88
11	Eric Musselman	Nevada	110-34
12	Dave Pilipovich	Air Force	110-151
13	Dale Layer	Colorado State	103-106
14	Ritchie McKay	Colorado State/New Mexico	100-81
15	Dave Rice	UNLV	98-54
* = ACTIV	/E		

Hunter McIntosh Senior | 6-2 | 180 | G | Snellville, GA.



2022-23 SEASON HIGHS

Points	-
FG Made	-
FG Att.	-
3Pt. FG Made	-
3Pt. FG Att.	-
FT Made	-
FT Att.	-
Rebounds	-
Assists	-
Steals	-
Blocks	-
Minutes	-

CAREER I	HIGHS
Points	30, at UD (1/31/21)
FG Made	9, at UD (1/31/21)
FG Att.	22, vs UD (2/17/22)
3Pt. FG Made	6, 5x, last vs JMU (1/17/22)
3Pt. FG Att.	12, 2x, last at W&M (1/29/22)
FT Made	9, at JMU (03/07/21)
FT Att.	11, at JMU (03/07/21)
Rebounds	9, at JMU (03/07/21)
Assists	10, vs. JMU (01/25/20)
Steals	3, 4x, last at CofC (01/09/22)
Blocks	1, vs Campbell (12/16/20)
Minutes	39. at JMU (12/15/21)

PLAYER NOTES

Transferred from Elon after appearing in and starting 85 games across three seasons for the Phoenix. Holds career averages of 13.2 points, 3.0 rebounds, and 2.8 assists per game on 38 percent shooting behind the arc and 81.4 percent from the freethrow line. In 2021-22, he started all 32 games for Elon, amassing season averages of 13.3 points, 2.8 assists, and 2.6 rebounds. In the 2020-21 season, he earned Second Team All-CAA honors in addition to being named to the CAA All-Tournament Team. He was also named the CAA Rookie of The Year his freshman season.

McIntosh's Career Statistics

				Field G	oals	3-Poi	nt	F-Thro	ws		Rebo	unds							Sco	Scoring	
SEASON	TEAM	GP-GS	MIN/AVG	FG-FGA	FG%	3FG-3FGA	3FG%	FT-FTA	FT%	OFF	DEF	TOT	AVG	PF-FO	Α	то	BLK	STL	PTS	AVG	
2019-20	Elon	34-34	1091/32.1	131-314	.417	80-198	.404	57-75	.760	13	99	112	3.3	92-5	103	62	0	26	399	11.7	
2020-21	Elon	19-19	628/33.1	97-248	.391	52-147	.354	52-58	.897	13	48	61	3.2	43-3	44	40	1	13	298	15.7	
2021-22	Elon	32-32	1057/33.0	145-378	.384	87-231	.377	49-61	.803	7	77	84	2.6	82-2	90	78	0	20	426	13.3	
TOTAL FOR	Nevada	0-0	0/0.0	0-0	.000	0-0	.000	0-0	.000	0	0	0	0.0	0-0	0	0	0	0	0	0.0	

Tyler Powell Sophomore | 6-5 | 220 | G/F | Los Angeles, Calif.



2022-23 SEASON HIGHS

Points	10, vs Pepperdine (12/6/22)
FG Made	4, vs Pepperdine (12/6/22)
FG Att.	4, 2x, last vs Pepperdine (12/6/22)
3Pt. FG Made	2, 3x, last at UNLV (1/28/23)
3Pt. FG Att.	4, vs Boise St. (12/28/22)
FT Made	2, vs Kansas State (11/22/22)
FT Att.	2, 2x, last vs Kansas St. (11/22/22)
Rebounds	6, vs Pepperdine (12/6/22)
Assists	2, vs Norfolk State (12/21/22)
Steals	2, vs Utah Tech (11/7/22)
Blocks	1, vs UT Arlington (11/18/22)
Minutes	21, vs Utah Tech (11/7/22)

CAREER I	HIGHS
Points	10, vs Pepperdine (12/6/22)
FG Made	4, vs Pepperdine (12/6/22)
FG Att.	4, 2x, last vs Pepperdine (12/6/22)
3Pt. FG Made	2, 3x, last at UNLV (1/28/23)
3Pt. FG Att.	4, vs Boise St. (12/28/22)
FT Made	2, vs Kansas State (11/22/22)
FT Att.	2, 2x, last vs Kansas St. (11/22/22)
Rebounds	6, vs Pepperdine (12/6/22)
Assists	2, vs Norfolk State (12/21/22)
Steals	2, vs Utah Tech (11/7/22)
Blocks	1, 2x, last vs UT Arlington (11/18/22)
Minutes	21, vs Utah Tech (11/7/22)

PLAYER NOTES

Transferred to Nevada after playing his freshman season at Seton Hall. Appeared in eight games for the Pirates throughout the 2021-22 season. He scored three points and recorded one steal in his first collegiate appearance. He played a season-high eight minutes in Seton Hall's NCAA Tournament game against TCU, grabbing two rebounds and collecting one block.

#1 POWELL, Tyler

				Tot	al	3-Pointers		Free ti	Rebounds											
Opponent	Date	GS	MIN	FG-FGA	PCT	3FG-3FGA	PCT	FT-FTA	PCT	OFF	DEF	тот	AVG	PF	Α	то в	LK S	STL	PTS	AVG
Utah Tech	11/07/2022		21:13	0-2	.000	0-1	.000	0-0	.000	0	1	1	1.0	1	1	0	0	2	0	0.0
Grand Canyon	11/12/2022		05:51	0-1	.000	0-1	.000	0-0	.000	0	2	2	1.5	0	0	0	0	0	0	0.0
William Jessup	11/15/2022		15:24	1-4	.250	0-1	.000	0-0	.000	1	0	1	1.3	2	1	0	0	0	2	0.7
at UT Arlington	11/18/2022		14:29	1-3	.333	1-2	.500	0-0	.000	1	1	2	1.5	1	1	0	1	0	3	1.3
vs Tulane	11/21/2022		06:05	0-1	.000	0-1	.000	1-2	.500	0	1	1	1.4	1	0	1	0	0	1	1.2
vs Kansas St.	11/22/2022		10:49	2-2	1.000	1-1	1.000	2-2	1.000	2	0	2	1.5	1	0	0	0	0	7	2.2
vs Akron	11/23/2022		08:10	0-1	.000	0-1	.000	0-0	.000	0	0	0	1.3	1	0	0	0	0	0	1.9
Sam Houston	11/28/2022		12:33	0-2	.000	0-1	.000	0-0	.000	0	0	0	1.1	3	0	2	0	0	0	1.6
at LMU (CA)	12/03/2022		08:01	1-2	.500	1-1	1.000	0-0	.000	0	0	0	1.0	1	0	0	0	0	3	1.8
at Pepperdine	12/06/2022		11:54	4-4	1.000	2-2	1.000	0-1	.000	1	5	6	1.5	1	0	0	0	0	10	2.6
at Oregon	12/10/2022		11:43	1-4	.250	1-3	.333	0-0	.000	0	0	0	1.4	1	0	0	0	0	3	2.6
UC San Diego	12/14/2022		18:20	0-2	.000	0-1	.000	0-2	.000	0	1	1	1.3	2	0	1	0	1	0	2.4
Norfolk St.	12/21/2022		11:27	0-2	.000	0-2	.000	0-0	.000	0	1	1	1.3	0	2	1	0	0	0	2.2
Boise St.	12/28/2022		10:23	3-5	.600	2-4	.500	0-0	.000	0	0	0	1.2	1	0	0	0	0	8	2.6
at Air Force	12/31/2022		07:56	0-1	.000	0-1	.000	0-0	.000	0	2	2	1.3	2	1	2	0	0	0	2.5
Colorado St.	01/04/2023		11:11	2-2	1.000	1-1	1.000	0-0	.000	0	3	3	1.4	2	1	0	0	0	5	2.6
at San Jose St.	01/07/2023		06:27	1-5	.200	1-3	.333	0-0	.000	1	1	2	1.4	0	1	0	0	0	3	2.6
at San Diego St.	01/10/2023		07:11	0-0	.000	0-0	.000	0-0	.000	0	2	2	1.4	1	0	0	0	0	0	2.5
Utah St.	01/13/2023		02:41	0-2	.000	0-1	.000	0-0	.000	0	1	1	1.4	1	0	0	0	0	0	2.4
at Boise St.	01/17/2023		06:28	0-0	.000	0-0	.000	0-0	.000	0	1	1	1.4	0	0	1	0	0	0	2.3
New Mexico	01/23/2023		04:00	0-0	.000	0-0	.000	0-0	.000	0	0	0	1.3	1	0	0	0	0	0	2.1
at UNLV	01/28/2023		17:53	2-5	.400	2-3	.667	0-0	.000	0	0	0	1.3	1	0	0	0	1	6	2.3
Totals		0	230:10	18-50	.360	12-31	.387	3-7	.429	6	22	28	1.3	24	8	8	1	4	51	2.3

Player Averages

Games Played	Minutes/ game	Points/ game	FG Pct	3FG Pct	FT Pct	Rebounds/ game	Assists/ game	Turnovers/ game	Assist/Turnover ratio	Steals/ game	Blocks/ game
22	10.5	2.3	36.0	38.7	42.9	1.3	0.4	0.4	1.0	0.2	0.0

Powell's Career Statistics

				Field G	ioals	3-Poi	nt	F-Thr	ows	ı	Rebo	und	5					Sco	oring
SEASON	TEAM	GP-GS	MIN/AVG	FG-FGA	FG%	3FG-3FGA	3FG%	FT-FTA	FT%	OFF	DEF	TOT	AVG	PF-FO	A 1	O BL	K ST	L PTS	AVG
2021-22	SHU	12-0	45/3.8	2-4	.500	2-4	.500	0-0	.000	0	8	8	0.7	3-0	1	1	1 :	L 6	0.5
2022-23	Nevada	22-0	230/10.5	18-50	.360	12-31	.387	3-7	.429	6	22	28	1.3	24-0	8	8	1 4	1 51	2.3
TOTAL FO	R Nevada	22-0	230/10.5	18-50	.360	12-31	.387	3-7	.429	6	22	28	1.3	24-0	8	8	1 4	1 51	2.3
ТОТ	AL	34-0	275/8.1	20-54	.370	14-35	.400	3-7	.429	6	30	36	1.1	27-0	9	9	2 !	5 57	1.7

Jarod Lucas Senior | 6-4 | 195 | G | Hacienda Heights, Calif.



2022-23 SEASON HIGHS

Points	28, vs Air Force (12/31/22)
FG Made	7, 3x, last vs Utah State (1/13/23)
FG Att.	17, vs Utah Tech (11/7/22)
3Pt. FG Made	5, vs William Jessup (11/15/22)
3Pt. FG Att.	13, vs Norfolk State (12/21/22)
FT Made	11, 2x, last vs Air Force (12/31/22)
FT Att.	12, 3x, last vs New Mexico (1/23/22)
Rebounds	6, vs Tulane (11/21/22)
Assists	4, 2x, last vs Utah State (1/13/23)
Steals	2, at UNLV (1/28/23)
Blocks	-
Minutes	39, vs Kansas State (11/22/22)

CAREER HIGHS

Points	28, vs Air Force (12/31/22)
FG Made	9, at USC (01/13/22)
FG Att.	17, vs Utah Tech (11/7/22)
3Pt. FG Made	6, at USC (01/13/22)
3Pt. FG Att.	13, vs Norfolk State (12/21/22)
FT Made	11, 2x, last vs Air Force (12/31/22)
FT Att.	12, 3x, last vs New Mexico (1/23/23)
Rebounds	6, 9x, last vs Tulane (11/21/22)
Assists	4, 4x, last vs Utah State (1/13/23)
Steals	3, 5x, last vs Stanford (02/12/22)
Blocks	1, vs Portland State (12/22/20)
Minutes	43, vs Wash. State (02/28/22)

PLAYER NOTES

Transferred to Nevada this past offseason following three stellar years playing for Oregon State. Appeared in 95 games with 54 starts across three seasons with the Beavers, amassing career averages of 10.3 points, and 1.8 rebounds on 38 percent shooting from three and 88.2 percent from the free-throw line. Averaged a career-high 13.5 points on 41.5 percent shooting from the field and 38.6 percent from three. Was the second leading scorer during Oregon State's run to the Elite Eight in 2020-21.

#2 LUCAS, Jarod

				Tota	ı	3-Point	ers	Free th	rows		Rebo	unds	5							
Opponent	Date	GS	MIN	FG-FGA	PCT	3FG-3FGA	PCT	FT-FTA	PCT	OFF	DEF	тот	AVG	PF	Α	то	BLK	STL	PTS	AVG
Utah Tech	11/07/2022	*	37:09	4-17	.235	2-9	.222	7-7	1.000	0	1	1	1.0	0	3	1	0	0	17	17.0
Grand Canyon	11/12/2022	*	33:00	2-9	.222	1-3	.333	4-4	1.000	0	3	3	2.0	1	1	0	0	0	9	13.0
William Jessup	11/15/2022	*	28:30	6-12	.500	5-10	.500	2-2	1.000	0	2	2	2.0	0	1	1	0	0	19	15.0
at UT Arlington	11/18/2022	*	33:53	7-16	.438	2-7	.286	2-5	.400	0	4	4	2.5	1	2	3	0	0	18	15.8
vs Tulane	11/21/2022	*	36:09	4-13	.308	3-7	.429	11-12	.917	0	6	6	3.2	0	3	0	0	0	22	17.0
vs Kansas St.	11/22/2022	*	38:35	6-12	.500	4-9	.444	4-5	.800	0	2	2	3.0	1	1	1	0	0	20	17.5
vs Akron	11/23/2022	*	32:51	5-15	.333	4-9	.444	2-2	1.000	0	1	1	2.7	1	1	1	0	0	16	17.3
Sam Houston	11/28/2022	*	38:33	4-7	.571	2-3	.667	6-6	1.000	0	2	2	2.6	0	1	0	0	1	16	17.1
at LMU (CA)	12/03/2022	*	34:50	6-12	.500	4-7	.571	2-3	.667	0	2	2	2.6	2	0	1	0	1	18	17.2
at Pepperdine	12/06/2022	*	37:15	5-10	.500	2-6	.333	6-6	1.000	0	2	2	2.5	1	0	0	0	1	18	17.3
at Oregon	12/10/2022	*	36:17	5-13	.385	3-8	.375	3-3	1.000	0	1	1	2.4	1	1	0	0	0	16	17.2
UC San Diego	12/14/2022	*	37:30	4-11	.364	1-7	.143	4-5	.800	1	2	3	2.4	2	1	0	0	0	13	16.8
Norfolk St.	12/21/2022	*	33:07	5-14	.357	4-13	.308	3-4	.750	0	0	0	2.2	1	1	1	0	1	17	16.8
Boise St.	12/28/2022	*	34:43	3-13	.231	3-6	.500	5-6	.833	1	3	4	2.4	3	2	5	0	0	14	16.6
at Air Force	12/31/2022	*	34:48	7-10	.700	3-5	.600	11-12	.917	1	2	3	2.4	2	2	1	0	0	28	17.4
Colorado St.	01/04/2023	*	34:17	5-11	.455	2-7	.286	4-5	.800	0	1	1	2.3	0	4	1	0	0	16	17.3
at San Jose St.	01/07/2023	*	26:48	4-13	.308	2-7	.286	2-3	.667	0	3	3	2.4	2	0	0	0	1	12	17.0
at San Diego St.	01/10/2023	*	33:06	3-10	.300	1-4	.250	4-6	.667	0	1	1	2.3	2	0	1	0	0	11	16.7
Utah St.	01/13/2023	*	38:30	7-14	.500	3-6	.500	4-5	.800	1	1	2	2.3	1	4	0	0	0	21	16.9
at Boise St.	01/17/2023	*	31:55	5-12	.417	3-8	.375	2-3	.667	1	2	3	2.3	3	0	2	0	0	15	16.8
New Mexico	01/23/2023		38:25	5-16	.313	3-9	.333	9-12	.750		2	2	2.3	1	2	-		0	22	17.0
at UNLV	01/28/2023	*	33:13	4-10	.400	2-3	.667	5-5	1.000	0	2	2	2.3	2	1	6	0	2	15	17.0
Totals		22	763:23	106-270	.393	59-153	.386	102-121	.843	5	45	50	2.3	27	31	25	0	7	373	17.0

Player Averages

Games Played	Minutes/ game	Points/ game	FG Pct	3FG Pct	FT Pct	Rebounds/ game	Assists/ game	Turnovers/ game	Assist/Turnover ratio	Steals/ game	Blocks/ game
22	34.7	17.0	39.3	38.6	84.3	2.3	1.4	1.1	1.2	0.3	0.0

Lucas' Career Statistics

	<u>-</u>			Field Go	als	3-Poir	nt	F-Thro	ws		Rebo	unds							Sco	ring
SEASON	TEAM	GP-GS	MIN/AVG	FG-FGA	FG%	3FG-3FGA	3FG%	FT-FTA	FT%	OFF	DEF	TOT	AVG	PF-FO	Α	то	BLK	STL	PTS	AVG
2019-20	OSU	31-0	411/13.2	34-97	.351	27-79	.342	47-54	.870	11	17	28	0.9	23-0	12	12	0	9	142	4.6
2020-21	OSU	33-23	965/29.2	120-316	.380	77-198	.389	103-115	.896	11	64	75	2.3	39-0	38	28	1	22	420	12.7
2021-22	OSU	31-31	1047/33.8	136-328	.415	73-189	.386	74-85	.871	18	53	71	2.3	43-0	37	35	0	25	419	13.5
2022-23	Nevada	22-22	763/34.7	106-270	.393	59-153	.386	102-121	.843	5	45	50	2.3	27-0	31	25	0	7	373	17.0
TOTAL FO	R Nevada	22-22	763/34.7	106-270	.393	59-153	.386	102-121	.843	5	45	50	2.3	27-0	31	25	0	7	373	17.0
TOT	ΓAL	117-76	3186/27.2	396-1011	.392	236-619	.381	326-375	.869	45	179	224	1.9	132-0	118	100	1	63	1354	11.6

Trey Pettigrew Freshman | 6-3 | 175 | G | Chicago, Ill.



2022-23 SEASON HIGHS

Points	12, vs William Jessup (11/15/22)
FG Made	3, 3x, last at SDSU (1/10/23)
FG Att.	8, vs William Jessup (11/15/22)
3Pt. FG Made	2, 2x last vs Norfolk State (12/21/22)
3Pt. FG Att.	5, vs William Jessup (11/15/22)
FT Made	4, vs William Jessup (11/15/22)
FT Att.	4, vs William Jessup (11/15/22)
Rebounds	5, at Pepperdine (12/6/22)
Assists	2, 2x, last vs Norfolk State (12/21/22)
Steals	1, 4x, last at SDSU (1/10/23)
Blocks	2, vs Akron (11/23/22)
Minutes	23, vs William Jessup (11/15/22)

CAREER HIGHS

Points	12, vs William Jessup (11/15/22)
FG Made	3, 3x, last at SDSU (1/10/23)
FG Att.	2, vs William Jessup (11/15/22)
3Pt. FG Made	2, 2x last vs Norfolk State (12/21/22)
3Pt. FG Att.	5, vs William Jessup (11/15/22)
FT Made	4, vs William Jessup (11/15/22)
FT Att.	4, vs William Jessup (11/15/22)
Rebounds	5, vs Pepperdine (12/6/22)
Assists	2, 2x, last vs Norfolk State (12/21/22)
Steals	1, 4x, last at SDSU (1/10/23)
Blocks	2, vs Akron (11/23/22)
Minutes	23, vs William Jessup (11/15/22)

PLAYER NOTES

Rated a three-star recruit and within the top-150 players in the nation by both 247 sports and Rivals coming out of Kenwood Academy in Chicago. Was also ranked among the top-five prospects in the state of Illinois for the class of 2022. Averaged 20.5 points, 5.4 assists, 3.3 rebounds, and 2.0 steals per game his senior year, helping lead Kenwood Academy to a 25-9 overall record.

#3 PETTIGREW, Trey

				Tot	al	3-Point	ers	Free th	irows	1	Rebo	unds	6							
Opponent	Date	GS	MIN	FG-FGA	PCT	3FG-3FGA	PCT	FT-FTA	PCT	OFF	DEF	тот	AVG	PF	Α	то	BLK S	TL	PTS	AVG
Grand Canyon	11/12/2022		09:01	2-4	.500	1-2	.500	0-0	.000	0	2	2	2.0	1	0	0	1	1	5	5.0
William Jessup	11/15/2022		22:32	3-8	.375	2-5	.400	4-4	1.000	1	3	4	3.0	3	2	1	0	0	12	8.5
at UT Arlington	11/18/2022		13:29	1-3	.333	0-1	.000	0-1	.000	0	2	2	2.7	3	0	2	0	0	2	6.3
vs Tulane	11/21/2022		18:22	1-4	.250	1-4	.250	3-4	.750	1	1	2	2.5	1	0	0	1	1	6	6.3
vs Kansas St.	11/22/2022		17:41	0-5	.000	0-2	.000	0-0	.000	0	2	2	2.4	4	1	0	0	0	0	5.0
vs Akron	11/23/2022		10:30	1-4	.250	0-0	.000	0-0	.000	1	1	2	2.3	1	0	1	2	0	2	4.5
Sam Houston	11/28/2022		15:60	0-2	.000	0-2	.000	0-0	.000	0	1	1	2.1	3	1	3	1	0	0	3.9
at LMU (CA)	12/03/2022		09:43	2-3	.667	0-0	.000	0-0	.000	0	0	0	1.9	1	1	0	0	0	4	3.9
at Pepperdine	12/06/2022		14:42	3-5	.600	0-1	.000	1-1	1.000	0	5	5	2.2	3	0	0	0	0	7	4.2
at Oregon	12/10/2022		09:21	1-6	.167	1-3	.333	0-0	.000	1	1	2	2.2	1	0	0	0	0	3	4.1
UC San Diego	12/14/2022		05:25	0-1	.000	0-0	.000	0-0	.000	0	0	0	2.0	1	0	0	0	0	0	3.7
Norfolk St.	12/21/2022		19:36	2-4	.500	2-4	.500	0-0	.000	0	1	1	1.9	2	2	1	0	0	6	3.9
Boise St.	12/28/2022		04:20	0-1	.000	0-0	.000	1-2	.500	0	3	3	2.0	0	0	0	0	0	1	3.7
at Air Force	12/31/2022		12:58	0-3	.000	0-1	.000	2-2	1.000	0	0	0	1.9	1	0	0	0	0	2	3.6
Colorado St.	01/04/2023		07:00	0-1	.000	0-1	.000	0-0	.000	0	2	2	1.9	1	0	2	0	0	0	3.3
at San Jose St.	01/07/2023		15:11	2-3	.667	0-1	.000	1-1	1.000	0	0	0	1.8	0	0	0	0	1	5	3.4
at San Diego St.	01/10/2023		13:28	3-3	1.000	0-0	.000	1-2	.500	0	3	3	1.8	2	1	0	0	1	7	3.6
Utah St.	01/13/2023		22:03	0-2	.000	0-1	.000	0-0	.000	1	3	4	1.9	1	1	0	1	0	0	3.4
at Boise St.	01/17/2023		11:51	1-6	.167	1-3	.333	0-0	.000	0	1	1	1.9	3	0	1	0	0	3	3.4
New Mexico	01/23/2023		11:12	2-6	.333	0-2	.000	0-0	.000	1	1	2	1.9	0	0	0	0	0	4	3.5
at UNLV	01/28/2023		10:27	1-2	.500	0-0	.000	0-0	.000	0	1	1	1.9	1	0	1	0	0	2	3.4
Totals		0	274:51	25-76	.329	8-33	.242	13-17	.765	6	33	39	1.9	33	9	12	6	4	71	3.4

Player Averages

i luyel r	verages										
Games Played	Minutes/ game	Points/ game	FG Pct	3FG Pct	FT Pct	Rebounds/ game	Assists/ game	Turnovers/ game	Assist/Turnover ratio	Steals/ game	Blocks/ game
21	13.1	3.4	32.9	24.2	76.5	1.9	0.4	0.6	0.8	0.2	0.3

Pettigrew's Career Statistics

			Field G	ioals	3-Poir	nt	F-Thr	ows	F	Rebo	und	5						Sco	ring
SEASON TEAM	GP-GS	MIN/AVG	FG-FGA	FG%	3FG-3FGA	3FG%	FT-FTA	FT%	OFF	DEF	тот	AVG	PF-FO	Α	то	BLK	STL	PTS	AVG
2022-23 Nevada	21-0	275/13.1	25-76	.329	8-33	.242	13-17	.765	6	33	39	1.9	33-0	9	12	6	4	71	3.4
TOTAL	21-0	275/13.1	25-76	.329	8-33	.242	13-17	.765	6	33	39	1.9	33-0	9	12	6	4	71	3.4

F

Darrion Williams Freshman | 6-6 | 210 | F | Sacramento, Calif.



2022-23 SEASON HIGHS

Points	15, vs Utah Tech (11/7/22)
FG Made	5, 2x, last vs New Mexico (1/23/23)
FG Att.	14, vs New Mexico (1/23/23)
3Pt. FG Made	3, 2x, last vs UNLV (1/28/23)
3Pt. FG Att.	6, vs New Mexico (1/23/23)
FT Made	3, vs Akron (11/23/22)
FT Att.	3, 2x, last vs Akron (11/23/22)
Rebounds	13, vs New Mexico (1/23/23)
Assists	5, vs Sam Houston (11/28/22)
Steals	4, at SDSU (1/10/23)
Blocks	2, 2x, last vs Utah State (1/13/23)
Minutes	42, vs New Mexico (1/23/23)

CAREER I	HIGHS
Points	15, vs Utah Tech (11/7/22)
FG Made	5, 2x, last vs New Mexico (1/23/23)
FG Att.	14, vs New Mexico (1/23/23)
3Pt. FG Made	3, 2x, last vs UNLV (1/28/23)
3Pt. FG Att.	6, vs New Mexico (1/23/23)
FT Made	3, vs Akron (11/23/22)
FT Att.	3, 2x, last vs Akron (11/23/22)
Rebounds	13, vs New Mexico (1/23/23)
Assists	5, vs Sam Houston (11/28/22)
Steals	4, at SDSU (1/10/23)
Blocks	2, 2x, last vs Utah State (1/13/23)
Minutes	42, vs New Mexico (1/23/23)

PLAYER NOTES

Athletic forward who can play 1-4, and was rated as a four-star recruit acccording to ESPN, coming out of powerhouse Bishop Gorman High School in Las Vegas. Was named the 2022 Nevada Gatorade Player of the Year and the Southern 5A Co-Player of the Year after averaging 15.2 points, 10.1 rebounds, and 4.0 steals per game, helping lead Bishop Gorman to a 30-1 overall record and the NIAA 5A Championship Game.

#5 WILLIAMS, Darrion

				Tot	al	3-Point	ers	Free t	hrows		Rebo	unds								
Opponent	Date	GS	MIN	FG-FGA	PCT	3FG-3FGA	PCT	FT-FTA	PCT	OFF	DEF	TOT	AVG	PF	Α	то	BLK S	STL	PTS	AVG
Utah Tech	11/07/2022		19:18	5-7	.714	3-4	.750	2-2	1.000	2	7	9	9.0	2	3	0	1	1	15	15.0
Grand Canyon	11/12/2022		18:04	2-4	.500	0-1	.000	2-3	.667	0	5	5	7.0	1	0	0	1	1	6	10.5
William Jessup	11/15/2022		21:58	3-5	.600	1-1	1.000	0-0	.000	1	10	11	8.3	2	3	0	0	2	7	9.3
at UT Arlington	11/18/2022	*	23:41	3-6	.500	0-2	.000	1-1	1.000	1	7	8	8.3	4	0	2	0	3	7	8.8
vs Tulane	11/21/2022	*	24:35	3-4	.750	1-2	.500	0-0	.000	1	5	6	7.8	4	3	2	2	0	7	8.4
vs Kansas St.	11/22/2022	*	26:55	3-4	.750	2-3	.667	2-2	1.000	1	1	2	6.8	5	1	0	0	2	10	8.7
vs Akron	11/23/2022	*	36:58	1-6	.167	1-3	.333	3-3	1.000	3	7	10	7.3	2	4	0	0	2	6	8.3
Sam Houston	11/28/2022	*	34:16	3-8	.375	2-5	.400	1-2	.500	3	7	10	7.6	1	5	1	0	2	9	8.4
at LMU (CA)	12/03/2022	*	33:10	2-8	.250	1-4	.250	0-0	.000	2	5	7	7.6	1	4	1	0	1	5	8.0
at Pepperdine	12/06/2022	*	28:52	1-8	.125	0-2	.000	0-0	.000	1	1	2	7.0	3	2	1	1	3	2	7.4
at Oregon	12/10/2022	*	30:12	3-11	.273	0-5	.000	0-0	.000	0	6	6	6.9	2	5	0	0	1	6	7.3
UC San Diego	12/14/2022	*	33:37	0-5	.000	0-2	.000	2-2	1.000	0	10	10	7.2	0	3	2	0	1	2	6.8
Norfolk St.	12/21/2022	*	30:40	3-8	.375	1-5	.200	0-1	.000	3	8	11	7.5	3	2	0	0	1	7	6.8
Boise St.	12/28/2022	*	29:52	1-4	.250	1-4	.250	0-0	.000	1	3	4	7.2	4	1	3	0	1	3	6.6
at Air Force	12/31/2022	*	28:04	3-6	.500	0-1	.000	0-0	.000	1	5	6	7.1	4	3	0	0	1	6	6.5
Colorado St.	01/04/2023	*	32:22	3-7	.429	1-3	.333	3-3	1.000	2	5	7	7.1	3	2	2	1	2	10	6.8
at San Jose St.	01/07/2023	*	30:48	3-8	.375	2-5	.400	1-2	.500	2	8	10	7.3	2	4	2	0	2	9	6.9
at San Diego St.	01/10/2023	*	32:04	4-8	.500	2-5	.400	0-0	.000	2	4	6	7.2	3	1	2	0	4	10	7.1
Utah St.	01/13/2023	*	32:24	2-2	1.000	0-0	.000	0-0	.000	1	4	5	7.1	3	4	0	2	0	4	6.9
at Boise St.	01/17/2023	*	28:16	1-3	.333	0-2	.000	0-0	.000	2	8	10	7.3	3	2	1	0	1	2	6.7
New Mexico	01/23/2023	*	41:50	5-14	.357	1-6	.167	2-2	1.000	4	9	13	7.5	5	3	2	0	3	13	7.0
at UNLV	01/28/2023	*	27:11	4-9	.444	3-7	.429	2-3	.667	0	4	4	7.4	4	1	0	0	0	13	7.2
Totals		19	645:07	58-145	.400	22-72	.306	21-26	.808	33	129	162	7.4	61	56	21	8	34	159	7.2

Player Averages

Games Played	Minutes/ game	Points/ game	FG Pct	3FG Pct	FT Pct	Rebounds/ game	Assists/ game	Turnovers/ game	Assist/Turnover ratio	Steals/ game	Blocks/ game
22	29.3	7.2	40.0	30.6	80.8	7.4	2.5	1.0	2.7	1.5	0.4

Williams' Career Statistics

			Field G	ioals	3-Poi	nt	F-Thr	ows		Rebo	unds	5						Sco	ring
SEASON TEAM	GP-GS	MIN/AVG	FG-FGA	FG%	3FG-3FGA	3FG%	FT-FTA	FT%	OFF	DEF	TOT	AVG	PF-FO	Α	то	BLK	STL	PTS	AVG
2022-23 Nevada	22-19	645/29.3	58-145	.400	22-72	.306	21-26	.808	33	129	162	7.4	61-2	56	21	8	34	159	7.2
TOTAL	22-19	645/29.3	58-145	.400	22-72	.306	21-26	.808	33	129	162	7.4	61-2	56	21	8	34	159	7.2

Snookey Wigington Freshman | 5-8 | 140 | G | Los Angeles, Calif.



2022-23 SEASON HIGHS

Points	2, vs Norfolk State (12/21/22)
FG Made	-
FG Att.	-
3Pt. FG Made	-
3Pt. FG Att.	-
FT Made	2, vs Norfolk State (12/21/22)
FT Att.	2, vs Norfolk State (12/21/22)
Rebounds	1, vs San Jose State (1/7/23)
Assists	1, at San Jose State (1/7/23)
Steals	-
Blocks	-
Minutes	2, 2x, last at San Jose St. (1/7/23)

CAREER HIGHS

Points	2, vs Norfolk State (12/21/22)
FG Made	-
FG Att.	-
3Pt. FG Made	-
3Pt. FG Att.	-
FT Made	2, vs Norfolk State (12/21/22)
FT Att.	2, vs Norfolk State (12/21/22)
Rebounds	1, at San Jose State (1/7/23)
Assists	-
Steals	-
Blocks	-
Minutes	2, 2x, last at San Jose St. (1/7/23)

PLAYER NOTES

Played high school basketball for Ribet Academy where he won a state championship in his junior season, and helped lead Ribet to a 30-3 record and No. 6 national ranking in his senior season.

#10 WIGINGTON, Snookey

				Tota	al	3-Point	ers	Free t	hrows	1	Rebo	unds	5							
Opponent	Date	GS	MIN	FG-FGA	PCT	3FG-3FGA	PCT	FT-FTA	PCT	OFF	DEF	тот	AVG	PF	Α	то	BLK	STL	PTS	AVG
Norfolk St.	12/21/2022		01:36	0-0	.000	0-0	.000	2-2	1.000	0	0	0	0.0	1	0	0	0	0	2	2.0
at San Jose St.	01/07/2023		01:59	0-0	.000	0-0	.000	0-0	.000	0	1	1	0.5	1	0	0	0	0	0	1.0
Totals		0	03:35	0-0	.000	0-0	.000	2-2	1.000	0	1	1	0.5	2	0	0	0	0	2	1.0

Player Averages

. luye. F	ive.uges										
Games Played	Minutes/ game	Points/ game	FG Pct	3FG Pct	FT Pct	Rebounds/ game	Assists/ game	Turnovers/ game	Assist/Turnover ratio	Steals/ game	Blocks/ game
2	1.8	1.0	0.0	0.0	100.0	0.5	0.0	0.0	0.0	0.0	0.0

Wigington's Career Statistics

				Field C	oals	3-Poir	nt	F-Thr	ows	R	Rebo	unds	5					Scori	ng
SEASON	TEAM	GP-GS	MIN/AVG	FG-FGA	FG%	3FG-3FGA	3FG%	FT-FTA	FT%	OFF	DEF	TOT	AVG	PF-FO	Α	то	BLK STL	PTS A	VG
2022-23	Nevada	2-0	4/1.8	0-0	.000	0-0	.000	2-2	1.000	0	1	1	0.5	2-0	0	0	0 0	2 1	1.0
TOT	AL	2-0	4/1.8	0-0	.000	0-0	.000	2-2	1.000	0	1	1	0.5	2-0	0	0	0 0	2 1	0

П

Nick Davidson R-Freshman | 6-9 | 215 | F | Mission Viejo, Calif.



2022-23 SEASON HIGHS

Points	18, vs William Jessup (11/15/22)
FG Made	6, at San José State (1/7/23)
FG Att.	12, at San José State (1/7/23)
3Pt. FG Made	3, vs Sam Houston St. (11/28/22)
3Pt. FG Att.	4, vs Sam Houston St. (11/28/22)
FT Made	8, vs William Jessup (11/15/22)
FT Att.	9, vs William Jessup (11/15/22)
Rebounds	9, at San José State (1/7/23)
Assists	3, at Oregon (12/10/22)
Steals	2, at Pepperdine (12/6/22)
Blocks	2, 2x, last at LMU (12/3/22)
Minutes	27, vs San José State (1/7/23)

HIGHS
18, vs William Jessup (11/15/22)
6, at San José State (1/7/23)
12, at San José State (1/7/23)
3, vs Sam Houston St. (11/28/22)
4, vs Sam Houston St. (11/28/22)
8, vs William Jessup (11/15/22)
9, vs William Jessup (11/15/22)
9, at San José State (1/7/23)
3, at Oregon (12/10/22)
2, at Pepperdine (12/6/22)
2, 2x, last at LMU (12/3/22)

Minutes

27, at San José State (1/7/23)

PLAYER NOTES

Redshirted his first year with the program. Prepped at powerhouse Mater Dei High School in Southern California ... Named to All-CIF Southern Section Open Division Team as a senior ... Averaged 16.3 points and 7.3 rebounds a game, while hitting 33 3-pointers ... Has direct ties to the Wolf Pack, as his father, Kirk, was a center for the Wolf Pack basketball team and his mother, Kelly (Martin), played volleyball at Nevada.

#11 DAVIDSON, Nick

				100	aı	3-Point	ers	Free ti	ırows		Kebo	unas	5							
Opponent	Date	GS	MIN	FG-FGA	PCT	3FG-3FGA	PCT	FT-FTA	PCT	OFF	DEF	тот	AVG	PF	Α	то	BLK	STL	PTS	AVG
Utah Tech	11/07/2022		17:43	4-6	.667	1-3	.333	2-3	.667	2	2	4	4.0	2	0	0	0	0	11	11.0
Grand Canyon	11/12/2022		16:42	0-2	.000	0-1	.000	2-2	1.000	1	4	5	4.5	1	0	1	1	0	2	6.5
William Jessup	11/15/2022		18:30	4-5	.800	2-2	1.000	8-9	.889	2	2	4	4.3	2	0	1	0	0	18	10.3
at UT Arlington	11/18/2022		21:15	0-6	.000	0-3	.000	0-0	.000	1	5	6	4.8	3	0	2	0	0	0	7.8
vs Tulane	11/21/2022		20:34	2-2	1.000	1-1	1.000	2-4	.500	1	3	4	4.6	3	0	2	0	1	7	7.6
vs Kansas St.	11/22/2022		14:09	1-2	.500	0-0	.000	2-3	.667	1	2	3	4.3	4	0	2	2	0	4	7.0
vs Akron	11/23/2022		16:29	1-5	.200	1-3	.333	0-0	.000	0	2	2	4.0	3	0	2	0	0	3	6.4
Sam Houston	11/28/2022		24:27	4-6	.667	3-4	.750	2-2	1.000	1	5	6	4.3	4	0	0	0	0	13	7.3
at LMU (CA)	12/03/2022		21:18	2-3	.667	1-2	.500	6-6	1.000	0	3	3	4.1	2	0	2	2	1	11	7.7
at Pepperdine	12/06/2022		25:36	4-8	.500	1-4	.250	0-0	.000	4	4	8	4.5	3	0	1	1	2	9	7.8
at Oregon	12/10/2022		19:09	2-5	.400	1-3	.333	0-0	.000	0	4	4	4.5	3	3	0	0	1	5	7.5
UC San Diego	12/14/2022		10:35	1-4	.250	1-2	.500	1-4	.250	3	0	3	4.3	5	0	2	0	1	4	7.3
Norfolk St.	12/21/2022		12:04	2-4	.500	0-1	.000	5-7	.714	1	1	2	4.2	1	0	2	0	1	9	7.4
Boise St.	12/28/2022		20:27	3-4	.750	2-2	1.000	0-0	.000	0	1	1	3.9	2	0	1	0	0	8	7.4
at Air Force	12/31/2022		14:24	2-3	.667	1-2	.500	1-1	1.000	0	3	3	3.9	2	0	1	1	0	6	7.3
Colorado St.	01/04/2023		16:30	3-5	.600	0-2	.000	6-7	.857	2	1	3	3.8	2	1	1	0	1	12	7.6
at San Jose St.	01/07/2023		27:09	6-12	.500	2-5	.400	1-1	1.000	7	2	9	4.1	3	0	1	0	1	15	8.1
at San Diego St.	01/10/2023		19:49	5-10	.500	1-5	.200	6-6	1.000	4	3	7	4.3	4	0	0	0	1	17	8.6
Utah St.	01/13/2023		17:09	3-5	.600	2-2	1.000	0-0	.000	2	2	4	4.3	2	1	0	0	0	8	8.5
at Boise St.	01/17/2023		21:11	3-4	.750	0-0	.000	2-3	.667	2	1	3	4.2	2	2	0	1	1	8	8.5
New Mexico	01/23/2023		16:46	1-4	.250	0-2	.000	0-0	.000	0	2	2	4.1	2	1	0	1	0	2	8.2
at UNLV	01/28/2023		16:13	1-4	.250	0-1	.000	5-5	1.000	1	4	5	4.1	3	0	0	0	0	7	8.1
Totals		0	408:09	54-109	.495	20-50	.400	51-63	.810	35	56	91	4.1	58	8	21	9	11	179	8.1

Player Averages

Games Played	Minutes/ game	Points/ game	FG Pct	3FG Pct	FT Pct	Rebounds/ game	Assists/ game	Turnovers/ game	Assist/Turnover ratio	Steals/ game	Blocks/ game
22	18.6	8.1	49.5	40.0	81.0	4.1	0.4	1.0	0.4	0.5	0.4

Davidson's Career Statistics

			Field G	oals	3-Poir	nt	F-Thr	ows	F	Rebo	unds							Sco	ring
SEASON TEAM	GP-GS	MIN/AVG	FG-FGA	FG%	3FG-3FGA	3FG%	FT-FTA	FT%	OFF	DEF	TOT	AVG	PF-FO	Α	то	BLK	STL	PTS	AVG
2022-23 Nevada	22-0	408/18.6	54-109	.495	20-50	.400	51-63	.810	35	56	91	4.1	58-1	8	21	9	11	179	8.1
TOTAL	22-0	408/18.6	54-109	.495	20-50	.400	51-63	.810	35	56	91	4.1	58-1	8	21	9	11	179	8.1

KENAN BLACKSHEAR Senior | 6-6 | 215 | G | Orlando, Fla.



2022-23 SEASON HIGHS

Points	28, vs Utah State (1/13/23)
FG Made	9, vs Utah State (1/13/23)
FG Att.	16, vs Grand Canyon (11/12/22)
3Pt. FG Made	2, at Pepperdine (12/6/22)
3Pt. FG Att.	5, vs Grand Canyon (11/12/22)
FT Made	10, 2x, last vs Utah State (1/13/23)
FT Att.	11, last vs Utah State (1/13/23)
Rebounds	10, 2x, last vs Tulane (11/21/22)
Assists	10, 2x, last vs Kansas St. (11/22/22)
Steals	5, 2x, last vs New Mexico (1/23/23)
Blocks	1, 2x, last vs Sam Houston (11/28/22)
Minutes	43, vs Kansas St. (11/22/22)

CAREER I	HIGHS
Points	28, vs Utah State (1/13/23)
FG Made	9, vs Utah State (1/13/23)
FG Att.	16, vs Grand Canyon (11/12/22)
3Pt. FG Made	3, 3x, last vs Wyoming (01/17/22)
3Pt. FG Att.	8, vs Wyoming (01/17/22)
FT Made	10, 2x, last vs Utah State (1/13/23)
FT Att.	11, last vs Utah State (1/13/23)
Rebounds	11, vs Minn. Duluth (12/15/21)
Assists	10, 2x, last vs Kansas St. (11/22/22)
Steals	5, 2x, last vs New Mexico (1/23/23)
Blocks	2, vs Utah St. (01/29/22)
Minutes	43, vs Kansas St. (11/22/22)

PLAYER NOTES

Versatile guard who is an exceptional on ball defender. Played in all 31 games, making 24 starts last season. Posted averages of 8.1 points, 4.5 rebounds, and 3.46 assists over 28.5 minutes per contest. Shot 40.1 percent from the field, 34.1 percent from three, and 75 percent from the free-throw line throughout the season. Scored a season-high 17 points at UNLV on 5-11 shooting and 5-5 from the free-throw line. Pulled down a career-high 11 rebounds in Nevada's win over Minnesota Duluth. Played the first two seasons of his career at FAU, appearing in 51 games, and posting averages of 5.9 points, 3.5 rebounds, and 1.2 assists.

#13 BLACKSHEAR, Kenan

				lota	ı	3-Pointe	ers	Free tr	irows		Repo	una	5							
Opponent	Date	GS	MIN	FG-FGA	PCT	3FG-3FGA	PCT	FT-FTA	PCT	OFF	DEF	тот	AVG	PF	Α	то	BLK	STL	PTS	AVG
Utah Tech	11/07/2022	*	29:26	3-6	.500	0-1	.000	3-4	.750	0	4	4	4.0	3	7	3	0	4	9	9.0
Grand Canyon	11/12/2022	*	36:44	8-16	.500	1-5	.200	3-4	.750	0	6	6	5.0	2	5	1	0	1	20	14.5
William Jessup	11/15/2022	*	28:50	3-6	.500	1-2	.500	5-6	.833	1	9	10	6.7	1	10	2	0	2	12	13.7
at UT Arlington	11/18/2022	*	23:04	2-3	.667	0-1	.000	3-4	.750	1	6	7	6.8	5	4	3	0	1	7	12.0
vs Tulane	11/21/2022	*	37:51	2-7	.286	0-2	.000	7-8	.875	2	8	10	7.4	4	5	8	0	0	11	11.8
vs Kansas St.	11/22/2022	*	42:42	4-9	.444	0-2	.000	9-10	.900	1	3	4	6.8	5	10	4	1	2	17	12.7
vs Akron	11/23/2022	*	31:08	3-7	.429	1-2	.500	3-4	.750	0	5	5	6.6	2	4	2	0	0	10	12.3
Sam Houston	11/28/2022	*	21:21	4-10	.400	1-2	.500	7-11	.636	2	1	3	6.1	4	4	1	1	0	16	12.8
at LMU (CA)	12/03/2022	*	32:20	2-12	.167	0-2	.000	1-2	.500	0	4	4	5.9	2	3	4	0	0	5	11.9
at Pepperdine	12/06/2022	*	33:52	7-15	.467	2-4	.500	6-7	.857	0	3	3	5.6	3	4	4	0	0	22	12.9
at Oregon	12/10/2022	*	36:29	5-14	.357	0-1	.000	10-10	1.000	0	5	5	5.5	4	2	5	0	3	20	13.5
UC San Diego	12/14/2022	*	34:13	7-9	.778	1-2	.500	4-6	.667	0	5	5	5.5	2	4	3	2	2	19	14.0
Norfolk St.	12/21/2022	*	32:22	5-9	.556	0-2	.000	2-2	1.000	0	3	3	5.3	3	4	1	0	0	12	13.8
Boise St.	12/28/2022	*	27:21	7-12	.583	0-1	.000	6-7	.857	0	2	2	5.1	4	5	0	0	2	20	14.3
at Air Force	12/31/2022	*	34:25	3-10	.300	1-2	.500	7-9	.778	0	4	4	5.0	3	4	4	0	2	14	14.3
Colorado St.	01/04/2023	*	26:56	6-10	.600	1-3	.333	2-2	1.000	2	0	2	4.8	3	3	6	0	2	15	14.3
at San Jose St.	01/07/2023	*	29:46	5-11	.455	1-2	.500	0-1	.000	0	5	5	4.8	1	3	3	0	3	11	14.1
at San Diego St.	01/10/2023	*	35:45	6-18	.333	0-6	.000	0-0	.000	0	5	5	4.8	2	5	4	1	1	12	14.0
Utah St.	01/13/2023	*	32:24	9-15	.600	0-0	.000	10-11	.909	0	2	2	4.7	3	5	3	0	5	28	14.7
at Boise St.	01/17/2023	*	32:47	5-12	.417	1-2	.500	1-2	.500	0	2	2	4.6	2	1	7	0	2	12	14.6
New Mexico	01/23/2023	*	39:27	8-13	.615	0-1	.000	4-5	.800	0	1	1	4.4	5	4	2	0	5	20	14.9
at UNLV	01/28/2023	*	36:23	6-17	.353	0-3	.000	2-2	1.000	1	4	5	4.4	4	6	6	0	2	14	14.8
Totals		22	715:35	110-241	.456	11-48	.229	95-117	.812	10	87	97	4.4	67	102	76	5	39	326	14.8

Player Averages

Games Played	Minutes/ game	Points/ game	FG Pct	3FG Pct	FT Pct	Rebounds/ game	Assists/ game	Turnovers/ game	Assist/Turnover ratio	Steals/ game	Blocks/ game
22	32.5	14.8	45.6	22.9	81.2	4.4	4.6	3.5	1.3	1.8	0.2

Blackshear's Career Statistics

				Field G	oals	3-Point		F-Throws		Rebounds									Sco	ring
SEASON	TEAM	GP-GS	MIN/AVG	FG-FGA	FG%	3FG-3FGA	3FG%	FT-FTA	FT%	OFF	DEF	TOT	AVG	PF-FO	Α	то	BLK	STL	PTS	AVG
2019-20	FAU	31-10	495/16.0	31-92	.337	3-24	.125	37-56	.661	29	60	89	2.9	46-0	27	33	2	14	102	3.3
2020-21	FAU	23-21	548/23.8	69-150	.460	20-63	.317	59-79	.747	30	69	99	4.3	63-1	40	45	2	34	217	9.4
2021-22	Nevada	31-24	884/28.5	83-207	.401	28-82	.341	56-75	.747	17	123	140	4.5	89-2	83	58	11	39	250	8.1
2022-23	Nevada	22-22	716/32.5	110-241	.456	11-48	.229	95-117	.812	10	87	97	4.4	67-3	102	76	5	39	326	14.8
TOTAL FO	R Nevada	53-46	1599/30.2	193-448	.431	39-130	.300	151-192	.786	27	210	237	4.5	156-5	185	134	16	78	576	10.9
TO	ΓAL	107-77	2643/24.7	293-690	.425	62-217	.286	247-327	.755	86	339	425	4.0	265-6	252	212	20	126	895	8.4

Tré Coleman Junior | 6-7 | 185 | F | Jeffersonville, Ind.



2022-23 SEASON HIGHS

Points	13, vs Tulane (11/21/22)
FG Made	4, 2x, last vs UCSD (12/14/22)
FG Att.	7, 2x, last vs UCSD (12/14/22)
3Pt. FG Made	4, vs Tulane (11/21/22)
3Pt. FG Att.	5, vs Tulane (11/21/22)
FT Made	4, 2x last vs Pepperdine (12/6/22)
FT Att.	6, vs Pepperdine (12/6/22)
Rebounds	7, vs Boise St. (12/28/22)
Assists	9, vs New Mexico (1/23/23)
Steals	3, 2x, last vs New Mexico (1/23/23)
Blocks	3, 2x last vs New Mexico (1/23/23)
Minutes	42, vs New Mexico (1/23/23)

CAREER I	HIGHS
Points	14, at SJSU (02/17/22)
FG Made	5, 3x, last at UNLV (02/01/22)
FG Att.	10, at Wyoming (01/22/21)
3Pt. FG Made	4, 2x, last vs Tulane (11/21/22)
3Pt. FG Att.	7, at Wyoming (01/22/21)
FT Made	8, vs New Mexico (12/31/20)
FT Att.	8, vs New Mexico (12/31/20)
Rebounds	8, at SDSU (02/06/22)
Assists	9, vs New Mexico (1/23/23)
Steals	3, 2x, last vs New Mexico (1/23/23)
Blocks	3, 2x last vs New Mexico (1/23/23)
Minutes	42, vs New Mexico (1/23/23)

PLAYER NOTES

Athletic forward that is a teriffic defender and has continued to improve his offensive game each year. Played in all 31 games during his sophmore season, making 22 starts. Posted season averages of 4.8 points and 2.9 rebounds, with 33 steals. In his freshman season he played in all 26 games, making 22 starts ... averaged 5.5 points, 3.0 rebounds per game while shooting 41.7 percent from the field and making 26 3-pointers.

#14 COLEMAN, Tre

				Tota	al	3-Pointe	ers	Free ti	hrows		Rebo	und	5							
Opponent	Date	GS	MIN	FG-FGA	PCT	3FG-3FGA	PCT	FT-FTA	PCT	OFF	DEF	тот	AVG	PF	Α	то	BLK	STL	PTS	AVG
Utah Tech	11/07/2022	*	19:54	3-5	.600	0-1	.000	2-2	1.000	2	0	2	2.0	4	3	0	1	0	8	8.0
Grand Canyon	11/12/2022	*	32:08	1-2	.500	1-2	.500	2-2	1.000	0	2	2	2.0	2	2	0	0	0	5	6.5
William Jessup	11/15/2022	*	22:55	2-4	.500	1-3	.333	1-2	.500	0	4	4	2.7	1	2	1	3	1	6	6.3
at UT Arlington	11/18/2022	*	23:06	3-5	.600	0-1	.000	0-0	.000	1	2	3	2.8	5	2	3	0	1	6	6.3
vs Tulane	11/21/2022	*	31:53	4-6	.667	4-5	.800	1-2	.500	0	2	2	2.6	4	0	1	2	0	13	7.6
vs Kansas St.	11/22/2022	*	41:21	4-7	.571	2-3	.667	0-2	.000	0	0	0	2.2	2	1	1	0	2	10	8.0
vs Akron	11/23/2022	*	32:35	2-5	.400	1-2	.500	0-0	.000	2	2	4	2.4	3	2	0	0	0	5	7.6
Sam Houston	11/28/2022	*	28:40	3-8	.375	1-5	.200	3-4	.750	0	2	2	2.4	4	4	2	1	1	10	7.9
at LMU (CA)	12/03/2022	*	32:30	0-3	.000	0-1	.000	4-4	1.000	1	5	6	2.8	3	1	1	0	1	4	7.4
at Pepperdine	12/06/2022	*	28:34	2-5	.400	0-2	.000	4-6	.667	1	4	5	3.0	3	2	1	1	0	8	7.5
at Oregon	12/10/2022	*	34:16	3-6	.500	1-4	.250	0-0	.000	0	3	3	3.0	2	2	1	0	0	7	7.5
UC San Diego	12/14/2022	*	34:38	4-7	.571	1-3	.333	0-0	.000	1	5	6	3.3	1	4	0	0	1	9	7.6
Norfolk St.	12/21/2022	*	29:45	0-3	.000	0-2	.000	2-2	1.000	1	3	4	3.3	2	8	1	2	3	2	7.2
Boise St.	12/28/2022	*	35:20	2-4	.500	2-4	.500	1-2	.500	0	7	7	3.6	1	4	1	1	0	7	7.1
at Air Force	12/31/2022	*	34:12	1-5	.200	1-2	.500	0-0	.000	1	3	4	3.6	0	2	1	1	2	3	6.9
Colorado St.	01/04/2023	*	34:58	2-4	.500	0-1	.000	2-2	1.000	0	2	2	3.5	1	1	0	0	2	6	6.8
at San Jose St.	01/07/2023	*	28:46	0-2	.000	0-1	.000	0-0	.000	2	1	3	3.5	1	1	1	1	0	0	6.4
at San Diego St.	01/10/2023	*	28:33	0-2	.000	0-2	.000	1-2	.500	0	1	1	3.3	1	2	0	0	1	1	6.1
Utah St.	01/13/2023	*	18:54	0-2	.000	0-1	.000	0-0	.000	1	3	4	3.4	4	1	0	1	1	0	5.8
at Boise St.	01/17/2023	*	29:54	3-4	.750	1-2	.500	0-0	.000	2	3	5	3.5	2	1	1	1	0	7	5.9
New Mexico	01/23/2023	*	41:41	3-5	.600	0-1	.000	1-1	1.000	2	2	4	3.5	3	9	2	2	3	7	5.9
at UNLV	01/28/2023	*	20:32	1-3	.333	0-0	.000	1-1	1.000	0	1	1	3.4	4	4	3	1	1	3	5.8
Totals		22	665:05	43-97	.443	16-48	.333	25-34	.735	17	57	74	3.4	53	58	21	18	20	127	5.8

Player Averages

Games Played	Minutes/ game	Points/ game	FG Pct	3FG Pct	FT Pct	Rebounds/ game	Assists/ game	Turnovers/ game	Assist/Turnover ratio	Steals/ game	Blocks/ game
22	30.2	5.8	44.3	33.3	73.5	3.4	2.6	1.0	2.8	0.9	0.8

Coleman's Career Statistics

				Field G	oals	3-Poii	nt	F-Thro	ows		Rebo	unds							Sco	ring
SEASON	I TEAM	GP-GS	MIN/AVG	FG-FGA	FG%	3FG-3FGA	3FG%	FT-FTA	FT%	OFF	DEF	TOT	AVG	PF-FO	Α	то	BLK	STL	PTS	AVG
2020-21	Nevada	26-22	674/25.9	45-108	.417	26-72	.361	27-42	.643	17	61	78	3.0	59-0	46	31	9	21	143	5.5
2021-22	Nevada	31-22	870/28.1	50-149	.336	18-70	.257	30-41	.732	20	70	90	2.9	68-4	35	31	11	33	148	4.8
2022-23	Nevada	22-22	665/30.2	43-97	.443	16-48	.333	25-34	.735	17	57	74	3.4	53-1	58	21	18	20	127	5.8
ТО	TAL	79-66	2209/28.0	138-354	.390	60-190	.316	82-117	.701	54	188	242	3.1	180-5	139	83	38	74	418	5.3

DANIEL FOSTER Junior | 6-6 | 215 | G | Melbourne, Australia



2022-23 SEASON HIGHS

Points	6, vs William Jessup (11/15/22)
FG Made	3, vs William Jessup (11/15/22)
FG Att.	3, vs William Jessup (11/15/22)
3Pt. FG Made	1, at Boise State (1/17/23)
3Pt. FG Att.	2, vs Grand Canyon (11/12/22)
FT Made	1, 2x, last vs New Mexico (1/23/23)
FT Att.	2, 3x, last vs New Mexico (1/23/23)
Rebounds	5, at UNLV (1/28/23)
Assists	2, 5x, last vs San Jose St. (1/7/23)
Steals	2, at San Jose State (1/7/23)
Blocks	1, 2x, last vs Grand Canyon (11/12/22)
Minutes	18, 2x, last vs San Jose St (1/7/23)

HIGHS
10, at Utah State (02/28/21)
4, at Utah State (02/28/21)
6, 3x, last vs Colorado State (02/08/22)
1, 11x, last vs SDSU (3/05/22)
3, 4x, last vs SDSU (3/05/22)
8, at Air Force (01/15/22)
10, at Air Force (01/15/22)
8, vs SDSU (03/12/21)
5, at Air Force (01/15/22)
2, 7x, last at San Jose St. (1/7/23)
2, vs SDSU (03/12/21)
31, at UNLV (02/01/22)

PLAYER NOTES

Junior guard with a lengthy frame that has consistently been a solid defender and has continued to improve his offensive game. Appeared in all 31 games last season, posting averages of 2.5 points and 2.8 rebounds per game. In his freshman season, he was limited to 11 games throughout the season due to injury. Averaged 4.3 points and 3.1 rebounds per game.

#20 FOSTER, Daniel

				Tot	al	3-Point	ers	Free th	rows		Rebo	und	s							
Opponent	Date	GS	MIN	FG-FGA	PCT	3FG-3FGA	PCT	FT-FTA	PCT	OFF	DEF	тот	AVG	PF	Α	то	BLK	STL	PTS	AVG
Utah Tech	11/07/2022	*	15:17	1-2	.500	0-0	.000	1-2	.500	0	3	3	3.0	4	2	2	1	0	3	3.0
Grand Canyon	11/12/2022	*	14:15	0-4	.000	0-2	.000	0-0	.000	2	2	4	3.5	1	0	2	1	1	0	1.5
William Jessup	11/15/2022	*	18:01	3-3	1.000	0-0	.000	0-2	.000	0	3	3	3.3	2	2	0	0	0	6	3.0
at UT Arlington	11/18/2022		07:03	0-1	.000	0-1	.000	0-0	.000	1	1	2	3.0	0	1	0	0	1	0	2.3
at LMU (CA)	12/03/2022		08:29	0-2	.000	0-1	.000	0-0	.000	0	0	0	2.4	2	0	0	0	1	0	1.8
Boise St.	12/28/2022		14:12	0-0	.000	0-0	.000	0-0	.000	0	2	2	2.3	1	2	1	0	0	0	1.5
at Air Force	12/31/2022		07:22	0-0	.000	0-0	.000	0-0	.000	1	1	2	2.3	4	0	1	0	0	0	1.3
Colorado St.	01/04/2023		13:16	0-0	.000	0-0	.000	0-0	.000	1	1	2	2.3	2	2	1	0	0	0	1.1
at San Jose St.	01/07/2023		18:16	2-2	1.000	0-0	.000	0-0	.000	0	2	2	2.2	1	2	2	0	2	4	1.4
at San Diego St.	01/10/2023		09:53	0-0	.000	0-0	.000	0-0	.000	0	0	0	2.0	1	0	0	0	1	0	1.3
Utah St.	01/13/2023		10:07	0-0	.000	0-0	.000	0-0	.000	0	1	1	1.9	1	1	2	0	0	0	1.2
at Boise St.	01/17/2023		10:39	1-1	1.000	1-1	1.000	0-0	.000	1	0	1	1.8	0	1	0	0	0	3	1.3
New Mexico	01/23/2023		16:16	0-0	.000	0-0	.000	1-2	.500	0	0	0	1.7	3	1	0	0	0	1	1.3
at UNLV	01/28/2023		18:56	0-1	.000	0-0	.000	0-0	.000	2	3	5	1.9	3	0	0	0	1	0	1.2
Totals		3	182:03	7-16	.438	1-5	.200	2-6	.333	8	19	27	1.9	25	14	11	2	7	17	1.2

Player Averages

uyc. r	we. ages										
Games Played	Minutes/ game	Points/ game	FG Pct	3FG Pct	FT Pct	Rebounds/ game	Assists/ game	Turnovers/ game	Assist/Turnover ratio	Steals/ game	Blocks/ game
14	13.0	1.2	43.8	20.0	33.3	1.9	1.0	0.8	1.3	0.5	0.1

Foster's Career Statistics Field Goals 3-Point F-Throws Rebounds Scoring SEASON TEAM GP-GS MIN/AVG FG-FGA FG% 3FG-3FGA 3FG% FT-FTA FT% OFF DEF TOT AVG PF-FO Α TO BLK STL PTS AVG 2020-21 Nevada 11-8 258/23.5 18-37 .486 5-11 .455 .500 34 3.1 38-4 15 18 2 4.3 6-12 7 27 6 47 31-4 2021-22 Nevada 613/19.8 .306 6-28 78-3 44 38 19-62 .214 33-44 .750 33 54 87 2.8 5 20 77 2.5 2022-23 Nevada 14-3 182/13.0 7-16 .438 1-5 .200 2-6 .333 8 19 27 1.9 25-0 14 11 2 7 17 1.2 **TOTAL** 56-15 1053/18.8 44-115 .383 12-44 .273 41-62 .661 48 100 148 2.6 141-7 73 67 9 33 141 2.5

MICHAEL FOLARIN Sophomore | 6-11 | 210 | C | London, England



2022-23 SEASON HIGHS

Points	-
FG Made	-
FG Att.	-
3Pt. FG Made	-
3Pt. FG Att.	-
FT Made	-
FT Att.	-
Rebounds	-
Assists	-
Steals	-
Blocks	-
Minutes	-

CAREER I	HIGHS
Points	7, vs Multnomah (12/15/21)
FG Made	3, vs Multnomah (12/15/21)
FG Att.	6, vs Multnomah (12/15/21)
3Pt. FG Made	-
3Pt. FG Att.	-
FT Made	3, vs Multnomah (12/15/21)
FT Att.	9, vs Multnomah (12/15/21)
Rebounds	7, vs Multnomah (12/15/21)
Assists	2, vs Multnomah (12/15/21)
Steals	-
Blocks	-
Minutes	-

PLAYER NOTES

Transferred to Nevada this past offseason after playing his freshman year for Eastern Washington. Played in nine games during his debut season with the Eagles, averaging 4.6 minutes per contest off of the bench. Scored a career-high seven points twice against Walla Walla (Nov. 15) and Multnomah (Dec. 15). Also grabbed a season-high seven rebounds against Multnomah . Averaged 2.0 points, 1.4 rebounds and 0.2 assists per game ... Shot 46.7 percent (7-15) from the

Folarin's Career Statistics

	Field Goa						3-Point			Rebounds						Scoring				
SEASON	TEAM	GP-GS	MIN/AVG	FG-FGA	FG%	3FG-3FGA	3FG%	FT-FTA	FT%	OFF	DEF	тот	AVG	PF-FO	A 1	ΓO E	BLK S	TL	PTS	AVG
2021-22	EWU	9-0	42/4.6	7-15	.467	0-0	.000	4-11	.364	0	13	13	1.4	8-0	2	3	0	0	18	2.0
TOTAL FOR	Nevada	0-0	0/0.0	0-0	.000	0-0	.000	0-0	.000	0	0	0	0.0	0-0	0	0	0	0	0	0.0
TOTA	۱L	9-0	42/4.6	7-15	.467	0-0	.000	4-11	.364	0	13	13	1.4	8-0	2	3	0	0	18	2.0

JOHN FLANNIGAN Freshman | 6-8 | 175 | F | Concord, Calif.



2022-23 SEASON HIGHS

Points	-
FG Made	-
FG Att.	2, vs William Jessup (11/15/22)
3Pt. FG Made	-
3Pt. FG Att.	1, vs William Jessup (11/15/22)
FT Made	-
FT Att.	-
Rebounds	-
Assists	1, vs William Jessup (11/15/22)
Steals	1, at San Jose State (1/7/23)
Blocks	-
Minutes	2, vs William Jessup (11/15/22)

CAREER I	HIGHS
Points	-
FG Made	-
FG Att.	2, vs William Jessup (11/15/22)
3Pt. FG Made	-
3Pt. FG Att.	1, vs William Jessup (11/15/22)
FT Made	-
FT Att.	-
Rebounds	1, at San Jose State (1/7/23)
Assists	1, vs William Jessup (11/15/22)
Steals	-
Blocks	-
Minutes	2, vs William Jessup (11/15/22)

PLAYER NOTES

Prepped at well-renowned De La Salle High School in Concord, Calif.. Averaged eight points and six rebounds per game, helping lead the De La Salle to an overall record of 22-6, inlcuding a mark of 7-2 in league play.

#34 FLANNIGAN, John

Total						3-Pointe	ers	Free th	rows		Rebo	und	5							
Opponent	Date	GS	MIN	FG-FGA	PCT	3FG-3FGA	PCT	FT-FTA	PCT	OFF	DEF	тот	AVG	PF	Α	то	BLK	STL	PTS	AVG
William Jessup	11/15/2022		01:50	0-2	.000	0-1	.000	0-0	.000	0	0	0	0.0	0	1	1	0	0	0	0.0
at LMU (CA)	12/03/2022		00:57	0-0	.000	0-0	.000	0-0	.000	0	0	0	0.0	0	0	0	0	0	0	0.0
Norfolk St.	12/21/2022		01:27	0-0	.000	0-0	.000	0-0	.000	0	0	0	0.0	0	0	0	0	0	0	0.0
at San Jose St.	01/07/2023		01:59	0-0	.000	0-0	.000	0-0	.000	0	1	1	0.3	0	0	0	0	0	0	0.0
Totals		0	06:13	0-2	.000	0-1	.000	0-0	.000	0	1	1	0.3	0	1	1	0	0	0	0.0

Player Averages

Ī	Games	Minutes/	Points/	FG	3FG	FT	Rebounds/	Assists/	Turnovers/	Assist/Turnover	Steals/	Blocks/
	Played	game	game	Pct	Pct	Pct	game	game	game	ratio	game	game
ĺ	4	1.6	0.0	0.0	0.0	0.0	0.3	0.3	0.3	1.0	0.0	0.0

Flannigan's Career Statistics Field Goals 3-Point F-Throws Rebounds **Scoring** SEASON TEAM GP-GS MIN/AVG FG-FGA FG% 3FG-3FGA 3FG% FT-FTA FT% OFF DEF TOT AVG PF-FO A TO BLK STL PTS AVG 2022-23 Nevada 4-0 6/1.6 0-2 .000 0-1 .000 0-0 .000 0 1 1 0.3 0-0 1 1 0 0 0.0 TOTAL 4-0 6/1.6 0-2 .000 0-1 .000 0-0 .000 0 1 0.3 0-0 1 1 0 0.0

K.J. HYMES RS Senior | 6-10 | 210 | F | Phoenix, Ariz.



2022-23 SEASON HIGHS

Points	16, vs William Jessup (11/15/22)
FG Made	6, vs William Jessup (11/15/22)
FG Att.	10, vs William Jessup (11/15/22)
3Pt. FG Made	2, vs William Jessup (11/15/22)
3Pt. FG Att.	2, vs William Jessup (11/15/22)
FT Made	3, 2x, last vs UT Arlington (11/18/22)
FT Att.	7, vs UT Arlington (11/18/22)
Rebounds	5, 2x, last Grand Canyon (11/12/22)
Assists	1, 2x, last vs William Jessup (11/15/22)
Steals	1, vs William Jessup (11/15/22)
Blocks	5, 2x, last vs UT Arlington (11/18/22)
Minutes	22, vs William Jessup (11/15/22)

CAREER I	HIGHS
Points	17, vs. Boise State (2/5/21)
FG Made	7, vs. Boise State (2/5/21)
FG Att.	9, at San Diego State (1/9/21)
3Pt. FG Made	2, 2x, last vs William Jessup (11/15/22)
3Pt. FG Att.	3, vs. Pacific (11/30/20)
FT Made	6, vs. Texas Southern (12/18/19)
FT Att.	8, at Wyoming (1/24/21)
Rebounds	8, 2x, last at Nebraska (11/26/20)
Assists	3, vs. San Diego State (2/29/20)
Steals	2, vs. UNLV (1/31/21)
Blocks	5, 2x, last vs UT Arlington (11/18/22)
Minutes	24, at Utah State (2/26/21)

PLAYER NOTES

Versatile big who can step out and hit from behind the arc. Limited to 22 games, last season due to injury. Finished the season with averages of 3.1 points and 2.3 rebounds a game, and eight blocks, over 11.7 minutes per contest. Played in all 26 games in 2020-21, making five starts ... Led the team with 24 blocks, and averaged 6.4 points and 3.4 rebounds over 15.9 minutes a game while shooting 52.2 percent from the field.

#42 HYMES, K.J.

			Tota	al	3-Point	ers	Free th	rows	1	Rebo	ound	S								
Opponent	Date	GS	MIN	FG-FGA	PCT	3FG-3FGA	PCT	FT-FTA	PCT	OFF	DEF	TOT	AVG	PF	Α	то	BLK	STL	PTS	AVG
Utah Tech	11/07/2022		16:34	3-4	.750	0-0	.000	2-3	.667	2	3	5	5.0	2	1	0	5	0	8	8.0
Grand Canyon	11/12/2022		12:05	0-0	.000	0-0	.000	3-5	.600	3	2	5	5.0	3	0	0	1	0	3	5.5
William Jessup	11/15/2022	*	21:30	6-10	.600	2-2	1.000	2-4	.500	2	2	4	4.7	3	1	2	1	1	16	9.0
at UT Arlington	11/18/2022		15:17	3-4	.750	0-0	.000	3-7	.429	0	4	4	4.5	4	0	0	5	0	9	9.0
Totals		1	65:26	12-18	.667	2-2	1.000	10-19	.526	7	11	18	4.5	12	2	2	12	1	36	9.0

Player Averages

Games Played	Minutes/ game	Points/ game	FG Pct	3FG Pct	FT Pct	Rebounds/ game	Assists/ game	Turnovers/ game	Assist/Turnover ratio	Steals/ game	Blocks/ game
4	16.4	9.0	66.7	100.0	52.6	4.5	0.5	0.5	1.0	0.3	3.0

Hymes' Career Statistics

				Field G	oals	3-Poi	nt	F-Thro		Rebo	unds							Sco	ring	
SEASON	TEAM	GP-GS	MIN/AVG	FG-FGA	FG%	3FG-3FGA	3FG%	FT-FTA	FT%	OFF	DEF	TOT	AVG	PF-FO	Α	то	BLK	STL	PTS	AVG
2019-20	Nevada	31-1	430/13.9	41-77	.532	2-6	.333	43-67	.642	39	57	96	3.1	101-4	15	35	31	6	127	4.1
2020-21	Nevada	26-5	414/15.9	59-113	.522	7-20	.350	42-61	.689	22	66	88	3.4	86-7	12	30	24	6	167	6.4
2021-22	Nevada	22-0	257/11.7	22-43	.512	0-6	.000	25-45	.556	15	36	51	2.3	45-2	4	12	8	4	69	3.1
2022-23	Nevada	4-1	65/16.4	12-18	.667	2-2	1.000	10-19	.526	7	11	18	4.5	12-0	2	2	12	1	36	9.0
тот	ΓAL	83-7	1167/14.1	134-251	.534	11-34	.324	120-192	.625	83	170	253	3.0	244-13	33	79	75	17	399	4.8

WILL BAKER RS Junior | 7-0 | 245 | F | Austin, Texas



2022-23 SEASON HIGHS

Points	28, vs New Mexico (1/23/23)
FG Made	12, vs New Mexico (1/23/23)
FG Att.	17, vs New Mexico (1/23/23)
3Pt. FG Made	3, 2x, last vs Utah State (1/13/23)
3Pt. FG Att.	6, last vs Utah State (1/13/23)
FT Made	6, vs Tulane (11/21/22)
FT Att.	6, vs Tulane (11/21/22)
Rebounds	8, 2x, last vs Air Force (12/31/22)
Assists	3, vs New Mexico (1/23/23)
Steals	3, vs Utah Tech (11/7/22)
Blocks	2, vs Sam Houston (11/28/22)
Minutes	40, vs New Mexico (1/23/23)

CAREER I	HIGHS
Points	28, vs New Mexico (1/23/23)
FG Made	12, vs New Mexico (1/23/23)
FG Att.	17, vs New Mexico (1/23/23)
3Pt. FG Made	4, vs. TCU (2/19/20)
3Pt. FG Att.	6, 2x, last vs. Utah State (1/13/23)
FT Made	6, vs Tulane (11/21/22)
FT Att.	6, 3x, last vs. Tulane (11/21/22)
Rebounds	11, vs. New Mexico (1/1/22)
Assists	3, vs New Mexico (1/23/23)
Steals	4, at Santa Clara (11/16/21)
Blocks	2, vs Sam Houston (11/28/22)
Minutes	40, vs New Mexico (1/23/23)

PLAYER NOTES

As a redshirt-sophomore, he played in all 31 games, making 27 starts. Posted averages of 11.5 points and 4.9 rebounds per game, with FG/3FG/FT percentages of 54.6/39.4/67.9/ Posted double-digit scoring performances in 15 of 18 Mountain West contests. Transferred to Nevada in January 2021 after spending the 2019-20 campaign at Texas, where he appeared in 23 games as a freshman ... Averaged 2.1 points and 1.9 rebounds over 8.3 minutes a game for the Longhorns.

#50 BAKER, Will

				Tota	al .	3-Point	ers	Free th	irows		Rebo	ounds	5							
Opponent	Date	GS	MIN	FG-FGA	PCT	3FG-3FGA	PCT	FT-FTA	PCT	OFF	DEF	TOT	AVG	PF	Α	то	BLK	STL	PTS	AVG
Utah Tech	11/07/2022	*	23:26	6-9	.667	0-1	.000	1-3	.333	1	3	4	4.0	3	1	6	1	3	13	13.0
Grand Canyon	11/12/2022	*	22:10	3-9	.333	3-4	.750	0-0	.000	0	2	2	3.0	1	0	2	0	0	9	11.0
at UT Arlington	11/18/2022	*	24:43	3-5	.600	0-1	.000	4-4	1.000	1	4	5	3.7	1	1	0	0	0	10	10.7
vs Tulane	11/21/2022	*	24:31	1-7	.143	0-2	.000	6-6	1.000	2	5	7	4.5	3	0	2	0	1	8	10.0
vs Kansas St.	11/22/2022	*	32:48	8-13	.615	0-2	.000	3-3	1.000	1	4	5	4.6	5	2	3	1	0	19	11.8
vs Akron	11/23/2022	*	31:19	8-14	.571	1-1	1.000	3-4	.750	2	4	6	4.8	1	2	3	1	1	20	13.2
Sam Houston	11/28/2022	*	24:10	3-6	.500	1-3	.333	7-9	.778	1	6	7	5.1	1	2	1	2	2	14	13.3
at LMU (CA)	12/03/2022	*	18:42	1-6	.167	0-3	.000	0-0	.000	0	1	1	4.6	3	0	0	0	0	2	11.9
at Pepperdine	12/06/2022	*	19:15	3-6	.500	0-0	.000	3-3	1.000	0	4	4	4.6	1	0	3	0	0	9	11.6
at Oregon	12/10/2022	*	22:33	2-7	.286	0-1	.000	1-1	1.000	2	4	6	4.7	2	1	1	0	1	5	10.9
UC San Diego	12/14/2022	*	25:42	6-10	.600	1-4	.250	4-4	1.000	0	5	5	4.7	3	0	2	0	1	17	11.5
Norfolk St.	12/21/2022	*	27:56	9-9	1.000	1-1	1.000	4-4	1.000	2	6	8	5.0	3	2	0	0	0	23	12.4
Boise St.	12/28/2022	*	23:22	4-7	.571	0-2	.000	5-6	.833	0	2	2	4.8	2	0	1	0	0	13	12.5
at Air Force	12/31/2022	*	25:51	7-13	.538	0-0	.000	2-2	1.000	4	4	8	5.0	4	0	3	0	1	16	12.7
Colorado St.	01/04/2023	*	23:30	5-5	1.000	2-2	1.000	4-4	1.000	0	6	6	5.1	3	1	1	1	0	16	12.9
at San Jose St.	01/07/2023	*	12:51	4-9	.444	0-1	.000	0-1	.000	0	2	2	4.9	3	1	1	0	1	8	12.6
at San Diego St.	01/10/2023	*	20:11	2-7	.286	1-3	.333	2-2	1.000	1	2	3	4.8	2	0	1	0	0	7	12.3
Utah St.	01/13/2023	*	25:48	10-14	.714	3-6	.500	1-2	.500	0	6	6	4.8	3	1	2	1	1	24	12.9
at Boise St.	01/17/2023	*	26:59	4-10	.400	0-1	.000	4-5	.800	0	2	2	4.7	2	1	2	1	0	12	12.9
New Mexico	01/23/2023	*	40:23	12-17	.706	1-3	.333	3-4	.750	2	3	5	4.7	1	3	3	0	1	28	13.7
at UNLV	01/28/2023	*	19:12	1-4	.250	0-0	.000	0-1	.000	1	9	10	5.0	3	2	1	0	1	2	13.1
Totals		21	515:23	102-187	.545	14-41	.341	57-68	.838	20	84	104	5.0	50	20	38	8	14	275	13.1

Player Averages

Games Played	Minutes/ game	Points/ game	FG Pct	3FG Pct	FT Pct	Rebounds/ game	Assists/ game	Turnovers/ game	Assist/Turnover ratio	Steals/ game	Blocks/ game
21	24.5	13.1	54.5	34.1	83.8	5.0	1.0	1.8	0.5	0.7	0.4

Baker's Career Statistics

				Field G	oals	3-Poi	nt	F-Thro	ws		Rebo	unds							Sco	ring
SEASON	TEAM	GP-GS	MIN/AVG	FG-FGA	FG%	3FG-3FGA	3FG%	FT-FTA	FT%	OFF	DEF	TOT	AVG	PF-FO	Α	то	BLK	STL	PTS	AVG
2019-20	UT	23-0	192/8.3	19-69	.275	6-39	.154	5-15	.333	14	30	44	1.9	29-0	8	20	2	5	49	2.1
2021-22	Nevada	31-27	675/21.8	137-251	.546	26-66	.394	55-81	.679	42	109	151	4.9	64-1	25	63	7	14	355	11.5
2022-23	Nevada	21-21	515/24.5	102-187	.545	14-41	.341	57-68	.838	20	84	104	5.0	50-1	20	38	8	14	275	13.1
TOTAL FO	R Nevada	52-48	1190/22.9	239-438	.546	40-107	.374	112-149	.752	62	193	255	4.9	114-2	45	101	15	28	630	12.1
тот	AL	75-48	1382/18.4	258-507	.509	46-146	.315	117-164	.713	76	223	299	4.0	143-2	53	121	17	33	679	9.1

2022-23 OVERALL STATS



2022-23 Nevada Men's Basketball Combined Team Statistics All games

Page 1/1 as of Jan 31, 2023

Game Records

Record	Overall	Home	Away	Neutral
ALL GAMES	16-6	10-0	4-5	2-1
CONFERENCE	6-3	4-0	2-3	0-0
NON-CONFERENCE	10-3	6-0	2-2	2-1

Score by Periods				
Team	1st	2nd	ОТ	тот
Nevada	733	857	26	1616
Opponents	683	753	32	1468

Team Box Score

	III DOX SCOLE						1															
Na	Player				Total		3-Poi	nt	F-Thr	ow		Rebo	ounds	;								
NO.	Player	GP-GS	MIN	AVG	FG-FGA	FG%	3FG-3FGA	3FG%	FT-FTA	FT%	OFF	DEF	TOT	AVG	PF	DQ	Α	то	BLK	STL	PTS	AVG
2	LUCAS, Jarod	22-22	763:23	34.7	106-270	.393	59-153	.386	102-121	.843	5	45	50	2.3	27	0	31	25	0	7	373	17.0
13	BLACKSHEAR, Kenan	22-22	715:35	32.5	110-241	.456	11-48	.229	95-117	.812	10	87	97	4.4	67	3	102	76	5	39	326	14.8
50	BAKER, Will	21-21	515:23	24.5	102-187	.545	14-41	.341	57-68	.838	20	84	104	5.0	50	1	20	38	8	14	275	13.1
42	HYMES, K.J.	4-1	65:26	16.4	12-18	.667	2-2	1.000	10-19	.526	7	11	18	4.5	12	0	2	2	12	1	36	9.0
11	DAVIDSON, Nick	22-0	408:09	18.6	54-109	.495	20-50	.400	51-63	.810	35	56	91	4.1	58	1	8	21	9	11	179	8.1
5	WILLIAMS, Darrion	22-19	645:07	29.3	58-145	.400	22-72	.306	21-26	.808	33	129	162	7.4	61	2	56	21	8	34	159	7.2
14	COLEMAN, Tre	22-22	665:05	30.2	43-97	.443	16-48	.333	25-34	.735	17	57	74	3.4	53	1	58	21	18	20	127	5.8
3	PETTIGREW, Trey	21-0	274:51	13.1	25-76	.329	8-33	.242	13-17	.765	6	33	39	1.9	33	0	9	12	6	4	71	3.4
1	POWELL, Tyler	22-0	230:10	10.5	18-50	.360	12-31	.387	3-7	.429	6	22	28	1.3	24	0	8	8	1	4	51	2.3
20	FOSTER, Daniel	14-3	182:03	13.0	7-16	.438	1-5	.200	2-6	.333	8	19	27	1.9	25	0	14	11	2	7	17	1.2
10	WIGINGTON, Snookey	2-0	03:35	1.8	0-0	.000	0-0	.000	2-2	1.000	0	1	1	0.5	2	0	0	0	0	0	2	1.0
34	FLANNIGAN, John	4-0	06:13	1.6	0-2	.000	0-1	.000	0-0	.000	0	1	1	0.3	0	0	1	1	0	0	0	0.0
Tea	ım										29	39	68					4				
Tot	:al	22	4475		535-1211	.442	165-484	.341	381-480	.794	176	584	760	34.5	412	8	309	240	69	141	1616	73.5
Op	ponents	22	4475		510-1228	.415	164-489	.335	284-400	.710	196	551	747	34.0	426	5	269	289	54	114	1468	66.7

Team Statistics

	NEVADA	OPI
Scoring	1616	1468
Points per game	73.5	66.7
Scoring margin	+6.7	
Field goals-att	535-1211	510-1228
Field goal pct	.442	.415
3 point fg-att	165-484	164-489
3-point FG pct	.341	.335
3-pt FG made per game	7.5	7.5
Free throws-att	381-480	284-400
Free throw pct	.794	.710
F-Throws made per game	17.3	12.9
Rebounds	760	747
Rebounds per game	34.5	34.
Rebounding margin	+0.6	
Assists	309	269
Assists per game	14.0	12.2
Turnovers	240	289
Turnovers per game	10.9	13.
Turnover margin	+2.2	
Assist/turnover ratio	1.3	0.9
Steals	141	114
Steals per game	6.4	5.3
Blocks	69	54
Blocks per game	3.1	2.
Winning streak	0	
Home win streak	10	
Attendance	63233	4379
Home games-Avg/Game	10-6323	9-486
Neutral site-Avg/Game	-	3-161

Team Results

Date	Opponent		Score	Att.
11/07/2022	Utah Tech	w	84-71	5407
11/12/2022	Grand Canyon	w	59-46	5705
11/15/2022	William Jessup	w	98-54	4904
11/18/2022	at UT Arlington	w	62-43	1475
11/21/2022	vs Tulane	w	75-66	1250
11/22/2022	vs Kansas St.	Lot	87-96	1200
11/23/2022	vs Akron	w	62-58	2400
11/28/2022	Sam Houston	w	78-60	5524
12/03/2022	at LMU (CA)	L	52-64	1121
12/06/2022	at Pepperdine	w	85-77	633
12/10/2022	at Oregon	L	65-78	5416
12/14/2022	UC San Diego	W	64-56	6693
12/21/2022	Norfolk St.	W	78-66	5380
12/28/2022	Boise St.	w	74-72	7911
12/31/2022	at Air Force	w	75-69	1704
01/04/2023	Colorado St.	w	80-69	6102
01/07/2023	at San Jose St.	w	67-40	2871
01/10/2023	at San Diego St.	L	65-74	12183
01/13/2023	Utah St.	w	85-70	7315
01/17/2023	at Boise St.	L	62-77	9653
01/23/2023	New Mexico	Wot2	97-94	8292
01/28/2023	at UNLV	L	62-68	8734

2022-23 TEAM STATS



2022-23 Nevada Men's Basketball Overall Team Statistics All games

Page 1/1 as of Jan 31, 2023

Team Statistics

	NEVADA	OPF
Scoring	1616	1468
Points per game	73.5	66.7
Scoring margin	+6.7	-
Field goals-att	535-1211	510-1228
Field goal pct	.442	.415
3 point fg-att	165-484	164-489
3-point FG pct	.341	.335
3-pt FG made per game	7.5	7.5
Free throws-att	381-480	284-400
Free throw pct	.794	.710
F-Throws made per game	17.3	12.9
Rebounds	760	747
Rebounds per game	34.5	34.0
Rebounding margin	+0.6	-
Assists	309	269
Assists per game	14.0	12.2
Turnovers	240	289
Turnovers per game	10.9	13.1
Turnover margin	+2.2	-
Assist/turnover ratio	1.3	0.9
Steals	141	114
Steals per game	6.4	5.2
Blocks	69	54
Blocks per game	3.1	2.5
Winning streak	0	-
Home win streak	10	-
Attendance	63233	43790
Home games-Avg/Game	10-6323	9-4866
Neutral site-Avg/Game	-	3-1617

Score by Periods

Team	1st	2nd	ОТ	ТОТ
Nevada	733	857	26	1616
Opponents	683	753	32	1468

SCHEDULE-RESULTS



2022-23 Nevada Men's Basketball Season Schedule/Results & Leaders All games

Page 1/1 as of Jan 31, 2023

Game Records

Record	Overall	Home	Away	Neutral
ALL GAMES	16-6	10-0	4-5	2-1
CONFERENCE	6-3	4-0	2-3	0-0
NON-CONFERENCE	10-3	6-0	2-2	2-1

Team Results

ream Kesuit	5					
Date	Opponent		Score	Att.	High Points	High Rebounds
11/07/2022	Utah Tech	W	84-71	5407	(17) LUCAS, Jarod	(9) WILLIAMS, Darrion
11/12/2022	Grand Canyon	W	59-46	5705	(20) BLACKSHEAR, Kenan	(6) BLACKSHEAR, Kenan
11/15/2022	William Jessup	W	98-54	4904	(19) LUCAS, Jarod	(11) WILLIAMS, Darrion
11/18/2022	at UT Arlington	W	62-43	1475	(18) LUCAS, Jarod	(8) WILLIAMS, Darrion
11/21/2022	vs Tulane	W	75-66	1250	(22) LUCAS, Jarod	(10) BLACKSHEAR, Kenan
11/22/2022	vs Kansas St.	Lot	87-96	1200	(20) LUCAS, Jarod	(5) BAKER, Will
11/23/2022	vs Akron	W	62-58	2400	(20) BAKER, Will	(10) WILLIAMS, Darrion
11/28/2022	Sam Houston	W	78-60	5524	(16) BLACKSHEAR, Kenan	(10) WILLIAMS, Darrion
					(16) LUCAS, Jarod	
12/03/2022	at LMU (CA)	L	52-64	1121	(18) LUCAS, Jarod	(7) WILLIAMS, Darrion
12/06/2022	at Pepperdine	W	85-77	633	(22) BLACKSHEAR, Kenan	(8) DAVIDSON, Nick
12/10/2022	at Oregon	L	65-78	5416	(20) BLACKSHEAR, Kenan	(6) BAKER, Will
						(6) WILLIAMS, Darrion
12/14/2022	UC San Diego	W	64-56	6693	(19) BLACKSHEAR, Kenan	(10) WILLIAMS, Darrion
12/21/2022	Norfolk St.	W	78-66	5380	(23) BAKER, Will	(11) WILLIAMS, Darrion
12/28/2022	Boise St.	W	74-72	7911	(20) BLACKSHEAR, Kenan	(7) COLEMAN, Tre
12/31/2022	at Air Force	W	75-69	1704	(28) LUCAS, Jarod	(8) BAKER, Will
01/04/2023	Colorado St.	W	80-69	6102	(16) LUCAS, Jarod	(7) WILLIAMS, Darrion
					(16) BAKER, Will	
01/07/2023	at San Jose St.	W	67-40	2871	(15) DAVIDSON, Nick	(10) WILLIAMS, Darrion
01/10/2023	at San Diego St.	L	65-74	12183	(17) DAVIDSON, Nick	(7) DAVIDSON, Nick
01/13/2023	Utah St.	W	85-70	7315	(28) BLACKSHEAR, Kenan	(6) BAKER, Will
01/17/2023	at Boise St.	L	62-77	9653	(15) LUCAS, Jarod	(10) WILLIAMS, Darrion
01/23/2023	New Mexico	Wot2	97-94	8292	(28) BAKER, Will	(13) WILLIAMS, Darrion
01/28/2023	at UNLV	L	62-68	8734	(15) LUCAS, Jarod	(10) BAKER, Will

Attendance Summary

Accentation	Jannary		
	Games	Attend	Avg/Game
Home	10	63233	6323
Away	9	43790	4866
Neutral	3	4850	1617
Total	22	111873	5085

NEVADA G-B-G 2022-23



2022-23 Nevada Men's Basketball Team Game-by-Game All games

Page 1/1 as of Jan 31, 2023

				Total		3-Point	ers	Free th	rows		Rebo	unds	3							
Opponent	Date	Score		FG-FGA	PCT	3FG-3FGA	PCT	FT-FTA	PCT	OFF	DEF	тот	AVG	PF	Α	то	BLK	STL	PTS	AVG
Utah Tech	11/07/2022	84-71	W	29-58	.500	6-20	.300	20-26	.769	9	27	36	36.0	21	21	12	9	10	84	84.0
Grand Canyon	11/12/2022	59-46	W	18-51	.353	7-21	.333	16-20	.800	6	31	37	36.5	13	8	6	5	4	59	71.5
William Jessup	11/15/2022	98-54	W	31-59	.525	14-27	.519	22-29	.759	8	37	45	39.3	16	23	9	4	6	98	80.3
at UT Arlington	11/18/2022	62-43	W	23-52	.442	3-19	.158	13-22	.591	8	36	44	40.5	27	11	17	6	6	62	75.8
vs Tulane	11/21/2022	75-66	W	17-44	.386	10-24	.417	31-38	.816	9	31	40	40.4	20	11	16	5	3	75	75.6
vs Kansas St.	11/22/2022	87-96	Lot	28-54	.519	9-22	.409	22-27	.815	6	16	22	37.3	27	16	11	4	6	87	77.5
vs Akron	11/23/2022	62-58	W	21-57	.368	9-21	.429	11-13	.846	10	23	33	36.7	14	13	9	3	3	62	75.3
Sam Houston	11/28/2022	78-60	W	21-49	.429	10-25	.400	26-34	.765	9	27	36	36.6	20	17	10	5	6	78	75.6
at LMU (CA)	12/03/2022	52-64	L	16-51	.314	7-21	.333	13-15	.867	5	21	26	35.4	17	9	9	2	5	52	73.0
at Pepperdine	12/06/2022	85-77	W	29-61	.475	7-21	.333	20-24	.833	8	31	39	35.8	18	8	10	3	6	85	74.2
at Oregon	12/10/2022	65-78	L	22-66	.333	7-28	.250	14-14	1.000	10	26	36	35.8	16	14	7	0	6	65	73.4
UC San Diego	12/14/2022	64-56	W	22-49	.449	5-21	.238	15-23	.652	5	34	39	36.1	16	12	10	2	7	64	72.6
Norfolk St.	12/21/2022	78-66	W	26-53	.491	8-30	.267	18-22	.818	8	23	31	35.7	16	21	7	2	6	78	73.0
Boise St.	12/28/2022	74-72	W	23-50	.460	10-23	.435	18-23	.783	4	24	28	35.1	18	14	12	1	3	74	73.1
at Air Force	12/31/2022	75-69	W	23-51	.451	6-14	.429	23-26	.885	9	25	34	35.1	22	12	13	2	6	75	73.2
Colorado St.	01/04/2023	80-69	W	26-45	.578	7-20	.350	21-23	.913	7	22	29	34.7	17	15	14	2	7	80	73.6
at San Jose St.	01/07/2023	67-40	W	27-65	.415	8-25	.320	5-9	.556	14	28	42	35.1	14	12	10	1	11	67	73.2
at San Diego St.	01/10/2023	65-74	L	23-58	.397	5-25	.200	14-18	.778	8	21	29	34.8	18	9	8	1	9	65	72.8
Utah St.	01/13/2023	85-70	W	31-56	.554	8-17	.471	15-18	.833	6	25	31	34.6	19	18	7	5	7	85	73.4
at Boise St.	01/17/2023	62-77	L	23-52	.442	7-19	.368	9-13	.692	10	20	30	34.4	17	8	15	3	4	62	72.9
New Mexico	01/23/2023	97-94	Wot2	36-75	.480	5-24	.208	20-26	.769	11	25	36	34.4	21	23	9	3	12	97	74.0
at UNLV	01/28/2023	62-68	L	20-55	.364	7-17	.412	15-17	.882	6	31	37	34.5	25	14	19	1	8	62	73.5
Total		1616		535-1211	.442	165-484	.341	381-480	.794	176	584	760	34.5	412	309	240	69	141	1616	73.5
Opponents		1468		510-1228	.415	164-489	.335	284-400	.710	196	551	747	34.0	426	269	289	54	114	1468	66.7

Nevada Averages

Games Played	Points/ game	FG Pct	3FG Pct	FT Pct	Rebounds/ game	Assists/ game	Turnovers/ game	Assist/Turnover ratio	Steals/ game	Blocks/ game
22	73.5	44.2	34.1	79.4	34.5	14.0	10.9	1.3	6.4	3.1

2022-23 OPPONENT G-B-G



2022-23 Nevada Men's Basketball Opponents Game-by-Game All games

Page 1/1 as of Jan 31, 2023

				Total		3-Pointe	ers	Free thi	ows		Rebo	ounds								
Opponent	Date	Score		FG-FGA	PCT	3FG-3FGA	PCT	FT-FTA	PCT	OFF	DEF	тот	AVG	PF	Α	то	BLK	STL	PTS	AVG
Utah Tech	11/07/2022	84-71	W	22-58	.379	8-22	.364	19-25	.760	12	22	34	34.0	23	12	16	0	7	71	71.0
Grand Canyon	11/12/2022	59-46	W	16-55	.291	5-23	.217	9-12	.750	10	28	38	36.0	18	7	9	1	1	46	58.5
William Jessup	11/15/2022	98-54	W	20-60	.333	8-31	.258	6-13	.462	8	24	32	34.7	20	16	14	0	5	54	57.0
at UT Arlington	11/18/2022	62-43	W	10-56	.179	3-25	.120	20-30	.667	15	25	40	36.0	23	4	14	1	8	43	53.5
vs Tulane	11/21/2022	75-66	W	24-64	.375	7-28	.250	11-16	.688	10	22	32	35.2	27	13	8	3	9	66	56.0
vs Kansas St.	11/22/2022	87-96	Lot	33-60	.550	8-17	.471	22-28	.786	13	23	36	35.3	20	21	15	3	2	96	62.7
vs Akron	11/23/2022	62-58	W	22-51	.431	7-22	.318	7-11	.636	6	27	33	35.0	19	8	14	1	6	58	62.0
Sam Houston	11/28/2022	78-60	W	18-53	.340	5-17	.294	19-26	.731	13	24	37	35.3	24	7	13	1	4	60	61.8
at LMU (CA)	12/03/2022	52-64	L	24-56	.429	6-20	.300	10-16	.625	11	31	42	36.0	17	11	13	5	5	64	62.0
at Pepperdine	12/06/2022	85-77	W	25-65	.385	14-28	.500	13-15	.867	11	26	37	36.1	19	8	13	2	6	77	63.5
at Oregon	12/10/2022	65-78	L	27-59	.458	11-27	.407	13-19	.684	10	34	44	36.8	12	17	11	11	4	78	64.8
UC San Diego	12/14/2022	64-56	W	21-59	.356	7-20	.350	7-8	.875	5	27	32	36.4	18	10	8	1	3	56	64.1
Norfolk St.	12/21/2022	78-66	W	27-55	.491	4-18	.222	8-10	.800	7	21	28	35.8	22	10	12	1	5	66	64.2
Boise St.	12/28/2022	74-72	W	26-55	.473	5-16	.313	15-22	.682	10	28	38	35.9	22	11	13	1	2	72	64.8
at Air Force	12/31/2022	75-69	W	24-52	.462	9-21	.429	12-16	.750	6	20	26	35.3	21	18	13	2	4	69	65.1
Colorado St.	01/04/2023	80-69	W	25-51	.490	10-28	.357	9-13	.692	7	14	21	34.4	19	16	15	2	6	69	65.3
at San Jose St.	01/07/2023	67-40	W	15-45	.333	6-24	.250	4-10	.400	5	26	31	34.2	15	10	20	2	5	40	63.8
at San Diego St.	01/10/2023	65-74	L	25-50	.500	8-21	.381	16-20	.800	7	26	33	34.1	15	18	12	3	6	74	64.4
Utah St.	01/13/2023	85-70	W	22-57	.386	8-22	.364	18-23	.783	12	21	33	34.1	18	12	12	2	4	70	64.7
at Boise St.	01/17/2023	62-77	L	29-55	.527	8-16	.500	11-15	.733	6	21	27	33.7	16	9	8	2	5	77	65.3
New Mexico	01/23/2023	97-94	Wot2	34-63	.540	8-18	.444	18-23	.783	7	31	38	33.9	19	17	19	3	7	94	66.7
at UNLV	01/28/2023	62-68	L	21-49	.429	9-25	.360	17-29	.586	5	30	35	34.0	19	14	17	7	10	68	66.7
Total		1468		510-1228	.415	164-489	.335	284-400	.710	196	551	747	34.0	426	269	289	54	114	1468	66.7
Nevada		1616		535-1211	.442	165-484	.341	381-480	.794	176	584	760	34.5	412	309	240	69	141	1616	73.5

Opponents Averages

Games Played	Points/ game	FG Pct	3FG Pct	FT Pct	Rebounds/ game	Assists/ game	Turnovers/ game	Assist/Turnover ratio	Steals/ game	Blocks/ game
22	66.7	41.5	33.5	71.0	34.0	12.2	13.1	0.9	5.2	2.5

2022-23 PTS-REB-AST



2022-23 Nevada Men's Basketball Points-rebounds-assists All games

Page 1/2 as of Jan 31, 2023

O	.			1	2	3	5	10	11	13	14	20	34	42
Opponent	Date	Score		POWELL,TYL	LUCAS,JARO	PETTIGREW,	WILLIAMS,D	WIGINGTON,	DAVIDSON,N	BLACKSHEAR	COLEMAN,TR	FOSTER,DAN	FLANNIGAN,	HYMES,K.J.
Utah Tech	11/07/2022	84-71	W	0-1-1	17-1-3	DNP	15-9-3	DNP	11-4-0	9-4-7	8-2-3	3-3-2	DNP	8-5-1
Grand Canyon	11/12/2022	59-46	W	0-2-0	9-3-1	5-2-0	6-5-0	DNP	2-5-0	20-6-5	5-2-2	0-4-0	DNP	3-5-0
William Jessup	11/15/2022	98-54	W	2-1-1	19-2-1	12-4-2	7-11-3	DNP	18-4-0	12-10-10	6-4-2	6-3-2	0-0-1	16-4-1
at UT Arlington	11/18/2022	62-43	W	3-2-1	18-4-2	2-2-0	7-8-0	DNP	0-6-0	7-7-4	6-3-2	0-2-1	DNP	9-4-0
vs Tulane	11/21/2022	75-66	W	1-1-0	22-6-3	6-2-0	7-6-3	DNP	7-4-0	11-10-5	13-2-0	DNP	DNP	DNP
vs Kansas St.	11/22/2022	87-96	Lot	7-2-0	20-2-1	0-2-1	10-2-1	DNP	4-3-0	17-4-10	10-0-1	DNP	DNP	DNP
vs Akron	11/23/2022	62-58	W	0-0-0	16-1-1	2-2-0	6-10-4	DNP	3-2-0	10-5-4	5-4-2	DNP	DNP	DNP
Sam Houston	11/28/2022	78-60	W	0-0-0	16-2-1	0-1-1	9-10-5	DNP	13-6-0	16-3-4	10-2-4	DNP	DNP	DNP
at LMU (CA)	12/03/2022	52-64	L	3-0-0	18-2-0	4-0-1	5-7-4	DNP	11-3-0	5-4-3	4-6-1	0-0-0	0-0-0	DNP
at Pepperdine	12/06/2022	85-77	W	10-6-0	18-2-0	7-5-0	2-2-2	DNP	9-8-0	22-3-4	8-5-2	DNP	DNP	DNP
at Oregon	12/10/2022	65-78	L	3-0-0	16-1-1	3-2-0	6-6-5	DNP	5-4-3	20-5-2	7-3-2	DNP	DNP	DNP
UC San Diego	12/14/2022	64-56	W	0-1-0	13-3-1	0-0-0	2-10-3	DNP	4-3-0	19-5-4	9-6-4	DNP	DNP	DNP
Norfolk St.	12/21/2022	78-66	W	0-1-2	17-0-1	6-1-2	7-11-2	2-0-0	9-2-0	12-3-4	2-4-8	DNP	0-0-0	DNP
Boise St.	12/28/2022	74-72	W	8-0-0	14-4-2	1-3-0	3-4-1	DNP	8-1-0	20-2-5	7-7-4	0-2-2	DNP	DNP
at Air Force	12/31/2022	75-69	W	0-2-1	28-3-2	2-0-0	6-6-3	DNP	6-3-0	14-4-4	3-4-2	0-2-0	DNP	DNP
Colorado St.	01/04/2023	80-69	W	5-3-1	16-1-4	0-2-0	10-7-2	DNP	12-3-1	15-2-3	6-2-1	0-2-2	DNP	DNP
at San Jose St.	01/07/2023	67-40	W	3-2-1	12-3-0	5-0-0	9-10-4	0-1-0	15-9-0	11-5-3	0-3-1	4-2-2	0-1-0	DNP
at San Diego St.	01/10/2023	65-74	L	0-2-0	11-1-0	7-3-1	10-6-1	DNP	17-7-0	12-5-5	1-1-2	0-0-0	DNP	DNP
Utah St.	01/13/2023	85-70	W	0-1-0	21-2-4	0-4-1	4-5-4	DNP	8-4-1	28-2-5	0-4-1	0-1-1	DNP	DNP
at Boise St.	01/17/2023	62-77	L	0-1-0	15-3-0	3-1-0	2-10-2	DNP	8-3-2	12-2-1	7-5-1	3-1-1	DNP	DNP
New Mexico	01/23/2023	97-94	Wot2	0-0-0	22-2-2	4-2-0	13-13-3	DNP	2-2-1	20-1-4	7-4-9	1-0-1	DNP	DNP
at UNLV	01/28/2023	62-68	L	6-0-0	15-2-1	2-1-0	13-4-1	DNP	7-5-0	14-5-6	3-1-4	0-5-0	DNP	DNP



2022-23 PER 40 MIN



2022-23 Nevada Men's Basketball Season Box - Average per 40 Minutes All games

Page 1/1 as of Jan 31, 2023

##	Player	min	fgm	fga	pct	3fgm	3fga	pct	ftm	fta	pct	oreb	dreb	treb	pf	а	to	blk	stl	pts
50	BAKER, Will	40	7.9	14.5	.545	1.1	3.2	.341	4.4	5.3	.838	1.6	6.5	8.1	3.9	1.6	2.9	0.6	1.1	21.3
13	BLACKSHEAR, Kenan	40	6.1	13.5	.456	0.6	2.7	.229	5.3	6.5	.812	0.6	4.9	5.4	3.7	5.7	4.2	0.3	2.2	18.2
14	COLEMAN, Tre	40	2.6	5.8	.443	1.0	2.9	.333	1.5	2.0	.735	1.0	3.4	4.5	3.2	3.5	1.3	1.1	1.2	7.6
11	DAVIDSON, Nick	40	5.3	10.7	.495	2.0	4.9	.400	5.0	6.2	.810	3.4	5.5	8.9	5.7	8.0	2.1	0.9	1.1	17.5
34	FLANNIGAN, John	40	0.0	12.9	.000	0.0	6.4	.000	0.0	0.0	.000	0.0	6.4	6.4	0.0	6.4	6.4	0.0	0.0	0.0
20	FOSTER, Daniel	40	1.5	3.5	.438	0.2	1.1	.200	0.4	1.3	.333	1.8	4.2	5.9	5.5	3.1	2.4	0.4	1.5	3.7
42	HYMES, K.J.	40	7.3	11.0	.667	1.2	1.2	1.000	6.1	11.6	.526	4.3	6.7	11.0	7.3	1.2	1.2	7.3	0.6	22.0
2	LUCAS, Jarod	40	5.6	14.1	.393	3.1	8.0	.386	5.3	6.3	.843	0.3	2.4	2.6	1.4	1.6	1.3	0.0	0.4	19.5
3	PETTIGREW, Trey	40	3.6	11.1	.329	1.2	4.8	.242	1.9	2.5	.765	0.9	4.8	5.7	4.8	1.3	1.7	0.9	0.6	10.3
1	POWELL, Tyler	40	3.1	8.7	.360	2.1	5.4	.387	0.5	1.2	.429	1.0	3.8	4.9	4.2	1.4	1.4	0.2	0.7	8.9
10	WIGINGTON, Snookey	40	0.0	0.0	.000	0.0	0.0	.000	22.3	22.3	1.000	0.0	11.2	11.2	22.3	0.0	0.0	0.0	0.0	22.3
5	WILLIAMS, Darrion	40	3.6	9.0	.400	1.4	4.5	.306	1.3	1.6	.808	2.0	8.0	10.0	3.8	3.5	1.3	0.5	2.1	9.9

Note: All statistics are pro-rated based on an average per 40-minute game.

NC44

Official Basketball Box Score - Final Utah Tech at Nevada

NC44

Official Basketball Box Score - Final **Grand Canyon at Nevada** 11/12/22 Lawlor Events Center, Reno 2022-23 Men's Basketball

Jtah '	Tech - 71		Re	cord: 0														
				FG	3P	FT	Re	bou	nds	Fo	uls	тв	۸6	то	ет	Blo	cks	+/-
NO.	Name		Min	M-A	M-A	M-A	OR	DR	TOT	PF	FD	11	~3	10	31	BS	BA	+/-
14	Dancell Leter	F	19:03	1-6	0-2	1-1	1	1	2	4	1	3	1	1	0	0	2	-5
22	Frank Staine	F	26:28	3-11	2-5	1-1	2	0	2	2	2	9	2	1	2	0	1	-3
30	Tanner Christensen	F	21:33	2-7	0-0	3-5	4	7	11	4	3	7	1	0	0	0	2	-11
3	Cameron Gooden	G	29:43	5-15	1-6	5-6	0	1	1	1	6	16	1	7	2	0	2	-9
11	Noa Gonsalves	G	32:07	5-7	3-4	0-1	0	8	8	2	1	13	3	2	2	0	1	-8
24	Jacob Nicolds		20:57	2-2	1-1	0-0	1	0	1	3	3	5	2	2	0	0	0	-8
21	Isaiah Pope		24:14	2-7	1-3	5-7	2	2	4	3	3	10	1	3	0	0	1	-12
2	Trey Edmonds		18:27	1-1	0-0	4-4	1	2	3	4	2	6	1	0	0	0	0	-2
23	Hagen Wright		07:28	1-2	0-1	0-0	1	0	1	0	0	2	0	0	1	0	0	-7
Tear	n				•	•	0	1	1			0		0				
Tota	ls			22-58	8-22	19-25	12	22	34	23	21	71	12	16	7	0	9	-13
					•		•				-	Tech	nica	l Fo	uls:	Lete	2 no	5:5

| Shooting By Pr | st FG% 11.31 | 3PT% 6-12 | FT% 11-13 | 2nd FG% 11.27 | 3PT% 2-10 | FT% 8-12 | GM FG% 22-58 | 3PT% 8-22 | FT% 19-25 35.5% 50.0% 84.6% 40.7% 20.0% 66.7% 37.9% 36.4% 76.0%

Gran	d Canyon - 46		Re	cord: 2	4													
				FG	3P	FT	Re	bou	nds	Fo	uls	TP	40	то	ст	Blo	cks	+/-
NO.	Name		Min	M-A	M-A	M-A	OR	DR	TOT	PF	FD	IP	AS	10	31	BS	BA	T/-
24	Yvan Ouedraogo	F	25:53	3-4	0-0	0-1	3	2	5	3	2	6	0	1	0	1	1	-9
30	Gabe McGlothan	F	32:26	1-6	0-3	0-0	1	7	8	2	2	2	1	1	0	0	1	-9
0	Ray Harrison	G	33:18	1-10	0-5	1-2	1	2	3	2	1	3	2	2	0	0	1	-13
10	Jovan Blacksher Jr.	G	36:44	6-14	1-4	3-3	0	1	1	3	3	16	3	3	1	0	0	-19
20	Noah Baumann	G	23:45	1-7	0-4	0-0	0	5	5	1	1	2	0	0	0	0	1	-15
2	Chance McMillian		30:13	3-9	3-4	4-4	1	3	4	3	3	13	1	0	0	0	0	-10
13	Aidan Igiehon		06:27	0-1	0-0	1-2	0	3	3	0	1	1	0	0	0	0	1	4
55	Walter Ellis		80:80	1-4	1-3	0-0	0	3	3	3	0	3	0	0	0	0	0	10
33	Isaiah Shaw		01:39	0-0	0-0	0-0	1	0	1	0	0	0	0	0	0	0	0	-4
21	Logan Landers		01:27	0-0	0-0	0-0	0	0	0	1	0	0	0	0	0	0	0	0
Tear	n						3	2	5			0		2				
Tota	ls			16-55	5-23	9-12	10	28	38	18	13	46	7	9	1	1	5	-13
										•			1	ech	nical	Fou	ıls: N	IONE

Shooti	ng By Pe	riod
1st FG%	8-26	30.8%
3PT%	3-12	25.0%
FT%	5-6	83.3%
2 nd FG%	8-29	27.6%
3PT%	2-11	18.2%
FT%	4-6	66.7%
GM FG%	16-55	29.1%
3PT%	5-23	21.7%
FT%	9-12	75.0%
Dead	Ball Rebo	unds: 1, (

s то	TP A	то		Blocks BS BA	+
3 0	8 3	0	0	1 0	2
6	13 1	6	3	1 0	1
3 1	17 3	1	0	0 0	1
7 3	9 7	3	4	0 0	1
2 2	3 2	2	0	1 0	-1
3 0	15 3	0	1	1 0	1
0	8 1	0	0	5 0	-
0 0	11 0	0	0	0 0	7
0	0 1	0	2	0 0	8
0	0	0			
1 12	84 2	12	10	9 0	1
_	_	-			12 10 9 0

| Shooting By Pr | st FG% 13-26 | 3PT% 2-9 | FT% 16-20 | 2nd FG% 16-32 | 3PT% 4-11 | FT% 4-6 | GM FG% 29-58 | 3PT% 6-20 | FT% 20-26 50.0% 22.2% 80% 50.0% 36.4% 66.7% 50.0% 30.0% 76.9%

leva	da - 59		Re	cord: 2	-0													
				FG	3P	FT	Re	bou	ınds	Fo	Fouls		40	то	СТ	Blo	cks	+
NO.	Name		Min	M-A	M-A	M-A	OR	DR	TOT	PF	FD	11	AS	10	31	BS	BA	7
14	Tre Coleman	F	32:08	1-2	1-2	2-2	0	2	2	2	1	5	2	0	0	0	0	ć
50	Will Baker	С	22:10	3-9	3-4	0-0	0	2	2	1	1	9	0	2	0	0	0	4
2	Jarod Lucas	G	33:00	2-9	1-3	4-4	0	3	3	1	5	9	1	0	0	0	0	1
13	Kenan Blackshear	G	36:44	8-16	1-5	3-4	0	6	6	2	3	20	5	1	1	0	1	19
20	Daniel Foster	G	14:15	0-4	0-2	0-0	2	2	4	1	1	0	0	2	1	1	0	-7
5	Darrion Williams		18:04	2-4	0-1	2-3	0	5	5	1	2	6	0	0	1	1	0	2
42	K.J. Hymes		12:05	0-0	0-0	3-5	3	2	5	3	4	3	0	0	0	1	0	4
11	Nick Davidson		16:42	0-2	0-1	2-2	1	4	5	1	1	2	0	1	0	1	0	10
1	Tyler Powell		05:51	0-1	0-1	0-0	0	2	2	0	0	0	0	0	0	0	0	2
3	Trey Pettigrew		09:01	2-4	1-2	0-0	0	2	2	1	0	5	0	0	1	1	0	11
Tean	n						0	1	1			0		0				
Tota	ls			18-51	7-21	16-20	6	31	37	13	18	59	8	6	4	5	1	13
										•			Т	echr	nical	Fou	ls: N	ON

1		ng By P	eriod
ı	1st FG%	9-28	32.1%
1	3PT%	2-8	25.0%
ı	FT%	4-5	80%
l	2 nd FG%	9-23	39.1%
ı	3PT%	5-13	38.5%
ı	FT%	12-15	80%
ı	GM FG%	18-51	35.3%
ı	3PT%	7-21	33.3%
ı	FT%	16-20	80.0%
ı	Dead	Ball Rebo	ounds: 3, 0

-
11
- 11

	Utah T Nevad							
Biggest lead	6 (1 st 16:17)	20 (2 nd 4:29)						
Best Scoring Run	5 (1 st 8:07)	8 (1 st 3:17)						
Lead Changes		1						
Times Tied	-	6						
Time with Lead	11:18	24:29						

Points from	Utah T	Nevada	Period by Period Scoring							
Turnovers	18	17		1st	2nd	TOT				
Paint	28	38		39	32					
Second Chance	13	13	Utah T			71				
Fast Breaks	14	13	Nevada			84				
Bench	23	34	Nevada	44	40	84				

	GCU	NEV					
Biggest lead	7 (2 nd 14:54)	13 (2 nd 2:44)					
Best Scoring Run	8 (2 nd 16:43)	13 (2 nd 9:41)					
Lead Changes	(3					
Times Tied	3						
Time with Lead	15:23	20:09					

Points from	GCU	NEV	1	Period	by Pe	riod S	coring
Turnovers	5	9			1st	2nd	TOT
Paint	20	18					
Second Chance	4	3		GCU	24	22	46
Fast Breaks	2	6		NEV	24	35	59
Bench	17	16		NEV	24	35	59



Official Basketball Box Score - Final William Jessup at Nevada

Official Basketball Box Score - Fina Nevada at UT Arlington 11/18/22 College Park Center, Arlingtor 2022-23 Men's Basketball

Officials: Mike Scyphers, Winston Stith, Jeff Wooter

William Jessup - 54 FG M-A 0-6 4-8 4-11 3-5 2-4 0-2 2-8 2-5 2-8 0-1 1-2 3P FT
M-A M-A
0-2 0-0
3-6 0-2
2-8 0-3
2-3 0-0
0-1 1-2
0-0 0-0
1-6 0-0
0-1 0-0
0-3 0-0
0-1 2-2
0-0 2-2
0-0 1-2 NO. Name 00 Cash Williams OR DR TOT PF FD 00 Cash Williams
1 Jordan Adams
1 Jordan Adams
1 Myles Corey
25 Jayden DeJoseph
32 Ashley Verma
33 Charlie Garrison
5 Nigel McKay
10 Ty Arhis
4 Jahveon Medearis
4 Jahveon Medearis
24 King Calhoun
21 Luke Sayre
30 David McCants
Tearm 26:45 22:27 25:13 22:05 13:34 14:19 16:10 17:38 15:28 10:53 09:21 0-0 1-2 0-0 32 20 16 54 16 14 5 0 4 -44

+/-	Shootii	ng By Pe	eriod
+/-	1st FG%	7-31	22.6%
-27	3PT%	4-19	21.1%
24	FT%	0-1	0%
-37	2 nd FG%	13-29	44.8%
-20	3PT%	4-12	33.3%
-11	FT%	6-12	50%
22	GM FG%	20-60	33.3%
17	3PT%	8-31	25.8%
19	FT%	6-13	46.2%
19	Dead	Ball Rebo	unds: 2, 0
-4			

Nevada - 62 Record:										
			FG							
NO.	Name		Min	M-A						
5	Darrion Williams	F	23:41	4-7						
14	Tre Coleman	F	23:06	3-5						
50	Will Baker	С	24:43	3-5						
2	Jarod Lucas	G	33:53	7-16						
13	Kenan Blackshear	G	23:04	2-3						
42	K.J. Hymes		15:17	3-4						
20	Daniel Foster		07:03	0-1						
3	Trey Pettigrew		13:29	1-3						
11	Nick Davidson		21:15	0-6						
1	Tyler Powell		14:29	0-2						

	Re	cord: 4-	0																
		FG	3P	FT	Re	Rebounds		Fouls		s Fo		TP	D AC	AS	то	ST	Blo	cks	+/-
	Min	M-A	M-A	M-A	OR	DR	TOT	PF	FD	11-	но	10	31		BS	BA	+/-		
F	23:41	4-7	1-3	1-1	1	7	8	4	3	10	0	2	3	0	0	18			
F	23:06	3-5	0-1	0-0	1	2	3	5	1	6	2	3	1	0	0	18			
С	24:43	3-5	0-1	4-4	1	4	5	1	3	10	1	0	0	0	0	8			
G	33:53	7-16	2-7	2-5	0	4	4	1	3	18	2	3	0	0	0	19			
G	23:04	2-3	0-1	3-4	1	6	7	5	4	7	4	3	1	0	0	20			
	15:17	3-4	0-0	3-7	0	4	4	4	6	9	0	0	0	5	0	11			
	07:03	0-1	0-1	0-0	1	1	2	0	1	0	1	0	1	0	0	1			
	13:29	1-3	0-1	0-1	0	2	2	3	1	2	0	2	0	0	0	-7			
	21:15	0-6	0-3	0-0	1	5	6	3	1	0	0	2	0	0	1	-4			
	14:29	0-2	0-1	0-0	1	1	2	1	0	0	1	0	0	1	0	11			
					1	0	1			0		2							
		23-52	3-19	13-22	8	36	44	27	23	62	11	17	6	6	1	19			

Shooti	ng By Pe	riod
1 st FG%	10-27	37.0%
3PT%	1-11	9.1%
FT%	5-10	50%
2 nd FG%	13-25	52.0%
3PT%	2-8	25.0%
FT%	8-12	66.7%
GM FG%	23-52	44.2%
3PT%	3-19	15.8%
FT%	13-22	59.1%

														·····		-		J. 1.
Neva	da - 98		Re	cord: 3-	0													
				FG	3P	FT	Re	bou	nds	Fo	uls	ТР	AS	то	ст	Blo	cks	+/-
NO.	Name		Min	M-A	M-A	M-A	OR	DR	TOT	PF	FD	11-	АЗ	10	31	BS	ВА	+/-
14	Tre Coleman	Т	22:55	2-4	1-3	1-2	0	4	4	1	1	6	2	1	1	3	0	18
42	K.J. Hymes	F	21:30	6-10	2-2	2-4	2	2	4	3	5	16	1	2	1	1	0	17
2	Jarod Lucas	G	28:30	6-12	5-10	2-2	0	2	2	0	1	19	1	1	0	0	0	36
13	Kenan Blackshear	G	28:50	3-6	1-2	5-6	1	9	10	1	3	12	10	2	2	0	0	42
20	Daniel Foster	G	18:01	3-3	0-0	0-2	0	3	3	2	3	6	2	0	0	0	0	13
5	Darrion Williams		21:58	3-5	1-1	0-0	1	10	11	2	0	7	3	0	2	0	0	24
11	Nick Davidson		18:30	4-5	2-2	8-9	2	2	4	2	5	18	0	1	0	0	0	27
3	Trey Pettigrew		22:32	3-8	2-5	4-4	1	3	4	3	2	12	2	1	0	0	0	29
1	Tyler Powell		15:24	1-4	0-1	0-0	1	0	1	2	0	2	1	0	0	0	0	14
34	John Flannigan		01:50	0-2	0-1	0-0	0	0	0	0	0	0	1	1	0	0	0	0
Tea	n						0	2	2			0		0				
Tota	ils			31-59	14-27	22-29	8	37	45	16	20	98	23	9	6	4	0	44

ng By Pe	erioa
11-27	40.7%
7-13	53.8%
13-18	72.2%
20-32	62.5%
7-14	50.0%
9-11	81.8%
31-59	52.5%
14-27	51.9%
22-29	75.9%
Ball Rebo	unds: 3, 0
	7-13 13-18 20-32 7-14 9-11 31-59 14-27 22-29

JT Ar	lington - 43	Re	cord: 2-	2													
			FG	3P	FT	Re	bou	nds	Fo	uls	f	AS	Τ0	СТ.	Blo	cks	+/-
NO.	Name	Min	M-A	M-A	M-A	OR	DR	TOT	PF	FD	IP	AS	10	31	BS	BA	+/-
22	Shemar Wilson F	22:11	1-7	0-0	4-6	7	7	14	4	4	6	0	2	0	0	2	-3
00	Aaron Cash G	20:55	1-5	1-5	0-0	0	2	2	3	1	3	1	4	2	0	0	-11
3	Taj Anderson G	21:45	1-9	0-6	0-0	0	2	2	1	2	2	1	0	0	0	0	-24
4	Kyron Gibson G	22:24	0-2	0-0	3-8	0	3	3	3	6	3	0	4	2	0	0	-13
55	Marion Humphrey G	23:14	1-7	0-1	5-7	1	1	2	3	5	7	1	2	3	0	0	-15
2	Brandon Walker	20:26	1-6	0-1	2-3	3	2	5	1	4	4	0	1	0	0	3	-7
21	Pedro Castro	12:07	1-3	1-3	2-2	1	0	1	1	1	5	0	0	0	0	0	-7
23	Dario Domingos	13:43	1-5	0-0	2-2	0	2	2	2	1	4	0	1	1	0	1	-16
1	Chendall Weaver	22:07	1-3	1-2	0-0	2	4	6	4	1	3	1	0	0	0	0	-4
5	Brandyn Talbot	14:10	1-8	0-7	2-2	0	1	1	0	1	4	0	0	0	0	0	-1
24	Montez Young Jr.	06:58	1-1	0-0	0-0	1	0	1	1	0	2	0	0	0	1	0	6
Tear	n					0	1	1			0		0				
Tota	ls		10-56	3-25	20-30	15	25	40	23	26	43	4	14	8	1	6	-19
												Te	echn	ical	Fou	ls::N	ONE

/-	Shootii	ng By Po	eriod
	1st FG%	6-33	18.2%
3	3PT%	1-13	7.7%
11	FT%	5-8	62.5%
24	2 nd FG%	4-23	17.4%
13	3PT%	2-12	16.7%
15	FT%	15-22	68.2%
7	GM FG%	10-56	17.9%
7	3PT%	3-25	12.0%
16	FT%	20-30	66.7%
4	Dead	Ball Rebo	ounds: 4, 1
4			

	WJU	NEV
Biggest lead	2 (1 st 19:37)	46 (2 nd 4:37)
Best Scoring Run	5(1 st 9:06)	13(1 st 4:39)
Lead Changes		1
Times Tied	-	0
Time with Lead	01:17	38:20

oints from	WJU	NEV	Period	by Pe	eriod S	coring
ırnovers	8	17		1st	2nd	TOT
aint	22	30	WJU	18	36	54
econd Chance	7	11	WJU	16	36	54
st Breaks	5	15	NEV	42	56	98
ench	20	39	NEV	42	36	98

	NEV	UTA
Biggest lead	22 (2 nd 3:04)	0 (1 st 20:00)
Best Scoring Run	9(1st 4:39)	8(1 st 0:54)
Lead Changes	C	
Times Tied	C	
Time with Lead	38:36	00:00

				101	Cillica	i i ouis.
Points from	NEV	UTA	Period	by Pe	eriod S	coring
urnovers	17	7		1st	2nd	TOT
Paint	34	10	NEV		-00	
Second Chance	11	12	NEV	26	36	62
ast Breaks	5	6	UTA	18	25	43
Bench	11	22	UIA	18	25	43

NC44

Nevada at Tulane

fficial Basketball Box Score - Fin **Nevada at Kansas St.** Gray Gymnasium, George Town, C 2022-23 Men's Basketball NC44

12-21 4-9 10-12 14-26 4-10 10-13 2-7 1-3 2-2 57.1% 44.4% 83.3% 53.8% 40.0% 76.9% 28.6% 33.3% 100% 51.9% 40.9%

3PT% FT% :OT FG% 3PT% FT%

M FG% 28-54 3PT% 9-22

																	Offi	icials:	Jı
Neva	da - 75		Re	cord: 5	-0														
				FG	3P	FT	Re	bοι	ınds	Fo	uls	ΤP	2	то	СТ	Blo	cks	+/-	l
NO.	. Name		Min	M-A	M-A	M-A	OR	DR	TOT	PF	FD	IP	AS	10	31	BS	BA	+/-	l
5	Darrion Williams	F	24:35	3-4	1-2	0-0	1	5	6	4	0	7	3	2	0	2	0	19	l
14	Tre Coleman	F	31:53	4-6	4-5	1-2	0	2	2	4	1	13	0	1	0	2	0	14	l
50	Will Baker	С	24:30	1-7	0-2	6-6	2	5	7	3	4	8	0	2	1	0	0	-2	l
2	Jarod Lucas	G	36:09	4-13	3-7	11-12	0	6	6	0	6	22	3	0	0	0	0	12	l
13	Kenan Blackshear	G	37:51	2-7	0-2	7-8	2	8	10	4	8	11	5	8	0	0	2	8	l
3	Trey Pettigrew		18:22	1-4	1-4	3-4	1	1	2	1	4	6	0	0	1	1	0	-10	l
11	Nick Davidson		20:35	2-2	1-1	2-4	1	3	4	3	2	7	0	2	1	0	0	7	l
1	Tyler Powell		06:05	0-1	0-1	1-2	0	1	1	1	1	1	0	1	0	0	1	-3	l
Tea	m						2	0	2			0		0					l
Tota	als			17-44	10-24	31-38	9	31	40	20	26	75	11	16	3	5	3	9	ı

4-20 3-9 18-23 3PT% FT% PT% 3PT% FT% GM FG% 3PT% FT% 13-24 5 7-15 4 13-15 8 17-44 3 10-24 4 31-38 8

Shooting By Period

st FG% 12-32 37.55

3PT% 3-15 72.00*

pf FG% 12-32 37.5

3PT% 4-13 30.8

FT% 6-9 66.7

GM FG% 24-64 37.5

3PT% 7-28 25.6

FT% 1-16 68.4

Dead Ball Rebounds:

0.0%		NO.	Name
3.3%		5	Darrion Williams
8.3%		14	Tre Coleman
4.2%		50	Will Baker
6.7%		2	Jarod Lucas
6.7%		13	Kenan Blackshear
8.6%		11	Nick Davidson
1.7%		3	Trey Pettigrew
1.6%		1	Tyler Powell
ls: 3. 0		Tean	n
, 0	- 1	Tota	ls

						31		116					TP			ST	Dio		+/-
	NO.	Name		Min	M-A	M-A	M-A	OR	DR	TOT	PF	FD	<u>.</u>	ž	10	31	BS	BA	+/-
	5	Darrion Williams	F	26:55	3-4	2-3	2-2	1	1	2	5	1	10	1	0	2	0	0	1
ı	14	Tre Coleman	F	41:21	4-7	2-3	0-2	0	0	0	2	3	10	1	1	2	0	1	-13
	50	Will Baker	С	32:49	8-13	0-2	3-3	1	4	5	5	3	19	2	3	0	1	0	2
	2	Jarod Lucas	G	38:35	6-12	4-9	4-5	0	2	2	1	3	20	1	1	0	0	0	-10
	13	Kenan Blackshear	G	42:41	4-9	0-2	9-10	1	3	4	5	7	17	10	4	2	1	1	-6
1	11	Nick Davidson		14:09	1-2	0-0	2-3	1	2	3	4	2	4	0	2	0	2	1	-9
	3	Trey Pettigrew		17:41	0-5	0-2	0-0	0	2	2	4	0	0	1	0	0	0	0	-5
	1	Tyler Powell		10:49	2-2	1-1	2-2	2	0	2	1	1	7	0	0	0	0	0	-5
т	ear	n						0	2	2			0		0				
					28-54	0.22	22-27	6	16	22	27	20	87	16	11	6	4	3	
	Tota	as St 96		Re	20-54 cord: 5-		22:21	U				20	07	-				ıls::N	-9 ONE
				Re			FT			inds		uls		Te	echn	ical	Fou		ONE
۲	Cans			Re	cord: 5-	0		Re	bou		Fo		TP	Te		ical	Fou	ls::N	-
K	ans	as St 96	F		cord: 5-	3P	FT	Re	bou	inds	Fo	uls		Te	echn	ical	Fou	ls::N	ONE
K	ans	as St 96 Name		Min	cord: 5- FG M-A	3P M-A	FT M-A	Re	bou	inds TOT	Fo	uls	TP	AS	TO	ST	Fou Blo	ocks	+/-
۲	NO.	nas St 96 Name David N'Guessan		Min 26:57	FG M-A	3P M-A	FT M-A 0-2	Re or 4	bou DR	inds TOT 8	Fo	uls FD	TP 8	AS	TO 0	ST	Fou Blo	ocks BA	+/-
۲	NO. 3	Name David N'Guessan Keyontae Johnson	F	Min 26:57 40:28 37:34	FG M-A 4-6 8-13	3P M-A 0-0 2-3	FT M-A 0-2 10-11	Re or 4	DR 4	inds TOT 8	Fo	uls FD 3	TP 8 28	AS	TO 0 5	ST 0	Bio BS 2	ocks BA	+/- 12 7
	NO.	Name David N'Guessan Keyontae Johnson Nae'Qwan Tomlin	F	Min 26:57 40:28 37:34	FG M-A 4-6 8-13 2-6	3P M-A 0-0 2-3 1-2	FT M-A 0-2 10-11 4-4	Re or 4 2	DR 4 7 4	101 8 9 4	Fo PF 3 1 1	uls FD 3 10 3	TP 8 28 9	AS 2 1 1	TO 0 5 0	ST 0 1 0	Bio BS 2 1 0	ocks BA 0 2	+/- 12 7 6
	NO. 3 11 35 1	nas St 96 Name David N'Guessan Keyontae Johnson Nae'Owan Tomlin Markquis Nowell	F F G	Min 26:57 40:28 37:34 40:44	FG M-A 4-6 8-13 2-6 10-20	3P M-A 0-0 2-3 1-2 2-7	FT M-A 0-2 10-11 4-4 7-9	Re or 4 2 0 0	DR 4 7 4	101 8 9 4	Fo PF 3 1 1	3 10 3 8	TP 8 28 9 29	AS 2 1 1	TO 0 5 0 4	ST 0 1 0	Blo BS 2 1 0	ocks BA 0 2 1	+/- 12 7 6
	NO. 3 11 35 1 5	Name David N'Guessan Keyontae Johnson Nae'Qwan Tomlin Markquis Nowell Cam Carter	F F G	Min 26:57 40:28 37:34 40:44 23:53	FG M-A 4-6 8-13 2-6 10-20 2-4	3P M-A 0-0 2-3 1-2 2-7 2-3	FT M-A 0-2 10-11 4-4 7-9 0-0	Re or 4 2 0 0	DR 4 7 4 2 1	8 9 4 2	Fo PF 3 1 1	uls 3 10 3 8 0	TP 8 28 9 29 6	AS 2 1 1	TO 0 5 0 4 0	ST 0 1 0 0 1	Bio BS 2 1 0 0 0	ocks BA 0 2 1 1	+/- 12 7 6 12 -1
	NO. 3 11 35 1 5 23	Name David N'Guessan Keyontae Johnson Nae'Qwan Tomlin Markquis Nowell Cam Carter Abayomi Iyiola	F F G	Min 26:57 40:28 37:34 40:44 23:53 06:51	FG M-A 4-6 8-13 2-6 10-20 2-4 1-1	3P M-A 0-0 2-3 1-2 2-7 2-3 0-0	FT M-A 0-2 10-11 4-4 7-9 0-0 0-0	Re or 4 2 0 0	DR 4 7 4 2 1 0	8 9 4 2	Fo PF 3 1 1	uls 3 10 3 8 0	TP 8 28 9 29 6 2	AS 2 1 1	TO 0 5 0 4 0	ST 0 1 0 0 1 0	Bic BS 2 1 0 0 0 0 0	0 2 1 1 0 0	+/- 12 7 6 12 -1
	NO. 3 11 35 1 5 23 4	Name David N'Guessan Keyontae Johnson Nae'Qwan Tomlin Markquis Nowell Cam Carter Abayomi Iyiola Tykei Greene	F F G	Min 26:57 40:28 37:34 40:44 23:53 06:51 10:43	FG M-A 4-6 8-13 2-6 10-20 2-4 1-1 1-2	3P M-A 0-0 2-3 1-2 2-7 2-3 0-0 0-0	FT M-A 0-2 10-11 4-4 7-9 0-0 0-0 0-1	Re or 4 2 0 0	DR 4 7 4 2 1 0 0	8 9 4 2 1 0 1	Fo PF 3 1 1 4 3 1 1 1	uls 3 10 3 8 0	TP 8 28 9 29 6 2	2 1 1 1 1 1 1 1 1	TO 0 5 0 4 0 2 1	ST 0 1 0 0 1 0 0 0	Blc BS 2 1 0 0 0 0 0 0 0	0 2 1 1 0 0 0	+/- 12 7 6 12 -1 -2 3

								Dead	Ball Rebo	unds: 2, 0
,	40	то	ет	Blo	cks	+/-		Shooti	ng By Pe	riod
	АЗ	10	31	BS	BA	+/-	15	FG%	14-27	51.9%
	2	0	0	2	0	12		3PT%	4-10	40.0%
ŝ	1	5	1	1	2	7		FT%	4-4	100%
	1	0	0	0	1	6	2 ⁿ	d FG%	14-27	51.9%
)	11	4	0	0	1	12		3PT%	4-7	57.1%
	1	0	1	0	0	-1		FT%	12-14	85.7%
	1	2	0	0	0	-2	:0	TFG%	5-6	83.3%
	1	1	0	0	0	3		3PT%	0-0	0.0%
	3	3	0	0	0	8		FT%	6-10	60%
	0	0	0	0	0	0	GI	II FG%	33-60	55.0%
		0						3PT%	8-17	47.1%
;	21	15	2	3	4	9		FT%	22-28	78.6%
	Τe	chn	ical	Foul	s::N	ONE		Dead	Ball Rebo	unds: 4, 0

	NEV	KSU
Biggest lead	7 (2 nd 19:15)	10 (1st OT0:37)
Best Scoring Run	9(2 nd 1:33)	9(2 nd 4:08)
Lead Changes		10
Times Tied		16
Time with Lead	14:30	20:50

Points from	NEV	KSU	Period by Period Scoring									
Turnovers	17	14		1st	2nd	OT1	TOT					
Paint	30	44				-	07					
Second Chance	9	16	NEV	38	42	7	87					
Fast Breaks	6	4	KSU	00	44	16	96					
Bench	11	16	KSU	30	44	16	90					

FT Rebounds Fouls TP AS TO ST Blocks BS BA

Tulan	e - 66	Re	cord: 3-	1													
			FG	3P	FT	Re	bοι	ınds	Fo	uls	ΤP	40	то	ет	Blo	cks	+/-
NO.	Name	Min	M-A	M-A	M-A	OR	DR	TOT	PF	FD	11	АЗ	10	31	BS	ВА	+/-
5	Collin Holloway F	23:08	4-7	1-1	0-0	1	1	2	3	1	9	0	2	1	0	1	-10
24	Kevin Cross F	14:00	2-4	0-1	1-2	0	2	2	4	2	5	1	1	0	0	0	-8
1	Sion James G	35:14	5-8	1-4	4-6	1	2	3	1	6	15	6	1	1	0	0	-13
2	Jadan Coleman G	25:20	1-9	1-7	2-3	0	1	1	4	2	5	3	1	0	0	1	-5
25	Jaylen Forbes G	37:08	8-25	4-12	4-4	2	5	7	5	5	24	0	0	5	0	1	0
4	Nobal Days	25:02	1-2	0-0	0-0	0	3	3	1	2	2	1	2	0	2	0	-1
23	R.J. McGee	13:28	0-3	0-1	0-0	1	1	2	3	0	0	0	0	1	0	1	-5
33	Tylan Pope	20:33	3-5	0-1	0-1	1	5	6	2	1	6	1	1	1	1	1	5
13	Tre' Williams	05:35	0-1	0-1	0-0	0	2	2	4	1	0	1	0	0	0	0	-8
0	Braelee Albert	00:32	0-0	0-0	0-0	0	0	0	0	0	0	0	0	0	0	0	0
Tear	n					4	0	4			0		0				
Tota	ls		24-64	7-28	11-16	10	22	32	27	20	66	13	8	9	3	5	-9

al Fouls:Coleman 1st2:00Coleman 2nd 15:16

			100	JIIIIICa	ıı Foui	5.	GUIGITIA	211 1 4	2.0000	ileinan 2
	NEV	TUL	Points from	NEV	TUL					
iggest lead	10 (2 nd 0:23)	5 (2 nd 9:47)	Turnovers	4	12	Period		d by Period :		TOT
est Scoring Run	7(1 st 17:21)	6(1 st 12:52)	Paint	10	26	╁				
ead Changes	6	i	Second Chance	10	8	1	NEV	29	46	75
imes Tied	9		Fast Breaks	3 2			TUL	32	34	66
ime with Lead	24:11	10:32	Bench	14	8	L	IUL	32	34	66

NC44

Akron at Nevada

Sam Houston at Nevada 11/28/22 Lawlor Events Center, Reno 2022-23 Men's Basketball

Akron	ı - 58		Red	ord: 3-	3													
				FG	3P	FT	Re	bou	ınds	Fo	uls	TP	AS	то	ст	Blo	cks	+/-
NO.	Name		Min	M-A	M-A	M-A	OR	DR	TOT	PF	FD	11-	AS	10	31	BS	BA	+/-
11	Sammy Hunter	T	11:45	0-4	0-2	0-0	0	0	0	1	0	0	0	0	0	0	0	-5
25	Enrique Freeman	F	35:27	4-11	0-0	1-3	2	7	9	3	6	9	2	2	0	1	2	-4
2	Greg Tribble	G	26:32	3-4	0-1	1-1	1	1	2	3	3	7	1	4	1	0	0	-6
4	Trendon Hankerson	G	37:04	3-7	2-5	0-0	0	7	7	3	1	8	0	2	0	0	0	-11
13	Xavier Castaneda	G	31:01	2-10	2-9	5-7	0	3	3	2	4	11	1	1	0	0	0	-5
1	Garvin Clarke		07:58	0-1	0-0	0-0	0	2	2	0	0	0	0	0	0	0	0	1
3	Kobe Mitchell		03:49	0-1	0-1	0-0	0	0	0	0	0	0	0	0	1	0	0	0
34	Nate Johnson		19:18	1-3	0-1	0-0	0	3	3	4	0	2	0	1	2	0	0	0
5	Tavari Johnson		26:26	9-10	3-3	0-0	0	3	3	3	0	21	4	3	2	0	1	8
0	Amani Lyles		00:40	0-0	0-0	0-0	0	0	0	0	0	0	0	0	0	0	0	2
Tear	n						3	1	4			0		1				
Tota	ls			22-51	7-22	7-11	6	27	33	19	14	58	8	14	6	1	3	-4
					•		•						Т	echr	nical	Fou	ls::N	ONE

rG% 10-26 3PT% 1-10 FT% 2 38.59 10.0% 75% FT% 3-4 /5% nd FG% 12-25 48.0% 3PT% 6-12 50.0% FT% 4-7 57.1% MFG% 22-51 43.1% 3PT% 7-22 31.8% FT% 7-11 63.6% Dead Pall Reported 4.6

NCAA
Sam Houston

FG M-A 1-3 4-6 4-13 4-9 4-7 0-1 1-4 0-5 0-2 0-1 0-1 NO. Name 1 Kaosi Ezeagu 1 Kaosi Ezeagu
12 Tristan Ikpe
2 Qua Grant
11 Javion May
24 Donte Powers
40 Kian Scroggins
13 Jaden Ray
3 Lamar Wilkerson
25 Cameron Huefiner
10 Dampo Nicholas J. F 30:54 G 26:13 G 26:35 G 23:11 09:43 19:20 17:56 09:17 04:30 11:16 10 Damon Nicholas Jr. 33 Giovanni Emejuru 0 Ron Mitchell 01:47 Anthony Wrzeszcz

Shooti	Shooting By Period									
1st FG%	10-30	33.3%								
3PT%	3-11	27.3%								
FT%	5-8	62.5%								
2 nd FG%	8-23	34.8%								
3PT%	2-6	33.3%								
FT%	14-18	77.8%								
GM FG%	18-53	34.0%								
3PT%	5-17	29.4%								
FT%	19-26	73.1%								
Dead	Ball Rebo	unds: 2, 0								

Neva	1a - 62	Re	cord: 6-	-1														
			FG	3P	FT	Re	bou	nds	Fo	uls	TD	AS	τ0	СТ	Blo	cks		ı
NO.	Name	Min	M-A	M-A	M-A	OR	DR	TOT	PF	FD	IP	AS	10	31	BS	BA	+/-	П
5	Darrion Williams F	36:58	1-6	1-3	3-3	3	7	10	2	2	6	4	0	2	0	0	7	П
14	Tre Coleman F	32:35	2-5	1-2	0-0	2	2	4	3	1	5	2	0	0	0	0	11	П
50	Will Baker C	31:19	8-14	1-1	3-4	2	4	6	1	3	20	2	3	1	1	0	10	П
2	Jarod Lucas G	32:51	5-15	4-9	2-2	0	1	1	1	3	16	1	1	0	0	1	10	П
45	Kenan Blackshear G	31:08	3-7	1-2	3-4	0	5	5	2	10	10	4	2	0	0	0	7	П
11	Nick Davidson	16:29	1-5	1-3	0-0	0	2	2	3	0	3	0	2	0	0	0	-3	П
3	Trey Pettigrew	10:30	1-4	0-0	0-0	1	1	2	1	0	2	0	1	0	2	0	-9	П
1	Tyler Powell	08:10	0-1	0-1	0-0	0	0	0	1	0	0	0	0	0	0	0	-13	П
Tear	n					2	1	3			0		0					ľ
Tota	ls		21-57	9-21	11-13	10	23	33	14	19	62	13	9	3	3	1	4	

Shooti	ng By Pe	eriod
1st FG%	7-27	25.9%
3PT%	1-8	12.5%
FT%	5-6	83.3%
2 nd FG%	14-30	46.7%
3PT%	8-13	61.5%
FT%	6-7	85.7%
GM FG%	21-57	36.8%
3PT%	9-21	42.9%
FT%	11-13	84.6%

neva	1a - 78		He	cora: /-	-1													
				FG	3P	FT	Re	bοι	ınds	Fo	uls	тп	AS	то	ст	Blo	cks	+/-
NO.	Name		Min	M-A	M-A	M-A	OR	DR	TOT	PF	FD	11-	AS	10	31	BS	BA	+/-
5	Darrion Williams	F	34:16	3-8	2-5	1-2	3	7	10	1	2	9	5	1	2	0	0	18
14	Tre Coleman	F	28:40	3-8	1-5	3-4	0	2	2	4	3	10	4	2	1	1	0	14
50	Will Baker	С	24:10	3-6	1-3	7-9	1	6	7	1	6	14	2	1	2	2	0	5
2	Jarod Lucas	G	38:33	4-7	2-3	6-6	0	2	2	0	2	16	1	0	1	0	0	21
13	Kenan Blackshear	G	21:21	4-10	1-2	7-11	2	1	3	4	6	16	4	1	0	1	0	18
3	Trey Pettigrew		16:00	0-2	0-2	0-0	0	1	1	3	2	0	1	3	0	1	0	-1
11	Nick Davidson		24:27	4-6	3-4	2-2	1	5	6	4	2	13	0	0	0	0	1	16
1	Tyler Powell		12:33	0-2	0-1	0-0	0	0	0	3	0	0	0	2	0	0	0	-1
Tea	n						2	3	5			0		0				
Tota	ils			21-49	10-25	26-34	9	27	36	20	23	78	17	10	6	5	1	18
				-			-	-		. ot.	0.50		-	eto c	an .		401	4 04

_			
1	Shootii	ng By Pe	eriod
П	1 st FG%	7-19	36.8%
1	3PT%	4-12	33.3%
ı	FT%	11-16	68.8%
ı	2 nd FG%	14-30	46.7%
l	3PT%	6-13	46.2%
ı	FT%	15-18	83.3%
	GM FG%	21-49	42.9%
ı	3PT%	10-25	40.0%
L	FT%	26-34	76.5%
1	Dead	Ball Rebo	unds: 3, 0
1			

Technical Fouls:Blackshear	1st18:50Lucas	1st9:53Pettigrew 1st1	:33

	SHSU	NEV							
	31130	INEA	Points from	SHSU	NEV	Period b	v Do	riad C	ooring
Biggest lead	6 (1st 14·10)	21 (2nd 3:20)			47	renou b	_		
	- , -,	(/	Turnovers	9	17		1st	2nd	TOT
Best Scoring Run	11(1 st 15:54)	9(1 st 3:35)	Paint	22	20				
ead Changes		2	Second Chance	10	10	SHSU	28	32	60
imes Tied	:	3	Fast Breaks	11	12	NEV	29	49	78
Time with Lead	11:02	25:52	Bench	15	13	NEV	29	49	78

	AKR	NEV
Biggest lead	8 (1 st 2:20)	7 (1 st 16:10)
Best Scoring Run	7(1 st 11:02)	8(2 nd 16:37)
Lead Changes		6
Times Tied		4
Time with Lead	26:10	10:37

Points from	AKR	NEV	Period by Period Scoring							
Turnovers	13	12		1st	2nd	TOT				
Paint	24	18	AKR	24	34	58				
Second Chance	8	6	AKH	24	34	58				
Fast Breaks	10	5	NEV	20	42	62				
Bench	23	5	NEV	20	42	62				

Technical Fouls::NONE



Official Basketball Box Score - Final

Nevada at LMU

12/03/22 Albert Gersten Pavilion, Los Angeles
2022-23 Men's Basketball

NC44

Official Basketball Box Score - Final Nevada at Pepperdine 12/06/22 Firestone Fieldhouse, Malibu, Calf. 2022-23 Men's Basketball

`																Offic	ials: V	erne l
Neva	da - 52		Re	cord: 7	-2													
				FG	3P	FT	Re	bοι	ınds	Fo	uls	TP	40	то	ет	Blo	cks	+/-
NO.	Name		Min	M-A	M-A	M-A	OR	DR	TOT	PF	FD	11	AS	10	31	BS	BA	+/-
5	Darrion Williams	F	33:10	2-8	1-4	0-0	2	5	7	1	2	5	4	1	1	0	1	-7
14	Tre Coleman	F	32:30	0-3	0-1	4-4	1	5	6	3	2	4	1	1	1	0	1	-13
50	Will Baker	С	18:42	1-6	0-3	0-0	0	1	1	3	2	2	0	0	0	0	1	-11
2	Jarod Lucas	G	34:50	6-12	4-7	2-3	0	2	2	2	3	18	0	1	1	0	0	-13
13	Kenan Blackshear	G	32:20	2-12	0-2	1-2	0	4	4	2	3	5	3	4	0	0	1	-12
11	Nick Davidson		21:18	2-3	1-2	6-6	0	3	3	2	3	11	0	2	1	2	0	-1
20	Daniel Foster		08:29	0-2	0-1	0-0	0	0	0	2	2	0	0	0	1	0	1	-4
3	Trey Pettigrew		09:43	2-3	0-0	0-0	0	0	0	1	0	4	1	0	0	0	0	-6
1	Tyler Powell		08:01	1-2	1-1	0-0	0	0	0	1	0	3	0	0	0	0	0	4
34	John Flannigan		00:57	0-0	0-0	0-0	0	0	0	0	0	0	0	0	0	0	0	3
Tear	n						2	1	3			0		0		•		
Tota	de			1C E1	7.01	12.15	_	21	26	17	17	EΩ	0	0	_	2	-	10

1st FG%		
1 . 1 0 /0	13-29	44.8%
3PT%	5-11	45.5%
FT%	2-2	100%
2 nd FG%	3-22	13.6%
3PT%	2-10	20.0%
FT%	11-13	84.6%
GM FG%	16-51	31.4%
3PT%	7-21	33.3%
FT%	13-15	86.7%
Dead	Ball Rebo	unds: 0, 1

| Shooting By Period | 1st FG% | 14-35 | 40.0% | 3PT% | 5-14 | 35.7% | FT% | 0-0 | 0.21 | 47.6% | 3PT% | 1-6 | 16.7% | FT% | 10-16 | 62.5% | GM FG% | 24-56 | 42.9% | 3PT% | 62.09 | 30.0% | FT% | 10-16 | 62.5% | Dead Ball Rebounds: 5.1

Neva	da - 85		Re	cord: 8-	2																	
				FG	3P	FT	Re	bou	ınds	Fo	uls	TP	40	то	ОТ.	Blo	cks	+/-		Shootii	ng By Pe	eriod
NO.	Name		Min	M-A	M-A	M-A	OR	DR	TOT	PF	FD	IP	AS	10	31	BS	BA	+/-	1 st	FG%	15-34	44.1%
5	Darrion Williams	F	28:52	1-8	0-2	0-0	1	1	2	3	0	2	2	1	3	1	2	6		3PT%	3-13	23.1%
14	Tre Coleman	F	28:34	2-5	0-2	4-6	1	4	5	3	4	8	2	1	0	1	0	10		FT%	4-7	57.1%
50	Will Baker	С	19:15	3-6	0-0	3-3	0	4	4	1	2	9	0	3	0	0	0	-3	2 nd	FG%	14-27	51.9%
2	Jarod Lucas	G	37:15	5-10	2-6	6-6	0	2	2	1	6	18	0	0	1	0	0	10		3PT%	4-8	50.0%
13	Kenan Blackshear	G	33:52	7-15	2-4	6-7	0	3	3	3	4	22	4	4	0	0	0	-4		FT%	16-17	94.1%
11	Nick Davidson		25:36	4-8	1-4	0-0	4	4	8	3	0	9	0	1	2	1	0	11	GM	IFG%	29-61	47.5%
3	Trey Pettigrew		14:42	3-5	0-1	1-1	0	5	5	3	2	7	0	0	0	0	0	0		3PT%	7-21	33.3%
1	Tyler Powell		11:54	4-4	2-2	0-1	1	5	6	1	1	10	0	0	0	0	0	10		FT%	20-24	83.3%
Tea	m						1	3	4			0		0					_	Dead	Ball Rebo	unds: 2, 0
Tota	nls			29-61	7-21	20-24	8	31	39	18	19	85	8	10	6	3	2	8				
					•	•	•						Te	chn	ical	Foul	s::N	ONE				
Pepp	erdine - 77		Re	cord: 5-	3																	

.MU	- 64		Re	cord: 7-	3													
				FG	3P	FT	Re	bou	nds	Fo	uls	ΤP	AS	τ0	СТ	Blo	cks	+/-
NO.	Name		Min	M-A	M-A	M-A	OR	DR	TOT	PF	FD	11-	AS	10	31	BS	BA	+/-
2	Justin Ahrens	Т	29:26	3-8	2-7	0-0	0	1	1	3	1	8	2	1	1	0	0	14
34	Keli Leaupepe	F	33:17	4-10	0-2	2-2	1	7	8	2	3	10	0	1	0	1	0	0
22	Rick Issanza	С	14:51	1-1	0-0	0-0	3	2	5	2	1	2	0	1	0	3	0	11
0	Jalin Anderson	G	29:46	4-10	1-4	0-0	0	0	0	2	3	9	5	3	1	0	2	15
20	Cam Shelton	G	33:08	9-17	3-5	3-6	2	5	7	4	4	24	1	2	1	0	0	8
11	Kwane Marble II		14:03	0-0	0-0	2-2	1	3	4	0	1	2	2	1	0	0	0	-3
21	Michael Graham		16:32	3-5	0-0	0-0	2	3	5	1	0	6	0	0	0	0	0	4
23	Alex Merkviladze		22:15	0-4	0-2	3-4	0	4	4	3	3	3	1	1	2	1	0	10
13	Lamaj Lewis		06:42	0-1	0-0	0-2	0	3	3	0	1	0	0	0	0	0	0	1
Tear	n						2	3	5			0		3				
Tota	ls			24-56	6-20	10-16	11	31	42	17	17	64	11	13	5	5	2	12
					•								Te	chn	ical	Foul	eN	ONE

ame			FG														
ame			rG	3P	FT	Re	bou	nds	Fo	uls	TD	۸.	то	ст	Blo	cks	+/
		Min	M-A	M-A	M-A	OR	DR	TOT	PF	FD	11-	АЗ	10	31	BS	BA	+
von Porter	F	20:58	2-7	1-3	2-2	4	6	10	5	2	7	1	1	0	0	0	-
axwell Lewis	F	26:58	7-12	4-6	0-0	0	4	4	3	1	18	1	1	1	1	1	-
arson Basham	С	11:01	0-0	0-0	0-0	0	1	1	1	0	0	2	2	1	0	0	
ouston Mallette	G	37:38	5-14	3-7	2-2	0	4	4	2	4	15	1	1	0	0	0	-
ike Mitchell Jr.	G	32:21	5-13	4-7	4-4	1	3	4	4	2	18	2	4	1	0	0	-
alik Moore		22:40	2-6	1-2	2-3	0	1	1	2	3	7	0	1	0	0	0	-
oubacar Coulibaly		28:44	2-7	0-0	3-4	3	5	8	1	5	7	1	3	3	1	1	-1
ın Zidek		18:45	2-6	1-3	0-0	1	0	1	1	1	5	0	0	0	0	1	-
y Yoon		00:55	0-0	0-0	0-0	0	0	0	0	0	0	0	0	0	0	0	-
						2	2	4			0		0				
			25-65	14-28	13-15	11	26	37	19	18	77	8	13	6	2	3	
												Te	echn	ical	Foul	s::N	OI
	ouston Mallette ke Mitchell Jr. alik Moore oubacar Coulibaly n Zidek	ouston Mallette G ke Mitchell Jr. G alik Moore oubacar Coulibaly n Zidek	ouston Mallette G 37:38 ke Mitchell Jr. G 32:21 alik Moore 22:40 subacar Coulibaly n Zidek 18:45 y Yoon 00:55	ouston Mallette G 37:38 5-14 (8 Mitchhell Jr. G 32:21 5-13 (18 Moore 22:40 2-6 Nubacar Coulibaly 28:44 2-7 n Zidek 18:45 2-6 (19:50 00:55 0-0)	ouston Mallette G 37:38 5-14 3-7 ke Mitchell Jr. G 32:21 5-13 4-7 aliki Moore 22:40 2-6 1-2 oubacar Coulibaly 28:44 2-7 0-0 n Zidek 18:45 2-6 1-3 y Yoon 0.0:55 0-0 0-0	uston Mallette G 37:38 5-14 3-7 2-2 ke Mitchell Jr. G 32:51 5-13 4-7 2-2 silk Moore 22:40 2-8 1-2 2-3 ubacar Coultbaly 28:44 2-7 0-0 3-4 n Zidek 18:45 2-6 1-3 0-0 y Yoon 00:55 0-0 0-0 0-0	uston Mallatte G 3738 514 3.7 2.2 0 ke Mitchell Jr. G 3222 513 4.7 4.4 1 alik Moore 2240 26 1.2 23 0 ubacar Coulbaly 2844 2.7 0.0 3.4 3 n Zidek 1845 2.6 1.3 0.0 1 y Yoon 0055 0.0 0.0 0.0 0.0 2	uston Mallette G 37:38 5-14 3.7 2-2 0 4 4 6 Mitchell Jr. G 32:21 5-13 4-7 4-4 1 3 8 6 1 1 1 1 1 1 1 1 1 1 1 1 1 1 1 1 1 1	uston Mallette G 37-28 5-14 3-7 2-2 0.4 4 ke Mitchell Jr. G 32-25 5-13 3-7 2-2 0.4 4 ke Mitchell Jr. G 32-25 3-15 3-7 2-2 0.4 4 ke Mitchell Jr. G 32-25 3-7 2-2 0.4 3-8	uston Mallette G 37:38 5-14 3-7 2-2 0 4 4 2 sik Moore 23:49 15-13 4-7 44 1 3 4 4 sik Moore 22:40 2-8 1-2 2-3 0 1 1 2 ubacar Coultbaly 28:44 2-7 0-0 3-4 3 5 8 1 1 2 n Zidek 18:45 2-6 1-3 0-0 1 0 1 1 1 1 y Yoon 00:55 0-0 0-0 0	uston Mallette G 3738 5-14 3-7 22 0 4 4 2 4 4 6 Michell Jr. G 3221 5-13 4-7 4 4 1 3 4 4 1 3 4 4 6 1 3 4 4 6 1 3 4 4 6 1 3 4 4 6 1 3 4 4 6 1 3 4 4 6 1 3 4 6 1 4 1 3 4 4 1 3 4 4 1 3 4 4 1 3 4 4 1 3 4 4 1 3 4 4 1 3 4 4 1 3 4 4 1 3 4 1 4 1	ususon Mallette G 37:38 5:14 3-7 2.2 0 4 4 2 4 lik Moore G 32:21 5:13 4.7 4.2 1 3 4 4 1 3 4 2 1 2 3 0 1 2 2 1 2 3 7 2 3 7 2 4 1 3 4 4 2 1 8 2 1 3 7 2 3 0 1 1 2 3 7 2 2 4 4 2 1 8 2 1 3 0 1 1 2 3 7 7 2 2 4 1 2 3 7 2 2 4 1 3 3 7 2 2 4 1 3 3 7 2 2 4 1 1 3 </td <td>ouston Mallette G 37:38 5-14 3.7 2-2 0 4 4 2 2 4 15 1 ke Mitcheld Jr. G 32:21 5-13 4.7 4-4 1 3 4 4 2 2 18 2 3 18 2 3 18 Moore C 22:40 2-6 1-2 2-3 0 1 1 2 3 7 0 1 2 3</td> <td>ouston Mallette G 37:38 5-14 3-7 2-2 0 4 4 2 4 15 1 2 3 7 0 1 1 1 2 3 7 1 3 3 4 4 2 4 1 3 4 4 2 4 1 3 4 4 2 4 0 0 0 0 1 1 1 2 0 0 1 1 1 3 0 1 1 1 1 3 4 4 2 4 1 3 4 4 2 4 1 3 3 3<</td> <td>ouston Mallette G 37:38 5-14 3-7 2-2 0 4 4 2 2 4 15 1 1 0 0 ke Mitchell Jr. G 32:21 5-13 4-7 4-4 1 2 3 4 4 2 2 4 15 1 1 0 0 1 0 0 0 0 0 0 0 0 0 0 0 0 0</td> <td>ouston Mallette G 37:38 5-14 3-7 2-2 0 4 4 2 4 15 1 1 0 0 0 0 0 0 0 0 0 0 0 0 0 0 0 0</td> <td>usaton Mallatte G 37:38 5-14 3-7 2-2 0 4 4 2 4 15 1 1 0 0 0 ke Mitchell Jr. G 32-21 5-13 4-7 4-4 1 3 3 4 2 4 15 1 1 0 0 0 ke Mitchell Jr. G 32-21 5-13 4-7 4-4 1 3 3 4 4 2 18 2 4 1 1 0 0 0 0 ke Mitchell Jr. G 32-21 5-13 4-7 4-4 1 3 3 4 4 2 18 2 4 1 0 0 0 0 0 ke Mitchell Jr. G 32-40 2-6 1-2 2-3 0 1 1 2 3 7 0 1 0 0 0 0 0 ke Mitchell Jr. G 32-40 2-6 1-3 0 0 1 0 1 0 1 1 1 5 0 0 0 0 0 1 1 1 1 3 5 0 0 0 0 0 0 0 0 0 0 0 0 0 0 0 0 0 0</td>	ouston Mallette G 37:38 5-14 3.7 2-2 0 4 4 2 2 4 15 1 ke Mitcheld Jr. G 32:21 5-13 4.7 4-4 1 3 4 4 2 2 18 2 3 18 2 3 18 Moore C 22:40 2-6 1-2 2-3 0 1 1 2 3 7 0 1 2 3	ouston Mallette G 37:38 5-14 3-7 2-2 0 4 4 2 4 15 1 2 3 7 0 1 1 1 2 3 7 1 3 3 4 4 2 4 1 3 4 4 2 4 1 3 4 4 2 4 0 0 0 0 1 1 1 2 0 0 1 1 1 3 0 1 1 1 1 3 4 4 2 4 1 3 4 4 2 4 1 3 3 3<	ouston Mallette G 37:38 5-14 3-7 2-2 0 4 4 2 2 4 15 1 1 0 0 ke Mitchell Jr. G 32:21 5-13 4-7 4-4 1 2 3 4 4 2 2 4 15 1 1 0 0 1 0 0 0 0 0 0 0 0 0 0 0 0 0	ouston Mallette G 37:38 5-14 3-7 2-2 0 4 4 2 4 15 1 1 0 0 0 0 0 0 0 0 0 0 0 0 0 0 0 0	usaton Mallatte G 37:38 5-14 3-7 2-2 0 4 4 2 4 15 1 1 0 0 0 ke Mitchell Jr. G 32-21 5-13 4-7 4-4 1 3 3 4 2 4 15 1 1 0 0 0 ke Mitchell Jr. G 32-21 5-13 4-7 4-4 1 3 3 4 4 2 18 2 4 1 1 0 0 0 0 ke Mitchell Jr. G 32-21 5-13 4-7 4-4 1 3 3 4 4 2 18 2 4 1 0 0 0 0 0 ke Mitchell Jr. G 32-40 2-6 1-2 2-3 0 1 1 2 3 7 0 1 0 0 0 0 0 ke Mitchell Jr. G 32-40 2-6 1-3 0 0 1 0 1 0 1 1 1 5 0 0 0 0 0 1 1 1 1 3 5 0 0 0 0 0 0 0 0 0 0 0 0 0 0 0 0 0 0

+/-	Shootii	ng By Pe	riod
+/-	1 st FG%	14-28	50.0%
-1	3PT%	7-11	63.6%
-5	FT%	4-5	80%
4	2 nd FG%	11-37	29.7%
-7	3PT%	7-17	41.2%
-7	FT%	9-10	90%
-7	GM FG%	25-65	38.5%
11	3PT%	14-28	50.0%
-4 -2	FT%	13-15	86.7%
-2	Dead	Ball Rebo	unds: 0, I

	NEV	LMU
Biggest lead	4 (1st 11:36)	16 (2 nd 5:49)
Best Scoring Run	6(1st 15:44)	9(2 nd 10:03)
Lead Changes		8
Times Tied		7
Time with Lead	09:37	24:53

Points from	NEV	LMU	Period by Period Scoring								
Turnovers	12	15		1st	2nd	TOT					
Paint	12	30									
Second Chance	5	15	NEV	33	19	52					
Fast Breaks	12	8	LMU	33	31	64					
Bench	18	11	LMU	33	31	64					

•	NEV	PEPP	Б
Biggest lead	8 (2 nd 0:00)	8 (1 st 16:16)	ľ
Best Scoring Run	9(1st 9:18)	8(1st 6:56)	ħ
Lead Changes		5	1
Times Tied		2	Ī
Time with Lead	08:57	30:20	Ī

				100	iiiica	i i ouis
oints from	NEV	PEPP	Period b	y Pe	riod S	coring
urnovers	14	17		1st	2nd	TOT
aint	36	20				
econd Chance	8	18	NEV	37	48	85
ast Breaks	4	5	PEPP	39	38	77
ench	26	19	PEPP	39	36	//

NC44

Official Basketball Box Score - Final **Nevada at Oregon** 12/10/22 Matthew Knight Arena, Eugene 2022-23 Men's Basketball

NC44

Official Basketball Box Score - Final UC San Diego at Nevada 12/14/22 Lawlor Events Center, Reno 2022-23 Men's Basketball

Neva	da - 65		Re	cord: 8-	3														
				FG	3P	FT	Re	bou	nds	Fo	uls	ΤP	•	то	СТ	Blo	cks		Sh
NO.	Name		Min	M-A	M-A	M-A	OR	DR	тот	PF	FD	IP	AS	10	31	BS	BA	+/-	1 st FC
5	Darrion Williams	F	30:12	3-11	0-5	0-0	0	6	6	2	0	6	5	0	1	0	1	-3	3P
14	Tre Coleman	F	34:16	3-6	1-4	0-0	0	3	3	2	0	7	2	1	0	0	1	-15	FT
50	Will Baker	С	22:33	2-7	0-1	1-1	2	4	6	2	2	5	1	1	1	0	2	-9	2 nd FC
2	Jarod Lucas	G	36:17	5-13	3-8	3-3	0	1	1	1	2	16	1	0	0	0	0	-17	3P
13	Kenan Blackshear	G	36:29	5-14	0-1	10-10	0	5	5	4	6	20	2	5	3	0	3	-19	FT
11	Nick Davidson		19:09	2-5	1-3	0-0	0	4	4	3	1	5	3	0	1	0	1	1	GM FG
3	Trey Pettigrew		09:21	1-6	1-3	0-0	1	1	2	1	1	3	0	0	0	0	2	-5	3P
1	Tyler Powell		11:43	1-4	1-3	0-0	0	0	0	1	0	3	0	0	0	0	-1	2	FT
Tear	n						7	2	9			0		0					
Tota	ls			22-66	7-28	14-14	10	26	36	16	12	65	14	7	6	0	11	-13	
				•	•	•							т.	oobr	iool	Earl	Inv:N	ONE	

ks	. /		Shooti	ng By P	eriod
ВА	+/-	1 st	FG%	10-33	30.3%
1	-3		3PT%	3-13	23.1%
1	-15		FT%	6-6	100%
2	-9	2 nd	FG%	12-33	36.4%
0	-17		3PT%	4-15	26.7%
3	-19		FT%	8-8	100%
1	1	GM	FG%	22-66	33.3%
2	-5		зрт%	7-28	25.0%
1	2	П	FT%	14-14	100.0%
		_	Dead	Ball Reb	ounds: 0, 0
11	-13				

Shooting By Period

1st FG% 13-28 46.4

3PT% 6-14 42.9

1st FG% 14-31 45.2

3PT% 5-13 38.5

FT% 9-11 81.8

3PT% 11-27 40.7

FT% 13-19 68.4

46.4% 42.9% 50% 45.2% 38.5% 81.8% 45.8% 40.7% 68.4%

JC S	an Diego - 56		Red	ord: 4-6	5																
				FG	3P	FT	Re	bou	ınds	Fo	uls	TP	40	то	СТ	Blo	cks	+/-	Shooti	ng By Pe	eriod
NO	Name		Min	M-A	M-A	M-A	OR	DR	TOT	PF	FD	IP	AS	10	31	BS	BA	+/-	1 st FG%	11-31	35.5%
35	Francis Nwaokorie	F	33:15	6-13	0-2	1-1	1	5	6	4	2	13	1	1	1	1	1	-5	3PT%	6-14	42.9%
25	Emmanuel Tshimanga	С	20:43	1-7	0-0	2-3	2	6	8	4	4	4	1	1	1	0	0	-10	FT%	6-6	100%
0	Roddie Anderson III	G	28:01	2-12	1-2	0-0	0	0	0	2	0	5	3	1	0	0	1	-15	2 nd FG%	10-28	35.7%
4	Bryce Pope	G	26:55	5-13	4-8	0-0	0	4	4	2	0	14	0	3	0	0	0	-8	3PT%	1-6	16.7%
22	Jace Roquemore	G	33:58	4-5	1-2	0-0	0	4	4	0	3	9	4	1	1	0	0	-8	FT%	1-2	50%
1	Jake Kosakowski		21:46	1-4	1-4	2-2	0	2	2	1	1	5	0	0	0	0	0	-2	GM FG%	21-59	35.6%
3	Justin DeGraaf		22:40	2-3	0-0	2-2	1	5	6	4	5	6	0	1	0	0	0	0	3PT%	7-20	35.0%
20	Vuk Vulikic		12:42	0-2	0-2	0-0	0	0	0	1	1	0	1	0	0	0	0	8	FT%	7-8	87.5%
Tea	n						1	1	2			0		0					Dead	Ball Rebo	ounds: 0, 0
Tota	ls			21-59	7-20	7-8	5	27	32	18	16	56	10	8	3	1	2	-8			

													Te	chni	cal	Foul	s::N	ONE
Oreg	on - 78		Re	cord: 5-	5													
				FG	3P	FT	Re	bou	ınds	Fo	uls	ΤP	AS	то	ст	Blo	cks	+/-
NO.	Name		Min	M-A	M-A	M-A	OR	DR	TOT	PF	FD	11	AS	10	31	BS	BA	+/-
13	Quincy Guerrier	F	30:20	7-13	5-8	7-8	3	6	9	1	4	26	1	1	0	1	0	10
1	N'Faly Dante	С	24:36	4-8	0-0	3-4	1	4	5	2	4	11	1	1	1	3	0	7
0	Will Richardson	G	40:00	7-12	4-7	1-2	0	10	10	1	2	19	11	4	2	0	0	13
4	Brennan Rigsby	G	34:59	3-8	1-5	0-0	0	1	1	1	0	7	1	1	1	0	0	20
11	Rivaldo Soares	G	23:39	2-6	1-2	0-0	1	1	2	4	0	5	1	3	0	1	0	16
10	Kel'el Ware		15:24	1-3	0-1	2-3	1	4	5	2	2	4	1	0	0	4	0	6
2	Tyrone Williams		12:31	1-2	0-1	0-2	0	3	3	1	2	2	1	0	0	1	0	-3
15	Lok Wur		16:49	2-7	0-3	0-0	4	3	7	0	2	4	0	0	0	1	0	1
23	Gabe Reichle		01:42	0-0	0-0	0-0	0	0	0	0	0	0	0	1	0	0	0	-5
Tear	n						0	2	2			0		0				
Tota	ls			27-59	11-27	13-19	10	34	44	12	16	78	17	11	4	11	0	13
													Te	chni	cal	Foul	s::N	ONE

Neva	da - 64		Re	cord: 9-	3											
				FG	3P	FT	Re	bou	nds	Fo	uls	TP	40	то	ст	ı
NO.	Name		Min	M-A	M-A	M-A	OR	DR	TOT	PF	FD	11-	AS	10	31	
5	Darrion Williams	F	33:37	0-5	0-2	2-2	0	10	10	0	4	2	3	2	1	
14	Tre Coleman	F	34:38	4-7	1-3	0-0	1	5	6	1	0	9	4	0	1	
50	Will Baker	С	25:42	6-10	1-4	4-4	0	5	5	3	3	17	0	2	1	
2	Jarod Lucas	G	37:30	4-11	1-7	4-5	1	2	3	2	4	13	1	0	0	
13	Kenan Blackshear	G	34:13	7-9	1-2	4-6	0	5	5	2	4	19	4	3	2	
11	Nick Davidson		10:35	1-4	1-2	1-4	3	0	3	5	2	4	0	2	1	
1	Tyler Powell		18:20	0-2	0-1	0-2	0	1	1	2	1	0	0	1	1	
3	Trey Pettigrew		05:25	0-1	0-0	0-0	0	0	0	1	0	0	0	0	0	
Tear	n			•		•	0	6	6			0		0		
Tota	ils			22-49	5-21	15-23	5	34	39	16	18	64	12	10	7	ı

Blo	cks	+/-		Shooti	ng By Pe	eriod
BS	BA	+/-	1 st	FG%	10-24	41.7%
0	0	11		3PT%	4-12	33.3%
0	0	6		FT%	5-10	50%
0	0	11	2 nd	FG%	12-25	48.0%
0	0	7		3PT%	1-9	11.1%
2	0	8		FT%	10-13	76.9%
0	1	-1	GM	FG%	22-49	44.9%
0	0	-1		3PT%	5-21	23.8%
0	0	-1	П	FT%	15-23	65.2%
			_	Dead	Ball Rebo	unds: 3, 0
2	1	8				

•	NEV	ORE
Biggest lead	2 (1 st 19:03)	19 (2 nd 3:53)
Best Scoring Run	6(1st 1:06)	10(1st 10:48)
Lead Changes		1
Times Tied		0
Time with Lead	00:20	38:43

				ie	cnnica	i Fouis:
Points from	NEV	ORE	Period	by Pe	eriod S	coring
Turnovers	10	8		1st	2nd	TOT
Paint	24	26				
Second Chance	5	15	NEV	29	36	65
Fast Breaks	4	12	ORE	36	42	78
Bench	11	10	OHE	36	42	78

	UCS	NEV	Poi
Biggest lead	5 (1st 2:18)	8 (2 nd 0:02)	Tui
Best Scoring Run	6(1st 2:18)	6(1st 16:29)	Pai
Lead Changes	1	15	Sec
Times Tied		7	Fas
Time with Lead	09:03	27:19	Bei

Points from	UCS	NEV	Period	by P	eriod S	coring
Turnovers	5	9		1st	2nd	TOT
Paint	24	24				
Second Chance	5	1	UCS	34	22	56
Fast Breaks	2	11	NEV	29	35	64
Bench	11	4	NEV	29	35	04

NCAA

Official Basketball Box Score - Final Norfolk St. at Nevada 12/21/22 Lawlor Events Center, Reno 2022-23 Men's Basketball

NC44

Official Basketball Box Score - Final Boise St. at Nevada 12/28/22 Lawlor Events Center, Reno 2022-23 Men's Basketball

0110	lk St 66		ne	cord: 9-	3P	FT	n.	L	ınds	F						DI-	cks	
											-	TP	AS	то	ST			+/-
NO.	Name		Min	M-A	M-A	M-A	OR	DR	TOT	PF	FD				,	BS	BA	
21	Dana Tate	F	28:41	1-5	0-4	0-0	0	6	6	2	0	2	0	2	0	0	0	-19
30	Kris Bankston	F	24:55	4-6	0-0	1-2	0	1	1	1	5	9	0	0	1	0	0	-1
4	Joe Bryant	G	32:42	9-14	3-5	4-4	0	3	3	3	5	25	3	3	1	1	0	-1
13	Daryl Anderson	G	29:04	2-5	1-4	0-0	0	3	3	0	0	5	1	0	0	0	0	-1
31	Cahiem Brown	G	26:45	4-10	0-3	0-0	2	3	5	1	1	8	4	4	1	0	1	-1
2	Terrance Jones		16:44	3-5	0-0	1-1	2	1	3	3	1	7	1	1	1	0	0	
32	Chris Ford		13:24	0-0	0-0	0-0	0	1	1	3	0	0	0	0	1	0	0	C
3	Gilbert Brown		03:53	0-0	0-0	2-2	0	0	0	1	2	2	1	1	0	0	0	3
50	Nyzaiah Chambers		07:32	1-2	0-0	0-1	0	1	1	2	1	2	0	0	0	0	0	1
1	George Beale		11:19	3-7	0-2	0-0	0	2	2	2	0	6	0	0	0	0	1	5
22	Andre Bottoms		03:25	0-1	0-0	0-0	0	0	0	3	1	0	0	0	0	0	0	-4
35	Yoro Sidibe		01:36	0-0	0-0	0-0	0	0	0	1	0	0	0	0	0	0	0	6
ear	n						3	0	3			0		1				
Tota	ls			27-55	4-18	8-10	7	21	28	22	16	66	10	12	5	1	2	-1

| Shooting By Period | 19 FG% 9-22 | 40.9% 3PT% 2-8 | 25.0% FT% 3-3 | 100% 2Pd FG% 15-57 | 71.4% GM FG% 2-55 | 49.1% 3PT% 4-18 | 22.2% FT% 8-10 | 80.0%

| Shooting By Period | 18 FG% | 13-28 | 46.4% | 3P1% | 61-9 | 31.6% | FT% | 79.8 | 77.8% | 3P1% | 61-5 | 52.0% | 3P1% | 2-11 | 18.2% | FT% | 11-13 | 34.6% | 3M FG% | 26.53 | 49.1% | 51.8% | FT% | 18-22 | 81.8% | Dead Ball Reburnder 2 | Dead Ball Reburnder 2 | 61.8% | Constant |

Shooting By Period

Boise	St 72		Re	cord: 10	-4 (0-1)												iciai:
				FG	3P	FT	Re	bοι	nds	Fo	uls			то	~=	Blo	ocks	
NO.	Name		Min	M-A	M-A	M-A	OR	DR	TOT	PF	FD	TP	AS	10	SI	BS	BA	+/-
2	Tyson Degenhart	F	25:48	4-6	2-3	0-0	2	1	3	5	2	10	1	1	0	0	0	0
23	Naje Smith	F	34:03	9-14	0-2	2-4	3	2	5	5	3	20	2	3	1	0	0	2
10	Marcus Shaver Jr.	G	33:49	8-16	0-3	6-6	1	1	2	4	4	22	3	3	0	0	0	10
11	Chibuzo Agbo	G	32:41	4-11	3-3	4-6	1	10	11	2	4	15	2	1	0	0	-1	9
12	Max Rice	G	27:06	0-4	0-2	2-2	0	3	3	2	2	2	0	3	1	0	0	-16
15	Jace Whiting		12:12	0-2	0-2	0-0	0	1	1	1	0	0	0	0	0	0	0	-4
25	Lukas Milner		12:15	0-0	0-0	1-4	0	2	2	1	3	1	1	0	0	1	0	-8
3	Kobe Young		12:09	0-1	0-1	0-0	0	3	3	2	0	0	1	0	0	0	0	-4
13	Pavle Kuzmanovic		09:57	1-1	0-0	0-0	0	2	2	0	0	2	1	2	0	0	0	1
Tear	n			•	•		3	3	6			0		0				
Tota	ls			26-55	5-16	15-22	10	28	38	22	18	72	11	13	2	1	1	-2
													Te	echn	ical	Fou	ls::N	ON

	Shooti	ng By Pe	eriod
1 st	FG%	8-26	30.8%
	3PT%	3-11	27.3%
	FT%	8-13	61.5%
2 nd	FG%	18-29	62.1%
	3PT%	2-5	40.0%
	FT%	7-9	77.8%
GM	FG%	26-55	47.3%
	3PT%	5-16	31.3%
	FT%	15-22	68.2%
	Dead	Ball Rebo	unds: 1. 0

43 66 39

levac	ia - 78		Re	cord: 10	1-3													
				FG	3P	FT	Re	bou	ınds	Fo	uls	TP	40	то	ст	Blo	cks	+/
NO.	Name		Min	M-A	M-A	M-A	OR	DR	TOT	PF	FD	115	AS	10	31	BS	BA	+/
5	Darrion Williams	Т	30:40	3-8	1-5	0-1	3	8	11	3	1	7	2	0	1	0	0	19
14	Tre Coleman	F	29:45	0-3	0-2	2-2	1	3	4	2	2	2	8	1	3	2	0	12
50	Will Baker	С	27:56	9-9	1-1	4-4	2	6	8	3	3	23	2	0	0	0	0	12
2	Jarod Lucas	G	33:07	5-14	4-13	3-4	0	0	0	1	5	17	1	1	1	0	0	11
13	Kenan Blackshear	G	32:22	5-9	0-2	2-2	0	3	3	3	4	12	4	1	0	0	1	25
1	Tyler Powell		11:27	0-2	0-2	0-0	0	1	1	0	0	0	2	1	0	0	0	-7
11	Nick Davidson		12:04	2-4	0-1	5-7	1	1	2	1	6	9	0	2	1	0	0	0
3	Trey Pettigrew		19:36	2-4	2-4	0-0	0	1	1	2	0	6	2	1	0	0	0	0
10	Snookey Wigington		01:36	0-0	0-0	2-2	0	0	0	1	1	2	0	0	0	0	0	-6
34	John Flannigan		01:27	0-0	0-0	0-0	0	0	0	0	0	0	0	0	0	0	0	-6
Tear	n			•			1	0	1			0		0				
Tota	ls			26-53	8-30	18-22	8	23	31	16	22	78	21	7	6	2	1	12
													Te	echn	ical	Foul	s::N	ON

levac	da - 74		Re	cord: 1	1-3 (1-0)													
				FG	3P	FT	Re	bou	ınds	Fo	uls	TD	AS	то	ст	Blo	cks	+/
NO.	Name		Min	M-A	M-A	M-A	OR	DR	TOT	PF	FD	11-	AS	10	31	BS	ВА	+/
5	Darrion Williams	F	29:52	1-4	1-4	0-0	1	3	4	4	0	3	1	3	1	0	0	-3
14	Tre Coleman	F	35:20	2-4	2-4	1-2	0	7	7	1	3	7	4	1	0	1	0	-2
50	Will Baker	С	23:22	4-7	0-2	5-6	0	2	2	2	5	13	0	1	0	0	0	13
2	Jarod Lucas	G	34:43	3-13	3-6	5-6	1	3	4	3	4	14	2	5	0	0	0	0
13	Kenan Blackshear	G	27:21	7-12	0-1	6-7	0	2	2	4	6	20	5	0	2	0	0	-4
11	Nick Davidson		20:27	3-4	2-2	0-0	0	1	1	2	0	8	0	1	0	0	0	-7
20	Daniel Foster		14:12	0-0	0-0	0-0	0	2	2	1	2	0	2	1	0	0	0	9
1	Tyler Powell		10:23	3-5	2-4	0-0	0	0	0	1	1	8	0	0	0	0	0	-5
3	Trey Pettigrew		04:20	0-1	0-0	1-2	0	3	3	0	1	1	0	0	0	0	1	9
Tear	n		•	•	•		2	1	3			0		0				
Tota	ils			23-50	10-23	18-23	4	24	28	19	22	74	14	12	3	1	1	2
· Jta				20.00	10-20	.0.20	-		echn	_		_		_	-	Coac	h 1 ^S	t

3PT%	9-24 6-15 6-9 14-26 4-8	37.5% 40.0% 66.7% 53.8% 50.0%
FT% 2 nd FG% 3PT%	6-9 14-26	66.7% 53.8%
2 nd FG% 3PT%	14-26	53.8%
3PT%		
	4-8	EO 09/
FT%	12-14	85.7%
GM FG%	23-50	46.0%
3PT%	10-23	43.5%
FT%	18-23	78.3%
Dead B	all Rebou	nds: 0,

	NSU	NEV					
			Points from	NSU	NEV	Period	by P
	,	24 (2 nd 10:28)	Turnovers	12	17		1st
Best Scoring Run	7(2 nd 0:15)	8(1st 17:34)	Paint	40	32	T	
Lead Changes		0	Second Chance	6	5	NSU	23
Times Tied		0	Fast Breaks	13	4	NEV	39
Time with Lead	00:00	39:44	Bench	17	17	NEV	39

NEV

	16	CIIIIC	aı	rouis.	Denci	11-9.1	SCUACII
oints from	BSU	NEV	1	Period	by P	eriod S	Scoring
urnovers	12	21			1st	2nd	TOT
aint	34	16		BSU	27	45	72
econd Chance	7	0	1	BSU	2/	45	/2
ast Breaks	4	9	1	NEV	30	44	74
ench	3	17	1	MEA	30	44	74

NC44

Nevada at Air Force
12/31/22 Clune Arena, U.S. Air Force Academy
2022-23 Men's Basketball

NC44

Official Basketball Box Score - Final Colorado St. at Nevada 01/04/23 Lawlor Events Center, Reno 2022-23 Men's Basketball

42.3%

t FG% 11-26

Nevada - 75 NO. Name

+/-	Shooti	ng By Pe	eriod
-/-	1st FG%	12-30	40.0%
8	3PT%	4-8	50.0%
7	FT%	8-10	80%
9	2 nd FG%	11-21	52.4%
12	3PT%	2-6	33.3%
1	FT%	15-16	93.8%
-6	GM FG%	23-51	45.1%
-7	3PT%	6-14	42.9%
6	FT%	23-26	88.5%
0	Dead	Ball Rebo	unds: 2, 0
6			

																Of	ficials:	R
Color	ado St 69	R	ecord: 8-	8 (0-3)														
			FG	3P	FT	Re	bou	nds	Fo	uls	TP	AS	то	ст	Blo	cks	+/-	
NO.	Name	Min	M-A	M-A	M-A	OR	DR	TOT	PF	FD	11-	AS	10	31	BS	BA	+/-	
12	Patrick Cartier	23:53	7-9	1-2	3-4	2	0	2	3	4	18	2	3	2	0	0	4	ì
1	John Tonje	31:39	2-7	1-5	3-4	2	3	5	0	2	8	1	4	0	1	1	-28	
4	Isaiah Stevens	35:46	6-12	1-4	3-3	1	4	5	2	4	16	4	1	0	0	1	-12	ì
5	Baylor Hebb (08:42	0-1	0-1	0-0	0	0	0	3	0	0	0	1	0	0	0	2	ì
23	Isaiah Rivera	21:41	2-8	1-6	0-2	1	0	1	3	3	5	3	2	1	0	0	-8	
15	Jalen Lake	29:14	2-5	2-5	0-0	0	1	1	1	1	6	2	1	0	0	0	-10	
2	Taviontae Jackson	24:37	3-4	1-1	0-0	1	2	3	4	3	7	4	1	2	0	0	-5	ì
10	James Moors	16:07	1-2	1-1	0-0	0	3	3	1	0	3	0	1	0	1	0	-15	ı
20	Joe Palmer	08:21	2-3	2-3	0-0	0	0	0	2	0	6	0	1	1	0	0	17	
Tear	n				•	0	1	1			0		0					
Tota	ls		25-51	10-28	9-13	7	14	21	19	17	69	16	15	6	2	2	-11	
							Te	chnic	cal I	oul	s:To	nje 2	2nd17	1:140	Carti	er 2 ⁿ	d8:11	

5	Darrion Williams	F	28:04	3-6	0-1	0-0	1	5	6	4	0	6	3	0	1	0	1	8	3PT%	4-8	50.0%
14	Tre Coleman	F	34:12	1-5	1-2	0-0	1	3	4	0	1	3	2	1	2	1	1	7	FT%	8-10	80%
50	Will Baker	С	25:51	7-13	0-0	2-2	4	4	8	4	4	16	0	3	1	0	0	9	2 nd FG%	11-21	52.4%
2	Jarod Lucas	G	34:48	7-10	3-5	11-12	1	2	3	2	7	28	2	1	0	0	0	12	3PT%	2-6	33.3%
13	Kenan Blackshear	G	34:25	3-10	1-2	7-9	0	4	4	3	6	14	4	4	2	0	0	1	FT%	15-16	93.8%
11	Nick Davidson		14:24	2-3	1-2	1-1	0	3	3	2	2	6	0	1	0	1	0	-6	GM FG%	23-51	45.1%
1	Tyler Powell		07:56	0-1	0-1	0-0	0	2	2	2	0	0	1	2	0	0	0	-7	3PT%	6-14	42.9%
20	Daniel Foster		07:22	0-0	0-0	0-0	1	1	2	4	0	0	0	1	0	0	0	6	FT%	23-26	88.5%
3	Trey Pettigrew		12:58	0-3	0-1	2-2	0	0	0	1	1	2	0	0	0	0	0	0	Dead	Ball Rebo	unds: 2, 0
Tear	n						1	1	2			0		0							
	ls			23-51	6-14	23-26	9	25	34	22	21	75	12	13	6	2	2	6			
Iota																					
Iota													Te	chn	ical	Foul	s::N	ONE			
	orce - 69		Re	cord: 9-	6 (0-2)								Te	chni	ical	Foul	s::N	ONE			
	orce - 69		Re	cord: 9-	6 (0-2) 3P	FT	Re	bou	nds	Foi	uls				-	Foul			Shooti	ng By Pe	riod
ir F	orce - 69		Re Min			FT M-A		bou		Foi		TP	AS		-			+/-	Shooti	ng By Pe	riod 41.7%
ir F		F		FG	3P							TP			-	Blo	cks				
ir Fo	Name	F	Min 09:53	FG M-A	3P M-A	M-A	OR	DR	тот				AS	то	-	Blo	cks BA	+/-	1 st FG%	10-24	41.7%
NO.	Name Corbin Green	-	Min 09:53	FG M-A 0-2	3P M-A 0-0	M-A 0-0	OR 0	DR 0	тот	PF 1	FD 1	0	AS 3	TO	ST 1	Blo BS	cks BA	+/-	1 st FG% 3PT%	10-24 2-8	41.7% 25.0%
NO. 15	Name Corbin Green Jake Heidbreder	G	Min 09:53 31:52	FG M-A 0-2 7-11	3P M-A 0-0 5-8	M-A 0-0 3-3	0 0	0 0	0 0	PF 1 2	FD 1	0	AS 3	TO	ST 1	Blo BS 0	cks BA 0	+/- -9 -10	1 st FG% 3PT% FT%	10-24 2-8 3-5	41.7% 25.0% 60%
NO. 15 3	Name Corbin Green Jake Heidbreder Ethan Taylor	G	Min 09:53 31:52 31:08	FG M-A 0-2 7-11 2-5	3P M-A 0-0 5-8 1-3	M-A 0-0 3-3 2-2	0 0 0	0 0	0 0 4	1 2 2	1 3 1	0 22 7	AS 3	TO 2 2 2	ST 1 0	Blo BS 0 0	0 0 0	+/- -9 -10 -7	1 st FG% 3PT% FT% 2 nd FG%	10-24 2-8 3-5 14-28	41.7% 25.0% 60% 50.0%
NO. 15 3 5 24	Name Corbin Green Jake Heidbreder Ethan Taylor Jeffrey Mills Camden Vander Zwaag Carter Murphy	G	Min 09:53 31:52 31:08 18:00 15:59 14:12	FG M-A 0-2 7-11 2-5 1-3 2-6 2-2	3P M-A 0-0 5-8 1-3 1-1 1-3 0-0	0-0 3-3 2-2 0-0 0-0 0-1	0 0 0 2 1	DR 0 0 4 1 2 1	0 0 4 3 3	PF 1 2 2 2	1 3 1 0	0 22 7 3 5 4	3 2 1 1 2 2	TO 2 2 1 2	ST 1 0 0 0 0	Blo BS 0 0 0 0 0	Cks BA 0 0 0 1 0	+/- -9 -10 -7 -5 -5	1st FG% 3PT% FT% 2 nd FG% 3PT%	10-24 2-8 3-5 14-28 7-13	41.7% 25.0% 60% 50.0% 53.8%
NO. 15 3 5 24	Name Corbin Green Jake Heidbreder Ethan Taylor Jeffrey Mills Camden Vander Zwaag Carter Murphy Beau Becker	G	Min 09:53 31:52 31:08 18:00 15:59 14:12 22:09	FG M-A 0-2 7-11 2-5 1-3 2-6 2-2 2-4	3P M-A 0-0 5-8 1-3 1-1 1-3 0-0 1-3	0-0 3-3 2-2 0-0 0-0 0-1 3-4	0 0 0 0 2	0 0 4 1 2 1 5	0 0 4 3 3	PF 1 2 2 2 0 4 4	FD 1 3 1 0 0 1 4	0 22 7 3 5 4 8	3 2 1 1 2	2 2 1 2	ST 1 0 0 0	Blo BS 0 0 0 0	0 0 0 0 1	+/- -9 -10 -7 -5	1st FG% 3PT% FT% 2 nd FG% 3PT% FT%	10-24 2-8 3-5 14-28 7-13 9-11	41.7% 25.0% 60% 50.0% 53.8% 81.8%
NO. 15 3 5 24 30 4	Name Corbin Green Jake Heidbreder Ethan Taylor Jeffrey Mills Camden Vander Zwaag Carter Murphy Beau Becker Rytis Petraitis	G	Min 09:53 31:52 31:08 18:00 15:59 14:12 22:09 28:28	FG M-A 0-2 7-11 2-5 1-3 2-6 2-2 2-4 6-13	3P M-A 0-0 5-8 1-3 1-1 1-3 0-0	M-A 0-0 3-3 2-2 0-0 0-0 0-1 3-4 4-6	0 0 0 2 1	0 0 4 1 2 1 5	0 0 4 3 3 2 5 4	PF 1 2 2 2 0 4 4 4 2	1 3 1 0 0	0 22 7 3 5 4	3 2 1 1 2 2	TO 2 2 1 2 0 3	ST 1 0 0 0 0	Blo BS 0 0 0 0 0	Cks BA 0 0 0 1 0	+/- -9 -10 -7 -5 -5	1st FG% 3PT% FT% 2 nd FG% 3PT% FT% GM FG%	10-24 2-8 3-5 14-28 7-13 9-11 24-52	41.7% 25.0% 60% 50.0% 53.8% 81.8% 46.2%
NO. 15 3 5 24 30 4 14	Name Corbin Green Jake Heidbreder Ethan Taylor Jeffrey Mills Camden Vander Zwaag Carter Murphy Beau Becker	G	Min 09:53 31:52 31:08 18:00 15:59 14:12 22:09	FG M-A 0-2 7-11 2-5 1-3 2-6 2-2 2-4	3P M-A 0-0 5-8 1-3 1-1 1-3 0-0 1-3	0-0 3-3 2-2 0-0 0-0 0-1 3-4	0 0 0 2 1	0 0 4 1 2 1 5	0 0 4 3 3 2 5	PF 1 2 2 2 0 4 4	FD 1 3 1 0 0 1 4	0 22 7 3 5 4 8	3 2 1 1 2 2 2	TO 2 2 1 2 0 3	ST 1 0 0 0 0	Blo BS 0 0 0 0 0 0 2	Cks BA 0 0 0 1 0	+/- -9 -10 -7 -5 -5 0	1st FG% 3PT% FT% 2nd FG% 3PT% FT% GM FG% 3PT% FT%	10-24 2-8 3-5 14-28 7-13 9-11 24-52 9-21 12-16	41.7% 25.0% 60% 50.0% 53.8% 81.8% 46.2% 42.9%

vevac	la - 80		ne	FG	3P	FT	Do	har	ınds	Ea	uls					Dia	cks	Н
	Name		Min		M-A	M-A				-	FD	ΤP	AS	то	ST			1+
				M-A			-		TOT							BS	BA	L
5	Darrion Williams	F	32:22	3-7	1-3	3-3	2	5	7	3	3	10	2	2	2	1	0	L.
14	Tre Coleman	F	34:58	2-4	0-1	2-2	0	2	2	1	3	6	1	0	2	0	1	ı.
50	Will Baker	С	23:30	5-5	2-2	4-4	0	6	6	3	3	16	1	1	0	1	0	Ī
2	Jarod Lucas	G	34:17	5-11	2-7	4-5	0	1	1	0	3	16	4	1	0	0	0	ı.
13	Kenan Blackshear	G	26:56	6-10	1-3	2-2	2	0	2	3	2	15	3	6	2	0	1	1
20	Daniel Foster		13:16	0-0	0-0	0-0	1	1	2	2	0	0	2	1	0	0	0	ŀ
1	Tyler Powell		11:11	2-2	1-1	0-0	0	3	3	2	0	5	1	0	0	0	0	ŀ
11	Nick Davidson		16:30	3-5	0-2	6-7	2	1	3	2	5	12	1	1	1	0	0	ı
3	Trey Pettigrew		07:00	0-1	0-1	0-0	0	2	2	1	0	0	0	2	0	0	0	Ĺ
Tean	1						0	1	1			0		0				ī

	Shooti	ng By Pe	riod
1 st	FG%	14-23	60.9%
	3PT%	2-8	25.0%
	FT%	10-12	83.3%
2 nd	FG%	12-22	54.5%
	3PT%	5-12	41.7%
	FT%	11-11	100%
GM	FG%	26-45	57.8%
	3PT%	7-20	35.0%
	FT%	21-23	91.3%
	Dead	Ball Rebo	unds: 0, 0

18 FG% 11-26 42.3% 3PT% 4-14 28.6% FT% 5-8 62.5% 2nd FG% 14-25 56.0% 3PT% 6-14 42.9% FT% 4-5 80% 3PT% 10-28 35.7% FT% 9-13 69.2%

Name		Min	M-A	M-A	M-A	OR	DR	TOT	PF	FD	11-	АЗ	то	31	BS	BA	+/-	ı
Corbin Green	F	09:53	0-2	0-0	0-0	0	0	0	1	1	0	3	2	1	0	0	-9	l
Jake Heidbreder	G	31:52	7-11	5-8	3-3	0	0	0	2	3	22	2	2	0	0	0	-10	ı
Ethan Taylor	G	31:08	2-5	1-3	2-2	0	4	4	2	1	7	1	1	0	0	0	-7	ı
Jeffrey Mills	G	18:00	1-3	1-1	0-0	2	1	3	2	0	3	1	2	0	0	0	-5	ı
Camden Vander Zwaag	G	15:59	2-6	1-3	0-0	1	2	3	0	0	5	2	0	0	0	1	-5	ı
Carter Murphy		14:12	2-2	0-0	0-1	1	1	2	4	1	4	2	3	0	0	0	0	l
Beau Becker		22:09	2-4	1-3	3-4	0	5	5	4	4	8	2	0	0	2	0	-1	l
Rytis Petraitis		28:28	6-13	0-2	4-6	1	3	4	2	9	16	3	1	1	0	1	3	l
Marcell McCreary		20:42	1-3	0-1	0-0	0	2	2	3	0	2	1	0	2	0	0	1	l
Nikc Jackson		07:37	1-3	0-0	0-0	0	2	2	1	3	2	1	1	0	0	0	3	l
1						1	0	1			0		1					l
s			24-52	9-21	12-16	6	20	26	21	22	69	18	13	4	2	2	-6	l
												Te	echn	ical	Fou	ls::N	ONE	
	Corbin Green Jake Heidbreder Ethan Taylor Jeffrey Mills Camden Vander Zwaag Carter Murphy Beau Becker Rytis Petraitis Marcell McCreary Nike Jackson	Corbin Green F Jake Heidbreder G Ethan Taylor G Jeffrey Mills G Camden Vander Zwaag G Carter Murphy Beau Becker Pytis Petraitis Marcell McCreary Nikc Jackson	Corbin Green F 09-53 Jake Heidbreder G 31:52 Ethan Taylor G 31:52 Ethan Taylor G 18:50 Jeffrey Mills G 18:00 Camden Vander Zwaag G 15:59 Carter Murphy 14:12 Beau Becker Pytis Petraitis 28:29 Pytis Petraitis Marcell McCreary 20:42 Nike Jackson O7:37 1 1	Corbin Green F 09-53 0-2 Jake Heidbreder G 31:52 7-11 Ethan Taylor G 31:09 2-5 Jeffrey Mills G 18:00 1-3 Camden Vander Zwaag G 15:59 2-6 Carter Murphy 44:12 2-2 Beau Becker 22:09 2-4 Pytis Petraitis 28:28 6-13 Marcell McCreary 20:42 1-3 Mikc Jackson 07:37 1-3	Corbin Green F 09-53 0-2 0-0 Jake Heidbreder G 31:52 7-11 5-8 Ethan Taylor G 31:02 2-5 1-3 Jelfrey Mills G 18:00 1-3 1-1 Camden Vander Zwaag G 15:59 2-6 1-3 Carter Murphy 14:12 2-2 0-0 Beau Becker 22:09 2-4 1-3 Rytis Petraitis 28:28 6-13 0-2 Marcell McCreary 20:42 1-3 0-1 Miks Jackson 07:37 1-3 0-0	Corbin Green F 09:53 0-2 0-0 0-0 0-0 0-0 0-0 0-0 0-0 0-0 0-0	Corbin Green F 09-53 0-2 0-0 0-0 0 Jake Heidbreder G 31:52 7-11 5-8 3-3 0 Ethan Taylor G 31:08 2-5 1-3 2-2 0 Jeffrey Mills G 18:00 1-3 1-1 0-0 2 Camden Vander Zwaag G 15:59 2-6 1-3 0-0 1 Carter Murphy 14:12 2-2 0-0 0-1 1 Beau Becker 22:09 2-4 1-3 3-4 0 Marcell McCreary 20:42 1-3 0-1 0-0 0 Nike Jackson 07:37 1-3 0-1 0-0 0	Gorbin Green F 09:53 0.2 0.0 0.0 0 0 Jake Heldbreder G 31:52 7:11 58 33 2.0 0	Gorbin Green F 99-53 0-2 0-0 0-0 2 2 1 3 2 2 0 1 1 3 3 0 0 1 2 3 3 1 0 0 1 1 3 3 4 0 5 5 5 9 2 1 1 1 2 2	Corbin Green F 09:53 0.2 0-0 0-0 2 2 0 4 4 2 2 0 0 1 1 2 2 0 1 1 0 2 3 0 0 1 1 2 4 8 Carder Murphy 14:12 22:2 20 0 1 1 4	Corbin Green F 09:53 0-2 0-0 0-0 0 0 0 0 1 1 Jake Heidbreder G 31:52 7-11 5-8 3-3 0 0 0 1 1 Ethan Taylor G 31:08 2-5 1-3 2-2 0 4 4 2 1 Jeffrey Mills G 18:00 1-3 1-1 0-0 2 1 3 2 0 0 1 1 2 3 0 0 0 2 1 3 2 0 4 4 2 1 1 0 2 1 3 2 0 0 1 1 2 3 0	Gorbin Green F 09:53 0-2 0-0 0-0 0 0 0 1 1 0 Jake Heldbreder G 31:52 7-11 5-8 33 0 0 0 0 0 2 3 2 0 0 0 0 2 3 2 0 4 2 1 7 2 1 3 2 0 4 2 1 7 2 1 3 2 0 4 2 1 7 2 1 3 2 0 4 4 2 1 7 2 0 4 4 1 2 2 1 3 0<	Gorbin Green F 00-53 0.2 0.0 0.0 0 0 1 1 0 3 Jake Heidbreder G 31:52 7-11 5.8 3.3 0 0 0 0 0 2 3 2 0 3 1 2 0 0 1 1 3 0 0 0 0 0 0 0 0 0 0 0 0 0 0 0 0 0 0	Corbin Green F 08:53 0.2 0.0 0.0 0 0 1 0 3 2 Jake Heidbreder G 31:52 7-11 5.8 3.3 0 0 0 0 2 3 2 3 2 2 3 3 1 2 0 0 1 2 3 0 2 4 3 4 0 5 4 4 4 2 3 <	Gorbin Green F 09:53 0.2 0.0 0.0 0 0 1 1 0 3 2 1 2	Gorbin Green F 09:53 02 0.0 0.0 0.0 0.1 1 0.3 2 1 0.0	Gorbin Green F 90:53 0.2 0.0 0.0 0.0 0.1 1 0 0 2 2 1 0 0 0 0 0 0 0 0 0	Gorbin Green F 19953 0-2 0-0

					0	1	1			0		0				
		26-45	7-20	21-23	7	22	29	17	19	80	15	14	7	2	2	11
											Te	chni	cal	Fouls	::N0	ONE
CSU	NEV	1	Dointe	e from	_	CSI	I NE	·v	-						1	
E (and e-En)	11 (2nd (_				Pel	riod	by P	erio	a S		y .	
			Turno	vers		23	1	8			1st	2n	d	TOT		
6(2 nd 11:22)	11(2 nd 4	:13)	Paint			30	3	2	_						1	
(6		Secor	nd Char	псе	5	1:	2	C	SU	31	38	В	69		
	7		Fast E	Breaks		4	6	3			40	4	`	00	1	
03:58	31:20)	Benci	ነ		22	1	7	INI	EV	40	41	١	80		
	5 (2 nd 6:50) 6(2 nd 11:22)	5 (2 nd 6:50) 11 (2 nd 6 6(2 nd 11:22) 11(2 nd 4 6	CSU NEV 5 (2 nd 6:50) 11 (2 nd 0:41) 6(2 nd 11:22) 11(2 nd 4:13) 6 7	CSU NEV 5 (2 nd 6:50) 11 (2 nd 0:41) Turno 6(2 nd 11:22) 11(2 nd 4:13) Paint 6 Secor 7 Fast E	CSU NEV 5 (2 nd 6.50) 11 (2 nd 0.41) 6(2 nd 11:22) 11(2 nd 4:13) 6 Second Char 7 Fast Breaks	26-45 7-20 21-23 7	26-45 7-20 21-23 7 22 27 27 22 27 27 2	26.45 7.20 21.23 7 22 29	26.45 7.20 21.23 7 22 29 17	26.45 7.20 21.23 7 22 29 17 19	28-45 7-20 21-23 7 22 29 17 19 80	26-45 7-20 21-23 7 22 29 17 19 80 15	26.45 7.20 21.23 7 22 29 17 19 80 15 14 Technic	26-45 7-20 21-23 7 22 29 17 19 80 15 14 7	26.45 7-20 21-23 7 22 29 17 19 80 15 14 7 2 Technical Fouls	26-45 7-20 21-23 7 22 29 17 19 80 15 14 7 2 2

				16	CIIIIICa	rouis
oints from	CSU	NEV	Period	by P	eriod S	Scoring
urnovers	23	18		1st	2nd	TOT
aint	30	32	CSU	31	-00	69
econd Chance	5	12	CSU	31	38	69
ast Breaks	4	6	NEV	40	40	80
Bench	22	17	NEV	40	40	80

•	NEV	AF
Biggest lead	15 (1st 9:36)	0 (1 st 20:00)
Best Scoring Run	10(1st 13:57)	9(1st 6:27)
Lead Changes	()
Times Tied	()
Time with Lead	39:41	00:00
		•

Points from	NEV	AF	Period	by P	eriod S	Scoring
Turnovers	17	17		1st	2nd	TOT
Paint	30	26			-00	70
Second Chance	13	4	NEV	36	39	75
Fast Breaks	10	13	AF	25	44	69
Bench	8	32	AF	25	44	69

NC44

San Jose St. - 40

Official Basketball Box Score - Final Nevada at San Jose St.

NC44 Shooting By Period

1st FG% 11-36 30.6%
3PT% 5-18 27.8%
FT% 5-7 71.4%
6pd FG% 16-29 55.2%
3PT% 3-7 42.9%
FT% 0-2 0%
3M FG% 27-65 41.5%
3FT% 5-9 5.6%
Dead Ball Rebounds: 2.0
Dead Ball Rebounds: 2.0

San Diego State - 74

Official Basketball Box Score - Final **Nevada at San Diego State**01/10/23 Steve Fisher Court at Vejas Arena, San Diego 2022-23 Men's Basketball

																	U	miciai
Nevac	ia - 67		Red	ord: 14-	3 (4-0)													
				FG	3P	FT	Re	bou	ınds	Fo	uls	TP	40	то	ст	Blo	cks	+/-
NO.	Name		Min	M-A	M-A	M-A	OR	DR	TOT	PF	FD	11-	AS	10	31	BS	BA	+/-
5	Darrion Williams	П	30:48	3-8	2-5	1-2	2	8	10	2	1	9	4	2	2	0	0	26
14	Tre Coleman	F	28:46	0-2	0-1	0-0	2	1	3	1	0	0	1	1	0	1	0	10
50	Will Baker	С	12:51	4-9	0-1	0-1	0	2	2	3	2	8	1	1	1	0	0	-9
2	Jarod Lucas	G	26:48	4-13	2-7	2-3	0	3	3	2	2	12	0	0	1	0	0	8
13	Kenan Blackshear	G	29:46	5-11	1-2	0-1	0	5	5	1	4	11	3	3	3	0	2	14
11	Nick Davidson		27:09	6-12	2-5	1-1	7	2	9	3	2	15	0	1	1	0	0	36
20	Daniel Foster		18:16	2-2	0-0	0-0	0	2	2	1	3	4	2	2	2	0	0	19
1	Tyler Powell		06:27	1-5	1-3	0-0	1	1	2	0	0	3	1	0	0	0	0	5
3	Trey Pettigrew		15:11	2-3	0-1	1-1	0	0	0	0	1	5	0	0	1	0	0	26
10	Snookey Wigington		01:59	0-0	0-0	0-0	0	1	1	1	0	0	0	0	0	0	0	0
34	John Flannigan		01:59	0-0	0-0	0-0	0	1	1	0	0	0	0	0	0	0	0	0
Tear	n						2	2	4			0		0				
Tota	ls			27-65	8-25	5-9	14	28	42	14	15	67	12	10	11	1	2	27

leva	ia - 65		Re	cord: 14	l-4 (4-1)												
				FG	3P	FT	Re	bou	ınds	Fo	uls	TO	AS	Τ0	СТ	Blo	cks	
NO.	Name		Min	M-A	M-A	M-A	OR	DR	TOT	PF	FD	IP	AS	10	31	BS	BA	+/-
5	Darrion Williams	F	32:04	4-8	2-5	0-0	2	4	6	3	0	10	1	2	4	0	1	-1
14	Tre Coleman	F	28:33	0-2	0-2	1-2	0	1	1	1	1	1	2	0	1	0	0	-21
50	Will Baker	С	20:11	2-7	1-3	2-2	1	2	3	2	4	7	0	1	0	0	1	-7
2	Jarod Lucas	G	33:06	3-10	1-4	4-6	0	1	1	2	2	11	0	1	0	0	0	-15
13	Kenan Blackshear	G	35:45	6-18	0-6	0-0	0	5	5	2	1	12	5	4	1	1	1	-9
11	Nick Davidson		19:49	5-10	1-5	6-6	4	3	7	4	4	17	0	0	1	0	0	-2
20	Daniel Foster		09:53	0-0	0-0	0-0	0	0	0	1	1	0	0	0	1	0	0	-6
1	Tyler Powell		07:11	0-0	0-0	0-0	0	2	2	1	0	0	0	0	0	0	0	7
3	Trey Pettigrew		13:28	3-3	0-0	1-2	0	3	3	2	1	7	1	0	1	0	0	9
Tear	n				•		1	0	1			0		0				
Tota	ls			23-58	5-25	14-18	8	21	29	18	14	65	9	8	9	1	3	-9
													Te	echr	ical	Fou	ls::N	ON

Shooting By Period
1st FG% 9-27 33.3%
3PT% 3-15 20.0%
FT% 6-6 100%
2nd FG% 14-31 45.2%
3PT% 2-10 20.0%
FT% 8-12 66.7%
GM FG% 23-58 39.7%
3PT% 5-52 20.0%
FT% 14-18 77.8%
Dead Ball Rebounds: 3, 0

							Τe	chn	ical	Fouls::N	ONE	
Re	cord: 13	-3 (4-0)									
	FG	3P	FT	Rebounds	Fouls	τn	40	то.	от.	Blocks		

		FG	3P	FT	Re	bou	ınds	Fo	uls	TD	**	τ0	СТ	Blo	cks		Shooti	ng By Pe	riod
Name	Min	M-A	M-A	M-A	OR	DR	TOT	PF	FD	IP	AS	10	31	BS	BA	+/-	1st FG%	5-19	26.3%
Trey Anderson F	22:48	2-6	2-6	0-0	0	2	2	2	1	6	0	3	1	0	0	-10	3PT%	3-12	25.0%
Sage Tolbert F	22:26	1-3	1-2	0-0	0	4	4	2	0	3	1	4	1	0	0	-11	FT%	2-2	100%
Ibrahima Diallo C	19:50	0-4	0-0	3-4	1	7	8	0	3	3	1	0	0	1	0	-10	2 nd FG%	10-26	38.5%
Omari Moore G	36:27	4-8	1-4	1-2	0	5	5	1	2	10	2	6	0	1	1	-24	3PT%	3-12	25.0%
Alvaro Cardenas G	21:37	0-3	0-2	0-0	0	2	2	3	3	0	3	2	1	0	0	-6	FT%	2-8	25%
Robert Vaihola	18:11	3-4	0-0	0-0	0	2	2	2	2	6	0	3	0	0	0	-17	GM FG%	15-45	33.3%
Tibet Gorener	17:37	1-6	1-6	0-0	0	0	0	1	0	3	2	1	0	0	0	-19	3PT%	6-24	25.0%
Garrett Anderson	20:11	3-8	1-3	0-0	1	1	2	2	0	7	0	0	2	0	0	-28	FT%	4-10	40.0%
Leo Torbor	12:57	1-1	0-0	0-4	0	1	1	2	3	2	1	1	0	0	0	-10	Dead	Ball Rebo	unds: 3, 0
Kellen King	01:59	0-1	0-0	0-0	0	0	0	0	0	0	0	0	0	0	0	0			
Nico D'Augusta	01:59	0-0	0-0	0-0	0	1	1	0	0	0	0	0	0	0	0	0			
Ryen Perry	01:59	0-1	0-1	0-0	0	0	0	0	0	0	0	0	0	0	0	0			
Kevin Simeth	01:59	0-0	0-0	0-0	0	0	0	0	0	0	0	0	0	0	0	0			
n		•	•	•	3	1	4			0		0							
ls		15-45	6-24	4-10	5	26	31	15	14	40	10	20	5	2	1	-27			
											Т	echr	nical	Fou	ls::N	ONE			
	Sage Tolbert Ibrahima Diallo Comari Moore Alvaro Cardenas Robert Vaihola Tibet Gorener Garrett Anderson Leo Torbor Kellen King Nico D'Augusta Ryen Perry	Trey Anderson P 22-48	Trey Anderson F 22:48 2.6 2.8 2.8 2.6 2.6 2.7 2.7 2.7 2.7 2.7 2.7 2.7 2.7 2.7 2.7	Trey Anderson F 2248 2.6 2.6 Sage Tolbert F 2228 1.3 1.2 lbrahima Dialo C 1950 0.4 0.0 Omari Moore G 3827 4.8 1.4 Avaro Cardenas G 2137 0.3 0.2 Robert Valhola 18:11 3.4 0.0 Tbet Gorener 17:37 1.6 1.6 Garrett Anderson 12:57 1.1 0.0 Kellen King 01:59 0.1 0.0 Ryen Perry 01:59 0.0 0.0 Ryen Perry 01:59 0.0 0.0 Ryen Perry 01:59 0.0 0.0 0.0 Ryen Remit Moore 10:50 0.0 0.0 0.0 0.0 0.0 0.0 0.0 0.0 0.0 0	Trey Anderson F 2248 2-8 2-6 0.0 Sage Tolbert F 2228 1-3 1-2 0.0 lbrahima Diallo C 1950 0-4 0-0 3-4 0.0 mari Moore G 3627 4-8 1-4 1-2 0.0 Navaro Cardenas G 2137 0-3 0-2 0.0 Navaro Cardenas G 2137 1-6 1-6 0.0 Carrett Anderson 20:11 3-8 1-3 0.0 Leo Torbor 12:57 1-1 0-0 0.0 Kellen King 01:59 0-1 0.0 0.0 Nico D'Augusta 01:59 0-1 0.1 0.0 Ryen Perry 01:59 0-1 0.1 0.0 Nexim Smirett 01:50 0-0 0-0 0.0 Nexim Smirett 01:50 0-0 0-0 0.0 Nexim Smirett 01:50 0-0 0-0 0.0 0.0 Nexim Smirett 01:50 0-0 0-0 0.0 0.0 0.0 0.0 0.0 0.0 0.0 0.	Trey Anderson F 22:48 2.6 2.6 0.0 0.0 0 Sage Tolibor F 22:26 1.3 1.2 0.0 0 lorahima Diallo C 19:50 0.4 0.0 3.4 1 0.0 mari Moore G 36:27 4.8 1.4 1.2 0.0 0.0 Navaro Cardenas G 21:37 0.3 0.2 0.0 0.0 Robert Valhola 18:11 3.4 0.0 0.0 0.0 0.0 0.0 0.0 0.0 0.0 0.0 0	Trey Anderson F 22-48 2-6 2-6 0.0 0 2 3 2 3 2 3 2 3 2 3 2 3 2 3 2 3 2 3	Trey Anderson F 22:48 2.6 2.6 0.0 0.2 2 Sage Tolbert F 22:26 1.3 1.2 0.0 0.2 2 Sage Tolbert F 22:26 1.3 1.2 0.0 0.2 4 4 4 1 1 1 1 1 1 1 1 1 1 1 1 1 1 1 1	Trey Anderson F 2248 2-6 2-6 0-0 0 2 2 2 2 Sage Tolbert F 2226 1-3 1-2 0-0 0 2 4 4 2 2 Ibrahima Dalal C 1950 0-4 0-0 3-4 1 7 7 8 0 Omari Moore G 3627 4-8 1-4 1-2 0 5 5 5 1 Avaro Cardenas G 2137 0-3 0-2 0-0 0 2 2 2 3 Robert Valhola T 18:11 3-4 0-0 0-0 0 2 2 2 2 3 Robert Valhola 18:11 3-4 0-0 0-0 0 0 2 2 2 3 Robert Valhola 18:11 3-4 0-0 0-0 0 0 2 0 0 1 Garrett Anderson 20:11 3-8 1-3 0-0 1 1 1 2 2 Leo Torbor 12:57 1-1 0-0 0-0 0 0 0 1 1 2 2 Kellen King 01:59 0-1 0-0 0-0 0 0 0 0 0 Robert Valhola 19:15 0-0 0-0 0-0 0 0 0 0 0 0 0 0 Robert Valhola 19:15 0-0 0-0 0-0 0 0 0 0 0 0 0 Robert Valhola 19:15 0-0 0-0 0-0 0 0 0 0 0 0 Robert Valhola 19:15 0-0 0-0 0-0 0 0 0 0 0 0 Robert Valhola 19:15 0-0 0-0 0-0 0 0 0 0 0 0 0 Robert Valhola 19:15 0-0 0-0 0-0 0 0 0 0 0 0 Robert Valhola 19:15 0-0 0-0 0-0 0 0 0 0 0 0 Robert Valhola 19:15 0-0 0-0 0-0 0 0 0 0 0 0 Robert Valhola 19:15 0-0 0-0 0-0 0 0 0 0 0 0 0 0 Robert Valhola 19:15 0-0 0-0 0-0 0 0 0 0 0 0 0 Robert Valhola 19:15 0-0 0-0 0-0 0 0 0 0 0 0 0 0 0 0 0 0 0	Trey Anderson F 22:48 2.6 2.6 0.0 0 2 2 2 2 10 10 10 10 10 10 10 10 10 10 10 10 10	Name	Name	Name	Name	Trey Anderson F 22:48 2.6 2.6 0.0 0 2 2 2 2 1 6 0 0 0 3 4 1 0 0 Sage Tolbert F 22:26 1-3 1-2 0.0 0 0 4 4 4 2 1 0 1 6 0 0 3 1 4 0 1 0 10 10 10 10 10 10 10 10 10 10 10	Name	Name	Name	Name

Record: 11-6 (2-2)

	1st FG%	5-19	26.3%
0	3PT%	3-12	25.0%
1	FT%	2-2	100%
0	2 nd FG%	10-26	38.5%
4	3PT%	3-12	25.0%
ò	FT%	2-8	25%
7	GM FG%	15-45	33.3%
9	3PT%	6-24	25.0%
В	FT%	4-10	40.0%
0	Dead	Ball Rebo	ounds: 3, 0

NO.	Name	Min	M-A	M-A	M-A	OR	DR	TOT	PF	FD	IP	AS	10	SI	BS	BA	+/-
0	Keshad Johnson F	26:06	4-8	1-3	2-2	0	3	3	1	1	11	2	0	3	1	0	10
31	Nathan Mensah F	29:17	3-4	0-0	2-2	2	3	5	0	2	8	2	0	1	0	0	3
5	Lamont Butler G	30:42	5-9	2-5	3-4	0	2	2	4	6	15	4	4	2	0	0	13
12	Darrion Trammell G	27:52	2-3	2-3	0-0	0	1	1	3	0	6	4	2	0	0	0	6
20	Matt Bradley G	27:15	5-14	2-6	5-7	2	8	10	2	6	17	2	1	0	1	1	3
2	Adam Seiko	19:46	1-1	1-1	2-2	0	1	1	0	1	5	1	2	0	0	0	2
3	Micah Parrish	15:22	1-6	0-2	1-2	1	3	4	2	1	3	1	2	0	1	0	1
13	Jaedon LeDee	15:57	4-5	0-1	1-1	1	5	6	1	1	9	1	0	0	0	0	3
33	Aguek Arop	07:43	0-0	0-0	0-0	0	0	0	2	0	0	1	0	0	0	0	4
Tear	n		•			1	0	1			0		1				
Tota	ls		25-50	8-21	16-20	7	26	33	15	18	74	18	12	6	3	1	9
										Te	chni	cal F	ouls	:Tra	mm	ell 1 ^s	^t 1:35

	Shooti	ng By Pe	riod
1 st	FG%	15-30	50.0%
	3PT%	7-16	43.8%
	FT%	7-8	87.5%
2 nd	FG%	10-20	50.0%
	3PT%	1-5	20.0%
	FT%	9-12	75%
GM	FG%	25-50	50.0%
	3PT%	8-21	38.1%
	FT%	16-20	80.0%

65

NEV	SJSU	
28 (2 nd 2:50)	9 (1 st 13:13)	
25(1 st 0:06)	5(1 st 18:32)	
1		
1		
25:38	12:05	
	28 (2 nd 2:50) 25(1 st 0:06)	28 (2 nd 2:50) 9 (1 st 13:13) 25(1 st 0:06) 5(1 st 18:32) 1

Points from	NEV	SJSU	Period b	y Pe	riod S	coring
Turnovers	19	6		1st	2nd	TOT
Paint	36	16	NEV	32	35	67
Second Chance	11	3	NEV	32	35	6/
Fast Breaks	5	4	SJSU	15	25	40
Bench	27	18	2020	15	25	40

								•••
	NEV	SDSU	Points from	NEV	SDSU	Period	L D.	_
Biggest lead	0 (1st 20:00)	22 (2 nd 9:10)	Turnovers	14	14	Period	1st	
Best Scoring Run	12(2 nd 0:48)	10(1st 16:36)	Paint	24	26		-	ť
Lead Changes		0	Second Chance	17	13	NEV	27	ı
Times Tied		0	Fast Breaks	3	10	SDSU	44	T
Time with Lead	00:00	39:35	Bench	24	17	3030		L

Official Basketball Box Score - Final **Utah St. at Nevada** 01/13/23 Lawlor Events Center, Reno 2022-23 Men's Basketball

Official Basketball Box Score - Final Nevada at Boise St.

Officials: David Hall, Mike Reed, Mike Scyphers

																,					
Utah:	St 70		Re	cord: 14	I-4 (3-2)															
				FG	3P	FT	Re	bοι	ınds	Fo	uls	TD		то	СТ	Blo	cks		Sho	oting By P	eri
NO.	Name		Min	M-A	M-A	M-A	OR	DR	TOT	PF	FD	IP	AS	10	31	BS	BA	+/-	1 st FG	6 14-29	
23	Taylor Funk	F	37:19	6-12	3-7	0-0	3	7	10	0	1	15	1	0	2	0	0	-15	3P1	% 6-11	
32	Trevin Dorius	С	14:16	3-6	0-0	5-6	2	3	5	5	3	11	0	1	1	2	0	8	FT5	6 8-12	
2	Sean Bairstow	G	32:19	4-10	1-2	2-4	2	1	3	2	3	11	1	1	0	0	3	-6	2 nd FG	6 8-28	
3	Steven Ashworth	G	35:16	4-9	3-6	4-4	0	5	5	1	2	15	3	2	0	0	0	-7	3P1	% 2-11	
11	Max Shulga	G	34:09	3-9	1-4	2-2	0	1	1	1	5	9	6	4	1	0	2	-13	FT9	6 10-11	
5	RJ Eytle-Rock		11:58	0-1	0-1	1-2	0	0	0	3	1	1	0	1	0	0	0	-10	GM FG	6 22-57	
24	Zee Hamoda		07:18	0-3	0-2	0-0	0	1	1	2	0	0	0	1	0	0	0	-5	3P1	% 8-22	
30	Dan Akin		27:25	2-7	0-0	4-5	4	3	7	4	4	8	1	2	0	0	0	-27	FT5	6 18-23	
Tear	eam						1	0	1			0		0					D	ad Ball Reb	ou
Tota	tals 22-57 8-22 1					18-23	12	21	33	18	19	70	12	12	4	2	5	-15			

Itah St 70		Re	cord: 14	1-4 (3-2)															
			FG	3P	FT	Re	bou	ınds	Fo	uls	TD	40	то	ст	Blo	cks	+/-	Sho	oting By P	eriod
NO. Name		Min	M-A	M-A	M-A	OR	DR	TOT	PF	FD	IP	AS	10	31	BS	BA	+/-	1 st FG%	14-29	48.3%
23 Taylor Funk	F	37:19	6-12	3-7	0-0	3	7	10	0	1	15	1	0	2	0	0	-15	3PT ^c	6-11	54.5%
32 Trevin Dorius	С	14:16	3-6	0-0	5-6	2	3	5	5	3	11	0	1	1	2	0	8	FT%	8-12	66.7%
2 Sean Bairstow	G	32:19	4-10	1-2	2-4	2	1	3	2	3	11	1	1	0	0	3	-6	2 nd FG%	8-28	28.6%
3 Steven Ashworth	G	35:16	4-9	3-6	4-4	0	5	5	1	2	15	3	2	0	0	0	-7	3PT ^c	6 2-11	18.2%
11 Max Shulga	G	34:09	3-9	1-4	2-2	0	1	1	1	5	9	6	4	1	0	2	-13	FT%	10-11	90.9%
5 RJ Eytle-Rock		11:58	0-1	0-1	1-2	0	0	0	3	1	1	0	1	0	0	0	-10	GM FG%	22-57	38.6%
24 Zee Hamoda		07:18	0-3	0-2	0-0	0	1	1	2	0	0	0	1	0	0	0	-5	3PT ^c	6 8-22	36.4%
30 Dan Akin		27:25	2-7	0-0	4-5	4	3	7	4	4	8	1	2	0	0	0	-27	FT%	18-23	78.3%
Team		1	0	1			0		0					Des	ad Ball Reb	ounds: 3, 1				
Totals	12	21	33	18	19	70	12	12	4	2	5	-15								
											Tec	hnic	al Fo	uls	Dori	us 1 ^s	3:18			

ı	
ı	NC44
ı	· ·

			FG	3P	FT	Re	bou	ınds	Fo	uls	Tn.	AS	τ0	ОТ.	Blo	cks			Shootir	ng By Pe	riod
NO.	Name	Min	M-A	M-A	M-A	OR	DR	TOT	PF	FD	IP	AS	10	31	BS	BA	+/-	1 st	FG%	15-28	53.6%
5	Darrion Williams F	28:16	1-3	0-2	0-0	2	8	10	3	1	2	2	1	1	0	0	-6		3PT%	4-9	44.4%
14	Tre Coleman F	29:54	3-4	1-2	0-0	2	3	5	2	0	7	1	1	0	1	0	-15		FT%	2-4	50%
50	Will Baker C	26:59	4-10	0-1	4-5	0	2	2	2	7	12	1	2	0	1	1	-3	2 nd	FG%	8-24	33.3%
2	Jarod Lucas G	31:55	5-12	3-8	2-3	1	2	3	3	2	15	0	2	0	0	1	-8		3PT%	3-10	30.0%
13	Kenan Blackshear G	32:47	5-12	1-2	1-2	0	2	2	2	2	12	1	7	2	0	0	-20	1	FT%	7-9	77.8%
11	Nick Davidson	21:11	3-4	0-0	2-3	2	1	3	2	4	8	2	0	1	1	0	-12	GM	FG%	23-52	44.2%
3	Trey Pettigrew	11:51	1-6	1-3	0-0	0	1	1	3	0	3	0	1	0	0	0	3		3PT%	7-19	36.8%
20	Daniel Foster	10:39	1-1	1-1	0-0	1	0	1	0	0	3	1	0	0	0	0	-11	- 1	FT%	9-13	69.2%
1	Tyler Powell	06:28	0-0	0-0	0-0	0	1	1	0	0	0	0	1	0	0	0	-3		Dead 8	Ball Rebo	unds: 2, 2
Tea	n		2	0	2			0		0											
Tota	ıls		23-52	7-19	9-13	10	20	30	17	16	62	8	15	4	3	2	-15				
											Tac	hnic	al Ec	sule:	·l uc	ac on	dg-36				

tevac	ia - 00		ecora. I	J-4 (J-1	,												
			FG	3P	FT	Re	ebou	ınds	Fo	uls	тп	AS	то	ст	Blo	cks	+/-
NO.	Name	Min	M-A	M-A	M-A	OR	DR	TOT	PF	FD	115	AS	10	31	BS	BA	+/-
5	Darrion Williams	F 32:24	1 2-2	0-0	0-0	1	4	5	3	0	4	4	0	0	2	0	11
14	Tre Coleman	F 18:54	1 0-2	0-1	0-0	1	3	4	4	1	0	1	0	1	1	0	0
50	Will Baker	C 25:48	10-14	3-6	1-2	0	6	6	3	4	24	1	2	1	1	0	9
2	Jarod Lucas	G 38:30	7-14	3-6	4-5	1	-1	2	1	2	21	4	0	0	0	0	16
13	Kenan Blackshear	G 32:24	9-15	0-0	10-11	0	2	2	3	9	28	5	3	5	0	2	12
11	Nick Davidson	17:09	3-5	2-2	0-0	2	2	4	2	0	8	1	0	0	0	0	12
20	Daniel Foster	10:07	0-0	0-0	0-0	0	1	1	1	1	0	1	2	0	0	0	-2
1	Tyler Powell	02:41	0-2	0-1	0-0	0	1	1	1	0	0	0	0	0	0	0	0
3	Trey Pettigrew	22:00	0-2	0-1	0-0	1	3	4	1	1	0	1	0	0	1	0	17
Tear	n				•	0	2	2			0		0				
Tota	ls	15-18	6	25	31	19	18	85	18	7	7	5	2	15			

Shooti	ng By Pe	eriod
1 st FG%	13-27	48.1%
3PT%	5-12	41.7%
FT%	6-9	66.7%
2 nd FG%	18-29	62.1%
3PT%	3-5	60.0%
FT%	9-9	100%
GM FG%	31-56	55.4%
3PT%	8-17	47.1%
FT%	15-18	83.3%
Dead	Ball Rebo	unds: 0, 0

Boise	St 77		Re	cord: 15	-4 (5-1)														
				FG	3P	FT	Re	bou	nds	Fo	uls	Ŧ	AS	τ0	ОТ.	Blo	cks	+/-	Shooti	ng By Per
NO.	Name		Min	M-A	M-A	M-A	OR	DR	TOT	PF	FD	IP	AS	10	31	BS	ВА	+/-	1st FG%	15-25
2	Tyson Degenhart	F	39:21	6-9	0-1	3-5	3	3	6	3	5	15	1	0	1	1	1	15	3PT%	7-11
23	Naje Smith	F	27:33	5-10	1-3	1-1	2	6	8	3	2	12	1	1	0	0	0	6	FT%	5-7
10	Marcus Shaver Jr.	G	27:48	2-9	1-3	0-0	0	3	3	2	1	5	5	1	1	0	1	11	2 nd FG%	14-30
11	Chibuzo Agbo	G	35:09	3-9	0-2	4-5	1	2	3	1	5	10	0	2	2	1	0	11	3PT%	1-5
12	Max Rice	G	36:21	10-14	6-7	3-3	0	5	5	3	2	29	1	2	1	0	1	14	FT%	6-8
25	Lukas Milner		13:06	2-2	0-0	0-1	0	1	-1	4	1	4	0	0	0	0	0	9	GM FG%	29-55
15	Jace Whiting		15:48	1-2	0-0	0-0	0	1	1	0	1	2	1	0	0	0	0	5	3PT%	8-16
3	Kobe Young		04:54	0-0	0-0	0-0	0	0	0	0	0	0	0	0	0	0	0	4	FT%	11-15
Tear	n		0	0	0			0		2					Dead	Ball Rebou				
Tota	ls	11-15	6	21	27	16	17	77	9	8	5	2	3	15						
												Too	hnic	ol E	aula	.Dio	1 st.	C-E0		

Point	oints from NEV BOI Period by Period Scoring															
							Tec	hnic	al F	ouls	:Rice	e 1 st 1	6:58			
8-16	11-15	6	21	27	16	17	77	9	8	5	2	3	15			
		0	0	0			0		2					Dead	Ball Rebo	unds: 2
0-0	0-0	0	0	0	0	0	0	0	0	0	0	0	4	FT%	11-15	73.3
0-0	0-0	0	1	1	0	1	2	1	0	0	0	0	5	3PT%	8-16	50.0
0-0	0-1	0	1	1	4	1	4	0	0	0	0	0	9	GM FG%	29-55	52.7
6-7	3-3	0	5	5	3	2	29	1	2	1	0	1	14	FT%	6-8	75
0-2	4-5	1	2	3	1	5	10	0	2	2	1	0	11	3PT%	1-5	20.0
1-3	0-0	0	3	3	2	-1	5	5	1	1	0	- 1	11	2 nd FG%	14-30	46.7

	USU	NEV	П
Biggest lead	10 (1 st 14:53)	17 (2 nd 2:19)	ľ
Best Scoring Run	11(1 st 15:54)	19(2 nd 2:19)	li
Lead Changes	1	0	1
Times Tied	5	5	Ī
Time with Lead	24:54	12:44	Ī

oints from	USU	NEV	Per	iod	by P	eriod S	coring
urnovers	7	11			1st	2nd	TOT
aint	28	34	US		42	-00	70
econd Chance	13	5	US	SU.	42	28	70
ast Breaks	11	9	NE	٠,,	37	48	85
ench	9	8	NE	·v	3/	48	85



Official Basketball Box Score - Final New Mexico at Nevada 01/23/23 Lawlor Events Center, Reno 2022-23 Men's Basketball

NC44

Official Basketball Box Score - Final **Nevada at UNLV**01/28/23 Thomas & Mack Center, Las Vegas 2022-23 Men's Basketball

	Mexico - 94				00				-	-						ъ.		
				FG	3P	FT	He	DOL	ınds	FO	uls	TP	AS	то	ςт	RIO	cks	+/-
NO.	Name		Min	M-A	M-A	M-A	OR	DR	TOT	PF	FD		~5		٥.	BS	BA	T/-
24	Morris Udeze	F	45:44	6-9	0-0	4-7	1	9	10	2	8	16	1	3	0	0	0	-2
53	Josiah Allick	F	47:29	3-4	0-1	2-4	2	6	8	3	2	8	2	2	2	1	0	-1
5	Jamal Mashburn, Jr.	G	43:11	11-22	3-4	8-8	0	2	2	3	6	33	0	2	0	0	1	-4
10	Jaelen House	G	46:35	5-15	3-9	4-4	0	7	7	4	5	17	10	4	2	0	1	-1
13	Javonté Johnson	G	25:49	1-3	1-3	0-0	2	1	3	2	0	3	2	1	2	0	0	-3
0	KJ Jenkins		13:27	3-3	1-1	0-0	0	1	1	2	0	7	0	0	0	0	0	-6
2	Donovan Dent		23:29	4-5	0-0	0-0	0	4	4	3	0	8	2	4	1	1	1	3
3	Sebastian Forsling		04:16	1-2	0-0	0-0	0	0	0	0	0	2	0	0	0	1	1	-1
Tear	n						2	1	3			0		3				
Tota	ls			34-63	8-18	18-23	7	31	38	19	21	94	17	19	7	3	4	-3
							-			_			Te	chn	cal	Foul	s::N	ON

		Shooti	ng By Pe	riod
	+/-	1 st FG%	16-29	55.2%
	-2	3PT%	4-8	50.0%
	-1	FT%	2-2	100%
	-4	2 nd FG%	14-24	58.3%
	-1	3PT%	3-8	37.5%
	-3	FT%	9-10	90%
	-6	:OT FG%	4-10	40.0%
	3	3PT%	1-2	50.0%
	-1	FT%	7-11	63.6%
		GM FG%	34-63	54.0%
	-3	3PT%	8-18	44.4%
IC	ONE	FT%	18-23	78.3%

		Neva	da - 62		Re	cord: 16	6-6 (6-3)											
/ Pe	riod					FG	3P	FT	Re	bou	nds	Fo	uls	TP	40	то	СТ	Blo	ck
9	55.2%	NO.	Name		Min	M-A	M-A	M-A	OR	DR	TOT	PF	FD	IP	AS	10	31	BS	В
	50.0%	5	Darrion Williams	F	27:11	4-9	3-7	2-3	0	4	4	4	2	13	1	0	0	0	(
	100%	14	Tre Coleman	F	20:32	1-3	0-0	1-1	0	1	1	4	1	3	4	3	1	1	- 1
58	.3%	50	Will Baker	С	19:12	1-4	0-0	0-1	1	9	10	3	1	2	2	1	1	0	1
37	7.5%	2	Jarod Lucas	G	33:13	4-10	2-3	5-5	0	2	2	2	4	15	1	6	2	0	- 1
90	1%	13	Kenan Blackshear	G	36:23	6-17	0-3	2-2	1	4	5	4	3	14	6	6	2	0	3
40.09	6	20	Daniel Foster		18:56	0-1	0-0	0-0	2	3	5	3	2	0	0	0	1	0	0
50.0	0%	11	Nick Davidson		16:13	1-4	0-1	5-5	1	4	5	3	6	7	0	0	0	0	- 1
63.69	%	3	Trey Pettigrew		10:27	1-2	0-0	0-0	0	1	1	1	0	2	0	1	0	0	0
54.0	0%	1	Tyler Powell		17:53	2-5	2-3	0-0	0	0	0	1	0	6	0	0	1	0	0
4	4.4%	Tear	n				•		1	3	4			0		2			
7	8.3%	Tota	ıls			20-55	7-17	15-17	6	31	37	25	19	62	14	19	8	1	7
t	unds: 2, 0														T	echn	ical	Fou	ls:
		UNLV	- 68		Re	cord: 14	1-7 (3-6)											

/-	Г	Shooti	ng By Pe	eriod
-	1	st FG%	11-32	34.4%
		3PT%	5-9	55.6%
5		FT%	6-7	85.7%
5	2	nd FG%	9-23	39.1%
2		3PT%	2-8	25.0%
2		FT%	9-10	90%
3	G	M FG%	20-55	36.4%
6		3PT%	7-17	41.2%
1		FT%	15-17	88.2%
2		Dead	Ball Rebo	unds: 1, 0

							+		1	Fouls:	NIC	100
							- 10	ecnn	icai	rouis:	INC	ואוכ
Re	cord: 14	-7 (3-E	5)									

				Blo	cks			Sh	hootin	g By P	eriod		UNLV	- 68
ΤP	AS	то	ST	BS	ВА	+/-		1 st FC		19-36	52.8%	-	NO.	N
13	3	2	3	0	0	3		3F	PT%	2-12	16.7%			
7	9	2	3	3	0	-1		FT	Γ%	3-5	60%		0	Vic
28	3	3	1	0	0	-5		and FC		13-29	44.8%		1	Eli
22	2	0	0	0	0	4		-					2	Ju
	4	2	5	0	0				PT%	1-8	12.5%		10	Ke
20	4	_	-	-	-	4	П	FT		8-9	88.9%		55	Elii
1	1	0	0	0	0	7		:OT FO		4-10	40.0%		3	Sh
4	0	0	0	0	2	-1			PT%	2-4	50.0%		5	Jo
2	1	0	0	1	1	5			Г%	9-12	75%		14	
0	0	0	0	0	0	-1		GM FC	G%	36-75	48.0%		12	.,
0		0					П	3F	PT%	5-24	20.8%			
97	23	9	12	4	3	3	П	FT	Γ%	20-26	76.9%		Tear	••
_	-				-	-		_	DI D	-II Dak			Tota	ls

JNLV	- 68		Re	cord:	14-7 (3-6)												
				FG	3P	FT	Re	bou	nds	Fo	uls	ΤP	AS	то	ет	Blo	cks	+/
NO.	Name		Min	M-A	M-A	M-A	OR	DR	TOT	PF	FD	11-	АЗ	10	31	BS	ВА	+/
0	Victor Iwuako	r	F 28:25	2-2	0-0	2-4	1	5	6	3	3	6	0	2	2	5	0	18
1	Elijah Parquet	: (3 18:13	2-4	1-1	1-2	2	0	2	4	2	6	0	2	0	0	0	-4
2	Justin Webste	er (32:32	6-11	5-8	0-0	0	3	3	1	0	17	2	2	1	0	1	1
10	Keshon Gilbe	rt (30:19	1-6	0-4	2-2	0	4	4	2	3	4	2	4	4	0	0	3
55	Elijah Harkles	s (3 28:47	5-15	0-5	8-14	0	9	9	3	10	18	5	2	2	0	0	
3	Shane Nowell		23:29	3-4	2-3	0-0	1	4	5	2	1	8	1	1	0	0	0	8
5	Jordan McCa	be	26:40	1-5	0-3	4-5	0	2	2	0	3	6	4	3	1	0	0	8
14	Keyshawn Ha	tll	08:38	1-2	1-1	0-0	0	1	1	4	2	3	0	1	0	0	0	-1
12	David Muoka		02:57	0-0	0-0	0-2	0	1	1	0	1	0	0	0	0	2	0	-4
Tear	n						1	1	2			0		0				
Tota	ls			21-49	9 9-25	17-29	5	30	35	19	25	68	14	17	10	7	1	6
											Te	chni	cal F	ouls	:We	bste	1 st 1	6:
		NEV	UNL	V	Points	from	-1	NEV	UNI	v	_						_	
Bigg	est lead	4 (1st 16:35)	10 (1 st 7		Turno			9	18		Pe	riod	by P		d So nd	TOT		
Best	Scoring Run	8(2 nd 6:19)	8(1 st 10	:48)	Paint		=	20	18		-		1s	+-	-	_	4	
Lead Changes 6				Secon	d Chan	се	5	- 1	┪	1	IEV	33	1 2	29	62	1		
Time	s Tied	2 Fa			Fast B	reaks		0	12	2		NLV	35		33	68	1	
Time	with Lead	10:50	26:5	26:53			\neg	15	17	7	١٠	IALA	30	' I '	20	08	-1	

,	Shooti	ng By Pe	eriod
•	1 st FG%	12-27	44.4%
В	3PT%	5-13	38.5%
1	FT%	6-12	50%
О	2 nd FG%	9-22	40.9%
	3PT%	4-12	33.3%
ı	FT%	11-17	64.7%
	GM FG%	21-49	42.9%
	3PT%	9-25	36.0%
3	FT%	17-29	58.6%
1	Dead	Ball Rebo	unds: 4, 0
П	l		

					1	Technica	al Fo	uls:W	ebster 1	
NEV	UNLV	Points from	NEV	UNLV	ı.		_			ı
1st 16:35)	10 (1st 7:05)	Turnovers	9	18	Ľ	Period b				ı
	8(1 st 10:48)	TUTTIOVETS	20	18	L		1st	2nd	101	ı
2 0:19)	0(1110:48)	railit	20	10		NEV	33	29	62	ı

			FG	3P	FT	Re	bou	nds	Fo	uls	TP	40	то	ст	Blo	cks	+/-
NO. Name		Min	M-A	M-A	M-A	OR	DR	TOT	PF	FD	"	AS	10	31	BS	BA	+/-
5 Darrion Willia	ms F	41:50	5-14	1-6	2-2	4	9	13	5	2	13	3	2	3	0	0	3
14 Tre Coleman	F	41:41	3-5	0-1	1-1	2	2	4	3	1	7	9	2	3	3	0	-1
50 Will Baker	С	40:23	12-17	1-3	3-4	2	3	5	1	2	28	3	3	1	0	0	-5
2 Jarod Lucas	G	38:25	5-16	3-9	9-12	0	2	2	1	8	22	2	0	0	0	0	4
13 Kenan Blacks	hear G	39:27	8-13	0-1	4-5	0	1	1	5	4	20	4	2	5	0	0	4
20 Daniel Foster		16:16	0-0	0-0	1-2	0	0	0	3	1	1	1	0	0	0	0	7
3 Trey Pettigrev	W	11:12	2-6	0-2	0-0	1	1	2	0	0	4	0	0	0	0	2	-1
11 Nick Davidso	n	16:46	1-4	0-2	0-0	0	2	2	2	1	2	1	0	0	1	1	5
1 Tyler Powell		04:00	0-0	0-0	0-0	0	0	0	1	0	0	0	0	0	0	0	-1
Team						2	5	7			0		0				
Totals			36-75	5-24	20-26	11	25	36	21	19	97	23	9	12	4	3	3
												Te	echn	ical	Foul	s::N	ONE
	UNM	NE	V	Doint	s from		UNI	M NI	ΕV				_				1
Biggest lead	5 (1st OT1:13)	5 (1 st 1	8:59)	Turne			7		3	1		d by				ing TOT	ł
Best Scoring Run	7(2 nd 18:06)	8(1 st 1	1:11)	Paint			36		8	+	$^{-}$	-	-		012	_	1
Lond Changes		_		C	-10		^	٠,	-	1U	MI/	38 4	40	9	7	94	

			rechnical rouis::NO								
	UNM	NEV	la								
Biggest lead	5 (1st OT1:13) 5 (1st 18:59)			UNM		Period by Period Scoring					
			Turnovers	7	23		1st	2nd	OT1	OT2	TOT
Best Scoring Run	7(2 nd 18:06)	8(1 st 1:11)	Paint	36	48				-	_	
Lead Changes	16		Second Chance	6	15	UNM	38	40	9	7	94
Times Tied	21		Fast Breaks	20	8	NEV	40	35	9	10	97
Time with Lead	16:40	19:48	Bench	17	7	IVEV	42	33	9	10	31