DIEGO STATE BASKETB

14 NCAA Tournament Appearances (9 times in last 13 years) • Record 14-Time Mountain West Conference Champion Contacts: Richard Stern, Assistant Athletic Director - Media Relations (e-mail: rstern@sdsu.edu) • Michael Abbott, Assistant Media Relations Director (e-mail: mjabbott@sdsu.edu)

LIVE COVERAGE

TV/Stream:

Dan Shulman (play-by-play) Jay Bilas (commentary) Scott Gustafson (producer)

Aztec Radio Network: San Diego Sports 760

(pregame starts at 6:30 p.m. PT) Ted Leitner (play-by-play) Jon Schaeffer (pre-half-post)



Live Stats: GoAztecs.com

SCHEDULE / RESULTS

Record: 4-0 | Home: 2-0, Away: 1-0, Neutral: 1-0 MW Record: 0-0 | Home: 0-0, Away: 0-0

Date	SDSU C)pp.	Opponent (TV/Stream)	Time/Results
<u>N.7</u>	19/20		CAL STATE FULLERTON (YurView)	W, 80-57
<u>N.11</u>	19/20		BRIGHAM YOUNG (YurView)	W, 82-75
<u>N.15</u>	17/19		at Stanford (Pac-12 Network)	W, 74-62
<u>N.21</u>	17/19		^vs. Ohio State (ESPN2)	<u>W, 88-77</u>
<u>N.22</u>	17/19 14	4/12	^vs. Arizona (ESPN)	<u>5:30 p.m. HT</u>
<u>N.23</u>			vs. TBA (ESPN Networks)	TBD
<u>N.29</u>			UC IRVINE (YurView)	<u>7 p.m. PT</u>
<u>D.2</u>			OCCIDENTAL COLLEGE (YurView)	<u>7 p.m. PT</u>
<u>D.5</u>			TROY (YurView)	7 p.m. PT
<u>D.10</u>			#vs. Saint Mary's (ESPN+)	<u>l p.m. MT</u>
<u>D.12</u>			KENNESAW STATE (YurView)	7 p.m. PT
<u>D.20</u>			UC SAN DIEGO (FS1)	-
D.28			*AIR FORCE (FS1)	
D.31			*at UNLV (CBS)	-
J.7			*at Wyoming (CBS)	
<u>J.10</u>			*NEVADA (CBSSN)	
J.14			*NEW MEXICO (CBSSN)	
J.18			*at Colorado State (FS1)	
J.21			*at Air Force (CBSSN)	•
J.25			*UTAH STATE (CBSSN)	
J.28			*SAN JOSE STATE (FS1)	
J.31			*at Nevada (CBSSN)	
F.3			*BOISE STATE (FS1)	
F.8			*at Utah State (CBSSN)	•
E.11			*UNLV (FOX)	
F.15			*at Fresno State (CBSSN)	
F.21			*COLORADO STATE (CBSSN)	
F.25			*at New Mexico (CBSSN)	•
F.28			*at Boise State (CBSSN)	•
M.4			*WYOMING (CBSSN)	
M.9			+MWT Quarterfinal (CBSSN)	
M.10			+MWT Semifinal (CBSSN)	
M.11			+MWT Championship (CBS)	
	lim Maui Invito	ational ((Lahaina, Maui)	

- Jerry Colangelo Classic (Phoenix, Ariz.)

+ - MW Tournament (Thomas & Mack Center, Las Vegas Nev.) - Mountain West Game.

GAME 5 | MAUI JIM MAUI INVITATIONAL SEMIFINAL

No. 17/19 SAN DIEGO STATE AZTECS (4-0) vs. No. 14/12 ARIZONA WILDCATS (4-0)

Tue., Nov. 22 • 5:30p.m. HT/7:30 p.m. PT (tip) • Lahaina Civic Center • Lahaina, Maui



Head Coach: Brian Dutcher Career Record: 123-40 (6th Season) Record at San Diego State: Same Record vs. Arizona: 0-0

ARIZONA

Head Coach: Tommy Lloyd Career Record: 36-4 (2nd season) Record at Arizona: Same Record vs. SDSU: 0-0

OFF THE BOUNCE (through games of Thursday, Nov. 21)

- After opening the 2022-23 season with four consecutive victories the No. 17/19 San Diego State Aztecs play in the semifinal of the 2022 Maui Jim Maui Invitational against No. 14/12 Arizona on Tuesday, Nov. 22 at the Lahaina Civic Center at Lahaina, Maui.
- The Aztecs and Wildcats are meeting for the 32nd time in the school history, and • the first since No. 15 San Diego State as bested 61-59 by No. 3 Arizona in the championship game of the 2003 Maui Invitational. San Diego State trails 24-7 in the all-time series, and have yet to defeat Arizona in its last four tries.

SERIES INFORMATION							
Overall:	Arizona leads, 24-7						
Current Streak:	Arizona, W4						
In San Diego:	Arizona, 7-5						
In Tucson:	Arizona, 14-2						
Neutral Sites:	Arizona, 3-0						
Last Meeting:	UA, 61-59, N.26.14						

- San Diego State held its spot in the Associated Press Top-25 Poll last week, remaining at No. 17. Now nationally ranked for a third consecutive week, the Aztecs are occupying the No. 17 ranking position for the fourth time in program history.
- San Diego State is enjoying its 91st appearance in the AP Top 25 Poll this week (all have occurred since the start of the 2010-11 cam-• paign). Since the start of the '10-11 season, SDSU's 90 weeks in the top 25 are the 18th most nationally.
- With its 88-77 win on Monday, SDSU has a 6-4 record in the Maui Invitational and have a second, third and sixth place finish in its three previous appearances in the event.
- San Diego State, which in 2021-22 reached the Mountain West championship game for the fifth time in head coach Brian Dutcher's five seasons, looks for its unprecedented 15th Mountain West men's basketball title. Entering the 2022-23 season, San Diego State, the most successful program in conference history, has won eight regular season and six Mountain West tournament titles.
- For the fourth time since the start of the 2010-11 season, San Diego State entered a season ranked in the preseason AP Top 25 Poll. The Aztecs No. 19 ranking in the initial poll is the second highest in program history, trailing only the 2014-15 preseason poll in which it was No. 16. Since the start of the 2010-11 and at the conclusion of last week's action, SDSU had appeared in the AP poll for 89 weeks, more than any program in the state of California; ahead of UCLA (68 weeks), Saint Mary's (44 weeks), Southern California (35 weeks) and California (11 weeks).
- San Diego State owns a 80-16 record (83.3 percent) since the start of the 2019-20 campaian. That is the third best record in the nation, • trailing only Gonzaga (93-8) and Baylor (85-14). The 10 winningest programs since 2019-20 are listed in the box below.
- San Diego State played its first neutral site game of the season last night and defeated Ohio State 88-77 at the Lahaina Civic Center in its • quarterfinal game of the 2022 Maui Jim Maui Invitational. It was the third straight win against Ohio State, including back-to-back wins in the Maui Invitational quarters. San Diego State shot over 50.0 percent for the third time this season, knocked down a campaign-best 10 3-pointers, and overcame an early 5-0 deficit to cruise to the 11-point win.
- Senior Matt Bradley led the Aztecs with a season-best 18 points, his first double digit scoring game this year. He was 6-of-11 from the floor and was successful on 4-of-6 shots from the bonus distance. It was his 98th career double-digit scoring game and 27 as an Aztec (21-6).
- Junior Lamont Butler reached double-digit scoring for the third time this season, 15 points, and 15th time of his Aztec career (12-3). he was 6-of-12 from the field and in games in which he shoots at least 50.0 percent the Aztecs have won 20-of-24. Butler also posted his second consecutive game with out a turnover, while dishing out nine assists in the last two outings.

CAREER BLOCKS

Nathan Mensah, 2021-22 MW Defensive Player of the Year, is one of 10 Aztecs with 100 career blocked shots.

Rk.	Player, Seasons	GP	Blks.
1.	Skyler Spencer, 13-14-15-16	144	303
2.	Leonard Allen, 82-83-84-85	116	214
3.	Nathan Mensah, 19-20-21-22-23	109	179
4.	Malcolm Thomas, 10-11	71	127
5.	Michael Cage, 81-82-83-84	112	118
6.	Joe McNaull, 91-92-93	86	114
7.	Malik Pope, 15-16-17-18	125	113
8.	Aerick Sanders, 01-02-03-04	109	105
9.	Billy White, 08-09-10-11	134	102
10.	Marcelo Correa, 97-98-99-00-01	112	100

BEST OF THE BEST

Below is a look at the best record since the start of the 2019-20 campaign.

Rk.	Team	W	L	Pct.
1.	Gonzaga	93	8	.921
2.	Baylor	85	14	.859
3.	San Diego State	80	16	.833
4.	Houston	88	18	.830
5.	Kansas	87	18	.829
6.	Stephen F. Austin	69	19	.784
7.	Belmont	79	22	.782
8.	Liberty	77	23	.770
9.	Villanova	74	24	.755
	Arizona	74	24	.755

BEST FB & MBB RECORDS

Below is a look at the best combined football and basketball records in the nation since fall 2009-10. (through the games of Nov 12)

Rk.	Team	W	L	Pct.
1.	Ohio State	437	147	.748
2.	San Diego State	424	152	.736
3.	Oregon	426	167	.718
4.	Wisconsin	415	172	.707
5.	Michigan State	413	174	.704
6.	Cincinnati	398	170	.701
7.	Duke	413	176	.701
9.	Michigan	406	179	.694
8.	Kentucky	411	182	.693
10.	Baylor	393	181	.685

San Diego State Az 2022-23 Record: 4-0 (H: 2-0; A: 1-0; N: 1-0) 0-0 MW 14-Time MW Champions, 13 Postseason Berths in Last 1	NIT, 2010-15 NCAA, 2016 NIT, 2018, 2021 SDSU has won 38 of last 40 ams. when lead	of the last 16 sea- 16 NCAA, 2007-09 Since its founding in 1999, no men's basketball program won more Mountain West championships (regular-season tournament) than San Diego State's 14. ing at the half. Since 2006, SDSU's 13 appearances in its conference chan onship game are tied for second most in Division 1.
Keshad Johnson Forward, 6-7, 225, Sr3L Oakland, Calif. (San Leandro HS)	PPG RPG APG FG 3FG FT 2022-23 6.3 3.0 1.0 8/19 1/5 4/8 2021-22 7.2 4.5 1.0 .553 .182 .644 Career Highs: PIS: 15, Wyoming (1-30-21) Rebs: 13, San Jose State (2-8-21) Asts: 4, UC San Diego (12-22-21)	Scored in double figures in 6 of his last 16 games and 10 of his last 26 (did it 3 times his first 52 games) Last 15 gms: 7.4 ppg, 3.4 rpg, 1.0 apg, 45-of-74 FGs (60.8 pct Shot .500+ FG pct. in 24 of 32 gms (75.0 pct.) last year & 3-of-4 this year SDSU 13-0 when he scores 10+ Made 5-of-13 3FGA after going 1-for-20 to open 2021-27 1-of-3 plyrs. to start all 32 gms. last year after a reserve roll in his first 42.
2 Adam Seiko Guard, 6-3, 210 Sr4L Boston, Mass. (Sierra Canyon HS (Calif.))	PPG RPG APG FG 3FG FT 2022-23 7.0 2.8 0.8 8/11 5/8 /7/ 2021-22 5.3 2.0 0.9 .413 .404 .682 Career Highs: PIs: 14, 2x, last: vs. Ohio St. (11-21-22) Rebs: 7, ot UNLV (1-1-22) Asts: 5, 2x, last: San Jose State (2-8-21)	Last 10 gms.: 6.7 ppg, 22-44 3FGs (50.0 pct.), 11 assts 27 career gms. w/multi treys (23-4), including 5 of last 15 <u>Made 10 straight 3s from CSF (12-8-21) to UC</u> (<u>12-22-21</u>) Only 74 TOs in 2,037 career mins. (1 TO every 27.5 mins.) 75.9 p of career FGs are threes (104-of-137) Career 1.39:1 A/TO ratio Competed for t Ugandan NT in AfroBasket 2021 Is in his 6th year in the program "3 & D"
3 Micah Parrish Forward, 6-6, 200, JrTR Detroit, Mich. (River Rouge HS/Oakland Univ.)	PPG RPG APG FG 3FG FT 2022-23 9.0 2.3 1.3 10/21 6/13 10/12 2021-22 12.1 6.0 1.4 .440 .353 .800 Career Highs: PE: 20, 3x, last at Wright St. (3-3-22) Rebs: 12, 3x, last at Wright St. (3-3-22) Rebs: 13, 3x, last Wright S	2021-22 Horizon League All-Def. Team Last 10 gms.: 13.9 ppg (46.4 FG%, 4: 3FG%, 84.4 FT%), 3.9 rpg, 1.2 apg, 2.0 spg Has multiple steals in 33-of-63 gan (88 total in those games) Has grabbed 5+ rebounds 39 times, incl. 5 games w/dd ble digit boards 33 assists in his last 18 games One t/o or less in 37-of-63 card gms Shot .400+ from field in 40 gms & in those games shot a cum. 58.9 percent.
5 Lamont Butler Guard, 6-2, 195, Jr2L Moreno Valley, Calif. (Riverside Poly HS)	PPG RPG APG FG 3FG FT 2022-23 10.5 1.8 4.8 516 5/12 5/6 2021-22 7.3 2.1 2.1 .391 .329 .773 Career Highs: Phys. 16, 2x, last: vs. Boise St. (3-12-22) Rebs: 6, 3x, last: at Stanford (11-15-22) Asts: 6, 3x, last: at Stanford (11-15-22)	2021-22 MW All-Def. Team16 pts (tied career high), 5-6 FG, 3-3 3FG vs. Boise St MW Championship Last 10 gms.: 8.3 ppg. 2.2 rpg. 2.8 apg. 1.9 spg Multiple ste in 11 of last 23 games (39 total) 24 assists in his last 7 games 1st Aztec in last yrs w/ a perfect shooting night (6-of-6 FG & 3-of-3 3FG vs. Georgetown, 11-25-21) those minimums 2nd Aztec w/ 6:1 a-to-t/o ratio & 4 steals in a game since 1999-
Demarshay Johnson Jr. Forward, 6-9, 225, R-FrHS Richmond, Calif. (Salesian College Prep)	PPG RPG APG FG 3FG FT 2022-23 0.0 0.0 0.0 - - - 2021-22 -	A 3-star recruit coming out of HS & ranked the No. 27 center in the nation 247Sports.com Was 101-12 in his HS career, including a 37-0 record in Tri-Cour Athletic League contests Was a back-to-back (Fr. & So. yr) CIF North Coast Secti Division III champion In each of his first three yrs, Salesian HS finished ranked 1 16, No. 14 & No. 31 nationally, respectively.
12 Darrion Trammell Guard, 5-10, 175, SrTR (DAIRY-on TRAH-me Marin City, Calif. (Saint Ignatius HS/CCSF/Seattle U	Career Highs: Pts: 39. Abilene Christian (3-11-22) Rebs: 8.	2022-23 MW Preseason Newcomer of the Year MW Player of the Week (11/14 2021-22 1st team NABC District 6, 1st team All-WAC, WAC All-Def. Team Ranked 2 most productive pick & roll scorer in the nation (6.9 ppg) according to Synergy Sport Last 6 gms.: 18.3 ppg (28-62, 45.2 FG%, 11-24, 45.8 3FG%), 3.3 rpg, 3.2 apg, 3 spg In 57 career games: 10+ point gms: 51; 20+ point gms: 23
13 Jaedon LeDee Forward, 6-9, 240, SrTR (JAY-dir Houston, Texas (The Kinkaid School/Ohio State/TCU	Career Highs: Pts: 23, vs. BYU (11-11-21) Rebs: 8, 4x, last:	Redshirted in 2021-22 after playing at Ohio St. (2018-19) & TCU (2019-20, 202 21) <u>Last 11 gms.: 8.9 ppg. 4.6 rebs, 35-of-65 FG (53.8 pct.)</u> Hit .500+ FG in career games 23 pts (career high), 8-16 FG, 7-11 FT, 6 rebs vs. BYU (11/11) O turnover or less in 72 of 83 career games <u>Career per 40 mins. played avg. 14.4 p</u> <u>10.0 rebs, 1.0 steals</u> Has scored in double figures in 3-of-4 gms this year.
20 Matt Bradley Guard, 6-4, 220, Sr1L San Bernardino, Calif. (Wasatch Academy/Cal)	PPG RPG APG FG 3FG FT 2022-23 9.8 3.5 1.3 .318 5/14 6/6 2021-22 16.9 5.4 2.7 .438 .401 .779 Career Highs: Pts: 30, at Wyoming (2-28-22) Rebs: 10, 4x, last: Fresno State (3-3-22) Asts: 6, 5x, last: at Utah State (1-26-22)	2022-23 Preseason All-MW Jerry West Award Watch List Last 20 gms.: 16.3 p 5.3 rpg. 2.7 apg. 115-of-275 FG (41.8 pct.), 41-of-94 3PFG (43.6 pct.) Has a trey 21 of last 26 games (54 total) Multiple treys in 11 of last 20 games (41 total) rebs. in last 9 gms. (5.2 rpg) Multiple assists in 68 career games (210 total) Care 10+ point games: 98; 20+ point games: 35 2021-22 MW NoY & 1st-team all MW.
21 Miles Byrd Guard, 6-7, 175, FrHS Stockton, Calif. (Lincoln HS)	PPG RPG APG FG 3FG FT 2022-23 2.0 0.0 0.0 1/1 - - - 2021-22 - <t< td=""><td>A-star prospect rated No. 89 nationally, No. 20 shooting guard & No. 10 overall Calif McDonald's All-American nominee Sr. yr. averaged 17.2 pts, 5.2 rebs, 5 assists, 2.8 steals and 1.2 blocks Was 1stteam All-Northern California, first-tee all-state by CalHiSports, SacHiSports Winter Player of the Year & Tri-City Athletic Leag co-Most Valuable Player of the Year Was 58-11 in HS career.</td></t<>	A-star prospect rated No. 89 nationally, No. 20 shooting guard & No. 10 overall Calif McDonald's All-American nominee Sr. yr. averaged 17.2 pts, 5.2 rebs, 5 assists, 2.8 steals and 1.2 blocks Was 1stteam All-Northern California, first-tee all-state by CalHiSports, SacHiSports Winter Player of the Year & Tri-City Athletic Leag co-Most Valuable Player of the Year Was 58-11 in HS career.
25 Elijah Saunders Forward, 6-8, 240, FrHS (ee-LIE-zha SAWN-ders Phoenix, Ariz. (Sunnyslope HS)	PPG RPG APG FG 3FG FT 2022-23 0.0 0.0 0.0 0/2 - - 2021-22 - - - - - - - Career Highs: PIS: -, Rebs: -, Asts: -, - - - - -	4-star prospect, 1,000-pt scorer & McDonald's All-American nominee As a Jr. & earned back-to-back Conference 6A Player of the Year, 6A Southwest Section Player the Year, and Arizona Republic All-Arizona Team honors In his final 2 seasons, v 46-4 and 14-0 in Conference 6A play & won a state championship As a Sr. averag 22.3 points, 8.4 rebounds, and 2.4 assists.
31 Nathan Mensah Forward, 6-10, 230, Sr4L Labadi, Accra, Ghana (Findlay Prep (Nev.))	PPG RPG APG FG 3FG FT 2022-23 7.0 6.8 0.3 11/17 - 6/9 2021-22 7.0 6.9 0.6 .482 .250 .533 Career Highs: Pts: 29, UC San Diego (12-22-21) Rebs: 15, at Arizona State (12-10-20) Asts: 4, San Jose State (3-12-19)	2021-22 MW Def. PoY/2nd team All-MW No. 3 on SDSU career blocks list (179 Had a 4-block, 5-steal gm. vs. UNM (1-31-22), the 1st Aztec to do that in the Dutche <u>Fisher era</u> Shot 50 percent or better from the field in 11 of his last 19 games (51- F6, 56.0 pct.) When he shoots at least 50.0 pct., SDSU is 54-13 Had 13 games w 3+ blocks in 2021-22 10 blocks in three 2022 MW Tourney games.
333 Aguek Arop Forward, 6-7, 225, Sr4L (ah-GWUK ah-ROPE Omaha, Neb. (Omaha South HS)	PPG RPG APG FG 3FG FT 2022-23 4.0 2.3 1.3 7/10 0/1 2/6 2021-22 3.5 3.3 0.5 457 333 440	In 2021-22 avg. 9.4 pts. and 8.8 rebs. per 40 minutes played 97-of-186 rebs si 2019-20 are on off. glass Multiple offensive rebounds in 16 of the last 41 gan he has played Has won 73.5 percent of gms he has played (75-of-102) Avg off. rebounds per 40 mins. last season When he grabs at least 2 off. boards, SDSU 28-8 Has a 7-foot wingspan Good mid-range game.
Brian Dutcher 6th year Head Cod 24th season at SDSU / 34th se	 The only first year coach in the country to the NCAA tournament in 2017-18 season. At least 21 victories in each of his first 5 s A member of all of SDSU's record 14 MW 	 His teams are 104-7 when owning a higher FG. Pct. His teams are 80-8 when the opponent shoots 40 pct. or less from the floor.

Date	Opponent (Television/Stre	am)	Note
<u>N.1</u>	SAN DIEGO CHRISTIAN (exhibition)	W, 102-52	» The Aztecs are 10-0 vs. San Diego Christian; SDSU has outscored SDCC 864-to-500 in the series, an average of 86.4-to-50.0 points per game.
N.7	CAL STATE FULLERTON (YurView)	W, 80-57	» San Diego State is 23-10 all-time against the Titans including wins in each of the last four; On its home floor SDSU is 14-4 against the Titans.
<u>N.11</u>	BRIGHAM YOUNG (YurView)	W, 82-75	» The Aztecs improve to 8-9 against the Cougars in Viejas Arena & have wins in five of the last seven games against Brigham Young.
<u>N.15</u>	at Stanford (Pac-12 Network)	W, 74-62	» In its first game agaisnt Stanford since the 1997-98 season, SDSU (1-4) wins its first game in the series.
N.21	^vs. Ohio State (ESPN2)	W, 88-77	» San Diego State is 3-1 vs. the Buckeyes, including back-to-back wins in the quarterfinal round of the Maui Jim Maui Invitational.
N.22	^vs. Arizona (espn)	TBA	» Arizona has won 24-of-31 all-time, including the championship game of the 2014 Maui Invitational. Cincinnati is 1-0 vs. SDSU.
<u>N.23</u>	^vs. TBA (ESPN Networks)	TBA	» The Aztecs are 6-6 all-time in four Maui Invitational appearances and have played for the championship once (2018 vs. Arizona - L, 59-61).
N.29	UC IRVINE (YurView)	7 p.m. PT	» SDSU has won 11 of the last 18 matchups, including the last three straight w/the last matchup, a 77-58 win (11/27/20).
D.2	OCCIDENTAL (YurView)	7 p.m. PT	» The Aztecs defeated Occidental 93-50 (12/31/10) in the last meeting; Overall SDSU is 25-8 in a series which began in 1927.
D.5	TROY (YurView)	7 p.m. PT	» San Diego State lost 93-84 (11/30/03) in the only game played between these two programs.
D.10	#vs. Saint Mary's (ESPN+)	1 p.m. MT	» The Aztecs have won 7 of the 13 all-time meetings & are 2-2 on a neutral court, including a 63-53 win at the 2021 Jerry Colangelo Classic.
<u>D.12</u>	KENNESAW STATE (YurView)	7 p.m. PT	» SDSU has never played Kennesaw State; San Diego State is 2-1 against ASUN opponents, incl. a home win vs. N. Florida (90-79) in the 1992 season.
D.20	UC SAN DIEGO (FS1)	7:30 p.m. PT	» Aztecs are 12-0 vs. UCSD, including a 78-57 win (12/22/21) last year in the first match-up where both programs were Division I.
D.28	*AIR FORCE (FS1)	8 p.m. PT	» SDSU is 34-6 vs. Air Force in games played in San Diego; Aztecs are 15-0 in Viejas against the Falcons since the 2005 season.
<u>D.31</u>	*at UNLV (CBS)	1 p.m. PT	» Aztecs 19-2 in last 21 vs. UNLV (any location); SDSU 12-1 in its last 13 games vs. UNLV at Thomas & Mack Center.
<u>J.7</u>	*at Wyoming (CBS)	2 p.m. MT	» SDSU is 10-1 in last 11 games vs. Cowboys regardless of location; The Aztecs were the only visitor to win in the Arena-Auditorium last year.
<u>J.10</u>	*NEVADA (CBSSN)	8 p.m. PT	» SDSU is 10-0 vs. Nevada at home in the MW era and is 12-1 all-time at home vs. the Wolf Pack.
<u>J.14</u>	*NEW MEXICO (CBSSN)	6 p.m. PT	» The Aztecs 25.4 average margin of victory since 2019-20 is largest by any opponent in at least 24 years; 7-1 in last eight vs. UNM at home.
<u>J.18</u>	*at Colorado State (FSI)	8:30 p.m. PT	» SDSU is 11-5 in its last 16 at CSU. Two of the last three times CSU lost by double digits in Moby Arena, it has been at the hands of the Aztecs.
J.21	*at Air Force (CBSSN)	8 p.m. MT	» The Aztecs are 23-17 all-time in games played at USAFA; Aztecs are 6-2 in last eight visits to the Academy, including wins in its last three in a row.
<u>J.25</u>	*UTAH STATE (CBSSN)	8 p.m. PT	» SDSU is 8-0 vs. Utah State at home since Aggies joined the league in '13-14 & seven of those eight wins are by double digits.
<u>J.28</u>	*SAN JOSE STATE (FS1)	6 p.m. PT	» The Aztecs are 31-8 all-time vs. SJSU at home and 13-1 in their last 14, including 10 in a row.
J.31	*at Nevada (cbssn)	8 p.m. PT	» SDSU snapped Nevada's 20-game home MW winning streak on 2/29/20, its last game in Reno before a 79-78 win to cap last year's regular season.
<u>F.3</u>	*BOISE STATE (FS1)	6 p.m. PT	» San Diego State is 7-3 all-time at home against the Broncos & had a five-game win streak snapped last year in a 37-42 loss.
<u>F.8</u>	*at Utah State (CBSSN)	8 p.m. MT	» SDSU is 4-4 at USU in the MW era & has dropped the last three in Logan, equaling its longest losing streak on the Aggies home floor.
<u>F.11</u>	*UNLV (fox)	1 p.m. PT	» SDSU had gone 342 days without a loss & had a 26-game win streak snapped the last time UNLV was in Viejas (2-22-20). SDSU is 7-1 in the last 8 in VA.
<u>F.15</u>	*at Fresno State (CBSSN)	8 p.m. PT	» Dating back to 1941, SDSU is 25-33 in Fresno, but in the 13 games since the Save Mart Center opened the Aztecs are 9-4.
F.21	*COLORADO STATE (CBSSN)	8 p.m. PT	» SDSU has won eight of the last 10 meetings regardless of location; 19-4 vs. Colorado State all-time in Viejas Arena.
F.25	*at New Mexico (CBSSN)	8 p.m. MT	» The 28-point win (85-57 on 1-29-20) in its last game at New Mexico is SDSU's largest in The Pit in 42 all-time games.
F.28	*at Boise State (CBSSN)	7 p.m. MT	» SDSU is 4-6 all-time in Boise; the Aztecs were swept in the season series last year for just the second time since the series started in 1976-77.
<u>M.</u> 4	*WYOMING (CBSSN)	7 p.m. PT	» San Diego State closes the regular season against Wyoming for the first time in the MW era & is 30-11 vs. the Cowboys in SD.
Mounte	ain West Championship (Thome	as & Mack Cente	r; Las Vegas, Nev.)
<u>M.8</u>	First Round (MWN)	TBA	» The Aztecs will be in search of their seventh Mountain West tournament championship.
<u>M.9</u>	Quarterfinal (CBSSN)	TBA	» San Diego State has won tourney titles in 2002, 2006, 2010, 2011, 2018, and 2021.
<u>M.10</u>	Semifinal (CBSSN)	TBA	» SDSU is 37-16 all-time at the MW Championship, representing the best overall record in the event in league history.
M.11	Championship (CBS)	TBA	» San Diego State has won a Mountain West-high 14 conference crowns (regular season tournament)

M.11 Championship (css) TBA » San Diego State has won a Mountain West-high 14 conference crowns (regular season, tournament).

^ - Maui Jim Maui Invitational, Lahaina Givic Center, Lahaina, Maui; # - Jerry Colangelo Classic, Footprint Center, Phoenix, Ariz.; * - Mountain West game. All times local to the site. Games and times are subject to change.

- Junior Micah Parrish finished with a season-high 15 points on 6-of-8 shooting from the field and knocked down 3-of-5 from the bonus distance. His three triples are a single-game best.
- Senior Adam Seiko rounded out the double digit scorers going 5-of-6 from the floor, including 2-of-3 from beyond the arc. His 14 point effort matched his career-high.
- Brian Dutcher is now in his sixth season as San Diego State's head coach and his 24th season on the Aztec sidelines. In his five-plus seasons
 as head coach, he has led the Aztecs to four conference titles, five Mountain West championship game appearances, a 123-40 overall record,
 and has been named the national coach of the year and twice the Mountain West Conference Coach of the Year.

SAN DIEGO STATE IN THE MAUI INVITATIONAL

In 2022 San Diego State participates in the Maui Invitational for the fourth time.

- With its 88-77 victory over Ohio State on Monday, the Aztecs have an overall 6-4 record and in its previous three trips to Maui have second, third and sixth place finishes.
- In 2003, the team went 2-1, defeated Ohio State 83-61 in the quarterfinal, then lost to Dayton 76-71 before winning the tournament's third-place game 75-67 over host Chaminade.
- The 2014 edition also saw No. 15 SDSU post a 2-1 record. The team opened with a double-overtime victory against Brigham Young, 92-87, and followed that up with a 74-57 win against Pittsburgh. In the championship game, the No. 3 Arizona Wildcats got the better of the Scarlet and Black 61-59.
- The last time the Aztecs competed in the Maui Invitational was in 2018, opening against No. 1 Duke, which resulted in a 90-64 loss. The team bounced back against Xavier with a 79-74 victory, but Iowa State handed SDSU another lopsided loss, 87-57.
- Three current Aztecs Aguek Arop, Nathan Mensah and Adam Seiko, were on the squad which competed in 2018.

MEDIA RELATIONS

 MEDIA RELATIONS OFFICE

 Fowler Athletics Center

 5302 55th Street, Suite 3014

 San Diego, CA 92182

 Office: 619.594.5547

 Fax: 619.582.6541

RICHARD STERN

Assistant Athletic Director - Media Relations Coaching Staff Interviews E-Mail: rstern@sdsu.edu Office: 619.594.5548 Cell: 408.318.8111

MICHAEL ABBOTT

Assistant Media Relations Director Student-Athlete Interviews E-Mail: mjabbott@sdsu.edu Office: 619.594.5242 Cell: 949.241.9243

SERIES VS. ARIZONA

Series:	Arizon	a leads,	24-7		
Home	(Vieja	s Arena)		. 5-7 (1-3)
Away		ile Cent	er) vic Center)		2-14(1-/)
			1m Team		
			Icuili		
	SD	UA			Score
D.28.45			San Diego (AG)	W	39-36
D.29.45			San Diego (AG)	L	33-38
<u>D.21.46</u>			Tucson		36-73
D.23.47			Tucson	L	44-60
<u>D.14.48</u>			Tucson	L	41-60
<u>D.16.50</u>			Tucson	L	38-68
<u>D.16.52</u>			Tucson	L	64-68
D.2.55			Tucson (so)	L	74-80
<u>J.11.58</u>			San Diego (AG)	W	<u>83-76</u>
<u>D.15.59</u>			Tucson	L	<u>50-65</u>
<u>D.9.71</u>			Tucson	W	<u>69-67</u>
<u>J.15.73</u>			San Diego (PG)	W	81-68
<u>D.11.73</u>		14	Tucson	L	79-109
<u>D.7.74</u>		18	San Diego (SA)	L	79-81
<u>J.6.77</u>		11	Tucson	L	77-80
D.2.77			San Diego (SA)	L	79-80
D.23.82			Tucson	L	44-46
<u>D.17.83</u>			San Diego (SA)	W	90-80
<u>D.12.85</u>			Tucson	L	66-72
<u>D.4.86</u>		20	San Diego (SA)		78-110
<u>D.7.02</u>		1	San Diego (CA)		81-89
D.22.04		5	Tucson	L	71-83
<u>D.9.06</u>		14	San Diego (CA) (SL)	L	48-69
<u>D.22.07</u>		19	Tucson (d) (FB)	L	58-74
D.10.08			Tucson	L	56-69
<u>D.12.09</u>			San Diego (VA)	W	63-46
<u>N.23.11</u>		23	Tucson	W	61-57
D.25.12	17	3	N-Honolulu (d) (DH)	L	67-68
N.14.13		6	San Diego (VA)	L	60-69
<u>M.27.14</u>		4	+N-Anaheim (S16)	L	64-70
<u>N.26.14</u>	15	3	N-Lahaina (MI-CH)	L	59-61

AG - Aztec Gym, PG - Peterson Gym, SA - Sports Arena, CA - Cox Arena, VA - Viejas Arena, SL - San Diego SLAM, FB - Fiesta Bowl Classic, DH - Diamond Head Classic, S16 - NCAA Regional, MI - Maui Invitational, CH - championship, d - day game, so - season opener

SERIES HISTORY VS. PAC-12

vs. CURRENT MEMBERSHIP

vs. P12: 65-149 (H: 44-51, A: 15-86, N: 6-12) Streak: W1 (last: N.15.22 at Stanford)

	W	L
Arizona	7	24
Arizona State	11	18
California	7	6
Colorado	3	3
Oregon	3	3
Oregon State	0	1
Stanford	1	4
UCLA	7	16
USC	3	10
Utah	20	54
Washington	2	3
Washington State	0	6
TOTAL	65	149

AP APPEARANCES (since 2010-11)

California schools ranked by total number of appearances.

<u>Rk.</u>	Team	No.
1.	San Diego State	91
2.	UCLA	70
3.	Saint Mary's	44
4.	USC	35
5.	California	11

STREAKS ON THE LINE FOR THE AZTECS ON TUESDAY

When the Aztecs play at Arizona on Tuesday here are the streaks that are on the line for SDSU:

- 34-game win streak when shooting 50 percent or better.
- 22-game win streak when scoring between 80-89 points.
- 14-aame win streak when attempting more free throws than its opponent.
- 10-game win streak when outrebounding its opponent.
- 5-game win streak in games played in November.

SERIES HISTORY VS. ARIZONA

- Today's game against Arizona marks 32nd meeting between these programs, with Arizona emerging the victors in each of the last four encounters and 24 of the previous 31.
- The series began on Dec. 28, 1945 with an Aztec win, but SDSU drop the next seven and eight of the next 11 and 12 of the succeeding 13 matchups before San Diego State put together back-to-back victories in 2009 and 2011, before the current four game win streak for the Wildcats.
- Brian Dutcher is facing Arizona, as a member of the Aztec coaching staff, for the 12th time in his 24 seasons on The Mesa, with nine of them while the Wildcats were nationally ranked.
- The game will mark the fourth time the programs have met while both were nationally ranked. Arizona is 3-0 in those games.
- All-time series meetings against Arizona can be found in the column on the left.
- Matt Bradley is the only current Aztecs have played against Arizona. His stats against the Wildcats are below:

Player	Record	GP	GS MinAvg.	FG-A	Pct.	3FG-A	Pct.	FT-A	Pct.	OR	DR	TR	RPG	Ast.	TO	Blk.	Stl.	Pts.	PPG
Matt Bradley	0-4	4	3 119-29.8	18-39	.462	11-19	.579	6-10	.600	5	14	19	4.8	5	14	1	3	53	13.3

SAN DIEGO STATE VS. THE PAC-12

- San Diego State is 65-149 vs. current members of the Pac-12 Conference and won its last match-up against an opponent from the conference (at Stanford, 74-62, on Nov. 15, 2022).
- San Diego State is 5-1 in its last six against Pac-12 schools.
- On its home floor, the Aztecs have won 11 of 23 games against Pac-12 opposition since the start of the 1997-98 season and have an average margin of victory of 7.6 points per game in those wins and in its last seven home matchups against the Pac-12 have a 5-2 record.
- As the road team, since the 1998-99 season, SDSU is 4-13, winning by an average of 10.5 points, but the losses have come by an average of 15.8 points.
- This is San Diego State's the second regular season match-ups against a Pac-12 Conference opponent this season, following its 74-62 win at Stanford.
- Overall San Diego State has won 30.4 percent (65-149) of its games against the current Pac-12 teams (H: 44-51, A: 15-86, N: 6-12).

ROAD (AND NEUTRAL) WARRIORS

With San Diego State plaving its second, third and fourth of 14 regular season road/neutral contest at the Maui Jim Maui Invitational here are some road and neutral site facts about SDSU:

- Since the start of the 2009-10 season, San Diego State's 94-57 (.623) record in road games is tied for eighth best in the nation.
- Since the start of the 2009-10 season, San Diego State's 150-85 (.638) record in road/neutral games is the eighth best in the nation.
- Since the start of the 2009-10 season, San Diego State's 72-43 (.626) in road games against the Mountain West, which leads the conference.

DUTCHER KEEPS THE BALL ROLLING...AND ROLLING

Brian Dutcher has on The Mesa in now his 24th season, 18 of them as the top man on San Diego State Hall of Fame Head Coach Steve Fisher's bench. In that time, he's experienced 508 victories, 14 Mountain West titles and helped the Aztecs to 15 postseason tournaments, including 10 NCAA appearances and a pair of Sweet 16 berths (2011, 2014).

- Since his ascension to the top job, prior to the 2017-18 season, he has captured four Mountain West crowns and auided his team to the championship game in the league tournament each of his five years.
- In his inaugural campaign, in 2017-18, he was the only first-year Division I head coach to guide his team to the NCAA Tournament.
- He is the only head coach in program history to win at least 21 games in each of his first five seasons.
- His 119 wins in his first five seasons are a program record for victories in a coach's first five campaigns.
- His 123 wins to date are the most of any head coach who started at his current institution at the start of the 2017-18 season.

TOP-25 FACTS

- San Diego State opened the 2022-23 season ranked No. 19 in the Associated Press Top 25 Poll. It is the fourth time that SDSU has been included in the AP's preseason poll; all coming during the Dutcher/Fisher era, and is the second highest ranking for the program in the initial poll of a year.
- The previous three occasions when San Diego State was ranked in the preseason poll by the AP voters was prior to the 2010-11 season when the Aztecs were initially No. 25; prior to the 2012-13 campaign, when SDSU was No. 20; and the most recent appearance before this year, was 2014-15 when the Scarlet and Black was No. 16, the program's highest ranking in the preseason poll.
- How important is the preseason ranking or what does it portend? The three previous Aztec teams which were ranked in the preseason AP poll, finished a combined 84-23, including a 44-3 mark in Viejas Arena. Each squad made at least the round of 32 in the NCAA tournament with the 2010-11 team reaching the Sweet 16 and finishing the season with a 34-3 record.
- San Diego State's longest consecutive streak of weeks ranked in the AP Top-25 is 22 straight (Dec. 2, 2013 to Dec. 15, 2014).
- Entering this season, the Aztecs had appeared in the AP Poll for 88 weeks, and all have come since the start of the 2010-11 campaign.
- As of the Monday, Nov. 21 poll, San Diego State's 91 appearances since the start of the 2010-11 campaign, are the most of any school in California. (See box in the left column)
- Prior to this season's ranking, the last time the Aztecs appeared in the AP poll was March 15, 2021, the final poll of the 2020-21 season, and the Aztecs were ranked No. 16.
- Since the start of the 2019-20 season San Diego State has appeared in the USA Today Coaches Poll 21 times, including this year's preseason ranking of No. 20 and last week's move into the No. 19 spot.

2022-23 SAN DIEGO STATE ALPHABETICAL ROSTER

Most R	ecent Division I Se	ason								
No.	Name	Pos.	Ht.	Wt.	Yr.	Exp.	PPG	RPG	APG	Hometown (High School/Previous School)
14	Cade Alger	F	6-9	195	Jr.	SQ	0.6	0.3	0.0	Oakdale, Calif. (Ripon Christian High/Seattle U)
33	Aguek Arop	F	6-7	225	*Sr.	4L	3.5	3.3	0.5	Omaha, Neb. (Omaha South High)
4	Jared Barnett	G	6-1	155	Sr.	1L	0.5	0.3	0.1	Los Angeles, Calif. (Westchester High)
20	Matt Bradley	G	6-4	220	*Sr.	1L	16.9	5.4	2.6	San Bernardino, Calif. (Wasatch Academy (Utah)/California)
42	Triston Broughton	G	6-4	190	Jr.	SQ	0.0	0.3	0.3	Ladera Ranch, Calif. (Tesoro High)
24	Tyler Broughton	G	6-4	190	Jr.	SQ	0.0	0.8	0.2	Ladera Ranch, Calif. (Tesoro High)
5	Lamont Butler	G	6-2	195	Jr.	2L	7.3	2.1	2.1	Moreno Valley, Calif. (Riverside Poly High)
21	Miles Byrd	G	6-7	175	Fr.	HS				Stockton, Calif. (Lincoln High)
11	Demarshay Johnson	Jr. F	6-10	235	R-Fr.	HS				Oakland, Calif. (Salesian College Prep)
0	Keshad Johnson	F	6-7	225	Sr.	3L	7.2	4.5	1.0	Oakland, Calif. (San Leandro High)
10	Cam Lawin	G	6-3	175	Fr.	HS				Chicago, Ill. (Orr Academy)
13	Jaedon LeDee^	F	6-9	240	Sr.	TR	5.8	3.9	0.3	Houston, Texas (The Kincaid School/Ohio State/TCU)
31	Nathan Mensah	F	6-10	230	*Sr.	4L	7.0	6.9	0.6	Labadi, Accra, Ghana (Findlay Prep (Nev.))
3	Micah Parrish^	G/F	6-6	200	Jr.	TR	12.1	6.0	1.4	Detroit, Mich. (River Rouge High/Oakland University)
25	Elijah Saunders	F	6-8	240	Fr.	HS				Phoenix, Ariz. (Sunnyslope High)
2	Adam Seiko	G	6-3	210	*Sr.	4L	5.3	2.0	0.9	Boston, Mass. (Sierra Canyon High (Calif.))
12	Darrion Trammell	^ G	5-10	175	Sr.	TR	17.4	3.8	5.1	Marin City, Calif. (St. Ignatius High/City College of San Francisco/Seattle U)

^ - Stats from the final full season at his previous Division I institution. * - utilizing the extra year of eligibility offered by the NCAA due to COVID-19. + - Will sit out the 2021-22 season due to NCAA transfer rules

2021-22 SAN DIEGO STATE NUMERICAL ROSTER

Most R	ecent Division Se	ason								
No.	Name	Pos.	Ht.	Wt.	Yr.	Exp.	PPG	RPG	APG	Hometown (High School/Previous School)
0	Keshad Johnson	F	6-7	225	Sr.	3L	7.2	4.5	1.0	Oakland, Calif. (San Leandro High)
2	Adam Seiko	G	6-3	210	*Sr.	4L	5.3	2.0	0.9	Boston, Mass. (Sierra Canyon High (Calif.))
3	Micah Parrish	G/F	6-6	200	Jr.	TR	12.1	6.0	1.4	Detroit, Mich. (River Rouge High/Oakland University)
4	Jared Barnett	G	6-1	155	Sr.	11	0.5	0.3	0.1	Los Angeles, Calif. (Westchester High)
5	Lamont Butler	G	6-2	195	Jr.	2L	7.3	2.1	2.1	Moreno Valley, Calif. (Riverside Poly High)
10	Cam Lawin	G	6-3	175	Fr.	HS				Chicago, Ill. (Orr Academy)
11	Demarshay Johnson	Jr. F	6-10	235	R-Fr.	HS				Oakland, Calif. (Salesian College Prep)
12	Darrion Trammell	G	5-10	175	Sr.	TR	17.4	3.8	5.1	Marin City, Calif. (St. Ignatius High/City College of San Francisco/Seattle U)
13	Jaedon LeDee	F	6-9	240	Sr.	TR	5.8	3.9	0.3	Houston, Texas (The Kincaid School/Ohio State/TCU)
14	Cade Alger	F	6-9	195	Jr.	SQ	0.6	0.3	0.0	Oakdale, Calif. (Ripon Christian High/Seattle U)
20	Matt Bradley	G	6-4	220	Sr.	11	16.9	5.4	2.6	San Bernardino, Calif. (Wasatch Academy (Utah)/California)
21	Miles Byrd	G	6-7	175	Fr.	HS				Stockton, Calif. (Lincoln High)
24	Tyler Broughton	G	6-4	190	Jr.	SQ	0.0	0.8	0.2	Ladera Ranch, Calif. (Tesoro High)
25	Elijah Saunders	F	6-8	240	Fr.	HS				Phoenix, Ariz. (Sunnyslope High)
31	Nathan Mensah	F	6-10	230	*Sr.	4L	7.0	6.9	0.6	Labadi, Accra, Ghana (Findlay Prep (Nev.))
33	Aguek Arop	F	6-7	225	*Sr.	4L	3.5	3.3	0.5	Omaha, Neb. (Omaha South High)
42	Triston Broughton	G	6-4	190	Jr.	SQ	0.0	0.3	0.3	Ladera Ranch, Calif. (Tesoro High)

^ - Stats from the final full season of competition at previous Division I institution

* - Utilizing extra year of eligibility offered by the NCAA due to COVID-19

Head Coach: Assistant Coaches:

Assistant to the Head Coach: Assistant A.D. - Director of Operations: Director of Player Development: Graduate Assistant: Brian Dutcher (Minnesota, 1982), Sixth Season (24th Season Overall at SDSU) David Velasquez (San Diego State, 2007), 10th Season (21st Season Overall at SDSU) Chris Acker (Chaminade, 2004), Fourth Season (Fourth Season Overall at SDSU) JayDee Luster (Wyoming, 2011) Second Season (Second Season Overall at SDSU) Mark Fisher (Michigan, 2001), 10th Season (21st Season Overall at SDSU) Matt Soria (San Diego State, 2002), 16th Season (23rd Season Overall at SDSU) JD Pollock (Kennesaw State, 2009), Sixth Season (Sixth Season Overall at SDSU) Ali Tavakol (San Diego State, 2022) First Season (First Season Overall at SDSU)

PRONUNCIATIONS

Cade **Alger** AL-jer (like Alger Hiss)

Aguek Arop uh-GWUK uh-ROPE BROUGHT-in Keshad Johnson

KEY-shawd

Triston & Tyler Broughton

Jaedon LeDee JAY-den

Nathan Mensah

MEN-suh

Jaedon LeDee JAY-den Nathan **Mensah**

MEN-suh

Micah Parrish MIKE-uh

Elijah Saunders ee-LIE-zhah SAWN-ders Adam **Seiko** SAY-ko

Darrion Trammell DAIRY-on truh-MEL

SDSU BROADCAST ROSTER San Diego State vs. Arizona | Lahaing Civic Center | Lahaing, Maui | Nov. 22, 2022



0 Keshad Johnson Forward 6-7, 225, Senior - 3L Oakland, Calif. San Leandro High

PPG: 6.3 RPG: 3.0 APG: 1.0 FG%: 52.6 3FG: 20.0 FT%: 50.0



#4 Jared Barnett Guard 6-1, 155, Senior - SQ Los Angeles, Calif. Westchester High PPG: 0.0 RPG: 1.0 APG: 1.0 FG%: - 3FG%: - FT%:



#12 Darrion Trammell Guard 5-10, 175, Senior - TR Marin City, Calif. Saint Ignatius High/Seattle U PPG: 12.8 RPG: 2.5 APG: 3.8

FG%: 39.4 3FG%: 49.7 FT%: 78.3



20 Matt Bradley

Guard 6-4, 220, Senior - TR San Bernardino, Calif. Wasatch Academy/California PPG: 9.8 RPG: 3.5 APG: 1.3 FG%: 31.8 3FG%: 35.7 FT%:100.0



#31 Nathan Mensah Forward

Assistant Coach

6-10, 230, Senior - 4L Labadi, Accra, Ghana Findley Prep (Nev.) PPG: 7.0 RPG: 6.8 BPG: 2.0 FG%: 64.7 3FG%: - FT%: 66.7




Dave Velasquez 10th season (228-78, 121-39 MW) **Defensive emphasis** 21st season overall at SDSU In 2002-03 was a student manager, then head manager, walk-on, scholarship athlete, director of player development and now AC













2 Adam Seiko

Guard 6-3, 210, Senior - 4L Boston, Mass. Sierra Canyon High (Calif.) PPG: 7.0 RPG: 2.8 APG: 0.8 FG%: 72.7 3FG%: 62.5 FT%:100.0

#5 Lamont Butler

Guard 6-2, 195, Junior - 2L Moreno Valley, Calif. **Riverside Poly High** PPG: 10.5 RPG: 1.8 APG: 4.8 FG%: 51.6 3FG%: 41.7 FT%: 83.3

#13 Jaedon LeDee

Forward 6-9, 240, Senior - TR Houston, Texas The Kinkaid School/Ohio State/TCU PPG: 13.5 RPG: 4.8 APG: 1.0 FG%: 51.3 3FG%: 0.0 FT%: 66.7

21 Miles Byrd Guard 6-7,175, Freshman - HS Stockton, Calif. Lincoln Hiah PPG: 0.2 RPG: 0.0 APG: 0.0 FG%:100.0 3FG%: - FT%:

33 Aquek Arop Forward 6-6, 220, Senior - 4L Omaha, Neb. Omaha South High PPG: 4.0 RPG: 2.3 APG: 1.3 FG%: 70.0 3FG%: 0.0 FT%: 33.3


Assistant Coach Chris Acker 4th season (80-16, 44-8 MW) Offensive emphasis 8th season as a Division 1 AC In 6 seasons as HC at Citrus College (92-9), and led Citrus to a California state title in 2008













#3

Micah Parrish Guard

6-6, 200, Junior - TR Detroit, Mich. River Rogue High/Oakland PPG: 9.0 RPG: 2.3 APG: 1.3 FG%: 47.6 3FG%: 46.2 FT%: 83.3

#11

Demarshay Johnson Jr. Forward 6-10, 235, Redshirt Freshman - HS Oakland, Calif. Salesian College Prep PPG: 0.0 RPG: 0.0 APG: 0.0 FG%: - 3FG%: - FT%:

#14

Cade Alaer Forward 6-9, 195, Junior - SQ Ripon, Calif. Ripon Christian High/Seattle U PPG: 3.0 RPG: 0.0 APG: 0.0 FG%: 100.0 3FG%: 100.0 FT%:

25 Elijah Saunders Forward 6-8, 240, Freshman - HS Phoenix, Ariz. Sunnyslope High PPG: 0.0 RPG: 0.0 APG: 0.0 FG%: 0.0 3FG%: 0.0 FT%: -

Head Coach

Brian Dutcher 6th season (123-40, 66-22 MW) Honors USA Today National Coach of the Year 2x NABC Division I District 17 Coach of the Year IISBWA District IX Couch of the Year 2x MW Coach of the Year Naismith Coach of the Year Finalist

Assistant Coach

JayDee Luster 2nd season (27-9, 13-4 MW) **Recruiting emphasis** 7th season as a Division I AC

BRIAN DUTCHER

Head Coach Sixth Season • 24th Season Overall at SDSU • Minnesota, 1982

Brian Dutcher enters his sixth season as San Diego State head men's basketball coach, building on the previous five years in which he led the Aztecs to five title games in Mountain West tournament, its conference-record 11th, 12th, 13th & 14th Mountain West crowns, and to a bid to the NCAA tournament three times. He is the only coach in the 101-year history of San Diego State men's basketball to win at least 20 games in each of his first five seasons. His 119 victories in five seasons (119-40) are the most for any Division I head coach whose first year guiding his current program was 2017-18 and the accompanying win percentage, 74.8 percent, is the highest for any head basketball coach in San Diego State history.

Dutcher has been recognized twice, following the 2019-20 and 2020-21 seasons, with Mountain West Coach of the Year honors and was the National Association of Basketball Coaches (NABC) Division I District 17 Coach of the Year in both those years as well. In addition, Dutcher earned USA Today National Coach of the Year and United States Basketball Writers Association (USBWA) District IX Coach of the Year distinction following the 2019-20 campaign and was one of five finalists for the 2020 Werner Ladder Naismith Men's College Coach of the Year Award.

His teams have faced top-25 ranked opponents on 15 occasions and posted a 9-6 record (60.0 percent) and includes wins over Gonzaga, UCLA and Arizona State as well as Nevada (four times) and Colorado State (twice). Since the start of the 2018-19 season, his Aztecs are 4-2 against Pac-12 opponents and 8-4 in multi-team events in season. Since the start of the 2017-18 season, SDSU has the 14th best home win percentage in the nation (88.3 percent), and in the last three years, San Diego State has posted a 91.1-win percentage (41-4) in Viejas Arena, the ninth best in the nation.

The team's success on the court is reflected in the honors his players have earned under his tutelage. In 2020 Malachi Flynn was a consensus All-American, the third Aztecs to earn that honor and the following season Matt Mitchell was recognized by the Associated Press with the All-American moniker.

San Diego State put a player on the USBWA's All-District IX first team in 2020 (Flynn) and 2021 (Mitchell). The NABC has bestowed its All-District 17 honors seven times to an Aztec in the last five years. In 2019, Jalen McDaniels earned first team designation. Flynn, Yanni Wetzell were first team and Mitchell was second team in 2020. In 2021, Mitchell and Jordan Schakel earned first team and second team honors, respectively and in 2022 Matt Bradley was a second team performer.

Within the Mountain West, Flynn was named the 2020 Mountain West Male Athlete of the Year, Player of the Year, Defensive Player of the Year, Newcomer of the Year and a member of the All-Defensive Team. In the same season, KJ Feagin was named to the all-defensive team and one year prior, Jeremy Hemsley was included on the league's all-defensive team. In 2021, Mitchell earned Mountain West Player of the Year, first team All-Mountain West and inclusion on the all-defensive team along with Nathan Mensah. In 2022, Mensah was the Mountain West Defensive Player of the Year and a member of the all-defensive team. Stadley was the Newcomer of the Year. Chad Baker-Mazara was named the Sixth Man of the Year and Lamont Butler garnered all-defensive team honors.

His players have earned 14 all-Mountain West designations and 15 player of the week honors. Two Aztecs, Trey Kell in 2018 and Mitchell in 2021, were named Mountain West tournament MVP among 10 SDSU players who have been included on the league's all-tournament team. In his five seasons, his charges have garnered 14 league all-academic team distinctions with Flynn being named to the 2020 NABC Honors Court.

The 2021-22 campaign featured a 23-9 record and SDSU's second straight appearance in the NCAA tournament and its second consecutive single-digit seed, No. 8. Six of its nine losses were by 6 points or less and after Dec. 8, 2021, five of the team's six defeats were by six points or less. Twice during that stretch, the Aztecs defeated nationally ranked Colorado State.

The team's No. 2 ranking in KenPom's adjusted defensive efficiency was the best for a Dutcher coached team and matched the program's best rating since the start of the 2006-07 season (the team was No. 2 following the 2010-11 campaign). Among its national rankings, SDSU was No. 2 in scoring defense, No. 4 in field goal percentage defense, No. 25 in 3-point field goal percentage defense and No. 32 in blocks per game.

The defensive success was in part due to Mountain West Defensive Player of the Year Nathan Mensah. The Acrra, Ghana native averaged 2.2 blocks per game to lead the Mountain West, totaled a career-high 71 blocks for the season, and was No. 5 in offensive rebounds, No. 7 in total rebounds and No. 13 in defensive boards.

Offensively, the team was led by first year player Matt Bradley, who transfered into the program in the summer of 2021. The Mountain West Newcomer of the Year and first-team all-league designee, led the team in virtually every offensive statistical category, including points (542), field goals (186), 3-pointers (57) and free throws (113).

In 2020-21, he guided San Diego State to the Mountain West regular-season and tournament crowns and earned a No. 6-seed in the NCAA tournament. The Aztecs went 23-5 and finished the regular season ranked No. 7 in field goal percentage defense (.387), No. 8 in scoring defense (60.6), No. 12 in scoring margin (+13.5), No. 14 in total steals (233), and No. 16 in turnover margin (+3.9) nationally. Among the Mountain West teams, San Diego State led the league in turnovers forced (15.15), steals per game (8.19), assist-to-turnover ratio (1.25:1), three-point field goal percentage (.381), field goal percentage defense, scoring defense, scoring margin, turnover margin and total steals. The team posted a 14-game win streak, which is the fourth longest in school history and is the third of at least nine games under Dutcher.

The 2019-20 squad ripped off a program-record 26-straight wins to open the season and peaked, for eight weeks, at a No. 4 ranking in both national polls, before finishing the regular season at No. 6. The Aztecs went 30-2, including 17-1 in Mountain West play.

In program history, his team's 30 wins in 2019-20 are the third most in a season and its two defeats are the fewest. SDSU's 17 wins in conference play are the most in program history, and its one loss is the fewest in the Aztecs' Division I era and equals the fewest since 1926-27, when it moved from junior college competition to the National Association of Intercollegiate Athletics (NAIA). San Diego State opened the 2019-20 league slate with a 15-game

winning streak, which set a new Mountain West record.

Led by junior guard and consensus second-team All-American Malachi Flynn, the team won the Continental Tires Las Vegas Invitational with a blowout victory over Creighton and a 16-point comeback win against Iowa in the championship game. A month later, three days after Utah defeated then No. 6 Kentucky, the Aztecs handed the Utes a 28-point drubbing in the Basketball Hall of Fame Classic.

With the expected return for the postseason of forward Nathan Mensah, who had been sidelined for the final 19 games of the year, San Diego State was poised for a deep run in the NCAA Tournament. The Aztecs were projected to be either a No. 1 or No. 2 seed and some felt were a Final Four team, but the corona virus pandemic put an end to the postseason and fans were left to wonder what could have been.

In 2017-18, his first season as head coach, he was the only Division I coach to guide his team to the NCAA Tournament after going 22-10 in the regular season, including winning the 2018 Mountain West Tournament championship.

Over the course of his 23 years at San Diego State, Dutcher has helped the Aztecs reach the postseason 16 times, including 11 trips to the NCAA tournament, win a conference-best 14 Mountain West titles and record 17 seasons of at least 20 victories.


Since 2008-09, SDSU has twice advanced to the NCAA Sweet 16 (2011, 2014) and NIT semifinal (2009, 2016), won at least 25 games eight times and captured 11 MW championships (seven regular season, four tournament).

In his first year on The Mesa (1999-00) the Aztecs won only five games, but improved upon their win total from the season before. After that, San Diego State posted a 14-14 record in 2000-01, before winning the 2002 MW Championship, earning an NCAA tournament bid, and finishing with a 21-12 record. The 2002-03 campaign saw SDSU receive an NIT invitation, which culminated in the program's first Division I postseason victory.

After helping attract the program's first McDonald's All-American to the 2002-03 squad, Dutcher assisted in securing the signatures of future starters and all-league performers Brandon Heath and Marcus Slaughter. The duo started their first two seasons on The Mesa, leading to the 2005-06 campaign that produced the school's first MW regular-season and tournament title sweep. The Aztecs advanced to the NCAA tournament and ultimately won a then-school-record 24 games. That appearance led to a string of 10 consecutive postseason berths.

Brian Dutcher Year-By-Year (Division I Only)

		-				-
		Ove	rall	Confe	rence	
Year	School (Position)	W-L	Pct.	W-L	Pct.	Postseason/Championships
10 Seasons	at Michigan (AC)	233-98	.704	111-67	.624	8 NCAAs, 10 Postseason Appearances
						NCAA Champion (1989), NCAA Runne
						Up (1992, 93)
		Ove	rall	Confe	rence	
Year	School (Position)	W-L	Pct.	W-L	Pct.	Postseason/Championships
1999-00	SDSU (Asst. HC)	5-23	.179	0-14	.000	· · ·
2000-01	SDSU (Asst. HC)	14-14	.500	4-10	.286	
2001-02	SDSU (Asst. HC)	21-12	.636	7-7	.500	NCAA 1st round; MW Tournament
2002-03	SDSU (Asst. HC)	16-14	.533	6-8	.429	NIT second round
2003-04	SDSU (Asst. HC)	14-16	.467	5-9	.357	
2004-05	SDSU (Asst. HC)	11-18	.379	4-10	.286	
2005-06	SDSU (Asst. HC)	24-9	.727	13-3	.813	NCAA 1st Round; MW RS, Tournamen
2006-07	SDSU (Asst. HC)	22-11	.667	10-6	.625	NIT 2nd Round
2007-08	SDSU (Asst. HC)	20-13	.606	9-7	.563	NIT 1st Round
2008-09	SDSU (Asst. HC)	26-10	.722	11-5	.688	NIT Semifinals
2009-10	SDSU (Asst. HC)	25-9	.735	11-5	.688	NCAA 1st Round; MW Tournament
2010-11	SDSU (Asst. HC)	34-3	.919	14-2	.875	NCAA Sweet 16; MW RS, Tournament
2011-12	SDSU (HCIW)	26-8	.765	10-4	.714	NCAA 2nd Round; MW RS
2012-13	SDSU (HCIW)	23-11	.676	9-7	.563	NCAA 3rd Round
2013-14	SDSU (HCIW)	31-5	.861	16-2	.889	NCAA Sweet 16; MW RS
2014-15	SDSU (HCIW)	27-9	.750	14-4	.778	NCAA 3rd Round; MW Co-RS
2015-16	SDSU (HCIW)	28-10	.737	16-2	.889	NIT Semifinals; MW RS
2016-17	SDSU (HCIW)	19-14	.576	9-9	.500	
18 Seasons	as Asst. Coach	386-209	.648	168-114	.596	8 NCAAs, 13 Postseason Appearances
2017-18	SDSU (HC)	22-11	.667	11-7	.611	NCAA 1st Round; MW Tournament
2018-19	SDSU (HC)	21-13	.617	11-7	.611	
2019-20	SDSU (HC)	30-2	.966	17-1	.944	MW Regular Season (postseason canceled
2020-21	SDSU (HC)	23-5	.821	14-3	.824	NCAA 1st Round, MW RS & Tourname
2021-22	SDSU (HC)	23-9	.719	13-4	.765	NCAA 1st Round
<u>2022-23</u>	SDSU (HC)	4-0	1.000	0-0	.000	
5+ Season	as SDSU HC	123-40	.755	66-22	.750	3 NCAA, 4 MW Titles
23+ Seaso	ns at SDSU	509-249	.672	234-136	.632	11 NCAAs, 16 Postseason Appearance
		Ove	rall	Confe	rence	
		W-L	Pct.	W-L	Pct.	Postseason
33+-Seaso	n Career Totals	742-347	.681	345-203	.630	19 NCAAs, 26 Postseason Appearance



SAN DIEGO STATE SCHEDULE/RESULTS

Record: 4-0 (Home: 2-0, Away: 1-0, Neutral: 1-0) Mountain West: 0-0 (Home: 0-0, Away: 0-0)

Mov. 7 19/20 CL. STATE FULLERTON W 80-57 W1 1-0 Transmell - 18 Meesch - 6 Bufler - 6 11,934 Mov. 11 19/20 BIGHAM YOUNG W 82-75 W2 2-0 Lablee - 23 Messch - 10 Bufler, Transmell - 4 12,414 Mov. 15 17/19 d'Stord W 74-62 W3 3-0 Lablee - 14 Messch - 6 Bufler, Transmell - 4 2,400 Mov. 21 17/19 d'Avs. Ohio State (D) W 88-77 W4 4-0 Bradley - 18 four players - 5 Transmell - 4 2,400 Mov. 23 destation destation Messch How State (D) W 88-77 W4 4-0 Bradley - 18 four players - 5 Transmell - 4 2,400 Mov. 23 UC (KVINE destation (D) desta	Dete	SDSU NR	0	CDCI	Decula	W-L	Descard	MW		San Diego State High Rebounder	Assists	Attendance
Nov. 11 19/20 BRIGHAM YOUNG W 82.75 W2 2.0 LaDee - 23 Mensah - 10 Burler, Tranmall - 4 12,414 Nov. 12 17/19 of Stanford W 74.42 W3 3.0 LaDee - 14 Marsah - 6 Burler, Tranmall - 6 3,594 Nov. 21 17/19 of Stanford W 74.42 W3 3.0 LaDee - 14 Marsah - 6 Burler, Tranmall - 6 3,594 Nov. 22 /fx. Atrizon * * * Brodley - 18 four players - 5 Tranmall - 4 2,400 Nov. 23 /fx. TB0 * * * * * * * * * 4,400 *	Date Nov. 7		Opponent				Record	MAAA	Scorer Trammell 19			
Nex. 15 17/19 at Stanford W 74-42 W3 3-0 LaDee -14 Manzah - 6 Butler, Trammell - 6 3,954 Nex. 21 17/19 Ars. Olio State (D) W 88-77 W4 4-0 Bradley - 18 four players - 5 Trammell - 4 2,400 Nex. 22 Ars. Arizona Arizona												
New. 21 17/19 #vs. Ohio State (D) W 88-77 W4 4-0 Bradley - 18 four players - 5 Traumell - 4 2,400 New. 22												
Nov. 22 Articon Nov. 23 #s. TB0 Nov. 23 #s. TB0 Nov. 29 UC INVINE Dec. 2 OCCIDENTIAL COLLEGE Dec. 5 TROY Dec. 6 -ss. sint Mary's (D) Dec. 7 S. sint Mary's (D) Dec. 7 VC INVINE Dec. 7 S. sint Mary's (D) Dec. 7 VC INVISING Jan. 10 VEXICO Jan. 14 VEXICO Jan. 15 VC Color ADO STATE Jan. 25 VITAN STATE Jan. 3 VOID STATE Feb. 1 VITAN STATE Feb. 1 VITAN STATE												
Nov. 23 Avx. 70 UK NTNE Nov. 24 UK NTNE Dec. 2 OCCIDENTAL COLLEGE Dec. 5 TROY Dec. 10 ^x s, Sint Mary's (D) Dec. 10 KENESAW STATE Dec. 20 UK SAM DIEGO Dec. 20 UK SAM DIEGO Dec. 70 * d' NUN (D) Jan. 7 * d' Noring (D) Jan. 10 * NEXDA Jan. 14 * NEXDA Jan. 14 * NEXDA Jan. 14 * MEXDA Jan. 14 * d' Ar Force Jan. 14 * d' Ar Force Jan. 15 * d' Ar Force Jan. 21 * d' Ar Force Jan. 22 * d' Ar Force Jan. 23 * SAM JOSE STATE Jan. 34 * Solut State Feb. 3 * d' Hond Feb. 4 * ULDA State Feb. 5 * d' Hondo Feb. 15 * d' Hondo Feb. 28 * d' Hondo Feb. 28 * d' Hondo Feb. 28 *		1//17		T T	00-//	W7	4-0		bluuley - To	iour piuyers - 3	iruininen - 4	2,400
Nex. 29 UC IRVINE Dec. 20 OCCIDENTAL CULLEGE Dec. 5 TRV Dec. 10 -krs. Sait Mary's (D) Dec. 12 KENNESAW STATE Dec. 20 UC SAN DIEGO Dec. 28 *AIK FORE Dec. 70 *ATUN(D) Jan. 10 *NEADA MEXICO *AIK FORE Dec. 31 *at Worning (D) Jan. 14 *NEADA Jan. 16 *ARCordo State Jan. 18 *at Colorado State Jan. 25 *UTAH STATE Jan. 26 *AIK FORE Jan. 18 *at Colorado State Jan. 18 *at Colorado State Jan. 26 *UTAH STATE Jan. 27 *UTAH STATE Jan. 28 *AT Ororado State Jan. 30 *at Colorado State Jan. 31 *at Noroda Feb. 3 *at Noroda Feb. 3 *at Noroda Feb. 11 *at Noroda Feb. 12 *at Noroda Feb. 13 *at												
Dec. 2 OCCIDENTAL COLLEGE Dec. 3 TRV Dec. 10 ^vs: Saim Mary's (D) Dec. 12 KENKEAW STATE Dec. 20 KENKEAW STATE Dec. 20 KENKEAW STATE Dec. 20 VIC SAN DIEGO Dec. 20 VIC SAN DIEGO Dec. 31 '' of UIVI (D) Jan. 7 '' of Wayning (D) Jan. 7 '' of Wayning (D) Jan. 14 'NEV MAKIOO Sato Jan. 14 'NEV MAKIOO Sato Jan. 14 ''NEV MAKIOO Sato Jan. 21 '' of Air Force Jan. 23 '' taf Norda Jan. 24 '' SAN JOSE STATE Jan. 33 '' af Norda Jan. 31 '' af Norda Jan. 31 '' af Norda Feb. 3 '' BOISE STATE Feb. 15 '' of Fresso State Feb. 15 '' of Fresso State Feb. 25 '' af New Macio Feb. 28 '' af Boise State Feb. 28 '' af Boise State March 9 '' WOWNING </td <td></td>												
Dec. 10 Yes. Saint Mary's (D) Dec. 12 KENNESAW STATE Dec. 20 US SAN OTEG Dec. 20 US SAN OTEG Dec. 21 Vis Mary's (D) Dec. 23 *AIR FORCE Dec. 31 *or UNIV (D) Jan. 7 *or Wyoning (D) Jan. 7 *or Wyoning (D) Jan. 14 *NEW MEXICO Jan. 14 *NEW MEXICO Jan. 14 *NEW MEXICO Jan. 25 *or Air Force Jan. 26 *or Air Force Jan. 27 *or Air Force Jan. 28 *Sath JOSE STATE Jan. 28 *Sath JOSE STATE Jan. 28 *OLORAD STATE Feb. 3 *DOISE STATE Jan. 31 *or Undu State Feb. 3 *OLORAD STATE Feb. 3 *OLORAD STATE Feb. 31 *OLORAD STATE Feb. 25 *or Wexico Feb. 25 *or Wexico Feb. 25 *or Wexico Feb. 25 *or Wexico Feb. 25 </td <td></td>												
Dec. 10 ^vs. Saint Mary's (D) Dec. 12 KCNNESAW STATE Dec. 20 UI CSAN DIEGO Dec. 28 *AIR FORCE Dec. 31 *ort UNU (D) Jan. 7 *ort Wyoning (D) Jan. 10 *NEVADA MEVADA *NEW MEDICO Jan. 10 *NEVADA Jan. 14 *NEW MEDICO Jan. 21 *ort Air Force Jan. 21 *ort Air Force Jan. 23 *SAN JOSE STATE Jan. 31 *ort Novedo Feb. 3 *BOISE STATE Feb. 3 *BOISE STATE Feb. 11 'UNUY Feb. 12 *OLORADO STATE Feb. 13 *ort Freso State Feb. 14 *OLORADO STATE Feb. 15 *ort Freso State Feb. 25 *ort Notoo Feb. 25 *ort Notoo Feb. 28 *or												
Dec. 12KENNESAW STATEDec. 20UC SAN DIEGODec. 31*tUNV (D)Dec. 31*tUNV (D)Jan. 7*tr Wyoning (D)Jan. 10*KEXDAJan. 14*NEW MEXICOJan. 13*tr Colorodo StateJan. 21*rd Air ForceJan. 23*JUTAH STATEJan. 31*forcesJan. 31*forcesJan. 31*forcesJan. 31*forcesJan. 31*forcesJan. 31*forcesJan. 31*forcesJan. 32*forcesJan. 33*forcesJan. 34*forcesJan. 35*forcesJan. 36*SAN JOSE STATEFeb. 3*forcesFeb. 3*forcesFeb. 3*forcesFeb. 51*forcesFeb. 52*forkoNDOS STATEFeb. 25*forkoNDOS STATEFeb. 28*for basics StateFeb. 28*for basics StateFeb. 28*for basics StateFeb. 29*for WaxicoFeb. 28*for basics StateFeb. 28*for basics StateMarch 4*WYONINGMarch 50+WY QuarterfinalMarch 9+WY QuarterfinalMarch 10+MW Samifinal												
Dec. 20 UC SAN DIEEO Dec. 28 *AIR PRCE Dec. 31 *dt UNLV (D) Jan. 7 *dt Wyoing (D) Jan. 7 *dt Wyoing (D) Jan. 10 *NEVADA Jan. 14 *NEW MEXICO Jan. 14 *Glorado State Jan. 25 *dt Air Force Jan. 25 *dt Air Force Jan. 26 *AN JOSE STATE Jan. 31 *dt Note State Feb. 3 *dt Undh State Feb. 3 *dt Note State Feb. 15 *dt Fresso State Feb. 25 *dt Note Mexico												
Dec. 28 *AIR FORCE Dec. 31 *ort UNLY (D) Jan. 7 *ort Wyoning (D) Jan. 10 *NEVADA Jan. 14 *NEW MEXICO Jan. 14 *ort Oordo State Jan. 21 *of Air Force Jan. 23 *tar Korce Jan. 24 *SAN JOSE STATE Jan. 31 *f Nevada Feb. 3 *al State Feb. 3 *al State Feb. 15 *af Force Feb. 15 *af Force State Feb. 15 *al Nevada Feb. 25 *al Wextco Feb. 25 *af New Mextco Feb. 28 *al Boise State March 4 *WWONING March 9 -WW Quarefrinal March 9 -WW Quarefrinal												
Dec. 31*ot UNLV (D)Jan. 7*ot Wyoning (D)Jan. 10*NEWADAJan. 14*NEW MEXICOJan. 14*NEW MEXICOJan. 18*ot Colorado StoteJan. 21*of Air ForceJan. 25*UTAH STATEJan. 28*SAN JOSE STATEJan. 31*of NevadaFeb. 3*BIOSE STATEFeb. 11*UTNVFeb. 15*of Tenso StateFeb. 15*of StateFeb. 21*COLORADO STATEFeb. 25*of New MexicoFeb. 28*of New MexicoFeb. 28*of New MexicoMarch 4*WYOMINGMarch 50+MW QuarterfinalMarch 10+MW Semifinal												
Jan. 7*t Wyoning (D)Jan. 10*NEVADAJan. 14*NEW MEXICOJan. 18*t Golorado StateJan. 21*t Air ForceJan. 22*UTAH STATEJan. 28*SAN JOSE STATEJan. 31*t NevadaFeb. 3*SOSE STATEFeb. 11*UNLYFeb. 15*t frosso StateFeb. 15*t frosso StateFeb. 21*COLORADO STATEFeb. 25*t New MexicoFeb. 28*t New MexicoFeb. 28*t New MexicoMarch 4*WYONINGMarch 10+MW Quarterfinal												
Jan. 10*NEVADAJan. 14*NEW MEXICOJan. 18*ot Colorado StateJan. 21*ot Air ForceJan. 22*'UTAH STATEJan. 23*SAN JOSE STATEJan. 31*ot NevadaFeb. 3*BDISE STATEFeb. 4*ot Utah StateFeb. 11*UNLVFeb. 15*ot Fresso StateFeb. 21*COLORADO STATEFeb. 25*ot NewadoFeb. 28*at Bises StateMarch 4*YOMINGMarch 50+MW QuarerfinalMarch 10+MW Semifinial												
Jan. 14*NEW MEXICOJan. 18*at Colorado StateJan. 21*at Air ForceJan. 25*UTAH STATEJan. 28*SAN JOSE STATEJan. 31*at NevadaFeb. 3*BOISE STATEFeb. 3*BOISE STATEFeb. 8*at Utah StateFeb. 11*UNLVFeb. 15*forseno StateFeb. 21*COLORADO STATEFeb. 25*at New MexicoFeb. 26*ar the WexicoFeb. 28*ar Disse StateMarch 4*WYOMINGMarch 10+MW Quarterfinal												
Jan. 18*dr Colorado StateJan. 21*dr Air ForceJan. 25*UTAH STATEJan. 28*SAN JOSE STATEJan. 31*dr NevadaFeb. 3*BDISE STATEFeb. 3*BDISE STATEFeb. 11*UNLVFeb. 11*UNLVFeb. 15*dr Freson StateFeb. 21*COLORADO STATEFeb. 25*dr New MexicoFeb. 26*dr New MexicoFeb. 28*dr Boise StateMarch 4*WYOMINGMarch 10+MW Quarterfinal												
Jan. 21* t Air ForceJan. 25* UTAH STATEJan. 28* SAN JOSE STATEJan. 31* ta NevadaFeb. 3* BOISE STATEFeb. 4* tu Utah StateFeb. 11* UNLVFeb. 15* ta Fresno StateFeb. 21* COLORADO STATEFeb. 25* ta NevacioFeb. 28* ta NexicoFeb. 28* ta Boise StateMarch 4* WYOMINGMarch 10+ MW QuarterfinalMarch 10+ MW Semifinal												
Jan. 25*UTAH STATEJan. 28*SAN JOSE STATEJan. 31*ot NevadaFeb. 3*BOISE STATEFeb. 4*ot Utah StateFeb. 11*UNLVFeb. 15*ot Fresno StateFeb. 21*COLORADO STATEFeb. 25*ot New MexicoFeb. 28*ot Boise StateMarch 4*WYOMINGMarch 10+MW Quarterfinal												
Jan. 28*SAN JOSE STATEJan. 31*at NevadaFeb. 3*BOISE STATEFeb. 3*BOISE STATEFeb. 10*tutha StateFeb. 11*UNLVFeb. 15*at Fresno StateFeb. 21*COLORADO STATEFeb. 25*at New MexicoFeb. 28*at Boise StateMarch 4*WYOMINGMarch 9+MW QuarterfinalMarch 10+MW Semifinal												
Jan. 31*at NevadaFeb. 3*BDISE STATEFeb. 4*at Utah StateFeb. 11*UNLVFeb. 15*at Fresno StateFeb. 21*COLORADO STATEFeb. 25*at New MexicoFeb. 28*at Boise StateMarch 4*WYOMINGMarch 9+MW QuarterfinalMarch 10+MW Semifinal												
Feb. 3*BOISE STATEFeb. 13*ar Utah StateFeb. 11*UNLVFeb. 15*ar Fresno StateFeb. 21*COLORADO STATEFeb. 25*art New MexicoFeb. 28*art Soise StateMarch 4*WYOMINGMarch 9+MW QuarterfinalMarch 10+MW Semifinal												
Feb. 8*at Utah StateFeb. 11*UNLVFeb. 15*at Fresno StateFeb. 21*COLORADO STATEFeb. 25*at New MexicoFeb. 28*at Soise StateMarch 4*WYOMINGMarch 50+MW QuarterfinalMarch 10+MW Semifinal												
Feb. 11 *UNLV Feb. 15 *at Fresso State Feb. 21 *COLORADD STATE Feb. 25 *at New Mexico Feb. 28 *at Boise State March 4 *WYOMING March 9 +MW Quarterfinal March 10 +MW Semifinal												
Feb. 15 *at Fresno State Feb. 21 *COLORADO STATE Feb. 25 *at New Mexico Feb. 28 *at Boise State March 4 *WYOMING March 9 +MW Quarterfinal March 10 +MW Semifinal												
Feb. 21 *COLORADO STATE Feb. 25 *at New Mexico Feb. 28 *at Boise State March 4 *WYOMING March 9 +MW Quarterfinal March 10 +MW Semifinal												
Feb. 25 *at New Mexico Feb. 28 *at Boise State March 4 *WYOMING March 9 +MW Quarterfinal March 10 +MW Semifinal												
Feb. 28 *at Boise State March 4 *WYOMING March 9 +MW Quarterfinal March 10 +MW Semifinal			*at New Mexico									
March 4 *WYOMING March 9 +MW Quarterfinal March 10 +MW Semifinal	Feb. 28											
March 9 +MW Quarterfinal March 10 +MW Semifinal												
March 10 +MW Semifinal												
March 11 +MW Championship												
			+MW Championship									

Caps denotes home game. # - Maui Jim Maui Invitational (Lahaina, Maui). ^ - Jerry Colangelo Classic (Phoenix, Ariz.). * – Mountain West Game. + - Mountain West Men's Basketball Championship (Thomas & Mack Center; Las Vegas, Nevada). SDSU NR - San Diego State national ranking (Associated Press and USA Today coaches polls at game time). Time to the right of opponent name indicates time remaining on a game-winning shot. D - Indicates game played during the afternoon.

Record/Attendance Summary

	G	W-L	Total	Average	High
Home	2	2-0	24,348	12,174	12,414 vs. Brigham Young (Nov. 11)
Mountain West					
Away	1	1-0	3,945	3,945	3,945 at Stanford (Nov.15)
Mountain West					
Neutral	1	1-0	2,400	2,400	2,400 vs. Ohio State (Nov. 21)
Total	4	4-0	30,693	7,673	12,414 vs. Brigham Young (Nov. 11)
Mountain West					

Win	/Loss	; Ma	rgin																										
	1	2	3	4	5	6	7	8	9	10	11	12	13	14	15	16	17	18	19	20	21	22	23	25	30	=<3	=<5	=<10	
Win							1				1	1											1						
loss																													

SEASON STATISTICS

Record: 4-0 (Home: 2-0, Away: 1-0, Neutral: 1-0)

							TOTAL			3-PTS						REBO	UNDS									
No.	Player	GP	GS	Min	Avg	FG	FGA	Pct	3FG	FGA	Pct	FT	FTA	Pct	Off	Def	Tot	Avg	PF	FO	Α	TO	Blk	Stl	Pts	Avg
13	LEDEE, Jaedon	4	0	90	22.5	20	39	.513	0	3	.000	14	21	.667	5	14	19	4.8	8	0	4	6	2	2	54	13.5
12	TRAMMELL, Darrion	4	4	111	27.8	13	33	.394	7	15	.467	18	23	.783	1	9	10	2.5	6	0	15	5	0	9	51	12.8
05	BUTLER, Lamont	4	4	106	26.5	16	31	.516	5	12	.417	5	6	.833	0	7	7	1.8	10	0	19	5	1	12	42	10.5
20	BRADLEY, Matt	4	4	94	23.5	14	44	.318	5	14	.357	6	6	1.000	4	10	14	3.5	13	1	5	5	1	1	39	9.8
03	PARRISH, Micah	4	0	81	20.3	10	21	.476	6	13	.462	10	12	.833	0	9	9	2.3	5	0	5	2	0	4	36	9.0
02	SEIKO, Adam	4	0	75	18.8	8	11	.727	5	8	.625	7	7	1.000	2	9	11	2.8	6	0	3	2	0	0	28	7.0
31	MENSAH, Nathan	4	4	94	23.5	11	17	.647	0	0	.000	6	9	.667	8	19	27	6.8	9	0	1	5	8	5	28	7.0
00	JOHNSON, Keshad	4	4	70	17.5	10	19	.526	1	5	.200	4	8	.500	2	10	12	3.0	4	0	4	2	0	1	25	6.3
33	AROP, Aguek	4	0	53	13.3	7	10	.700	0	1	.000	2	6	.333	2	7	9	2.3	9	0	5	3	0	6	16	4.0
14	ALGER, Cade	1	0	2	2.0	1	1	1.000	1	1	1.000	0	0	.000	0	0	0	0.0	0	0	0	0	0	0	3	3.0
21	BYRD, Miles	1	0	3	3.0	1	1	1.000	0	0	.000	0	0	.000	0	0	0	0.0	0	0	0	0	0	0	2	2.0
24	BROUGHTON, Tyler	1	0	2	2.0	0	0	.000	0	0	.000	0	0	.000	0	0	0	0.0	0	0	0	1	0	0	0	0.0
25	SAUNDERS, Elijah	1	0	9	9.0	0	2	.000	0	2	.000	0	0	.000	0	0	0	0.0	1	0	0	1	0	0	0	0.0
04	BARNETT, Jared	1	0	4	4.0	0	0	.000	0	0	.000	0	0	.000	0	1	1	1.0	0	0	1	2	0	0	0	0.0
42	BROUGHTON, Triston	1	0	2	2.0	0	0	.000	0	0	.000	0	0	.000	0	0	0	0.0	0	0	0	0	0	0	0	0.0
11	JOHNSON JR, Demarshay	/ 1	0	4	4.0	0	0	.000	0	0	.000	0	0	.000	0	0	0	0.0	1	0	0	0	0	0	0	0.0
	TEAM														5	9	14	3.5	0			1			0	
-	DIEGO STATE	4				111	229	.485	30	74	.405	72	98	.735	29	104		33.2	72	1	62	40	12	40	324	81.0
OPP	ONENTS	4				97	230	.422	24	88	.273	53	72	.736	38	96	134	33.5	85	3	35	63	15	18	271	67.8
500			1.4		9 md	т.	اسد																			
-	RE BY PERIODS:		<u>1 st</u> 146		<u>2nd</u> 178		otal 224																			
	DIEGO STATE						324																			
UPPL	ONENTS		121		150	-7	271																			

HOME/AWAY STATISTICS

Home: 2-0

							TOTAL			3-PTS						REBO	UNDS									
No.	Player	GP	GS	Min	Avg	FG	FGA	Pct	3FG	FGA	Pct	FT	FTA	Pct	Off	Def	Tot	Avg	PF	FO	A	TO	Blk	Stİ	Pts	Avg
12	TRAMMELL, Darrion	2	2	59	29.5	12	20	.600	7	10	.700	8	10	.800	1	4	5	2.5	2	0	5	3	0	4	39	19.5
13	LEDEE, Jaedon	2	0	47	23.5	12	25	.480	0	3	.000	10	17	.588	4	6	10	5.0	4	0	3	4	1	2	34	17.0
31	MENSAH, Nathan	2	2	49	24.5	9	12	.750	0	0	.000	6	8	.750	5	11	16	8.0	5	0	1	1	4	5	24	12.0
05	BUTLER, Lamont	2	2	47	23.5	7	14	.500	2	6	.333	0	0	.000	0	5	5	2.5	7	0	10	5	0	10	16	8.0
20	BRADLEY, Matt	2	2	53	26.5	5	23	.217	0	3	.000	4	4	1.000	3	5	8	4.0	4	0	4	1	0	1	14	7.0
03	PARRISH, Micah	2	0	40	20.0	1	6	.167	1	3	.333	9	10	.900	0	2	2	1.0	0	0	4	2	0	4	12	6.0
00	JOHNSON, Keshad	2	2	24	12.0	3	7	.429	0	1	.000	2	4	.500	1	4	5	2.5	3	0	2	1	0	0	8	4.0
02	SEIKO, Adam	2	0	31	15.5	1	2	.500	1	2	.500	3	3	1.000	1	2	3	1.5	4	0	2	0	0	0	6	3.0
14	ALGER, Cade	1	0	2	2.0	1	1	1.000	1	1	1.000	0	0	.000	0	0	0	0.0	0	0	0	0	0	0	3	3.0
21	BYRD, Miles	1	0	3	3.0	1	1	1.000	0	0	.000	0	0	.000	0	0	0	0.0	0	0	0	0	0	0	2	2.0
33	AROP, Aguek	2	0	24	12.0	2	4	.500	0	1	.000	0	4	.000	1	4	5	2.5	4	0	1	1	0	2	4	2.0
25	SAUNDERS, Elijah	1	0	9	9.0	0	2	.000	0	2	.000	0	0	.000	0	0	0	0.0	1	0	0	1	0	0	0	0.0
04	BARNETT, Jared	1	0	4	4.0	0	0	.000	0	0	.000	0	0	.000	0	1	1	1.0	0	0	1	2	0	0	0	0.0
42	BROUGHTON, Triston	1	0	2	2.0	0	0	.000	0	0	.000	0	0	.000	0	0	0	0.0	0	0	0	0	0	0	0	0.0
24	BROUGHTON, Tyler	1	0	2	2.0	0	0	.000	0	0	.000	0	0	.000	0	0	0	0.0	0	0	0	1	0	0	0	0.0
11	JOHNSON JR, Demarshay	/ 1	0	4	4.0	0	0	.000	0	0	.000	0	0	.000	0	0	0	0.0	1	0	0	0	0	0	0	0.0
	TEAM														3	6	9	4.5	0			0			0	
SAN	DIEGO STATE	2				54	117	.462	12	32	.375	42	60	.700	19	50	69	34.5	35	0	33	22	5	28	162	81.0
OPP	ONENTS	2				48	112	.429	13	48	.271	23	33	.697	18	50	68	34.0	46	2	16	38	7	11	132	66.0
660			1.4		01	-	اليد																			
	RE BY PERIODS:		<u>1st</u>		<u>2nd</u>		otal																			
	DIEGO STATE		68		94		162																			
OPPC	NENTS		65		67	-]	132																			

Away/Neutral: 2-0 (Away: 1-0, Neutral: 2-0)

							TOTAL			3-PTS						REBO	UNDS									
No.	Player	GP	GS	Min	Avg	FG	FGA	Pct	3FG	FGA	Pct	FT	FTA	Pct	Off	Def	Tot	Avg	PF	FO	Α	TO	Blk	Stl	Pts	Avg
05	BUTLER, Lamont	2	2	59	29.5	9	17	.529	3	6	.500	5	6	.833	0	2	2	1.0	3	0	9	0	1	2	26	13.0
20	BRADLEY, Matt	2	2	41	20.5	9	21	.429	5	11	.455	2	2	1.000	1	5	6	3.0	9	1	1	4	1	0	25	12.5
03	PARRISH, Micah	2	0	41	20.5	9	15	.600	5	10	.500	1	2	.500	0	7	7	3.5	5	0	1	0	0	0	24	12.0
02	SEIKO, Adam	2	0	44	22.0	7	9	.778	4	6	.667	4	4	1.000	1	7	8	4.0	2	0	1	2	0	0	22	11.0
13	LEDEE, Jaedon	2	0	43	21.5	8	14	.571	0	0	.000	4	4	1.000	1	8	9	4.5	4	0	1	2	1	0	20	10.0
00	JOHNSON, Keshad	2	2	46	23.0	7	12	.583	1	4	.250	2	4	.500	1	6	7	3.5	1	0	2	1	0	1	17	8.5
12	TRAMMELL, Darrion	2	2	52	26.0	1	13	.077	0	5	.000	10	13	.769	0	5	5	2.5	4	0	10	2	0	5	12	6.0
33	AROP, Aguek	2	0	29	14.5	5	6	.833	0	0	.000	2	2	1.000	1	3	4	2.0	5	0	4	2	0	4	12	6.0
31	MENSAH, Nathan	2	2	45	22.5	2	5	.400	0	0	.000	0	1	.000	3	8	11	5.5	4	0	0	4	4	0	4	2.0
	TEAM														2	3	5	2.5	0			1			0	
SAN	DIEGO STATE	2				57	112	.509	18	42	.429	30	38	.789	10	54	64	32.0	37	1	29	18	7	12	162	81.0
OPP	ONENTS	2				49	118	.415	11	40	.275	30	39	.769	20	46	66	33.0	39	1	19	25	8	7	139	69.5
<u>sco</u>	RE BY PERIODS:		<u>1 st</u>		<u>2nd</u>	To	<u>tal</u>																			

San Diego State	78	84	-162
Opponents	56	83	-139

WIN/LOSS STATISTICS

Wins: 4

							TOTAL			3-PTS						REBO	UNDS									
No.	Player	GP	GS	Min	Avg	FG	FGA	Pct	3FG	FGA	Pct	FT	FTA	Pct	Off	Def	Tot	Avg	PF	FO	Α	TO	Blk	Stl	Pts	Avg
13	LEDEE, Jaedon	4	0	90	22.5	20	39	.513	0	3	.000	14	21	.667	5	14	19	4.8	8	0	4	6	2	2	54	13.5
12	TRAMMELL, Darrion	4	4	111	27.8	13	33	.394	7	15	.467	18	23	.783	1	9	10	2.5	6	0	15	5	0	9	51	12.8
05	BUTLER, Lamont	4	4	106	26.5	16	31	.516	5	12	.417	5	6	.833	0	7	7	1.8	10	0	19	5	1	12	42	10.5
20	BRADLEY, Matt	4	4	94	23.5	14	44	.318	5	14	.357	6	6	1.000	4	10	14	3.5	13	1	5	5	1	1	39	9.8
03	PARRISH, Micah	4	0	81	20.3	10	21	.476	6	13	.462	10	12	.833	0	9	9	2.3	5	0	5	2	0	4	36	9.0
02	SEIKO, Adam	4	0	75	18.8	8	11	.727	5	8	.625	7	7	1.000	2	9	11	2.8	6	0	3	2	0	0	28	7.0
31	MENSAH, Nathan	4	4	94	23.5	11	17	.647	0	0	.000	6	9	.667	8	19	27	6.8	9	0	1	5	8	5	28	7.0
00	JOHNSON, Keshad	4	4	70	17.5	10	19	.526	1	5	.200	4	8	.500	2	10	12	3.0	4	0	4	2	0	1	25	6.3
33	AROP, Aguek	4	0	53	13.3	7	10	.700	0	1	.000	2	6	.333	2	7	9	2.3	9	0	5	3	0	6	16	4.0
14	ALGER, Cade	1	0	2	2.0	1	1	1.000	1	1	1.000	0	0	.000	0	0	0	0.0	0	0	0	0	0	0	3	3.0
21	BYRD, Miles	1	0	3	3.0	1	1	1.000	0	0	.000	0	0	.000	0	0	0	0.0	0	0	0	0	0	0	2	2.0
24	BROUGHTON, Tyler	1	0	2	2.0	0	0	.000	0	0	.000	0	0	.000	0	0	0	0.0	0	0	0	1	0	0	0	0.0
25	SAUNDERS, Elijah	1	0	9	9.0	0	2	.000	0	2	.000	0	0	.000	0	0	0	0.0	1	0	0	1	0	0	0	0.0
04	BARNETT, Jared	1	0	4	4.0	0	0	.000	0	0	.000	0	0	.000	0	1	1	1.0	0	0	1	2	0	0	0	0.0
42	BROUGHTON, Triston	1	0	2	2.0	0	0	.000	0	0	.000	0	0	.000	0	0	0	0.0	0	0	0	0	0	0	0	0.0
11	JOHNSON JR, Demarsha	1	0	4	4.0	0	0	.000	0	0	.000	0	0	.000	0	0	0	0.0	1	0	0	0	0	0	0	0.0
	TEAM														5	9	14	3.5	0			1			0	
	DIEGO STATE	4				111	229	.485	30	74	.405	72	98	.735	29	104	133		72	1	62	40	12	40	324	81.0
OPP	ONENTS	4				97	230	.422	24	88	.273	53	72	.736	38	96	134	33.5	85	3	35	63	15	18	271	67.8
660			1.4		01	τ.	н .,																			
-	RE BY PERIODS:		<u>1st</u>		2nd		tal																			
	DIEGO STATE		146		178		324																			
UPPU	INENTS		121		150	-7	271																			

2022 MAUI JIM MAUI INVITATIONAL TOURNAMENT

-77

Record: 1-0 (Neutral: 1-0)

							TOTAL			3-PTS						REBO	UNDS									
No.	Player	GP	GS	Min	Avg	FG	FGA	Pct	3FG	FGA	Pct	FT	FTA	Pct	Off	Def	Tot	Avg	PF	FO	Α	TO	Blk	Stl	Pts	Avg
20	BRADLEY, Matt	1	1	18	18.0	6	11	.545	4	6	.667	2	2	1.000	1	0	1	1.0	5	1	1	2	0	0	18	18.0
03	PARRISH, Micah	1	0	23	23.0	6	8	.750	3	5	.600	0	1	.000	0	5	5	5.0	1	0	1	0	0	0	15	15.0
05	BUTLER, Lamont	1	1	31	31.0	6	12	.500	1	3	.333	2	2	1.000	0	2	2	2.0	2	0	3	0	0	1	15	15.0
02	SEIKO, Adam	1	0	22	22.0	5	6	.833	2	3	.667	2	2	1.000	0	5	5	5.0	1	0	0	1	0	0	14	14.0
33	AROP, Aguek	1	0	17	17.0	2	3	.667	0	0	.000	2	2	1.000	1	3	4	4.0	1	0	2	1	0	1	6	6.0
13	LEDEE, Jaedon	1	0	21	21.0	2	6	.333	0	0	.000	2	2	1.000	1	4	5	5.0	2	0	1	1	1	0	6	6.0
12	TRAMMELL, Darrion	1	1	23	23.0	1	8	.125	0	3	.000	4	6	.667	0	2	2	2.0	1	0	4	1	0	1	6	6.0
00	JOHNSON, Keshad	1	1	22	22.0	2	4	.500	0	1	.000	2	3	.667	1	4	5	5.0	1	0	2	0	0	0	6	6.0
31	MENSAH, Nathan	1	1	23	23.0	1	3	.333	0	0	.000	0	0	.000	2	3	5	5.0	2	0	0	1	4	0	2	2.0
	TEAM														1	2	3	3.0	0			0			0	
SAN	DIEGO STATE	1				31	61	.508	10	21	.476	16	20	.800	7	30	37	37.0	16	1	14	7	5	3	88	88.0
OPP	ONENTS	1				28	66	.424	7	22	.318	14	15	.933	8	26	34	34.0	20	1	9	8	4	4	77	77.0
<u>SCO</u>	RE BY PERIODS:		<u>1 st</u>		<u>2nd</u>	To	tal																			
SAN	DIEGO STATE		37		51		-88																			

 SAN DIEGO STATE
 37
 51

 OPPONENTS
 26
 51

TEAM GAME-BY-GAME

Opponent	Site/Date	FG-FGA	Pct	3P-3PA	Pct	FT-FTA	Pct	Off-Def	Tot	PF	AT	TO	ST	BS	1 st-2nd	Pts
at (19/20) SDSU	Н	28-52	.538	8-18	.444	16-23	.696	5-25	30	16	18	12	12	1	32-48	80
Cal State Fullerton	11/7	20-51	.392	4-22	.182	13-17	.765	8-23	31	20	6	18	6	3	25-32	57
at (19/20) SDSU	Н	26-65	.400	4-14	.286	26-37	.703	14-25	39	19	15	10	16	4	36-46	82
Brigham Young	11/11	28-61	.459	9-26	.346	10-16	.625	10-27	37	26	10	20	5	4	40-35	75
(17/19) SDSU	А	26-51	.510	8-21	.381	14-18	.778	3-24	27	21	15	11	9	2	41-33	74
at Stanford	11/15	21-52	.404	4-18	.222	16-24	.667	12-20	32	19	10	17	3	4	30-32	62
(17/19) SDSU	N	31-61	.508	10-21	.476	16-20	.800	7-30	37	16	14	7	3	5	37-51	88
vs. Ohio State	11/21	28-66	.424	7-22	.318	14-15	.933	8-26	34	20	9	8	4	4	26-51	77

INDIVIDUAL GAME-BY-GAME (POINTS/REBOUNDS/ASSISTS)

	0 Keshad	2 Adam	3 Micah	4 Jared	5 Lamont	1 1 Demarshay	12 Derrion	13 Jaedon	14 Cade	20 Matt	21 Miles	24 Tyler	25 Elijah	31 Nathan	33 Aguek	42 Triston
Opponent	Johnson	Seiko	Parrish	Barnett	Butler	Johnson Jr.		LeDee	Alger	Bradley	Byrd	Broughton		Mensah	Arop	Broughton
CAL STATE FULLERTON	4/3/2	6/1/1	5/0/2	0/1/1	11/3/6	0/0/0	18/2/1	11/4/3	3/0/0	8/4/2	2/0/0	0/0/0	0/0/0	10/6/0	2/1/0	0/0/0
BRIGHAM YOUNG	4/2/0	0/2/1	7/2/2	CD	5/2/4	CD	21/3/4	23/6/0	CD	6/4/2	CD	CD	CD	14/10/1	2/4/1	CD
at Stanford	11/2/0	8/3/1	9/2/0	CD	11/0/6	CD	6/3/6	14/4/0	CD	7/5/0	CD	DNT	CD	2/6/0	6/0/2	DNT
#vs. Ohio State	6/5/2	14/5/0	15/5/1	CD	15/2/3	CD	6/2/4	6/5/1	INJ	18/1/1	INJ	DNT	CD	2/5/0	5/4/2	DNT
#vs. Arizona																
#vs. TBA																
UC IRVINE																
OCCIDENTAL																
TROY																
^vs. Saint Mary's																
KENNESAW STATE																
UC SAN DIEGO																
*AIR FORCE																
*at UNLV																
*at Wyoming																
*NEVADA																
*NEW MEXICO																
*at Colorado State																
*at Air Force																
*UTAH STATE																
*SAN JOSE STATE																
*at Nevada																
*BOISE STATE																
*at Utah State																
*UNLV																
*at Fresno State																
*COLORADO STATE																
*at New Mexico																
*at Boise State																
*WYOMING																
+vs. (MWC-QF)																
+vs. MWC-SF)																
+VS. MWU-SF)																

Red indicates players started. CD – Did Not Play-Coach's Decision. DND - Did Not Dress. DNT - Did Not Travel. INJ – Did Not Play-Injured. SUSP - Suspension. Caps denotes home game. # - Lahaina Civic Center (Lahaina, Maui). ^ - Footprint Center, (Phoenix, Ariz.). * - Mountain West Game. + - Mountain West Men's Basketball Championship (Thomas & Mack Center; Las Vegas, Nevada).

STARTING LINEUPS

on Career*	Season	Record As SDSU Starter	W-L	G	G	G	F	F
27-9	4-0	Matt Bradley	4-0	Trammell	Butler	Bradley	Mensah	Johnson
24-7	4-0	Lamont Butler						
27-9	4-0	Keshad Johnson						
75-21	4-0	Nathan Mensah						
4-0	4-0	Darrion Trammell						
-0	۲							

* - Aztec career

INDIVIDUAL SUPERLATIVES

6 .		
Category	San Diego State	Opponent
Points Scored	23, Jaedon LeDee vs. Brigham Young (11-11-22)	22, Sean McNeil, Ohio State (11-21-22)
Field Goals	8, Jaedon LeDee vs. Brigham Young (11-11-22)	9, Sean McNeil, Ohio State (11-21-22)
Field Goals Attempted	16, Matt Bradley & Jaedon LeDee vs. Brigham Young (11-11-22)	15, Spencer Jones, Stanford (11-15-22)
Highest FG Percentage (min. 5 made)	.857 (6-7), Darrion Trammell vs. Cal State Fullerton (11-7-22)	.833 (5-6), Fousseyni Traore, Brigham Young (11-11-22)
Highest FG Percentage (min. 10 made)		
3-Point Field Goals Made	4 - two times, last: Matt Bradley vs. Ohio State (11-21-22)	3 - two times, last: Sean McNeil, Ohio State (11-21-22)
3-Point Field Goals Attempted	6, Matt Bradley vs. Ohio State (11-21-22)	7 - three times, last: Sean McNeil, Ohio State (11-21-22)
3-Point Field Goal Percentage (min. 4 made)	.800 (4-5), Darrion Trammell vs. Cal State Fullerton (11-7-22)	
3-Point Field Goal Percentage (min. 5 made)		
Free Throws	7, Jaedon LeDee & Micah Parrish vs. Brigham Young (11-11-22)	5 - three times, last: Brice Sensabaugh, Ohio State (11-21-22)
Free Throws Attempted	11, Jaedon LeDee vs. Brigham Young (11-11-22)	7, Spencer Jones, Stanford (11-15-22)
Free Throw Percentage (min. 7 made)	.875 (7-8), Micah Parrish vs. Brigham Young (11-11-22)	
Free Throw Percentage (min. 10 made)		
Offensive Rebounds	4, Nathan Mensah vs. Brigham Young (11-11-22)	4, Justince Sueing, Ohio State (11-21-22)
Defensive Rebounds	6, Nathan Mensah vs. Brigham Young (11-11-22)	7, Garrison Wade, Cal State Fullerton (11-7-22)
Total Rebounds	10, Nathan Mensah vs. Brigham Young (11-11-22)	7 - two times, last: Spencer Johnson, Brigham Young (11-11-22)
Assists	6 - three times, last: Lamont Butler, Darrion Trammell at Stanford (11-15-22)	3 - three times, last: Bruce Thornton, Ohio State (11-21-22)
Blocked Shots	4, Nathan Mensah vs. Ohio State (11-21-22)	3, Spencer Jones, Stanford (11-15-22)
Steals	6, Lamont Butler vs. Brigham Young (11-11-22)	3, Rudi Williams, Brigham Young (11-11-22)
Minutes Played	34:55, Darrion Trammell vs. Brigham Young (11-11-22)	32:59, Spencer Johnson, Brigham Young (11-11-22)

TEAM SUPERLATIVES

SDSU High	SDSU Low	Category	Opponent High	Opponent Low
88, vs. Ohio State (11-21-22)	72, at Stanford (11-15-22)	Points Scored	77, Ohio State (11-21-22)	57, Cal State Fullerton (11-7-22)
31, vs. Ohio State (11-21-22)	26, two times, last: at Stanford (11-15-22)	Field Goals	28 - two times, last: Ohio State (11-21-22)	20, Cal State Fullerton (11-7-22)
65, vs. Brigham Young (11-11-22)	51, at Stanford (11-15-22)	Field Goals Attempted	66, Ohio State (11-21-22)	51, Cal State Fullerton (11-7-22)
.538, vs. Cal State Fullerton (11-7-22)	.400, vs. Brigham Young (11-11-22)	FG Percentage	.459, Brigham Young (11-11-22)	.392, Cal State Fullerton (11-7-22)
10, vs. Ohio State (11-21-22)	4, vs. Brigham Young (11-11-22)	3-Point Field Goals Made	9, Brigham Young (11-11-22)	4 - two times, last: Stanford (11-15-22)
21 - two times, last vs. Ohio State (11-21-22)	14, vs. Brigham Young (11-11-22) 3	-Point Field Goals Attempted	26, Brigham Young (11-11-22)	18, at Stanford (11-15-22)
.476, vs. Ohio State (11-21-22)	.286, vs. Brigham Young (11-11-22)	3-Point Field Goal Percentage	.346, Brigham Young (11-11-22)	.182, Cal State Fullerton (11-7-22)
26, vs. Brigham Young (11-11-22)	14, at Stanford (11-15-22)	Free Throws Made	16, Stanford (11-15-22)	10, Brigham Young (11-11-22)
37, vs. Brigham Young (11-11-22)	18, at Stanford (11-15-22)	Free Throws Attempted	24, Stanford (11-15-22)	15, Ohio State (11-21-22)
.800, vs. Ohio State (11-21-22)	.696, vs. Cal State Fullerton (11-7-22)	Free Throw Percentage	.933, Ohio State (11-21-22)	.625, Brigham Young (11-11-22)
14, vs. Brigham Young (11-11-22)	3, at Stanford (11-15-22)	Offensive Rebounds	12, Stanford (11-15-22)	8 - two times, last: Ohio State (11-21-22)
30, vs. Ohio State (11-21-22)	24, at Stanford (11-15-22)	Defensive Rebounds	27, Brigham Young (11-11-22)	20, Stanford (11-15-22)
39, vs. Brigham Young (11-11-22)	27, at Stanford (11-15-22)	Total Rebounds	37, Brigham Young (11-11-22)	31, Cal State Fullerton (11-7-22)
21, at Stanford (11-15-22)	16 - two times, last vs. Ohio State (11-21-2	22) Fouls	26, Brigham Young (11-11-22)	19, Stanford (11-15-22)
1, vs. Ohio State (11-21-22)	0 - three times, last: at Stanford (11-15-22)	Fouled Out	1 - three times, last: Ohio State (11-21-22)	0, Stanford (11-15-22)
18, vs. Cal State Fullerton (11-7-22)	14, vs. Ohio State (11-21-22)	Assists	10 - two times, last: Stanford (11-15-22)	6, Cal State Fullerton (11-7-22)
12,vs. Cal State Fullerton (11-7-22)	7, vs. Ohio State (11-21-22)	Turnovers	20, Brigham Young (11-11-22)	8, Ohio State (11-21-22)
5, vs. Ohio State (11-21-22)	1, vs. Cal State Fullerton (11-7-22)	Blocked Shots	4 - three times, last: Ohio State (11-21-22)	3, Cal State Fullerton (11-7-22)
16, vs. Brigham Young (11-11-22)	3, vs. Ohio State (11-21-22)	Steals	6, Cal State Fullerton (11-7-22)	3, Stanford (11-15-22)
51 (2nd), vs. Ohio State (11-21-22)	32 (1st), vs. Cal State Fullerton (11-7-22)	Points/Half	51 (2nd), Ohio State (11-21-22)	25 (1st), Cal State Fullerton (11-7-22)
.654 (2nd), vs. Cal State Fullerton (11-7-22)	.355 (1st), vs. Brigham Young (11-11-22)	FG Percentage/Half	.528 (2nd), Ohio State (11-21-22)	.375 (2nd), Cal State Fullerton (11-7-22)
4 - two times, last vs. Ohio State (11-21-22)	3, two times, last: at Stanford (11-15-22)	Double-Figure Scorers	4, Brigham Young (11-11-22)	2 - two times, last: Stanford (11-15-22)
+3, vs. Ohio State (11-21-22)	-5, at Stanford (11-15-22)	Rebound Margin	+5, Stanford (11-15-22)	-3, Ohio State (11-21-22)
+11 - two times, last vs. Ohio State (11-21-22)	-4, vs. Brigham Young (11-11-22)	Halftime Scoring Margin	+4, Brigham Young (11-11-22)	-11 - two times, last: Ohio State (11-21-22)

BIGGEST LEADS/TIME IN LEAD/SPECIALTY STATISTICS

				SDSU Big	Opp Big			SDSU in	Opp in		Pa	int	Off	TOs	2nd	Ch.	Be	nch
Date	Opponent	SDSU	Result	Lead	Lead	Ties	LC	Lead	Lead	Tied	SD	Орр	SD	Орр	SD	Орр	SD	Орр
Nov. 7	CAL STATE FULLERTON	W	80-57	28	0	0	0	! 39:47	0:00	0:13	32	24	22	12	7	9	29	17
Nov. 11	BRIGHAM YOUNG	W	82-75	9	10	5	8	5:46	30:54	3:20	36	34	17	9	19	14	32	13
Nov. 15	at Stanford	W	74-62	17	0	0	0	! 39:35	0:00	0:25	26	34	21	7	0	11	37	32
			-															

Caps denotes home game. ! - Game in which San Diego State never trailed in the second half. D - Game what was played during the day (tip prior to 5 p.m. local time). # - Maui Jim Maui Invitational (Lahaina Civic Center; Lahaina, Maui). ^ - Jerry Colangelo Classic (Footprint Center; Phoenix, Ariz.). * – Mountain West Game. + - Mountain West Men's Basketball Championship (Thomas & Mack Center; Las Vegas, Nevada).

LARGEST SAN DIEGO STATE RUNS (runs of at least 10-0)

					SDSU First	Opponent	SDSU	SDSU	SDSU	Opp.	Opp.	Opp.	San Diego State
Date	Opponent	Run	H Tim	e Elapsed	Scored	Scored	FGM-A	3FG-A	FTM-A	FGM-A	3FG-A	FTM-A	Points By:
Nov. 7	CAL STATE FULLERTON	13-0	2nd	3:43	18:44	15:01	5-8	2-3	1-2	0-3	0-3	0-0	Butler 5, Johnson 3, Trammell 3, Bradley 2
Nov. 11	BRIGHAM YOUNG	12-0	1 st	2:46	14:32	11:46	3-6	1-3	5-5	0-2	0-0	0-0	Parrish 5, LeDee 4, Trammell 3
Nov. 15	at Stanford	10-0	1 st	1:56	14:22	12:26	3-3	3-3	1-1	0-5	0-0	0-0	Parrish 4, Johnson 3, Butler 3
Cane don	otos homo gamo D. Gamo	what was play	vod durina t	ha day # Ma	aui lim Maui li	witational (Lab	nina Maui) @	Jorry Colany	nala Classic (P	hooniy Ariz) *	Mountain	Wast Gama	Mountain Wast Man's Raskathall

Caps denotes home game. D - Game what was played during the day. # - Maui Jim Maui Invitational (Lahaina, Maui). @ - Jerry Colangelo Classic (Phoenix, Ariz.). * — Mountain West Game. + - Mountain West Men's Basketball Championship (Thomas & Mack Center; Las Vegas, Nevada).

LARGEST LEADS/DEFICITS

LEADS AND DEFICITS	SEASON	MOUNTAIN WEST GAME
SDSU Biggest Halftime Lead	11, at Stanford (11-15-22) , vs. Ohio State (11-21-22)	
SDSU Biggest Halftime Lead Lost		
SDSU Biggest Halftime Lead Lost in a Loss		
SDSU Biggest Halftime Deficit	4, vs. Brigham Young (11-11-22)	
SDSU Biggest Halftime Deficit Overcome	4, vs. Brigham Young (11-11-22)	
SDSU Biggest Halftime Deficit Overcome for Victory	4, vs. Brigham Young (11-11-22)	
SDSU Biggest Lead	28, vs. Cal State Fullerton (11-7-22)	
SDSU Biggest Lead Lost		
SDSU Biggest Lead Lost in a Loss		
SDSU Biggest Deficit	10 vs. Brigham Young (11-11-22)	
SDSU Biggest Deficit Overcome	10 vs. Brigham Young (11-11-22)	
SDSU Biggest Deficit Overcome in a Victory	10 vs. Brigham Young (11-11-22)	

MISCELLANEOUS STATISTICS

	SDSU Team	Leader		Games With					Double-Doubles	
SEASON	Points	Rebounds	Assists	10+ Pts	20+Pts	30+Pts	10+Rebs	10+Ast	Point/Reb.	Point/Ast.
Cade Alger										
Aguek Arop										
Jared Barnett										
Matt Bradley	1			1						
Triston Broughton										
Tyler Broughton										
Lamont Butler			3	3						
Miles Byrd										
Demarshay Johnson Jr.										
Keshad Johnson		1		1						
Cam Lawin										
Jaedon LeDee	2	1		3	1					
Nathan Mensah		4		2			1		1	
Micah Parrish		1		1						
Elijah Saunders										
Adam Seiko		1		1						
Darrion Trammell	1		3	2						
	SDSU Team	Leader		Games With					Double-Doubles	
CAREER	Points	Rebounds	Assists	10+ Pts	20+Pts	30+Pts	10+Rebs	10+Ast	Point/Reb.	Point/Ast.
Cade Alger										
Aguek Arop										
AUDER ADD		4	3	4						
Jared Barnett		4	3	4						
	20	9	3	98	35	1	4		4	
Jared Barnett	20	•			35	1	4		4	
Jared Barnett Matt Bradley	20	•			35	1	4		4	
Jared Barnett Matt Bradley Triston Broughton	20	•			35	1	4		4	
Jared Barnett Matt Bradley Triston Broughton Tyler Broughton		•	13	98	35	1	4		4	
Jared Barnett Matt Bradley Triston Broughton Tyler Broughton Lamont Butler		•	13	98	35	1	4		4	
Jared Barnett Matt Bradley Triston Broughton Tyler Broughton Lamont Butler Miles Byrd		•	13	98	35	1	4		4	
Jared Barnett Matt Bradley Triston Broughton Tyler Broughton Lamont Butler Miles Byrd Demarshay Johnson Jr.		9	13 7	98 15	35	1			· · ·	
Jared Barnett Matt Bradley Triston Broughton Tyler Broughton Lamont Butler Miles Byrd Demarshay Johnson Jr. Keshad Johnson		9	13 7	98 15	35	1			· · ·	
Jared Barnett Matt Bradley Triston Broughton Tyler Broughton Lamont Butler Miles Byrd Demarshay Johnson Jr. Keshad Johnson Cam Lawin	2	9	13 7	98 15 13		1			· · ·	
Jared Barnett Matt Bradley Triston Broughton Tyler Broughton Lamont Butler Miles Byrd Demarshay Johnson Jr. Keshad Johnson Cam Lawin Jaedon LeDee	2	9 7 7	13 7 3	98 15 13 11		1	2		2	
Jared Barnett Matt Bradley Triston Broughton Tyler Broughton Lamont Butler Miles Byrd Demarshay Johnson Jr. Keshad Johnson Cam Lawin Jaedon LeDee Nathan Mensah	2 1 4 6	9 7 7 40	13 7 3 1	98 15 13 11 29	2	1	2		2 7	
Jared Barnett Matt Bradley Triston Broughton Tyler Broughton Lamont Butler Miles Byrd Demarshay Johnson Jr. Keshad Johnson Cam Lawin Jaedon LeDee Nathan Mensah Micah Parrish	2 1 4 6	9 7 7 40	13 7 3 1	98 15 13 11 29	2	1	2		2 7	

SEASON BESTS

Keshad Johnson vs. Ohio State (11-21-22)

Jaedon LeDee vs. Ohio State (11-21-22)...

DUNKS	Season	Gm. High
Jaedon LeDee	3	2
Keshad Johnson	3	1
Aguek Arop	1	1
Lamont Butler	1	1
Matt Bradley	1	1
Nathan Mensah		1
TOTAL	11	2
TOP SCORING PERFORMANCES		
Jaedon LeDee vs. Brigham Young (11-11-22)		
Darrion Trammell vs. Brigham Young (11-11-22)		
Matt Bradley vs. Ohio State (11-21-22)		
Darrion Trammell vs. Cal State Fullerton (11-7-22)		
Lamont Butler vs. Ohio State (11-21-22)		15
Micah Parrish vs. Ohio State (11-21-22)		15
Adam Seiko vs. Ohio State (11-21-22)		14
Jaedon Ledee at Stanford (11-15-22)		14
Nathan Mensah vs. Brigham Young (11-11-22)		
Lamont Butler vs. Cal State Fullerton (11-7-22)		11
Jaedon LeDee vs. Cal State Fullerton (11-7-22)		11
TOP REBOUNDING PERFORMANCES		
Nathan Mensah vs. Brigham Young (11-11-22)		
Jaedon LeDee vs. Brigham Young (11-11-22)		
Nathan Mensah at Stanford (11-15-22)		6
Nathan Mensah vs. Cal State Fullerton (11-7-22)		6

Nathan Mensah vs. Ohio State (11-21-22)	5
Micah Parrish vs. Ohio State (11-21-22)	5
Adam Seiko vs. Ohio State (11-21-22)	
Matt Bradley vs. Cal State Fullerton (11-7-22)	4
Jaedon LeDee vs. Cal State Fullerton (11-7-22)	4

TOP ASSISTS PERFORMANCES

5

5

IOP ASSISTS PERFORMANCES	
Lamont Butler at Stanford (11-15-22)	6
Darrion Trammell at Stanford (11-15-22)	6
Lamont Butler vs. Cal State Fullerton (11-7-22)	6
Darrion Trammell vs. Ohio State (11-21-22)	4
Lamont Butler vs. Brigham Young (11-11-22)	4
Darrion Trammell vs. Brigham Young (11-11-22)	4
Lamont Butler vs. Ohio State (11-21-22)	3
Jaedon LeDee vs. Cal State Fullerton (11-7-22)	3

TOP 3-POINT FG PERFORMANCES

Matt Bradley vs. Ohio State (11-21-22)
Darrion Trammell vs. Cal State Fullerton (11-7-22)
Micah Parrish vs. Ohio State (11-21-22)
Darrion Trammell vs. Brigham Young (11-11-22)
Adam Seiko vs. Ohio State (11-21-22)

TOP STEALS PERFORMANCES

Lamont Butler vs. Brigham Young (11-11-22)	6
Darrion Trammell at Stanford (11-15-22)	
Nathan Mensah vs. Brigham Young (11-11-22)	
Lamont Butler vs. Cal State Fullerton (11-7-22)	4
Aguek Arop at Stanford (11-15-22)	

Micah Parrish vs. Brigham Young (11-11-22) Darrion Trammell vs. Cal State Fullerton (11-7-22).

GAMES MISSED

Crunes missel	
Cade Alger	1
Miles Byrd	L

* - conference game. ^ - conference tournament game. red - career high

SEASON/CAREER HIGHS

#0 • KESHAD JOHNSON

	Season	Career
Points	11 at Stanford, 11-15-22	15 vs. Wyoming*, 1-30-21
Rebounds	5 vs. Ohio State, 11-21-22	13 vs. San Jose State*, 2-8-21
Assists	2 - 2x; last: vs. Ohio State, 11-21-22	4 vs. UC San Diego, 12-22-21
Steals	1 at Stanford, 11-15-22	3 - 2x; last: at Colorado State*, 2-4-22
Blocked Shots		3 - 2x; last: at Nevada*, 3-5-22
Minutes	24:03, at Stanford (11-15-22)	42:06 vs. Fresno State*, 3-3-22
10+ Scoring Games	1 at Stanford (11-15-22)	13 times (13-0)
10+ Rebounding Games		4 times (4-0)
Double-Doubles		2 times (2-0)

#2 • ADAM SEIKO

	Season	Career
Points	14 vs. Ohio State, 11-21-22 2	14 - 2x; last: vs. Ohio State, 11-21-22
Rebounds	5 vs. Ohio State, 11-21-22	7 at UNLV*, 1-1-22
Assists	1 - 3x; last: at Stanford, 11-15-22	5 - 2x; last: vs. San Jose State*, 2-8-21
Steals		3 vs. Jackson State, 11-27-18
Blocked Shots		1 at New Mexico*, 2-5-19
Minutes	21:48 at Stanford, 11-15-22	38:06 at UNLV*, 1-1-22
10+ Scoring Games	1 time (1-0)	10 times (9-1)

#3 • MICAH PARRISH

	Season	Career
Points	15 vs. Ohio State, 11-21-22	20 - 3x; last Wright State#, 3-3-22
Rebounds	5 vs. Ohio State, 11-21-22	12 - 3x; last: at West Virginia#, 11-9-21
Assists	2 - 2x; last: vs. Brigham Young, 11-11-22	4 - 5x; last: at Robert Morris#, 2-11-22
Steals	3 vs. Brigham Young, 11-11-22	4 - 7x; last: vs. IUPUI#, 3-1-22
Blocked Shots		2 - 4x; last: vs. Cleveland State#, 3-9-21
Minutes	22:43 vs. Ohio State, 11-21-22	48:09 at Milwaukee#, 2-20-21
20+ Scoring Games		3 times (1-2)
10+ Scoring Games	1 time (1-0)	34 times (18-16)
10+ Rebounding Games		5 times (0-5)
Double-Doubles		4 times (0-4)

#4 • JARED BARNETT

	Season	Career
Points		2 - 5x; last: vs. New Mexico*, 1-31-22
Rebounds	1 vs. Cal State Fullerton, 11-7-22	1 - 5x; last: vs. Cal State Fullerton, 11-7-22
Assists	1 vs. Cal State Fullerton, 11-7-22	1 - 8x; last: vs. Cal State Fullerton, 11-7-22
Steals		1 - 5x; last: vs. UNLV*, 1-24-22
Blocked Shots		
Minutes	3:48 vs. Cal State Fullerton, 11-7-22	4 vs. San Diego Christian, 12-18-19

#5 • LAMONT BUTLER

	Season	Career
Points	15 vs. Ohio State, 11-21-22	16 - 2x; last vs. Boise State, 3-12-22
Rebounds	3 vs. Cal State Fullerton, 11-7-22	6 - 3x; last: vs. Creighton, 3-17-22
Assists	6 - 2x; last: at Stanford, 11-15-22	6 - 3x; last: at Stanford, 11-15-22
Steals	6 vs. Brigham Young, 11-11-22	6 vs. Brigham Young, 11-11-22
Blocked Shots	1 at Stanford, 11-15-22	1 - 5x; last: at Utah State*, 1-26-22
Minutes	31:20 vs. Ohio State, 11-21-22	35:16 at San Jose State*, 2-9-22
10+ Scoring Games	3 times (3-0)	15 times (12-3)

#12 • DARRION TRAMMELL

	Season	Career
Points	21 vs. Brigham Young, 11-11-22	39 vs. Abilene Christian+, 3-11-22
Rebounds	3 at Stanford, 11-15-22	8 vs. Utah Valley+, 1-12-22
Assists	6 at Stanford, 11-15-22	13 vs. Portland+, 12-30-20
Steals	4 at Stanford, 11-15-22	6 - 3x; last: at Stanford, 11-15-22
Blocked Shots		2 vs. CSUN+, 11-30-20
Minutes	34:55 vs. Brigham Young, 11-11-22	41 at Cal Baptist+, 1-17-22
20+ Scoring Games	1 time (1-0)	23 times (13-10)
10+ Scoring Games	2 times (2-0)	51 times (34-17)
10+ Assist Games		1 time (1-0)
Double-Doubles		1 time (1-0)

#13 • JAEDON LeDEE

	Season	Career
Points	23 vs. Brigham Young, 11-11-22	23 vs. Brigham Young, 11-11-22
Rebounds	6 vs. Brigham Young, 11-11-22	8 - 4x; last: at West Virginia&, 3-4-21
Assists	3 vs. Cal State Fullerton, 11-7-22	3 vs. Cal State Fullerton, 11-7-22
Steals	1 - 2x; last: vs. Brigham Young, 11-11-22	3 vs. UC Irvine&, 11-21-19
Blocked Shots	1 - 2x; last: vs. Ohio State, 11-21-22	4 vs. Purdue Fort Wayne@, 11-11-18
Minutes	28:35 vs. Brigham Young, 11-11-22	24 vs. UC Irvine&, 11-21-19
20+ Scoring Games	1 time (1-0)	2 times (1-1)
10+ Scoring Games	3 times (3-0)	11 times (7-4)

#20 • MATT BRADLEY

	Season	Career
Points	18 vs. Ohio State, 11-21-22 2	30 at Wyoming*, (2-28-22)
Rebounds	5 - 2x; last: vs. Ohio State, 11-21-22	10 - 4x; last: vs. Fresno State*, 3-3-22
Assists	2 - 2x; last: vs. Brigham Young, 11-11-22	6 - 5x; last: at Utah State*, 1-26-22
Steals	1 vs. Cal State Fullerton, 11-7-22	4 vs. Colorado~, 3-13-19
Blocked Shots	1 - 2x; last: vs. Ohio State, 11-21-22	2 - 2x; last: vs. San Francisco~, 12-5-18
Minutes	29:10 vs. Brigham Young, 11-11-22	42 vs. Washington~, 1-11-20
20+ Scoring Games		35 times (19-16)
10+ Scoring Games	1 time (1-0)	98 times (46-52)
10+ Rebounding Games		4 times (2-2)
Double-Doubles		4 times (2-2)

#21 • MILES BYRD

	Season	Career
Points	2 vs. Cal State Fullerton, 11-7-22	2 vs. Cal State Fullerton, 11-7-22
Rebounds		
Assists		
Steals		
Blocked Shots		
Minutes	3:07 vs. Cal State Fullerton, 11-7-22	3:07 vs. Cal State Fullerton, 11-7-22
10+ Scoring Games		

#25 • ELIJAH SAUNDER

	Season	Career
Points		
Rebounds		
Assists		
Steals		
Blocked Shots		
Minutes	9:09 vs. Cal State Fullerton, 11-7-22	9:09 vs. Cal State Fullerton, 11-7-22
10+ Scoring Games		

#31 • NATHAN MENSAH

	Season	Career 19 vs. UC San Diego, 12-22-21	
Points	14 vs. Brigham Young, 11-11-22		
Rebounds	10 vs. Brigham Young, 11-11-22	15 at Arizona State, 12-10-20	
Assists	1 vs. Brigham Young, 11-11-22	4 vs. San Jose State*, 3-2-19	
Steals	4 vs. Brigham Young, 11-11-22	5 vs. New Mexico*, 1-31-22	
Blocked Shots	4 vs. Ohio State, 11-21-22	6 vs. Saint Mary's, 12-22-20	
Minutes	27:34 vs. Brigham Young, 11-11-22	34:12 vs. Utah State*, 2-15-22	
10+ Scoring Games	2 times (2-0)	29 times (24-5)	
10+ Rebounding Games	1 time (1-0)	16 times (14-2)	
Double-Doubles	1 time (1-0)	7 times (6-1)	

#33 • AGUEK AROP

	Season	Career 14, at Air Force*, 1-22-21	
Points	6 - 2x; last: vs. Ohio State, 11-21-22		
Rebounds	4 - 2x; last: vs. Ohio State, 11-21-22	8 - 3x; last: at Colorado State*, 2-4-22	
Assists	2 - 2x; last: vs. Ohio State, 11-21-22	3 - 5x; last: vs. Colorado State*, 1-8-22	
Steals	3 at Stanford, 11-15-22	4 - 2x; last:: at UNLV*, 1-1-22	
Blocked Shots		2 - 8x; last: at Wyoming* (2-28-22)	
Minutes	17:24 vs. Ohio State, 11-21-22	30:34 vs. Creighton, 3-17-22	
10+ Scoring Games		5 times (4-1)	

* - Mountain West game; ^ - Mountain West Tournament game; ~ - at California; # - at Oakland; @ - at Ohio State; + - at Seattle U; & - at TCU.

MISCELLANEOUS STATISTICS

San Diego State's Record When...

	022-23	Dutcher	SDSU Streak	Note
Category Home	Season 2-0	Era 69-9	Won 9	Note SDSU is 25-1 in its last 26, 43-4 in its last 47 and 52-5 in its last 57 home games; 16-game homecourt win streak snapped vs. Boise State (1-22-22)
Away	1-0	32-21	Won 3	SDSU is 25-7 in its last 32, 45-4 in its last 47 and 52-5 in its last 137 road games; Aztecs are 84-40 in last 124 road games vs. non-AP top 25 teams.
Neutral	1-0	21-10	Won 1	Aztecs have won 54 of the last 81 games at neutral sites (54-27); Won four of last seven meetings with AP Top 25 teams
с. т. т		0/ 00	w	
Scoring First Opponent Scores First	<u>3-0</u> 1-0	86-20 37-20	Won 3 Won 5	SDSU is 203-54 in its last 257 games in which it has scored first. Last loss: vs. Creighton (3-17-22) SDSU is 26-8 in its last 34 and 108-46 in its last 154 games in which the opponent has scored first
Leading at Half	3-0	107-13	Won 3	SDSU is 20-0 in its last 40; 76-5 in its last 81 and 170-21 in its last 191 games when ahead at half; 137-8 in last 145 at home when leading at half
Trailing at Half	1-0	14-25	Won 1	SDSU is 19-36 the last 55 times trailing at the half and 44-65 since the start of '10-11
Tied at Half		1-2	Won 1	SDSU is 8-5 in last 13 games that have been tied at half
Leading with 5:00 Left	3-0	113-8	Won 3	Won 366 of last 379; 164-game win streak snapped vs. Boise (2-27-16); Last loss before 164-game win streak: at WYO (1-9-10); 37-game streak snapped vs. Creighton (3-17-22)
Trailing with 5:00 Left	1-0	7-29	Won 3	SDSU is 14-72 in its last 86; Last wins: vs. Brigham Young (11-11-22), vs. Fresno State (3-4-22), vs. Arizona State (11-18-21)
Tied with 5:00 Left		3-3	Lost 2	SDSU is 6-6 in last 12 autings
In Overtime		2-1	Lost 1	SDSU is 23-3 in its last 26 in OT; Last loss: vs. Creighton (3-17-22); Won last nine OT home games
		07.10	W 10	
SDSU Outrebounds Opp. SDSU is Outrebounded	<u>2-0</u> 2-0	87-10 30-30	Won 10 Won 2	SDSU is 39-1 in its last 40; 56-2 in its last 58; 118-17 in its last 135 and 228-36 in its last 264 games SDSU is 20-15 in its last 35 and 70-60 in its last 130 games when outrebounded; Last win: at Stanford (11-15-22)
SDSU Commits Fewer TOs	4-0	86-16	Won 2	SDSU is 22 is in its last 68 and 131-23 in its last 154 when committing fewer turnovers. Last loss: vs. Creighton (3-17-22)
Opp. Commits Fewer TOs		26-21	Won 3	SDSU is 89-55 in its last 144 games when committing more turnovers; Last win: vs. Fresno State (3-10-22)
SDSU More FT Attempts	2-0	77-7	Won 13	SDSU is 48-2 in its last 50 and 215-32 in its last 247 games in the category. Last loss: at Michigan (12-4-21)
Opp. More FT Attempts	2-0	42-28	Won 2	SDSU is 85-59 in its last 144 games in this category. Last win: vs.Ohio State (11-21-22)
SDSU Shoots Better than Opp.	3-0	104-7	Won 8	SDSU is 22-1 in last 23; 76-3 in last 79; 106-7 in last 113; 266-17 in last 283 with higher FG pct. Last loss: at Boise State (2-22-22)
Opp. Shoots Better than SDSU	1-0	18-33	Won 1	SDSU is 52-41 million 22, 70-5 million 77, 100-7 million 113, 200-17 million 200 with higher 10 pcr. Last vois: at base share (2-22-22) SDSU is 52-81 since the start of '10-11 when the opponent has a higher FG pcr.; Last win: vs. Brigham Young (11-11-22)
SDSU Shoots 50% or Better	3-0	46-1	Won 34	70-game win streak snapped at California (12-8-18). Have won 91 streight at home when FG pct. >= 50.0 pct. (last loss: UNLY, 1-26-02)
SDSU Shoots Between 40-50%	1-0	56-18	Won 1	Since March 3, 2010, SDSU is 151-36 overall and 80-10 at home
SDSU Shoots 40% or Less		20-21	Lost 1	SDSU is 150-27 when shooting 38.9 pct. or better (since Jan. 31, 2015); SDSU is 115-8 since Feb. 22, 2012, at home, when shooting at least 38.9 pct.
Opp. Shoots 50% or Better		2-11	Lost 1	Last win: at Air Force (1-22-21)
Opp. Shoots Between 40-50%	3-0	40-21	Won 3	Last win: at Air Force (1-22-21) Last loss: vs. Creighton (3-17-22); Last win: vs.Ohio State (11-21-22)
Opp. Shoots 40% or Less	1-0	81-8	Won 1	SDSU is 59-5 in last 64; 290-38 in last 328 times the opponent has shot 40 pct. or less;. Last loss: vs. Boise State (3-12-22)
Opp. Shoots 35% or Less		37-2	Won 1	Had won 35 straight until vs. Boise State (1-22-22); Prior last loss in the category was at CSU (2-25-17); SDSU 34-1 in last 35 gms. at Viejas dating back to 12-18-15 (GCU)
CDCII Dawah Outanana Owa	4.0	77 10	W	
SDSU Bench Outscores Opp. Opp. Bench Outscores SDSU	4-0	77-18 43-21	Won 4 Won 1	SDSU is 56-10 in its last 66 and 204-42 in this category since the beginning of the 2010-11 season; Aztecs are 172-38 in last 210 games SDSU is 99-55 in this category since the beginning of the 2010-11 season
opp. Bench outstores 5050		10 21	WOIL 1	about 577 55 m millio kungun y anke me beginning of me 2010 11 season
SDSU Scores Less Than 60		2-16	Lost 1	SDSU is 25-44 in its last 69 games when scoring less than 60 points; Last win: vs. Fresno State (3-10-22), snapped 9-game losing streak
SDSU Scores At Least 60 & Less Than 70		34-16	Lost 1	SDSU is 90-39 in its last 129 games. Last loss: vs. Creighton (3-17-22) in which 34-game win streak when scoring at least 65 points was snapped; 67-2 since March 15, 2019
SDSU Scores Between 70-79	1-0	44-5	Won 31	SDSU is 46-5 in last 51, 133-13 in its last 146 when scoring 70-79. Last loss: vs. Fresno State (3-6-19); 47-3 at home in last 50
SDSU Scores Between 80-89 SDSU Scores Between 90-99	3-0	<u>29-3</u> 13-0	Won 22 Won 28	SDSU is 50-5 in its last 55 games when scoring between 80-89 points The Aztecs have won 28 straight games and are 38-2 since 1999-2000 when scoring 90+ points
SDSU Scores 100+		1-0	Won 20	The Azters have won 27 straight games when reaching triple digits. SDSU is 4-0 in games where it has scored 100+ points since the 1999-2000 season.
Opp. Scores Less Than 50		14-1	Won 3	SDSU is 18-1 in last 19; 67-4 in last 71 in this category (losses: at UW, 12-7-14; vs. Wyo., 3-14-15; Little Rock, 11-21-15; vs. Boise 1-22-22)
Opp. Scores Less Than 60	1-0	67-7	Won 1	SDSU is 76-7 in its last 83 games in the category; Last loss: vs. Boise State (3-12-22) SDSU is 131-4 the last 135 home games when holding the opponent to 60 points or less (last loss: vs. Boise State, 1-22-22)
Opp. Scores Between 50-59	1-0	52-5	Won 1	SDSU is 151-4 me rust 1.55 nome games when notaing the opponent to ob points or less (rust loss, vs. borse state, 1-22-22) SDSU is 52-5 in its last 57 games and 92-13 in last 105 games in this category
Opp. Scores Between 60-69	1-0	37-8	Won 8	SDSU is 20-2 in last 22 games; 92-30 in the category since the start of 2010-11.
Opp. Scores Between 70-79	2-0	18-12	Won 2	SDSU is 34-33 in its last 67 games when allowing between 70-79 points
Opp. Scores Between 80-89		1-10	Lost 4	SDSU is 3-15 since the beginning of the 2010-11 season in this category.
Opp. Scores Between 90-99		0-3	Lost 3 Lost 9	SDSU snapped a 24-game losing streak in the category by winning at TCU (3-3-12) The Aztecs are 0-3 in this category since the 1999-2000 season.
Opp. Scores 100+			LOSI 7	The Azlets are 0-3 in this category since the 1999-2000 season.
Wearing Black		40-26	Lost 1	SDSU is 26-9 in last 35 and 83-57 in its last 140 in the black uniforms; Last worn at home: vs. Air Force (2-12-22)
Wearing Alternate Black (Red Writing	j)	14-4	Lost 1	Worn at San Diego, vs. Creighton, at CSU, at USU, at WYO, at Fresno State, at UNLV, at UNM, at AFA at Boise State, vs. UNLV, at NEV, at ASU, vs. SMC
Wearing Red	4.0	2-0	Won 3	Azters are 17-5 in their last 22 when wearing red since the start of 2010-11; Last worn: vs. Nevada (1-18-20)
Wearing White Wearing Retro White	4-0	76-14 3-1	Won 4 Won 2	47-5 in last 52; Last worn on the road at Stanford (11-15-22); Last neutral: vs. Ohio State (11-21-22); 15-game win streak ended vs. Utah State (3-7-20) Wore vs. USD and vs. No. 2/3 Kansas in 2015-16; vs. Alabama State, Wyoming, Air Force in 2016-17; vs. Georgia and California, USU, CSU in 2017-18
Wearing Retro White Shorts		7-0	Won 2	Debuted vs. Colorado State (1-4-21)
Wearing Camouflage			Lost 1	SDSU lost to No. 9/9 Syracuse (11-11-12)
Wearing Pewter Gray			Won 2	Uniforms made its debut vs. USD (12-15-12); Also worn against UNLV (1-16-13), FS (2-9-13), BSU (3-13-13)
Wearing Turquoise		5-0	Won 8	Made its debut vs. Bakersfield (11-20-14); Also vs. SD Christian (11-18-15), vs. Savannah St. (11-28-16), vs. McNeese (11-17-17), Jackson St. (11-27-18),
				Tennessee State (11-25-19), UC Irvine (11-27-20), UT Arlington (11-20-21)
On Monday	2-0	9-1	Won 8	Aztecs are 21-3 on Monday since the beginning of 2010-11. Last loss: vs. (1/1) Duke (11-19-18)
On Tuesday	1-0	20-6	Won 1	SDSU is 52-13 in its last 65 games played on Tuesday. Last loss: at Utah State (2-26-19)
On Wednesday		21-6	Won 1	SDSU is 36-10 in last 46 and 66-18 in its last 84 games played on Wednesday
On Thursday On Friday	1-0	17-3 15-5	Lost 1 Won 3	Aztecs played just 42 Thursday games since the start of the 2010-11 season. SDSU is 37-10 in its last 47 games played on the day
On Saturday	1-0	34-18	Lost 1	SDSU is 37-10 in its last 47 games played on the day SDSU is 88-42 in its last 130 games played on Saturday. Seven-game win streak snapped vs. UNLV (2-22-20)
On Sunday		7-1	Won 7	The Aztecs have played only 28 Sunday games since the beginning of the 2010-11 campaign (20-8)
	4.0	29-6	Won 5	SDSU is 63-15 in November since the beginning of the 2010-11 campaign
In November	4-0			
In December	4-0	18-7	Won 3	The Aztecs are 62-16 in their last 78 games played in December. Last loss: at Michigan (12:4-21)
	4-U			