# SAN DIEGO STATE BASKETBALL

14 NCAA Tournament Appearances (9 times in last 13 years) • Record 14-Time Mountain West Conference Champion Contacts: Richard Stern, Assistant Athletic Director - Media Relations (e-mail: rstern@sdsu.edu) • Michael Abbott, Assistant Media Relations Director (e-mail: mjabbott@sdsu.edu)

#### LIVE COVERAGE

TV/Stream: Jon Schaeffer (play-by-play) Jason Bott (producer) YUR VIEW

GAME 8

#### No. 24/24 SAN DIEGO STATE AZTECS (5-2) vs. OCCIDENTAL TIGERS (2-1)

Fri., Dec. 2 • 7:05 p.m. PT (tip) • Steve Fisher Court at Viejas Arena • San Diego, Calif.

#### Aztec Radio Network: San Diego Sports 760

(pregame starts at 6 p.m. PT) Ted Leitner (play-by-play) Jon Schaeffer (pre-half-post)



#### SAN DIEGO STATE

Head Coach: Brian Dutcher Career Record: 124-42 (6th Season) Record at San Diego State: Same Record vs. Occidental: 0-0

#### CCIDENTAL

**Overall:** 

**Neutral Sites:** 

Last Meeting:

SERIES INFORMATION

Head Coach: Brian Newhall Career Record: 482-360 (34th season) Record at Occidental: Same Record vs. SDSU: 0-1

Current Streak: San Diego State, W10

In Los Angeles: Occidental, 4-2

In San Diego: San Diego State, 23-4

N/A

San Diego State leads, 25-8

SDSU, 93-50, D.31.10

#### OFF THE BOUNCE (through games of Wednesday, Nov. 30)

- Coming off a hard fought victory on Tuesday night over the UC Irvine Anteaters, 72-69, the No. 24/24 San Diego State Aztecs host its second of three games in a seven day span when it welcomes the Occidental College Tigers to Steve Fisher Court at Viejas Arena.
   The Azters and Occidental are meeting for the 34th time in school history, but for
- The Aztecs and Occidental are meeting for the 34th time in school history, but for just the second time since the 1953-54 season. In the most recent matchup, on Dec., 31, 2010 in Viejas Arena, saw the No. 7/7 Aztecs defeat the Tigers 93-50.
- SDSU has an overall record of 25-8 against Occidental and has won 10 straight against the Tigers.
- According to the Sagarin Ratings, San Diego State's schedule strength to date is the 11th toughest in the nation and ESPN ranks the Aztecs strength of schedule at No. 6.
- Once again the San Diego State defense is playing at an elite level, according to Kenpom, which has the Aztecs ranked No. 15 nationally
  in adjusted defense. In addition, the SDSU offense, which ended the 2021-22 campaign ranked No. 167 in adjusted offense, slots in at
  No. 37 so far this year. Both rankings lead all Mountain West programs.
- San Diego State remained in the Associated Press Top-25 & USA Today Coaches Poll this week, slotting in at No. 24 in each in polls released on Nov. 28. Now nationally ranked for a fourth consecutive week, the Aztecs are occupying the No. 24 ranking position for the seventh time in program history.
- San Diego State is enjoying its 92nd appearance in the AP Top 25 Poll this week (all have occurred since the start of the 2010-11 campaign). Since the start of the '10-11 season, SDSU's 92 weeks in the top 25 are the 18th most nationally.
- SDSU enters tonight's with a 5-2 record, and its two losses coming against No. 14/12 Arizona and No. 9/9 at the 2022 Maui Jim Maui Invitational. The Aztecs have the No. 6-ranked strength of schedule in the nation.
- In addition to its No. 6 strength of schedule, SDSU is No. 24 in strength of record, No. 26 in BPI
- San Diego State, which in 2021-22 reached the Mountain West championship game for the fifth time in head coach Brian Dutcher's five seasons, looks for its unprecedented 15th Mountain West men's basketball title. Entering the 2022-23 season, San Diego State, the most successful program in conference history, has won eight regular season and six Mountain West tournament titles.
- For the fourth time since the start of the 2010-11 season, San Diego State entered a season ranked in the preseason AP Top 25 Poll. The Aztecs No. 19 ranking in the initial poll is the second highest in program history, trailing only the 2014-15 preseason poll in which it was No. 16. Since the start of the 2010-11 and at the conclusion of last week's action, SDSU had appeared in the AP poll for 89 weeks, more than any program in the state of California; ahead of UCLA (68 weeks), Saint Mary's (44 weeks), Southern California (35 weeks) and California (11 weeks).
- San Diego State owns a 81-18 record (81.8 percent) since the start of the 2019-20 campaign. That is the fifth best record in the nation, trailing only Gonzaga (95-9), Baylor (86-15), Houston (90-18) and Kansas (90-19). The 10 winningest programs since 2019-20 are listed in the box below.
- In its first game after competing in the Maui Jim Maui Invitational, San Diego State suffered the "Maui hangover," needing a late

#### **CAREER BLOCKS**

Nathan Mensah, 2021-22 MW Defensive Player of the Year, is one of 10 Aztecs with 100 career blocked shots.

Rk.	Player, Seasons	GP	Blks.
1.	Skyler Spencer, 13-14-15-16	144	303
2.	Leonard Allen, 82-83-84-85	116	214
3.	Nathan Mensah, 19-20-21-22-23	114	182
4.	Malcolm Thomas, 10-11	71	127
5.	Michael Cage, 81-82-83-84	112	118
6.	Joe McNaull, 91-92-93	86	114
7.	Malik Pope, 15-16-17-18	125	113
8.	Aerick Sanders, 01-02-03-04	109	105
9.	Billy White, 08-09-10-11	134	102
10.	Marcelo Correa, 97-98-99-00-01	112	100

#### **BEST OF THE BEST**

Below is a look at the best record since the start of the 2019-20 campaign.

Rk.	Team	W	L	Pct.
1.	Gonzaga	95	9	.913
2.	Baylor	86	15	.851
3.	Houston	90	18	.833
4.	Kansas	90	19	.826
5.	San Diego State	81	18	.818
6.	Belmont	81	22	.786
7.	Stephen F. Austin	70	21	.769
8.	Liberty	79	24	.767
9.	Arizona	77	24	.762
10.	Winthrop	74	25	.747

#### MWC SOS & BPI

Below are the strenght of schedule and BPI rankings for Mountain West programs through the games of Nov. 30.

Team	SOS	BPI
San Diego State	6	26
Fresno State	156	146
Boise State	171	73
Nevada	208	62
New Mexico	229	65
Colorado State	273	89
Utah State	313	72
Wyoming	318	149
UNLV	322	68
San Jose State	337	208
Air Force	362	254

#### Live Stats: GoAztecs.com

SiriusXM: Channel 81 SiriusXM App: Channel 81

#### SCHEDULE / RESULTS

Record: 5-2 | Home: 3-0, Away: 1-0, Neutral: 1-2 MW Record: 0-0 | Home: 0-0, Away: 0-0

Date	SDSU	Opp.	Opponent (TV/Stream)	Time/Results
<u>N.7</u>	19/20		CAL STATE FULLERTON (YurView)	<u>W, 80-57</u>
<u>N.11</u>	19/20		BRIGHAM YOUNG (YurView)	W, 82-75
<u>N.15</u>	17/19		at Stanford (Pac-12 Network)	W, 74-62
<u>N.21</u>	17/19		^vs. Ohio State (ESPN2)	W, 88-77
<u>N.22</u>	17/19	14/12	^vs. Arizona (ESPN)	L, 70-87
N.23	17/19	9/9	vs. Arkansas (ESPN2)	ot-L, 74-78
<u>N.29</u>	24/24		UC IRVINE (YurView)	W, 72-69
D.2	24/24		OCCIDENTAL (YurView)	7 p.m. PT
D.5			TROY (YurView)	<u>7 p.m. PT</u>
<u>D.10</u>			#vs. Saint Mary's (ESPN+)	<u>1 p.m. MT</u>
<u>D.12</u>			KENNESAW STATE (YurView)	<u>7 p.m. PT</u>
<u>D.20</u>			UC SAN DIEGO (FS1)	<u>7:30 p.m. PT</u>
<u>D.28</u>			*AIR FORCE (FS1)	<u>8 p.m. PT</u>
<u>D.31</u>			*at UNLV (CBS)	<u>1 p.m. PT</u>
<u>J.7</u>			*at Wyoming (CBS)	<u>2 p.m. MT</u>
<u>J.10</u>			*NEVADA (CBSSN)	<u>8 p.m. PT</u>
<u>J.14</u>			*NEW MEXICO (CBSSN)	<u>6 p.m. PT</u>
<u>J.18</u>			*at Colorado State (FS1)	<u>8:30 p.m. MT</u>
<u>J.21</u>			*at Air Force (CBSSN)	<u>8 p.m. MT</u>
<u>J.25</u>			*UTAH STATE (CBSSN)	<u>8 p.m. PT</u>
<u>J.28</u>			*SAN JOSE STATE (FS1)	<u>6 p.m. PT</u>
<u>J.31</u>			*at Nevada (CBSSN)	<u>8 p.m. PT</u>
<u>F.</u> 3			*BOISE STATE (FS1)	
<u>F.8</u>			*at Utah State (CBSSN)	<u>8 p.m. MT</u>
<u>F.11</u>			*UNLV (FOX)	<u>1 p.m. PT</u>
<u>F.15</u>			*at Fresno State (CBSSN)	
<u>F.21</u>			*COLORADO STATE (CBSSN)	<u>8 p.m. PT</u>
<u>F.25</u>			*at New Mexico (CBSSN)	<u>8 p.m. MT</u>
<u>F.28</u>			*at Boise State (CBSSN)	7 p.m. MT
<u>M.4</u>			*WYOMING (CBSSN)	7 p.m. PT
<u>M.9</u>			+MWT Quarterfinal (CBSSN)	TBA
<u>M.10</u>			+MWT Semifinal (CBSSN)	TBA
<u>M.11</u>			+MWT Championship (CBS)	TBA
^ - Maui .	lim Maui In	vitational	(Lahaina, Maui)	

# - Jerry Colangelo Classic (Phoenix, Ariz.)

\* - Mountain West Game. + - MW Tournament (Thomas & Mack Center, Las Vegas Nev.)

22-23 Record:	iego State Az 5-2 (H: 3-0; A: 1-0; N: 1-2) 0-0 MW mpions, 13 Postseason Berths in Last 15	<ul> <li>NII, 2010-15 NCAA, 2016 NII, 2018, 2021</li> <li>SDSU has won 39 of last 42 gms. when lead</li> </ul>	of the last 16 sea-       Since its Founding in 1999, no men's basketball program won more Mountain West championships (regular-seaso tournament) than San Diego State's 14.         % 2022 NCAA).       Since 2006, SDSU's 13 appearances in its conference chords for the pather FG pct.
0	Keshad Johnson Forward, 6-7, 225, Sr3L (KEY-shawd) Oakland, Calif. (San Leandro HS)	PPG         RPG         APG         FG         3FG         FT           2022-23         7.6         4.0         0.9         .556         2/9         11/20           Career         5.1         3.6         0.7         .507         .235         .577           Career         Highs:         Pis:         15, Wyoming (1-30-21)         Rebs:         13, San           Jose State (2-8-21)         Asts:         4, UC San Diego (12-22-21)         14         14	Scored in double figures in 8 of his last 19 games and 12 of his last 29 (did it 3 tim his first 52 games) Last 15 gms: 6.9 ppg, 3.7 rpg, 0.9 apg, 38-of-68 FGs (55.9 p Shot .500+ FG pct. in 6-of-7 games this year & 24 of 32 gms (75.0 pct.) last y SDSU is 14-1 when he scores 10+ Made 5-of-13 3FGA after going 1-for-20 to 0 2021-22 1-of-3 plyrs. to start all 32 gms. last year after a reserve roll in his first
2	Adam Seiko Guard, 6-3, 210 Sr4L Boston, Mass. (Sierra Canyon HS (Calif.))	PPG         RPG         APG         FG         3FG         FT           2022-23         5.4         2.0         0.7         11/18         6/13         10/11           Career         3.7         1.5         0.8         .409         .380         .763           Career Highs:         Pis:         14, 2x, last: vs. Ohio St. (11-21-22)         Rebs:         7, at UNLV (1-1-22)         Asts:         5, 2x, last: san Jose State (2-8-21)	Last 10 gms.: 5.8 ppg, 11-28 3FGs (39.3 pct.), 9 assts 27 career gms. w/mul treys (23-4) Made 10 straight 3s from CSF (12-8-21) to UCSD (12-22-21) 77 T0s in 2,091 career mins. (1 T0 every 27.2 mins.) 75.0 pct. of career FG: threes (105-of-140) Career 1.35:1 A/T0 ratio Competed for the Ugandan 1 AfroBasket 2021 Is in his 6th year in the program Know for "3 & D"
3	Micah Parrish Forward, 6-6, 200, JrTR Detroit, Mich. (River Rouge HS/Oakland Univ.)	PPG         RPG         APG         FG         3FG         FT           2022-23         8.1         2.7         0.9         .436         .400         13/16           Career         10.2         5.5         1.2         .480         .358         .766           Career         Highs:         Pis: 20, 3x, last: at Wright St. (3-322)         Rebs: 12, 3x, last: at W. Virginia (11-9-21)         Asis: 4, 5x, last: vs. N. Kentudky (3-8-21)	2021-22 Horizon League All-Def. Team Hit game winning 3 w. 2.4 secs. to play v trivneLast 13 gms.: 12.1 ppg (46.1 FG%, 40.3 3FG%, 81.8 FT%), 3.6 rpg, 1.0 c Has multiple steak in 33-of-66 games (88 total) Has grabbed 5+ rebounds 40 ti incl. 5 games w/double digit boards One t/o or less in 37-of-66 career gms .400+ from field in 42 gms & in those games shot a cum. 58.9 percent.
5	Lamont Butler Guard, 6-2, 195, Jr2L Moreno Valley, Calif. (Riverside Poly HS)	PPG         RPG         APG         FG         3FG         FT           2022-23         8.7         1.9         3.4         .436         5/18         8/11           Career         6.1         1.9         2.0         .400         .311         .718           Career         Highs: Pts: 16, 2x, last: vs. Boise St. (3-12-22)   Rebs: 6, 3x, last: vs. Greighton (3-17-22)   Asts: 6, 3x, last: at Stanford (11-15-22)	2021-22 MW All-Def. Team16 pts (tied career high), 5-6 FG, 3-3 3FG vs. Boise MW Championship Last 11 gms.: 8.7 ppg, 1.9 rpg, 2.8 apg, 1.6 spg A steal of last 15 games (29 total) 29 assists in his last 10 games 1st Aztec in last 2 w/ a perfect shooting night (6-of-6 FG & 3-of-3 3FG vs. Georgetown, 11-25-21 those minimums 2nd Aztec w/ 6:1 a-to-t/o ratio & 4 steals in a game since 199
11	<b>Demarshay Johnson Jr.</b> Forward, 6-9, 225, R-FrHS Richmond, Calif. (Salesian College Prep)	PPG         RPG         APG         FG         3FG         FT           2022-23         0.0         0.0         0.0         -	A 3-star recruit coming out of HS & ranked the No. 27 center in the natio 247Sports.com Was 101-12 in his HS career, including a 37-0 record in Tri-Co Athletic League contests Was a back-to-back (Fr. & So. yr) CIF North Coast So Division III champion In each of his first three yrs, Salesian HS finished ranke 16, No. 14 & No. 31 nationally, respectively.
12	Darrion Trammell Guard, 5-10, 175, SrTR (DAIRY-on TRAH-mel) Marin City, Calif. (Saint Ignatius HS/CCSF/Seattle U)	PPG         RPG         APG         FG         3FG         FT           2022-23         13.1         2.1         3.4         .386         .345         .824           Career         18.1         3.6         5.0         .405         .345         .839           Career         Highs:         Pis:         39, Abilene         Christian (3-11-22) <u>Rebs:</u> 8,           Utah Valley (1-12-22) <u>Asts:</u> 13, Portland (12-30-20)	2022-23 MW Preseason Newcomer of the Year MW Player of the Week (11/ 2021-22 1st team NABC District 6, 1st team All-WAC, WAC All-Def. Team Rc 5th most productive pick & roll scorer in the nation (6.9 ppg) according to Syn Sports Last 7 gms.: 16.4 ppg (37-91, 40.7 FG%, 12-36, 33.3 3FG%), 2.8 rpg apg, 2.1spg In 61 career games: 10+ point gms: 53; 20+ point gms: 24
13	Jaedon LeDee Forward, 6-9, 240, SrTR (JAY-din) Houston, Texas (The Kinkaid School/Ohio State/TCU)	PPG         RPG         APG         FG         3FG         FT           2022-23         9.3         3.7         1.1         .442         0/4         .704           Career         4.2         2.9         0.3         .483         .000         .716           Career         Highs:         Pisc         23, vs. BYU (11-11-21)         Rebs: 8, 4x, last:         at West Virginia (3-4-21) <u>Asts:</u> 3, 2x, last: UC Irvine (11-29-22)	Redshirted in 2021-22 after playing at Ohio St. (2018-19) & TCU (2019-20, 2 21) Last 7 gms.: 9.3 ppg. 3.7 rebs, 23-of-52 FG (44.2 pct.) Hit .500+ FG career games 23 pts (career high), 8-16 FG, 7-11 FT, 6 rebs vs. BYU (11/11) turnover or less in 75 of 86 career games <u>Career per 40 mins. played avg. 14.</u> 9.9 rebs, 1.1 steals Has scored in double figures in 3-of-7 games this year.
20	Matt Bradley Guard, 6-4, 220, Sr1L San Bernardino, Calif. (Wasatch Academy/Cal)	PPG         RPG         APG         FG         3FG         FT           2022-23         11.6         4.3         1.1         .345         .250         16/19           Career         15.4         4.6         2.0         .431         .394         .819           Career         Highs:         Pis:         30, at Wyoming (2-28-22)         Rebs:         10, 4x, last: Fresno State (3-3-22)         Asts:         6, 5x, last: at Utah State (1-26-22)	2022-23 Preseason All-MW Jerry West Award Watch List Last 4 gms.: 15.0 pp rpg. 1.0 apg, 21-of-51 FG (41.2 pct.), 12-of-15 FT (80.0 pct.) Has a trey in 23 of 29 games (56 total) Multiple treys in 11 of last 23 games (42 total) 73 rebs. i 13 gms. (5.6 rpg) Multiple assists in 69 career games (212 total) Career: 10+ games: 100; 20+ point games: 36 <u>2021-22 MW NoY &amp; 1st-team all MW</u> .
21	<b>Miles Byrd</b> Guard, 6-7, 175, FrHS Stockton, Calif. (Lincoln HS)	PPG         RPG         APG         FG         3FG         FT           2022-23         2.0         0.0         0.0         1/1         -         -           Career         2.0         0.0         0.0         1/1         -         -           Career         2.0         0.0         0.0         1/1         -         -           Career         Highs:         Pis:         2, CS Fullerton (11-7-22)         Rebs: -,           Asts: -,	4-star prospect rated No. 89 nationally, No. 20 shooting guard & No. 10 over <u>Calif</u> <u>McDonald's All-American nominee</u> Sr. yr. averaged 17.2 pts, 5.2 rebs assists, 2.8 steals and 1.2 blocks Was 1st team All-Northern California, first- all-state by CalHiSports, SacHiSports Winter Player of the Year & Tri-City Athletic Le co-Most Valuable Player of the Year Was 58-11 in HS career.
25	<b>Elijah Saunders</b> Forward, 6-8, 240, FrHS (ee-LIE-zha SAWN-ders) Phoenix, Ariz. (Sunnyslope HS)	PPG         RPG         APG         FG         3FG         FT           2022-23         0.0         0.0         0.0         0/4         0/3         -           Career         0.0         0.0         0.0         0/4         0/3         -           Career         Highs:         Pis: -,   Rebs: -,   Asts: -,         -         -	4-star prospect, 1,000-pt scorer & McDonald's All-American nominee As a Jr. earned back-to-back Conference 6A Player of the Year, 6A Southwest Section Play the Year, and Arizona Republic All-Arizona Team honors In his final 2 seasons 46-4 and 14-0 in Conference 6A play & won a state championship As a Sr. aver 22.3 points, 8.4 rebounds, and 2.4 assists.
31	Nathan Mensah Forward, 6-10, 230, Sr4L Labadi, Accra, Ghana (Findlay Prep (Nev.))	PPG         RPG         APG         FG         3FG         FT           2022-23         8.1         6.3         0.3         .667         -         13/19           Career         6.9         6.2         0.5         .547         .143         .617           Career         Highs:         Pis:         19, UC San Diego         (12-22-21)         Rebs:         15, at Arizona State (12-10-20)         Asts:         4, san Jose State (3-12-19)	2021-22 MW Def. PoY/2nd team All-MW No. 3 on SDSU career blocks list (1) Had a 4-block, 5-steal gm. vs. UNM (1-31-22), the 1st Aztec to do that in the Dut <u>Fisher era</u> Shot 50.0 percent or better from the field in 14 of his last 22 games 110 FG, 57.3 pct.) When he shoots at least 50.0 pct., SDSU is 55-15 A block of last 39 games incl. multiple blocks in 25 of those 39 games.
33	Aguek Arop Forward, 6-7, 225, Sr4L (ah-GWUK ah-ROPE) Omaha, Neb. (Omaha South HS)	PPG         RPG         APG         FG         3FG         FT           2022-23         4.4         2.6         0.9         14/19         0/2         3/8           Career         3.5         2.7         0.7         .486         .178         .515           Career         Highs:         Pis:         14, at Air Force (11-22-21)         Rebs:         8, 3x, last: at Colorado St. (2-4-22)	Avg. 11.0 pts. and 6.4 rebs. per 40 minutes played this year Averaging a career 16.1 mins in 2022-23 100-of-196 rebs since 2019-20 are on off. glass Mu offensive rebounds in 16 of the last 43 games he has played Has won 72.3 pe of gms he has played (76-of-105) Avg. 4.2 off. rebounds per 40 mins. last son When he grabs at least 2 off. boards, SDSU is 28-8 Has a 7-foot wing
HC	Brian Dutcher 6th year Head Coach 24th season at SDSU / 34th seas		His teams are 105-8 when owning a higher FG. Pct.     assons as HC.     His teams are 80-9 when the opponent shoots 40 pct. c championships.     less from the floor.

	EDULE/RESULTS		
<u>Date</u>	Opponent (Television/Stre		Note
<u>N.1</u>	SAN DIEGO CHRISTIAN (exhibition)	W, 102-52	» The Aztecs are 10-0 vs. San Diego Christian; SDSU has outscored SDCC 864-to-500 in the series, an average of 86.4-to-50.0 points per game.
<u>N.7</u>	CAL STATE FULLERTON (YurView)	W, 80-57	» San Diego State is 23-10 all-time against the Titans including wins in each of the last four; On its home floor SDSU is 14-4 against the Titans.
<u>N.11</u>	BRIGHAM YOUNG (YurView)	W, 82-75	» The Aztecs improve to 8-9 against the Cougars in Viejas Arena & have wins in five of the last seven games against Brigham Young.
<u>N.15</u>	at Stanford (Pac-12 Network)	W, 74-62	» In its first game agaisnt Stanford since the 1997-98 season, SDSU (1-4) wins its first game in the series.
N.21	^vs. Ohio State (ESPN2)	W, 88-77	» San Diego State is 3-1 vs. the Buckeyes, including back-to-back wins in the quarterfinal round of the Maui Jim Maui Invitational.
<u>N.22</u>	^vs. Arizona (ESPN)	L, 70-87	» Arizona has won 25-of-32 all-time, including the last two matchups, both in the Maui Invitational.
<u>N.23</u>	^vs. Arkansas (ESPN)	ot-L, 74-78	» The Aztecs are 0-3 vs. Arkansas and the last matchup prior to this year's Maui Invitational coming on 12/3/85.
N.29	UC IRVINE (YurView)	W, 72-69	» SDSU has won 12 of the 19 games in the series, including the last four straight, the longest win streak in the series.
D.2	OCCIDENTAL (YurView)	7 p.m. PT	» The Aztecs defeated Occidental 93-50 (12/31/10) in the last meeting; Overall SDSU is 25-8 in a series which began in 1927.
D.5	TROY (YurView)	7 p.m. PT	» San Diego State lost 93-84 (11/30/03) in the only game played between these two programs.
D.10	#vs. Saint Mary's (ESPN+)	1 p.m. MT	» The Aztecs have won 7 of the 13 all-time meetings & are 2-2 on a neutral court, including a 63-53 win at the 2021 Jerry Colangelo Classic.
D.12	KENNESAW STATE (YurView)	7 p.m. PT	» SDSU has never played Kennesaw State; San Diego State is 2-1 against ASUN opponents, incl. a home win vs. N. Florida (90-79) in the 1992 season.
D.20	UC SAN DIEGO (FS1)	7:30 p.m. PT	» Aztecs are 12-0 vs. UCSD, including a 78-57 win (12/22/21) last year in the first match-up where both programs were Division I.
D.28	*AIR FORCE (FS1)	8 p.m. PT	» SDSU is 34-6 vs. Air Force in games played in San Diego; Aztecs are 15-0 in Viejas against the Falcons since the 2005 season.
<u>D.31</u>	*at UNLV (CBS)	1 p.m. PT	» Aztecs 19-2 in last 21 vs. UNLV (any location); SDSU 12-1 in its last 13 games vs. UNLV at Thomas & Mack Center.
<u>J.7</u>	*at Wyoming (CBS)	2 p.m. MT	» SDSU is 10-1 in last 11 games vs. Cowboys regardless of location; The Aztecs were the only visitor to win in the Arena-Auditorium last year.
<u>J.10</u>	*NEVADA (CBSSN)	8 p.m. PT	» SDSU is 10-0 vs. Nevada at home in the MW era and is 12-1 all-time at home vs. the Wolf Pack.
<u>J.14</u>	*NEW MEXICO (CBSSN)	6 p.m. PT	» The Aztecs 25.4 average margin of victory since 2019-20 is largest by any opponent in at least 24 years; 7-1 in last eight vs. UNM at home.
<u>J.18</u>	*at Colorado State (FS1)	8:30 p.m. PT	» SDSU is 11-5 in its last 16 at CSU. Two of the last three times CSU lost by double digits in Moby Arena, it has been at the hands of the Aztecs.
J.21	*at Air Force (CBSSN)	8 p.m. MT	» The Aztecs are 23-17 all-time in games played at USAFA; Aztecs are 6-2 in last eight visits to the Academy, including wins in its last three in a row.
<u>J.25</u>	*UTAH STATE (CBSSN)	8 p.m. PT	» SDSU is 8-0 vs. Utah State at home since Aggies joined the league in '13-14 & seven of those eight wins are by double digits.
J.28	*SAN JOSE STATE (FS1)	6 p.m. PT	» The Aztecs are 31-8 all-time vs. SJSU at home and 13-1 in their last 14, including 10 in a row.
J.31	*at Nevada (cbssw)	8 p.m. PT	» SDSU snapped Nevada's 20-game home MW winning streak on 2/29/20, its last game in Reno before a 79-78 win to cap last year's regular season.
F.3	*BOISE STATE (FS1)	6 p.m. PT	» San Diego State is 7-3 all-time at home against the Broncos & had a five-game win streak snapped last year in a 37-42 loss.
F.8	*at Utah State (CBSSN)	8 p.m. MT	» SDSU is 4-4 at USU in the MW era & has dropped the last three in Logan, equaling its longest losing streak on the Aggies home floor.
E.11	*UNLV (fox)	1 p.m. PT	» SDSU had gone 342 days without a loss & had a 26-game win streak snapped the last time UNLV was in Viejas (2-22-20). SDSU is 7-1 in the last 8 in VA.
F.15	*at Fresno State (CBSSN)	8 p.m. PT	» Dating back to 1941, SDSU is 25-33 in Fresno, but in the 13 games since the Save Mart Center opened the Aztecs are 9-4.
F.21	*COLORADO STATE (CBSSN)	8 p.m. PT	» SDSU has won eight of the last 10 meetings regardless of location; 19-4 vs. Colorado State all-time in Viejas Arena.
F.25	*at New Mexico (CBSSN)	8 p.m. MT	» The 28-point win (85-57 on 1-29-20) in its last game at New Mexico is SDSU's largest in The Pit in 42 all-time games.
F.28	*at Boise State (CBSSN)	7 p.m. MT	» SDSU is 4-6 all-time in Boise; the Aztecs were swept in the season series last year for just the second time since the series started in 1976-77.
M.4	*WYOMING (CBSSN)	7 p.m. PT	» San Diego State closes the regular season against Wyoming for the first time in the MW era & is 30-11 vs. the Cowboys in SD.
Mounta	ain West Championship (Thoma	as & Mack Cente	
M.8	First Round (MWN)	TBA	» The Aztecs will be in search of their seventh Mountain West tournament championship.
M.9	Quarterfinal (CBSSN)	TBA	» San Diego State has won tourney titles in 2002, 2006, 2010, 2011, 2018, and 2021.
M.10	Semifinal (CBSSN)	TBA	» SDSU is 37-16 all-time at the MW Championship, representing the best overall record in the event in league history.
	Channal (costing)	TDA	. Can be an intervention of the state of the

M.11 Championship (CBS) TBA » San Diego State has won a Mountain West-high 14 conference crowns (regular season, tournament).

^ - Maui Jim Maui Invitational, Lahaina Givic Center, Lahaina, Maui; # - Jerry Colangelo Classic, Footprint Center, Phoenix, Ariz.; \* - Mountain West game. All times local to the site. Games and times are subject to change.

3-pointer from Micah Parrish to secure its 72-69 win over UC Irvine on Tuesday night in Viejas Arena. The win was the program's 33rd straight against team's from the Big West Conference.

- Senior Nathan Mensah led the Aztecs with a season-best 18 points, his third double digit scoring game in the last seven. He posted season highs in going 7-of-11 from the floor and was successful on 4-of-6 shots from the free throw line. It was his 30th career double-digit scoring game and SDSU is 25-5 when he scores at least 10 points in a game. In addition, he tied for the team lead with six rebounds, added a steal and a block.
- With 14 points, senior Matt Bradley reached double-digit scoring for the third time in the last four games and 100th time in 124 college
  games. He tied for the team lead with six rebounds and added a steal and two assists, his last to Micah Parrish who hit the game winner with
  2.4 seconds to play.
- Senior Keshad Johnson finished with 10 points for the second game in a row and was in double figures for the third time in the last five
  contests. He added four rebounds, a steal, block and an assist. Johnson, who was 3-of-5 from the floor against UC Irvine, has shot 50.0
  percent or better in each of the team's last six games.
- Brian Dutcher is now in his sixth season as San Diego State's head coach and his 24th season on the Aztec sidelines. In his five-plus seasons
  as head coach, he has led the Aztecs to four conference titles, five Mountain West championship game appearances, a 124-42 overall record,
  and has been named the national coach of the year and twice the Mountain West Conference Coach of the Year.

#### CALIFORNIA DREAMIN' FOR SDSU...CALIFORNIA NIGHTMARE FOR IN-STATE OPPONENTS

- Since the start of the Coach Dutcher/Fisher era (1999-2000), the Aztecs are 129-34 (.791) against 24 of the other 25 current Division I schools in California (SDSU has not played Cal Baptist), and have a winning record against all but four of those 24 opponents.
- In the last 96 home games against those same 24 opponents, and also starting in 1999-2000, San Diego State is 85-11 (.885).
- In program history against the 24 schools, the Aztecs are 463-324 (.588) overall.
- San Diego State opened the 2022-23 season hosting an in-state foe in Cal State Fullerton and improved to 23-10 against the Titans in the

#### MEDIA RELATIONS

#### MEDIA RELATIONS OFFICE

Fowler Athletics Center 5302 55th Street, Suite 3014 San Diego, CA 92182 Office: 619.594.5547 Fax: 619.582.6541

#### **RICHARD STERN**

Assistant Athletic Director - Media Relations Coaching Staff Interviews E-Mail: rstern@sdsu.edu Office: 619.594.5548 Cell: 408.318.8111

#### **MICHAEL ABBOTT**

Assistant Media Relations Director Student-Athlete Interviews E-Mail: mjabbott@sdsu.edu Office: 619.594.5242 Cell: 949.241.9243

#### SERIES VS. OCCIDENTAL

			CIDENIAL		
			te leads 25-8		
Home	(Vieja	s Areno	)		23-4 (1-0)
Away	(Rush	Gym).			2-4 (0-0)
Neutr					
			am		
vs. Top	25 0	cciden	tal Team		0-0
			tal		
Date	SD	00	Location		Score
<u>J.21.27</u>			Los Angeles		22-24
<u>J.22.27</u>			Los Angeles		24-25
J.7.28			San Diego	L	22-29
<u>F.1.29</u>			*Los Angeles	L	15-54
<u>F.6.31</u>			*San Diego		28-25
<u>F.6.32</u>			*Los Angeles	W	39-35
<u>M.4.33</u>			*San Diego	L	20-33
<u>F.16.34</u>			*San Diego	W	33-22
<u>F.17.34</u>			*San Diego	W	27-23
M.1.35			*San Diego	L	28-37
<u>M.2.35</u>			*San Diego	W	45-35
F.28.36			*San Diego	W	48-31
F.29.36			*San Diego	W	40-36
F.26.37			*San Diego	W	48-42
<u>F.27.37</u>			*San Diego	W	43-40
M.4.38			*San Diego	W	54-44
<u>M.5.38</u>			*San Diego	W	42-29
F.24.39			*San Diego	W	37-35
F.25.39			*San Diego	L	43-44
F.2.40			San Diego	W	38-27
<u>F.3.40</u>			San Diego	W	54-28
<u>F.8.43</u>			Los Angeles	W	47-36
<u>J.20.45</u>			Los Angeles	L	40-42
<u>F.16.46</u>			San Diego	W	43-40
D.13.46			San Diego	W	45-41
D.13.47			San Diego	W	52-44
F.8.49			San Diego	W	61-48
J.31.50			San Diego	W	64-38
F.2.51			San Diego	W	75-56
J.4.52			San Diego	W	76-60
F.7.53			San Diego	W	88-72
D.12.53			San Diego	W	89-58
D.31.10			San Diego (VA) (d)	W	93-50
		-			

\* - conference game, d - day game, VA - Viejas Arena

#### AP APPEARANCES (since 2010-11)

California schools ranked by total number of appearances.

Rk.	Team	No.
1.	San Diego State	92
2.	UCLA	71
3.	Saint Mary's	44
4.	USC	35
5.	California	11

#### 30-WIN SEASONS IN CALIFORNIA (since 2010-11)

California schools that have compiled 30 win seasons since the start of the 2010-11 campaign.



all-time series. The Aztecs won at Stanford on Nov. 15, 74-62 to capture its first win against the Cardinal in five tries and most recently downed UC Irvine 72-69 on Nov. 29. SDSU has four games remaining on the schedule against in-state Division I opponents, including a game against Saint Mary's in Phoenix, Ariz., on Dec. 10.

#### **HOME COURT ADVANTAGE**

San Diego State has advanced to the NCAA tournament 10 of the last 12 seasons in which a national championship has been crowned, and has an NIT national semifinalist appearance during that span as well. One reason for the success is that Viejas Arena is a very tough place for opponents. Since the start of the 2009-10 campaign, and after two games this season, San Diego State has the seventh-highest winning percentage in the country, amassing a 186-24 home record, winning 88.6 percent of its home games during that span. With the 2022-23 season underway, here are a few of the categories to keep an eye on.

- In its last 215 home games, San Diego State has compiled a 190-25 mark, including a 95-11 record against non-conference competition at Viejas Arena.
- Since the start of the 2012-13 campaign, the Aztecs are 141-20 at home, including a 62-9 record in non-conference home contests during that stretch (59-7 against non-top 25 non-conference foes).
- The Aztecs are 60-9 in their last 69 non-conference home games.

#### **MORE HOME COOKING**

- In the last 41 home games, San Diego State is 37-4, with an average scoring margin of +16.0 points in those victories. Of the 37 home wins, 26 were decided in the Aztecs' favor by at least nine points.
- The Aztecs 11-game non-conference home court win streak, snapped on Dec. 18, 2020, by Brigham Young, is the seventh-longest in school
  history and longest since a 13-game win streak from Dec. 16, 2000 to Nov. 23, 2002.
- San Diego State is 36-4 in its last 40 home games dating back to Jan. 1, 2019.
- The Aztecs are 31-3 in their 34 Mountain West Conference home games since Jan. 24, 2018.
- San Diego State has never had an undefeated home season as a Division I program. The last time the Aztecs made it through the home
  portion of the schedule unscathed was 1966-67. That season, San Diego State went 16-0 at home en route to a 24-5 record. In the Division
  I era, SDSU has ended the home portion of its schedule with a single loss on seven occasions (1977-78, 2009-10, 2010-11, 2012-13,
  2013-14, 2014-15 and 2019-20).

#### STREAKS ON THE LINE FOR THE AZTECS ON FRIDAY

- When the Aztecs play at Occidental on Friday here are the streaks that are on the line for SDSU:
- 34-game win streak when shooting 50 percent or better.
- 22-game win streak in games in which it scores between 80-89 points.
- 11-game win streak when outrebounding its opponent.
- 10-game win streak against Occidental.
- 10-game win streak in home games.
- 3-game win streak in games played on Friday.
- 3-game win streak in games played in the month of December.

#### **SERIES HISTORY VS. OCCIDENTAL**

- Tonight's game against Occidental marks the 34th meeting between these programs, and the second since Dec. 31, 2010.
- The Aztecs lost the first four games in the series, which began on Jan. 21, 1927, the longest win streak for Occidental in the series.
- From that initial game until its matchup on Dec. 12, 1953, a total of 32 contests, the schools competed at the NAIA level.
- Following its initial four losses, San Diego State has avenged each loss with a win, while putting together two two-game win streaks, and
  a three, eight and the current 10-game win streaks.
- In the lone meeting as a Division I program, SDSU, then ranked No. 7, defeated the Tigers 93-50 on New Year's Eve in 2010.
- All-time series meetings against Occidental can be found in the column on the left.

#### SAN DIEGO STATE VS. THE SCIAC

- San Diego State is 105-49 (.682) vs. seven current members of the Southern California Intercollegiate Athletic Conference (SCIAC).
- San Diego State has a winning record against even of the eight current members of the SCIAC (exception: SDSU has not played Cal Lutheran).
- Of its 105 games against SCIAC teams, only three have come since San Diego State began competing at the Division I level in the 1970-71 season. On Dec. 21, 1971 SDSU defeated Chapman College 99-79, and on Dec. 31, 2009, and Dec. 30, 2011, the Aztecs beat Pomona Pitzer 89-54 and Redlands 94-43, respectively.

#### LAST TIME VS. OCCIDENTAL

No. 7/7 San Diego State 93, Occidental 50

Dec. 31, 2010 | Steve Fisher Court at Viejas Arena | San Diego, Calif. | Attn: 12,414

- SAN DIEGO (AP) Steve Fisher would have preferred a little tougher opponent as a final tuneup for Mountain West Conference play. Instead, the only team available to plug the final gap in San Diego State's schedule was Division III Occidental, which has no players taller
- than 6-foot-6 and started two sophomores and a freshman.

The result was predictable.

Chase Tapley scored a season-high 15 points while Kawhi Leonard had 14 points and 10 rebounds for seventh-ranked and undefeated San Diego State in a 93-50 laugher over the Tigers.

The Aztecs improved to 15-0 for the first time in school history. Their 15-game winning streak is the longest in school history and is second nationally to No. 1 Duke's 22-game run. San Diego State is one of seven undefeated teams left in Division I.

The net result, besides an incredibly easy win, was that everybody got to play double-digit minutes, including some subs who might not get

that much time the entire rest of the season.

- "It was well-documented we've had a difficult time filling the final schedule," Fisher said. "This was what we did. This was the last game we got on the schedule. This was good for camaraderie. This was good for eight through 12. This was good for our team.
  - "I think you've got to say, 'OK, here's what we've got, now how can we make it be good for us?' I think we did that."

The 43-point victory margin tied for 10th-largest in school history.

Garbage time came not long after halftime and the Aztecs used if well. They shot 21 of 24 (87.5 percent) in the second half. Overall, they outrebounded the Tigers 42-13.

James Rahon tied his season-high with 15 points for the Aztecs and Malcolm Thomas had 14 points and nine rebounds. Forward Billy White sat out after spraining his right ankle in practice on Wednesday. He was replaced by Brian Carlwell, who scored seven points.

Leonard, a sophomore forward, had his ninth double-double of the season and 26th of his career.

Deshun McCoy scored 18 points and Jack Hanley added 10 for Occidental (5-4).

"We didn't shock the world," Occidental coach Brian Newell said. "We weren't Chaminade, we weren't Hoosiers. They are very athletic, they're very skilled. They are a very good team."

If SDSU holds opponents under 50 points, fans get free curly fries from a fast-food restaurant with their ticket stubs.

Newell put Hanley and McCoy back in with 2:07 left and SDSU leading 91-45.

Hanley hit a 3-pointer with 1:15 left to make it 93-50, denying the fans.

"You have to look for little things," Newell said. "I didn't know that curly fries were at stake until they told me. That was a moral victory." SDSU cruised to a 42-24 halftime lead and continued to pour it on. The Aztecs used an 11-0 run to push their lead to more than 30 points. Rahon hit a 3-pointer and Leonard and Thomas both made two shots to run the lead to 68-33. One of Leonard's shots was a baseline reverse layup, and Thomas followed that with a slam dunk.

The Aztecs later had a 13-0 run, after the reserves had taken over.

"I've been in enough of these to know we are getting about their C-plus interest level game," Newell said. "And I'm glad. I'm happy with how we played. We took care of the ball and it was a good game for us to learn."

The Aziecs open Mountain West Conference play at TCU on Wednesday night. Fisher gave his players five days off after they had close victories over San Francisco and IUPUI on Dec. 21-22 in the Las Vegas Holiday Hoops Classic.

"It was great to finish 2010 15-0," Fisher said.

But, he added that the Aztecs need to guard better, rebound better and commit fewer turnovers.

"I think we're playing good basketball," Fisher said. "If we'd played 15 straight league games, we wouldn't be 15-0, the way we're playing. If we're going to go undefeated in the league, we're going to have to play better. And I don't know if anybody's going undefeated in the league, and probably no one will."

#### LAST TIME OUT

No. 24/24 San Diego State 72, UC Irvine 69

Nov. 29, 2022 | Steve Fisher Court at Viejas Arena | San Diego, Calif. | Attn: 12,414

SAN DIEGO (AP) - Micah Parrish hit a 3-pointer from the left corner with 2.4 seconds left to give host No. 24 San Diego State a come-from behind 72-69 win over UC Irvine on Tuesday night.

"I knew it was good," Parrish said of his winning shot. "As soon as it left my hand, I looked away. I looked back and I saw it was in." Nathan Mensah scored 18 points to lead the Aztecs (5-2), who came into the game looking to rebound after consecutive defeats to Arizona and Arkansas at the Maui Invitational last week.

"Players are just tired from the flight. It is a long trip," Mensah said of the journey back from Hawaii and having to face a tough Anteaters squad. "It was not just a hangover from Maui but also we played good competition in UC Irvine."

DJ Davis scored 28 points to lead the Anteaters (6-2), who had a three-game winning streak snapped.

"UC Irvine's guards are dynamic," San Diego State coach Brian Dutcher said. "You go out there to take away the three away, you can't give him (Davis) the three."

Davis was 4-for-6 on threes despite the attempt by the Aztecs defense to limit his perimeter shots.

"He shot so far away I couldn't believe it," Dutcher said of Davis. "So you are going to give him angles. You are guarding him 30 feet from the hoop and he is going to get by you."

It was a tight game throughout, especially in the second half when the lead see-sawed between the teams. San Diego State maintained a small advantage throughout the first half and led 32-30 at the break.

"The first game after Hawaii is always tough. I have been around long enough to know that. It's super tough when you schedule a team that is 6-1 and playing really good basketball," Dutcher said. "We made a lot of mistakes in the first half. Offensively too careless with the ball."

With five minutes to play in the first half, referee Larry Spaulding suffered an apparent leg injury and left the game, leaving just two officials to cover the floor for the remainder of the game. There was no update provided post-game on Spaulding's injury.

"We attacked hard and got to the foul line a lot. Maybe if we had a third official out there we would have shot 100 free throws," Dutcher said. "I feel bad for Mr. Spaulding. That was a tough injury so I am wishing him well."

Matt Bradley had 14 points for the Aztecs and had the crucial assist to Parrish for the game-winner.

"Matt is one of the best passers on the team. I know last year he led the team in assists and he doesn't get enough credit for that," Parrish said. "He is a brilliant passer when he doesn't have a shot."

San Diego State shot 6-for-21 for three-point shooting but hit several huge threes in the final minutes, which clinched the win.

"The most gratifying thing is to see that we got down four late and we didn't fold up," Dutcher said. "We got stops and we made big baskets. We struggled from three, but with the game on the line we made three in a row I think at the end."

#### **BIG PICTURE**

<u>UC Irvine</u>: Coming into the game, UC Irvine was ranked 15th nationally in bench points with a 35-point average. The Anteaters only had 16 against the Aztecs.

San Diego State: The win over UC Irvine was the 33rd consecutive victory by the Aztecs over a Big West opponent.

#### **DUTCHER KEEPS THE BALL ROLLING...AND ROLLING**

Brian Dutcher has on The Mesa in now his 24th season, 18 of them as the top man on San Diego State Hall of Fame Head Coach Steve Fisher's bench. In that time, he's experienced 509 victories, 14 Mountain West titles and helped the Aztecs to 15 postseason tournaments, including 10 NCAA appearances and a pair of Sweet 16 berths (2011, 2014).

- Since his ascension to the top job, prior to the 2017-18 season, he has captured four Mountain West crowns and guided his team to the championship game in the league tournament each of his five years.
- In his inaugural campaign, in 2017-18, he was the only first-year Division I head coach to guide his team to the NCAA Tournament.
- He is the only head coach in program history to win at least 21 games in each of his first five seasons.
- His 119 wins in his first five seasons are a program record for victories in a coach's first five campaigns.
- His 124 wins to date are the most of any head coach who started at his current institution at the start of the 2017-18 season.

#### **AZTEC COACHING STAFF**

HEAD COACH

#### **BRIAN DUTCHER**

- Sixth season as head coach (124-42 record)
- 24th year at San Diego State
- 1989 NCAA Champion
- 3 NCAA title game appearances
- 19 NCAA tournament appearances
- 14-time Mountain West champion
- 2020 USA Today National Coach of the Year
- 2020 & 2021 MW Coach of the Year (coaches & media)
- 2020 & 2021 NABC District 17 Coach of the Year
- 2020 USBWA District IX Coach of the Year

#### **ASSISTANT COACH**

#### **DAVE VELASQUEZ**

- 21st season at San Diego State / 10th as AC
- Started as a student manager in 2002-03, then head manager, walk-on, scholarship athlete, director of player development and now AC

#### **ASSISTANT COACH**

#### **CHRIS ACKER**

- 4th season with San Diego State
- 8th year as a Division I AC
- Was 92-9 in six years as HC at Citrus College in Los Angeles
- Won a state title w/Citrus College in 2008
- Played professionally both internationally and domestically

#### **ASSISTANT COACH**

#### JAYDEE LUSTER

- 2nd season with San Diego State
- 7th as a Division I AC

#### **ELITE LEADERS**

Through his first five seasons, head coach Brian Dutcher has led the Aztecs to 124 wins, the most by any SDSU coach in the 101 seasons of basketball on The Mesa.

Since the start of the 2017-18, two first time head coaches who were hired that year that have the most victories are:

1. Brian Dutcher, San Diego State (124) 2. Bob Richey, Furman (116)

#### STAY CONNECTED

- Athletics Website: goaztecs.com
- Twitter:@GoAztecs / @Aztec\_MBB
- Facebook: facebook.com/goaztecs / AztecMBB
- Instagram: @goaztecs / aztec\_mbb
- YouTube: youtube.com/goaztecscom

#### 2022-23 MW STANDINGS (through Nov. 30)

	Conference			0v		
	W	L	Pct.	W	L	Pct
New Mexico (rv/)	0	0	.000	7	0	1.000
UNLV (rv/rv)	0	0	.000	7	0	1.000
Utah State	0	0	.000	5	0	1.000
Nevada	0	0	.500	7	1	.875
Colorado State	0	0	.000	6	2	.750
San Jose State	0	0	.000	6	2	.750
San Diego St. (24/24)	0	0	.000	5	2	.714
Boise State	0	0	.000	5	2	.714
Air Force	0	0	.000	5	3	.625
Wyoming	0	0	.000	3	4	.249
Fresno State	0	0	.000	1	5	.167

#### 2022-23 MW PREDICTED ORDER OF FINISH

Place	Team	Points (1st place votes)
1.	San Diego State	216 (16)
2.	Wyoming	204 (4)
3.	Boise State	166
4.	Colorado State	156
5.	New Mexico	136
6.	UNLV	110
7.	Fresno State	101
8.	Utah State	96
9.	Nevada	73
10.	San Jose State	35
11.	Air Force	27

#### 2022-23 MW PRESEASON AWARDS

#### Preseason All-Conference Team

Matt Bradley, Sr., G, San Diego State Isaiah Stevens, Sr., G, Colorado State Jamal Mashburn Jr., Jr., G, New Mexico Graham Ike, Jr., F, Wyoming Hunter Maldonado, Sr., G, Wyoming

Preseason Player of the Year Graham Ike, Jr., F, Wyoming

<u>Preseason Newcomer of the Year</u> Darrion Trammell, Sr., G, San Diego State

Preseason Freshman of the Year Joseph Hunter, G, Fresno State

#### 2022-23 MW PLAYERS OF THE WEEK

Date	Player
Nov. 14	Darrion Trammell, Sr., G, San Diego State
	(Freshman) Darrion Williams, F, Nevada
Nov. 21	Ed Harkless, Sr., G, UNLV
	(Freshman) Darrion Williams, F, Nevada
Nov. 28	Maurice Udeze, Sr., F, New Mexico
	(Freshman) Corbin Green, F, Air Force

#### **TOP-25 FACTS**

- San Diego State opened the 2022-23 season ranked No. 19 in the Associated Press Top 25 Poll. It is the fourth time that SDSU has been
  included in the AP's preseason poll; all coming during the Dutcher/Fisher era, and is the second highest ranking for the program in the
  initial poll of a year.
- The previous three occasions when San Diego State was ranked in the preseason poll by the AP voters was prior to the 2010-11 season
  when the Aztecs were initially No. 25; prior to the 2012-13 campaign, when SDSU was No. 20; and the most recent appearance before this
  year, was 2014-15 when the Scarlet and Black was No. 16, the program's highest ranking in the preseason poll.
- How important is the preseason ranking or what does it portend? The three previous Aztec teams which were ranked in the preseason AP
  poll, finished a combined 84-23, including a 44-3 mark in Viejas Arena. Each squad made at least the round of 32 in the NCAA tournament
  with the 2010-11 team reaching the Sweet 16 and finishing the season with a 34-3 record.
- San Diego State's longest consecutive streak of weeks ranked in the AP Top-25 is 22 straight (Dec. 2, 2013 to Dec. 15, 2014).
- Entering this season, the Aztecs had appeared in the AP Poll for 88 weeks, and all have come since the start of the 2010-11 campaign.
- As of the Monday, Nov. 28 poll, San Diego State's 92 appearances since the start of the 2010-11 campaign, are the most of any school in California. (See box in the left column of the previous page)
- Prior to this season's ranking, the last time the Aztecs appeared in the AP poll was March 15, 2021, the final poll of the 2020-21 season, and the Aztecs were ranked No. 16.
- Since the start of the 2019-20 season San Diego State has appeared in the USA Today Coaches Poll 21 times, including this year's preseason ranking of No. 20 and last week's move into the No. 19 spot.

#### **PLAYER TIDBITS**

٠

#### Senior Guard Matt Bradley

2022-23: 11.6 points, 4.3 rebounds, 1.1 assists, 34.5 FG%, 25.0 3FG%, 84.2 FT% Career: 15.4 points, 4.6 rebounds, 2.0 assists, 43.1 FG%, 39.4 3FG%, 81.9 FT%

- 2022-23 Preseason All-Mountain West
- 2021-22 2nd-team NABC All District 17, MW Newcomer of the Year, 1st-team All-MW
- Is utilizing the extra year of eligibility offered by the NCAA due to the COVID-19 pandemic.
- The only active player in Division I, whose first collegiate season was in 2018-19, who has at least 1,912 points, 576 rebounds and has shot at least .400 from both the field and at least .394 from 3-point range.
- In his last 12 home games (11-1) is averaging 17.0 points on 73-of-159 (45.9 percent) shooting, including 25-of-54 (46.3 percent) from the bonus distance & 33-of-41 (80.5 percent from the line) and is grabbing 5.3 board, dishing out 2.7 assist and snatching 1.0 steals per game.
- In 2021-22, was one of nine players in the nation and the second Aztec since the start of the 1996-97 season, to shoot at least 43.8 percent
  from the field (minimum 425 shots attempts), 40.1 percent from the bonus distance (minimum 142 shot attempts).
- One of three Aztecs to start all 32 games and played at least 30 minutes in 23 contests last year.
- Became the 37th Aztec to score at least 30 points in a game when he totaled 30 at Wyoming (2/28/22).
- Led the team in scoring 18 times (14-4), in assists 13 times (8-5) & rebounds nine times (7-2) in 2021-22.
- One of six players in the nation to average 16.9 points and 5.4 rebounds, while shooting 43.8 percent from the floor, 40.1 percent from the bonus distance, 77.9 percent from the line last season.
- Established career-highs in nearly every statistical category.
- One of two players in the nation, who in a minimum of 15 home games, averaged 18.2 points while shooting at least 48.2 percent from the floor (with a minimum of 195 shot attempts) and 46.4 percent (on a minimum of 69 3-point attempts)... and is the only Division I player returning in 2022-23 with those stats.
- Won 23 games in 2021-22, matching the win total from his last two years at Cal combined (19-20 & 20-21).
- In 2020-21, was one of just five players in Division I to average 18.0 points per game, while shooting at least .455 from the field, .364 from the bonus distance, a minimum of .821 from the line, and grab 4.6 rebounds per game.

#### Senior Forward Nathan Mensah

2022-23: 8.1 points, 6.3 rebounds, 1.4 blocks, 66.7 FG%, 68.4 FT%

Career: 6.9 points, 6.2 rebounds, 1.6 blocks, 54.7 FG%, 14.3 3FG%, 61.7 FT%

- 2021-22 Mountain West Defensive Player of the Year, Mountain West All-Defensive Team, Third-Team All-MW Is utilizing the extra year of eligibility offered by the NCAA due to the COVID-19 pandemic.
- Is an 200 points and 18 blocks from becoming the second player in program history to achieve 800 points, 700 rebounds and 200 blocked shots (also: Leonard Allen 1982-85).
- One of two active Division I players who have amassed at least 789 points, 711 rebounds, 182 blocks and hit a 3-pointer & the only one
  playing for the school where he started his college career.
- Rainks No. 3 on the program's list for career blocked shots (182) and has averaged 1.6 blocks per game in his 114 career games. At that
  pace, he can pass Leonard Allen (1982-85), who is No. 2 with 214 blocks, in 20 games. The program leader in career blocked shots is
  Skylar Spencer who swatted 303 shots in his Aztec career (2013-16).
- Last season, was one of five players nationally who are 6-10 or taller to block at least 71 shots and make at least one 3-pointer.
- Among seven double-digit scoring games in 2021-22, he established a career-high vs. UC San Diego (12/22) with 19 points.
- Six of his 16 career double-digit rebounding games came in 2021-22 led by a pair of 13 rebound efforts: vs. Saint Mary's (12/17) and vs. San Jose State (2/25).
- Equaled a career-high with seven offensive boards vs. Boise State (3/12/22) in the championship game of the Mountain West tournament.
  - Has recorded a block in 32 of his last 34 appearances & had at least two blocks in 23 contests (SDSU was 17-6 in those games).
  - In games in which he had a minimum of three blocks, the Aztecs are 11-3 since the start of the 2021-22 season (34 games).
- Defensive stopper on the back line who can erase mistakes by perimeter defenders.
- He became the first Aztec player in at least 25 seasons to produce a game with at least 18 points, 13 rebounds and six blocked shots (vs. Saint Mary's on 12/22/20). He was one of just two players to do it in Division I basketball that season (also: Charles Bassey, Western Kentucky).

#### Junior Guard Lamont Butler

<u>2022-23:</u> 8.7 points, 1.9 rebounds, 3.4 assists, 43.6 FG%, 27.8 3FG%, 72.7 FT% <u>Career:</u> 6.1 points, 1.9 rebounds, 2.0 assists, 1.3 steals, 40.0 FG%, 31.1 3FG%, 71.8 FT%

2021-22 - Mountain West All-Defensive Team, Paycom Wooden Legacy All-Tournament Team

<ul> <li>A physical guard who can score from all three levels and is an elite defender.</li> <li>The team is 47-15 in games in which he has played, and is 25-9 in his starts, where he is averaging 6.1 points, 1.9 rebounds &amp; 2.0</li> </ul>	SDSU AS A	NATIO	NALLY-R/	ANKED	TEAM		
assists.	Date*	AP	Pts.	(0	Rcrd.	١	Wks.
<ul> <li>His 10 assists in the first two games of 2022-23 equals the best two game total in his collegiate career.</li> </ul>	2010-11 season - 1	9 weeks	Highest Rar	nk: 4   Fin	al Rank: 6		
<ul> <li>Has begun 2022-23 with a career-best 1.22:1 assist-to-turnover &amp; 0.85 steals-to-turnover ratios.</li> </ul>	Oct. 28, 2010	25	158		0-0	PS	1
• Since the start of the Dutcher/Fisher era (1999-00) he is just the second Aztec to have four steals and a 6:1 assist-to-turnover ratio in a	Nov. 15, 2010	25	162		1-0		2
game (also Deandre Moore vs. Wyoming on March 1, 2001). He did it in the season opener vs. Cal State Fullerton (11/7).	Nov. 22, 2010	18	567	22	4-0		3
<ul> <li>Dished out six assists without a turnover at Stanford (11/15).</li> </ul>	Nov. 29, 2010	17	594	19	6-0		4
• Was the only Aztec true freshman (2020-21) to start back-to-back games since Nathan Mensah on March 15 & 16, 2019 and is just the	Dec. 6, 2010	14	759	15	8-0		5
third freshman in the last five seasons to start a game for SDSU (Matt Mitchell & Nathan Mensah).	Dec. 13, 2010	11	914	10	10-0		6
• A starter in 34 of his last 36 appearances.	Dec. 20, 2010	7	1,134	7	12-0		7
• Averaged 7.3 points, 2.1 rebounds and 2.1 assists in 25.4 minutes per outing in 2021-22.	Dec. 27, 2010 Jan. 3, 2011	7 6	1,157 1,198	76	14-0 15-0		8 9
<ul> <li>Led the team and was second in the Mountain West in steals (46) in his sophomore campaign.</li> <li>Recorded multiple steals in 15 contests last season with the Aztecs, going 13-2 in those games, and when he had a minimum of three</li> </ul>	Jan. 10, 2011	6	1,170	6	17-0		10
steals San Diego State was 6-0.	Jan. 17, 2011	6	1,294	6	19-0		11
<ul> <li>Scored a career-best 16 points (6-of-6 FG &amp; 3-of-3 3FG) vs. Georgetown in the semifinal of the Paycom Wooden Legacy (the first SDSU</li> </ul>	Jan. 24, 2011	4	1,386	4	20-0		12
player in 26 seasons to post a perfect night shooting from the field with at least six field goal attempts and at least three 3-point field	Jan. 31, 2011	7	1,218	7	21-1		13
goal attempts).	Feb. 7, 2011	6	1,259	6	23-1		14
<ul> <li>In 2021-22, shot 50.0 percent or better in nine games (6-3) and 40.0 percent or better in 13 games (9-4).</li> </ul>	Feb. 14, 2011	6	1,256	6	25-1		15
	Feb. 21, 2011	6	1,327	4	27-1		16
Senior Guard Darrion Trammell	Feb. 28, 2011	9	1,151	9	27-2		17
<u>2022-23:</u> 13.1 points, 2.1 rebs, 3.4 assists, 2.1 steals, 38.6 FG%, 34.5 3FG%, 82.4 FT% <u>Career:</u> 18.1 points, 5.0 assists, 3.6 rebounds, 2.3 steals, 40.5 FG%, 34.5 3FG%, 83.9 FT%	Mar. 7, 2011	7	1,197	6	29-2	-	18
2022-23 - Preseason Mountain West Newcomer of the Year, MW Player of the Week (Nov. 14)	Mar. 14, 2011	6	1,322	5	32-2	F	19
2021-22 - 1st-team NABC All District 6, 1st-team All-WAC, WAC All-Defensive Team, WAC All-Tournament Team	2011 12	0	l Uinhaat Dau	J., 19   E	nal Dankı	იი	
<ul> <li>Can play both point and shooting guard &amp; score from all three levels.</li> </ul>	2011-12 season - 1 Dec. 26, 2011	2 weeks   25	119 119	ik: i ə   ri 	11-2		1
• In his last nine games, is avg. 18.0 points on 42-of-99 shooting (42.4 percent), incl. 14-of-38 from distance (36.8 percent) and 53-of-63	Jan. 2, 2012	24	196	25	12-2		2
from the line (84.1 percent), while grabbing 2.8 boards, and dishing out 3.0 assists.	Jan. 9, 2012	22	313	22	13-2		3
<ul> <li>For his career, he has a 1.68:1 assist-to-turnover ratio on 304 dimes in 61 career games.</li> <li>Became the fourth active player in the nation to score at least 1,000 points, while shooting at least 40.0 percent from the floor, and dish</li> </ul>	Jan. 16, 2012	16	621	16	15-2		4
out 300 assists since the start of the 2020-21 season.	Jan. 23, 2012	13	832	12	17-2		5
<ul> <li>In two games in week one, averaged 19.5 pts, 2.5 rebs, 2.5 assists, 2.0 steals vs. Cal State Fullerton &amp; Brigham Young &amp; earned <u>MW</u></li> </ul>	Jan. 30, 2012	17	566	17	18-3		6
Player of the Week.	Feb. 6, 2012	13	728	14	20-3		7
• One of four players in Division I who totaled at least 539 points, dished out at least 157 assists and had a 1.73:1 assist-to-turnover ratio	Feb. 13, 2012	13	688	15	20-4		8
and if you add his 5-10 height to the mix, he is the only player to accomplish those statistics in 2021-22.	Feb. 20, 2012	24	176	25	20-6		9
• Left Seattle U ranked No. 2 in free throw percentage (.840), No. 2 in steals average (2.3/g), No. 3 in assists average (5.1), No. 9 in steals	Feb. 27, 2012	21	304	23	22-6		10
<ul> <li>(123) and No. 10 in scoring average (18.7 ppg) on its career lists.</li> <li>A starter in all 31 games in which he appeared last season.</li> </ul>	Mar. 5, 2012	18 22	441 223	21 23	24-6 26-7	F	11 12
<ul> <li>Ranked as the 5th most productive pick and roll scorer in the nation (6.9 ppg) according to Synergy Sports.</li> </ul>	Mar. 12, 2012	11	223	23	20-7	r	12
<ul> <li>In the 21 games in 2021-22 in which he made a minimum of four field goals, his team was 15-6, and in the 16 games in which he shot at</li> </ul>	2012-13 season - 1	2 wooks	Hinhost Ran	uk: 15			
least 40.0 percent from the floor, the Redhawks were 11-5.	Oct. 26, 2012	20	463	20	0-0	PS	13
<ul> <li>Reached double figure scoring in 28-of-31 games averaging 17.3 ppg (No. 5 in the WAC) in his final season at Seattle U.</li> </ul>	Nov. 12, 2012	25	128	23	0-1		14
<ul> <li>Led the WAC in steals (78), assists (155) and assists per game.</li> </ul>	Nov. 19, 2012	25	98	25	2-1		15
<ul> <li>In the 19 games in which he attempted at least five 3-pointers, Seattle U went 12-7.</li> </ul>	Nov. 26, 2012	23	182	21	4-1		16
<ul> <li>In 20 games in 2021-22, recorded at least five assists and the Redhawks compiled a 16-4 record in those contests.</li> <li>Seattle U went 11-5 in games in which he knocked down multiple 3-pointers, including, on two occasions, a season-best four treys.</li> </ul>	Dec. 3, 2012	17	410	15	5-1		17
<ul> <li>At Stanford, he failed to sink a bucket for the first time in his major college career (57 games), but was 6-of-7 from the line and had six</li> </ul>	Dec. 10, 2012	18	491	15	7-1		18
assists with just one turnover.	Dec. 17, 2012	18	493	15	8-1		19
	Dec. 24, 2012	17	557	16	11-1		20
Senior Forward Keshad Johnson	Dec. 31, 2012	19	437	17	11-2		21
<u>2022-23:</u> 7.6 points, 4.0 rebounds, 0.9 assists, 55.6 FG%, 22.2 3FG%, 55.0 FT%	Jan. 7, 2013 Jan. 14, 2013	16 15	591 704	15 14	12-2 14-2		22 23
<u>Career:</u> 5.1 points, 3.6 rebounds, 0.7 assists, 50.7 FG%, 23.5 3FG%, 57.7 FT%	Jan. 28, 2013	22	302	20	16-4		1
<ul> <li>2021-22 - Mountain West Player of the Week (Jan. 3)</li> <li>The prototypical Aztec wing with strength, speed and the ability to play above and finish at the rim.</li> </ul>	5411. 20, 2010	~~~	002	20	10 1		
<ul> <li>In his career, when he grabs at least 4 rebounds in a game the Aztecs are 29-7, and he averages 7.4 points, 6.1 rebounds and 1.2 assists</li> </ul>	2013-14 season - 1	6 weeks	Highest Rar	ık: 5   Fin	al Rank: 1	3	
in those games.	Dec. 2, 2013	24	150		5-1		1
<ul> <li>Shot over 50.0 percent from the floor in 12 of the final 13 games of the 2021-22 season and 17 of his last 20 overall where he is 59-of-98</li> </ul>	Dec. 9, 2013	25	159	24	7-1		2
(60.2 percent) from the floor and SDSU is 15-5.	Dec. 16, 2013	24	176	23	7-1		3
In eight c	Dec. 23, 2013	20	378	20	9-1		4
Has a 65-16 record in his college career.	Dec. 30, 2013	21	371	19	10-1		5
<ul> <li>In the 25 career games in which he has grabbed multiple offensive boards, SDSU is 18-7.</li> <li>A starter in all 28 sources the start of 2021 23 afree coming off the board is the first 42 of his sources.</li> </ul>	Jan. 6, 2014	13	823	15	12-1		6
<ul> <li>A starter in all 38 games since the start of 2021-22 after coming off the bench in the first 42 of his career.</li> <li>Averaged 7.2 points, 4.5 rebounds &amp; 1.0 assists in 23.8 minutes per game last year.</li> </ul>	Jan. 13, 2014 Jan, 20, 2014	10 7	1,020 1,211	11 7	14-1 16-1		7 8
<ul> <li>Shot a career-best 88-of-159 (55.3 percent) from the field, including 6-of-33 (18.2 percent) from beyond the arc, but was 5-of-11 (54.6</li> </ul>	Jan. 27, 2014	5	1,211	5	18-1		9
percent) in the final 10 games of the 2021-22 season.	Feb. 3, 2014	5	1,370	5	19-1		10
<ul> <li>In his junior campaign, established career-best in nearly every statistical category, including field goal percentage.</li> </ul>	Feb. 10, 2014	5	1,373	5	21-1		11
Reached double figure scoring 10 times last season after achieving the mark twice in his first two seasons.	Feb. 17, 2014	6	1,232	7	22-2		12
• Recorded his first double double (10 points & 11 rebounds) vs. UNLV (1/1/22) and collected his first MW Player of the Week honor.	Feb. 24, 2014	13	886	13	23-3		13
<ul> <li>Second double double (14 points, 10 rebounds) came against New Mexico (1/31/22).</li> </ul>	Mar. 3, 2014	10	995	10	25-3		14
Junior Guard Micah Parrish	Mar. 10, 2014	8	1,143	7	27-3	_	15
2022-23: 8.1 points, 2.7 rebounds, 0.9 assists, 1.0 steals, 43.6 FG%, 40.0 3FG%, 81.3 FT%	Mar. 17, 2014	13	890	11	29-4	F	16
<u>Career:</u> 10.2 points, 5.5 rebounds, 1.6 steals, 1.2 assists, 48.0 FG%, 35.8 3FG%, 76.6 FT%	* indiana har 1	all nc	some - l.	a E £!	ank:		
2021-22 - Horizon League All-Defensive Team	* - indicates date of p Continued in the colu			y. r - TINAl I	инкіпд.		

2021-22 - Horizon League All-Defensive Team
A wing who can score from all three levels, plays Aztec-level defense and is an accomplished rebounder.

Continued in the column on the next page.

SDSU AS A	NATIO	VALLY	RANKED	TEAM	(contin	ued)
Date*	AP	Pts.	CO	Rcrd.	V	Vks.
2014-15 season -	7 weeks   I	lighest Ra	nk: 13			
Oct. 31, 2014	16	560	17	0-0	PS	17
Nov. 17, 2014	16	564	16	1-0		18
Nov. 24, 2014	15	736	15	3-0		19
Dec. 1, 2014	13	784	14	5-1		20
Dec. 8, 2014	18	390	16	6-2		21
Dec. 15, 2014	19	424	17	7-2		22
Feb. 23, 2015	24	117	22	22-6		1
2019-20 season -	15 weeks	Hiahest R	ank: 4   Fin	al Rank: 6	j.	
Dec. 9, 2019	25	197	24	10-0		1
Dec. 16, 2019	20	431	20	10-0		2
Dec. 23, 2019	15	763	14	12-0		3
Dec. 30, 2019	13	780	12	13-0		4
Jan. 6, 2020	7	1,130	7	15-0		5
Jan. 13, 2020	7	1,266	6	17-0		6
Jan. 20, 2020	4	1,422	4	19-0		7
Jan. 27, 2020	4	1,408	4	21-0		8
Feb. 3, 2020	4	1,447	4	23-0		9
Feb. 10, 2020	4	1,422	4	24-0		10
Feb. 17, 2020	4	1,404	4	26-0		11
Feb. 24, 2020	5	1,287	5	26-1		12
March 2, 2020	5	1,375	5	28-1		13
March 9, 2020	6	1,261	6	30-2		14
March 18, 2020	6	1,279	6	30-2	F	15
2020-21 season -	7 weeks	liahest Ra	nk: 16			
Dec. 7, 2020	24	123		4-0		1
Dec. 14, 2020	18	455	20	5-0		2
Dec. 28, 2020			23	6-1		1
Feb. 15, 2021	25	75		15-4		1
Feb. 22, 2021	22	222	25	17-4		2
March 1, 2021	19	406	21	19-4		3
March 8, 2021	19	462	19	20-4		4
March 15, 2021	16	521	18	23-4	F	5
2022-23 season -	4 weeks	linhest Ra	nk: 17			
Oct. 17, 2022	19	394	20	0-0	PS	1
Nov. 14, 2022	17	524	19	2-0	.5	2
Nov. 21, 2022	17	601	19	4-0		3
Nov. 28, 2022	24	189	24	4-2		4
101. 20, 2022	47	107	27	7-2		т

\* - indicates date of poll. PS - preseason ranking. F - final ranking.

- In his last 13 gms., is averaging 12.9 pts on .463 shooting (47-of-102), including 27-of-67 (40.3 percent) beyond the arc & 36-of-43 (83.7 percent) from the line, 3.6 rebs and 1.1 assists in 28.5 minutes per outing.
- A starter in his last 57 appearances at Oakland.
- A starter in each of his 30 appearances last season.
- In 2021-22, reached double figure scoring in 19 games, including three times reaching a career high 20 points at Northern Kentucky. (2/4), Cleveland State (2/26) and at Wright State (3/3).
- Recorded two double doubles 10 points and 12 rebounds at West Virginia (11/9) and 15 points and 11 rebounds at Bowling Green (12/7) last season.
- Shot at least 40.0 percent in 17 contests and 50.0 percent or better in 12 games as a sophomore.
- Would have been the fourth player in the MW in 2021-22 to have scored 363 points, dished out 43 assists, and totaled 51 steals, Add in his 179 rebounds and he is one of two and the only one who will compete in the Mountain West in 2022-23.

#### Senior Forward Jaedon LeDee

2022-23: 9.3 points. 3.7 rebounds. 1.1 assists. 0.7 steals. 44.2FG%. 70.4 FT% Career: 4.2 points, 2.9 rebounds, 0.3 steals, 0.3 assists, 48.3 FG%, 71.6 FT% Sat out the 2021-22 season due to NCAA transfer rules.

- Reached double figure scoring in three consecutive games (Cal State Fullerton to Stanford) for the first time in his career.
- In 33 games in which he grabs at least 4 rebounds, he averages 7.0 points on 71-of-131 shooting (.542) and 5.3 rebounds and is 4-0 in • the last four games.
- For his career, averages 14.5 points (48.7 FG percentage), 9.9 rebounds, 1.1 steals, 0.9 blocks and 0.8 assists per 40 minutes played.
- Three of his 11 career double digit scoring games have come in his first three as an Aztec, incl. a career-high 23 vs. Brigham Young.
- In his last year of competition, 2020-21, played in 23 of the team's 26 games, including his first start for TCU vs. Providence (12/9/20). Set career-highs in points, points per game, assists, rebounds, minutes, field goals, field goal attempts and field goal percentage in 2020-•
- 21, his last season at TCU.
- Totaled five double figure scoring contests in 53 games at TCU & three in 26 games at Ohio State. Has two in his two SDSU contests.
- As a junior, ranked No. 5 on the Horned Frogs in points per game (5.8) despite playing fewer minutes than any of the top-9 regular players.
- Twice, at Iowa (2/9/21) & at Vest Virginia (3/4/21) equaled a career-best with 8 rebounds, among 10 games of 5+ rebounds.
- His 3.9 rebounds per game ranked No. 3 on the team & his 40 offensive boards were the second most among the Horned Frogs in 2020-21.

#### Senior Forward Aguek Arop

2022-23: 4.4 points, 2.6 rebounds, 0.9 steals, 0.9 assists, 73.7 FG%, 0.0 3FG%, 37.5 FT%

- Career: 3.5 points, 2.7 rebounds, 0.7 assists, 0.7 steals, 48.6 FG%, 17.8 3FG%, 51.5 FT%
- Is utilizing the extra year of eligibility offered by the NCAA due to the COVID-19 pandemic.
- Generally does not practice, to limit wear and tear on his body.
- When he grabs at least one offensive rebound, the Aztecs are 52-19, and when he has two or more offensive boards, SDSU has a 28-8 record.
- For his career per 40 minutes played, averages 10.1 points, 7.7 rebounds, 2.0 steals, 2.0 assists and 1.0 blocks.
- In 59-of-105 career games, his defensive boards are fewer than or equal to his offensive rebounds.
- When he totals more offensive than defensive boards in a game (31 times), SDSU is 25-6 and in games where his offensive rebounds are areater than or eaual his defensive numbers (58 times) SDSU is 46-12.
- Grabbed 95 offensive rebounds in 869 minutes in the last three seasons, an average of 4.4 offensive boards per 40 minutes played.
- In the last three years had pulled down more offensive boards (95) than defensive (83).
- Does all the little things that don't end up in the box score but are needed to win games.
- Pound-for-pound the strongest player on the team who can play from the three to the five. •
- 6-7 tall with a 7-1 wingspan.

#### Senior Guard Adam Seiko

2022-23: 5.4 points, 2.0 rebounds, 0.7 assists, 61.1 FG%, 46.2 3FG%, 90.9 FT%

Career: 3.7 points, 1.5 rebounds, 0.8 assists, 0.4 steals, 40.9 FG%, 38.0 3FG%, 76.3 FT%

- Utilizing the extra year of eligibility offered by the NCAA due to the COVID-19 pandemic.
- His calling card is "3 and D"... 3-pointers and defense.
- 105-of-140 career buckets (75.0 percent) have been from distance and 276-of-342 shots (80.7) percent) have come from beyond the 3-point line.
- Competed for the Ugandan National Team in AfroBasket 2021 & in 5 games, averaged 13.0 points (.488 FG%, .469 3FG% & 1.000 FT%), 3.4 rebounds, 2.5 assists & 1.2 steals.
- Made 10 consecutive 3-pointers over the course of three games (from Cal State Fullerton (12/22/21) to UC San Diego (12/28/21). In available information, was the only player to reach double-digit consecutive made 3-pointers in 2021-22 and the first to do it since Kyle Guy (Virginia) made 11 in a row in the 2018-19 season.
- Has 27 career games with multiple 3-pointers & the Aztecs are 23-4 in those games and have won 16 of the last 17.
- His 4-of-4 shooting from beyond the arc vs. Saint Mary's (12/17/22) marked the ninth time in the Dutcher/Fisher era that an SDSU player has been perfect from three-point range, minimum four attempts, in a game.
- San Diego State is 51-13 (.797) in games in which Seiko has at least one 3-pointer and is 45-9 (.833) when he shoots at least 50.0 percent from the field.
- One of four Aztecs, since 1999-00, to record multiple seasons of shooting at least 41.0 percent from both the field and beyond the 3-point line with a minimum of 25 3-point attempts (also: Al Faux, John Sharper & Jordan Schakel).
- Is the 21st Aztec to reach the 100 career 3-point milestone and is No. 8 on the career 3-point percentage list (minimum 100 makes).

#### SAN DIEGO STATE FINISHES IN FOURTH PLACE IN THE MAUI INVITATIONAL

In 2022 San Diego State participated in the Maui Invitational for the fourth time.

- With its 78-74 defeat versus Arkansas on Wednesday, the Aztecs went 1-2 in the 2022 edition of the Maui Invitational, have a 6-6 overall record, and in its four trips to Maui have second, third, fourth and sixth place finishes.
- In 2003, the team went 2-1, defeated Ohio State 83-61 in the guarterfinal, then lost to Dayton 76-71 before winning the tournament's third-place game 75-67 over host Chaminade.
- The 2014 edition also saw No. 15 SDSU post a 2-1 record. The team opened with a double-overtime victory against Brigham Young, 92-87,

and followed that up with a 74-57 win against Pittsburgh. In the championship game, the No. 3 Arizona Wildcats got the better of the Scarlet and Black 61-59.

- The last time the Aztecs competed in the Maui Invitational prior to 2022 was in 2018, opening against No. 1 Duke, which resulted in a 90-64 loss. The team bounced back against Xavier with a 79-74 victory, but Iowa State handed SDSU another lopsided loss, 87-57.
- Three current Aztecs Aguek Arop, Nathan Mensah and Adam Seiko, were on the squad which competed in 2018 and are the largest number
  of players who are on the same team to have competed twice in the Maui Invitational.

#### **ROAD (AND NEUTRAL) WARRIORS**

With San Diego State playing its second, third and fourth of 14 regular season road/neutral contest at the Maui Jim Maui Invitational here are some road and neutral site facts about SDSU:

• Since the start of the 2009-10 season, San Diego State's 94-57 (.623) record in road games is the seventh best in the nation.

• Since the start of the 2009-10 season, San Diego State's 150-87 (.633) record in road/neutral games is the ninth best in the nation.

• Since the start of the 2009-10 season, San Diego State's 72-43 (.626) in road games against the Mountain West, which leads the conference

#### **AZTECS NO. 24 IN THE ASSOCIATED PRESS & COACHES POLLS**

Despite falling to a pair of teams ranked in the top-15, No. 9 Arkansas and No. 14 Arizona, at the 2022 Maui Invitational, the San Diego State men's basketball team remained in the Associated Press Top 25 and USA Today Coaches Polls, slotting in at No. 24 in each organization's rankings. SDSU totaled 189 points in the AP poll and 126 in the Coaches poll and continues to be the only Mountain West program to be ranked in either.

- This marks the 92nd week San Diego State has been ranked in the AP Top 25 since the start of the 2010-11 season, the most of any
  program in the state of California in that time frame.
- San Diego State is ranked No. 24 for the seventh time in school history. SDSU has appeared in every position in the poll between No. 4 and No. 25, except for No. 12.
- Today's poll ranking, released on Nov. 28, marks the fourth time SDSU has appeared in the AP Top 25 on this date.
- Nov. 28, 2010 No. 18
- Nov. 28, 2012 No. 23
- Nov. 28, 2014 No. 15

#### TRAMMELL EARNS MOUNTAIN WEST PLAYER OF THE WEEK

Darrion Trammell, a senior guard, is the Mountain West men's basketball Player of the Week, for the week ending Sunday, Nov. 13. The announcement was made Monday morning at the league office in Colorado Springs, Colo.

- The Marin City, Calif., native, shot 60.0 percent from the floor (12-of-20), 70.0 percent from distance (7-of-10), and sank 80.0 percent of
  his free throws (8-of-10) in wins over Cal State Fullerton and Brigham Young, a pair of 2022 NCAA tournament teams.
- Trammell opened the 2022-23 season, his first as an Aztec, with 18 points against Cal State Fullerton. Trammell was 6-of-7 from the field, including 4-of-5 five from beyond the arc, and knocked down both his free throw attempts. He added three steals, two rebounds, and an assist in 24 minutes of action.
- Trammell hit his first two shots against CSF, a 3-pointer, 13 seconds in to stake the Aztecs to a 3-0 lead, and just before the first media timeout, a jumper to extend the advantage to five points, 9-4. His next shot was off the mark, but for the rest of the contest he did not miss in SDSU's 80-57 win over the Titans.
- Against Brigham Young, Trammell totaled 21 points, hitting 6-of-13 shot attempts from the floor (46.2 percent), 3-of-5 from the bonus distance (60.0 percent), and 6-of-8 from the line (75.0 percent), with four assists, three rebounds and a steal in a team-high 35 minutes on the floor.
- Trailing 60-58 with 8:23 to play, Trammell hit a jumper in the paint and was fouled. He sank the free throw to give SDSU its first lead, 61-60, since a 20-18 advantage with 11:55 to play in the first half.
- The Cougars jumped back in front 67-61, but Trammell hit a three and followed that with a free throw to bring SDSU back to within a bucket. He dished out assists on the team's next two possessions and with 3:48 left, helped put the Aztecs up 71-68.
- With 2:03 to go in the contest and the score 73-70 in San Diego State's favor, Trammell nailed a baseline three as the shot clock expired to extend the Aztecs' cushion to six points. Down the stretch he sank each of his four free throw attempts to secure the 82-75 victory over the program's longtime rival.
- This is the first Mountain West men's basketball Player of the Week award in Trammell's career and the first for an Aztec this season.

#### **SDSU INKS TWO IN EARLY SIGNING PERIOD**

San Diego State's men's basketball program bolstered its roster on Thursday signing guard B.J. Davis and forward Miles Heide to National Letters of Intent. The pair will compete for the Scarlet and Black beginning in the 2023-24 school year.

Davis, a 6-1, 170-pound point guard, will graduate in May from Modesto (Calif.) Christian High School. He is a three-star prospect who is ranked as the No. 137 recruit in the country, including a No. 22 national ranking at his position, and a No. 20 ranking overall within the state of California according to 247Sports.com.

Davis is a lanky ball handler whose athletic ability and crafty playing style make him explosive on both ends of the court. He possesses an impressive offensive skill set; able to create shots for both him and his teammates, as well as knocking down spot-up opportunities at an efficient rate. Defensively, Davis has proven to have great hands, finding ways to get into passing lanes and poke balls free consistently. He is an exciting and explosive addition for the Aztecs, who already have a strong backcourt coming back next year.

Davis, a team captain, led Modesto Christian as the primary ball handler in the 2021-22 campaign, averaging 17.0 points, 6.5 rebounds, 4.5 assists, and 2.6 steals per game, according to Maxpreps. He was very efficient offensively, completing the season shooting 52.4 percent from the field, 41.7 percent from the bonus distance, 88.6 percent from the line, and a 2.18:1 assist-to-turnover ratio.

He led Modesto Christian to a second-place finish at the 2022 CIF State Finals Open Division and an overall record of 30-6. Highlighting the playoff run was a 28-point performance in routing touted San Jose's Archbishop Mitty, 77-55, to reach the tournament's semifinals and was named to the All-Northern California basketball team in his junior year as well as the first-team All-Tri City Athletic League.

Davis chose the Aztecs over offers from 15 other schools including Washington and Ole Miss as well as Mountain West programs Wyoming, Boise State, and Fresno State.

Heide is a 6-9, 225-pound forward who is set to graduate from Mount Si High School in Snoqualmie, Washington, at the conclusion of the school year. He is a three-star recruit who ranks No. 274 player in the nation according to PrepHoops, the No. 30 rated center in the country, and the No. 3 recruit out of the state of Washington, according to 247 Sports.

Heide is a lean big man who is a skilled interior player. His athleticism allows him to swallow up rebounds on both ends of the court, and

#### BEST OF THE BEST...OF THE BEST

Below is a look at the best records since the start of the 2009-10 campaign. (through the games of Nov. 30)

65 .860	W	Rk. Team	Rk.
00 .000	399	1. Gonzaga	1.
85 .823	394	2. Kansas	2.
96 .797	376	3. Duke	3.
103 .782	370	4. Kentucky	4.
106 .761	338	5. Wichita State	5.
107 .757	334	6. Saint Mary's	6.
111 .756	344	7. Villanova	7.
111 .752	337	8. San Diego State	8.
113 .751	341	9. Arizona	9.
109 .749	325	10. Belmont	10.
96            103            106            107            111            111            113	376 370 338 334 344 <b>337</b> 341	3. Duke         4. Kentucky         5. Wichita State         6. Saint Mary's         7. Villanova         8. San Diego State         9. Arizona	3. 4. 5. 6. 7. <b>8.</b> 9.

#### **BEST HOME RECORDS**

Below is a look at the best home records in the nation since the start of the 2009-10 campaign. (through the games of Nov. 30)

Rk.	Team	W	L	Pct.
1.	Kansas	211	12	.946
2.	Gonzaga	194	13	.937
3.	Kentucky	211	17	.925
4.	Belmont	161	15	.915
5.	Duke	198	21	.904
6.	South Dakota State	160	18	.899
_7.	San Diego State	187	24	.886
8.	Stephen F. Austin	176	24	.880
9.	Arizona	195	27	.878
10.	Murray State	172	24	.878

#### **BEST ROAD RECORDS**

Below is a look at the best road records in the nation since the start of the 2009-10 campaign. (through the games of Nov. 30)

Rk.	Team	W	L	Pct.
_1.	Gonzaga	105	24	.814
2.	Wichita State	102	42	.708
3.	Saint Mary's	91	42	.684
4.	Kansas	91	46	.664
5.	Villanova	101	57	.639
6.	Belmont	129	76	.629
7.	San Diego State	94	57	.623
8.	Murray State	107	65	.622
9.	Vermont	127	78	.620
10.	Stephen F. Austin	104	66	.612

#### **BEST ROAD & NEUTRAL RECORDS**

Below is a look at the best road and neutral records in the nation since the start of the 2009-10 campaign. (through the games of Nov. 30)

Rk.	Team	W	L	Pct.
1.	Gonzaga	205	52	.798
2.	Kansas	183	73	.715
3.	Duke	178	75	.704
4.	Villanova	177	85	.667
5.	Wichita State	151	77	.662
6.	Kentucky	159	86	.649
7.	Virginia	141	80	.638
8.	Belmont	164	94	.636
9.	San Diego State	150	87	.633
10.	Saint Mary's	132	77	.632

#### AZTECS IN THE TOP-100 NATIONALLY (through Nov. 30)

#### TEAM RANKINGS

Free Throws Made per Game (No. 20)	
Bench Points per Game (No. 26)	
Steals per Game (No. 26)	
Free Throw Attempts per Game (No. 26)	
Turnover Margin (No. 31)	
Turnovers Forced per Game (No. 55)	
Fast Break Points (No. 60)	14.4/q
Turnovers per Game (No. 69)	
Winning Percentage (No. 81)	
Free Throw Percentage (No. 84)	
Scoring Offense (No. 92)	
<b>0</b>	

#### PLAYER RANKINGS

#### <u>Lamont Butler (Guard)</u>

Steals per Gam	e (No. 28)	 	 
Steals (No. 41)		 	 

	Nainan	mensan	(roiwara)	
Blocks per Game (No	. 100)			

Darrion Trammell (Guard)

#### AZTECS IN THE MOUNTAIN WEST (through Nov. 30)

#### TEAM RANKINGS

Scoring Offense (No. 4)	77.14/g
Scoring Defense (No. 10)	
Scoring Margin (No. 9)	
Field Goal Percentage (No. 6)	459
Field Goal Percentage Defense (No. 10)	
Three-Point Field Goals Made (No. 9)	5.86/g
Three-Point Field Goal Percentage (No. 9)	
Three-Point Field Goal Percentage Defense (No. 5)	
Free Throw Percentage (No. 3)	
Rebounding Offense (No. 10)	33.00/g
Rebounding Defense (No. 9)	35.14/g
Rebounding Margin (No. 11)	2.14/g
Offensive Rebounds per Game (No. 8)	8.14/g
Defensive Rebounds per Game (No. 11)	24.86/g
Assists (No. 9)	
Assist-to-Turnover Ratio (No. 7)	<u> 1.10:1</u>
Turnover Margin (No. 2)	+4.57/g
Steals (No. 2)	9.86/g
Blocked Shots (No. 9)	

#### PLAYER RANKINGS

# Lamont Butler (Guard) Steals (No. 4) 2.43/g Assists (No. 12) 3.43/g Assist-to-Turnover Ratio (No. 12) 1.71:1

#### Darrion Trammell (Guard)

Steals (No. 5)	
Assist-to-Turnover Ratio (No. 6)	
Free Throw Percentage (No. 8)	
Assists (No. 12)	
Scoring (No. 17)	

#### <u>Nathan Mensah (Forward)</u>

Blocked Shots (No. 2)	1.43/q
Offensive Rebounds (No. 8)	1.86/g
Rebounding (No. 10)	
Defensive Rebounds (No. 13)	
Steals (No. 15)	
• • • •	, J

#### Jaedon LeDee (Forward)

 his efficient offensive close to the basket is elite. Heide's defensive presence shows up in his block statistics, 2.3 per outing. He is a skilled big who can run the floor and contribute to the Aztecs fast-paced offense.

Heide's most productive year is his most recent, finishing his junior campaign averaging 14.5 points, 10.1 rebounds, and 2.3 blocks per game according to Maxpreps. He led Mount Si to an impressive 25-1 record on the year, including a 16-0 mark in 4A KingCo District play. Perhaps most impressive from Heide, apart from his double-double average, is his efficiency scoring the ball, shooting 71.0 percent from the field. Even more, the big man improved from his offensive totals as a sophomore significantly, more than doubling his point production which suggests he will continue to grow as a scorer within the Aztecs offense.

Heide chose the Aztecs over 13 other programs, including BYU, Iowa, and Loyola Chicago, as well as Mountain West programs Fresno State and New Mexico.

#### **OPENERS**

..... 1.43

- With its 80-57 victory over Cal State Fullerton on Monday evening, San Diego State improved its record to 69-33 (.676) in season opening
  games, regardless of location.
- In its now 53rd season of Division I basketball, San Diego State is 34-19 (.642) in DI season-opening games.
- San Diego State has won its last 18 home openers, regardless of whether the game was the season opener.
- The Aztecs have won 10 consecutive season openers, regardless of location.

#### AZTECS PREDICTED TO FINISH FIRST IN MOUNTAIN WEST PRESEASON MEDIA POLL

- San Diego State has won an unprecedented 14 Mountain West titles in men's basketball (eight regular season & six tournament), six
  more than any other Mountain West program, and despite not winning either the regular season and tournament crowns in 2021-22, but
  returning four starters, has been predicted to finish in first by a poll of the media that regularly cover the conference.
- SDSU has been predicted to finish either first or second in the Mountain West media's preseason poll in each of the last nine years.
- It is also the 14th time in the last 18 years that San Diego State has been picked first or second in the Mountain West's preseason poll.
- San Diego State received 16 of a possible 20 first place votes.
- The Aztecs have garnered at least one first-place vote in the preseason poll in eight of the last nine years.
- Complete Mountain West media preseason predicted order of finish is located in the column on page 4.

#### BRADLEY AND TRAMMELL EARN PRESEASON MOUNTAIN WEST HONORS

In addition to SDSU being predicted to win its Mountain West-record 15th league title in 2022-23, a pair of Aztec players, Matt Bradley and Darrion Trammell, were included on the conference's list of preseason honors. Bradley was included on the All-MW Team and Trammell was named the Newcomer of the Year by the media who regularly cover the Mountain West.

- Last season, Bradley was second-team NABC All-District 17, Mountain West Newcomer of the Year (coaches & media), first-team All-MW (coaches), second-team All-MW (media), MW All-Tournament Team, Two-Time MW Player of the Week & ESPN National Player of the Week (March 7), NCAA March Madness Player of the Week (Match 7).
- Bradley's 542 points in 2021-22, are the 14th most in a single season in the program's Division I era (since the start of the 1970-71 campaign) and he led the team in points, was second in assists (85), and rebounds (174) and third in steals (33).
- Bradley is the second Aztec to be named to the preseason All-Mountain West in the last three seasons, joining Matt Mitchell who was
  named to the team prior to the 2020-21 campaign. Mitchell went on to be named the Mountain West Player of the Year and a first-team
  performer following that season.
- In 2021-22, Bradley was one of nine players in the nation and the second Aztec since the start of the 1996-97 season, to shoot at least 43.8 percent from the field (minimum 425 shots attempts) & 40.1 percent from the bonus distance (minimum 142 shot attempts).
- Trammell is one of four players in Division I who totaled at least 539 points, dished out at least 157 assists and had a 1.73:1 assist-to-turnover ratio last season, and if you add his 5-10 height to the mix, he is the only player to accomplish those statistics in 2021-22.
- Trammell ranked as the 5th most productive pick and roll scorer in the nation (6.9 ppg) according to Synergy Sports.
- Joining Malachi Flynn (2019-20) and Matt Bradley (2021-22), Trammell becomes the third Aztec in the last four seasons to be recognized by the media as the preseason Newcomer of the Year. Both Flynn and Bradley proved the prognosticators correct by earning the award when the season was complete.
- Complete Mountain West media preseason awards are located in the column on page 6.

#### BRADLEY INCLUDED ON JERRY WEST AWARD WATCH LIST

- For the second time in as many years, Matt Bradley has been included on the Naismith Memorial Basketball Hall of Fame's initial watch
  list for the Jerry West Shooting Guard of the Year Award, the most prestigious individual honor a collegiate shooting guard can earn.
- Bradley, one of 20 men's basketball players who have been included on the watch list, transferred to The Mesa from the University of California prior to the 2021-22 season and last year led the Aztecs in points per game (16.9), 3-pointers (57), free throws (113) and minutes (1,007). In addition, he ranked second on the squad in rebounds (174), assists (85), and was third in steals (33). His 542 points are the 15th most in a season in program history.
- The native of San Bernardino, Calif., returns in 2022-23 as the No. 4 scorer and the No. 5 rebounder in the Mountain West. He reached double-figure scoring 26 times last year and in those games the team was 20-6. He enjoyed 19 games of 15 or more points, 12 games of 20 or more, and a career-high 30-point game in a 73-66 victory at Wyoming, the only home loss the Cowboys suffered last season. At the conclusion of the year, he was named a second-team NABC All-District 17 performer, the Mountain West Newcomer of the Year, first-team All-Mountain West, and was included on the Mountain West All-Tournament Team.
- A 6-4, 220-pound shooting guard, he has scored 1,831 points in 117 career games and is one of five players in the nation, who still have eligibility and will compete this year, to score at least that many points in the last four seasons.

#### 2022-23 SAN DIEGO STATE ALPHABETICAL ROSTER

Most R	ecent Division I Se	ason								
No.	Name	Pos.	Ht.	Wt.	Yr.	Exp.	PPG	RPG	APG	Hometown (High School/Previous School)
14	Cade Alger	F	6-9	195	Jr.	SQ	0.6	0.3	0.0	Oakdale, Calif. (Ripon Christian High/Seattle U)
33	Aguek Arop	F	6-7	225	*Sr.	4L	3.5	3.3	0.5	Omaha, Neb. (Omaha South High)
4	Jared Barnett	G	6-1	155	Sr.	1L	0.5	0.3	0.1	Los Angeles, Calif. (Westchester High)
20	Matt Bradley	G	6-4	220	*Sr.	1L	16.9	5.4	2.6	San Bernardino, Calif. (Wasatch Academy (Utah)/California)
42	Triston Broughton	G	6-4	190	Jr.	SQ	0.0	0.3	0.3	Ladera Ranch, Calif. (Tesoro High)
24	Tyler Broughton	G	6-4	190	Jr.	SQ	0.0	0.8	0.2	Ladera Ranch, Calif. (Tesoro High)
5	Lamont Butler	G	6-2	195	Jr.	2L	7.3	2.1	2.1	Moreno Valley, Calif. (Riverside Poly High)
21	Miles Byrd	G	6-7	175	Fr.	HS				Stockton, Calif. (Lincoln High)
11	Demarshay Johnson	Jr. F	6-10	235	R-Fr.	HS				Oakland, Calif. (Salesian College Prep)
0	Keshad Johnson	F	6-7	225	Sr.	3L	7.2	4.5	1.0	Oakland, Calif. (San Leandro High)
10	Cam Lawin	G	6-3	175	Fr.	HS				Chicago, Ill. (Orr Academy)
13	Jaedon LeDee^	F	6-9	240	Sr.	TR	5.8	3.9	0.3	Houston, Texas (The Kincaid School/Ohio State/TCU)
31	Nathan Mensah	F	6-10	230	*Sr.	4L	7.0	6.9	0.6	Labadi, Accra, Ghana (Findlay Prep (Nev.))
3	Micah Parrish^	G/F	6-6	200	Jr.	TR	12.1	6.0	1.4	Detroit, Mich. (River Rouge High/Oakland University)
25	Elijah Saunders	F	6-8	240	Fr.	HS				Phoenix, Ariz. (Sunnyslope High)
2	Adam Seiko	G	6-3	210	*Sr.	4L	5.3	2.0	0.9	Boston, Mass. (Sierra Canyon High (Calif.))
12	Darrion Trammell	^ G	5-10	175	Sr.	TR	17.4	3.8	5.1	Marin City, Calif. (St. Ignatius High/City College of San Francisco/Seattle U)

^ - Stats from the final full season at his previous Division I institution. \* - utilizing the extra year of eligibility offered by the NCAA due to COVID-19. + - Will sit out the 2021-22 season due to NCAA transfer rules

#### 2021-22 SAN DIEGO STATE NUMERICAL ROSTER

Most R	Most Recent Division I Season									
No.	Name	Pos.	Ht.	Wt.	Yr.	Exp.	PPG	RPG	APG	Hometown (High School/Previous School)
0	Keshad Johnson	F	6-7	225	Sr.	3L	7.2	4.5	1.0	Oakland, Calif. (San Leandro High)
2	Adam Seiko	G	6-3	210	*Sr.	4L	5.3	2.0	0.9	Boston, Mass. (Sierra Canyon High (Calif.))
3	Micah Parrish	G/F	6-6	200	Jr.	TR	12.1	6.0	1.4	Detroit, Mich. (River Rouge High/Oakland University)
4	Jared Barnett	G	6-1	155	Sr.	11	0.5	0.3	0.1	Los Angeles, Calif. (Westchester High)
5	Lamont Butler	G	6-2	195	Jr.	2L	7.3	2.1	2.1	Moreno Valley, Calif. (Riverside Poly High)
10	Cam Lawin	G	6-3	175	Fr.	HS				Chicago, Ill. (Orr Academy)
11	Demarshay Johnson	Jr. F	6-10	235	R-Fr.	HS				Oakland, Calif. (Salesian College Prep)
12	Darrion Trammell	G	5-10	175	Sr.	TR	17.4	3.8	5.1	Marin City, Calif. (St. Ignatius High/City College of San Francisco/Seattle U)
13	Jaedon LeDee	F	6-9	240	Sr.	TR	5.8	3.9	0.3	Houston, Texas (The Kincaid School/Ohio State/TCU)
14	Cade Alger	F	6-9	195	Jr.	SQ	0.6	0.3	0.0	Oakdale, Calif. (Ripon Christian High/Seattle U)
20	Matt Bradley	G	6-4	220	Sr.	11	16.9	5.4	2.6	San Bernardino, Calif. (Wasatch Academy (Utah)/California)
21	Miles Byrd	G	6-7	175	Fr.	HS				Stockton, Calif. (Lincoln High)
24	Tyler Broughton	G	6-4	190	Jr.	SQ	0.0	0.8	0.2	Ladera Ranch, Calif. (Tesoro High)
25	Elijah Saunders	F	6-8	240	Fr.	HS				Phoenix, Ariz. (Sunnyslope High)
31	Nathan Mensah	F	6-10	230	*Sr.	4L	7.0	6.9	0.6	Labadi, Accra, Ghana (Findlay Prep (Nev.))
33	Aguek Arop	F	6-7	225	*Sr.	4L	3.5	3.3	0.5	Omaha, Neb. (Omaha South High)
42	Triston Broughton	G	6-4	190	Jr.	SQ	0.0	0.3	0.3	Ladera Ranch, Calif. (Tesoro High)

^ - Stats from the final full season of competition at previous Division I institution

\* - Utilizing extra year of eligibility offered by the NCAA due to COVID-19

Head Coach: Assistant Coaches:

Assistant to the Head Coach: Assistant A.D. - Director of Operations: Director of Player Development: Graduate Assistant: Brian Dutcher (Minnesota, 1982), Sixth Season (24th Season Overall at SDSU) David Velasquez (San Diego State, 2007), 10th Season (21st Season Overall at SDSU) Chris Acker (Chaminade, 2004), Fourth Season (Fourth Season Overall at SDSU) JayDee Luster (Wyoming, 2011) Second Season (Second Season Overall at SDSU) Mark Fisher (Michigan, 2001), 10th Season (21st Season Overall at SDSU) Matt Soria (San Diego State, 2002), 16th Season (23rd Season Overall at SDSU) JD Pollock (Kennesaw State, 2009), Sixth Season (Sixth Season Overall at SDSU) Ali Tavakol (San Diego State, 2022) First Season (First Season Overall at SDSU)

#### PRONUNCIATIONS

Cade **Alger** AL-jer (like Alger Hiss)

Aguek Arop uh-GWUK uh-ROPE BROUGHT-in Keshad Johnson

KEY-shawd

Triston & Tyler Broughton

**Jaedon** LeDee JAY-den

Nathan Mensah

MEN-suh

**Jaedon** LeDee JAY-den Nathan **Mensah** 

MEN-suh

**Micah** Parrish MIKE-uh

Elijah Saunders ee-LIE-zhah SAWN-ders Adam **Seiko** SAY-ko

Darrion Trammell DAIRY-on truh-MEL

# **SDSU BROADCAST ROSTER** San Diego State vs. Occidental | Steve Fisher Court at Vieias Arena | San Diego, Calif. | Dec. 2, 2022

# 2

Guard

#5

Guard

#13

Forward

Adam Seiko

6-3, 210, Senior - 4L

Lamont Butler

6-2, 195, Junior - 2L

Moreno Valley, Calif.

**Riverside Poly High** 

Jaedon LeDee

6-9, 240, Senior - TR

The Kinkaid School/Ohio State/TCU

Houston, Texas

Sierra Canyon High (Calif.)

PPG: 5.4 RPG: 2.0 APG: 0.7

FG%: 61.1 3FG%: 46.2 FT%: 90.9

Boston, Mass.



# 0 Keshad Johnson Forward 6-7, 225, Senior - 3L Oakland, Calif. San Leandro High PPG: 7.6 RPG: 4.0 APG: 0.9 FG%: 55.6 3FG: 22.2 FT%: 55.0

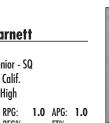


#4 Jared Barnett Guard 6-1, 155, Senior - SQ Los Angeles, Calif. Westchester High PPG: 0.0 RPG: 1.0 APG: 1.0 FG%: - 3FG%: - FT%:



#12 Darrion Trammell Guard 5-10, 175, Senior - TR Marin City, Calif. Saint Ignatius High/Seattle U

PPG: 13.1 RPG: 2.1 APG: 3.4 FG%: 38.6 3FG%: 34.5 FT%: 82.4





#### # 20 Matt Bradley Guard

6-4, 220, Senior - TR San Bernardino, Calif. Wasatch Academy/California PPG: 11.6 RPG: 4.3 APG: 1.1 FG%: 34.5 3FG%: 25.0 FT%: 84.2



#### #31 Nathan Mensah Forward

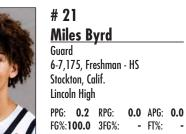
Assistant Coach

6-10, 230, Senior - 4L Labadi, Accra, Ghana Findley Prep (Nev.) PPG: 8.1 RPG: 6.3 BPG: 1.4 FG%: 66.7 3FG%: - FT%: 68.4



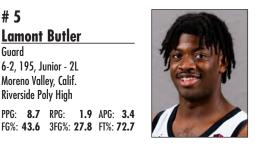
Dave Velasquez 10th season (229-80, 121-39 MW) **Defensive emphasis** 21st season overall at SDSU In 2002-03 was a student manager, then head manager, walk-on, scholarship athlete, director of player development and now AC






# 33 Aquek Arop Forward 6-6, 220, Senior - 4L Omaha, Neb. Omaha South High PPG: 4.4 RPG: 2.6 APG: 0.9 FG%: 73.7 3FG%: 0.0 FT%: 37.5

Assistant Coach Chris Acker 4th season (81-18, 44-8 MW) Offensive emphasis 8th season as a Division 1 AC In 6 seasons as HC at Citrus College (92-9), and led Citrus to a California state title in 2008











### #3

Micah Parrish Guard

6-6, 200, Junior - TR Detroit, Mich. River Rogue High/Oakland PPG: 8.1 RPG: 2.7 APG: 0.9 FG%: 43.6 3FG%: 40.0 FT%: 81.3

#### #11

Demarshay Johnson Jr. Forward 6-10, 235, Redshirt Freshman - HS Oakland, Calif. Salesian College Prep PPG: 0.0 RPG: 0.0 APG: 0.0 FG%: - 3FG%: - FT%:

#### #14

Cade Alaer Forward 6-9, 195, Junior - SQ Ripon, Calif. Ripon Christian High/Seattle U PPG: 3.0 RPG: 0.0 APG: 0.0 FG%: 100.0 3FG%: 100.0 FT%:

# 25 Elijah Saunders Forward 6-8, 240, Freshman - HS Phoenix, Ariz. Sunnyslope High PPG: 0.0 RPG: 0.0 APG: 0.0 FG%: **0.0** 3FG%: **0.0** FT%:

#### Head Coach

Brian Dutcher 6th season (124-42, 66-22 MW) Honors USA Today National Coach of the Year 2x NABC Division I District 17 Coach of the Year IISBWA District IX Couch of the Year 2x MW Coach of the Year Naismith Coach of the Year Finalist

#### Assistant Coach

JayDee Luster 2nd season (28-11, 13-4 MW) **Recruiting emphasis** 7th season as a Division I AC



# **BRIAN DUTCHER**

#### Head Coach Sixth Season • 24th Season Overall at SDSU • Minnesota, 1982

Brian Dutcher enters his sixth season as San Diego State head men's basketball coach, building on the previous five years in which he led the Aztecs to five title games in Mountain West tournament, its conference-record 11th, 12th, 13th & 14th Mountain West crowns, and to a bid to the NCAA tournament three times. He is the only coach in the 101-year history of San Diego State men's basketball to win at least 20 games in each of his first five seasons. His 119 victories in five seasons (119-40) are the most for any Division I head coach whose first year guiding his current program was 2017-18 and the accompanying win percentage, 74.8 percent, is the highest for any head basketball coach in San Diego State history.

Dutcher has been recognized twice, following the 2019-20 and 2020-21 seasons, with Mountain West Coach of the Year honors and was the National Association of Basketball Coaches (NABC) Division I District 17 Coach of the Year in both those years as well. In addition, Dutcher earned USA Today National Coach of the Year and United States Basketball Writers Association (USBWA) District IX Coach of the Year distinction following the 2019-20 campaign and was one of five finalists for the 2020 Werner Ladder Naismith Men's College Coach of the Year Award.

His teams have faced top-25 ranked opponents on 15 occasions and posted a 9-6 record (60.0 percent) and includes wins over Gonzaga, UCLA and Arizona State as well as Nevada (four times) and Colorado State (twice). Since the start of the 2018-19 season, his Aztecs are 4-2 against Pac-12 opponents and 8-4 in multi-team events in season. Since the start of the 2017-18 season, SDSU has the 14th best home win percentage in the nation (88.3 percent), and in the last three years, San Diego State has posted a 91.1-win percentage (41-4) in Viejas Arena, the ninth best in the nation.

The team's success on the court is reflected in the honors his players have earned under his tutelage. In 2020 Malachi Flynn was a consensus All-American, the third Aztecs to earn that honor and the following season Matt Mitchell was recognized by the Associated Press with the All-American moniker.

San Diego State put a player on the USBWA's All-District IX first team in 2020 (Flynn) and 2021 (Mitchell). The NABC has bestowed its All-District 17 honors seven times to an Aztec in the last five years. In 2019, Jalen McDaniels earned first team designation. Flynn, Yanni Wetzell were first team and Mitchell was second team in 2020. In 2021, Mitchell and Jordan Schakel earned first team and second team honors, respectively and in 2022 Matt Bradley was a second team performer.

Within the Mountain West, Flynn was named the 2020 Mountain West Male Athlete of the Year, Player of the Year, Defensive Player of the Year, Newcomer of the Year and a member of the All-Defensive Team. In the same season, KJ Feagin was named to the all-defensive team and one year prior, Jeremy Hemsley was included on the league's all-defensive team. In 2021, Mitchell earned Mountain West Player of the Year, first team All-Mountain West and inclusion on the all-defensive team along with Nathan Mensah. In 2022, Mensah was the Mountain West Defensive Player of the Year and a member of the all-defensive team. Stadley was the Newcomer of the Year. Chad Baker-Mazara was named the Sixth Man of the Year and Lamont Butler garnered all-defensive team honors.

His players have earned 14 all-Mountain West designations and 15 player of the week honors. Two Aztecs, Trey Kell in 2018 and Mitchell in 2021, were named Mountain West tournament MVP among 10 SDSU players who have been included on the league's all-tournament team. In his five seasons, his charges have garnered 14 league all-academic team distinctions with Flynn being named to the 2020 NABC Honors Court.

The 2021-22 campaign featured a 23-9 record and SDSU's second straight appearance in the NCAA tournament and its second consecutive single-digit seed, No. 8. Six of its nine losses were by 6 points or less and after Dec. 8, 2021, five of the team's six defeats were by six points or less. Twice during that stretch, the Aztecs defeated nationally ranked Colorado State.

The team's No. 2 ranking in KenPom's adjusted defensive efficiency was the best for a Dutcher coached team and matched the program's best rating since the start of the 2006-07 season (the team was No. 2 following the 2010-11 campaign). Among its national rankings, SDSU was No. 2 in scoring defense, No. 4 in field goal percentage defense, No. 25 in 3-point field goal percentage defense and No. 32 in blocks per game.

The defensive success was in part due to Mountain West Defensive Player of the Year Nathan Mensah. The Acrra, Ghana native averaged 2.2 blocks per game to lead the Mountain West, totaled a career-high 71 blocks for the season, and was No. 5 in offensive rebounds, No. 7 in total rebounds and No. 13 in defensive boards.

Offensively, the team was led by first year player Matt Bradley, who transfered into the program in the summer of 2021. The Mountain West Newcomer of the Year and first-team all-league designee, led the team in virtually every offensive statistical category, including points (542), field goals (186), 3-pointers (57) and free throws (113).

In 2020-21, he guided San Diego State to the Mountain West regular-season and tournament crowns and earned a No. 6-seed in the NCAA tournament. The Aztecs went 23-5 and finished the regular season ranked No. 7 in field goal percentage defense (.387), No. 8 in scoring defense (60.6), No. 12 in scoring margin (+13.5), No. 14 in total steals (233), and No. 16 in turnover margin (+3.9) nationally. Among the Mountain West teams, San Diego State led the league in turnovers forced (15.15), steals per game (8.19), assist-to-turnover ratio (1.25:1), three-point field goal percentage (.381), field goal percentage defense, scoring defense, scoring margin, turnover margin and total steals. The team posted a 14-game win streak, which is the fourth longest in school history and is the third of at least nine games under Dutcher.

The 2019-20 squad ripped off a program-record 26-straight wins to open the season and peaked, for eight weeks, at a No. 4 ranking in both national polls, before finishing the regular season at No. 6. The Aztecs went 30-2, including 17-1 in Mountain West play.

In program history, his team's 30 wins in 2019-20 are the third most in a season and its two defeats are the fewest. SDSU's 17 wins in conference play are the most in program history, and its one loss is the fewest in the Aztecs' Division I era and equals the fewest since 1926-27, when it moved from junior college competition to the National Association of Intercollegiate Athletics (NAIA). San Diego State opened the 2019-20 league slate with a 15-game

winning streak, which set a new Mountain West record.

Led by junior guard and consensus second-team All-American Malachi Flynn, the team won the Continental Tires Las Vegas Invitational with a blowout victory over Creighton and a 16-point comeback win against Iowa in the championship game. A month later, three days after Utah defeated then No. 6 Kentucky, the Aztecs handed the Utes a 28-point drubbing in the Basketball Hall of Fame Classic.

With the expected return for the postseason of forward Nathan Mensah, who had been sidelined for the final 19 games of the year, San Diego State was poised for a deep run in the NCAA Tournament. The Aztecs were projected to be either a No. 1 or No. 2 seed and some felt were a Final Four team, but the corona virus pandemic put an end to the postseason and fans were left to wonder what could have been.

In 2017-18, his first season as head coach, he was the only Division I coach to guide his team to the NCAA Tournament after going 22-10 in the regular season, including winning the 2018 Mountain West Tournament championship.

Over the course of his 23 years at San Diego State, Dutcher has helped the Aztecs reach the postseason 16 times, including 11 trips to the NCAA tournament, win a conference-best 14 Mountain West titles and record 17 seasons of at least 20 victories.


Since 2008-09, SDSU has twice advanced to the NCAA Sweet 16 (2011, 2014) and NIT semifinal (2009, 2016), won at least 25 games eight times and captured 11 MW championships (seven regular season, four tournament).

In his first year on The Mesa (1999-00) the Aztecs won only five games, but improved upon their win total from the season before. After that, San Diego State posted a 14-14 record in 2000-01, before winning the 2002 MW Championship, earning an NCAA tournament bid, and finishing with a 21-12 record. The 2002-03 campaign saw SDSU receive an NIT invitation, which culminated in the program's first Division I postseason victory.

After helping attract the program's first McDonald's All-American to the 2002-03 squad, Dutcher assisted in securing the signatures of future starters and all-league performers Brandon Heath and Marcus Slaughter. The duo started their first two seasons on The Mesa, leading to the 2005-06 campaign that produced the school's first MW regular-season and tournament title sweep. The Aztecs advanced to the NCAA tournament and ultimately won a then-school-record 24 games. That appearance led to a string of 10 consecutive postseason berths.

#### Brian Dutcher Year-By-Year (Division I Only)

		-				-	
		Ove	rall	Conference			
Year	School (Position)	W-L	Pct.	W-L	Pct.	Postseason/Championships	
10 Seasons	at Michigan (AC)	233-98	.704	111-67	.624	8 NCAAs, 10 Postseason Appearances	
						NCAA Champion (1989), NCAA Runne	
						Up (1992, 93)	
		Ove	rall	Confe	rence		
Year	School (Position)	W-L	Pct.	W-L	Pct.	Postseason/Championships	
1999-00	SDSU (Asst. HC)	5-23	.179	0-14	.000	• • •	
2000-01	SDSU (Asst. HC)	14-14	.500	4-10	.286		
2001-02	SDSU (Asst. HC)	21-12	.636	7-7	.500	NCAA 1st round; MW Tournament	
2002-03	SDSU (Asst. HC)	16-14	.533	6-8	.429	NIT second round	
2003-04	SDSU (Asst. HC)	14-16	.467	5-9	.357		
2004-05	SDSU (Asst. HC)	11-18	.379	4-10	.286		
2005-06	SDSU (Asst. HC)	24-9	.727	13-3	.813	NCAA 1st Round; MW RS, Tournament	
2006-07	SDSU (Asst. HC)	22-11	.667	10-6	.625	NIT 2nd Round	
2007-08	SDSU (Asst. HC)	20-13	.606	9-7	.563	NIT 1st Round	
2008-09	SDSU (Asst. HC)	26-10	.722	11-5	.688	NIT Semifinals	
2009-10	SDSU (Asst. HC)	25-9	.735	11-5	.688	NCAA 1st Round; MW Tournament	
2010-11	SDSU (Asst. HC)	34-3	.919	14-2	.875	NCAA Sweet 16; MW RS, Tournament	
2011-12	SDSU (HCIW)	26-8	.765	10-4	.714	NCAA 2nd Round; MW RS	
2012-13	SDSU (HCIW)	23-11	.676	9-7	.563	NCAA 3rd Round	
2013-14	SDSU (HCIW)	31-5	.861	16-2	.889	NCAA Sweet 16; MW RS	
2014-15	SDSU (HCIW)	27-9	.750	14-4	.778	NCAA 3rd Round; MW Co-RS	
2015-16	SDSU (HCIW)	28-10	.737	16-2	.889	NIT Semifinals; MW RS	
2016-17	SDSU (HCIW)	19-14	.576	9-9	.500		
18 Seasons	as Asst. Coach	386-209	.648	168-114	.596	8 NCAAs, 13 Postseason Appearances	
2017-18	SDSU (HC)	22-11	.667	11-7	.611	NCAA 1st Round; MW Tournament	
2018-19	SDSU (HC)	21-13	.617	11-7	.611		
2019-20	SDSU (HC)	30-2	.966	17-1	.944	MW Regular Season (postseason canceled	
2020-21	SDSU (HC)	23-5	.821	14-3	.824	NCAA 1st Round, MW RS & Tourname	
2021-22	SDSU (HC)	23-9	.719	13-4	.765	NCAA 1st Round	
2022-23	SDSU (HC)	5-2	.714	0-0	.000		
5+ Season	as SDSU HC	124-42	.747	66-22	.750	3 NCAA, 4 MW Titles	
23+ Seaso	ns at SDSU	510-251	.670	234-136	.632	11 NCAAs, 16 Postseason Appearance	
		Ove	rall	Confe	rence		
		W-L	Pct.	W-L	Pct.	Postseason	
33+-Seaso	n Career Totals	743-349	.680	345-203	.630	19 NCAAs, 26 Postseason Appearance	



		٠			-	
Р	n	Г	P	n	t	r

Season	11 at Stanford (11/15/22)
Career	15 vs. Wyoming (1/30/21)

#### Rebounds

Season	7 vs. Arkansas (11/23/22)
Career	13 vs. San Jose State (2/8/21)

#### Assists

2, vs. UC Irvine (11/29/22) Season 2 vs. Ohio State (11/21/22) 2 vs. Cal State Fullerton (11/7/22) Career 4 vs. UC San Diego (12/22/21)

#### <u>Field Goals</u>

5 at Stanford (11/15/22) Season 6 at Fresno State (2/19/22) Career 6 vs. New Mexico (1/31/22) 6 vs. UC San Diego (12/22/21) 6 vs. Wyoming (1/30/21)

#### **Field Goals Attempted**

Season	8 at Stanford (11/15/22)
Career	12 vs. Texas Southern (11/5/19)

#### Three-Point Field Goal

Season	1 vs. UC Irvine (11/29/22)
	1 at Stanford (11/15/22)
Career	3 vs. UC Irvine (11/27/20)

#### Three-Point FG Attempted

Season	3 vs. UC Irvine (11/29/22)
	3 at Stanford (11/15/22)
Career	7 vs. Texas Southern (11/5/19)

#### Free Throws

Season	3 vs. UC Irvine (11/29/22)
Career	6 vs. San Jose State (2/25/22)

#### **Free Throws Attempted**

Season	6 vs. UC Irvine (11/29/22)
Career	6 vs. UC Irvine (11/29/22)
	6 vs. San Jose State (2/25/22)
	6 vs. Colorado State (1/8/22)

#### **Steals**

Season	1 vs. UC Irvine (11/29/22)
	1 at Stanford (11/15/22)
Career	3 at Colorado State (2/4/22)
	3 vs. Texas Southern (11/5/19)

#### **Blocked Shots**

Season	1 vs. UC Irvine (11/29/22) 1 vs. Arkansas (11/23/22)
Career	3 at Nevada (3/5/22)
	3 vs. UC San Diego (12/22/21)

#### **Minutes Played**

Season Career	35:16 vs. Arkansas (11/23/22) 42:06 vs. Fresno State (3/3/22)



• Has a 63-14 record in his college career.

As a Senior (2022-23 Season)

As a Junior (2021-22 Season) MW Rankinas: No. 15 in blocks

his first MW Player of the Week honor.

range, and 22-of-40 (55.0 percent) from the line.

As a Sophomore (2020-21 Season)

his career to that point.

in a loss to BYU (12/18).

points and 10 rebounds.

(12/18).

.

•

14 points vs. UC Irvine (11/27).

As a Freshman (2019-20 Season)

Stanford (11/15).

five aames.

**Quick Hits** 

# • **KESHAD JOHNSON** (KEY-shawd)

#### FORWARD • 6-7 • 225 • SENIOR - 3L OAKLAND, CALIF. (SAN LEANDRO HIGH)

The prototypical Aztec wing with strength, speed and the ability to play above and finish at the rim.

Recorded his first double-digit scoring game of the season and 13th of his career, 11 points, at

Totaled 10 points vs. Arkansas in a season-high 35 minutes and has shot .500+ FG% in the last

Shot a career-best 88-of-159 (55.3 percent) from the field, including 6-of-33 (18.2 percent) from

Shot 33-of-73 (45.2 percent) from the floor, including 7-of-21 (33.3 percent) from three-point

Enjoyed his first two double-digit scoring games - a career-high 15 points vs. Wyoming (1/30) and

Totaled six games of multiple offensive rebounds and 10 games of four or more defensive boards. In his first 22 career games, went 22-0, at the time the third longest streak in the nation, snapped

Made his collegiate debut against Texas Southern on Nov. 5, 2019, recording season-highs of seven

Played at least 12 minutes in a contest three times, with a season-high 21 vs. San Diego Christian

Played double digit minutes in 18-of-24 contests, with a career-high 22 vs. Wyoming (1/30).

In the 24 career games in which he has grabbed multiple offensive boards, SDSU is 18-6.

Tallied 10 points vs. UC Irvine, his second consecutive game with 10 points.

A starter in all 32 games after coming off the bench in the first 42 of his career. Averaged 7.2 points, 4.5 rebounds & 1.0 assists in 23.8 minutes per game.

beyond the arc, but was 5-of-11 (54.6 percent) in the final 10 games of the season. Established career-best in nearly every statistical category, including field goal percentage. Reached double figure scoring 10 times after achieving the mark twice in his first two seasons. Recorded his first double double (10 points & 11 rebounds) vs. UNLV (1/1) and in doing so collected

Second double double (14 points, 10 rebounds) came against New Mexico (1/31).

Appeared in 24 games, all off the bench, averaging 4.0 points and 3.6 rebounds.

Appeared in 18 games, all off the bench, averaging 1.9 points and 1.7 rebounds.

Appeared in the first five games of the season, the longest streak of the year for him.

Launched a season-high 12 shots, including seven three pointers against Texas Southern. Committed more than one turnover in only 1-of-18 games in which he played. Twice, against Texas Southern and at New Mexico, hit a season-best three field goals.

#### 2021-22 Mountain West Player of the Week (Jan. 3)

	2022	2-23	GAM	E-BY-	GAN	ie stat	ISTI	CS				
Opponent	GS	MP	FG	3FG	FT	O-D-R	PF	TP	A	TO	s	B
CAL STATE FULLERTON	*	17	1-4	0-1	2-4	0-3-3	1	4	2	1	0	0
BRIGHAM YOUNG	*	7	2-3	0-0	0-0	1-1-2	2	4	0	0	0	0
at Stanford	*	24	5-8	1-3	0-1	0-2-2	0	11	0	1	1	0
vs. Ohio State	*	22	2-4	0-1	2-3	1-4-5	1	6	2	0	0	0
vs. Arizona	*	16	3-6	0-0	2-3	4-1-5	2	8	0	1	0	0
vs. Arkansas	*	35	4-6	0-1	2-3	1-6-7	5	10	1	1	0	1
UC IRVINE	*	26	3-5	1-3	3-6	1-3-4	3	10	1	2	1	1
OCCIDENTAL												
TROY												
<u>vs. Saint Mary's</u>												
KENNESAW STATE												
UC SAN DIEGO												
AIR FORCE												
at UNLV												
at Wyoming												
NEVADA												
NEW MEXICO												
at Colorado State												
at Air Force												
UTAH STATE												
SAN JOSE STATE												
<u>at Nevada</u>												
BOISE STATE												
<u>at Utah State</u>												
UNLV												
at Fresno State												
COLORADO STATE												
at New Mexico												
at Boise State												
WYOMING												

#### MISCELLANEOUS STATS/SAN DIEGO STATE RECORD

2022-2	3 Season		Career	
Category	Games	SDSU W/L	Games	SDSU W/L
Double-Figure Scoring	3	2-1	15	14-1
15-Point Games	0	0-0	1	1-0
Double-Figure Rebounding	0	0-0	4	4-0
Dobuble Doubles	0	0-0	2	2-0
Led SDSU in Scoring	0	0-0	1	1-0
Led SDSU in Rebounding	2	1-1	12	9-3
Led SDSU in Assists	0	0-0	2	2-0
Multiple Steals	0	0-0	8	7-1
One Turnover or Less	6	4-2	66	53-13

Current	Long
55	55*
8	21
2	3
0	27
	55 8 2

- Trending In his career, when he arabs at least 4 rebounds in a game the Aztecs are 29-7, and he averages 7.4 points, 6.1 rebounds and 1.2 assists in those games.
- Shot over 50.0 percent from the floor in 12 of the final 13 games of the 2021-22 season and 17 of his last 20 overall where he is 59-of-98 (60.2 percent) from the floor and SDSU . is 15-5.
- In eight career games against Big West opponents (8-0), he is shooting .538 (21-of-39) from the field & averages 6.9 points, 3.4 rebounds and 1.6 assists, with seven of his 21 boards coming on the offensive glass.
- Has one or fewer turnovers in 66-of-80 career games and in those 66 games San Diego State has a 53-13 record.

#### INUNCON CADEED STATISTICS

<u> </u>	<u>13011 v</u>	AREER JI	AIIJIICJ																
Year	G-GS	MinAvg.	FG-FGA	Pct.	3P-3PA	Pct.	FT-FTA	Pct.	OR	DR	Reb	Avg.	PF-D	AT	TO	BS	ST	Pts	Avg.
19-20	18-0	107-5.9	12-34	.353	4-18	.222	6-16	.375	12	18	30	1.7	12-0	4	8	1	5	34	1.9
20-21	24-0	321-13.4	33-73	.452	7-21	.333	22-40	.550	25	61	86	3.6	26-1	16	12	13	6	95	4.0
21-22	32-32	762-23.8	88-159	.553	6-33	.182	47-73	.644	43	101	144	4.5	39-0	32	37	20	21	229	7.2
<u>22-23</u>	7-7	148-21.1	20-36	.556	2-9	.222	11-20	.550	8	20	28	4.0	14-1	6	6	2	2	53	7.6
TOTAL	81-39	1338-16.5	153-302	.507	19-81	.235	86-149	.577	88	200	288	3.6	91-2	58	63	36	34	411	5.1

#### Appeared in the last 17 games of the season, the longest streak of consecutive games played in

2022-2	3 Season		Career	
Category	Games	SDSU W/L	Games	SDSU V
Double-Figure Scoring	3	2-1	15	
15-Point Games	0	0-0	1	
Double-Figure Rebounding	0	0-0	4	
Dobuble Doubles	0	0-0	2	
Led SDSU in Scoring	0	0-0	1	
Led SDSU in Rebounding	2	1-1	12	
Led SDSU in Assists	0	0-0	2	
Multiple Steals	0	0-0	8	
One Turnover or Less	6	4-2	66	5

Consecutive Games	Current	Lon
Consecutive Games Played	55	55
Scoring A Point	8	2
Scoring in Double Digits	2	
One Turnover or Less	0	2

POINTS	
Season	14 vs. Ohio State (11/21/22)
Career	14 vs. Ohio State (11/21/22) 14 at Air Force (1/22/21)
D . I	

#### Rebound

Season Career	5 vs. Ohio State (11/21/22) 7 at UNLV (1/1/22)	

#### Assists

AJJIJIJ	
Season	1 vs. UC Irvine (11/29/22)
	1 vs. Arkansas (11/23/22)
	1 at Stanford (11/15/22)
	1 vs. Brigham Young (11/11/22)
	1 vs. Cal State Fullerton (11/7/22)
Career	5 vs. San Jose State (2/8/21)
	5 at Air Force (1/22/21)

#### Field Goals

#### **Field Goals Attempted**

6 vs. Ohio State (11/21/22) Season 10 vs. UC San Diego (12/22/21) Career

#### **Three-Point Field Goals**

2 vs. Ohio State (11/21/22) 2 at Stanford (11/15/22) Season 4 - 3x; last: vs. Saint Mary's (12/17/21) Career

#### Three-Point FG Attempted

1111 66-1	VIIII I V AITCIII	picu
Season	3 vs. Ohio State	11/21/22)
	3 at Stanford (11	/15/22)
Career	6 - 5x; last: vs. Col	orado State (3/11/22)

Free Throws

3 vs. Cal State Fullerton (11/7/22) Season 6 vs. Pepperdine (12/6/20) Career

#### **Free Throws Attempted**

Season	3 vs. Ohio State (11/21/22)
	3 vs. Cal State Fullerton (11/7/22)
Career	8 - 2x; last: vs. Colorado St. (3/11/22)

Steals	
Season	1 vs. UC Irvine (11/29/22)
	1 vs. Arkansas (11/23/22)
	1 vs. Arizona (11/22/22)
Career	3 vs. Jackson State (11/27/18)
	1 vs. Arkansas (11/23/22) 1 vs. Arizona (11/22/22)

#### **Blocked Shots**

Career	1 at New Mexico (2/5/19)

**Minutes Played** 21:48 at Stanford (11/15/22) Season 38:06 at UNLV (1/1/22) Career

#### IN THE SDSU RECORD BOOK

#### CAREER

Conference Victories
No. 3 - 51
Victories
No. 8 - 94
3-Point Field Goal Percentage
No. 83809
Games
No. 14 - 123
3-Point Field Goals
No. 20 - 104

#### **SINGLE SEASON**

#### **3-Point Field Goal Percentage**

No. 19 - .4042 (2021-22) Victories

No. 29 - 27 (2019-20)

#### CEINO CADEED CTATICTICC

SEIK	<u>u caki</u>	<u>EK SIAII:</u>																	
Year	G-GS	MinAvg.	FG-FGA	Pct.	3P-3PA	Pct.	FT-FTA	Pct.	OR	DR	Reb	Avg.	PF-D	AT	TO	BS	ST	Pts	Avg.
18-19	32-0	389-12.2	17-40	.425	14-33	.424	21-28	.750	3	28	31	1.0	27-0	20	19	1	9	69	2.2
19-20	29-0	359-12.4	28-65	.431	20-54	.370	7-9	.778	4	26	30	1.0	27-0	16	10	0	10	83	2.9
20-21	27-7	542-20.1	34-98	.347	27-82	.329	18-23	.783	6	48	54	2.0	39-0	37	19	0	15	113	4.2
21-22	29-7	681-23.5	50-121	.413	38-94	.404	15-22	.682	7	50	57	2.0	29-0	27	24	0	15	153	5.3
<u>22-23</u>	7-0	129-18.4	11-18	.611	6-13	.462	10-11	.909	2	12	14	2.0	7-0	5	5	0	3	38	5.4
TOTAL	124-14	2100-16.9	140-342	.409	105-276	.380	71-93	.763	22	164	186	1.5	129-0	105	77	1	52	456	3.7

Is the 21st Aztec to reach the 100 career 3-point milestone and is No. 8 on the career 3-point percentage list (minimum 100 makes).

Scored 13 points off the bench in the 3 games (most points off the bench for SDSU) at the Maui Jim Maui Invitational (MJMI), including going 3-for-5 (.600) from three-point range.

One of four Aztecs, since 1999-00, to record multiple seasons of shooting at least 41.0 percent from both the field and beyond the 3-point line with a minimum of 25 3-point attempts

San Dieao State is 51-13 (.797) in aames in which Seiko has at least one 3-pointer and is 45-9 (.833) when he shoots at least 50.0 percent from the field.

# 2 • ADAM SEIKO (SAY-ko) GUARD • 6-3 • 210 • SENIOR - 4L

### BOSTON, MASS. (SIERRA CANYON HIGH (CALIF.))

#### 2022-23 GAME-BY-GAME STATISTICS

	Opponent	GS	MP	FG	3FG	FT	O-D-R	PF	TP	A	TO	S	B
	CAL STATE FULLERTON		16	1-1	1-1	3-3	0-1-1	2	6	1	0	0	0
	BRIGHAM YOUNG		16	0-1	0-1	0-0	1-1-2	3	0	1	0	0	0
	at Stanford		22	2-3	2-3	2-2	1-2-3	1	8	1	1	0	0
	vs. Ohio State		22	5-6	2-3	2-2	0-5-5	1	14	0	1	0	0
	<u>vs. Arizona</u>		21	1-2	0-1	0-0	0-1-1	0	2	0	0	1	0
	vs. Arkansas		16	0-1	0-1	2-2	0-2-2	1	2	1	3	1	0
	UC IRVINE		17	2-4	1-3	1-2	0-0-0	0	6	1	0	1	0
	OCCIDENTAL												
	TROY												
•	vs. Saint Mary's												
	KENNESAW STATE												
	UC SAN DIEGO												
	AIR FORCE												
	at UNLV												
	at Wyoming												
	NEVADA												
	NEW MEXICO												
	at Colorado State												
	at Air Force												
	UTAH STATE												
	SAN JOSE STATE												
	at Nevada												
	BOISE STATE												_
	at Utah State												_
	UNLV												
	at Fresno State												
	COLORADO STATE												
	at New Mexico												_
	at Boise State					-							
	WYOMING												

#### MISCELLANEOUS STATS/SAN DIEGO STATE RECORD

2022-	23 Season		Career	
	Games	SDSU W/L	Games	SDSU W/L
Double-Figure Scoring	1	1-0	10	9-1
15-Point Games	0	0-0	0	0-0
Led SDSU in Scoring	0	0-0	1	1-0
Led SDSU in Rebounding	1	1-0	2	2-0
Led SDSU in Assists	0	0-0	3	2-1
Multiple Steals	0	0-0	9	8-1
One Turnover or Less	6	5-1	106	83-23

Consecutive Games	Current	Long
Consecutive Games Played	26	36
Scoring A Point	5	26
One Turnover or Less	1	22
At Least One Three-Pointer	1	5
* Donotos an activo stroak		



His calling card is "3 and D"... 3-pointers and defense.

percent) have come from beyond the three-point line.

made 11 in a row in the 2018-19 season.

attempts, in a aame,

As a Senior in 2022-23

Stanford (11/15).

Maui Invitational.

As a Senior in 2021-22

the bonus distance.

As a Junior in 2020-21

As a Sophomore in 2019-20

As a Redshirt Freshman in 2018-19

(also: Al Faux, John Sharper & Jordan Schakel).

Utilizing the extra year of eligibility offered by the NCAA due to the COVID-19 pandemic.

Made 10 consecutive 3-pointers over the course of three games (from Cal State Fullerton

(12/22/21) to UC San Diego (12/28/21). In available information, was the only player to reach

double-digit consecutive made 3-pointers in 2021-22 and the first to do it since Kyle Guy (Virginia)

104-of-138 career buckets (75.4 percent) have been from distance and 273-of-338 shots (80.8)

Competed for the Ugandan National Team in AfroBasket 2021 & in 5 games, averaged 13.0 points

His 4-of-4 shooting from beyond the arc vs. Saint Mary's (12/17/21) marks the ninth time in the

Dutcher/Fisher era that an SDSU player has been perfect from three-point range, minimum four

Totaled a then season-best 8 points, including his first game of the year with multiple triples, at

Shot 66.7 percent (6-of-9) from the floor, 40.0 percent (2-of-5) from distance, w/ 8 rebs at 2022

Went 50-of-121 (41.3 percent) from the field, including 38-of-94 (a team-best 40.4 percent) from

Reached double-digit scoring six times and the Aztecs were 6-0 in those games, tripling his career

One of two players in the Mountain West to have at least 76 percent of his total field goals coming

Three consecutive double digit scoring games, the longest of his career, started with three straight

Appeared in 27 games and earned the first start of his career vs. Colorado State (1/2).

 Appeared in 29 games off the bench, including a career-high 23 straight from Nov. 22-to-Feb. 22. • A team high 71.4 percent of his field goals were from the bonus distance (20-of-28).

Made his collegiate debut vs. Arkansas-Pine Bluff on Nov. 6, 2018, scoring two points in 11 minutes.

For his career, he averages 0.6 turnovers per game & has a 1.36:1 assist-to-turnover ratio.

Has 27 career games with multiple 3-pointers & the Aztecs are 24-4 in those games and have won 16 of the last 17.

Hit a career-high 26 3-pointers & had seven games in which he hit multiple threes.

Made seven starts in 29 total appearances, playing a career-high 23.5 minutes per game.

(.488 FG%, .469 3FG% & 1.000 FT%), 3.4 rebounds, 2.5 assists & 1.2 steals.

Hit a 3-pointer & was 3-of-3 from the charity stripe vs. Cal State Fullerton (11/7).

Equaled a career-high with 14 points vs. Ohio State (11/21).

Averaged 5.3 points, 2.0 rebounds and 0.9 assists per game.

Set career-highs with 14 pts and five assists at Air Force (1/22).

total of double digit games (from 3 to 9).

3-pointers vs. UC San Diego (12/22).

from beyond the arc (minimum: 50 field goals).

**Quick Hits** 

.

.

.

.

٠

.

Trending

Points	
Season	15 vs. Ohio State (11/21/22)
Career	20 at Wright State (3/3/22)*
	20 vs. Cleveland State (2/26/22)
	20 at Northern Kentucky (2/4/22

#### Rebounds

Season 5 vs. UC Irvine (11/29/22) 5 vs. Ohio State (11/21/22) 12 at West Virginia (11/9/21)\* Career 12 at Milwaukee (2/20/21)\* 12 vs. Cleveland State (2/5/21)\*

#### **Assists**

2 vs. Brigham Young (11/11/22) Season 2 vs. Cal State Fullerton (11/7/22) 4 at Robert Morris (2/11/22)\* Career 4 vs. Michigan Dearborn (1/24/22)\* 4 vs. Ohio Christian (1/7/22)\* 4 vs. Cleveland State (3/9/21)\* 4 vs. Northern Kentucky (3/8/21)\*

#### **Field Goals**

Season	6 vs. Ohio State (11/21/22)
Career	7 vs. Ohio Christian (1/7/22)*
	7 at Detroit (12/26/20)*

#### **Field Goals Attempted**

8 vs. Ohio State (11/21/22) Season 14 vs. Purdue Fort Wayne (2/24/22)\* Career 14 at Northern Kentucky (2/4/22)\*

#### **Three-Point Field Goals**

Season	3 vs. Ohio State (11/21/22)	
<b>C</b>	Г Wetala Crass (0/10/00)*	

curoor		 Jiano	·-/	,	,

#### Three-Point FG Attempted

Season	5 vs. Arizona (11/22/22)
	5 vs. Ohio State (11/21/22)
	5 at Stanford (11/15/22)
Career	10 vs. IUPUI (3/1/22)*

#### **Free Throws**

7 vs. Brigham Young (11/11/22) Season 11 at Robert Morris (2/13/21)\* Career

#### Free Throws Attempted

8 vs. Brigham Young (11/11/22) Season 15 at Robert Morris (2/13/21)\* Career

#### **Steals**

Season	3 vs. Brigham Young (11/11/22)
Career	4 vs. IUPUI (3/1/22)*
	4 vs. Purdue Fort Wayne (2/24/22)*
	4 vs. Northern Kentucky (2/20/22)*
	4 vs. Michigan Dearborn (1/24/22)*
	4 vs. Youngstown State (3/2/21)*
	4 at Robert Morris (2/13/21)*
	4 vs. Detroit (2/23/21)*

#### **Blocked Shots**

Season	
Career	2 vs. Cleveland State (3/9/21)*
	2 at Milwaukee (2/20/21)*
	2 vs. Youngstown State (1/16/21)*
	2 vs. Wright State (1/2/21)*

#### **Minutes Played**

Season 28:10 vs. Arkansas (11/23/22) 48 at Milwaukee (2/20/21)\* Career

\* - at Oakland

First name pronounced MIKE-uh.

As a Junior (2022-23 Season)

steal in just shy of 21 minutes.

• A starter in his last 57 appearances at Oakland.

MW Rankings: No. 20 in 3-PT field goals per game

an Aztec, and for the 19th time in his collegiate career.

seconds left, putting the Aztecs up 71-69 to seal the win.

No. 8 in minutes per game, No. 9 in free throws, No. 15 in minutes

154 in free-throw percentage, No. 285 in free throws, No. 314 in minutes

As a Sophomore at Oakland (2021-22 Season)

• A starter in each of his 30 appearances.

and 11 rebounds at Bowling Green (12/7).

His 179 rebounds were the second most on the squad.

No. 3 among Golden Grizzlies in steals (51) and assists (43).

A wing who can score from all three levels, plays Aztec-level defense and is an accomplished

Debuted as an Aztec vs. Cal State Fullerton (11/7) and finished with 5 points, two assists and a

Scored 9 points at Stanford (11/15), where he knocked down multiple threes for the first time as

Has a season-best 15 pts. vs. Ohio State (11/21) on 6-of-8 FG (75.0 percent), the eight time he

Is 13-26 (50.0) from the field in his last four games, and has averaged 9 points per contest over

Horizon League Rankings: No. 6 in steals per game, No. 7 in free-throw percentage, No. 8 in steals,

NCAA Rankings: No. 105 in steals per game, No. 115 in steals, No. 122 in minutes per game, No.

Reached double figure scoring in 19 games, including three times reaching a career high 20 points at Northern Kentucky (2/4), Cleveland State (2/26) and at Wright State (3/3).

Shot at least 40.0 percent in 17 contests and 50.0 percent or better in 12 games.

(11/9) and 11 each at Bowling Green (12/7) and at Wright State (2/5).

Among 13 games with multiple assists, Oakland was 11-2 in those contests. His 1.15:1 steal to turnover ratio, would have ranked No. 2 on the 2021-22 Aztecs.

Recorded two double doubles 10 points and 12 rebounds at West Virginia (11/9) and 15 points

Totaled double digit rebounds in three contests: matching his career-high with 12 at West Virginia

Grabbed at least five boards in 20 games and the Golden Grizzlies were 14-6 in those contests.

Hit the game-winner against UC Irvine when he drained a 3-pointer from the corner with 2

has shot at least 75 percent with a minimum of four FGA & the first as an Aztec. Recorded consecutive double-digit scoring games w/ 10 vs. Arizona (11/22).

**Quick Hits** 

rebounder.

that span.

# • MICAH PARRISH (MIKE-uh)

#### $GUARD/FORWARD \bullet 6-6 \bullet 200 \bullet JUNIOR - TR$ ROCHESTER, MICH. (RIVER ROUGE HIGH/OAKLAND UNIVERSITY)

2021-22 Horizon League All-Defensive Team 2020-21

Horizon League All-Freshman Team, Three-Time Horizon League Freshman of the Week

		2022	-23	GAM	E-BY-	GAN	ie stat	ISTI	CS				
ł	Opponent	GS	MP	FG	3FG	FT	O-D-R	PF	TP		TO	s	B
1	CAL STATE FULLERTON		21	1-3	1-1	2-2	0-0-0	0	5	2	1	1	0
	BRIGHAM YOUNG		19	0-3	0-2	7-8	0-2-2	0	7	2	1	3	0
	at Stanford		18	3-7	2-5	1-1	0-2-2	4	9	0	0	0	0
	vs. Ohio State		23	6-8	3-5	0-1	0-5-5	1	15	1	0	0	0
	vs. Arizona		25	4-7	2-5	0-0	0-4-4	2	10	0	2	1	0
	vs. Arkansas		28	0-4	0-4	2-2	0-1-1	2	2	1	2	1	0
	UC IRVINE		21	3-7	2-3	1-2	2-3-5	1	9	0	2	1	0
	OCCIDENTAL												_
	TROY												
	vs. Saint Mary's												
	KENNESAW STATE												
	UC SAN DIEGO												
	AIR FORCE												_
	<u>at UNLV</u>												
	at Wyoming												
	NEVADA												
	NEW MEXICO												
	at Colorado State												_
	at Air Force												
	UTAH STATE												
	SAN JOSE STATE												
	at Nevada												
	BOISE STATE												
	<u>at Utah State</u>												
	UNLV												
	at Fresno State												
	COLORADO STATE												
	at New Mexico												
	at Boise State												
	WYOMING												

#### MISCELLANEOUS STATS/SAN DIEGO STATE & OAKLAND RECORD

2022-	23 Season		Career	
Category	Games	OAK W/L	Games	SDSU/OAK W/L
Double-Figure Scoring	2	1-1	35	18-17
15-Point Games	1	1-0	17	8-9
10-Rebound Games	0	0-0	5	0-5
Double Doubles	0	0-0	4	0-4
Led TEAM in Scoring	0	0-0	4	3-1
Led TEAM in Rebounding	1	1-0	13	3-10
Led TEAM in Assists	0	0-0	3	2-1
Multiple Three-Pointers	4	3-1	22	12-10
One Turnover or Less	3	3-0	36	18-18

Long

27 57\*

. . . . .

Current

in the MW in 2021-22 to have scored 363 points, dished out d in his 179 rebounds and he is one of two and the only one	Consecutive Games Consecutive Games Play
est in 2022-23.	Scoring A Point
	One Turnover or Less
teals, Oakland was 12-5, and he averaged 2.6 thefts per	* - Denotes an active streak

 In games in which he had multiple steals, Oakland was 12-5, and he averaged 2.6 thefts per outing.

#### As a Freshman at Oakland (2020-21 Season)

Horizon League Rankings: No. 1 in steals, No. 3 in steals per game, No. 9 in minutes, No. 10 in offensive rebounds, No. 11 in rebounds, No. 14 in double doubles NCAA Rankings: No. 34 in steals, No. 82 in steals per game, No. 137 in offensive rebounds, No. 186 in rebounds, No. 212 in minutes, No. 333 in double doubles Made his college debut at Xavier (11/25) grabbing eight rebounds, dishing out an assist and having three steals with two points.

- Among 29 appearances, earned a starting assignment in each of the last 27 games. •
- Shot over 40.0 percent in 21 games, over 50.0 percent in 19, over 60.0 percent in 15 and 70.0 percent or higher in nine.
- Reached double figure scoring in 14 games, including a season-high 18 points on two occasions: at Detroit (12/26) and at Robert Morris (2/13).
- Hit at least four field goals in 11 contests with a single game-best of seven at Detroit (12/26).
- Nabbed multiple rebounds in 28 games with a season-high 12 coming vs. Cleveland State (2/5) and then matched at Milwaukee (2/20).

Trending

.

- Streak of 57 consecutive starts halted vs. Cal State Fullerton (11/7) and failed to grab at least one rebound for just the second time in his collegiate career (61 games)
- In his last 13 ams., is averaging 12.9 pts on .463 shooting (47-of-102), including 27-of-67 (40.3 percent) beyond the arc & 36-of-43 (83.7 percent) from the line. 3.6 rebs and 1.1 assists in 28.5 minutes per outing.

#### DADDICH CADEED CTATICTICC

<u>rarr</u>	<u>(і)п (</u>	AREER JIA															* - at	Uakland	
Year	G-GS	MinAvg.	FG-FGA	Pct.	3P-3PA	Pct.	FT-FTA	Pct.	OR	DR	Reb	Avg.	PF-D	AT	TO	BS	ST	Pts	Avg.
20-21*	29-27	842-29.0	93-169	.550	15-43	.349	53-75	.707	69	98	167	5.8	79-3	33	32	15	50	254	8.8
21-22*	30-30	1030-34.3	114-259	.440	47-133	.353	88-110	.800	50	129	179	6.0	74-3	43	56	7	51	363	12.1
22-23	7-0	153-22.0	17-39	.436	10-25	.400	13-16	.813	2	17	19	2.7	10-0	6	8	0	7	57	8.1
TOTAL	66-57	2,025-30.7	224-467	.480	72-201	.358	154-201	.766	121	244	365	5.5	163-6	82	96	22	108	674	10.2

### Routinely takes the defensive assignment against the opponents best offensive player. Played double digit minutes in every appearance and was on the floor for 30 or more 25 games. Would have been the fourth player in 43 assists, and totaled 51 steals. Add who will compete in the Mountain We

.

Points
Season
Career

ason	
reer	2 vs. New Mexico (1/31/22)
	2 vs. UNLV (1/24/22)
	2 vs. San Jose State (2/8/21)
	2 vs. Wyoming (1/28/21)
	2 vs. Texas Southern (11/5/19)

Keboun	lds
Season	1 vs. Cal State Fullerton (11/7/22)
Career	1 vs. UNLV (1/24/22)
	1 vs. Colorado State (1/8/22)
	1 vs. San Jose State (2/8/21)
	1 vs. UC Irvine (11/27/20)

#### Assists

eason	1 vs. Cal State Fullerton (11/7/22)
areer	1 vs. Syracuse (3/19/21)
	1 vs. Wyoming (1/30/21)
	1 at Air Force (1/22/21)
	1 vs. St. Katherine (12/2/20)
	1 vs. New Mexico (2/11/20)
	1 vs. Cal Poly (12/28/19)

#### Field Goals

eason	
areer	1 vs. New Mexico (1/31/22)
	1 vs. UNLV (1/24/22)
	1 vs. San Jose State (2/8/21)
	1 vs. Wyoming (1/28/21)
	1 vs. Texas Southern (11/5/19)

#### Field Goals Attempted

2 vs. San Diego Christian (12/18/19)
2 vs. Texas Southern (11/5/19)

#### **Three-Point Field Goals**

Career

(

#### **Three-Point FG Attempted**

Season	
Career	1 vs. San Diego Christian (12/18/19

#### **Free Throws**

Season	
Career	1 vs. Cal Poly (12/28/19)

#### **Free Throws Attempted**

2602011	
Career	2 vs. Cal Poly (12/28/19)

#### Steals

Season Career 1 vs. UNLV (1/24/22) 1 vs. San Jose State (2/8/21) 1 vs. Wyoming (1/30/21) 1 at Air Force (1/22/21) 1 vs. Texas Southern (11/5/19)

#### **Blocked Shots**

Season Career

#### **Minutes Played**

Season	3:48 vs. Cal State Fullerton (11/7/22
Career	4 vs. San Diego Christian (12/18/19

**Quick Hits** 

•

•

.

•

•

.

.

•

•

.

•

•

**High School** 

2018-19.

Made his collegiate debut vs. Texas Southern (11/5).

Second assist came versus New Mexico (2/11).

Averaged 0.3 points, 0.2 assists, 0.1 steals in 1.6 minutes per game.

Bucket came vs. Texas Southern where he also picked up his steal.

• A 2019 graduate of Westchester High School in Los Angeles, Calif.

Was named to the academic honor roll in each of his four years.

As A Freshman (2019-20 Season)

12/28 (vs. Cal Poly).

and 3.0 rebounds per game.

Also competed in track and field.

# 4 • JARED BARNETT

#### **GUARD** • 6-1 • 155 • SENIOR - SQ PLAYA VISTA, CALIF. (WESTCHESTER HIGH)

Went 1-of-6 from the floor (16.7 percent) and 1-of-2 from the free throw line (50.0 percent).

Free throw was hit against Cal Poly (12/28), where he also recorded his first collegiate assist.

Appeared in a season-high three consecutive games, from 12/18 (vs. San Diego Christian) to

Earned second-team All-Western League honors as a senior after averaging 13.0 points, 6.0 assists

Helped guide the Comets to a 24-5 record and a berth in the Los Angeles City Section finals in

Saw a season-high four minutes of floor time against San Diego Christian (12/18).

### Mountain West Scholar-Athlete, Academic All-Mountain West

	ick Hits A non-scholarship player who has appeared in 27 games (26-1) in his three seasons as an Aztec.	2022-23 GAME-BY-GAME STATISTICS											
	A non-scholarship player who has appeared in 27 games (20-1) in his three seasons as an Aztec.	Opponent	GS	MP	FG	3FG	FT	O-D-R	PF	TP	A T	0	5 B
		CAL STATE FULLERTON		4	0-0	0-0		0-1-1	0	0	1	2	J 0
ls	A Senior (2022-23 Season)	BRIGHAM YOUNG		DNP									
	Had a rebound and an assist, both matching a career-high, vs. Cal State Fullerton (11/7).	at Stanford		DNP									
	<b>3</b> , <b>3</b> , <b>4</b> , <b>1</b>	<u>vs. Ohio State</u>		DNP									
	A Juntar (2021, 22 Concert)	vs. Arizona		DNP									
15	A Junior (2021-22 Season)	<u>vs. Arkansas</u>		DNP									-
,	Made eight appearances all off the bench, with his season debut coming vs. Georgetown (11/25).	UCIRVINE		DNP									
	Saw a career-high 18 minutes of action, including a season-high 3:13 vs. New Mexico (1/31).	OCCIDENTAL TROY											
,	Scored buckets against UNLV (1/24) and New Mexico (1/31) matching a career high.	vs. Saint Marv's											
		KENNESAW STATE											
	Snatched his first offensive board vs. UNLV (1/24) and had a defensive rebound vs. Colorado	UC SAN DIEGO											
	State (1/8).	AIR FORCE											
	Lone assists came vs. New Mexico (1/31) and had a steal vs. UNLV (1/34).	at UNLV											
		at Wyoming											
		NEVADA											
۱s	A Sophomore (2020-21 Season)	NEW MEXICO											
	Made his season debut vs. UC Irvine (11/27) and grabbed his first collegiate rebound.	at Colorado State											
	In a season-high 3:44 of action vs. St. Katherine (12/2) picked up his first assist and attempted	at Air Force											
	his first shot of the senson.	UTAH STATE SAN JOSE STATE											
		at Nevada											
	Grabbed his first steal of the year at Air Force (1/22).	BOISE STATE											
	Sank his first bucket of the season vs. Wyoming (1/28).	at Utah State											
,	Had an assist & a steal vs. Wyoming (1/30).	UNLV											
	1 8.1.1	at Fresno State										-	
	Scored his second bucket of the year vs. San Jose State (2/8) and added a steal and rebound in	COLORADO STATE											
	the game.	at New Mexico											
,	Totaled one assist vs. Syracuse in the NCAA Tournament (3/19).	at Boise State											
		WYOMING											

2020-21

#### MISCELLANEOUS STATS/SAN DIEGO STATE RECORD

2022-	23 Season		Career	
Category	Games	SDSU W/L	Games	SDSU W/L
Double-Figure Scoring	0	0-0	0	0-0
15-Point Games	0	0-0	0	0-0
Led SDSU in Scoring	0	0-0	0	0-0
Led SDSU in Rebounding	0	0-0	0	0-0
Led SDSU in Assists	0	0-0	0	0-0
Multiple Three-Pointers	0	0-0	0	0-0
One Turnover or Less	0	0-0	26	25-1

Consecutive Games	Current	Long
Consecutive Games Played	-	5
Without Fouling Out	27	27*
Scoring A Point	-	2
At Least One Three-Pointer	-	
One Turnover or Less	-	26
* - Denotes an active streak		

#### RARNETT CAREER STATISTICS

PANI		ANELN JIA																	
Year	G-GS	MinAvg.	FG-FGA	Pct.	3P-3PA	Pct.	FT-FTA	Pct.	OR	DR	Reb	Avg.	PF-D	AT	TO	BS	ST	Pts	Avg.
19-20	10-0	16-1.6	1-6	.167	0-1	.000	1-2	.500	0	0	0	0.0	5-0	2	2	0	1	3	0.3
20-21	8-0	17-2.1	2-3	.667	0-0	.000	0-0	.000	0	2	2	0.3	1-0	4	3	0	3	4	0.5
21-22	8-0	18-2.3	2-4	.500	0-0	.000	0-0	.000	1	1	2	0.3	0-0	1	1	0	1	4	0.5
22-23	1-0	4-4.0	0-0	.000	0-0	.000	0-0	.000	0	1	1	1.0	0-0	1	2	0	0	0	0.0
TOTAL	27-0	55-2.0	5-13	.385	0-1	.000	1-2	.500	1	4	5	0.2	6-0	8	8	0	5	11	0.4

Е	U.	H	I	Þ

r UIII S	
Season	15 vs. Ohio State (11/21/22)
Career	16 vs. Boise State (3/12/22)
	16 vs. Georgetown (11/25/21)

#### Dah

Season	4 vs. UC Irvine (11/29/22)
Career	6 vs. Creighton (3/17/22)
	6 vs. New Mexico (1/31/22)
	6 vs. Colorado State (1/8/22)

#### Assists

Season	6 at Stanford (11/15/22)
	6 vs. Cal State Fullerton (11/7/22)
Career	6 at Stanford (11/15/22)
	6 vs. Cal State Fullerton (11/7/22)
	6 vs. Wyoming (1/28/21)

#### **Field Goals**

Season	6 vs. Ohio State (11/21/22)
Career	6 vs. Ohio State (11/21/22)
	6 vs. Georgetown (11/25/21)
	6 at Utah State (1/16/21)

#### Field Goals Attempted Season 12 vs. Ohio State (11/21/22) Career 14 vs. Southern California (11/26/21)

#### Three-Point Field Goals

2 at Stanford (11/15/22)) Season Career 3 vs. Boise State (3/12/22) 3 vs. Georgetown (11/25/21)

#### Three-Point FG Attempted

4 vs. Cal State Fullerton (11/7/22) Season 6 vs. Arizona State (11/18/21) Career

#### Free Throws

Season	3 vs. Arkansas (11/23/22)
	3 at Stanford (11/15/22)
Career	5 vs. UC Riverside (11/9/21)
	5 vs. Nevada (3/12/21)

#### **Free Throws Attempted**

Season	5 vs. Arkansas (11/23/22)
Career	7 vs. Nevada (3/12/21)
	7 at Fresno State (2/20/21)

#### **Steals**

Season	6 vs. Brigham Young (11/11/22)	
Career	6 vs. Brigham Young (11/11/22)	

#### **Blocked Shots**

Season	1 vs. UC Irvine (11/29/22)
	1 at Stanford (11/15/22)
Career	1 vs. UC Irvine (11/29/22)
	1 at Stanford (11/15/22)
	1 at Utah State (1/26/22)
	1 vs. Boise State (1/22/22)
	1 vs. Colorado State (1/8/22)
	1 vs. Long Beach State (11/30/21)
	1 vs. Pepperdine (12/6/20)

#### Minutos Plavod

Season	31:20 vs. Ohio State (11/21/22)
Career	35:16 at San Jose State (2/9/22)

# **Quick Hits**

As a Sophomore (2021-22 Season) MW Rankings: No. 2 in steals

As A Freshman (2020-21 Season)

Air Force (1/22 & 1/24).

•

NCAA Rankings: No. 104 in steals per game, No. 191 in steals

• Led the team and was second in the Mountain West in steals (46).

Utah State on 1/16/21) for SDSU in the last 26 years.

Mitchell scored 17 points at Air Force on Feb. 21, 2018.

(Kyle Spain & Richie Williams in 2005-06).

before a wrist injury sidelined him for 40 days.

 In the first seven games, averaged 9.7 points on 45.8 percent shooting (22-of-48), 47.1 percent from distance (8-of-17) and 72.7 percent from the line (16-of-22), 2.1 rebounds and 2.0 assists,

Scored a career-best 16 points (6-of-6 FG & 3-of-3 3FG) vs. Georgetown in the semifinal of the Paycom Wooden Legacy (the first SDSU player in 26 seasons to post a perfect night shooting from the field with at least six field goal attempts and at least three 3-point field goal attempts).

Is the only player, regardless of class, to compile at least 13 points & five steals off the bench (at

Combine his 13 pts & 5 steals at Utah State & he is just the third San Diego State true freshman to have at least that many points and steals in a game since the start of the 1996-97 season

Was the only freshman on the roster to appear in all 28 aames and earned his first two starts at

His 13 pts at Utah State (1/16) are the most by a San Diego State true freshman since Matt

Made his collegiate debut in the season opener vs. No. 22/21 UCLA (11/25).

# LAMONT BUTLER

#### GUARD • 6-2 • 195 • JUNIOR - 2L MORENO VALLEY, CALIF. (RIVERSIDE POLY HIGH)

2021-22 Mountain West All-Defensive Team Paycom Wooden Legacy All-Tournament Team 2020-21

Mountain West Scholar-Athlete, Academic All-Mountain West

2	<u>lick Hits</u>		2022	2-23	GAM	E-BY-	GAN	e stat	ISTIC	S			
	A physical guard who can score from all three levels and is an elite defender.					070			DE	70			
	Was the only Aztec true freshman (2020-21) to start back-to-back games since Nathan Mensah	Opponent CAL STATE FULLERTON	GS	<u>MP</u> 23	FG 5-10	3FG 1-4	<u>FT</u> 0-0	0-D-R 0-3-3	2 2	<u> (P</u>	<u>A 10</u>	5	<u>لة</u>
	on March 15 & 16, 2019 and is just the third freshman in the last five seasons to start a game for	CAL STATE FULLERIUN BRIGHAM YOUNG	*	23	<u>5-10</u> 2-4	1-4		0-3-3	<u>3</u>	5	<u>0</u> 1 <u>4</u> 4	4	0
	SDSU (Matt Mitchell & Nathan Mensah).	at Stanford	*	28	3-5	2-3		0-0-0	1	11	6 0	1	ī
		vs. Ohio State	*	31	6-12	1-3		0-2-2	2	15	3 0	1	Ō
	Is the 25th Aztec since the start of the 1999-00 season to finish a game with a 6:1 assists-to-turn-	vs. Arizona	*	25	2-8	0-2	0-0	0-0-0	4	4	1 5	1	0
	over ratio (vs. Cal State Fullerton - 11/7/22) and if you include his 4 steals, he is one of two	<u>vs. Arkansas</u>	*	22	3-9	0-1		0-2-2	2	9	0 3	1	0
	SDSU players, and the first since Deandre Moore vs. Wyoming on 3/1/01.	UC IRVINE	*	30	3-7	0-3	0-0	0-4-4	4	6	4 1	3	1
	Since the start of the Dutcher/Fisher era (1999-00) is just the second Aztec to have four steals &	OCCIDENTAL											-
		TROY											-
	a 6:1 assist-to-turnover ratio in a game (also Deandre Moore vs. Wyoming on March 1, 2001). He	<u>vs. Saint Mary's</u> KENNESAW STATE											-
	did it in the season opener vs. Cal State Fullerton (11/7).	UC SAN DIEGO											-
		AIR FORCE											-
۱.	a Junior (2022-23 Season)	at UNLV											_
-		at Wyoming											_
-	<u>V Rankings:</u> No. 4 in steals, No. 10 in assists-to-turnover, No. 11 in assists	NEVADA											_
10	<u>AA Rankings:</u> No. 30 in steals per game, No. 33 in steals	NEW MEXICO											_
,	Scored 11 pts vs. Cal State Fullerton (11/7) with three boards and a game-high 6 assists & 1	at Colorado State											-
	turnover and four steals. Since the start of the Dutcher/Fisher era (1999-00) he is just the second	at Air Force											-
		UTAH STATE SAN JOSE STATE											-
	Aztec to have four steals and a 6:1 assist-to-turnover ratio in a game (also Deandre Moore vs.	at Nevada											-
	Wyoming on March 1, 2001).	BOISE STATE											-
•	Back-to-back double digit scoring games for the first time this season, at Stanford (11/15) & vs.	at Utah State											_
	Ohio State (11/21), incl. a season-best 15 pts. vs. Ohio State, where he matched a career-high	UNLV											_
	· · · · · · · · · · · · · · · · · · ·	at Fresno State											_
	6 FG.	COLORADO STATE											_
		at New Mexico											-
١s	a Sophomore (2021-22 Season)	at Boise State											-
	W Rankinas: No. 2 in staals	WYOMING											-

#### MISCELLANEOUS STATS/SAN DIEGO STATE RECORD

2022-	23 Season		Career	
Category	Games	SDSU W/L	Games	SDSU W/L
Double-Figure Scoring	3	3-0	15	12-3
Led SDSU in Scoring	0	0-0	2	1-1
Led SDSU in Rebounding	0	0-0	0	0-0
Led SDSU in Assists	2	2-0	10	9-1
Multiple Three-Pointers	1	1-0	8	5-3
Multiple Steals	2	2-0	22	19-3
One Turnover or Less	2	2-0	34	28-6

onsecutive Games	Current	
insecutive Games Played	27	
oring A Point	12	
ne Turnover or Less	1	
Donotos an activo stroak		

Co

<u>Co</u>

Sci

#### Trending

- The team is 47-15 in games in which he has played, and is 25-9 in his starts, where he is averaging 6.1 points, 1.9 rebounds & 2.0 assists.
- His 10 assists in the first two games of 2022-23 equals the best two game total in his collegiate career. •
- Has begun 2022-23 with a career-best 1.22:1 assist-to-turnover & 0.85 steals-to-turnover ratios.
- In three games in the 2022 Mountain West tournament averaged 9.7 points on 52.9 percent shooting (9-of-17) and 2.3 assists.
- In two of the teams first three games has recorded six assists and one or few turnovers.
- In 14 career neutral site games is shooting 42.2 percent from the field (38-of-90), including 37.5 from the bonus distance (12-of-32), while averaging 7.7 points, 1.6 rebs. & . assists and 1.0 steals.

#### **BUILTIER CAREER STATISTICS**

Year	G-GS	MinAvg.	FG-FGA	Pct.	3P-3PA	Pct.	FT-FTA	Pct.	OR	DR	Reb	Avg.	PF-D	AT	TO	BS	ST	Pts	Avg.
20-21	28-2	349-12.4	40-101	.396	9-31	.290	32-48	.667	5	43	48	1.7	49-1	43	35	1	24	121	4.3
21-22	27-25	685-25.4	70-179	.391	23-70	.329	34-44	.773	11	46	57	2.1	67-1	57	53	4	46	197	7.3
<u>22-23</u>	7-7	182-26.0	24-55	.436	5-18	.278	8-11	.727	0	13	13	1.9	20-0	24	14	2	17	61	8.7
TOTAL	62-34	1215-19.6	134-335	.400	37-119	.311	74-103	.718	16	102	118	1.9	136-2	124	102	7	87	379	6.1

#### SEASON HIGHS

Points Season

Rebounds Season

Assists

Season

Field Goals

Season
Field Goals Attempted

Season

Three-Point Field Goals Season

Three-Point FG Attempted
Season

Free Throws Season

Free Throws Attempted
Season

<u>Steals</u> Season

Blocked Shots Season

Minutes Played Season



# 10 • CAM LAWIN (Iah-WEEN)

GUARD • 6-3 • 175 • FRESHMAN - HS CHICAGO, ILL. (ORR ACADEMY)

#### Quick Hits

• A non-scholarship player who is in his first seasons as an Aztec.

#### <u>High School</u>

• A 2022 graduate of Orr High School in Chicago, Ill.

- As a senior was a fourth-team *Chicago Sun-Times* All-City Team performer.
- Chose to attend San Diego State after offers from De Paul and Detroit Mercy.

Opponent	GS	MP	FG	3FG	FT	O-D-R	PF	TP	A	TO	s	B
CAL STATE FULLERTON		DNP										
BRIGHAM YOUNG		DNP										
at Stanford		DNT										
vs. Ohio State		DNT										
vs. Arizona		DNT										
<u>vs. Arkansas</u>		DNT										
UC IRVINE		DNP										
OCCIDENTAL												
TROY												
vs. Saint Mary's												
KENNESAW STATE												
UC SAN DIEGO												
AIR FORCE												
at UNLV												
at Wyoming												
NEVADA												
NEW MEXICO												
at Colorado State												
at Air Force												
UTAH STATE												
SAN JOSE STATE												
at Nevada												
BOISE STATE												
at Utah State												
UNLV												
at Fresno State												
COLORADO STATE												
at New Mexico												
at Boise State												
WYOMING												

2022-23 GAME-BY-GAME STATISTICS

#### MISCELLANEOUS STATS/SAN DIEGO STATE RECORD

2022-:	23 Season		Career	
Category	Games	SDSU W/L	Games	SDSU W/L
Double-Figure Scoring	0	0-0	0	0-0
15-Point Games	0	0-0	0	0-0
Led SDSU in Scoring	0	0-0	0	0-0
Led SDSU in Rebounding	0	0-0	0	0-0
Led SDSU in Assists	0	0-0	0	0-0
Multiple Three-Pointers	0	0-0	0	0-0
One Turnover or Less	0	0-0	9	9-0

Consecutive Games	Current	Long

Consecutive Games Playea	-	-
Without Fouling Out	-	
Scoring A Point	-	
At Least One Three-Pointer	-	
One Turnover or Less	-	
* - Denotes an active streak		

#### LAWIN CAREER STATISTICS

Year	G-GS	MinAvg.	FG-FGA	Pct.	3P-3PA	Pct.	FT-FTA	Pct.	OR	DR	Reb	Avg.	PF-D	AT	TO	BS	ST	Pts	Avg.
22-23		-										•							-

Points Season

.

Rebounds Season

Assists

Season

Field Goals Season

Field Goals Attempted
Season

Three-Point Field Goals Season

Three-Point FG Attempted Season

Free Throws Season

Free Throws Attempted Season

Season

Blocked Shots Season

Minutes Played Season 3:48 vs. Cal State Fullerton (11/7/22)



# **11 • DEMARSHAY JOHNSON JR.**

#### FORWARD • 6-10 • 235 • REDSHIRT FRESHMAN - HS OAKLAND, CALIF. (SALESIAN COLLEGE PREP)

#### <u>Quick Hits</u>

 In four high school seasons, led his team to a 101-12 record, including a 37-0 mark in Tri-County Athletic League (TCAL) player.

#### As A Sophomore (2022-23 Season)

• Appeared in his first game as an Aztec playing 4 minutes vs. Cal State Fullerton (11/7).

#### As A Freshman (2021-22 Season)

Utilized his redshirt season.

#### High School

- A 2021 graduate of Salesian College Prep in Richmond, California.
- A three-star recruit according to Rivals and 247Sports, who also had him rated as the No. 27 center in the nation.
- The program won three TCAL championships and back-to-back (2017-18 & 2018-19) CIF North Coast Section Division III titles.
- As a sophomore earned honorable mention All-TCAL distinction as Salesian went 31-1, including 10-0 in league play.
- As a junior (2019-20) Salesian posted a 25-7 record, were TCAL champions with a 10-0 mark, and reached the semifinals of the CIF North Coast Section Open Division playoffs.
- In each of his first three years, Salesian finished the season nationally ranked No. 16 (2017-18), No. 14 (2018-19) and No. 31 (2019-20) according to maxpreps.com.
- Selected San Diego State among offers from UNLY, Pepperdine, and Cal Poly among others.

#### 2022-23 GAME-BY-GAME STATISTICS

Opponent	GS	MP	FG	3FG	FT	O-D-R	PF	TP	A	TO	s	B
CAL STATE FULLERTON		4	0-0	0-0	0-0	0-0-0	1	0	0	0	0	0
BRIGHAM YOUNG		DNP										
at Stanford		DNP										
<u>vs. Ohio State</u>		DNP										
vs. Arizona		DNP										
<u>vs. Arkansas</u>		DNP										
UC IRVINE		DNP										
OCCIDENTAL												
TROY												
<u>vs. Saint Mary's</u>												
KENNESAW STATE												
UC SAN DIEGO												
AIR FORCE												
at UNLV												
<u>at Wyoming</u>												
NEVADA												
NEW MEXICO												
at Colorado State												
<u>at Air Force</u>												
UTAH STATE												
SAN JOSE STATE												
at Nevada												
BOISE STATE												
<u>at Utah State</u>												
UNLV												
at Fresno State												
COLORADO STATE												
at New Mexico												_
at Boise State												
WYOMING												

#### MISCELLANEOUS STATS/SAN DIEGO STATE RECORD

2022-	23 Season		Career	
Category	Games	SDSU W/L	Games	SDSU W/L
Double-Figure Scoring	0	0-0	0	0-0
15-Point Games	0	0-0	0	0-0
Double Figure Rebounds	0	0-0	0	0-0
Led SDSU in Scoring	0	0-0	0	0-0
Led SDSU in Rebounding	0	0-0	0	0-0
Led SDSU in Assists	0	0-0	0	0-0
Multiple Blocked Shots	0	0-0	0	0-0
One Turnover or Less	1	1-0	1	1-0

Consecutive Games	Current	Long
Consecutive Games Played	1	1*
Without Fouling Out	1	]*
Scoring A Point	-	
At Least One Three-Pointer	-	
One Turnover or Less	1	]*

\* - Denotes an active streak

JOHI	ISON J	IR. CAREE	R STATIS	<b>TICS</b>															
Year	G-GS	MinAvg.	FG-FGA	Pct.	3P-3PA	Pct.	FT-FTA	Pct.	OR	DR	Reb	Avg.	PF-D	AT	TO	BS	ST	Pts	Avg.
22-23	1-0	4-4.0	0-0	.000	0-0	.000	0-0	.000	0	0	0	0.0	1-0	0	0	0	0	0	0.0

-					-	
μ	2	۲	P	1	٠	1
	U.		н	I		

I UIII J	
Season	21 vs. Arizona (11/22/22)
	21 vs. Brigham Young (11/11/22)
Career	39 vs. Abilene Christian (3/11/22)
Reboun	ds
~	0 . C. f 1 (11 /1 5 /00)

### Season 3 at Stanford (11/15/22) 3 vs. Brigham Young (11/11/22) Career 8 vs. Utah Valley (1/12/22)\*

#### Assists

 Season
 6 at Stanford (11/15/22)

 Career
 13 vs. Portland (12/30/20)\*

#### **Field Goals**

 Season
 6 vs. Arizona (11/22/22)

 6 vs. Brigham Young (11/11/22)
 6 vs. Cal State Fullerton (11/7/22)

 Career
 12 vs. UC San Diego (12/12/21)\*

#### Field Goals Attempted

Season	16 vs. Arizona (11/22/22)
Career	24 at Long Beach State (12/6/20)*

#### Three-Point Field Goals

Season 4 vs. Cal State Fullerton (11/7/22) Career 5 at California Baptist (3/5/21)\* 5 at Dixie State (2/6/21)\* 5 at Long Beach State (12/6/20)\*

#### Three-Point FG Attempted

Season	7 vs. Arizona (11/22/22)
Career	12 at California Baptist (3/5/21) *

#### **Free Throws**

Season	8 vs. Arizona (11/22/22)
Career	17 vs. Abilene Christian (3/11/22)*

#### Free Throws Attempted

Season 9 vs. Arizona (11/22/22) Career 20 vs. Abilene Christian (3/11/22)\*

#### <u>Steals</u>

Season	4 at Stanford (11/15/22)
Career	6 vs. UC San Diego (12/12/21)*
	6 vs. McNeese (12/1/21)*

#### **Blocked Shots**

Season Career 2 vs. CSUN (11/30/20)\*

#### Minutes Played

Season34:55 vs. Brigham Young (11/11/22)Career42 at California Baptist (1/17/22) \*

\* - at Seattle U



# 12 • DARRION TRAMMELL (DAIRY-on trah-MEL)

#### **GUARD • 5-10 • 175 • SENIOR - TR**

MARIN CITY, CALIF. (ST. IGNATIUS HIGH/CITY COLLEGE OF SAN FRANCISCO/SEATTLE U)

NABC First Team All-District 6, First Team All-Western Athletic Conference (WAC), WAC All-Defensive Team, WAC All-Tournament Team 2020-21

#### NABC First Team All-District 6, First-Team All-WAC, WAC All-Newcomer Team, WAC All-Tournament Team, Two-Time WAC Player of the Week

#### Quick Hits

- Can play both point and shooting guard & score from all three levels.
- One of four players in Division I who totaled at least 539 points, dished out at least 157 assists and had a 1.73:1 assist-to-turnover ratio and if you add his 5-10 height to the mix, he is the only player to accomplish those statistics in 2021-22.
- Left Seattle U ranked on its career lists, No. 2 in free throw percentage (.840), No. 2 in steals average (2.3/g), No. 3 in assists average (5.1), No. 9 in steals (123) and No. 10 in scoring average (18.7 ppg).
- Named Mountain West Player of the Week (Nov. 14)

#### As a Senior (2022-23 Season)

<u>MW rankings:</u> No. 5 in steals, No. 6 in assist-to-turnover ratio, No. 8 in free throw percentage, No. 12 in assists, No. 16 in scoring, No. 20 in minutes played, No. 21 in 3-PT field goals per game <u>NCAA Rankings:</u> No. 68 in steals per game, No. 58 in steals

- Made his Aztec debut vs. Cal State Fullerton (11/7) & totaled a team-high 18 pts on 6-of-7 shoot ing, incl. 4-of-5 from behind the arc.
- Is the first Aztec to shoot at least .857 (6-of-7 FG) with a minimum 6 made field goals in an SDSU debut since the start of the 1996-97 season.
- Led the team with six assists and four steals at Stanford (11/15).
- Matched a season-best w/ 21 pts. vs. Arizona (11/22).
- Tallied 44 points (14.67 ppg.) over three games at the Maui Jim Maui Invitational.

#### As a Junior at Seattle U (2021-22 Season)

<u>WAC Rankings:</u> No. 1 in assists, No. 1 in assists per game, No. 1 in steals, No. 1 in steals per game, No. 2 2 in free throws, No. 3 in free throw attempts, No. 5 in points, No. 5 in free-throw percentage, No. 5 in points per game, No. 6 in field goal attempts, No. 6 in minutes per game, No. 7 in field goals, No. 2 7 in field-goal percentage, No. 8 in assist-to-turnover ratio, No. 8 in minutes, No. 9 in 3-point field w goal attempts

<u>NCAA Rankings:</u> No. 5 in steals, No. 5 in steals per game, No. 19 in free throws, No. 33 in free throw attempts, No. 39 in assists per game, No. 45 in assists, No. 96 in points per game, No. 110 in points, No. 116 in free-throw percentage, No. 143 in field goal attempts, No. 177 in assist-to-turnover ratio

- Ranked as the 5th most productive pick and roll scorer in the nation (6.9 ppg) according to Synergy Sports.
- In the 21 games in which he made a minimum of four field goals, the team was 15-6, and in the 16 games in which he shot at least 40.0 percent from the floor, the Redhawks were 11-5.
- Reached double figure scoring in 28-of-31 games averaging 17.3 ppg (No. 5 in the WAC).
- Led the WAC in steals (78), assists (155) and assists per game.

#### As a Sophomore at Seattle U (2020-21 Season)

<u>NCAA Rankings:</u> No. 17 in free throws, No. 19 in points per game, No. 33 in assists per game, No. 34 in free throw attempts, No. 36 in free-throw percentage, No. 38 in steals per game, No. 43 in points, No. 47 in assists, No. 47 in minutes per game, No. 51 in steals, No. 56 in field goal attempts, No. 115 in field goals

- Led the WAC (No. 19 nationally) in scoring at 20.5 ppg, reaching double figure scoring 21 times, including 11 games of 20 or more and three games of 30 or more points. Made at least three buckets in every contest, led by a single-game best 11 field goals at Dixie State (2/6) and also knocked down 10 baskets at Long Beach State (12/6) and at Dixie
- State (2/5). The two Dixie State games marked the sixth time since the start of the 2008-09 season that a Redhawk made 10 or more buckets in back-to-back games

  Ranked No. 33 nationally and No. 3 in the WAC in assists (5.3/g).
- Led the conference and was No. 36 nationally with a 86.6 percent shooting mark from the line.

#### **Trending**

- Has 53 career games scoring at least 10 points and his team is 34-19 in those contests.
  - Knocked down at least one FG in the first 56 games of his collegiate career, a streak broken at Stanford (11/15).
- In his last nine games, is avg. 18.0 points on 42-of-99 shooting (42.4 percent), incl. 14-of-38 from distance (36.8 percent) and 53-of-63 from the line (84.1 percent), while grabbing 2.8 boards, and dishing out 3.0 assists.
- For his career, he has a 1.68:1 assist-to-turnover ratio on 304 dimes in 61 career games.
- Became the fourth active player in the nation to score at least 1,000 points, while shooting at least 40.0 percent from the floor, and dish out 300 assists since the start of the 2020-21 season.

#### **TRAMMELL CAREER STATISTICS**

IKAN		VAREER 3	JICIAIO	.)													- *-	at Seattle U	<u> </u>
Year	G-GS	MinAvg.	FG-FGA	Pct.	3P-3PA	Pct.	FT-FTA	Pct.	OR	DR	Reb	Avg.	PF-D	AT	TO	BS	ST	Pts	Avg.
20-21*	23-18	820-35.7	148-359	.412	46-132	.348	129-149	.866	14	73	87	3.8	57-2	123	79	6	45	471	20.5
21-22*	31-31	1036-33.5	162-403	.402	54-158	.342	161-196	.821	15	102	117	3.8	70-1	157	91	4	80	539	17.4
<u>22-23</u>	7-7	206-29.4	27-70	.386	10-29	.345	28-34	.824	1	14	15	2.1	13-0	24	11	0	15	92	13.1
TOTAL	61-56	2062-33.8	337-832	.405	110-319	.345	318-379	.839	30	189	219	3.6	140-3	304	181	10	140	1102	18.1

		2022	-23	GAM	E-BY-	GAM	e stat	ISTI	CS				
d	Opponent	GS	MP	FG	3FG	FT	O-D-R	PF	TP	A	TO	s	B
er	CAL STATE FULLERTON	*	24	6-7	4-5	2-2	0-2-2	1	18	1	2	3	0
	BRIGHAM YOUNG	*	35	6-13	3-5	6-8	1-2-3	1	21	4	1	1	0
	at Stanford	*	29	0-5	0-2	6-7	0-3-3	3	6	6	1	4	0
s	vs. Ohio State	*	23	1-8	0-3	4-6	0-2-2	1	6	4	1	1	0
q	vs. Arizona	*	30	6-16	1-7	8-9	0-2-2	4	21	2	1	3	0
y	vs. Arkansas	*	34	5-13	1-4	2-2	0-2-2	0	13	2	2	2	0
	UC IRVINE	*	31	3-8	1-3	0-0	0-1-1	3	7	5	3	1	0
	OCCIDENTAL												_
	TROY												
	vs. Saint Mary's												
,	KENNESAW STATE												
	UC SAN DIEGO												
	AIR FORCE												
	at UNLV												
ŀ-	at Wyoming												
	NEVADA												
	NEW MEXICO												
U	at Colorado State												_
	at Air Force												
	UTAH STATE												
	SAN JOSE STATE												
	at Nevada												
	BOISE STATE												_
	<u>at Utah State</u>												
	UNLV												
	at Fresno State												
). r	COLORADO STATE												
5	at New Mexico												_
).	at Boise State												
d	WYOMING												
-													

2021-22

#### MISCELLANEOUS STATS/SAN DIEGO STATE & SEATTLE U RECORD

2022-:	23 Season		Career	
Category	Games	SDSU W/L	Games	SDSU/SU W/L
Double-Figure Scoring	4	2-2	53	34-19
15-Point Games	3	2-1	40	25-15
Double-Figure Assists	0	0-0	1	1-0
Double Doubles	0	0-0	1	1-0
Led TEAM in Scoring	2	0-1	28	16-12
Led TEAM in Rebounding	0	0-0	6	3-3
Led TEAM in Assists	6	4-2	54	34-20
1				
Multiple Steals	4	2-2	37	21-16
One Turnover or Less	4	3-1	12	10-2

. . . . .

onsecutive Games	Current	Long
onsecutive Games Played	26	26*
coring A Point	61	61*
ne Turnover or Less	-	2
- Denotes an artive streak		

- Points
- 23 vs. Brigham Young (11/11/22) Season 23 vs. Brigham Young (11/11/22) Career

#### Rebounds

Season	6 vs. Brigham Young (11/11/22))
Career	8 at West Virginia (3/4/21)*
	8 at Iowa State (2/9/21)*
	8 at Kansas (3/4/20)*
	8 vs. Cleveland State (11/23/18)

#### Assists

Season	3 vs. UC Irvine (11/29/22)
	3 vs. Cal State Fullerton (11/7/22)
Career	3 vs. UC Irvine (11/29/22)
	3 vs. Cal State Fullerton (11/7/22)

#### **Field Goals**

Season	8 vs.	Brigham	Young	(11/11/22)
Career	<b>8</b> vs.	Brigham	Young	(11/11/22)

Field Goals Attempted Season 16 vs. Brigham Young (11/11/22) Career 16 vs. Brigham Young (11/11/22)

#### **Three-Point Field Goals**

Seasor Career

#### **Three-Point FG Attempted**

2 vs. Brigham Young (11/11/22) Season Career 2 vs. Brigham Young (11/11/22) 2 vs. Northwestern State (12/2/20)\*

#### **Free Throws**

7 vs. Brigham Young (11/11/22) Season 12 vs. Purdue Ft. Wayne (11/11/18)+ Career

#### Free Throws Attempted

Season	11 vs. Brigham Young (11/11/22)
Career	14 vs. Purdue Ft. Wayne (11/11/18)+

#### Steals

Season	3 vs. Arizona (11/22/22)
Career	3 vs. Arizona (11/22/22)
	3 vs. UC Irvine (11/21/19)*

#### **Blocked Shots**

Season	1 vs. Ohio State (11/21/22)
	1 vs. Brigham Young (11/11/22)
Career	4 vs. Purdue Ft. Wavne (11/11/18)+

#### Minutes Played

- 28:35 vs. Brigham Young (11/11/22) Season 28:35 vs. Brigham Young (11/11/22) Career
- \* at TCU

+ - at Ohio State

games of 5+ rebounds.

amona the Horned Froas.

rebounds in 19 minutes at West Virginia.

As a Sophomore at TCU (2019-20 Season) Played in all 30 games for the Horned Frogs.

۰

•

.

•

•

.

•

3.9 rebounds per game ranked No. 3 on the team & his 40 offensive boards were the second most

In his most productive college game, went 7-of-10 from the floor, and 6-of-8 from the line with 8

**Quick Hits** 

# 13 • JAEDON LEDEE (JAY-den)

#### FORWARD $\bullet$ 6-9 $\bullet$ 240 $\bullet$ SENIOR - TR HOUSTON, TEXAS (THE KINKAID SCHOOL/OHIO STATE/TCU)

<u>Quick Hits</u>	9	2022-2	23 (	GΔMI	-RY-	-GAM	F STAT	<b>TISTI</b>	rs i			
<ul> <li>First name is pronounced JAY-den.</li> </ul>						07.00				<u> </u>		
• Sat out the 2021-22 season due to NCAA transfer rules.		GS I	MP		3FG	H	0-D-R		<u></u>	A TO	0 5	<u></u>
JUI OUT THE ZUZI-ZZ SEUSON QUE TO INCAA TRUISTEL TOTES.	CAL STATE FULLERTON		18	4-9	0-1	3-6	1-3-4		_11_	3	$\frac{1}{2}$	_0
	BRIGHAM YOUNG		29	8-16	0-2		3-3-6		23	0	31	
As a Senior (2022-23 Season)	at Stanford		22	6-8	0-0	2-2	0-4-4	-	14	_0	10	_0
WW Rankings: No. 15 in free throw percentage	vs. Ohio State		21	2-6	0-0	2-2	1-4-5		<u>6</u>	<u> </u>	10	
<b>o</b> / o	<u>vs. Arizona</u>		15	1-/	0-0	3-4	1-2-3		_5		13	_0
Scored 11 points and dished out a career-best 3 assists vs. Cal State Fullerton (11/7), in his first	<u>vs. Arkansas</u>		15	2-4	0-0		0-1-1	3		0	00	_0
career game as an Aztec.	UCIKVINE		13	0-2	0-1	0-0	1-2-3	0	0	3	0 0	0
0	OCCIDENTAL											
<ul> <li>Totaled 23 points vs. Brigham Young, a career-high, on 8-of-16 FGs, both also career-bests.</li> </ul>	TROY											
Was an efficient 6-of-8 (.750) from the floor in a 14-point effort at Stanford (11/15), his third	vs. Saint Mary's											
straight double digit effort to start his Aztec career.	KEININESAW STATE											
siruigin uoobie uigii eriori io siuri nis Aziec cureer.	UC SAN DIEGO											
	AIR FORCE											
As a Senior (2021-22 Season)	at UNLV											
	at Wyoming											
<ul> <li>Utilized his redshirt season</li> </ul>	NEVADA											
	NEW MEXICO											
As a Junior at TCU (2020-21 Season)	at Colorado State											
	<u>at Air Force</u> UTAH STATE											
<ul> <li>Played in 23 of the team's 26 games, including his first start for the Horned Frogs vs. Providence</li> </ul>												
(12/9).	SAN JOSE STATE at Nevada											_
• Set career-highs in points, points per game, assists, rebounds, minutes, field goals, field goal at-	at Utah State											
tempts and field goal percentage.	at utan state UNLV											_
<ul> <li>Totaled three double figure scoring games including a career-high 20 points at West Virginia (3/4).</li> </ul>	at Fresno State											—
												—
• Ranked No. 5 on the team in points per game (5.8) despite playing fewer minutes than any of the	at New Mexico											—
top-9 regular players.	at Boise State											—
• Twice, at Iowa (2/9) & at Vest Virginia (3/4) equaled a career-best with 8 rebounds, among nine												—
	m romino											

#### MISCELLANEOUS STATS/OHIO STATE-TCU RECORD

2022-	23 Season		Career	SDSU/TCU/OSU
Category	Games	SDSU W/L	Games	W/L
Double-Figure Scoring	3	3-0	13	7-4
15-Point Games	1	1-0	4	2-2
Led TEAM in Scoring	2	2-0	4	2-2
Led TEAM in Rebounding	1	1-0	7	3-4
Led TEAM in Assists	0	0-0	0	0-0
Multiple Blocked Shots	0	0-0	4	4-0
Multiple Steals	1	0-1	5	4-1
Multiple Three-Pointers	0	0-0	0	0-0
One Turnover or Less	6	4-2	75	38-37

Consecutive Games	Current	Long
Consecutive Games Played	30	30*
Without Fouling Out	38	39
Scoring A Point	-	22
At Least One Three-Pointer	-	
One Turnover or Less	5	23
* Denotes an active stand		

starts.

Dished out a single-game high two assists against Oklahoma (12/6).

Made his TCU debut vs. Air Force (11/18) after transferring from Ohio State. His .523 field goal percentage (23-of-44) ranked No. 2 on the squad. 2.9 rebounds per game was 5th best on the team and tops among non-starters. Twice scored a season-high 11 points - vs. Winthrop (12/11) & at Oklahoma (1/18).

Had seven games of 5+ rebounds, including equaling his career-best 8 at Kansas (3/4).

Played double-digit minutes in 17 games with a single-game high 24 vs. UC Irvine.

In 12-of-14 games in which he attempted 2+ field goals, he shot at least 50 percent.

Attempted a season-high 10 free throws vs. Winthrop and sank a season-best 7 at Oklahoma.

Averaged 3.0 points and 1.7 rebounds in 6.6 minutes per game. .

Totaled three steals vs. UC Irvine (11/21), a career-high.

- Reached double-figure scoring three times, including season-highs of 16 points vs. Purdue Fort Wayne (11/11) and at Purdue (3/2). •
- Swatted a season-best 4 shots vs. Purdue Fort Wayne.

As a Freshman at Ohio State (2018-19 Season)

- Grabbed a season-best 8 rebounds vs. Cleveland State. (11/23).
- . Attempted & converted a season-high 14 and 12 free throws, respectively vs. Purdue Fort Wayne.

Made his collegiate debut vs. Purdue Fort Wayne (11/11) and played in 26 games, making two

#### Trending

- Reached double figure scoring in three consecutive games (Cal State Fullerton to Stanford) for the first time in his career.
- In 33 games in which he grabs at least 4 rebounds, he averages 7.0 points on 71-of-131 shooting (.542) and 5.3 rebounds and is 4-0 in the last four games.
- For his career, averages 14.5 points (48.7 FG percentage), 9.9 rebounds, 1.1 steals, 0.9 blocks and 0.8 assists per 40 minutes played.

#### NEE CADEED CTATICTICS

LEDEE	CAKE	EK SIAIIS	IICS														+ - at Ol	nio State	*- at TCU
Year	G-GS	MinAvg.	FG-FGA	Pct.	3P-3PA	Pct.	FT-FTA	Pct.	OR	DR	Reb	Avg.	PF-D	AT	TO	BS	ST	Pts	Avg.
18-19+	26-2	171-6.6	18-47	.383	0-3	.000	41-55	.745	18	27	45	1.7	27-0	6	12	6	3	77	3.0
19-20*	30-0	348-11.6	23-44	.523	0-0	.000	36-51	.706	45	41	86	2.9	75-2	3	14	12	13	82	2.7
20-21*	23-1	350-15.2	49-91	.538	0-4	.000	35-50	.700	40	50	90	3.9	48-0	6	12	3	7	133	5.8
<u>22-23</u>	7-0	131-18.7	23-52	.442	0-4	.000	19-27	.704	7	19	26	3.7	13-0	8	7	2	5	65	9.3
TOTAL	86-3	1001-11.6	113-234	.483	0-11	.000	131-183	.716	110	137	247	2.9	163-2	23	45	23	28	357	4.2

 Points

 Season
 3 vs. Cal State Fullerton (11/7/22)

 Career
 6 vs. Wyoming (1/30/21)

Season Career 2 at Air Force (1/24/21)

<u>Assists</u> Season Career

#### **Field Goals**

 Season
 1 vs. Cal State Fullerton (11/7/22)

 Career
 2 vs. Wyoming (1/30/21)

 2 at Air Force (1/24/21)

#### **Field Goals Attempted**

Season	1 vs. Cal State Fullerton (11/7/22)
Career	3 vs. Long Beach State (11/30/21)
	3 at Air Force (1/24/21)

#### Three-Point Field Goals

Season1 vs. Cal State Fullerton (11/7/22)Career1 vs. Cal State Fullerton (11/7/22)

#### Three-Point FG Attempted

Season1 vs. Cal State Fullerton (11/7/22)Career2 vs. Long Beach State (11/30/21)

#### Free Throws

Season Career 2 vs. Wyoming (1/30/21)

#### Free Throws Attempted

Season

areer	Z vs. wyoming (1/30/21)
	2 at Air Force (1/24/21)

#### Steals

1 vs. Long Beach State (11/30/21)
1 vs. Georgetown (11/25/21)

#### Blocked Shots

Career 1 vs. UNLV (1/24/22)

#### **Minutes Played**

Season1:49 vs. Cal State Fullerton (11/7/22)Career3:44 vs. St. Katherine (12/2/20)

# 14 • CADE ALGER (AL-jer)

#### FORWARD • 6-9 • 195 • JUNIOR - SQ OAKDALE, CALIF. (RIPON CHRISTIAN HIGH/SEATTLE U)

#### Quick Hits

A non-scholarship player who has appeared in 16 games (15-1) in his three seasons as an Aztec.
 His .833 field goal percentage (5-of-6), without minimums applied, was the highest on the squad in 2020-21.

#### As a Junior (2022-23 Season)

• Knocked down his first career 3-pointer vs. Cal State Fullerton (11/7).

#### As a Sophomore (2021-22 Season)

- Appeared in seven games and played a total of 15 minutes, all of the bench.
  - Sank 2-of-8 field goal attempts.
- Set single-season bests with a block vs. UNLV (1/24) and two steals, one each vs. Georgetown (11/25) and Long Beach State (11/30).
- Attempted the first three 3-pointers of his career, including a single-game high two vs. Long Beach State.

#### As a Redshirt Freshman (2020-21 Season)

#### • Made his collegiate debut vs. UC Irvine (11/27).

- Saw a season-high 3:44 of action vs. St. Katherine (12/2).
  - Recorded his first collegiate points at Air Force (1/22).
  - Scored four points and grabbed the first two rebounds of his career at Air Force (1/24).
- Went 2-of-2 from the floor & the line against Wyoming (1/30) to set a career-high w/ 6 pts.
- Scored in back-to-back games (at Air Force 1/22 & 1/24) for the first time in his college career.
- Five consecutive appearances (Jan. 22 at Air Force-to-Feb. 8 vs. San Jose State) are a career-high.

#### As a Freshman at Seattle U (2019-20 Season)

• Utilized his redshirt season.

#### <u>High School</u>

•

•

.

- A graduate of Ripon (Calif.) Christian High School.
- As a senior averaged 18.0 points, 13.2 rebounds and 3.0 assists (according to MaxPreps.com) and finished his career with more than 1,000 points.
- Led his team to a 20-11 record, 10-2 in Trans Valley League (TVL) play, and a berth in the CIF state tournament in 2018-19 and a two-time first-team All-TVL selection.
- In his senior year (2018-19) was named a first-team Front Row Preps All-Region and CalHiSports. com All-State performer as well as D5 Scholar Athlete of the Year.
- As a junior, led team to the CIF Sac-Joaquin Division 6 Section championship, was named Modesto Bee All-District Team and earned the CIF Sac-Joaquin Sportsmanship Award.
- Named team MVP as a sophomore and senior.

#### MISCELLANEOUS STATS/SAN DIEGO STATE RECORD

2022-	23 Season		Career	
Category	Games	SDSU W/L	Games	SDSU W/L
Double-Figure Scoring	0	0-0	0	0-0
15-Point Games	0	0-0	0	0-0
Led SDSU in Scoring	0	0-0	0	0-0
Led SDSU in Rebounding	0	0-0	0	0-0
Led SDSU in Assists	0	0-0	0	0-0
Multiple Three-Pointers	0	0-0	0	0-0
One Turnover or Less	1	1-0	16	15-1

<b>Consecutive Games</b>	Current	Long
Consecutive Games Played	-	5
Without Fouling Out	16	16*
Scoring A Point	2	2*
At Least One Three-Pointer	1	]*
One Turnover or Less	16	16*
* - Denotes an active streak		

ALGE	R CAR	EER STATI	STICS																
Year	G-GS	MinAvg.	FG-FGA	Pct.	3P-3PA	Pct.	FT-FTA	Pct.	OR	DR	Reb	Avg.	PF-D	AT	то	BS	ST	Pts	Avg.
20-21	8-0	17-2.1	5-6	.833	0-0	.000	3-5	.600	2	0	2	0.3	1-0	0	1	0	0	13	1.6
21-22	7-0	15-2.1	2-8	.250	0-3	.000	0-0	.000	0	2	2	0.3	1-0	0	1	1	2	4	0.6
22-23	1-0	2-2.0	1-1	1.000	]-]	1.000	0-0	.000	0	0	0	0.0	0-0	0	0	0	0	3	3.0
ΤΟΤΛΙ	16-0	34-9 1	8-15	522	1-4	250	3-5	600	2	2	4	03	2-0	0	2	1	2	20	1 3



#### 2020-21 Academic All-Mountain West

#### 2022-23 GAME-BY-GAME STATISTICS FG 3FG FT O-D-R PF TP A TO S Opponent CAL STATE FULLERTON MP GS 2 1-1 1-1 0-0 0-0-0 0 3 0 0 0 BRIGHAM YOUNG DNP at Stanford DNP vs. Ohio State INI vs. Arizona INJ vs. Arkansas INJ UC IRVINE INJ OCCIDENTAL TROY vs. Saint Mary's **KENNESAW STATE** UC SAN DIEGO AIR FORCE at UNLV at Wyoming NEVADA NEW MEXICO at Colorado State at Air Force UTAH STATE SAN JOSE STATE at Nevada **BOISE STATE** at Utah State UNLV at Fresno State COLORADO STATE at New Mexico at Boise State WYOMING

12	П	m	s

Season	23 vs. Arkansas (11/23/22)
Career	30 at Wyoming (2/28/22)

#### Rebounds

7 vs. Arkansas (11/23/22) Season 10 - 4x; last vs. Fresno State (3/3/22) Career

#### Assists

Season	2 vs. UC Irvine (11/29/22)
	2 vs. Brigham Young (11/11/22)
	2 vs. Cal State Fullerton (11/7/22)
Career	6 - 5x; last at Utah State (1/26/22)

#### **Field Goals**

9 vs. Arkansas (11/23/22) Season 10 - 4x; last at Wyoming (2/28/22) Career

#### **Field Goals Attempted**

Season	20 vs. Arkansas (11/23/22)
Career	21 vs. Arizona State (12/3/20)*

#### Three-Point Field Goals

Season	4 vs. Ohio State (11/21/22)
Career	5 - 7x; last at Wyoming (2/28/22)

#### **Three-Point FG Attempted**

7 vs. Arkansas (11/23/22) Season 9 - 4x; last at Wyoming (2/28/22) Career

#### Free Throw

Season	4 vs. Arkansas (11/23/22)
	4 vs. Cal State Fullerton (11/7/22)
Career	11 at Nevada (3/5/22)
	11 vs. Texas (11/22/19)*

#### **Free Throws Attempted**

Season	5 vs. Arkansas (11/23/22)
Career	12 at Nevada (3/5/22)

#### **Steals**

Season	3 vs. Arkansas (11/23/22)
Career	4 vs. Colorado (3/13/19)*

#### **Blocked Shots**

Season	1 at Stanford (11/15/22)
Career	2 vs. San Francisco (12/5/18)*
	2 at Saint Mary's (12/1/18)*

#### **Minutes Played**

Season	35:29 vs. Arkansas (11/23/22)
Career	42 vs. Washington (2/27/20)*

\*-at California

#### IN THE SDSU RECORD BOOK

#### **SINGLE SEASON**

**Field Goal Attempts** 

No. 14 - 425 (2021-22)

**Points** No. 15 - 542 (2021-22)

Points, Rebounds & Assists No. 18 - 801 (2021-22)

**Field Goals** No. 21 - 186 (2021-22)

**3-Point Field Goals** 

No. 21 - 57 (2021-22)

**3-Point Field Goal Percentage** 

#### No. 21 - .401 (2021-22)

#### EV CAREER CTATICTIC

BRA	DLEY C/	<u>AREER ST/</u>	ATISTICS													* - (	nt Califori	nia	
Year	G-GS	MinAvg.	FG-FGA	Pct.	3P-3PA	Pct.	FT-FTA	Pct.	OR	DR	Reb	Avg.	PF-D	AT	TO	BS	ST	Pts	Avg.
18-19*	31-19	879-28.0	109-264	.412	50-106	.472	69-87	.763	28	84	112	3.4	84-3	63	58	11	27	337	10.4
19-20*	32-30	1062-33.2	181-414	.437	66-172	.384	131-151	.868	22	136	158	4.9	89-3	49	75	7	15	559	17.5
20-21*	22-19	665-30.2	130-286	.455	40-110	.364	96-117	.821	23	79	102	4.6	59-2	37	61	4	8	396	18.0
21-22	32-32	1007-31.5	186-425	.438	57-142	.401	113-145	.779	28	146	174	5.4	74-0	84	85	7	33	542	16.9
<u>22-23</u>	7-7	177-25.3	29-84	.345	7-28	.250	16-19	.842	6	24	30	4.3	17-1	8	12	1	5	81	11.6
TOTAL	124-107	3791-24.7	634-1472	.431	220-558	.394	424-518	.819	107	469	576	4.6	323-9	242	291	30	88	1912	15.4



Is utilizing the extra year of eligibility offered by the NCAA due to the COVID-19 pandemic.

Had a season-best five rebounds & hit his first 3-pointer of the season at Stanford (11/15).

field goal percentage, No. 12 in defensive rebounding, No. 14 in rebounding

points, No. 124 in free throws, No. 129 in field goals, No. 132 in free throw attempts

One of three Aztecs to start all 32 games and played at least 30 minutes in 23 contests.

Led the team in scoring 18 times (14-4), in assists 13 times (8-5) & rebounds nine times (7-2).

Pac-12 Rankings: No. 3 in scoring, No. 8 in free throw percentage, No. 9 in 3-point field goals, No. 24

NCAA Rankings (top-200): No. 66 in points per game, No. 78 in free throws, No. 114 in free throw

Pac-12 Rankings: No. 2 in free throw percentage, No. 5 in scoring, No. 7 in 3-point field goals, No. 8

NCAA Rankings (top-200): No. 81 in points, No. 84 in free throws, No. 98 in points per game, No. 115 in field goal attempts, No. 144 in field goals, No. 161 in free throw attempts, No. 162 in minutes, No.

Pac-12 Rankings: No. 1 in 3-point field goal percentage, No. 10 in free throw percentage

percentage, No. 115 in free throw attempts, No. 145 in points, No. 198 in field goal percentage

from the bonus distance (minimum 142 shot attempts).

line, and grab 4.6 rebounds per game.

from the line with a minimum of four attempts.

As a Senior (2022-23 Season)

MW Rankinas: No. 22 in scorina

Arkansas (11/23)

(2/28).

over UC Irvine (11/29).

As a Senior (2021-22 Season)

in 2022-23 with those stats.

in 3-point field goal percentage

As a Junior at California (2020-21 Season)

As a Sophomore at California (2019-20 Season)

169 in 3-point field goals, No. 195 in field goal percentage

As a Freshman at California (2018-19 Season)

in minutes. No. 10 in 3-point field goal percentage

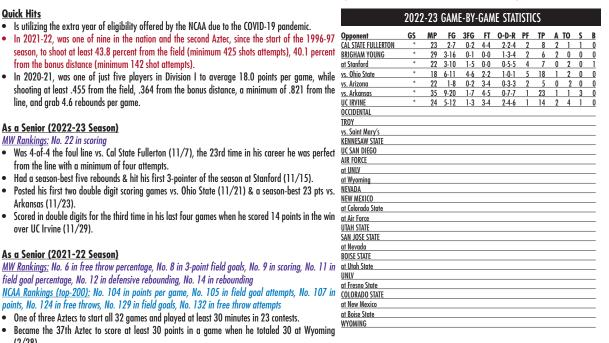
**Quick Hits** 

# MATT BRADLEY

#### GUARD • 6-4 • 220 • SENIOR - 1L SAN BERNARDINO, CALIF. (WASATCH ACADEMY (UTAH)/CALIFORNIA)

2021-22 Second-Team NABC All-District 17

Mountain West Newcomer of the Year (coaches & media), First-Team All-MW (coaches) Second-Team All-MW (media), MW All-Tournament Team, Two-Time MW Player of the Week ESPN National Player of the Week (March 7), NCAA March Madness Player of the Week (Match 7)



#### MISCELLANEOUS STATS/CAL & SAN DIEGO STATE RECORD

2022-	23 Season		Career	
Category	Games	SDSU W/L	Games	SDSU/Cal W/L
Double-Figure Scoring	3	2-1	100	47-53
15-Point Games	2	1-1	64	33-31
Double-Figure Rebounds	0	0-0	4	2-2
Double Dobules	0	0-0	4	2-2
Led SDSU in Scoring	2	1-1	64	30-34
Led SDSU in Rebounding	2	1-1	22	12-10
Led SDSU in Assists	0	0-0	30	17-13
Multiple Three-Pointers	1	1-0	66	32-34
Multiple Assists	2	2-0	68	36-32
Multiple Steals	1	0-1	18	9-9
One Turnover or Less	i	2-1	41	17-24

Consecutive Games	Current	Long
Consecutive Games Played	51	70
Without Fouling Out	3	35
Scoring A Point	105	105*
At Least One Three-Pointer	2	20
* - Denotes an active streak		

Trendina The only active player in Division I, whose first collegiate season was in 2018-19, who has at least 1,912 points, 576 rebounds and has shot at least .400 from both the field and at least .394 from 3-point range.

- In his last 12 home games (11-1) is averaging 17.0 points on 73-of-159 (45.9 percent) shooting, including 25-of-54 (46.3 percent) from the bonus distance & 33-of-41 (80.5 percent from the line) and is grabbing 5.3 board, dishing out 2.7 assist and snatching 1.0 steals per game.
- His 81 points in three games from Feb. 4-9, 2022 are the most in a three-game stretch for an Aztec since Jamaal Franklin scored 84 from Feb. 25-to-March 3, 2012.

One of six players in the nation to average 16.9 points and 5.4 rebounds, while shooting 43.8 percent from the floor, 40.1 percent from the bonus distance, 77.9 percent from the line. One of two players in the nation, who in a minimum of 15 home games, averaged 18.2 points while shooting at least 48.2 percent from the floor (with a minimum of 195 shot attempts) and 46.4 percent (on a minimum of 69 3-point attempts)... and is the only Division I player returning

#### **SEASON HIGHS**

 Points

 Season
 2 vs. Cal State Fullerton (11/7/22)

 Rebounds

 Season

Assists

Season Field Goals

Season 1 vs. Cal State Fullerton (11/7/22)

Field Goals Attempted Season 1 vs. Cal State Fullerton (11/7/22)

Three-Point Field Goals Season

Three-Point FG Attempted Season

Free Throws Season

Free Throws Attempted Season

Steals Season

Blocked Shots

Season

Minutes Played

Season 3:07 vs. Cal State Fullerton (11/7/22)



# 21 • MILES BYRD

GUARD • 6-7 • 175 • FRESHMAN - HS STOCKTON, CALIF. (LINCOLN HIGH)

 A four-star prospect according to 247Sports.com who was rated, at the time of his signing, the No. 89 recruit nationally, the No. 20 shooting guard and No. 10 overall in California.

#### <u>As a Freshman (2022-23)</u>

• Collegiate debut came vs Cal State Fullerton (11/7) where he knocked down his first FG attempt.

#### <u>High School</u>

**Quick Hits** 

- A 2022 graduate of Lincoln High School in Stockton, California.
   A four-star prespect according to 247Sparts com who was rated
  - A four-star prospect according to 247Sports.com who was rated, at the time of his signing, the No. 89 recruit nationally, the No. 20 shooting guard and No. 10 overall in California.
- In his senior campaign he averaged 17.2 points, 5.2 rebounds, 3.3 assists, 2.8 steals and 1.2 blocks according to MaxPreps.
- As a senior was a McDonald's All-American nominee, named first team All-Northern California by MaxPreps, first-team all-state by CalHiSports and the SacHiSports Winter Player of the Year, TCAL co-Most Valuable Player of the Year.
- In three varsity seasons, according to MaxPreps, his teams went 58-11, including 26-4 in Tri-City Athletic League (TCAL) action and, as a senior, won the TCAL title for the first time since 2018 and its first playoff game since 2013.
- He led the program to the state playoffs for the first time since 1982.
- In the classroom, earned inclusion on the West team of the All-Academic All-America Game as a senior and was an honor roll designee in six of his eight high school semesters
- In a shortened junior campaign, due to COVID, he averaged 16.8 points, 6.8 rebounds 3.5 assists, 3.5 steals and 2.2 blocks
- Chose San Diego State over the likes of Villanova, Washington, Minnesota, Saint Mary's, and Colorado State among others.

#### 2022-23 GAME-BY-GAME STATISTICS

Opponent	GS	MP	FG	3FG	FT	O-D-R	PF	TP	A	TO	S	B
CAL STATE FULLERTON		3	1-1	0-0	0-0	0-0-0	0	2	0	0	0	0
BRIGHAM YOUNG		DNP										
at Stanford		DNP										
vs. Ohio State		INJ										
vs. Arizona		INJ										
vs. Arkansas		INJ										
UC IRVINE		INJ										
OCCIDENTAL												
TROY												
vs. Saint Mary's												
KENNESAW STATE												
UC SAN DIEGO												_
AIR FORCE												
at UNLV												
at Wyoming												
NEVÁDA												
NEW MEXICO												
at Colorado State												_
at Air Force												
UTAH STATE												
SAN JOSE STATE												
at Nevada												
BOISE STATE												
at Utah State												
UNLV												
at Fresno State												
COLORADO STATE												
at New Mexico												
at Boise State												
WYOMING												

#### MISCELLANEOUS STATS/SAN DIEGO STATE RECORD

2022-	23 Season		Career	
Category	Games	SDSU W/L	Games	SDSU W/L
Double-Figure Scoring	0	0-0	0	0-0
15-Point Games	0	0-0	0	0-0
Led SDSU in Scoring	0	0-0	0	0-0
Led SDSU in Rebounding	0	0-0	0	0-0
Led SDSU in Assists	0	0-0	0	0-0
Multiple Three-Pointers	0	0-0	0	0-0
One Turnover or Less	1	1-0	1	1-0

Consecutive	Games	Current	Long

Consecutive Games Played	-	1
Without Fouling Out	1	]*
Scoring A Point	1	]*
At Least One Three-Pointer	-	
One Turnover or Less	1	]*
* - Denotes an active streak		

BYRD	) CARE	ER STATIS	TICS																
Year	G-GS	MinAvg.	FG-FGA	Pct.	3P-3PA	Pct.	FT-FTA	Pct.	OR	DR	Reb	Avg.	PF-D	AT	TO	BS	ST	Pts	Avg.
22-23	1-0	3-3.0	1-1	1.000	0-0	.000	0-0	.000	0	0	0	0.0	0-0	0	0	0	0	2	2.0

<b>Points</b>
Season

#### Career

#### Rebounds

Season	
Career	1 vs. San Jose State (2/25/22)
	1 vs. UNLV (1/24/22)
	1 vs. UC San Diego (12/22/21)
	1 vs. Long Beach State (11/30/21

#### <u>Assists</u>

Jouson	
Career	1 vs. San Jose State (2/25/22)
	1 vs. San Jose State (2/8/21)

#### **Field Goals**

Season Career

#### **Field Goals Attempted** Season

Career 1 vs. Wyoming (1/28/21)

**Three-Point Field Goals** 

Season Career

#### Three-Point FG Attempted Season Career

**Free Throws** Season Career

**Free Throws Attempted** Season Career

#### **Steals**

#### Season Career 1 vs. San Jose State (2/25/22)

#### **Blocked Shots**

Season

#### Career

Minutes	Play	ved.
INIIIO162	IIU	cu

Season	1:49 vs. Cal State Fullerton (11/7/22)
Career	2:26 vs. UNLV (1/24/22)

# **24** • TYLER BROUGHTON

#### **GUARD** • 6-4 • 190 • JUNIOR - SQ LADERA RANCH, CALIF. (TESORO HIGH)

#### **Quick Hits**

- A non-scholarship player who has appeared in 10 games (10-0) in his three seasons as an Aztec. •
- Twin brother Triston is a member of the San Diego State men's basketball team. ٠
- Son of former NBA player Chris Mills. ٠

#### As a Junior (2021-22 Season)

• Played just under two minutes off the bench vs. Cal State Fullerton (11/7).

#### As a Sophomore (2021-22 Season)

- Appeared in a career-high five games and played for a career-high eight minutes. ٠
- Grabbed his first four career rebounds, three on the offensive glass vs. Long Beach State (11/30), UC San Diego (12/22) and San Jose State (2/25).
- Defensive rebounds came against UNLV (1/24).
- . Had an assist and steal vs. San Jose State (2/25).

#### As a Freshman (2020-21 Season)

- Made his collegiate debut vs. St. Katherine (12/2) playing one minute.
- Made his second appearance and attempted his first shot of the season vs. Wyoming (1/28).
- Appeared in back-to-back games for the first time in his career vs. Wyoming on 1/28 & 1/30. . • Dished out the first assists of his college career vs. San Jose State (2/8).

#### 2019-20 Season

• A member of the team's practice squad, which helped the Aztecs to a 30-2 record, its 12th MW crown and a ranking as high at No. 4.

#### **High School**

- A graduate of Tesoro High School in Ladera Ranch, Calif.
- As a high school senior (2018-19) led the team to the Sea View League (SVL) title averaging 12.0 points and 5.0 assists (according to MaxPreps.com) and named the SVL's Most Valuable Player.
- Competed in CIF Southern Section playoffs in each of his two varsity seasons (2017-18 & 2018-19). . Competed in the North-South Orange County All-Star basketball game in 2019.

# Mountain West Scholar-Athlete, Academic All-Mountain West

	2022	2-23	GAM	E-BY-	GAN	ne stat	ISTI	CS				
Opponent	GS	MP	FG	3FG	FT	O-D-R	PF	TP	A	TO	s	B
CAL STATE FULLERTON		2	0-0	0-0	0-0	0-0-0	0	0	0	1	0	0
BRIGHAM YOUNG		DNP										
at Stanford		DNT										_
<u>vs. Ohio State</u>		DNT										
vs. Arizona		DNT										
<u>vs. Arkansas</u>		DNT										
UC IRVINE		DNP										
OCCIDENTAL												
TROY												
<u>vs. Saint Mary's</u>												
KENNESAW STATE												
UC SAN DIEGO												
AIR FORCE												
at UNLV												
at Wyoming												
NEVADA												
NEW MEXICO												
at Colorado State												
at Air Force												
UTAH STATE												
SAN JOSE STATE												
at Nevada												
BOISE STATE												
<u>at Utah State</u>												
UNLV												
at Fresno State												
COLORADO STATE												
at New Mexico												
at Boise State												
WYOMING												

<u>2020-21</u>

#### MISCELLANEOUS STATS/SAN DIEGO STATE RECORD

2022-	23 Season		Career	
Category	Games	SDSU W/L	Games	SDSU W/L
Double-Figure Scoring	0	0-0	0	0-0
15-Point Games	0	0-0	0	0-0
Led SDSU in Scoring	0	0-0	0	0-0
Led SDSU in Rebounding	0	0-0	0	0-0
Led SDSU in Assists	0	0-0	0	0-0
Multiple Three-Pointers	0	0-0	0	0-0
One Turnover or Less	1	1-0	10	10-0

Consecutive Games	Current	Long
Consecutive Games Played	1	3
Without Fouling Out	10	10*
Scoring A Point	-	
At Least One Three-Pointer	-	
One Turnover or Less	10	10*
* - Denotes an active streak		

#### TYLER BROUGHTON CAREER STATISTICS

	IL DILO			<b>71</b> 7119															
Year	G-GS	MinAvg.	FG-FGA	Pct.	3P-3PA	Pct.	FT-FTA	Pct.	OR	DR	Reb	Avg.	PF-D	AT	TO	BS	ST	Pts	Avg.
20-21	4-0	3-0.8	0-1	.000	0-0	.000	0-0	.000	0	0	0	0.0	0-0	1	0	0	0	0	0.0
21-22	5-0	8-1.6	0-0	.000	0-0	.000	0-0	.000	3	1	4	0.8	0-0	1	1	0	1	0	0.0
22-23	1-0	2-2.0	0-0	.000	0-0	.000	0-0	.000	0	0	0	0.0	0-0	0	1	0	0	0	0.0
TOTAL	10-0	13-1.3	0-1	.000	0-0	.000	0-0	.000	3	1	4	0.4	0-0	2	2	0	1	0	0.0

#### SEASON HIGHS

**Points** Season

Rebounds Season

Assists Season

**Field Goals** Season

**Field Goals Attempted** 2 vs. Arizona (11/22/22) 2 vs. Cal State Fullerton (11/7/22) Season

Three-Point Field Goals Season

**Three-Point FG Attempted** 2 vs. Cal State Fullerton (11/7/22) Season

**Free Throws** Season

**Free Throws Attempted** Season

**Steals** Season

**Blocked Shots** Season

**Minutes Played** 9:09 vs. Cal State Fullerton (11/7/22) Season



# **25** • ELIJAH SAUNDERS

#### FORWARD • 6-8 • 240 • FRESHMAN - HS PHOENIX, ARIZ. (SUNNYSLOPE HIGH)

#### Quick Hits

• A four-star prospect by 247Sports.com who was ranked No. 115 at his position nationally and No. 23 at power forward and No. 8 in Arizona.

#### <u>As a Freshman (2022-23)</u>

• Made his collegiate debut vs. Cal State Fullerton (11/7) playing nine minutes.

#### High School

- A 2022 graduate of Sunnyslope High School in Phoenix, Arizona. •
  - As a senior, averaged 22.3 points, 8.4 rebounds, and 2.4 assists per game according to MaxPreps and had 11 double doubles.
- Physically is ready to play immediately and can score from all three levels. ٠
- In three seasons at Sunnyslope, according to MaxPreps, his teams went 69-10, including 23-3 in ٠ league play & never finished worse than second place and won the 2021 6A state championship and 2021-22 6A Southwest title finishing ranked No. 6 in the state.
- The Arizona Republic honored him with inclusion on its All-Arizona team following both his junior and senior campaigns.
- Chose San Diego State over the likes of Miami, Notre Dame, South Carolina, St. John's and . Virginia, and multiple teams in the Mountain West.

#### 2022-23 GAME-BY-GAME STATISTICS

9	0-2									B
	0-2	0-2	0-0	0-0-0	1	0	0	1	0	0
DNP										
DNP										
DNP										
4	0-2	0-1	0-0	0-0-0	1	0	0	0	0	0
DNP										
DNP										
	4 DNP	4 0-2 DNP	<u>4 0-2 0-1</u> DNP	<u>4 0-2 0-1 0-0</u> DNP	<u>4 0-2 0-1 0-0 0-0-0</u> DNP	<u>4 0-2 0-1 0-0 0-0-0 1</u> DNP	<u>4 0-2 0-1 0-0 0-0-0 1 0</u> DNP	<u>4 0-2 0-1 0-0 0-0-0 1 0 0</u> DNP	<u>4 0-2 0-1 0-0 0-0-0 1 0 0 0</u> DNP	<u>4 0-2 0-1 0-0 0-0-0 1 0 0 0 0</u> DNP

#### MISCELLANEOUS STATS/SAN DIEGO STATE RECORD

8 Season		Career	
Games	SDSU W/L	Games	SDSU W/L
0	0-0	0	0-0
0	0-0	0	0-0
0	0-0	0	0-0
0	0-0	0	0-0
0	0-0	0	0-0
0	0-0	0	0-0
1	1-0	9	9-0
		Games         SDSU W/L           0         0-0           0         0-0           0         0-0           0         0-0           0         0-0           0         0-0           0         0-0           0         0-0           0         0-0           0         0-0           0         0-0	Games         SDSU W/L         Games           0         0-0         0           0         0-0         0           0         0-0         0           0         0-0         0           0         0-0         0           0         0-0         0           0         0-0         0           0         0-0         0           0         0-0         0

Consecutive Games	Current	Long
Consecutive Games Played	-	ī
Without Fouling Out	2	2*
Scoring A Point	-	
At Least One Three-Pointer	-	
One Turnover or Less	2	2*
* - Denotes an active streak		

SAUN	<b>IDERS</b>	<b>CAREER S</b>	TATISTIC	S															
Year	G-GS	MinAvg.	FG-FGA	Pct.	3P-3PA	Pct.	FT-FTA	Pct.	OR	DR	Reb	Avg.	PF-D	AT	TO	BS	ST	Pts	Avg.
22-23	2-0	13-6.5	0-4	.000	0-3	.000	0-0	.000	0	0	0	0.0	2-0	0	1	0	0	0	0.0

Points

18 vs. UC Irvine (11/29/22) Season 19 vs. UC San Diego (12/22/21) Career Rebounds 10 vs. Brigham Young (11/11/22) Season Career 15 at Arizona State (12/10/20)

#### Assists

1 vs. Arkansas (11/23/22) Season 1 vs. Brigham Young (11/11/22) 4 vs. San José State (3/2/19) Career

#### Field Goals

7 vs. UC Irvine (11/29/22) Season 9 vs. UC San Diego (12/22/21) Career

#### Field Goals Attempted

11 vs. UC Irvine (11/29/22) Season 14 at UNLV (1/1/22) Career

#### Three-Point Field Goals

Seasor Career 1 vs. Arizona State (11/18/21)

#### Three-Point FG Attempted

Season 2 at Arizona State (12/10/20) Career

#### **Free Throws**

6 vs. Brigham Young (11/11/22) Season 8 vs. Nevada (1/7/21) Career

#### Free Throws Attempted

Season	8 vs. Brigham Young (11/11/22)
Career	12 at Brigham Young (11/12/21)

#### **Steals**

4 vs. Brigham Young (11/11/22) Season 5 vs. New Mexico (1/31/22) Career

#### **Blocked Shots**

4 vs. Ohio State (11/21/22) Season 6 vs. Saint Mary's (12/22/20) Career

#### Minutes Played

27:34 vs. Brigham Young (11/11/22) Season Career 34.12 vs. Iltah State (2/15/22)

#### IN THE SDSU RECORD BOOK

#### CAREER

**Blocked Shots** No. 3 - 181

**Field Goal Percentage** 

No. T-7 - .5448

Rebounds

No. 10 - 705

**Conference Wins** No. T-15 - 40

#### <u>Starts</u>

No. 14 - 99 SINGLE SEASON

**Blocked Shots** 

No. 6 - 71 (2021-22)

Field Goal Percentage No. 13 - .578 (2020-21)

MENCAL CADEED CTATICTICS

#### FRESHMAN

- **Blocked Shots**
- No. 4 39

Rebounds

#### No. 8 - 187

IALEIA	<u> ЭАП СА</u>	ANCEN JIA																	
Year	G-GS	MinAvg.	FG-FGA	Pct.	3P-3PA	Pct.	FT-FTA	Pct.	OR	DR	Reb	Avg.	PF-D	AT	TO	BS	ST	Pts	Avg.
18-19	34-20	642-18.9	72-133	.541	0-0	.000	46-65	.708	80	107	187	5.5	94-4	20	22	39	9	190	5.6
19-20	13-13	263-20.2	37-60	.617	0-0	.000	16-25	.640	27	62	89	6.8	30-0	4	14	22	10	90	6.9
20-21	28-27	600-21.4	88-152	.579	0-3	.000	51-85	.600	56	114	170	6.1	75-2	16	32	39	16	227	8.1
21-22	32-32	791-24.7	92-191	.482	1-4	.250	40-75	.533	76	145	221	6.9	89-4	20	40	71	27	225	7.0
<u>22-23</u>	7-7	156-22.3	22-33	.667	0-0	.000	13-19	.684	13	31	44	6.3	18-1	2	9	10	9	57	8.1
TOTAL	114-99	2453-21.5	311-569	.547	1-7	.143	166-269	.617	252	459	711	6.2	306-11	62	117	181	71	789	6.9



### NATHAN MENSAH (MEN-suh)

Opponent CAL STATE FULLERTON

BRIGHAM YOUNG

at Stanford

vs. Arizona

vs. Arkansas

UC IRVINE

OCCIDENTA

UC SAN DIEGO

AIR FORCE

at Wyoming NEVADA

at UNLV

NEW ME

at Colora

at Air Fo UTAH ST/

SAN JOS

at Neva

BOISE ST

at Utah S

UNLV

at Fresn

COLORAI

vs. Ohio State

#### FORWARD • 6-10 • 230 • SENIOR - 4L

LABADI, ACCRA, GHANA (FINDLEY PREP (NEV.))

Mountain West Defensive Player of the Year, Mountain West All-Defensive Team, Third-Team All-Mountain West 2020-21

Honorable Mention All-Mountain West, Mountain West All-Defensive Team, Dr. Jim Malik Academic Achievement

GS

MP

23

22 1-2 0-0 0-1

23

24 3-3 0-0 3-4

11

4-6 28

> 1-3 0-0 0-0

1-2 0-0 0-0

26 7-11

2021-22

Award, Aztec Scholar-Athlete

A TO S

0

TP

10 0 0

14

9 0 0

18 0

0 1 0

#### **Quick Hits**

- Utilizing the extra year of eligibility offered by the NCAA due to the COVID-19 pandemic.
- Entered the season with 171 career blocks (No. 3 on the program's career list), currently at 180. Is 11 points and 19 blocks from becoming the second player in program history to achieve 800 points, 700 rebounds and 200 blocked shots (also: Leonard Allen - 1982-85).

#### One of two active Division I players who have amassed at least 789 points, 711 rebounds, 181 blocks and hit a 3-pointer & the only one playing for the school where he started his college career.

#### As a Senior (2022-23 Season)

MW Rankings: No. 2 in blocks, No. 8 in offensive rebounds, No. 10 in rebounds, No. 13 in defensive TROY vs. Saint Mary's rebounds, No. 14 in steals, No. 15 in steals per game KENNESAW STATE

#### NCAA Rankings: No. 93 in blocks per game

- Totaled 10 points, on 5-of-6 from the floor, and grabbed 6 rebounds vs. Cal State Fullerton (11/7). 14-point, 10 rebound double double vs. Brigham Young (11/11) is his first of the campaign and
- seventh of his career. Posted a season-high 18 points off of 7-11 (63.6%) shooting from the floor in the win over UC Irvine (11/29).

#### As a Senior (2021-22 Season)

MW Rankings: No. 1 in blocks, No. 5 in offensive rebs, No. 7 in rebounds, No. 11 in defensive rebounds. No. 15 in steals

NCAA Rankings: No. 26 in blocks, No. 30 in blocks per game, No. 146 in offensive rebounds per game, No. 166 in rebounds, No. 168 in rebounds per game, No. 304 in defensive rebounds per game Was one of five players nationally who are 6-10 or taller to block at least 71 shots and make at least one 3-pointer.

- at New N Against Long Beach State (11/30) grabbed 11 rebounds without scoring a point and became the at Boise only Aztec to grab double digit boards without appearing in the scoring column, since the start of WYOMIN <u>the 1996-97 season.</u>
- Six of his 15 career double-digit rebounding games came in 2021-22.
- Equaled a career-high with seven offensive boards vs. Boise State (3/12) in the championship game of the Mountain West tournament.
- Recorded a block in 30-of-32 appearances & had at least two blocks in 22 contests (SDSU was 16-6 in those games).

#### As a Junior (2020-21 Season)

#### MW Rankings: 3rd in blocks, 9th in offensive rebounds, 9th in rebounds, 14th in defensive rebounds NCAA Rankings: 64th in blocks, 97th in blocks per game, 170th in rebounds, 251st in offensive rebounds per game, 314th in rebounds per game, 333rd in double doubles

- Led the team in field goal percentage, offensive, defensive and overall rebounds, and blocks.
- Recorded his fifth and sixth career double doubles.
- Was one of three players in Div. I, to record at least 18 points, 13 rebounds and 6 blocks in a game and had the best shooting .889 (8-of-9 FGs) & free throw percentage 1.000 (2-of-2).
- Had nine games with multiple blocks including a career-high six vs. Saint Mary's (12/22).

#### As A Sophomore (2019-20 Season)

- Despite the limited number of games his 22 blocks would have still ranked ninth in the MW and extrapolated out to 32 games, he would have led the league with 54.
- Shot a team-leading 61.7 percent (37-of-60), regardless of the number of games played.

#### As a Freshman (2018-19 Season)

- MW Rankings: 5th in blocks, 10th in offensive rebounds, 16th in rebounds.
- 187 rebounds and a team-leading 39 blocks rank eighth and fourth, respectively, in SDSU's Division I freshman record book.
- Shot a team-high .541 (72-of-133) from the floor; the only player to shoot over .500 with a minimum of 100 shot attempts. .
- Scored a season-high 16 points on 7-of-7 shooting against New Mexico, equaling a MW & Viejas Arena single-game field goal percentage record.

#### Trending

- Only Aztec, since 1996-97, to shoot 100 percent with a minimum 3 FGA and 7 rebounds in a game. Has done it three times incl. vs. Arizona (11/21).
- Has at least one block in 43 of his last 47 games, including two or more in 43 of those 447 outings. •
- In his last 17 games has totaled 35 blocked shots (2.1 per game).
- In seven career double doubles, averages 13.9 points on 65.5 percent shooting (38-of-58) and 11.7 boards, and the Aztecs are 6-1 in those contests. .

XICO
ado State
prce
ATE
SE STATE
da
TATE
State
o State
DO STATE
Mexico
State
NG
CELLANEOUS STATS/SAN DIEGO STATE RECORD

2022-23 GAME-BY-GAME STATISTICS

FG 3FG FT O-D-R PF

0-0 6-8 4-6-10

1-5-6

2-3-5

3-4-7

1-3-4

1-5-6

5-6 0-0 0-0 1-5-6

0-0 4-6

#### MISC

2022-23 Season		Career		
Category	Games	SDSU W/L	Games	SDSU W/L
Double-Figure Scoring	3	3-0	30	25-5
15-Point Games	1	1-0	8	7-1
10-Rebounding Games	1	1-0	16	14-2
Double-Doubles	1	1-0	7	6-1
Led SDSU in Scoring	1	1-0	9	5-4
Led SDSU in Rebounding	6	5-1	47	36-11
Led SDSU in Assists	0	0-0	1	1-0
One Turnover or Less	4	3-1	84	60-24

	Consecutive Games	Current	Long
	Double-Figure Scoring	1	4
J	Double-Figure Rebounding	-	2
1	Consecutive Games Played	67	67*
	Without Fouling Out	1	24
	Scoring A Point	7	33
	With A Block	1	24
	One Turnover or Less	-	15
	* Donotos an activo stroak		

Season	7 vs. Arkansas (11/23/22)
Career	14 at Air Force (1/22/21)

#### Rebounds

4 vs. Ohio State (11/21/22) Season 4 vs. Brigham Young (11/11/22)) Caree 8 at Colorado State (2/4/22) 8 vs. Colorado State (1/8/22) 8 at UNLV (1/1/22)

#### Accieta

Season	2 vs. Ohio State (11/21/22)
	2 at Stanford (11/15/22)
Career	3 vs. Colorado State (1/8/22)
	3 vs. Pepperdine (12/6/20)
	3 at UNLV (3/14/19)
	3 at Utah State (2/26/19)
	3 at Colorado State (2/12/19)

#### **Field Goals**

3 vs. Arkansas (11/23/22) Season 3 vs. Arizona (11/22/22) 3 at Stanford (11/15/22) 5 at Air Force (1/22/21) Career

#### **Field Goals Attempted**

- 4 vs. Arizona (11/22/22) Season Career 9 vs. UCLA (11/25/20)
- 9 at Brigham Young (11/9/19)

#### **Three-Point Field Goals** Season

Career 1 - 8x; last: vs. Colorado St. (3/11/22)

#### Three-Point FG Attempted

1 vs. Arizona (11/22/22) Season 1 vs. Brigham Young (11/11/22) 3 vs. Pepperdine (12/6/20) Career

#### Free Throws

2 vs. Ohio State (11/21/22) Season Career 4 at Air Force (1/22/21) 4 vs. UC Irvine (11/27/20) 4 vs. Brown (12/29/18)

#### Free Throws Attempted

2 vs. Arkansas (11/23/22) 2 vs. Ohio State (11/21/22) 2 vs. Brigham Young (11/11/22) 2 vs. Cal State Fullerton (11/7/22) 8 vs. UC Irvine (11/27/20) Caree

#### Steals

Season	3 at Stanford (11/15/22)
Career	4 at UNLV (1/1/22)
	4 at Colorado State (2/12/19)

#### **Blocked Shots**

#### 1 vs. Arkansas (11/23/22) Season 2 - 8x; last: at Wyoming (2/28/22) Career

#### Minutes Played

Season	28:09 vs. Arkansas (11/23/22)
Career	30:34 vs. Creighton (3/17/22)

#### IN THE SDSU RECORD BOOK

#### CAREER

**Conference Wins** No. T-15 - 40

#### ADOD CADEED CTATICTICS

ANU		<u>er Jiaiij</u>																	
Year	G-GS	MinAvg.	FG-FGA	Pct.	3P-3PA	Pct.	FT-FTA	Pct.	OR	DR	Reb	Avg.	PF-D	AT	TO	BS	ST	Pts	Avg.
18-19	31-0	453-14.6	37-83	.446	3-15	.200	19-31	.613	34	49	83	2.7	48-1	30	26	18	17	96	3.1
19-20	22-0	218-9.9	32-64	.500	0-6	.000	5-8	.625	26	24	50	2.3	23-0	8	13	5	8	69	3.1
20-21	20-7	278-13.9	33-68	.485	2-13	.154	15-31	.484	30	16	46	2.3	45-0	13	18	3	14	83	4.2
21-22	25-0	375-15.0	37-81	.457	3-9	.333	11-25	.440	39	43	82	3.3	36-0	13	21	7	25	88	3.5
<u>22-23</u>	7-0	111-15.9	14-19	.737	0-2	.000	3-8	.375	5	13	18	2.6	15-0	6	4	1	6	31	4.4
TOTAL	105-7	1435-13.7	153-315	.486	8-45	.178	53-103	.515	134	145	279	2.7	167-1	70	82	34	70	367	3.5



# 33 • AGUEK AROP (ah-GWOOK ah-ROPE)

#### FORWARD • 6-6 • 220 • SENIOR - 4L OMAHA, NEB. (OMAHA SOUTH HIGH)

#### 2022-23 GAME-BY-GAME STATISTICS

	-												
	Opponent	GS	MP	FG	3FG	FT	0-D-R	PF	TP	<u>A</u>	TO	S	B
	CAL STATE FULLERTON		10	1-1	0-0	0-2	0-1-1	2	2	0	1	1	0
	BRIGHAM YOUNG		16	1-3	0-1	0-2	1-3-4	2	2	1	0	1	0
	at Stanford		12	3-3	0-0	0-0	0-0-0	4	6	2	1	3	0
	vs. Ohio State		17	2-3	0-0	2-2	1-3-4	1	6	2	1	1	0
	vs. Arizona		18	3-4	0-1	0-0	1-2-3	1	6	0	1	0	0
	<u>vs. Arkansas</u>		28	3-3	0-0	1-2	1-2-3	4	7	1	0	0	1
ł	UC IRVINE		12	1-2	0-0	0-0	1-2-3	1	2	0	0	0	0
	OCCIDENTAL												
	TROY												
	<u>vs. Saint Mary's</u>												_
	KENNESAW STATE												
	UC SAN DIEGO												
	AIR FORCE												
	at UNLV												
	at Wyoming												
	NEVADA												
	NEW MEXICO												
	at Colorado State												
	at Air Force												
	UTAH STATE												
	SAN JOSE STATE												
	at Nevada												
	BOISE STATE												
	at Utah State												
	UNLV												
	at Fresno State												
	COLORADO STATE												
	at New Mexico												
	at Boise State												
	WYOMING												
													_

#### MISCELLANEOUS STATS/SAN DIEGO STATE RECORD

2022-	23 Season		Career	
Category	Games	SDSU W/L	Games	SDSU W/L
Double-Figure Scoring	0	0-0	5	4-1
15-Point Games	0	0-0	0	0-0
Led SDSU in Scoring	0	0-0	0	0-0
Led SDSU in Rebounding	1	1-0	5	3-2
Led SDSU in Assists	0	0-0	3	2-1
Multiple Steals	1	1-0	14	8-6
One Turnover or Less	6	4-2	83	59-24

Consecutive Games	Current	Long
<b>Consecutive Games Played</b>	11	17
Without Fouling Out	102	102*
Scoring A Point	10	16
One Turnover or Less	8	12
* - Denotes an active streak		

**Trending** 

- When he grabs at least one offensive rebound, the Aztecs are 52-19, and when he has two or more offensive boards, SDSU has a 28-8 record.
- His 31 minutes played vs. Creighton in the 2022 NCAA tournament is a career-high and came in his 98th career game.
- For his career per 40 minutes played, averages 10.1 points, 7.7 rebounds, 2.0 steals, 2.0 assists and 1.0 blocks.

**Quick Hits** 

#### Is utilizing the extra year of eligibility offered by the NCAA due to the COVID-19 pandemic.

- Generally does not practice, to limit wear and tear on his body. In 59-of-104 career games, his defensive boards are fewer than or equal to his offensive rebounds.
- When he totals more offensive than defensive boards in a game (31 times), SDSU is 25-6 and in
- games where his offensive rebounds are greater than or equal his defensive numbers (58 times) SDSU is 46-12.
- Grabbed 95 offensive rebounds in 869 minutes in the previous three seasons, an average of 4.4 offensive boards per 40 minutes played.
- In the previous three years has pulled down more offensive (95) than defensive rebounds (83).
- Does all the little things that don't end up in the box score, but are needed to win games. .

#### As a Senior (2022-23 Season)

- In 10 minutes vs. Cal State Fullerton (11/7) scored 2 pts, grabbed a rebound & had a steal.
- Against Brigham Young, became the third Aztec on the roster to play in at least 100 career games for SDSU.
- Picked up a then season-best six points on 3-of-3 shooting from the floor vs. Stanford (11/15). . Against Arkansas (11/23) scored a season-best 7 pts, the 5th time (4-1) in his career where he shot 100 percent in a game w/ a minimum of 3 FGA.

#### As a Senior (2021-22 Season)

#### MW Rankings: No. 10 in offensive rebounds

- Appeared in 24 games, the most since he played in 31 as a freshman.
- Matched single-season bests for field goals (37) and 3-pointers (3) and set a new career-high with . 25 steals
- Snatched 39 offensive boards, a single-season high, and his 82 total rebounds was one off his . career-hest
- Set a career-high at UNLV (1/1) with 8 rebounds and then matched it vs. Colorado State (1/8), & at Colorado State (2/4).

#### As a Junior (2020-21 Season)

- Limited to 20 games, including earning his first seven career starts.
- Averaged 4.2 points and 2.3 rebounds in 13.9 minutes per game.
- Shot 33-of-68 (48.5 percent), 2-of-13 from distance, & 15-of-31 from the line.
- In 9-of-20 games, totaled more offensive than defensive boards, including a season and career-high . five offensive boards vs. San Jose State (2/8).
  - For the second consecutive season grabbed more offensive (30) than defensive rebounds (16).
- Scored a career-high 14 points at Air Force (1/22) where he went 5-of-5 from the floor and 4-of-6 from the line.

#### As a Sophomore (2019-20 Season

- Due to injury was limited to 22 games, all off the bench.
- The only Aztec to record more offensive rebounds (26) than defensive boards (24).
- In 11-of-22 games he had either more offensive than defensive rebounds or the two stats were . equal.
- . Season-best two blocks came versus Utah State, in the MW championship game (3/7).

#### As a Freshman (2018-19 Season)

- Had at least one offensive rebound in 10-of-11 games to finish the season. •
- Enjoyed two games in double figure scoring; vs. Brown (11 pts.) and vs. New Mexico (10 pts.)
- Had 83 rebounds in just 453 minutes this season (7.3 rebounds per 40 minutes).

**Points** Season Career

Rebounds

Season Career 1 vs. San Jose State (2/25/22)

Assists Season 1 vs. UNLV (1/24/22) Career

**Field Goals** Season

Career

#### **Field Goals Attempted**

Season 2 vs. UNLV (1/24/22) Career

**Three-Point Field Goals** 

Season Career

#### **Three-Point FG Attempted**

Season 1 vs. San Jose State (2/25/22) Career

Free Throws Season Career

#### **Free Throws Attempted**

Season Career

**Steals** Season Career

#### **Blocked Shots**

Season Career

#### **Minutes Played**

1:49 vs. Cal State Fullerton (11/7/22) Season Career 2:26 vs. UNLV (1/24/22)



# 42 • TRISTON BROUGHTON

#### **GUARD** • 6-4 • 190 • JUNIOR - SQ LADERA RANCH, CALIF. (TESORO HIGH)

#### **Quick Hits**

- A non-scholarship player who has appeared in 9 games (9-0) in his three seasons as an Aztec.
- Twin brother Tyler is a member of the San Diego State men's basketball team. ٠
- Son of former NBA player Chris Mills. ٠

#### As a Junior (2022-23 Season)

• Played just under two minutes vs. Cal State Fullerton (11/7).

#### As a Sophomore (2021-22 Season)

- Attempted the first four shots of his career, including a single-game high two against UNLY ٠ (1/24/22).
- His first 3-point shot attempt came against San Jose State (2/25/22), where he also grabbed his first career rebound.

Had an assist vs. UNLV (1/24/22).

Played a career single-season high total of seven minutes in his four appearances. •

#### As a Freshman (2020-21 Season)

- Made his career debut vs. St. Katherine (12/2/20).
- Appeared in back-to-back games for the first time in his career vs. Wyoming on 1/28/21 & . 1/30/21.

#### 2019-20 Season

• A member of the team's practice squad, which helped the Aztecs to a 30-2 record, its 12th MW crown and a ranking as high at No. 4.

#### **High School**

- A graduate of Tesoro High School in Ladera Ranch, Calif.
- Named an All-Sea View League performer as a sophomore, junior and senior.
- Helped lead the team to the Sea View League championship as a senior (2018-19) averaging 17.0 . points, 6.0 rebounds and 4.0 assists per game.
  - Competed in the CIF Southern Section playoffs in each of his three varsity seasons.
- Member of the championship team at the 2018 So Cal Elite Gary Raya Classic where he earned . all-tournament honors.
- A three-year team captain.

#### 2020-21 Mountain West Scholar-Athlete, Academic All-Mountain West

		2022	-23	GAM	E-BY-	GAN	ne stat	ISTI	CS				
	Opponent	GS	MP	FG	3FG	FT	O-D-R	PF	TP		TO	s	B
	CAL STATE FULLERTON		2	0-0	0-0	0-0	0-0-0	0	0	0	0	0	0
	BRIGHAM YOUNG		DNP										_
	at Stanford		DNT										
	<u>vs. Ohio State</u>		DNT										
	<u>vs. Arizona</u>		DNT										
	<u>vs. Arkansas</u>		DNT										
	UC IRVINE												
	OCCIDENTAL												
	TROY												
I	<u>vs. Saint Mary's</u>												
	KENNESAW STATE												
	UC SAN DIEGO												
S	AIR FORCE												
	at UNLV												
	at Wyoming												
	NEVADA												
	NEW MEXICO												
	<u>at Colorado State</u>												
	at Air Force												
	UTAH STATE												
	SAN JOSE STATE												
,	<u>at Nevada</u>												
k	BOISE STATE												
	<u>at Utah State</u>												
	UNLV												
	at Fresno State												
	COLORADO STATE												
I	at New Mexico												
-	at Boise State												
	WYOMING												

#### MISCELLANEOUS STATS/SAN DIEGO STATE RECORD

2022-	23 Season		Career	
Category	Games	SDSU W/L	Games	SDSU W/L
Double-Figure Scoring	0	0-0	0	0-0
15-Point Games	0	0-0	0	0-0
Led SDSU in Scoring	0	0-0	0	0-0
Led SDSU in Rebounding	0	0-0	0	0-0
Led SDSU in Assists	0	0-0	0	0-0
Multiple Three-Pointers	0	0-0	0	0-0
One Turnover or Less	1	1-0	9	9-0

Consecutive Games	Current	Long
Consecutive Games Played	1	3
Without Fouling Out	9	9*
Scoring A Point	-	
At Least One Three-Pointer	-	
One Turnover or Less	9	9*
* Develop an active stored		

- Denotes an active strea

#### TRISTON BROUGHTON CARFER STATISTICS

11/191																			
Year	G-GS	MinAvg.	FG-FGA	Pct.	3P-3PA	Pct.	FT-FTA	Pct.	OR	DR	Reb	Avg.	PF-D	AT	TO	BS	ST	Pts	Avg.
20-21	4-0	3-0.8	0-0	.000	0-0	.000	0-0	.000	0	0	0	0.0	0-0	0	0	0	0	0	0.0
21-22	4-0	7-1.8	0-4	.000	0-1	.000	0-0	.000	0	1	1	0.3	2-0	1	0	0	0	0	0.0
22-23	1-0	2-2.0	0-0	.000	0-0	.000	0-0	.000	0	0	0	0.0	0-0	0	0	0	0	0	0.0
TOTAL	9-0	12-1.3	0-4	.000	0-1	.000	0-0	.000	0	1	1	0.1	2-0	1	0	0	0	0	0.0



#### GAME 1 San Diego State 80 Cal State Fullerton 57

Nov. 7, 2022 | San Diego, Calif. Viejas Arena | Att: 11,923

**SAN DIEGO** - Darrion Trammell hit three 3-pointers during a 29-10 run to open the second half and finished with 18 points for No. 19 San Diego State, which beat Cal State Fullerton 80-57 Monday night to begin one of the most eagerly anticipated seasons in school history.

Fellow newcomer Jaedon LeDee and Lamont Butler scored 11 points apiece and Nathan Mensah had 10 for the Aztecs, who won their 10th straight opener and their 17th in 18 seasons.

Vincent Lee scored 11 and Jalen Harris 10 for the Titans, the defending Big West Conference champions.

SDSU was the preseason pick to win the Mountain West Conference and Trammell was selected preseason newcomer of the year.

"I just play basketball," Trammell said. "All the accolades are nice but I came here to win. I have bigger things on my mind, tournament dreams. I'm all about the team."

Trammell made a 3-pointer to open the game. The Titans stayed close throughout the first half and the Aztecs made only two shots in the last five minutes to lead 32-25 at halftime.

But SDSU came to life in the opening minutes of the second half. Trammell hit a 3 and Keshad Johnson and Matt Bradley had slam dunks for a 44-29 lead that prompted the Titans to call a timeout. SDSU continued to pour it on with two more 3-pointers from Trammell and 3s from Butler and Micah Parrish. The Aztecs pushed the lead to 61-35 with 11:25 to go.

"We can wear teams down," Trammell said. "We've got a very deep team. Everyone has their own thing that they do. That's definitely going to carry us deep all year."

San Diego State coach Brian Dutcher said the Aztecs had too many turnovers in the first half so he called more set plays in the second half to get them into a pattern.

"I don't want to do that. I want to run, I want to play free and I want them to make better decisions on the break," Dutcher said. "I think that will come as the season goes on.

Cal State Ful		3FG	FT	R	F	TP	A	TO	S	B	MP
Lee *	3-5	0-0	5-6	5	3	11	2	1	0	1	27
<u>Harris</u> *	5-11	0-2	0-1	0	3	10	1	4	1	0	26
Jones *	2-8	2-5	3-3	2	3	9	0	4	0	0	31
<u>Wrightsell Jr. *</u>	3-10	0-6	2-2	3	2	8	1	5	0	0	28
<u>San Antonio</u> *	1-2	0-0	0-0	3	5	2	1	1	0	0	27
Eaton	2-4	0-1	0-0	3	1	4	1	1	1	0	14
Wade	1-4	0-2	1-1	7	1	3	0	1	0	2	22
Bastian	1-1	0-0	1-2	1	1	3	0	0	2	0	9
Doumbia	0-0	0-0	1-2	1	1	1	0	1	1	0	4
Carper	2-6	2-6	0-0	1	0	6	0	0	1	0	<u>9</u> 3
Blackmore	0-0	0-0	0-0	0	0	0	0	0	0	0	3
TEAM				5				0			
Totals	20-51	4-22	13-17	31	20	57	6	18	6	3	200
San Diego St	ate FG	3FG	FT	R	F	TP	A	TO	s	В	MP
Johnson *	1-4	0-1	2-4	3	1	4	2	1	0	0	17
Mensah *	5-6	0-0	0-0	6	3	10	0	0	1	1	23
Butler *	5-10	1-4	0-0	3	3	11	6	1	4	0	23
Trammell *	6-7	4-5	2-2	2	1	18	1	2	3	0	24
Bradley *	2-7	0-2	4-4	4	2	8	2	1	1	0	23
LeDee	4-9	0-1	3-6	4	1	11	3	1	1	0	18
Seiko	1-1	1-1	3-3	1	1	6	1	0	0	0	16
Parrish	1-3	1-1	2-2	0	0	5	2	1	1	0	21
Arop	1-1	0-0	0-2	1	2	2	0	1	1	0	10
Saunders	0-2	0-2	0-0	0	1	0	0	1	0	0	
Byrd	1-1	0-0	0-0	0	0	2	0	0	0	0	<u>9</u> 3
Barnett	0-0	0-0	0-0	1	0	0	1	2	0	0	4
Johnson Jr.	0-0	0-0	0-0	0	1	0	0	0	0	0	
Alger	1-1	1-1	0-0	0	0	3	0	0	0	0	2
Ty. Broughton	0-0	0-0	0-0	0	0	0	0	1	0	0	4 2 2 2 2
Tr. Broughton	0-0	0-0	0-0	0	0	0	0	0	0	0	2
TEAM				5				0			
Totals	28-52	8-18	16-23	30	16	80	18	12	12	1	200

Halftime: San Diego State 32, Cal State Fullerton 25. FG%: San Diego State 42.3, Cal State Fullerton 40.7. 3FG%: San Diego State 25.0, Cal State Fullerton 0.0. FT%: Cal State Fullerton 100, San Diego State 66.7. Officials: John Higgins, Mike Reed, Tommy Johnson. Technicals: none.



#### GAME 2 San Diego State 82 Brigham Young 75

Nov. 11, 2022 | San Diego, Calif. Viejas Arena | Att.: 12,414

SAN DIEGO - Jaedon LaDee scored 26 points and Darrion Trammell added 21 to help No. 19 San Diego State beat rival BYU 82-75 on Friday night.

2022-23 RECAPS AND BOX SCORES

San Diego State led by two with 2 minutes left when Trammell hit a 3-pointer with the shot clock winding down to almost zero. BYU then respond to get back within two with 83 seconds left.

LaDee sealed the game with a layup that gave the Aztecs a fivepoint lead.

Spencer Johnson scored 17 points and Rudi Williams added 15 for BYU.

After a lackluster opening half, the Aztecs turned up their offense in the back-and-forth second half, but were unable to solve BYU's aggressive defense until the final minutes.

"I don't know if it was poetry, but it was hard-fought basketball," said Aztecs coach Brian Dutcher. "We've worn teams down in the first couple of games. We continue to play hard, even though we don't play great all the time. We just made enough plays to get a win today."

For BYU, San Diego State proved to be "a different animal" than Idaho State, the Cougars' season-opening opponent last Monday, reflecting Pope's post-game warning to his team after that tight five-point win.

Last Monday, when San Diego State opened its season with a convincing 80-57 win at home over Cal State Fullerton, 14 of its roster players saw action. That wasn't the case against BYU, as Dutcher went with his core starting lineup, with only four subs coming off the bench.

The Aztecs more than lived up to their preseason billing as a Top 20 team, which gave their raucous 2,500-strong student cheering section known as "The Show" plenty to cheer and jeer about.

Despite the loss, the Cougars retain a 50-26 overall advantage against SDSU. A year from now, the two teams are scheduled to meet in a non-conference game after BYU's move to the Big 12, ending 11 seasons in the WCC.

Friday night's first half ended with BYU holding a 4-point lead, 40-36 lead.

#### **BIG PICTURE**

San Diego State: The Aztecs are widely favored to win the league title again under sixth-year coach Brian Dutcher.

Brigham You	ng FG	3FG	FT	R	F	TP	Α	TO	S	В	MP
George *	4-7	2-3	1-1	6	4	11	2	2	1	0	30
Traore *	5-6	0-0	4-4	4	4	14	1	2	0	1	24
Robinson *	2-10	1-7	0-0	3	5	5	0	1	0	1	20
Williams *	6-12	1-5	2-4	4	1	15	3	8	3	0	29
Johnson *	7-11	3-5	0-0	7	2	17	1	2	0	0	33
Waterman	0-1	0-0	1-2	1	3	1	0	0	0	0	10
Ally Atiki	1-5	0-0	1-3	4	2	3	0	0	0	2	16
Stewart	1-6	1-5	1-2	1	3	4	1	1	1	0	12
Hall	1-2	0-0	0-0	1	2	2	2	4	0	0	15
Saunders	1-1	1-1	0-0	3	0	3	0	0	0	0	11
TEAM				3				0			
Totals	28-61	9-26	10-16	37	26	75	10	20	5	4	200
San Diego St	ate FG	3FG	FT	R	F	TP	A	TO	s	В	MP
Johnson *		0-0	0-0	2	2	4	0	0	0	0	7
Mensah *	4-6	0-0	6-8	10	2	14	1	1	4	3	28
Butler *	2-4	1-2	0-0	2	4	5	4	4	6	0	23
Trammell *	6-13	3-5	6-8	3	1	21	4	1	1	0	35
Bradley *	3-16	0-1	0-0	4	2	6	2	0	0	0	29
Seiko	0-1	0-1	0-0	2	3	0	1	0	0	0	16
LeDee	8-16	0-2	7-11	6	3	23	0	3	1	1	29
Parrish	0-3	0-2	7-8	2	0	7	2	1	3	0	19
Arop	1-3	0-1	0-2	4	2	2	1	0	1	0	16
TEAM				4	_			0			
Totals	26-65	4-14	26-37	39	19	82	15	10	16	4	200

Halftime: Brigham Young 40, San Diego State 36. FG%: Brigham Young 45.9, San Diego State 40.0. 3FG%: Brigham Young 34.6, San Diego State 28.6. FT%: San Diego State 70.3, Brigham Young 62.5. Officials: David Hall, Randy McCall, Verne Harris. Technicals: none.



#### GAME 3 San Diego State 74 Stanford 62

Nov. 15, 2022 | Stanford, Calif. Maples Pavilion | Att.: 3,945

**STANFORD, Calif.** — Jaedon LeDee scored 10 of his 14 points in the first half and No. 17 San Diego State beat Stanford for the first time, 74-62 on Tuesday night.

The Aztecs (3-0) never trailed to improve to 1-4 in the series. "We play pretty hard against anybody we play," San Diego State coach Brian Dutcher said. "I told them that we're on a really hard five-game stretch — BYU at home, Stanford at home and then three in Maui. Let's see how we do, if we're ready for that kind of challenge."

Lamont Butler had 11 points and six assists and Keshad Johnson added 11 points for the Aztecs.

Spencer Jones led Stanford (1-2) with 15 points, six rebounds and three blocks. Harrison Ingram had 11 points.

"We knew coming in it would be a battle and we'd have to play our A game to be able to get there," Stanford coach Jerod Haase said. "I don't think we played our A game but I also think that they certainly deserve a lot of credit for playing really well."

San Diego State had a 10-0 run early to open a 17-5 advantage and led by 17 in the first half.

Stanford closed the half on a 6-0 spurt to cut it to 41-30. The Cardinal later had a 10-2 run to get within six with 10:10 remaining, but the Aztecs answered with a 16-6 surge to put it out of reach.

"We kind of jumped on them in that first half a little bit and then they kind of fought back, as I thought," LeDee said. "We knew that they were going to fight back. They're at home. They're talented. It's just a little adversity for us. But we just kept wearing them down."

San Diego State scored 21 points off 17 Stanford turnovers. The Aztecs shot 51% from the field, making 8 of 21 3-point attempts. "I was most pleased that our point guards had 12 assists and one turnover," Dutcher said. "That kind of play from the point guard position will get you wins."

#### **BIG PICTURE**

The Aztecs were victorious in their first road game of the season, fighting off every Stanford run in the second half. San Diego State displayed its depth and balance offensively, along with its usual tenacious defense. The Aztecs showed why they were picked first in the preseason Mountain West poll.

San Diego	Sto	ate FG	3FG	FT	R	F	TP	Α	TO	S	В	MP
Johnson	*	5-8	1-3	0-1	2	1	11	0	1	1	0	24
Mensah	*	1-2	0-0	0-1	6	2	2	0	3	0	0	22
Butler	*	3-5	2-3	3-4	0	3	11	6	0	1	1	28
Trammell	*	0-5	0-2	6-7	3	6	6	6	1	4	0	29
Bradley	*	3-10	1-5	0-0	5	4	7	0	2	0	1	22
Seiko		2-3	2-3	2-2	3	1	8	1	1	0	0	22
Parrish		3-7	2-5	1-1	2	4	9	0	0	0	0	18
LeDee		6-8	0-0	2-2	4	2	14	0	1	0	0	22
Arop		3-3	0-0	0-0	0	4	6	2	1	3	0	12
TEAM					2				1			
Totals		26-51	8-21	14-18	27	21	74	15	11	9	2	200
Stanford		FG	3FG	FT	R	F	TP	A	TO	s	В	MP
Keefe	*	3-5	0-0	3-5	4	2	9	0	2	0	0	24
Angel	*	3-5	0-2	3-4	4	2	9	1	3	0	0	28
Inaram	*	4-9	1-3	2-2	4	5	11	2	3	0	1	32
Ingram O'Connell	*		1-3 0-2	<u>2-2</u> 1-2	4	~		2	3		-	<u>32</u> 22
		4-9				5	11		-	0	1	
<u>O'Connell</u>	*	4-9 0-2	0-2	1-2	2	5	11	1	2	0	1	22
<u>O'Connell</u> Jones	*	4-9 0-2 0-4	0-2 0-1	1-2 0-1	2	5 4 3	11 1 0	1	2	0	1 0 0	22 27
<u>O'Connell</u> Jones Silva Jones	*	4-9 0-2 0-4 2-5	0-2 0-1 0-1	1-2 0-1 1-1	2 3 0	5 4 3 3	11 1 0 5	1 3 2	2 2 2 2	0 1 1 0	1 0 0 0	22 27 16
<u>O'Connell</u> Jones Silva	*	4-9 0-2 0-4 2-5 4-15	0-2 0-1 0-1 2-7	1-2 0-1 1-1 5-7	2 3 0 6	5 4 3 3 1	11 1 0 5 15	1 3 2 1	2 2 2 2 0	0 1 1 0 1	1 0 0 0 3	22 27 16 26
O'Connell Jones Silva Jones Raynaud	*	4-9 0-2 0-4 2-5 4-15 3-5	0-2 0-1 0-1 2-7 0-1	1-2 0-1 1-1 5-7 1-2	2 3 0 6 3	5 4 3 3 1	11 1 0 5 15 7	1 3 2 1 0	2 2 2 0	0 1 1 0 1 0	1 0 0 0 3 0	22 27 16 26 15

Halftime: San Diego State 41, Stanford 30. FG%: San Diego State 59.3, Stanford 40.7. 3FG%: San Diego State 40.0, Stanford 22.2. FT%: San Diego State 100.0, Stanford 85.7. Officials: Tony Padilla, Mike Reed, Gregory Nixon. Technicals: none.



#### GAME 4 San Diego State 88 **Ohio State 77**

Nov. 21, 2022 | Lahaina, Maui Lahaina Civic Center | Att.: 2,400

LAHAINA, Maui – Matt Bradley scored 18 points before fouling out in the final minutes and helped No. 17 San Diego State rally from a slow start to beat Ohio State 88-77 Monday night in the first round of the Maui Invitational.

Lamont Butler and Micah Parrish had 15 points apiece and Adam Seiko added 14 for the Aztecs (4-0).

Sean McNeil scored 20 of his 22 points in the second half for Ohio State (3-1), which was playing away from Columbus for the first time this season. Brice Sensabuagh scored 17 and Bruce Thornton 13.

Ohio State threatened to turn the momentum three times in the final minutes but the Aztecs answered each time.

Tanner Holden made a dunk and was fouled by Bradley, which was determined to be flagrant. He made both free throws to pull the Buckeyes to 80-72. Sensabaugh made one of two free throws for the Buckeyes before Parrish drained a 3 to give the Aztecs a double-digit lead.

Bradlev fouled out with 2:53 left and Thornton made both free throws to pull the Buckeyes to 83-75.

Darrion Trammell of SDSU then made two free throws with 1:49 left.

In a crazy sequence with more than 13 minutes left, the Buckeyes closed within four points but then saw SDSU extend the lead back to double digits. Sensabaugh made a 3-pointer and there was a foul away from the play allowing the Buckeyes to keep the ball, and McNeil made a jumper to pull OSU to 51-47.

But the Aztecs came back to score eight points in less than a minute to jump ahead 59-47. Parrish had consecutive 3s and Butler had a steal and fed Aquek Arop for a layup. The Aztecs extended the run to 17-5 on a 3-pointer by Seiko.

Bradley made 4 of 6 3-pointers, including one to start the second half for a 40-26 lead. He scored 10 points in the first half, when the Aztecs missed their first eight shots and fell behind 5-0 before Seiko made a jumper about five minutes in to get SDSU on the board. Bradley began to heat up, including hitting two 3-pointers

Seiko and Lamont Butler also hit big 3s to help the Aztecs to a 37-26 halftime lead.

Ohio State	e	FG	3FG	FT	R	F	TP	Α	TO	S	B	MP
Sueing	*	3-11	0-1	0-0	6	2	6	1	1	1	1	23
Key	*	3-8	0-0	1-1	3	4	7	1	0	0	1	21
Thorton	*	4-8	2-5	3-3	3	5	13	3	1	2	0	25
McNeil	*	9-14	3-7	1-1	2	3	22	1	1	0	0	31
Likekele	*	0-5	0-1	2-2	5	1	2	1	3	0	0	29
Sensabaugh	1	5-10	2-4	5-6	5	1	17	0	1	0	1	24
Holden		1-3	0-1	2-2	3	1	4	1	0	0	0	23
Gayle Jr.		1-5	0-3	0-0	0	1	1	2	1	1	0	11
Okpara		2-2	0-0	0-0	2	0	4	0	1	0	1	12
TEAM					5				0			
									•		4	000
Totals		28-66	7-22	14-15	34	20	77	9	8	4	4	200
Totals <u>San Diego</u>	Sta		7-22 3FG	14-15 FT	R	20 F	77 TP	A	8 T0	s	4 B	MP
Totals	Sta *							-	-		-	
Totals <u>San Diego</u>		te FG	3FG	FT	R	F	TP	A	TO	s	B	MP
Totals <u>San Diego</u> Johnson Mensah Butler	*	te FG 2-4	<b>3FG</b> 0-1	FT 2-3	<b>R</b>	<b>F</b>	<u>TP</u>	<b>A</b> 2	<b>TO</b>	<b>S</b> 0	B	<u>MP</u> 21
<b>Totals</b> <u>San Diego</u> Johnson Mensah	*	te FG 2-4 1-3	<b>3FG</b> 0-1 0-0	FT 2-3 0-0	<b>R</b> 5	<b>F</b> 1	<b>TP</b> 6 2	A 2 0	<b>TO</b> 0	<b>S</b> 0	<b>B</b> 0 4	<u>MP</u> 21 23
Totals <u>San Diego</u> Johnson Mensah Butler	* * *	te FG 2-4 1-3 6-12	3FG 0-1 0-0 1-3	FT 2-3 0-0 2-2	R 5 5 2	<b>F</b> 1 2 2	<b>TP</b> 6 2 15	A 2 0 3	<b>TO</b> 0 1	<b>S</b> 0 0	<b>B</b> 0 4	MP 21 23 31
<b>Totals</b> <u>San Diego</u> Johnson <u>Mensah Butler</u> Trammell	* * *	te FG 2-4 1-3 6-12 1-8	3FG 0-1 0-0 1-3 0-3	FT 2-3 0-0 2-2 4-6	<b>R</b> 5 5 2 2	<b>F</b> 1 2 2	TP 6 2 15 6	A 2 0 3 4	<b>TO</b> 0 1 0	<b>S</b> 0 1	<b>B</b> 0 4 0	MP 21 23 31 23
Totals San Diego Johnson Mensah Butler Trammell Bradley	* * *	te FG 2-4 1-3 6-12 1-8 6-11	3FG 0-1 0-0 1-3 0-3 4-6	FT 2-3 0-0 2-2 4-6 2-2	<b>R</b> 5 5 2 2 1	<b>F</b> 1 2 2 1 5	TP 6 2 15 6 18	A 2 0 3 4 1	<b>TO</b> 0 1 0 1 2	<b>S</b> 0 1 1 0	B 0 4 0 0 0	MP 21 23 31 23 18
Totals San Diego Johnson Mensah Butler Trammell Bradley Seiko	* * *	te FG 2-4 1-3 6-12 1-8 6-11 5-6	3FG 0-1 0-0 1-3 0-3 4-6 2-3	FT 2-3 0-0 2-2 4-6 2-2 2-2 2-2	<b>R</b> 5 5 2 2 1 5	<b>F</b> 1 2 2 1 5 1	<b>TP</b> 6 2 15 6 18 14	A 2 0 3 4 1 0	<b>TO</b> 0 1 0 1 2 1	<b>S</b> 0 1 1 0 0	B 0 4 0 0 0 0	MP 21 23 31 23 18 21
Totals San Diego Johnson Mensah Butler Trammell Bradley Seiko Parrish	* * *	te FG 2-4 1-3 6-12 1-8 6-11 5-6 6-8	<b>3FG</b> 0-1 0-0 1-3 0-3 4-6 2-3 3-5	FT 2-3 0-0 2-2 4-6 2-2 2-2 2-2 0-1	<b>R</b> 5 5 2 2 2 1 5 5	<b>F</b> 1 2 1 5 1	<b>TP</b> 6 2 15 6 18 14 15	A 2 0 3 4 1 0 1	<b>TO</b> 0 1 0 1 2 1 0	<b>S</b> 0 1 1 0 0 0	B 0 4 0 0 0 0	MP 21 23 31 23 18 21 22
Totals San Diego Johnson Mensah Butler Trammell Bradley Seiko Parrish LeDee	* * *	te FG 2-4 1-3 6-12 1-8 6-11 5-6 6-8 2-6	<b>3FG</b> 0-1 0-0 1-3 0-3 4-6 2-3 3-5 0-0	FT 2-3 0-0 2-2 4-6 2-2 2-2 2-2 0-1 2-2	<b>R</b> 5 2 2 2 1 5 5 5 5	F 1 2 1 5 1 1 2	TP 6 2 15 6 18 14 15 6	A 2 0 3 4 1 0 1	<b>TO</b> 0 1 0 1 2 1 0 1	<b>S</b> 0 1 1 0 0 0 0	B 0 4 0 0 0 0 0 0	MP 21 23 31 23 18 21 22 20

Halftime: San Diego State 37, Ohio State 26, FG%: San Diego State 50.8, Ohio State 42.4, 3FG%: San Diego State 47.6, Ohio State 42.4. FT%: Ohio State 93.3, San Diego State 80.0. Officials: Jeff Clark, Lee Cassell, Tommy Morissey. Technicals: N/A.



#### GAME 5 No. 14 Arizona 87 No. 17 San Diego State 70

Nov. 22, 2022 | Lahaina, Maui Lahaina Civic Center | Att.: 2,400

LAHAINA, Maui – Courtney Ramey and Kerr Kriisa scored 21 points apiece and No. 14 Arizona pulled away in the second half to beat 17th-ranked San Diego State 87-70 on Tuesday night in the semifinals of the Maui Invitational.

2022-23 RECAPS AND BOX SCORES

Arizona (5-0) will play No. 10 Creighton in Wednesday's championship game. San Diego State will take on No. 9 Arkansas in the consolation finals.

Azuola Tubelis had all 14 of his points in the first half and Ramey scored 12 for Arizona. A twisting layup by Tubelis on an alley-oop pass gave the Wildccats a 31-15 lead at 5:06 before intermission. Darrion Trammell hit a 3-pointer for San Diego State and turned two steals into layups to help the Aztecs close out the half on an 18-6 run to get within 37-33.

Keshad Johnson had two rebound baskets and a three-point play dunk and San Diego State used a 9-3 spurt to grab a 42-40 lead just 2:40 into the second half. It was the Aztecs first and only lead of the game.

Pelle Larsson sank a 3-pointer. Trammell missed a 3 and Oumar Ballo followed with a three-point play to put Arizona up 46-42. The Wildcats upped their lead to 10 on a Ballo free throw with 11:43 remaining and pushed it to 71-56 on a Cedric Henderson jumper with 6:58 left to play.

Ramey, a graduate transfer from the University of Texas, hit all five of his 3-point shots in his second game with Arizona. Kerr added five assists. Ballo finished with 12 points and nine rebounds before fouling out. Henderson scored 10.

Trammell topped San Diego State with 21 points. Micah Parrish scored 10.

Arizona, which came in leading the nation shooting 62.9% from the floor, shot 58.6% against the Aztecs and made 9 of 20 from bevond the arc. SDSU shot 38% overall and made only 3 of 19 from distance

GAME 6 No. 9 Arkansas 78 No. 17 San Diego State 74

Lahaina Civic Center | Att.: 2,400

LAHAINA, Maui - Trevon Brazile had 20 points and nine rebounds off the bench, Ricky Council scored 19 points, and No. 9 Arkansas defeated No. 17 San Diego State 78-74 in overtime on Wednesday night to take third place at the Maui Invitational.

Kamani Johnson's two-handed follow of a missed layup tied the game as time ran out in regulation. In overtime, a 3-pointer by Darrion Trammell gave the Aztecs a 70-69 lead with 3:56 left but Council countered with a jumper that gave the Razorbacks a lead they would not surrender. In the final seconds, the Aztecs' Matt Bradley missed a potential tying layup with 3 seconds left and Johnson made a pair of free throws to seal the win.

San Diego State had a couple of chances to wrap up a win in the final minute or so of regulation. Bradley's reverse layup gave the Aztecs a 65-63 lead with 1:02 remaining and Adam Seiko added two free throws for a 67-63 lead with 17 seconds left. But the Aztecs' Lamont Butler fouled Anthony Black, who made both free throws, then the Razorbacks trapped the inbounds pass and Brazile came up with a steal. A few seconds later, Johnson followed a miss by Black and the game went to overtime.

Bradley scored 23 points, making 9 of 20 shots and grabbing seven rebounds for the Aztecs (4-2). Trammell scored 13 points and Keshad Johnson added 10 points with seven rebounds.

Black finished with 15 points for Arkansas (5-1).

The teams combined to miss their first 17 3-point attempts before Brazile hit one for Arkansas with 19:41 left in the game. Arkansas finished 3 for 17 from distance and San Dieao State made 2 of 18.

Despite the rough 3-point shooting. Arkansas managed to shoot 40% from the field and San Diego State finished at 43.5%.

San Diego	State	FG	3FG	FT	R	F	TP	Α	TO	S	B	MP
Johnson	*	3-6	0-0	2-3	5	2	8	0	1	0	0	16
Mensah	*	3-3	0-0	3-4	7	2	9	0	0	2	1	24
Butler	*	2-8	0-2	0-0	0	4	4	1	5	1	0	25
Trammell	*	6-16	1-7	8-9	2	4	21	2	1	3	0	30
Bradley	*	1-8	0-2	3-4	3	2	5	0	2	0	0	22
Seiko		1-2	0-1	0-0	1	0	2	0	0	1	0	21
Parrish		4-7	2-5	0-0	4	2	10	0	2	1	0	24
LeDee		1-7	0-0	3-4	3	2	5	1	1	3	0	14
Arop		3-4	0-1	0-0	3	1	6	0	1	0	0	18
Saunders		0-2	0-1	0-0	0	1	0	0	0	0	0	4
TEAM					3				0			
Totals	2	4-63	3-19	19-24	30	20	22	70	4	11	1	200

Arizona		FG	3FG	FT	R	F	TP	Α	TO	S	В	MP
Tuebelus	*	6-8	0-0	2-2	7	4	14	1	4	0	2	27
Ballo	*	5-6	0-0	2-5	9	5	12	2	2	2	1	29
Ramey	*	8-12	5-5	0-0	6	4	21	1	1	1	0	27
Larrson	*	3-6	1-3	0-0	5	3	7	3	3	0	0	31
Krissa	*	6-14	3-10	6-6	4	0	21	5	5	1	0	32
Henderson		5-9	0-2	0-1	2	2	10	2	1	0	0	27
Bal		0-1	0-0	0-0	3	2	0	2	2	1	1	14
Veesaar		1-2	0-0	0-0	1	1	2	0	0	1	0	10
Boswell		0-0	0-0	0-0	0	1	0	1	0	0	0	3
TEAM					4				0			
Totals		34-58	9-20	10-14	41	22	87	16	19	6	4	200

Halftime: Arizona 37, San Diego State 33. FG%: Arizona 58.6, San Diego State 38.1.

3FG%: Arizona 45.0, San Diego State 15.8. FT%: San Diego State 79.2, Arizona 71.4. Officials: Jeff Clark, Rob Riley, Jeb Hartness, Technicals: none

San Diego	State	e FG	3FG	FT	R	F	TP	A	TO	S	B	MP
Johnson	*	4-6	0-1	2-3	7	5	10	1	1	0	1	35
Mensah	*	1-2	0-0	0-0	4	5	2	1	2	1	0	11
Butler	*	3-9	0-1	3-5	2	2	9	0	3	1	0	21
Trammell	*	5-13	1-4	2-2	2	0	13	2	2	2	0	33
Bradley	*	9-20	1-7	4-5	7	1	23	1	1	3	0	35
LeDee		2-4	0-0	2-2	1	3	6	0	0	0	0	15
Seiko		0-1	0-1	2-2	2	1	2	1	3	1	0	16
Parrish		0-4	0-4	2-2	1	2	2	1	2	1	0	28
Arop		3-3	0-0	1-2	3	4	7	1	0	0	1	28
TEAM					4				1			
Totals	2	7-62	2-18	18-23	34	23	74	8	15	9	2	225

Arkansas		FG	3FG	FT	R	F	TP	Α	TO	S	B	MP
Walsh	*	3-7	0-2	1-2	5	4	7	2	1	0	1	33
Mitchell	*	0-0	0-0	2-2	3	1	2	0	0	1	0	11
Black	*	3-11	0-2	9-10	5	2	15	1	4	1	0	39
Council IV	*	6-19	0-3	7-11	3	3	19	4	3	2	0	41
Davis	*	1-4	0-2	0-0	2	0	2	1	1	0	0	17
Brazile		6-14	3-8	5-8	9	3	20	0	1	2	0	40
Mitchell		3-3	0-0	0-0	3	3	6	0	1	0	2	14
Graham		0-0	0-0	0-0	0	0	0	0	0	0	0	2
Dunning Jr.		0-0	0-0	0-0	0	1	0	0	1	1	0	8
Johnson		2-2	0-0	3-5	7	3	7	0	1	2	0	19
TEAM		_			3	_			3	_		
Totals		24-60	3-17	27-38	40	20	78	8	16	9	3	225

Halftime: San Diego State 35, Arkansas 26. FG%: San Diego State 43.5, Arkansas 40.0. 3FG%: Arkansas 17.6, San Diego State 11.1. FT%: San Diego State 78.3, Arkansas 71.1 Officials: Terry Oglesby, Byron Jarrett, Jeb Hartness. Technicals: Matt Bradley - SDSU

# Nov. 23, 2022 | Lahaina, Maui



**SAN DIEGO** — Micah Parrish hit a 3-pointer from the left corner with 2.4 seconds left to give host No. 24 San Diego State a come-from-behind 72-69 win over UC Irvine on Tuesday night.

"I knew it was good," Parrish said of his winning shot. "As soon as it left my hand, I looked away. I looked back and I saw it was in."

Nathan Mensah scored 18 points to lead the Aztecs (5-2), who came into the game looking to rebound after consecutive defeats to Arizona and Arkansas at the Maui Invitational last week.

"Players are just tired from the flight. It is a long trip," Mensah said of the journey back from Hawaii and having to face a tough Anteaters squad. "It was not just a hangover from Maui but also we played good competition in UC Irvine."

DJ Davis scored 28 points to lead the Anteaters (6-2), who had a three-game winning streak snapped.

"UC Irvine's guards are dynamic," San Diego State coach Brian Dutcher said. "You go out there to take away the three away, you can't give him (Davis) the three."

Davis was 4-for-6 on threes despite the attempt by the Aztecs defense to limit his perimeter shots.

"He shot so far away I couldn't believe it," Dutcher said of Davis. "So you are going to give him angles. You are guarding him 30 feet from the hoop and he is going to get by you."

It was a tight game throughout, especially in the second half when the lead see-sawed between the teams. San Diego State maintained a small advantage throughout the first half and lead 32-30 at the break.

"The first game after Hawaii is always tough. I have been around long enough to know that. It's super tough when you schedule a team that is 6-1 and playing really good basketball," Dutcher said. "We made a lot of mistakes in the first half. Offensively too careless with the ball."

Matt Bradley had 14 points for the Aztecs and had the crucial assist to Parrish for the game-winner.

"Matt is one of the best passers on the team. I know last year he led the team in assists and he doesn't get enough credit for that," Parrish said. "He is a brilliant passer when he doesn't have a shot." San Diego State shot 6-for-21 for three-point shooting but hit several huge threes in the final minutes, which clinched the win.

UC Irvine		FG	3FG	FT	R	F	TP	A	TO	s	B	MP
Tillis	*	3-6	1-2	0-0	8	1	7	1	2	3	0	21
Leuchten *	k	0-2	0-1	0-0	5	3	0	0	1	0	0	20
Baker *	*	6-11	2-4	0-0	1	4	14	0	2	1	0	23
Crockrell II *	*	2-5	0-0	0-0	1	1	4	2	1	0	0	23
Davis *	*	9-17	4-6	6-7	2	2	28	2	4	2	0	31
Keeler		3-4	0-0	2-2	2	2	8	0	0	0	1	16
McBirney-Grif	fin	0-0	0-0	0-0	0	0	0	1	0	0	0	5
Butler		0-2	0-1	0-0	1	0	0	1	0	0	0	12
Hohn		0-4	0-1	4-5	5	1	4	4	3	1	0	17
Hutchison		1-1	0-0	0-0	2	2	0	0	0	0	0	7
Henry		1-3	0-1	0-0	1	1	2	2	1	0	0	14
<u>Ujadughele</u>		0-1	0-1	0-0	0	2	0	0	0	0	0	12
TEAM					3				2			
Totals	25	5-56	7-17	12-14	31	19	69	13	16	7	1	200
				12-14 FT	31 R	19 F	69 TP	13 A			1 B	
Totals San Diego S Johnson	tate		7-17 3FG		•.	.,			16 <u>TO</u> 2	7 <u>S</u>	•	MP
<u>San Diego S</u>	tate	FG	3FG	FT	R	F	TP	A	TO	s	B	
San Diego S Johnson	tate	<b>FG</b> 3-5	3FG 1-3	FT 3-6	<b>R</b> 4	<b>F</b>	<b>TP</b> 10	<b>A</b>	<b>TO</b>	\$ 1	- B 1	<u>MP</u> 26 26
<mark>San Diego S</mark> Johnson * Mensah *	tate	<b>FG</b> <u>3-5</u> 7-11	3FG 1-3 0-0	FT 3-6 4-6	R 4 6	<b>F</b> 3	<b>TP</b> 10 18	<b>A</b> 1	<b>TO</b> 2 2	<b>S</b> 1	B 1 1	<u>MP</u> 26
San Diego S Johnson * Mensah * Butler *	+ + + +	<b>FG</b> 3-5 7-11 3-7	3FG 1-3 0-0 0-3	FT 3-6 4-6 0-0	R 4 6 4	<b>F</b> 3 2 4	<b>TP</b> 10 18 6	A 1 0 4	<b>TO</b> 2 2	<b>S</b> 1 1 3	B 1 1	MP 26 26 30
San Diego S Johnson * Mensah * Butler * Trammell *	+ + + +	FG 3-5 7-11 3-7 3-8	3FG 1-3 0-0 0-3 1-3	FT 3-6 4-6 0-0 0-0	R 4 6 4	F 3 2 4 3	TP 10 18 6 7	A 1 0 4 5	<b>TO</b> 2 2 1 3	<b>S</b> 1 1 3	B 1 1 1 0	MP 26 26 30 31
San Diego S Johnson * Mensah * Butler * Trammell * Bradley *	+ + + +	FG 3-5 7-11 3-7 3-8 5-12	3FG 1-3 0-0 0-3 1-3 1-5	FT 3-6 4-6 0-0 0-0 3-4	R 4 6 4 1 6	F 3 2 4 3 1	TP 10 18 6 7 14	A 1 0 4 5 2	<b>TO</b> 2 2 1 3 4	<b>S</b> 1 1 3 1	B 1 1 1 0 0	MP 26 26 30 31 24
San Diego S Johnson * Mensah * Butler * Trammell * Bradley * Parrish	+ + + +	FG 3-5 7-11 3-7 3-8 5-12 3-7	3FG 1-3 0-0 0-3 1-3 1-5 2-3	FT 3-6 4-6 0-0 0-0 3-4 1-2	R 4 6 4 1 6 5	F 3 2 4 3 1 1	<b>TP</b> 10 18 6 7 14 9	A 1 0 4 5 2 0	<b>TO</b> 2 2 1 3 4 2	<b>S</b> 1 3 1 1	B 1 1 1 0 0 0	MP 26 26 30 31 24 21
San Diego S Johnson * Mensah * Butler * Trammell * Bradley * Parrish LeDee	+ + + +	FG 3-5 7-11 3-7 3-8 5-12 3-7 0-2	<b>3FG</b> 1-3 0-0 0-3 1-3 1-5 2-3 0-1	FT 3-6 4-6 0-0 0-0 3-4 1-2 0-0	R 4 6 4 1 6 5 3	F 3 2 4 3 1 1 0	<b>TP</b> 10 18 6 7 14 9 0	A 1 0 4 5 2 0 3	<b>TO</b> 2 2 1 3 4 2 0	<b>S</b> 1 3 1 1 1 0	B 1 1 1 0 0 0 0 0	MP 26 26 30 31 24 21 13
San Diego S Johnson * Mensah * Butler * Trammell * Bradley * Parrish LeDee Arop	+ + + +	FG 3-5 7-11 3-7 3-8 5-12 3-7 0-2 1-2	<b>3FG</b> 1-3 0-0 0-3 1-3 1-5 2-3 0-1 0-0	FT 3-6 4-6 0-0 0-0 3-4 1-2 0-0 0-0	R 4 6 4 1 6 5 3 3 3	F 3 2 4 3 1 1 0 1	<b>TP</b> 10 18 6 7 14 9 0 2	A 1 0 4 5 2 0 3 0	<b>TO</b> 2 2 1 3 4 2 0 0	<b>S</b> 1 1 3 1 1 1 0 0	B 1 1 0 0 0 0 0 0	MP 26 26 30 31 24 21 13 12

Halftime: San Diego State 32, UC Irvine 30. FG%: UC Irvine 43.5, San Diego State 38.7. 3FG%: UC Irvine 50.0, San Diego State 21.4. FT%: UC Irvine 75.0, San Diego State 55.6. Officials: Gerry Pollard, Keith Kimble, Larry Spaulding. Technicals: DJ Davis, Pierre Cockrell II - UCI

### SAN DIEGO STATE SCHEDULE/RESULTS

Record: 5-2 (Home: 2-0, Away: 1-0, Neutral: 1-2) Mountain West: 0-0 (Home: 0-0, Away: 0-0)

Dete	SDSU NR	0t	CDCII	Result	W-L	Record	MW		San Diego State High <b>Rebounder</b>	Assists	Attendance
Date Nov. 7	<b>19</b> /20	Opponent CAL STATE FULLERTON	<u>שכעכ</u> W	80-57	W-L W1	1-0	MW	Scorer Trammell - 18	Mensah - 6	ASSISTS Butler - 6	<u>Attendance</u> 11,934
Nov. 11	19/20	BRIGHAM YOUNG	W	82-75	W2	2-0		LeDee - 23	Mensah - 10	Butler, Trammell - 4	12,414
Nov. 15	17/19	at Stanford	w	74-62	W3	3-0		LeDee - 14	Mensah - 6	Butler, Trammell - 6	3,954
Nov. 21	17/19	#vs. Ohio State (D)	w	88-77	W4	3=0 4-0		Bradley - 18	four players - 5	Trammell - 4	2,400
Nov. 21	17/19	#vs. 14/12 Arizona		70-87		4-1		Trammell - 21	Mensah - 7	Trammell - 2	2,400
Nov. 23	17/19	#vs. 9/9 Arkansas	ot+L	74-78	L2	4-2		Bradley - 23	Bradley, Johnson - 7	Trammell - 2	2,100
Nov. 29	24/24	UC IRVINE	W	72-69	WI	5-2		Mensah - 18	Bradley, Mensah - 6	Trammell - 5	12,414
Dec. 2		OCCIDENTAL COLLEGE						monour ro	bradon monsult o		
Dec. 5		TROY									
Dec. 10		^vs. Saint Mary's (D)									
Dec. 12		KENNESAW STATE									
Dec. 20		UC SAN DIEGO									
Dec. 28		*AIR FORCE									
Dec. 31		*at UNLV (D)									
Jan. 7		*at Wyoming (D)									
Jan. 10		*NEVADA									
Jan. 14		*NEW MEXICO									
Jan. 18		*at Colorado State									
Jan. 21		*at Air Force									
<u>Jan. 25</u>		*UTAH STATE									
Jan. 28		*SAN JOSE STATE									
Jan. 31		*at Nevada									
Feb. 3		*BOISE STATE									
Feb. 8		*at Utah State									
Feb. 11		*UNLV									
Feb. 15		*at Fresno State									
Feb. 21		*COLORADO STATE									
Feb. 25		*at New Mexico									
Feb. 28		*at Boise State									
March 4		*WYOMING									
March 9		+MW Quarterfinal									
March 10		+MW Semifinal									
March 11		+MW Championship									

Caps denotes home game. # - Maui Jim Maui Invitational (Lahaina, Maui). ^ - Jerry Colangelo Classic (Phoenix, Ariz.). \* – Mountain West Game. + - Mountain West Men's Basketball Championship (Thomas & Mack Center; Las Vegas, Nevada). SDSU NR - San Diego State national ranking (Associated Press and USA Today coaches polls at game time). Time to the right of opponent name indicates time remaining on a game-winning shot. D - Indicates game played during the afternoon.

#### **Record/Attendance Summary**

-	G	Ŵ-L	Total	Average	High
Home	3	3-0	36,762	12,254	12,414 vs. Brigham Young (Nov. 11), UC Irvine (Nov. 29)
Mountain West					
Away	1	1-0	3,945	3,945	3,945 at Stanford (Nov.15)
Mountain West					
Neutral	3	1-2	7,200	2,400	2,400 vs. Ohio State (Nov. 21), Arizona (Nov. 22), Arkansas (Nov. 23)
Total	7	5-2	47,907	6,844	12,414 vs. Brigham Young (Nov. 11), UC Irvine (Nov. 29)
Mountain West					

#### Win/Loss Margin

•••••/•	.033	IVIUI	yш																									
	1	2	3	4	5	6	7	8	9	10	11	12	13	14	15	16	17	18	19	20	21	22	23	25	30	=<3	=<5	=<10
Win			1				1				1	1											1			1		1
Loss				1													1										1	

### **SEASON STATISTICS**

Record: 5-2 (Home: 3-0, Away: 1-0, Neutral: 1-2)

							TOTAL			3-PTS						REBO	UNDS									
No.	Player	GP	GS	Min	Avg	FG	FGA	Pct	3FG	FGA	Pct	FT	FTA	Pct	Off	Def	Tot	Avg	PF	FO	A	TO	Blk	Stl	Pts	Avg
12	TRAMMELL, Darrion	7	7	205	29.3	27	70	.386	10	29	.345	28	34	.824	1	14	15	2.1	13	0	24	11	0	15	92	13.1
20	BRADLEY, Matt	7	7	177	25.3	29	84	.345	7	28	.250	16	19	.842	6	24	30	4.3	17	1	8	12	1	5	81	11.6
13	LEDEE, Jaedon	7	0	132	18.9	23	52	.442	0	4	.000	19	27	.704	7	19	26	3.7	13	0	8	7	2	5	65	9.3
05	BUTLER, Lamont	7	7	182	26.0	24	55	.436	5	18	.278	8	11	.727	0	13	13	1.9	20	0	24	14	2	17	61	8.7
03	PARRISH, Micah	7	0	155	22.1	17	39	.436	10	25	.400	13	16	.813	2	17	19	2.7	10	0	6	8	0	7	57	8.1
31	MENSAH, Nathan	7	7	156	22.3	22	33	.667	0	0	.000	13	19	.684	13	31	44	6.3	18	1	2	9	10	9	57	8.1
00	JOHNSON, Keshad	7	7	148	21.1	20	36	.556	2	9	.222	11	20	.550	8	20	28	4.0	14	1	6	6	2	2	53	7.6
02	SEIKO, Adam	7	0	129	18.4	11	18	.611	6	13	.462	10	11	.909	2	12	14	2.0	7	0	5	5	0	3	38	5.4
33	AROP, Aguek	7	0	111	15.9	14	19	.737	0	2	.000	3	8	.375	5	13	18	2.6	15	0	6	4	1	6	31	4.4
14	ALGER, Cade	1	0	2	2.0	1	1	1.000	1	1	1.000	0	0	.000	0	0	0	0.0	0	0	0	0	0	0	3	3.0
21	BYRD, Miles	1	0	3	3.0	1	1	1.000	0	0	.000	0	0	.000	0	0	0	0.0	0	0	0	0	0	0	2	2.0
24	BROUGHTON, Tyler	1	0	2	2.0	0	0	.000	0	0	.000	0	0	.000	0	0	0	0.0	0	0	0	1	0	0	0	0.0
25	SAUNDERS, Elijah	2	0	13	6.5	0	4	.000	0	3	.000	0	0	.000	0	0	0	0.0	2	0	0	1	0	0	0	0.0
04	BARNETT, Jared	1	0	4	4.0	0	0	.000	0	0	.000	0	0	.000	0	1	1	1.0	0	0	1	2	0	0	0	0.0
42	BROUGHTON, Triston	1	0	2	2.0	0	0	.000	0	0	.000	0	0	.000	0	0	0	0.0	0	0	0	0	0	0	0	0.0
11	JOHNSON JR, Demarshay	1	0	4	4.0	0	0	.000	0	0	.000	0	0	.000	0	0	0	0.0	1	0	0	0	0	0	0	0.0
	TEAM														13	10	23	3.3	0			2			0	
SAN	DIEGO STATE	7				189	412	.459	41	132	.311	121	165	.733	57	174	231	33.0	130	3	90	82	18	69	540	77.1
OPP	ONENTS	7				180	404	.446	43	142	.303	102	138	.739	64	182	246	35.1	146	4	72	114	23	40	505	72.1
							<b>AT</b>	<b>.</b>																		
	RE BY PERIODS:		<u>1st</u>		<u>2nd</u>		<u>0T</u>	<u>Total</u>																		
	DIEGO STATE		246		287		7	-540																		
OPPC	INENTS		214		280		11	-505																		

# HOME/AWAY STATISTICS

Home: 3-0

							TOTAL			3-PTS						REBO	UNDS									
No.	Player	GP	GS	Min	Avg	FG	FGA	Pct	3FG	FGA	Pct	FT	FTA	Pct	Off	Def	Tot	Avg	PF	FO	Α	TO	Blk	Stl	Pts	Avg
12	TRAMMELL, Darrion	3	3	89	29.7	15	28	.536	8	13	.615	8	10	.800	1	5	6	2.0	5	0	10	6	0	5	46	15.3
31	MENSAH, Nathan	3	3	75	25.0	16	23	.696	0	0	.000	10	14	.714	6	16	22	7.3	7	0	1	3	5	6	42	14.0
13	LEDEE, Jaedon	3	0	60	20.0	12	27	.444	0	4	.000	10	17	.588	5	8	13	4.3	4	0	6	4	1	2	34	11.3
20	BRADLEY, Matt	3	3	78	26.0	10	35	.286	1	8	.125	7	8	.875	5	9	14	4.7	5	0	6	5	0	2	28	9.3
05	BUTLER, Lamont	3	3	77	25.7	10	21	.476	2	9	.222	0	0	.000	0	9	9	3.0	11	0	14	6	1	13	22	7.3
03	PARRISH, Micah	3	0	61	20.3	4	13	.308	3	6	.500	10	12	.833	2	5	7	2.3	1	0	4	4	0	5	21	7.0
00	JOHNSON, Keshad	3	3	50	16.7	6	12	.500	1	4	.250	5	10	.500	2	7	9	3.0	6	0	3	3	1	1	18	6.0
02	SEIKO, Adam	3	0	48	16.0	3	6	.500	2	5	.400	4	5	.800	1	2	3	1.0	4	0	3	0	0	1	12	4.0
14	ALGER, Cade	1	0	2	2.0	1	1	1.000	1	1	1.000	0	0	.000	0	0	0	0.0	0	0	0	0	0	0	3	3.0
21	BYRD, Miles	1	0	3	3.0	1	1	1.000	0	0	.000	0	0	.000	0	0	0	0.0	0	0	0	0	0	0	2	2.0
33	AROP, Aguek	3	0	36	12.0	3	6	.500	0	1	.000	0	4	.000	2	6	8	2.7	5	0	1	1	0	2	6	2.0
25	SAUNDERS, Elijah	1	0	9	9.0	0	2	.000	0	2	.000	0	0	.000	0	0	0	0.0	1	0	0	1	0	0	0	0.0
04	BARNETT, Jared	1	0	4	4.0	0	0	.000	0	0	.000	0	0	.000	0	1	1	1.0	0	0	1	2	0	0	0	0.0
42	BROUGHTON, Triston	1	0	2	2.0	0	0	.000	0	0	.000	0	0	.000	0	0	0	0.0	0	0	0	0	0	0	0	0.0
24	BROUGHTON, Tyler	1	0	2	2.0	0	0	.000	0	0	.000	0	0	.000	0	0	0	0.0	0	0	0	1	0	0	0	0.0
11	JOHNSON JR, Demarsha	1	0	4	4.0	0	0	.000	0	0	.000	0	0	.000	0	0	0	0.0	1	0	0	0	0	0	0	0.0
	TEAM														5	6	11	3.7	0			0			0	
SAN	DIEGO STATE	3				81	175	.463	18	53	.340	54	80	.675	29	74		34.3	50	0	49	36	8	37	234	78.0
OPP	ONENTS	3				73	168	.435	20	65	.308	35	47	.745	25	74	99	33.0	65	2	29	54	8	18	201	67.0
660			1.4		01	τ.																				
-	RE BY PERIODS:		<u>1st</u>		2nd		otal																			
	DIEGO STATE		100		134		234																			
OPPO	NENTS		95		106	-2	201																			

#### Away/Neutral: 2-2 (Away: 1-0, Neutral: 1-2)

							TOTAL			3-PTS						REBO	UNDS									
No.	Player	GP	GS	Min	Avg	FG	FGA	Pct	3FG	FGA	Pct	FT	FTA	Pct	Off	Def	Tot	Avg	PF	FO	Α	TO	Blk	Stl	Pts	Avg
20	BRADLEY, Matt	4	4	99	24.8	19	49	.388	6	20	.300	9	11	.818	1	15	16	4.0	12	1	2	7	1	3	53	13.3
12	TRAMMELL, Darrion	4	4	116	29.0	12	42	.286	2	16	.125	20	24	.833	0	9	9	2.3	8	0	14	5	0	10	46	11.5
05	BUTLER, Lamont	4	4	105	26.3	14	34	.412	3	9	.333	8	11	.727	0	4	4	1.0	9	0	10	8	1	4	39	9.8
03	PARRISH, Micah	4	0	94	23.5	13	26	.500	7	19	.368	3	4	.750	0	12	12	3.0	9	0	2	4	0	2	36	9.0
00	JOHNSON, Keshad	4	4	98	24.5	14	24	.583	1	5	.200	6	10	.600	6	13	19	4.8	8	1	3	3	1	1	35	8.8
13	LEDEE, Jaedon	4	0	72	18.0	11	25	.440	0	0	.000	9	10	.900	2	11	13	3.3	9	0	2	3	1	3	31	7.8
02	SEIKO, Adam	4	0	81	20.3	8	12	.667	4	8	.500	6	6	1.000	1	10	11	2.8	3	0	2	5	0	2	26	6.5
33	AROP, Aguek	4	0	75	18.8	11	13	.846	0	1	.000	3	4	.750	3	7	10	2.5	10	0	5	3	1	4	25	6.3
31	MENSAH, Nathan	4	4	81	20.3	6	10	.600	0	0	.000	3	5	.600	7	15	22	5.5	11	1	1	6	5	3	15	3.8
25	SAUNDERS, Elijah	1	0	4	4.0	0	2	.000	0	1	.000	0	0	.000	0	0	0	0.0	1	0	0	0	0	0	0	0.0
	TEAM														8	4	12	3.0	0			2			0	
SAN	DIEGO STATE	4				108	237	.456	23	79	.291	67	85	.788	28	100	128	32.0	80	3	41	46	10	32	306	76.5
OPP	ONENTS	4				107	236	.453	23	77	.299	67	91	.736	39	108	147	36.8	81	2	43	60	15	22	304	76.0
			_																							
	RE BY PERIODS:		<u>1 st</u>		<u>2nd</u>		<u>0T</u>	<u>Total</u>																		
	DIEGO STATE		146		153		7	-306																		
OPPO	INENTS		119		174		11	-304																		

# WIN/LOSS STATISTICS

Wins: 5

							TOTAL			3-PTS						REBO	UNDS									
No.	Player	GP	GS	Min	Avg	FG	FGA	Pct	3FG	FGA	Pct	FT	FTA	Pct	Off	Def	Tot	Avg	PF	FO	Α	TO	Blk	Stl	Pts	Avg
12	TRAMMELL, Darrion	5	5	141	28.2	16	41	.390	8	18	.444	18	23	.783	1	10	11	2.2	9	0	20	8	0	10	58	11.6
13	LEDEE, Jaedon	5	0	103	20.6	20	41	.488	0	4	.000	14	21	.667	6	16	22	4.4	8	0	7	6	2	2	54	10.8
20	BRADLEY, Matt	5	5	119	23.8	19	56	.339	6	19	.316	9	10	.900	6	14	20	4.0	14	1	7	9	1	2	53	10.6
05	BUTLER, Lamont	5	5	136	27.2	19	38	.500	5	15	.333	5	6	.833	0	11	11	2.2	14	0	23	6	2	15	48	9.6
31	MENSAH, Nathan	5	5	120	24.0	18	28	.643	0	0	.000	10	15	.667	9	24	33	6.6	11	0	1	7	9	6	46	9.2
03	PARRISH, Micah	5	0	102	20.4	13	28	.464	8	16	.500	11	14	.786	2	12	14	2.8	6	0	5	4	0	5	45	9.0
00	JOHNSON, Keshad	5	5	96	19.2	13	24	.542	2	8	.250	7	14	.500	3	13	16	3.2	7	0	5	4	1	2	35	7.0
02	SEIKO, Adam	5	0	92	18.4	10	15	.667	6	11	.545	8	9	.889	2	9	11	2.2	6	0	4	2	0	1	34	6.8
33	AROP, Aguek	5	0	65	13.0	8	12	.667	0	1	.000	2	6	.333	3	9	12	2.4	10	0	5	3	0	6	18	3.6
14	ALGER, Cade	1	0	2	2.0	1	1	1.000	1	1	1.000	0	0	.000	0	0	0	0.0	0	0	0	0	0	0	3	3.0
21	BYRD, Miles	1	0	3	3.0	1	1	1.000	0	0	.000	0	0	.000	0	0	0	0.0	0	0	0	0	0	0	2	2.0
24	BROUGHTON, Tyler	1	0	2	2.0	0	0	.000	0	0	.000	0	0	.000	0	0	0	0.0	0	0	0	1	0	0	0	0.0
25	SAUNDERS, Elijah	1	0	9	9.0	0	2	.000	0	2	.000	0	0	.000	0	0	0	0.0	1	0	0	1	0	0	0	0.0
04	BARNETT, Jared	1	0	4	4.0	0	0	.000	0	0	.000	0	0	.000	0	1	1	1.0	0	0	1	2	0	0	0	0.0
42	BROUGHTON, Triston	1	0	2	2.0	0	0	.000	0	0	.000	0	0	.000	0	0	0	0.0	0	0	0	0	0	0	0	0.0
11	JOHNSON JR, Demarsha	1	0	4	4.0	0	0	.000	0	0	.000	0	0	.000	0	0	0	0.0	1	0	0	0	0	0	0	0.0
	TEAM														7	9	16	3.2	0			1			0	
SAN	DIEGO STATE	5				138	287	.481	36	95	.379	84	118	.712	39	128	167	33.4	87	1	78	54	15	49	396	79.2
OPP	ONENTS	5				122	286	.427	31	105	.295	65	86	.756	45	120	165	33.0	104	3	48	79	16	25	340	68.0
			• •			-																				
	RE BY PERIODS:		<u>1 st</u>		<u>2nd</u>		<u>tal</u>																			
SAN I	DIEGO STATE		178		218	-3	396																			

151 189

63

91

11

-165

OPPONENTS

**OPPONENTS** 

-340

#### Losses: 2

			T	OTAL		3-PTS						REBO	UNDS									
No. Player	GP GS	Min Avg	FG	FGA Pct	3FG	FGA	Pct	FT	FTA	Pct	Off	Def	Tot	Avg	PF	FO	Α	TO	Blk	Stl	Pts	Avg
12 TRAMMELL, Darrion	22	64 32.0	11	29.379	2	11	.182	10	11	.909	0	4	4	2.0	4	0	4	3	0	5	34	17.0
20 BRADLEY, Matt	22	58 29.0	10	28 .357	1	9	.111	7	9	.778	0	10	10	5.0	3	0	1	3	0	3	28	14.0
00 JOHNSON, Keshad	22	52 26.0	7	12 .583	0	1	.000	4	6	.667	5	7	12	6.0	7	1	1	2	1	0	18	9.0
05 BUTLER, Lamont	22	46 23.0	5	17 .294	0	3	.000	3	5	.600	0	2	2	1.0	6	0	1	8	0	2	13	6.5
33 AROP, Aguek	20	46 23.0	6	7.857	0	1	.000	1	2	.500	2	4	6	3.0	5	0	1	1	1	0	13	6.5
03 PARRISH, Micah	20	53 26.5	4	11 .364	2	9	.222	2	2	1.000	0	5	5	2.5	4	0	1	4	0	2	12	6.0
31 MENSAH, Nathan	22	36 18.0	4	5.800	0	0	.000	3	4	.750	4	7	11	5.5	7	1	1	2	1	3	11	5.5
13 LEDEE, Jaedon	20	29 14.5	3	11 .273	0	0	.000	5	6	.833	1	3	4	2.0	5	0	1	1	0	3	11	5.5
02 SEIKO, Adam	20	37 18.5	1	3.333	0	2	.000	2	2	1.000	0	3	3	1.5	1	0	1	3	0	2	4	2.0
25 SAUNDERS, Elijah	1 0	4 4.0	0	2 .000	0	1	.000	0	0	.000	0	0	0	0.0	1	0	0	0	0	0	0	0.0
TEAM											6	1	7	3.5	0			1			0	
SAN DIEGO STATE	2		51	125 .408	5	37	.135	37	47	.787	18	46	64	32.0	43	2	12	28	3	20	144	72.0
<b>OPPONENTS</b>	2		58	118 .492	12	37	.324	37	52	.712	19	62	81	40.5	42	1	24	35	7	15	165	82.5
SCORE BY PERIODS: San Diego State	<u>1st</u> 68	<u>2nd</u> 69	<u>0</u> ]		<u>tal</u> 44																	

### **2022 MAUI JIM MAUI INVITATIONAL TOURNAMENT**

Record: 1-2 (Neutral: 1-2)

						TOTAL			3-PTS						REBO	UNDS									
No.	Player	GP GS	S Min	Avg	FG	FGA	Pct	3FG	FGA	Pct	FT	FTA	Pct	Off	Def	Tot	Avg	PF	FO	A	TO	Blk	Stl	Pts	Avg
20	BRADLEY, Matt	3 3	3 76	25.3	16	39	.410	5	15	.333	9	11	.818	1	10	11	3.7	8	1	2	5	0	3	46	15.3
12	TRAMMELL, Darrion	3 3	3 87	29.0	12	37	.324	2	14	.143	14	17	.824	0	6	6	2.0	5	0	8	4	0	6	40	13.3
05	BUTLER, Lamont	3	377	25.7	11	29	.379	1	6	.167	5	7	.714	0	4	4	1.3	8	0	4	8	0	3	28	9.3
03	PARRISH, Micah	3 (	0 76	25.3	10	19	.526	5	14	.357	2	3	.667	0	10	10	3.3	5	0	2	4	0	2	27	9.0
00	JOHNSON, Keshad	3	3 74	24.7	9	16	.563	0	2	.000	6	9	.667	6	11	17	5.7	8	1	3	2	1	0	24	8.0
33	AROP, Aguek	3 (	0 63	21.0	8	10	.800	0	1	.000	3	4	.750	3	7	10	3.3	6	0	3	2	1	1	19	6.3
02	SEIKO, Adam	3 (	0 59	19.7	6	9	.667	2	5	.400	4	4	1.000	0	8	8	2.7	2	0	1	4	0	2	18	6.0
13	LEDEE, Jaedon	3 (	0 50	16.7	5	17	.294	0	0	.000	7	8	.875	2	7	9	3.0	7	0	2	2	1	3	17	5.7
31	MENSAH, Nathan	3	3 59	19.7	5	8	.625	0	0	.000	3	4	.750	6	10	16	5.3	9	1	1	3	5	3	13	4.3
25	SAUNDERS, Elijah	1 (	0 4	4.0	0	2	.000	0	1	.000	0	0	.000	0	0	0	0.0	1	0	0	0	0	0	0	0.0
	TEAM													7	3	10	3.3	0			1			0	
SAN	DIEGO STATE	3			82	186	.441	15	58	.259	53	67	.791	25	76	101	33.7	59	3	26	35	8	23	232	77.3
OPP	ONENTS	3			86	184	.467	19	59	.322	51	67	.761	27	88	115	38.3	62	2	33	43	11	19	242	80.7
<u>sco</u>	RE BY PERIODS:	1	st	<u>2nd</u>		<u>0T</u>	Tot	al																	

SAN DIEGO STATE	105	120	7	-232
OPPONENTS	89	142	11	-242

### TEAM GAME-BY-GAME

Opponent	Site/Date	FG-FGA	Pct	3P-3PA	Pct	FT-FTA	Pct	Off-Def	Tot	PF	AT	TO	ST	BS	1 st-2nd	Pts
at (19/20) SDSU	H	28-52	.538	8-18	.444	16-23	.696	5-25	30	16	18	12	12	1	32-48	80
Cal State Fullerton	11/7	20-51	.392	4-22	.182	13-17	.765	8-23	31	20	6	18	6	3	25-32	57
at (19/20) SDSU	H	26-65	.400	4-14	.286	26-37	.703	14-25	39	19	15	10	16	4	36-46	82
Brigham Young	11/11	28-61	.459	9-26	.346	10-16	.625	10-27	37	26	10	20	5	4	40-35	75
(17/19) SDSU	A	26-51	.510	8-21	.381	14-18	.778	3-24	27	21	15	11	9	2	41-33	74
at Stanford	11/15	21-52	.404	4-18	.222	16-24	.667	12-20	32	19	10	17	3	4	30-32	62
(17/19) SDSU	N	31-61	.508	10-21	.476	16-20	.800	7-30	37	16	14	7	3	5	37-51	88
vs. Ohio State	11/21	28-66	.424	7-22	.318	14-15	.933	8-26	34	20	9	8	4	4	26-51	77
(17/19) SDSU	N	24-63	.381	3-19	.158	19-24	.792	11-19	30	20	4	13	11	1	33-37	70
vs. (14/12) Arizona	11/22	34-58	.586	9-20	.450	10-14	.714	9-32	41	22	16	19	6	4	37-50	87
(17/19) SDSU	N	27-63	.435	2-18	.111	18-23	.783	7-27	34	23	8	15	9	2	35-32-7	74
vs. (9/9) Arkansas	11/23	24-60	.400	3-17	.176	27-38	.711	10-30	40	20	8	16	9	3	26-41-11	78
at (24/24) SDSU	H	27-58	.466	6-21	.286	12-20	.600	10-24	34	15	16	14	9	3	32-40	72
UC Irvine	11/29	25-56	.446	7-17	.412	12-14	.857	7-24	31	19	13	16	7	1	30-39	69

### **INDIVIDUAL GAME-BY-GAME (POINTS/REBOUNDS/ASSISTS)**

	0 Keshad	2 Adam	3 Micah	4 Jared	5 Lamont			13 Jaedon	14 Cade	20 Matt	21 Miles	24 Tyler	25 Elijah	31 Nathan	33 Aguek	42 Triston
Opponent	Johnson	Seiko	Parrish	Barnett	Butler	Johnson Jr.		LeDee	Alger	Bradley	Byrd	Broughton		Mensah	Arop	Broughton
CAL STATE FULLERTON	4/3/2	6/1/1	5/0/2	0/1/1	11/3/6	0/0/0	18/2/1	11/4/3	3/0/0	8/4/2	2/0/0	0/0/0	0/0/0	10/6/0	2/1/0	0/0/0
BRIGHAM YOUNG	4/2/0	0/2/1	7/2/2	CD	5/2/4	CD	21/3/4	23/6/0	CD	6/4/2	CD	CD	CD	14/10/1	2/4/1	CD
at Stanford	11/2/0	8/3/1	9/2/0	CD	11/0/6	CD	6/3/6	14/4/0	CD	7/5/0	CD	DNT	CD	2/6/0	6/0/2	DNT
#vs. Ohio State	6/5/2	14/5/0	15/5/1	CD	15/2/3	CD	6/2/4	6/5/1	INJ	18/1/1	INJ	DNT	CD	2/5/0	5/4/2	DNT
#vs. Arizona	8/5/0	2/1/0	10/4/0	CD	4/0/1	CD	21/2/2	5/3/1	INJ	5/3/0	INJ	DNT	0/0/0	9/7/0	6/3/0	DNT
#vs. Arkansas	10/7/1	2/2/1	2/1/1	CD	9/2/0	CD	13/2/2	6/1/0	INJ	23/7/1	INJ	DNT	CD	2/4/1	7/3/1	DNT
UC IRVINE	10/4/1	6/0/1	9/5/0	CD	6/4/4	CD	7/1/5	0/3/0	INJ	14/6/2	INJ	INJ	CD	18/6/0	2/3/0	INJ
OCCIDENTAL																
TROY																
^vs. Saint Mary's																
KENNESAW STATE																
UC SAN DIEGO																
*AIR FORCE																
*at UNLV																
*at Wyoming																
*NEVADA																
*NEW MEXICO																
*at Colorado State																
*at Air Force																
*UTAH STATE																
*SAN JOSE STATE																
*at Nevada																
*BOISE STATE																
*at Utah State																
*UNLV																
*at Fresno State																
*COLORADO STATE																
*at New Mexico																
*at Boise State																
*WYOMING																
+vs. (MWC-QF)																
+vs. MWC-SF)																
+vs. (MWC-CH)																

+vs. (MWC-CH)

Red indicates players started. CD – Did Not Play-Coach's Decision. DND - Did Not Dress. DNT - Did Not Travel. INJ – Did Not Play-Injured. SUSP - Suspension. Caps denotes home game. # - Lahaina Civic Center (Lahaina, Maui). ^ - Footprint Center, (Phoenix, Ariz.). \* - Mountain West Game. + - Mountain West Man's Basketball Championship (Thomas & Mack Center; Las Vegas, Nevada).

### **STARTING LINEUPS**

F	F	G	G	G	W-L	Record As SDSU Starter	Season	Career*
Johnson	Mensah	Bradley	Butler	Trammell	5-2	Matt Bradley	5-2	28-11
						Lamont Butler	5-2	25-9
						Keshad Johnson	5-2	28-11
						Nathan Mensah	5-2	76-23
						Darrion Trammell	5-2	5-2

\* - Aztec career

## **INDIVIDUAL SUPERLATIVES**

<i>c</i> .		
Category	San Diego State	Opponent
Points Scored	23 - two times, last: Matt Bradley vs. Arkansas (11-23-22)	28, DJ Davis, UC Irvine (11-29-22)
Field Goals	9, Matt Bradley vs. Arkansas (11-23-22)	9, - two times, last: DJ Davis, UC Irvine (11-29-22)
Field Goals Attempted	20, Matt Bradley vs. Arkansas (11-23-22))	19, Ricky Council IV, Arkansas (11-23-22)
Highest FG Percentage (min. 5 made)	.857 (6-7), Darrion Trammell vs. Cal State Fullerton (11-7-22)	.833 (5-6) - two times, last: Oumar Ballo, Arizona (11-22-22)
Highest FG Percentage (min. 10 made)		
3-Point Field Goals Made	4 - two times, last: Matt Bradley vs. Ohio State (11-21-22)	5, Courtney Ramey, Arizona (11-22-22)
3-Point Field Goals Attempted	7 - two times, last: Matt Bradley vs. Arkansas (11-23-22)	10, Kerr Kriisa, Arizona (11-22-22)
3-Point Field Goal Percentage (min. 4 made)	.800 (4-5), Darrion Trammell vs. Cal State Fullerton (11-7-22)	1.000 (5-5), Courtney Ramey, Arizona (11-22-22)
3-Point Field Goal Percentage (min. 5 made)		1.000 (5-5), Courtney Ramey, Arizona (11-22-22)
Free Throws	8, Darrion Trammell vs. Arizona (11-22-22)	9, Anthony Black, Arkansas (11-23-22)
Free Throws Attempted	11, Jaedon LeDee vs. Brigham Young (11-11-22)	11, Ricky Council IV, Arkansas (11-23-22)
Free Throw Percentage (min. 7 made)	.889 (8-9), Darrion Trammell vs. Arizona (11-22-22)	.900 (9-10), Anthony Black, Arkansas (11-23-22)
Free Throw Percentage (min. 10 made)		
Offensive Rebounds	4 - two times, last: Keshad Johnson vs. Arizona (11-22-22)	4 - two times, last: Kamani Johnson, Arkansas (11-23-22)
Defensive Rebounds	7, Matt Bradley vs. Arkansas (11-23-22)	9 - two times, last: Trevon Brazile, Arkansas (11-23-22)
Total Rebounds	10, Nathan Mensah vs. Brigham Young (11-11-22)	9 - two times, last: Trevon Brazile, Arkansas (11-23-22)
Assists	6 - three times, last: Lamont Butler, Darrion Trammell at Stanford (11-15-22)	5, Kerr Kriisa, Arizona (11-22-22)
Blocked Shots	4, Nathan Mensah vs. Ohio State (11-21-22)	3, Spencer Jones, Stanford (11-15-22)
Steals	6, Lamont Butler vs. Brigham Young (11-11-22)	3, - two times, last: Devin Tillis, UC Irvine (11-29-22)
Minutes Played	35:29, Matt Bradley vs. Arkansas (11-23-22))	41:03, Ricky Council IV, Arkansas (11-23-22)

### TEAM SUPERLATIVES

SDSU High	SDSU Low	Category	Opponent High	Opponent Low
88, vs. Ohio State (11-21-22)	70, vs. Arizona (11-22-22)	Points Scored	87, Arizona (11-22-22)	57, Cal State Fullerton (11-7-22)
31, vs. Ohio State (11-21-22)	24, vs. Arizona (11-22-22)	Field Goals	34, Arizona (11-22-22)	20, Cal State Fullerton (11-7-22)
				· · ·
65, vs. Brigham Young (11-11-22)	51, at Stanford (11-15-22)	Field Goals Attempted	66, Ohio State (11-21-22)	51, Cal State Fullerton (11-7-22)
.538, vs. Cal State Fullerton (11-7-22)	.381, vs. Arizona (11-22-22)	FG Percentage	.586, Arizona (11-22-22)	.392, Cal State Fullerton (11-7-22)
10, vs. Ohio State (11-21-22)	2, vs. Arkansas (11-23-22)	3-Point Field Goals Made	9 - two times, last: Arizona (11-22-22)	3, Arkansas (11-23-22)
21 - three times, last: vs. UC Irvine (11-29-22)		3-Point Field Goals Attempted	26, Brigham Young (11-11-22)	17 - two times, last: UC Irvine (11-29-22)
.476, vs. Ohio State (11-21-22)	.111, vs. Arkansas (11-23-22)	3-Point Field Goal Percentage	.450, Arizona (11-22-22)	.176, Arkansas (11-23-22)
26, vs. Brigham Young (11-11-22)	12, vs. UC Irvine (11-29-22)	Free Throws Made	27, Arkansas (11-23-22)	10 - two times, last: Arizona (11-22-22)
37, vs. Brigham Young (11-11-22)	18, at Stanford (11-15-22)	Free Throws Attempted	38, Arkansas (11-23-22)	14 - two times, last: UC Irvine (11-29-22)
.800, vs. Ohio State (11-21-22)	.600, vs. UC Irvine (11-29-22)	Free Throw Percentage	.933, Ohio State (11-21-22)	.625, Brigham Young (11-11-22)
14, vs. Brigham Young (11-11-22)	3, at Stanford (11-15-22)	Offensive Rebounds	12, Stanford (11-15-22)	7, UC Irvine (11-29-22)
30, vs. Ohio State (11-21-22)	19, vs. Arizona (11-22-22)	Defensive Rebounds	32, Arizona (11-22-22)	20, Stanford (11-15-22)
39, vs. Brigham Young (11-11-22)	27, at Stanford (11-15-22)	Total Rebounds	41, Arizona (11-22-22)	31 - two times, last: UC Irvine (11-29-22)
23, vs. Arkansas (11-23-22)	15, vs. UC Irvine (11-29-22)	Fouls	26, Brigham Young (11-11-22)	19 - two times, last: UC Irvine (11-29-22)
2, vs. Arkansas (11-23-22)	0 - five times, last: vs. UC Irvine (11-29-22	) Fouled Out	1 - four times, last: Arizona (11-22-22)	0 - three times, last: UC Irvine (11-29-22)
18, vs. Cal State Fullerton (11-7-22)	4, vs. Arizona (11-22-22)	Assists	16, Arizona (11-22-22)	6, Cal State Fullerton (11-7-22)
15, vs. Arkansas (11-23-22)	7, vs. Ohio State (11-21-22)	Turnovers	20, Brigham Young (11-11-22)	8, Ohio State (11-21-22)
5, vs. Ohio State (11-21-22)	1 - two times, last: vs. Arizona (11-22-22)	Blocked Shots	4 - four times, last: Arizona (11-22-22)	1, UC Irvine (11-29-22)
16, vs. Brigham Young (11-11-22)	3, vs. Ohio State (11-21-22)	Steals	9, Arkansas (11-23-22)	3, Stanford (11-15-22)
51 (2nd), vs. Ohio State (11-21-22)	32 (1st) - two times, last: vs. UC Irvine (11-2	9-22) Points/Half	51 (2nd), Ohio State (11-21-22)	25 (1st), Cal State Fullerton (11-7-22)
.654 (2nd), vs. Cal State Fullerton (11-7-22)	.355 (1st), vs. Brigham Young (11-11-22)	FG Percentage/Half	.677 (2nd), Arizona (11-22-22)	.375 (2nd), Cal State Fullerton (11-7-22)
4 - two times, last vs. Ohio State (11-21-22)	2, vs. Arizona (11-22-22)	Double-Figure Scorers	5, Arizona (11-22-22)	2 - three times, last: UC Irvine (11-29-22))
+3 - two times, last: vs. UC Irvine (11-29-22)	-11, vs. Arizona (11-22-22)	Rebound Margin	+11, Arizona (11-22-22)	-3 - two times, last: UC Irvine (11-29-22)
+11 - two times, last vs. Ohio State (11-21-22)	-4 - two times, last: vs. Arizona (11-22-22	) Halftime Scoring Margin	+4 - two times, last: Arizona (11-22-22)	-11 - two times, last: Ohio State (11-21-22)

## **BIGGEST LEADS/TIME IN LEAD/SPECIALTY STATISTICS**

				SDSU Big	Opp Big			SDSU in	Opp in		Pa	lint	Off	TOs	2nd	Ch.	Be	nch
Date	Opponent	SDS	U Result	Lead	Lead	Ties	LC	Lead	Lead	Tied	SD	Орр	SD	Орр	SD	Орр	SD	Орр
Nov. 7	CAL STATE FULLERTON	W	80-57	28	0	0	0	! 39:47	0:00	0:13	32	24	22	12	7	9	29	17
Nov. 11	BRIGHAM YOUNG	W	82-75	9	10	5	8	5:46	30:54	3:20	36	34	17	9	19	14	32	13
Nov. 15	at Stanford	W	74-62	17	0	0	0	! 39:35	0:00	0:25	26	34	21	7	0	11	37	32
Nov. 21	#vs. Ohio State	W	88-77	16	5	0	1	32:37	5:07	2:16	28	26	9	8	9	9	41	27
Nov. 22	#vs. Arizona	L	87-70	2	21	1	2	0:15	38:59	0:46	28	36	23	14	13	10	23	12
Nov. 23	#vs. Arkansas	ot-L	78-74	13	4	5	10	33:47	8:52	2:21	34	32	16	16	4	11	17	33
Nov. 29	UC IRVINE	W	72-69	9	4	3	8	29:08	8:27	2:25	32	30	9	16	5	8	17	16

Caps denotes home game. 1 - Game in which San Diego State never trailed in the second half. D - Game what was played during the day (tip prior to 5 p.m. local time). # - Maui Jim Maui Invitational (Lahaina Civic Center; Lahaina, Maui). ^ - Jerry Colangelo Classic (Footprint Center; Phoenix, Ariz.). \* – Mountain West Game. + - Mountain West Men's Basketball Championship (Thomas & Mack Center; Las Vegas, Nevada).

### LARGEST SAN DIEGO STATE RUNS (runs of at least 10-0)

					SDSU First	Opponent	SDSU	SDSU	SDSU	Opp.	Opp.	Opp.	San Diego State
Date	Opponent	Run	H Ti	me Elapsed	Scored	Scored	FGM-A	3FG-A	FTM-A	FGM-A	3FG-A	FTM-A	Points By:
Nov. 7	CAL STATE FULLERTON	13-0	2nd	3:43	18:44	15:01	5-8	2-3	1-2	0-3	0-3	0-0	Butler 5, Johnson 3, Trammell 3, Bradley 2
Nov. 11	BRIGHAM YOUNG	12-0	1 st	2:46	14:32	11:46	3-6	1-3	5-5	0-2	0-0	0-0	Parrish 5, LeDee 4, Trammell 3
Nov. 15	at Stanford	10-0	1 st	1:56	14:22	12:26	3-3	3-3	1-1	0-5	0-0	0-0	Parrish 4, Johnson 3, Butler 3
Nov. 23	#vs. Arkansas	11-0	1 st	5:03	9:47	5:44	3-5	0-1	5-7	0-6	0-3	0-0	Bradley 4, LeDee 4, Butler 3
									1				

Caps denotes home game. D - Game what was played during the day. # - Maui Jim Maui Invitational (Lahaina, Maui). @ - Jerry Colangelo Classic (Phoenix, Ariz.). \* - Mountain West Game. + - Mountain West Men's Basketball Championship (Thomas & Mack Center; Las Vegas, Nevada).

### LARGEST LEADS/DEFICITS

## **MISCELLANEOUS STATISTICS**

	SDSU Team	Leader		Games With					Double-Doubles-	
SEASON	Points	Rebounds	Assists	10+ Pts	20+Pts	30+Pts	10+Rebs	10+Ast	Point/Reb.	Point/Ast
Cade Alger										
Aguek Arop										
Jared Barnett										
Matt Bradley	2	2		3	1					
Triston Broughton										
Tyler Broughton										
Lamont Butler			3	3						
Miles Byrd										
Demarshay Johnson Jr.										
Keshad Johnson		2		3						
Cam Lawin										
Jaedon LeDee	2	1		3	1					
Nathan Mensah	1	6		3			1		1	
Micah Parrish		1		2						
Elijah Saunders										
Adam Seiko		1		1						
Darrion Trammell	2		6	4	2					
	SDSU Team	Leader		Games With					Double-Doubles-	
CAREER	Points	Rebounds	Assists	10+ Pts	20+Pts	30+Pts	10+Rebs	10+Ast	Point/Reb.	Point/Ast
Cade Alger										
Aguek Arop		4	3	4						
Jared Barnett		4	J	1						
		4	J	T						
Matt Bradley	21	17	13	100	36	1	4		4	
Matt Bradley Triston Broughton	21	•		•	36	1	4		4	
	21	•		•	36	1	4		4	
Triston Broughton	21	•		•	36	1	4		4	
Triston Broughton Tyler Broughton		•	13	100	36	1	4		4	
Triston Broughton Tyler Broughton Lamont Butler		•	13	100	36	1	4		4	
Triston Broughton Tyler Broughton Lamont Butler Miles Byrd		•	13	100	36	1	4		4	
Triston Broughton Tyler Broughton Lamont Butler Miles Byrd Demarshay Johnson Jr.	2	17	13 7	100	36	1				
Triston Broughton Tyler Broughton Lamont Butler Miles Byrd Demarshay Johnson Jr. Keshad Johnson	2	17	13 7	100	36	1				
Triston Broughton Tyler Broughton Lamont Butler Miles Byrd Demarshay Johnson Jr. Keshad Johnson Cam Lawin	2	17	13 7	100 15 15 15		1				
Triston Broughton Tyler Broughton Lamont Butler Miles Byrd Demarshay Johnson Jr. Keshad Johnson Cam Lawin Jaedon LeDee	2	17 17 8 7	13 7	100 15 15		1	2		2	
Triston Broughton Tyler Broughton Lamont Butler Miles Byrd Demarshay Johnson Jr. Keshad Johnson Cam Lawin Jaedon LeDee Nathan Mensah Micah Parrish	2 1 4 7	17 17 8 7 42	13 7 3 1	100 15 15 11 30	2	1	2		2	
Triston Broughton Tyler Broughton Lamont Butler Miles Byrd Demarshay Johnson Jr. Keshad Johnson Cam Lawin Jaedon LeDee Nathan Mensah	2 1 4 7	17 17 8 7 42	13 7 3 1	100 15 15 11 30	2	1	2		2	

### **SEASON BESTS**

DUNKS	Season	Gm. High
Keshad Johnson		1
Nathan Mensah	6	3
Jaedon LeDee	3	2
Aguek Arop	2	1
Lamont Butler	1	1
Matt Bradley	<u>l</u>	<u>]</u> 3
TOTAL	19	3
TOP SCORING PERFORMANCES		
Matt Bradley vs. Arkansas (11-23-22)		
Jaedon LeDee vs. Brigham Young (11-11-22)		
Darrion Trammell vs. Arizona (11-22-22)		
Darrion Trammell vs. Brigham Young (11-11-22)		
Nathan Mensah vs. UC Irvine (11-29-22)		
Matt Bradley vs. Ohio State (11-21-22)		
Darrion Trammell vs. Cal State Fullerton (11-7-22)		
Lamont Butler vs. Ohio State (11-21-22)		
Micah Parrish vs. Ohio State (11-21-22)		
Matt Bradley vs. UC Irvine (11-28-22)		
Adam Seiko vs. Ohio State (11-21-22)		
Jaedon Ledee at Stanford (11-15-22)		
Nathan Mensah vs. Brigham Young (11-11-22)		14
Darrion Trammell vs. Arkansas (11-23-22)		13
Keshad Johnson at Stanford (11-15-22)		11
Lamont Butler vs. Cal State Fullerton (11-7-22)		
Jaedon LeDee vs. Cal State Fullerton (11-7-22)		
Keshad Johnson vs. UC Irvine (11-29-22)		
Keshad Johnson vs. Arkansas (11-23-22)		10

Micah Parrish vs. Arizona (11-22-22)	10
TOP REBOUNDING PERFORMANCES	
Nathan Mensah vs. Brigham Young (11-11-22)	
Matt Bradley vs. Arkansas (11-23-22)	7
Keshad Johnson vs. Arkansas (11-23-22)	7
Nathan Mensah vs. Arizona (11-22-22)	7
Matt Bradley vs. UC Irvine (11-29-22)	6
Nathan Mensah vs. UC Irvine (11-29-22)	6
Jaedon LeDee vs. Brigham Young (11-11-22)	
Nathan Mensah at Stanford (11-15-22)	6
Nathan Mensah vs. Cal State Fullerton (11-7-22)	
Keshad Johnson vs. Arizona (11-22-22)	
Keshad Johnson vs. Ohio State (11-21-22)	
Jaedon LeDee vs. Ohio State (11-21-22)	
Nathan Mensah vs. Ohio State (11-21-22)	5
Micah Parrish vs. Ohio State (11-21-22)	
Adam Seiko vs. Ohio State (11-21-22)	5
TOP ASSISTS PERFORMANCES	
Lamont Butler at Stanford (11-15-22)	
Darrion Trammell at Stanford (11-15-22) Lamont Butler vs. Cal State Fullerton (11-7-22)	0
Darrion Trammell vs. UC Irvine (11-29-22)	
Lamont Butler vs. UC Irvine (11-29-22)	
Darrion Trammell vs. Ohio State (11-21-22)	
Lamont Butler vs. Brigham Young (11-11-22)	
Darrion Trammell vs. Brigham Young (11-11-22)	тт Д
Lamont Butler vs. Ohio State (11-21-22)	
	J

#### Jaedon LeDee vs. Cal State Fullerton (11-7-22) .....

#### TOP 3-POINT FG PERFORMANCES

Matt Bradley vs. Ohio State (11-21-22)	.4
Darrion Trammell vs. Cal State Fullerton (11-7-22)	. 4
Micah Parrish vs. Ohio State (11-21-22)	. 3
Darrion Trammell vs. Brigham Young (11-11-22)	. 3
5 <b>5</b> · · ·	

#### TOP STEALS PERFORMANCES

IOI JILALJI LKIOKMANCLJ	
Lamont Butler vs. Brigham Young (11-11-22)	6
Darrion Trammell at Stanford (11-15-22)	4
Nathan Mensah vs. Brigham Young (11-11-22)	4
Lamont Butler vs. Cal State Fullerton (11-7-22)	4
Lamont Butler vs. UC Irvine (11-29-22)	3
Matt Bradley vs. Arkansas (11-23-22)	3
Jaedon LeDee vs. Arizona (11-22-22)	3
Darrion Trammell (11-22-22)	3
Aguek Arop at Stanford (11-15-22)	3
Micah Parrish vs. Brigham Young (11-11-22)	3
Darrion Trammell vs. Cal State Fullerton (11-7-22)	3

#### ES MISSED 6

JAMES MISSED	
Cade Alger	. 4
Niles Byrd	. 4
iriston Broughton	1
íyler Broughton	

\* - conference game. ^ - conference tournament game. red - career high

#### **#0 • KESHAD JOHNSON**

	Season	Career
Points	11 at Stanford, 11-15-22	15 vs. Wyoming*, 1-30-21
Rebounds	7 vs. Arkansas, 11-23-22	13 vs. San Jose State*, 2-8-21
Assists	2 - 2x; last: vs. Ohio State, 11-21-22	4 vs. UC San Diego, 12-22-21
Steals	1 - 2x; last: vs. UC Irvine, 11-29-22	3 - 2x; last: at Colorado State*, 2-4-22
Blocked Shots	1 - 2x; last: vs. UC Irvine, 11-29-22	3 - 2x; last: at Nevada*, 3-5-22
Minutes	35:16 vs. Arkansas, 11-23-22	42:06 vs. Fresno State*, 3-3-22
10+ Scoring Games	2 times	15 times (14-1)
10+ Rebounding Games		4 times (4-0)
Double-Doubles		2 times (2-0)

#### #2 • ADAM SEIKO

	Season	Career
Points	14 vs. Ohio State, 11-21-22 2	14 - 2x; last: vs. Ohio State, 11-21-22
Rebounds	5 vs. Ohio State, 11-21-22	7 at UNLV*, 1-1-22
Assists	1 - 5x; last: vs. UC Irvine, 11-29-22	5 - 2x; last: vs. San Jose State*, 2-8-21
Steals	1 - 3x; last: vs. UC Irvine, 11-29-22	3 vs. Jackson State, 11-27-18
Blocked Shots		1 at New Mexico*, 2-5-19
Minutes	21:48 at Stanford, 11-15-22	38:06 at UNLV*, 1-1-22
10+ Scoring Games	1 time (1-0)	10 times (9-1)

#### #3 • MICAH PARRISH

	Season	Career
Points	15 vs. Ohio State, 11-21-22	20 - 3x; last Wright State#, 3-3-22
Rebounds	5 - 2x; last: vs. UC Irvine, 11-29-22	12 - 3x; last: at West Virginia#, 11-9-21
Assists	2 - 2x; last: vs. Brigham Young, 11-11-22	4 - 5x; last: at Robert Morris#, 2-11-22
Steals	3 vs. Brigham Young, 11-11-22	4 - 7x; last: vs. IUPUI#, 3-1-22
Blocked Shots		2 - 4x; last: vs. Cleveland State#, 3-9-21
Minutes	28:10 vs. Arkansas, 11-23-22	48:09 at Milwaukee#, 2-20-21
20+ Scoring Games		3 times (1-2)
10+ Scoring Games	2 times (1-1)	35 times (18-17)
10+ Rebounding Games		5 times (0-5)
Double-Doubles		4 times (0-4)

#### **#4 • JARED BARNETT**

	Season	Career
Points		2 - 5x; last: vs. New Mexico*, 1-31-22
Rebounds	1 vs. Cal State Fullerton, 11-7-22	1 - 5x; last: vs. Cal State Fullerton, 11-7-22
Assists	1 vs. Cal State Fullerton, 11-7-22	1 - 8x; last: vs. Cal State Fullerton, 11-7-22
Steals		1 - 5x; last: vs. UNLV*, 1-24-22
Blocked Shots		
Minutes	3:48 vs. Cal State Fullerton, 11-7-22	4 vs. San Diego Christian, 12-18-19

#### **#5 • LAMONT BUTLER**

	Season	Career		
Points	15 vs. Ohio State, 11-21-22	16 - 2x; last vs. Boise State, 3-12-22		
Rebounds	4 vs. UC Irvine, 11-29-22 6 - 3x; last: vs. Creighton, 3-17-22			
Assists	6 - 2x; last: at Stanford, 11-15-22	6 - 3x; last: at Stanford, 11-15-22		
Steals	6 vs. Brigham Young, 11-11-22	6 vs. Brigham Young, 11-11-22		
Blocked Shots	1 - 2x; last: vs. UC Irvine, 11-29-22 1 - 7x; last: vs. UC Irvine, 11-2			
Minutes	31:20 vs. Ohio State, 11-21-22	35:16 at San Jose State*, 2-9-22		
10+ Scoring Games	3 times (3-0)	15 times (12-3)		

#### **#12 • DARRION TRAMMELL**

	Season	Career 39 vs. Abilene Christian+, 3-11-22	
Points	21 - 2x; last: vs. Arizona, 11-22-22		
Rebounds	3 at Stanford, 11-15-22	8 vs. Utah Valley+, 1-12-22	
Assists			
Steals	4 at Stanford, 11-15-22	6 - 3x; last: at Stanford, 11-15-22	
Blocked Shots		2 vs. CSUN+, 11-30-20	
Minutes	34:55 vs. Brigham Young, 11-11-22	41 at Cal Baptist+, 1-17-22	
20+ Scoring Games	2 times (1-1)	24 times (13-11)	
10+ Scoring Games	4 times (2-2)	53 times (34-19)	
10+ Assist Games		1 time (1-0)	
Double-Doubles		1 time (1-0)	

#### #13 • JAEDON LeDEE

	Season	Career		
Points	23 vs. Brigham Young, 11-11-22	23 vs. Brigham Young, 11-11-22		
Rebounds	6 vs. Brigham Young, 11-11-22 8 - 4x; last: at West Virginia&, 3-4-2			
Assists	3 - 2x; last: vs. UC Irvine, 11-29-22 3 - 2x; last: vs. UC Irvine, 11-29-22			
Steals	3 vs. Arizona, 11-22-22	3 - 2x; last: vs. Arizona, 11-22-22		
Blocked Shots	1 - 2x; last: vs. Ohio State, 11-21-22	4 vs. Purdue Fort Wayne@, 11-11-18		
Minutes	28:35 vs. Brigham Young, 11-11-22	24 vs. UC Irvine&, 11-21-19		
20+ Scoring Games	1 time (1-0)	2 times (1-1)		
10+ Scoring Games	3 times (3-0)	11 times (7-4)		

#### **#20 • MATT BRADLEY**

	Season	Career 30 at Wyoming*, (2-28-22)	
Points	23 vs. Arkansas, 11-23-22		
Rebounds	7 vs. Arkansas, 11-23-22	10 - 4x; last: vs. Fresno State*, 3-3-22	
Assists	2 - 3x; last: vs. UC Irvine, 11-29-22	6 - 5x; last: at Utah State*, 1-26-22	
Steals	3 vs. Arkansas, 11-23-22	4 vs. Colorado~, 3-13-19	
Blocked Shots	1 - 2x; last: vs. Ohio State, 11-21-22	2 - 2x; last: vs. San Francisco~, 12-5-18	
Minutes	35:29 vs. Arkansas, 11-23-22	42 vs. Washington~, 1-11-20	
20+ Scoring Games	1 time (0-1)	36 times (19-17)	
10+ Scoring Games	3 time (2-1)	100 times (47-53)	
10+ Rebounding Games		4 times (2-2)	
Double-Doubles		4 times (2-2)	

#### #21 • MILES BYRD

	Season	Career 2 vs. Cal State Fullerton, 11-7-22	
Points	2 vs. Cal State Fullerton, 11-7-22		
Rebounds			
Assists			
Steals			
Blocked Shots			
Minutes	3:07 vs. Cal State Fullerton, 11-7-22	3:07 vs. Cal State Fullerton, 11-7-22	
10+ Scoring Games			

#### #25 • ELIJAH SAUNDER

	Season	Career	
Points			
Rebounds			
Assists			
Steals			
Blocked Shots			
Minutes	9:09 vs. Cal State Fullerton, 11-7-22	9:09 vs. Cal State Fullerton, 11-7-22	
10+ Scoring Games			

#### **#31 • NATHAN MENSAH**

	Season	Career 19 vs. UC San Diego, 12-22-21	
Points	18 vs. UC Irvine, 11-29-22		
Rebounds	15 at Arizona State, 12-10-20		
Assists	4 vs. San Jose State*, 3-2-19		
Steals	4 vs. Brigham Young, 11-11-22	5 vs. New Mexico*, 1-31-22	
Blocked Shots 4 vs. Ohio State, 11-21-22 6 vs. Saint Mary's, 12-		6 vs. Saint Mary's, 12-22-20	
Minutes 27:34 vs. Brigham Young, 11-11-22 34:12 vs. Utah State*, 2-15-22		34:12 vs. Utah State*, 2-15-22	
10+ Scoring Games 3 times (3-0) 30 times (26-5)		30 times (26-5)	
10+ Rebounding Games 1 time (1-0) 16 times (14-2)		16 times (14-2)	
Double-Doubles	1 time (1-0)	7 times (6-1)	

#### **#33 • AGUEK AROP**

	Season	Career 14, at Air Force*, 1-22-21	
Points	7 vs. Arkansas, 11-23-22		
Rebounds	4 - 2x; last: vs. Ohio State, 11-21-22	8 - 3x; last: at Colorado State*, 2-4-22	
Assists	2 - 2x; last: vs. Ohio State, 11-21-22	3 - 5x; last: vs. Colorado State*, 1-8-22	
Steals	3 at Stanford, 11-15-22	4 - 2x; last:: at UNLV*, 1-1-22	
Blocked Shots	1 vs. Arkansas, 11-23-22	2 - 8x; last: at Wyoming* (2-28-22)	
Minutes	28:09 vs. Arkansas, 11-23-22	30:34 vs. Creighton, 3-17-22	
10+ Scoring Games		5 times (4-1)	

\* - Mountain West game; ^ - Mountain West Tournament game; ~ - at California; # - at Oakland; @ - at Ohio State; + - at Seattle U; & - at TCU.

# **MISCELLANEOUS STATISTICS**

#### San Diego State's Record When...

2 Category	022-23 Season	Dutcher Era	SDSU Streak	Note
lome	3-0	70-9	Won 10	SDSU is 26-1 in its last 27, 44-4 in its last 48 and 53-5 in its last 58 home games; 16-game homecourt win streak snapped vs. Boise State (1-22-22)
way	1-0	32-21	Won 3	SDSU is 24-7 in its last 31 road games and 87-50 in its last 137 road games; Aztecs are 84-40 in last 124 road games vs. non-AP top 25 teams.
eutral	1-2	21-12	Lost 2	Aztecs have won 54 of the last 83 games at neutral sites (54-29); Won four of last nine meetings with AP Top 25 teams
coring First	4-0	87-20	Won 4	SDSU is 204-54 in its last 258 games in which it has scored first. Last loss: vs. Creighton (3-17-22)
pponent Scores First	1-2	37-20	Lost 2	SDSU is 204-54 in tis last 250 games in which it has scored first. Last loss: vs. Creignion (3-17-22) SDSU is 26-10 in its last 36 and 108-48 in its last 156 games in which the opponent has scored first
ading at Half	4-1	108-14	Won 1	SDSU is 39-3 in its last 42; 77-6 in its last 83 and 171-22 in its last 193 games when ahead at half; 138-9 in last 147 at home when leading at half
ailing at Half	1-1	14-26	Lost 1	SDSU is 19-37 the last 56 times trailing at the half and 44-66 since the start of '10-11
ed at Half		1-2	Won 1	SDSU is 8-5 in last 13 games that have been tied at half
eading with 5:00 Left	2 1	113-9	Lost 1	Won 366 of last 380; 164-game win streak snapped vs. Boise (2-27-16); Last loss before 164-game win streak: at WYO (1-9-10); 37-game streak snapped vs. Creighton (3-17-2
railing with 5:00 Left	3-1 2-1	8-30	Won 1	SDSU is 15-73 in its last 88; Last wins: vs. UC Irvine (11-29-22), vs. Brigham Young (11-11-22), vs. Fresno State (3-4-22), vs. Arizona State (11-18-21)
ed with 5:00 Left		3-3	Lost 2	SDSU is 6-6 in last 12 outings
Overtime	0-1	2-2	Lost 2	SDSU is 23-4 in its last 27 in OT; Last lass: vs. Arkansas (11-23-22); Won last nine OT home games
SU Outrebounds Opp. SU is Outrebounded	<u>3-0</u> 2-2	88-10 30-32	Won 11 Lost 2	SDSU is 40-1 in its last 41; 57-2 in its last 59; 119-17 in its last 136 and 229-36 in its last 265 games SDSU is 20-17 in its last 37 and 70-62 in its last 132 games when outrebounded; Last win: at Stanford (11-15-22)
DSU IS Commits Fewer TOs	5-2	87-18	Won 1	SDSU is 20-17 in its last 71 and 132-25 in its last 152 games when ourrebounded, Last wint: at Stantora (11-15-22) SDSU is 59-12 in its last 71 and 132-25 in its last 157 when committing fewer turnovers. Last loss: vs. Arkansas (11-23-22)
op. Commits Fewer TOs		26-21	Won 3	SDSU is 89-55 in its last 144 games when committing more turnovers; Last win vs. Fresno State (3-10-22)
SU More FT Attempts	3-1	78-8	Won 1	SDSU is 49-3 in its last 52 and 216-33 in its last 249 games in the category. Last loss: vs. Arizona (11-22-22)
pp. More FT Attempts	2-1	42-29	Lost 1	SDSU is 85-60 in its last 145 games in this category. Last win: vs.Ohio State (11-21-22)
OCII Chante Batter than One	4.1	105.0	Wen 1	CRCII 1: 92 9 1: heat 95: 77 4 1: heat 91: 107 9 1: heat 115: 9(7 19 1: heat 905 with history FC and heat 96: 104 90 10 10 10 10 10 10
OSU Shoots Better than Opp. pp. Shoots Better than SDSU	4-1	105-8 18-34	Won 1 Lost 1	SDSU is 23-2 in last 25; 77-4 in last 81; 107-8 in last 115; 267-18 in last 285 with higher FG pct. Last loss: vs. Arkansas (11-23-22) SDSU is 52-82 since the start of '10-11 when the opponent has a higher FG pct.; Last win: vs. Brigham Young (11-11-22)
DSU Shoots 50% or Better	3-0	46-1	Won 34	70-game win streak snapped at California (12-8-18). Have won 91 straight at home when FG pct, >= 50.0 pct. (last loss: UNLV, 1-26-02)
OSU Shoots Between 40-50%	2-1	57-19	Won 1	Since March 3, 2010, DSDS is 152-37 overall and 81-10 of home
ISU Shoots 40% or Less	0-1	20-22	Lost 2	SDSU is 150-27 when shooting 38.9 pct. or better (since Jan. 31, 2015); SDSU is 115-8 since Feb. 22, 2012, at home, when shooting at least 38.9 pct.
pp. Shoots 50% or Better	0-1	2-12	Lost 2	Last win: at Air Force (1-22-21)
op. Shoots Between 40-50%	<u>4-0</u> 1-1	<u>41-21</u> 81-9	Won 4 Lost 1	Last loss: vs. Creighton (3-17-22); Last win: vs.Ohio State (11-21-22) SDSU is 59-6 in last 65; 290-39 in last 329 times the opponent has shot 40 pct. or less; Last loss: vs. Arkansas (11-23-22)
Opp. Shoots 35% or Less	1-1	37-2	Won 1	Had won 35 straight until vs. Boise State (1-22-22); Prior last loss in the category was at CSU (2-25-17); SDSU 34-1 in last 35 gms. at Viejas dating back to 12-18-15 (GCU)
		0, 2		
DSU Bench Outscores Opp.	5-1	78-19	Won 1	SDSU is 57-11 in its last 68 and 205-43 in this category since the beginning of the 2010-11 season; Aztecs are 173-39 in last 212 games
pp. Bench Outscores SDSU	0-1	43-22	Lost 1	SDSU is 99-56 in this category since the beginning of the 2010-11 season
DCIL Carros Lana Theme ( 0		0.1/	1	
DSU Scores Less Than 60 DSU Scores At Least 60 & Less Than 70		<u>2-16</u> 34-16	Lost 1 Lost 1	SDSU is 25-44 in its last 69 games when scoring less than 60 points; Last win: vs. Fresno State (3-10-22), snapped 9-game losing streak SDSU is 90-39 in its last 129 games. Last loss: vs. Creighton (3-17-22) in which 34-game win streak when scoring at least 65 points was snapped; 67-2 since March 15, 2019
DSU Scores Between 70-79	2-2	45-7	Won 1	SDSU is 40-39 in its dis 122 guines. Cash loss. Vis. Clergmon (3-17-22) in which 34-guine win streak when scoring a reas to points was shapped, of 2 since watch 13, 2017 SDSU is 47-7 in last 54, 134-15 in its last 149 when scoring 70-79; 31-guine win streak snapped vis. Arizona (11-22-22); 48-3 at home in last 51
DSU Scores Between 80-89	3-0	29-3	Won 22	SDSU is 47.7 In tash 47. 104-15 in its lash 47.7 When scoring provide solution of the standard shapped vs. Anzona (11-22-22), 40-5 on nome in lash 51 SDSU is 50-5 in its last 55 games when scoring between 80-89 points
DSU Scores Between 90-99		13-0	Won 28	The Azters have won 28 straight games and are 38-2 since 1999-2000 when scoring 90+ points
DSU Scores 100+		1-0	Won 27	The Aztecs have won 27 straight games when reaching triple digits. SDSU is 4-0 in games where it has scored 100+ points since the 1999-2000 season.
		14.1		
1pp. Scores Less Than 50 1pp. Scores Less Than 60	1-0	14-1 67-7	Won 3 Won 1	SDSU is 18-1 in last 19; 67-4 in last 71 in this category (losses: at UW, 12-7-14; vs. Wyo., 3-14-15; Little Rock, 11-21-15; vs. Boise 1-22-22) SDSU is 76-7 in its last 83 games in the category; Last loss: vs. Boise State (3-12-22)
pp. scores less mun ou	1-0	0/-/	WUILI	SDSU is 767 in its lost as games in the talegory, Last loss, vs. base state (3-12-22) SDSU is 131-4 the last 135 home games when holding the opponent to 60 points or less (last loss: vs. Boise State, 1-22-22)
pp. Scores Between 50-59	1-0	52-5	Won 1	SDSU is 75144 me tast 755 home games and 92-13 in last 105 games in this category
pp. Scores Between 60-69	2-0	38-8	Won 9	SDSU is 21-2 in last 23 games; 93-30 in the category since the start of 2010-11.
pp. Scores Between 70-79	2-1	18-13	Lost 1	SDSU is 34-34 in its last 68 games when allowing between 70-79 points
pp. Scores Between 80-89	0-1	1-11	Lost 5	SDSU is 3-16 since the beginning of the 2010-11 season in this category.
pp. Scores Between 90-99		0-3	Lost 3	SDSU snapped a 24-game losing streak in the category by winning at TCU (3-3-12)
pp. Scores 100+			Lost 9	The Aztecs are 0-3 in this category since the 1999-2000 season.
/earing Black	0-1	40-27	Lost 2	SDSU is 26-10 in last 36 and 83-58 in its last 141 in the black uniforms; Last worn at home: vs. Air Force (2-12-22)
Wearing Alternate Black (Red Writing		14-4	Lost 1	Worn at San Diego, vs. Creighton, at CSU, at USU, at WYO, at Fresno State, at UNLY, at UNM, at AFA at Boise State, vs. UNLY, at NEV, at ASU, vs. SMC
learing Red	,,	2-0	Won 3	Aztecs are 17-5 in their last 22 when wearing red since the start of 2010-11; Last worn: vs. Nevada (1-18-20)
learing White	5-1	77-15	Won 1	48-6 in last 54; Last worn on the road at Stanford (11-15-22); Last neutral: vs. Arkansas (11-23-22); 15-game win streak ended vs. Utah State (3-7-20)
Wearing Retro White		3-1	Won 2	Wore vs. USD and vs. No. 2/3 Kansas in 2015-16; vs. Alabama State, Wyoming, Air Force in 2016-17; vs. Georgia and California, USU, CSU in 2017-18
Wearing Retro White Shorts		7-0	Won 7	Debuted vs. Colorado State (1-4.21)
learing Camouflage			Lost 1	SDSU lost to No. 9/9 Syracuse (11-11-12)
Vearing Pewter Gray Vearing Turquoise		5-0	Won 2 Won 8	Uniforms made its debut vs. USD (12-15-12); Also worn against UNLV (1-16-13), FS (2-9-13), BSU (3-13-13) Made its debut vs. Bakersfield (11-20-14); Also vs. SD Christian (11-18-15), vs. Savannah St. (11-28-16), vs. McNeese (11-17-17), Jackson St. (11-27-18),
		J-0	WOILO	Tennessee State (11-25-19), UC Irvine (11-27-20), UT Arlington (11-20-21)
n Monday	2-0	9-1	Won 8	Aztecs are 21-3 on Monday since the beginning of 2010-11. Last loss: vs. (1/1) Duke (11-19-18)
n Tuesday	2-1	21-7	Won 1	SDSU is 53-14 in its last 67 games played on Tuesday. Last loss: vs. Arizona (11-22-22)
n Wednesday n Thursday	0-1	21-7	Lost 1	SDSU is 36-11 in last 47 and 66-19 in its last 85 games played on Wednesday Anteen played just 47 Thursday games cines the start of the 2010 11 concent
n Inursaay n Friday	1-0	17-3 15-5	Lost 1 Won 3	Aztecs played just 42 Thursday games since the start of the 2010-11 season. SDSU is 37-10 in its last 47 games played on the day
n Saturday	1-0	34-18	Lost 1	SDSU is 37-10 in its last 47 games played on hite day SDSU is 88-42 in its last 130 games played on Saturday. Seven-game win streak snapped vs. UNLV (2-22-20)
in Sunday		7-1	Won 7	The Aztecs have played only 28 Sunday games since the beginning of the 2010-11 campaign (20-8)
n November	5-2	30-8	Won 1	SDSU is 64-17 in November since the beginning of the 2010-11 campaign
1 December		18-7	Won 3	The Aztecs are 62-16 in their last 78 games played in December. Last loss: at Michigan (12-4-21)
n January		28-12	Won 1	SDSU is 56-19 in last 74 and 72-23 in last 95 January games
n February		31-7	Won 2	SDSU is 58-20 in its last 78 games played during the month