# N DIEGO STATE BASKETBA

15 NCAA Tournament Appearances (10 times in last 14 years) • Record 16-Time Mountain West Conference Champion Contact: Richard Stern, Assistant Athletic Director - Media Relations (e-mail: rstern@sdsu.edu)

**OFF THE BOUNCE** (through the games of December 19)

#### LIVE COVERAGE

TV/Stream: CBS Sports Network Rich Waltz (play-by-play)

Avery Johnson (analyst) Tom Wicks (producer)



#### Aztec Radio Network: San Diego Sports 760

(pregame starts at 5:30 p.m. PT) Ted Leitner (play-by-play) Jon Schaeffer (pre, half, post)



Live Stats: GoAztecs.com

SiriusXM: Channel 132 or 201 SiriusXM App: Channel 964

#### SCHEDULE / RESULTS

Record: 9-2 | Home: 5-0, Away: 1-2, Neutral: 3-0 MW Record: 0-0 | Home: 0-0, Away: 0-0

Date	SDSU	Opp.	Opponent (TV/Stream)	Time/Results
N.6	17/15		CAL STATE FULLERTON (FS1)	W, 83-57
N.10	17/15		at Brigham Young (ESPN+)	
<u>N.14</u>	rv/rv		LONG BEACH STATE (YurView)	
<u>N.17</u>	rv/rv	rv/rv	^vs. Saint Mary's (ESPN+)	W, 79-54
<u>N.19</u>	rv/rv		^vs. Washington (ESPN2)	
<u>N.25</u>	rv/rv		#vs. California (мwn)	
<u>N.27</u>	rv/rv		POINT LOMA NAZARENE (YurVie	w) <u>W, 71-51</u>
D.1	rv/rv		at UC San Diego (ESPN+)	W, 63-62
D.5	25/rv		at Grand Canyon (ESPNU)	
D.9	25/rv		UC IRVINE (FS1)	W, 63-62
<u>D.19</u>	rv/rv		SAINT KATHERINE (YurView)	W, 91-57
D.21	rv/rv		STANFORD (CBSSN)	6 p.m. PT
D.29			at Gonzaga (ESPN2)	6 p.m. PT
J.3			*FRESNO STATE (FS1)	
J.6			*UNLV (CBS)	•
J.9			*at San Jose State (CBSSN)	
J.13			*at New Mexico (CBS)	
J.17			*NEVADA (CBSSN)	
J.20			*at Boise State (CBS)	
J.23			*WYOMING (CBSSN)	
J.30			*at Colorado State (CBSSN)	
F.3			*UTAH STATE (Fox)	•
F.6			*at Air Force (FS1)	
F.9			*at Nevada (CBSSN)	•
F.13			*COLORADO STATE (CBSSN)	•
F.16			*NEW MEXICO (FS1)	•
F.20			*at Utah State (CBSSN)	
F.24			*at Fresno State (CBSSN)	•
F.27			*SAN JOSE STATE (CBSSN)	•
M.5			*at UNLV (CBSSN)	•
<u>M.8</u>			*BOISE STATE (FS1)	
M.14			+MWT Quarterfinal (CBSSN)	
M.15			+MWT Semifinal (CBSSN)	
M 16			MWT Championship (CBS)	
^ - Contin	ental Tires	Main Even	+ MWY Championship (CBS) t (Las Vegas, Nev.)	

# - SoCal Showcase (San Juan Capistrano, Calif.)

+ - MW Tournament (Thomas & Mack Center, Las Veaas Nev.) - Mountain West Game.

#### GAME 12

## No. rv/rv SAN DIEGO STATE AZTECS (9-2) vs STANFORD CARDINAL (5-4)

Thursday, December 21 • 6 p.m. PT/6:05 p.m. PT (tip) • Steve Fisher Court at Viejas Arena • San Diego, Calif.



#### SAN DIEGO STATE Head Coach: Brian Dutcher Career Record: 160-49 (7th Season) Record at San Diego State: Same



STANFORD Head Coach: Jerod Haase Career Record: 197-166 (12th season) Record at SU: 117-113 (8th season) Record vs. SDSU: 0-1

#### SERIES INFORMATION

	JERIES INFORMATION	
Making just its third appearance against the Aztecs in San Diego, and its first since the 1997-98 season, Stanford comes to "America's Finest City" on Thursday	Overall: Stanford, 4-1	
evening at Steve Fisher Court.	Current Streak: San Diego State, W1	
The Aztecs and Cardinal are meeting for the sixth time, with Stanford leading 4-1	In San Diego: Stanford, 2-0	
in the all-time series, but for just the second time since Dec. 16, 1997. (complete	In Stanford: Stanford, 2-1	
list of results between San Diego State and Stanford are listed in the column on	Neutral Sites: 0-0	
page 4)	Last Meeting: SDSU, 74-62, N.15.22	

page 4) When San Diego State tips off against Stanford it will play one of the 25 Division . I teams in California. SDSU has played 24 of those 25 teams and the Cardinal are

- just one of four of those 24 programs that it does not have a winning record against. (Three of those four teams are Pac-12 programs) Once again San Diego State's metrics rank among the best in the nation. Through the games of December 19, the Aztecs were ranked No. 23 in the NET, No. 29 in T-Rank, No. 29 in Kenpom, No. 29 in KPI and No. 63 in BPI. San Diego State RPI strength of schedule is No. 5 and its strength of record is No. 2/
- in the country and that includes winning on its home floor. Since the beginning of the 2009-10 ne record in the nation, 204-25 (89.1 percent). <u>Since the start of the 2019-20 campaign, SDSU</u> 5, 92.3 percent), which is tied for the third best in the nation trailing only Gonzaga (1 loss) and Kansas (4 losses) in that time frame.
- San Diego State, which won both the 2022-23 Mountain West regular season and tournament titles and reached the league tournament • championship game for the sixth time in head coach Brian Dutcher's six seasons, looks for its unprecedented 17th Mountain West men's basketball title. Entering the 2023-24 season, San Diego State has won nine regular season and seven Mountain West tournament titles.
- For the fifth time since the start of the 2010-11 season, San Diego State opened the season ranked No. 17 in the preseason AP Top 25 Poll and after dropping out for two weeks, returned at No. 25 this week. The Aztecs No. 17 ranking in the initial poll is the second highest in program history, trailing only the 2014-15 preseason poll in which it was No. 16. Since the start of the 2010-11 campaian, SDSU has appeared in the AP poll for 103 weeks, more than any program in the state of California, ahead of UCLA (86 weeks), Saint Mary's (53 weeks), Southern California (38 weeks) and California (11 weeks).
- San Diego State owns a 117-25 record (82.4 percent) since the start of the 2019-20 campaign. That is the third best record in the nation • trailing only Gonzaga (129-16, 89.0 percent) and Houston (127-22, 85.2 percent).
- After missing the UC Irvine game with an elbow issue, senior forward Jaedon LeDee returned against Saint Katherine with little to no rust. He finished the game with 17 points on 7-of-11 shooting from the field, including knocking down the one 3-pointer he attempted and was 2-of-2 from the line. It was his 10th double figure scoring game in 10 outings this year.
- Junior wing Reese Waters finished the Saint Katherine game with 15 points and two assists in 15:09 minutes and became the first Aztec • since at least the 1996-97 season to score 15 points in a game with multiple assists and no turnovers in 16 or less minutes.
- Senior wing Jay Pal finished the Saint Katherine game with his second 10-plus point effort (10 points) in the last two games. In the last three games, he is 8-of-12 from the field (66.7 percent), including 2-of-3 from the bonus distance (66.7 percent) and 9-of-11 from the

### A UNICORN

1. Lamont Butler

Rk. Player

who have, in the history of the NCAA Tour-

nament, scored the game-winning basket in the Final Four, with his team trailing.

Yr.

2023 0.0 secs

Time Left

CLASS OF THE MW Below is a list of men's basketball players

The most men's basketball championships (regular-season & tournament) won by current Mountain West teams

Rk.	Team	Titles	Rk.	Team	W	L	Pct.
1.	San Diego State	16	1.	Kansas	228	13	.946
2.	New Mexico	8	2.	Gonzaga	212	14	.938
3.	UNLV	4	3.	Belmont	176	17	.912
4.	Boise State	3	4.	Kentucky	226	22	.911
	Nevada	3	5.	Duke	215	22	.907
	Utah State	3	6.	South Dakota State	173	21	.892
	Wyoming	3	7.	San Diego State	204	25	.891
8.	Air Force	1	8.	Arizona	213	29	.880
	Colorado State	1	9.	Murray State	185	28	.869
	Fresno State	1	10.	Saint Mary's	218	33	.869

HOME COOKING

Below is a look at the best records in home games since the start of the 2009-10 campaian.

	5 and its strength of record is No. 24.
٠	The Aztecs are among the elite programs i
	campaign, SDSU has the seventh best hom
	has lost just five times in 65 games (60-5,
	Kannan (Allennes) in the station of famous

## San Diego State Aztecs<sup>:</sup>

2023-24 Record: 9-2 (H: 5-0; A: 1-2; N: 3-0) 0-0 MW 16-Time MW Champions, 15 Postseason Berths in Last 17 Years

SDSU has won at least 19 games in 18 straight seasons SDSU has advanced to the postseason in 15 of the last 17 seasons in which a champion was crowned (2006 NCAA, 2007-09 NIT, 2010-15 NCAA, 2016 NIT, 2018, 2021-23 NCAA). SDSU has won 66 of last 71 gms. when leading at the half. SDSU has won its last 102-of-109 when having a higher FG

٠

- SDSU is 5th nationally in winning percentage (.760) since the beginning of the 2009-10 season. Since its founding in 1999, no men's basketball program has won more Mountain West championships (regular-season and tournament) than San Diego State's 16.
- Since 2006, SDSU's 14 appearances in its conference champi-٠ onship game are tied for second most in Division I.

		pct.	onship game are tied for second most in Division I.
Forward, 6	e Alger -9, 196, SrSQ (AL-jer)	PPG         RPG         APG         FG         3FG         FT           2023-24         0.7         0.7         0.3         0/5         0/2         2/2           Career         0.9         0.3         0.0         9/24         2/10         5/7           Career         Highs:         Pis:         6,         Wyoming (1-30-21)         Rebs:         2,         3x, last:	Awarded a scholarship prior to the season after three years as a non-scholarship play- er After breaking his nose, appeared in 2nd game this year, vs. PLNU Played in a career-high 9 games in 2022-23 all off the bench Sank his first two career 3-point FGs vs. CSF (11-7-22) & Occidental (12-2-22) A career 47.4 percent FG shooter
Oakdale, C	alif. (Ripon Christian HS/Seattle U)	Saint Katherine (12-19-23)   <u>Asts:</u> 1, Saint Katherine (12-19-23)	(9-of-19) Averages 20.0 points, 5.2 rebounds and 1.7 steals per 40 minutes played.
Forward, 6	<b>ah Parrish</b> -6, 195, Sr1L ch. (River Rouge HS/Oakland Univ.)	PPG         RPG         APG         FG         3FG         FT           2023-24         10.9         4.6         2.2         .440         .422         .636           Career         9.4         4.9         1.1         .444         .361         .748           Career         9.4         4.9         1.1         .444         .361         .748           Career         Highs:         Pis:         20, 3x, last: Wright St. (3-3-22)   Rebs:         12, 3x, last: W. Virginia (11-9-21)   Asts:         4, 7x, last: PNLU (11-27-23)	1st double double as an Aztec (15 pts, 10 rebs) at UCSD (12-1-23) - 5th of career         Multiple steals in 43 games (113 total - 2.6/g) 5+ rebs 58 times in 109 career         games, incl. 6 games in double digits 18-3 at SDSU w/ 2+ 3FGM One t/o or less         in 35 SDSU games (29-6) Shot .400+ in 62-of-108 games Equaled CH w/ 5-3-ptrs         vs. CSF (11-6-23) 2021-22 Horizon League All-Def. Team
	<b>Pal</b> -9, 185, SrTR sb. (Omaha Central HS/Campbell)	PPG         RPG         APG         FG         3FG         FT           2023-24         4.5         2.3         0.9         .515         2/6         13/17           Career         6.8         4.5         1.2         .522         .286         .690           Career Highs:         Pts:         26, UNC-Asheville         (3-5-23) <u>Rebs:</u> 12, Radford         (2-25-23) <u>Asts:</u> 5, Tennessee State         (1-14-21)	SH 15 pts vs. UC Irvine on 4-of-6 FG, incl. 2-of-3 3FGs & SH 4 rebs Has back-to-back 10+ point gms In last 3 gms shooting 66.7 FG%, 66.7 3FG%, 81.8 FT%No. 3 in blocks & rebounding in Big South last year Averaged 12.3 pts (58.0% FG) & 6.9 rebs in 2022-23 32 starts last season a CH Prototypical Aztec wing who can run the floor and score from all three levels <u>2023 Big South All-Tournament Team</u> .
Guard, 6-2	205, Sr3L Iley, Calif. (Riverside Poly HS)	PPG         RPG         APG         FG         3FG         FT           2023-24         7.4         2.2         3.6         .360         .267         9/24           Career         7.1         2.2         2.5         .401         .323         .678           Career         Highs:         Pis:         23, Wyoming (1-7-23)         Rebs:         7, UNLV           (2-11-23)         Asts:         7, 2x, last Cal State Fullerton (11-6-23)	2023 NCAA All-Tournament Team 2023 NCAA South Regional All-Tounament Team 2023-24 Preseason All-NW 2x MW All-Def. Team Only player in Final Four history w/a game-winning bucket w/team trailing (vs. FAU, 4-1-23) SDSU is 24-5 when he has 10+ pts Matched CH w/7 assts vs. Cal State Fullerton (11-6-23) SDSU is 26-4 when he has at least 4 assists Is avg. a CH 3.6 assists/gm. this season.
Guard, 6-2	<b>Davis</b> 2, 160, FrHS alif. (Modesto Christian HS)	PPG         RPG         APG         FG         3FG         FT           2023-24         1.2         0.3         0.2         1/10         1/9         4/4           Career         1.2         0.3         0.2         1/10         1/9         4/4           Career Highs:         Pis:         5, St. Katherine (12-19-23)         Rebs:         2, St.           Katherine (12-19-23),         Asts:         1, St. Katherine (12-19-23)         Rebs:         2, St.	CH 5 pts vs. St. Katherine (12/19) A 4-star recruit ranked No. 17 PG in the nation by 247Sports.com Completed HS career with more than 1,400 pts, 500 rebs & 400 assits As a senior averaged 18.4 pts, 5.8 rebs, 4.4 assists & 1.9 steals Sac-Joaquin Section Division I champs, named a California All-State third-team honoree, Sac-Joa- quin Section co-MVP, and <i>Sacramento Bee</i> Player of the Year as a senior.
Forward, 6	<b>arshay Johnson Jr.</b> -9, 205, SoSQ Calif. (Salesian College Prep)	PPG         RPG         APG         FG         3FG         FT           2023-24         0.8         2.6         0.2         2/4         -         0/3           Career         0.9         1.3         0.1         5/9         -         2/5           Career Highs:         Pis:         8, Occidental (12-2-22)         Rebs:         8, Saint           Katherine (12-19-23)         Asts:         1, 2x; last:         UC rivine (12-9-23)	Set CHs in pts (8) vs Occidental (12-2-22), rebs (8) vs. St. Katherine (12/19) 3-star recruit ranked the No. 27 center in the nation by 247Sports.com Was 101-12 in his HS career, including a 37-0 record in Tri-County Athletic League contests Was back-to-back (Fr. & So. yr) CIF North Coast Section Division III champion In first three HS yrs, Salesian HS finished ranked No. 16, No. 14 & No. 31 nationally, respectively.
Guard, 5-1	rion Trammell 0, 175, Sr1L (DAIRY-on TRAH-mel) Calif. (Saint Ignatius HS/CCSF/Seattle U)	PPG         RPG         APG         FG         3FG         FT           2023-24         7.0         2.0         2.7         .317         .294         .741           Career         14.2         3.1         4.1         .389         .331         .813           Career         Highs:         Pis:         39, Abilene         Christian (3-11-22) <u>Rebs:</u> 8,           Utah Valley (1-12-22) <u>Asts:</u> 13, Portland (12-30-20)	NCAA Tournament South Region Most Outsanding Player 11.2 pts (38.9 FG%), 3.8 rebs in 2023 NCAA Tourney Hit GW FT vs. Creighton to send SDSU to Final Four The only player under 5-11 in MW w/ at least 110 assts, 50 stls and four blks in 2022-23 & only 1-of-6 to accomplish it nationally In 102 career gms: 10+ point gms: 70; 20+ point gms: 26 3+ assists in 70 of 102 gms (51-19 record).
Forward, 6	-9, 240, Sr1L (JAY-din) exas (The Kinkaid School/Ohio State/TCU)	PPG         RPG         APG         FG         3FG         FT           2023-24         22.2         9.9         1.3         .569         8/19         .763           Career         6.4         4.1         0.5         .511         .229         .731           Career         Highs:         Pis:         34, Washington (11-19-23) <u>Rebs:</u> 17,           Washington (11-19-23) <u>Asts:</u> 3, 5x, last: Washington (11-19-23)         .523	No. 8 scorer in the nation (22.2 ppg) 21 10+pts gms at SDSU (49 gms)/8 in 79 games at OSU & TCU Main Event MVP & 4 National Player of the Week honors (11/20) Hit .500+ F6 in 64 career games One turnover or less in 111-of-128 gms 28-4 at SDSU when he has 5+ rebs 8 career double double, all w/SDSU & 6 in 10 games of the year Off to best SDSU 10-game scoring start since at least 1996-97.
Guard, 6-6	<b>se Waters</b> , 212, JrTR h, Calif. (St. Bernard HS/Southern Calif.)	PPG         RPG         APG         FG         3FG         FT           2023-24         14.2         4.1         1.5         .449         .476         1.000           Career         7.3         2.4         0.8         .438         .380         .858           Career Highs:         Pis:         24, California (11-25-23)   Rebs:         12, UC         Irvine (12-9-23)   Asts:         4, 2x, Last: Utah (1-14-23)	No. 1 FT percentage shooter in the nation (40-of-40) Posted first career double dou- ble (11 pts, 12 rebs) vs. UCI (12/9) 2nd Aztec w/ 12 rebs in a game w/o an off board since 1999-00 26 career 10+ pt gms (19-7) - 8-2 at SDSU Double figure scoring in 10-of-11 gms w/ SDSU 10 starts at SDSU are a career high 16-3 record when he hits multiple 3-ptrs (6-0 at SDSU) <u>2022-23 Pac-12 Sixth Player of the Year</u> .
Guard, 6-7	e <b>s Byrd</b> 7, 185, SoSQ alif. (Lincoln HS)	PPG         RPG         APG         FG         3FG         FT           2023-24         2.8         2.5         1.0         6/24         2/18         8/10           Career         3.3         1.8         1.2         .351         .160         9/12           Career Highs: Pis:         8, Occidental (12-2-22)         Rebs:         6, Saint           Katherine (12-19-23) <u>Asts:</u> 6, Occidental (12-2-22)	Set CHs in pts (8) & assts (6) vs Occidental w/ 6 assts equal 2nd most for Frosh in the Durther/Fisher era (Chase Tapley 9 pts on 12/31/09) CH 6 boards vs. St. Katherine (12/19) 4-star prospect rated No. 89 nationally, No. 20 shooting guard & No. 10 overall in Calif Sr. yr. avg 17.2 pts, 5.2 rebs, 3.3 assists, 2.8 steals and 1.2 blocks 1st tm All-NorCal, all-state CalHiSports, SacHiSports PoY & Tri-City AL MVP & PoY.
	Ih Saunders -8, 225, 5050 riz. (Sunnyslope HS)	PPG         RPG         APG         FG         3FG         FT           2023-24         7.8         4.6         1.3         .448         .367         15/16           Career         3.7         2.5         0.8         .412         .317         17/22           Career         Highs:         Pis:         16, Washington (11-19-23)         Rebs: 8, 2x, last:         Washington (11-19-23)         Rebs: 8, 2x, last:	CH 11 starts this year 4 blocks vs. SMC are a team-high & most since Nathan Mensah swatted five vs. Ala. in the Sweet 161st three 10+ scoring gms. have come this sea- son <u>4-star prospect</u> , <u>1,000-pt scorer &amp; McDonald's All-American nominee</u> As a HS Jr. & Sr., earned back-to-back Conference 6A Player of the Year, 6A Southwest Section Player of the Year, and Arizona Republic All-Arizona Team honors.
Forward, 6	-10, 224, FrHS High-dee) Mash. (Mount Si HS)	PPG         RPG         APG         FG         3FG         FT           2023-24         2.5         2.6         0.3         13/22         0/2         1/4           Career         2.5         2.6         0.3         13/22         0/2         1/4           Career         Pis:         4, 4x; last: St. Katherine (12-19-23)         Rebs:         9,           St. Katherine (12-19-23)         Asts:         2, Long Beach State (11-14-23)	1st career start vs. UCI (12/9) CH 9 rebs. vs. St. Katherine (12/19) No. 32 power forward in the nation by 247Sports.com 2022-23 4A KingCo Player of the Year As a senior averaged 17.4 pts (.687 FG), 13.4 rebs, 2.0 blks In 3 varsity seasons (not including 2020-21 due to COVID-19 pandemic) went 76-9, incl. 44-1 in league play & won three 4A KingCo titles State champs in 2020, runner up in 2022 & 4th in 2023.
HC Brid	<b>an Dutcher</b> 7th year Head Coach 5th season at SDSU / 35th seas		His teams are 130-10 when owning a higher FG. Pct.     Basons as HC.     His teams are 104-9 when the opponent shoots 40 pct. or championships.     less from the floor.

COUR			
	DULE/RESULTS	١.	
Date	Opponent (Television/Stre		Note
<u>Oct. 30</u>	CSU SAN MARCOS (exhibition)	W, 81-50	» The Aztecs and Cougars met for the first time despite being only 31 miles apart, and SDSU won its 30th consecutive exhibition game.
<u>Nov. 6</u>	CAL STATE FULLERTON (FS1)	W, 83-57	» San Diego State is 24-10 all-time against CSF; on its home floor SDSU is 15-4 against the Titans, incl. an 80-57 victory last season.
<u>Nov. 10</u>	at Brigham Young (ESPN+)	L, 65-74	» San Diego State is 4-31 in games at the Marriott Center; overall Coach Dutcher is 3-3 vs. the Cougars.
<u>Nov. 14</u>	LONG BEACH STATE (YurView)	W, 88-76	» SDSU is 22-10 at home against the Beach, including wins in 10-of-the last 11 at home since 1978 & are 8-0 in the Dutcher/Fisher Era vs. LBSU.
<u>Nov. 17</u>	^vs. Saint Mary's (ESPN+)	W, 79-54	» Aztecs are one of two teams since the start of 2010-11 to hand Saint Mary's multiple 23 point or worse losses (also: Gonzaga)
<u>Nov. 19</u>	^vs. Washington (ESPN2)	ot-W, 100-97	» SDSU & Washington are tied 3-3 in the all-time series, and the Aztecs move to 2-0 in the program's last two meetings.
<u>Nov. 25</u>	#vs. California (мwn)	ot-W, 76-67	» The Aztecs are 8-6 vs. California all-time incl. three neutral site wins.
<u>Nov. 27</u>	POINT LOMA NAZARENE (YurView	) W, 71-51	» San Diego State is 10-5 all-time vs. PNLU, but 9-1 at home against the Sea Lions. Since moving to DI, SDSU is 3-0 w/ a 19-pt win margin vs. PNLU.
Dec. 1	at UC San Diego (ESPN+)	W, 63-62	» SDSU leads 14-0 in the all-time series and is 3-0 w/ UCSD as a Division I opponents, including 1-0 at UC San Diego.
Dec. 5	at Grand Canyon (ESPNU)	L, 73-79	» Return game from 2019; Aztecs trail 1-4 in the series incl. losses of 74-79 (12-7-16) & 73-79 (12-5-23) in appearances at GCU.
<u>Dec. 9</u>	UC IRVINE (FS1)	W, 63-62	» SDSU is 13-7 all-time & 9-3 in home games vs. the Anteaters, but have met only three since 1997, all Aztec victories.
Dec. 19	SAINT KATHERINE (YurView)	W, 91-57	» SDSU is 3-0 vs. the Firebirds and and has won those games by an average of 53.0 points.
Dec. 21	STANFORD (CBSSN)	6 p.m. PT	» SDSU is 1-4 vs. the Cardinal after a 74-62 victory at Stanford last season; this will be the first time Stanford has played at SDSU since 1997.
Dec. 29	at Gonzaga (ESPN2)	6 p.m. PT	» The series is ties 2-2 w/ SDSU is 1-1 in games in Spokane. First meeting since a 72-70 SDSU win at Viejas on Dec. 21, 2017.
Jan. 3	*FRESNO STATE (FS1)	7:30 p.m. PT	» SDSU leads 70-56 in the all-time series, are 41-20 in San Diego, and has won eight straight vs. Fresno State, regardless of location.
Jan. 6	*UNLV (CBS)	1 p.m. PT	» Aztecs are 8-1 in the last 9 vs. UNLV in VA; Had gone 342 days w/o a loss & had a 26-game win streak snapped by UNLV in Viejas (2-22-20).
Jan. 9	*at San Jose State (CBSSN)	8 p.m. PT	» SDSU has won 11 straight, is 12-0 in VA and 32-8 in San Diego against the Spartans. Last SJSU win in San Diego was Feb. 27, 1997.
Jan. 13		11 a.m./noon MT	» Aztecs' last 2 games at NM; a 28-point win (85-57 on 1-29-20),SDSU's largest in The Pit in 43 games & Lamont Butler buzzer-beater last year.
Jan. 17	*NEVADA (CBSSN)	8 p.m. PT	» SDSU is 11-0 vs. Nevada in Viejas Arena in the MW era and is 13-1 all-time at home vs. the Wolf Pack.
Jan. 20	*at Boise State (CBS)	11 a.m. MT	» SDSU is 4-7 all-time in Boise incl. a 60-66 loss last year in one of the team's only two true road losses.
Jan. 23	*WYOMING (CBSSN)	6 p.m. PT	» Aztecs are 31-11 vs. the Cowboys in San Diego incl. 18-5 in VA. SDSU has won 15 straight in VA and has not lost at home since 2007 vs. Wyo.
Jan. 30	*at Colorado State (CBSSN)	7 p.m. MT	» SDSU is 12-5 in its last 17 at CSU incl. a 4-1 record in Moby Arena in the last five & 3 of those 4 Aztec wins have been by double digits.
Feb. 3	*UTAH STATE (Fox)	12:30 p.m. PT	» SDSU is 9-0 vs. Utah State at home since the Aggies joined the MW in '13-14 & seven of those nine wins are by double digits.
Feb. 6	*at Air Force (FS1)	8:30 p.m. MT	» The Aztecs are 24-17 all-time at USAFA; Aztecs are 7-2 in the last nine visits to Clune Arena, including wins in its last four in a row, all by double digits.
Feb. 9	*at Nevada (CBSSN)	5 p.m. PT	» Into Acted at 2 - 17 an into at OSARY, Acted at 9 - 2 in the day inite risks to call view, including with an interference in a row, an by addice ages. » Last year's loss in Reno snapped a 9-game win streak, regardless of location; Overall SDSU is 7-6 in games in Reno & 6-5 in Lawlor.
Feb. 13	*COLORADO STATE (CBSSN)	<u> </u>	» SDSU has won 11 of the last 13 regardless of location & swept (3-0) last season's meetings; 20-4 vs. Colorado State all-time in Viejas Arena.
Feb. 16	*NEW MEXICO (FS1)	7 p.m. PT	» Sb3b its worth of the task to regardless of location a wept (3-0 rash season's meetings, 20-4 vs. Coolado Sate annue in regas relia . » The Aztecs 19.4 average margin of victory since 2019-20 is largest by any opponent in at least 25 years; 7-2 in last nine vs. UNM at home.
Feb. 20	*at Utah State (CBSSN)	7 p.m. PT 7 p.m. MT	* The Azless 17.4 dverage margin of victory since 2017-20 is largest by any opponent in a reast 25 years, 7-2 in tast nine vs. onw at none. * SDSU is 5-4 at USU in the MW era & snapped the Aggies 3-game win streak in Logan, its longest losing streak on the USU home floor.
Feb. 20	*at Fresno State (CBSSN)	7 p.m. PT	SDSU is 10-4 in Save Mart Center and has won the last five including a 45-43 rock fight-win last year in Fresno.
<u>reb. 24</u> Feb. 27	*SAN JOSE STATE (CBSSN)	7 p.m. PT 8 p.m. PT	» SDS 0 is 10-4 in save man center and has won the last rive including a 43-43 rock right-win last year in resno. » The Aztecs are 32-8 all-time vs. SJSU at home incl. 12-0 at VA and are 18-1 in their last 19 regardless of location, including 11 in a row.
	*at UNLV (CBSSN)	•	
March 5		<u> </u>	» Aztecs 21-2 in last 23 vs. UNLV (any location); SDSU 13-1 in its last 14 games vs. UNLV at Thomas & Mack Center
March 8	*BOISE STATE (FSI)	7 p.m. PT	» San Diego State is 8-3 all-time at home against the Broncos & its 20-pt loss at VA last year, is its second worst MW road loss since 2013-14.
	n West Championship (Thon		
	First Round (MWN)	TBA	The Aztecs will be in search of their eighth Mountain West tournament championship.
	Quarterfinal (CBSSN)	TBA	» San Diego State has won tourney titles in 2002, 2006, 2010, 2011, 2018, 2021 & 2023.
	Semifinal (CBSSN)	TBA	» SDSU is 40-16 (.714) all-time at the MW Championship, representing the best overall record in league history.
March 16	Championship (CBS)	TBA	» San Diego State has won a Mountain West-high 16 conference crowns (regular season, tournament).

^ - Continental Tires Main Event (Las Vegas, Nev.). # - SoCal Showdown (San Juan Capistrano, Calif.). \* - Mountain West game. MW bye dates are Saturday, January 27 and March 2. SDSU will play single MW games vs. Wyoming and at Air Force. All times local to the site. Games and times are subject to change.

charity stripe (81.8 percent). In addition, he totaled nine boards 9 (3.0/game), 3 assists and 3 blocks.

- Darrion Trammell, a senior guard playing in his 102nd college game, scored in double figures, with 10 points, versus Saint Katherine. It was
  the third time this season and third game in a row he was in double digits, his 20st time as an Aztec and 70th in his career.
- Brian Dutcher is in his seventh season as San Diego State's head coach and his 25th season on the Aztec sidelines. In his six-plus seasons
  as head coach, he has led the Aztecs to five conference titles, six Mountain West championship game appearances, a 160-49 (.766) overall
  record, the 2023 NCAA national championship game, has been named the national coach of the year, and twice the Mountain West Conference
  Coach of the Year.

#### **BIG NOTES**

- San Diego State has won 61 of its 66 home games (61-5) since the start of the 2019-20 season, and its five home losses are tied for the third
  fewest in the nation in that time frame.
- Against Saint Katherine, junior guard Reese Waters became the first Aztec since at least the 1996-97 season to score 15 points in a game
  with multiple assists and no turnovers in 16 or less minutes.
- In its 73-79 loss at Grand Canyon on Tuesday night, San Diego State's senior wing Micah Parrish scored 10 points and moved past the 1,000-career points for his college career (1,027 total). He joined Darrion Trammell as the only current Aztecs with at least 1,000-career points. (A list of current SDSU players who have scored at least 700 career-points is located on page 12.)
- With 24 points and 10 rebounds at Grand Canyon, Jaedon LeDee recorded a double-double for the sixth time this season and eighth time in his career and all have come while at SDSU. His six double doubles are the most in a season for an Aztec since Jalen McDaniels had 11 in 2018-19.
- Micah Parrish (15 points, 10 rebounds) and Jaedon LeDee (13 points, 10 rebounds) finished the UC San Diego game with double doubles. It marked the 54 time since 1979 that two Aztecs had a double double in the same game and first since Winston Shepard (20 points, 10 rebounds) and Malik Pope (10 points, 12 rebounds) did it against Washington on March 21, 2016, in the second round of the 2016 NIT.

#### MEDIA RELATIONS

#### MEDIA RELATIONS OFFICE

Fowler Athletics Center 5302 55th Street, Suite 3014 San Diego, CA 92182 Office: 619.594.5547 Fax: 619.582.6541

#### **RICHARD STERN**

Assistant Athletic Director - Media Relations Coaching Staff & Player Interviews E-Mail: rstern@sdsu.edu Office: 619.594.4348

#### STAY CONNECTED

- Athletics Website: goaztecs.com
- Twitter:@GoAztecs / @Aztec\_MBB
- Facebook: facebook.com/goaztecs / AztecMBB
- Instagram: @goaztecs / aztec\_mbb
- YouTube: youtube.com/goaztecscom

#### SERIES VS. STANFORD

Series:	Stanfor	d lead	s 4-1		
			a)		
Away	(Maple	es Pav	ilion)		1-2 (1-1)
Neutro					
SDSU as	s Top (	25 Te	am		1-0
vs. Top	25 St	anfor	d Team		0-2
Dutcher	Dutcher vs. Stanford				
Date	SD	ST	Location		Score
<u>J.6.41</u>			Palo Alto	L	29-52
D.29.78			San Diego (SA) (CC)	L	84-85
F.24.97		25	Palo Alto	L	50-97
D.16.97		9	San Diego (CA)	L	42-63
<u>N.15.22</u>	17		Palo Alto	W	74-62

SA - Sports Arena, CA - Cox Arena. CC - Cabrillo Classic. The number below team name in the top column refers to Associated Press ranking at game time.

#### SERIES HISTORY VS. PAC-12

vs. CURRENT MEMBERSHIP

vs. Pac-12: 67-150 (H: 44-51, A: 15-86, N: 8-13) Streak: W2 (last: N.25.23 vs. California)

W	L
7	25
11	18
8	6
3	3
3	3
0	1
1	4
7	16
3	10
20	54
3	3
0	6
67	150
	7 11 8 3 0 1 7 3 20

#### 30-WIN SEASONS IN CALIFORNIA (since 2010-11)

California schools that have compiled 30 win seasons since the start of the 2010-11 campaign.

San Dieg	o S	tate	(4)	
3	4-3	(20	10-1	1)
3	1-5	(20	13-1	4)
3	0-2	(20	19-2	0)
3	2-7	(20)	22-2	3)
Saint Mary 3		1) (20	17-1	8)

UCLA (2)

31-5 (2016-17) 31-6 (2022-23)

- Jaedon LeDee recorded his fifth double-double (13 points & 10 rebounds) and made the game winning shot against UC San Diego as time expired and off his 10th rebound of the game.
- Through eight games, junior wing Reese Waters is perfect from the free throw line (30-of-30) to be tied with eight other Division I
  players who have yet to miss a shot from the charity stripe with a minimum of 15 attempts...however no player in the nation besides
  Waters has made as many as 27 free throws with a miss.
- Against Point Loma Nazarene, forward Jaedon LeDee recorded a double-double in the first half and finished with 15 points and 13
  rebounds overall for his fourth double-double in seven games this season.
- Versus Washington & California, San Diego State wins back-to-back overtime games for the first time since Dec. 21, 1993 vs. CSUN & Dec. 23, 1993 at Loyola Marymount.
- Versus Washington & California, San Diego State played in back-to-back overtime games for the first time since Feb. 12, 2005 vs. UNLV & Feb. 19, 2005 at Colorado State.
- Reese Waters was named the SoCal Showcase MVP; scored a career-high 24 points and grabbed a career-best seven rebounds while also
  going 10-of-10 from the charity stripe vs. California.
- Against Washington, Jaedon LeDee became the first Aztec since at least 1996-97 to have at least 34 points and 17 rebounds in a game
  and is the only player in Mountain West history to do it and shoot at least 50.0 percent.
- Following the Washington game, Jaedon LeDee was the second Division I player over the last 10 seasons to score 20+ points on at least 55.0 percent shooting in the first five games of a season, joining Obi Toppin in 2019-20 enroute to the Wooden Award.
- Against Washington, San Diego State was the only team in the nation with a combined top-25 offense, top-25 defense and top-100 strength of schedule, according to Kenpom.
- SDSU defeated Washington 100-97, the last time San Diego State gave up at least 97 points and won was a 123-103 victory over U.S. International on February 27, 1991.
- San Diego State won the Continental Tire Main Event (CTME) championship and has won the tournament title in three of its four appearances in MTEs in Las Vegas. (also: 2010 Las Vegas Holiday Hoops Classic & 2019 Continental Tire Las Vegas Invitational and was the runner up at the 2015 Continental Tire Las Vegas Invitational).
- Jaedon LeDee was named the Tournament MVP and along with Micah Parrish were selected for the all-tournament team at the Continental Tire Main Event.
- A day after being named the CTME Most Valuable Player, LeDee was honored as the Mountain West Player of the Week and earned National Player of the Week distinction by NCAA March Madness National, the Lute Olson Award, Oscar Robertson Award and ESPN.
- Following the Saint Mary's game, San Diego State was one of just two teams which had handed the Gaels multiple 20-plus point beatings since Feb. 23, 2001 (also: Gonzaga).

#### **PERFECT FROM THE LINE**

Junior wing Reese Waters is off to the best start in the nation from the free throw line.

- Nationally through the games of Dec. 19, he is the only player who is perfect from the free throw line going 40-of-40 through the team's first 10 games. (qualifying players need to make a minimum of 2.5 made per game & compete in 75 percent of his team's games)
- Since the start of the 1999-00 season, only two players nationally have been perfect from the line for a season on a minimum of 30
  attempts...the Citadel's Matt Frierson and Wichita State's Connor Frankamp.
- Frierson ended the 2018-19 campaign 44-of-44 on free throw attempts.
- In 2017-18, Frankamp finished 35-of-35 from the stripe.
- In available records, no Aztec has finished a season without a miss. The single-season free throw percentage leader at San Diego State is Kim Goetz who was 74-of-82 (90.2 percent) from the charity stripe in the 1978-79 campaign.

#### **SEEING DOUBLES**

Through its first 11 games, three Aztecs have combined to record eight double doubles.

- San Diego State's eight double doubles are the most in a season, since the 2018-19 squad totaled 13.
- If SDSU maintains its current pace of a double double every 0.7 games, it will finish the regular season with 23, the fourth most since the start of the 1975-76 season.
- The Aztecs' record for double doubles in a season since the start of 1975-76 is 36 in 2010-11, followed by 30 in both 1983-84 and 1975-76.
- The most players in a single season to achieve a double double since the start of the 1975-76 campaign is seven in the 1976-77 season.
- Senior forward Jaedon LeDee leads the team with six double doubles in 10 appearances, Reese Waters and Micah Parrish have one each.
- LeDee has a double double in three of his last four games. The record for consecutive games with a double double in a single season, since the start of 1975-76, is eight by Michael Cage in 1983-84...and he did it twice that year.
- The most consecutive double doubles for the program are Michael Cage's nine, which covered the final game of 1982-83 and the first eight of 1983-84.

#### CALIFORNIA DREAMIN' FOR SDSU...CALIFORNIA NIGHTMARE FOR IN-STATE OPPONENTS

- Since the start of the Coach Dutcher/Fisher era (1999-2000), the Aztecs are 139-35 (.799) against 24 of the other 25 current Division I schools in California (SDSU has not played Cal Baptist), and have a winning record against all but four of those 24 opponents.
- In the last 99 home games against those same 24 opponents, and starting in 1999-00, San Diego State is 90-11 (.891).
- In program history against the 24 schools, the Aztecs are 473-325 (.593) overall.

San Diego State has already defeated in-state foes Cal State Fullerton, Long Beach State, Saint Mary's, California, UC San Diego, and UC Irvine (12/9), and still has tonight's game vs. Stanford (12/21), and then vs. Fresno State (1/3), at San Jose State (1/9), at Fresno State (2/24) and vs. San Jose State (2/27).

#### **CHECK THE COLLAR**

- If you look closely at the back of the Aztecs uniforms, you'll notice a silver tag on the collar, and here is what is signifies:
- On the outside of the tag is the intertwined San Diego State SD logo and on the inside of the collar is the term "Elite."
- The collar tags are given by Nike to signify a team that has participated in the Final Four.
- The Aztecs will wear the tag on their home, away and N7 jerseys.

#### **PARRISH SURPASSES 1,000 POINTS**

When the Aztecs played at Grand Canyon on Dec. 5, senior wing Micah Parrish started the game with 996-career points, scored 10 points in the game to pass the 1,000-point milestone and enters the Stanford matchup with 1,027-career points.

Parrish is the fifth player to reach 1,000-career points while wearing an Aztec kit since the start of the 2019-20 season. (also: Malachi Flynn & Matt Mitchell in 2019-20, Jordan Schakel in 2020-21 and Matt Bradley in 2022-23). Note: Flynn scored 564 of his 1,355-career points while at SDSU, Bradley who scored 2,322-career points had 1,033 at San Diego State and 1,289 at California and Parrish has scored 410 in Scarlet and Black & 617 at Oakland.

#### STREAKS ON THE LINE FOR THE AZTECS ON SATURDAY

When the Aztecs play at Stanford on Thursday here are the streaks that are on the line for SDSU:

- 42-game win streak when shooting 50 percent or better.
- 29-game win streak when scoring between 80-89 points.
- 29-game win streak when attempting more free throws than its opponent.
- 23-game win streak when holding its opponent 40.0 percent or less shooting from the floor.
- 20-game win streak when wearing white uniforms.
- 17-game win streak when outrebounding its opponent.
- 14-game win streak when leading with five minutes to play.
- 14-game win streak when leading at the half.
- 11-game win streak when playing at Steve Fisher Court at Viejas Arena.
- 10-game win streak in games played on Saturday.

#### **HOME COURT ADVANTAGE**

San Diego State has advanced to the NCAA tournament 10 of the last 12 seasons in which a national championship has been crowned, and has an NIT national semifinalist appearance during that span as well. One reason for the success is that Viejas Arena is a very tough place for opponents. Since the start of the 2009-10 campaign, San Diego State has the seven-highest winning percentage in the country, amassing a 204-25 home record, winning 89.1 percent of its home games during that span.

In the midst of the 2023-24 season, here are a few of the categories to keep an eye on.

- In its last 240 home games, San Diego State has compiled a 214-26 mark (89.2 percent), including a 113-12 record (90.4 percent) in its last 125 home games against non-conference competition.
- Since the start of the 2002-03 season, San Diego State has a 145-30 (82.9 percent) home record against conference opponents.
   Since the start of the 2012-13 campaign, the Aztecs are 159-21 (88.3 percent) at home, including a 72-9 (88.9 percent) record in non-con-
- ference home contests during that stretch and 68-7 (90.7 percent) against non-top 25 non-conference foes.
- The Aztecs are 77-11 (87.5 percent) in their last 88 conference home games and 76-9 (89.4 percent) in their last 85 non-conference home games.

#### **MORE HOME COOKING**

- In the last 64 home games, San Diego State is 59-5, with an average scoring margin of +16.5 points in those victories. In 45 of those 59 home wins, the game was decided in the Aztecs' favor by at least nine points.
- The Aztecs current 18-game non-conference home court win streak, started on November 9, 2021, against UC Riverside, is the second-longest in school history, trailing a 27-game win streak from Nov. 22, 2008 to Nov. 30, 2011.
- San Diego State is 70-6 in its last 76 home games dating back to January 1, 2019.
- The Aztecs are 47-5 in their 50 Mountain West Conference home games since January 24, 2018.
- San Diego State has never had an undefeated home season as a Division I program. The last time the Aztecs made it through the home
  portion of the schedule unscathed was 1966-67. That season, San Diego State went 16-0 at home enroute to a 24-5 record. In the Division
  I era, SDSU has ended the home portion of its schedule with a single loss on nine occasions (1977-78, 2009-10, 2010-11, 2012-13, 201314, 2014-15, 2019-20, 2021-22 and 2022-23).

#### **DUTCHER KEEPS THE BALL ROLLING...AND ROLLING**

Brian Dutcher has been on The Mesa for now 25 seasons, 18 of them as the top man on San Diego State Hall of Fame Head Coach Steve Fisher's bench. In that time, he's experienced 546 victories, 16 Mountain West titles and helped the Aztecs to 17 postseason tournaments, including 12 NCAA appearances, a three of Sweet 16 berths (2011, 2014, 20223) and last season past the Sweet 16, to the Elite 8, Final Four and 2023 national championship game.

- Since his ascension to the top job, prior to the 2017-18 season, he has captured six Mountain West crowns and guided his team to the championship game in the league tournament each of his six years.
- In his inaugural campaign, in 2017-18, he was the only first-year Division I head coach to guide his team to the NCAA Tournament.
- He is the only head coach in program history to win at least 21 games in each of his first six seasons.
- His 151 wins in his first six seasons are a program record for victories in a coach's first six campaigns.
- His 160 wins to date are the most of any head coach who started at his current institution at the start of the 2017-18 season.
- Dutcher is the No. 24-ranked head coach in the nation according to CBSSport.com top-25 and 1 coaches' rating.

#### **KEYS TO VICTORY**

- San Diego State is 8-0 this season when leading at the half. (SDSU is 199-24 (.892) in the last 223)
- San Diego State is 7-0 this season when leading with five minutes to play. (SDSU is 396-15 (.964) in the last 411)
- San Diego State 3-1 this season when scoring first. (SDSU is 224-57 (.797) in the last 281)
- San Diego State is 6-0 this season when it outrebounds its opponent. (SDSU is 257-38 (.871) in the last 295)
- San Diego State is 8-0 this season when it attempts more free throws than its opponent. (SDSU is 243-33 (.880) in the last 276)
- San Diego State is 6-1 this season when it shoots a higher field goal percentage. (SDSU is 292-19 (.939) in the last 311)
- San Diego State is 6-0 this season when its opponent shoots 40% or lower. (SDSU is 312-39 (.889) in the last 351)
- San Diego State is 4-0 this season when it holds its opponent to under 60 points. (SDSU is 95-7 (.931) in the last 102)
- San Diego State is 5-2 this season when it commits fewer turnovers than its opponent. (SDSU is 154-29 (.842) in the last 183)

#### **AZTEC COACHING STAFF**

HEAD COACH

#### **BRIAN DUTCHER**

- Seventh season as head coach (160-49 record)
- 25th year at San Diego State
- 1989 NCAA Champion
- 4 NCAA title game appearances
- 20 NCAA tournament appearances
- 16-time Mountain West champion
- 2020 USA Today National Coach of the Year
- 2020 & 2021 MW Coach of the Year (coaches & media)
- 2020 & 2021 NABC District 17 Coach of the Year
- 2020 USBWA District IX Coach of the Year

#### **ASSISTANT COACH**

#### **DAVE VELASQUEZ**

- 22nd season at San Diego State / 11th as AC
- Started as a student manager in 2002-03, then head manager, walk-on, scholarship athlete, director of player development and now AC

#### **ASSISTANT COACH**

#### **CHRIS ACKER**

- 5th season with San Diego State
- 9th year as a Division I AC
- Was 92-9 in six years as HC at Citrus College in Los Angeles
- Won a state title w/Citrus College in 2008
- Played professionally both internationally and domestically

#### **ASSISTANT COACH**

#### JAYDEE LUSTER

- 3rd season with San Diego State
- 8th as a Division I AC

#### ELITE LEADERS

Through his first six-plus seasons, head coach Brian Dutcher has led the Aztecs to 160 wins, the most by any SDSU coach in the 102+ seasons of basketball on The Mesa.

Since the start of the 2017-18 season only two first time head coaches who were hired that year, have amassed at least 145 victories:

#### 1. Brian Dutcher, San Diego State (160)

2. Bob Richey, Furman (145)

#### AP APPEARANCES (since 2010-11)

Califor	California schools ranked by total number of appearances.				
<u>Rk.</u>	Team	No.			
1.	San Diego State	103			
2.	UCLA	86			
3.	Saint Mary's	53			
4.	USC	38			
5.	California	11			

#### 2023-24 MW STANDINGS (through Dec. 19)

	Conference			0v	Overall		
	W	L	Pct.	W	L	Pct	
Utah State	0	0	.000	11	1	.917	
Colorado State (16/17)	0	0	.000	10	1	.909	
New Mexico (rv/rv)	0	0	.000	10	1	.909	
Nevada (rv/rv)	0	0	.000	9	1	.900	
San Diego St. (25/rv)	0	0	.000	9	2	.818	
Boise State	0	0	.000	8	3	.727	
Air Force	0	0	.000	7	4	.636	
Wyoming	0	0	.000	6	4	.600	
Fresno State	0	0	.000	6	5	.545	
San Jose State	0	0	.000	6	6	.500	
UNLV	0	0	.000	4	5	.444	

#### MOUNTAIN WEST PLAYER OF THE WEEK

Nov. 13	Kenan Blackshear, Gr., G, Nevada
	(Freshman) Cam Manyawu, F, Wyoming
Nov. 20	Jaedon LeDee, Sr., F, San Diego State
	(Freshman) JT Toppin, F, New Mexico
Nov. 27	Isaiah Stevens, Gr., G, Colorado State
	(Freshman) JT Toppin, F, New Mexico
Dec. 4	Isaiah Stevens, Gr., G, Colorado State
	(Freshman) Tru Washington, G, New Mexico
Dec. 11	Donovan Dent, So., G, New Mexico
	(Freshman) JT Toppin, F, New Mexico
Dec. 18	Ian Martinez, Sr., G, Utah State
	(Freshman) Dedan Thomas Jr., G. UNLV

#### 2023-24 MW PREDICTED ORDER OF FINISH

Place	Team	Points (1st place votes)
1.	San Diego State	333 (25)
2.	Boise State	299 (4)
3.	New Mexico	278 (1)
4.	Nevada	240 (1)
5.	Colorado State	218
6.	UNLV	199
7.	San Jose State	124
8.	Fresno State	115
9.	Utah State	105
10.	Wyoming	74
11.	Air Force	61

#### 2023-24 MW PRESEASON AWARDS

#### Preseason All-Conference Team

Lamont Butler, Sr., G, San Diego State Isaiah Stevens, Gr., G, Colorado State Jamal Mashburn Jr., Sr., G, New Mexico Jaelen House, Gr., G, New Mexico Tyson Degenhart, Jr., F, Boise State

Preseason Player of the Year

Isaiah Stevens, Gr., G, Colorado State

#### Preseason Newcomer of the Year Reese Waters, Jr., G, San Diego State

<u>Preseason Freshman of the Year</u> Dedan Thomas Jr., G, UNLV

#### HOW WE WIN

For San Diego State, defense is the calling card. Following the games of Dec. 19, SDSU is ranked No. 26 in KenPom's Adjusted Defensive Efficiency.

- San Diego State has won 95 of its last 102 games (96-7; 93.1 percent) when holding its opponent to less than 60 points.
- San Diego State is 85-4 (95.5 percent) the last 89 times it has outrebounded its opponent.
- San Diego State has won 195 of its last 223 games (195-28; 87.4 percent) when it limits its opponent to 30.0 percent or less from 3-point
  range.
- In its last 411 games in which it has forced at least 10 turnovers, San Diego State has won 328 times (328-83; 79.8 percent).
- San Diego State is 61-10 (85.9 percent) in its last 71 games in which it had blocked at least three shots.
- San Diego State has won 32 of its last 36 games (32-4; 88.9 percent) when it limits its opponent to five or fewer offensive rebounds.
- San Diego State has won 42 consecutive games when shooting 50 percent or better from the field and is 54-1 (98.2 percent) in its last 55 when it shoots at least 50.0 percent.
- San Diego State is 32-4 (88.9 percent) when Lamont Butler has multiple steals in a game.
- San Diego State is 26-6 (81.3 percent) when Jaedon LeDee shoots at least 50.0 percent in a game.

#### **SERIES HISTORY VS. STANFORD**

- Tonight's game against Stanford marks just the sixth meeting between these programs, with the Cardinal taking four of the previous five
  matchups, but No. 17 San Diego State broke through last season with a 74-62 victory at Maples Pavilion.
- The series began on Jan. 6, 1941, a 52-29 win on the Cardinal's home floor and nearly 37 years later, traveled to America's Finest City and
  edged the Aztecs 85-84 in the Cabrillo Classic played at the San Diego Sports Arena. The last two matchups occurred in 1997. The first, a
  97-50 win at Stanford on Feb. 24 and the second, a 63-42 decision in Viejas Arena (known then as Cox Arena) on Dec, 16. The Cardinal
  were ranked No. 25 and No. 9 in the 1997 games respectively.
- Brian Dutcher is facing Stanford for the second time in his 25 seasons on The Mesa.
- All-time series meetings against Stanford can be found in the column on page 4.
- Below are current Aztecs career statistics vs. Stanford.

Player	Record	GP	GS	MinAvg.	FG-A	Pct.	3FG-A	Pct.	FT-A	Pct.	OR	DR	TR	RPG	Ast.	TO	Blk.	Stl.	Pts.	PPG
LEDEE, Jaedon	1-0	1	0	22-22.0	6-8	.750	0-0	.000	2-2	1.000	0	4	4	4.0	0	1	0	0	14	14.0
BUTLER, Lamon	ıt 1-0	1	1	28-28.0	3-5	.600	2-3	.667	3-4	.750	0	0	0	0.0	6	0	1	1	11	11.0
PARRISH, Mical	1 1-0	1	0	18-18.0	3-7	.429	2-5	.400	1-1	1.000	0	2	2	2.0	0	0	0	0	9	9.0
TRAMMELL, Dari	rion 1-0	1	1	29-29.0	0-5	.000	0-2	.000	6-7	.857	0	3	3	3.0	6	1	0	4	6	6.0
WATERS, Reese	2-2	4	0	63-15.8	5-14	.357	3-10	.300	4-4	1.000	0	7	7	1.8	2	4	2	2	17	4.3

#### LAST TIME VS. STANFORD

#### San Diego State 74, Stanford 62

Dec. 2, 2022 | Maples Pavilion | Stanford, Calif. | Attn: N/A

STANFORD, Calif. - Jaedon LeDee scored 10 of his 14 points in the first half and No. 17 San Diego State beat Stanford for the first time, 74-62 on Tuesday night.

The Aztecs (3-0) never trailed to improve to 1-4 in the series.

"We play pretty hard against anybody we play," San Diego State coach Brian Dutcher said. "I told them that we're on a really hard fivegame stretch - BYU at home, Stanford at home and then three in Maui. Let's see how we do, if we're ready for that kind of challenge."

Lamont Butler had 11 points and six assists and Keshad Johnson added 11 points for the Aztecs.

- Spencer Jones led Stanford (1-2) with 15 points, six rebounds and three blocks. Harrison Ingram had 11 points.
- "We knew coming in it would be a battle and we'd have to play our A game to be able to get there," Stanford coach Jerod Haase said. "I don't think we played our A game but I also think that they certainly deserve a lot of credit for playing really well."
- San Diego State had a 10-0 run early to open a 17-5 advantage and led by 17 in the first half.

Stanford closed the half on a 6-0 spurt to cut it to 41-30. The Cardinal later had a 10-2 run to get within six with 10:10 remaining, but the Aztecs answered with a 16-6 surge to put it out of reach.

"We kind of jumped on them in that first half a little bit and then they kind of fought back, as I thought," LeDee said. "We knew that they were going to fight back. They're at home. They're talented. It's just a little adversity for us. But we just kept wearing them down."

San Diego State scored 21 points off 17 Stanford turnovers. The Aztecs shot 51% from the field, making 8 of 21 3-point attempts. "I was most pleased that our point guards had 12 assists and one turnover," Dutcher said. "That kind of play from the point guard position

"I was most pleased that our point guards had 12 assists and one furnover," Dutcher said. "That kind of play from the point guard positio will get you wins."

#### **BIG PICTURE**

San Diego State: The Aztecs were victorious in their first road game of the season, fighting off every Stanford run in the second half. San Diego State displayed its depth and balance offensively, along with its usual tenacious defense. The Aztecs showed why they were picked first in the preseason Mountain West poll.

Stanford: After winning their opener, the Cardinal have lost back-to-back games against Wisconsin and San Diego State. Stanford fell behind early and was never able to get closer than six points in the second half, struggling to solve the Aztecs' stout defense.

#### SAN DIEGO STATE VS. THE PAC-12 CONFERENCE

- San Diego State is 67-150 all-time, 21-29 since the start of the 1999-00 season, and 7-6 under Brian Dutcher against members of the Pac-12.
- In home games vs. Pac-12 teams, Coach Dutcher has a 2-1 record while in the Dutcher/Fisher era the Aztecs are 10-10 at home against teams from the conference.
- On Thursday night, San Diego State is facing its third of three Pac-12 teams this season. On Nov. 19, the Aztecs defeated Washington, 100-97 in overtime, to capture the 2023 Continental Tire Main Event championship and six days later won the SoCal Showcase in a 76-67 overtime win against California.

#### **SOCAL SHOWCASE**

On its 76-67 overtime victory over California on Saturday, Nov. 25 in San Juan Capistrano, Calif., SDSU won the inaugural SoCal Showcase. • With the win, SDSU has won each of its three regular-season neutral site games in the 2023-24 season.

- The Aztecs complete a regular season sweep of its neutral site games, a minimum of three games played, for the fifth time in the Dutcher/ Fisher era (also: 2019-20, 3-0; 2016-17, 3-0; 2011-12, 3-0; 2010-11, 5-0)
- Junior wing Reese Waters was named the game's inaugural Most Valuable Player, finishing with career-highs with 24 points and seven rebounds.
- In combination with its 100-97 overtime win against Washington at the Continental Tire Main Event, San Diego State has played in back-toback overtime games for the first time since Feb. 12, 2005 vs. UNLV & Feb. 19, 2005 at Colorado State.
- San Diego State won back-to-back overtime games for the first time since Dec. 21, 1993 vs. CSUN & Dec. 23, 1993 at Loyola Marymount.

#### **OVERTIME GAMES**

When San Diego State went to overtime in its 76-67 win against California at the SoCal Showcase in San Juan Capistrano, Calif.;

- It improved its overtime record to 42-41 since it went to the Division I level prior to the 1970-71 season.
- In the California game, the Aztecs won their straight overtime affair and since the 2005-06 season SDSU is 27-4 in overtime games.
- In neutral site games which have gone into overtime, San Diego State improved to 8-3.
- Since the start of the 1970-71 campaign, the Aztecs are 5-4 in double overtime contests and 0-2 in triple overtime games.

#### **GETTING TO THE LINE**

In the Aztecs' overtime wins over Washington & California, the team got to the line again...and again...and again.

- Against Washington, SDSU's 41 free throw attempts are its most in a game since it went to the line 41 times against Fresno State on Jan. 15, 2014 and are tied for the third most in the Dutcher/Fisher era.
- SDSU's 31 free throws made in both its Washington and California games are its most in a game since it knocked down 31 versus Wyoming
  on March 1, 2006 and are tied for the third most in the Dutcher/Fisher era.
- Since at least the start of the Dutcher/Fisher era, the Aztec record for free throw attempts is 44 vs. CSUN on Dec. 1, 2001, and its record for makes is 33, which it achieved against CSUN on Dec. 1, 2001 and versus UNLV on Feb. 12, 2005.
- Since the start of the Dutcher/Fisher era, the team's 78 free throw attempts vs. Washington (41) and California (37) are its most in back-to-back games and the most since the team attempted 75 in back-to-back games vs. Saint Mary's (37) and at Loyola Marymount (38) on Dec. 14, 2004 and Dec. 18, 2004, respectively.

#### **CONTINENTAL TIRE MAIN EVENT**

With its 100-97 win in overtime against Washington on Sunday, Nov. 19, San Diego State won the Continental Tire Main Event at T-Mobile Arena in Las Vegas.

- With the win, SDSU has emerged the champion in three of its four MTEs (Multi-Team Event) played in Las Vegas 2010 Las Vegas Holiday Hoops Classic, 2019 Continental Tire Las Vegas Invitational & 2023 Continental Tire Main Event & was the runner-up at the 2015 Continental Tire Las Vegas Invitational.
- Jaedon LeDee, in two games, averaged 29.5 points, 12.5 rebounds and 2.5 assists while adding three steals and a block. LeDee shot 54.1 percent from the floor (20-of-37), 33.3 percent from the bonus distance (1-of-3) and 78.3 percent from the line (18-of-23). Among his 25 boards, 12 were on the offensive glass and he drew 19 fouls.
- LeDee was named the Most Valuable Player for the event and earned inclusion on the all-tournament team.
- Micah Parrish was named to the all-tournament team after averaging 13.0 points, 3.5 assists, 3.0 rebounds and added seven assists, three steals and a block. Parrish shot 42.9 percent from both the floor and 3-point range, knocking down 6-of-14 shots from the field and 3-of-7 from distance, and 91.7 percent from the line (11-of-12).

#### A JAEDON LEDEE WEEK

For Jaedon LeDee, his three games during the week of Nov. 14 are to be remembered for a number of reasons:

- LeDee matched his career-high in points on Nov. 14 vs. Long Beach State and then bettered it on Sunday against Washington with 34 and also grabbed a career-best 17 rebounds.
- LeDee is the first Aztec since at least 1996-97 to have at least 34 points and 17 rebounds in a game and is the only player in Mountain West history to do it and shoot at least 50.0 percent (10-of-20 FG).
- Is the first Aztecs with at least 34 points in a game since Aerick Sanders vs. Portland on Dec. 31, 2003.
- Had two of his four double doubles on the year: 27pts/11 rebs vs. Long Beach State & 34 pts/17 rebs vs. Washington.
- Had his fifth 20+ point effort to start the season, becoming the first Aztec to accomplish that in the first five games of a season since at least the start of the 1996-97 campaign.
- He is the first Mountain West player ever to average 25.0+ points and 10.0+ rebounds over his first five games of a season.
- LeDee is the second Division I player over the last 10 seasons to score 20+ points on at least 55.0 percent shooting in the first five games
  of a season, joining Obi Toppin in 2019-20 enroute to the Wooden Award.
- His 86 points in three games last week mark the first time an Aztec has totaled at-least 80 points in three games since Matt Bradley
  combined for 80 points in a three-game stretch at the end of the 2021-22 season. LeDee's 86 points are the most since Jamaal Franklin
  scored 84 in three games from Feb. 25-March 3, 2012.
- He finished the week averaging 28.7 points, 12.0 rebounds, 2.3 assists, 2.0 steals and added a block. In three games he shot 57.1 percent from the floor (28-of-39), including 50.0 percent from the bonus distance (2-of-4) and 84.8 percent from the line (28-of-33).

#### JAEDON LEDEE GARNERS FOUR NATIONAL PLAYER OF THE WEEK AWARDS

On the heels of his Continental Tire Main Event Most Valuable Player honor and the Mountain West Player of the Week Award, senior forward Jaedon LeDee received four the national awards listed below:

- NCAA March Madness National Player of the Week (Nov. 20)
- Lute Olson Award National Player of the Week (Nov. 20)
- Oscar Robertson National Player of the Week (Nov. 21)
- ESPN National Player of the Week (Nov. 20)
- LeDee is the first Aztec to receive national player of the week recognition since Matt Bradley was honored by ESPN and NCAA March Madness on March 7, 2022.

#### AZTECS IN THE NCAA TOP-100 (through Dec. 19)

#### TEAM RANKINGS

W/L Percentage (No. 28)	
Free Throws Made per Game (No. 31)	
Field Goal Percentage Defense (No. 38)	
Free Throw Attempts per Game (No. 44)	
Free Throw Percentage (No. 63)	
Steals per Game (No. 71)	8.3
Scoring Margin (No. 73)	+10.5
Rebounds per Game (No. 80)	
Scoring Defense (No. 82)	
Turnovers per Game (No. 84)	
Three-Point Percentage Defense (No. 88)	
Turnover Margin (No. 94)	+2.1/g
Assist-to-Turnover Ratio (No. 95)	

#### PLAYER RANKINGS

Lamon	t Butler (Guard)	
ssist_to_Turnovor Ratio (No. AA	3	2 86.1

••••••	
<u>Jaedon LeDee (Forward)</u>	
Offensive Rebounds per Game (No. 6)	4.10
Points per Game (No. 8)	
Double Doubles (No. 9)	6
Rebounds per Game (No. 20)	
Points (No. 24)	
Free Throw Attempts (No. 24)	76
Free Throws (No. 24)	58
Field Goals (No. 29)	78
Rebounds (No. 48)	
Field Goal Percentage (No. 61)	569
Defensive Rebounds per Game (No. 78)	

#### 

#### 2023-24 PLAYER HONORS

#### <u>Jaedon LeDee</u>

Mountain West Player of the Week (Nov. 20) NCAA March Madness National Player of the Week (Nov. 20) Lute Olson Award National Player of the Week (Nov. 20) ESPN National Player of the Week (Nov. 20) Oscar Robertson Award National Player of the Week (Nov. 21) Continental Tire Main Event Most Valuable Player

Continental Tire Main Event All-Tournament Team

#### Micah Parrish

Continental Tire Main Event All-Tournament Team

#### Lamont Butler

**Preseason All-Mountain West** 

#### **Reese Waters**

Preseason Mountain West Newcomer of the Year SoCal Showcase Most Valuable Player

Purple - denotes in-season Mountain West honors Black - denoted in-season honors Red - denotes preseason honors

#### AZTECS IN THE MOUNTAIN WEST (through games of Dec. 19)

#### TEAM RANKINGS

	/
Scoring Offense (No. 5)	
Scoring Defense (No. 5)	66.91/g
Scoring Margin (No. 5)	+10.55/g
Field Goal Percentage (No. 11)	
Field Goal Percentage Defense (No. 1)	
Three-Point Field Goals Made (No. 6)	7.45/g
Three-Point Field Goal Percentage (No. 9)	
Three-Point Field Goal Percentage Defense (No. 3)	
Free Throw Percentage (No. 2)	
Rebounding Offense (No. 2)	39.00/g
Rebounding Defense (No. 9)	35.09/g
Rebounding Margin (No. 5)	+3.91/g
Offensive Rebounds per Game (No. 2)	11.82/g
Defensive Rebounds per Game (No. 3)	27.18/g
Assists (No. 6)	14.45/g
Assist-to-Turnover Ratio (No. 5)	1.29:1
Turnover Margin (No. 6)	+2.09/g
Steals (No. 2)	8.27/g
Blocked Shots (No. 8)	

#### PLAYER RANKINGS

#### Lamont Butler (Guard)

#### <u>Jaedon LeDee (Forward)</u>

Scoring (No. 1)	22.20/g
Rebounding (No. 1)	9.90/g
Offensive Rebounds (No. 1)	4.10/g
Defensive Rebounds (No. 2)	
Field Goal Percentage (No. 3)	
Free Throw Percentage (No. 12)	
Micah Parrish (Guard)	
Steals (No. 5)	1.82/g
<u>Reese Waters (Guard)</u>	
Free Throw Percentage (No. 1)	1.000
3-Point Field Goals (No. 11)	1.82/a

#### CLASS OF THE MOUNTAIN WEST

The most men's basketball championships (regular-season & tournament) won by current Mountain West teams.

. 16 8 4
8
4
3
3
3
3
1
1
1
0

#### JAEDON LEDEE NAMED MW PLAYER OF THE WEEK

Senior forward Jaedon LeDee was named the Mountain West Conference Player of the Week for the week ending Sunday, November 19. The announcement was made for the conference office in Colorado Springs, Colorado on Monday, Nov. 20.

The Houston, Texas native, led the Aztecs to a 3-0 record while averaging 28.7 points, 12.0 rebounds, 2.3 assists, 2.0 steals and added a block. In three games he shot 57.1 percent from the floor (28-of-39), including 50.0 percent from the bonus distance (2-of-4) and 84.8 percent from the line (28-of-33). In addition, he dished out seven assists, had six steals and a block.

After wins over Saint Mary's on Friday night and Washington on Sunday evening at the Continental Tire Main Event in Las Vegas, LeDee earned inclusion on the all-tournament team and was honored as the tournament MVP.

In the championship game, a 100-97 overtime thriller against Washington on Sunday evening, he became the first Aztec since at least the start of the 1996-97 season to total at least 34 points and 17 rebounds in a game and is the only player in Mountain West history to do it and shoot at least 50.0 percent from the field. It was his second double double of the week. He shot 50.0 percent from the field (10-of-20), and 77.8 percent from the charity stripe (14-of-18), with three assists, a steal and a block.

His 34 points against the Huskies marked the first time that an Aztec had scored 34 points in a game since Aerick Sanders versus Portland on Dec. 31, 2003.

To start the week, LeDee equaled his career-high with 27 points against Long Beach State where he was 8-of-12 (66.7 percent) from the field, including 1-of-1 from beyond the arc, and 10-of-10 from the line with eight rebounds, three steals and two assists.

In the opener of the Continental Tire Main Event against Saint Mary's, LeDee went for 25 points on 10-of-17 shooting (58.8 percent), including 1-of-2 from distance (50.0 percent) and 4-of-5 from the line (80.0 percent). He had eight boards, two assists and two steals.

LeDee is the second Division I player over the last 10 seasons to score 20+ points on at least 55.0 percent shooting in the first five games of a season, joining Obi Toppin in 2019-20 en route to the Wooden Award.

This is LeDee's first Mountain West Player of the Week award of the year and his career and the first for an Aztec this season.

#### JAEDON LEDEE NAMED CONTINENTAL TIRE MAIN EVENT MVP: PARRISH HONORED

For averaging 29.5 points, 12.5 rebounds, 2.5 assists while adding five steals and a block in wins over Saint Mary's, 79-54, and Washington, 100-97 in overtime, Jaedon LeDee was named the Most Valuable Player of the tournament and was included on the all-tournament team. He totaled 77 minutes and committed just three turnovers while drawing 19 fouls.

Micah Parrish scored at a 13.0 points per game clip at the tournament while dishing out 3.5 assists and grabbing 3.0 rebounds to go along with three steals and a block to garner all-tournament team honors.

#### THE CENTURY MARK

When San Diego State defeated Washington 100-97 on Sunday, Nov. 19, it was the 43rd time in its Division I history that the Aztecs reached the century mark.

- With the win, San Diego State moves to 40-3 when it scores at least 100 points in a game and has won 28 straight when reaching 100 points.
- SDSU cracked triple digits for the first time in 169 games: a first since a 103-64 win over Texas Southern on Nov. 14, 2018.
- All three losses, when scoring at least 100 points, occurred in the 1976-77 season and within a six-game span. The first two came within
  nine days and three games of each other: a 113-118 loss to then No. 5-ranked UNLV on Dec. 11, 1976 in the Sports Arena and a 104107 defeat at New Mexico on Dec. 20, 1976. The third came on Jan. 3, 1977 against North Texas in Peterson Gym with the final score
  of 100-108.

#### WHAT HAPPENS IN LAS VEGAS... IS USUALLY GOOD FOR SAN DIEGO STATE

- Since the start of the 2008-09 campaign, San Diego State has 45 victories at Thomas & Mack Center. That is the most victories by any
  school in the nation in any venue in which they have not played a home game during that span. In second place is Villanova in Madison
  Square Garden with 37 victories.
- San Diego State is 17-1 in its last 18 games in Las Vegas and 34-8 in its last 42 games in the city, regardless of facility.
- In four regular-season MTEs in Las Vegas, San Diego State has three tournament titles (2010 Las Vegas Holiday Hoops Classic, 2019 Continental Tire Las Vegas Invitational & 2023 Continental Tire Main Event) and was the runner up at the 2015 Continental Tire Las Vegas Invitational.
- In going 7-1 in its Las Vegas MTEs, the Aztecs are 2-0 vs. ranked opponents with wins against No.14/13 California & No. rv/22 West Virginia in 2015.

#### **DUTCHER FEATURED IN CBS SPORTS "HOME COURT"**

CBS Sports' original series "Home Court" returns with three episodes featuring San Diego State coach Brian Dutcher, UConn coach Dan Hurley, and Indiana coach Mike Woodson. All three episodes will premiere on CBS Sports Network, with Dutcher's interview with CBS Sports college basketball analyst Seth Davis. The episode of "Home Court: Brian Dutcher" will debut on CBS Sports Network on Sunday, Nov. 19, at 2 p.m. ET/11 a.m. PT.

Davis talked with Dutcher after San Diego State's first Final Four appearance in program history. The Aztecs reached the national championship game before falling to Connecticut to end their magical March Madness run. Dutcher and Davis talk about SDSU's success in the 2023 NCAA Tournament, his relationship with former Aztecs coach Steve Fisher and Dutcher's years as an assistant coach at Michigan.

#### LAST TIME OUT

San Diego State 91, Saint Katherine 57

Dec. 19, 2023 | Steve Fisher Court at Viejas Arena | San Diego, Calif. | Attn: 11, 932

SAN DIEGO - Four Aztecs scored in double figures highlighted by Jaedon LeDee's 17 points as San Diego State cruised by Saint Katherine 91-57 on Tuesday evening at Viejas Arena.

Reese Waters dropped 15 points and Jay Pal and Darrion Trammell each scored 10 to join him in double figures.

Saint Katherine was led by Maur Tablada's 23 points and Xavier Cooper's 13 points.

True to their name, the Firebirds (9-3) started out hot, making their first four attempts, including a trio of 3-pointers, to take an 11-7 lead. Their shots went cold as they finished the first half 4-of-21 (19.0 percent). The Aztecs (9-2) led by 30 at halftime, the 13th time that they have accomplished the feat since 1996-97, and coasted the rest of the way.

"It was a good game for us as a tune-up game coming out of finals," Aztec coach Brian Dutcher said after the win. "We knew Saint Katherine was 9-2 and they are playing NAIA competition, but they were playing well. They started the game, and you thought they would make every shot they took. I think they hit their first four threes. We got into a rhythm, turned our defense up, made it harder for them to score, and then found a way to build a lead, and a big part of that was rebounding. We finally dominated the glass."

Miles Heide and Demarshay Johnson Jr. each set a career-high with nine and eight rebounds, respectively.

When asked about his role as a freshman, Heide said "The coaches have done a lot to preach to me it takes patience and time. They've given me that role of going out there and being an energy guy, getting offensive boards, and doing what I can on the defensive glass. It's just time and patience. My role will grow even bigger eventually, but I just try to do what I can on the court right now."

San Diego State's younger players earned more experience with Cade Alger scoring his first points of the season and BJ Davis and Cam Lawin both making their first collegiate baskets.

The Aztecs outshot Saint Katherine from the field: 45.8 percent (33-of-72) to 32.8 percent (19-of-58). The Firebirds shot better from deep: 35.7 percent (10-of-28) to 30.4 percent (7-of-23) and from the line: 100 percent (9-of-9) to 90 percent (18-of-20). SDSU led in most other fascets of the game: 42-4 in bench points, 46-12 in the paint, 33-2 off turnovers and 19-2 on second chance points. San Diego State had twice as many rebounds as Saint Katherine 50 (19 offensive, 31 defensive) to 25 (five offensive, 20 defensive).

San Diego State does not have a lot of time to prepare for its next game with a home matchup against the Stanford Cardinal set for 6 p.m. on Thursday night at Viejas Arena. The game will be broadcast on CBS Sports Network and San Diego Sports 760.

#### **KEEPING IT THE FAMILY**

With an opening on the coaching staff following the national championship game at the 2023 NCAA Tournament, head coach **Brian Dutcher** didn't look too far to fill the vacancy when he announced the hiring of one of the most beloved Aztecs of all time, **Aguek Arop**. Arop 's responsibility to the program includes scouting, film preparation, camps and academics.

He earned a bachelor's degree in interdisciplinary studies in 2022 and is working on completing a master's degree in homeland security at San Diego State.

The native of Omaha, Neb., finished his five-year playing career at the national championship game of the 2023 NCAA Men's Basketball Tournament. A team captain in both the 2021-22 and 2022-23 seasons, he completed his career ranked No. 5 in conference victories (54), No. 6 in games played (135) and No. 7 in total victories (102) in the 102 years of SDSU men's basketball.

#### AZTECS FINISH AT A PROGRAM-BEST NO. 2 IN FINAL 2022-23 COACHES POLL

Reaching the 2023 NCAA Tournament national championship game, San Diego State garnered a No. 2 rank in the final Coaches Poll of the 2022-23 season.

The ranking is the highest in program history in the Coaches' final poll and the sixth time SDSU has been ranked at the end of the year by the coaches. The previous high ranking at the end of a season was No. 5 in 2010-11. The Aztecs have also slotted in at No. 6 (2019-20), No. 11 (2013-14), No. 18 (2020-21) and No. 23 (2011-12).

#### **OPENERS**

- San Diego State opened its 103rd basketball campaign on The Mesa with an 83-57 victory over Cal State Fullerton and improved to 70-33
  (.680) in season opening games, regardless of location.
- This is the 54th season of Division I basketball at San Diego State and the Aztecs are now 35-19 (.648) in DI season-opening games.
- San Diego State has won its last 19 home openers, regardless of if the game was the season opener.
- The Aztecs have won 11 consecutive season openers, regardless of location.

#### AZTECS PREDICTED TO FINISH FIRST IN MOUNTAIN WEST PRESEASON MEDIA POLL

- San Diego State has won an unprecedented 16 Mountain West titles in men's basketball (nine regular season & seven tournament), double
  the next highest Mountain West program (New Mexico 8), and after its run to the 2023 NCAA Tournament national championship game,
  but losing despite losing five seniors and 50.7 percent of its scoring from a year ago, has been predicted to finish in first by a poll of the
  media that regularly cover the conference.
- SDSU has been predicted to finish either first or second in the Mountain West media's preseason poll in each of the last 10 years.
- It is also the 15th time in the last 19 years that San Diego State has been picked first or second in the Mountain West's preseason poll.
- San Diego State received 25 of a possible 31 first place votes.
- The Aztecs have garnered at least one first-place vote in the preseason poll in nine of the last 10 years.
- Complete Mountain West media preseason predicted order of finish is located in the column on page 6.

#### **BUTLER AND WATERS EARN PRESEASON MOUNTAIN WEST HONORS**

- In addition to SDSU being predicted to win its Mountain West-record 17th league title in 2023-24, a pair of Aztec players, Lamont Butler and Reese Waters, were included on the conference's list of preseason honors. Butler was included on the All-MW Team and Waters was named the Newcomer of the Year by the media who regularly cover the Mountain West.
- Last season Butler, a physical guard, was a member of the league's All-Defensive Team and a third-team all-league performer who
  exploded in the postseason being named to the NCAA All-South Regional Team and a spot on the NCAA All-Tournament Team after hitting
  the biggest shot in program history, the game winner against Florida Atlantic to send the Aztecs to the national championship game.
- Butler led the Aztecs in 2022-23 in assists (126) and steals (57), ranked No. 2 in field goals (128), and No. 3 in points (345) and minutes (1,010). Among returners from last year's team, he leads the squad in made baskets, assists, steals and ranks second in points, minutes, and assists-to-turnover ratio (1.59:1), and is third in 3-pointers (40) and rebounds (105).
- Butler is the third Aztec to be named to the preseason All-Mountain West in the last four seasons, joining Matt Mitchell who was named to
  the team prior to the 2020-21 campaign and Matt Bradley, who garnered the distinction prior to the 2022-23 season. Mitchell went on to
  be named the Mountain West Player of the Year and a first-team performer following the 2021-22 season and Bradley was a first-team
  all-league honoree last season.
- Waters, a transfer from Southern California and the reigning Pac-12 Sixth Player of the Year, is one of four players in the nation in the last two seasons to have shot at least .439 from the field, .359 from the distance, and .809 from the line while playing in at least 62 games and starting no more than eight times.
- In 2022-23, Waters, the Trojans' third leading scorer, averaged 9.8 points, 3.2 rebounds and 1.1 assists in 25.3 minutes per game. A starter in eight of 29 appearances, the native of Long Beach, Calif., shot 43.8 percent (102-of-233) from the field, 29.6 percent (24-of-81) from beyond the arc, and 77.5 percent (55-of-71) from the line. In addition, he set career-bests in rebounds (93), steals (21), blocks (12) and minutes (734). He reached double figure scoring in 13 contests, including a career-best 20 points vs. Long Beach State on December 14.

#### BEST OF THE BEST...OF THE BEST

Below is a look at the best records since the start of the 2009-10 campaign. (through Dec. 19)

Rk.	Team	W	L	Pct.
1.	Gonzaga	433	72	.857
2.	Kansas	425	93	.820
3.	Duke	403	106	.792
4.	Kentucky	395	115	.775
5.	San Diego State	373	118	.760
	Saint Mary's	362	118	.754
_7.	Arizona	371	121	.754
8.	Wichita State	359	121	.748
9.	Belmont	350	121	.743
10.	Villanova	366	127	.742
	Belmont	350	121	.743

#### **BEST HOME RECORDS**

Below is a look at the best home records in the nation since the start of the 2009-10 campaign. (through Dec. 19)

Rk.	Team	W	L	Pct.
1.	Kansas	228	13	.946
2.	Gonzaga	212	14	.938
4.	Belmont	176	17	.912
3.	Kentucky	226	22	.911
5.	Duke	215	22	.907
6.	South Dakota State	173	21	.892
_7.	San Diego State	204	25	.891
8.	Arizona	213	29	.880
9.	Murray State	185	28	.869
10.	Saint Mary's	218	33	.869

#### **BEST ROAD RECORDS**

Below is a look at the best road records in the nation since the start of the 2009-10 campaign. (through Dec. 19)

Rk.	Team	W	L	Pct.
1.	Gonzaga	112	26	.812
2.	Wichita State	109	47	.699
3.	Saint Mary's	98	44	.690
4.	Kansas	99	50	.664
5.	San Diego State	102	61	.626
6.	Vermont	137	82	.626
7.	Belmont	137	84	.622
8.	VCU	100	61	.621
9.	Villanova	106	66	.616
10.	Arizona	92	59	.609

#### **BEST NEUTRAL SITE RECORDS**

Below is a look at the best neutral site records (min. 95 games) in the nation since the start of the 2009-10 campaign. (through Dec. 19)

Rk.	Team	W	L	Pct.
1.	Duke	107	25	.811
2.	Gonzaga	109	32	.773
3.	Kansas	98	30	.766
4.	Villanova	81	30	.730
5.	Kentucky	84	35	.706
6.	San Diego State	67	32	.677
7.	Connecticut	66	32	.673
8.	Arizona	66	33	.667
	Baylor	66	33	.667
10.	Michigan	73	37	.664

#### SDSU AS A NATIONALLY-RANKED TEAM

Date*	AP	Pts.	(0	Rcrd.	W	/ks.
2010-11 season -						
Oct. 28, 2010	25	158		0-0	PS	1
Nov. 15, 2010	25	162		1-0		2
Nov. 22, 2010	18	567	22	4-0		3
Nov. 29, 2010	17	594	19	6-0		4
Dec. 6, 2010	14	759	15	8-0		5
Dec. 13, 2010	11	914	10	10-0		6
Dec. 20, 2010	7	1,134	7	12-0		7
Dec. 27, 2010	7	1,157	7	14-0		8
Jan. 3, 2011	6	1,198	6	15-0		9
Jan. 10, 2011	6	1,249	6	17-0		10
Jan. 17, 2011	6	1,294	6	19-0		11
Jan. 24, 2011	4	1,386	4	20-0		12
Jan. 31, 2011	7	1,218	7	21-1		13
Feb. 7, 2011	6	1,259	6	23-1		14
Feb. 14, 2011	6	1,256	6	25-1		15
Feb. 21, 2011	6	1,327	4	27-1		16
Feb. 28, 2011	9	1,151	9	27-2		17
Mar. 7, 2011	7	1,197	6	29-2		18
Mar. 14, 2011	6	1,322	5	32-2	F	19

2011-12 season - 1	2 weeks l	Hiahest Ran	k: 13   Fin	al Rank: '	22
Dec. 26, 2011	25	119		11-2	
Jan. 2, 2012	24	196	25	12-2	
Jan. 9, 2012	22	313	22	13-2	
Jan. 16, 2012	16	621	16	15-2	
Jan. 23, 2012	13	832	12	17-2	
Jan. 30, 2012	17	566	17	18-3	
Feb. 6, 2012	13	728	14	20-3	
Feb. 13, 2012	13	688	15	20-4	
Feb. 20, 2012	24	176	25	20-6	
Feb. 27, 2012	21	304	23	22-6	
Mar. 5, 2012	18	441	21	24-6	
Mar. 12, 2012	22	223	23	26-7	F
mui. 12, 2012	~~~	225	25	20-7	
2012-13 season - 1		Highest Ran	k: 15		
Oct. 26, 2012	20	463	20	0-0	PS
Nov. 12, 2012	25	128	23	0-1	
Nov. 19, 2012	25	98	25	2-1	
Nov. 26, 2012	23	182	21	4-1	
Dec. 3, 2012	17	410	15	5-1	
Dec. 10, 2012	18	491	15	7-1	
Dec. 17, 2012	18	493	15	8-1	
Dec. 24, 2012	17	557	16	11-1	
Dec. 31, 2012	19	437	17	11-2	
Jan. 7, 2013	16	591	15	12-2	
Jan. 14, 2013	15	704	14	14-2	
Jan. 28, 2013	22	302	20	16-4	
2013-14 season - 1	6 wooks I	Highort Dan	. 5   Eina	Dank: 1	2
Dec. 2, 2013	24	150	к. 5   1 ши 	5-1	5
Dec. 2, 2013 Dec. 9, 2013	24	150	24	7-1	
Dec. 16, 2013	24	176	24	7-1	
Dec. 10, 2013 Dec. 23, 2013	24	378	20	9-1	
Dec. 30, 2013	21	371	19	10-1	
Jan. 6, 2014	13	823	15	12-1	
Jan. 13, 2014	10	1,020	11	14-1	
Jan, 20, 2014	7	1,020	7	16-1	
Jan. 27, 2014 Jan. 27, 2014	5	1,337	5	18-1	
Feb. 3, 2014	5	1,337	5	10-1	
Feb. 10, 2014	5	1,370	5	21-1	
Feb. 10, 2014 Feb. 17, 2014	6		5		
Feb. 17, 2014 Feb. 24, 2014	0 13	1,232	13	22-2 23-3	
		886		25-3 25-3	
Mar. 3, 2014	10	995	10		
Mar. 10, 2014	8	1,143	7	27-3	-

\* - indicates date of poll. PS - preseason ranking. F - final ranking. Continued in the column on the next page.

890

11

29-4

13

Mar. 17, 2014

- Joining Malachi Flynn (2019-20), Matt Bradley (2021-22), and Darrion Trammell (2022-23), Waters becomes the fourth Aztec in the last five seasons to be recognized by the media as the preseason Newcomer of the Year. Both Flynn and Bradley proved the prognosticators correct by earning the award when the season was complete.
- Complete Mountain West media preseason awards are located in the column on page 6.

#### **ROAD (AND NEUTRAL) WARRIORS**

1

2

3

4

5

6

7

8

9

10

11

12

13

14

15

16

17

18

19

20

21

22

23

1

1

2

3

4

5

6

7

8

9

10

11

12

13

14

15

16

F

San Diego State will play three neutral site and 13 true road games during the 2023-24 regular season and here are some road and neutral site facts about SDSU:

- Since the start of the 2009-10 season, San Diego State's 102-61 (.626) record in road games is the sixth best in the nation.
- Since the start of the 2009-10 season, San Diego State's 67-32 (.677) record in neutral site games (min. 95 games) is the sixth best in the nation.
- Since the start of the 2009-10 season, in a minimum of 250 games, San Diego State's 169-93 (.645) record in road/neutral games is the fifth best in the nation.
- Since the start of the 2009-10 season, San Diego State's 101-59 (.631) record in road games against the Mountain West, leads the conference

#### **PHOENIX NOT FRIENDLY**

San Diego State has had a lot of success in a lot of places, but Phoenix, Arizona is not one of them.

- Since the start of the 1999-00 season. San Diego State is 2-6 in games played in the Valley of the Sun.
- San Diego State is 1-1 in neutral site games, both against Saint Mary's in the Jerry Colangelo Classic. (63-53 win on Dec. 17, 2021 & 61-68 loss on Dec. 10, 2022)
- SDSU is 0-2 at Grand Canyon. (L, 72-76 on Dec. 7, 2016 & L, 79-73 on Dec. 5, 2023 )
- The Aztecs have won one of their four games (1-3) at Arizona State. (L, 85-99 on Dec. 18, 1999, L, 52-55 on Dec. 19, 2009, L, 68-90 on ٠ Nov. 14, 2017 and W. 80-68 on Dec. 10, 2020)

#### **PLAYER TIDBITS**

Senior Forward Jaedon LeDee

2023-24: 22.2 points, 9.9 rebounds, 1.3 assists, 56.9 FG%, 42.1 3PT FG%, 76.3 FT% Career: 6.4 points, 4.1 rebounds, 0.5 assists, 51.1 FG%, 22.9 3FG%, 73.1 FT% 2023-24 - Mountain West Player of the Week (Nov. 20), Continental Tire Main Event MVP & All-Tournament Team, NCAA March Madness National Player of the Week (Nov. 20), Oscar Robertson Award National Player of the Week (Nov. 20) Lute Olson National Player of the Week (Nov. 20), ESPN National Player of the Week (Nov. 20) 2022-23 - Mountain West All-Tournament Team Nationally: No. 8 in scoring (22.2/g) & in the top-25 of seven other statistical categories. As of Dec. 19 - One of two players in the nation to average at least 22 pts and 9.5 rebs while shooting at least 56.0 percent from the floor (also: Purdue's Zach Edey) and if you add in his eight 3-pointers (Edey has no threes), he is the only player with those minimums. • Only player in the nation who is averaging at least 22.2 points and 9.9 rebounds while also have hit eight 3-pointers. The first Aztec since at least 1996-97 to have at least 34 points and 17 rebounds in a game (vs. Washington) and is the only player in

- Mountain West history to do it and shoot at least 50.0 percent.
- The first Aztecs to score 34 points in a game since Aerick Sanders vs. Portland on Dec. 31, 2003.
- The second Division I player over the last 10 seasons to score 20+ points on at least 55.0 percent shooting in the first five games of a season, joining Obi Toppin in 2019-20 who did it en route to the Wooden Award.
- The first Mountain West player ever to average 25.0+ points and 10.0+ rebounds over his first five games of a season.
- Became the seventh Aztec since 1996-97 with at least 27 points and 10 rebounds & repeated it two games later (10th & 11th occasions overall) and the first since Jalen McDaniels had 30 and 13 vs. UNLV on Jan. 26, 2019.
- One of two players nationally in 2022-23 to compete in at least 30 games with no more than one start, who shot at least 48.0 percent from the field, grabbed at least 200 rebounds and averaged at least 7.9 points per game.
- In six NCAA Tournament games, averaged 7.8 points, shooting 43.5 percent (20-of-46) from the field, and 6.0 rebounds per game.
- Has drawn an astounding 76 fouls in his first 10 games & is on pace to draw more than 236 in the Aztecs 31 regular season games.
- Set career-highs for points (34) and rebounds (17) vs. Washington (11/19).
- Has six double doubles in 10 games and all eight of his career double doubles have come in the 49 games of his Aztec career.
- First player in the Dutcher/Fisher era to score at least 20 points in each of the opening five games of a season. •
- Averaged 8.3 points, 6.0 rebounds. 1.7 assists and 1.0 block per game at the Mountain West Tournament (March 9-11/23), including 10 points and 8 rebounds against Colorado State in the quarterfinal game (3/9) and 13 points and 10 rebounds in the championship (3/11).
- Sat out the 2021-22 season due to NCAA transfer rules.
- Averaged 5.1 pts & 3.6 rebs in his first three seasons, in his last 10 games he is averaging 22.2 points and 9.9 rebounds.
- Is the second Aztec to grab at least 12 boards and score two or fewer points in a game since the start of the 1996-97 season (also: Josh Davis vs. Fresno State - January 15, 2014, 13 rebounds, 0 points).
- In 20 home games at SDSU averages 11.5 points (57.1 FG%), 6.1 rebs, 1.2 assists and SDSU is 19-1, compared to 3.0 points (45.5 FG%), 2.5 rebs & 0.3 assists & his team was 28-17 in combined home games at both Ohio State and TCU.
- One of 11 Aztecs, since the start of the Dutcher/Fisher era (1999-00), to have a game with at least 11 free throw attempts in which he shot at least .900 from the line.
- At Stanford (11/15/22), shot 75.0 percent (6-of-8 FG) and scored 14 points. It was the first time in his career he shot at least 75 percent on a minimum of 8 FGAs.
- In 50 career games in which he grabs at least 5 rebounds, his team has a 39-11 record and he is 28-4 as an Aztec when he does it.
- In 21 of his 29-career double digit scoring games have come in 49 games as an Aztec, incl. a career-high 34 vs. Washington (11/19).
- Totaled five double figure scoring contests in 53 games at TCU & three in 26 games at Ohio State. Has 21 in his 49 SDSU contests.
- Senior Guard Lamont Butler

2023-24: 7.4 points, 2.2 rebounds, 3.6 assists, 36.0 FG%, 26.7 FG%, 37.5 FT%

Career: 7.1 points, 2.2 rebounds, 2.5 assists, 40.1 FG%, 32.3 3FG%, 67.8 FT%

2023-24 - Preseason All-Mountain West

2023 - NCAA All-Tournament Team, NCAA South Regional All-Tournament Team, Mountain West All-Defensive Team,

Third-team All-Mountain West 2021-22 - Mountain West All-Defensive Team, Paycom Wooden Legacy All-Tournament Team	SDSU AS	A NATIC	ONALLY R	ANKED	) TEAM	(continu	ed)
<ul> <li>Knocked down two game-winning buzzer-beaters in 2022-23: at New Mexico &amp; vs. Florida Atlantic to send the Aztecs to the national</li> </ul>	Date*	AP	Pts.	(0	Rcrd.		ks.
championship game.	2014-15 season						
The only player in Final Four history to hit a game-winning buzzer beater, when his team was trailing.	Oct. 31, 2014	16	560	17	0-0	PS	17
In eight career NCAA tournament games, has 67 points (8.4 ppg), 28 rebounds (3.5 rpg) and 24 assists (3.0 apg) in 24.5 minutes.	Nov. 17, 2014	16	564	16	1-0		18
In his first two seasons, 55 total games, had 12 double figure scoring games, versus 18 in his last 50 games.	Nov. 24, 2014	15	736	15	3-0		19
Recorded career-highs in rebounds (7) and assists (7) vs. UNLV (Feb. 11, 2023).	Dec. 1, 2014	13	784	14	5-1		20
Matched career-high with 7 assists vs. Cal State Fullerton (Nov. 6, 2023).	Dec. 8, 2014	18	390	16	6-2		21
The team is 83-22 in games in which he has played and is 60-16 in his starts.	Dec. 15, 2014	19	424	17	7-2		22
In MW games last year, he averaged 8.6 pts. on 56-of-142 (39.4percent) from the field, 20-of-59 (33.9 percent) from beyond the arc	Feb. 23, 2015	24	117	22	22-6		1
and 23-of-28 (82.1 percent) from the line. Web 22 - victor victor victor to American Manifest (1 /7 /22) have a sharing the victor due incretion of the Manufactor West due was at the							
With 23 points without a turnover at Wyoming (1/7/22), became the sixth Aztec, since the inception of the Mountain West, to score at	2019-20 season						
east 23 points without turning the ball over. Since the start of the Dutcher/Fisher era (1999-00) he is just the second Aztec to have four steals and a 6:1 assist-to-turnover ratio in a	Dec. 9, 2019	25	197	24	10-0		1
ame (also Deandre Moore vs. Wyoming on March 1, 2001). He did it in the season opener vs. Cal State Fullerton (11/7).	Dec. 16, 2019	20	431	20	10-0		2
Dished out six assists without a turnover at Stanford (11/15/22) & at Grand Canyon (12-5-23).	Dec. 23, 2019	15	763	14	12-0		3
When he totals at least four assists and one or fewer turnovers, the team is 11-1 and all those wins have come when he starts.	Dec. 30, 2019	13	780	12	13-0		4
In games in which he has one or fewer turnovers San Diego State has a 44-9 record & in games in which he has started and recorded one	Jan. 6, 2020	7	1,130	7	15-0		5
or fewer turnovers, SDSU is 26-7.	Jan. 13, 2020	7	1,266	6	17-0		6
las 14 games of three or more steals and in those contests San Diego State has an 14-0 record.	Jan. 20, 2020 Jan. 27, 2020	4 4	1,422 1,408	4 4	19-0 21-0		7 8
SDSU has won 19 of its last 20 games in which he has shot at least 50.0 percent and for his career the Aztecs are 35-5 when he makes at	Feb. 3, 2020	4	1,408	4	21-0 23-0		8 9
east half of his field goal attempts.	Feb. 10, 2020	4	1,447	4	23-0 24-0		9 10
Vas the only Aztec true freshman (2020-21) to start back-to-back games since Nathan Mensah on March 15 & 16, 2019 and is just the	Feb. 17, 2020	4	1,422	4	24-0		11
third freshman in the last five seasons to start a game for SDSU (Matt Mitchell & Nathan Mensah).	Feb. 17, 2020 Feb. 24, 2020	5	1,404	5	26-1		12
Scored a then-best 16 points (6-of-6 FG & 3-of-3 3FG) vs. Georgetown in the semifinal of the Paycom Wooden Legacy (the first SDSU	March 2, 2020	5	1,207	5	28-1		13
player in 26 seasons to post a perfect night shooting from the field with at least six field goal attempts and at least three 3-point field	March 9, 2020	6	1,261	6	30-2		14
goal attempts).	March 18, 2020	6	1,279	6	30-2		15
			.,				
r Guard Reese Waters	2020-21 season	- 7 weeks	Highest Rank	c: 16			
3-24: 14.2 points, 4.1 rebounds, 1.5 assists, 44.9 FG%, 47.6 3FG%, 100 FT%	Dec. 7, 2020	24	123		4-0		1
<u>ver:</u> 7.3 points, 2.4 rebounds, 0.8 assists, 43.8 FG%, 38.0 3FG%, 85.8 FT% 2023-24 - SoCal Showcase Most Valuable Player, Preseason Mountain West Newcomer of the Year	Dec. 14, 2020	18	455	20	5-0		2
2022-23 - Pac-12 Sixth Player of the Year	Dec. 28, 2020			23	6-1		1
as scored in double figures in 12 of the last 13 games, including 10-of-11 to start his Aztec career.	Feb. 15, 2021	25	75		15-4		1
ecorded his first collegiate double double with 11 points & 12 rebounds vs. UC Irvine (12/9).	Feb. 22, 2021	22	222	25	17-4		2
ach of Waters' 12 boards vs. UC Irvine came on the defensive glass and he joined Trey Kell (March 1, 2017 vs. Air Force) as the only Aztecs	March 1, 2021	19	406	21	19-4		3
the Dutcher/Fisher era to have a game of at least 12 rebounds without at least one coming on the offensive glass.	March 8, 2021	19	462	19	20-4		4
nks No. 1 in free throw percentage (1.000) in the nation and has attempted more free throws (40) without a miss to start the season	March 15, 2021	16	521	18	23-4	F	5
han any player in the country.							
The only qualifying player (2.5 makes per games played & to have played in 75.0 percent of his team's games) who has yet to miss a free	2022-23 season			ık: 17			
throw attempt. He is 40-of-40 from the charity stripe this year.	Oct. 17, 2022	19	394	20	0-0	PS	1
starter in 10-of-11 games as an Aztec, a career best & his seven starts at the beginning of the season also matched his career-high.	Nov. 14, 2022	17	524	19	2-0		2
Due of four players in the nation in the last two seasons to have shot at least .439 from the field, .359 from the distance, and .809 from the last while playing in at least .439 from the distance.	Nov. 21, 2022	17	601	19	4-0		3
he line while playing in at least 62 games and starting no more than eight times.	Nov. 28, 2022	24	189	24	4-2		4
With 24 points, including 10-of-10 from the line, vs. California, becomes the eighth Aztec to score at least 20 points in a game and be perfect from the line with a minimum of 10 free throw attempts in the Dutcher/Fisher era.	Dec. 5, 2022	22	265	22	6-2		5
perfect from the line with a minimum of 10 free throw altempts in the Dutcher/Fisher era. In his last 18 games (seven as a Trojan), has averaged 13.2 points on 76-of-168 shooting from the floor (45.2 percent), including 30-of-64	Jan. 9, 2023	23	222	25	12-3		1
from the bonus distance (46.9 percent), 4.2 rebounds and 1.2 assists.	Jan. 30, 2023	22	170		17-4		1
Shot 40.0 percent or better in 15-of-29 appearances in 2022-23 and 6-of-11 games as an Aztec.	Feb. 6, 2023	25	96	23	18-5		2
Has knocked down multiple 3-pointers in 19 college games and his team is 16-3 when he does and in those games he is hitting treys at a	Feb. 13, 2023	21	271	20	20-5		3
59.7 percent clip (43-of-72).	Feb. 20, 2023	22	336	20	21-5		4
In the 19 career games (15-4) in which he records at least two assists, he is averaging 11.2 points, 2.6 rebounds and 2.3 assists.	Feb. 27, 2023	18	552	19	23-5		5
In his first 45 career games, averaged 4.0 points, 1.6 rebounds & 0.4 assists vs. the last 38 games in which those numbers have gone up to	March 6, 2023	20	370	20	24-6	r	6
11.1 points, 3.5 rebounds & 1.2 assists, which includes 14.2 points, 4.1 rebounds and 1.5 assists in 11 games as an Aztec.	March 13, 2023 April 4, 2023	18	550	18 2	27-6 32-7	F	7
Among 24 players in the Pac-12 last year who played in at least 29 games with no more than 8 starts, his 9.8 points ranked No. 1 in the	April 4, 2023			2	32-7	ŀ	
eague.	2022 24 concor	2 wooke l	Highest Dank	17			
tis 9.8 points w/ 8 starts & 29 appearances last year, would have led the MW, ahead of Jaedon LeDee, who paced the MW within those	2023-24 season		Hignest Kank 529	15	0.0	DC	1
parameters.	Oct. 16, 2023 Dec. 4, 2023	17 25	529 168		0-0 7-1	PS	1
Is the fourth Aztec transfer in the last seven years to start his first career game at SDSU and record double figure points. (15 vs. Cal State	Dec. 4, 2023	23	100		7-1		I
Fullerton, 11/6).							
nior Guard Darrion Trammell							
23-24: 7.0 points, 2.0 rebs, 2.7 assists, 31.7 FG%, 29.4 3FG%, 74.1 FT%							
<u>eer:</u> 14.2 points, 3.1 rebounds, 4.1 assists, 38.9 FG%, 33.1 3FG%, 81.3 FT%							
2023 - South Region Most Outstanding Player, NCAA South Regional All-Tournament Team, MW Player of the Week							
	1						

2023 - South Region Most Outstanding Player, NCAA South Regional All-Tournament Team, MW Player of the Week (Nov. 14)

2021-22 - 1st-team NABC All District 6, 1st-team All-WAC, WAC All-Defensive Team, WAC All-Tournament Team

- Is one of five active players to have scored at least 1,450 points, dished out at least 415 assists and committed no more than 250 turnovers since the start of the 2020-21 season.
- When he totals at least four assists in a game, his team is 49-14, but as an Aztec he is 20-2 when he does it.
- In four games in the South Regional, averaged 12.8 points, 4.0 rebounds w/ a .413 shooting percentage, including .381 from the bonus distance & hit the game winning FT to send SDSU to the Final Four.
- Can play both point and shooting guard, score from all three levels & in 102 career games, has 70 in which he has scored at least 10 points

#### PERFECT FROM THE STRIPE

Below is the list of players, through the games of Dec. 19 who qualify for the highest free throw percentage in the NCAA, who have yet to suffer a miss so far this season. (2.5 made per game & have competed in 75 percent of their team's games),

Rk.	Player	Free Throws
1.	Reese Waters (San Diego State)	40-of-40

#### 1,000-POINTS OR THERE ABOUT

Below is the list of current Aztecs who have scored 700 or more points in their college careers.

Rk.	Player	Points
1.	Darrion Trammell	1,453
2.	Micah Parrish	1,027
3.	Jaedon LeDee	823
4.	Lamont Butler	744

#### AZTEC SINGLE-SEASON DOUBLE DOUBLES

Below is the list of the most Aztec single-season double doubles since the start of the 1975-76 season.

Rk.	Player	Year	No.
1.	Kawhi Leonard (So.)	2010-11	23
	Michael Cage (Sr.)	1983-84	23
3.	Marcus Slaughter (Jr.)	2005-06	18
	Michael Cage (Jr.)	1982-83	18
5.	Kawhi Leonard (Fr.)	2009-10	17
6.	Randy Holcomb (Sr.)	2001-02	14
7.	Jamaal Franklin (Jr.)	2012-13	13
	Marty Dow (Sr.)	1990-91	13
9.	Jamaal Franklin (So.)	2011-12	12
	Aerick Sanders (Sr.)	2003-04	12
11.	Jalen McDaniels (So.)	2018-19	11
	Gerald Murray (Sr.)	1986-87	11
13.	Marcus Slaughter	2004-05	10
	Roy Kruiswyk (Sr.)	1997-98	10
	Keith Smith (Jr.)	1981-82	10
	Michael Cage (So.)	1981-82	10
	Michael Cage (Fr.)	1980-81	10
	Eddy Gordon (So.)	1979-80	10
		-	
	Jaedon LeDee (Sr.)	2023-24	6

and his team is 48-22 in those contests.

- In six NCAA Tournament games last year, averaged 11.5 points, 3.7 rebounds and 0.8 assist per game.
- Scored 19 points (6.3 avg.) with 8 rebounds (2.7 avg.) in the Mountain West Tournament (3 games).
- Versus Cal State Fullerton (11/7/22) became the first Aztec to shoot at least .857 (6-of-7 FG), with a minimum six made field goals, in an SDSU debut since the start of the 1996-97 season.
  - Seven (7) assists vs. Boise State (2/3/23) was a season high last year & six (6) vs. Long Beach State is his high this season.
- The only player in the MW with at least 110 assists, at least 46 steals, and no more than 59 turnovers last year.
- One of five active players in Division I, since the start of the 2020-21 campaign, who has shot at least 81.0 percent from the line with a
  minimum of 475 attempts.
- Only active player in the nation to score at least 1,450 points, while shooting at least 38.5 percent, getting 185 steals and dishing out at least 415 assists since the start of 2020-21.
- Tallied 44 points (14.7 ppg.) over three games at the Maui Jim Maui Invitational in 2022-23.
- Only active player under 5' 11" in the nation, who since the start of 2020-21 has at least 415 assists, 185 steals and 14 blocked shots.
- One of four players in Division I who totaled at least 539 points, dished out at least 157 assists and had a 1.73:1 assist-to-turnover ratio and if you add his 5-10 height to the mix, he is the only player to accomplish those statistics in 2021-22.
- Ranked as the 5th most productive pick and roll scorer in the nation (6.9 ppg) in 2021-22, according to Synergy Sports.

#### Senior Guard Micah Parrish

2023-24: 10.9 points, 4.6 rebounds, 2.2 assists, 44.0 FG%, 42.2 FG%, 63.6 FT%

Career: 9.4 points, 4.9 rebounds, 1.1 assists, 44.4 FG%, 36.1 3FG%, 74.8 FT%

#### 2023-24 - Continental Tire Main Event All-tournament Team

2021-22 - Horizon League All-Defensive Team

- In the GCU game passed the 1,000-career point milestone (1,027 total).
- Is one of four active players, who began their career in 2020-21, with at least 1,025 points, 535 rebounds and 145 steals in their careers.
- At UCSD (12/1) recorded first double double as an Aztec (15 pts, 10 rebs) & the fifth of his career, but it was the first in a winning effort.
- Averaged 6.3 points and 5.0 rebounds per game in the NCAA Tournament with shooting splits of 29.3 pct. FG (12-of-41), 29.3 pct. 3PFG (7-of-26) and 70.0 pct. FT (7-of-10).
- A wing who can score from all three levels, plays Aztec-level defense and is an accomplished rebounder.
- In 10 true road games last year, averaged 8.2 pts on 44.8 percent shooting, including 50.0 percent from the bonus distance.
- Five 3-pointers vs. Cal State Fullerton (11/6) matches a single game career-high.
- Hit the game-winner against UC Irvine (11/29/22) when he drained a 3-pointer from the corner with 2.4 seconds left, putting the Aztecs up 71-69 to seal a 72-69 victory & a game-winning layup vs. the Anteaters (12/9/23) with 11 seconds to play in a 63-62 victory.
- In 21 games as an Aztec in which he's hit multiple 3-pointers, the team is 18-3 and he is shooting 49.1 percent from the floor (85-of-173) and .510 (52-of-102) from beyond the arc.
- Streak of 57 consecutive starts halted vs. Cal State Fullerton (11/7/22) and failed to grab at least one rebound for just the second time in his collegiate career (70 games).
- In the 28 games in which he has grabbed at least four rebounds, the Aztecs are 25-3.

#### Sophomore Forward Elijah Saunders

2023-24: 7.8 points, 4.6 rebounds, 1.3 assists, 44.8 FG%, 36.7 3FG%, 93.8 FT%

Career: 3.7 points, 2.5 rebounds, 0.8 assists, 41.2 FG%, 31.7 3FG%, 77.3 FT%

- Earned the first start of his college career vs. Cal State Fullerton (11/6) where he set a then career-high w/ 9 points.
- Versus Long Beach State (11/14), pushed career-high in points to 11, also was a perfect 6-of-6 from the line.
- Set his current career-best 16 points vs. Washington (11/19).
- Four blocks vs. Saint Mary's is a career-high and the most since Nathan Mensah swatted five vs. Alabama in the Sweet 16.
- In the first game of 2023-24 scored nearly 65% of his total point output from 2022-23 (9 pts in 2023-24 vs. 14 pts in 2022-23).
- In games in which he has shot at least 50.0 percent from the field, SDSU is 6-0.
  - In the first five games in 2023-24, all starts, bettered his entire stat line from his freshman season (16 games).
- Collected five of his six career blocks in two games (vs. Saint Mary's & Washington), including a career-high 4 vs. Saint Mary's (11/17).
- In nine starts this season, is averaging 8.3 points, 4.9 rebounds while shooting 44.8 percent (26-of-58) vs. 0.9 points, 1.1 rebounds while shooting 27.8 percent (5-of-18) in 16 games last season.
- 13 consecutive appearances, from vs. Connecticut-to-vs. Saint Katherine, is the longest such streak of his career.

#### Senior Forward Jay Pal

2023-24: 4.5 points, 2.3 rebounds, 0.9 assists, 51.5 FG%, 33.3 3FG%, 76.5 FT%

Career: 6.8 points, 4.5 rebounds, 1.2 assists, 52.2 FG%, 28.6 3FG%, 69.0 FT%

- In 2022-23 was the only player in Division 1 who, on a minimum of 250 field goal attempts, shot at least 58.0 percent from the field and at least 32.5 percent from the bonus distance in a minimum of 75 3-point shot attempts.
- Reached double figure scoring for the first time as an Aztec with 15 versus UC Irvine (12/9) and followed that up with 10 against Saint Katherine (12/19).
- In games in which he attempted at least one field goal, he shot 50.0 percent in 20 of the final 22 games of the 2022-23 season.
- The prototypical Aztec wing with strength, speed and the ability to play above and finish at the rim.
- More than doubled his steals (13-to-30) and quadrupled his blocks (12-to-48) from 2021-22 to 2022-23.
- Shot at least 40.0 percent 30-of-31 games in which he attempted at least one field goal last season.
- Scored in double figures in 23 games in 2022-23 and among them recorded seven double doubles.
- In the 21 career games in which he has at least two blocked shots, he is averaging 11.7 points (53.3 FG%) and grabs 7.4 boards.
- In 66 career games in which he has committed one or fewer turnovers, his teams are 44-22, but as an Aztec when he does it he is 8-2.

#### 2023-24 SAN DIEGO STATE ALPHABETICAL ROSTER

#### **Most Recent Division I Season** E<u>xp</u>. No. Name Pos. Wt. PPG RPG APG Hometown (High School/Previous School) Ht. Yr. 2 Cade Alger 6-9 196 \*Sr. SQ 7.4 3.6 0.6 Oakdale, Calif. (Ripon Christian High/Seattle U) F 5 Lamont Butler G 6-2 205 Sr. 3L 8.7 2.7 3.2 Moreno Valley, Calif. (Riverside Poly High) 21 Miles Byrd G 6-7 185 SQ 4.3 0.5 1.5 Stockton, Calif. (Lincoln High) So. 10 **B.J.** Davis G 6-2 165 Fr. HS Modesto, Calif. (Modesto Christian High) ---------Euless, Texas (Veritas Prep (Ca.)) 0 Magoon Gwath F 7-0 190 Fr. HS ---------**Miles Heide** F 6-10 224 North Bend, Wash. (Mount Si High) 40 Fr. HS ---------0.9 0.1 Oakland, Calif. (Salesian College Prep) 11 Demarshay Johnson Jr. F 6-10 205 So. SQ 0.6 RS Chicago, Ill. (Orr Academy) 8 **Cameron Lawin** G 6-3 180 R-Fr. ---------Jaedon LeDee 6-9 240 \*Sr. 7.9 5.3 0.9 Houston, Texas (The Kincaid School/Ohio State/TCU) 13 F 1L Fremont, Calif. (Saint Francis High/College of San Mateo) 32 Desai Lopez 6-3 195 Jr. TR G ---------^12.3 6.9 Omaha, Neb. (Omaha Central High/Jacksonville State/Campbell) F \*Sr. 1.4 4 Jav Pal 6-9 185 TR 3 Micah Parrish G/F 195 Sr. 1L 7.4 3.6 0.6 Detroit, Mich. (River Rouge High/Oakland University) 6-6 42 **Rvan Raad** G 6-5 190 Fr. HS La Crescenta, Calif. (Crescenta Valley High) --------25 **Elijah Saunders** F 6-8 225 So. SQ 0.9 1.1 0.5 Phoenix, Ariz. (Sunnyslope High) G 24 Ryan Schwarz 6-1 175 Jr. HS Orinda, Calif. (Miramonte High) ---------9.8 2.4 2.9 Marin City, Calif. (St. Ignatius High/CCSF/Seattle U) 12 Darrion Trammell G 5-10 175 \*Sr. 11 **Reese Waters** 212 TR **^9.8** 3.2 Long Beach, Calif. (St. Bernard High/Southern California) 14 G 6-6 Sr. 1.1

^ - Stats from the final full season at his previous Division I institution. \* - utilizing the extra year of eligibility offered by the NCAA due to COVID-19. + - Will sit out the 2021-22 season due to NCAA transfer rules

#### 2023-24 SAN DIEGO STATE NUMERICAL ROSTER

#### Most Recent Division | Season

MOSTR	INOST RECENT DIVISION I SEASON										
No.	Name	Pos.	Ht.	Wt.	Yr.	Exp.	PPG	RPG	APG	Hometown (High School/Previous School)	
0	Magoon Gwath	F	7-0	190	Fr.	ĤS				Euless, Texas (Veritas Prep (Ca.))	
2	Cade Alger	F	6-9	196	*Sr.	SQ	0.7	0.2	0.0	Oakdale, Calif. (Ripon Christian High/Seattle U)	
3	Micah Parrish	G/F	6-6	195	Sr.	11	7.4	3.6	0.6	Detroit, Mich. (River Rouge High/Oakland University)	
4	Jay Pal	F	6-9	185	*Sr.	TR	^12.3	6.9	1.4	Omaha, Neb. (Omaha Central High/Jacksonville State/Campbell)	
5	Lamont Butler	G	6-2	205	Sr.	3L	8.7	2.7	3.2	Moreno Valley, Calif. (Riverside Poly High)	
8	Cameron Lawin	G	6-3	180	R-Fr.	RS				Chicago, Ill. (Orr Academy)	
10	B.J. Davis	G	6-2	165	Fr.	HS				Modesto, Calif. (Modesto Christian High)	
11	Demarshay Johnson	ı Jr. F	6-10	205	So.	SQ	0.9	0.6	0.1	Oakland, Calif. (Salesian College Prep)	
12	Darrion Trammel	G	5-10	175	*Sr.	11	9.8	2.4	2.9	Marin City, Calif. (St. Ignatius High/City College of San Francisco/Seattle U)	
13	Jaedon LeDee	F	6-9	240	*Sr.	11	7.9	5.3	0.9	Houston, Texas (The Kincaid School/Ohio State/TCU)	
14	Reese Waters	G	6-6	212	Sr.	TR	^9.8	3.2	1.1	Long Beach, Calif. (St. Bernard High/Southern California)	
21	Miles Byrd	G	6-7	185	So.	SQ	4.3	0.5	1.5	Stockton, Calif. (Lincoln High)	
24	Ryan Schwarz	G	6-1	175	Jr.	HS				Orinda, Calif. (Miramonte High)	
25	Elijah Saunders	F	6-8	225	So.	SQ	0.9	1.1	0.5	Phoenix, Ariz. (Sunnyslope High)	
32	Desai Lopez	G	6-3	195	Jr.	TR				Fremont, Calif. (Saint Francis High/College of San Mateo)	
40	Miles Heide	F	6-10	224	Fr.	HS				North Bend, Wash. (Mount Si High)	
42	Ryan Raad	G	6-5	190	Fr.	HS				La Crescenta, Calif. (Crescenta Valley High)	

^ - Stats from the final full season of competition at previous Division I institution \* - Utilizing extra year of eligibility offered by the NCAA due to COVID-19

#### **Head Coach: Assistant Coaches:**

Assistant to the Head Coach: **Assistant A.D. - Director of Operations: Director of Player Development: Graduate Assistant: Assistant Director of Athletic Medicine:** Assistant Director of Strenath & Conditionina:

#### Brian Dutcher (Minnesota, 1982), Seventh Season (25th Season Overall at SDSU) David Velasquez (San Diego State, 2007), 11th Season (22nd Season Overall at SDSU) Chris Acker (Chaminade, 2004), Fifth Season (Fifth Season Overall at SDSU) JayDee Luster (Wyoming, 2011) Third Season (Third Season Overall at SDSU) Mark Fisher (Michigan, 2001), 11th Season (22nd Season Overall at SDSU) Matt Soria (San Diego State, 2002), 17th Season (24th Season Overall at SDSU) Aguek Arop (San Diego State, 2022), First Season (First Season Overall at SDSU) Ali Tavakol (San Diego State, 2022) Second Season (Second Season Overall at SDSU) Sergio Ibarra (Alfred University, 2006), Eighth Season (Eighth Season Overall at SDSU) Daniel Marshall (Arizona, 2008), First Season (First Season Overall at SDSU)

## PRONUNCIATIONS

#### Cade Alger AL-jer (like Alger Hiss)

Magoon Gwath MAH-goon GA-wath

Cam Lawin

Jaedon LeDee JAY-den LUH-dee

Desai Lopez

DEH-sigh

Micah Parrish MIKE-uh

Ryan Raad

rad

Elijah Saunders ee-LIE-zhah SAWN-ders **Darrion Trammell** DAIRY-on truh-MFI

Rvan Schwarz SH-war-zz

lah-WEEN

Miles Heide

HIGH-dee

## **SDSU BROADCAST ROSTER** San Diego State vs. Stanford | Steve Fisher Court at Vieias Arena | San Diego, Calif. | Dec. 21, 2023


# 2

Forward



**# 0** Maaoon Gwath Forward 7-0, 190, Freshman - HS

Euless, Texas Veritas Prep (Calif.) PPG: - RPG: - APG: FG%: - 3FG: - FT%:





#### #11 Demarshay Johnson Jr. Forward

6-10, 205, Sophomore - SQ Oakland, Calif. Salesian College Prep PPG: **0.8** RPG: **2.6** APG: **0.2** FG%: 50.0 3FG%: - FT%: 0.0



#### #14 Reese Waters

Guard 6-6, 212, Junior - TR Long Beach, Calif. St. Bernard High/Southern California PPG: 14.2 RPG: 4.1 APG: 1.5 FG%: 44.9 3FG%: 47.6 FT%: 100



#### # 40 Miles Heide

Assistant Coach

Forward 6-10. 224. Freshman - HS North Bend, Wash. Mount Si High PPG: 2.5 RPG: 2.6 BPG: 0.3 FG%: 59.1 3FG%: 0.0 FT%: 25.0



Dave Velasquez 11th season (265-87, 136-42 MW) **Defensive emphasis** 22nd season overall at SDSU In 2002-03 was a student manager, then head manager, walk-on, scholarship athlete, director of player development and now AC



#### 6-9, 196, Senior - SQ Ripon, Calif. Ripon Christian High/Seattle U PPG: 0.7 RPG: 0.7 APG: 0.3 FG%: 0.0 3FG%: 0.0 FT%: 100

Cade Alaer

#### #5 Lamont Butler

Guard 6-2, 205, Senior - 3L Moreno Valley, Calif. **Riverside Poly High** 

PPG: 7.4 RPG: 2.2 APG: 3.6 FG%: 36.0 3FG%: 26.7 FT%: 37.5

#### # 12 Darrion Trammell

Guard 5-10, 175, Senior - 1L Marin City, Calif. Saint Ignatius High/Seattle U PPG: 7.0 RPG: 2.0 APG: 2.7

# 21 Miles Byrd Guard 6-7, 185, Sophomore - SQ

FG%: 31.7 3FG%: 29.4 FT%: 74.1

Stockton, Calif. Lincoln Hiah PPG: 2.8 RPG: 2.5 APG: 1.0 FG%: 25.0 3FG%: 11.1 FT%: 80.0

## Head Coach

Brian Dutcher 7th season (160-49, 81-25 MW) Honors USA Today National Coach of the Year 2x NABC Division I District 17 Coach of the Year IISBWA District IX Couch of the Year 2x MW Coach of the Year Naismith Coach of the Year Finalist

Assistant Coach Chris Acker 5th season (117-25, 59-11 MW) Offensive emphasis 9th season as a Division 1 AC In 6 seasons as HC at Citrus College (92-9), and led Citrus to a California state title in 2008









Elijah Saunders Forward 6-8, 225, Sophomore - SQ Phoenix, Ariz. Sunnyslope High PPG: 7.8 RPG: 4.6 APG: 1.3 FG%: 44.8 3FG%: 36.7 FT%: 93.8



## #3

Micah Parrish Guard

6-6, 195, Senior - 1L Detroit, Mich. River Rogue High/Oakland PPG: 10.9 RPG: 4.6 APG: 2.2 FG%: 44.0 3FG%: 42.2 FT%: 63.6

### # 10 **BJ Davis**


Guard 6-2, 165, Freshman - HS Modesto, Calif. Modesto Christian High PPG: 1.2 RPG: 0.3 APG: 0.2 FG%: 10.0 3FG%: 11.1 FT%: 100

## #13

Jaedon LeDee Forward 6-9, 240, Senior - 1L Houston, Texas The Kinkaid School/Ohio State/TCU PPG: 22.2 RPG: 9.9 APG: 1.3 FG%: 56.9 3FG%: 42.1 FT%: 76.3


# 25

Assistant Coach JavDee Luster 3rd season (64-18, 28-7 MW) **Recruiting emphasis** 8th season as a Division I AC





# **BRIAN DUTCHER**



Head Coach Seventh Season • 25th Season Overall at SDSU • Minnesota, 1982

Brian Dutcher enters his seventh season as head coach after leading the Aztecs to six Mountain West title games, their conference-high 11th, 12th, 13th, 14th, 15th and 16th Mountain West titles and four trips to the NCAA tournament, including a run to the 2023 national championship game.

Dutcher, who ascended to head coach following Steve Fisher's retirement announcement on April 11, 2017, was on The Mesa for all of Fisher's 18 seasons. He held the title of associate head coach/head coach in waiting for six years and is the program's 15th head coach.

Over the course of his 24 years at San Diego State, Dutcher has helped the Aztecs reach the postseason 17 times, including 12 trips to the NCAA tournament, win a conference-best 16 Mountain West titles and record 18 seasons of at least 20 victories. He is the only coach in the 102-year history of San Diego State men's basketball to win at least 20 games in each of his first six seasons and his 151 victories are the most of any first-time Division I head coach who began at their current institution since the start of the 2017-18 season.

His .763-win percentage (151-47) entering the 2023-24 season is the best in program history, as is his .550-win percentage (11-9) against top-25 opposition.

In 2017-18, Dutcher's first roster as head coach featured a pair of seniors, Trey Kell and Malik Pope, that had won multiple league titles and had NCAA tournament experience. The Aztecs won six consecutive games to end the regular season and captured the program's 11th crown, the Mountain West tournament title, and returned to the NCAA tournament. Dutcher was the only first-year head coach to guide his team to the 2018 NCAA tourney and one of six to have won at least 20 games. SDSU finished the campaign with a 22-11 record, with the 22 wins representing the most by a first-year Aztec men's basketball head coach and the second-most among first-year coaches that season.

The 2018-19 season saw the Aztecs return to the Mountain West championship game after twice defeating nationally ranked Nevada, including a 65-56 victory over the Wolf Pack in the semifinal of the MW tournament. The team was 21-13, the 13th consecutive season with at least 19 victories.

In 2019-20, his squad ripped off a program-record 26 straight wins to open the season and peaked, for eight weeks, at No. 4 in both the AP and Coaches top-25 polls, before finishing the regular season at No. 6. The Aztecs went 30-2 on the year, including 17-1 in Mountain West play and Dutcher earned USA Today National Coach of the Year, Mountain West Coach of the Year (in both the coaches and media polls), NABC Division I District 17 Coach of the Year and USBWA District IX Coach of the Year. In addition, he was a finalists for the 2020 Werner Ladder Naismith Men's College Coach of the Year Award.

In program history, the team's 30 wins are the fifth most and its two defeats are the fewest. SDSU's 17 wins in MW play are the most in program history. Its one loss in league action is the fewest in the Aztecs' Division I era and equals the fewest since 1926-27, when it moved from junior college to the National Association of Intercollegiate Athletics (NAIA). San Diego State opened the 2019-20 league slate with a 15-game winning streak also which set a Mountain West record.

Led by junior guard and consensus All-American Malachi Flynn, who would be a first-round selection of the NBA Toronto Raptors, the team won the Continental Tires Las Vegas Invitational with a blowout victory over Creighton and a 16-point comeback win against Iowa in the championship game. In addition, the Aztecs handed Utah a 28-point loss in the Basketball Hall of Fame Classic, three days after the Utes beat No. 6 Kentucky.

In the COVID-affected season of 2020-21, the Aztecs were once again the cream of the Mountain West crop posting a 23-5 record, including a 14-3 mark in league play. San Diego State earned the league's regular season and tournament crowns an in the NCAA tournament were a 6-seed. For the second consecutive campaign, Dutcher was named Coach of the Year of both the Mountain West and NABC Division I District 17.

The Aztecs opened 2020-21 with a win over No. 22 UCLA and later won at No. 23 Arizona State. The team reached the MW title game for the fourth straight season earning a measure of revenge in the championship game, defeating Utah State, 68-57, which had had knocked them off in the previous two league title games.

The team was led by seniors Matt Mitchell and Jordan Schakel, who became the 34th and 35th players in program history, respectively, to score 1,000 points in their careers. Mitchell was named an honorable-mention AP All-American honors, Mountain West Player of the Year, first-team All-Mountain West, Mountain West All-Defensive Team, NABC first-team All-District 17, USBWA first-team All-District IX, Basketball Times West Coast All-District Team, Mountain West Tournament Most Valuable Player, Mountain West All-Tournament Team and was the sixth player, and first Aztec, in Mountain West history to earn Player of the Year & Tournament MVP in the same year. Schakel was second-team All-District 17 and a Mountain West All-Tournament Team honoree.

The 2021-22 campaign demonstrated that despite losing its top three scorers from the previous

season, the Aztecs reload while other programs rebuild. For the fifth consecutive year, Dutcher guided the Aztecs to 20-plus wins (23-9), and a bid to the NCAA tournament, the third since taking the helm of the program. If not for the cancellation of the 2020 NCAA tournament, SDSU, which was projected to be a No. 1 or No. 2 seed with a 30-2 record, the 2021-22 season would have marked the program's third straight, and fourth overall, NCAA appearance under Dutcher.

San Diego State authored a 79-49 dismantling of No. 20 Colorado State at Viejas Arena, the worst beating SDSU has ever handed to a ranked opponent, and a 63-58 win over the No. 23 Rams in the semifinal of the Mountain West Championship. Entering 2022-23, Dutcher was 5-0 against top-25 opponents in Viejas Arena and 9-6 overall against ranked teams.

Matt Bradley, a transfer from California, slipped seamlessly into the Aztecs offense, led the team in scoring, 16.9 points per game, and was named the Mountain West Newcomer of the Year, first-team All-Mountain West, second team NABC All-District 17 and earned both ESPN and NCAA March Madness National Player of the Week honors. In addition, sophomore guard Lamont Butler was a Mountain West All-Defensive Team designee and Chad Baker was the league's sixth man of the year.

The years leading to 2022-23 set the stage for men's basketball history. Following its 15th and 16th Mountain West Crowns, San Diego State earned a No. 5-seed in the NCAA Tournament and began the most epic run in program history. In its 10th appearance in the last 13 NCAA Tournaments, the Aztecs ended five multi-game win streaks in snapping the College of Charleston's 10-game win streak in the NCAA First Round and Furman's seven-game win streak in the second round. It then ended No. 1/2 Alabama's five-game win streak in the Sweet 16, Creighton's three-game win streak in the Elite 8 and Florida Atlantic's 11-game win streak in the Final Four.

#### Brian Dutcher Year-By-Year (Division I Only)

		Ove	rall	Confe	rence	
Year	School (Position)	W-L	Pct.	W-L	Pct.	Postseason/Championships
10 Seasons	at Michigan (AC)	233-98	.704	111-67	.624	8 NCAAs, 10 Postseason Appearances
						NCAA Champion (1989), NCAA Runne
						Up (1992, 93)
		Ove	rall	Confe	rence	
Year	School (Position)	W-L	Pct.	W-L	Pct.	Postseason/Championships
1999-00	SDSU (Asst. HC)	5-23	.179	0-14	.000	
2000-01	SDSU (Asst. HC)	14-14	.500	4-10	.286	
2001-02	SDSU (Asst. HC)	21-12	.636	7-7	.500	NCAA 1st round; MW Tournament
2002-03	SDSU (Asst. HC)	16-14	.533	6-8	.429	NIT second round
2003-04	SDSU (Asst. HC)	14-16	.467	5-9	.357	
2004-05	SDSU (Asst. HC)	11-18	.379	4-10	.286	
2005-06	SDSU (Asst. HC)	24-9	.727	13-3	.813	NCAA 1st Round; MW RS, Tournamen
2006-07	SDSU (Asst. HC)	22-11	.667	10-6	.625	NIT 2nd Round
2007-08	SDSU (Asst. HC)	20-13	.606	9-7	.563	NIT 1st Round
2008-09	SDSU (Asst. HC)	26-10	.722	11-5	.688	NIT Semifinals
2009-10	SDSU (Asst. HC)	25-9	.735	11-5	.688	NCAA 1st Round; MW Tournament
2010-11	SDSU (Asst. HC)	34-3	.919	14-2	.875	NCAA Sweet 16; MW RS, Tournament
2011-12	SDSU (HCIW)	26-8	.765	10-4	.714	NCAA 2nd Round; MW RS
2012-13	SDSU (HCIW)	23-11	.676	9-7	.563	NCAA 3rd Round
2013-14	SDSU (HCIW)	31-5	.861	16-2	.889	NCAA Sweet 16; MW RS
2014-15	SDSU (HCIW)	27-9	.750	14-4	.778	NCAA 3rd Round; MW Co-RS
2015-16	SDSU (HCIW)	28-10	.737	16-2	.889	NIT Semifinals; MW RS
2016-17	SDSU (HCIW)	19-14	.576	9-9	.500	
18 Seasons	s as Asst. Coach	386-209	.648	168-114	.596	8 NCAAs, 13 Postseason Appearances
2017-18	SDSU (HC)	22-11	.667	11-7	.611	NCAA 1st Round; MW Tournament
2018-19	SDSU (HC)	21-13	.617	11-7	.611	
2019-20	SDSU (HC)	30-2	.966	17-1	.944	MW Regular Season (postseason cancele
2020-21	SDSU (HC)	23-5	.821	14-3	.824	NCAA 1st Round, MW RS & Tourname
2021-22	SDSU (HC)	23-9	.719	13-4	.765	NCAA 1st Round
2022-23	SDSU (HC)	32-7	.821	15-3	.833	NCAA title game, MW RS & Tourname
2023-24	SDSU (HC)	9-2	.818			<b>.</b> ,
6+ Season	s as SDSU HC	160-49	.766	81-25	.764	4 NCAA, 6 MW Titles
24 Seasons	at SDSU	546-258	.679	249-139	.642	12 NCAAs, 17 Postseason Appearance
		Ove	rall	Confe	rence	
		W-L	Pct.	W-L	Pct.	Postseason
34-Season	Career Totals	779-356	.686	360-206	.636	21 NCAAs, 27 Postseason Appearance

<b>FOILTS</b>	
Season	2 vs. Saint Katherine (12/19/23
Career	6 vs. Wyoming (1/30/21)

٢Ì

#### Rebounds

Season	2 vs. Saint Katherine (12/19/23)
Career	2 vs. Saint Katherine (12/19/23)
	2 vs. Occidental (12/2/22)
	2 at Air Force (1/24/21)

#### Assists

1 vs. Saint Katherine (12/19/23) Season 1 vs. Saint Katherine (12/19/23) Career

#### Field Goals

Season Career 2 vs. Wyoming (1/30/21) 2 at Air Force (1/24/21)

#### **Field Goals Attempted**

5 vs. Saint Katherine (12/19/23) Season 5 vs. Saint Katherine (12/19/23) Career

#### **Three-Point Field Goals**

Season 1 vs. Occidental (12/2/22) Career 1 vs. Cal State Fullerton (11/7/22)

#### **Three-Point FG Attempted**

2 vs. Saint Katherine (12/19/23) Season Career 2 vs. Saint Katherine (12/19/23) 2 vs. Occidental (12/2/22) 2 vs. Long Beach State (11/30/21)

#### Free Throws

2 vs. Saint Katherine (12/19/23) Season 2 vs. Saint Katherine (12/19/23) Career 2 vs. Wyoming (1/30/21)

#### **Free Throws Attempted**

2 vs. Saint Katherine (12/19/23) Season 2 vs. Saint Katherine (12/19/23) Career 2 vs. Wyoming (1/30/21) 2 at Air Force (1/24/21)

#### **Steals** Season

Career 1 vs. Long Beach State (11/30/21) 1 vs. Georgetown (11/25/21)

#### **Blocked Shots**

Season 1 vs. UNLV (1/24/22) Career

MINIDLES	riuyeu
Season	7:50 vs. Saint Katherine (12/19/23)
Career	7:50 vs. Saint Katherine (12/19/23)
1101101	

#### HONORS

2020-21

#### Academic All-Mountain West

#### ALCED CADEED CTATICTICS

Year	G-GS	MinAvg.	FG-FGA	Pct.	3P-3PA	Pct.	FT-FTA	Pct.	OR	DR	Reb	Avg.	PF-D	AT	TO	BS	ST	Pts	Avg.
20-21	8-0	17-2.1	5-6	.833	0-0	.000	3-5	.600	2	0	2	0.3	1-0	0	1	0	0	13	1.6
21-22	7-0	15-2.1	2-8	.250	0-3	.000	0-0	.000	0	2	2	0.3	1-0	0	1	1	2	4	0.6
22-23	9-0	18-2.0	2-5	.400	2-5	.400	0-0	.000	0	2	2	0.2	2-0	0	0	0	0	6	0.7
<u>23-24</u>	3-0	11-3.7	0-5	.000	0-2	.000	2-2	1.000	1	1	2	0.7	1-0	1	1	0	0	2	0.7
TOTAL	27-0	57-2.1	9-24	.375	2-10	.200	5-7	.714	3	5	8	0.3	5-0	1	3	1	2	25	0.9



SDSU Record: 25-2 (.926) MW Record: 12-0 (1.000)

FORWARD  $\bullet$  6-9  $\bullet$  196  $\bullet$  SENIOR - SQ

OAKDALE, CALIF. (RIPON CHRISTIAN HIGH/SEATTLE U)

## **Quick Hits**

- Earned a scholarship prior to 2023-24 after three years (24 appearances in the last three seasons) as a non-scholarship player.
- Utilizing the NCAA's offer of an additional year of eligibility due to the COVID-19 pandemic.
- His .833 field goal percentage (5-of-6), without minimums applied, was the highest on the squad in 2020-21.

#### As a Senior (2023-24 Season)

- Made his season debut vs. Saint Mary's (11/17).
- Logged a season-high two minutes against Point Loma Nazarene (11/27).
- Scored his first points of the season and recorded his first career assist vs. Saint Katherine (12/19).

#### As a Junior (2022-23 Season)

- Appeared in a career-high nine contests. •
- Knocked down his first career 3-pointer vs. Cal State Fullerton (11/7).
- Scored his second career 3-pointer vs. Occidental, and hauled in 2 rebounds vs. Occidental (12/2).
- Was on the floor for a career-high 5:08 vs. Occidental.
- Attempted one shot vs. UConn (4/3) in the NCAA national championship game. •

#### As a Sophomore (2021-22 Season)

- Appeared in seven games and played a total of 15 minutes, all of the bench.
- Sank 2-of-8 field goal attempts.
- Set single-season bests with a block vs. UNLV (1/24) and two steals, one each vs. Georgetown (11/25) and Long Beach State (11/30).
- Attempted the first three 3-pointers of his career, including a single-game high two vs. Long Beach State

#### As a Redshirt Freshman (2020-21 Season)

#### Made his collegiate debut vs. UC Irvine (11/27).

- Saw a season-high 3:44 of action vs. St. Katherine (12/2).
- Recorded his first collegiate points at Air Force (1/22).
- Scored four points and grabbed the first two rebounds of his career at Air Force (1/24).
- Went 2-of-2 from the floor & the line against Wyoming (1/30) to set a career-high w/ 6 pts.
- Scored in back-to-back games (at Air Force 1/22 & 1/24) for the first time in his college career.
- Five consecutive appearances (Jan. 22 at Air Force-to-Feb. 8 vs. San Jose State) are a career-high. •

#### As a Freshman at Seattle U (2019-20 Season) Utilized his redshirt season.

#### High School

- A graduate of Ripon (Calif.) Christian High School.
- <u>Con</u> Witl As a senior averaged 18.0 points, 13.2 rebounds and 3.0 assists (according to MaxPreps.com) and finished his career with more than 1,000 points.
- Led his team to a 20-11 record, 10-2 in Trans Valley League (TVL) play, and a berth in the CIF state One . tournament in 2018-19 and a two-time first-team All-TVL selection.
- In his senior year (2018-19) was named a first-team Front Row Preps All-Region and CalHiSports. com All-State performer as well as D5 Scholar Athlete of the Year.
- As a junior, led team to the CIF Sac-Joaquin Division 6 Section championship, was named Modesto Bee All-District Team and earned the CIF Sac-Joaquin Sportsmanship Award. Named team MVP as a sophomore and senior.

Col

# 2 • CADE ALGER (AL-ier)

#### 2023-24 GAME-BY-GAME STATISTICS

CAL STATE FULLERTON         INJ           at Brigham Young         INJ           DNOB BEACH STATE         DNP           vs. Saint Mary's         1         0-0         0-0         0-0         0         1         0         0           vs. Saint Mary's         1         0-0         0-0         0-0         0         1         0         0         0         1         0         0         Vs. Vashington         DNP         vs. California         DNP         vs. California         DNP         vol         0 <td< th=""><th></th><th>023-</th><th>24 0</th><th>AINI</th><th>-D I-</th><th>UAN</th><th>IE SIA</th><th>ונוו</th><th>IC3</th><th></th><th></th><th></th><th></th></td<>		023-	24 0	AINI	-D I-	UAN	IE SIA	ונוו	IC3				
at Brigham Young INJ LONG BEACH STATE DNP vs. Saint Mary's 1 0-0 0-0 0-0 0-0 0 0 0 1 0 0 vs. Mashington DNP POINT LOMA NAZARENE 2 0-0 0-0 0-0 0-0 1 0 0 0 0 0 at UC San Diego DNP of Grand Caryon DNP UC IRVINE INJ SAINT KATHERINE 8 0-5 0-2 2-2 1-1-2 0 2 1 0 0 0 SAINT KATHERINE 8 0-5 0-2 2-2 1-1-2 0 2 1 0 0 0 STANFORD at Gonzaga RESNO STATE UNIV UNIV at Gonzaga at Gonzaga at Gonzaga at Gonzaga at Gonzaga at Gonzaga at Gonzaga tab Sais State at Abase State at Abase State UTAH STATE at Air Force at Air Force at Air Force at Air State UTAH State at Air Force at Air State UTAH State at Air State UTAH State at Invada COLORADO STATE New MEXICO at Una State UTAH State at Invoda COLORADO STATE At Norce at Una State UTAH State at Invoda COLORADO STATE AT NOSE STATE at INVOK AT NOSE STATE at INVOK AT NOSE STATE at UNUV	Opponent	GS	MP	FG	3FG	FT	O-D-R	PF	TP	A	TO	s	B
LONG BEACH STATE DNP vs. Saint Mary's 1 0-0 0-0 0-0 0-0 0 0 0 0 1 0 0 0 0 0 0	CAL STATE FULLERTON		INJ										
ss. Saint Mary's     1     0-0     0-0     0-0     0     0     1     0     0       vs. Washington     DNP	at Brigham Young		INJ										
vs. Vashington DNP vs. California DNP vs. California DNP vs. California DNP at Grand NaZARENE 2 0-0 0-0 0-0 1 0 0 0 0 0 at UC San Diego DNP at Grand Canyon DNP UCIRVINE INJ SAINT KATHERINE 8 0-5 0-2 2-2 1-1-2 0 2 1 0 0 0 STANFORD 3 0-5 0-2 0-2 1-2 0 2 1 0 0 0 STANFORD 3 0-5 0-2 0-2 1-2 0 2 1 0 0 0 STANFORD 3 0-5 0-2 0-2 1-2 0 2 1 0 0 0 STANFORD 3 0-5 0-2 0-2 1-2 0 2 1 0 0 0 STANFORD 3 0-5 0-2 0-2 0-2 0-2 0-2 0-2 0 STANFORD 3 0-5 0-2 0-2 0-2 0-2 0-2 0 STANFORD 3 0-5 0-2 0-2 0-2 0-2 0-2 0 STANFORD 3 0-5 0-2 0-2 0-2 0-2 0-2 0 STANFORD 3 0-2 0-2 0-2 0-2 0-2 0-2 0 STANFORD 3 0-2 0-2 0-2 0-2 0-2 0-2 0 STANFORD 3 0-2 0-2 0-2 0-2 0-2 0-2 0 STANFORD 3 0-2 0-2 0-2 0-2 0-2 0-2 0 STANFORD 3 0-2 0-2 0-2 0-2 0-2 0-2 0 STANFORD 3 0-2 0-2 0-2 0-2 0-2 0-2 0 STANFORD 3 0-2 0-2 0-2 0-2 0-2 0-2 0-2 0 STANFORD 3 0-2 0-2 0-2 0-2 0-2 0-2 0 STANFORD 3 0-2 0-2 0-2 0-2 0-2 0-2 0 STANFORD 3 0-2 0-2 0-2 0-2 0-2 0-2 0 STANFORD 3 0-2 0-2 0-2 0-2 0-2 0-2 0-2 0 STANFORD 3 0-2 0-2 0-2 0-2 0-2 0-2 0 STANFORD 3 0-2 0-2 0-2 0-2 0-2 0-2 0 STANFORD 3 0-2 0-2 0-2 0-2 0-2 0 STANFORD 3 0-2 0-2 0-2 0-2 0-2 0 STANFORD 3 0-2 0-2	LONG BEACH STATE		DNP										
vs. California         DNP           POINT LOMA NAZARENE         2         0-0         0-0         0-0         1         0	vs. Saint Mary's		1	0-0	0-0	0-0	0-0-0	0	0	0	1	0	0
OINT LOMA NAZARENE         2         0-0         0-0         0-0         1         0 <td>vs. Washington</td> <td></td> <td>DNP</td> <td></td>	vs. Washington		DNP										
at UC San Diego DNP at Grand Canyon DNP UC IRVINE INJ SAINT KATHERINE 8 0-5 0-2 2-2 1-1-2 0 2 1 0 0 0 STANFORD 3 at Gonzaga at Gonzaga at Gonzaga at Gonzaga at Gonzaga at Res Mexico NEVADA at San Jose State at New Mexico NEVADA at Gonzá State UTAH STATE at Air Force at Nevada COLORADO STATE NEW MEXICO at Ubh State at Forse State at Isos State at Air Force at Nevada COLORADO STATE NEW MEXICO at Isots State at Isos At Isos State at Isos At Is													
at Grand Canyon DNP UC IRVINE INJ SAINT KATHERINE 8 0-5 0-2 2-2 1-1-2 0 2 1 0 0 0 SAINT KATHERINE 8 0-5 0-2 2-2 1-1-2 0 2 1 0 0 0 TESINO STATE UC IRVINE TESINO STATE UTAN STATE TESINO STATE UTAN STATE TESINO T			~	0-0	0-0	0-0	0-0-0	1	0	0	0	0	0
UC IRVINE         INJ           SAINT KATHERINE         8         0-5         0-2         2-2         1-1-2         0         0         0           STANFORD         at         Ganzaga	<u>at UC San Diego</u>		DNP										
SAINT KATHERINE         8         0-5         0-2         2-2         1-1-2         0         1         0 <th0< th=""> <th0< th=""></th0<></th0<>													
STANFORD at Gonzaga FRESNO STATE UNIV at San Jose State at New Mexico NEVADA at an desise State WYOMING at Golorado State UTAH STATE at Air Force at Nevada COLORADO STATE NEW MEXICO at Utah State at Tresno State at Object State at UNUV													
at Gonzaga rRESNO STATE UNLY at Son Jose State at New Mexico NEVADA at Object State at Object State UTAH State at Colorado State UTAH STATE at Air Force at Nevada COLORADO STATE NEW MEXICO at Utah State at Issue State at Nevada COLORADO STATE NEW MEXICO at Utah State at Issue State at UNLY			8	0-5	0-2	2-2	1-1-2	0	2	1	0	0	0
FRESNO STATE           UNLY           at Son Jose State           at New Mexico           NEVADA           at Boise State           vironimic           at Colorado State           ut Air Force           at Air Force           at Nev MaxicO           NEVADA           at Neroado State           UTAH STATE           ot Air Force           at Neroado           COLORADO STATE           NEW MEXICO           at Using State           at Forson State           at Forson State           at Jose State           at Jose State													
UNLY at San Jose State at New Mexico NEVADA at Boise State at Colorado State UTAN ISATE at Air Force at Air Force at Nevada COLORADO STATE NEW MEXICO at Utha State at Jires Attate at Jires State at Jir													
at San Jose State at New Mexico NEVADA at abise State WYOMING at Colorado State UTAH STATE at Air Force at Nevada COLORADO STATE NEW MEXICO at Utah State at Freson State SAN JOSE STATE at UNUY													
at New Mexico NEVADA at Boise State WYOMING at Colorado State UTAH STATE at Air Force at Nevada COLORADO STATE NEW MEXICO at Utah State at Issue State at UNUY													
NEVADA at Boise State at Gorado State uTAH STATE at Air Force at Air Force at Nevada COLORADO STATE NEW MEXICO at Utuh State at Ireson State SAN JOSE STATE UNUY													
at Boise State WYOMING at Colorado State UTAH STATE at Air Force at Nervada COLORADO STATE NEW MEXICO at Utah State at Iterson State SAN JOSE STATE OUTUPE STATE													
WYOMING           at Colorado State           UTAH STATE           at Air Force           at Nevada           COLORADO STATE           NEW MEXICO           at Utah State           at State           at Uso State           State           State           at Utah State           at Joss State           SAN JOSS STATE           at UNUV													
at Colorado State UTAH STATE t AF Force at Air Force at Air Force at Nevada COLORADO STATE COLORADO STATE at Uhah State at Uhah State at Irsans State SAN JOSE STATE at UNIV													
UTAH STATE at Air Force at Nervada COLORADD STATE NEW MEXICO at Utah State at Fresno State SAN JOSE STATE at UNUY													
at Air Force at Nevada COLORADO STATE NEW MEXICO at Utah State at Fresno State SAN JOSE STATE of UNIV													
at Nevada COLORADO STATE NEW MEXICO at Utah State at Franso State SAN JOSE STATE at UNUY													
COLORADO STATE NEW MEXICO at Utoh State at Fresho State SAN JOSE STATE at UNIV													
NEW MEXICO at Utah State at Fresho State SAN JOSE STATE at UNUV													
at Utah State at Fresso State SAN JOSE STATE at UNUY													
at Fresno State SAN JOSE STATE at UNIV													
SAN JOSE STATE at UNLV													
at UNLV													
BUISE STATE													
	BOIDE STATE												_

2023-	24 Season		Career	
Category	Games	SDSU W/L	Games	SDSU W/L
Double-Figure Scoring	0	0-0	0	0-0
15-Point Games	0	0-0	0	0-0
Led SDSU in Scoring	0	0-0	0	0-0
Led SDSU in Rebounding	0	0-0	0	0-0
Led SDSU in Assists	0	0-0	0	0-0
Multiple Three-Pointers	0	0-0	0	0-0
One Turnover or Less	3	3-0	27	25-2

onsecutive Games	Current	Long
onsecutive Games Played	1	5
ithout Fouling Out	27	27*
coring A Point	1	3
t Least One Three-Pointer	-	2
ne Turnover or Less	27	27*
- Denotes an active streak		

D			P	-
г	U	ш	ш	э
-	-	-	-	-

```
Season
           17 vs. Cal State Fullerton (11/6/23)
           20 at Wright State (3/3/22)*
Career
           20 vs. Cleveland State (2/26/22)*
           20 at Northern Kentucky (2/4/22)*
```

#### Dol

Venoou	lus
Season	10 at UC San Diego (12/1/23)
Career	12 at West Virginia (11/9/21)*
	12 at Milwaukee (2/20/21)*
	12 vs. Cleveland State (2/5/21)*

#### 

4221212	
Season	4 vs. Point Loma Nazarene (11/27/23)
	4 vs. Saint Mary's (11/17/23)
Career	4 vs. Point Loma Nazarene (11/27/23)
	4 vs. Saint Mary's (11/17/23)
	4 at Robert Morris (2/11/22)*
	4 vs. Michigan Dearborn (1/24/22)*
	4 vs. Ohio Christian (1/7/22)*
	4 vs. Cleveland State (3/9/21)*

4 vs. Northern Kentucky (3/8/21)\*

#### Field Gog

Ticia O	Juli
Season	6 at UC San Diego (12/1/23)
	6 vs. Cal State Fullerton (11/6/23)
Career	8 vs. Kennesaw State (12/12/22)

#### Field Goals Attempted

Season	12 at UC San Diego (12/1/23)
Career	14 vs. Purdue Fort Wayne (2/24/22)*
	14 at Northern Kentucky (2/4/22)*

#### **Three-Point Field Goals**

Season	5 vs. Cal State Fullerton (11/6/23)
Career	5 vs. Cal State Fullerton (11/6/23)
	5 vs. Wright State (2/18/22)*

#### **Three-Point FG Attempted**

7 at Grand Canyon (12/5/23) Season 10 vs. IUPUI (3/1/22)\* Career

#### Free Throws

Season	6 vs. Saint Mary's (11/17/23)
Career	11 at Robert Morris (2/13/21)*

#### Free Throws Attempted

Season Career	7 vs. Saint Mary's (11/17/23) 15 at Robert Morris (2/13/21)*
Steals	
Season	4 at Grand Canyon (12/5/23)
	4 vs. Cal State Fullerton (11/6/23)

#### 4 - 9x; last: at GCU (12/5/23) Career

#### **Blocked Shots**

2 vs. Long Beach State (11/14/23) Season Career 2 - 8x; last vs. LBSU (11/14/23)

#### Minutes Played

37:11 vs. Washington (11/19/23) Season Career 48 at Milwaukee (2/20/21)\* - at Oakland

#### HONORS

### 2023-24

#### Continental Tire Main Event All-Tournament Team

#### 2021-22

Horizon League All-Defensive Team

#### 2020-21

Horizon League All-Freshman Team Three-Time Horizon League Freshman of the Week

# MICAH PARRISH (MIKE-uh)

#### $GUARD/FORWARD \bullet 6-6 \bullet 195 \bullet SENIOR - 1L$ ROCHESTER, MICH. (RIVER ROUGE HIGH/OAKLAND UNIVERSITY)

SDSU Record: 41-9 (.820) MW Record: 15-3 (.833)

#### **Quick Hits** First name pronounced MIKE-uh.

/23)

/23)

 A wing who can score from three levels, plays Aztec-level def. and is an accomplished rebounder. • Has two years of eligibility available.

3

#### As a Senior (2023-24 Season)

- Made five-of-six three point attempts against Cal State Fullerton (11/6) to match a career high.
- Equaled season best w/ six rebs. at Brigham Young (11/10). .
- Scored in double figures & matched a career high w/ 2 blocks against Long Beach State (11/14).
- Against Saint Mary's (11/17) recorded four assists for the first time as an Aztec. .
- Versus Washington (11/19) reached double figure scoring for the fourth time in five games. •
- Put together his first double-double as an Aztec at UC San Diego (12/1).
- Scored in double figures for the sixth time this season at Grand Canyon (12/5).
- Made the game winning shot with 11 seconds left to beat UC Irvine (12/9). .

#### As a Junior (2022-23 Season)

- Scored nine points at Stanford (11/15), where he knocked down multiple threes for the first time as an Aztec, and for the 19th time in his collegiate career.
- Hit the game-winner against UC Irvine (11/29) when he drained a 3-pointer from the corner with 2 seconds left, putting the Aztecs up 71-69 to seal the win.
- Set season-best in points (19), field goals (8) and matched a season-high with 13 field goal attempts (13) vs. Kennesaw State (12/12).
- Is the second Aztec (also: Winston Shepard) since at least 1999-00 to ao scoreless from the floor. but be successful on at least 7 free throws without a miss (at Air Force, 1/21).
- Scored 16 points (6-for-11 FG, 2-for-5 3PFG) with 6 rebounds off the bench vs. Furman in the NCAA • Second Round, including 14 in the first half.

#### As a Sophomore at Oakland (2021-22 Season)

Horizon League Rankings: No. 6 in steals per game, No. 7 in free-throw percentage, No. 8 in steals, No. 8 in minutes per game, No. 9 in free throws, No. 15 in minutes

#### NCAA Rankings: No. 105 in steals per game, No. 115 in steals, No. 122 in minutes per game, No. 154 in free-throw percentage, No. 285 in free throws, No. 314 in minutes

- Reached double figure scoring in 19 games, including three times reaching a career high 20 points at Northern Kentucky (2/4), Cleveland State (2/26) and at Wright State (3/3).
- Recorded two double doubles 10 points and 12 rebounds at West Virginia (11/9) and 15 points and 11 rebounds at Bowling Green (12/7).
- Shot at least 40.0 percent in 17 contests and 50.0 percent or better in 12 games.
- His 179 rebounds were the second most on the squad
- Grabbed at least five boards in 20 games and the Golden Grizzlies were 14-6 in those contests. •
- Among 13 games with multiple assists, Oakland was 11-2 in those contests.
- Would have been the fourth player in the MW in 2021-22 to have scored 363 points, dished out 43 assists, and totaled 51 steals. Add in his 179 rebounds and he is one of two and the only one who will compete in the Mountain West in 2022-23.

#### As a Freshman at Oakland (2020-21 Season)

Horizon League Rankings: No. 1 in steals, No. 3 in steals per game, No. 9 in minutes, No. 10 in offensive rebounds, No. 11 in rebounds, No. 14 in double doubles NCAA Rankings: No. 34 in steals, No. 82 in steals per game, No. 137 in offensive rebounds, No. 186 in rebounds, No. 212 in minutes, No. 333 in double doubles Made his college debut at Xavier (11/25) grabbing eight rebounds, dishing out an assist and having three steals with two points.

Shot over 40.0 percent in 21 games, over 50.0 percent in 19, over 60.0 percent in 15 and 70.0 percent or higher in nine.

#### Trending

- In 20 games as an Aztec in which he's hit multiple 3-pointers, the team is 18-3 and he is shooting 49.1 percent from the floor (85-of-173) and .510 (52-of-102) from beyond the arc. •
- In the 27 games in which he has grabbed at least four rebounds, the Aztecs are 25-3.
- In MW games last season, he averaged 7.4 points, 3.6 rebounds and 0.8 assists & 48.8 percent of his buckets are from the bonus distance (21-of-43). •
- At UCSD (12/1) recorded first double double as an Aztec (15 pts, 10 rebs) & the fifth of his career, but it was the first in a winning effort.
- Is one of five active players with at least 1,000 points, 500 rebounds and 140 steals in their careers.

#### DICH CADEED CTATICTICS

<u>PAKI</u>	<u>KISH (</u>	<u>AKEEK SIA</u>	AIISTICS														* - a	t Oakland	
Year	G-GS	MinAvg.	FG-FGA	Pct.	3P-3PA	Pct.	FT-FTA	Pct.	OR	DR	Reb	Avg.	PF-D	AT	TO	BS	ST	Pts	Avg.
20-21*	29-27	842-29.0	93-169	.550	15-43	.349	53-75	.707	69	98	167	5.8	79-3	33	32	15	50	254	8.8
21-22*	30-30	1030-34.3	114-259	.440	47-133	.353	88-110	.800	50	129	179	6.0	74-3	43	56	7	51	363	12.1
22-23	39-1	838-21.5	93-246	.378	49-139	.353	55-72	.764	33	108	141	3.6	81-1	25	40	12	27	290	7.4
<u>23-24</u>	11-11	330-30.0	40-91	.440	19-45	.422	21-33	.636	8	43	51	4.6	31-1	24	14	3	20	120	10.9
TOTAL	109-69	3,033-27.8	340-765	.444	130-360	.361	217-290	.748	160	378	538	4.9	265-8	125	142	37	148	1,027	9.4

#### 2023-24 GAME-BY-GAME STATISTICS

-												
Opponent	GS	MP	FG	3FG	FT	O-D-R	PF	TP	Α	TO	S	B
CAL STATE FULLERTON	*	21	6-8	5-6	0-2	0-6-6	4	17	3	1	4	0
<u>at Brigham Young</u>	*	27	2-4	1-3	0-1	0-6-6	5	5	1	4	1	0
LONG BEACH STATE	*	36	5-10	1-4	2-4	0-5-5	1	13	2	0	2	2
<u>vs. Saint Mary's</u>	*	31	2-7	1-3	6-7	0-5-5	1	11	4	1	1	1
vs. Washington	*	37	4-7	2-4	5-5	0-1-1	3	15	3	2	2	0
vs. California	*	34	3-9	1-1	1-3	0-3-3	3	8	1	0	2	0
POINT LOMA NAZARENE	*	25	2-6	1-3	0-0	1-4-5	3	5	4	1	0	0
at UC San Diego	*	36	6-12	2-5	1-1	5-5-10	2	15	1	2	2	0
at Grand Canyon	*	31	3-10	3-7	1-4	1-2-3	4	10	1	0	4	0
UC IRVINE	*	34	4-9	2-5	4-5	1-4-5	3	14	3	1	1	0
SAINT KATHERINE	*	18	3-9	0-4	1-1	0-2-2	2	7	1	2	1	0
STANFORD												
at Gonzaga												
FRESNO STATE												
UNLV												
at San Jose State												
at New Mexico												
NEVADA												_
at Boise State												
WYOMING												
at Colorado State												
UTAH STATE												
at Air Force												_
<u>at Nevada</u>												
COLORADO STATE												
NEW MEXICO												
at Utah State												
at Fresno State												
SAN JOSE STATE												
at UNLV												
BOISE STATE												_

	-24 Season		Career	
Category	Games	SDSU W/L	Games	SDSU/OAK W/L
Double-Figure Scoring	7	6-1	49	30-19
15-Point Games	3	3-0	23	14-9
5 10-Rebound Games	1	1-0	6	1-5
Double Doubles	1	1-0	5	1-4
4				
Led TEAM in Scoring	1	1-0	7	6-1
Led TEAM in Rebounding	1	1-0	15	5-10
Led TEAM in Assists	2	2-0	6	5-1
Multiple Three-Pointers	5	4-1	39	27-12
One Turnover or Less	7	6-1	68	44-24

Consecutive Games	Current	Long
Consecutive Games Played	69	69*
Scoring A Point	11	58
One Turnover or Less	-	19
* - Denotes an active streak		

Une lurnover or Less	/	6-1
Consecutive Games	Current	Long
Consecutive Games Played	69	69*
Scoring A Point	11	58

beason	15 vs. UC Irvine (12/9/23)
Career	26 vs. UNC Asheville (3/5/23)*

#### Rebounds

4 vs. UC Irvine (12/9/23) Season 12 at Radford (2/25/23)\* Career

#### Assists

3 vs. Long Beach State (11/14/23) Season 5 vs. Tennessee State (1/14/21)+ Career

#### **Field Goals**

4 vs. UC Irvine (12/9/23) Season 11 vs. UNC Asheville (3/5/23)\* Career

#### **Field Goals Attempted**

6 vs. UC Irvine (12/9/23) Season 18 vs. UNC Asheville (3/5/23)\* Career

#### **Three-Point Field Goals**

2 vs. UC Irvine (12/9/23) Season 3 vs. Charleston Southern (2/15/23)\* Career 3 at Longwood (2/4/23)\*

#### **Three-Point FG Attempted**

3 vs. UC Irvine (12/9/23) Season 7 vs. UNC Asheville (3/5/23)\* Career 7 at Longwood (2/4/23)\* 7 vs. UNC Asheville (1/28/23)\*

#### **Free Throws**

Season	5 vs. UC Irvine (12/9/23)
Career	8 vs. Presbyterian (3/1/23)*

#### Free Throws Attempted

Season	7 vs. UC Irvine (12/9/23)
Career	10 vs. Presbyterian (3/1/23)*

#### **Steals**

Season	1 at Brigham Young (11/10/23)
Career	4 vs. Jacksonville (11/23/22)*

#### **Blocked Shot**:

Season	2 vs. Saint Katherine (12/19/23)
	2 vs. Cal State Fullerton (11/6/23)
Career	4 vs. Jacksonville (11/23/22)*
	4 vs. St. Augustine's College (11/7/22)*

#### **Minutes Played**

23:42 vs. UC Irvine (12/9/23) Season 40 at Charleston Southern (1/21/23)\* Career

\* - at Campbell + - at Jacksonville State

#### As a Sophomore at Jacksonville State (2020-21 Season) NCAA Rankings: No. 318 in blocks

- Appeared in 27 games, earning starting assignments in 21.
- Averaged 5.2 points, 4.4 rebounds and 1.7 assists in 24.3 minutes per game.
- Shot 52-of-126 (41.3 percent) from the floor, including 16-of-62 (25.8 percent) from three-point range, and 20-of-31 (64.5 percent) from the line.
- Played at least 20 minutes in 23-of-27 appearances, including a season-high 36 at Morehead State (1/9).

#### As a Freshman at Clarendon (Texas) College (2019-20 Season)

- Appeared in 16 games, including nine starts, averaging 10.3 points and 5.6 rebounds.
- Shot 59.0 percent from the field, including 55.3 percent from distance.
- Helped lead the program to a 29-3 record and a top-10 National Junior College Athletic Association (NJCAA) ranking.

#### Tre<u>nding</u>

- In the last 29 games in which he has attempted at least one field goal, he's shot 50.0 percent from the floor in 22 contests.
  - In the 20 career games in which he has at least two blocked shots, he is averaging 11.7 points (53.2 FG%) and grabs 7.4 boards.
- In 66 career games in which he has committed one or fewer turnovers, his teams are 44-22, but as an Aztec when he does it he is 8-2.

#### CADEED CTATICTICS

PAL (	AKEE	<u>k Siaiisii</u>	S												+ - at Jac	ksonville St	ate *- at	Campbell	
Year	G-GS	MinAvg.	FG-FGA	Pct.	3P-3PA	Pct.	FT-FTA	Pct.	OR	DR	Reb	Avg.	PF-D	AT	TO	BS	ST	Pts	Avg.
20-21+	27-21	655-24.3	52-126	.413	16-62	.258	20-31	.645	34	86	120	4.4	56-2	46	39	18	17	140	5.2
21-22+	28-1	320-11.4	29-57	.509	4-21	.190	18-32	.563	20	51	71	2.5	15-0	18	13	12	13	80	2.9
22-23*	32-32	994-31.1	149-257	.580	26-79	.329	69-94	.734	65	156	221	6.9	88-7	45	57	48	30	393	12.3
<u>23-24</u>	11-0	135-12.3	17-33	.515	2-6	.333	13-17	.765	9	16	25	2.3	17-0	10	7	6	1	49	4.5
TOTAL	98-54	2,104-21.5	247-473	.522	48-168	.286	120-174	.690	128	309	437	4.5	176-9	119	115	84	61	662	6.8



SDSU Record: 9-2 (.818) MW Record: 0-0

JAY PAL

#### **Quick Hits**

- The prototypical Aztec wing with strength, speed and the ability to play above and finish at the rim.
- In 2022-23 was the only player in Division I who on a minimum of 250 field goal attempts shot at least 58.0 percent from the field and at least 32.5 percent from the bonus distance in a minimum of 75 3-point shot attempts.
- Utilizing the NCAA's offer of an additional year of eligibility due to the COVID-19 pandemic.

#### As a Senior (2023-24 Season)

- Recorded a game-high two blocks in his first game as an Aztec vs. Cal State Fullerton (11/6).
- Set a season high with three assists while matching a season high with two rebounds against Long Beach State (11/14).
- Scored a season-high five points vs. Washington (11/19).
- Recorded his most rebounds as an Aztec (3) against California (11/25).
  - Scored his most points as an Aztec (6) vs. Point Loma Nazarene (11/27).
- Set a season-high and led the team with 15 points against UC Irvine (12/9).
- Blocked multiple shots and scored in double figures each for the second time as an Aztec vs. Saint Katherine (12/19).

#### As a Senior at Campbell (2022-23 Season)

#### Big South Rankings: No. 3 in blocks, No. 3 in defensive rebounding, No. 5 in rebounding, No. 8 in offensive rebounding, No. 16 in scoring

#### NCAA Rankings: No. 59 in blocks per game, No. 63 in blocks, No. 107 in double doubles, No. 175 in rebounds per game, No. 178 in defensive rebounds per game, No. 186 in rebounds, No. 279 in offensive rebounds per game

- A starter in all 32 games in which he appeared.
- Averaged 12.3 points and 6.9 rebounds in 31.1 minutes per game.
- Shot 58.0 percent (149-of-257) from the floor, including 32.9 percent (26-of-79) from the bonus distance, and 73.4 percent (69-of-94) from the line.
- More than doubled his steals (13-to-30) and auadrupled his blocks (12-to-48) from 2021-22 to 2022-23.
- Shot at least 40.0 percent 30-of-31 games in which he attempted at least one field g
- Scored in double figures in 23 games and among them recorded seven double doubl

#### As a Junior at Jacksonville State (2021-22 Season)

- Appeared in 28 games including one start for the ASUN regular-season champs.
- Averaged 2.9 points and 2.5 rebounds in 11.4 minutes per game.
- Shot 29-of-57 (50.9 percent) from the field, including 8-of-13 (61.5 percent) in the final nine games of the campaign.
- The team finished 21-11 overall, 13-3 in the ASUN and played 2-seed Auburn in the NCAA Tournament.

goal. les.	MISCELLANEOUS STATS/SDSU-CAMPBELL-JACKSONVILLE S										
	2023-		Career								
	Category	Games	SDSU W/L	Games	SDSU/CU/JSU V						
	Double-Figure Scoring	2	2-0	29	1						
	15-Point Games	1	1-0	14							
	Daubla Finuna Dabaundina	0	0.0	0							

Double-Figure Kebounding	U	0-0	0	4-4
Double Doubles	0	0-0	7	3-4
Led Team in Scoring	1	1-0	10	6-4
			10	
Led Team in Rebounding	0	0-0	22	10-12
Led Team in Assists	0	0-0	3	1-2
Multiple Blocks	2	2-0	21	12-9
One Turnover or Less	10	8-2	66	44-22

Games SDSU/CU/JSUW/L

Consecutive Games	Current	Lond
Consecutive Games Played	26	27
Scoring A Point	3	39
Scoring in Double Digits	2	8
One Turnover or Less	5	17
* Donotos an activo stroak		

#### 2023-24 GAME-BY-GAME STATISTICS

Opponent	GS	MP	FG	3FG	FT	O-D-R	PF	TP	A	TO	s	B
CAL STATE FULLERTON		12	1-3	0-2	1-1	0-1-1	1	3	1	0	0	2
at Brigham Young		15	1-3	0-1	0-1	0-2-2	2	2	1	0	1	0
LONG BEACH STATE		10	1-1	0-0	0-0	0-2-2	3	2	3	1	0	0
vs. Saint Mary's		4	1-3	0-0	0-0	1-1-2	0	2	0	0	0	0
vs. Washington		8	2-5	0-0	1-2	1-0-1	1	5	1	0	0	0
vs. California		11	0-1	0-0	2-2	3-0-3	1	2	0	2	0	0
POINT LOMA NAZARENE		14	3-4	0-0	0-0	0-3-3	1	6	1	1	0	0
at UC San Diego		8	0-1	0-0	0-0	1-1-2	1	0	0	1	0	1
at Grand Canyon		11	1-1	0-0	0-0	1-1-2	3	2	1	0	0	_1
UC IRVINE		24	4-6	2-3	5-7	1-3-4	1	15	2	1	0	0
SAINT KATHERINE		18	3-5	0-0	4-4	1-2-3	3	10	0	1	0	2
STANFORD												
at Gonzaga												
FRESNO STATE												
UNLV												
at San Jose State												
at New Mexico												
NEVADA												
at Boise State												
WYOMING												
at Colorado State												
UTAH STATE												
at Air Force												
at Nevada												
COLORADO STATE												
NEW MEXICO												
at Utah State												
at Fresno State												
SAN JOSE STATE												
at UNLV					_					_		_
BOISE STATE					_					_		

<u>Points</u>

14 vs. Long Beach State (11/14/23) Seasor Career 23 at Wyoming (1/7/23) Rebounds Season 4 vs. California (11/25/23) 4 vs. Cal State Fullerton (11/6/23) 7 vs. UNLV (2/11/23) Career

#### Assists

7 vs. Cal State Fullerton (11/6/23) 7 vs. Cal State Fullerton (11/6/23) 7 vs. UNLV (2/11/23) Season Career

#### **Field Goals**

5 vs. Long Beach State (11/14/23) 8 vs. Creighton (3/26/23) Season Career 8 at Wyoming (1/7/23)

 Field Goals Attempted

 Season
 11 at UC San Diego (12/1/23)

 11 at Brigham Young (11/10/23)

 Career
 15 at Wyoming (1/7/23)

 
 Three-Point Field Goals

 Season
 2 at UC San Diego (12/1/23)

 2 vs. Long Beach State (11/14/23)
 2 at Brigham Young (11/10/23) 5 at Wyoming (1/7/23) Career

Three-Point FG Attempted Season 6 vs. Long Beach State (11/14/23) 11 at Wyoming (1/7/23) Career

#### Free Throws

2 vs. Saint Mary's (11/17/23) 2 vs. Long Beach State (11/14/23) 2 vs. Cal State Fullerton (11/6/23) 5 vs. Colorado State (2/21/23) Career 5 vs. Colorado state (2/21/23) 5 vs. Saint Mary's (12/10/22) 5 vs. UC Riverside (11/9/21) 5 vs. Nevada (3/12/21)

#### **Free Throws Attempted**

Season	5 vs. Saint Mary's (11/17/23)
Career	8 vs. Saint Mary's (12/10/22)
Storle	

Season	5 vs. Washington (11/19/23)
Career	6 vs. Brigham Young (11/11/22)
Diadrad	Chata

#### Blocked Shots

Season	1 vs. wasnington (11/19/23)
	1 vs. Long Beach State (11/14/23)
	1 vs. Cal State Fullerton (11/6/23)
Career	1 - 12x: last vs. Washington (11/19/23)

#### Minutes Played

33:54 vs. Long Beach State (11/10/23) 35:12 at Utah State (2/8/23) Season Career

#### HONORS

2023-24

Preseason All-Mountain West

#### 2022-23

NCAA All-Tournament Team NCAA All-South Regional Team Mountain West All-Defensive Team Third Team All-Mountain West

#### 2021-22

Mountain West All-Defensive Team Paycom Wooden Legacy All-Tournament Team Academic All-Mountain West

#### 2020-21

Mountain West Scholar-Athlete Academic All-Mountain West

#### DUITIED CADEED CTATICTICS

BUIL	<u>ek (a</u>	KEEK DIAI	<u>ISHCS</u>																
Year	G-GS	MinAvg.	FG-FGA	Pct.	3P-3PA	Pct.	FT-FTA	Pct.	OR	DR	Reb	Avg.	PF-D	AT	TO	BS	ST	Pts	Avg.
20-21	28-2	349-12.4	40-101	.396	9-31	.290	32-48	.667	5	43	48	1.7	49-1	43	35	1	24	121	4.3
21-22	27-25	685-25.4	70-179	.391	23-70	.329	34-44	.773	11	46	57	2.1	67-1	57	53	4	46	197	7.3
22-23	39-38	1010-25.9	128-304	.421	40-117	.342	49-67	.731	17	88	105	2.7	106-1	126	79	4	57	345	8.8
<u>23-24</u>	11-11	295-26.8	32-89	.360	8-30	.267	9-24	.375	5	19	24	2.2	28-1	40	14	3	12	81	7.4
TOTAL	105-76	2,338-22.3	270-673	.401	80-248	.323	124-183	.678	38	196	234	2.2	250-4	266	181	12	139	744	7.1



SDSU Record: 83-22 (.790) MW Record: 41-10 (.804)

#### **Quick Hits**

- A physical guard who can score from all three levels and is an elite defender.
- Had two game-winning shots at the buzzer (no time left) in 2022-23, including in the Final Four vs Florida Atlantic on April 1 and at New Mexico on Feb. 25
- Completed his high school career as the leading scorer in Riverside Poly history, passing NBA Hallof-Fame inductee Reggie Miller.
- Was the only Aztec true freshman (2020-21) to start back-to-back games since Nathan Mensah on March 15 & 16, 2019 and is just the third freshman in the last five seasons to start a game for SDSU (Matt Mitchell & Nathan Mensah).
- Since the start of the Dutcher/Fisher era (1999-00) is just the second Aztec to have four steals & a 6:1 assist-to-turnover ratio in a game (also Deandre Moore vs. Wyoming on March 1, 2001). He <u>did it in the season opener vs. Cal State Fullerton (11/7).</u>

#### As a Senior (2023-24 Season)

- Matched his single-game high with 7 assists vs. Cal State Fullerton (11/6). Vs. Long Beach State (11/14), set season highs with 14 points while recording a block for the 11th time in his career.
- Recorded five steals against Washington (11/19), a season high and one shy of a career high.
- Matched a season high vs. California (11/25) with four rebounds. Scored in double figures in consecutive games against Point Loma Nazarene (11/27) and at UC
- San Diego (12/1). Led San Diego State with six assists at Grand Canyon (12/5).

#### As a Junior (2022-23 Season)

MW Rankings: No. 7 in steals, No. 10 in assists-to-turnover ratio, No. 12 in assists NCAA Rankings: No. 82 in steals, No. 141 in assists, No. 199 in steals per game, No. 209 in as-

sist-to-turnover ratio, No. 179 in assists per game.

- Scored game-winning jumper as time expired in Aztec win over Florida Atlantic (4/1) in Final Four, making the first buzzer beater in an NCAA Final Four game when trailing.
- Set a career-high with 23 points at Wyoming (1/7) with a career-best five 3-pointers and overall eight made field goals.
- Hit the game-winning three at New Mexico (2/25) to secure at least a share of the MW RS title. Became the second Aztec to record at least 12 points, 6 rebounds and 6 assists in an NCAA Tournament game against Furman (3/18), joining Richie Williams vs. Indiana on March 16, 2006.

#### As a Sophomore (2021-22 Season)

MW Rankings: No. 2 in steals

- NCAA Rankings: No. 104 in steals per game, No. 191 in steals
- In the first seven games, averaged 9.7 points on 45.8 percent shooting (22-of-48), 47.1 percent from distance (8-of-17) and 72.7 percent from the line (16-of-22), 2.1 rebounds and 2.0 assists, before a wrist injury sidelined him for 40 days.
- Scored a then CH 16 points (6-of-6 FG & 3-of-3 3FG) vs. Georgetown in the SF of the Paycom Wooden Legacy (the first SDSU player in 26 seasons to post a perfect night shooting from the field with at least six field goal attempts and at least three 3-point field goal attempts).

#### As A Freshman (2020-21 Season)

- Is the only player, regardless of class, to compile at least 13 points & five steals off the bench (at Utah State on 1/16/21) for SDSU in the last 26 years.
- Combine his 13 pts & 5 steals at Utah State & he is just the third San Diego State true freshman to have at least that many points and steals in a game since the start of the 1996-97 season (Kyle Spain & Richie Williams in 2005-06).
- His 13 pts at Utah State (1/16) are the most by a San Diego State true freshman since Matt Mitchell scored 17 points at Air Force on Feb. 21, 2018.

#### **Trending**

- As an Aztec is 83-22 in games in which he has played, and is 60-16 in his starts.
- In 28 career games with at least 10 points, SDSU has a 24-5 record.
- In games in which he has one or fewer turnovers San Diego State has a 44-9 record & in games in which he has started and recorded one or fewer turnovers, SDSU is 26-7.
- Has 15 career games of three or more steals and in those contests San Diego State has an 14-1 record.
- One of seven players in the nation who will compete in 2023-24, that last season shot at least 42.0 percent from the field, 34.0 percent from distance (min. 115 attempts), had 126 assists and 57 steals.
- In six 2023 NCAA Tourney games, averaged 10.5 pts, 3.3 rebs, and 3.3 assists. while shooting 50.0 percent (25-of-50) from the floor, incl. 38.9 percent (7-of-18) from distance.
- In MW games last year, he averaged 8.6 pts. on 56-of-142 (39.4 percent) from the field, 20-of-59 (33.9 percent) from beyond the arc and 23-of-28 (82.1 percent) from the line.

### 2023-24 GAME-BY-GAME STATISTICS

Opponent	GS	MP	FG	3FG	FT	O-D-R	PF	TP	A	TO	S	B
CAL STATE FULLERTON	*	28	3-9	0-3	2-2	0-4-4	4	8	7	2	1	1
at Brigham Young	*	32	3-11	2-4	1-2	0-0-0	1	9	3	1	0	0
LONG BEACH STATE	*	34	5-10	2-6	2-3	0-2-2	2	14	4	3	1	1
vs. Saint Mary's	*	23	3-8	0-0	2-5	2-1-3	2	8	3	1	0	0
vs. Washington	*	32	3-7	1-3	0-3	1-2-3	3	7	4	1	5	1
vs. California	*	18	0-5	0-1	1-2	1-3-4	3	1	1	0	1	0
POINT LOMA NAZARENE	*	28	4-9	1-4	1-3	1-2-3	1	10	3	2	1	0
at UC San Diego	*	33	4-11	2-4	0-0	0-2-2	3	10	5	2	0	0
at Grand Canyon	*	27	3-6	0-2	0-4	0-1-1	5	6	6	1	1	0
UC IRVINE	*	25	1-7	0-1	0-0	0-1-1	3	2	1	0	1	0
SAINT KATHERINE	*	15	3-6	0-2	0-0	0-1-1	1	6	3	1	1	0
STANFORD												
at Gonzaga												
FRESNO STATE												
UNLV												
at San Jose State												
at New Mexico												
NEVADA												
at Boise State												
WYOMING												
at Colorado State												
UTAH STATE												
at Air Force												
at Nevada												
COLORADO STATE												
NEW MEXICO												
at Utah State												
at Fresno State												
SAN JOSE STATE												
at UNLV												
BOISE STATE												

#### MISCELLANEOUS STATS/SAN DIEGO STATE RECORD

2023-	24 Season		Career	
Category	Games	SDSU W/L	Games	SDSU W/L
Double-Figure Scoring	3	3-0	29	24-5
15-Point Games	0	0-0	8	7-1
Led SDSU in Scoring	0	0-0	6	5-1
Led SDSU in Rebounding	0	0-0	0	0-0
Led SDSU in Assists	7	5-2	32	27-5
Multiple Three-Pointers	3	2-1	20	15-5
Multiple Steals	1	1-0	36	32-4
One Turnover or Less	7	5-2	53	44-9

Consecutive Games	Current	Long
Consecutive Games Played	70	70*
Scoring A Point	20	34
One Turnover or Less	3	5
* - Denotes an active streak		

#### **SEASON HIGHS**

**Points** 

Season 6 vs. Saint Katherine (12/19/23)

Rebounds Season

Assists

Season 1 vs. Cal State Fullerton (11/6/23)
Field Goals

Season 2 vs. Saint Katherine (12/19/23)

Field Goals Attempted Season 4 vs. Saint Katherine (12/19/23)

Three-Point Field Goals Season 1 vs. Saint Katherine (12/19/23)

Three-Point FG Attempted Season 2 vs. Saint Katherine (12/19/23)

Free Throws Season 1 vs. Saint Katherine (12/19/23)

Free Throws Attempted Season 2 vs. Saint Katherine (12/19/23)

Steals Season

<u>Blocked Shots</u> Season

Minutes Played Season 6:29 vs. Saint Katherine (12/19/23)



# 8 • CAM LAWIN (Iah-WEEN)

#### GUARD • 6-3 • 180 • REDSHIRT-FRESHMAN - HS CHICAGO, ILL. (ORR ACADEMY)

SDSU Record: 4-0 (1.000) MW Record: 0-0

#### Quick Hits • A non-scholarship player who is in his second season as an Aztec and has appeared in four contests.

#### As a Sophomore (2023-24 Season)

- Made his college debut vs. Cal State Fullerton (11/6), where he had an assist.
- Played a career-high 2:03 against Point Loma Nazarene (11/27).
- Scored the first points of his collegiate careeer vs. Saint Katherine (12/19).

#### <u>As a Freshman (2022-23 Season)</u>

• Utilized his redshirt season.

#### <u>High School</u>

- A 2022 graduate of Orr High School in Chicago, Ill.
- As a senior was a fourth-team Chicago Sun-Times All-City Team performer.
- Chose to attend San Diego State after offers from De Paul and Detroit Mercy.

2	023-	24 (	GAM	-BY-	GAN	NE STA	TIST	ICS				
Opponent	GS	MP	FG	3FG	FT	O-D-R	PF	TP	A	TO	s	B
CAL STATE FULLERTON		2	0-1	0-1	0-0	0-0-0	0	0	1	0	0	0
at Brigham Young		DNP										
LONG BEACH STATE		DNP										
<u>vs. Saint Mary's</u>		1	0-0	0-0	0-0	0-0-0	0	0	0	0	0	0
<u>vs. Washington</u>		DNP										
<u>vs. California</u>		DNP										
POINT LOMA NAZARENE		2	0-0	0-0	0-0	0-0-0	0	0	0	0	0	0
<u>at UC San Diego</u>		DNP										
at Grand Canyon		DNP										
UC IRVINE		DNP										
SAINT KATHERINE		6	2-4	1-2	1-2	0-0-0	0	6	0	0	0	0
STANFORD												
<u>at Gonzaga</u>												
FRESNO STATE												
UNLV												
at San Jose State												
at New Mexico												
NEVADA												
at Boise State												
WYOMING												
at Colorado State												
UTAH STATE												
at Air Force												
<u>at Nevada</u>												
COLORADO STATE												
NEW MEXICO												
at Utah State												
at Fresno State												
SAN JOSE STATE												
at UNLV												
BOISE STATE												

2023-	24 Season		Career						
Category	Games	SDSU W/L	Games	SDSU W/L					
Double-Figure Scoring	0	0-0	0	0-0					
15-Point Games	0	0-0	0	0-0					
Led SDSU in Scoring	0	0-0	0	0-0					
Led SDSU in Rebounding	0	0-0	0	0-0					
Led SDSU in Assists	0	0-0	0	0-0					
Multiple Three-Pointers	0	0-0	0	0-0					
One Turnover or Less	4	4-0	4	4-0					

Consecutive Games	Current	Long
Consecutive Games Played	1	1*
Without Fouling Out	4	4*
Scoring A Point	1	]*
At Least One Three-Pointer	1	]*
One Turnover or Less	4	4*
* Demotes an active stands		

LAWIN CAREER STATISTICS																			
Year	G-GS	MinAvg.	FG-FGA	Pct.	3P-3PA	Pct.	FT-FTA	Pct.	OR	DR	Reb	Avg.	PF-D	AT	TO	BS	ST	Pts	Avg.
23-24	4-0	11-2.8	2-5	.400	1-3	.333	1-2	.500	0	0	0	0.0	0-0	1	0	0	0	6	1.5

#### **SEASON HIGHS**

 Points

 Season
 5 vs. Saint Katherine (12/19/23)

 Rebounds

 Season
 2 vs. Saint Katherine (12/19/23)

 Assists

Season 1 vs. Saint Katherine (12/19/23)

Field Goals Season 1 vs. Saint Katherine (12/19/23)

Field Goals Attempted Season 4 vs. Cal State Fullerton (11/6/23)

Three-Point Field Goals

Season 1 vs. Saint Katherine (12/19/23)

#### Three-Point FG Attempted Season 4 vs. Cal State Fullerton (11/6/23)

#### Free Throws

Season 2 vs. Saint Katherine (12/19/23) 2 vs. Point Loma Nazarene (11/27/23)

Free Throws Attempted

Season 2 vs. Saint Katherine (12/19/23) 2 vs. Point Loma Nazarene (11/27/23)

Steals Season 2 vs. Point Loma Nazarene (11/27/23)

**Blocked Shots** 

Season

#### Minutes Played Season 13:38 vs. Cal State Fullerton (11/6/23)



## IO • BJ DAVIS

#### GUARD • 6-2 • 165 • FRESHMAN - HS Modesto, Calif. (Modesto Christian High)

SDSU Record: 5-1 (.833) MW Record: 0-0

#### Quick Hits

 A four-star prospect according to 247Sports.com who was rated, at the time of his signing, the No. 122 recruit nationally, the No. 17 point guard and No. 18 overall in California.

#### As a Freshman (2023-24 Season)

- Made his college debut in 14 minutes of action vs. Cal State Fullerton (11/6).
- Recorded the first two points and first two steals of his college career against Point Loma Nazarene (11/27).
- Made his first career field goal and had his first rebounds and assists vs. Saint Katherine (12/19).

#### <u>High School</u>

- A 2023 graduate of Modesto (Calif.) High School.
- In his senior campaign he averaged 18.4 points, 5.8 rebounds, 4.4 assists, and 1.9 steals, while shooting 44.8 percent from the field, 43.9 percent from distance and 82.4 percent from the line according to MaxPreps.
- In leading the Crusaders to a Sac-Joaquin Section Division I championship and the NorCal Regional Open Division final, was named a California All-State third-team honoree, the Sac-Joaquin Section co-MVP, and the Sacramento Bee's Player of the Year in his senior campaign.
- In two varsity seasons, according to MaxPreps, his teams went 57-13, including 23-1 in Tri-City Athletic League (TCAL) action.
- Completed his high school career with over 1,400 points, 500 rebounds and 400 assists.
- Chose San Diego State over the likes of Washington, Ole Miss, Washington State as well as Boise State, Fresno State, Wyoming and San Francisco among others.

#### 2023-24 GAME-BY-GAME STATISTICS

	_0_0							i cu				
Opponent	GS	MP	FG	3FG	FT	O-D-R	PF	TP	A	TO	S	В
CAL STATE FULLERTON		14	0-4	0-4	0-0	0-0-0	3	0	0	1	0	0
at Brigham Young		4	0-0	0-0	0-0	0-0-0	0	0	0	0	0	0
LONG BEACH STATE		4	0-1	0-0	0-0	0-0-0	0	0	0	1	0	0
<u>vs. Saint Mary's</u>		1	0-0	0-0	0-0	0-0-0	0	0	0	0	0	0
vs. Washington		DNP										
vs. California		DNP										
POINT LOMA NAZARENE		7	0-2	0-2	2-2	0-0-0	2	2	0	1	2	0
at UC San Diego		DNP										_
at Grand Canyon		DNP										
UC IRVINE		DNP										
SAINT KATHERINE		13	1-3	1-3	2-2	0-2-2	2	5	1	0	0	0
STANFORD												
at Gonzaga												_
FRESNO STATE												
UNLV												
at San Jose State												
at New Mexico												
NEVADA												_
at Boise State												
WYOMING												
at Colorado State												
UTAH STATE												
at Air Force												_
<u>at Nevada</u>												
COLORADO STATE												
NEW MEXICO												
at Utah State												
at Fresno State												_
SAN JOSE STATE												
at UNLV												
BOISE STATE												

2023-	24 Season		Career	
Category	Games	SDSU W/L	Games	SDSU W/L
Double-Figure Scoring	0	0-0	0	0-0
15-Point Games	0	0-0	0	0-0
Led SDSU in Scoring	0	0-0	0	0-0
Led SDSU in Rebounding	0	0-0	0	0-0
Led SDSU in Assists	0	0-0	0	0-0
Multiple Three-Pointers	0	0-0	0	0-0
One Turnover or Less	6	5-1	6	5-1

Consecutive Games	Current	Long
Consecutive Games Played	1	4
	1	/*

Without Fouling Out	6	6*
Scoring A Point	2	2*
At Least One Three-Pointer	1	]*
One Turnover or Less	6	6*
* - Denotes an active streak		

DAVI	S CAR	EER STATIS	STICS																
Year	G-GS	MinAvg.	FG-FGA	Pct.	3P-3PA	Pct.	FT-FTA	Pct.	OR	DR	Reb	Avg.	PF-D	AT	TO	BS	ST	Pts	Avg.

Points

cuson	2 + 3.5 Julii Kullerine (12/17/20)
	2 vs. UC Irvine (12/9/23)
areer	8 vs. Occidental (12/2/22)

Caint Vatharing (12/10/22)

#### <u>Rebounds</u>

Season 8 vs. Saint Katherine (12/19/23) Career 8 vs. Saint Katherine (12/19/23)

#### <u>Assists</u>

Season 1 vs. UC Irvine (12/9/23) Career 1 vs. UC Irvine (12/9/23) 1 vs. Occidental (12/2/22)

#### **Field Goals**

 Season
 1 vs. Saint Katherine (12/19/23)

 1 vs. UC Irvine (12/9/23)

 Career
 3 vs. Occidental (12/2/22)

#### Field Goals Attempted

 Season
 2 vs. UC Irvine (12/9/23)

 Career
 5 vs. Occidental (12/2/22)

#### Three-Point Field Goals Season Career

#### Three-Point FG Attempted

Season Career

#### Free Throws

Season Career 2 vs. Occidental (12/2/22)

#### Free Throws Attempted

Season 2 vs. Point Loma Nazarene (11/27/23) Career 2 vs. Point Loma Nazarene (11/27/23) 2 vs. Occidental (12/2/22)

#### <u>Steals</u>

Season2 vs. Saint Katherine (12/19/23)Career2 vs. Saint Katherine (12/19/23)

#### **Blocked Shots**

Season2 vs. Saint Katherine (12/19/23)Career2 vs. Saint Katherine (12/19/23)

#### **Minutes Played**

Season	16:39 vs. UC Irvine (12/9/23)
Career	16:39 vs. UC Irvine (12/9/23)



# • DEMARSHAY JOHNSON JR.

#### FORWARD • 6-10 • 205 • SOPHOMORE - SQ OAKLAND, CALIF. (SALESIAN COLLEGE PREP)

SDSU Record: 12-2 (.857) MW Record: 3-0 (1.000)

#### Quick Hits

 In four high school seasons, led his team to a 101-12 record, including a 37-0 mark in Tri-County Athletic League (TCAL) play.

#### As a Sophomore (2023-24 Season)

- Played seven minutes, grabbing two rebounds and one steal vs. Cal State Fullerton (11/6).
- Played five minutes and grabbed a rebound against Point Loma Nazarene (11/27).
- Matched a season-high with two rebounds at Grand Canyon (12/5).
   Recorded his first two points and first rebound of the season vs. UC Irvine (12/9).
- Recorded institution of the second of the second vs. Of trying (12/7).
   Blocked multiple shots for the first time in his career and reached a career-high with eight rebounds against Saint Katherine (12/19).

#### As A Redshirt Freshman (2022-23 Season)

- Appeared in his first game as an Aztec playing 4 minutes vs. Cal State Fullerton (11/7).
- Scored a season-high eight points in the win over Occidental (12/2), also added three rebounds, a block and an assist in a career-high 13:54 of court time.
   In total saw time in nine games
  - In total, saw time in nine games.

#### As A Freshman (2021-22 Season)

• Utilized his redshirt season.

#### <u>High School</u>

- A 2021 graduate of Salesian College Prep in Richmond, California.
- A three-star recruit according to Rivals and 247Sports, who also had him rated as the No. 27 center in the nation.
- The program won three TCAL championships and back-to-back (2017-18 & 2018-19) CIF North Coast Section Division III titles.
- As a sophomore earned honorable mention All-TCAL distinction as Salesian went 31-1, including 10-0 in league play.
- As a junior (2019-20) Salesian posted a 25-7 record, were TCAL champions with a 10-0 mark, and reached the semifinals of the CIF North Coast Section Open Division playoffs.
- In each of his first three years, Salesian finished the season nationally ranked No. 16 (2017-18), No. 14 (2018-19) and No. 31 (2019-20) according to maxpreps.com.
- Selected San Diego State among offers from UNLV, Pepperdine, and Cal Poly among others.

2023-24 GAME-BY-GAME STATISTICS

Opponent	GS	MP	FG	3FG	FT	O-D-R	PF	TP	A	TO	S	B
CAL STATE FULLERTON		7	0-0	0-0	0-1	1-1-2	2	0	0	0	1	0
at Brigham Young		INJ										
LONG BEACH STATE		INJ										_
vs. Saint Mary's		INJ										
vs. Washington		INJ										
vs. California		DNP										
POINT LOMA NAZARENE		5	0-0	0-0	0-2	0-1-1	0	0	0	0	0	0
at UC San Diego		DNP										_
at Grand Canyon		3	0-1	0-0	0-0	1-1-2	0	0	0	0	0	0
UC IRVINE		17	1-2	0-0	0-0	0-0-0	4	2	1	2	0	0
SAINT KATHERINE		15	1-1	0-0	0-0	3-5-8	3	2	0	1	2	2
STANFORD												
at Gonzaga												
FRESNO STATE												
UNLV												
at San Jose State												
at New Mexico												
NEVADA												
at Boise State												
WYOMING												
at Colorado State												
UTAH STATE												
at Air Force												
<u>at Nevada</u>												
COLORADO STATE												
NEW MEXICO												
at Utah State												
at Fresno State												
SAN JOSE STATE												
at UNLV												
BOISE STATE												_

2023-	24 Season		Career	
Category	Games	SDSU W/L	Games	SDSU W/L
Double-Figure Scoring	0	0-0	0	0-0
15-Point Games	0	0-0	0	0-0
Double Figure Rebounds	0	0-0	0	0-0
Led SDSU in Scoring	0	0-0	0	0-0
Led SDSU in Rebounding	0	0-0	0	0-0
Led SDSU in Assists	0	0-0	0	0-0
Multiple Blocked Shots	1	1-0	1	1-0
One Turnover or Less	4	3-1	12	10-2

Consecutive Games	Current	Long
Consecutive Games Played	3	3*
Without Fouling Out	14	14*
Scoring A Point	2	2*
One Turnover or Less	1	5
* Donotos an astivo stroak		

JOHNSON	JR.	CAREER	STATISTICS

Year	G-GS	MinAvg.	FG-FGA	Pct.	3P-3PA	Pct.	FT-FTA	Pct.	OR	DR	Reb	Avg.	PF-D	AT	TO	BS	ST	Pts	Avg.
22-23	9-0	28-3.1	3-5	.600	0-0	.000	2-2	1.000	1	4	5	0.6	1-0	1	4	1	0	8	0.9
23-24	5-0	47-9.4	2-4	.500	0-0	.000	0-3	.000	5	8	13	2.6	9-0	1	3	2	3	4	0.8
TOTAL	14-0	75-5.4	5-9	.556	0-0	.000	2-5	.400	6	12	18	1.3	10-0	2	7	3	3	12	0.9

Points	
Season	11 at Grand Canyon (12/5/23)
Career	39 vs. Abilene Christian (3/11/22)*
Reboun	ds
Season	3 at UC San Diego (12/1/23)
	3 vs. Point Loma Nazarene (11/27/23)
	3 vs. California (11/25/23)
	3 vs. Washington (11/19/23)
Career	8 vs. Utah Valley (1/12/22)*
Assists	

6 vs. Long Beach State (11/14/23) 13 vs. Portland (12/30/20)\* Season Career

#### **Field Goals**

3 vs. Saint Katherine (12/19/23) 3 at Grand Canyon (12/5/23) 3 vs. Point Loma Nazarene (11/27/23) 3 at Brigham Young (11/10/23) 12 vs. UC San Diego (12/12/21)\* Career

#### **Field Goals Attempted**

Season	11 at UC Sa	n Diego (12/1/23)
Career	24 at Long	Reach State (12/6/20)*

 Season
 2 vs. UC Irvine (12/9/23)

 Career
 5 at California Baptist (3/5/21)\*

 5 at Dixie State (2/6/21)\*
 5 at Long Beach State (12/6/20)\*

#### **Three-Point FG Attempted**

6 vs. UC Irvine (12/9/23) Season 12 at California Baptist (3/5/21) \* Career

Season	4 vs. UC Irvine (12/9/23)
	4 at Grand Canyon (12/5/23)
Career	17 vs. Abilene Christian (3/11/22)*

#### Free Throws Attempted

Season	4 vs. Saint Katherine (12/19/23)
	4 vs. UC Irvine (12/9/23)
	4 at Grand Canyon (12/5/23)
	4 vs. California (11/25/23)
	4 vs. Long Beach State (11/14/23)
Career	20 vs. Abilene Christian (3/11/22)*

#### **Steals**

Ca

3 vs. Point Loma Nazarene (11/27/23) Season 6 vs. UC San Diego (12/12/21)\* 6 vs. McNeese (12/1/21)\* Career

## Blocked Shots Season

uson	
reer	2 vs. UNLV (2/11/23)
	2 vs. CSUN (11/30/20)*

Minutes Played Season 32:35 at UC San Diego (12/1/23) Career 42 at California Baptist (1/17/22)

#### \* - at Seattle U

#### HONORS <u>2022-23</u>

NCAA South Regional Most Outstanding Player **All-South Regional Team** Mountain West Player of the Week (Nov. 14)

#### 2021-22

NABC First Team All-District 6 First Team All-Western Athletic Conference (WAC) WAC All-Defensive Team WAC All-Tournament Team

#### 2020-21

NABC First Team All-District 6 First-Team All-WAC WAC All-Newcomer Team WAC All-Tournament Team Two-Time WAC Player of the Week

<b>TRA</b>	MMELL	CAREER S	<b>STATISTIC</b>	S													*	at Seattle l	U
Year	G-GS	MinAvg.	FG-FGA	Pct.	3P-3PA	Pct.	FT-FTA	Pct.	OR	DR	Reb	Avg.	PF-D	AT	TO	BS	ST	Pts	Avg.
20-21*	23-18	820-35.7	148-359	.412	46-132	.348	129-149	.866	14	73	87	3.8	57-2	123	79	6	45	471	20.5
21-22*	31-31	1036-33.5	162-403	.402	54-158	.342	161-196	.821	15	102	117	3.8	70-1	157	91	4	80	539	17.4
22-23	38-37	1033-27.2	123-340	.362	50-159	.314	77-104	.740	11	80	91	2.4	60-0	112	61	4	50	373	9.8
<u>23-24</u>	10-1	233-23.3	20-63	.317	10-34	.294	20-27	.741	3	17	20	2.0	8-0	27	13	0	11	70	7.0
TOTAL	102-87	3,120-30.6	453-1,165	.389	160-483	.331	387-476	.813	43	272	315	3.1	195-3	419	244	14	186	1,453	14.2



## 12 • DARRION TRAMMELL (DAIRY-on trah-MEL)

Opponent CAL STATE FULLERTON

at Brigham Young

LONG BEACH STATE

POINT LOMA NAZARENE

vs. Saint Mary's

vs. Washington

vs. California

at UC San Dieao

at Grand Canvon

SAINT KATHERINE

UC IRVINE

STANFORD

at Gonzaga

FRESNO STATE UNLV

at San Jose State

at New Mexico

at Boise State WYOMING at Colorado State

UTAH STATE

at Air Force

at Nevada

NEW MEXICO

at Utah State

at Fresno State

SAN JOSE STATE at UNLV

**BOISE STATE** 

Category

Double-Figure Scoring

15-Point Games

Double Doubles

Double-Figure Assist

Led TEAM in Scoring

Led TFAM in Assists

One Turnover or Less

**Consecutive Games** 

One Turnover or Less

Scoring A Point

Consecutive Games Played

Multiple Steals

Led TEAM in Rebounding

COLORADO STATE

NEVADA

2023-24 GAME-BY-GAME STATISTICS

1-2 1-4 1-3

1-3 1-1

33 1-11 0-4 2-3 0-3-3

20 3-7 1-4 4-4 0-1-1

17 3-4 1-2 3-4 0-0-0

MISCELLANEOUS STATS/SAN DIEGO STATE-SEATTLE U RECORD

SDSU W/

2-

0-0

0-0

0-0

0-0

0-0

4-0

3-0

6-1

Long

3

77

2023-24 Season

Current

10

18

1-4 1-2 1-3

FG 3FG FT O-D-R PF

0-1-1

1-1-2

0-2-2

0-3-3

0-3-3

1-2-3

1-1-2 0 10

TP A TO S

0

0 4

21

3 1

1 1

4 4 0 0 0

4 5 0 0 0

11

2 10 0

Caree

Game

70

45

32

71

50

SDSU/SU W/L

48-22

30-15

1-0

1-0

20-12

49-22

32-18

30-4

3-3

MP

INJ

22

24

19

20 1-5 1-4 0-0

31

25 3-8

23 2-8 2-6 4-4

3-6 1-2 0-1

2-7 1-5 0-0

GS

GUARD ● 5-10 ● 175 ● SENIOR - 1L MARIN CITY, CALIF. (ST. IGNATIUS HIGH/CITY COLLEGE OF SAN FRANCISCO/SEATTLE U)

SDSU Record: 39-9 (.813) MW Record: 15-3 (.833)

#### **Quick Hits**

- Can play both point and shooting guard & scores from all three levels.
- Utilizing the NCAA's offer of an additional year of eligibility due to the COVID-19 pandemic.

One of four players in Division I who totaled at least 539 points, dished out at least 157 assists and had a 1.73:1 assist-to-turnover ratio and if you add his 5-10 height to the mix, he is the only player to accomplish those statistics in 2021-22.

#### As a Senior (2023-24 Season)

- Made his season debut at Brigham Young (11/10) scoring 7 points & getting a steal.
- Led the team with a season-best six assists against Long Beach State (11/14). •
- has led the team in assists in games from Long Beach State to Washington.
- Set a season high with nine points vs. California (11/25).
- Led the Aztecs with five assists against Point Loma Nazarene (11/27). • .
- Earned his first start of the season at UC San Diego (12/1).
- Scored in double figures for the first time this season at Grand Canyon (12/5) with 11 points.
- Reached double figures again while making multiple 3-pointers for the first time this season vs. UC Irvine (12/9).
- Scored at least ten points for the third straight game against Saint Katherine (12/19).

#### As a Senior (2022-23 Season)

<u>MW rankings:</u> No. 1 in field goal percentage, No. 1 in 3-point field goal percentage, No. 1 in 3-point field goals made, No. 5 in points scored, No. 6 in steals

NCAA Rankings: No. 38 in field goal percentage

- Made his Aztec debut vs. Cal State Fullerton (11/7) & totaled a team-high 18 pts on 6-of-7 shooting, incl. 4-of-5 from behind the arc.
- Is the first Aztec to shoot at least .857 (6-of-7 FG) with a minimum 6 made field goals in an SDSU debut since the start of the 1996-97 season.

#### As a Junior at Seattle U (2021-22 Season)

WAC Rankings: No. 1 in assists, No. 1 in assists per game, No. 1 in steals, No. 1 in steals per game, No. 2 in free throws, No. 3 in free throw attempts, No. 5 in points, No. 5 in free-throw percentage, No. 5 in points per game, No. 6 in field goal attempts, No. 6 in minutes per game, No. 7 in field goals, No. 7 in field-goal percentage, No. 8 in assist-to-turnover ratio, No. 8 in minutes, No. 9 in 3-point field goal attempts

NCAA Rankings: No. 5 in steals, No. 5 in steals per game, No. 19 in free throws, No. 33 in free throw attempts, No. 39 in assists per game, No. 45 in assists, No. 96 in points per game, No. 110 in points, No. 116 in free-throw percentage, No. 143 in field goal attempts, No. 177 in assist-to-turnover ratio

- Ranked as the 5th most productive pick and roll scorer in the nation (6.9 ppg) according to Synergy Sports
- In the 21 games in which he made a minimum of four field goals, the team was 15-6, and in the 16 • games in which he shot at least 40.0 percent from the floor, the Redhawks were 11-5.
- Reached double figure scoring in 28-of-31 games averaging 17.3 ppg (No. 5 in the WAC).
- Led the WAC in steals (78), assists (155) and assists per game.
- In 20 games recorded at least five assists and the Redhawks has a 16-4 record in those contests.

#### As a Sophomore at Seattle U (2020-21 Season)

WAC Rankings: No. 1 in points, No. 1 in points per game, No. 1 in field goal attempts, No. 1 in field goals, No. 1 in steals, No. 1 in steals per game, No. 1 in 3-point field goals, No. 1 in 3-point field goal

attempts, No. 1 in free throw attempts, No. 1 in free throws, No. 1 in free-throw percentage, No. 1 in minutes, No. 2 in assists, No. 2 in assists per game, No. 2 in 3-point field goals per game, No. 2 in minutes per game, No. 3 in assist-to-turnover ratio, No. 6 in field goal percentage

- NCAA Rankings: No. 17 in free throws, No. 19 in points per game, No. 33 in assists per game, No. 34 in free throw attempts, No. 36 in free-throw percentage, No. 38 in steals per game, No. 43 in points, No. 47 in assists, No. 47 in minutes per game, No. 51 in steals, No. 56 in field goal attempts, No. 115 in field goals Led the WAC (No. 19 nationally) in scoring at 20.5 ppg, reaching double figure scoring 21 times, including 11 games of 20 or more and three games of 30 or more points.
- Made at least three buckets in every contest, led by a single-game best 11 field goals at Dixie State (2/6) and also knocked down 10 baskets at Long Beach State (12/6) and at Dixie State (2/5). The two Dixie State games marked the sixth time since the start of the 2008-09 season that a Redhawk made 10 or more buckets in back-to-back games

#### **Trending**

- Has 70 career games scoring at least 10 points and his team is 48-22 in those contests, but when he does it as an Aztec he is 16-5.
  - Knocked down at least one FG in the first 56 games of his collegiate career, a streak broken at Stanford (11/15/22).
- When he totals at least four assists in a game, his team is 49-14, but as an Aztec he is 20-2 when he does it. •
- Has made at least one 3-pointer in 37 of his 48 games as an Aztec and the team is 30-7, when he knocks down a minimum of one trey in a game.
  - Is one of four active players to have scored at least 1,400 points, dished out at least 410 assists and committed no more than 240 turnovers since the start of the 2020-21 season.

D				z	
г	0	Г	I	Т	

Season	34 vs. Washington (11/19/23)
Career	34 vs. Washington (11/19/23)
Rebound	ls

17 vs. Washington (11/19/23) Season 17 vs. Washington (11/19/23) Career

#### Assists

Season	3 vs. Washington (11/19/23)
Career	3 - 5x; last: vs. Wash. (11/19/23)

#### Field Goals

Season	10 vs. Washington (11/19/23)
	10 vs. Saint Mary's (11/17/23)
Career	10 vs. Washington (11/19/23)
	10 vs. Saint Mary's (11/17/23)

#### Field Goals Attempted

Season	20 vs. Washington (11/19/23)
Career	20 vs. Washington (11/17/23)

#### Three-Point Field Goals

Season	2 at Grand Canyon (12/5/23)
Career	2 at Grand Canyon (12/5/23)

#### **Three-Point FG Attempted**

Season	3 at Grand Canyon (12/5/23)
	3 at Brigham Young (11/10/23)
	3 vs. Cal State Fullerton (11/6/23)
Career	3 at Grand Canyon (12/5/23)
	3 at Brigham Young (11/10/23)
	3 vs. Cal State Fullerton (11/6/23)

#### **Free Throws**

Season	14 vs. Washington (11/19/23)
Career	14 vs. Washington (11/19/23)

#### **Free Throws Attempted**

Season	18 vs. Washington (11/19/23)
Career	18 vs. Washington (11/19/23)

#### **Steals**

Season	3 vs. Long Beach State (11/14/23)
Career	3 vs. Long Beach State (11/14/23)
	3 vs. Arizona (11/22/22)
	3 vs. UC Irvine (11/21/19)*

#### **Blocked Shots**

2 at UC San Diego (12/1/23) Season 4 vs. Purdue Ft. Wayne (11/11/18)+ Career

#### **Minutes Played**

42:22 vs. California (11/25/23) Season 42:22 vs. California (11/25/23) Career \* - at TCU + - at Ohio State

#### HONORS

#### 2023-24

#### MW Player of the Week (11/20)

NCAA March Madness National POW (11/20) Oscar Robertson Award National POW (11/20) ESPN National POW (11/20) Lute Olson National POW (11/20)

#### 2022-23

Arthur Ashe Jr. Sports Scholar

2021-22

Mountain West Scholar-Athlete

#### 

3	JAEDON	LEDEE	(JAY-den luh-DEE)

#### FORWARD $\bullet$ 6-9 $\bullet$ 240 $\bullet$ SENIOR - 1L HOUSTON, TEXAS (THE KINKAID SCHOOL/OHIO STATE/TCU)

**Quick Hits** Name is pronounced JAY-den luh-DEE.

- Is the second Division I player over the last 10 seasons to score 20+ points on at least 55.0 percent <u>shooting in the first five games of a season, joining Obi Toppin in 2019-20 en route to the Wooden</u> Award.
- Utilizing the NCAA's offer of an additional year of eligibility due to the COVID-19 pandemic. .
- Nationally: No. 6 in scoring (22.6/g) & in the top-20 of nine other statistical categories.

#### As a Senior (2023-24 Season)

- Became the seventh Aztec since 1996-97 with at least 27 points and 10 rebounds (against Cal State Fullerton (11/6)) and the first since Jalen McDaniels had 30 and 13 vs. UNLV on Jan. 26, 2019 & repeated it two games later (10th & 11th occasions overall).
- Recorded 27 pts and 11 rebs & matched a career high with 3 steals vs. Long Beach State (11/14).
- Set career highs against Washington (11/19) in points (34), free throws (14), free throw attempts (18), rebs (17), off. rebs (9), assists (3), field goals (10) and minutes (40:56).
- His 34 pts vs. Washington marked the first time since Aerick Sanders vs. Portland on Dec. 31, 2003 tha an Aztec finished a game with that point total.
- With two assists vs. California (11/25), he led the team for the second time in his career.
- Scored at least 15 points in seven straight games to start the season & double figures in all eight. Finished with his fifth double double of the season at UC San Diego (12/1). .
- Logged another double-double including his first career game with multiple 3-pointers at Grand . Canyon (12/5).
  - Led San Diego State with 17 points vs. Saint Katherine (12/19).

#### As a Senior (2022-23 Season)

- MW Rankings: No. 6 in assists-to-turnover ratio, No. 11 in assists
- One of two players nationally in 2022-23 to compete in at least 30 games with no more than one start, who shot at least 48.0 percent from the field, grab at least 200 rebounds and average at <u>least 7.9 points per game.</u>
- In three years before competing for SDSU (79 games) scored in double figures 8 times (4-4 record), vs. in 2022-23 (39 games) he did it 11 times and SDSU was 11-0 in those contests.
- Led SDSU in rebounds 13 times and in those games the Aztecs went 11-2.
- In games in which he grabs at least 5 rebounds, the Aztecs went 20-2.
- Committed one or fewer turnovers in 28 games (SDSU was 25-3 in those contests). First two career-double doubles came vs. Utah State & at the time all four 10+ rebounding games
- have come at SDSU.

#### As a Senior (2021-22 Season) Utilized his redshirt season

#### As a Junior at TCU (2020-21 Season)

- Played in 23 games, including his first start for the Horned Frogs vs. Providence (12/9).
- Ranked No. 5 on the team in points per game (5.8) despite playing fewer minutes than any of the top-9 regular players.

- As a Sophomore at TCU (2019-20 Season) Made his TCU debut vs. Air Force (11/18) after transferring from Ohio State.
- His .523 field goal percentage (23-of-44) ranked No. 2 on the squad. •
- 2.9 rebounds per game was 5th best on the team and tops among non-starters.

#### As a Freshman at Ohio State (2018-19 Season)

- Made his collegiate debut vs. Purdue Fort Wayne (11/11) and played in 26 games w/ two starts. Reached double-figure scoring three times, including season-highs of 16 points vs. Purdue Fort
- Wayne (11/11) and at Purdue (3/2).

#### Trending

- One of two players in the nation to average at least 22 points and nine rebounds while shooting at least 56.0 percent from the floor (also: Purdue's Zach Edey) and if you add in his eight 3-pointers, he is the only player with those minimums.
- Is the first Aztec to average 25.0 ppg over six games to open a season since at least the start of the 1996-97 campaign. Is the first Aztec since at least 1996-97 to have at least 34 pts and 17 rebs in a game and is the only player in Mountain West history to do it and shoot at least 50.0 percent.
- First player in Mountain West history to average 25.0+ points and 10.0+ rebounds over his first five games of a season. One of two players in the nation who is shooting at least 56.9 percent, pulling down at least 9.9 rebounds per game, while scoring at least 22.2 points per outing.
  - In games in which he grabs at least 5 rebounds in his career, his team is 39-11 & when he has done it as an Aztec, SDSU is 28-4.
- Averaged 5.1 ppg scorer & 3.6 rebounder in his first three seasons, in his last ten games he is averaging 22.2 points (56.9 FG%) and 9.9 rebounds. Started his career 0-of-18 from the bonus distance, but snapped the streak w/ his first collegiate triple vs. Cal State Fullerton (11/6/23).

LEDE	<u>e care</u>	<u>ER STATIS</u>	TICS												+ - at Ohi	o State *-	at TCU		
Year	G-GS	MinAvg.	FG-FGA	Pct.	3P-3PA	Pct.	FT-FTA	Pct.	OR	DR	Reb	Avg.	PF-D	AT	TO	BS	ST	Pts	Avg.
18-19+	26-2	171-6.6	18-47	.383	0-3	.000	41-55	.745	18	27	45	1.7	27-0	6	12	6	3	77	3.0
19-20*	30-0	348-11.6	23-44	.523	0-0	.000	36-51	.706	45	41	86	2.9	75-2	3	14	12	13	82	2.7
20-21*	23-1	350-15.2	49-91	.538	0-4	.000	35-50	.700	40	50	90	3.9	48-0	6	12	3	7	133	5.8
22-23	39-1	706-18.1	109-223	.489	0-9	.000	91-125	.728	80	125	205	5.3	75-1	37	39	14	19	309	7.9
<u>23-24</u>	10-10	328-32.8	78-137	.569	8-19	.421	58-76	.763	41	58	99	9.9	19-0	13	20	7	12	222	22.2
TOTAL	128-14	1,899-14.8	277-542	.511	8-35	.229	261-357	.731	224	301	525	4.1	244-3	65	97	42	54	823	6.4



		2023	-24	GAM	E-BY-	GAM	E STATI	STI	CS				
÷	Opponent	GS	MP	FG	3FG	FT	O-D-R	PF	TP	A	T0	S	B
t	CAL STATE FULLERTON	*	34	8-12	1-3	10-15	4-6-10	1	27	1	2	1	1
1	at Brigham Young	*	32	9-16	0-3	3-5	3-4-7	1	21	1	3	1	1
	LONG BEACH STATE	*	34	8-12	1-1	10-10	4-7-11	3	27	2	4	3	0
	vs. Saint Mary's	*	36	10-17	1-2	4-5	3-5-8	2	25	2	1	2	0
	vs. Washington	*	41	10-20	0-1	14-18	9-8-17	3	34	3	2	1	1
	vs. California	*	42	6-13	0-2	7-10	2-5-7	3	19	2	0	1	1
	POINT LOMA NAZARENI		29	5-8	1-2	4-5	4-9-13	2	15	0	4	1	1
	<u>at UC San Diego</u>	*	30	6-12	1-1	0-0	3-7-10	2	13	2	1	0	2
2	at Grand Canyon	*	35	9-16	2-3	4-6	6-4-10	2	24	0	2	1	0
4	UC IRVINE		INJ										
	SAINT KATHERINE	*	15	7-11	1-1	2-2	3-3-6	0	17	0	1	1	0
	STANFORD												
5	<u>at Gonzaga</u>												
	FRESNO STATE												
,	UNLV												
5	<u>at San Jose State</u>												
	at New Mexico												
	NEVADA												
	at Boise State												
	WYOMING												
1	at Colorado State												
1	UTAH STATE												
	at Air Force												
	<u>at Nevada</u>												
	COLORADO STATE												
	NEW MEXICO												
	<u>at Utah State</u>												
	at Fresno State												
2	SAN JOSE STATE												
t	at UNLV												
	BOISE STATE												
,													

#### MISCELLANEOUS STATS/SDSU-OHIO STATE-TCU RECORD

2023-2	24 Season		Career	SDSU/TCU/OSU
Category	Games	SDSU W/L	Games	W/L
Double-Figure Scoring	10	8-2	29	23-6
15-Point Games	9	7-2	14	10-4
Double Figure Rebounding	6	5-1	10	9-1
Double Doubles	6	5-1	8	7-1
Led TEAM in Scoring	8	6-2	16	12-4
Led TEAM in Rebounding	9	7-2	28	20-8
Led TEAM in Assists	1	1-0	2	2-0
Multiple Blocked Shots	1	1-0	8	8-0
Multiple Steals	2	2-0	9	7-2
One Turnover or Less	4	4-0	101	63-38

Consecutive Games	Current	Long
Consecutive Games Played	1	71
Without Fouling Out	21	60
Scoring A Point	32	31*
One Turnover or Less	1	23
* Donotos an activo stroak		

-				-	
μ	7	۲			ş
	u.		ш		

POINTS	
Season	24 vs. California (11/25/23)
Career	24 vs. California (11/25/23)

ICCROOIL	M J
Season	12 vs. UC Irvine (12/9/23)
Career	12 vs. UC Irvine (12/9/23)

#### Accie

<b>NJJIJIJ</b>	
Season	3 vs. Washington (11/19/23)
	3 vs. Cal State Fullerton (11/6/23)
Career	4 vs. Long Beach State (12/14/22)*
	4 vs. Utah (1/14/23)*

#### Field Goals

Season	7 vs. Saint Mary's (11/17/23)
Career	8 vs. Long Beach State (12/14/22)*

#### **Field Goals Attempted**

13 vs. Cal State Fullerton (11/6/23) Season Career 15 vs. Arizong (3/2/23)\*

#### Datus Etable Ca

I	Inree-PC	Sini riela Goals									
	Season	3 vs. Saint Katherine (12/19/23)									
		3 vs. Point Loma Nazarene (11/27/23)									
	3 vs. Point Loma Nazarene (11/27/2           3 vs. Saint Mary's (11/17/23)           Career         3 vs. Saint Katherine (12/19/23)           3 vs. Point Loma Nazarene (11/27/2										
	Career	3 vs. Saint Katherine (12/19/23)									
		3 vs. Point Loma Nazarene (11/27/23)									
		3 vs. Saint Mary's (11/17/23)									
		3 vs. Alabama State (11/10/22)*									

#### Three-Point FG Attempted

Season	6 vs. Point Loma Nazarene (11/27/23)
	6 vs. Long Beach State (11/14/23)
Career	6 vs. Point Loma Nazarene (11/27/23)
	6 vs. Long Beach State (11/14/23)

#### **Free Throws**

Career	10 vs. California (11/25/23) 10 vs. California (11/25/23)
<mark>Free Th</mark> Season Career	rows Attempted 10 vs. California (11/25/23) 10 vs. California (11/25/23)

#### Steals

3)
*
1

#### **Blocked Shots**

Season	2 at Brigham Young (11/10/23)
Career	2 at Brigham Young (11/10/23)
	2 vs. Utah (1/14/23)*
	2 vs. Colorado (1/12/23)*
	2 vs. Long Beach State (12/14/22)*
	2 vs. Tennessee (11/24/22)*

#### **Minutes Played**

Season	39:55 vs. California (11/25/23)
Career	40 vs. Tennessee (11/24/22)*

### HONORS

#### 2023-24

SoCal Showcase Most Valuable Player Mountain West Newcomer of the Year Blue Ribbon Yearbook - Newcomer of the Year

#### 2022-23

#### Pac-12 Sixth Player of the Year

## 4 • REESE WATERS $GUARD \bullet 6-6 \bullet 212 \bullet JUNIOR - TR$ LONG BEACH, CALIF. (ST. BERNARD HIGH/SOUTHERN CALIFORNIA)

SDSU Record: 9-2 (.818) MW Record: 0-0

#### Quick Hits

.

- A transfer who is immediately available and has two years of eligibility remaining.
- Reigning Pac-12 Sixth Player of the Year. ٠
- 2023 SoCal Showcase Most Valuable Player

#### As a Junior (2023-24 Season)

- Made his Aztec debut vs. Cal State Fullerton (11/6) w/ 15 points, 3 assists & 2 steals.
- Vs. Long Beach State (11/14), recorded 15 points for the third consecutive game. .
- Scored 19 points on 7/9 shooting vs. Saint Mary's (11/17) to set a season high. .
  - Matched a career high with six free throws against Washington (11/19).
- Set career highs in points (24) and rebounds (7) vs. California (11/25).
- Tied his career high with three 3-pointers against Point Loma Nazarene (11/27). •
- Grabbed exactly four rebounds for the third straight game at Grand Canyon (12/5).
- Set a career-high with 12 rebounds and recorded his first career double-double with 11 points vs. . UC Irvine (12/9).
- Reached the 15 point threshold for the first time in five games against Saint Katherine (12/19).

#### As a Sophomore (2022-23 Season)

- Earned his first career start in the season opener, vs. Florida Gulf Coast (11/7), and then started the next six contests, as well as the team's regular-season finale vs. Arizona State (3/4).
- Averaged 9.8 points and 3.2 rebounds in 25.3 minutes per game. Added 33 assists, 21 steals and 12 blocks in 734 minutes
- Shot 102-of-233 (43.8 percent), 24-of-81 from distance (29.6 percent), & 55-of-71 from the line (77.5 percent).
  - Scored in double figures in 13 times, including a career-high 20 vs. Long Beach State (12/14).
- Shot 40.0 percent or better in 15 contests, including a 7-of-7 effort at No. 10 UCLA (1/5). .
- Established a career-high when he made three 3-pointers vs. Alabama State (11/10). .
- In four games pulled down a career-best six rebounds at California (11/30), vs. Utah (1/14), at Utah (2/25) and vs No. 8 Arizona (3/2).
- Dished out a season-best four assists vs. Long Beach State and Utah among 10 multi-assist games, including a season-high two assists vs. Mount Saint Mary's (11/18), Cal State Fullerton (12/7), Long Beach State, No. 19 Auburn (12/18), Washington State (12/2) and Stanford.
- Set and then equaled a career-best two blocks vs. No. 22 Tennessee (11/24), Long Beach State, Colorado (1/12) and Utah.
- Saw a career-high 40 minutes of action vs. Tennessee.

#### As a Freshman (2021-22 Season)

- Appeared in 33 of the team's 34 games, all off the bench.
- Averaged 4.8 points and 1.8 rebounds in 13.8 minutes per game.
- Led the Trojans in both three-point (46.0 percent) and free throw shooting (86.4 percent on 38of-44).
- In games in which he attempted multiple field goals, the team went 20-5 and he shot 46.2 percent (49-of-106).
- When he grabbed at least three rebounds, the team posted an 11-2 mark.

#### As a Freshman (2020-21 Season)

- Joined the team in midseason and made his collegiate debut against Santa Clara (12/29) hitting
- his first shot attempt, a 3-pointer, and grabbing a rebound while scoring five points in five minutes.
- Played a season-best 10 minutes vs. Stanford (3/3), where he grabbed a season-high two rebounds.

#### Trending

- In his last 18 games (seven as a Trojan), has averaged 13.2 points on 76-of-168 shooting from the floor (45.2 percent), including 30-of-64 from the bonus distance (46.9 percent), 4.2 rebounds and 1.2 assists.
- Has knocked down multiple 3-pointers in 19 college games and his team is 16-3 when he does and in those games he is hitting treys at a 59.7 percent clip (43-of-72).
- In the 19 career games (15-4) in which he records at least two assists, he is averaging 11.2 points, 2.6 rebounds and 2.3 assists.
- In his first 45 career games, averaged 4.0 points, 1.6 rebounds & 0.4 assists vs. the last 38 games in which those numbers have gone up to 11.1 points, 3.5 rebounds & 1.3 assists, which includes 14.2 points, 4.1 rebounds and 0.8 assists in 11 games as an Aztec.
  - Has scored in double figures in 11 of the last 12 games, including nine-of-ten to start his Aztec career.
  - Ranks No. 1 in free throw percentage (1.000) in the nation and has attempted more free throws (40) without a miss to start the season than any player in the country.

WAT	WATERS' CAREER STATISTICS																		
Year	G-GS	MinAvg.	FG-FGA	Pct.	3P-3PA	Pct.	FT-FTA	Pct.	OR	DR	Reb	Avg.	PF-D	AT	TO	BS	ST	Pts	Avg.
20-21*	10-0	33-3.3	2-8	.250	1-6	.167	0-0	.000	2	4	6	0.6	6-0	0	2	1	0	5	0.5
21-22*	33-0	454-13.8	49-111	.441	23-50	.496	38-44	.864	21	38	59	1.8	45-2	18	21	6	13	159	4.8
22-23*	29-8	734-25.3	102-233	.438	24-81	.296	55-71	.775	22	71	93	3.2	62-0	33	55	12	21	283	9.8
<u>23-24</u>	11-10	325-29.5	48-107	.449	20-42	.476	40-40	1.000	1	44	45	4.1	16-0	16	11	4	11	156	14.2
TOTAL	83-18	1,546-18.6	201-459	.438	68-179	.380	133-155	.858	46	157	203	2.4	129-2	67	89	23	45	603	7.3

#### 2023-24 GAME-BY-GAME STATISTICS

	2020	2	JAIM		0/10			105				
Opponent	GS	MP	FG	3FG	FT	O-D-R	PF	TP	A	TO	S	B
CAL STATE FULLERTON	*	34	5-13	2-5	3-3	0-3-3	0	15	3	1	2	0
at Brigham Young	*	36	5-11	1-3	4-4	0-4-4	3	15	2	2	2	2
LONG BEACH STATE	*	22	5-10	3-6	2-2	1-1-2	4	15	1	1	0	0
<u>vs. Saint Mary's</u>	*	32	7-9	3-4	2-2	0-4-4	1	19	2	1	1	0
<u>vs. Washington</u>	*	37	3-11	1-5	6-6	0-0-0	3	13	2	0	0	1
vs. California	*	40	6-11		0-10	0-7-7	0	24	0	1	2	0
POINT LOMA NAZAREN	E *	23	4-9	3-6	3-3	0-4-4	2	14	2	3	1	0
at UC San Diego		17	2-7	0-2	0-0	0-4-4	1	4	0	1	0	1
at Grand Canyon	*	34	2-9	1-4	6-6	0-4-4	2	11	1	0	1	0
UC IRVINE	*	35	3-7	1-1	4-4	0-12-12	0	11	1	1	1	0
SAINT KATHERINE	*	15	6-10	3-3	0-0	0-1-1	0	15	2	0	1	0
STANFORD												
at Gonzaga												_
FRESNO STATE												
UNLV												
at San Jose State												
at New Mexico												
NEVADA												_
at Boise State												
WYOMING												
at Colorado State												
UTAH STATE												
at Air Force												_
<u>at Nevada</u>												
COLORADO STATE												
NEW MEXICO												
at Utah State												
at Fresno State												_
SAN JOSE STATE												
at UNLV												
BOISE STATE												

#### MISCELLANEOUS STATS/SDSU-SOUTHERN CALIFORNIA RECORD

2023-	24 Season		Career	SDSU/USC		
Category	Games	SDSU W/L	Games	W/L		
Double-Figure Scoring	10	8-2	26	19-7		
15-Point Games	6	5-1	13	8-5		
Led TEAM in Scoring	1	1-0	5	3-2		
Led TEAM in Rebounding	2	2-0	2	2-0		
Led TEAM in Assists	0	0-0	1	1-0		
Multiple Steals	3	2-1	12	11-1		
One Turnover or Less	9	8-1	59	47-12		

Consecutive Games	Current	Lon
Consecutive Games Played	18	2
Without Fouling Out	44	44
Scoring A Point	46	46
One Turnover or Less	4	1
* - Denotes an active streak		



#### SEASON HIGHS

r units	
Season	5 vs. Washington (11/19/23)
Career	8 vs. Occidental (12/2/22)

#### Rebounds

6 vs. Saint Katherine (12/19/23) Season Career 6 vs. Saint Katherine (12/19/23)

#### <u>Assists</u>

4 vs. Saint Mary's (11/7/23) Season 6 vs. Occidental (12/2/22) Career

#### **Field Goals**

2 vs. Washington (11/19/23) Season 3 vs. Kennesaw State (12/12/22) Career 3 vs. Occidental (12/2/22)

#### **Field Goals Attempted**

Season	4 at Grand Canyon (12/5/23)
	4 vs. California (11/25/23)
Career	9 vs. Occidental (12/2/22)

#### Three-Point Field Goals

Season	1 vs. Point Loma Nazarene (11/27/23)
	1 vs. Washington (11/19/23)
Career	2 vs. Occidental (12/2/22)

#### **Three-Point FG Attempted**

Season	4 vs. California (11/25/23)
Career	7 vs. Occidental (12/2/22)

#### **Free Throws**

Season	4 vs. California (11/25/23)
Career	4 vs. California (11/25/23)

#### **Free Throws Attempted**

Season	4 vs. California (11/25/23)
Career	4 vs. California (11/25/23)

#### **Steals**

Season	2 vs. UC Irvine (12/9/23)
	2 at Grand Canyon (12/5/23)
Career	2 vs. UC Irvine (12/9/23)
	2 at Grand Canyon (12/5/23)

#### **Blocked Shot**

Season	1 vs. Saint Mary's (11/17/23)
	1 vs. Cal State Fullerton (11/6/23)
Career	1 vs. Saint Mary's (11/17/23)
	1 vs. Cal State Fullerton (11/6/23)

#### **Minutes Played**

21:10 vs. Saint Katherine (12/19/23) Season 21:10 vs. Saint Katherine (12/19/23) Career

MILES BYRD

#### GUARD • 6-7 • 185 • SOPHOMORE - SQ STOCKTON, CALIF. (LINCOLN HIGH)

SDSU Record: 11-1 (.917) MW Record: 0-0

#### **Quick Hits**

A four-star prospect according to 247Sports.com who was rated, at the time of his signing, the No. 89 recruit nationally, the No. 20 shooting guard and No. 10 overall in California.

#### As a Sophomore (2023-24 Season)

- Pulled down a career-best three rebounds vs. Cal State Fullerton (11/6).
- Tied for the team lead with four assists vs. Saint Mary's (11/17), a career best.
- Scored a season-best five points against Washington (11/19), incl. his first trey of the campaign. Set a career high for free throws (4) while matching a career high for rebounds (3) vs. California . (11/25).
- Recorded multiple steals for the first time in his career while matching a career-high with three rebounds at Grand Canyon (12/5).
- Logged multiple steals for the second consecutive game against UC Irvine (12/9).
- Grabbed a career-high six rebounds vs. Saint Katherine (12/19). .

#### As a Freshman (2022-23)

- Collegiate debut came vs Cal State Fullerton (11/7) where he knocked down his first FG attempt.
- Scored a season-high eight points, incl. a season-best two 3-pointers, and dished out a season-high six assists vs. Occidental (12/2).
- Was 3-of-3 vs. Kennesaw State (12/12), the second game, out of three appearances, where he is perfect from the floor (also: vs. Cal State Fullerton).
- Appeared in back-to-back games (vs. Kennesaw State & UC San Diego) for the first time in his college career.

#### **High School**

- A 2022 graduate of Lincoln High School in Stockton, California.
- A four-star prospect according to 247Sports.com who was rated, at the time of his signing, the No. 89 recruit nationally, the No. 20 shooting guard and No. 10 overall in California.
- In his senior campaign he averaged 17.2 points, 5.2 rebounds, 3.3 assists, 2.8 steals and 1.2 blocks according to MaxPreps.
- As a senior was a McDonald's All-American nominee, named first team All-Northern California by MaxPreps, first-team all-state by CalHiSports and the SacHiSports Winter Player of the Year, TCAL co-Most Valuable Player of the Year.
- In three varsity seasons, according to MaxPreps, his teams went 58-11, including 26-4 in Tri-City . Athletic League (TCAL) action and, as a senior, won the TCAL title for the first time since 2018 and its first playoff game since 2013.
- He led the program to the state playoffs for the first time since 1982.
- In the classroom, earned inclusion on the West team of the All-Academic All-America Game as a senior and was an honor roll designee in six of his eight high school semesters
- In a shortened junior campaign, due to COVID, he averaged 16.8 points, 6.8 rebounds 3.5 assists, 3.5 steals and 2.2 blocks
- Chose San Diego State over the likes of Villanova, Washington, Minnesota, Saint Mary's, and Colorado State among others.

#### Tre<u>nding</u>

- When he hits multiple field agals, the team is 3-0 and he is knocking down shots at a 53.3 percent rate (8-of-15).
- When he dishes out at least two assists in a game, the team is 3-0.

#### 2023-24 GAME-BY-GAME STATISTICS

-												
Opponent	GS	MP	FG	3FG	FT	0-D-R	PF	TP	<u>A</u>	TO	S	<u></u>
CAL STATE FULLERTON		19	0-3	0-3	1-2	0-3-3	2	1	2	3	1	1
at Brigham Young		INJ										_
LONG BEACH STATE		INJ										
vs. Saint Mary's		11	1-3	0-2	0-0	0-2-2	2	2	4	0	<u> </u>	1
vs. Washington		9	2-3	1-2	0-1	1-1-2	2	5	1	0	1	0
<u>vs. California</u>		13	0-4	0-4	4-4	0-3-3	1	4	0	1	0	0
POINT LOMA NAZARENE		7	1-3	1-3	0-0	0-1-1	1	3	0	0	0	0
at UC San Diego		INJ										
at Grand Canyon		9	1-4	0-2	0-0	1-2-3	2	2	0	1	2	0
UC IRVINE		9	0-1	0-1	2-2	0-0-0	2	2	0	1	2	0
SAINT KATHERINE		21	1-3	0-1	1-1	1-5-6	1	3	1	1	0	0
STANFORD												
at Gonzaga												
FRESNO STATE												
UNLV												
<u>at San Jose State</u>												
at New Mexico												
NEVADA												
<u>at Boise State</u>												
WYOMING												
at Colorado State												
UTAH STATE												
at Air Force												_
at Nevada												
COLORADO STATE												
NEW MEXICO												
at Utah State												
at Fresno State												
SAN JOSE STATE												_
at UNLV												_
BOISE STATE												

2023-	24 Season	Career							
Category	Games	SDSU W/L	Games	SDSU W/L					
Double-Figure Scoring	0	0-0	0	0-0					
15-Point Games	0	0-0	0	0-0					
Led SDSU in Scoring	0	0-0	0	0-0					
Led SDSU in Rebounding	0	0-0	0	0-0					
Led SDSU in Assists	1	1-0	1	1-0					
Multiple Three-Pointers	0	0 -0	1	1-0					
One Turnover or Less	7	6 -1	10	9-1					

Consecutive Games	Current	Long
Consecutive Games Played	3	4
Without Fouling Out	12	12*
Scoring A Point	8	8*
At Least One Three-Pointer	-	1
One Turnover or Less	7	7*
* - Denotes an active streak		

BYRD	) CARE	ER STATIS	TICS																
Year	G-GS	MinAvg.	FG-FGA	Pct.	3P-3PA	Pct.	FT-FTA	Pct.	OR	DR	Reb	Avg.	PF-D	AT	TO	BS	ST	Pts	Avg.
22-23	4-0	40-10.0	7-13	.538	2-7	.286	1-2	.500	0	2	2	0.5	3-0	6	4	0	2	17	4.3
23-24	8-0	98-12.3	6-24	.250	2-18	.111	8-10	.800	3	17	20	2.5	13-0	8	7	2	7	22	2.8
TOTAL	12-0	138-11.5	13-37	.351	4-25	.160	9-12	.750	3	19	22	1.8	16-0	14	11	2	9	39	3.3



Points Season

season

Rebounds Season 1 vs. Saint Katherine (12/19/23)

Assists Season

Field Goals Season

Field Goals Attempted Season 2 vs. Saint Katherine (12/19/23)

Three-Point Field Goals Season

Three-Point FG Attempted Season 3 vs. Saint Katherine (12/19/23)

Free Throws Season

Free Throws Attempted Season

Steals Season

Blocked Shots Season

Minutes Played Season 8:59 vs. Saint Katherine (12/19/23)



# **24** • RYAN SCHWARZ

#### GUARD • 6-1 • 175 • JUNIOR - HS ORINDA, CALIF. (MIRAMONTE HIGH)

SDSU Record: 2-0 (1.000) MW Record: 0-0

#### Quick Hits

 A non-scholarship player who has been a member of the program since the start of the 2021-22 season as a student manager.

#### As a Junior (2023-24 Season)

- Made his college debut in two minutes of action vs. Cal State Fullerton (11/6).
- Grabbed his first career rebound in nine minutes against Saint Katherine (12/19).

#### High School

- A 2021 graduate of Miramonte High School in Orinda, Calif.
- A three-year letterwinner who, as a senior, earned first-team All-Diablo Athletic League (DAL) honors and was named the team's most inspirational player.
- In his junior season, he garnered the squads most improved player award and second-team All-DAL designation.
- In each of his four years at Miramonte High, he participated in Boys Team Charity, a volunteer service organization dedicated to developing an altruistic spirit in young men through active participation in philanthropic projects in their communities.
- Chose San Diego State over UC Santa Cruz and Cal Lutheran among others.

#### 2023-24 GAME-BY-GAME STATISTICS

Opponent	GS	MP	FG	3FG	FT	O-D-R	PF	TP	A	TO	s	B
CAL STATE FULLERTON		2	0-0	0-0	0-0	0-0-0	0	0	0	0	0	0
at Brigham Young		DNP										
LONG BEACH STATE		INJ										
vs. Saint Mary's		INJ										
vs. Washington		INJ										
vs. California		INJ										
POINT LOMA NAZARENE		INJ										_
at UC San Diego		INJ										
at Grand Canyon		DNP										
UC IRVINE		DNP										
SAINT KATHERINE		9	0-3	0-2	0-0	0-1-1	0	0	0	3	0	0
STANFORD												
at Gonzaga												
FRESNO STATE												
UNLV												
at San Jose State												
at New Mexico												
NEVADA												
at Boise State												
WYOMING												
at Colorado State												
UTAH STATE												
at Air Force												
<u>at Nevada</u>												
COLORADO STATE												
NEW MEXICO												
<u>at Utah State</u>												
at Fresno State												
SAN JOSE STATE												
at UNLV												
BOISE STATE												

2023-	24 Season		Career	
Category	Games	SDSU W/L	Games	SDSU W/L
Double-Figure Scoring	0	0-0	0	0-0
15-Point Games	0	0-0	0	0-0
Led SDSU in Scoring	0	0-0	0	0-0
Led SDSU in Rebounding	0	0-0	0	0-0
Led SDSU in Assists	0	0-0	0	0-0
Multiple Three-Pointers	0	0-0	0	0-0
One Turnover or Less	1	1-0	1	1-0

Consecutive Games	Current	Long
Consecutive Games Played	1	1*
Without Fouling Out	2	2*
Scoring A Point	-	
At Least One Three-Pointer	-	-
One Turnover or Less	-	1
* - Denotes an active streak		

-		CAREER S																	
Year	G-GS	MinAvg.	FG-FGA	Pct.	3P-3PA	Pct.	FT-FTA	Pct.	OR	DR	Reb	Avg.	PF-D	AT	TO	BS	ST	Pts	Avg.
23-24	2-0	11-5.5	0-3	.000	0-2	.000	0-0	.000	0	1	1	0.5	0-0	0	3	0	0	0	0.0

#### **SEASON HIGHS**

-				-	
μ	2	ī			r
	U	L	ш	L	E

r units	
Season	16 vs. Washington (11/19/23)
Career	16 vs. Washington (11/19/23)

#### Rebounds

Season	8 vs. Washington (11/19/23)
Career	8 vs. Washington (11/9/23)
	8 vs. Occidental (12/2/22)

#### Assists

Season	3 vs. Saint Katherine (12/19/23)
Career	3 vs. Saint Katherine (12/19/23)
	3 vs. Kennesaw State (12/12/22)
	3 vs. Occidental (12/2/22)

#### **Field Goals**

Season5 at UC San Diego (12/1/23)Career5 at UC San Diego (12/1/23)

#### **Field Goals Attempted**

Season	8 vs. Washington (11/19/23)
	8 vs. Cal State Fullerton (11/6/23)
Career	8 vs. Washington (11/19/23)
	8 vs. Cal State Fullerton (11/6/23)

#### **Three-Point Field Goals**

Season	3 at UC San Diego (12/1/23)
	3 vs. Washington (11/19/23)
Career	3 at UC San Diego (12/1/23)
	3 vs. Washington (11/19/23)

#### **Three-Point FG Attempted**

Season	4 at UC San Diego (12/1/23)
	4 vs. Long Beach State (11/14/23)
	4 vs. Cal State Fullerton (11/6/23)
Career	4 at UC San Diego (12/1/23)
	4 vs. Long Beach State (11/14/23)
	4 vs. Cal State Fullerton (11/6/23)
	4 vs. Kennesaw State (12/12/22)

#### Free Throws

Season	6 vs. Long Beach State (11/14/23)
Career	6 vs. Long Beach State (11/14/23)

#### Free Throws Attempted

Season	6 vs. Washington (11/19/23)
	6 vs. Long Beach State (11/14/23)
Career	6 vs. Washington (11/19/23)
	6 vs. Long Beach State (11/14/23)

#### Steals

I	Season	4 at Brigham Young (11/10/23)
	Career	4 at Brigham Young (11/10/23)

#### **Blocked Shots**

Season	4 vs. Saint Mary's (11/17/23)
Career	4 vs. Saint Mary's (11/17/23)

#### **Minutes Played**

Season Career	35:23 vs. Washington (11/19/23) 35:23 vs. Washington (11/19/23)



# **25** • ELIJAH SAUNDERS

#### FORWARD • 6-8 • 225 • SOPHOMORE - SQ Phoenix, Ariz. (Sunnyslope High)

SDSU Record: 22-5 (.815) MW Record: 6-1 (.857)

## Quick Hits • A four-star prospect by 247Sports.com who was ranked No. 115 at his position nationally and No. 23 at power forward and No. 8 in Arizona at the time of his signing.

#### As a Sophomore (2023-24 Season)

- First career start vs. Cal State Fullerton (11/6) & established a then career-high w/ 9 points.
- Played a CH 25 minutes at Brigham Young (11/10) while dishing out a season-best two dimes.
  Versus Long Beach State (11/14) reached double figures for the first time w/ 11 points while setting a career high going 6-of-6 from the line.
  - Recorded a career high four blocks vs. Saint Mary's (11/17).
- Dropped a career high 16 points against Washington (11/17).
- Set career-highs in made baskets (5) and made 3-pointers (3) at UC San Diego (12/1).
- Matched a season-high with two assists vs. UC Irvine (12/9).
- Tied a career-high with three assists against Saint Katherine (12/19).

#### As a Freshman (2022-23)

- Made his collegiate debut vs. Cal State Fullerton (11/7) playing nine minutes.
- Scored his first collegiate points vs. Occidental (12/2), also hauled in a game-best eight rebounds and recorded three assists.
- In hitting his first two 3-ptrs of the year, set a season-best w/ 6 points vs. Kennesaw State (12/12).

#### <u>High School</u>

- A 2022 graduate of Sunnyslope High School in Phoenix, Arizona.
- As a senior, averaged 22.3 points, 8.4 rebounds, and 2.4 assists per game according to MaxPreps and had 11 double doubles.
- Physically is ready to play immediately and can score from all three levels.
- In three seasons at Sunnyslope, according to MaxPreps, his teams went 69-10, including 23-3 in league play & never finished worse than second place and won the 2021 6A state championship and 2021-22 6A Southwest title finishing ranked No. 6 in the state.
- The Arizona Republic honored him with inclusion on its All-Arizona team following both his junior and senior campaigns.
- Chose San Diego State over the likes of Miami, Notre Dame, South Carolina, St. John's and Virginia, and multiple teams in the Mountain West.

#### <u>Trending</u>

- Collected five of his six career blocks in two games (vs. Saint Mary's & Washington), including a career-high 4 vs. Saint Mary's (11/17).
- In 11 starts this season, is averaging 7.8 points, 4.6 rebounds while shooting 44.8 percent (30-of-67) vs. 0.9 points, 1.1 rebounds while shooting 27.8 percent (5-of-18) in 16 games last season.
- 12 consecutive appearances, from vs. Connecticut-to-vs. Saint Katherine, is the longest such streak of his career.
- In a small sample size, when he grabs at least four rebounds, the team is 9-1.
- Reached double figure scoring in three of the last nine games, after not getting there in his first 18 career games.

#### 2023-24 GAME-BY-GAME STATISTICS

		210	7		0/111			100				
Opponent	GS	MP	FG	3FG	FT	O-D-R	PF	TP	A	TO	S	B
CAL STATE FULLERTON	*	18	4-8	1-4	0-0	1-4-5	3	9	1	2	2	0
<u>at Brigham Young</u>	*	25	3-7	0-2	0-0	1-3-4	4	6	2	1	4	0
LONG BEACH STATE	*	25	2-7	1-4	6-6	2-4-6	3	11	0	1	0	0
<u>vs. Saint Mary's</u>	*	24	2-3	0-1	0-0	2-3-5	3	4	0	2	0	4
vs. Washington	*	35	4-8	3-3	5-6	3-5-8	2	16	1	1	1	1
vs. California	*	30	2-6	1-3	2-2	1-4-5	4	7	2	0	0	0
POINT LOMA NAZARENI		22	2-6	0-2	0-0	2-2-4	0	4	2	0	0	0
at UC San Diego	*	31	5-6	3-4	0-0	2-3-5	1	13	1	2	0	0
at Grand Canyon	*	23	2-7	1-3	0-0	1-1-2	3	5	0	0	0	0
UC IRVINE	*	20	3-6	1-3	0-0	1-3-4	3	7	2	2	0	0
SAINT KATHERINE	*	13	1-3	0-1	2-2	1-2-3	0	4	3	0	1	0
STANFORD												
at Gonzaga												_
FRESNO STATE												
UNLV												
at San Jose State												
at New Mexico												
NEVADA												_
at Boise State												
WYOMING												
at Colorado State												
UTAH STATE												
at Air Force												_
<u>at Nevada</u>												
COLORADO STATE												
NEW MEXICO												
at Utah State												
at Fresno State												_
SAN JOSE STATE												
at UNLV												
BOISE STATE												

#### MISCELLANEOUS STATS/SAN DIEGO STATE RECORD

2023-	24 Season		Career	
Category	Games	SDSU W/L	Games	SDSU W/L
Double-Figure Scoring	3	3-0	3	3-0
15-Point Games	1	1-0	1	1-0
Led SDSU in Scoring	0	0-0	0	0-0
Led SDSU in Rebounding	0	0-0	1	1-0
Led SDSU in Assists	2	2-0	2	2-0
Multiple Three-Pointers	2	2-0	3	3-0
One Turnover or Less	7	5-2	22	17-5

Consecutive Games	Current	Long
Consecutive Games Played	12	12*
Without Fouling Out	28	28*
Scoring A Point	11	1]*
At Least One Three-Pointer	-	3
One Turnover or Less	1	13
* - Denotes an artive streak		

#### SAUNDERS CAREER STATISTICS

JAUI	IN FILD	VANEEN J																	
Year	G-GS	MinAvg.	FG-FGA	Pct.	3P-3PA	Pct.	FT-FTA	Pct.	OR	DR	Reb	Avg.	PF-D	AT	TO	BS	ST	Pts	Avg.
22-23	16-0	92-6.1	5-18	.278	2-11	.182	2-6	.333	5	12	17	1.1	3-0	8	8	1	1	14	0.9
<u>23-24</u>	11-11	266-24.2	30-67	.448	11-30	.367	15-16	.938	17	34	51	4.6	26-0	14	11	5	8	86	7.8
TOTAL	27-11	355-13.1	35-85	.412	13-41	.317	17-22	.773	22	46	68	2.5	29-0	22	19	6	9	100	3.7

#### **SEASON HIGHS**

Points Season

Rebounds

Season 1 vs. Saint Katherine (12/19/23)

Assists Season

Field Goals Season

Field Goals Attempted Season 1 vs. Saint Katherine (12/19/23)

Three-Point Field Goals Season

Three-Point FG Attempted
Season

Free Throws Season

Free Throws Attempted Season

<u>Steals</u> Season

Blocked Shots

Season

Minutes Played Season 4:52 vs. Saint Katherine (12/19/23)



# 32 • DESAI LOPEZ (DEH-sigh)

GUARD • 6-3 • 195 • JUNIOR - TR FREMONT, CALIF. (SAINT FRANCIS HIGH/COLLEGE OF SAN MATEO)

SDSU Record: 2-0 (1.000) MW Record: 0-0

#### Quick Hits

• A non-scholarship player who is in his first year as an Aztec.

#### As a Junior (2023-24 Season)

- Made his college debut in two minutes of action vs. Point Loma Nazarene (11/27).
- Grabbed his first collegiate rebound in five minutes against Saint Katherine (12/19).

#### College of San Mateo (2021-22 season)

- A starter in 19 of 26 appearances.
- Averaged 6.5 points, 4.4 rebounds, 2.0 assists and 0.8 steals per game for a team that posted a 20-9 record.

#### <u>High School</u>

- A 2019 graduate of Saint Francis High School in Mountain View, Calif.
- A two-year letterwinner.

#### 2023-24 GAME-BY-GAME STATISTICS

					-	-						
Opponent	GS	MP	FG	3FG	FT	O-D-R	PF	TP	Α	TO	S	B
CAL STATE FULLERTON		DNP										
<u>at Brigham Young</u>		DNT										
LONG BEACH STATE		DNP										_
<u>vs. Saint Mary's</u>		DNT										
<u>vs. Washington</u>		DNT										
<u>vs. California</u>		DNT										
POINT LOMA NAZARENE		2	0-0	0-0	0-0	0-0-0	0	0	0	0	0	0
<u>at UC San Diego</u>		DND										
at Grand Canyon		DNT										
UC IRVINE		DNP										
SAINT KATHERINE		5	0-1	0-0	0-0	0-1-1	0	0	0	1	0	0
STANFORD												
<u>at Gonzaga</u>												
FRESNO STATE												
UNLV												
at San Jose State												
at New Mexico												
NEVADA												
at Boise State												
WYOMING												
at Colorado State												
UTAH STATE												
at Air Force												_
<u>at Nevada</u>												
COLORADO STATE												
NEW MEXICO												
at Utah State												
at Fresno State												
SAN JOSE STATE												
at UNLV												
BOISE STATE												

#### MISCELLANEOUS STATS/SAN DIEGO STATE RECORD

2023-	24 Season		Career	
Category	Games	SDSU W/L	Games	SDSU W/L
Double-Figure Scoring	0	0-0	0	0-0
15-Point Games	0	0-0	0	0-0
Led SDSU in Scoring	0	0-0	0	0-0
Led SDSU in Rebounding	0	0-0	0	0-0
Led SDSU in Assists	0	0-0	0	0-0
Multiple Three-Pointers	0	0-0	0	0-0
One Turnover or Less	2	2-0	2	2-0

Consecutive Games	Current	Long
Consecutive Games Played	1	1*
Without Fouling Out	2	2*
Scoring A Point	-	
At Least One Three-Pointer	-	
One Turnover or Less	2	2*
* - Denotes an active streak		

LOPEZ CAREER STATISTICS Year G-GS Min.-Avg. FG-FGA Pct. 3P-3PA Pct. FT-FTA Pct. OR DR Reb Avg. PF-D AT TO BS ST Pts Avg. 2-0 .000 0.5 0 23-24 7-3.5 0-1 0-0 .000 0-0 .000 0 1 1 0-0 0 1 0 0 0.0

Point:

```
4 vs. Saint Katherine (12/19/23)
Season
           4 at UC San Diego (12/1/23)
           4 vs. Point Loma Nazarene (11/27/23)
           4 vs. Saint Mary's (11/17/23)
```

#### Rebounds Season 9 vs. Saint Katherine (12/19/23)

<u>Assists</u>

2 vs. Long Beach State (11/14/23) Season

#### **Field Goals** Season

2 vs. Saint Katherine (12/19/23) 2 at UC San Diego (12/1/23) 2 vs. Point Loma Nazarene (11/27/23) 2 vs. Saint Mary's (11/17/23)

#### Field Goals Attempted

4 vs. Saint Katherine (12/19/23) Season 4 vs. Long Beach State (11/14/23)

Three-Point Field Goals Season

Three-Point FG Attempted

1 at UC San Diego (12/1/23) Season 1 vs. Long Beach State (11/14/23)

**Free Throws** 1 vs. Cal State Fullerton (11/6/23) Season

#### Free Throws Attempted

**Steals** 

2 vs. Cal State Fullerton (11/6/23)

3 vs. Long Beach State (11/14/23) Season

**Blocked Shots** 

Season

Season

#### Season 3 vs. UC Irvine (12/9/23)

Minutes Played 15:32 vs. Saint Mary's (11/17/23)



# MILES HEIDE (HIGH-dee)

#### FORWARD • 6-10 • 224 • FRESHMAN - HS NORTH BEND, WASH. (MOUNT SI HIGH)

SDSU Record: 9-2 (.818) MW Record: 0-0

#### **Quick Hits** • Last name pronounced HIGH-dee

 A three-star prospect by 247Sports.com who was ranked No. 218 nationally and No. 32 at power forward and No. 3 in Washington.

#### As a Freshman (2023-24 Season)

- Made his college debut vs. Cal State Fullerton (11/6) w/ three points and five boards.
- . Notched his first career assists (2) and set season-high with 3 steals vs. Long Beach State (11/14).
- Set a season-high four points while getting his first college block vs. Saint Mary's (11/17). •
- Made his only attempt in a win over California (11/25).
- Put together his first career multi-block game against Point Loma Nazarene (11/27). ٠
  - Made multiple shots for the third time in his career at UC San Diego (12/1).
- Made his first career start and set a career-high with three blocks vs. UC Irvine (12/9). . Grabbed a career-high nine rebounds against Saint Katherine (12/19). •

#### High School

٠

- A 2023 graduate of Mount Si High School in Snoqualmie, Washington.
- As a senior, averaged 17.4 points (shooting 68.7 percent), 13.4 rebounds, 2.7 assists and 2.0 blocks per game according to MaxPreps and had 26 double doubles in 29 games.
- Named the 2022-23 4A KingCo Player of the Year.
- In three seasons at Mount Si (not including 2020-21 due to the COVID-19 pandemic), according • to MaxPreps, his teams went 76-9, including 44-1 in league play & won three 4A KingCo championships and won the 2020 4A state championship and was the state runner-up in 2022 and finished fourth in 2023.
- Chose San Diego State over offers from Brigham Young, Iowa, Washington State, and multiple teams in the Mountain West among others.

### Trending

- Has scored in nine of his first 11 games as an Aztec.
- In his last eight games is shooting 64.7 percent (11-of-17) from the field, scoring 2.8 points & MISCELLANEOUS STATS/SAN DIEGO STATE RECORD • grabbing 2.6 boards. .
- In five of ten games in which he has attempted at least one field goal, he has been perfect from the field

2023-24 GAME-BY-GAME STATISTICS

Opponent	GS	MP	FG	3FG	FT	O-D-R	PF	TP	A	TO	s	B
CAL STATE FULLERTON		9	1-1	0-0	1-2	3-2-5	1	3	0	2	0	0
at Brigham Young		8	0-0	0-0	0-0	0-1-1	2	0	0	1	1	0
LONG BEACH STATE		11	1-4	0-1	0-1	2-0-2	1	2	2	1	3	0
vs. Saint Mary's		16	2-2	0-0	0-1	2-2-4	2	4	0	0	0	1
vs. Washington		6	1-3	0-0	0-0	2-0-2	1	2	0	0	0	0
vs. California		6	1-1	0-0	0-0	0-0-0	0	2	0	0	0	0
POINT LOMA NAZARENE		9	2-2	0-0	0-0	0-1-1	2	4	0	1	0	2
at UC San Diego		13	2-3	0-1	0-0	0-1-1	0	4	1	0	0	0
at Grand Canyon		7	1-1	0-0	0-0	1-0-1	0	2	0	0	0	0
UC IRVINE	*	13	0-1	0-0	0-0	1-2-3	4	0	0	2	0	3
SAINT KATHERINE		12	2-4	0-0	0-0	5-4-9	0	4	0	0	0	0
STANFORD												
at Gonzaga												
FRESNO STATE												
UNLV												
at San Jose State												
at New Mexico												
NEVADA												
at Boise State												
WYOMING												
at Colorado State												
UTAH STATE												
at Air Force												
<u>at Nevada</u>												
COLORADO STATE												
NEW MEXICO												
<u>at Utah State</u>												
at Fresno State												
SAN JOSE STATE												
at UNLV												
BOISE STATE												

2023-	24 Season		Career	
Category	Games	SDSU W/L	Games	SDSU W/L
Double-Figure Scoring	0	0-0	0	0-0
15-Point Games	0	0-0	0	0-0
Led SDSU in Scoring	0	0-0	0	0-0
Led SDSU in Rebounding	0	0-0	0	0-0
Led SDSU in Assists	0	0-0	0	0-0
Multiple Three-Pointers	0	0-0	0	0-0
One Turnover or Less	9	7-2	9	7-2

Consecutive Games	Current	Long
Consecutive Games Played	11	11*
Without Fouling Out	11	11*
Scoring A Point	1	1
At Least One Three-Pointer	-	
One Turnover or Less	1	8
* - Denotes an active streak		

**HEIDE CAREER STATISTICS** 

Year	G-GS	MinAvg.	FG-FGA	Pct.	3P-3PA	Pct.	FT-FTA	Pct.	OR	DR	Reb	Avg.	PF-D	AT	TO	BS	ST	Pts	Avg.
23-24	11-1	111-10.1	13-22	.591	0-2	.000	1-4	.250	16	13	29	2.6	13-0	3	7	6	4	27	2.5





### GAME 1 No. 17 San Diego State 83 Cal State Fullerton 57

Nov. 6, 2023 | San Diego, Calif. Viejas Arena | Att: 12,414

**SAN DIEGO** - Jaedon LeDee scored six of his career-high 27 points in the first three minutes of the second half and No. 17 San Diego State broke open a close game to beat Cal State Fullerton 83-57 in their season opener Monday night.

LeDee also pulled down 10 rebounds for SDSU, runner-up for last season's national title. Before the game, the school unveiled banners for being an NCAA finalist and for winning the Mountain West regular-season and tournament crowns. The Aztecs reached their first Final Four, beat Florida Atlantic 72-71 on Lamont Butler's buzzer-beater and then lost to UConn 76-59 in the championship game.

"It's great. I'm going to look at it every day and then go to work," coach Brian Dutcher said. "Step onto Steve Fisher Court and look at a Final Four banner. A lot of good stuff's happened here. And the crowd tonight, come on. The energy in the building was incredible. We feed off that. It's a fun place to play and a fun place to come watch a game. It was exciting."

Micah Parrish had five 3-pointers and scored 17 for SDSU, while newcomer Reese Waters added 15.

The Aztecs went on a 15-4 run after the Titans closed to 39-38 on Grayson Carper's 3 early in the second half. The spurt started when LeDee scored six straight points, including a coast-to-coast dunk and a 3-point play. Elijah Saunders had a steal and dunk, Parrish hit a 3 and Butler sank a jumper to make it 54-42.

The Aztecs say it's time to move on from last year's thrilling run through March Madness.

Dominic Brewton scored 13 for the Titans. Max Jones had 11 points and Donovan Oday added 10.

San Diego State lost five key players from last season's team, including leading scorer Matt Bradley and leading rebounder Nathan Mensah. Aztecs guard Darrion Trammell, the leading returning scorer, has been sidelined with a shoulder injury since early October.

SDSU is at former league rival BYU on Friday night, where the Aztecs are 4-30 overall but have split the last two games there.

Cal State F	ulle	rton FG	3FG	FT	R	F	TP	A	TO	S	В	MP
Lee	*	4-4	0-0	1-1	4	2	9	0	1	0	0	12
Square	*	0-0	0-0	2-2	3	4	2	0	0	0	0	11
Jones	*	4-18	3-9	0-0	8	3	11	1	6	1	0	30
Brewton	*	4-15	1-5	4-6	2	1	13	6	2	4	0	34
Carper	*	2-5	1-4	0-0	9	2	5	0	1	0	1	23
Kabamba		1-3	0-0	1-3	4	3	3	1	2	0	0	24
Oday		3-9	0-2	4-6	2	2	10	0	3	2	0	21
De Luna		1-1	0-0	0-0	2	1	2	0	1	0	1	14
Cooper		1-3	0-1	0-0	4	4	2	0	1	0	0	15
Robinson		0-3	0-3	0-0	0	0	0	1	1	0	0	13
Shipp		0-0	0-0	0-0	1	0	0	0	0	0	0	2
Williams		0-0	0-0	0-0	0	0	0	0	0	0	0	2
TEAM					3				0			
Totals		20-61	5-24	12-18	42	22	57	9	18	7	2	200
San Diego	Sto	ite FG	3FG	FT	R	F	TP	A	TO	s	B	MP
<u>San Diego</u> Parrish	Sto *	<u>1te FG</u> 6-8	<b>3FG</b> 5-6	<b>FT</b> 0-2	<b>R</b> 6	<b>F</b>	<b>TP</b> 17	<b>A</b> 3	<b>TO</b>	<b>S</b> 4	<b>B</b> 0	<b>MP</b> 21
Parrish LeDee	*	6-8	5-6	0-2	6	4	17	3	1	4	0	21
Parrish LeDee Saunders	*	6-8 8-12	5-6 1-3	0-2 10-15	6 10	4	17 27	3	1 2	4	0	21 34
Parrish	* * *	6-8 8-12 4-8	5-6 1-3 1-4	0-2 10-15 0-0	6 10 5	4 1 3	17 27 9	3	1 2 2	4 1 2	0 1 0	21 34 18
Parrish LeDee Saunders Butler Waters	* * *	6-8 8-12 4-8 3-9	5-6 1-3 1-4 0-3	0-2 10-15 0-0 2-2	6 10 5 4	4 1 3 4	17 27 9 8	3 1 1 7	1 2 2 2	4 1 2 1	0 1 0 1	21 34 18 28
Parrish LeDee Saunders Butler Waters Byrd	* * *	6-8 8-12 4-8 3-9 5-13	5-6 1-3 1-4 0-3 2-5	0-2 10-15 0-0 2-2 3-3	6 10 5 4 3	4 1 3 4 0	17 27 9 8 15	3 1 1 7 3	1 2 2 2 1	4 1 2 1 2	0 1 0 1 0	21 34 18 28 34
Parrish LeDee Saunders Butler Waters Byrd Davis	* * *	6-8 8-12 4-8 3-9 5-13 0-3	5-6 1-3 1-4 0-3 2-5 0-3	0-2 10-15 0-0 2-2 3-3 1-2	6 10 5 4 3 3	4 1 3 4 0 2	17 27 9 8 15 1	3 1 1 7 3 2	1 2 2 2 1 3	4 1 2 1 2 1	0 1 0 1 0 1	21 34 18 28 34 19
Parrish LeDee Saunders Butler Waters Byrd Davis Pal	* * *	6-8 8-12 4-8 3-9 5-13 0-3 0-4	5-6 1-3 1-4 0-3 2-5 0-3 0-4	0-2 10-15 0-0 2-2 3-3 1-2 0-0	6 10 5 4 3 3 0 1 5	4 1 3 4 0 2 3 1 1	17 27 9 8 15 1 0	3 1 1 7 3 2 0	1 2 2 1 3 1	4 1 2 1 2 1 0	0 1 0 1 0 1 0	21 34 18 28 34 19 14 12 9
Parrish LeDee Saunders Butler Waters Byrd Davis Pal Heide	* * *	6-8 8-12 4-8 3-9 5-13 0-3 0-4 1-3	5-6 1-3 1-4 0-3 2-5 0-3 0-4 0-2	0-2 10-15 0-0 2-2 3-3 1-2 0-0 1-1	6 10 5 4 3 3 0 1	4 1 3 4 0 2 3 1	17 27 9 8 15 1 0 3	3 1 1 7 3 2 0 1	1 2 2 1 3 1 0	4 1 2 1 2 1 0 0	0 1 0 1 0 1 0 2	21 34 18 28 34 19 14 12 9 7
Parrish LeDee Saunders Butler Waters Byrd Davis Pal Heide Johnson Jr.	* * *	6-8 8-12 4-8 3-9 5-13 0-3 0-3 0-4 1-3 1-1	5-6 1-3 1-4 0-3 2-5 0-3 0-4 0-2 0-0	0-2 10-15 0-0 2-2 3-3 1-2 0-0 1-1 1-2	6 10 5 4 3 3 0 1 5	4 1 3 4 0 2 3 1 1	17 27 9 8 15 1 0 3 3	3 1 7 3 2 0 1 0	1 2 2 1 3 1 0 2	4 1 2 1 2 1 0 0 0	0 1 0 1 0 1 0 2 0	21 34 18 28 34 19 14 12 9 7 2
Parrish LeDee Saunders Butler Waters Byrd Davis Pal Heide Johnson Jr. Schwarz	* * *	6-8 8-12 4-8 3-9 5-13 0-3 0-3 0-4 1-3 1-1 0-0	5-6 1-3 1-4 0-3 2-5 0-3 0-4 0-2 0-0 0-0 0-0	0-2 10-15 0-0 2-2 3-3 1-2 0-0 1-1 1-2 0-0 1-1	6 10 5 4 3 3 0 1 5 2	4 1 3 4 0 2 3 1 1 1 2	17 27 9 8 15 1 0 3 3 0	3 1 7 3 2 0 1 0 0	1 2 2 1 3 1 0 2 0	4 1 2 1 2 1 0 0 0 0 1	0 1 0 1 0 1 0 2 0 0	21 34 18 28 34 19 14 12 9 7
Parrish LeDee Saunders Butler	* * *	6-8 8-12 4-8 3-9 5-13 0-3 0-4 1-3 1-1 0-0 0-0	5-6 1-3 1-4 0-3 2-5 0-3 0-4 0-2 0-0 0-0 0-0 0-0 0-0	0-2 10-15 0-0 2-2 3-3 1-2 0-0 1-1 1-2 0-0 1-1 1-2 0-1 0-0	6 10 5 4 3 3 0 1 5 2 0	4 1 3 4 0 2 3 1 1 1 2 0	17 27 9 8 15 1 0 3 3 3 0 0	3 1 7 3 2 0 1 0 0 0 0 0	1 2 2 1 3 1 0 2 0 0 0	4 1 2 1 0 0 0 0 1 0	0 1 0 1 0 1 0 2 0 0 0 0	21 34 18 28 34 19 14 12 9 7 2

Halftime: San Diego State 37, Cal State Fullerton 35. FG%: San Diego State 45.1, Cal State Fullerton 32.8. 3FG%: San Diego State 29.0, Cal State Fullerton 20.8. FT%: Cal State Fullerton 66.7, San Diego State 64.2. Officials: Bil Vinovich, Frank Harvey III, Janetta Graham. Technicals: Cooper, Cal State Fullerton.



### **GAME 2** Brigham Young 74 No. 17 San Diego State 65

Nov. 10, 2023 | Provo, Utah Marriott Center | Att.: 15,689

**PROVO, Utah** - Dallin Hall scored 16 of his 18 points in the second half to lead BYU to a 74-65 victory over No. 17 San Diego State on Friday night.

Jaxson Robinson, Richie Saunders and Fousseyni Traore each finished with 12 points for the Cougars and Traore grabbed a teamhigh eight rebounds as BYU earned just its fifth victory over an AP Top 25 opponent in coach Mark Pope's tenure.

Hall and Trevin Knell combined for three 3-pointers to fuel a 9-0 run that gave BYU a 57-50 lead with 5:30 left.

Micah Parrish cut the deficit to two on back-to-back baskets, but the Aztecs were unable to draw closer. Hall made a pair of free throws and followed with a pair of baskets to help boost BYU's lead to 66-57 with 2:34 remaining.

Hall, who is working his way back from a knee injury, played for 25 minutes.

Jaedon LeDee led San Diego State with 21 points and seven rebounds and Reese Waters chipped in 15 points.

Keeping BYU off the glass proved to be a chore for the Aztecs. The Cougars outrebounded San Diego State 42-32.

The Cougars missed 13 of their first 17 shots as they struggled to create a consistent rhythm against a stifling Aztec defense.

Once Robinson got going, however, San Diego State struggled to cool off the Cougars.

BYU took its first lead midway through the half, going up 17-15 on Robinson's 3-pointer that capped a 7-0 run. Robinson then made back-to-back baskets to fuel a 10-0 run that put the Cougars up 29-20.

The Aztecs went 5 1/2 minutes without making a basket late in the first half. They missed seven straight shots and committed four turnovers in that stretch.

BYU outscored San Diego 42-9 in bench points. Hall, Robinson, and Saunders — three of the Cougars' top four scorers — did not start. Hall and Robinson combined for six of BYU's 10 3-pointers.

The Aztecs were thin on bench depth because of injuries to rotation players Miles Byrd and Demarshay Johnson, Jr.

San Diego State: Prolonged scoring droughts and a lack of depth put the Aztecs in a tough position. San Diego State has some work to do to reach a similar level it enjoyed a season ago when it reached the national championship game.

San Diego State: Hosts Long Beach State on Tuesday.

	• · ·				-	-					-	
San Diego		FG	3FG	FT	R	F	TP	A	TO	S	B	MP
Parrish	*	2-4	1-3	0-1	6	5	5	1	4	1	0	27
LeDee	*	9-16	0-3	3-5	7	1	21	1	3	1	1	32
Saunders	*	3-7	0-2	0-0	4	4	6	2	1	4	0	25
Butler	*	3-11	2-4	1-2	0	1	9	3	1	0	0	32
Waters	*	5-11	1-3	4-4	4	3	15	2	2	2	2	36
Heide		0-0	0-0	0-0	1	2	0	0	1	1	0	8
Pal		1-3	0-1	0-1	2	2	2	1	0	1	0	15
Trammell		3-6	1-2	0-0	1	0	7	0	1	1	0	22
Davis		0-0	0-0	0-0	0	0	0	0	0	0	0	4
TEAM					7				0			
Totals	2	6-58	5-18	8-13	32	18	65	10	13	11	3	200
Briaham Y	'ouna	FG	3FG	FT	R	F	TP	A	TO	s	В	MP
<u>Brigham Y</u> Waterman	<u>oung</u> *	<b>FG</b> 0-3	<b>3FG</b> 0-1	<b>FT</b> 0-0	<b>R</b> 5	<b>F</b> 5	<b>TP</b> 0	<b>A</b>	<b>TO</b>	<b>S</b> 0	<b>B</b> 0	<u>MP</u> 18
						-				-		
Waterman	*	0-3	0-1	0-0	5	5	0	1	1	0	0	18
<u>Waterman</u> Traore	*	0-3 5-9	0-1 0-0	0-0 2-2	5 8	5	0 12	1 4	1 2	0	0	18 30
<u>Waterman</u> Traore Stewart Johnson	*	0-3 5-9 1-4	0-1 0-0 1-3	0-0 2-2 0-0	5 8 2	5 1 2	0 12 3	1 4 0	1 2 3	0 0 0	0 1 0	18 30 15 33
Waterman Traore Stewart	* * *	0-3 5-9 1-4 4-11	0-1 0-0 1-3 2-5	0-0 2-2 0-0 0-2	5 8 2 7	5 1 2 2	0 12 3 10	1 4 0 2	1 2 3 2	0 0 0 0 0	0 1 0 0	18 30 15 33 30
Waterman Traore Stewart Johnson Knell	* * *	0-3 5-9 1-4 4-11 2-7	0-1 0-0 1-3 2-5 1-4	0-0 2-2 0-0 0-2 2-3	5 8 2 7 4	5 1 2 2 2	0 12 3 10 7	1 4 0 2 1	1 2 3 2 0	0 0 0 0 0 2	0 1 0 0 0	18 30 15 33
Waterman Traore Stewart Johnson Knell Hall	* * *	0-3 5-9 1-4 4-11 2-7 6-13	0-1 0-0 1-3 2-5 1-4 4-8	0-0 2-2 0-0 0-2 2-3 2-3	5 8 2 7 4 2	5 1 2 2 2 2 2	0 12 3 10 7 18	1 4 0 2 1 3	1 2 3 2 0 4	0 0 0 0 2 1	0 1 0 0 0 0	18 30 15 33 30 25 5
Waterman Traore Stewart Johnson Knell Hall Khalifa Robinson	* * *	0-3 5-9 1-4 4-11 2-7 6-13 0-0	0-1 0-0 1-3 2-5 1-4 4-8 0-0	0-0 2-2 0-0 0-2 2-3 2-3 0-0	5 8 2 7 4 2 0	5 1 2 2 2 2 2 2 2 2 2	0 12 3 10 7 18 0	1 4 0 2 1 3 0	1 2 3 2 0 4 0	0 0 0 0 2 1 0	0 1 0 0 0 0 0	18 30 15 33 30 25 5 21
Waterman Traore Stewart Johnson Knell Hall Khalifa	* * *	0-3 5-9 1-4 4-11 2-7 6-13 0-0 5-10	0-1 0-0 1-3 2-5 1-4 4-8 0-0 2-5	0-0 2-2 0-0 2-3 2-3 2-3 0-0 0-0 0-0 6-6	5 8 2 7 4 2 0 4	5 1 2 2 2 2 2 2 2 1	0 12 3 10 7 18 0 12	1 0 2 1 3 0 1	1 2 3 2 0 4 0 1	0 0 0 2 1 0 1	0 1 0 0 0 0 0 0 1	18 30 15 33 30 25 5 5 21 21 22
Waterman Traore Stewart Johnson Knell Hall Khalifa Robinson Saunders	* * *	0-3 5-9 1-4 4-11 2-7 6-13 0-0 5-10 3-4	0-1 0-0 1-3 2-5 1-4 4-8 0-0 2-5 0-1	0-0 2-2 0-0 2-3 2-3 2-3 0-0 0-0	5 8 2 7 4 2 0 4 3	5 1 2 2 2 2 2 2 1 1	0 12 3 10 7 18 0 12 12	1 4 0 2 1 3 0 1 1	1 2 3 2 0 4 0 1 0	0 0 0 2 1 0 1 1	0 1 0 0 0 0 0 0 1 0	18 30 15 33 30 25 5 21

Halftime: Brigham Young 33, San Diego State 28. FG%: San Diego State 44.8, Brigham Young 42.6. 3FG%: Brigham Young 37.0, San Diego State 27.8. FT%: Brigham Young 75.0, San Diego State 61.5. Officials: Kipp Kissinger, Keith Kimble, Brooks Wells. Technicals: None.



## GAME 3 San Diego State 88 Long Beach State 76

Nov. 14, 2023 | San Diego, Calif. Viejas Arena | Att.: 12,414

SAN DIEGO - Senior forward Jaedon LeDee matched his career-high with 27 points to lead the San Diego State Aztecs in an 88-76 win over Long Beach State on Tuesday evening at Steve Fisher Court at Viejas Arena.

LeDee also contributed 11 rebounds and three steals for the Aztecs who improve to 2-1 on the year. Reese Waters scored 15 points for the third time in as many games while shooting 5-of-10, including 3-of-6 from beyond the arc. Lamont Butler had 14 points and shot 5-for-10 (2-of- 6 from 3-point range) and 2-of 3-from the free throw line. Micah Parrish added 13 points also on 5-of-10 from the floor and Elijah Saunders set a career-best with 11 points and pulled down six rebounds. Each of the aforementioned five players started the game and the contest marked the first time all five SDSU starters reached double digits in the scoring column since Feb. 16, 2020, when the Aztecs won 72-55 at Boise State.

SDSU won its 36th straight game against a current Big West school. In addition, SDSU defeated Long Beach State for the 16th time in the last 17 meeting between these programs, regardless of location, and for the eighth straight time.

San Diego State got the first bucket of the contest, a LeDee layup just 16 second in, and never trailed in the game for the second time in three games this season. SDSU used a 10-0 run over 2:08 of the first half to turn a 15-12 lead into a 25-12 advantage with 10:36 to play before intermission and took a 47-39 lead into the break.

The Beach (1-2) which were led in scoring by Marcus Tsohonis, who finished with 17 points, cut the lead to three twice early in the second half. But the Aztecs put together a 12-2 run midway through the half to go up 78-63 and never looked back in the 12 point victory.

San Diego State returns to action on Friday, when it plays Saint Mary's College in it's opening game at the Continental Tire Main Event in Las Vegas.

Long Bead	ı Sta	te FG	3FG	FT	R	F	TP	A	TO	S	B	MP
L. Traore	*	3-6	0-0	0-0	4	5	6	0	1	0	0	21
A. Traore	*	4-4	0-0	6-9	6	4	14	8	3	1	2	30
Tsohonis	*	7-17	3-7	0-0	5	4	17	0	3	1	0	33
Silva	*	0-1	0-0	2-3	1	1	2	2	1	2	0	20
Jones	*	3-6	2-5	2-3	1	5	10	0	2	2	2	16
Stroud		1-1	1-1	0-0	2	3	2	0	3	1	0	21
<u>Thompson</u>		3-7	0-3	0-0	0	1	6	0	3	3	0	24
George		5-10	0-0	5-5	3	1	15	0	1	1	0	29
Lewis		1-1	1-1	0-0	0	1	3	0	1	1	0	7
TEAM					2				0			
Totals		27-54	7-17	15-20	24	25	76	10	18	12	4	200
San Dieao	Sta	te FG	3FG	FT	R	F	TP	A	то	s	В	MP
<u>San Diego</u> Parrish	Sta *	<u>te FG</u> 5-10	3FG 1-4	<b>FT</b> 2-4	<b>R</b> 5	<b>F</b>	<b>TP</b> 13	<b>A</b> 2	<b>TO</b>	<b>S</b> 2	<b>B</b> 2	<u>MP</u> 36
						-					-	
Parrish	*	5-10	1-4	2-4	5	1	13	2	0	2	2	36
Parrish LeDee	*	5-10 8-12	1-4 1-1	2-4 10-10	5 11	1	13 27	2	0 4	2	2	36 34
Parrish LeDee Saunders	* * *	5-10 8-12 2-7	1-4 1-1 1-4	2-4 10-10 6-6	5 11 6	1 3 3	13 27 11	2 2 0	0 4 1	2 3 0	2 0 0	36 34 25
Parrish LeDee Saunders Butler	* * *	5-10 8-12 2-7 5-10	1-4 1-1 1-4 2-6	2-4 10-10 6-6 2-3	5 11 6 2	1 3 3 2	13 27 11 14	2 2 0 4	0 4 1 3	2 3 0 1	2 0 0 1	36 34 25 34
Parrish LeDee Saunders Butler Waters	* * *	5-10 8-12 2-7 5-10 5-10	1-4 1-1 1-4 2-6 3-6	2-4 10-10 6-6 2-3 2-2	5 11 6 2 2	1 3 3 2 4	13 27 11 14 15	2 2 0 4 1	0 4 1 3 1	2 3 0 1 0	2 0 0 1 0	36 34 25 34 22
Parrish LeDee Saunders Butler Waters Trammell	* * *	5-10 8-12 2-7 5-10 5-10 1-3	1-4 1-1 2-6 3-6 1-2	2-4 10-10 6-6 2-3 2-2 1-4	5 11 6 2 2 2 2	1 3 3 2 4 2	13 27 11 14 15 4	2 2 0 4 1 6	0 4 1 3 1 3	2 3 0 1 0 2	2 0 0 1 0 0	36 34 25 34 22 22 24
Parrish LeDee Saunders Butler Waters Trammell Pal	* * *	5-10 8-12 2-7 5-10 5-10 1-3 1-1	1-4 1-1 2-6 3-6 1-2 0-0	2-4 10-10 6-6 2-3 2-2 1-4 0-0	5 11 6 2 2 2 2 2 2 2	1 3 3 2 4 2 3	13 27 11 14 15 4 2	2 2 0 4 1 6 3	0 4 1 3 1 3 1	2 3 0 1 0 2 0	2 0 1 0 0 0 0	36 34 25 34 22 24 10
Parrish LeDee Saunders Butler Waters Trammell Pal Heide	* * *	5-10 8-12 2-7 5-10 5-10 1-3 1-1 1-4	1-4 1-1 2-6 3-6 1-2 0-0 0-1	2-4 10-10 6-6 2-3 2-2 1-4 0-0 0-1	5 11 6 2 2 2 2 2 2 2 2 2	1 3 3 2 4 2 3 1	13 27 11 14 15 4 2 2	2 2 0 4 1 6 3 2	0 4 1 3 1 3 1 1 1	2 3 0 1 0 2 0 3	2 0 1 0 0 0 0 0	36 34 25 34 22 24 10 11

Halftime: San Diego State 47, Long Beach State 35. FG%: Long Beach State 50.0, San Diego State 48.3. 3FG%: Long Beach State 41.2, San Diego State 37.5. FT%: San Diego State 76.7, Long Beach State 75.0. Officials: Eric Curry, Robert Lehigh, De Selle Dean. Technicals: None.



## GAME 4 San Diego State 79 Saint Mary's 54

Nov. 17, 2023 | Las Vegas, Nev. T-Mobile Arena | Att.: 2.307

LAS VEGAS - Jaedon LeDee scored 25 points as San Diego State beat Saint Mary's 79-54 in the Main Event at T-Mobile Arena on Friday night.

LeDee added eight rebounds for the Aztecs (3-1). Reese Waters shot 7 for 9, including 3 for 4 from beyond the arc to add 19 points. Micah Parrish shot 2 for 7 (1 for 3 from 3-point range) and 6 of 7 from the free throw line to finish with 11 points.

Mitchell Saxen led the Gaels (2-2) in scoring, finishing with 16 points, eight rebounds and two blocks. Joshua Jefferson added 12 points and four assists. Aidan Mahaney also had eight points.



#### GAME 5 San Diego State 100 Washington 97 (OT)

Nov. 19, 2023 | Las Vegas, Nev. T-Mobile Arena | Att.: 2.064

LAS VEGAS - Jaedon LeDee scored a career-high 34 points - 10 after regulation - and grabbed 17 rebounds to help San Diego State beat Washington 100-97 in overtime Sunday night and win the Continental Tire Main Event championship.

2023-24 RECAPS AND BOX SCORES

Elijah Saunders made 3 of 3 from 3-point range and scored 16 points for San Diego State (4-1). Micah Parrish added 15 points and Reese Waters 13.

Keion Brooks Jr. scored eight of his 22 points in overtime, Sahvir Wheeler finished with 19 points and six assists, and Moses Wood added 18 points for Washington (3-2). Paul Mulcahy had 11 points and tied his career-high with 13 of the Huskies' 27 assists - their most since recording 30 against California on February 10, 2011.

LeDee made two free throws with 1:17 to play and hit layup with 36 seconds left gave the Aztecs the lead for good at 98-97. Waters made two free throws to cap the scoring with 9 seconds left and Moses Wood missed a potential tying 3-point shot as time expired.

Wheeler made a layup with 50 seconds left in regulation, Mulcahy also made a layup and Wheeler followed with a third that trimmed Washington's deficit to 85-84 with 7 seconds left. After a tie-up on the inbounds, Washington gained possession, threw the ball in to Mulcahy, who drove into the lane and drew a foul on a fadeaway with 1.0 seconds left. The grad transfer from Rutgers missed the first of two free throws but made the second to force overtime.

San Diego State plays California at the SoCal Showcase on Saturday and Washington is off until the Huskies play host to UC San Diego on Nov. 28.



### **GAME 6** San Diego State 76 California 67 (OT)

Nov. 25. 2023 | San Juan Capistano, Calif. The Pavilion | Att.: 2.293

SAN JUAN CAPISTRANO, Calif. - Jaedon Ledee knocked down a pair of jumpers and Reese Waters was 4-for-4 from the line in overtime and San Diego State hit 9-of-10 free-throw attempts in overtime as the Aztecs beat California 76-67 in the SoCal Showcase Saturday in San Juan Capistrano.

San Diego State is now 8-6 all-time against the Golden Bears and 3-0 in games played on a neutral court this season. The Aztecs (5-1) entered the game after winning the 2023 Continental Main Event tournament while Cal (2-5) lost both of its games at the SoCal Classic tournament.

Ledee hit two free throws with 6:15 left to take a 63-54 lead but did not score again in regulation. Rodney Brown Jr. hit back-to-back 3-pointers and Fardaws Aimag hit 3 of 4 from the line to tie the game with 1:42 left and force overtime.

Waters hit 6 of 11 from the field, including 2 of 3 from long range, and was 10-for-10 from the line to lead the Aztecs with 24 points. Ledee added 19 points, going 7 of 10 from the line. The Aztecs collectively were 31 of 37 from the line (83.8%).

Javlon Tyson hit 9 of 21 from the field, including 2 of 10 from distance, to lead the Golden Bears with 23 points before fouling out of the game. Aimag had a double-double, scoring 14 points and grabbing 18 rebounds.

San Diego State plays host to Point Loma Nazarene Monday. Cal will look to snap a four-game losing streak when it plays host to Santa Clara December 2.

<u>Saint Mary</u>		FG	3FG	FT	R	F	TP	A	TO	S	В	MP
<u>Jefferson</u>	*	5-11	0-4	2-2	5	3	12	4	3	1	1	23
Saxen	*	7-13	0-0	2-5	8	3	16	0	0	1	2	30
Marciulionis	*	0-5	0-3	0-0	2	1	0	0	1	0	0	17
<u>Mahaney</u>	*	3-12	2-5	0-1	1	3	8	1	0	0	0	37
Ducas	*	2-7	2-5	1-2	4	2	7	1	0	0	0	26
Wessels		0-1	0-0	0-0	0	2	0	0	1	0	0	8
Forbes		0-1	0-0	0-2	3	1	0	0	1	0	0	10
Barrett		2-4	1-2	0-0	4	1	5	0	0	0	0	21
Howell		0-4	0-3	1-2	0	1	1	2	1	0	0	14
Ross		1-1	0-0	0-0	2	0	2	1	1	1	0	9
Bennett		0-1	0-1	0-0	0	0	0	1	0	0	0	3
Hawke		1-1	1-1	0-0	0	0	3	0	0	0	0	1
TEAM					4				2			
Totals		21-61	6-24	6-14	33	17	54	10	10	3	3	200
	•				-	-					-	
San Diego	<u>sta</u>		3FG	FT	<u>R</u>	F	TP	A	TO	<u>s</u>	B	MP
Parrish	~	2-7	1-3	6-7	5	1	11	4	1		1	31
	*	10.17	1.0		•	•	0.5	•		•	•	
LeDee	*	10-17	1-2	4-5	8	2	25	2	1	2	0	36
Saunders	*	2-3	0-1	0-0	5	3	4	0	2	0	4	36 24
<u>Saunders</u> Butler	*	2-3 3-8	0-1 0-0	0-0 2-5	5 3	3 2	4	0 3	2	0 0	4	36 24 23
<u>Saunders</u> Butler Waters	*	2-3 3-8 7-9	0-1 0-0 3-4	0-0 2-5 2-2	5 3 4	3 2 1	4 8 4	0 3 4	2 1 0	0 0 0	4 0 0	36 24 23 32
<u>Saunders</u> Butler Waters Trammell	*	2-3 3-8 7-9 1-4	0-1 0-0 3-4 1-2	0-0 2-5 2-2 1-3	5 3 4 2	3 2 1 1	4 8 4 4	0 3 4 4	2 1 0 0	0 0 0	4 0 0 0	36 24 23 32 19
Saunders Butler Waters Trammell Heide	*	2-3 3-8 7-9 1-4 2-2	0-1 0-0 3-4 1-2 0-0	0-0 2-5 2-2 1-3 0-1	5 3 4 2 4	3 2 1 1 2	4 8 4 4 4	0 3 4 4 0	2 1 0 0 0	0 0 0 0	4 0 0 0	36 24 23 32 19 16
Saunders Butler Waters Trammell Heide Pal	*	2-3 3-8 7-9 1-4 2-2 1-3	0-1 0-0 3-4 1-2 0-0 0-0	0-0 2-5 2-2 1-3 0-1 0-0	5 3 4 2 4 2	3 2 1 1 2 0	4 8 4 4 4 4 2	0 3 4 4 0 0	2 1 0 0 0	0 0 0 0 0	4 0 0 1 0	36 24 23 32 19 16 4
Saunders Butler Waters Trammell Heide Pal Byrd	*	2-3 3-8 7-9 1-4 2-2 1-3 1-3	0-1 0-0 3-4 1-2 0-0 0-0 0-2	0-0 2-5 2-2 1-3 0-1 0-0 0-0	5 3 4 2 4 2 2 2 2	3 2 1 1 2 0 2	4 8 4 4 4 2 2	0 3 4 4 0 0 0 4	2 1 0 0 0 0	0 0 0 0 0 0	4 0 0 1 0	36 24 23 32 19 16 4 11
Saunders Butler Waters Trammell Heide Pal Byrd Alger	*	2-3 3-8 7-9 1-4 2-2 1-3 1-3 0-0	0-1 0-0 3-4 1-2 0-0 0-0 0-2 0-0	0-0 2-5 2-2 1-3 0-1 0-0 0-0 0-0 0-0	5 3 4 2 4 2 2 2 0	3 2 1 2 0 2 0 2 0	4 8 4 4 2 2 0	0 3 4 0 0 4 0	2 1 0 0 0 0 0 0	0 0 0 0 0 0 1 0	4 0 0 1 0 1 0	36 24 23 32 19 16 4 11
Saunders Butler Waters Trammell Heide Pal Byrd Alger Lawin	*	2-3 3-8 7-9 1-4 2-2 1-3 1-3 0-0 0-0	0-1 0-0 3-4 1-2 0-0 0-0 0-0 0-2 0-0 0-0 0-0	0-0 2-5 2-2 1-3 0-1 0-0 0-0 0-0 0-0 0-0	5 3 4 2 4 2 2 2 0 0	3 2 1 2 0 2 0 0 0	4 8 4 4 2 2 0 0	0 3 4 0 0 0 4 0 0	2 1 0 0 0 0 0 1 1 0	0 0 0 0 0 0 1 0	4 0 0 1 0 1 0 0 0	36 24 23 32 19 16 4 11 11
Saunders Butler Waters Trammell Heide Pal Byrd Alger Lawin Davis	*	2-3 3-8 7-9 1-4 2-2 1-3 1-3 0-0	0-1 0-0 3-4 1-2 0-0 0-0 0-2 0-0	0-0 2-5 2-2 1-3 0-1 0-0 0-0 0-0 0-0	5 3 4 2 4 2 2 0 0 0 0	3 2 1 2 0 2 0 2 0	4 8 4 4 2 2 0	0 3 4 0 0 4 0	2 1 0 0 0 0 0 0 1 0 0	0 0 0 0 0 0 1 0	4 0 0 1 0 1 0	36 24 23 32 19 16 4 11
Saunders Butler Waters Trammell Heide Pal Byrd Alger Lawin Davis TEAM	*	2-3 3-8 7-9 1-4 2-2 1-3 1-3 1-3 0-0 0-0 0-0	0-1 0-0 3-4 1-2 0-0 0-0 0-2 0-0 0-0 0-0 0-0	0-0 2-5 2-2 1-3 0-1 0-0 0-0 0-0 0-0 0-0 0-0	5 3 4 2 4 2 2 0 0 0 0 5	3 2 1 2 0 2 0 0 0 0 0	4 8 4 4 2 2 0 0 0 0	0 3 4 0 0 4 0 0 0 0 0	2 1 0 0 0 0 0 1 0 0 2	0 0 0 0 0 1 0 0 0 0 0	4 0 0 1 0 1 0 0 0 0	36 24 23 32 19 16 4 11 1 1 1 1
Saunders Butler Waters Trammell Heide Pal Byrd Alger Lawin Davis	*	2-3 3-8 7-9 1-4 2-2 1-3 1-3 0-0 0-0	0-1 0-0 3-4 1-2 0-0 0-0 0-2 0-0 0-0 0-0 0-0	0-0 2-5 2-2 1-3 0-1 0-0 0-0 0-0 0-0 0-0	5 3 4 2 4 2 2 0 0 0 0	3 2 1 2 0 2 0 0 0	4 8 4 4 2 2 0 0	0 3 4 0 0 0 4 0 0	2 1 0 0 0 0 0 0 1 0 0	0 0 0 0 0 0 1 0	4 0 0 1 0 1 0 0 0	36 24 23 32 19 16 4 11 11

Officials: Tony Padilla, Ray Natili, Michael Irving. Technicals: Heide, San Diego State; Waters,

San Diego State

Washing FG 3FG Brooks Jr 9-15 1-4 3-3 Wood 7-15 4-11 0-0 Kepnar 4-6 0-0 2.2 Wheele 8-13 2-5 1-1 19 42 0-0 5-8 39 Mulcahy 3-9 Johnsor 0-3 3-3 3-8 0-0 4-4 Meah 2-2 14 Holland 0-0 0-0 0-0 **Breidenbach** 0-0 0-0 0-0 TEAM 36-68 7-23 18-21 35 27 97 27 13 7 2 225 Totals San Diego State FG 3FG F Parrish 4.7 2-4 5-5 0-1 14-18 LeDee 10-20 17 41 34 Saunder 4-8 3-3 5-6 16 35 Butler 1-3 0-3 <u>32</u> Waters 3-11 1-5 6-6 37 1-2 Pal 2-5 0-0 8 Tramme 0-0 20 1-4

TEAM			5				1			
Totals	30-69	9-22 31-41	42	19	100	19	8	10	4	225

6

1-5

2-3 1-2 0-1 0-0 0-0

1-3

Byrd

Heide

Halftime: San Diego State 43, Washington 40. FG%: Washington 52.9, San Diego State 43.5. 3FG%: San Diego State 40.9, Washington 30.4. FT%: Washington 85.7, San Diego State 75.6. Officials: Tony Padilla, Ray Natili, Michael Irving. Technicals: None.

<u>California</u>		FG	3FG	FT	R	F	TP	A	TO	S	B	MP
Bowser	*	0-2	0-2	0-0	6	1	0	0	0	0	0	17
Newell	*	4-12	2-7	1-2	8	3	11	0	4	1	0	34
Aimaq	*	4-11	1-1	5-9	18	3	14	1	1	0	1	39
Cone	*	2-14	1-9	3-3	6	2	8	5	2	1	0	42
Tyson	*	9-21	2-10	3-4	5	5	23	1	4	0	0	41
Brown Jr.		3-4	3-3	0-0	3	2	9	0	1	1	0	25
Larson		1-4	0-2	0-0	3	4	2	0	0	0	0	11
Pavlovic		0-0	0-0	0-0	0	1	0	0	0	0	0	1
<u>Okafor</u>		0-0	0-0	0-0	0	2	0	0	0	0	0	6
Robinson		0-4	0-4	0-0	2	2	0	0	0	0	0	9
TEAM					1				2			
Totals		23-72	9-38	12-18	52	26	67	7	14	3	1	225
San Diogo	Sta	ta FG	356	FT	P	F	тр	٨	то	ç	R	МР
<u>San Diego</u> Parrish	Sta *		3FG	FT	<b>R</b> 3	<b>F</b>	<u>TP</u>	<b>A</b>	<b>TO</b>	<b>S</b>	B	<u>MP</u> 34
Parrish		3-9	1-1	1-3	<b>R</b> 3 7	F 3 3	8	A 1 2	<b>TO</b> 0	<b>S</b> 2	<b>B</b> 0	34
	*				3	3		1	0	2	0	34 42
Parrish LeDee	*	3-9 6-13	1-1 0-2	1-3 7-10	3	3	8 19	1	0	2	0	34
Parrish LeDee Saunders	* *	3-9 6-13 2-6	1-1 0-2 1-3	1-3 7-10 2-2	3 7 5	3 3 4	8 19 7	1 2 2	0 0 0	2 1 0	0 1 0	34 42 30
Parrish LeDee Saunders Butler Waters	* * *	3-9 6-13 2-6 0-5	1-1 0-2 1-3 0-1	1-3 7-10 2-2 1-2	3 7 5 4	3 3 4 3	8 19 7 1	1 2 2 1	0 0 0 0	2 1 0 1	0 1 0 0 0 0	34 42 30 18
Parrish LeDee Saunders Butler	* * *	3-9 6-13 2-6 0-5 6-11	1-1 0-2 1-3 0-1 2-3	1-3 7-10 2-2 1-2 10-10	3 7 5 4 7	3 3 4 3 0	8 19 7 1 24	1 2 2 1 0	0 0 0 0	2 1 0 1 2	0 1 0 0 0	34 42 30 18 40
Parrish LeDee Saunders Butler Waters Trammell	* * *	3-9 6-13 2-6 0-5 6-11 2-7	1-1 0-2 1-3 0-1 2-3 1-5	1-3 7-10 2-2 1-2 10-10 4-4	3 7 5 4 7 3	3 3 4 3 0 0	8 19 7 1 24 9	1 2 2 1 0 1	0 0 0 1 1	2 1 0 1 2 2 2	0 1 0 0 0 0	34 42 30 18 40 31
Parrish LeDee Saunders Butler Waters Trammell Byrd	* * *	3-9 6-13 2-6 0-5 6-11 2-7 0-4	1-1 0-2 1-3 0-1 2-3 1-5 0-4	1-3 7-10 2-2 1-2 10-10 4-4 4-4	3 7 5 4 7 3 3	3 3 4 3 0 0 1	8 19 7 1 24 9 4	1 2 2 1 0 1 0	0 0 0 1 1 1	2 1 0 1 2 2 0	0 1 0 0 0 0 0	34 42 30 18 40 31 13
Parrish LeDee Saunders Butler Waters Trammell Byrd Pal	* * *	3-9 6-13 2-6 0-5 6-11 2-7 0-4 0-1	1-1 0-2 1-3 0-1 2-3 1-5 0-4 0-0	1-3 7-10 2-2 1-2 10-10 4-4 4-4 4-4 2-2	3 7 5 4 7 3 3 3 3	3 3 4 3 0 0 1 1	8 19 7 1 24 9 4 2	1 2 2 1 0 1 0 0	0 0 0 1 1 1 2	2 1 0 1 2 2 0 0	0 1 0 0 0 0 0 0 0	34 42 30 18 40 31 13 11

Halftime: San Diego State 39, California 34. FG%: San Diego State 35.1, California 31.9. 3FG%: San Diego State 26.3, California 23.7. FT%: San Diego State 83.8, California 66.7. Officials: Michael Littlewood, Deron White, Larry Spaulding. Technicals: California Coach 2nd 9:24.

#### 2023-24 RECAPS AND BOX SCORES



## GAME 7 San Diego State 71 Point Loma Nazarene 51

Nov. 27, 2023 | San Diego, Calif. Vieias Arena | Att.: 12.240

SAN DIEGO - Three Aztecs scored in double figures led by senior forward Jaedon LeDee's 15 points, 13 rebound double double, his fourth in seven games this season, as San Diego State beat Point Loma Nazarene 71-51 on Monday evening at Steve Fisher Court at Viejas Arena.

"That was a good game for us" Aztec head men's basketball coach Brian Dutcher said. "Point Loma is a ranked Division II program. They played us without their best player tonight. They stretch the floor, they shoot threes, and they provide a whole different challenge than we have faced this year. We've played teams where we're not even guarding certain players because they can't shoot, and we're trying to over-help, and this is a game where you really can't help off anybody because they shoot the ball so well. They do a good job spreading the floor, they run a good offense, and they have a good team. We played a pretty good first half, even though we got down, we had 15 baskets, and 13 of them assisted. We shot 51% from the field, made a lot of threes, and we played good offensive basketball."

Junior wing Reese Waters shot 4-of-9 from the floor, including 3-of-6 from 3-point range, and was 3-of-3 from the free throw line for 14 points and added four rebounds, two assists and a steal. Lamont Butler, a senior guard, had 10 points shooting 4-of-9 from the field with three rebounds, three assists and a steal. Senior guard Darrion Trammell finished with game-highs of five assists and three steals while totaling eight points.

Point Loma Nazarene hit two early 3-pointers to forge a 6-2 lead, but the Aztecs (6-1) responded with a 14-0 run over the next 3:38 of game time to turn that four-point deficit into a 16-6 advantage and never looked back. SDSU led by 15 at the half on its way to a 20-point victory.

San Diego State shot 45.6 percent for the game (26-of-57) while limiting the Sea Lions (4-3) to just 29.3 percent (17-of-58). It is SDSU's 15th straight win when holding its opponent to under 35 percent and the team improved to 50-2 in Brian Dutcher era when holding its opponent to less than 35 percent.

Luke Smith led the way for the Sea Lions with 19 points. Zack Paulsen added 13 points, six rebounds and two steals.

<u>Pt Loma Na</u>	ıza	rene FG	3FG	FT	R	F	TP	A	TO	S	B	MP
Smith	*	6-11	5-7	2-2	4	2	19	0	1	0	0	34
Brown	*	2-6	0-1	0-1	4	4	4	3	2	1	1	24
T. Paulsen	*	2-8	1-5	0-0	1	2	5	1	1	0	2	30
Barnes	*	0-12	0-8	2-2	1	1	2	4	3	0	0	29
Z. Paulsen	*	5-11	3-8	0-0	6	4	13	1	2	2	0	36
Davis		0-0	0-0	0-0	2	0	0	0	0	0	0	7
Matingou		0-7	0-3	2-2	2	3	2	2	3	1	0	19
Dhal		2-2	0-0	2-2	4	0	6	0	0	2	0	15
Carlson		0-1	0-1	0-0	0	0	0	0	0	0	0	3
Watkins		0-0	0-0	0-0	0	0	0	0	0	0	0	3
TEAM					7				0			
Totals		17-58	9-33	8-9	31	17	51	11	12	6	3	200
<u>San Diego</u>			3FG	FT	R	F	TP	Α	TO	S	B	MP
Parrish	*	2-6	1-3	0-0	5	3	5	4	1	0	0	25
LeDee	*	5-8	1-2	4-5	13	2	15	0	4	1	1	29
<u>Saunders</u>	*	2-6	0-2	0-0	4	0	4	2	0	0	0	22
Butler	*	4-9	1-4	1-3	3	1	10	3	2	1	0	28
Waters	*	4-9	3-6	3-3	4	2	14	2	3	1	0	23
Pal		3-4	0-0	0-0	3	1	6	1	1	0	0	14
Trammell		3-8	1-3	1-1	3	0	8	5	1	3	0	25
Byrd		1-3	1-3	0-0	1	1	3	0	0	0	0	
<u>Heide</u>		2-2	0-0	0-0	1	2	4	0	1	0	2	9
Davis		0-2	0-2	2-2	0	2	2	0	1	2	0	1
Johnson Jr.		0-0	0-0	0-2	1	0	0	0	0	0	0	5
Alger		0-0	0-0	0-0	0	0	0	0	0	0	0	2
Lawin		0-0	0-0	0-0	0	0	0	0	0	0	0	2
Lopez		0-0	0-0	0-0	0	0	0	0	0	0	0	2
TEAM					7				0			
Totals		26-57	8-25	11-16	45	15	71	17	14	8	3	200

Halftime: San Diego State 41, Point Loma Nazarene 26, FG%: San Diego State 45.6, Point Loma Nazarene 29.3. 3FG%: San Diego State 32.0, Point Loma Nazarene 27.3. FT%: Point Loma Nazarene 88.9, San Diego State 68.8. Officials: Bill Vinovich, Tommy Nunez, Frank Harvey III. Technicals: None



### GAME 8 San Diego State 63 UC San Diego 62

Dec. 1, 2023 | La Jolla, Calif. LionTree Arena | Att.: 4,000

LA JOLLA, Calif. - Four Aztecs reached double figures highlighted by double-doubles from Micah Parrish and Jaedon LeDee as San Diego State beat UC San Diego at the buzzer 63-62 on Friday night in LionTree Arena in La Jolla, California.

LeDee had a layup with 38 seconds left to play to pull the Aztecs (7-1) within 62-61. Bryce Pope missed a 3-pointer with 10 seconds to go and LeDee grabbed the rebound. Lamont Butler misfired from beyond the arc at the other end with two seconds remaining, but LeDee was there to grab the miss and score the winning basket.

Parrish topped San Diego State with 15 points and 10 rebounds. LeDee and Elijah Saunders scored 13 apiece with LeDee adding 10 boards. Butler scored 10 with five assists.

Francis Nwaokorie, Hayden Gray and Pope all finished with 15 points for the Tritons (4-4). Gray added five assists.

Prior to LeDee's game winner, San Diego State only led for 28 seconds at the beginning of the second half. With 7:36 remaining in the game, the Aztecs trailed 57-43 following a 10-0 Triton run. The Aztecs did not lose faith, going on a 13-0 run to bring the score to 57-56 with just over two minutes to go.

"We've got to weather the storm." Parrish said on the team's attitude when they trailed by 14. "We knew they were going to come in here and play hard. They had a great environment tonight. They have a great team. We knew we had to come in and step it up. We knew that we had to get stops and rely on defense getting stops and getting stops. We got three stops in a row at the end of the game. We knew we were going to go down and score. We just needed to get stops."

The Scarlet and Black outshot UC San Diego 41.3 percent (26of-63) to 39.7 percent (23-of-58) from the field and 38.1 percent (8-of-21) to 34.5 percent (10-of-29) from beyond the arc. The biggest Aztec advantage came in rebounds, where SDSU led by a 43-28 margin overall and 14-5 on the offensive glass.

San Diego State faces a tough road test in its next matchup, when it travels to Phoenix to face the Grand Canyon Antelopes at 7 p.m. MT on Tuesday night. The game will be broadcast by ESPNU on television and San Diego Sports 760 on radio.

San Diego S	tate	FG	3FG	FT	R	F	TP	A	TO	S	B	MP
Parrish	*	6-12	2-5	1-1	10	2	15	1	2	2	0	36
LeDee	*	6-12	1.1	0-0	10	2	13	2	1	0	2	30
Saunders	*	5-6	3-4	0-0	5	1	13	1	2	0	0	31
Butler	*	4-11	2-4	0-0	2	3	10	5	2	0	0	33
<u>Trammell</u>	*	1-11	0-4	2-3	3	1	4	5	0	0	0	33
Waters		2-7	0-2	0-0	4	1	4	0	1	0	1	17
<u>Heide</u>		2-3	0-1	0-0	1	0	4	1	0	0	0	13
Pal		0-1	0-0	0-0	2	1	0	0	1	0	1	8
TEAM					6				1			
			8-21	3-4	43	11	63	15	10	2	4	200
Totals		26-63	ð-21	3-4	73		05			-	7	200
											-	
Totals <u>UC San Die</u> Tait-Jones		26-63 FG 3-10	8-21 3FG 0-1	<b></b> FT		F1	<b>TP</b> 7	A	<u>TO</u>	2 5 2	<b>B</b>	MP
UC San Die		FG	3FG	FT	R	F	TP	A	TO	s	B	<u>MP</u> 28
<u>UC San Die</u> Tait-Jones	<u>go</u> *	<b>FG</b> 3-10	<b>3FG</b> 0-1	<b>FT</b>	<b>R</b> 6	<b>F</b>	<b>TP</b> 7	<b>A</b> 4	<b>TO</b>	<b>S</b> 2	<b>B</b>	MP 28 11
<u>UC San Die</u> Tait-Jones Brooks	go *	FG 3-10 0-0	3FG 0-1 0-0	FT 1-1 0-0	<b>R</b> 6 2	<b>F</b> 1 2	<b>TP</b> 7	<b>A</b> 4	<b>TO</b> 0	<b>S</b> 2 0	<b>B</b> 0	MP 28 11 38
<u>UC San Die</u> Tait-Jones Brooks Nwaokorie	<b>go</b> * *	FG 3-10 0-0 4-14	3FG 0-1 0-0 4-10	FT 1-1 0-0 3-4	<b>R</b> 6 2 4	F 1 2 2	<b>TP</b> 7 0 15	<b>A</b> 4 1	<b>TO</b> 0 0 2	<b>S</b> 2 0 0	<b>B</b> 0 0	MP 28 11 38 40
<u>UC San Die</u> Tait-Jones Brooks Nwaokorie Pope	<b>go</b> * * *	FG 3-10 0-0 4-14 7-15	<b>3FG</b> 0-1 0-0 4-10 1-6	FT 1-1 0-0 3-4 0-0	R 6 2 4 3	F 1 2 2 2	TP 7 0 15 15	<b>A</b> 4 1 0 0	<b>TO</b> 0 0 2 0	S 2 0 0	B 0 0 0 0	<b>MP</b> 28
UC San Die Tait-Jones Brooks Nwaokorie Pope Gray	<b>go</b> * * *	FG 3-10 0-0 4-14 7-15 6-11	3FG 0-1 0-0 4-10 1-6 3-6	FT 1-1 0-0 3-4 0-0 0-0	R 6 2 4 3 5	F 1 2 2 2 1	<b>TP</b> 7 0 15 15 15	<b>A</b> 4 1 0 0 5	TO 0 2 0 0	<b>S</b> 2 0 0 1 2	B 0 0 0 0	MP 28 11 38 40 38 20
UC San Die Tait-Jones Brooks Nwaokorie Pope Gray DeGraaf	<b>go</b> * * *	FG 3-10 0-0 4-14 7-15 6-11 1-3	3FG 0-1 0-0 4-10 1-6 3-6 1-3	FT 1-1 0-0 3-4 0-0 0-0 0-0 0-0	R 6 2 4 3 5 0	F 1 2 2 2 1 1	<b>TP</b> 7 0 15 15 15 3	A 4 1 0 0 5 2	<b>TO</b> 0 0 2 0 0 0 2	<b>S</b> 2 0 0 1 2 0	B 0 0 0 0 1 1	<u>MP</u> 28 11 38 40 38
UC San Die Tait-Jones Brooks Nwaokorie Pope Gray DeGraaf McCormick	<b>go</b> * * *	FG 3-10 0-0 4-14 7-15 6-11 1-3 1-3	3FG 0-1 0-0 4-10 1-6 3-6 1-3 1-2	FT 1-1 0-0 3-4 0-0 0-0 0-0 0-0 0-0	R 6 2 4 3 5 0 0	F 1 2 2 2 1 1 1	<b>TP</b> 7 0 15 15 15 3 3 3	A 4 1 0 5 5 2 0	TO 0 2 0 0 2 0 2 0 0 2 0	<b>S</b> 2 0 1 2 0 0 0	B 0 0 0 0 1 1 0	MP 28 11 38 40 38 20 9 10
UC San Die Tait-Jones Brooks Nwaokorie Pope Gray DeGraaf McCormick Tshimanga	<b>go</b> * * *	FG 3-10 0-0 4-14 7-15 6-11 1-3 1-3 1-1	3FG 0-1 0-0 4-10 1-6 3-6 1-3 1-2 0-0	FT 1-1 0-0 3-4 0-0 0-0 0-0 0-0 0-0 0-0 2-2	R 6 2 4 3 5 0 0 0 4	F 1 2 2 1 1 1 0	<b>TP</b> 7 0 15 15 15 3 3 3 4	A 4 1 0 5 2 0 0	TO 0 2 0 0 2 0 2 0 0 0 0 0 0 0	S 2 0 1 2 0 0 0 0 0	B 0 0 0 1 1 0 2	MP 28 11 38 40 38 20 9

Halftime: UC San Diego 31, San Diego State 30. FG%: San Diego State 41.3, UC San Diego 39.7. 3FG%: San Diego State 38.1, UC San Diego 34.5. FT%: UC San Diego 85.7, San Diego State 75.0. Officials: Randy McCall. Mike Reed. Michael Kashirsky. Technicals: None

#### GAME 9 Grand Canyon 79 GCU No. 25 San Diego State 73

Dec. 5. 2023 | Phoenix, Ariz. GCU Arena | Att.: 7,282

**PHOENIX** - Jadeon LeDee recorded his sixth double double in nine games, 24 points and 10 rebounds and Micah Parrish passed the 1,000-point milestone for his career, but No. 25 San Diego State fell to Grand Canvon at GCU Arena 79-73 on Tuesdav night.

"We didn't make enough plays to win a game like this," Aztecs coach Brian Dutcher said. "We played well in the second half. We shot 48% and scored one more basket than them. They beat us at the foul line. We both made eight threes. Rebounding was a little difference, but we had 13 offensive and they had 10. The difference was that they scored on theirs and we didn't score on ours."

Joining LeDee in double figure scoring were Reese Waters and Darrion Trammell, each with 11 points, and the aforementioned Parrish who finished the game the 10 points.

The game started as a defensive struggle and turned into an offensive outburst to start the second half.

The Antelopes (7-1) got hot and didn't stop until late, using a 17-4 run to take a 13-point lead with 4 1/2 minutes left. Grand Canyon kept the Aztecs at bay from there despite not hitting a field goal over the final 4:27 to win its first game in 10 tries against ranked opponents.

Tyon Grant-Foster added 18 points for the Antelopes, off to their best start since joining Division I in 2013-14.

The Aztecs made shots early in the second half but faded during a key stretch, going more than four minutes without a field goal while the Antelopes revved up the crowd even more.

San Diego State has been one of the nation's best defensive teams, a hard-nosed identity that took the Aztecs to last season's national championship.

Grand Canvon collapsed in the lane to force difficult shots and the Aztecs missed several open 3s. San Diego State missed 13 of its first 16 shots and went scoreless over the final 2:54 of the first half.

McGlothian scored the final four points of a closina 9-0 run that put Grand Canyon up 35-28.

The teams switched gears to start the second half, trading baskets and leads until GCU went on an 17-4 run to go up 69-56.

San Diego Sta	ite	FG	3FG	FT	R	F	TP	A	TO	S	B	MP
Parrish *	3-	10	3-7	1-4	3	4	10	1	0	4	0	31
LeDee *	9-	16	2-3	4-6	10	2	24	0	2	1	0	35
Saunders *	2	2-7	1-3	0-0	2	3	5	0	0	0	0	23
Butler *	3	3-6	0-2	0-4	1	5	6	6	1	1	0	27
Waters *	2	2-9	1-4	6-6	4	2	11	1	0	1	0	34
Johnson Jr.	(	)-1	0-0	0-0	2	0	0	0	0	0	0	3
Trammell	3	3-7	1-4	4-4	1	1	11	1	2	1	0	20
Pal	1	-1	0-0	0-0	2	3	2	1	0	0	1	11
Byrd	1	-4	0-2	0-0	3	2	2	0	1	2	0	9
Heide	1	-1	0-0	0-0	1	0	2	0	0	0	0	7
TEAM					3				0			
Totals	25-	62	8-25	15-24	32	22	73	10	6	10	1	200
Grand Canva	n	FG	3FG	FT	R	F	TP	Δ	то	s	В	МР
<u>Grand Canya</u> Brennan *		FG 2-2	3FG 0-0	FT	<b>R</b> 3	<b>F</b> 3	<u>TP</u>	<b>A</b> 2	<b>TO</b>	<b>S</b>	<b>B</b>	<u>MP</u> 27
	1									-	-	27
Brennan * McGlothan *	1	2-2 1-7	0-0 1-3	1-2	3	3	5 15	2	0	0	1	27 37
Brennan * McGlothan *	6-	2-2	0-0	1-2 6-6	3	3	5	2	0 3	0	1	27 37 34
Brennan * McGlothan * Harrison *	6- 5-	2- <u>2</u> 1-7 11	0-0 1-3 2-6	1-2 6-6 9-10	3 13 8	3	5 15 23	2 2 1	0 3 3	0	1 1 0	27 37 34 36
Brennan * McGlothan * Harrison * Grant-Foster *	6- 5- 6-	2-2 1-7 11 15	0-0 1-3 2-6 2-8	1-2 6-6 9-10 6-9	3 13 8 5	3 3 3 1	5 15 23 18	2 2 1 5	0 3 3 3	0 1 1 2	1 1 0 2	27 37 34 36 30
Brennan * McGlothan * Harrison * Grant-Foster * Moore *	6- 5- 6-	2-2 1-7 11 15 12	0-0 1-3 2-6 2-8 3-7	1-2 6-6 9-10 6-9 0-0	3 13 8 5 5	3 3 3 1 4	5 15 23 18 15	2 2 1 5 3	0 3 3 3 1	0 1 1 2 1	1 1 0 2 1	27 37 34 36
Brennan * McGlothan * Harrison * Grant-Foster * Moore * Curry	6- 5- 6- 1	2-2 1-7 11 15 12 -2	0-0 1-3 2-6 2-8 3-7 0-0	1-2 6-6 9-10 6-9 0-0 0-2	3 13 8 5 5 5 3	3 3 3 1 4 2	5 15 23 18 15 2	2 2 1 5 3 0	0 3 3 1 1	0 1 1 2 1 1	1 1 0 2 1 0	27 37 34 36 30 13
Brennan * McGlothan * Harrison * Grant-Foster * Moore * Curry Baker	6- 5- 6- 1 (	2-2 1-7 11 15 12 -2	0-0 1-3 2-6 2-8 3-7 0-0 0-0	1-2 6-6 9-10 6-9 0-0 0-2 0-0	3 13 8 5 5 3 1	3 3 3 1 4 2 1	5 15 23 18 15 2 0	2 2 1 5 3 0 0	0 3 3 1 1 1	0 1 1 2 1 1 0	1 1 0 2 1 0 0	27 37 34 36 30 13 9
Brennan * McGlothan * Harrison * Grant-Foster * Moore * Curry Baker Shaw	6- 5- 6- 1 (	2-2 1-7 11 15 12 -2 0-0	0-0 1-3 2-6 2-8 3-7 0-0 0-0 0-0	1-2 6-6 9-10 6-9 0-0 0-2 0-0 1-2	3 13 8 5 5 3 1 1	3 3 3 1 4 2 1 3	5 15 23 18 15 2 0 1	2 2 1 5 3 0 0 0	0 3 3 1 1 1 0	0 1 1 2 1 1 0 0	1 1 2 1 0 0 0 0	27 37 34 36 30 13 9 12
Brennan * McGlothan * Harrison * Grant-Foster * Moore * Curry Baker Shaw Wur	6- 5- 6- 1 (	2-2 1-7 15 12 1-2 0-0 0-1	0-0 1-3 2-6 2-8 3-7 0-0 0-0 0-0	1-2 6-6 9-10 6-9 0-0 0-2 0-0 1-2 0-0	3 13 8 5 5 3 1 1 0	3 3 3 1 4 2 1 3	5 15 23 18 15 2 0 1	2 2 1 5 3 0 0 0	0 3 3 1 1 1 0 0	0 1 1 2 1 1 0 0	1 1 2 1 0 0 0 0	27 37 34 36 30 13 9 12

Halftime: Grand Canyon 35, San Diego State 28. FG%: Grand Canyon 48.0, San Diego State 40.3. 3FG%: San Diego State 32.0, Grand Canyon 32.0. FT%: Grand Canyon 74.2, San Diego State 62.5. Officials: Michael Irving, Brooks Wells, Mike Littlewood. Technicals: None.

;	3FG	FT	R	F	TP	A	TO	S	В	MP	LeDee
2	2-5	1-1	10	2	15	1	2	2	0	36	Saunders *
2	1-1	0-0	10	2	13	2	1	0	2	30	Butler *
ò	3-4	0-0	5	1	13	1	2	0	0	31	Waters
	2-4	0-0	2	3	10	5	2	0	0	33	Johnson Jr.
	0-4	2-3	3	1	4	5	0	0	0	33	Trammell
1	0-2	0-0	4	1	4	0	1	0	1	17	Pal
}	0-1	0-0	1	0	4	1	0	0	0	13	Byrd
	0-0	0-0	2	1	0	0	1	0	1	8	Heide
			6				1				TEAM
3	8-21	3-4	43	11	63	15	10	2	4	200	Totals
;	3FG	FT	R	F	TP	A	TO	s	B	MP	Grand Canyo
)	0-1	1-1	6	1	7	4	0	2	0	28	Brennan
)	0-0	0-0	2	2	0	1	0	0	0	11	McGlothan *
Ł	4-10	3-4	4	2	15	0	2	0	0	38	Harrison <sup>*</sup>
5	1-6	0-0	3	2	15	0	0	1	0	40	Grant-Foster *
	3-6	0-0	5	1	15	5	0	2	1	38	Moore
3	1-3	0-0	0	1	3	2	2	0	1	20	Curry
3	1-2	0-0	0	1	3	0	0	0	0	9	Baker
	1-2	0-0	<u> </u>			<u> </u>	<u> </u>	<u> </u>			
	0-0	2-2	4	0	4	0	0	0	2	10	Shaw



### GAME 10 San Diego State 63 UC Irvine 62

Dec. 9, 2023 | San Diego, Calif. Viejas Arena | Att.: 12,414

SAN DIEGO - Micah Parrish made a layup with 10.4 seconds left for No. 25 San Diego State to beat UC Irvine 63-62 at Viejas Arena on Saturday night.

Darrion Trammell missed a 3-pointer, Jay Pal rebounded and fed Parrish, who made the bucket and drew a foul. He missed the free throw, UC Irvine rebounded and Justin Hohn missed a 3-pointer with about four seconds left.

The Aztecs (8-2) were playing without leading scorer Jaedon LeDee. Reese Waters recorded his first career double-double with 11 points and 12 rebounds. Pal scored 15 points, his most while playing with San Diego State. Trammell chipped in 10 points of his own.

Hohn banked in a 3-pointer with 58.4 seconds left for a 62-57 lead but missed two free throws with 41.5 seconds to go. Pal made a free throw and Trammell hit a 3-pointer with 30.5 seconds to pull the Aztecs within one before Parrish's winning shot.

Hohn had 16 and Derin Saran 14 for UC Irvine (6-4), which lost its third straight game. Prior to that, the Anteaters had won six straight, including a 10-point upset win at then-No. 16 Southern California on Nov. 14.

SDSU beat the Anteaters on a Parrish shot for the second straight season.

The Aztecs led 42-26 with 16:40 left before the Anteaters came racing back behind Saran to tie it at 50-50. The Anteaters then took the lead on a 3-pointer by Hohn.

LeDee, the nation's sixth-leading scorer with an average of 22.8 points, sprained his right elbow in a 79-73 loss at Grand Canyon on Tuesday night.

SDSU hosts Saint Katherine on Dec. 19.



### **GAME 11** San Diego State 91 Saint Katherine 57

Dec. 19, 2023 | San Diego, Calif. Viejas Arena | Att.: 11,932

SAN DIEGO - Four Aztecs scored in double figures highlighted by Jaedon LeDee's 17 points as San Diego State cruised by Saint Katherine 91-57 on Tuesday evening at Viejas Arena.

Reese Waters dropped 15 points and Jay Pal and Darrion Trammell each scored 10 to join him in double figures.

Saint Katherine was led by Maur Tablada's 23 points and Xavier Cooper's 13 points.

True to their name, the Firebirds (9-3) started out hot, making their first four attempts, including a trio of 3-pointers, to take an 11-7 lead. Their shots went cold as they finished the first half 4-of-21. The Aztecs (9-2) led by 30 at halftime, the 13th time that they have accomplished the feat since 1996-97, and coasted the rest of the way.

Miles Heide and Demarshay Johnson Jr. each set a career-high with nine and eight rebounds, respectively.

San Diego State's younger players earned more experience with Cade Alger scoring his first points of the season and BJ Davis and Cam Lawin both making their first collegiate baskets.

The Aztecs outshot Saint Katherine from the field: 45.8 percent (33-72) to 32.8 percent (19-58). The Firebirds shot better from deep: 35.7 percent (10-28) to 30.4 percent (7-23) and from the line: 100 percent (9-9) to 90 percent (18-20). SDSU led in most other fascets of the game: 42-4 in bench points, 46-12 in the paint, 33-2 off turnovers and 19-2 on second chance points. San Diego State had twice as many rebounds as Saint Katherine 50 (19 offensive, 31 defensive) to 25 (five offensive, 20 defensive).

San Diego State does not have a lot of time to prepare for its next game with a home matchup against the Stanford Cardinal set for 6 p.m. on Thursday night at Viejas Arena. The game will be broadcast on CBS Sports Network and San Diego Sports 760.

UC Irvine		FG	3FG	FT	R	F	TP	A	то	s	B	MP
H. Welling	*	0-2	0-0	1-2	5	0	1	0	0	0	0	14
C. Welling	*	1-4	0-1	1-1	1	2	3	0	1	0	1	18
Hohn	*	6-13	4-10	0-2	2	4	16	2	2	0	0	20
Crockrell II	*	5-11	0-0	0-0	2	2	10	3	3	0	0	27
Henry	*	2-6	2-3	0-1	7	1	6	2	0	0	0	32
Redfield		0-3	0-3	0-0	1	1	0	0	1	1	0	14
Saran		6-10	1-3	1-1	6	1	14	0	2	4	0	22
<u>Ujadughele</u>		1-3	0-0	2-2	5	2	4	1	0	1	0	24
Keeler		1-3	0-0	0-2	4	4	2	1	1	0	0	22
Thoerner		1-2	0-1	4-4	1	2	6	0	1	0	0	7
TEAM					0				1			
					-							
Totals		23-57	7-21	9-15	34	19	62	9	12	6	1	200
Totals					34			-	12	-	-	
Totals <u>San Diego</u>		ite FG	3FG	FT	34 R	F	TP	A	12 TO	s	B	MP
Totals <u>San Diego</u> Parrish	*	<b>ite FG</b> 4-9	3FG 2-5	<b>FT</b> 4-5	34 R 5	<b>F</b> 3	<b>TP</b>	<b>A</b> 3	12 TO	<b>S</b>	<b>B</b>	<u>MP</u> 34
Totals <u>San Diego</u> Parrish Saunders	*	<u>1te FG</u> 4-9 3-6	3FG 2-5 1-3	FT 4-5 0-0	34 R 5 4	<b>F</b> 3	<b>TP</b> 14 7	<b>A</b> 3 2	12 TO 1 2	<b>S</b> 1	<b>B</b> 0	<u>MP</u> 34 20
Totals <u>San Diego</u> Parrish Saunders Heide	* * *	ate FG 4-9 3-6 0-1	3FG 2-5 1-3 0-0	FT 4-5 0-0 0-0	34 R 5 4 3	F 3 3 4	<b>TP</b> 14 7	A 3 2 0	12 TO 1 2 2	<b>S</b> 1 0 0	<b>B</b> 0 0 3	<u>MP</u> 34 20 13
Totals San Diego Parrish Saunders Heide Butler	* * *	<u>ate</u> FG 4-9 3-6 0-1 1-7	3FG 2-5 1-3 0-0 0-1	FT 4-5 0-0 0-0 0-0	<b>34</b> <b>R</b> 5 4 3 1	F 3 3 4 3	TP 14 7 0 2	A 3 2 0	12 TO 1 2 2 0	<b>S</b> 1 0 0	B 0 0 3 0	MP 34 20 13 25
Totals San Diego Parrish Saunders Heide Butler Waters	* * *	ate FG 4-9 3-6 0-1 1-7 3-7	3FG 2-5 1-3 0-0 0-1 1-1	FT 4-5 0-0 0-0 0-0 4-4	<b>R</b> 5 4 3 1 12	F 3 3 4 3 0	<b>TP</b> 14 7 0 2 11	A 3 2 0 1	12 10 1 2 2 0 1	<b>S</b> 1 0 1 1	B 0 0 3 0 0	MP 34 20 13 25 35
Totals San Diego Parrish Saunders Heide Butler Waters Pal	* * *	ate FG 4-9 3-6 0-1 1-7 3-7 4-6	3FG 2-5 1-3 0-0 0-1 1-1 2-3	FT 4-5 0-0 0-0 0-0 4-4 5-7	<b>R</b> 5 4 3 1 12 4	F 3 3 4 3 0	<b>TP</b> 14 7 0 2 11 15	A 3 2 0 1 1 2	12 TO 1 2 2 0 1 1	S 1 0 1 1 1 0	B 0 3 0 0 0	MP 34 20 13 25 35 24
Totals           San Diego           Parrish           Saunders           Heide           Butler           Waters           Pal           Trammell	* * *	ate FG 4-9 3-6 0-1 1-7 3-7 4-6 2-8	<b>3FG</b> 2-5 1-3 0-0 0-1 1-1 2-3 2-6	FT 4-5 0-0 0-0 0-0 4-4 5-7 4-4	34 <u>R</u> 5 4 3 1 12 4 2	F 3 3 4 3 0 1 0	<b>TP</b> 14 7 0 2 11 15 10	A 3 2 0 1 1 2 1	12 10 1 2 2 0 1 1 3	<b>S</b> 1 0 1 1 0 1	B 0 3 0 0 0 0 0	MP 34 20 13 25 35 24 23
Totals San Diego Parrish Saunders Heide Butler Waters Pal Trammell Johnson Jr.	* * *	te FG 4-9 3-6 0-1 1-7 3-7 4-6 2-8 1-2	<b>3FG</b> 2-5 1-3 0-0 0-1 1-1 2-3 2-6 0-0	FT 4-5 0-0 0-0 0-0 4-4 5-7 4-4 0-0	<b>R</b> 5 4 3 1 12 4 2 0	F 3 3 4 3 0 1 0 4	<b>TP</b> 14 7 0 2 11 15 10 2	A 3 2 0 1 1 2 1 1	12 TO 1 2 2 0 1 1 3 2	<b>S</b> 1 0 1 1 0 1 0 1 0	B 0 0 3 0 0 0 0 0 0 0	MP 34 20 13 25 35 25 24 23 17
Totals San Diego Parrish Saunders Heide Butler Waters Pal Trammell Johnson Jr. Byrd	* * *	ate FG 4-9 3-6 0-1 1-7 3-7 4-6 2-8	<b>3FG</b> 2-5 1-3 0-0 0-1 1-1 2-3 2-6	FT 4-5 0-0 0-0 0-0 4-4 5-7 4-4	34 R 5 4 3 1 12 4 2 0 0	F 3 3 4 3 0 1 0	<b>TP</b> 14 7 0 2 11 15 10	A 3 2 0 1 1 2 1	12 TO 1 2 2 0 1 1 3 2 1 1	<b>S</b> 1 0 1 1 0 1	B 0 3 0 0 0 0 0	MP 34 20 13 25 35 24 23
Totals San Diego Parrish Saunders Heide Butler Waters Pal Trammell Johnson Jr.	* * *	te FG 4-9 3-6 0-1 1-7 3-7 4-6 2-8 1-2	<b>3FG</b> 2-5 1-3 0-0 0-1 1-1 2-3 2-6 0-0	FT 4-5 0-0 0-0 0-0 4-4 5-7 4-4 0-0	<b>R</b> 5 4 3 1 12 4 2 0	F 3 3 4 3 0 1 0 4	<b>TP</b> 14 7 0 2 11 15 10 2	A 3 2 0 1 1 2 1 1	12 TO 1 2 2 0 1 1 3 2	<b>S</b> 1 0 1 1 0 1 0 1 0	B 0 0 3 0 0 0 0 0 0 0	MP 34 20 13 25 35 25 24 23 17

Halftime: San Diego State 33, UC Irvine 24. FG%: UC Irvine 40.4, San Diego State 38.3. 3FG%: San Diego State 40.0, UC Irvine 33.3. FT%: San Diego State 86.4, UC Irvine 60.0. Officials: Bill Vinovich, Justin Shamion, Mike O'Neill. Technicals: Hohn, UC Irvine (2nd, 17:09); Parrish, San Diego State (2nd, 17:09); Johnson Jr., San Diego State (2nd, 13:41).

Saint Kath	erine	FG	3FG	FT	R	F	TP	A	TO	s	В	MP
Scott IV	*	2-4	2-3	0-0	4	1	6	3	1	1	0	23
Tablada	*	8-17	5-10	2-2	3	1	23	1	4	1	0	29
Galleaos	*	2-5	0-0	4-4	2	3	8	3	2	1	0	26
Harris	*	1-7	1-2	0-0	3	1	3	1	0	0	1	29
Cooper	*	5-13	2-9	1-1	3	3	13	2	3	0	0	26
Turner		0-2	0-0	0-0	1	0	0	0	1	0	0	8
Odinigwe		0-2	0-0	0-0	1	0	0	0	0	0	1	12
Phillips		0-1	0-1	2-2	1	2	2	0	0	1	0	18
Harper		0-2	0-2	0-0	1	2	0	0	6	0	0	7
Parker		1-2	0-1	0-0	2	2	2	0	0	0	0	11
Amador		0-1	0-0	0-0	0	0	0	0	0	0	0	6
McManus		0-0	0-0	0-0	0	0	0	0	0	0	0	2
Amiot		0-0	0-0	0-0	0	0	0	0	0	0	0	1
Swanson		0-0	0-0	0-0	0	1	0	0	0	0	0	1
TEAM					3				1			
Totals	1	9-58	10-28	9-9	25	16	57	10	18	4	2	200
San Diego	Stat	e FG	3FG	FT	R	F	TP	A	TO	s	B	MP
Parrish	*	3-9	0-4	1-1	2	2	7	1	2	1	0	18
<u>Parrish</u> LeDee	*	<u>3-9</u> 7-11	<u>0-4</u> 1-1	]-] 2-2	2	<u>2</u> 0	7	1 0	2	1	0	<u>18</u> 15
	*										-	
LeDee	*	7-11	1-1	2-2	6	0	17	0 3 3	1	1	Ō	
<u>LeDee</u> Saunders	*	7-11 1-3	1-1 0-1	2-2 2-2	6	0	17	0	1 0	1	0	15 13
<u>LeDee</u> Saunders Butler Waters Pal	* * *	7-11 1-3 3-6 6-10 3-5	1-1 0-1 0-2 3-3 0-0	2-2 2-2 0-0 0-0 4-4	6 3 1 1 3	0 0 1 0 3	17 4 6 14 10	0 3 3 2 0	1 0 1 0	1 1 1 1 0	0 0 0 0 2	15 13 15 15 18
<u>LeDee</u> Saunders Butler Waters	* * *	7-11 1-3 3-6 6-10 3-5 3-4	1-1 0-1 0-2 3-3 0-0 1-2	2-2 2-2 0-0 0-0	6 3 1 1 3 0	0 0 1 0	17 4 6 14 10 10	0 3 3 2	1 0 1 0	1 1 1 0	0 0 0 0	15 13 15 15 18 17
LeDee Saunders Butler Waters Pal Trammell Byrd	* * *	7-11 1-3 3-6 6-10 3-5 3-4 1-3	1-1 0-1 0-2 3-3 0-0 1-2 0-1	2-2 2-2 0-0 0-0 4-4	6 3 1 1 3 0 6	0 0 1 0 3 2 1	17 4 6 14 10 10 3	0 3 3 2 0 0 1	1 0 1 1 1 1	1 1 1 0 1 0	0 0 0 0 2 0 0 0	15 13 15 15 15 18 17 21
<u>LeDee</u> <u>Saunders</u> <u>Butler</u> Waters Pal Trammell	* * *	7-11 1-3 3-6 6-10 3-5 3-4 1-3 2-4	1-1 0-2 3-3 0-0 1-2 0-1 0-0	2-2 2-2 0-0 0-0 4-4 3-4 1-1 0-0	6 3 1 1 3 0 6 9	0 0 1 0 3 2 1 0	17 4 6 14 10 10 3 4	0 3 3 2 0 0 1 0	1 0 1 1 1 1 0	1 1 1 0 1 0 0 0	0 0 0 2 0 0 0 0 0	15 13 15 15 18 17 21 12
LeDee Saunders Butler Waters Pal Trammell Byrd Heide Davis	* * *	7-11 1-3 3-6 6-10 3-5 3-4 1-3 2-4 1-3	1-1 0-1 0-2 3-3 0-0 1-2 0-1 0-0 1-3	2-2 2-2 0-0 0-0 4-4 3-4 1-1 0-0 2-2	6 3 1 1 3 0 6 9 2	0 0 1 3 2 1 0 2	17 4 6 14 10 10 3 4 5	0 3 3 2 0 0 1 0 1	1 0 1 1 1 1 1 0 0	1 1 1 0 1 0 0 0 0	0 0 0 2 0 0 0 0 0 0	15 13 15 15 15 18 17 21 12 12
LeDee Saunders Butler Waters Pal Trammell Byrd Heide Davis Johnson Jr.	* * *	7-11 1-3 3-6 6-10 3-5 3-4 1-3 2-4 1-3 1-1	1-1 0-1 0-2 3-3 0-0 1-2 0-1 0-0 1-3 0-0	2-2 2-2 0-0 0-0 4-4 3-4 1-1 0-0	6 3 1 1 3 0 6 9	0 0 1 3 2 1 0 2 3	17 4 6 14 10 10 3 4 5 2	0 3 3 2 0 0 1 0 1 0	1 0 1 1 1 1 0 0 0	1 1 1 0 1 0 0 0 0 2	0 0 0 2 0 0 0 0 0 0 0 2	15 13 15 15 15 18 17 21 12 13 15
LeDee Saunders Butler Waters Pal Trammell Byrd Heide Davis Johnson Jr. Schwarz	* * *	7-11 1-3 3-6 6-10 3-5 3-4 1-3 2-4 1-3 1-1 0-3	1-1 0-1 0-2 3-3 0-0 1-2 0-1 0-0 1-3 0-0 1-3 0-0 0-2	2-2 2-2 0-0 0-0 4-4 3-4 1-1 0-0 2-2 0-0 0-0	6 3 1 3 0 6 9 2 8 1	0 0 1 0 3 2 1 0 2 3 0	17 4 6 14 10 10 3 4 5 2 0	0 3 3 2 0 0 1 0 1	1 0 1 1 1 1 0 0 1 3	1 1 1 0 1 0 0 0 2 0	0 0 0 2 0 0 0 0 0 0 0 2 0 0 2 0 0	15 13 15 15 18 17 21 12 13 15 9
LeDee Saunders Butler Waters Pal Trammell Byrd Heide Davis Johnson Jr. Schwarz Alger	* * *	7-11 1-3 3-6 6-10 3-5 3-4 1-3 2-4 1-3 1-1 0-3 0-5	1-1 0-1 0-2 3-3 0-0 1-2 0-1 0-0 1-3 0-0 1-3 0-0 0-2 0-2	2-2 2-2 0-0 0-0 4-4 3-4 1-1 0-0 2-2 0-0 0-0 0-0 2-2	6 3 1 1 3 0 6 9 9 2 8 1 2	0 0 1 0 3 2 1 0 2 3 0 0 0	17 4 6 14 10 10 3 4 5 2 0 2	0 3 3 2 0 0 1 0 1 0 0 1 0 0	1 0 1 1 1 0 0 0 1 3 0	1 1 1 0 1 0 0 0 2 0 0 0	0 0 0 2 0 0 0 0 0 0 0 0 2 0 0 0 0 0 0	15 13 15 15 18 17 21 12 13 15 9 8
LeDee Saunders Butler Waters Pal Trammell Byrd Heide Davis Johnson Jr. Schwarz	* * *	7-11 1-3 3-6 6-10 3-5 3-4 1-3 2-4 1-3 2-4 1-3 1-1 0-3 0-5 2-4	1-1 0-1 0-2 3-3 0-0 1-2 0-1 0-0 1-3 0-0 1-3 0-0 0-2 0-2 0-2 1-2	2-2 2-2 0-0 0-0 4-4 3-4 1-1 0-0 2-2 0-0 0-0 2-2 0-0 0-0 2-2 1-2	6 3 1 1 3 0 6 9 2 8 1 2 8 1 2 0	0 0 1 0 3 2 1 0 2 3 0 0 0 0 0	17 4 6 14 10 10 3 4 5 2 0 2 6	0 3 3 2 0 0 1 0 1 0 0 1 0 0 1 0 0	1 0 1 1 1 1 0 0 1 3	1 1 1 0 1 0 0 0 2 0 0 0 0 0 0	0 0 0 2 0 0 0 0 0 0 2 0 0 0 0 0 0 0 0	15 13 15 15 18 17 21 12 13 15 9 8 6
LeDee Saunders Butler Pal Trammell Byrd Heide Davis Johnson Jr. Schwarz Alger Lawin Lopez	* * *	7-11 1-3 3-6 6-10 3-5 3-4 1-3 2-4 1-3 1-1 0-3 0-5	1-1 0-1 0-2 3-3 0-0 1-2 0-1 0-0 1-3 0-0 1-3 0-0 0-2 0-2	2-2 2-2 0-0 0-0 4-4 3-4 1-1 0-0 2-2 0-0 0-0 0-0 2-2	6 3 1 3 0 6 9 9 2 8 8 1 2 0 1	0 0 1 0 3 2 1 0 2 3 0 0 0	17 4 6 14 10 10 3 4 5 2 0 2	0 3 3 2 0 0 1 0 1 0 0 1 0 0	1 0 1 1 1 0 0 1 3 0 0 0 1	1 1 1 0 1 0 0 0 2 0 0 0	0 0 0 2 0 0 0 0 0 0 0 0 2 0 0 0 0 0 0 0	15 13 15 15 18 17 21 12 13 15 9 8
LeDee Saunders Butler Pal Trammell Byrd Heide Davis Johnson Jr. Schwarz Alger Lawin	* * *	7-11 1-3 3-6 6-10 3-5 3-4 1-3 2-4 1-3 2-4 1-3 1-1 0-3 0-5 2-4	1-1 0-1 0-2 3-3 0-0 1-2 0-1 0-0 1-3 0-0 1-3 0-0 0-2 0-2 0-2 1-2	2-2 2-2 0-0 0-0 4-4 3-4 1-1 0-0 2-2 0-0 0-0 2-2 0-0 0-0 2-2 1-2	6 3 1 1 3 0 6 9 2 8 1 2 8 1 2 0	0 0 1 0 3 2 1 0 2 3 0 0 0 0 0	17 4 6 14 10 10 3 4 5 2 0 2 6	0 3 3 2 0 0 1 0 1 0 0 1 0 0 1 0 0	1 0 1 1 1 0 0 1 3 0 0 0	1 1 1 0 1 0 0 0 2 0 0 0 0 0 0	0 0 0 2 0 0 0 0 0 0 2 0 0 0 0 0 0 0 0	15 13 15 15 18 17 21 12 13 15 9 8 6

Halftime: San Diego State 52, Saint Katherine 22. FG%: San Diego State 45.8, Saint Katherine 32.8. 3FG%: Saint Katherine 35.7, San Diego State 30.4. FT%: Saint Katherine 100.0, San Diego State 90.0. Officials: Verne Harris, Michael Mojica, Randy Richardson. Technicals: Saint Katherine team (2nd, 1:29).

## SAN DIEGO STATE SCHEDULE/RESULTS

Record: 9-2 (Home: 5-0, Away: 1-2, Neutral: 3-0) Mountain West: 0-0 (Home: 0-0, Away: 0-0)

Dut	SDSU	0	W 1	Descul	MW	6	San Diego State High	A	A		
Date Nov. 6	NR 17/15	Opponent CAL STATE FULLERTON	<u>אסכר א</u>	Result 83-57	<u>W-L</u> W1	Record 1-0	ININ	Scorer LeDee - 27	Rebounder LeDee - 10	Assists Butler - 7	Attendance 12,414
Nov. 0 Nov. 10	17/15	at Brigham Young	VV I	03-57 65-74	L1	1-0		LeDee - 27 LeDee - 21	LeDee - To LeDee - 7	Butler - 3	12,414
Nov. 10 Nov. 14	rv/rv	LONG BEACH STATE	W	88-76	W1	2-1		LeDee - 21 LeDee - 27	LeDee - 11	Trammell - 6	12,414
Nov. 14 Nov. 17	rv/rv	#vs. Saint Mary's	W	79-54	W1 W2	3-1		LeDee - 27 LeDee - 25	LeDee - 11 LeDee - 8	Byrd, Parish, Trammell - 4	2,307
Nov. 17 Nov. 19		,	vv ot-W	79-54 100-97	W2 W3	3-1 4-1		LeDee - 25 LeDee - 34	LeDee - 0 LeDee - 17	Byta, Parisir, Italiinieii - 4 Butler, Trammell - 4	
Nov. 19 Nov. 25	<u>rv/rv</u> rv/rv	#vs. Washington ^vs. California	ot-W	76-67		5-1		Waters - 27	LeDee, Waters - 7	LeDee, Saunders - 2	<u>2,064</u> 2,293
Nov. 23 Nov. 27	rv/rv	POINT LOMA NAZARENE	W	71-51	W4 W5	6-1		LeDee - 15	LeDee - 13	Trammell - 5	
Dec. 1	rv/rv	at UC San Diego	W	63-62	W5 W6	0-1 7-1		Parrish - 15	LeDee, Parrish - 10	Butler, Trammell - 5	12,240
Dec. 1 Dec. 5	25/rv	at Grand Canyon		03-02 73-79	L1	7-1		LeDee - 24	LeDee - 10	Butler - 6	4,000
		•	L	73-79 63-62	W1	7-2 8-2		Ledee - 24 Pal - 15		Parrish - 3	7,282
Dec. 9	25/rv	UC IRVINE		<u>63-62</u> 91-57		<u>8-2</u> 9-2		LeDee - 17	Waters- 12 Heide - 9	Butler, Saunders - 3	12,414
Dec. 19 Dec. 21	rv/rv	SAINT KATHERINE STANFORD	W	91-57	W2	9-Z		Levee - 17	neide - 9	Butter, Saunders - 3	11,932
Dec. 29 Jan. 3		at Gonzaga *FRESNO STATE									
Jan. S Jan. 6		*UNLV									
Jan. 0 Jan. 9		*at San Jose State									
Jan. 9 Jan. 13		*at New Mexico									
Jan. 13 Jan. 17		*NEVADA									
Jan. 17 Jan. 20		*at Boise State									
Jan. 20 Jan. 23		*WYOMING									
Jan. 30		*at Colorado State									
Feb. 3		*UTAH STATE									
Feb. 6		*at Air Force									
Feb. 9		*at Nevada									
Feb. 13		*COLORADO STATE									
Feb. 16		*NEW MEXICO									
Feb. 20		*at Utah State									
Feb. 20		*at Fresno State									
Feb. 24		*SAN JOSE STATE									
March 5		*at UNLV									
March 9		*BOISE STATE									
March 14		+MW Quarterfinal									
March 14 March 15		+MW Semifinal									
March 16		+MW Championship									
March 10											

Caps denotes home game. # - Continental Tires Main Event (Las Vegas, Maui). ^ - SoCal Showcase (San Juan Capistrano, Calif.). \* – Mountain West Game. + - Mountain West Men's Basketball Championship (Thomas & Mack Center; Las Vegas, Nevada). SDSU NR - San Diego State national ranking (Associated Press and USA Today coaches polls at game time). Time to the right of opponent name indicates time remaining on a game-winning shot. D - Indicates game played during the afternoon.

#### **Record/Attendance Summary**

	G	W-L	Total	Average	High	
Home	5	5-0	61,414	12,283	12,414 vs. Cal State Fullerton (Nov. 6), Long Beach State (Nov.14), UC Irvine (Dec. 9)	
Mountain West						
Away	3	1-2	26,971	8,990	15,689 at Brigham Young (Nov. 10)	
Mountain West						
Neutral	3	3-0	6,664	2,221	2,307 vs. Saint Mary's (Nov. 17)	
Total	11	9-2	95,040	8,640	15,689 at Brigham Young (Nov. 10)	
Mountain West						

#### Win/Loss Margin

•••••	LUJJ	ITTU	ı yını																										
	1	2	3	4	5	6	7	8	9	10	11	12	13	14	15	16	17	18	19	20	21	22	23	25	26	34	=<3	=<5	=<10
Win	2		1						1			1								1				1	1	1	1	2	2
Loss						1			1																			1	

### 2023-24 STATISTICS

## **SEASON STATISTICS**

Record: 9-2 (Home: 5-0, Away: 1-2, Neutral: 3-0)

							TOTAL			3-PTS	REBOUNDS															
No.	Player	GP	GS	Min	Avg	FG	FGA	Pct	3FG	FGA	Pct	FT	FTA	Pct	Off	Def	Tot	Avg	PF	FO	Α	TO	Blk	Stl	Pts	Avg
13	LEDEE, Jaedon	10	10	326	32.6	78	137	.569	8	19	.421	58	76	.763	41	58	99	9.9	19	0	13	20	7	12	222	22.2
14	WATERS, Reese	11	10	325	29.5	48	107	.449	20	42	.476	40	40	1.000	1	44	45	4.1	16	0	16	11	4	11	156	14.2
03	PARRISH, Micah	11	11	332	30.2	40	91	.440	19	45	.422	21	33	.636	8	43	51	4.6	31	1	24	14	3	20	120	10.9
25	SAUNDERS, Elijah	11	11	266	24.2	30	67	.448	11	30	.367	15	16	.938	17	34	51	4.6	26	0	14	11	5	8	86	7.8
05	BUTLER, Lamont	11	11	298	27.1	32	89	.360	8	30	.267	9	24	.375	5	19	24	2.2	28	1	40	14	3	12	81	7.4
12	TRAMMELL, Darrion	10	1	231	23.1	20	63	.317	10	34	.294	20	27	.741	3	17	20	2.0	8	0	27	13	0	11	70	7.0
04	PAL, Jay	11	0	133	12.1	17	33	.515	2	6	.333	13	17	.765	9	16	25	2.3	17	0	10	7	6	1	49	4.5
21	BYRD, Miles	8	0	98	12.3	6	24	.250	2	18	.111	8	10	.800	3	17	20	2.5	13	0	8	7	2	7	22	2.8
40	HEIDE, Miles	11	1	111	10.1	13	22	.591	0	2	.000	1	4	.250	16	13	29	2.6	13	0	3	7	6	4	27	2.5
08	LAWIN, Cam	4	0	11	2.8	2	5	.400	1	3	.333	1	2	.500	0	0	0	0.0	0	0	1	0	0	0	6	1.5
10	DAVIS, BJ	6	0	43	7.2	1	10	.100	1	9	.111	4	4	1.000	0	2	2	0.3	7	0	1	3	0	2	7	1.2
11	JOHNSON, Demarshay	5	0	46	9.2	2	4	.500	0	0	.000	0	3	.000	5	8	13	2.6	9	0	1	3	2	3	4	0.8
02	ALGER, Cade	3	0	12	4.0	0	5	.000	0	2	.000	2	2	1.000	1	1	2	0.7	1	0	1	1	0	0	2	0.7
24	SCHWARZ, Ryan	2	0	11	5.5	0	3	.000	0	2	.000	0	0	.000	0	1	1	0.5	0	0	0	3	0	0	0	0.0
32	LOPEZ, Desai	2	0	7	3.5	0	1	.000	0	0	.000	0	0	.000	0	1	1	0.5	0	0	0	1	0	0	0	0.0
	TEAM														21	25	46	4.2	0			8			0	
SAN	DIEGO STATE	11				289	661	.437	82	242	.339	192	258	.744	130	299	429	39.0	188	2	159	123	38	91	852	77.5
OPP	ONENTS	11				259	658	.394	88	289	.304	130	178	.730	112	274	386	35.1	218	6	131	146	29	65	736	66.9
sco	RE BY PERIODS:		1 st		2nd		<u>0T</u>	Total																		
	DIEGO STATE		412		412		28	-852																		
	DNENTS		352		368		16	-736																		
0.11			052		500			, 50																		

# HOME/AWAY STATISTICS

Home: 5-0

							TOTAL			3-PTS						REBO	UNDS									
No.	Player	GP	GS	Min	Avg	FG	FGA	Pct	3FG	FGA	Pct	FT	FTA	Pct	Off	Def	Tot	Avg	PF	FO	A	TO	Blk	Stl	Pts	Avg
13	LEDEE, Jaedon	4	4	111	27.8	28	43	.651	4	7	.571	26	32	.813	15	25	40	10.0	6	0	3	11	2	6	86	21.5
14	WATERS, Reese	5	5	129	25.8	23	49	.469	12	21	.571	12	12	1.000	1	21	22	4.4	6	0	9	6	0	5	70	14.0
03	PARRISH, Micah	5	5	136	27.2	20	42	.476	9	22	.409	7	12	.583	2	21	23	4.6	13	0	13	5	2	8	56	11.2
05	BUTLER, Lamont	5	5	132	26.4	16	41	.390	3	16	.188	5	8	.625	1	10	11	2.2	11	0	18	8	2	5	40	8.0
12	TRAMMELL, Darrion	4	0	87	21.8	9	23	.391	5	13	.385	9	13	.692	3	4	7	1.8	4	0	12	8	0	7	32	8.0
04	PAL, Jay	5	0	77	15.4	12	19	.632	2	5	.400	10	12	.833	2	11	13	2.6	9	0	7	4	4	0	36	7.2
25	SAUNDERS, Elijah	5	5	99	19.8	12	30	.400	3	14	.214	8	8	1.000	7	15	22	4.4	9	0	8	5	0	3	35	7.0
40	HEIDE, Miles	5	1	55	11.0	6	12	.500	0	1	.000	1	3	.333	11	9	20	4.0	8	0	2	6	5	3	13	2.6
21	BYRD, Miles	4	0	55	13.8	2	10	.200	1	8	.125	4	5	.800	1	9	10	2.5	6	0	3	5	1	3	9	2.3
08	LAWIN, Cam	3	0	10	3.3	2	5	.400	1	3	.333	1	2	.500	0	0	0	0.0	0	0	1	0	0	0	6	2.0
10	DAVIS, BJ	4	0	38	9.5	1	10	.100	1	9	.111	4	4	1.000	0	2	2	0.5	7	0	1	3	0	2	7	1.8
11	JOHNSON, Demarshay	4	0	43	10.8	2	3	.667	0	0	.000	0	3	.000	4	7	11	2.8	9	0	1	3	2	3	4	1.0
02	ALGER, Cade	2	0	10	5.0	0	5	.000	0	2	.000	2	2	1.000	1	1	2	1.0	1	0	1	0	0	0	2	1.0
32	LOPEZ, Desai	2	0	7	3.5	0	1	.000	0	0	.000	0	0	.000	0	1	1	0.5	0	0	0	1	0	0	0	0.0
24	SCHWARZ, Ryan	2	0	11	5.5	0	3	.000	0	2	.000	0	0	.000	0	1	1	0.5	0	0	0	3	0	0	0	0.0
	TEAM														11	6	17	3.4	0			4			0	
SAN	DIEGO STATE	5				133	296	.449	41	123	.333	89	116	.767	59	143	202	40.4	89	0	79	72	18	45	396	79.2
OPP	ONENTS	5				106	288	.368	38	123	.309	53	71	.746	40	116	156	31.2	99	2	49	78	12	35	303	60.6
			_			_																				
	RE BY PERIODS:		<u>1st</u>		<u>2nd</u>		tal																			
	DIEGO STATE		210		186		396																			
OPPC	ONENTS		146		157	-,	303																			

# Away/Neutral: 4-2 (Away: 1-2, Neutral: 3-0)

							TOTAL			3-PTS						REBO	UNDS									
No.	Player	GP	GS	Min	Avg	FG	FGA	Pct	3FG	FGA	Pct	FT	FTA	Pct	Off	Def	Tot	Avg	PF	FO	Α	TO	Blk	Stl	Pts	Avg
13	LEDEE, Jaedon	6	6	215	35.8	50	94	.532	4	12	.333	32	44	.727	26	33	59	9.8	13	0	10	9	5	6	136	22.7
14	WATERS, Reese	6	5	196	32.7	25	58	.431	8	21	.381	28	28	1.000	0	23	23	3.8	10	0	7	5	4	6	86	14.3
03	PARRISH, Micah	6	6	196	32.7	20	49	.408	10	23	.435	14	21	.667	6	22	28	4.7	18	1	11	9	1	12	64	10.7
25	SAUNDERS, Elijah	6	6	167	27.8	18	37	.486	8	16	.500	7	8	.875	10	19	29	4.8	17	0	6	6	5	5	51	8.5
05	BUTLER,Lamont	6	6	166	27.7	16	48	.333	5	14	.357	4	16	.250	4	9	13	2.2	17	1	22	6	1	7	41	6.8
12	TRAMMELL, Darrion	6	1	144	24.0	11	40	.275	5	21	.238	11	14	.786	0	13	13	2.2	4	0	15	5	0	4	38	6.3
21	BYRD, Miles	4	0	43	10.8	4	14	.286	1	10	.100	4	5	.800	2	8	10	2.5	7	0	5	2	1	4	13	3.3
40	HEIDE, Miles	6	0	56	9.3	7	10	.700	0	1	.000	0	1	.000	5	4	9	1.5	5	0	1	1	1	1	14	2.3
04	PAL, Jay	6	0	56	9.3	5	14	.357	0	1	.000	3	5	.600	7	5	12	2.0	8	0	3	3	2	1	13	2.2
08	LAWIN, Cam	1	0	1	1.0	0	0	.000	0	0	.000	0	0	.000	0	0	0	0.0	0	0	0	0	0	0	0	0.0
02	ALGER, Cade	1	0	2	2.0	0	0	.000	0	0	.000	0	0	.000	0	0	0	0.0	0	0	0	1	0	0	0	0.0
10	DAVIS, BJ	2	0	5	2.5	0	0	.000	0	0	.000	0	0	.000	0	0	0	0.0	0	0	0	0	0	0	0	0.0
11	JOHNSON, Demarshay	1	0	3	3.0	0	1	.000	0	0	.000	0	0	.000	1	1	2	2.0	0	0	0	0	0	0	0	0.0
	TEAM														10	19	29	4.8	0			4			0	
SAN	DIEGO STATE	6				156	365	.427	41	119	.345	103	142	.725	71	156	227	37.8	99	2	80	51	20	46	456	76.0
OPP	ONENTS	6				153	370	.414	50	166	.301	77	107	.720	72	158	230	38.3	119	4	82	68	17	30	433	72.2
								<b>.</b>																		
	RE BY PERIODS:		<u>1 st</u>		<u>2nd</u>		<u>OT</u>	<u>Total</u>																		
	DIEGO STATE		202		226		28	-456																		
OPPC	ONENTS		206		211		16	-433																		

# WIN/LOSS STATISTICS

Wins: 9

							TOTAL			3-PTS						REBO	UNDS									
No.	Player	GP	GS	Min	Avg	FG	FGA	Pct	3FG	FGA	Pct	FT	FTA	Pct	Off	Def	Tot	Avg	PF	FO	A	TO	Blk	Stl	Pts	Avg
13	LEDEE, Jaedon	8	8	259	32.4	60	105	.571	6	13	.462	51	65	.785	32	50	82	10.3	16	0	12	15	6	10	177	22.1
14	WATERS, Reese	9	8	256	28.4	41	87	.471	18	35	.514	30	30	1.000	1	36	37	4.1	11	0	13	9	2	8	130	14.4
03	PARRISH, Micah	9	9	274	30.4	35	77	.455	15	35	.429	20	28	.714	7	35	42	4.7	22	0	22	10	3	15	105	11.7
25	SAUNDERS, Elijah	9	9	219	24.3	25	53	.472	10	25	.400	15	16	.938	15	30	45	5.0	19	0	12	10	5	4	75	8.3
05	BUTLER, Lamont	9	9	237	26.3	26	72	.361	6	24	.250	8	18	.444	5	18	23	2.6	22	0	31	12	3	11	66	7.3
12	TRAMMELL, Darrion	8	1	189	23.6	14	50	.280	8	28	.286	16	23	.696	3	15	18	2.3	7	0	26	10	0	9	52	6.5
04	PAL, Jay	9	0	108	12.0	15	29	.517	2	5	.400	13	16	.813	8	13	21	2.3	12	0	8	7	5	0	45	5.0
21	BYRD, Miles	7	0	89	12.7	5	20	.250	2	16	.125	8	10	.800	2	15	17	2.4	11	0	8	6	2	5	20	2.9
40	HEIDE, Miles	9	1	96	10.7	12	21	.571	0	2	.000	1	4	.250	15	12	27	3.0	11	0	3	6	6	3	25	2.8
08	LAWIN, Cam	4	0	11	2.8	2	5	.400	1	3	.333	1	2	.500	0	0	0	0.0	0	0	1	0	0	0	6	1.5
10	DAVIS, BJ	5	0	39	7.8	1	10	.100	1	9	.111	4	4	1.000	0	2	2	0.4	7	0	1	3	0	2	7	1.4
11	JOHNSON, Demarshay	4	0	43	10.8	2	3	.667	0	0	.000	0	3	.000	4	7	11	2.8	9	0	1	3	2	3	4	1.0
02	ALGER, Cade	3	0	12	4.0	0	5	.000	0	2	.000	2	2	1.000	1	1	2	0.7	1	0	1	1	0	0	2	0.7
24	SCHWARZ, Ryan	2	0	11	5.5	0	3	.000	0	2	.000	0	0	.000	0	1	1	0.5	0	0	0	3	0	0	0	0.0
32	LOPEZ, Desai	2	0	7	3.5	0	1	.000	0	0	.000	0	0	.000	0	1	1	0.5	0	0	0	1	0	0	0	0.0
	TEAM														17	19	36	4.0	0			8			0	
SAN	DIEGO STATE	9				238	541	.440	69	199	.347	169	221	.765	110	255	365	40.6	148	0	139	104	34	70	714	79.3
OPP	ONENTS	9				209	547	.382	70	237	.295	95	131	.725	90	214	304	33.8	178	5	105	119	22	53	583	64.8
<u>sco</u>	RE BY PERIODS:		<u>1 st</u>		<u>2nd</u>		<u>0T</u>	<u>Total</u>																		
SAN	DIEGO STATE		356		330		28	-714																		
OPPC	ONENTS		284		283		16	-583																		

## Losses: 2

							TOTAL			3-PTS						REBO	UNDS									
No.	Player	GP	GS	Min	Avg	FG	FGA	Pct	3FG	FGA	Pct	FT	FTA	Pct	Off	Def	Tot	Avg	PF	FO	Α	TO	Blk	Stl	Pts	Avg
13	LEDEE, Jaedon	2	2	67	33.5	18	32	.563	2	6	.333	7	11	.636	9	8	17	8.5	3	0	1	5	1	2	45	22.5
14	WATERS, Reese	2	2	69	34.5	7	20	.350	2	7	.286	10	10	1.000	0	8	8	4.0	5	0	3	2	2	3	26	13.0
12	TRAMMELL, Darrion	2	0	42	21.0	6	13	.462	2	6	.333	4	4	1.000	0	2	2	1.0	1	0	1	3	0	2	18	9.0
05	BUTLER, Lamont	2	2	61	30.5	6	17	.353	2	6	.333	1	6	.167	0	1	1	0.5	6	1	9	2	0	1	15	7.5
03	PARRISH, Micah	2	2	58	29.0	5	14	.357	4	10	.400	1	5	.200	1	8	9	4.5	9	1	2	4	0	5	15	7.5
25	SAUNDERS, Elijah	2	2	47	23.5	5	14	.357	1	5	.200	0	0	.000	2	4	6	3.0	7	0	2	1	0	4	11	5.5
21	BYRD, Miles	1	0	9	9.0	1	4	.250	0	2	.000	0	0	.000	1	2	3	3.0	2	0	0	1	0	2	2	2.0
04	PAL, Jay	2	0	25	12.5	2	4	.500	0	1	.000	0	1	.000	1	3	4	2.0	5	0	2	0	1	1	4	2.0
40	HEIDE, Miles	2	0	15	7.5	1	1	1.000	0	0	.000	0	0	.000	1	1	2	1.0	2	0	0	1	0	1	2	1.0
11	JOHNSON, Demarshay	1	0	3	3.0	0	1	.000	0	0	.000	0	0	.000	1	1	2	2.0	0	0	0	0	0	0	0	0.0
10	DAVIS, BJ	1	0	4	4.0	0	0	.000	0	0	.000	0	0	.000	0	0	0	0.0	0	0	0	0	0	0	0	0.0
	TEAM														4	6	10	5.0	0			0			0	
SAN	DIEGO STATE	2				51	120	.425	13	43	.302	23	37	.622	20	44	64	32.0	40	2	20	19	4	21	138	69.0
OPP	ONENTS	2				50	111	.450	18	52	.346	35	47	.745	22	60	82	41.0	40	1	26	27	7	12	153	76.5
					_		_																			
<u>SCO</u>	RE BY PERIODS:		<u>1 st</u>		<u>2nd</u>	To	tal																			
SAN	DIEGO STATE		56		82	-1	38																			

SAN DIEGO STATE 56 82 **OPPONENTS** 

68 85 -153

### 2023-24 STATISTICS

# **2023 CONTINENTAL TIRE MAIN EVENT**

							TOTAL			3-PTS						REBO	UNDS									
No.	Player	GP	GS	Min	Avg	FG	FGA	Pct	3FG	FGA	Pct	FT	FTA	Pct	Off	Def	Tot	Avg	PF	FO	A	TO	Blk	Stl	Pts	Avg
13	LEDEE, Jaedon	2	2	77	38.5	20	37	.541	1	3	.333	18	23	.783	12	13	25	12.5	5	0	5	3	1	3	59	29.5
14	WATERS, Reese	2	2	70	35.0	10	20	.500	4	9	.444	8	8	1.000	0	4	4	2.0	4	0	4	1	1	1	32	16.0
03	PARRISH, Micah	2	2	68	34.0	6	14	.429	3	7	.429	11	12	.917	0	6	6	3.0	4	0	7	3	1	3	26	13.0
25	SAUNDERS, Elijah	2	2	59	29.5	6	11	.545	3	4	.750	5	6	.833	5	8	13	6.5	5	0	1	3	5	1	20	10.0
05	BUTLER, Lamont	2	2	54	27.0	6	15	.400	1	3	.333	2	8	.250	3	3	6	3.0	5	0	7	2	1	5	15	7.5
04	PAL, Jay	2	0	12	6.0	3	8	.375	0	0	.000	1	2	.500	2	1	3	1.5	1	0	1	0	0	0	7	3.5
21	BYRD, Miles	2	0	21	10.5	3	6	.500	1	4	.250	0	1	.000	1	3	4	2.0	4	0	5	0	1	2	7	3.5
12	TRAMMELL, Darrion	2	0	39	19.5	2	9	.222	2	6	.333	1	3	.333	0	5	5	2.5	2	0	8	1	0	0	7	3.5
40	HEIDE, Miles	2	0	21	10.5	3	5	.600	0	0	.000	0	1	.000	4	2	6	3.0	3	0	0	0	1	0	6	3.0
10	DAVIS, BJ	1	0	1	1.0	0	0	.000	0	0	.000	0	0	.000	0	0	0	0.0	0	0	0	0	0	0	0	0.0
08	LAWIN, Cam	1	0	1	1.0	0	0	.000	0	0	.000	0	0	.000	0	0	0	0.0	0	0	0	0	0	0	0	0.0
02	ALGER, Cade	1	0	2	2.0	0	0	.000	0	0	.000	0	0	.000	0	0	0	0.0	0	0	0	1	0	0	0	0.0
	TEAM														3	7	10	5.0	0			3			0	
SAN	DIEGO STATE	2				59	125	.472	15	36	.417	46	64	.719	30	52	82	41.0	33	0	38	17	11	15	179	89.5
OPP	ONENTS	2				57	129	.442	13	47	.277	24	35	.686	24	44	68	34.0	44	2	37	23	5	10	151	75.5
			_																							
-	RE BY PERIODS:		<u>1 st</u>		<u>2nd</u>		<u>0T</u>	<u>Total</u>																		
	DIEGO STATE		77		87		15	-179																		
OPPC	NENTS		73		66		12	-151																		

## Record: 2-0 (Neutral: 2-0)

# 2023 SOCAL SHOWCASE

## Record: 1-0 (Neutral: 1-0)

						TOTAL			3-PTS						REBO	UNDS									
No.	Player	GP GS	Min	Avg	FG	FGA	Pct	3FG	FGA	Pct	FT	FTA	Pct	Off	Def	Tot	Avg	PF	FO	A	TO	Blk	Stl	Pts	Avg
14	WATERS, Reese	1 1	40	40.0	6	11	.545	2	3	.667	10	10	1.000	0	7	7	7.0	0	0	0	1	0	2	24	24.0
13	LEDEE, Jaedon	11	42	42.0	6	13	.462	0	2	.000	7	10	.700	2	5	7	7.0	3	0	2	0	1	1	19	19.0
12	TRAMMELL, Darrion	1 0	30	30.0	2	7	.286	1	5	.200	4	4	1.000	0	3	3	3.0	0	0	1	1	0	2	9	9.0
03	PARRISH, Micah	1 1	34	34.0	3	9	.333	1	1	1.000	1	3	.333	0	3	3	3.0	3	0	1	0	0	2	8	8.0
25	SAUNDERS, Elijah	11	30	30.0	2	6	.333	1	3	.333	2	2	1.000	1	4	5	5.0	4	0	2	0	0	0	7	7.0
<u>21</u>	BYRD, Miles	1 0	13	13.0	0	4	.000	0	4	.000	4	4	1.000	0	3	3	3.0	1	0	0	1	0	0	4	4.0
04	PAL, Jay	1 0	11	11.0	0	1	.000	0	0	.000	2	2	1.000	3	0	3	3.0	1	0	0	2	0	0	2	2.0
40	HEIDE, Miles	10	7	7.0	1	1	1.000	0	0	.000	0	0	.000	0	0	0	0.0	0	0	0	0	0	0	2	2.0
<u>05</u>	BUTLER, Lamont	11	18	18.0	0	5	.000	0	1	.000	1	2	.500	1	3	4	4.0	3	0	1	0	0	1	1	1.0
	TEAM													0	3	3	3.0	0			0			0	
SAN	DIEGO STATE	1			20	57	.351	5	19	.263	31	37	.838	7	31	38	38.0	15	0	7	5	1	8	76	76.0
OPP	ONENTS	1			23	72	.319	9	38	.237	12	18	.667	21	31	52	52.0	25	1	7	14	1	3	67	<u>67.0</u>
SCO	RE BY PERIODS:	19	it	2nd	(	OT	Tota	ıl																	
SAN	DIEGO STATE	3	9	24		13	-7	6																	
OPPC	INENTS	3	4	29		4	-6	7																	

## 2023-24 STATISTICS

# QUADRANT 1 & 2 GAMES

Record: 3-2 (Home: 1-0, Away: 0-2, Neutral: 2-0)

							TOTAL			3-PTS						REBO	UNDS									
No.	Player	GP	GS	Min	Avg	FG	FGA	Pct	3FG	FGA	Pct	FT	FTA	Pct	Off	Def	Tot	Avg	PF	FO	Α	TO	Blk	Stl	Pts	Avg
13	LEDEE, Jaedon	4	4	144	36.0	38	69	.551	3	9	.333	25	34	.735	21	21	42	10.5	8	0	6	8	2	5	104	26.0
14	WATERS, Reese	5	5	174	34.8	20	47	.426	7	17	.412	22	22	1.000	0	24	24	4.8	9	0	8	4	3	5	69	13.8
03	PARRISH, Micah	5	5	161	32.2	15	37	.405	9	22	.409	16	22	.727	2	18	20	4.0	16	1	12	8	1	9	55	11.0
25	SAUNDERS, Elijah	5	5	126	25.2	14	31	.452	5	12	.417	5	6	.833	8	15	23	4.6	15	0	5	6	5	5	38	7.6
12	TRAMMELL, Darrion	5	0	104	20.8	10	30	.333	6	18	.333	9	11	.818	1	8	9	1.8	3	0	10	7	0	3	35	7.0
05	BUTLER, Lamont	5	5	141	28.2	13	39	.333	3	10	.300	3	14	.214	3	5	8	1.6	14	1	17	4	1	7	32	6.4
04	PAL, Jay	5	0	61	12.2	9	18	.500	2	4	.500	6	10	.600	4	7	11	2.2	7	0	5	1	1	1	26	5.2
21	BYRD, Miles	4	0	38	9.5	4	11	.364	1	7	.143	2	3	.667	2	5	7	1.8	8	0	5	2	1	6	11	2.8
40	HEIDE, Miles	5	1	49	9.8	4	7	.571	0	0	.000	0	1	.000	6	5	11	2.2	9	0	0	3	4	1	8	1.6
11	JOHNSON, Demarshay	2	0	19	9.5	1	3	.333	0	0	.000	0	0	.000	1	1	2	1.0	4	0	1	2	0	0	2	1.0
02	ALGER, Cade	1	0	2	2.0	0	0	.000	0	0	.000	0	0	.000	0	0	0	0.0	0	0	0	1	0	0	0	0.0
08	LAWIN, Cam	1	0	1	1.0	0	0	.000	0	0	.000	0	0	.000	0	0	0	0.0	0	0	0	0	0	0	0	0.0
10	DAVIS, BJ	2	0	5	2.5	0	0	.000	0	0	.000	0	0	.000	0	0	0	0.0	0	0	0	0	0	0	0	0.0
	TEAM														7	13	20	4.0	0			3			0	
SAN	DIEGO STATE	5				128	292	.438	36	99	.364	88	123	.715	55	122	177	35.4	93	2	69	49	18	42	380	76.0
OPP	ONENTS	5				130	297	.438	38	120	.317	68	97	.701	56	128	184	36.8	103	3	72	62	13	28	366	73.2
	RE BY PERIODS:		lst		2nd		OT	Tot																		
	DIEGO STATE		166		199		15	-3																		
OPPC	DNENTS		165		189		12	-3	66																	

# TEAM GAME-BY-GAME

Opponent	Site/Date	FG-FGA	Pct	3P-3PA	Pct	FT-FTA	Pct	Off-Def	Tot	PF	AT	TO	ST	BS	1st-2nd	Pts
at (17/15) SDSU	H	28-62	.452	9-31	.290	18-28	.643	11-31	42	21	19	14	12	5	37-46	83
Cal State Fullerton	11/6	20-61	.328	5-24	.208	12-18	.667	13-29	42	22	9	18	7	2	35-22	57
(17/15) SDSU	A	28-56	.448	5-18	.278	8-13	.615	7-25	32	18	10	13	11	3	28-37	65
at Brigham Young	11/10	26-61	.426	10-27	.370	12-16	.750	12-30	42	19	13	14	6	2	33-41	74
at (rv/rv) SDSU	H	28-58	.483	9-24	.375	23-30	.767	12-22	34	19	20	18	11	3	47-41	88
Long Beach State	11/14	27-54	.500	7-17	.412	15-20	.750	3-21	24	25	10	18	12	4	39-37	76
(rv/rv) SDSU	N	29-56	.518	6-14	.429	15-23	.652	13-27	40	14	19	9	5	7	34-45	79
vs. (rv/rv) Saint Mary's	11/17	21-61	.344	6-24	.250	6-14	.429	16-17	33	17	10	10	3	3	33-21	54
(rv/rv) SDSU	N	30-69	.435	9-22	.409	31-41	.756	17-25	42	19	19	8	10	4	43-42-15	100
vs. Washington	11/19	36-68	.529	7-23	.304	18-21	.857	8-27	35	27	27	13	7	2	40-45-12	97
(rv/rv) SDSU	N	20-57	.351	5-19	.263	31-37	.838	7-31	38	15	7	5	8	1	39-24-13	76
vs. California	11/25	23-72	.319	9-38	.237	12-18	.667	21-31	52	26	7	14	3	1	34-29-4	67
at (rv/rv) SDSU	H	26-57	.456	8-25	.320	11-16	.688	12-33	45	15	17	14	8	3	41-30	71
Point Loma Nazarene	11/27	17-58	.293	9-33	.273	8-9	.889	9-22	31	17	11	12	6	3	26-25	51
(rv/rv) SDSU	A	26-63	.413	8-21	.381	3-4	.750	14-29	43	11	15	10	2	4	30-33	63
at UC San Diego	12/1	23-58	.397	10-29	.345	6-7	.857	5-23	28	10	12	4	5	4	31-31	62
(25/rv) SDSU	A	25-62	.403	8-25	.320	15-24	.625	13-19	32	22	10	6	10	1	28-45	73
at Grand Canyon	12/5	24-50	.480	8-25	.320	23-31	.742	10-30	40	21	13	13	6	5	35-44	79
at (25/rv) SDSU	H	18-47	.383	8-20	.400	19-22	.864	5-26	31	20	11	13	6	3	33-30	63
UC Irvine	12/9	23-57	.404	7-21	.333	9-15	.600	10-24	34	19	9	12	6	1	24-38	62
at (rv/rv) SDSU	H	33-72	.458	7-23	.304	18-20	.900	19-31	50	14	12	13	8	4	52-39	91
Saint Katherine	12/19	19-58	.328	10-28	.357	9-9	1.000	5-20	25	16	10	18	4	2	22-35	57

# **INDIVIDUAL GAME-BY-GAME (POINTS/REBOUNDS/ASSISTS)**

	0	2 Cade	3 Micah	4	5	8	10	11	12	13 Jaedon	14 D	21 Miles	24	25	32	40 Miles	42
Opponent	Magoon Gwath	Caae Alger	Parrish	Jay Pal	Lamont Butler	Cam Lawin	BJ Davis	Demarshay Johnson Jr.	Darrion Trammell	Jaeaon LeDee	Reese Waters	Byrd	Ryan Schwarz	Elijah Saunders	Desai Lopez	Heide	Ryan Radd
CAL STATE FULLERTON	INJ	INJ	17/6/3	3/1/1	8/4/7	0/0/1	0/0/0	0/2/0	INJ	27/10/1	15/3/3	1/3/2	0/0/0	9/5/1	DNP	3/5/0	DNP
at Brigham Young	DNT	DNT	5/6/1	2/2/1	9/0/3	DNP	0/0/0	INJ	7/1/0	21/7/1	15/4/2	INJ	DNP	6/4/2	DNT	0/1/0	DNT
LONG BEACH STATE	INJ	INJ	13/5/2	2/2/3	14/2/4	DNP	0/0/0	INJ	4/2/6	27/11/2	15/2/1	INJ	INJ	11/6/0	DNP	2/2/2	DNP
#vs. Saint Mary's	DNT	0/0/0	11/5/4	2/2/0	8/3/3	0/0/0	0/0/0	INJ	4/2/4	25/8/2	19/4/2	2/2/4	DNT	4/5/0	DNT	4/4/0	DNT
#vs. Washington	DNT	DNP	15/1/3	5/1/1	7/3/4	DNP	DNP	INJ	3/3/4	34/17/3	13/0/2	5/2/1	DNT	16/8/1	DNT	2/2/0	DNT
^vs. California	INJ	DNP	8/3/1	2/3/0	1/4/1	DNP	DNP	DNP	9/3/1	19/7/2	24/7/0	4/3/0	INJ	7/5/2	DNT	2/0/0	DNT
POINT LOMA NAZARENE	INJ	0/0/0	5/5/4	6/3/1	10/3/3	0/0/0	2/0/0	0/1/0	8/3/5	15/13/0	14/4/2	3/1/0	INJ	4/4/2	0/0/0	4/1/0	DNP
at UC San Diego	INJ	DNP	15/10/1	0/2/0	10/2/5	DNP	DNP	DNP	4/3/5	13/10/2	4/4/0	INJ	DNP	13/5/1	DNP	4/1/1	DNP
at Grand Canyon	INJ	DNT	10/3/1	2/2/1	6/1/6	DNP	DNP	0/2/0	11/1/1	24/10/0	11/4/1	2/3/0	DNP	5/2/0	DNT	2/1/0	DNT
UC IRVINE	INJ	INJ	14/5/3	15/4/2	2/1/2	DNP	DNP	2/0/1	10/2/1	INJ	11/12/1	2/0/0	DNP	7/4/2	DNP	0/3/0	DNP
SAINT KATHERINE	INJ	2/2/1	7/2/1	10/3/0	6/1/3	6/0/0	5/2/1	2/8/0	10/0/0	17/6/0	15/1/2	3/6/1	0/1/0	4/3/3	0/1/0	4/9/0	DNP
STANFORD																	
at Gonzaga																	
*FRESNO STATE																	
*UNLV																	
*at San Jose State																	
*at New Mexico																	
*NEVADA																	
*at Boise State																	
*WYOMING																	
*at Colorado State																	
*UTAH STATE																	
*at Air Force																	
*at Nevada																	
*COLORADO STATE																	
*NEW MEXICO																	
*at Utah State																	
*at Fresno State																	
*SAN JOSE STATE																	
*at UNLV																	
*BOISE STATE																	
+vs. (MWC-QF)																	
+vs. MWC-SF)																	
+vs. (MWC-CH)																	

Red indicates players started. CD — Did Not Play-Coach's Decision. DND - Did Not Dress. DNT - Did Not Travel. INJ — Did Not Play-Injured. SUSP - Suspension. Caps denotes home game. # - Continental Tires Main Event (T-Mobile Arena; Las Vegas, Nev.). ^ - SoCal Showcase (The Pavillion; San Juan Capistrano, Calif.). \* - Mountain West Game. + - Mountain West Men's Basketball Championship (Thomas & Mack Center; Las Vegas, Nevada).

# **STARTING LINEUPS**

F	F	G	G	G	W-L	<b>Record As SDSU Starter</b>	Season	Career*
LeDee	Saunders	Waters	Parrish	Butler	7-2	Lamont Butler	9-2	60-16
LeDee	Saunders	Trammell	Parrish	Butler	1-0	Miles Heide	1-0	1-0
Pal	Saunders	Waters	Parrish	Butler	1-0	Jaedon LeDee	8-2	9-2
						Micah Parrish	9-2	10-2

Elijah Saunders

Darrion Trammell

**Reese Waters** 

\* - Aztec career

9-2

1-0

8-2

9-2

31-8

8-2

# **INDIVIDUAL SUPERLATIVES**

Category	San Diego State	Opponent
Points Scored	34, Jaedon LeDee vs. Washington (11-19-23)	23 - 3x; last: Maur Tablada, Saint Katherine (12-19-23)
Field Goals	10 - 2x; last: Jaedon LeDee vs. Washington (11-19-23)	9 - 2x; last: Jaylon Tyson, California (11-25-23)
Field Goals Attempted	20, Jaedon LeDee vs. Washington (11-19-23)	21, Jaylon Tyson, California (11-25-23)
Highest FG Percentage (min. 5 made)	.833 (5-of-6), Elijah Saunders at UC San Diego (12-1-23)	.600 (6-of-10), Derin Saran, UC Irvine (12-9-23)
Highest FG Percentage (min. 10 made)	.588 (10-17), Jaedon LeDee vs. Saint Mary's (11-17-23)	
3-Point Field Goals Made	5, Micah Parrish vs. Cal State Fullerton (11-6-23)	5 -2x; last Maur Tablada, Saint Katherince (12-19-23)
3-Point Field Goals Attempted	7, Micah Parrish at Grand Canyon (12-5-23)	11, Moses Wood, Washington (11-19-23)
3-Point Field Goal Percentage (min. 4 made)	.833 (5-of-6), Micah Parrish vs. Cal State Fullerton (11-6-23)	.714 (5-of-7), Luke Smith, Point Loma Nazarene (11-27-23)
3-Point Field Goal Percentage (min. 5 made)	.833 (5-of-6), Micah Parrish vs. Cal State Fullerton (11-6-23)	.714 (5-of-7), Luke Smith, Point Loma Nazarene (11-27-23)
Free Throws	14, Jaedon LeDee vs. Washington (11-19-23)	9, Ray Harrison, Grand Canyon (12-5-23)
Free Throws Attempted	18, Jaedon LeDee vs. Washington (11-19-23)	10, Ray Harrison, Grand Canyon (12-5-23)
Free Throw Percentage (min. 7 made)	1.000 (10-of-10) - 2x; last: Reese Waters vs. California (11-25-23)	.900 (9-of-10) Ray Harrison, Grand Canyon (12-5-23)
Free Throw Percentage (min. 10 made)	1.000 (10-of-10) - 2x; last: Reese Waters vs. California (11-25-23)	
Offensive Rebounds	9, Jaedon LeDee vs. Washington (11-19-23)	8, Fardaws Aimaq, California (11-25-23)
Defensive Rebounds	12, Reese Waters vs. UC Irvine (12-9-23)	10, Fardaws Aimaq, California (11-25-23)
Total Rebounds	17, Jaedon LeDee vs. Washington (11-19-23)	18, Fardaws Aimaq, California (11-25-23)
Assists	7, Lamont Butler vs. Cal State Fullerton (11-6-23)	13, Paul Mulcahy, Washington (11-19-23)
Blocked Shots	4, Elijah Saunders vs. Saint Mary's (11-17-23)	2 - 6x; last: Tyon Grant-Foster, Grand Canyon (12-5-23)
Steals	5, Lamont Butler vs. Washington (11-19-23)	4 - 3x; last: Derin Saran, UC Irvine (12-9-23)
Minutes Played	42:22, Jaedon LeDee vs. California (11-25-23)	42:28, Sahvir Wheeler, Washington (11-19-23)

# TEAM SUPERLATIVES

				0
SDSU High	SDSU Low	Category	Opponent High	Opponent Low
100, vs. Washington (11-19-23)	63 - 2x; last: vs. UC Irvine (12-9-23)	Points Scored	97, Washington (11-19-23)	51, Point Loma Nazarene (11-27-23)
33, vs. Saint Katherine (12-19-23)	18, vs. UC Irvine (12-9-23)	Field Goals	36, Washington (11-19-23)	17, Point Loma Nazarene (11-27-23)
72, vs. Saint Katherine (12-19-23)	47, vs. UC Irvine (12-9-23)	Field Goals Attempted	72, California (11-25-23)	50, Grand Canyon (12-5-23)
.518, vs. Saint Mary's (11-17-23)	.351, vs. California (11-25-23)	FG Percentage	.529, Washington (11-19-23)	.293, Point Loma Nazarene (11-27-23)
9 - 3x; last: vs. Washington (11-19-23)	5 - 2x; last: vs. California (11-25-23)	3-Point Field Goals Made	10 - 3x; last: Saint Katherine (12-19-23)	5, Cal State Fullerton (11-6-23)
31, vs. Cal State Fullerton (11-6-23)	14, vs. Saint Mary's (11-17-23)	3-Point Field Goals Attempted	38, California (11-25-23)	17, Long Beach State (11-14-23)
.429, vs. Saint Mary's (11-17-23)	.263, vs. California (11-25-23)	3-Point Field Goal Percentage	.412, Long Beach State (11-14-23)	.208, Cal State Fullerton (11-6-23)
31 - 2x; last: vs. California (11-25-23)	3, at UC San Diego (12-1-23)	Free Throws Made	23, Grand Canyon (12-5-23)	6 - 2x; last: UC San Diego (12-1-23)
41, vs. Washington (11-19-23)	4, at UC San Diego (12-1-23)	Free Throws Attempted	31, Grand Canyon (12-5-23)	7, UC San Diego (12-1-23)
.900, vs. Saint Katherine (12-19-23)	.615, at Brigham Young (11-10-23)	Free Throw Percentage	1.000, Saint Katherine (12-19-23)	.429, Saint Mary's (11-17-23)
19, vs. Saint Katherine (12-19-23)	5, vs. UC Irvine (12-9-23)	Offensive Rebounds	21, California (11-25-23)	3, Long Beach State (11-14-23)
33, vs. Point Loma Nazarene (11-27-23)	22, vs. Long Beach State (11-14-23)	Defensive Rebounds	31, California (11-25-23)	17, Saint Mary's (11-17-23)
50, vs. Saint Katherine (12-19-23)	31, vs. UC Irvine (12-9-23)	Total Rebounds	52, California (11-25-23)	24, Long Beach State (11-14-23)
22, at Grand Canyon (12-5-23)	11, at UC San Diego (12-1-23)	Fouls	27, Washington (11-19-23)	10, UC San Diego (12-1-23)
1 - 2x; last: at Grand Canyon (12-5-23)	0 - 8x; last: vs. Saint Katherine (12-19-2	3) Fouled Out	2 - 2x; last: Washington (11-19-23)	0 - 6x; last: Saint Katherine (12-19-23)
20, vs. Long Beach State (11-14-23)	7, vs. California (11-25-23)	Assists	27, Washington (11-19-23)	7, California (11-25-23)
18, vs. Long Beach State (11-14-23)	5, vs. California (11-25-23)	Turnovers	18 - 3x; last: Saint Katherine (12-19-23)	4, UC San Diego (12-1-23)
7, vs. Saint Mary's (11-17-23)	1 - 2x; last: at Grand Canyon (12-5-23)	Blocked Shots	5, Grand Canyon (12-5-23)	1 - 2x; last: UC Irvine (12-9-23)
12, vs. Cal State Fullerton (11-6-23)	2, at UC San Diego (12-1-23)	Steals	12, Long Beach State (11-14-23)	3 - 2x; last: California (11-25-23)
52 (1st), vs. Saint Katherine (12-19-23)	24 (1st), vs. California (11-25-23)	Points/Half	45 (2nd), Washington (11-19-23)	21, (2nd), Saint Mary's (11-17-23)
.594, vs. Saint Mary's (11-17-23)	.222 (2nd), vs. California (11-25-23)	FG Percentage/Half	.600 (2nd), Grand Canyon (12-5-23)	.241 (1st), Point Loma Nazarene (11-27-23)
5, vs. Long Beach State (11-14-23)	2 - 2x; last: vs. California (11-25-23)	Double-Figure Scorers	5 - 2x; last: Washington (11-19-23)	2 - 3x; last: Saint Katherine (12-19-23)
+25, vs. Saint Katherine (12-19-23)	-14, vs. California (11-25-23)	Rebound Margin	+14, California (11-25-23)	-25, Saint Katherine (12-19-23)
+30, vs. Saint Katherine (12-19-23)	-7, at Grand Canyon (12-5-23)	Halftime Scoring Margin	7, Grand Canyon (12-5-23)	-30, Saint Katherine (12-19-23)

# **BIGGEST LEADS/TIME IN LEAD/SPECIALTY STATISTICS**

				SDSU Big	Opp Big			SDSU in	Opp in		Pa	int	Off	TOs	2nd	Ch.	Be	nch
Date	Opponent	SI	DSU Result	Lead	Lead	Ties	LC	Lead	Lead	Tied	SD	Орр	SD	Орр	SD	Орр	SD	Орр
Nov. 6	CAL STATE FULLERTON	W	83-57	27	0	1	0	99:18	0:00	0:42	36	30	22	16	7	12	7	17
Nov. 10	at Brigham Young	L	65-74	7	11	6	9	16:49	20:07	3:04	22	26	10	11	8	6	9	42
Nov. 14	LONG BEACH STATE	W	88-76	16	0	1	0	<u> </u> 38:19	0:00	1:41	38	34	19	20	13	5	8	27
Nov. 17	#vs. Saint Mary's	W	79-54	28	6	6	8	22:38	14:01	3:21	44	30	11	11	12	11	12	11
Nov. 19	#vs. Washington	W	ot-100-97	12	7	11	13	22:45	15:46	6:29	28	46	22	13	17	12	15	17
Nov. 25	^vs. California	W	ot-76-67	12	5	7	5	35:34	2:58	6:28	14	26	15	8	7	8	17	11
Nov. 27	POINT LOMA NAZARENE	W	71-51	26	4	0	1	35:30	3:06	1:24	36	14	14	4	4	5	23	8
Dec. 1	at UC San Diego	W	63-62	2	14	6	3	0:28	35:38	3:54	32	18	10	13	13	0	8	10
Dec. 5	at Grand Canyon	L	73-79	3	13	7	10	4:17	32:58	2:45	20	26	11	5	9	16	17	3
Dec. 9	UC IRVINE	W	63-62	16	6	4	5	24:05	13:10	2:45	18	30	10	13	9	20	29	26
Dec. 19	SAINT KATHERINE	W	91-57	37	7	1	1	34:15	4:34	1:11	46	12	33	2	19	2	42	4

Caps denotes home game. ! - Game in which San Diego State never trailed in the second half. D - Game what was played during the day (tip prior to 5 p.m. local time). # - Continental Tire Main Event (T-Mobile Arena; Las Vegas, Nev.). ^ - SoCal Showcase (The Pavillion; San Juan Capistrano, Calif.). \* – Mountain West Game. + - Mountain West Men's Basketball Championship (Thomas & Mack Center; Las Vegas, Nevada).

# LARGEST SAN DIEGO STATE RUNS (runs of at least 10-0)

					SDSU First	Opponent	SDSU	SDSU	SDSU	Opp.	Opp.	Opp.	San Diego State
Date	Opponent	Run	H Tin	ne Elapsed	Scored	Scored	FGM-A	3FG-A	FTM-A	FGM-A	3FG-A	FTM-A	Points By:
Nov. 6	CAL STATE FULLERTON	14-0	1 st	4:42	19:18	14:36	5-8	2-4	2-3	0-9	0-5	0-0	LeDee 6, Saunders, 5, Waters 3
Nov 14	LONG BEACH STATE	10-0	1 st	1:56	12:14	10:18	4-4	2-2	0-1	0-2	0-0	0-0	Butler 5, Parrish 3, Pal 2
Nov. 17	#vs. Saint Mary's	11-0	2nd	3:28	16:38	13:10	4-5	1-1	2-2	0-4	0-3	0-1	LeDee 8, Waters 3
		14-0	2nd	3:47	6:49	3:02	5-5	1-1	0-0	0-7	0-4	0-0	LeDee 5, Trammell 3, Butler 2,
													Saunders 2, Waters 2
Nov. 27	POINT LOMA NAZARENE	14-0	1 st	3:59	17:35	13:36	6-7	4-4	0-0	0-6	0-5	0-0	Waters 8, LeDee 5, Butler 3
		10-0	2nd	6:22	11:29	5:07	4-11	4-7	0-0	0-10	0-5	0-0	Trammell 5, Waters 3, Butler 2
Dec. 1	at UC San Diego	13-0	2nd	5:13	6:57	1:46	5-7	2-3	1-1	0-8	0-4	0-0	Butler 8, Parrish 3, LeDee 2
Dec. 9	UC IRVINE	11-0	1st/2nd	4:26	1:27 (1st)	17:01 (2nd)	3-6	1-2	2-2	0-8	0-5	0-0	Saunders 7, Johnson Jr. 2, Trammell 2
Dec. 19	SAINT KATHERINE	20-0	1 st	6:54	11:22	4:28	9-18	2-6	0-0	0-9	0-6	0-0	Waters 8, Heide 4, Pal 4, LeDee 2,
													Saunders 2
		12-0	1st/2nd	5:01	3:10 (1st)	18:09 (2nd)	3-6	0-1	6-7	0-5	0-1	0-0	Waters 4, Butler 2, Pal 2, Saunders 2,
													Trammell 2

# LARGEST LEADS/DEFICITS

LEADS AND DEFICITS	SEASON	MOUNTAIN WEST GAME	
SDSU Biggest Halftime Lead	30, vs. Saint Katherine (12-19-23)		
SDSU Biggest Halftime Lead Lost	9, vs. UC Irvine (12-9-23)		
SDSU Biggest Halftime Lead Lost in a Loss			
SDSU Biggest Halftime Deficit	7, at Grand Canyon (12-5-23)		
SDSU Biggest Halftime Deficit Overcome	7, at Grand Canyon (12-5-23)		
SDSU Biggest Halftime Deficit Overcome for Victory	1, at UC San Diego (12-1-23)		
SDSU Biggest Lead	37, vs. Saint Katherine (12-19-23)		
SDSU Biggest Lead Lost	16, vs. UC Irvine (12-9-23)		
SDSU Biggest Lead Lost in a Loss	7, at Brigham young (11-10-23)		
SDSU Biggest Deficit	14, at UC San Diego (12-1-23)		
SDSU Biggest Deficit Overcome	14, at UC San Diego (12-1-23)		
SDSU Biggest Deficit Overcome in a Victory	14, at UC San Diego (12-1-23)		

# **MISCELLANEOUS STATISTICS**

	SDSU Team	Leader		Games With					Double-Doubles-	
SEASON	Points	Rebounds	Assists	10+ Pts	20+Pts	30+Pts	10+Rebs	10+Ast	Point/Reb.	Point/Ast.
ALGER, Cade										
BUTLER, Lamont			6	3						
BYRD, Miles			1							
DAVIS, BJ										
GWATH, Magoon										
HEIDE, Miles		1								
JOHNSON JR., Demarshay										
LAWIN, Cam										
LEDEE, Jaedon	8	9	1	10	6	1	6		6	
PAL, Jay	1			2						
PARRISH, Micah	1	1	2	7			1		1	
RAAD, Ryan										
SAUNDERS, Elijah			2	3						
SCHWARZ, Ryan										
TRAMMELL, Darrion			5	3						
WATERS, Reese	1	2		10	1		1		1	
	SDSU/Team Leader			Games With					Double-Doubles-	
CAREER	Points	Rebounds	Assists	10+ Pts	20+Pts	30+Pts	10+Rebs	10+Ast	Point/Reb.	Point/Ast.
ALGER, Cade										
BUTLER, Lamont	6		28	29	1					
BYRD, Miles			1							
DAVIS, BJ										
GWATH, Magoon										

# **SEASON BESTS**

HEIDE, Miles

LEDEE, Jaedon

PARRISH, Micah

SCHWARZ, Ryan

WATERS, Reese

TRAMMELL, Darrion

RAAD, Ryan SAUNDERS, Elijah

PAL, Jay

JOHNSON JR., Demarshay LAWIN, Cam

DUNKS	Season	Gm. High
Jaedon LeDee	7	2
Elijah Saunders	6	2
Lamont Butler	4	2
Miles Heide	3	2
Micah Parrish	2	2
Reese Waters	2	1
Jay Pal	2	1
Miles Byrd	1	1
Demarshav Johnson Jr	1	1
TOTAL	28	2

#### **TOP SCORING PERFORMANCES**

IUP SCORING PERFORMANCES	
Jaedon LeDee vs. Washington (11-19-23)	
Jaedon LeDee vs. Long Beach State (11-14-23)	
Jaedon LeDee vs. Cal Štate Fullerton (11-6-23)	
Jaedon LeDee vs. Saint Mary's (11-17-23)	25
Jaedon LeDee at Grand Canyon (12-5-23)	
Reeese Waters vs. California (11-25-23)	24
Jaedon LeDee at Brigham Young (11-10-23)	
Jaedon LeDee vs. California (11-25-23)	19
Reese Waters vs. Saint Mary's (11-17-23)	19
Jaedon LeDee vs. Saint Katherine (12-19-23)	17
Micah Parrish vs. Cal State Fullerton (11-6-23)	17
Elijah Saunders vs. Washington (11-19-23)	16
Reese Waters vs. Saint Katherine (12-19-23)	
Jay Pal vs. UC Irvine (12-9-23)	15
Micah Parrish at UC San Diego (12-1-23)	
<b>0</b>	

Reese Waters vs. Long Beach State (11-14-23) Reese Waters at Brigham Young (11-10-23) Reese Waters vs. Cal State Fullerton (11-6-23)	
Reese Waters vs. Cal State Fullerton (11-6-23)	15

### TOP REBOUNDING PERFORMANCES

Jaedon LeDee vs. Washington (11-19-23)	17
Jaedon LeDee vs. Point Loma Nazarene (11-27-23)	
Reese Wateres vs. UC Irvine (12-9-23)	12
Jaedon LeDee vs. Long Beach State (11-14-23)	11
Jaedon LeDee at Grand Canyon (12-5-23)	10
Jaedon LeDee at UC San Diego (12-1-23)	10
Micah Parrish at UC San Diego (12-1-23)	
Jaedon LeDee vs. Cal State Fullerton (11-6-23)	10
Miles Heide vs. Saint Katherine (12-19-23)	9
Demarshay Johnson Jr. vs. Saint Katherine (12-19-23)	8
Elijah Saunders vs. Washington (11-19-23)	8
Jaedon LeDee vs. Saint Mary's (11-17-23)	

### TOP ASSISTS PERFORMANCES

IOP ASSISTS PERFORMANCES	
Lamont Butler vs. Cal State Fullerton (11-6-23)	7
Lamont Butler at Grand Canyon (12-5-23)	6
Darrion Trammell vs. Long Beach State (11-14-23)	6
Lamont Butler at UC San Ďiego (12-1-23)	
Darrion Trammell at UC San Diego (12-1-23)	5
Darrion Trammell vs. Point Loma Nazarene (11-27-23)	5

#### TOP 3-POINT FG PERFORMANCES

Micah Parrish vs. Cal State Fullerton (11-6-23)	5
Reese Waters vs. Saint Katherine (12-19-23)	3
Elijah Saunders at UC San Diego (12-1-23)	3
Elijah Saunders vs. Washington (11-19-23)	3
Reese Waters vs. Point Loma Nazarene (11-27-23)	3
Reese Waters vs. Saint Mary's (11-17-23)	3
Reese Waters vs. Long Beach State (11-14-23)	

#### TOP STEALS PERFORMANCES

	_
Lamont Butler vs. Washington (11-19-23)	5
Micah Parrish at Grand Canyon (12-5-23)	
Micah Parrish vs. Cal State Fullerton (11-6-23)	4
Elijah Saunders at Brigham Young (11-10-23)	4
Darrion Trammell vs. Point Loma Nazarene (11-27-23)	
Miles Heide vs. Long Beach State (11-14-23)	3
Jaedon LeDee vs. Long Beach State (11-14-23)	3
<b>0 1 1</b>	

### **GAMES MISSED**

CAMES MISSED	
Magoon Gwath11	1
Rvan Schwarz	6
Demarshay Johnson Jr.	4
Cade Alger	5
Miles Byrd	
Darrion Trammell	ĩ

\* - conference game. ^ - conference tournament game. red - career high

# **SEASON/CAREER HIGHS**

### #2 • CADE ALGER

	Season	Career
Points	2 vs. Saint Katherine, 12-19-23	6 vs. Wyoming*, 1-30-21
Rebounds	2 vs. Saint Katherine, 12-19-23	2 - 3x; last: vs. Saint Katherine, 12-19-23
Assists	1 vs. Saint Katherine, 12-19-23	1 vs. Saint Katherine, 12-19-23
Steals		1 - 2x; last: vs. Long Beach State, 11-30-21
Blocked Shots		1 vs. UNLV*, 1-24-22
Minutes	7:50 vs. Saint Katherine, 12-19-23	7:50 vs. Saint Katherine, 12-19-23
10+ Scoring Games		

### #3 • MICAH PARRISH (+ - at Oakland)

	Season	Career
Points	17 vs. Cal State Fullerton, 11-6-23	20 - 3x; last Wright State+, 3-3-22
Rebounds	10 at UC San Diego, 12-1-23	12 - 3x; last: at West Virginia+, 11-9-21
Assists	4 - 2x; last: vs. PLNU, 11-27-23	4 - 7x; last: vs. PLNU, 11-27-23
Steals	4 - 3x; last: at Grand Canyon, 12-5-23	4 - 10x; last: at Grand Canyon, 12-5-23
Blocked Shots	2 vs. Long Beach State, 11-14-23	2 - 8x; last: vs. Long Beach State, 11-14-23
Minutes	37:11, vs. Washington, 11-19-23	48:09 at Milwaukee+, 2-20-21
20+ Scoring Games		3 times (1-2)
10+ Scoring Games	7 times (6-1)	49 times (30-19)
10+ Rebounding Games	1 time (1-0)	6 times (1-5)
Double Doubles	1 time (1-0)	5 times (1-4)

### **#4 • JAY PAL** (+- at Campbell. ^ - at Jacksonville State)

	Season	Career
Points	15 vs. UC Irvine, 12-9-23	26 vs. UNC Ashville+, 3-5-23
Rebounds	4 vs. UC Irvine, 12-9-23	12 at Radford+, 2-25-23
Assists	3 vs. Long Beach State, 11-14-23	5 vs. Tennessee State^, 1-14-21
Steals	1 at Brigham Young, 11-10-23	4 vs. Jacksonville+, 11-23-22
Blocked Shots	2 - 2x; last: vs. Saint Katherine, 12-19-23	4 - 2x: last: vs. Jacksonville+, 11-23-22
Minutes	23:42 vs. UC Irvine, 12-9-23	41 vs. Charleston Southern+, 1-21-23
20+ Scoring Games		3 times (2-1)
10+ Scoring Games	2 times (2-0)	29 times (16-13)
10+ Rebounding Games		8 times (4-4)
Double Doubles		7 times (3-4)

## **#5 • LAMONT BUTLER**

	Season	Career
Points	14 vs. Long Beach State, 11-14-23	23 at Wyoming*, 1-7-23
Rebounds	4 - 2x; last: vs. California, 11-25-23	7 vs. UNLV*, 2-11-23
Assists	7 vs. Cal State Fullerton, 11-6-23	7 - 2x; last: vs. Cal State Fullerton, 11-6-23
Steals	5 vs. Washington, 11-19-23	6 vs. Brigham Young, 11-11-22
Blocked Shots	1 - 3x; last: vs. Washington, 11-19-23	1 - 11x; last: vs. Long Beach State, 11-14-23
Minutes	33:54 vs. Long Beach State, 11-14-23	36:12 at Utah State*, 2-8-23
20+ Scoring Games		1 time (1-0)
10+ Scoring Games	3 times (3-0)	29 times (24-5)

### #8 • CAM LAWIN

	Season	Career
Points	6 vs. Saint Katherine, 12-19-23	6 vs. Saint Katherine, 12-19-23
Rebounds		
Assists	1 vs. Cal State Fullerton, 11-6-23	1 vs. Cal State Fullerton, 11-6-23
Steals		
Blocked Shots		
Minutes	6:29 vs. Saint Katherine, 12-19-23	6:29 vs. Saint Katherine, 12-19-23
10+ Scoring Games		

### #10 • BJ DAVIS

	Season	Career
Points	5 vs. Saint Katherine, 12-19-23	5 vs. Saint Katherine, 12-19-23
Rebounds	2 vs. Saint Katherine, 12-19-23	2 vs. Saint Katherine, 12-19-23
Assists	1 vs. Saint Katherine, 12-19-23	1 vs. Saint Katherine, 12-19-23
Steals	2 vs. Point Loma Nazarene, 11-27-23	2 vs. Point Loma Nazarene, 11-27-23
Blocked Shots		
Minutes	13:38 vs. Cal State Fullerton, 11-6-23	13:38 vs. Cal State Fullerton, 11-6-23
10+ Scoring Games		

### **#11 • DEMARSHAY JOHNSON JR.**

	Season	Career
Points	2 - 2x; last: vs. Saint Katherine, 12-19-23	8 vs. Occidental, 12-2-22
Rebounds	8 vs. Saint Katherine, 12-19-23	8 vs. Saint Katherine, 12-19-23
Assists	1 vs. UC Irvine, 12-9-23	1 - 2x; last: vs. UC Irvine, 12-9-23
Steals	2 vs. Saint Katherine, 12-19-23	2 vs. Saint Katherine, 12-19-23
Blocked Shots	2 vs. Saint Katherine, 12-19-23	2 vs. Saint Katherine, 12-19-23
Minutes	16:39 vs. UC Irvine, 12-9-23	16:39 vs. UC Irvine, 12-9-23
10+ Scoring Games		

### #12 • DARRION TRAMMELL (+ - at Seattle U)

	Season	Career
Points	11 at Grand Canyon, 12-5-23	39 vs. Abilene Christian+, 3-11-22
Rebounds	3 - 4x; last: at UC San Diego, 12-1-23	8 vs. Utah Valley+, 1-12-22
Assists	6 vs. Long Beach State, 11-14-23	13 vs. Portland+, 12-30-20
Steals	3 vs. Point Loma Nazarene, 11-27-23	6 - 3x; last: at Stanford, 11-15-22
Blocked Shots		2 - 2x; last: vs. UNLV*, 2-11-23
Minutes	33:54 vs. Long Beach State, 11-14-23	41 at Cal Baptist+, 1-17-22
30+ Scoring Games	-	5 times (2-3)
20+ Scoring Games		26 times (15-11)
10+ Scoring Games	3 times (2-1)	70 times (48-22)
10+ Assist Games		1 time (1-0)
Double Doubles		1 time (1-0)

### #13 • JAEDON LeDEE (+- at Ohio State)

	Season	Career
Points	34 vs. Washington, 11-19-23	34 vs. Washington, 11-19-23
Rebounds	17 vs. Washington, 11-19-23	17 vs. Washington, 11-19-23
Assists	3 vs. Washington, 11-19-23	3 - 5x; last: vs. Washington, 11-19-23
Steals	3 vs. Long Beach State, 11-14-23	3 - 3x; last: vs. Long Beach State, 11-14-23
Blocked Shots	2 at UC San Diego, 12-1-23	4 vs. Purdue Fort Wayne+, 11-11-18
Minutes	42:22 vs. California, 11-25-23	40:56 vs. Washington, 11-19-23
30+ Scoring Games	1 time (1-0)	1 time (1-0)
20+ Scoring Games	6 times (4-2)	9 times (6-3)
10+ Scoring Games	10 times (8-2)	28 times (22-6)
10+ Rebounding Games	6 times (5-1)	10 times (9-1)
Double Doubles	6 times (5-1)	8 times (7-1)

### #14 • REESE WATERS (+- at Southern California)

	Season	Career
Points	24 vs. California, 11-25-23	24 vs. California, 11-25-23
Rebounds	12 vs. UC Irvine, 12-9-23	12 vs. UC Irvine, 12-9-23
Assists	3 vs. Cal State Fullerton, 11-6-23	4 - 2x; last: vs. Utah+, 1-14-23
Steals	2 - 3x; last: vs. California, 11-25-23	3 - 2x; last: at Washington State+, 12-4-21
Blocked Shots	2 at Brigham Young, 11-10-23	2 - 5x; last: at Brigham Young, 11-10-23
Minutes	39:55 vs. California, 11-25-23	40 vs. Tennessee+, 11-24-22
20+ Scoring Games	1 time (1-0)	2 times (2-0)
10+ Scoring Games	10 times (8-2)	26 times (19-7)
10+ Rebounding Games	1 time (1-0)	1 time (1-0)
Double Doubles	1 time (1-0)	1 time (1-0)

### #21 • MILES BYRD

	Season	Career
Points	5 vs. Washington, 11-19-23	8 vs. Occidental, 12-2-22
Rebounds	6 vs. Saint Katherine, 12-19-23	6 vs. Saint Katherine, 12-19-23
Assists	4 vs. Saint Mary's, 11-17-23	6 vs. Occidental, 12-2-22
Steals	2 - 2x; last: vs. UC Irvine, 12-9-23	2 - 2x; last vs. UC Irvine, 12-9-23
Blocked Shots	1 - 2x; last: vs. Saint Mary's, 11-17-23	1 - 2x; last: vs. Saint Mary's, 11-17-23
Minutes	21:10 vs. Saint Katherine, 12-19-23	21:10 vs. Saint Katherine, 12-19-23
10+ Scoring Games		•

### **#24 • RYAN SCHWARZ**

	Season	Career
Points		
Rebounds	1 vs. Saint Katherine, 12-19-23	1 vs. Saint Katherine, 12-19-23
Assists		
Steals		
Blocked Shots		
Minutes	8:59 vs. Saint Katherine, 12-19-23	8:59 vs. Saint Katherine, 12-19-23
10+ Scoring Games		

\* - Mountain West game; ^ - Mountain West Tournament game.

# **SEASON/CAREER HIGHS**

### **#25 • ELIJAH SAUNDERS**

	Season	Career	
Points	16 vs. Washington, 11-19-23	16 vs. Washington, 11-19-23	
Rebounds	8 vs. Washington, 11-19-23	8 - 2x; last: vs. Washington, 11-19-23	
Assists	3 vs. Saint Katherine, 12-19-23	3 - 3x; last: vs. Saint Katherine, 12-19-23	
Steals	4 at Brigham Young, 11-10-23	4 at Brigham Young, 11-10-23	
Blocked Shots	4 vs. Saint Mary's, 11-17-23	4 vs. Saint Mary's, 11-17-23	
Minutes	35:23 vs. Washington, 11-19-23	35:23 vs. Washington, 11-19-23	
10+ Scoring Games	3 times (3-0)	3 times (3-0)	

### #40 • MILES HEIDE

	Season	Career
Points	4 - 4x; last: vs. Saint Katherine, 12-19-23	4 - 4x; last: vs. Saint Katherine, 12-19-23
Rebounds	9 vs. Saint Katherine, 12-19-23	9 vs. Saint Katherine, 12-19-23
Assists	2 vs. Long Beach State, 11-14-23	2 vs. Long Beach State, 11-14-23
Steals	3 vs. Long Beach State, 11-14-23	3 vs. Long Beach State, 11-14-23
Blocked Shots	3 vs. UC Irvine, 12-9-23	3 vs. UC Irvine, 12-9-23
Minutes	15:32 vs. Saint Mary's, 11-17-23	15:32 vs. Saint Mary's, 11-17-23
10+ Scoring Games		

\* - Mountain West game; ^ - Mountain West Tournament game.

# **MISCELLANEOUS STATISTICS**

### San Diego State's Record When...

	2023-24	Dutcher	SDSU	
Category Home	Season 5-0	Era 88-10	Streak Won 11	Note SDSU is 42-2 in its last 44, 60-5 in its last 65 and 69-6 in its last 75 home games; 16-game homecourt win streak snapped vs. New Mexico (1-14-23)
Away	1-2	40-25	Lost 1	SDSU is 42-2 in its last 43 road games and 95-54 in its last 149 road games; Aztecs are 93-44 in last 137 road games vs. non-AP top 25 teams.
Neutral	3-0	32-14	Won 3	Aztecs have won 65 of the last 96 games at neutral sites (65-31); 8-game win streak snapped by Connecticut (4-3-23); Won six of last 12 meetings with AP Top 25 teams
Scoring First	3-1	107-21	Won 2	SDSU is 225-57 in its last 282 games in which it has scored first. Last loss: at Brigham Young (11-10-23)
Opponent Scores First	6-1	53-26	Won 2	SDSU is 42-14 in its last 56 and 124-52 in its last 176 games in which the opponent has scored first
Leading at Half	8-0	143-16	Won 14	SDSU is 74-5 in its last 79; 112-8 in its last 120 and 206-24 in its last 230 games when ahead at half; 153-8 in last 161 at home when leading at half
Trailing at Half Tied at Half	1-2	22-30 1-3	Lost 1 Lost 1	SDSU is 27-42 the last 69 times trailing at the half and 53-71 since the start of '10-11 SDSU is 8-6 in last 14 games that have been tied at half
		1-5	LUSI I	רווטר זע שאו אפשע פאטר זעוג צו גער דו גער
Leading with 5:00 Left	7-0	143-10	Won 14	Won 396 of last 410; 164-game win streak snapped vs. Boise (2-27-16); Last loss before 164-game win streak: at WYO (1-9-10); 37-game streak snapped vs. Creighton (3-17-22)
Trailing with 5:00 Left	2-2	13-35	Lost 1	SDSU is 20-78 in its last 98; 2022-23 wins: vs. FAU (4-1-23), vs. Creighton (3-26-23), vs. CSU (1-19-23), at Wyoming (1-7-23), vs. UC Irvine (11-29-22), vs. BYU (11-11-22)
Tied with 5:00 Left		4-4	Won 1	SDSU is 7-7 in last 14 outings
In Overtime	2-0	5-2	Won 3	SDSU is 26-3 in its last 29 in OT; Last loss: vs. Arkansas (11-23-22); Won last nine OT home games
SDSU Outrebounds Opp.	6-0	116-12	Won 17	SDSU is 68-3 in its last 71; 85-4 in its last 89; 147-19 in its last 166 and 257-38 in its last 295 games
SDSU is Outrebounded SDSU Commits Fewer TOs	1-2 5-2	36-37 110-28	Won 1 Won 2	SDSU is 26-22 in its last 48 and 76-67 in its last 143 games when outrebounded; Last win: vs. UC Irvine (12-9-23) SDSU is 82-16 in its last 98 and 155-29 in its last 184 when committing fewer turnovers. Last loss: at Grand Canyon (12-5-23)
Opp. Commits Fewer TOs	2-0	37-24	Won 9	SDSU is 02-10 in its last 76 and 152-27 in its last 164 when committing more turnovers; Last win: at UC San Diego (12-1-23)
SDSU More FT Attempts	7-0	109-8	Won 29	SDSU is Yoo-So in its last 750 guines when commining note controvers, cast with an of Sain Dego (12-1-23) SDSU is 80-3 in its last 83 and 247-33 in its last 280 games in the category. Last loss: vs. Arizona (11-22-22)
Opp. More FT Attempts	1-2	48-35	Lost 1	SDSU is 91-66 in its last 157 games in this category. Last win: at UC san Diego (12-1-23)
SDSU Shoots Better than Opp.	6-1	129-9	Won 5	SDSU is 48-3 in last 51; 102-5 in last 107; 132-9 in last 141; 292-19 in last 311 with higher FG pct. Last loss: at Brigham Young (11-10-23)
Opp. Shoots Better than SDSU	3-1	31-40	Won 1	SDSU is 63-88 since the start of '10-11 when the opponent has a higher FG pct.; Last win: vs. UC Irvine (12-9-23)
SDSU Shoots 50% or Better	1-0	54-1	Won 42	70-game win streak snapped at California (12-8-18). Have won 96 straight at home when FG pct. >= 50.0 pct. (last loss: UNLY, 1-26-02)
SDSU Shoots Between 40-50%	6-2	74-25	Won 1	Since March 3, 2010, SDSU is 170-43 overall and 91-11 at home
SDSU Shoots 40% or Less	1-0	31-23	Won 1	SDSU is 165-32 when shooting 38.9 pct. or better (since Jan. 31, 2015); SDSU is 124-9 since Feb. 22, 2012, at home, when shooting at least 38.9 pct.
Opp. Shoots 50% or Better	2-0	5-13	Won 2	Last win: vs. Washington (11-19-23)
Opp. Shoots Between 40-50%	0-2	51-27	Lost 1	Last lass: at Grand Canyon (12-5-23); Last win: vs. Florida Atlantic (4-1-23)
Opp. Shoots 40% or Less	6-0	104-9	Won 23	SDSU is 80-6 in last 86; 313-39 in last 352 times the opponent has shot 40 pct. or less; Last loss: vs. Arkansas (11-23-22)
Opp. Shoots 35% or Less	5-0	52-2	Won 16	Had won 35 straight until vs. Boise State (1-22-22); Prior last loss in the category was at CSU (2-25-17); SDSU 42-1 in last 43 gms. at Viejas dating back to 12-18-15 (GCU)
SDSU Bench Outscores Opp.	4-1	105-23	Won 1	SDSU is 83-16 in its last 99 and 231-48 in this category since the beginning of the 2010-11 season; Aztecs are 199-44 in last 243 games
Opp. Bench Outscores SDSU	4-1	51-25	Won 3	SDSU is 107-58 in this category since the beginning of the 2010-11 season
SDSU Seeres Less Three 40		4 17	1	SDSU is 27-45 in its last 72 games when scoring less than 60 pts; Last wins: vs. Creighton (3-26-23), at Fresno St. (2/15/23), vs. Fresno St. (3-10-22) - snapped 9-gm losing streak
SDSU Scores Less Than 60 SDSU Scores At Least 60 & Less Than 70	2-1	4-17 44-21	Lost 1 Won 2	SDSU is 27-45 in its last 72 games when scoring less man ou pris; Last wins; vis. Creignion (3-20-23), at Fresho St. (2/15/23), vis. Fresho St. (3-10-22) - snapped 9-gm losing streak SDSU is 100-44 in its last 144 games. Last loss: at Brigham Young (11-10-23); 18-4 since March 15, 2019 at home
SDSU Scores Between 70-79	3-1	59-8	Lost 1	SDSU is 100-44 m in sust 144 guines: Lestioss, at brighten toding (11-10-22), 10-4 since match 19, 2017 at home SDSU is 61-8 in last 69, 148-16 in its last 164 when scoring 70-79; 31-game win streak snapped vs. Arizona (11-22-22); 106-8 at home in last 114
SDSU Scores Between 80-89	2-0	36-3	Won 29	SDSU is 57-5 in its last 62 games when scoring between 80-89 points
SDSU Scores Between 90-99	1-0	15-0	Won 28	The Azters have won 30 straight games and are 35-2 since 1999-2000 when scoring 90+ points
SDSU Scores 100+	1-0	2-0	Won 28	The Aztecs have won 28 straight games when reaching triple digits. SDSU is 5-0 in games where it has scored 100+ points since the 1999-2000 season
Opp. Scores Less Than 50	1-0	17-1	Won 6	SDSU is 21-1 in last 22; 85-5 in last 90 in this category (losses: at UW, 12-7-14; vs. Wyo., 3-14-15; Little Rock, 11-21-15; vs. Boise 1-22-22)
Opp. Scores Less Than 60	3-0	86-7	Won 20	SDSU is 93-8 in its last 101 games in the category; Last loss: vs. Boise State (3-12-22)
Opp. Scores Between 50-59	4-0	67-5	Won 17	SDSU is 174.7 the last 181 & has won 17 straight home games when holding the opponent to 60 points or less (last loss: vs. Boise State, 1-22-22) SDSU is 82-8 in its last 90 games and 163-18 in last 181 games in this category
Opp. Scores Between 60-69	2-0	47-10	Won 5	SDSU is 02-0 in the last 34 games; 102-32 in the category since the start of 2010-11 & 170-68 in the Dutcher/Fisher era.
Opp. Scores Between 70-79	1-2	25-17	Lost 1	SDSU is 42-81 by 51 million of genres, inclusion provide the start of 2011 and the contract of the start of 2011 and the start of 20
Opp. Scores Between 80-89		1-12	Lost 5	SDSU is 3-16 since the beginning of the 2010-11 season in this category.
Opp. Scores Between 90-99	1-0	1-3	Won 1	SDSU snapped a 24-game losing streak in the category by winning at TCU (3-3-12); Last win: vs. Washington (11-19-23)
Opp. Scores 100+			Lost 9	The Aztecs are 0-3 in this category since the 1999-00 season.
Wearing Black	1-2	49-31	Lost 1	SDSU is 35-14 in last 49 and 92-62 in its last 154 in the black uniforms; Last worn at home: vs. Air Force (2-12-22)
Wearing Alternate Black (Red Writin Wearing Red	ig)	<u>19-6</u> 2-0	Lost 1 Won 3	Worn for first time of season at Colorado St. (1-18-23; Last loss vs. Connecticut (4-3-23) Aztecs are 17-5 in their last 22 when wearing red since the start of 2010-11; Last worn: vs. Nevada (1-18-20)
Wearing White	7-0	102-16	Won 20	Aztecs are 72-7 in last 79; Last worn on the road at Stanford (11-15-22); Last neutral: vs. California (11-25-23); 15-game win streak ended vs. Utah State (3-7-20)
Wearing Retro White	7-0	3-1	Won 2	Wore vs. USD and vs. No. 2/3 Kansas in 2015-16; vs. Alabama State, Wyoming, Air Force in 2016-17; vs. Georgia and California, USU, CSU in 2017-18
Wearing Retro White Shorts		7-0	Won 7	Debuted vs. Colorado State (1.4.21)
Wearing Camouflage			Lost 1	SDSU lost to No. 9/9 Syracuse (11-11-12)
Wearing Pewter Gray			Won 2	Uniforms made its debut vs. USD (12-15-12); Also worn against UNLV (1-16-13), FS (2-9-13), BSU (3-13-13)
Wearing Turquoise	1-0	7-1	Won 1	Made its debut vs. Bakersfield (11-20-14); Also vs. SD Christian (11-18-15), vs. Savannah St. (11-28-16), vs. McNeese (11-17-17), vs. Jackson St. (11-27-18),
				vs. Tennessee State (11-25-19), vs. UC Irvine (11-27-20), vs. UT Arlington (11-20-21), vs. UC Irvine (11-29-22), vs. Saint Mary's (12-10-22), vs. Long Beach State (11-14-23)
On Mandau		10.0	Wen 0	Aztecs are 24-4 on Monday since the beginning of 2010-11. Last loss: vs. Connecticut (4-3-23) which snapped a 10-game win streak on the day
On Monday On Tweeday	<u>2-0</u> 2-1	12-2	Won 2	
On Tuesday On Wednesday	<i>L</i> -1	<u>26-10</u> 26-7	Won 1 Won 5	SDSU is 58-17 in its last 75 games played on Tuesday. Last loss: at Grand Canyon (12-5-23) SDSU is 41-11 in last 52 and 71-19 in its last 90 games played on Wednesday
On Thursday		19-3	Won 2	Aztecs played just 44 Thursday games since the start of the 2010-11 season and only once this regular season (12-21-23 vs. Stanford)
On Friday	2-1	21-6	Won 2	SDSU is 43-11 in its last 54 games played on the day
On Saturday	2-0	46-20	Won 10	SDSU is 100-44 in its last 144 aames plaved on Saturday
On Sunday	1-0	9-1	Won 9	The Aztecs have played only 32 Sunday games since the beginning of the 2010-11 campaign (22-8)
In November	6-1	36-9	Won 5	SDSU is 70-18 in November since the beginning of the 2010-11 campaign
In December	3-1	27-9	Won 2	The Aztecs are 71-18 in their last 89 games played in December. Last loss: at Grand Canyon (12-5-23)
In January In February		<u>34-14</u> 37-8	Lost 1 Lost 1	SDSU is 62-21 in last 83 and 78-25 in last 103 January games SDSU is 64-21 in its last 85 games played during the month
In February In March		<u> </u>	Lost I Won 8	SUSU is 64-21 in its last 85 games played during the month The Aztecs are 71-25 in their last 96 March games
In April		1-1	Lost 1	SDSU beat Florida Atlantic (4-1-23) in first-ever April game, but lost to Connecticut (4-3-23) in the national championship game
			2001 1	( + 24) in the order than 3-mole set test to competence ( + 6 24) in the industrial distribution game