SAN DIEGO STATE BASKETBALL

16 NCAA Tournament Appearances (11 times in last 15 years) • Record 16-Time Mountain West Conference Champion

Contact: Richard Stern, Assistant Athletic Director - Media Relations (e-mail: rstern@sdsu.edu)

LIVE COVERAGE

TV/Stream: TBS

Lisa Byington (play-by-play), Steve Smith (analyst) Robbie Hummel (analyst), Lauren Shehadi (sideline) Bert Biondi (producer)



Aztec Radio Network: San Diego Sports 760

(pregame starts at 6 p.m. PT)
Ted Leitner (play-by-play),
Jon Schaeffer (pre, half, post)



National Radio: Westwood One (Sirius Channel 210 or XM Channel 204) Ryan Radike (play-by-play), Dan Dickau (analyst)

SCHEDULE / RESULTS

Record: 25-10 | Home: 14-1, Away: 6-8, Neutral: 5-1 MW Record: 11-7 | Home: 8-1, Away: 3-6

<u>Date</u>			• •	Time/Results
<u>N.6</u>	17/15		CAL STATE FULLERTON (FS1)	
<u>N.10</u>	17/15		at Brigham Young (ESPN+)	
<u>N.14</u>	rv/rv		LONG BEACH STATE (YurView)	•
<u>N.17</u>	rv/rv	rv/rv	^vs. Saint Mary's (ESPN+)	W, 79-54
<u>N.19</u>	rv/rv		^vs. Washington (ESPN2)	ot-W, 100-97
N.25	rv/rv		#vs. California (MWN)	ot-W, 76-67
<u>N.27</u>	rv/rv		POINT LOMA NAZARENE (YurView)	W, 71-51
<u>D.1</u>	rv/rv		at UC San Diego (ESPN+)	W, 63-62
D.5	25/rv		at Grand Canyon (ESPNU)	L, 73-79
D.9	25/rv		UC IRVINE (FS1)	W, 63-62
D.19	rv/rv		SAINT KATHERINE (YurView)	W, 91-57
D.21	rv/rv		STANFORD (CBSSN)	W, 74-60
D.29	rv/rv	13/16	at Gonzaga (ESPN2)	W, 84-74
J.3	rv/rv		*FRESNO STATE (FS1)	W, 74-47
J.6	rv/rv		*UNLV (CBS)	W, 72-61
J.9	19/19		*at San Jose State (CBSSN)	W, 81-78
J.13	19/19	/rv		L, 70-88
J.17	rv/24	rv/rv		W, 71-59
J.20	rv/24	rv/		L, 66-67
J.23	rv/rv	•	*WYOMING (CBSSN)	W, 81-65
J.30	rv/rv	rv/rv		L, 71-79
F.3	rv/rv		*UTAH STATE (Fox)	W, 81-67
F.6	24/24		*at Air Force (FS1)	W, 77-64
F.9	24/24		*at Nevada (CBSSN)	ot-L, 66-70
F.13	rv/rv	rv/25		W, 71-55
F.16	rv/rv	rv/rv		W, 81-70
F.20	19/19		*at Utah State (CBSSN)	L, 63-68
F.24	19/19		*at Fresno State (CBSSN)	W, 73-41
F.27	20/19		*SAN JOSE STATE (CBSSN)	W, 72-64
M.5	21/19		*at UNLV (CBSSN)	L, 58-62
M.8	21/19			ot-L, 77-79
M.14	rv/rv		+at UNLV (QF) (CBSSN)	ot-W, 74-71
M.15			+vs. Utah State (SF) (CBSSN)	W, 86-70
M.16	rv/rv		+vs. New Mexico (CH) (CBS)	L, 61-68
M.22	24/25		@vs. [12] UAB (TNT)	W, 69-65
M.24	24/25		@vs.[13] Yale (TBS)	6:40 p.m. PT

^{^ -} Continental Tires Main Event (Las Vegas, Nev.) ; # - SoCal Showcase (San Juan Capistrano, Calif.)

GAME 36 - NCAA TOURNAMENT SECOND ROUND

No. 24/25 [5-Seed] SAN DIEGO STATE AZTECS (25-10) vs. [13-Seed] YALE BULLDOGS (23-9)

Sunday, March 24 • 6:40 p.m. PT • Spokane Veterans Memorial Arena • Spokane, Wash.



SAN DIEGO STATE

Head Coach: Brian Dutcher Career Record: 176-57 (7th Season) Record at San Diego State: Same Record vs. Yale: 0-0



// YALE

SERIES INFORMATION

Series: Yale leads, 1-0

Neutral

MWC Era

Dutcher vs. Yale

Home (Viejas Arena).

SDSU as Top 25 Team

vs. Top 25 Yale Team.

Away (John J. Lee Amphitheater) ...

Head Coach: James Jones Career Record: 396-310 (25th season) Record at Yale: Same Record vs. SDSU: 0-0

0-0 (0-1)

.0-0 (0-0)

0-0

0-0

. 0-0

0-0

0-0

OFF THE BOUNCE (through the games of March 22)

- Having advanced to the NCAA tournament for a fourth consecutive season and the round of 32 for the second straight time under head coach Brian Dutcher, fifth-seeded San Diego State will face 13-seeded Yale in an East Region second-round game at the Spokane Veterans Memorial Arena in Spokane, Wash, on March 24 at 6:40 p.m. PT.
- The Aztecs are making their 16th appearance in the Division I event, owning a 12-15 record. Head coach Brian Dutcher has been on the Aztec sidelines for 24 of the program's 27 all-time tournament games and all 12 of the program's victories.
- San Diego State has advanced to the second round of the NCAA Tournament on five previous occasions and is 3-2 in second round contests.
- This is the fifth NCAA appearance for Dutcher, the two-time Mountain West Conference Coach of the Year, in his seven seasons as head
 coach with a likely appearance in the 2019-20, when the Aztecs were 30-2, canceled because of the COVID pandemic.
- This is the program's 11th tournament appearance in the last 14 seasons that a champion was crowned. That total does not include the 2019-20 season when SDSU was 30-2 and ranked sixth in the AP poll when the season ended prior to the tournament.
- San Diego State is competing in the East Region for the first time in program history. In first and second round games, SDSU has a 5-3
 record in the South Region, a 4-5 mark in the West Region, are 0-3 in the Midwest Region and now 1-0 in the East Region for an overall
 record in the first weekend of 10-11.
- The Aztecs metrics rank among the best in the nation. Through the games of March 22, the Aztecs were ranked No. 20 in the NET, No. 16 in KPI, No. 20 in Kenpom, No. 29 in T-Rank and No. 31 in BPI. San Diego State's NET strength of schedule is No. 25.
- San Diego State owns a 133-33 record (80.1 percent) since the start of the 2019-20 campaign. That's the THIRD-BEST record in the
 nation, trailing Gonzaga's 147-20 (88.0 percent), and Houston's 147-26 (85.0 percent), and ahead of Baylor's 128-34 (79.0 percent)
 and Kansas' 134-36 (78.8 percent) records.
- San Diego State owns the SIXTH-BEST record in the nation since the start of the 2009-10 campaign, 360-115 (.758), and is 161-90 (.641) road and neutral site contests in that time frame which is the SEVENTH BEST in the nation.
- San Diego State and Yale are meeting for the second time with the Bulldogs owning the lone victory in the series. The first meeting came
 on Jan. 2, 1992, at San Diego Sports Arena. Yale took down the Aztecs, 69-62.
- San Diego State is 4-3 all-time against the current membership of the Ivy League, and lost its last game against the conference, 82-61, against Brown at Steve Fisher Court at Vieias Arena.
- With its win over No. 18 Utah State (March 15), San Diego State improved to 14-9 (.609) under Brian Dutcher against AP Top-25 teams.
 The Aztecs were 29-98 (.228) against AP Top-25 teams prior to Dutcher taking over as head coach in 2017-18. SDSU's .609 winning percentage against AP Top-25 teams since the 2017-18 season is the highest in the country (min. 20 games). Rounding out the top 5 are Kansas (.602), Virginia (.591), Duke (.588) and Gonzaga (.587).
- Seven of San Diego State's 10 losses this season have come on the road against Quad 1 opponents, and six of those seven defeats have
 come by nine points or less. SDSU has lost Quad 1 road or neutral site games, eight in all, by 1, 4, 5, 6, 7, 8, 9 & 18 points. The other

ON NEUTRAL FLOORS

Below is a look at the best neutral site records (min. 100 games) in the nation since the start of the 2009-10 campaign.

Rk.	Team	W	L	Pct.
1.	Duke	109	26	.807
2.	Gonzaga	111	33	.771
3.	Kansas	100	31	.763
4.	Villanova	83	31	.726
5.	Kentucky	84	37	.694
6.	Connecticut	69	32	.683
7.	San Diego State	69	33	.676
9.	Arizona	69	35	.663
9.	Baylor	68	35	.660
10.	Michigan	73	38	.658

INSIDE THE MATCHUP

Below is a look at the season averages of both San Diego State and Yale during the 2023-24 season.

Statistic	SDSU	Yale
Scoring	74.6	75.3
Scoring Defense	66.5	66.9
Field Goal Percentage	44.0	46.9
Field Goal Percentage Defense	40.4	41.7
3-Point FG Percentage	31.2	35.0
3-Point FG Percentage Defense	30.7	33.3
Rebounds	38.0	36.9
Turnovers per Game	11.1	9.5
Assists per Game	13.0	15.1
Steals per Game	6.0	5.4

ELITE DEFENSE

Below is a look at the best adjusted defensive ratings according to KenPom through the games of March 22.

Rk.	Team	Rating
1.	Houston	87.3
2.	Iowa State	87.5
3.	Tennessee	90.9
4.	Rutgers	91.7
5.	Auburn	92.4
6.	Michigan State	93.0
7.	North Carolina	93.3
8.	Virginia	93.3
9.	San Diego State	93.9
10.	Arizona	94.0

^{* -} Mountain West Game ;+ - MW Tournament (Las Vegas Nev.); @ - NCAA Tournament

San Diego State Aztecs

2023-24 Record: 25-10 (H: 14-1; A: 6-8; N: 5-1) 11-7 MW 16-Time MW Champions, 15 Postseason Berths in Last 17 Years

- SDSU has won at least 19 games in 18 straight seasons SDSU has advanced to the postseason in 15 of the last 17 seasons in which a champion was crowned (2006 NCAA, 2007-09 NIT, 2010-15 NCAA, 2016 NIT, 2018, 2021-23 NCAA)
- SDSU has won 79 of last 84 gms. when leading at the half
- SDSU has won its last 115-of-124 when having a higher FG pct.
- SDSU is SIXTH nationally in winning percentage (.740) since the beginning of the 2005-06 season.
 Since its founding in 1999, no men's basketball program has
- won more Mountain West championships (regular-season and tournament) than San Diego State's 16.
- Since 2006, SDSU's 14 appearances in its conference championship game are tied for second most in Division I.

1	Cade Alger
	Forward, 6-9, 196, SrSQ Oakdale, Calif. (Ripon Christian

(AL-jer) Christian HS/Seattle U)

PPG **RPG** APG FG 3FG FT 2023-24 0.3 0.4 0.1 0/5 0/2 2/2 0.3 0.3 0.0 9/24 2/10 5/7 Career

Career Highs: Pts: 6, Wyoming (1-30-21) | Rebs: 2, 3x, last: Saint Katherine (12-19-23) | Asts: 1, Saint Katherine (12-19-23) Awarded a scholarship prior to the season after three years as a non-scholarship play er... After breaking his nose, made season debut vs. PLNU... Played in a career-high 9 games in 2022-23 all off the bench... Two career 3-point FGs vs. CSF (11-7-22) 8 Occidental (12-2-22)... A career 37.5 percent FG shooter (9-of-24)... Averages 15.9 points, 5.7 rebounds and 1.3 steals per 40 minutes played.

(MIKE-uh) Forward, 6-6, 195, Sr.-1L Detroit, Mich. (River Rouge HS/Oakland Univ.)

2023-24 1.9 .389 .294 .733 9.4 4.0 9.3 4.7 .428 .333 .756 1.2 Career

Career Highs: Pts: 20, 3x, last: Wright St. (3-3-22) | Rebs: 12, 3x, last: W. Virginia (11-9-21) | Asts: 4, 9x, last: New Mexico (2-16-24)

one double double as an Aztec (15 pts, 10 rebs) at UCSD (12-1-23) - 5th of career.. Avg. 5.7 pts, 4.7 rebs, 0.9 assists in 7 NCAA Tourney games... Multiple steals in 47 games... 5+ rebs 68 times in 133 career games, incl. 7 games in double digits... 22-6 at SDSU w/ 2+ 3FGM... Shot .400+ in 73-of-133 games... Equaled CH w/ 5-3-ptrs vs. CS Fullerton (11-6-23)... 2021-22 Horizon League All-Def. Team

Forward, 6-9, 185, Sr.-TR Omaha, Neb. (Omaha Central HS/Campbell)

RPG APG FG 3FG FT 5.2 4.2 0.8 .461 .303 Career 6.5 4.6 .509 .287 1.1

Career Highs: Pts: 26, UNC-Asheville (3-5-23) | Rebs: 12, Radford (2-25-23) | Asts: 5, Tennessee State (1-14-21)

SH 16 pts vs. Utah State (2/3) on 5-of-5 FG, 2-of-2 3FGs & SH 7 rebs... 6-of-36 career 10+pt games have come this year... Has 2 or more blocks in a game 32 times (21-11) in his career, incl. 13 times at SDSU (10-3)... SDSU is 7-0 when he knocks down at least one 3-pointer & 11-3 when he grabs at least 5 rebounds... No. 3 in blocks & rebounding in Big South last year... Averaged 12.3 pts (58.0% FG) & 6.9 rebs in 2022-23.

8 pts for 1,000 for career... 2023 NCAA All-Tournament Team... 2023 NCAA South

Regional All-Tounament Team... 2023-24 MW Def. Player of the Year... 3x MW All-Def.

Team... Only player in FF history w/a game-winning bucket w/team trailing (vs. FAU

4-1-23)... SDSU is 35-8 when he has 10+ pts... SDSU is 56-10 when he has 3+ assists

& 31-7 when he has 4+... Avg. 9.1 pts, 3.4 rebs, 3.1 assists in 9 NCAA Tourney games

Lamont Butler

Guard. 6-2. 205. Sr.-3L Moreno Valley, Calif. (Riverside Poly HS)

3FG RPG APG FG 2023-24 .423 2.7 2.9 .297 .589 Career 7.7 2.3 2.6 .413 .320 .675

Career Highs: Pts: 23, 2x, last: Wyo. (1-23-24) | Rebs: 10, Colo. State (2-13-24) | Asts: 7, 2x, last CS Fullerton (11-6-23)

PPG RPG Davis 2023-24 0.8 0.5 0.5 8.0 Guard, 6-2, 160, Fr.-HS

1/11 0.1 1/13

Career Highs: Pts: 5, St. Katherine (12-19-23) | Rebs: 2, 2x Fresno State (1-3-24), | Asts: 1, St. Katherine (12-19-23)

APG FG 3FG FT 0.1 1/13 1/11 5/7

CH 5 pts vs. St. Katherine (12/19)... A 4-star recruit ranked No. 17 PG in the nation by 247Sports.com... Completed HS career with more than 1,400 pts, 500 rebs & 400 assits... As a senior averaged 18.4 pts, 5.8 rebs, 4.4 assists & 1.9 steals... Sac-Joaquin Section Division I champs, named a California All-State third-team honoree, Sac-Joaquin Section co-MVP, and *Sacramento Bee* Player of the Year as a senior.

Demarshay Johnson Jr.

Forward, 6-9, 205, So.-SQ Richmond, Calif. (Salesian College Prep)

Modesto, Calif. (Modesto Christian HS)

RPG FT FG 2023-24 0.4 1.0 0.1 3/7 0/5 8.0 0.1 6/12 2/7 0.6 Career Highs: Pts: 8, Occidental (12-2-22) | Rebs: 8, Saint Katherine (12-19-23) | Asts: 1, 2x; last: UC Irvine (12-9-23)

> PPG RPG ΔPG

> PPG RPG APG

Set CHs in pts (8) vs Occidental (12-2-22), rebs (8) vs. St. Katherine (12/19)... 3-star recruit ranked the No. 27 center in the nation by 247Sports.com... Was 101-12 in his HS career, including a 37-0 record in Tri-County Athletic League contests... Was back-to-back (Fr. & So. yr) CIF North Coast Section Division III champion... In first three HS yrs, Salesian HS finished ranked No. 16, No. 14 & No. 31 nationally, respectively.

Darrion Trammel

(DAIRY-on TRAH-mel) Guard, 5-10, 175, Sr.-1L Marin City, Calif. (Saint Ignatius HS/CCSF/Seattle U) 2023-24 7.6 2.5 3.3 378 .312 806 13.1 3.0 4.0 .390 .330 .816 Career Highs: Pts: 39, Abilene Christian (3-11-22) | Rebs: 8, Utah Valley (1-12-22) | Asts: 13, Portland (12-30-20)

FG 3FG

FG 3FG FT

FT

FT

NCAA Tourney South Region Most Outsanding Player... 11.2 pts (38.9 FG%), 3.8 rebs in 2023 NCAA Tourney... Hit GW FT vs. Creighton to send SDSU to Final Four... Has scored 10+ pts in 13 of last 26 gms (incl. SH 17 at Gonzaga)... SH 8 assists vs. SJSU (2/27) & 42 in the last 8 games (5.3)... In 125 career gms: 10+ pt gms: 80; 20+ pt gms. <u>26</u>... 3+ assists in 85 of 124 gms... <u>Avg. 10.4 pts, 3.9 rebs in 9 NCAA Tourney games</u>

<u>lst-Team All-MW...No. 10 scorer in the nation (21.4 ppg)... 45 10+pts gms at SDSU</u>

(73 gms) vs. 8 in 79 gms at OSU & TCU... Last 11 gms - 24.4 ppg - 57.7 FG%, 55.6

3FG%, 74.1 FT%... Shot .500+ in 82 career games/49 as an Aztec... One turnover or

less in 121-of-152 gms... 14 career double double, all w/SDSU & 12 this year... No. 1

scorer & No. 3 rebounder in MW... Avg. 11.3 pts, 6.3 rebs in 7 NCAA Tourney games.

laedon LeDee

(JAY-din) Forward, 6-9, 240, Sr.-1L Houston, Texas (The Kinkaid School/Ohio State/TCU) 2023-24 84 559 425 740 21 4 13 8.7 4.7 0.6 .527 .304 .731 Career Highs: Pts: 34, 2x; last: at UNLV (3-14-24) | Rebs: 17, Washington (11-19-23) | Asts: 4, New Mexico (1-13-24)

Reese Waters

Guard, 6-6, 212, Jr.-TR Long Beach, Calif. (St. Bernard HS/Southern Calif.)

PPG RPG APG FG 2023-24 10.0 3.7 .411 .359 .903 1.2 7.5 2.7 0.9 .424 .355 845 Career Highs: Pts: 24, California (11-25-23) | Rebs: 12, UC Irvine (12-9-23) | Asts: 4, 2x, last: Utah (1-14-23)

1st career double double (11 pts, 12 rebs) vs. UCI (12/9)... 2nd Aztec w/ 12 rebs in a game w/o an off board since 1999-00... 34 career 10+ pt gms (24-10 overall & 13-5 at SDSU)... Double figure scoring in 18 gms this year... 23 starts at SDSU are a career high... 17-6 record when he hits multiple 3-ptrs (10-2 at SDSU)...<mark>2022-23 Pac-12 Sixth</mark> Player of the Year... Avg. 5.3 pts, 1.3 rebs in 6 NCAA Tourney games.

Miles Byrd

Guard, 6-7, 185, So.-SQ Stockton, Calif. (Lincoln HS) 2023-24 3.9 0.9 .368 .286 .846 2.6 Career 40 23 1.0 386 286 821 Career Highs: Pts: 13, New Mexico (1-13-24) | Rebs: 6, Saint Katherine (12-19-23) | Asts: 6, 2x, last: New Mexico (2-16-24)

RPG

PPG RPG APG

PPG RPG APG

CHs 13 pts at NM (1/13), 6 assts vs. Occidental (12/2/22) equal 2nd most for Frosh in the Dutcher/Fisher era (Chase Tapley 9 assists on 12/31/09)... 10 pts at Utah State (2/20)...CH 6 boards vs. St. Katherine (12/19)... CH 4 blocks vs. New Mexico (2/16)... Played 4 games last season & 30 this year... 4-star prospect rated No. 89 nationally No. 20 shooting guard & No. 10 overall in Calif.

Elijah Saunders

Forward, 6-8, 225, So.-SQ (ee-LIE-zha SAWN-ders) Phoenix, Ariz. (Sunnyslope HS)

2023-24 6.2 3.7 0.8 .418 .322 23/24 Career 45 29 0.7 406 310 833 Career Highs: Pts: 16, Washington (11-19-23) | Rebs: 8, 2x, last: Washington (11-19-23) | Asts: 3, 3x, last: Saint Katherine (12-19-23)

FG 3FG

FG 3FG CH 21 starts this year.... 4 blocks vs. SMC are a team-high & most since Nathan Mensah swatted five vs. Ala. in the Sweet 16... All 10+ scoring gms (6 in total) have come this season... SDSU is 10-2 when he grabs 5+ rebs... 4-star prospect, 1,000-pt scorer 8 <u>McDonald's All-American nominee</u>... As a HS Jr. & Sr., earned back-to-back Conference 6A Player of the Year, 6A Southwest Section Player of the Year.

Miles Heide

Forward, 6-10, 224, Fr.-HS North Bend, Wash. (Mount Si HS)

2023-24 2.0 Career 2.0 (HIGH-dee)

0/3 7/19 2.3 0.1 .646 Career Highs: Pts: 6, at Air Force (2-6-24) | Rebs: 9, St. Katherine (12-19-23) | Asts: 2, Long Beach State (11-14-23)

2.3 0.1 .646

1st career start vs. UCI (12/9)... <u>No. 42 nationally in off reb/40 mins (5.4/g)</u>... No. 32 power forward in the nation by 247Sports.com... 2022-23 4A KingCo Player of the <u>Year</u>... As a sr. averaged 17.4 pts (.687 FG), 13.4 rebs, 2.0 blks... In 3 varsity seasons (not including 2020-21 due to COVID-19 pandemic) was 76-9, incl. 44-1 in league play & won 3 4A KingCo titles... State champs in 2020, runner up in 2022 & 4th in 2023.

7th year Head Coach / 176-57 • 25th season at SDSU / 35th seasons overall

The only first year coach in the country to guide his team to the NCAA tournament in 2017-18 season.

0/3 7/19

- At least 21 victories in each of his first 6 seasons as HC. A member of all of SDSU's record 16 MW championships. Helped Michigan to 3 NCAA national championship game
- appearances, incl. the program's first national title in 1989 His teams are 143-12 when owning a higher FG. Pct.
- His teams are 111-13 when the opponent shoots 40 pct. or less from the floor.
- His teams are 97-11 at home & 70-6 in its last 76 hm gms.

SCHE	DULE/RESULTS		
Date	Opponent (Television/Strea	ım)	Note
Oct. 30	CSU SAN MARCOS (exhibition)	W, 81-50	» The Aztecs and Cougars met for the first time despite being only 31 miles apart, and SDSU won its 30th consecutive exhibition game.
Nov. 6	CAL STATE FULLERTON (FS1)	W, 83-57	» San Diego State is 24-10 all-time against CSF; on its home floor SDSU is 15-4 against the Titans, incl. an 80-57 victory last season.
Nov. 10	at Brigham Young (ESPN+)	L, 65-74	» San Diego State is 4-31 in games at the Marriott Center; overall Coach Dutcher is 3-3 vs. the Cougars.
Nov. 14	LONG BEACH STATE (YurView)	W, 88-76	» SDSU is 22-10 at home against the Beach, including wins in 10-of-the last 11 at home since 1978 & are 8-0 in the Dutcher/Fisher Era vs. LBSU.
Nov. 17	^vs. Saint Mary's (ESPN+)	W, 79-54	» Aztecs are one of two teams since the start of 2010-11 to hand Saint Mary's multiple 23 point or worse losses (also: Gonzaga)
Nov. 19	^vs. Washington (ESPN2)	ot-W, 100-97	» SDSU & Washington are tied 3-3 in the all-time series, and the Aztecs move to 2-0 in the program's last two meetings.
Nov. 25	#vs. California (MWN)	ot-W, 76-67	» The Aztecs are 8-6 vs. California all-time incl. three neutral site wins.
Nov. 27	POINT LOMA NAZARENE (YurView)	W, 71-51	» San Diego State is 10-5 all-time vs. PNLU, but 9-1 at home against the Sea Lions. Since moving to DI, SDSU is 3-0 w/ a 19-pt win margin vs. PNLU.
Dec. 1	at UC San Diego (ESPN+)	W, 63-62	» SDSU leads 14-0 in the all-time series and is 3-0 w/ UCSD as a Division I opponents, including 1-0 at UC San Diego.
Dec. 5	at Grand Canyon (ESPNU)	L, 73-79	» Return game from 2019; Aztecs trail 1-4 in the series incl. losses of 74-79 (12-7-16) & 73-79 (12-5-23) in appearances at GCU.
Dec. 9	UC IRVINE (FS1)	W, 63-62	» SDSU is 13-7 all-time & 9-3 in home games vs. the Anteaters, but have met only three since 1997, all Aztec victories.
Dec. 19	SAINT KATHERINE (YurView)	W, 91-57	» SDSU is 3-0 vs. the Firebirds and has won those games by an average of 53.0 points.
Dec. 21	STANFORD (CBSSN)	W, 74-60	» SDSU is 2-4 vs. the Cardinal with the Aztecs winning both matchups against Stanford in the two games played since 1997.
Dec. 29	at Gonzaga (ESPN2)	W, 84-74	» SDSU leads the series 3-2 w/ the Aztecs going 2-1 in games in Spokane. SDSU is 2-0 in its last two meetings, both w/ Gonzaga nationally ranked.
Jan. 3	*FRESNO STATE (FS1)	W, 74-47	» SDSU leads 71-56 in the all-time series; 27-point win is the 2nd-highest in the series for SDSU which has won nine straight vs. Fresno State
<u>Jan. 6</u>	*UNLV (CBS)	W, 72-61	» Aztecs are 9-1 in the last 10 vs. UNLV in VA; Had gone 342 days w/o a loss & had a 26-game win streak snapped by UNLV in Viejas (2-22-20).
<u>Jan. 9</u>	*at San Jose State (CBSSN)	W, 81-78	» SDSU has won 12 straight (regardless of location), and is 6-4 at The Event Center, but just 14-26 in San Jose against the Spartans.
<u>Jan. 13</u>	*at New Mexico (CBS)	L, 70-88	» Aztecs' last 3 games at NM; a 28-point win (85-57 on 1-29-20), SDSU's largest in The Pit in 43 games & Butler's buzzer-beater last year & this season.
<u>Jan. 17</u>	*NEVADA (CBSSN)	W, 71-59	» SDSU is 12-0 vs. Nevada in Viejas Arena in the MW era and is 14-1 all-time at home vs. the Wolf Pack.
<u>Jan. 20</u>	*at Boise State (CBS)	L, 66-67	» SDSU is 4-8 all-time in Boise w/ seven of the 12 meetings have been decided by 6 points or less.
<u>Jan. 23</u>	*WYOMING (CBSSN)	W, 81-65	» Aztecs are 32-11 vs. the Cowboys in San Diego incl. 19-5 in VA. SDSU has won 16 straight in VA and has not lost at home since 2007 vs. Wyoming.
<u>Jan. 30</u>	*at Colorado State (CBSSN)	L, 71-79	» SDSU is 12-6 in its last 18 at CSU incl. a 4-2 record in Moby Arena in the last six & 3 of those 4 Aztec wins have been by double digits.
Feb. 3	*UTAH STATE (Fox)	W, 81-67	» SDSU is 10-0 vs. Utah State at home since the Aggies joined the MW in '13-14 & eight of those 10 wins are by double digits.
Feb. 6	*at Air Force (FS1)	W, 77-64	» The Aztecs are 25-17 all-time at USAFA; Aztecs are 9-2 in the last nine visits to Clune Arena, including wins in its last five, all by double digits.
Feb. 9	*at Nevada (cBSSN)	ot-L, 60-77	» Overall SDSU is 7-7 in games in Reno & 6-6 in Lawlor Events Center, which included losses in its last two appearances in the facility.
Feb. 13	*COLORADO STATE (CBSSN)	W, 71-55	» SDSU is 12-3 in the last 15 regardless of location; 21-4 vs. CSU in Viejas Arena & CSU's 11 point second half are its fewest in the MW era.
<u>Feb. 16</u>	*NEW MEXICO (FS1)	W, 81-70	» The Aztecs 17.8 average margin of victory since 2019-20 is largest by any opponent in at least 25 years; 8-2 in last 10 vs. UNM at home.
Feb. 20	*at Utah State (CBSSN)	L, 63-68	» SDSU is 5-5 at USU in the MW era & the Aggies snapped San Diego State's 5-game win streak in the series with its victory.
<u>Feb. 24</u>	*at Fresno State (CBSSN)	W, 73-41	» SDSU is 11-4 in Save Mart Center and has won the last six including a limiting the Bulldogs to 84 points combined in its last two games in Fresno.
<u>Feb. 27</u>	*SAN JOSE STATE (CBSSN)	W, 72-64	» The Aztecs are 33-8 all-time vs. SJSU at home incl. 13-0 at VA and are 19-1 in their last 20 regardless of location, including the last 12 in a row.
March 5	*at UNLV (CBSSN)	L, 58-62	» Aztecs 21-3 in last 24 vs. UNLV (any location); SDSU 13-2 in its last 15 games vs. UNLV at Thomas & Mack Center
March 8	*BOISE STATE (FS1)	ot-L, 77-79	» San Diego State is 8-4 all-time at home against the Broncos & its 20-pt loss at VA last year, is Boise State's second worst MW road loss since 2013-14.
Mountai	in West Championship (Thoma	ıs & Mack Centei	r; Las Vegas, Nev.)
March 14	[4] at UNLV (QF) (CBSSN)	ot-W, 74-71	» San Diego State has won Mountain West tourney titles in 2002, 2006, 2010, 2011, 2018, 2021 & 2023 and is in search of its eighth title in 2024.
March 15	[1] Utah State (SF) (CBSSN)	W, 86-70	» SDSU is 44-18 (.710) all-time at the MW Championship, representing the best overall record in league history.
March 16	[6] New Mexico (CH) (CBS)	L, 61-68	» San Diego State has won a Mountain West-high 16 conference crowns (regular season, tournament).
NCAA To	ournament - First and Second	Round (Spokane	Veterans Memorial Arena; Spokane, Wash.)
March 22	[12] UAB (TNT)	W, 69-65	» San Diego State ties the series at 1-1; Jaedon LeDee scored a program best in an NCAA Tournament game, 32 points.
March 24	[13] Yale (TBS)	6:40 p.m. PT	» San Diego State lost to Yale in the only meeting between these two programs, 69-62, on Jan. 2, 1992 at the Sports Arena.

^ - Continental Tires Main Event (Las Vegas, Nev.). # - SoCal Showdown (San Juan Capistrano, Calif.). * - Mountain West game. + - Mountain West Tournament (Las Vegas, Nev.). Times are local to the site.

Quad 1 loss came in its last regular-season game, 77-79, vs. Boise State in Viejas Arena. The Aztecs lone other loss was a Quad 2 game at UNLV, 71-74, on the Rebels Senior Night.

- San Diego State's 36 conference tournament wins since the 2008-09 season are the most in the country over that span (Gonzaga is second at 33).
- Senior forward Jaedon LeDee has been named a second-team All-American by The Sporting News and Field of 68, a third-team honoree
 by the Associated Press and an honorable mention performer by the USBWA. In addition, he is a finalist for the Karl Malone Award, which
 recognizes the nation's top power forward and is on the national ballot for the John R. Wooden Award for the national player of the year, but
 strangely did not win the Mountain West Player of the Year as voted on by the coaches in the league.
- Brian Dutcher is in his seventh season as San Diego State's head coach and his 25th season on the Aztec sidelines. In his six-plus seasons as
 head coach, he has led the Aztecs to five conference titles, seven Mountain West championship game appearances, a 176-57 (.755) overall
 record, the 2023 NCAA national championship game, has been named the national coach of the year, and twice the Mountain West Conference
 Coach of the Year.

BIG NOTES FROM THE UAB VICTORY

- Jaedon LeDee's 32 points are the most by an Aztec in NCAA Tournament history, surpassing Xavier Thames' 30 vs. North Dakota State on March 22. 2014. in this same arena (Spokane Veterans Memorial Arena).
- Jaedon LeDee's four 30-point games this season are the most by an Aztec since Tony Ross had four in the 1986-87 campaign and tied for the third most in SDSU single-season history.
- San Diego State has back-to-back 25-win seasons for the first time since a three-campaign stretch from 2014-16 (2013-14, 2014-15 and 2015-16).
- The Aztecs record their 10th season with at least 25 victories (also 2022-23, 2019-20, 2015-16, 2014-15, 2013-14, 2011-12, 2010-11, 2009-10 and 2008-09).

MEDIA RELATIONS

MEDIA RELATIONS OFFICE

Fowler Athletics Center 5302 55th Street, Suite 3014 San Diego, CA 92182 Office: 619.594.5547 Fax: 619.582.6541

RICHARD STERN

Assistant Athletic Director - Media Relations

Coaching Staff & Player Interviews E-Mail: rstern@sdsu.edu Office: 619.594.4348

STAY CONNECTED

- Athletics Website: goaztecs.com
- Twitter:@GoAztecs / @Aztec_MBB
- Facebook: facebook.com/goaztecs / AztecMBB
- Instagram: @goaztecs / aztec_mbb
- YouTube: youtube.com/goaztecscom

SERIES VS. YALE

Series: Yale leads,	1-0			
Home (Viejas Are	0-1 (0-0)			
Away (John J. Le	0-0 (0-0)			
Neutral		0-0		
SDSU as Top 25 Team0-				
vs. Top 25 Yale Team				
MWC Era				
Dutcher vs. Yale				
Date SD YU	Location	Score		
J.2.92	San Diego (SA)	L 62-69		

SA - Sports Arena

SERIES HISTORY VS. IVY LEAGUE

vs. IL: 4-3 (H: 3-3, N: 1-0) Streak: L1 (last: D.29.18 vs. Brown)

	W	L
Brown	0	2
Columbia]	0
Cornell		
<u>Dartmouth</u>]	0
<u>Harvard</u>	1	0
<u>Penn</u>	1	0
Princeton		
<u>Yale</u>	0	1
TOTAL	4	3

HISTORY VS. CONFERENCES IN THE TOURNEY

Below are San Diego State's records vs. conference's in the NCAA Tournament. (Note: conference affiliation are based on the 2023-24 season)

	W	L
American Athletic	3	0
ASUN	0	1
Atlantic Coast	0	3
Big 10	0	2
Big 12	1	1
Big East	2	3
Big Sky	1	0
Colonial	1	0
Conference USA	1	0
Mountain West	0	2
<u>Pac-12</u>	0	2
SEC	1	1
Southern	1	0
Summit	1	0
	12	15

SPOKANE FRIENDLY

With its victory in its opening game in the East Region on Friday, San Diego State improves to 3-0 in NCAA Tournament games in the city of Spokane.

Year	Rd	Opponent		Score
2014	1	[13] New Mexico State	ot-W	73-69
	2	[12] North Dakota State	W	63-44
2024	1	[12] UAB	W	69-65

- SDSU improves to 12-15 all-time in NCAA Tournament games (6-1 over the last two seasons).
- San Diego State improves to 11-5 in the NCAA Tournament with the higher (better) seed.
- The Aztecs improve to 4-0 in the Round of 64 when earning a No. 5 seed or better (2011, 2014, 2023 and 2024).
- SDSU improves to 6-1 as a No. 5 seed in the NCAA Tournament.
- San Diego State improves to 3-0 against a No. 12 seed in the NCAA Tournament.
- The Aztecs improve to 3-1 in postseason play (Mountain West Tournament and NCAA Tournament) and 11-2 over the last two seasons (6-1
 in NCAA Tournament, 5-1 in Mountain West Tournament).
- SDSU improves to 3-0 all-time in the NCAA Tournament against current teams from the American Athletic Conference.
- San Diego State trailed for a total of 4 minutes, 25 seconds (4:25) tonight. In three NCAA Tournament games for the Aztecs at Spokane Veterans Memorial Arena, SDSU has trailed for a total of 12:16. That's just 9.8 percent of its 125 minutes played in the arena.
- San Diego State improves to 176-57 (.755) under head coach Brian Dutcher, including a 28-11 (.718) mark in games played in March and a 6-4 record in the NCAA tournament (.600).
- The Aztecs win their 27th consecutive game when leading at the half (21-0 this year).

THE EAST REGION & THE CITY OF SPOKANE

- San Diego State is competing in the East Region for the first time in program history.
- While this is the Aztecs first time playing in the East Region and are now 1-0 after its 69-65 defeat of UAB, the city of Spokane is not new for San Diego State.
- SDSU, in the West Region in 2014, went 2-0 in Spokane Veterans Memorial Arena. As a 4-seed, the Aztecs defeated New Mexico State (73-69) and North Dakota State (63-44).
- In three regular season games at Gonzaga, San Diego State has a 2-1 mark, including an 84-74 victory on Dec. 29, 2023. The teams split the first two matchups: a 79-76 win on Nov. 16, 2010, and a 69-48 loss on Nov. 14, 2016. In each of those games Gonzaga was nationally ranked: No. 11 in the 2010 meeting, No. 14 in 2016 and No. 13 this season.

LEDEE CLIMBING THE AZTECS' SINGLE-SEASON LIST

Jaedon LeDee is authoring one of the most impressive single seasons in San Diego State history. Here is where he stands on some of the program's single season lists entering the second round of the NCAA Tournament and the program record for that category.

- No. 1 in points (728)
- No. 1 in free throw attempts (296)
- No. 1 in free throws (219)
- No. 1 in points/rebounds/assists (1,058)
- No. 1 in efficiency points (845)
- No. T2 in field goals (246) / No. 1 (250 by Michael Cage, 1983-84)
- No. 3 in scoring average (21.4) / No. 1 (24.5 by Michael Cage, 1983-84)
- No. 3 in points/rebounds/assists average (31.12) / No. 1 (37.50 by Michael Cage, 1983-84)
- No. 3 in efficiency point average (24.79) / No. 1 (29.29 by Michael Cage, 1983-84)
- No. T10 in field goal attempts (440) / No. 1 (534 by Brandon Heath, 2006-07)
- No. 13 in minutes (1,115) / No. 1 (1,302 by D.J. Gay, 2010-11)
- No. 17 in rebounds (285) / No. 1 (394 by Al Skalecky, 1966-67)

HOW WE WIN

- Once again, this season, San Diego State is trending as one of the nation's best in defense. After the games of March 22, according to KenPom, the Aztecs are ninth in adjusted defensive efficiency (93.9), 21st in 3-point percentage defense (30.6), and 29th in effective field goal percentage (47.2).
- San Diego State has won 111 of its last 120 games (111-9; 92.5 percent) when holding its opponent to less than 60 points.
- San Diego State is 98-8 (92.4 percent) the last 106 times it has outrebounded its opponent.
- San Diego State has won 204 of its last 235 games (204-31; 85.5 percent) when limiting opponents to 30.0 percent or less from 3-point range.
- In its last 433 games in which it has forced at least 10 turnovers, San Diego State has won 342 times (342-91; 79.0 percent).
- San Diego State is 77-15 (83.7 percent) in its last 92 games in which it had blocked at least three shots.
- San Diego State has won 33 of its last 38 games (33-5; 86.8 percent) when it limits its opponent to five or fewer offensive rebounds.
- San Diego State is 76-21 (78.4 percent) in its last 97 games in which it has at least five steals.
- San Diego State is 39-7 (84.8 percent) when Lamont Butler has multiple steals in a game.
- San Diego State is 25-6 (80.6 percent) when Jaedon LeDee has at least five defensive rebounds.

SAN DIEGO STATE'S RESUME

Below is a look at some highlights from San Diego State's NCAA tournament resume (through the games of March 22).

- The Aztecs have impressive metrics, including 20th in the NET, 19th in KenPom, 16th in KPI, 29th in T-Rank, and 33rd in BPI.
- San Diego State has played the THIRD toughest schedule in the nation based on its RPI strength of schedule.
- While the Aztecs have 10 losses, nine are Quad 1 games, eight on the road and one at home. Its other loss is a Quad 2 on the road.
 San Diego State has a 10-10 record in Quad 1 and Quad 2 games this year and has won two of its last three Quad 1 games.
- San Diego State has quality NET wins, including a 25-point win over No. 16 Saint Mary's (79-54), a 10-point win at No. 17 Gonzaga (84-74), an 11-point home win over No. 22 New Mexico (81-70), and a 16-point victory at the Mountain West Tournament over No. 38 Utah State (86-70).
- San Diego State entered the tournament with a 18-1 record in Quad 2 (6-1), Quad 3 (6-0) and Quad 4 (6-0) games.
- San Diego State's nine Quad 1 losses came by a combined total of 62 points (6.9 ppg).
- Overall, the Aztecs are 4-9 in Q1 games, but it is worth noting that only two of those 13 games were played at home.
- San Diego State has lost only one home game (vs. NET No. 26 Boise State).
- San Diego State has suffered one loss on a neutral floor (vs. NET No. 22 New Mexico).
- All of SDSU's losses have come against teams that are playing in the postseason. Nine of the Aztecs' 10 losses came against teams that are
 part of the 68-team field of the NCAA Tournament and the other is competing in the NIT.
- Through the games of March 22, San Diego State has the No. 25 NET strength of schedule.

KEYS TO VICTORY

- San Diego State is 21-0 this season when leading at the half. (SDSU is 212-24 (.898) in the last 236)
- San Diego State is 22-2 this season when leading with five minutes to play. (SDSU is 411-16 (.963) in the last 427)
- San Diego State 11-2 this season when scoring first. (SDSU is 233-58 (.801) in the last 291)
- San Diego State is 19-4 this season when it out-rebounds its opponent. (SDSU is 270-42 (.865) in the last 312)
- San Diego State is 16-0 this season when it attempts more free throws than its opponent. (SDSU is 251-33 (.884) in the last 284)
- San Diego State is 19-3 this season when it shoots a higher field goal percentage. (SDSU is 305-21 (.936) in the last 326)
- San Diego State is 13-3 this season when its opponent shoots 40% or lower. (SDSU is 319-42 (.884) in the last 361)
- San Diego State is 8-0 this season when it holds its opponent to under 60 points. (SDSU is 99-7 (.934) in the last 106)
- San Diego State is 16-4 this season when it commits fewer turnovers than its opponent. (SDSU is 164-31 (.841) in the last 195)

BECAUSE YOU CAN NEVER GET ENOUGH LEDEE INFO

- With 25 points in the title game of the Mountain West Tournament, LeDee became the 37th player in program history to score 1,000 points
 while wearing the Scarlet and Black and established a new program single-season scoring (696 points) & free throw attempts (286) records.
- Nationally: No. 10 in scoring (21.4/g) & No. 10 in points (728) in the top-35 of six other statistical categories.
- Ranks FIFTH in the nation in fouls drawn per 40 minutes played (7.7).
- Set a program record with 32 points in an NCAA Tournament game (vs. UAB, 3-22-24).
- His 13.2 points per game improvement (21.1 from 7.9) from last season is the second-highest improvement of any Aztec 1,000-point scorer (Jamaal Franklin, 14.5 (17.4 from 2.9 from 2010-11 to 2011-12)).
- Set an Aztec record with 81 points in a Mountain West tournament, easily passing the previous team record of 62 set by Chase Tapley in the 2012 tournament.
- Named to the all-Mountain West tournament team after averaging 27.0 points and 10.0 rebounds per game.
- One of two players in the nation w/ at least two games of at least 30 points and at least 10 rebounds this season, who shot 50.0 percent or
 better in each game with at least 14 of his points coming from the free throw line in each game (also: Purdue's Zach Edey).
- Through March 16 Is one of two players in the nation to average at least 21.1 pts and 8.4 rebs while shooting at least 55.9 percent from the floor (also: Purdue's Zach Edey).
- Only player in the nation who is averaging at least 21.4 points and 8.4 rebounds while also have hit 17 3-pointers.
- The first Aztec since at least 1996-97 to have at least 34 points and 17 rebounds in a game (vs. Washington) and is the only player in Mountain West history to do it and shoot at least 50.0 percent.
- The first Aztecs to score 34 points in a game since Aerick Sanders vs. Portland on Dec. 31, 2003.
- The second Division I player over the last 10 seasons to score 20+ points on at least 55.0 percent shooting in the first five games of a season, joining Obi Toppin in 2019-20 who did it en route to the Wooden Award.

ROAD (AND NEUTRAL) WARRIORS

With San Diego State playing 20 neutral site and true road games during the 2023-24 regular season, conference tournament (5 neutral site and 14 true road games), and the NCAA Tournament, here are some road and neutral site facts about SDSU:

- Since the start of the 2009-10 season, San Diego State's 107-67 (.615) record in road games is the SEVENTH best in the nation.
- Since the start of the 2009-10 season, San Diego State's 69-33 (.676) record in neutral site games (min. 100 games) is the SEVENTH best
 in the nation.
- Since the start of the 2009-10 season, in a minimum of 250 games, San Diego State's 176-100 (.638) record in road/neutral games is
 the SIXTH best in the nation.
- Since the start of the 2009-10 season, San Diego State's 77-51 (.602) record in road games against the Mountain West, leads the conference.

STREAKS ON THE LINE FOR THE AZTECS ON SUNDAY

When the Aztecs play Yale on Sunday here are some of the streaks that are on the line for SDSU:

- 46-game win streak when shooting 50 percent or better.
- 37-game win streak when attempting more free throws than its opponent.
- 35-game win streak when scoring between 80 and 89 points.
- 27-game win streak when leading at the half.
- 24-game win streak when holding its opponent to under 60 points.
- 18-game win streak when limiting its opponent to shooting 35 percent or less from the field.
- 5-game win streak when scoring first.
- 3-game win streak at Spokane Veterans Memorial Arena

THE ELITE OF THE ELITE DEFENSE

Known for one of the nation's staunchest defenses, since former head coach Steve Fisher arrived on The Mesa prior to the 1999-00 season, current Aztecs' head coach Brian Dutcher has kept the stifling defense as the calling card of his program as well.

- San Diego State has ranked in the top 25 of KenPom's Adjusted Defensive Efficiency in each of the last five seasons: No. 10 in 2019-20,
 No. 21 in 2020-21, No. 2 in 2021-22, No. 4 last year and No. 10 this year (through the games of March 22).
- San Diego State is one of three programs in the nation who have been in the top 25 in Kenpom's Adjusted Defensive Efficiency ranking in
 each of the last five campaigns. The other two are Houston and Kansas.

SAN DIEGO STATE VS. THE MOUNTAIN WEST CONFERENCE

- San Diego State is 441-319 (.580) overall against current members of the Mountain West Conference. (H: 256-92, A: 145-206, N: 40-21)
- The Aztecs are 160-45 (.780) all-time at home against all members of the Mountain West (since the start of the 1999-00 season). Of those 160 victories, 98 have come by 10 or more points (61.6 percent).
- SDSU has won 36 of its last 38 (36-2; 94.7 percent) league games at Steve Fisher Court and has outscored its opponents by 16.3 points
 per game in those wins.
- San Diego State is 100-101 all-time in road contests against all members of the Mountain West (since the start of the 1999-00 season). Of
 those 100 victories, 50 have come by 10 or more points.
- In league contests against all members of the Mountain West, San Diego State has a 260-146 (.642) record.

AZTEC COACHING STAFF

HEAD COACH

BRIAN DUTCHER

- Seventh season as head coach (176-57 record)
- 25th year at San Diego State
- 1989 NCAA Champion
- 4 NCAA title game appearances
- 20 NCAA tournament appearances
- 16-time Mountain West champion
- 2020 USA Today National Coach of the Year
- 2020 & 2021 MW Coach of the Year (coaches & media)
- 2020 & 2021 NABC District 17 Coach of the Year
- 2020 USBWA District IX Coach of the Year

ASSISTANT COACH

DAVE VELASQUEZ

- 22nd season at SDSU / 11th as AC (281-95 record)
- Started as a student manager in 2002-03, then head manager, walk-on, scholarship athlete, director of player development and now AC

ASSISTANT COACH

CHRIS ACKER

- 5th season with San Diego State (133-33 record)
- 9th year as a Division I AC
- Was 92-9 in six years as HC at Citrus College in Los Angeles
- Won a state title w/Citrus College in 2008
- Played professionally both internationally and domestically

ASSISTANT COACH

JAYDEE LUSTER

- 3rd season with San Diego State (77-26 record)
- 8th as a Division I AC

ELITE LEADER

In his seventh season head coach Brian Dutcher has led the Aztecs to 176 wins, the most by any SDSU coach, in that time frame, in its 103 seasons of basketball on The Mesa and the fifth most by any head coach in the nation since the start of the 2017-18 campaign.

Since the start of the 2017-18 season only two first time head coaches who were hired that year, have amassed at least 150 victories:

1. Brian Dutcher, San Diego State (176)

2. Bob Richey, Furman (156)

BEST COMBINED FB & MBB RECORDS

Below is a look at the best combined football and basketball records in the nation since fall 2010-11. (through the games of March 22)

	Rk.	Team	W	L	Pct.
	1.	San Diego State	481	179	.728
	2.	Ohio State	482	182	.725
	3.	Oregon	482	194	.713
	4.	Duke	471	197	.705
	5.	Alabama	463	206	.692
	6.	Wisconsin	462	208	.691
	7.	Arizona	452	203	.690
	8.	Kentucky	461	209	.689
	9.	Michigan State	455	209	.685
	10.	Cincinnati	442	206	.682
1					

2023-24 MW STANDINGS (through March 22)

	Co	nferen	ce	Overall	
	W	L	Pct.	W L	Pct
Utah State (20/19)	14	4	.778	27 6 .8	318
Nevada (rv/rv)	13	5	.765	26 8 .7	65
Boise State (rv/rv)	13	5	.765	22 11 .6	67
UNLV	12	6	.667	20 12 .6	25
San Diego State (24/25)	11	7	.611	25 10 .7	114
New Mexico (rv/rv)	10	8	.556	26 11 .7	22
Colorado State (rv/)	10	8	.556	25 11 . <i>6</i>	94
Wyoming	8	10	.444	15 17 .4	169
Fresno State	4	14	.222	11 20 .3	355
San Jose State	2	16	.111	9 23 .2	281
Air Force	2	16	.111	9 22 .3	300

MOUNTAIN WEST PLAYER OF THE WEEK

	Venez Diedeken Co. C. Neurde
NOV. 13	
No.: 20	(Freshman) Cam Manyawu, F, Wyoming
NOV. ZU	Jaedon LeDee, Sr., F, San Diego State
No.: 27	(Freshman) JT Toppin, F, New Mexico
NOV. Z/	Isaiah Stevens, Gr., G, Colorado State
Dec 4	(Freshman) JT Toppin, F, New Mexico Isaiah Stevens, Gr., G, Colorado State
Det. 4	
Doc 11	(Freshman) Tru Washington, G, New Mexico
νει. I I	
Doc 19	(Freshman) JT Toppin, F, New MexicoIan Martinez, Sr., G, Utah State
บะเ. 10	(Freshman) Dedan Thomas Jr., G, UNLV
Doc 26	Tresnman) Deaan Inomas Jr., G, UNLV
νσι. Δ0	(Freshman) JT Toppin, F, New Mexico
lan 2	
	Reese waters, Jr., 6, Suit Diego State
Juli. U	(Freshman) Mason Falslev, G, Utah State
lan 15	Great Osobor, Jr., F, Utah State
	(Freshman) JT Toppin, F, New Mexico
Jan. 22	Sam Griffin, Sr., G, Wyoming
	(Freshman) JT Toppin, F, New Mexico
Jan. 29	Jalen House, Sr., G, New Mexico
	(Freshman) JT Toppin, F, New Mexico
Feb. 5	Max Rice, Sr., G, Boise State
	(Freshman) Dedan Thomas Jr., G, UNLV
Feb. 12	Nick Davidson, So., F, Nevada
	(Freshman) Dedan Thomas Jr., G, UNLV
Feb. 19	Jaedon LeDee, Sr., F, San Diego State
	(Freshman) JT Toppin, F, New Mexico
Feb. 26	Darius Brown II, Sr., G, Utah State
	Mason Falslev, G, Utah State
March 4	Jarod Lucas, Sr., G, Nevada
	(Freshman) JT Toppin, F, New Mexico
March 11	Darius Brown II, Sr., G, Utah State
	Mason Falslev, G, Utah State

AZTECS VS. MOUNTAIN WEST

vs. CURRENT MEMBERSHIP

Record: 442-320 (H: 255-92, A: 146-206, N: 40-22) **Streak:** L1 (last: M.16.24 vs. New Mexico)

	Overall	Home	Away	Neu.	Strk
	W-L	W-L	W-L	W-L	
Air Force	65-24	35-6	25-17	5-1	W9
Boise State	18-13	10-4	4-8	4-1	<u>L3</u>
Colorado State	52-44	31-14	15-28	6-2	W1
Fresno State	72-56	41-20	27-33	3-3	W10
<u>Nevada</u>	26-8	14-1	7-7	5-0	<u>L1</u>
New Mexico	45-51	29-14	13-31	3-6	<u>L1</u>
San Jose State	49-35	33-8	14-26	2-1	W13
UNLV	44-38	20-13	23-23	1-2	W1
Utah State	20-10	10-1	5-6	5-3	W1
Wyoming	51-41	32-11	13-27	6-3	W11
TOTAL	442-320	255-92	146-206	40-22	

CLOSING OUT GAMES

San Diego State is one of the elite teams when it comes to closing out opponents and chalking up the wins.

- SDSU is 22-2 this year, 158-12 under Brian Dutcher and 411-16 in its last 427 games in which it has a lead with five minutes to play.
- The Aztecs are 14-3 in their last 17 games that have been decided by one possession or which have gone into overtime.
- Since Brian Dutcher took control of the program (since the start of the 2017-18 season), San Diego State has won 24-of-39 games (24-15) which have been decided by one possession or which have gone into overtime.

MOUNTAIN WEST TOURNAMENT NOTES

- San Diego State's seven consecutive Mountain West championship appearances and 16 overall championship appearances are a league record.
- Jaedon LeDee becomes San Diego State's single-season scoring leader with 696 points, passing Michael Cage's 686 set in the 1983-84 campaian.
- Jaedon LeDee becomes the 37th Aztec with 1,000 career points while playing at San Diego State.
- Jaedon LeDee's 13.2 points per game improvement (21.1 from 7.9) from last season is the second-highest improvement of any Aztec 1.000-point scorer (Jamaal Franklin, 14.5 (17.4 from 2.9 from 2010-11 to 2011-12)).
- Jaedon LeDee set an Aztec record with 81 points in a Mountain West tournament, easily passing the previous team record of 62 set by Chase Tapley in the 2012 tournament.
- Jaedon LeDee was named to the all-Mountain West tournament team after averaging 27.0 points and 10.0 rebounds per game.
- San Diego State falls to 175-57 (.754) under head coach Brian Dutcher, including a 27-11 (.711) mark in games played in March.
- San Diego State falls to 7-9 all-time in Mountain West Championship games.
- San Diego State falls to 44-18 in the Mountain West tournament for a winning percentage of 71.0 percent. The 44 wins are still easily
 the most by any team current or former in league history (second currently is tournament host UNLV with 29).
- San Diego State fell to 17-4 in its last 21 Mountain West tournament games.
- San Diego State falls to 10-2 in its last 12 postseason games (5-1 in MW tournament, 5-1 in NCAA Tournament).
- San Diego State falls to 8-2 as the No. 5 seed in the Mountain West tournament. The rest of the No. 5 seeds in the Mountain West tournament are 7-21.

BIG NOTES

- The Aztecs committed just six fouls against SJSU, their fewest against any DI team since at least the 1996-97 season.
- San Jose State's two free throw attempts on Feb. 27 match the fewest by an Aztec opponent since at least the start of the Mountain West
 era (1999-00). It was the ninth time an Aztec opponent has attempted only two free throws.
- San Diego State's nine blocked shots at Fresno State (Feb. 20) are the most in all games since it swatted 10 shots against No. 25 Utah on Nov. 18, 2014, and the most in a road game since it totaled 10 at UNLV on Feb. 16, 2013.
- San Diego State is 59-37 (.615) in Mountain West road games & 88-12 (.880) in league home games since the start of the 2013-14 season (when the current configuration of the league started), which are the best records in the league in both categories in that time frame.
- San Diego State stands at 101-101 in road games against Mountain West teams since the start of the conference (1999-00). The only
 program with at least a .500-win percentage in games against Mountain West teams on the road.
- San Diego State is 28-4 in its last 32 games immediately following a loss.
- San Diego State has lost back-to-back games just four times in its last 209 games (since Feb. 14, 2018).
- San Diego State committed just two turnovers against Wyoming (Jan. 23). The two turnovers are the fewest in program history, the fewest
 in Viejas Arena history, equaled the second fewest in Mountain West history (all games including league games) and is tied for the second
 fewest in a Division I game this season.
- Jaedon LeDee has three career games with at least 20 points, 10 rebounds and 3 steals, which is tied with Jamaal Franklin for the most
 by an Aztec since the 2005-06 season. The complete list of Aztecs with at least 20 points, 10 rebounds and 3 steals in a game since 200506: Jaedon LeDee 3, Jamaal Franklin 3, Kawhi Leonard 1, Jalen McDaniels 1, Chase Tapley 1, Billy White 1.
- Head Coach Brian Dutcher has recorded at least 21 victories for the seventh consecutive season.
- At San Jose State (Jan. 9), forward Jaedon LeDee recorded his second game of at least 30 points and at least 10 rebounds of the season
 (also: vs. Washington 11/19/23) and is one of four players in the country who have accomplished the feat twice this season (also:
 Kansas' Hunter Dickinson, Purdue's Zach Edey & New Hampshire's Clarence Daniels).
- At San Jose State (Jan. 9), Jaedon LeDee had SDSU's eighth game of at least 30 pts and at least 10 rebs since the start of the 1996-97 campaign. LeDee and Jamaal Franklin have done it twice (Franklin did it on 2/25/12 vs. Colorado State and on 3/3/12 vs. TCU).
- San Diego State's 32-point win against Fresno State (Feb. 24) was its largest margin of victory of the season against a Division I opponent
 and largest since a 34-point triumph over Kennesaw State on Dec. 12, 2022 (W, 88-54).
- The Aziecs snapped Gonzaga's 59-game home winning streak against non-conference opponents (last loss was a 71-66 setback against
 UCLA on Dec. 12, 2015). At the time, SDSU handed Gonzaga its second home loss in its last 92 games (90-2) (since Jan. 27, 2018).
- The Aztecs handed Gonzaga their largest home loss since an 11-point setback on Dec. 8, 2012, vs. No. 13 Illinois.
- Gonzaga had gone 173 straight home games without losing by 10 or more points prior to the Aztecs 84-74 win, which was the second-longest active streak in the country since at least the 1996-97 season.
- San Diego State is 14-9 (.609) under Brian Dutcher against AP Top-25 teams. The Aztecs were 29-98 (.228) against AP Top-25 teams prior to Dutcher taking over as head coach in 2017-18. SDSU's .609 win percentage vs. Top 25 teams since 2017-18 is the best in the nation.
- San Diego State has won 70 of its 76 home games (70-6) since the start of the 2019-20 season, and its six home losses are tied for the
 fifth fewest in the nation in that time frame.
- Micah Parrish (15 points, 10 rebounds) and Jaedon LeDee (13 points, 10 rebounds) finished the UC San Diego game with double doubles. It marked the 54 time since 1979 that two Aztecs had a double double in the same game and first since Winston Shepard (20 points, 10 rebounds) and Malik Pope (10 points, 12 rebounds) did it against Washington on March 21, 2016, in the second round of the 2016 NIT.
- Against Washington, Jaedon LeDee became the first Aztec since at least 1996-97 to have at least 34 points and 17 rebounds in a game
 and is the only player in Mountain West history to do it and shoot at least 50.0 percent.
- Following the Washington game, Jaedon LeDee was the second Division I player over the last 10 seasons to score 20+ points on at least 55.0 percent shooting in the first five games of a season, joining Obi Toppin in 2019-20 en route to the Wooden Award.

THE AWARDS

 Senior forward Jaedon LeDee earned first-team all-conference honors in voting by the league's coaches and media that regularly cover the Mountain West and the Player of the Year from the media. LeDee is averaging 21.1 points, 8.4 rebounds and has shot 55.7 percent

- from the floor on the season and led the Aztecs, in the regular season, in points (696), points per game, field goal (235), field goal attempts (422), rebounds (277), free throws (210) and free throw attempts (286). He was second in steals (39) and third in blocks (18).
- LeDee has also received national recognition being named a second-team All-American by The Sporting News and Field of 68, third team
 by Associated Press, honorable mention by the USBWA, is a finalist for the Karl Malone Award, and is on the national ballot for the John
 R. Wooden Award.
- Senior guard Lamont Butler is the Mountain West Defensive Player of the Year, a member of the All-Defensive Team and an honorable
 mention performer as voted on by the conference's coaches. Butler is the league's third consecutive Defensive Player of the Year honoree
 and was named an honorable mention designee in a vote of the media who regularly covers the league. Butler is averaging a career-best
 9.2 points per game. He leads the team in steals (50) and is No. 2 in assists (99).

NON-CONFERENCE RECAP

Here is a brief look at the Aztecs non-conference slate:

- San Diego State finished the non-conference schedule with a 6-0 home record and owns a 98-10 mark in non-conference home games since the start of the 2002-10 season.
- Since the start of the 2019-20 campaign, San Diego State is 27-1 in non-conference home games and, including this season, has not lost a
 non-conference home contest in four of the last five seasons. It's lone non-conference home loss since the start of the 2019-20 was a 62-72
 defeat at the hands of Brigham Young on Dec. 18, 2020.
- San Diego State finished the non-conference slate 4-2 in Quad 1 & Quad 2 games, with both its losses coming in Quad 1 road games (at Brigham Young and Grand Canyon) and a Quad 1 win at Gonzaga.
- The Aztecs went 3-0 in neutral site games and won the 2023 Continental Tire Main Event in Las Vegas after defeating Saint Mary's 79-54
 and Washington 100-97. They then played California in the SoCal Showcase in San Juan Capistrano, Calif., and beat the Golden Bears
 76-67 to win that event.
- Three of San Diego State's four true road games were Quad 1 games and SDSU went 2-2 on the road in those games including 1-2 in Quad 1 contests.
- Senior forward Jaedon LeDee, following the Continental Tire Main Event, was named Mountain West Player of the Week, NCAA March Madness National Player of the Week, Lute Olson Award National Player of the Week, ESPN National Player of the Week, Oscar Robertson Award National Player of the Week, and Continental Tire Main Event Most Valuable Player.
- Junior wing Reese Waters was named the SoCal Showcase Most Valuable Player.

MORE ON THE DEFENSE

San Diego State's second half defense against Colorado State, which limited the Rams to 11 points on 12.0 percent shooting was good, but just shy of some records.

- The fewest points scored in a half by a current member of the conference are nine (9) by San Jose State in the second half of its game
 against Wyoming on Feb. 15, 2014, and by San Diego State in the first half of a game at Wyoming on Jan. 19, 2013.
- The worst field goal percentage in a half is 8.3 percent (1-of-26) by Wyoming in the first half of its game against East Tennessee State on Dec. 21, 2018.
- In addition, Air Force totaled 10 points in the first half at Brigham Young on Feb. 23, 2003, and on four other occasions; Boise State vs.
 Charlotte (11-17-22), New Mexico vs. Villanova (3-18-05), Wyoming at UNLV (3-8-12) & vs. East Tennessee State (12-21-18) matched
 Colorado State with 11 points in a half.
- In its last three regular season road games, San Diego State held its opponents to a combined 58.7 points below their average on their home
 floor this year (an average of 19.6 points per game less than they normally score at home).
- The Aztecs held Utah State (Feb. 20) to 68 points, 16.4 points below the average output in its 12 home games this year. At Fresno State, on
 Feb. 24, SDSU limited Fresno State to 41 points, 28.8 points below its average in home games this year and at UNLV (March 5), San Diego
 State kept the Runnin' Rebels to 62 points, 13.5 points below its total in home contests.

WHAT HAPPENS IN LAS VEGAS...IS USUALLY GOOD FOR SAN DIEGO STATE

- San Diego State's 47 victories at Thomas & Mack Center since the start of the 2008-09 campaign (28 neutral and 19 road wins) are the
 most by any team in any building in which it has not played at least one home game. Villanova is second with 37 victories at Madison
 Square Garden.
- Since March 5, 2014, San Diego State is 14-2 against the Rebels in TMC, while the rest of the country is 52-110 in the facility.
- Since the start of the 2008-09 season, no Division I team has won more road games against a single opponent than San Diego State's 19
 victories over UNLV at Thomas & Mack Center. Saint Mary's (at Loyola Marymount) and Gonzaga (at Pepperdine) are second with 15 wins.
- San Diego State is 19-2 in its last 21 games in Thomas & Mack and 36-9 in its last 45 games in the city, regardless of facility.
- In four regular-season MTEs in Las Vegas, San Diego State has three tournament titles (2010 Las Vegas Holiday Hoops' Classic, 2019
 Continental Tire Las Vegas Invitational & 2023 Continental Tire Main Event) and was the runner up at the 2015 Continental Tire Las Vegas
 Invitational
- In going 7-1 in its Las Vegas MTEs, the Aztecs are 2-0 vs. ranked opponents with wins against No.14/13 California & No. rv/22 West Virginia in 2015.

DUTCHER KEEPS THE PARTY GOING

Brian Dutcher has been on The Mesa for now 25 seasons, 18 of them as the top man on San Diego State Hall of Fame Head Coach Steve Fisher's bench. In that time, he's experienced 562 victories, 16 Mountain West titles and helped the Aztecs to 17 postseason tournaments, including 12 NCAA appearances, a three of Sweet 16 berths (2011, 2014, 20223) and last season past the Sweet 16, to the Elite 8, Final Four and 2023 national championship game.

- Since his ascension to the top job, prior to the 2017-18 season, he has captured six Mountain West crowns and guided his team to the championship game in the league tournament each of his seven years.
- In his inaugural campaian, in 2017-18, he was the only first-year Division I head coach to guide his team to the NCAA Tournament.
- He is the only head coach in program history to win at least 21 games in each of his first seven seasons.
- His 176 wins in his first six-plus seasons are a program record for victories in a coach's first seven campaigns.
- His 176 wins to date are the most of any first-year head coach who started at his current institution at the start of the 2017-18 season.
- His .755-career winning percentage (176-57) is the SIXTH best in the nation since the start of the 2017-18 season.
- His .907-career winning percentage (97-10) at Steve Fisher Court is tied for the FIFTH best in the nation since the start of the 2017-18 season.

THE UNICORN

Below is a list of men's basketball players who, in the history of the NCAA Tournament, with his team trailing, have scored a game-winning basket in the Final Four.

Rk.	Player	Year	Time Left
1.	Lamont Butler	2023	0.0 seconds

TO 1.000-POINTS & BEYOND

Below is the list of current Aztecs who have scored 700 or more points in their college careers.

Rk.	Player	Points (at SDSU)
1.	Darrion Trammell	1,635 (625)
2.	Jaedon LeDee	1,329 (1,037)
3.	Micah Parrish	1,235 (618)
4.	Lamont Butler	992 (992)
5.	Reese Waters	798 (351)
6.	Jay Pal	795 (182)

AZTEC SINGLE-SEASON DOUBLE DOUBLES

Below is the list of the most Aztec single-season double doubles since the start of the 1975-76 season.

Rk.	Player	Year	No.
1.	Kawhi Leonard (So.)	2010-11	23
	Michael Cage (Sr.)	1983-84	23
6.	Randy Holcomb (Sr.)	2001-02	14
7.	Jamaal Franklin (Jr.)	2012-13	13
	Marty Doe (Sr.)	1990-91	13
9.	Jaedon LeDee (Sr.)	2023-24	12
	Jamaal Franklin (So.)	2011-12	12
	Aerick Sanders (Sr.)	2003-04	12

SECOND HOME

Below is a list of most victories by a team in a venue since the start of the 2008-09 campaign in which the team has not played a home game.

Rk.	Team	Venue	N-A	Wins
1.	San Diego State	TMC	28-19	47
2.	Villanova	MSG	26-11	37
3.	Kansas	TM	36-0	36
	Gonzaga	0A	36-0	36
5.	New Mexico State	OA.	29-0	29

N-A - indicates how many of the victories have been on a neutral and away. TMC - Thomas & Mack Center, TM - T-Mobile Center, TMSG - Madison Square Garden, OA - Orleans Arena.

CLASS OF THE MOUNTAIN WEST

Below is a list of the most men's basketball championships (regular-season & tournament) won by current Mountain West teams.

Rk.	Team	Wins
1.	San Diego State	16
2.	New Mexico	9
3.	UNLV	4
4.	Utah State	4
5.	Boise State	3
	Nevada	3
	Wyoming	3
8.	Air Force	1
	Colorado State	1
	Fresno State]
10.	San Jose State	0

2023	2023-24 SAN DIEGO STATE ALPHABETICAL ROSTER													
Most R	ecent Division I Se	ason												
No.	Name	Pos.	Ht.	Wt.	Yr.	Exp.	PPG	RPG	APG	Hometown (High School/Previous School)				
2	Cade Alger	F	6-9	196	*Sr.	SQ	7.4	3.6	0.6	Oakdale, Calif. (Ripon Christian High/Seattle U)				
5	Lamont Butler	G	6-2	205	Sr.	3L	8.7	2.7	3.2	Moreno Valley, Calif. (Riverside Poly High)				
21	Miles Byrd	G	6-7	185	So.	SQ	4.3	0.5	1.5	Stockton, Calif. (Lincoln High)				
10	B.J. Davis	G	6-2	165	Fr.	HS				Modesto, Calif. (Modesto Christian High)				
0	Magoon Gwath	F	7-0	190	Fr.	HS				Euless, Texas (Veritas Prep (Ca.))				
40	Miles Heide	F	6-10	224	Fr.	HS				North Bend, Wash. (Mount Si High)				
11	Demarshay Johnson	Jr. F	6-10	205	So.	SQ	0.9	0.6	0.1	Oakland, Calif. (Salesian College Prep)				
8	Cameron Lawin	G	6-3	180	R-Fr.	RS				Chicago, Ill. (Orr Academy)				
13	Jaedon LeDee	F	6-9	240	*Sr.	1L	7.9	5.3	0.9	Houston, Texas (The Kincaid School/Ohio State/TCU)				
32	Desai Lopez	G	6-3	195	Jr.	TR				Fremont, Calif. (Saint Francis High/College of San Mateo)				
4	Jay Pal	F	6-9	185	*Sr.	TR	^12.3	6.9	1.4	Omaha, Neb. (Omaha Central High/Jacksonville State/Campbell)				
3	Micah Parrish	G/F	6-6	195	Sr.	1L	7.4	3.6	0.6	Detroit, Mich. (River Rouge High/Oakland University)				
42	Ryan Raad	G	6-5	190	Fr.	HS				La Crescenta, Calif. (Crescenta Valley High)				
25	Elijah Saunders	F	6-8	225	So.	SQ	0.9	1.1	0.5	Phoenix, Ariz. (Sunnyslope High)				
24	Ryan Schwarz	G	6-1	175	Jr.	HS				Orinda, Calif. (Miramonte High)				
12	Darrion Trammell	G	5-10	175	*Sr.	1L	9.8	2.4	2.9	Marin City, Calif. (St. Ignatius High/CCSF/Seattle U)				

^{3.2} ^ - Stats from the final full season at his previous Division I institution. * - utilizing the extra year of eligibility offered by the NCAA due to COVID-19. + - Will sit out the 2021-22 season due to NCAA transfer rules

1.1

Long Beach, Calif. (St. Bernard High/Southern California)

2023-24 SAN DIEGO STATE NUMERICAL ROSTER

G

6-6

Reese Waters

212

Most R	ecent Division I Se	eason								
No.	Name	Pos.	Ht.	Wt.	Yr.	Exp.	PPG	RPG	APG	Hometown (High School/Previous School)
0	Magoon Gwath	F	7-0	190	Fr.	HS				Euless, Texas (Veritas Prep (Ca.))
2	Cade Alger	F	6-9	196	*Sr.	SQ	0.7	0.2	0.0	Oakdale, Calif. (Ripon Christian High/Seattle U)
3	Micah Parrish	G/F	6-6	195	Sr.	1L	7.4	3.6	0.6	Detroit, Mich. (River Rouge High/Oakland University)
4	Jay Pal	F	6-9	185	*Sr.	TR	^12.3	6.9	1.4	Omaha, Neb. (Omaha Central High/Jacksonville State/Campbell)
5	Lamont Butler	G	6-2	205	Sr.	3L	8.7	2.7	3.2	Moreno Valley, Calif. (Riverside Poly High)
8	Cameron Lawin	G	6-3	180	R-Fr.	RS				Chicago, Ill. (Orr Academy)
10	B.J. Davis	G	6-2	165	Fr.	HS				Modesto, Calif. (Modesto Christian High)
11	Demarshay Johnson	ı Jr. F	6-10	205	So.	SQ	0.9	0.6	0.1	Oakland, Calif. (Salesian College Prep)
12	Darrion Trammel	l G	5-10	175	*Sr.	1L	9.8	2.4	2.9	Marin City, Calif. (St. Ignatius High/City College of San Francisco/Seattle U)
13	Jaedon LeDee	F	6-9	240	*Sr.	1L	7.9	5.3	0.9	Houston, Texas (The Kincaid School/Ohio State/TCU)
14	Reese Waters	G	6-6	212	Jr.	TR	^9.8	3.2	1.1	Long Beach, Calif. (St. Bernard High/Southern California)
21	Miles Byrd	G	6-7	185	So.	SQ	4.3	0.5	1.5	Stockton, Calif. (Lincoln High)
24	Ryan Schwarz	G	6-1	175	Jr.	HS				Orinda, Calif. (Miramonte High)
25	Elijah Saunders	F	6-8	225	So.	SQ	0.9	1.1	0.5	Phoenix, Ariz. (Sunnyslope High)
32	Desai Lopez	G	6-3	195	Jr.	TR				Fremont, Calif. (Saint Francis High/College of San Mateo)
40	Miles Heide	F	6-10	224	Fr.	HS				North Bend, Wash. (Mount Si High)
42	Ryan Raad	G	6-5	190	Fr.	HS				La Crescenta, Calif. (Crescenta Valley High)

^{^ -} Stats from the final full season of competition at previous Division I institution * - Utilizing extra year of eligibility offered by the NCAA due to COVID-19

Head Coach: Brian Dutcher (Minnesota, 1982), Seventh Season (25th Season Overall at SDSU)

Assistant Coaches: David Velasquez (San Diego State, 2007), 11th Season (22nd Season Overall at SDSU)

Chris Acker (Chaminade, 2004), Fifth Season (Fifth Season Overall at SDSU) JayDee Luster (Wyoming, 2011) Third Season (Third Season Overall at SDSU) Mark Fisher (Michigan, 2001), 11th Season (22nd Season Overall at SDSU) Matt Soria (San Diego State, 2002), 17th Season (24th Season Overall at SDSU) Aguek Arop (San Diego State, 2022), First Season (First Season Overall at SDSU) Ali Tavakol (San Diego State, 2022) Second Season (Second Season Overall at SDSU)

Assistant Director of Athletic Medicine: Sergio Ibarra (Alfred University, 2006), Eighth Season (Eighth Season Overall at SDSU) **Assistant Director of Strength & Conditioning:** Daniel Marshall (Arizona, 2008), First Season (First Season Overall at SDSU)

Assistant to the Head Coach:

Director of Player Development:

Assistant A.D. - Director of Operations:

PRONUNCIATIONS

Graduate Assistant:

Cade Alger Miles Heide Jaedon LeDee Micah Parrish Elijah Saunders **Darrion Trammell** AL-jer (like Alger Hiss) HIGH-dee JAY-den LUH-dee MIKE-uh ee-LIE-zhah SAWN-ders DAIRY-on truh-MEL

Magoon Gwath Ryan Raad Cam Lawin Desai Lopez Ryan Schwarz MAH-goon GA-wath lah-WEEN DEH-sigh SH-war-zz

SDSU BROADCAST ROSTER

San Diego State vs. Yale | NCAA Second Round | Spokane Veterans Memorial Arena | Spokane, Wash. | March 24, 2024



0 <u>Magoon Gwath</u>

Forward 7-0, 190, Freshman - HS Euless, Texas Veritas Prep (Calif.)

PPG: - RPG: - APG: - FG%: - 3FG: - FT%: -



2 Cade Alaer

Forward 6-9, 196, Senior - SQ Ripon, Calif. Ripon Christian High/Seattle U

PPG: **0.3** RPG: **0.4** APG: **0.1** FG%: **0.0** 3FG%: **0.0** FT%: **100**



3 Micah Parrish

Guard 6-6, 195, Senior - 1L Detroit, Mich. River Rogue High/Oakland

PPG: **9.4** RPG: **4.0** APG: **1.9** FG%: **38.9** 3FG%: **29.4** FT%: **73.3**



4 Jay Pal Forward

6-9, 185, Senior - TR Omaha, Neb. Omaha Central High/Campbell

PPG: **5.2** RPG: **4.2** APG: **0.8** FG%: **46.1** 3FG%: **30.3** FT%: **70.1**



5 Lamont Butler

Guard 6-2, 205, Senior - 3L Moreno Valley, Calif. Riverside Poly High


PPG: **9.4** RPG: **2.7** APG: **2.9** FG%: **42.3** 3FG%: **29.7** FT%: **58.9**



10 BJ Davis

Guard 6-2, 165, Freshman - HS Modesto, Calif. Modesto Christian High

PPG: **0.8** RPG: **0.5** APG: **0.1** FG%: **7.7** 3FG%: **9.1** FT%: **71.4**



11 Demarshay Johnson Jr.

Forward 6-10, 205, Sophomore - SQ Oakland, Calif. Salesian College Prep

PPG: **0.4** RPG: **1.0** APG: **0.1** FG%: **42.9** 3FG%: - FT%: **0.0**



12 Darrion Trammell

Guard 5-10, 175, Senior - 1L Marin City, Calif. Saint Ignatius High/Seattle U

PPG: **7.6** RPG: **2.5** APG: **3.3** FG%: **37.8** 3FG%: **31.2** FT%: **80.6**



13 Jaedon LeDee

Forward 6-9, 240, Senior - 1L Houston, Texas The Kinkaid School/Ohio State/TCU

PPG: **21.4** RPG: **8.4** APG: **1.3** FG%: **55.9** 3FG%: **42.5** FT%: **74.0**



14 Reese Waters

Guard
6-6, 212, Junior - TR
Long Beach, Calif.
St. Bernard High/Southern California
PPG: 10.0 RPG: 3.7 APG: 1.2

FG%: 41.1 3FG%: 35.9 FT%: 90.3



21 Miles Byrd

Guard 6-7, 185, Sophomore - SQ Stockton, Calif. Lincoln High

PPG: **3.9** RPG: **2.6** APG: **0.9** FG%: **36.8** 3FG%: **28.6** FT%: **84.6**



25 Elijah Saunders

Forward 6-8, 225, Sophomore - SQ Phoenix, Ariz. Sunnyslope High


PPG: **6.2** RPG: **3.7** APG: **0.8** FG%: **41.8** 3FG%: **32.2** FT%: **95.8**



40 <u>Miles Heide</u>

Forward 6-10, 224, Freshman - HS North Bend, Wash. Mount Si High

PPG: **2.0** RPG: **2.3** BPG: **0.1** FG%: **64.6** 3FG%: **0.0** FT%: **36.8**



Head Coach

Brian Dutcher
7th season (176-57, 92-32 MW)

Honors
USA Today National Coach of the Year
2x NABC Division I District 17 Coach of the Year
USBWA District IX Coach of the Year
2x MW Coach of the Year
Naismith Coach of the Year Finalist



ahliahts

Won at least 21 games in all 7 season as HC 172 wins - most for 1st time HC hired in '17-18 Only 1st-yr HC to take team to 2018 NCAA Tourney



Assistant Coach

Dave Velasquez

11th season (281-95, 147-49 MW)

Defensive emphasis

22nd season overall at SDSU
In 2002-03 was a student manager, then
head manager, walk-on, scholarship athlete, director of player development and
now AC



Assistant Coach

Chris Acker

5th season (133-33, 70-18 MW) Offensive emphasis

9th season as a Division 1 AC In 6 seasons as HC at Citrus College (92-9), and led Citrus to a California state title in 2008



Assistant Coach

JayDee Luster
3rd season (80-26, 39-14 MW)

Recruiting emphasis
8th season as a Division I AC



BRIAN DUTCHER

Head Coach Seventh Season ◆ 25th Season Overall at SDSU ◆ Minnesota, 1982

Brian Dutcher enters his seventh season as head coach after leading the Aztecs to six Mountain West title games, their conference-high 11th, 12th, 13th, 14th, 15th and 16th Mountain West titles and four trips to the NCAA tournament, including a run to the 2023 national championship game.

Dutcher, who ascended to head coach following Steve Fisher's retirement announcement on April 11, 2017, was on The Mesa for all of Fisher's 18 seasons. He held the title of associate head coach/head coach in waiting for six years and is the program's 15th head coach.

Over the course of his 24 years at San Diego State, Dutcher has helped the Aztecs reach the postseason 17 times, including 12 trips to the NCAA tournament, win a conference-best 16 Mountain West titles and record 18 seasons of at least 20 victories. He is the only coach in the 102-year history of San Diego State men's basketball to win at least 20 games in each of his first six seasons and his 151 victories are the most of any first-time Division I head coach who began at their current institution since the start of the 2017-18 season.

His .763-win percentage (151-47) entering the 2023-24 season is the best in program history, as is his .550-win percentage (11-9) against top-25 opposition.

In 2017-18, Dutcher's first roster as head coach featured a pair of seniors, Trey Kell and Malik Pope, that had won multiple league titles and had NCAA tournament experience. The Aztecs won six consecutive games to end the regular season and captured the program's 11th crown, the Mountain West tournament title, and returned to the NCAA tournament. Dutcher was the only first-year head coach to guide his team to the 2018 NCAA tourney and one of six to have won at least 20 games. SDSU finished the campaign with a 22-11 record, with the 22 wins representing the most by a first-year Aztec men's basketball head coach and the second-most among first-year coaches that season.

The 2018-19 season saw the Aztecs return to the Mountain West championship game after twice defeating nationally ranked Nevada, including a 65-56 victory over the Wolf Pack in the semifinal of the MW tournament. The team was 21-13, the 13th consecutive season with at least 19 victories.

In 2019-20, his squad ripped off a program-record 26 straight wins to open the season and peaked, for eight weeks, at No. 4 in both the AP and Coaches top-25 polls, before finishing the regular season at No. 6. The Aztecs went 30-2 on the year, including 17-1 in Mountain West play and Dutcher earned USA Today National Coach of the Year, Mountain West Coach of the Year (in both the coaches and media polls), NABC Division I District 17 Coach of the Year and USBWA District IX Coach of the Year. In addition, he was a finalists for the 2020 Werner Ladder Naismith Men's College Coach of the Year Award.

In program history, the team's 30 wins are the fifth most and its two defeats are the fewest. SDSU's 17 wins in MW play are the most in program history. Its one loss in league action is the fewest in the Aztecs' Division I era and equals the fewest since 1926-27, when it moved from junior college to the National Association of Intercollegiate Athletics (NAIA). San Diego State opened the 2019-20 league slate with a 15-game winning streak also which set a Mountain West record.

Led by junior guard and consensus All-American Malachi Flynn, who would be a first-round selection of the NBA Toronto Raptors, the team won the Continental Tires Las Vegas Invitational with a blowout victory over Creighton and a 16-point comeback win against Iowa in the championship game. In addition, the Aztecs handed Utah a 28-point loss in the Basketball Hall of Fame Classic, three days after the Utes beat No. 6 Kentucky.

In the COVID-affected season of 2020-21, the Aztecs were once again the cream of the Mountain West crop posting a 23-5 record, including a 14-3 mark in league play. San Diego State earned the league's regular season and tournament crowns an in the NCAA tournament were a 6-seed. For the second consecutive campaign, Dutcher was named Coach of the Year of both the Mountain West and NABC Division I District 17.

The Aztecs opened 2020-21 with a win over No. 22 UCLA and later won at No. 23 Arizona State. The team reached the MW title game for the fourth straight season earning a measure of revenge in the championship game, defeating Utah State, 68-57, which had knocked them off in the previous two league title games.

The team was led by seniors Matt Mitchell and Jordan Schakel, who became the 34th and 35th players in program history, respectively, to score 1,000 points in their careers. Mitchell was named an honorable-mention AP All-American honors, Mountain West Player of the Year, first-team All-Mountain West, Mountain West All-Defensive Team, NABC first-team All-District 17, USBWA first-team All-District IX, Basketball Times West Coast All-District Team, Mountain West Tournament Most Valuable Player, Mountain West All-Tournament Team and was the sixth player, and first Aztec, in Mountain West history to earn Player of the Year & Tournament MVP in the same year. Schakel was second-team All-Mountain West, NABC second-team All-District 17 and a Mountain West All-Tournament Team honoree.

The 2021-22 campaign demonstrated that despite losing its top three scorers from the previous

season, the Aztecs reload while other programs rebuild. For the fifth consecutive year, Dutcher guided the Aztecs to 20-plus wins (23-9), and a bid to the NCAA tournament, the third since taking the helm of the program. If not for the cancellation of the 2020 NCAA tournament, SDSU, which was projected to be a No. 1 or No. 2 seed with a 30-2 record, the 2021-22 season would have marked the program's third straight, and fourth overall, NCAA appearance under Dutcher.

San Diego State authored a 79-49 dismantling of No. 20 Colorado State at Viejas Arena, the worst beating SDSU has ever handed to a ranked opponent, and a 63-58 win over the No. 23 Rams in the semifinal of the Mountain West Championship. Entering 2022-23, Dutcher was 5-0 against top-25 opponents in Viejas Arena and 9-6 overall against ranked teams.

Matt Bradley, a transfer from California, slipped seamlessly into the Aztecs offense, led the team in scoring, 16.9 points per game, and was named the Mountain West Newcomer of the Year, first-team All-Mountain West, second team NABC All-District 17 and earned both ESPN and NCAA March Madness National Player of the Week honors. In addition, sophomore guard Lamont Butler was a Mountain West All-Defensive Team designee and Chad Baker was the league's sixth man of the year.

The years leading to 2022-23 set the stage for men's basketball history. Following its 15th and 16th Mountain West Crowns, San Diego State earned a No. 5-seed in the NCAA Tournament and began the most epic run in program history. In its 10th appearance in the last 13 NCAA Tournaments, the Aztecs ended five multi-game win streaks in snapping the College of Charleston's 10-game win streak in the NCAA First Round and Furman's seven-game win streak in the second round. It then ended No. 1/2 Alabama's five-game win streak in the Sweet 16, Creighton's three-game win streak in the Elite 8 and Florida Atlantic's 11-game win streak in the Final Four.

Brian Dutcher Year-By-Year (Division I Only)

34-Season Career Totals

		Ove	rall	Confe	erence	
Year	School (Position)	W-L	Pct.	W-L	Pct.	Postseason/Championships
10 Seasons	at Michigan (AC)	233-98	.704	111-67	.624	8 NCAAs, 10 Postseason Appearances, NCAA Champion (1989), NCAA Runner Up (1992, 93)

						Up (1772, 73)
		Ove	rall	Confe	rence	
Year	School (Position)	W-L	Pct.	W-L	Pct.	Postseason/Championships
1999-00	SDSU (Asst. HC)	5-23	.179	0-14	.000	•
2000-01	SDSU (Asst. HC)	14-14	.500	4-10	.286	
2001-02	SDSU (Asst. HC)	21-12	.636	7-7	.500	NCAA 1st round; MW Tournament
2002-03	SDSU (Asst. HC)	16-14	.533	6-8	.429	NIT second round
2003-04	SDSU (Asst. HC)	14-16	.467	5-9	.357	
2004-05	SDSU (Asst. HC)	11-18	.379	4-10	.286	
2005-06	SDSU (Asst. HC)	24-9	.727	13-3	.813	NCAA 1st Round; MW RS, Tournament
2006-07	SDSU (Asst. HC)	22-11	.667	10-6	.625	NIT 2nd Round
2007-08	SDSU (Asst. HC)	20-13	.606	9-7	.563	NIT 1st Round
2008-09	SDSU (Asst. HC)	26-10	.722	11-5	.688	NIT Semifinals
2009-10	SDSU (Asst. HC)	25-9	.735	11-5	.688	NCAA 1st Round; MW Tournament
2010-11	SDSU (Asst. HC)	34-3	.919	14-2	.875	NCAA Sweet 16; MW RS, Tournament
2011-12	SDSU (HCIW)	26-8	.765	10-4	.714	NCAA 2nd Round; MW RS
2012-13	SDSU (HCIW)	23-11	.676	9-7	.563	NCAA 3rd Round
2013-14	SDSU (HCIW)	31-5	.861	16-2	.889	NCAA Sweet 16; MW RS
2014-15	SDSU (HCIW)	27-9	.750	14-4	.778	NCAA 3rd Round; MW Co-RS
2015-16	SDSU (HCIW)	28-10	.737	16-2	.889	NIT Semifinals; MW RS
<u>2016-17</u>	SDSU (HCIW)	19-14	.576	9-9	.500	
18 Seasons	as Asst. Coach	386-209	.648	168-114	.596	8 NCAAs, 13 Postseason Appearances
2017-18	SDSU (HC)	22-11	.667	11-7	.611	NCAA 1st Round; MW Tournament
2018-19	SDSU (HC)	21-13	.617	11-7	.611	
2019-20	SDSU (HC)	30-2	.966	17-1	.944	MW Regular Season (postseason canceled)
2020-21	SDSU (HC)	23-5	.821	14-3	.824	NCAA 1st Round, MW RS & Tournament
2021-22	SDSU (HC)	23-9	.719	13-4	.765	NCAA 1st Round
2022-23	SDSU (HC)	32-7	.821	15-3	.833	NCAA title game, MW RS & Tournament
<u>2023-24</u>	SDSU (HC)	25-10	.714	11-7	.611	
6+ Seasons	as SDSU HC	176-57	.755	92-32	.742	4 NCAA, 6 MW Titles
24 Seasons	at SDSU	562-266	.679	260-146	.640	12 NCAAs, 17 Postseason Appearances
		Ove		Confe		
		W-I	Pct	W-I	Pct	Postsenson

21 NCAAs, 27 Postseason Appearances

Points

Season 2 vs. Saint Katherine (12/19/23)
Career 6 vs. Wyoming (1/30/21)

Rebounds

Season 2 vs. Saint Katherine (12/19/23)
Career 2 vs. Saint Katherine (12/19/23)
2 vs. Occidental (12/2/22)
2 at Air Force (1/24/21)

Assists

Season 1 vs. Saint Katherine (12/19/23) Career 1 vs. Saint Katherine (12/19/23)

Field Goals

Season

Career 2 vs. Wyoming (1/30/21) 2 at Air Force (1/24/21)

Field Goals Attempted

Season 5 vs. Saint Katherine (12/19/23) Career 5 vs. Saint Katherine (12/19/23)

Three-Point Field Goals

Season

Career 1 vs. Occidental (12/2/22)

1 vs. Cal State Fullerton (11/7/22)

Three-Point FG Attempted

Season 2 vs. Saint Katherine (12/19/23) Career 2 vs. Saint Katherine (12/19/23)

> 2 vs. Occidental (12/2/22) 2 vs. Long Beach State (11/30/21)

Free Throws

Season 2 vs. Saint Katherine (12/19/23) Career 2 vs. Saint Katherine (12/19/23)

2 vs. Wyoming (1/30/21)

Free Throws Attempted

Season 2 vs. Saint Katherine (12/19/23)
Career 2 vs. Saint Katherine (12/19/23)
2 vs. Wyoming (1/30/21)

2 at Air Force (1/24/21)

Steals Season

Career 1 vs. Long Beach State (11/30/21) 1 vs. Georgetown (11/25/21)

Blocked Shots

Season Career

1 vs. UNLV (1/24/22)

Minutes Played

Season 7:50 vs. Saint Katherine (12/19/23)
Career 7:50 vs. Saint Katherine (12/19/23)

2 • CADE ALGER (AL-jer)

FORWARD • 6-9 • 196 • SENIOR - SQ OAKDALE, CALIF. (RIPON CHRISTIAN HIGH/SEATTLE U)

SDSU Record: 29-2 (.935) MW Record: 16-0 (1.000)

Quick Hits

- Earned a scholarship prior to 2023-24 after three years (24 appearances in the last three seasons) as a non-scholarship player.
- Utilizing the NCAA's offer of an additional year of eligibility due to the COVID-19 pandemic.
- His .833 field goal percentage (5-of-6), without minimums applied, was the highest on the squad in 2020-21.

As a Senior (2023-24 Season)

- Made his season debut vs. Saint Mary's (11/17).
- Logged a season-high two minutes against Point Loma Nazarene (11/27).
- Scored his first points of the season and recorded his first career assist vs. Saint Katherine (12/19).
- Played for two minutes against Fresno State (1/3).
- Appeared for one minute at Air Force (2/6).
- Grabbed a rebound against Colorado State (2/13).
- Saw two minutes of action at Fresno State (2/24).

As a Junior (2022-23 Season)

- Appeared in a career-high nine contests.
- Knocked down his first career 3-pointer vs. Cal State Fullerton (11/7).
- Scored his second career 3-pointer vs. Occidental, and hauled in 2 rebounds vs. Occidental (12/2).
- Was on the floor for a career-high 5:08 vs. Occidental.
- Attempted one shot vs. UConn (4/3) in the NCAA national championship game.

As a Sophomore (2021-22 Season)

- Appeared in seven games and played a total of 15 minutes, all of the bench.
- Sank 2-of-8 field goal attempts.
- Set single-season bests with a block vs. UNLV (1/24) and two steals, one each vs. Georgetown (11/25) and Long Beach State (11/30).
- Attempted the first three 3-pointers of his career, including a single-game high two vs. Long Beach State

As a Redshirt Freshman (2020-21 Season)

- Made his collegiate debut vs. UC Irvine (11/27).
- Saw a season-high 3:44 of action vs. St. Katherine (12/2).
- Recorded his first collegiate points at Air Force (1/22).
- Scored four points and grabbed the first two rebounds of his career at Air Force (1/24).
- Went 2-of-2 from the floor & the line against Wyoming (1/30) to set a career-high w/ 6 pts.
- Scored in back-to-back games (at Air Force 1/22 & 1/24) for the first time in his college career.
- Five consecutive appearances (Jan. 22 at Air Force-to-Feb. 8 vs. San Jose State) are a career-high.

As a Freshman at Seattle U (2019-20 Season)

• Utilized his redshirt season.

High School

- A graduate of Ripon (Calif.) Christian High School.
- As a senior averaged 18.0 points, 13.2 rebounds and 3.0 assists (according to MaxPreps.com) and finished his career with more than 1,000 points.
- Led his team to a 20-11 record, 10-2 in Trans Valley League (TVL) play, and a berth in the CIF state tournament in 2018-19 and a two-time first-team All-TVL selection.
- In his senior year (2018-19) was named a first-team Front Row Preps All-Region and CalHiSports.com All-State performer as well as D5 Scholar Athlete of the Year.
- As a junior, led team to the CIF Sac-Joaquin Division 6 Section championship, was named Modesto Bee All-District Team and earned the CIF Sac-Joaquin Sportsmanship Award.
- Named team MVP as a sophomore and senior.

HONORS

2020-21

Academic All-Mountain West

ALGER CARFER STATISTICS

ALVL	IV AVIV	LLIN JIAII	J11 C J																
Year	G-GS	MinAvg.	FG-FGA	Pct.	3P-3PA	Pct.	FT-FTA	Pct.	OR	DR	Reb	Avg.	PF-D	AT	TO	BS	ST	Pts	Avg.
20-21	8-0	17-2.1	5-6	.833	0-0	.000	3-5	.600	2	0	2	0.3	1-0	0	1	0	0	13	1.6
21-22	7-0	15-2.1	2-8	.250	0-3	.000	0-0	.000	0	2	2	0.3	1-0	0	1	1	2	4	0.6
22-23	9-0	18-2.0	2-5	.400	2-5	.400	0-0	.000	0	2	2	0.2	2-0	0	0	0	0	6	0.7
23-24	7-0	17-2.4	0-5	.000	0-2	.000	2-2	1.000	1	2	3	0.4	1-0	1	2	0	0	2	0.3
TOTAL	31-0	63-2.0	9-24	.375	2-10	.200	5-7	.714	3	6	9	0.3	5-0	1	4	1	2	25	0.8

2	023-24 0	AMI	E-BY-	GAN	NE STA	TIST	ICS				
Opponent	GS MP	FG	3FG	FT	O-D-R	PF	TP	Α	то	S	В
CAL STATE FULLERTON	INJ										
at Brigham Young	INJ										_
LONG BEACH STATE	DNP										
vs. Saint Mary's	1	0-0	0-0	0-0	0-0-0	0	0	0	1	0	0
vs. Washington	DNP										
vs. California	DNP										_
POINT LOMA NAZARENE	2	0-0	0-0	0-0	0-0-0	1	0	0	0	0	0
at UC San Diego	DNP										
at Grand Canyon	DNP										
UC IRVINE	INJ										
SAINT KATHERINE	8	0-5	0-2	2-2	1-1-2	0	2	1	0	0	0
STANFORD	DNP										
at Gonzaga	DNP										
FRESNO STATE	2	0-0	0-0	0-0	0-0-0	0	0	0	0	0	0
UNLV	DNP										
at San Jose State	DNP										
at New Mexico	DNP										
NEVADA	DNP										
at Boise State	DNP										
WYOMING	DNP										_
at Colorado State	DNT										_
UTAH STATE	DNP										_
at Air Force	1	0-0	0-0	0-0	0-0-0	0	0	0	0	0	0
at Nevada	DNP										
COLORADO STATE	1	0-0	0-0	0-0	0-1-1	0	0	0	0	0	0
NEW MEXICO	DNP										_
at Utah State	DNP										_
at Fresno State	2	0-0	0-0	0-0	0-0-0	0	0	0	0	0	0
SAN JOSE STATE	DNP										
at UNLV	DNP										_
BOISE STATE											_
at UNLV	DNP										_
vs. Utah State	DNP										_
vs. New Mexico	DNP										_
vs. UAB	DNP										_
											_

WISCELLANEOUS	SIAIS/SA	IN DIEGO STA	IF KFCOKD	
2023-	24 Season		Career	
Category	Games	SDSU W/L	Games	SDSU W/L
Double-Figure Scoring	0	0-0	0	0-0
15-Point Games	0	0-0	0	0-0
Led SDSU in Scoring	0	0-0	0	0-0
Led SDSU in Rebounding	0	0-0	0	0-0
Led SDSU in Assists	0	0-0	0	0-0
Multiple Three-Pointers	0	0-0	0	0-0
One Turnover or Less	7	7-0	31	29-2

Consecutive Games	Current	Long
Consecutive Games Played	-	5
Without Fouling Out	31	31*
Scoring A Point	-	3
At Least One Three-Pointer	-	2
One Turnover or Less	31	31*

^{* -} Denotes an active streak

Season 17 vs. Cal State Fullerton (11/6/23) Career 20 at Wright State (3/3/22)* 20 vs. Cleveland State (2/26/22)* 20 at Northern Kentucky (2/4/22)*

Rebounds

10 at Nevada (2/9/24) Season 10 at UC San Diego (12/1/23) 12 at West Virginia (11/9/21)*
12 at Milwaukee (2/20/21)* Career

12 vs. Cleveland State (2/5/21)*

Assists

4 vs. New Mexico (2/16/24) Season 4 at Nevada (2/9/24) 4 vs. Point Loma Nazarene (11/27/23)

4 vs. Saint Mary's (11/17/23) 4 - 9x; last vs. New Mexico (2/16/24) Career

Field Goals

6 vs. Utah State (3/15/24) 6 at UC San Diego (12/1/23) 6 vs. Cal State Fullerton (11/6/23) Career 8 vs. Kennesaw State (12/12/22)

Field Goals Attempted 14 vs. Boise State (3/8/24) 14 vs. Boise State (3/8/24)

14 vs. Purdue Fort Wayne (2/24/22)* 14 at Northern Kentucky (2/4/22)*

Three-Point Field Goals

5 vs. Cal State Fullerton (11/6/23) 5 vs. Cal State Fullerton (11/6/23) 5 vs. Wright State (2/18/22)*

Three-Point FG Attempted

8 vs. Boise State (3/8/24) 8 at Colorado State (1/30/24) 10 vs. IUPUI (3/1/22)* Career

Free Throws

6 vs. Saint Mary's (11/17/23) Season 11 at Robert Morris (2/13/21)* Career

Free Throws Attempted

7 vs. Saint Mary's (11/17/23) 15 at Robert Morris (2/13/21)* Season Career

<u>Steals</u>

4 at Grand Canyon (12/5/23) 4 vs. Cal State Fullerton (11/6/23) Season Career 4 - 9x; last: at GCU (12/5/23)

Blocked Shots

2 vs. Utah State (2/3/24) 2 vs. Wyoming (1/23/24) 2 vs. Long Beach State (11/14/23) Career 2 - 10x; last vs. Utah State (2/3/24)

37:52 at Nevada (2/9/24) 48:09 at Milwaukee (2/20/21)* - at Oakland

HONORS

2023-24

Continental Tire Main Event All-Tournament Team

2021-22

Horizon League All-Defensive Team

Horizon League All-Freshman Team Three-Time Horizon League Freshman of the Week



MICAH PARRISH (MIKE-uh)

GUARD/FORWARD • 6-6 • 195 • SENIOR - 1L ROCHESTER, MICH. (RIVER ROUGE HIGH/OAKLAND UNIVERSITY)

SDSU Record: 57-17 (.770) MW Record: 26-10 (.722)

Quick Hits

- First name pronounced MIKE-uh.
- A wing who can score from three levels, plays Aztec-level def. and is an accomplished rebounder.
- Has two years of eligibility available.

- As a Senior (2023-24 Season)

 Scored in double figures & matched a career high w/ 2 blocks against Long Beach State
- Matched a career-high with four assists vs. Saint Mary's (11/17), vs. Point Loma Nazarene (11/27), at Nevada (2/9) and vs. New Mexico (2/16).
- Versus Washington (11/19) reached double figure scoring for the fourth time in five
- Put together his first double-double as an Aztec at UC San Diego (12/1)
- Made the game winning shot with 11 seconds left to beat UC Irvine (12/9). Reached double figures for the seventh time in nine games at San Jose State (1/9)
- Matched a career-high with two blocks against Wyoming (1/23) and Utah State (2/3).
- Scored 14 points in consecutive games against Utah State (2/3) and at Air Force (2/6).

As a Junior (2022-23 Season)

Hit the game-winner against UC Irvine (11/29) when he drained a 3-pointer from the

corner with 2 seconds left, putting the Aztecs up 71-69 to seal the win.

Set season-best in points (19), field goals (8) and matched a season-high with 13 field goal attempts (13) vs. Kennesaw State (12/12).

Is the second Aztec (also: Winston Shepard) since at least 1999-00 to go scoreless from the floor, but be successful on at least 7 free throws without a miss (at Air Force, 1/21).

Scored 1'6 points (6-for-11 FG, 2-for-5 3PFG) with 6 rebounds off the bench vs. Furman in the NCAA Second Round, including 14 in the first half.

As a Sophomore at Oakland (2021-22 Season)

<u>Horizon League Rankings:</u> No. 6 in steals per game, No. 7 in free-throw percentage, No. 8 in steals, No. 8 in minutes per game, No. 9 in free throws, No. 15 in minutes

- MCAA Rankings: No. 105 in steals per game, No. 115 in steals, No. 122 in minutes per game, No. 154 in free-throw percentage, No. 285 in free throws, No. 314 in minutes

 Reached double figure scoring in 19 games, including three times reaching a career high 20 points at Northern Kentucky (2/4), Cleveland State (2/26) and at Wright State
- Recorded two double doubles 10 points and 12 rebounds at West Virginia (11/9) and 15 points and 11 rebounds at Bowling Green (12/7)
- Shot at least 40.0 percent in 17 contests and 50.0 percent or better in 12 games.
- His 179 rebounds were the second most on the squad.
- Grabbed at least five boards in 20 games and the Golden Grizzlies were 14-6 in those contests.

Among 13 games with multiple assists, Oakland was 11-2 in those contests.

Would have been the fourth player in the MW in 2021-22 to have scored 363 points, Multiple Three-Pointed dished out 43 assists, and totaled 51 steals. Add in his 179 rebounds and he is one of two One Turnover or Less and the only one who will compete in the Mountain West in 2022-23.

As a Freshman at Oakland (2020-21 Season)

Horizon League Rankings: No. 1 in steals, No. 3 in steals per game, No. 9 in minutes, No. 2 in rebounds, No. 11 in rebounds, No. 14 in double doubles

"Denotes an active streak"

MCAA Rankings: No. 34 in steals, No. 82 in steals per game, No. 137 in offensive rebounds,
 No. 186 in rebounds, No. 212 in minutes, No. 333 in double doubles
 Made his college debut at Xavier (11/25) grabbing eight rebounds, dishing out an assist and having three steals with two points.
 Shot over 40.0 percent in 21 games, over 50.0 percent in 19, over 60.0 percent in 15 and 70.0 percent or higher in nine.

- In career NCAA Tournament games, he is averaging 5.7 points and 4.7 rebounds per game.
 In Mountain West games this season, he averaged 9.4 points, 3.7 rebounds and 1.7 assists per game.
 In 28 games as an Aztec in which he's hit multiple 3-pointers, the team is 22-6 and he is shooting 46.7% from the floor (113-of-242) and 46.2% (67-of-145) from beyond the arc.
 - In the 38 games in which he has grabbed at least four rebounds, the Aztecs are 31-7.
- At UCSD (12/1) recorded first double double as an Aztec (15 pts, 10 rebs) & the fifth of his career, but it was the first in a winning effort.

 Is the only active player with at least 1,000 points, 600 rebounds, 130 made 3-pointers and 163 steals in their career in less than 3,700 minutes.

	LULU		<i>7</i> /11/11	יי	<u> </u>	IL JIN						
Opponent	GS	MP	FG	3FG	FT	O-D-R	PF	TP		TO.	S	В
CAL STATE FULLERTON	*	21	6-8	5-6	0-2	0-6-6	4	17	3	1	4	0
at Brigham Young	*	27	2-4	1-3	0-1	0-6-6	5	5	1	4	1	0
LONG BEACH STATE	*	36	5-10	1-4	2-4	0-5-5	1	13	2	0	2	2
vs. Saint Mary's	*	31	2-7	1-3	6-7	0-5-5	1	11	4	1	1	_1
vs. Washington	*	37	4-7	2-4	5-5	0-1-1	3	15	3	2	2	0
vs. California	*	34	3-9	1-1	1-3	0-3-3	3	8	1	0	2	0
POINT LOMA NAZARENE		25	2-6	1-3	0-0	1-4-5	3	5	4	1	0	0
at UC San Diego	*	36	6-12	2-5	1-1	5-5-10	2	15	1	2	2	0
at Grand Canyon	*	31	3-10	3-7	1-4	1-2-3	4	10	1	0	4	0
UC IRVINE	*	34	4-9	2-5	4-5	1-4-5	3	14	3	1	1	0
SAINT KATHERINE	*	18	3-9	0-4	1-1	0-2-2	2	7	1	2	1	0
STANFORD	*	30	4-9	1-4	1-3	2-3-5	4	10	3	0	2	0
at Gonzaga	*	16	1-6	0-3	0-0	0-1-1	2	2	1	0	0	_1
FRESNO STATE	*	28	5-9	1-4	0-0	1-6-7	2	11	2	1	0	0
UNLV	*	25	5-8	2-5	2-2	1-1-2	2	14	0	1	3	0
at San Jose State	*	27	5-9	1-4	2-4	0-1-1	4	13	3	0	1	1
at New Mexico	*	17	2-7	0-3	2-2	2-3-5	5	6	1	2	0	0
NEVADA	*	26	2-8	1-5	3-4	2-1-3	3	8	2	1	2	0
at Boise State	*	30	3-7	1-4	0-0	2-3-5	5	7	0	1	0	1
WYOMING	*	30	3-8	1-5	2-2	0-3-3	2	9	2	0	1	2
at Colorado State	*	20	2-8	2-8	3-3	0-3-3	3	9	0	0	0	0
UTAH STATE		21	5-11	2-5	2-2	1-1-2	4	14	0	0	1	2
at Air Force	*	27	4-6	2-3	4-4	0-1-1	3	14	2	3	1	0
at Nevada	*	38	2-11	1-7	4-4	1-9-10	3	9	4	1	0	0
COLORADO STATE	*	25	2-8	0-2	1-2	3-2-5	3	5	3	1	1	1
NEW MEXICO	*	29	3-6	1-3	0-0	0-3-3	3	7	4	0	0	0
at Utah State	*	25	1-7	0-2	0-0	1-2-3	2	2	2	0	0	1
at Fresno State	*	24	3-10	2-5	2-2	2-5-7	2	10	1	1	1	1
SAN JOSE STATE	*	29	3-6	1-4	2-2	0-0-0	2	9	1	0	0	1
at UNLV	*	30	4-12	3-9	0-0	1-4-5	3	11	2	0	1	0
BOISE STATE	*	25	5-14	2-8	0-0	1-0-1	4	12	2	0	0	0
at UNLV	*	31	0-8	0-6	2-4	4-1-5	3	2	1	1	1	0
vs. Utah State	*	29	6-12	1-4	2-2	1-6-7	2	15	2	0	2	1
vs. New Mexico	*	28	3-6	1-3	0-0	0-3-3	1	7	0	0	1	1
vs. UAB	*	26	1-6	0-2	0-0	0-3-3	1	2	3	0	i	0

2023-24 GAME-BY-GAME STATISTICS

MISCELLANEOUS STATS/SAN DIEGO STATE-OAKLAND RECORD

2023-	24 Season		Career	
Category	Games	SDSU W/L	Games	SDSU/OAK W/L
Double-Figure Scoring	17	14-3	59	38-21
15-Point Games	4	4-0	24	15-9
10-Rebound Games	2	1-1	7	1-6
Double Doubles	1	1-0	5	1-4
Led TEAM in Scoring	1	1-0	7	6-1
Led TEAM in Rebounding	3	2-1	17	6-11
Led TEAM in Assists	4	3-1	8	6-2
Multiple Three-Pointers	12	8-4	46	31-15
One Turnover or Less	29	21.8	90	59.31

Current	Long
93	93*
35	58
12	19
	93 35

PAKE	(12H C	<u>AKEEK SIA</u>	<u> </u>														* - a	t Oakland	
Year	G-GS	MinAvg.	FG-FGA	Pct.	3P-3PA	Pct.	FT-FTA	Pct.	OR	DR	Reb	Avg.	PF-D	AT	TO	BS	ST	Pts	Avg.
20-21*	29-27	842-29.0	93-169	.550	15-43	.349	53-75	.707	69	98	167	5.8	79-3	33	32	15	50	254	8.8
21-22*	30-30	1030-34.3	114-259	.440	47-133	.353	88-110	.800	50	129	179	6.0	74-3	43	56	7	51	363	12.1
22-23	39-1	838-21.5	93-246	.378	49-139	.353	55-72	.764	33	108	141	3.6	81-1	25	40	12	27	290	7.4
23-24	35-34	968-27.7	114-293	.389	45-153	.294	55-75	.733	33	108	141	4.0	99-3	65	27	16	39	328	9.4
TOTAL	133-92	3,668-27.6	414-967	.428	156-468	.333	251-332	.756	185	443	628	4.7	333-10	166	155	50	167	1,235	9.3

16 vs. Utah State (2/3/24) Season Career 26 vs. UNC Asheville (3/5/23)*

Rebounds

10 vs. Nevada (1/17/24) eason 12 at Radford (2/25/23)* Career

Assists

3 vs. Long Beach State (11/14/23) Season 5 vs. Tennessee State (1/14/21)+ Career

Field Goals

6 at Fresno State (2/24/24) Season 11 vs. UNC Asheville (3/5/23)* Career

Field Goals Attempted

10 at UNLV (3/14/24) Season 18 vs. UNC Asheville (3/5/23)* Career

Three-Point Field Goals

2 vs. Utah State (2/3/24) 2 vs. Stanford (12/21/23) 2 vs. UC Irvine (12/9/23)

Career 3 vs. Charleston Southern (2/15/23)* 3 at Longwood (2/4/23)*

Three-Point FG Attempted

4 at UNLV (3/14/24) Career 7 vs. UNC Asheville (3/5/23)* 7 at Longwood (2/4/23)* 7 vs. UNC Asheville (1/28/23)*

Free Throws

7 vs. UNLV (1/6/24) nozna? Career 8 vs. Presbyterian (3/1/23)*

Free Throws Attempted

8 vs. UNLV (1/6/24) Career 10 vs. Presbyterian (3/1/23)*

Steals

3 vs. New Mexico (2/16/24) Season Career 4 vs. Jacksonville (11/23/22)*

Blocked Shots 3 vs. New Mexico (3/18/24)

3 vs. Boise State (3/8/24) 3 vs. Colorado State (2/13/24) 3 at Air Force (2/6/24) 4 vs. Jacksonville (11/23/22) Career


4 vs. St. Augustine's College (11/7/22)*

Minutes Played

27:51 at UNLV (3/14/24) Season 41 at Charleston Southern (1/21/23)* Career

CADEED CTATICTICS

- * at Campbell
- + at Jacksonville State



FORWARD • 6-9 • 185 • SENIOR - TR OMAHA, NEBRASKA (OMAHA CENTRAL HIGH/JACKSONVILLE STATE/CAMPBELL)

Opponent
CAL STATE FULLERTON

at Brigham Young

LONG BEACH STATE

POINT LOMA NAZARENE

vs. Saint Mary's

vs. Washington

vs. California

at UC San Diego

SDSU Record: 25-10 (.714) MW Record: 11-7 (.611)

Quick Hits

- The prototypical Aztec wing with strength, speed and the ability to play above and finish at the rim. In 2022-23 was the only player in Division I who on a minimum of 250 field goal attempts shot at least 58.0 percent from the field and at least 32.5 percent from the bonus distance in a minimum of 75 3-point shot attempts.
- Utilizing the NCAA's offer of an additional year of eligibility due to the COVID-19 pandemic.

As a Senior (2023-24 Season)

- Recorded a game-high two blocks in his first game as an Aztec vs. Cal State Fullerton (11/6).
- Set a season high with three assists while matching a season high with two rebounds against Long Beach State (11/14).
- Set a season-high and led the team with 15 points against UC Irvine (12/9).
- Blocked multiple shots and scored in double figures each for the second time as an Aztec vs. Saint Katherine (12/19).
- Made his most free throws as an Aztec (7) while grabbing six rebounds for the second straight game against UNLV (1/6).
- Ğrabbed his most rebounds as an Aztec (10) vs. Nevada (1/17).
- Scored a season-high 16 points on 100% shooting (5-of-5, 2-of-2 from deep) while grabbing seven rebounds against Útah State (2/3).
- Made a season-high three blocks at Air Force (2/6), vs. Colorado St. (2/13) and vs. Boise St. (3/8).
- Lagged multiple steals for the first time as an Aztec with three against New Mexico (2/16). Put together ten points and nine rebounds at UNLV to start the MW tournament (3/14).

As a Senior at Campbell (2022-23 Season)

Big South Rankings: No. 3 in blocks, No. 3 in defensive rebounding, No. 5 in rebounding, No. 8 in offensive rebounding, No. 16 in scoring

NCAA Rankings: No. 59 in blocks per game, No. 63 in blocks, No. 107 in double doubles, No. 175 in rebounds per game, No. 178 in defensive rebounds per game, No. 186 in rebounds, No. 279 in offensive rebounds per game

- A starter in all 32 games in which he appeared.
- Averaged 12.3 points and 6.9 rebounds in 31.1 minutes per game. Shot 58.0 percent (149-of-257) from the floor, including 32.9 percent (26-of-79) from the bonus distance, and 73.4 percent (69-of-94) from the line.
- More than doubled his steals (13-to-30) and guadrupled his blocks (12-to-48) from 2021-22 to
- Shot at least 40.0 percent 30-of-31 games in which he attempted at least one field goal.
- Scored in double figures in 23 games and among them recorded seven double doubles.

As a Junior at Jacksonville State (2021-22 Season)

- Appeared in 28 games including one start for the ASUN regular-season champs.

 Averaged 2.9 points and 2.5 rebounds in 11.4 minutes per game.

 Shot 29-of-57 (50.9 percent) from the field, including 8-of-13 (61.5 percent) in the final nine games of the campaign.
- The team finished 21-11 overall, 13-3 in the ASUN and played 2-seed Auburn in the NCAA Tour-

As a Sophomore at Jacksonville State (2020-21 Season)

NCAA Rankinas: No. 318 in blocks

- Appeared in 27 games, earning starting assignments in 21.
- Averaged 5.2 points, 4.4 rebounds and 1.7 assists in 24.3 minutes per game.

 Shot 52-of-126 (41.3 percent) from the floor, including 16-of-62 (25.8 percent) from three-point range, and 20-of-31 (64.5 percent) from the line.
- Played at least 20 minutes in 23-of-27 appearances, including a season-high 36 at Morehead State

at Grand Canvon 11 1-1 0-0 0-0 1-1-2 UC IRVINE 4-6 2-3 5-7 1-3-4 SAINT KATHERINE 18 3-5 0-0 4-4 1-2-3 1 0 STANFORD 2-2 2-2 0-0 0-2-2 26 2-4 0-1 0-0 2-2-4 at Gonzaga FRESNO STATE 2-2 1-1 1-2 UNLV 20 0-2 0-1 7-8 2-4-6 at San Jose State 22 3-6 1-1 3-3 3-6-9 10 0 0 at New Mexico 1-4 0-2 2-3 0-4-4 NEVADA 3-5 1-2 1-2 3-7-10 at Boise State 15 1-3 0-1 4-4 1-2-3 WYOMING 10 0-5 0-3 0-0 0-1-1 at Colorado State 0-0 0-0 2-2 0-0-0 **UTAH STATE** 5-5 2-2 4-6 2-5-7 at Air Force 20 0-2 0-1 1-3 1-4-5 24 1-2 0-0 1-1 0-2-2 at Nevada COLORADO STATE 1-1 0-0 1-2 NEW MEXICO 2-6 0-1 2-6 4-3-7 at Utah State 1-3 0-2 2-2 0-6-6 0 0 23 6-9 0-1 2-3 1-4-5 at Fresno State SAN JOSE STATE 1-4 0-1 1-3 at UNLV 13 0-5 0-0 0-0 4-3-7 0 0 0 0 BOISE STATI 27 1-2 0-0 2-2 2-4-6 at UNLV 28 4-10 1-4 1-2 vs. Utah State 26 2-4 0-0 2-3 2-4-6 2 0 0 vs New Mexico 3-6 0-1 2-3 3-0-3 1-3 0-0 0-0 2-2-4 0 MISCELLANEOUS STATS/SDSU-CAMPBELL-JACKSONVILLE S

2023-24 GAME-BY-GAME STATISTICS

1-3 0-2 1-1 0-1-1

0-0 0-0

FT O-D-R PF

0-2-2

1-1-2

1-0-1

3-0-3

0-3-3

FG 3FG

1-3 0-1 0-1

1-3 0-0 0-0

2-5 0-0 1-2

0-1 0-0 2-2

3-4 0-0 0-0

8 0-1 0-0 0-0 1-1-2

2023-2	4 Season		Career	
Category	Games	SDSU W/L	Games	SDSU/CU/JSU W/L
Double-Figure Scoring	6	6-0	33	20-13
15-Point Games	2	2-0	15	9-6
Double-Figure Rebounding	1	1-0	9	5-4
Double Doubles	0	0-0	7	3-4
Led Team in Scoring	2	2-0	11	7-4
Led Team in Rebounding	4	1-3	26	11-15
Led Team in Assists	0	0-0	3	1-2
Multiple Blocks	12	9-3	31	19-12
One Turnover or Less	22	15-7	78	51-27

	Consecutive Games	Current	Lon
t	Consecutive Games Played	50	50
	Scoring A Point	5	3
е	Scoring in Double Digits	-	
0	One Turnover or Less		1
	* Danatas an activa etraak		

As a Freshman at Clarendon (Texas) College (2019-20 Season)

- Appeared in 16 games, including nine starts, averaging 10.3 points and 5.6 rebounds. Shot 59.0 percent from the field, including 55.3 percent from distance.
- Helped lead the program to a 29-3 record and a top-10 National Junior College Athletic Association (NJCAA) ranking.

Trending

- In career NCAA Tournament games, he is averaging 1.0 point and 2.0 rebounds per game.

 In Mountain West games this season, he averaged 5.4 points, 5.2 rebounds and 0.8 assists per game.

 In the last 53 games in which he has attempted at least one field goal, he's shot 50.0 percent from the floor in 34 contests.
- In the 31 career games in which he has at least two blocked shots, he is averaging 9.3 points (51.5 FG%) and grabs 6.6 boards. In 77 career games in which he has committed one or fewer turnovers, his teams are 51-27, but as an Aztec when he does it he is 15-7.

PAL (<u> LAKEER</u>	(SIAIISII	<u>C2</u>												+ - at Ja	ksonville St	tate *- at	Campbell	
Year	G-GS	MinAvg.	FG-FGA	Pct.	3P-3PA	Pct.	FT-FTA	Pct.	OR	DR	Reb	Avg.	PF-D	ΑT	TO	BS	ST	Pts	Avg.
20-21+	27-21	655-24.3	52-126	.413	16-62	.258	20-31	.645	34	86	120	4.4	56-2	46	39	18	17	140	5.2
21-22+	28-1	320-11.4	29-57	.509	4-21	.190	18-32	.563	20	51	71	2.5	15-0	18	13	12	13	80	2.9
22-23*	32-32	994-31.1	149-257	.580	26-79	.329	69-94	.734	65	156	221	6.9	88-7	45	57	48	30	393	12.3
23-24	35-11	604-17.3	59-128	.461	10-33	.303	54-77	.701	51	96	147	4.2	73-0	28	44	35	10	182	5.2
TOTAL	122-65	2.576-21.1	289-568	.509	56-195	.287	161-234	.688	170	389	559	4.6	232-9	137	153	113	70	795	6.5

23 vs. Wyoming (1/23/24) 23 vs. Wyoming (1/23/24) 23 at Wyoming (1/7/23) Career

Rebounds Season

10 vs. Colorado State (2/13/24) Career 10 vs. Colorado State (2/13/24)

Assists Season 7 vs. Cal State Fullerton (11/6/23) 7 vs. Cal State Fullerton (11/6/23) 7 vs. UNLV (2/11/23)

Field Goals

10 vs. Wyoming (1/23/24) 10 vs. Wyoming (1/23/24) Career

Field Goals Attempted
Season 15 at Colorado State (1/30/24)
Career 15 at Colorado State (1/30/24)
15 at Wyoming (1/7/23)

Three-Point Field Goals
Season 3 vs. Utah State (3/15/24)
3 at Colorado State (1/30/24)
3 vs. Stanford (12/21/23) 5 at Wyoming (1/7/23)

Three-Point FG Attempted
Season 6 vs. New Mexico (3/16/24)
6 vs. Wyoming (1/23/24)
6 vs. Stanford (12/21/23) 6 vs. Long Beach State (11/14/23) 11 at Wyoming (1/7/23)

Free Throws

WS
5 vs. UAB (3/22/24)
5 vs. Utah State (3/15/24)
5 vs. Colorado State (2/13/24)
5 vs. Uah (3/22/24)
5 vs. Utah State (3/15/24)
5 vs. Utah State (3/15/24) Career

5 vs. Colorado State (2/13/24) 5 vs. Colorado State (2/21/23) 5 vs. Saint Mary's (12/10/22) 5 vs. UC Riverside (11/9/21) 5 vs. Nevada (3/12/21)

Free Throws Attempted
Season 8 vs. Utah State (3/15/24)
Career 8 vs. Utah State (3/15/24) 8 vs. Saint Mary's (12/10/22)

Steals Season

5 vs. Washington (11/19/23) 6 vs. Brigham Young (11/11/22) Career

| Blocked Shots | Season | 1 - 7x: last at UNLV (3/14/24) | Career | 1 - 16x: last at UNLV (3/14/24)

Minutes Played
Season 40:07 at UNLV (3/14/24) 40:07 at UNLV (3/14/24)

HONORS

2023-24

Preseason All-Mountain West

2022-23

NCAA All-Tournament Team NCAA All-South Regional Team Mountain West All-Defensive Team Third Team All-Mountain West

2021-22

Mountain West All-Defensive Team

Paycom Wooden Legacy All-Tournament Team Academic All-Mountain West

2020-21

Mountain West Scholar-Athlete Academic All-Mountain West



5 • LAMONT BUTLER

GUARD • 6-2 • 205 • SENIOR - 3L MORENO VALLEY, CALIF. (RIVERSIDE POLY HIGH)

SDSU Record: 99-30 (.767) MW Record: 52-17 (.754)

Quick Hits

A physical guard who can score from all three levels and is an elite defender.

Had fwo game-winning shots at the buzzer (no time left) in 2022-23, including in the Final Four vs. Florida Atlantic on April 1 and at New Mexico on Feb. 25.

Completed his high school career as the leading scorer in Riverside Poly history, passing NBA Hallof-Fame inductee Reggie Miller.

Was the only Aztec true freshman (2020-21) to start back-to-back games since Nathan Mensah on March 15 & 16, 2019 and is just the third freshman in the last five seasons to start a game for SDSU (Matt Mitchell & Nathan Mensah).

Since the start of the Dutcher/Fisher era (1999-00) is just the second Aztec to have four steals & a 6:1 assist-to-turnover ratio in a game (also Deandre Moore vs. Wyoming on March 1, 2001). He did it in the 2022-23 season opener vs. Cal State Fullerton (11/7).

As a Senior (2023-24 Season)

Matched his single-game high with 7 assists vs. Cal State Fullerton (11/6).

Recorded five steals against Washington (11/19), a season-high and one shy of a career-high.

Scored in double figures in consecutive games against Point Loma Nazarene (11/27) and at UC San Diego (12/1).

Reached double figures for the fifth time in his last ten games at San Jose State (1/9).

Matched a career-high with 23 points on a career-best ten field goals vs. Wyoming (1/24).

Led the Aztecs with four assists and finished second with 16 points at Colorado State (1/30).

Logged his first career double-double with 11 points and a career-high ten reboudns vs. Colorado State (2/13).

Became the first Aztec under 6 feet, 3 inches with a points/rebounds double-double and multiple steals in a game since Chad Nelson on Dec. 10, 1996

As a Junior (2022-23 Season)

<u>MW Rankings:</u> No. 7 in steals, No. 10 in assists-to-turnover ratio, No. 12 in assists

NCAA Rankings: No. 82 in steals, No. 141 in assists, No. 199 in steals per game, No. 209 in assist-to-turnover ratio, No. 179 in assists per game.

Scored game-winning jumper as time expired in Aztec win over Florida Atlantic (4/1) in Final Four, making the first buzzer beater in an NCAA Final Four game when trailing.

Set a career-high with 23 points at Wyoming (1/7) with a career-best five 3-pointers and overall

eight made field goals.

Hit the game-winning three at New Mexico (2/25) to secure at least a share of the MW RS title.

Became the second Aztec to record at least 12 points, 6 rebounds and 6 assists in an NCAA Tournament game against Furman (3/18), joining Richie Williams vs. Indiana on March 16, 2006.

As a Sophomore (2021-22 Season)

MW Rankings: No. 2 in steals

NCAA Rankings: No. 2 in steals

NCAA Rankings: No. 104 in steals per game, No. 191 in steals

In the first seven games, averaged 9.7 points on 45.8 percent shooting (22-of-48), 47.1 percent from distance (8-of-17) and 72.7 percent from the line (16-of-22), 2.1 rebounds and 2.0 assists, before a wrist injury sidelined him for 40 days.

Scored a then CH 16 points (6-of-6 FG & 3-of-3 3FG) vs. Georgetown in the SF of the Paycom Wooden Legacy (the first SDSU player in 26 seasons to post a perfect night shooting from the field with at least six field goal attempts and at least three 3-point field goal attempts).

As A Freshman (2020-21 Season)

Is the only player, regardless of class, to compile at least 13 points & five steals off the bench (at Utah State on 1/16/21) for SDSU in the last 26 years.

Combine his 13 pts & 5 steals at Utah State & he is just the third San Diego State true freshman to have at least that many points and steals in a game since the start of the 1996-97 season (Kyle Spain & Richie Williams in 2005-06).

His 13 pts at Utah State (1/16) are the most by a San Diego State true freshman since Matt Mitchell scored 17 points at Air Force on Feb. 21, 2018.

Trending

In career games NCAA Tournament games, he is averaging 9.1 points, 3.4 rebounds and 3.1 assists per game.

In Mountain West games this season, he averaged 9.8 points, 3.1 rebounds and 2.5 assists per game.

As an Aztec is 99-30 in games in which he has played, and is 76-24 in his starts.

In 43 career games with at least 10 points, SDSU has a 35-8 record.

In games in which he has one or fewer turnovers San Diego State has a 56-10 record & in games in which he has started and recorded one or fewer turnovers, SDSU is 38-9.

Has 22 career games of three or more steals and in those contests San Diego State has an 19-3 record.

One of seven players in the nation who will compete in 2023-24, that last season shot at least 42.0 percent from the field, 34.0 percent from distance (min. 115 attempts), had 126

In six 2023 NCAA Tourney games, averaged 10.5 pts, 3.3 rebs, and 3.3 assists. while shooting 50.0 percent (25-of-50) from the floor, incl. 38.9 percent (7-of-18) from distance.

BUTLER CAREER STATISTICS

		<u> </u>																	
Year	G-GS	MinAvg.	FG-FGA	Pct.	3P-3PA	Pct.	FT-FTA	Pct.	OR	DR	Reb	Avg.	PF-D	AT	TO	BS	ST	Pts	Avg.
20-21	28-2	349-12.4	40-101	.396	9-31	.290	32-48	.667	5	43	48	1.7	49-1	43	35	1	24	121	4.3
21-22	27-25	685-25.4	70-179	.391	23-70	.329	34-44	.773	11	46	57	2.1	67-1	57	53	4	46	197	7.3
22-23	39-38	1010-25.9	128-304	.421	40-117	.342	49-67	.731	17	88	105	2.7	106-1	126	79	4	57	345	8.8
23-24	35-35	971-27.7	123-291	.423	30-101	.297	53-90	.589	20	73	93	2.7	78-2	103	52	7	54	329	9.4
TOTAL	129-100	3014-23.4	361-875	.413	102-319	.320	168-249	.675	53	250	303	2.3	300-5	329	219	16	181	992	7.7

	2023-	-24 (SAMI	E-BY-	GAN	ae sta	TIST	ICS				
Opponent	GS	MP	FG	3FG	FT	O-D-R	PF	TP	Α	ΤO	s	В
CAL STATE FULLERTON	*	28	3-9	0-3	2-2	0-4-4	4	8	7	2	1	1
at Brigham Young	*	32	3-11	2-4	1-2	0-0-0	1	9	3	1	0	0
LONG BEACH STATE	*	34	5-10	2-6	2-3	0-2-2	2	14	4	3	1	_1
vs. Saint Mary's	*	23	3-8	0-0	2-5	2-1-3	2	8	3	1	0	0
vs. Washington	*	32	3-7	1-3	0-3	1-2-3	3	7	4	1	5	1
vs. California	*	18	0-5	0-1	1-2	1-3-4	3	1	1	0	1	0
POINT LOMA NAZARENE	*	28	4-9	1-4	1-3	1-2-3	_1_	10	3	2	1	0
at UC San Diego	*	33	4-11	2-4	0-0	0-2-2	3	10	5	2	0	0
at Grand Canyon	*	27	3-6	0-2	0-4	0-1-1	5	6	6	1	1	0
UC IRVINE	*	25	1-7	0-1	0-0	0-1-1	3	2	1	0	1	0
SAINT KATHERINE	*	15	3-6	0-2	0-0	0-1-1	1	6	3	1	1	0
STANFORD	*	32	7-13	3-6	1-4	0-0-0	1	18	4	1	4	_1
at Gonzaga	*	_11	2-4	0-1	0-0	0-2-2	4	4	1	3	1	0
FRESNO STATE	*	24	4-8	1-4	2-2	0-1-1	0	11	4	0	1	0
UNLV	*	28	1-3	0-1	3-4	0-0-0	3	5	3	_1_	0	0
at San Jose State	*	30	6-10	2-4	2-3	0-2-2	0	16	1	_1_	1	0
at New Mexico	*	27	2-5	0-1	3-6	0-0-0	4	7	5	2	1	0
NEVADA	*	35	4-9	0-2	2-6	1-3-4	3	10	3	0	2	0
at Boise State	*	29	3-6	1-4	2-2	2-2-4	3	9	2	2	1	0
WYOMING	*	30	10-14	2-6	1-2	0-5-5	2	23	4	0	3	0
at Colorado State	*	30	6-15	3-5	1-1	2-3-5	1	16	4	4	4	0
UTAH STATE	*	30	2-7	0-1	3-4	1-1-2	0	7	4	1	2	0
at Air Force	*	24	5-8	0-0	1-2	0-3-3	2	11	1	3	1	0
at Nevada	*	20	2-5	1-2	0-0	0-0-0	5	5	0	1	1	0
COLORADO STATE	*	34	3-7	0-1	5-6	0-10-10	0	11	1	1	3	0
NEW MEXICO	*	28	5-9	1-3	2-2	0-2-2	3	13	1	3	3	0
at Utah State	*	23	0-5	0-3	0-0	0-2-2	3	0	0	3	2	0
at Fresno State	*	19	1-6	0-2	0-0	3-2-5	2	2	3	_1_	1	_1
SAN JOSE STATE	*	27	3-10	1-5	0-0	1-2-3	1	7	3	1	1	_1
at UNLV	*	27	4-10	2-3	0-0	1-1-2	4	10	4	3	4	0
BOISE STATE	*	34	5-10	0-3	3-4	1-5-6	4	13	2	2	1	0
at UNLV	*	40	5-8	0-1	2-2	1-2-3	1	12	3	2	0	_1
vs. Utah State	*	27	4-8	3-5	5-8	1-4-5	3	16	3	_1_	1	0
vs. New Mexico	*	31	2-13	2-6	1-2	0-0-0	0	7	3	1	0	0
vs. UAB	*	33	5-9	0-2	5-6	1-2-3	1	15	4	1	4	0
												_

MISCELLANEOUS STATS/SAN DIEGO STATE RECORD

24 Season		Career	
Games	SDSU W/L	Games	SDSU W/L
17	14-3	43	35-8
6	5-1	14	12-2
2	2-0	8	7-1
2	1-1	2	1-1
16	12-4	41	34-7
10	6-4	27	19-8
11	8-3	46	39-7
20	17-3	66	56-10
	Games 17 6 2 2 16 10 11	Games SDSU W/L 17 14-3 6 5-1 2 2-0 2 1-1 16 12-4 10 6-4 11 8-3	Games SDSU W/L Games 17 14-3 43 6 5-1 14 2 2-0 8 2 1-1 2 16 12-4 41 10 6-4 27 11 8-3 46

	Consecutive Games	Current	Long
ŧ	Consecutive Games Played	94	94*
•	Scoring A Point	8	35
	One Turnover or Less	3	5

SEASON HIGHS Points

Season 6 vs. Saint Katherine (12/19/23)

Rebounds Season

1 vs. Fresno State (1/3/24)

Assists

Season 1 vs. Cal State Fullerton (11/6/23)

Field Goals

Season 2 vs. Saint Katherine (12/19/23)

Field Goals Attempted

on 4 vs. Saint Katherine (12/19/23)

Three-Point Field Goals

Season 1 vs. Saint Katherine (12/19/23)

Three-Point FG Attempted

Season 2 vs. Saint Katherine (12/19/23)

Free Throws

Season 1 vs. Saint Katherine (12/19/23)

Free Throws Attempted

Season 2 vs. Saint Katherine (12/19/23)

Steals

Season

Blocked Shots

Season

Minutes Played

eason 6:29 vs. Saint Katherine (12/19/23)



8 • CAM LAWIN

GUARD ● 6-3 ● 180 ● REDSHIRT-FRESHMAN - HS CHICAGO, ILL. (ORR ACADEMY)

SDSU Record: 7-0 (1.000) MW Record: 3-0 (1.000)

Quick Hits

A non-scholarship player who is in his second season as an Aztec and has appeared in five contests.

As a Sophomore (2023-24 Season)

- Made his college debut vs. Cal State Fullerton (11/6), where he had an assist.
- Played a career-high 2:03 against Point Loma Nazarene (11/27).
- Scored the first points of his collegiate careeer vs. Saint Katherine (12/19).
- Grabbed his first career rebound against Fresno State (1/3).
- Played for one minute against Colorado State (2/13).
- Saw two minutes of action at Fresno State (2/24).

As a Freshman (2022-23 Season)

Utilized his redshirt season.

<u>High School</u>

- A 2022 graduate of Orr High School in Chicago, Ill.
- As a senior was a fourth-team Chicago Sun-Times All-City Team performer.
- Chose to attend San Diego State after offers from De Paul and Detroit Mercy.

2023-24 GAME-BY-GAME STATISTICS													
Opponent	GS	MP	FG	3FG	FT	O-D-R	PF	TP	A	TO	S	В	
CAL STATE FULLERTON		2	0-1	0-1	0-0	0-0-0	0	0	_1_	0	0	0	
at Brigham Young		DNP											
LONG BEACH STATE		DNP											
vs. Saint Mary's		1_	0-0	0-0	0-0	0-0-0	0	0	0	0	0	0	
vs. Washington		DNP											
vs. California		DNP											
POINT LOMA NAZARENE		2	0-0	0-0	0-0	0-0-0	0	0	0	0	0	0	
at UC San Diego		DNP											
at Grand Canyon		DNP											
UC IRVINE		DNP											
SAINT KATHERINE		6	2-4	1-2	1-2	0-0-0	0	6	0	0	0	0	
STANFORD		DNP											
at Gonzaga		DNP											
FRESNO STATE		4	0-1	0-1	0-0	0-1-1	0	0	0	0	0	0	
UNLV		DND											
at San Jose State		DNT											
at New Mexico		DNT											
NEVADA		DNP											
at Boise State		DNT											
WYOMING		DNP											
at Colorado State		DNP											
UTAH STATE		DNP											
at Air Force		DNT											
at Nevada		DNT											
COLORADO STATE		1	0-0	0-0	0-0	0-0-0	0	0	0	0	0	0	
NEW MEXICO		DNP											
at Utah State		DNP											
at Fresno State		2	0-0	0-0	0-0	0-0-0	0	0	0	0	0	0	
SAN JOSE STATE		DNP											
at UNLV		DNP											
BOISE STATE		DNP											
at UNLV		DNP											
vs. Utah State		DNP											
vs. New Mexico		DNP											
vs. UAB		DNP											
			·										

MISCELLANEOUS STATS/SAN DIEGO STATE RECORD 2023-24 Season Career SDSU W/L SDSU W/L Category **Double-Figure Scoring** 0-0 15-Point Games 0-0 0-0 Led SDSU in Scoring 0-0 0-0 Led SDSU in Rebounding 0-0 Led SDSU in Assist 0-0 0-0 Multiple Three-Pointers **Consecutive Games** Long Consecutive Games Played

Without Fouling Out Scoring A Point

LAWIN CAREER STATISTICS

	EAVIN CAREER STATISTICS																		
Year	G-GS	MinAvg.	FG-FGA	Pct.	3P-3PA	Pct.	FT-FTA	Pct.	OR	DR	Reb	Avg.	PF-D	AT	TO	BS	ST	Pts	Avg.
23-24	7-0	18-2.6	2-6	.333	1-4	.250	1-2	.500	0	1	1	0.1	0-0	1	0	0	0	6	0.9

At Least One Three-Pointer
One Turnover or Less
*- Denotes an active streak

SEASON HIGHS

Points

Season 5 vs. Saint Katherine (12/19/23)

Rebounds

Season 2 vs. Fresno State (1/3/24) 2 vs. Saint Katherine (12/19/23)

<u>Assists</u>

Season 1 vs. Saint Katherine (12/19/23)

Field Goals

Season 1 vs. Saint Katherine (12/19/23)

Field Goals Attempted

eason 4 vs. Cal State Fullerton (11/6/23)

Three-Point Field Goals

Season 1 vs. Saint Katherine (12/19/23)

Three-Point FG Attempted

Season 4 vs. Cal State Fullerton (11/6/23)

Free Throws

Season 2 vs. Saint Katherine (12/19/23)

2 vs. Point Loma Nazarene (11/27/23)

Free Throws Attempted

Season 2 vs. Fresno State (1/3/24)

2 vs. Saint Katherine (12/19/23)

2 vs. Point Loma Nazarene (11/27/23)

Steals

Season 2 vs

2 vs. Point Loma Nazarene (11/27/23)

Blocked Shots

Season 1 vs. Fresno State (1/3/24)

Minutes Played

Season 13:38 vs. Cal State Fullerton (11/6/23)



10 • BJ DAVIS

GUARD • 6-2 • 165 • FRESHMAN - HS MODESTO, CALIF. (MODESTO CHRISTIAN HIGH)

SDSU Record: 9-1 (.900) MW Record: 4-0 (1.000)

Quick Hits

 A four-star prospect according to 247Sports.com who was rated, at the time of his signing, the No. 122 recruit nationally, the No. 17 point guard and No. 18 overall in California.

As a Freshman (2023-24 Season)

- Made his college debut in 14 minutes of action vs. Cal State Fullerton (11/6).
- Recorded the first two points and first two steals of his college career against Point Loma Nazarene
 (11.77)
- Made his first career field goal and had his first rebounds and assists vs. Saint Katherine (12/19).
- Blocked a shot for the first time in his career against Fresno State (1/3).
- Saw three minutes of action at Air Force (2/6).
- Grabbed a rebound against Colorado State (2/13).
- Played for five minutes at Fresno State (2/24).

High School

- A 2023 graduate of Modesto (Calif.) High School.
- In his senior campaign he averaged 18.4 points, 5.8 rebounds, 4.4 assists, and 1.9 steals, while shooting 44.8 percent from the field, 43.9 percent from distance and 82.4 percent from the line according to MaxPreps.
- In leading the Crusaders to a Sac-Joaquin Section Division I championship and the NorCal Regional Open Division final, was named a California All-State third-team honoree, the Sac-Joaquin Section co-MVP, and the Sacramento Bee's Player of the Year in his senior campaign.
- In two varsity seasons, according to MaxPreps, his teams went 57-13, including 23-1 in Tri-City Athletic League (TCAL) action.
- Completed his high school career with over 1,400 points, 500 rebounds and 400 assists.
- Chose San Diego State over the likes of Washington, Ole Miss, Washington State as well as Boise State, Fresno State, Wyoming and San Francisco among others.

7	2023	-24 (AMI	F-RA-	GAN	NE SIA	1151	ICS				
Opponent	GS	MP	FG	3FG	FT	O-D-R	PF	TP	Α	TO	S	В
CAL STATE FULLERTON		14	0-4	0-4	0-0	0-0-0	3	0	0	1	0	0
at Brigham Young		4	0-0	0-0	0-0	0-0-0	0	0	0	0	0	0
LONG BEACH STATE		4	0-1	0-0	0-0	0-0-0	0	0	0	1	0	0
vs. Saint Mary's		1	0-0	0-0	0-0	0-0-0	0	0	0	0	0	0
vs. Washington		DNP										
vs. California		DNP										_
POINT LOMA NAZARENE		7	0-2	0-2	2-2	0-0-0	2	2	0	1	2	0
at UC San Diego		DNP										
at Grand Canyon		DNP										
UC IRVINE		DNP										
SAINT KATHERINE		13	1-3	1-3	2-2	0-2-2	2	5	1	0	0	0
STANFORD		DNP										_
at Gonzaga		DNP										
FRESNO STATE		10	0-2	0-1	1-2	0-2-2	2	-1	0	0	0	_1
UNLV		DNP										
at San Jose State		DNP										_
at New Mexico		DNP										_
NEVADA		DNP										
at Boise State		DNP										
WYOMING		DNP										
at Colorado State		DNP										_
UTAH STATE		DNP										_
at Air Force		3	0-0	0-0	0-1	0-0-0	1	0	0	0	0	0
at Nevada		DNP										
COLORADO STATE		1	0-0	0-0	0-0	0-1-1	0	0	0	0	0	0
NEW MEXICO		DNP										_
at Utah State		DNP										_
at Fresno State		5	0-1	0-1	0-0	0-0-0	2	0	0	0	0	0
SAN JOSE STATE		DNP										
at UNLV		DNP										
BOISE STATE		DNP										_
at UNLV		DNP										_
vs. Utah State		DNP										_
vs. New Mexico		DNP										_
vs. UAB		DNP										_

DOOD OA CAME DV CAME CTATICTICS

MISCELLANEOUS STATS/SAN DIEGO STATE RECORD												
2023-	24 Season Games	SDSU W/L	Career Games	SDSU W/L								
Double-Figure Scoring	0	0-0	0	0-0								
15-Point Games	0	0-0	0	0-0								
Led SDSU in Scoring Led SDSU in Rebounding Led SDSU in Assists Multiple Three-Pointers	0 0 0	0-0 0-0 0-0	0 0 0	0-0 0-0 0-0								
One Turnover or Less	9	8-1	9	8-1								
Olie Iniliovel of Less	,	0-1	,	0-1								

Consecutive Games	Current	Lon
Consecutive Games Played	-	
Without Fouling Out	9	9
Scoring A Point	-	
At Least One Three-Pointer	-	
One Turnover or Less	Q	

^{* -} Denotes an active strea

DAVIS CAREER STATISTICS

PATI	DAVID CHILDRICA																		
Year	G-GS	MinAvg.	FG-FGA	Pct.	3P-3PA	Pct.	FT-FTA	Pct.	OR	DR	Reb	Avg.	PF-D	ΑT	TO	BS	ST	Pts	Avg.
23-24	10-0	61-6.2	1-13	.077	1-11	.091	5-7	.714	0	5	5	0.5	12-0	1	4	1	2	8	0.8

Points

Season 2 vs. Wyoming (1/23/24) 2 vs. Saint Katherine (12/19/23) 2 vs. IIC Irvine (12/9/23)

2 vs. UC Irvine (12/9/23) Career 8 vs. Occidental (12/2/22)

Rebounds

Season 8 vs. Saint Katherine (12/19/23) Career 8 vs. Saint Katherine (12/19/23)

Assists

Season 1 vs. UC Irvine (12/9/23) Career 1 vs. UC Irvine (12/9/23) 1 vs. Occidental (12/2/22)

Field Goals

Season 1 vs. Wyoming (1/23/24) 1 vs. Saint Katherine (12/19/23) 1 vs. UC Irvine (12/9/23) Career 3 vs. Occidental (12/2/22)

Field Goals Attempted

Season 2 vs. UC Irvine (12/9/23) Career 5 vs. Occidental (12/2/22)

Three-Point Field Goals

Season Career

Three-Point FG Attempted

Season Career

Free Throws

Season Career

2 vs. Occidental (12/2/22)

Free Throws Attempted

Season 2 vs. Utah State (3/15/24) 2 vs. Point Loma Nazarene (11/27/23)

2 vs. Utah State (3/15/24) 2 vs. Point Loma Nazarene (11/27/23)

2 vs. Occidental (12/2/22)

Steals

Career

Season 2 vs. Saint Katherine (12/19/23)
Career 2 vs. Saint Katherine (12/19/23)

Blocked Shots

Season 2 vs. Saint Katherine (12/19/23) Career 2 vs. Saint Katherine (12/19/23)

Minutes Played

Season 16:39 vs. UC Irvine (12/9/23) Career 16:39 vs. UC Irvine (12/9/23)



1 • DEMARSHAY JOHNSON JR.

FORWARD ● 6-10 ● 205 ● SOPHOMORE - SQ OAKLAND, CALIF. (SALESIAN COLLEGE PREP)

SDSU Record: 20-3 (.870) MW Record: 9-1 (.900)

Quick Hits

 In four high school seasons, led his team to a 101-12 record, including a 37-0 mark in Tri-County Athletic League (TCAL) play.

As a Sophomore (2023-24 Season)

- Played seven minutes, grabbing two rebounds and one steal vs. Cal State Fullerton (11/6).
- Played five minutes and grabbed a rebound against Point Loma Nazarene (11/27).
- Matched a season-high with two rebounds at Grand Canyon (12/5).
- Recorded his first two points and first rebound of the season vs. UC Irvine (12/9).
- Blocked multiple shots for the first time in his career and reached a career-high with eight rebounds against Saint Katherine (12/19).
- Appeared in a career-high fourth straight game vs. Stanford (12/21).
- Had a dunk on an alley-oop from Miles Byrd against Wyoming (1/23).
- Saw three minutes of action at Air Force (2/6) and against Colorado State (2/13).
- Logged a rebound and a block at Fresno State (2/24).

As A Redshirt Freshman (2022-23 Season)

- Appeared in his first game as an Aztec playing 4 minutes vs. Cal State Fullerton (11/7).
- Scored a season-high eight points in the win over Occidental (12/2), also added three rebounds, a block and an assist in a career-high 13:54 of court time.
- In total, saw time in nine games.

As A Freshman (2021-22 Season)

• Utilized his redshirt season.

High School

- A 2021 graduate of Salesian College Prep in Richmond, California.
- A three-star recruit according to Rivals and 247Sports, who also had him rated as the No. 27
 center in the nation.
- The program won three TCAL championships and back-to-back (2017-18 & 2018-19) CIF North Coast Section Division III titles.
- As a sophomore earned honorable mention All-TCAL distinction as Salesian went 31-1, including 10-0 in league play.
- As a junior (2019-20) Salesian posted a 25-7 record, were TCAL champions with a 10-0 mark, and reached the semifinals of the CIF North Coast Section Open Division playoffs.
- In each of his first three years, Salesian finished the season nationally ranked No. 16 (2017-18),
 No. 14 (2018-19) and No. 31 (2019-20) according to maxpreps.com.
- Selected San Diego State among offers from UNLY, Pepperdine, and Cal Poly among others.

2	2023-2	4 (JAMI	E-BY-	GAN	NE STA	TIST	ICS				
Opponent	GS I	MΡ	FG	3FG	FT	O-D-R	PF	TP	Α	TO	S	В
CAL STATE FULLERTON		7	0-0	0-0	0-1	1-1-2	2	0	0	0	1	0
at Brigham Young		INJ										
LONG BEACH STATE		INJ										
vs. Saint Mary's		INJ										
vs. Washington		INJ										
vs. California		NP										
POINT LOMA NAZARENE		5	0-0	0-0	0-2	0-1-1	0	0	0	0	0	0
at UC San Diego		NP										
at Grand Canyon		3	0-1	0-0	0-0	1-1-2	0	0	0	0	0	0
UC IRVINE		17	1-2	0-0	0-0	0-0-0	4	2	1	2	0	0
SAINT KATHERINE		15	1-1	0-0	0-0	3-5-8	3	2	0	1	2	2
STANFORD		2	0-0	0-0	0-0	0-0-0	0	0	0	0	0	0
at Gonzaga	0	NP										
FRESNO STATE		6	0-0	0-0	0-0	0-0-0	0	0	0	0	0	1
UNLV		3	0-0	0-0	0-0	0-0-0	0	0	0	0	0	0
at San Jose State	D	NP										
at New Mexico	D	NP										
NEVADA	0	NP										
at Boise State		1	0-0	0-0	0-0	0-0-0	0	0	0	0	0	0
WYOMING		3	1-1	0-0	0-0	0-0-0	-1	2	0	0	0	0
at Colorado State	D	NP										
UTAH STATE	D	NP										
at Air Force		3	0-1	0-0	0-0	0-0-0	0	0	0	0	0	0
at Nevada		NP										
COLORADO STATE		3	0-0	0-0	0-0	0-0-0	2	0	0	0	0	0
NEW MEXICO	D	NP										
at Utah State	D	NP										
at Fresno State		4	0-1	0-0	0-0	0-1-1	0	0	0	0	0	1
SAN JOSE STATE		NP										
at UNLV		NP										
BOISE STATE		NP										
at UNLV		NP										
vs. Utah State		1	0-0	0-0	0-2	0-0-0	0	0	0	0	0	0
vs. New Mexico		NP										
vs. UAB		NP										_
											_	_

MISCELLANEOUS STATS/SAN DIEGO STATE RECORD

2023-	24 Season		Career	
Category	Games	SDSU W/L	Games	SDSU W/L
Double-Figure Scoring	0	0-0	0	0-0
15-Point Games	0	0-0	0	0-0
Double Figure Rebounds	0	0-0	0	0-0
Led SDSU in Scoring	0	0-0	0	0-0
Led SDSU in Rebounding	0	0-0	0	0-0
Led SDSU in Assists	0	0-0	0	0-0
Multiple Blocked Shots	1	1-0	1	1-0
One Turnover or Less	13	11-2	21	18-3

Consecutive Games	Current	Lor
Consecutive Games Played	-	
Without Fouling Out	23	2
Scoring A Point	-	
One Turnover or Less	10	

^{* -} Denotes an active streak

JOHNSON JR. CAREER STATISTICS

30111		III SUITE	I DIMIID	1145															
Year	G-GS	MinAvg.	FG-FGA	Pct.	3P-3PA	Pct.	FT-FTA	Pct.	OR	DR	Reb	Avg.	PF-D	AT	TO	BS	ST	Pts	Avg.
22-23	9-0	28-3.1	3-5	.600	0-0	.000	2-2	1.000	1	4	5	0.6	1-0	1	4	1	0	8	0.9
23-24	14-0	72-5.1	3-7	.429	0-0	.000	0-5	.000	5	9	14	1.0	12-0	1	3	4	3	6	0.4
TOTAL	23-0	100-4.3	6-12	.500	0-0	.000	2-7	.286	6	13	19	0.8	13-0	2	7	5	3	14	0.6

17 at Gonzaga (12/29/23) Season 39 vs. Abilene Christian (3/11/22)* Career

Rebounds

Season 7 vs. New Mexico (3/16/24) 8 vs. Utah Valley (1/12/22)* Career

Assists

Season 8 vs. San Jose State (2/27/24) Career 13 vs. Portland (12/30/20)*

Field Goals

7 at Gonzaga (12/29/23) Season Career 12 vs. UC San Diego (12/12/21)*

Field Goals Attempted

13 at Gonzaga (12/29/23) Season Career 24 at Long Beach State (12/6/20)*

Three-Point Field Goals

3 at UNLV (3/14/24) 3 vs. Colorado State (2/13/24) 3 at Gonzaga (12/29/23) 5 at California Baptist (3/5/21)* Career 5 at Dixie State (2/6/21)* 5 at Long Beach State (12/6/20)*

Three-Point FG Attempted

7 at Gonzaga (12/29/23) Season 12 at California Baptist (3/5/21) * Career

Free Throws

5 vs. Utah State (2/3/24) Season Career 17 vs. Abilene Christian (3/11/22)*

Free Throws Attempted

6 vs. Utah State (2/3/24) 20 vs. Abilene Christian (3/11/22)*

Steals

5 at UNLV (3/14/24) Season 6 vs. UC San Diego (12/12/21)* Career 6 vs. McNeese (12/1/21)*

Blocked Shots

1 vs. UAB (3/22/24) Season 1 at Air Force (2/6/24) 1 vs. Utah State (2/3/24) 1 at Gonzaga (12/29/23) 2 vs. UNLV (2/11/23) Career 2 vs. CSUN (11/30/20)*

Minutes Played

40:50 at Nevada (2/9/24) 41 at California Baptist (1/17/22) *

HONORS

2022-23

NCAA South Regional Most Outstanding Player **All-South Regional Team**

Mountain West Player of the Week (Nov. 14)

NABC First Team All-District 6 First Team All-Western Athletic Conference (WAC) WAC All-Defensive Team **WAC All-Tournament Team**

2020-21

NABC First Team All-District 6 First-Team All-WAC WAC All-Newcomer Team **WAC All-Tournament Team** Two-Time WAC Player of the Week



DARRION TRAMMELL (DAIRY-on trah-MEL)

GUARD • 5-10 • 175 • SENIOR - 1L MARIN CITY, CALIF. (ST. IGNATIUS HIGH/CITY COLLEGE OF SAN FRANCISCO/SEATTLE U)

SDSU Record: 54-17 (.761) MW Record: 25-10 (.714)

Quick Hits

Can play both point and shooting guard & scores from all three levels.

Utilizing the NCAA's offer of an additional year of eligibility due to the COVID-19 pandemic.

One of four players in Division I who totaled at least 539 points, dished out at least 157 assists and had a 1.73:1 assist-to-turnover ratio and if you add his 5-10 height to the mix, he is the only player to accomplish those statistics in 2021-22.

As a Senior (2023-24 Season)

- Led SDSU with a season-best six assists against Long Beach St. (11/14) at and Fresno St. (2/24).
- Has led the team in assists in games from Long Beach State to Washington
- Scored in double figures for the first time this season at Grand Canyon (12/5) with 11 points.
- Scored at least ten points for the third straight game against Saint Katherine (12/19).
- Scored a season-high 17 points including 15 on 6-of-9 shooting in the first half at Gonzaga (12/29). Reached double figures for the sixth time in his last nine games at New Mexico (1/13).

- Grabbed a season-high six rebounds at Boise State (1/20).

 Made a season-high five free throws to reach 12 points v. (1/20).
- Recorded blocks in consecutive games against Utah State (2/3) and at Air Force (2/6).
- Dished out eight assists, his most as an Aztec vs. San Jose State (2/27).
- Grabbed a season-high five steals at UNLV (3/14).

As a Senior (2022-23 Season)

MW rankings: No. 1 in field goal percentage, No. 1 in 3-point field goal percentage, No. 1 in 3-point field goals made, No. 5 in points scored, No. 6 in steals

- NCAA Rankings: No. 38 in field goal percentage

 Made his Aztec debut vs. Cal State Fullerton (11/7) & totaled a team-high 18 pts on 6-of-7 shooting, incl. 4-of-5 from behind the arc.
- Is the first Aztec to shoot at least .857 (6-of-7 FG) with a minimum 6 made field goals in an SDSU debut since the start of the 1996-97 season.

As a Junior at Seattle U (2021-22 Season)

WAC Rankings: No. 1 in assists, No. 1 in assists per game, No. 1 in steals, No. 1 in steals per game, No. 2 in free throws, No. 3 in free throw attempts, No. 5 in points, No. 5 in free-throw percentage, No. 5 in points per game, No. 6 in field goal attempts, No. 6 in minutes per game, No. 7 in field goals, No. 7 in field-goal percentage, No. 8 in assist-to-turnover ratio, No. 8 in minutes, No. 9 in 3-point field goal attempts

NCAA Rankings: No. 5 in steals, No. 5 in steals per game, No. 19 in free throws, No. 33 in free throw attempts, No. 39 in assists per game, No. 45 in assists, No. 96 in points per game, No. 110 in points, No. 116 in free-throw percentage, No. 143 in field goal attempts, No. 177 in assist-to-turnover ratio

Ranked as the 5th most productive pick and roll scorer in the nation (6.9 ppg) according to Synergy

- In the 21 games in which he made a minimum of four field goals, the team was 15-6, and in the 16
- games in which he shot at least 40.0 percent from the floor, the Redhawks were 11-5. Reached double figure scoring in 28-of-31 games averaging 17.3 ppg (No. 5 in the WAC).
- Led the WAC in steals (78), assists (155) and assists per game.
- In 20 games recorded at least five assists and the Redhawks has a 16-4 record in those contests.

As a Sophomore at Seattle U (2020-21 Season)

<u>WAC Rankings:</u> No. 1 in points, No. 1 in points per game, No. 1 in field goal attempts, No. 1 in field goals, No. 1 in steals, No. 1 in steals per game, No. 1 in 3-point field goals, No. 1 in 3-point field goals, No. 1 in 3-point field goals, No. 1 in 3-point field goals attempts, No. 1 in free throw attempts, No. 1 in free throws, No. 1 in free-throw percentage, No. 1 in minutes, No. 2 in assists, No. 2 in assists per game, No. 2 in 3-point field goals per game, No. 2 in minutes per game, No. 3 in assist-to-turnover ratio, No. 6 in field goal percentage

Opponent
CAL STATE FULLERTON TP A TO S at Brigham Young 3-6 1-2 0-1 22 LONG BEACH STATE 1-2 1-4 1-3 vs. Saint Mary's 19 1-4 1-2 1-3 0-2-2 vs. Washington 1-5 1-4 0-0 0-3-3 vs. California 1-5 0-0 POINT LOMA NAZARENE 3-8 1-3 1-1 1-2-3 at UC San Diego 33 1-11 0-4 2-3 0-3-3 at Grand Canvon 20 3-7 1-4 4-4 0-1-1 UC IRVINE 23 2-8 2-6 4-4 1-1-2 SAINT KATHERINE 17 3-4 1-2 3-4 0-0-0 STANFORD 1-4 0-3 4-4 0-1-1 33 7-13 3-7 0-0 0-1-1 at Gonzaga FRESNO STATE 28 4-9 0-2 1-1 U<u>NLV</u> 29 3-10 1-3 3-3 1-1-2 at San Jose State 20 0-3 0-1 0-0 0-0-0 0 0 0 at New Mexico 31 5-11 1-5 1-2 NEVADA at Boise State 4-8 1-5 0-0 1-5-6 WYOMING 27 5-6 1-1 1-1 0-3-3 0 1 at Colorado State 1-8 1-3 0-0 2-1-3 UTAH STATE 30 3-5 1-2 5-6 0-2-2 at Air Force 31 2-4 2-2 0-0 0-2-2 4-7 0-3 3-4 0-2-2 at Nevada 11 COLORADO STATE 33 4-11 3-6 0-0 NEW MEXICO 21 2-5 1-3 2-2 1-3-4 at Utah State 3-5 0-1 0-0 0-0-0 1-4 0-0 at Fresno State 1-1-2 SAN JOSE STATE 0-3 0-3 0-0 0-4-4 at UNLV 33 1-8 0-4 3-3 0-2-2 BOISE STATE 35 4-9 1-4 2-2 1-2-3 3-4 0-0 1-2-3 vs. Utah State 2-5 2-4 4-5 0-0-0 10 vs. New Mexico 1-5 1-3 0-0 0-7-7 vs. UAB 1-4 1-2 1-2 3-2-5

2023-24 GAME-BY-GAME STATISTICS

MISCELLANEOUS STATS/SAN DIEGO STATE-SEATTLE U RECORD

2023-	24 Season		Career	
Category	Games	SDSU W/L	Games	SDSU/SU W/L
Double-Figure Scoring	13	9-4	80	55-25
15-Point Games	1	1-0	46	31-15
Double-Figure Assists	0	0-0	1	1-0
Double Doubles	0	0-0	1	1-0
Led TEAM in Scoring	0	0-0	32	20-12
Led TEAM in Rebounding	1	0-1	7	3-4
Led TEAM in Assists	17	10-7	84	55-29
Multiple Steals	8	6-2	55	35-20
One Turnover or Less	21	15-6	48	39-9

Consecutive Games	Current	Long
Consecutive Games Played	17	31
Scoring A Point	6	77
One Turnover or Less	3	6

- MCAA Rankings: No. 17 in free throws, No. 19 in points per game, No. 33 in assists per game, No. 34 in Devotes an active streek
 free throw attempts, No. 36 in free-throw percentage, No. 38 in steals per game, No. 43 in points, No.
 47 in assists, No. 47 in minutes per game, No. 51 in steals, No. 56 in field goal attempts, No. 115 in field goals

 Led the WAC (No. 19 nationally) in scoring at 20.5 ppg, reaching double figure scoring 21 times, including 11 games of 20 or more and three games of 30 or more points.

 Made at least three buckets in every contest, led by a single-game best 11 field goals at Dixie State (2/6) and also knocked down 10 baskets at Long Beach State (12/6) and at Dixie State (2/5). The two Dixie State games marked the sixth time since the start of the 2008-09 season that a Redhawk made 10 or more buckets in back-to-back games

- In career NCAA Tournament games, he is averaging 10.4 points, 3.9 rebounds and 1.0 assist per game.

 In Mountain West games this season, he averaged 7.7 points, 2.6 rebounds and 3.6 assists per game.

 Has 80 career games scoring at least 10 points and his team is 55-25 in those contests, but when he does it as an Aztec he is 23-8.

 Knocked down at least one FG in the first 56 games of his collegiate career, a streak broken at Stanford (11/15/22).

- When he totals at least four assists in a game, his team is 56-19, but as an Aztec he is 27-7 when he does it. Has made at least one 3-pointer in 53 of his 69 games as an Aztec and the team is 41-12, when he knocks down a minimum of one trey in a game.
- Is the only active player to have scored at least 1,550 points, dished out at least 450 assists, recoreded at least 150 steals and committed no more than 280 turnovers in fewer than 140 games.

TRA	MMELL	CAREER S	STATISTICS	S													*.	at Seattle	U
Year	G-GS	MinAvg.	FG-FGA	Pct.	3P-3PA	Pct.	FT-FTA	Pct.	OR	DR	Reb	Avg.	PF-D	AT	TO	BS	ST	Pts	Avg.
20-21*	23-18	820-35.7	148-359	.412	46-132	.348	129-149	.866	14	73	87	3.8	57-2	123	79	6	45	471	20.5
21-22*	31-31	1036-33.5	162-403	.402	54-158	.342	161-196	.821	15	102	117	3.8	70-1	157	91	4	80	539	17.4
22-23	38-37	1033-27.2	123-340	.362	50-159	.314	77-104	.740	11	80	91	2.4	60-0	112	61	4	50	373	9.8
23-24	33-16	911-27.6	84-222	.378	34-109	.312	50-62	.806	18	63	81	2.5	51-1	108	45	4	40	252	7.6
ΤΟΤΔΙ	125-102	3.802-30.4	517-1.324	.390	184-558	.330	417-510	.818	58	318	376	3.0	238-4	500	276	18	215	1.635	13.1

Points

34 at UNLV (3/14/24) Season 34 vs. Washington (11/19/23) 34 at UNLV (3/14/24) Career 34 vs. Washington (11/19/23)

<u>Rebounds</u>

17 vs. Washington (11/19/23) Season 17 vs. Washington (11/19/23) Career

Assists

4 at New Mexico (1/13/24) Season 4 at New Mexico (1/13/24) Career

Field Goals

11 vs. UAB (3/22/24) Season 11 at UNLV (3/14/24) 11 vs. UAB (3/22/24) Career 11 at UNLV (3/14/24)

Field Goals Attempted

21 at UNLV (3/14/24) Season 21 at UNLV (3/14/24) Career

Three-Point Field Goals

2 at Grand Canyon (12/5/23) 2 at Grand Canyon (12/5/23) Career

Three-Point FG Attempted

3 at Grand Canyon (12/5/23) 3 at Brigham Young (11/10/23) 3 vs. Cal State Fullerton (11/6/23) 3 at Grand Canyon (12/5/23) Career 3 at Brigham Young (11/10/23) 3 vs. Cal State Fullerton (11/6/23)

Free Throws

14 at San Jose State (1/9/24) Season 14 vs. Washington (11/19/23) 14 at San Jose State (1/9/24) Career 14 vs. Washington (11/19/23)

Free Throws Attempted

19 at San Jose State (1/9/24) Season 19 at San Jose State (1/9/24) Career

Steals

4 vs. New Mexico (2/16/24) Season Career 4 vs. New Mexico (2/16/24)

Blocked Shots

3 at Fresno State (2/24/24) Season 4 vs. Purdue Ft. Wayne (11/11/18)+ Career

Minutes Played

42:22 vs. California (11/25/23) Season 42:22 vs. California (11/25/23) Career + - at Ohio State * - at TCU

HONORS

2023-24

MW Player of the Week (11/20)

NCAA March Madness National POW (11/20) Oscar Robertson Award National POW (11/20) ESPN National POW (11/20) Lute Olson National POW (11/20)

2022-23

Arthur Ashe Jr. Sports Scholar

2021-22

Mountain West Scholar-Athlete

3 • JAEDON LEDEE (JAY-den luh-DEE)

FORWARD • 6-9 • 240 • SENIOR - 1L HOUSTON, TEXAS (THE KINKAID SCHOOL/OHIO STATE/TCU)

SDSU Record: 56-17 (.767) MW Record: 26-10 (.722)

Quick Hits

- Name is pronounced JAY-den luh-DEE.
- Is the second Division I player over the last 10 seasons to score 20+ points on at least 55.0 percent shooting in the first five games of a season, joining Obi Toppin in 2019-20 en route to the Wooden
- Utilizing the NCAA's offer of an additional year of eligibility due to the COVID-19 pandemic. Nationally: No. 18 in scoring (21.4/g) & in the top-15 of four other statistical categories.

As a Senior (2023-24 Season)

- a Senior (2023-24 Season)

 Became the seventh Aztec since 1996-97 with at least 27 points and 10 rebounds (against Cal State Fullerton (11/6)) and the first since Jalen McDaniels had 30 and 13 vs. UNLV on Jan. 26, 2019 & repeated it two games later (10th & 11th occasions overall).

 Set career highs against Washington (11/19) in points (34), free throws (14), free throw attempts (18), rebs (17), off. rebs (9), assists (3), field goals (10) and minutes (40:56).

 His 34 pts vs. Washington marked the first time since Aerick Sanders vs. Portland on Dec. 31, 2003 that an Aztec finished a game with that point total.

 Scored at least 15 points in seven straight agames to start the season & double figures in all games.

- that an Aztec finished a game with that point total. Scored at least 15 points in seven straight games to start the season & double figures in all games. Finished with his fifth double-double of the season on the game winner at UC San Diego (12/1). Logged a double-double including his first career game with multiple 3-pointers at GCU (12/5). Led the team with 21 points on season-high 75.0% shooting (9-of-12) vs. Fresno State (1/3). Posted the eighth 30 point, ten rebound performance by an Aztec since 1996-97 at SJSU (1/9). Outscored the opponent 22-11 in the second half against Colorado State (2/13). Had a career-high four steals to go with a team-leading 23 points vs. New Mexico (2/16). Became the first Aztec with at least 11 double-doubles in a season since Jalen McDaniels in 2018-19 with 27 points and 11 rebounds against San Jose State (2/25). Set a school MW tournament record with 34 points and 16 rebounds at UNLV (3/14). Set an SDSU record with 32 points in an NCAA Tournament game against UAB (3/22/24).

As a Senior (2022-23 Season)

- MW Rankings: No. 6 in assists-to-turnover ratio, No. 11 in assists
 One of two players nationally in 2022-23 to compete in at least 30 games with no more than one start, who shot at least 48.0 percent from the field, grab at least 200 rebounds and average at least 100 rebounds.
- start, who shot at least 46.0 percent from the field, grab at least 200 rebounds and average at least 7.9 points per game.

 In three years before competing for SDSU (79 games) scored in double figures 8 times (4-4 record), vs. in 2022-23 (39 games) he did it 11 times and SDSU was 11-0 in those contests.

 Led SDSU in rebounds 13 times and in those games the Aztecs went 11-2.

 In games in which he grabs at least 5 rebounds, the Aztecs went 20-2.

 Committed one or fewer turnovers in 28 games (SDSU was 25-3 in those contests).

 First two career-double doubles came vs. Utah State & at the time all four 10+ rebounding games

- have come at SDSU.

As a Senior (2021-22 Season)

Utilized his redshirt season

- As a Junior at TCU (2020-21 Season)

 Played in 23 games, including his first start for the Horned Frogs vs. Providence (12/9).

 Ranked No. 5 on the team in points per game (5.8) despite playing fewer minutes than any of the
- top-9 regular players.

- As a Sophomore at TCU (2019-20 Season)

 Made his TCU debut vs. Air Force (11/18) after transferring from Ohio State.

 His .523 field goal percentage (23-of-44) ranked No. 2 on the squad.

 2.9 rebounds per game was 5th best on the team and tops among non-starters.

As a Freshman at Ohio State (2018-19 Season)

Made his collegiate debut vs. Purdue Fort Wayne (11/11) and played in 26 games w/ two starts.

Reached double-figure scoring three times, including season-highs of 16 points vs. Purdue Fort

Wayne (11/11) and at Purdue (3/2).

	2023	-24	GAMI	F-R J-	GAMI	: SIAII	211(72				
Opponent	GS	MP	FG	3FG	FT	O-D-R	PF	TP	Α	TO	S	В
CAL STATE FULLERTON	*	34	8-12	1-3	10-15	4-6-10	_1_	27	1	2	1	1
at Brigham Young	*	32	9-16	0-3	3-5	3-4-7	1	21	1	3	1	1
LONG BEACH STATE	*	34	8-12	1-1	10-10	4-7-11	3	27	2	4	3	0
vs. Saint Mary's	*	36	10-17	1-2	4-5	3-5-8	2	25	2	_1_	2	0
vs. Washington	*	41	10-20	0-1	14-18	9-8-17	3	34	3	2	1	_1
vs. California	*	42	6-13	0-2	7-10	2-5-7	3	19	2	0	1	_1
POINT LOMA NAZARENE	*	29	5-8	1-2	4-5	4-9-13	2	15	0	4	1	1
at UC San Diego	*	30	6-12	1-1	0-0	3-7-10	2	13	2	1	0	2
at Grand Canyon	*	35	9-16	2-3	4-6	6-4-10	2	24	0	2	1	0
UC IRVINE		INJ										
SAINT KATHERINE	*	15	7-11	1-1	2-2	3-3-6	0	17	0	1	1	0
STANFORD	*	22	5-8	0-1	6-8	0-4-4	3	16	2	0	1	_1
at Gonzaga	*	33	5-12	1-1	9-12	2-5-7	3	20	3	3	0	0
FRESNO STATE	*	25	9-12	0-1	3-4	0-1-1	2	21	2	0	1	1
UNLV	*	33	8-14	0-1	4-9	4-7-11	3	20	0	4	3	0
at San Jose State	*	36	8-14	1-2	14-19	7-3-10	3	31	2	3	0	0
at New Mexico	*	36	6-15	0-0	3-3	1-5-6	-1	15	4	4	0	0
NEVADA	*	37	7-9	0-0	8-12	5-7-12	2	22	0	5	3	1
at Boise State	*	38	4-9	0-1	5-7	2-6-8	3	13	1	4	0	1
WYOMING	*	36	6-13	1-3	4-7	1-6-7	1	17	1	0	2	1
at Colorado State	*	33	6-11	0-0	1-1	4-3-7	-1	13	2	3	2	0
UTAH STATE	*	35	6-13	1-2	3-4	1-8-9	3	16	2	5	2	0
at Air Force	*	25	4-9	0-0	6-8	4-5-9	3	14	2	0	1	0
at Nevada	*	33	4-8	0-0	12-14	2-5-7	4	20	1	7	1	0
COLORADO STATE	*	26	10-14	0-0	7-11	0-6-6	2	27	0	1	1	1
NEW MEXICO	*	35	7-10	1-2	8-11	1-2-3	2	23	2	2	4	0
at Utah State	*	33	8-13	0-0	7-9	4-2-6	3	23	0	-1	0	0
at Fresno State	*	26	8-11	1-1	5-6	3-8-11	1	22	2	0	0	3
SAN JOSE STATE	*	35	9-16	0-0	9-11	6-5-11	1	27	0	3	2	0
at UNLV	*	35	2-12	0-2	8-12	6-1-7	3	12	0	1	0	0
BOISE STATE	*	40	9-15	0-0	3-7	1-5-6	5	21	1	4	0	1
at UNLV	*	39	11-21	1-1	11-18	7-9-16	2	34	1	2	2	1
vs. Utah State	*	25	8-14	1-1	5-6	4-4-8	5	22	2	1	1	0
vs. New Mexico	*	37	7-12	0-1	11-11	3-3-6	3	25	2	4	1	0
vs. UAB	*	35	11-18	1-1	9-10	4-4-8	4	32	0	4	1	1
												_

2022 24 CAME DV CAME STATISTICS

MISCELLANEOUS STATS/SDSU-OHIO STATE-TCU RECORD

2023-2	4 Season		Career	SDSU/TCU/OSU
Category	Games	SDSU W/L	Games	W/L
Double-Figure Scoring	34	24-10	53	39-14
20-Point Games	22	16-6	25	18-7
Double Figure Rebounding	12	11-1	16	15-1
Double Doubles	12	11-1	14	13-1
Led TEAM in Scoring	26	18-8	32	22-10
Led TEAM in Rebounding	26	19-7	45	32-13
Led TEAM in Assists	2	2-0	3	3-0
Multiple Blocked Shots	2	2-0	9	9-0
Multiple Steals	10	9-1	17	14-3
One Turnover or Less	13	11-2	110	70-40

	Consecutive Games	Current	Lon
	Consecutive Games Played	25	7
	Without Fouling Out	2	6
	Scoring A Point	56	56
t	One Turnover or Less	-	2

In career NCAA Tournament games, he is averaging 11.3 points and 6.3 rebounds per game.

In Mountain West games this season, he averaged 19.8 points on 55.5% shooting (121-of-218), 7.6 rebounds and 1.2 assists per game.

Is one of only two players in the nation to average at least 21.0 points and 8.0 rebounds while shooting at least 55.0% (Purdue's Zach Edey) and if you factor in his 17 3-pointers, he is the only one.

It is the first Aztec to average 25.0 ppg over six games to open a season since at least the start of the 1996-97 campaign.

Is the first Aztec since at least 1996-97 to have at least 34 pts and 17 rebs in a game and is the only player in Mountain West history to do it and shoot at least 50.0 percent.

First player in Mountain West history to average 25.0+ points and 10.0+ rebounds over his first five games of a season.

In games in which he grabs at least 5 rebounds in his career, his team is 52-19.8 when he has done it as an Aztec, SDSU is 41-12.

Averaged 5.1 ppg scorer & 3.6 rebounder in his first three seasons, in his last 35 games he is averaging 21.0 points (55.8 FG%) and 8.3 rebounds. Started his career 0-of-18 from the bonus distance, but snapped the streak w/ his first collegiate triple vs. Cal State Fullerton (11/6/23).

LEDE	E CARE	ER STATIS	TICS												+ - at Ohi	o State *-	at TCU		
Year	G-GS	MinAvg.	FG-FGA	Pct.	3P-3PA	Pct.	FT-FTA	Pct.	OR	DR	Reb	Avg.	PF-D	ΑT	TO	BS	ST	Pts	Avg.
18-19+	26-2	171-6.6	18-47	.383	0-3	.000	41-55	.745	18	27	45	1.7	27-0	6	12	6	3	77	3.0
19-20*	30-0	348-11.6	23-44	.523	0-0	.000	36-51	.706	45	41	86	2.9	75-2	3	14	12	13	82	2.7
20-21*	23-1	350-15.2	49-91	.538	0-4	.000	35-50	.700	40	50	90	3.9	48-0	6	12	3	7	133	5.8
22-23	39-1	706-18.1	109-223	.489	0-9	.000	91-125	.728	80	125	205	5.3	75-1	37	39	14	19	309	7.9
23-24	34-34	1115-32.8	246-440	.559	17-40	.425	219-296	.740	113	172	285	8.4	82-2	45	81	19	40	728	21.4
ΤΩΤΔΙ	152-38	2 685-17 7	445-845	527	17-56	304	422-577	.731	296	415	711	4.7	307-5	97	158	54	82	1.329	8.7

24 vs. California (11/25/23) Season 24 vs. California (11/25/23) Career

Rebounds

12 vs. UC Irvine (12/9/23) Career 12 vs. UC Irvine (12/9/23)

Assists

Career

3 vs. San Jose State (2/27/24) 3 at Utah State (2/20/24) 3 vs. Washington (11/19/23)

3 vs. Cal State Fullerton (11/6/23) 4 vs. Long Beach State (12/14/22)*

4 vs. Utah (1/14/23)*

Field Goals

8 at Gonzaga (12/29/23) Season Career 8 at Gonzaga (12/29/23) 8 vs. Long Beach State (12/14/22)*

Field Goals Attempted

13 vs. Cal State Fullerton (11/6/23) Season Career 15 vs. Arizona (3/2/23)*

Three-Point Field Goals

5 at Air Force (2/6/24) Career 5 at Air Force (2/6/24)

Three-Point FG Attempted

8 at Air Force (2/6/24) Season Career 8 at Air Force (2/6/24)

Free Throws

10 vs. Callifornia (11/25/23) Season Career 10 vs. California (11/25/23)

Free Throws Attempted

10 vs. California (11/25/23) Career 10 vs. California (11/25/23)

Steals

2 at Gonzaga (1/30/23) 2 vs. California (11/25/23) 2 at Brigham Young (11/10/23) 2 vs. Cal State Fullerton (11/6/23) Career 3 at Washington State (12/4/21)* 3 vs. Saint Joseph's (11/25/21)*

2 at Nevada (2/9/24)

Blocked Shots

2 at Brigham Young (11/10/23) Season 2 at Brigham Young (11/10/23) Career 2 vs. Utah (1/14/23)* 2 vs. Colorado (1/12/23)*

2 vs. Long Beach State (12/14/22)*

2 vs. Tennessee (11/24/22)*

Minutes Played

39:55 vs. California (11/25/23) 40 vs. Tennessee (11/24/22)* - at Southern California

HONORS

Oscar Robertson Award National POW (12/31) SoCal Showcase Most Valuable Player Mountain West Newcomer of the Year Blue Ribbon Yearbook - Newcomer of the Year



4 • REESE WATERS

GUARD ● 6-6 ● 212 ● JUNIOR - TR LONG BEACH, CALIF. (ST. BERNARD HIGH/SOUTHERN CALIFORNIA)

SDSU Record: 25-11 (.694) MW Record: 11-8 (.579)

Quick Hits

- A transfer who is immediately available and has two years of eligibility remaining.
- Reigning Pac-12 Sixth Player of the Year.
- 2023 SoCal Showcase Most Valuable Player

As a Junior (2023-24 Season)

- Vs. Long Beach State (11/14), recorded 15 points for the third consecutive game.
- Set career-highs in points (24) and rebounds (7) vs. California (11/25).
- Grabbed a career-high 12 rebounds and had his first double-double with 11 points vs. UCI (12/9).
- Finished with 22 points while matching a career-high with eight field goals at Gonzaga (12/19).
- Led the Aztecs with 17 points on 7-of-9 shooting (3-of-3 from three) at Colorado State (1/30).
- Set a career-high with five three-pointers at Air Force (2/6).

As a Sophomore (2022-23 Season)

- Earned his first career start in the season opener, vs. Florida Gulf Coast (11/7), and then started the next six contests, as well as the team's regular-season finale vs. Arizona State (3/4).
- Averaged 9.8 points and 3.2 rebounds in 25.3 minutes per game.
- Added 33 assists, 21 steals and 12 blocks in 734 minutes
- Shot 102-of-233 (43.8 percent), 24-of-81 from distance (29.6 percent), & 55-of-71 from the line (77.5 percent).
- Scored in double figures in 13 times, including a career-high 20 vs. Long Beach State (12/14).
- Shot 40.0 percent or better in 15 contests, including a 7-of-7 effort at No. 10 UCLA (1/5).
- Established a career-high when he made three 3-pointers vs. Alabama State (11/10).
- In four games pulled down a career-best six rebounds at California (11/30), vs. Utah (1/14), at Utah (2/25) and vs No. 8 Arizona (3/2).
- Dished out a season-best four assists vs. Long Beach State and Utah among 10 multi-assist games, including a season-high two assists vs. Mount Saint Mary's (11/18), Cal State Fullerton (12/7), Long Beach State, No. 19 Auburn (12/18), Washington State (12/2) and Stanford.
- Set and then equaled a career-best two blocks vs. No. 22 Tennessee (11/24), Long Beach State, Colorado (1/12) and Utah.
- Saw a career-high 40 minutes of action vs. Tennessee.

As a Freshman (2021-22 Season)

- Appeared in 33 of the team's 34 games, all off the bench.
- Averaged 4.8 points and 1.8 rebounds in 13.8 minutes per game.
- Led the Trojans in both three-point (46.0 percent) and free throw shooting (86.4 percent on 38-
- In games in which he attempted multiple field goals, the team went 20-5 and he shot 46.2 percent (49-of-106).
- When he grabbed at least three rebounds, the team posted an 11-2 mark.

As a Freshman (2020-21 Season)

- Joined the team in midseason and made his collegiate debut against Santa Clara (12/29) hitting his first shot attempt, a 3-pointer, and grabbing a rebound while scoring five points in five minutes.
- Played a season-best 10 minutes vs. Stanford (3/3), where he grabbed a season-high two rebounds.

 One lumover or Less

 Denotes an active streat

7	2023-	24 (jΑΜΙ	:-BY-	GAN	VF 21V	1121	ICS				
Opponent	GS	MP	FG	3FG	FT	O-D-R	PF	TP	Α	TO	s	В
CAL STATE FULLERTON	*	34	5-13	2-5	3-3	0-3-3	0	15	3	-1	2	0
at Brigham Young	*	36	5-11	1-3	4-4	0-4-4	3	15	2	2	2	2
LONG BEACH STATE	*	22	5-10	3-6	2-2	1-1-2	4	15	1	- 1	0	0
vs. Saint Mary's	*	32	7-9	3-4	2-2	0-4-4	1	19	2	1	1	0
vs. Washington	*	37	3-11	1-5	6-6	0-0-0	3	13	2	0	0	1
vs. California	*	40	6-11	2-31	0-10	0-7-7	0	24	0	1	2	0
POINT LOMA NAZARENE	*	23	4-9	3-6	3-3	0-4-4	2	14	2	3	1	0
at UC San Diego		17	2-7	0-2	0-0	0-4-4	1	4	0	1	0	1
at Grand Canyon	*	34	2-9	1-4	6-6	0-4-4	2	11	1	0	1	0
UC IRVINE	*	35	3-7	1-1	4-4	0-12-12	0	11	1	1	1	0
SAINT KATHERINE	*	15	6-10	3-3	0-0	0-1-1	0	15	2	0	1	0
STANFORD	*	33	4-12	0-4	0-0	0-3-3	1	8	3	-1	0	0
at Gonzaga	*	35	8-11	3-5	3-4	1-4-5	0	22	2	0	2	0
FRESNO STATE	*	10	0-3	0-2	0-0	0-2-2	-1	0	0	-1	0	0
UNLV		22	2-6	0-1	0-0	0-3-3	1	4	2	3	0	0
at San Jose State	*	34	3-8	1-3	0-0	0-1-1	1	7	1	0	0	1
at New Mexico	*	26	2-8	2-5	0-1	0-9-9	3	6	0	0	1	0
NEVADA	*	33	3-10	2-6	6-8	3-4-7	3	14	1	0	0	0
at Boise State	*	26	4-8	2-3	0-0	0-3-3	0	10	1	2	0	0
WYOMING	*	27	3-7	0-3	0-0	0-0-0	1	6	0	0	0	0
at Colorado State	*	30	7-9	3-3	0-0	1-3-4	2	17	0	1	0	0
UTAH STATE	*	25	2-8	1-4	2-2	1-1-2	0	7	1	0	1	0
at Air Force	*	27	5-8	5-8	0-0	0-4-4	2	15	2	2	1	0
at Nevada	*	29	3-9	1-4	0-0	0-3-3	3	7	1	0	2	_1
COLORADO STATE	*	22	1-6	0-3	2-2	3-3-6	1	4	2	3	1	0
NEW MEXICO		25	3-4	0-0	2-2	0-1-1	1	8	1	3	0	0
at Utah State		26	4-8	1-4	2-2	0-3-3	2	11	3	-1	0	0
at Fresno State		24	5-11	2-6	0-0	0-3-3	_1_	12	0	_1_	0	0
SAN JOSE STATE		19	1-6	1-2	2-2	0-6-6	0	5	3	0	0	0
at UNLV		15	1-4	1-4	0-0	1-0-1	2	3	0	1	0	0
BOISE STATE		24	1-6	0-3	1-2	1-5-6	1	3	2	1	0	0
at UNLV		15	1-7	0-1	0-0	0-0-0	4	2	0	-1	0	0
vs. Utah State		25	5-11	0-3	1-2	3-2-5	3	11	0	1	0	1
vs. New Mexico		17	2-7	0-3	3-3	0-5-5	3	7	0	2	0	1
vs. UAB		17	2-8	1-6	1-2	1-1-2	0	6	1	1	1	0

2002 OA CAME DV CAME CTATICTICS

MISCELLANEOUS STATS/SDSU-SOUTHERN CALIFORNIA RECORD

2023-2	24 Season		Career	SDSU/USC
Category	Games	SDSU W/L	Games	W/L
Double-Figure Scoring	18	13-5	34	24-10
15-Point Games	9	7-2	16	10-6
Led TEAM in Scoring	4	3-1	8	5-3
Led TEAM in Rebounding	4	2-2	4	2-2
Led TEAM in Assists	1	0-1	2	1-1
Multiple Steals	5	3-2	14	12-2
One Turnover or Less	27	20-7	77	59-18

Consecutive Games	Current	Long
Consecutive Games Played	42	42*
Without Fouling Out	68	68*
Scoring A Point	21	48
One Turnover or Less	1	19

114

54

273-644

.424

.355

- In career NCAA Tournament games, he is averaging 5.3 points and 1.3 rebounds per game.
- In Mountain West games this season, he averaged 7.7 points, 3.6 rebounds and 1.1 assists per game.
- In his last 42 games (seven as a Trojan), has averaged 10.3 points on 148-of-353 shooting from the floor (41.9 percent), including 56-of-150 from the bonus distance (37.3 percent), 3.8 rebounds and 1.1 assists.
- Has knocked down multiple 3-pointers in 26 college games and his team is 20-6 when he does and in those games he is hitting treys at a 57.4 percent clip (62-of108).
- In the 27 career games (21-6) in which he records at least two assists, he is averaging 10.6 points, 3.1 rebounds and 2.3 assists.
- In his first 45 career games, averaged 4.0 points, 1.6 rebounds & 0.4 assists vs. the last 61 games in which those numbers have gone up to 9.9 points, 3.5 rebounds & 1.2 assists, which includes 10.0 points, 3.7 rebounds and 1.2 assists in 35 games as an Aztec.
 - Has scored in double figures in 20 of the last 37 games, including 18-of-35 to start his Aztec career.
 - Attempted more free throws (43) without a miss to start the season than any player in the country.

TOTAL

Pac-12 Sixth Player of the Year

WATERS' CAREER STATISTICS *- at Southern California G-GS FG-FGA 3P-3PA FT-FTA OR PF-D Year Min.-Avg. Pct. Pct. Pct. DR Reb Avg. ΑT TO BS ST Pts Avg. 20-21* 10-0 33-3.3 2-8 .250 1-6 .167 0-0 .000 2 4 6 0.6 6-0 0 2 n 5 0.5 21-22* 33-0 454-13.8 49-111 .441 23-50 .496 38-44 .864 21 38 59 1.8 45-2 18 21 13 159 4.8 6 29-8 734-25.3 102-233 .438 24-81 .296 55-71 .775 22 71 93 62-0 33 12 21 283 9.8 22-23* 3.2 55 909-26.0 <u>23-24</u> 35-23 120-292 <u>.411</u> 46-128 .359 <u>65-72</u> .903 16 113 129 3.7 <u>52-0</u> 42 36 8 20 351 10.0 107-33 2,129-19.9 94-265 158-187 226 287 2.7 165-2 93 27 798 7.5

61

.845

13 at New Mexico (1/13/24) Season 13 at New Mexico (1/13/24) Career

Rebounds

6 vs. New Mexico (3/18/24) 6 vs. Saint Katherine (12/19/23) Career 6 vs. New Mexico (3/18/24) 6 vs. Saint Katherine (12/19/23)

Assists

6 vs. New Mexico (2/16/24) nozna? Career 6 vs. New Mexico (2/16/24) 6 vs. Occidental (12/2/22)

Field Goals

5 at New Mexico (1/13/24) Season Career 5 at New Mexico (1/13/24)

Field Goals Attempted

9 at New Mexico (1/13/24) Season Career 9 at New Mexico (1/13/24) 9 vs. Occidental (12/2/22)

Three-Point Field Goals

3 at New Mexico (1/13/24) Season 3 at New Mexico (1/13/24) Career

Three-Point FG Attempted

5 at Air Force (2/6/24) 7 vs. Occidental (12/2/22) Career

Free Throws

4 at Boise State (1/20/24) Season 4 vs. California (11/25/23) Career 4 at Boise State (1/20/24) 4 vs. California (11/25/23)

Free Throws Attempted

4 at Boise State (1/20/24) Season 4 vs. California (11/25/23) 4 at Boise State (1/20/24) Career 4 vs. California (11/25/23)

Steals

2 at New Mexico (1/13/24) 2 vs. Stanford (12/21/23) 2 vs. UC Irvine (12/9/23) 2 at Grand Canyon (12/5/23) Career 2 vs. San Jose State (2/27/24) 2 at Utah State (2/20/24) 2 at New Mexico (1/13/24) 2 vs. Stanford (12/21/23) 2 vs. UC Irvine (12/9/23) 2 at Grand Canyon (12/5/23)

2 vs. San Jose State (2/27/24)

2 at Utah State (2/20/24)

Blocked Shots

4 vs. New Mexico (2/16/24) Career 4 vs. New Mexico (2/16/24)

Minutes Played

22:57 at Gonzaga (12/29/23) Season Career 22:57 at Gonzaga (12/29/23)



MILES BYRD

GUARD • 6-7 • 185 • SOPHOMORE - SQ STOCKTON, CALIF. (LINCOLN HIGH)

SDSU Record: 27-9 (.750) MW Record: 11-7 (.611)

Quick Hits

A four-star prospect according to 247Sports.com who was rated, at the time of his signing, the No. 89 recruit nationally, the No. 20 shooting guard and No. 10 overall in California.

As a Sophomore (2023-24 Season)

- Pulled down a career-best three rebounds vs. Cal State Fullerton (11/6).
- Tied for the team lead with four assists vs. Saint Mary's (11/17), a career best.
- Scored a season-best five points against Washington (11/19), incl. his first trey of the campaign.
- Set a career high for free throws (4) while matching a career high for rebounds (3) vs. California
- Recorded multiple steals for the first time in his career while matching a career-high with three rebounds at Grand Canyon (12/5).
- Logged multiple steals for the second consecutive game against UC Irvine (12/9).
- Grabbed a career-high six rebounds vs. Saint Katherine (12/19).
- Set a career-high with nine points at Gonzaga (12/29).
- Made a 3-pointer for a career-high third straight game against Fresno State (1/3).
- Extended career-long streaks in games played, games without fouling out, games scoring a point, games making a 3-pointer and games without multiple turnovers vs. UNLV (1/6).
- Scored a career-high 13 points at New Mexico (1/13).
- Logged multiple blocks for the first time in his career against Nevada (1/17).
- Matched a career-high by going 4-of-4 from the free throw line at Boise State (1/20).
- Scored nine points on efficient 4-of-6 shooting at Colorado State (1/30).
- Blocked a career-high four shots and matched a career-high with a team-leading six assists vs. New Mexico, becoming the first Aztec to do both since at least 1996-97.
- Reached double figures for the second time in his career with 10 points at Utah State (2/20).

As a Freshman (2022-23)

- Collegiate debut came vs Cal State Fullerton (11/7) where he knocked down his first FG attempt.
- Scored a season-high eight points, incl. a season-best two 3-pointers, and dished out a season-high six assists vs. Occidental (12/2).
- Was 3-of-3 vs. Kennesaw State (12/12), the second game, out of three appearances, where he is perfect from the floor (also: vs. Cal State Fullerton).
- Appeared in back-to-back games (vs. Kennesaw State & UC San Diego) for the first time in his college career.

High School

- A 2022 graduate of Lincoln High School in Stockton, California.
- A four-star prospect according to 247Sports.com who was rated, at the time of his signing, the No. 89 recruit nationally, the No. 20 shooting guard and No. 10 overall in California.
- In his senior campaign he averaged 17.2 points, 5.2 rebounds, 3.3 assists, 2.8 steals and 1.2 blocks according to MaxPreps.
- As a senior was a McDonald's All-American nominee, named first team All-Northern California by MaxPreps, first-team all-state by CalHiSports and the SacHiSports Winter Player of the Year, TCAL co-Most Valuable Player of the Year.
- In three varsity seasons, according to MaxPreps, his teams went 58-11, including 26-4 in Tri-City Athletic League (TCAL) action and, as a senior, won the TCAL title for the first time since 2018 and its first playoff game since 2013.
- He led the program to the state playoffs for the first time since 1982.
- In the classroom, earned inclusion on the West team of the All-Academic All-America Game as a senior and was an honor roll designee in six of his eight high school semesters
- In a shortened junior campaign, due to COVID, he averaged 16.8 points, 6.8 rebounds 3.5 assists, 3.5 steals and 2.2 blocks
- Chose San Diego State over the likes of Villanova, Washington, Minnesota, Saint Mary's, and Colorado State among others.

Trending

- In career NCAA Tournament games, he is averaging 3.0 points and 2.0 rebounds per game.
- In Mountain West games this season, he averaged 4.5 points, 2.6 rebounds and 1.1 assists per game.
- When he hits multiple field goals, the team is 8-3 and he is knocking down shots at a 52.3 percent rate (34-of-65).
- When he dishes out at least two assists in a game, the team is 7-3.

RYRD CARFFR STATISTICS

PIINE	VAILE	ILIN SIMIIS	1145																
Year	G-GS	MinAvg.	FG-FGA	Pct.	3P-3PA	Pct.	FT-FTA	Pct.	OR	DR	Reb	Avg.	PF-D	AT	TO	BS	ST	Pts	Avg.
22-23	4-0	40-10.0	7-13	.538	2-7	.286	1-2	.500	0	2	2	0.5	3-0	6	4	0	2	17	4.3
23-24	32-0	446-13.9	42-114	.368	20-70	.286	22-26	.846	12	70	82	2.6	42-0	29	27	19	26	126	3.9
TOTAL	36-0	486-13.5	49-127	.386	22-77	.286	23-28	.821	12	72	84	2.3	45-0	35	31	19	28	143	4.0

Opponent 65 MP FG 3FG FT O-D-R PF TP A TO S CAL STATE FULLERTON 19 0-3 0-3 1-2 0-3-3 2 1 2 3 1 LONG BEACH STATE INJ vs. Soint Marry's 11 1-3 0-2 0-0 0-2-2 2 2 4 0 1 vs. Swoshington 9 2-3 1-2 0-1 1-1-2 2 5 1 0 1 vs. Colifornia 13 0-4 0-4 4-4 0-3-3 1 4 0 1 1	1 0 0
at Brigham Young INJ LONG BEACH STATE INJ vs. Saint Mary's 11 1-3 0-2 0-0 0-2-2 2 2 4 0 1 vs. Solint Mary's 12 1-1-1-2 2 5 1 0 1 vs. Colifornia 13 0-4 0-4 4-4 0-3-3 1 4 0 1 0	
LONG BEACH STATE INJ vs. Soint Marry's 11 1-3 0-2 0-0 0-2-2 2 2 4 0 1 vs. Washington 9 2-3 1-2 0-1 1-1-2 2 5 1 0 1 vs. Colifornia 13 0-4 0-4 4-4 0-3-3 1 4 0 1 0 1	0
ys. Saint Mary's 11 1-3 0-2 0-0 0-2-2 2 2 4 0 1 ys. Washington 9 2-3 1-2 0-1 1-1-2 2 5 1 0 1 ys. Colifornia 13 0-4 0-4 4-4 0-3-3 1 4 0 1 0	0
ys. Washington 9 2-3 1-2 0-1 1-1-2 2 5 1 0 1 ys. California 13 0-4 0-4 4-4 0-3-3 1 4 0 1 0	0
vs. California 13 0-4 0-4 4-4 0-3-3 1 4 0 1 0	0
	_0
POINT LOMA NAZARENE 7 1-3 1-3 0-0 0-1-1 1 3 0 0 0	
at UC San Diego INJ	
<u>at Grand Canyon</u> 9 1-4 0-2 0-0 1-2-3 2 2 0 1 2	0
<u>UC IRVINE</u> 9 0-1 0-1 2-2 0-0-0 2 2 0 1 2	0
<u>SAINT KATHERINE</u> 21 1-3 0-1 1-1 1-5-6 1 3 1 1 0	0
<u>STANFORD</u> 9 3-6 2-4 0-0 0-2-2 3 8 0 1 2	0
<u>at Gonzaga</u> 23 4-8 1-4 0-0 0-4-4 1 9 0 1 1	0
FRESNO STATE 8 1-1 1-1 0-0 0-2-2 0 3 2 1 0	_1
<u>UNLV 16 2-3 1-2 2-2 0-4-4 0 7 0 1 0</u>	1
<u>at San Jose State 13 0-1 0-0 0-0 0-3-3 2 0 0 0 0 0 </u>	0
at New Mexico 19 5-9 3-4 0-1 0-3-3 4 13 0 0 2	0
NEVADA 20 2-7 1-4 2-2 1-2-3 1 7 0 3 1	2
<u>at Boise State</u> 11 0-4 0-3 4-4 0-1-1 2 4 0 2 1	0
WYOMING 11 1-2 0-1 1-1 0-1-1 0 3 2 0 1	0
<u>at Colorado State</u> 23 4-6 1-2 0-0 0-2-2 2 9 2 0 1	_1
<u>UTAH STATE 14 0-1 0-0 0-0 1-3-4 1 0 0 1 0</u>	_1
at Air Force 14 1-5 1-5 0-0 1-0-1 1 3 0 0 1	0
<u>at Nevada 15 0-2 0-2 0-0 0-2-2 2 0 0 0 1</u>	0
COLORADO STATE 10 1-2 1-2 2-2 0-1-1 0 5 0 1 1	0
NEW MEXICO 17 1-2 1-1 0-0 0-2-2 1 3 6 3 1	4
<u>at Utah State</u> 20 4-7 1-3 1-2 1-2-3 2 10 2 1 2	0
<u>at Fresno State</u> 12 1-3 1-2 0-0 0-3-3 0 3 0 1 0	_1
SAN JOSE STATE 16 2-4 0-1 2-2 0-4-4 0 6 2 1 2	0
<u>at UNLV 17 1-3 1-2 0-0 1-1-2 1 3 1 0 0</u>	1
BOISE STATE 17 1-5 0-3 0-0 3-2-5 0 2 2 1 1	0
at UNLV 14 1-3 1-2 0-0 0-0-0 2 3 1 0 0	2
<u>vs. Utah State</u> 8 0-1 0-1 0-0 0-2-2 0 0 0 1 0	0
vs. New Mexico 13 0-2 0-1 0-0 1-5-6 2 0 1 1 0	
<u>vs. UAB 13 1-3 1-2 0-0 0-2-2 2 3 0 0 1</u>	3

MISCELLANEOUS STATS/SAN DIEGO STATE R	ECORD	

2023-	24 Season		Career	
Category	Games	SDSU W/L	Games	SDSU W/L
Double-Figure Scoring	2	0-2	2	0-2
15-Point Games	0	0-0	0	0-0
Led SDSU in Scoring	0	0-0	0	0-0
Led SDSU in Rebounding	0	0-0	0	0-0
Led SDSU in Assists	2	2-0	2	2-0
				_
Multiple Three-Pointers	2	1-1	3	2-1
One Turnover or Less	27	19-8	30	22-8

Consecutive Games	Current	Long
Consecutive Games Played	27	27*
Without Fouling Out	36	36*
Scoring A Point	1	12
At Least One Three-Pointer	1	4
One Turnover or Less	9	13

^{* -} Denotes an active streat

SEASON/CAREER HIGHS Season Rebounds 1 at Fresno State (2/24/24) 1 at Air Force (2/6/24) 1 vs. Saint Katherine (12/19/23)

<u>Assists</u> Season

Field Goals

Season

Field Goals Attempted
Season 2 vs. Saint Katherine (12/19/23)

Three-Point Field Goals

Three-Point FG Attempted

3 vs. Saint Katherine (12/19/23)

Free Throws

Season

Free Throws Attempted

Steals Season

Blocked Shots

Season

Minutes Played

8:59 vs. Saint Katherine (12/19/23)



24 • RYAN SCHWARZ

GUARD • 6-1 • 175 • JUNIOR - HS ORINDA, CALIF. (MIRAMONTE HIGH)

SDSU Record: 5-0 (1.000) MW Record: 3-0 (1.000)

Quick Hits

A non-scholarship player who has been a member of the program since the start of the 2021-22 season as a student manager.

As a Junior (2023-24 Season)

- Made his college debut in two minutes of action vs. Cal State Fullerton (11/6).
- Grabbed his first career rebound in nine minutes against Saint Katherine (12/19).
- Played for two minutes vs. Fresno State (1/3).
- Grabbed a rebound in a minute of action at Air Force (2/6).
- Recorded a rebound in two minutes at Fresno State (2/24)

High School

- A 2021 graduate of Miramonte High School in Orinda, Calif.
- A three-year letterwinner who, as a senior, earned first-team All-Diablo Athletic League (DAL) honors and was named the team's most inspirational player.
- In his junior season, he garnered the squads most improved player award and second-team All-DAL
- In each of his four years at Miramonte High, he participated in Boys Team Charity, a volunteer service organization dedicated to developing an altruistic spirit in young men through active participation in philanthropic projects in their communities.
- Chose San Diego State over UC Santa Cruz and Cal Lutheran among others.

	2023	-24 (AMI	F-RA-	GAN	VE 214	1151	ICS				
Opponent	GS	MP	FG	3FG	FT	O-D-R	PF	TP	Α	TO	s	В
CAL STATE FULLERTON		2	0-0	0-0	0-0	0-0-0	0	0	0	0	0	0
at Brigham Young		DNP										_
LONG BEACH STATE		INJ										
vs. Saint Mary's		INJ										
vs. Washington		INJ										
vs. California		INJ										
POINT LOMA NAZARENI	Ε	INJ										_
at UC San Diego		INJ										
at Grand Canyon		DNP										_
UC IRVINE		DNP										
SAINT KATHERINE		9	0-3	0-2	0-0	0-1-1	0	0	0	3	0	0
STANFORD		DNP										_
at Gonzaga		DNP										_
FRESNO STATE		2	0-0	0-0	0-0	0-0-0	0	0	0	0	0	0
UNLV		DNP										
at San Jose State		DNP										
at New Mexico		DNP										_
NEVADA		DNP										_
at Boise State		DNP										_
WYOMING		DNP										
at Colorado State		DNP										
UTAH STATE		DNP										_
at Air Force		1	0-1	0-1	0-0	0-1-1	0	0	0	0	0	0
at Nevada		DNT										_
COLORADO STATE		DNP										
NEW MEXICO		DNP										_
at Utah State		DNP										
at Fresno State		2	0-1	0-1	0-0	0-1-1	0	0	0	0	0	0
SAN JOSE STATE		DNP										_
at UNLV		DNP										
BOISE STATE		DNP										
at UNLV		DNP										_
vs. Utah State		DNP										_
vs. New Mexico		DNP										_
vs. UAB		DNP										_

DODO DA CAME DV CAME CTATICTICS

2023-	24 Season		Career	
Category	Games	SDSU W/L	Games	SDSU W/I
Double-Figure Scoring	0	0-0	0	0-0
15-Point Games	0	0-0	0	0-0
Led SDSU in Scoring	0	0-0	0	0-0
Led SDSU in Rebounding	0	0-0	0	0-0
Led SDSU in Assists	0	0-0	0	0-0
Multiple Three-Pointers	0	0-0	0	0-0
One Turnover or Less	4	4-0	4	4-0

Consecutive Games	Current	Lon
Consecutive Games Played	-	
Without Fouling Out	5	5
Scoring A Point	-	
At Least One Three-Pointer	-	
One Turnover or Less	3	3

^{* -} Denotes an active streak

CCHWADT CADEED STATISTICS

34114	VAIL	CANLLN J	<u>IAIIJIICJ</u>	,															
Year	G-GS	MinAvg.	FG-FGA	Pct.	3P-3PA	Pct.	FT-FTA	Pct.	OR	DR	Reb	Avg.	PF-D	AT	TO	BS	ST	Pts	Avg.
23-24	5-0	16-3.2	0-5	.000	0-4	.000	0-0	.000	0	3	3	0.6	0-0	0	3	0	0	0	0.0

SEASON HIGHS

Points

Season 16 vs. Washington (11/19/23) Career 16 vs. Washington (11/19/23)

Rebounds

Season 8 vs. Washington (11/19/23) Career 8 vs. Washington (11/9/23) 8 vs. Occidental (12/2/22)

<u>Assists</u>

Season 3 vs. Saint Katherine (12/19/23)
Career 3 vs. Saint Katherine (12/19/23)
3 vs. Kennesaw State (12/12/22)

3 vs. Occidental (12/2/22)

Field Goals

Season 5 at UNLV (3/5/24)
5 at UC San Diego (12/1/23)
Career 5 at UNLV (3/5/24)
5 at UC San Diego (12/1/23)

Field Goals Attempted

Season 10 at UNLV (3/5/24) Career 10 at UNLV (3/5/24)

Three-Point Field Goals

Season 4 at UNLV (3/5/24) Career 4 at UNLV (3/5/24)

Three-Point FG Attempted

Season 9 at UNLV (3/5/24) Career 9 at UNLV (3/5/24)

Free Throws

Season 6 vs. Long Beach State (11/14/23)
Career 6 vs. Long Beach State (11/14/23)

Free Throws Attempted

Season 6 vs. Washington (11/19/23)
6 vs. Long Beach State (11/14/23)
Career 6 vs. Washington (11/19/23)
6 vs. Long Beach State (11/14/23)

<u>Steals</u>

Season 4 at Brigham Young (11/10/23) Career 4 at Brigham Young (11/10/23)

Blocked Shots

Season 4 vs. Saint Mary's (11/17/23) Career 4 vs. Saint Mary's (11/17/23)

Minutes Played

Season 35:23 vs. Washington (11/19/23) Career 35:23 vs. Washington (11/19/23)



25 • ELIJAH SAUNDERS

FORWARD • 6-8 • 225 • SOPHOMORE - SQ PHOENIX, ARIZ. (SUNNYSLOPE HIGH)

SDSU Record: 38-13 (.745) MW Record: 17-8 (.680)

Quick Hits

 A four-star prospect by 247Sports.com who was ranked No. 115 at his position nationally and No. 23 at power forward and No. 8 in Arizona at the time of his signing.

As a Sophomore (2023-24 Season)

- First career start vs. Cal State Fullerton (11/6) & established a then career-high w/ 9 points.
- Played a CH 25 minutes at Brigham Young (11/10) while dishing out a season-best two dimes.
- Versus Long Beach State (11/14) reached double figures for the first time w/11 points while setting a career high going 6-of-6 from the line.
- Recorded a career high four blocks vs. Saint Mary's (11/17).
- Dropped a career high 16 points against Washington (11/19).
- Set career-highs in made baskets (5) and made 3-pointers (3) at UC San Diego (12/1).
- Matched a season-high with two assists vs. UC Irvine (12/9).
- Tied a career-high with three assists against Saint Katherine (12/19).
- Finished second on the team with five rebounds vs. Stanford (12/21).
- Grabbed five rebounds for the second straight game at Gonzaga (12/29).
- Scored seven points for the first time in his last four games against Fresno State (1/3).
- Led the team with two steals at San Jose State (1/9).
- Matched a career-high with three 3-pointers vs. Wyoming (1/23).
- Went on an individual 8-2 run to help pull away against New Mexico (2/16).
- Reached double figures with ten points vs. San Jose State (2/27).
- Led San Diego State with 14 points including a career-high four 3-pointers at UNLV (3/5).

As a Freshman (2022-23)

- Made his collegiate debut vs. Cal State Fullerton (11/7) playing nine minutes.
- Scored his first collegiate points vs. Occidental (12/2), also hauled in a game-best eight rebounds and recorded three assists.
- In hitting his first two 3-ptrs of the year, set a season-best w/ 6 points vs. Kennesaw State (12/12).

High School

- A 2022 graduate of Sunnyslope High School in Phoenix, Arizona.
- As a senior, averaged 22.3 points, 8.4 rebounds, and 2.4 assists per game according to MaxPreps and had 11 double doubles.
- Physically is ready to play immediately and can score from all three levels.
- In three seasons at Sunnyslope, according to MaxPreps, his teams went 69-10, including 23-3 in league play & never finished worse than second place and won the 2021 6A state championship and 2021-22 6A Southwest title finishing ranked No. 6 in the state.
- The Arizona Republic honored him with inclusion on its All-Arizona team following both his junior and senior campaigns.
- Chose San Diego State over the likes of Miami, Notre Dame, South Carolina, St. John's and Virginia, and multiple teams in the Mountain West.

Trending

- In career NCAA Tournament games, he is averaging 1.7 points and 1.0 rebound per game.
- In Mountain West games this season, he averaged 6.3 points, 3.2 rebounds and 0.7 assists per game
- Collected five of his 12 career blocks in two games (vs. Saint Mary's & Washington), including a career-high 4 vs. Saint Mary's (11/17).
- In 21 starts this season, is averaging 6.0 points, 4.3 rebounds while shooting 40.4 percent (46-of-114) vs. 0.9 points, 1.1 rebounds while shooting 27.8 percent (5-of-18) in 16 games last season.
- 36 consecutive appearances, from vs. Connecticut-to-vs. UAB, is the longest such streak of his career.
- In a small sample size, when he grabs at least four rebounds, the team is 14-5.

2023-24 GAME-BY-GAME STATISTICS												
Opponent	GS	MP	FG	3FG	FT	O-D-R	PF	TP	Α	TO	S	В
CAL STATE FULLERTON	*	18	4-8	1-4	0-0	1-4-5	3	9	1	2	2	0
at Brigham Young	*	25	3-7	0-2	0-0	1-3-4	4	6	2	- 1	4	0
LONG BEACH STATE	*	25	2-7	1-4	6-6	2-4-6	3	11	0	- 1	0	0
vs. Saint Mary's	*	24	2-3	0-1	0-0	2-3-5	3	4	0	2	0	4
vs. Washington	*	35	4-8	3-3	5-6	3-5-8	2	16	1	1	1	_1
vs. California	*	30	2-6	1-3	2-2	1-4-5	4	7	2	0	0	0
POINT LOMA NAZARENE	*	22	2-6	0-2	0-0	2-2-4	0	4	2	0	0	0
at UC San Diego	*	31	5-6	3-4	0-0	2-3-5	_1_	13	1	2	0	0
at Grand Canyon	*	23	2-7	1-3	0-0	1-1-2	3	5	0	0	0	0
UC IRVINE	*	20	3-6	1-3	0-0	1-3-4	3	7	2	2	0	0
SAINT KATHERINE	*	13	1-3	0-1	2-2	1-2-3	0	4	3	0	1	0
STANFORD	*	20	1-4	0-3	0-0	0-5-5	2	2	0	0	0	0
at Gonzaga	*	15	2-5	0-3	0-0	0-5-5	3	4	1	1	1	0
FRESNO STATE	*	21	3-7	1-4	0-0	1-3-4	2	7	1	_1_	1	0
UNLV	*	20	1-2	1-2	2-2	1-1-2	1	5	2	2	0	_1
at San Jose State	*	13	1-5	0-3	0-0	0-5-5	1	2	1	2	2	0
at New Mexico	*	23	2-4	1-2	0-0	1-3-4	1	5	2	0	0	0
NEVADA	*	22	1-5	0-2	0-0	2-0-2	2	2	0	0	0	_0
at Boise State	*	18	1-3	1-3	0-0	0-4-4	1	3	0	0	1	0
WYOMING	*	22	3-9	3-8	0-0	3-2-5	0	9	2	0	1	0
at Colorado State	*	18	1-3	0-2	0-0	3-0-3	2	2	1	4	1	0
UTAH STATE		14	3-5	2-4	0-0	0-1-1	1	8	0	0	0	0
at Air Force		12	1-2	1-2	4-4	2-0-2	3	7	1	1	0	_1
at Nevada		13	2-3	0-1	2-2	1-2-3	2	6	0	0	0	0
COLORADO STATE		12	2-5	1-3	0-0	1-1-2	3	5	1	0	0	0
NEW MEXICO		19	5-8	2-4	0-0	0-3-3	3	12	0	3	0	0
at Utah State		19	2-6	1-4	0-0	1-4-5	2	5	0	0	0	0
at Fresno State		13	1-5	1-4	0-0	0-3-3	2	3	1	0	0	0
SAN JOSE STATE		22	4-7	2-4	0-0	1-1-2	0	10	0	0	0	0
at UNLV		27	5-10	4-9	0-0	3-3-6	1	14	0	2	1	2
BOISE STATE		18	3-5	3-4	0-0	0-2-2	1	9	0	0	0	0
at UNLV		17	0-5	0-4	0-0	0-2-2	0	0	0	0	1	0
vs. Utah State		17	1-5	1-5	0-0	0-2-2	2	3	0	0	0	_1
vs. New Mexico		17	2-5	0-2	0-0	1-2-3	1	4	2	0	0	0
vs. UAB		23	2-4	1-3	0-0	1-2-3	3	5	0	0	0	_1

MISCELLANEOUS STATS/SAN DIEGO STATE RECORD

2023-	24 Season		Career	
Category	Games	SDSU W/L	Games	SDSU W/L
Double-Figure Scoring	6	5-1	6	5-1
15-Point Games	1	1-0	1	1-0
Led SDSU in Scoring	1	0-1	1	0-1
Led SDSU in Rebounding	0	0-0	1	1-0
Led SDSU in Assists	2	2-0	2	2-0
Multiple Three-Pointers	8	6-2	9	7-2
One Turnover or Less	26	18-8	41	30-11

Consecutive Games	Current	Lone
Consecutive Games Played	36	36
Without Fouling Out	52	52
Scoring A Point	3	3
At Least One Three-Pointer	1	7
One Turnover or Less	5	13

^{* -} Denotes an active stream

SAUNDERS CAREER STATISTICS

JAUI	IPEILS	CUITEII A	IVIIAIIA	_															
Year	G-GS	MinAvg.	FG-FGA	Pct.	3P-3PA	Pct.	FT-FTA	Pct.	OR	DR	Reb	Avg.	PF-D	AT	TO	BS	ST	Pts	Avg.
22-23	16-0	92-6.1	5-18	.278	2-11	.182	2-6	.333	5	12	17	1.1	3-0	8	8	1	1	14	0.9
23-24	35-21	703-20.1	79-189	.418	37-115	.322	23-24	.958	39	90	129	3.7	65-0	29	27	11	17	218	6.2
TOTAL	51-21	796-15.6	84-207	.406	39-126	.310	25-30	.833	44	102	146	2.9	68-0	37	35	12	18	232	4.5

Points

Season 6 at Air Force (2/6/24)

Rebounds

Season 9 vs. Saint Katherine (12/19/23)

Assists

Season 2 vs. Long Beach State (11/14/23)

Field Goals

Season 3 at Air Force (2/6/24)

Field Goals Attempted

on 4 vs. Saint Katherine (12/19/23)

4 vs. Long Beach State (11/14/23)

Three-Point Field Goals

Season

Three-Point FG Attempted

eason 1 vs. Fresno State (1/3/24) 1 at UC San Diego (12/1/23) 1 vs. Long Beach State (11/14/23)

Free Throws

Season 1 vs. Utah State (3/15/24)

1 vs. San Jose State (2/27/24)

1 at Nevada (2/9/24) 1 vs. Utah State (2/3/24)

1 at Boise State (1/20/24)

1 vs. Fresno State (1/3/24) 1 vs. Cal State Fullerton (11/6/23)

Free Throws Attempted

Season 4 vs. Utah State (2/3/24)

Steals Season

3 vs. Long Beach State (11/14/23)

Blocked Shots

Season 3 vs. UC Irvine (12/9/23)

Minutes Played

Season 16:44 vs. Colorado State (1/30/24)



40 • MILES HEIDE (HIGH-dee)

FORWARD • 6-10 • 224 • FRESHMAN - HS NORTH BEND, WASH. (MOUNT SI HIGH)

SDSU Record: 25-10 (.714) MW Record: 11-7 (.611)

Quick Hits

- Last name pronounced HIGH-dee
- A three-star prospect by 247Sports.com who was ranked No. 218 nationally and No. 32 at power forward and No. 3 in Washington.

As a Freshman (2023-24 Season)

- Made his college debut vs. Cal State Fullerton (11/6) w/ three points and five boards.
- Notched his first career assists (2) and set season-high with 3 steals vs. Long Beach State (11/14).
- Set a season-high four points while getting his first college block vs. Saint Mary's (11/17).
- Made his only attempt in a win over California (11/25).
- Put together his first career multi-block game against Point Loma Nazarene (11/27).
- Made multiple shots for the third time in his career at UC San Diego (12/1).
- Made his first career start and set a career-high with three blocks vs. UC Irvine (12/9).
- Grabbed a career-high nine rebounds against Saint Katherine (12/19).
- Led San Diego State with seven rebounds vs. Stanford (12/21).
- Set a career-high with five points against Fresno State (1/3).
- Matched a career-high with five points at Boise State (1/20).
- Blocked a shot in consecutive games for the first time in his career at Boise State (1/20), vs. Wyoming (1/23), and at Colorado State (1/30).
- Scored a career-high six points on 3-of-3 shooting at Air Force (2/6).
- Blocked two shots in consecutive games at Fresno State (2/24) and vs. San Jose State (2/27).

High School

- A 2023 graduate of Mount Si High School in Snoqualmie, Washington.
- As a senior, averaged 17.4 points (shooting 68.7 percent), 13.4 rebounds, 2.7 assists and 2.0 blocks per game according to MaxPreps and had 26 double doubles in 29 games.
- Named the 2022-23 4A KingCo Player of the Year.
- In three seasons at Mount Si (not including 2020-21 due to the COVID-19 pandemic), according
 to MaxPreps, his teams went 76-9, including 44-1 in league play & won three 4A KingCo
 championships and won the 2020 4A state championship and was the state runner-up in 2022
 and finished fourth in 2023.
- Chose San Diego State over offers from Brigham Young, Iowa, Washington State, and multiple teams in the Mountain West among others.

Trending

- In careeer NCAA Tournament games, he is averaging 1.0 rebound and 1.0 steal per game.
- In Mountain West games this season, he averaged 2.1 points on 76.2% shooting (16-of-21) and 1.8 rebounds per game.
- Has scored in 22 of his first 35 games as an Aztec.
- In his last 32 games is shooting 67.4 percent (29-of-43) from the field, scoring 2.0 points & grabbing 2.2 boards.
- Has shot 100% from the field in 13 of the 22 games that he has scored in.

2	023	-24 G	AM	E-BY-	GAN	NE STA	TIST	ICS				
Opponent	GS	MP	FG	3FG	FT	O-D-R	PF	TP	Α		S	В
CAL STATE FULLERTON		9	1-1	0-0	1-2	3-2-5	1	3	0	2	0	0
at Brigham Young		8	0-0	0-0	0-0	0-1-1	2	0	0	_1_	1	0
LONG BEACH STATE		- 11	1-4	0-1	0-1	2-0-2	1	2	2	1	3	0
vs. Saint Mary's		16	2-2	0-0	0-1	2-2-4	2	4	0	0	0	_1
vs. Washington		6	1-3	0-0	0-0	2-0-2	1	2	0	0	0	0
vs. California		6	1-1	0-0	0-0	0-0-0	0	2	0	0	0	0
POINT LOMA NAZARENE		9	2-2	0-0	0-0	0-1-1	2	4	0	_1_	0	2
at UC San Diego		13	2-3	0-1	0-0	0-1-1	0	4	1	0	0	0
at Grand Canyon		7	1-1	0-0	0-0	1-0-1	0	2	0	0	0	0
UC IRVINE	*	13	0-1	0-0	0-0	1-2-3	4	0	0	2	0	3
SAINT KATHERINE		12	2-4	0-0	0-0	5-4-9	0	4	0	0	0	0
STANFORD		17	0-2	0-0	0-0	4-3-7	_1_	0	0	0	0	_1
at Gonzaga		7	1-1	0-0	0-0	1-1-2	_1_	2	0	_1_	0	0
FRESNO STATE		13	2-3	0-1	1-1	2-2-4	2	5	0	0	0	0
UNLV		5	0-0	0-0	0-0	1-1-2	2	0	0	0	1	_1
at San Jose State		4	1-1	0-0	0-0	1-0-1	1	2	0	1	0	0
at New Mexico		4	1-1	0-0	0-2	1-1-2	1	2	0	0	0	0
NEVADA		6	0-0	0-0	0-0	0-0-0	1	0	0	0	0	0
at Boise State		7	2-3	0-0	1-2	0-0-0	1	5	0	0	0	_1
WYOMING		5	0-0	0-0	0-0	0-1-1	4	0	0	0	0	_1
at Colorado State		17	0-0	0-0	0-0	0-1-1	3	0	0	1	0	_1
UTAH STATE		5	0-0	0-0	1-4	2-2-4	0	- 1	0	0	0	0
at Air Force		12	3-3	0-0	0-0	0-0-0	1	6	0	0	0	0
at Nevada		12	2-2	0-0	1-2	2-0-2	3	5	0	2	0	0
COLORADO STATE		10	0-0	0-0	0-0	1-0-1	2	0	0	1	0	0
NEW MEXICO		5	1-1	0-0	0-0	1-2-3	0	2	0	0	1	2
at Utah State		11	1-2	0-0	0-0	1-2-3	1	2	0	1	0	0
at Fresno State		12	0-2	0-0	0-0	2-3-5	1	0	0	0	0	2
SAN JOSE STATE		6	2-2	0-0	1-2	0-1-1	1	5	0	- 1	0	2
at UNLV		5	0-0	0-0	0-0	0-0-0	0	0	0	0	0	0
BOISE STATE		5	1-1	0-0	0-0	2-1-3	1	2	0	0	0	0
at UNLV		6	0-0	0-0	0-0	0-3-3	3	0	0	0	0	0
vs. Utah State		12	1-2	0-0	1-2	3-0-3	2	3	0	0	1	1
vs. New Mexico		3	0-0	0-0	0-0	0-1-1	1	0	0	0	0	0
vs. UAB		5	0-0	0-0	0-0	1-0-1	3	0	0	0	1	0

OOOO OA CAME DV CAME CTATICTICS

	-			
2023-	24 Season		Career	
Category	Games	SDSU W/L	Games	SDSU W/L
Double-Figure Scoring	0	0-0	0	0-0
15-Point Games	0	0-0	0	0-0
Led SDSU in Scoring	0	0-0	0	0-0
Led SDSU in Rebounding	2	2-0	2	2-0
Jed SDSII in Assists	0	0-0	0	0-0

MISCELLANEOUS STATS/SAN DIEGO STATE RECORD

Consecutive Games	Current	Long
Consecutive Games Played	35	35*
Without Fouling Out	35	35*
Scoring A Point	-	7
At Least One Three-Pointer	-	
One Turnover or Less	10	12

⁻ Denotes an active streak

Multiple Three-Pointers One Turnover or Less

HEIDE CAREER STATISTICS

IILID	LCANL	<u>.LIN JIMIIJ</u>	<u> </u>																
Year	G-GS	MinAvg.	FG-FGA	Pct.	3P-3PA	Pct.	FT-FTA	Pct.	OR	DR	Reb	Avg.	PF-D	AT	TO	BS	ST	Pts	Avg.
23-24	35-1	305-8.7	31-48	.646	0-3	.000	7-19	.368	41	38	79	2.3	49-0	3	15	18	8	69	2.0



No. 17 San Diego State 83 Cal State Fullerton 57

Nov. 6, 2023 | San Diego, Calif. Viejas Arena | Att: 12,414

SAN DIEGO — Jaedon LeDee scored six of his career-high 27 points in the first three minutes of the second half and No. 17 San Diego State broke open a close game to beat Cal State Fullerton 83-57 in their season opener Monday night.

LeDee also pulled down 10 rebounds for SDSU, runner-up for last season's national title. Before the game, the school unveiled banners for being an NCAA finalist and for winning the Mountain West regular-season and tournament crowns. The Aztecs reached their first Final Four, beat Florida Atlantic 72-71 on Lamont Butler's buzzer-beater and then lost to UConn 76-59 in the championship game.

"It's great. I'm going to look at it every day and then go to work," coach Brian Dutcher said. "Step onto Steve Fisher Court and look at a Final Four banner. A lot of good stuff's happened here. And the crowd tonight, come on. The energy in the building was incredible. We feed off that. It's a fun place to play and a fun place to come watch a game. It was exciting."

Micah Parrish had five 3-pointers and scored 17 for SDSU, while newcomer Reese Waters added 15.

The Aztecs went on a 15-4 run after the Titans closed to 39-38 on Grayson Carper's 3 early in the second half. The spurt started when LeDee scored six straight points, including a coast-to-coast dunk and a 3-point play. Elijah Saunders had a steal and dunk, Parrish hit a 3 and Butler sank a jumper to make it 54-42.

The Aztecs say it's time to move on from last year's thrilling run through March Madness.

Dominic Brewton scored 13 for the Titans. Max Jones had 11 points and Donovan Oday added 10.

San Diego State lost five key players from last season's team, including leading scorer Matt Bradley and leading rebounder Nathan Mensah. Aztecs guard Darrion Trammell, the leading returning scorer, has been sidelined with a shoulder injury since early October.

SDSU is at former league rival BYU on Friday night, where the Aztecs are 4-30 overall but have split the last two games there.

Cal State F	<u>vlle</u>	rton FG 4-4	3FG 0-0	<u>FT</u> 1-1	R4	<u>F</u>	<u>TP</u>	A 0	TO 1	<u>S</u> 0	B 0	MP
Lee	*	0-0	0-0	2-2	3	4	2	0	0	0	0	<u>12</u> 11
<u>Square</u>	*		3-9		<u>3</u> 8	3	11	U		1		
Jones	*	4-18	1-5	0-0	8 2	<u>კ</u> 1	13	6	<u>6</u> 2	4	0	30
Brewton	*	4-15 2-5	1-3	4-6 0-0	9	2	<u> 13</u>	0	1	0	1	34
<u>Carper</u> Kabamba	_	1-3	0-0	1-3	4	3	3	1	2	0	0	23
<u>Kabamba</u> Oday		3-9	0-0	1-3 4-6	2	2	10	0	3	2	0	24 21
De Luna	_	1-1	0-2	0-0	2	<u>/_</u> 1			<u>3</u> 1	0		
		1-3				4	2	0				14
Cooper		0-3	0-1 0-3	0-0 0-0	<u>4</u> 0	0	0	<u>0</u> 1	1	0	0	15
Robinson	_	0-3		0-0	1	0	0	0	0	0	0	13
Shipp			0-0									2
Williams	_	0-0	0-0	0-0	0	0	0	0	0	0	0	2
TEAM					3				0		_	
Totals		20-61	5-24	12-18	42	22	57	9	18	7	2	200
								-		-	_	
San Dieno	Str	ıte FG	3FG	FT	R			Δ		,	R	
San Diego Parrish	Sto		3FG 5-6	FT 0-7	<u>R</u>		TP	A 3	то	<u>S</u>	B	MP
Parrish		6-8	5-6	0-2	6	4	TP	3	TO	S 4	B 0	MP 21
Parrish Le Dee	*	6-8 8-12	5-6 1-3	0-2 10-15	6 10	4	TP 17 27		10 1	4	0	MP 21 34
Parrish LeDee Saunders	*	6-8 8-12 4-8	5-6 1-3 1-4	0-2 10-15 0-0	6 10 5	1 3	TP 17 27 9	3 1 1	10 1 2 2	1 2	0	MP 21 34 18
Parrish LeDee Saunders Butler	*	6-8 8-12 4-8 3-9	5-6 1-3 1-4 0-3	0-2 10-15 0-0 2-2	6 10 5 4	4	TP 17 27 9 8	3 1 1 7	10 1	4	0 1 0 1	MP 21 34 18 28
Parrish LeDee Saunders Butler Waters	* * *	6-8 8-12 4-8 3-9 5-13	5-6 1-3 1-4 0-3 2-5	0-2 10-15 0-0 2-2 3-3	6 10 5	4 1 3 4	TP 17 27 9	3 1 1	1 2 2 2 1	4 1 2	0 1 0	MP 21 34 18 28 34
Parrish LeDee Saunders Butler Waters Byrd	* * *	6-8 8-12 4-8 3-9	5-6 1-3 1-4 0-3 2-5 0-3	0-2 10-15 0-0 2-2	6 10 5 4 3	4 1 3 4 0 2	TP 17 27 9 8	3 1 1 7 3 2	10 1 2 2 2	4 1 2 1 2	0 1 0 1 0	MP 21 34 18 28 34 19
Parrish LeDee Saunders Butler Waters Byrd Davis	* * *	6-8 8-12 4-8 3-9 5-13 0-3	5-6 1-3 1-4 0-3 2-5	0-2 10-15 0-0 2-2 3-3 1-2	6 10 5 4 3	4 1 3 4 0	TP 17 27 9 8 15 1 0	3 1 1 7 3	10 1 2 2 2 2 1 3	4 1 2 1 2 1	0 1 0 1	MP 21 34 18 28 34 19
Parrish LeDee Saunders Butler Waters Byrd	* * *	6-8 8-12 4-8 3-9 5-13 0-3 0-4	5-6 1-3 1-4 0-3 2-5 0-3 0-4 0-2	0-2 10-15 0-0 2-2 3-3 1-2 0-0	6 10 5 4 3 3	4 1 3 4 0 2 3	TP 17 27 9 8 15 1	3 1 1 7 3 2 0	10 2 2 2 2 1 3	4 1 2 1 2 1 0	0 1 0 1 0	MP 21 34 18 28 34 19 14
Parrish LeDee Saunders Butler Waters Byrd Davis Pal	* * *	6-8 8-12 4-8 3-9 5-13 0-3 0-4 1-3	5-6 1-3 1-4 0-3 2-5 0-3 0-4	0-2 10-15 0-0 2-2 3-3 1-2 0-0	6 10 5 4 3 3 0	4 1 3 4 0 2 3	TP 17 27 9 8 15 1 0 3	3 1 7 3 2 0	10 2 2 2 2 1 3 1	4 1 2 1 2 1 0	0 1 0 1 0 1 0 2	MP 21 34 18 28 34 19 14 12
Parrish LeDee Saunders Butler Waters Byrd Davis Pal Heide	* * *	6-8 8-12 4-8 3-9 5-13 0-3 0-4 1-3 1-1	5-6 1-3 1-4 0-3 2-5 0-3 0-4 0-2 0-0	0-2 10-15 0-0 2-2 3-3 1-2 0-0 1-1 1-2	6 10 5 4 3 3 0 1	4 1 3 4 0 2 3 1	TP 17 27 9 8 15 1 0 3 3	3 1 7 3 2 0 1	TO 1 2 2 2 1 3 3 1 0 2 2	4 1 2 1 2 1 0 0	0 1 0 1 0 1 0 2	MP 21 34 18 28 34 19 14 12 9
Parrish LeDee Saunders Butler Waters Byrd Davis Pal Heide Johnson Jr. Schwarz	* * *	6-8 8-12 4-8 3-9 5-13 0-3 0-4 1-3 1-1 0-0	5-6 1-3 1-4 0-3 2-5 0-3 0-4 0-2 0-0	0-2 10-15 0-0 2-2 3-3 1-2 0-0 1-1 1-2 0-1	6 10 5 4 3 3 0 1 5	4 1 3 4 0 2 3 1 1	TP 17 27 9 8 15 1 0 3 0	3 1 7 3 2 0 1	TO 1 2 2 2 1 3 3 1 0 2 2 0	4 1 2 1 2 1 0 0	0 1 0 1 0 1 0 2 0	MP 21 34 18 28 34 19 14 12 9 7
Parrish LeDee Saunders Butler Waters Byrd Davis Pal Heide Johnson Jr.	* * *	6-8 8-12 4-8 3-9 5-13 0-3 0-4 1-3 1-1 0-0	5-6 1-3 1-4 0-3 2-5 0-3 0-4 0-2 0-0 0-0	0-2 10-15 0-0 2-2 3-3 1-2 0-0 1-1 1-2 0-1	6 10 5 4 3 3 0 1 5 2	4 1 3 4 0 2 3 1 1 2	TP 17 27 9 8 15 1 0 3 3 0 0 0	3 1 7 3 2 0 1 0	TO 1 2 2 2 1 3 3 1 0 0 2 0 0 0	4 1 2 1 2 1 0 0 0	0 1 0 1 0 1 0 2 0 0	MP 21 34 18 28 34 19 14 12 9

Halftime: San Diego State 37, cal State Fullerton 35. FG%: San Diego State 45.1, cal State Fullerton 32.8. 3FG%: San Diego State 29.0, cal State Fullerton 20.8. FT%: Cal State Fullerton 66.7, San Diego State 64.2. Officials: Bill Vinovich, Frank Harvey III, Janetta Graham. Technicals: Cooper, Cal State Fullerton.



GAME 2

Brigham Young 74 No. 17 San Diego State 65

Nov. 10, 2023 | Provo, Utah Marriott Center | Att.: 15,689

PROVO, Utah — Dallin Hall scored 16 of his 18 points in the second half to lead BYU to a 74-65 victory over No. 17 San Diego State on Friday night.

Jaxson Robinson, Richie Saunders and Fousseyni Traore each finished with 12 points for the Cougars and Traore grabbed a teamhigh eight rebounds as BYU earned just its fifth victory over an AP Top 25 opponent in coach Mark Pope's tenure.

Hall and Trevin Knell combined for three 3-pointers to fuel a 9-0 run that gave BYU a 57-50 lead with 5:30 left.

Micah Parrish cut the deficit to two on back-to-back baskets, but the Aztecs were unable to draw closer. Hall made a pair of free throws and followed with a pair of baskets to help boost BYU's lead to 66-57 with 2:34 remaining.

Hall, who is working his way back from a knee injury, played for 25 minutes.

Jaedon LeDee led San Diego State with 21 points and seven rebounds and Reese Waters chipped in 15 points.

Keeping BYU off the glass proved to be a chore for the Aztecs. The Cougars outrebounded San Diego State 42-32.

The Cougars missed 13 of their first 17 shots as they struggled to create a consistent rhythm against a stifling Aztec defense.

Once Robinson got going, however, San Diego State struggled to cool off the Cougars.

BYU took its first lead midway through the half, going up 17-15 on Robinson's 3-pointer that capped a 7-0 run. Robinson then made back-to-back baskets to fuel a 10-0 run that put the Cougars up 29-20.

The Aztecs went 5 1/2 minutes without making a basket late in the first half. They missed seven straight shots and committed four turnovers in that stretch.

BYU outscored San Diego 42-9 in bench points. Hall, Robinson, and Saunders — three of the Cougars' top four scorers — did not start. Hall and Robinson combined for six of BYU's 10 3-pointers.

The Aztecs were thin on bench depth because of injuries to rotation players Miles Byrd and Demarshay Johnson, Jr.

San Diego State: Prolonged scoring droughts and a lack of depth put the Aztecs in a tough position. San Diego State has some work to do to reach a similar level it enjoyed a season ago when it reached the national championship game.

San Diego State: Hosts Long Beach State on Tuesday.

San Diego	State	FG	3FG	FT	R	F	TP	A	TO	S	В	MP
Parrish	*	2-4	1-3	0-1	6	5	5	1	4	1	0	27
LeDee	*	9-16	0-3	3-5	7	- 1	21	1	3	1	- 1	32
Saunders	*	3-7	0-2	0-0	4	4	6	2	- 1	4	0	25
Butler	*	3-11	2-4	1-2	0	- 1	9	3	- 1	0	0	32
Waters	*	5-11	1-3	4-4	4	3	15	2	2	2	2	36
Heide		0-0	0-0	0-0	1	2	0	0	1	1	0	8
Pal		1-3	0-1	0-1	2	2	2	1	0	1	0	15
Trammell		3-6	1-2	0-0	- 1	0	7	0	- 1	-1	0	22
Davis		0-0	0-0	0-0	0	0	0	0	0	0	0	4
TEAM					7				0			
Totals	2	6-58	5-18	8-13	32	18	65	10	13	11	3	200
D. J. L V			250		_	-						
Brigham Y	oung	FG	3FG	FT	R	_ F	TP	A	TO.	S	В	MP
Waterman	oung *	0-3	0-1	0-0	K 5	F 5	1 <u>P</u>	1	10	0	0 <u>R</u>	<u>MP</u> 18
						_						
Waterman	*	0-3	0-1	0-0	5	5	0	1	1	0	0	18
<u>Waterman</u> Traore	*	0-3 5-9	0-1 0-0	0-0 2-2	5 8	5	0 12	1	1 2	0	0	18 30
Waterman Traore Stewart	* *	0-3 5-9 1-4	0-1 0-0 1-3	0-0 2-2 0-0	5 8 2	5 1 2	0 12 3	1 4 0	1 2 3	0 0 0	0 1 0	18 30 15 33
Waterman Traore Stewart Johnson	* * * * *	0-3 5-9 1-4 4-11	0-1 0-0 1-3 2-5	0-0 2-2 0-0 0-2	5 8 2 7	5 1 2 2	0 12 3 10	1 4 0 2	1 2 3 2	0 0 0	0 1 0	18 30 15 33 30
Waterman Traore Stewart Johnson Knell	* * * * *	0-3 5-9 1-4 4-11 2-7	0-1 0-0 1-3 2-5 1-4	0-0 2-2 0-0 0-2 2-3	5 8 2 7 4	5 1 2 2 2	0 12 3 10 7	1 4 0 2	1 2 3 2 0	0 0 0 0	0 1 0 0	18 30 15 33
Waterman Traore Stewart Johnson Knell Hall	* * * * *	0-3 5-9 1-4 4-11 2-7 6-13	0-1 0-0 1-3 2-5 1-4 4-8	0-0 2-2 0-0 0-2 2-3 2-3	5 8 2 7 4 2	5 1 2 2 2 2	0 12 3 10 7 18	1 4 0 2 1 3	1 2 3 2 0 4	0 0 0 0 2	0 1 0 0 0	18 30 15 33 30 25
Waterman Traore Stewart Johnson Knell Hall Khalifa	* * * * *	0-3 5-9 1-4 4-11 2-7 6-13 0-0	0-1 0-0 1-3 2-5 1-4 4-8 0-0	0-0 2-2 0-0 0-2 2-3 2-3 0-0	5 8 2 7 4 2	5 1 2 2 2 2 2 2	0 12 3 10 7 18 0	1 4 0 2 1 3 0	1 2 3 2 0 4 0	0 0 0 0 2 1	0 1 0 0 0	18 30 15 33 30 25 5
Waterman Traore Stewart Johnson Knell Hall Khalifa Robinson	* * * * *	0-3 5-9 1-4 4-11 2-7 6-13 0-0 5-10	0-1 0-0 1-3 2-5 1-4 4-8 0-0 2-5	0-0 2-2 0-0 0-2 2-3 2-3 0-0	5 8 2 7 4 2 0 4	5 1 2 2 2 2 2 2	0 12 3 10 7 18 0	1 4 0 2 1 3 0	1 2 3 2 0 4 0	0 0 0 0 2 1 0	0 1 0 0 0 0 0	18 30 15 33 30 25 5
Waterman Traore Stewart Johnson Knell Hall Khalifa Robinson Saunders	* * * * *	0-3 5-9 1-4 4-11 2-7 6-13 0-0 5-10 3-4	0-1 0-0 1-3 2-5 1-4 4-8 0-0 2-5 0-1	0-0 2-2 0-0 0-2 2-3 2-3 0-0 0-0 6-6	5 8 2 7 4 2 0 4 3	5 1 2 2 2 2 2 2 2 1	0 12 3 10 7 18 0 12	1 4 0 2 1 3 0	1 2 3 2 0 4 0 1	0 0 0 0 2 1 0	0 1 0 0 0 0 0	18 30 15 33 30 25 5 21 22

Halftime: Brigham Young 33, San Diego State 28. FG%: San Diego State 44.8, Brigham Young 42.6. 3FG%: Brigham Young 37.0, San Diego State 27.8. FT%: Brigham Young 75.0, San Diego State 61.5. Officials: Kipp Kissinger, Keith Kimble, Brooks Wells. Technicals: None.



GAME 3 San Diego State 88 Long Beach State 76

Nov. 14, 2023 | San Diego, Calif. Vieigs Arena | Att.: 12.414

SAN DIEGO — Senior forward Jaedon LeDee matched his career-high with 27 points to lead the San Diego State Aztecs in an 88-76 win over Long Beach State on Tuesday evening at Steve Fisher Court at Viejas Arena.

LeDee also contributed 11 rebounds and three steals for the Aztecs who improve to 2-1 on the year. Reese Waters scored 15 points for the third time in as many games while shooting 5-of-10, including 3-of-6 from beyond the arc. Lamont Butler had 14 points and shot 5-for-10 (2-of- 6 from 3-point range) and 2-of 3-from the free throw line. Micah Parrish added 13 points also on 5-of-10 from the floor and Elijah Saunders set a career-best with 11 points and pulled down six rebounds. Each of the aforementioned five players started the game and the contest marked the first time all five SDSU starters reached double digits in the scoring column since Feb. 16, 2020, when the Aztecs won 72-55 at Boise State.

SDSU won its 36th straight game against a current Big West school. In addition, SDSU defeated Long Beach State for the 16th time in the last 17 meeting between these programs, regardless of location, and for the eighth straight time.

San Diego State got the first bucket of the contest, a LeDee layup just 16 second in, and never trailed in the game for the second time in three games this season. SDSU used a 10-0 run over 2:08 of the first half to turn a 15-12 lead into a 25-12 advantage with 10:36 to play before intermission and took a 47-39 lead into the break.

The Beach (1-2) which were led in scoring by Marcus Tsohonis, who finished with 17 points, cut the lead to three twice early in the second half. But the Aztecs put together a 12-2 run midway through the half to go up 78-63 and never looked back in the 12 point victory.

San Diego State returns to action on Friday, when it plays Saint Mary's College in it's opening game at the Continental Tire Main Event in Las Vegas.

L. Traore	*	3-6	0-0	0-0	4	5	6	0	_1_	0	0	21
A. Traore	*	4-4	0-0	6-9	6	4	14	8	3	1	2	30
Tsohonis	*	7-17	3-7	0-0	5	4	17	0	3	1	0	33
Silva	*	0-1	0-0	2-3	- 1	1	2	2	- 1	2	0	20
Jones	*	3-6	2-5	2-3	- 1	5	10	0	2	2	2	16
Stroud		1-1	1-1	0-0	2	3	2	0	3	_1_	0	21
Thompson		3-7	0-3	0-0	0	1	6	0	3	3	0	24
George		5-10	0-0	5-5	3	1	15	0	1	1	0	29
Lewis		1-1	1-1	0-0	0	1	3	0	- 1	- 1	0	7
TEAM					2				0			
Totals		27-54	7-17	15-20	24	25	76	10	18	12	4	200
San Diego	Sto	ite FG	3FG	FT	R	F	TP	Α	TO	S	В	MP
San Diego Parrish	Sto	1te FG 5-10	3FG	FT 2-4	R 5	F 1	TP 13	A 2	TO	S 2	B	MP 36
Parrish	*	5-10	1-4	2-4	5	i	13	2	0	2	2	36
Parrish LeDee	*	5-10 8-12	1-4 1-1	2-4 10-10	5	1	13 27	2	0	2	2	36 34
Parrish LeDee Saunders	*	5-10 8-12 2-7	1-4 1-1 1-4	2-4 10-10 6-6	5 11 6 2	1 3 3 2 4	13 27 11	2 2	0 4 1 3	2 3 0 1	2	36 34 25
Parrish LeDee Saunders Butler Waters Trammell	* * *	5-10 8-12 2-7 5-10	1-4 1-1 1-4 2-6	2-4 10-10 6-6 2-3	5 11 6 2 2	1 3 3 2 4 2	13 27 11 14 15 4	2 2 0 4 1 6	0 4 1	2 3 0	2 0 0	36 34 25 34
Parrish LeDee Saunders Butler Waters	* * *	5-10 8-12 2-7 5-10 5-10	1-4 1-1 1-4 2-6 3-6	2-4 10-10 6-6 2-3 2-2	5 11 6 2	1 3 3 2 4	13 27 11 14 15	2 2 0 4	0 4 1 3	2 3 0 1	2 0 0 1	36 34 25 34 22
Parrish LeDee Saunders Butler Waters Trammell	* * *	5-10 8-12 2-7 5-10 5-10	1-4 1-1 1-4 2-6 3-6 1-2	2-4 10-10 6-6 2-3 2-2 1-4	5 11 6 2 2	1 3 3 2 4 2	13 27 11 14 15 4	2 2 0 4 1 6	0 4 1 3 1 3	2 3 0 1 0 2	2 0 0 1 0	36 34 25 34 22 22 24
Parrish LeDee Saunders Butler Waters Trammell Pal	* * *	5-10 8-12 2-7 5-10 5-10 1-3	1-4 1-1 1-4 2-6 3-6 1-2 0-0	2-4 10-10 6-6 2-3 2-2 1-4 0-0	5 11 6 2 2 2 2 2 2 2	1 3 3 2 4 2	13 27 11 14 15 4	2 2 0 4 1 6 3	0 4 1 3 1 3 1 1	2 3 0 1 0 2	2 0 0 1 0 0	36 34 25 34 22 24 10
Parrish LeDee Saunders Butler Waters Trammell Pal Heide	* * *	5-10 8-12 2-7 5-10 5-10 1-3 1-1	1-4 1-1 1-4 2-6 3-6 1-2 0-0	2-4 10-10 6-6 2-3 2-2 1-4 0-0 0-1	5 11 6 2 2 2 2 2	1 3 3 2 4 2 3	13 27 11 14 15 4 2	2 2 0 4 1 6 3	0 4 1 3 1 3	2 3 0 1 0 2 0 3	2 0 0 1 0 0	36 34 25 34 22 24 10

FT R

F TP

A TO S

Long Beach State FG 3FG

Halftime: San Diego State 47, Long Beach State 35. FG%: Long Beach State 50.0, San Diego State 48.3. 3FG%: Long Beach State 41.2, San Diego State 37.5. FT%: San Diego State 76.7, Long Beach State 75.0. Officials: Eric Curry, Robert Lehigh, De Selle Dean. Technicals: None.



San Diego State 79 Saint Mary's 54

Nov. 17, 2023 | Las Vegas, Nev. T-Mobile Arena | Att.: 2,307

LAS VEGAS — Jaedon LeDee scored 25 points as San Diego State beat Saint Mary's 79-54 in the Main Event at T-Mobile Arena on Friday night.

LeDee added eight rebounds for the Aztecs (3-1). Reese Waters shot 7 for 9, including 3 for 4 from beyond the arc to add 19 points. Micah Parrish shot 2 for 7 (1 for 3 from 3-point range) and 6 of 7 from the free throw line to finish with 11 points.

Mitchell Saxen led the Gaels (2-2) in scoring, finishing with 16 points, eight rebounds and two blocks. Joshua Jefferson added 12 points and four assists. Aidan Mahaney also had eight points.



GAME 5

San Diego State 100 Washington 97 (OT)

Nov. 19, 2023 | Las Vegas, Nev. T-Mobile Arena | Att.: 2,064

LAS VEGAS — Jaedon LeDee scored a career-high 34 points - 10 after regulation - and grabbed 17 rebounds to help San Diego State beat Washington 100-97 in overtime Sunday night and win the Continental Tire Main Event championship.

Elijah Saunders made 3 of 3 from 3-point range and scored 16 points for San Diego State (4-1). Micah Parrish added 15 points and Reese Waters 13

Keion Brooks Jr. scored eight of his 22 points in overtime, Sahvir Wheeler finished with 19 points and six assists, and Moses Wood added 18 points for Washington (3-2). Paul Mulcahy had 11 points and tied his career-high with 13 of the Huskies' 27 assists - their most since recording 30 against California on February 10, 2011.

LeDee made two free throws with 1:17 to play and hit layup with 36 seconds left gave the Aztecs the lead for good at 98-97. Waters made two free throws to cap the scoring with 9 seconds left and Moses Wood missed a potential tying 3-point shot as time expired.

Wheeler made a layup with 50 seconds left in regulation, Mulcahy also made a layup and Wheeler followed with a third that trimmed Washington's deficit to 85-84 with 7 seconds left. After a tie-up on the inbounds, Washington gained possession, threw the ball in to Mulcahy, who drove into the lane and drew a foul on a fadeaway with 1.0 seconds left. The grad transfer from Rutgers missed the first of two free throws but made the second to force overtime.

San Diego State plays California at the SoCal Showcase on Saturday and Washington is off until the Huskies play host to UC San Diego on Nov. 28.



GAME 6 San Diego State 76 California 67 (OT)

Nov. 25, 2023 | San Juan Capistano, Calif. The Pavilion | Att.: 2.293

SAN JUAN CAPISTRANO, Calif. — Jaedon Ledee knocked down a pair of jumpers and Reese Waters was 4-for-4 from the line in overtime and San Diego State hit 9-of-10 free-throw attempts in overtime as the Aztecs beat California 76-67 in the SoCal Showcase Saturday in San Juan Capistrano.

San Diego State is now 8-6 all-time against the Golden Bears and 3-0 in games played on a neutral court this season. The Aztecs (5-1) entered the game after winning the 2023 Continental Main Event tournament while Cal (2-5) lost both of its games at the SoCal Classic tournament.

Ledee hit two free throws with 6:15 left to take a 63-54 lead but did not score again in regulation. Rodney Brown Jr. hit back-to-back 3-pointers and Fardaws Aimaq hit 3 of 4 from the line to tie the game with 1:42 left and force overtime.

Waters hit 6 of 11 from the field, including 2 of 3 from long range, and was 10-for-10 from the line to lead the Aztecs with 24 points. Ledee added 19 points, going 7 of 10 from the line. The Aztecs collectively were 31 of 37 from the line (83.8%).

Jaylon Tyson hit 9 of 21 from the field, including 2 of 10 from distance, to lead the Golden Bears with 23 points before fouling out of the game. Aimaq had a double-double, scoring 14 points and grabbing 18 rebounds.

San Diego State plays host to Point Loma Nazarene Monday. Cal will look to snap a four-game losing streak when it plays host to Santa Clara December 2.

Saint Mary	,/e	FG	3FG	FT	R	F	TP	Α	TO	s	В	MP
Jefferson	*	5-11	0-4	2-2	5	3	12	4	3	1	1	23
Saxen	*	7-13	0-0	2-5	8	3	16	Ö	0	i	2	30
Marciulionis	*	0-5	0-3	0-0	2	1	0	0	1	0	0	17
Mahanev	*	3-12	2-5	0-1	1	3	8	1	0	0	0	37
Ducas	*	2-7	2-5	1-2	4	2	7	1	0	0	0	26
Wessels		0-1	0-0	0-0	0	2	0	0	1	0	0	8
Forbes		0-1	0-0	0-2	3	1	0	0	1	0	0	10
Barrett		2-4	1-2	0-0	4	1	5	0	0	0	0	21
Howell		0-4	0-3	1-2	0	1	1	2	1	0	0	14
Ross		1-1	0-0	0-0	2	0	2	1	1	1	0	9
Bennett		0-1	0-1	0-0	0	0	0	1	0	0	0	3
Hawke		1-1	1-1	0-0	0	0	3	0	0	0	0	1
TEAM					4				2			
Totals		21-61	6-24	6-14	33	17	54	10	10	3	3	200
San Diego	Sto	ate FG	3FG	FT	R	F	TP	A	TO	s	В	MP
San Diego Parrish	Sto	ate FG 2-7	3FG	FT 6-7	R	F	TP	A	TO	S	B	MP 31
Parrish	*	2-7	1-3	6-7	5	1	11	4	1	1	1	31
Parrish LeDee	*	2-7 10-17	1-3 1-2	6-7 4-5	5 8	1 2	11 25	4 2	1	1 2	1	31 36
Parrish LeDee Saunders	*	2-7 10-17 2-3	1-3 1-2 0-1	6-7 4-5 0-0	5 8 5 3 4	2	11 25 4	4 2 0	1 2	2	0	31 36 24
Parrish LeDee Saunders Butler Waters Trammell	* * *	2-7 10-17 2-3 3-8 7-9 1-4	1-3 1-2 0-1 0-0	6-7 4-5 0-0 2-5	5 8 5 3 4 2	1 2 3 2 1	11 25 4 8 4 4	4 2 0 3	1 2 1 0 0	1 2 0 0 0	1 0 4 0	31 36 24 23 32 19
Parrish LeDee Saunders Butler Waters	* * *	2-7 10-17 2-3 3-8 7-9	1-3 1-2 0-1 0-0 3-4	6-7 4-5 0-0 2-5 2-2	5 8 5 3 4	1 2 3 2	11 25 4 8 4	4 2 0 3 4	1 1 2 1 0	1 2 0 0	1 0 4 0	31 36 24 23 32
Parrish LeDee Saunders Butler Waters Trammell	* * *	2-7 10-17 2-3 3-8 7-9 1-4 2-2 1-3	1-3 1-2 0-1 0-0 3-4 1-2 0-0	6-7 4-5 0-0 2-5 2-2 1-3 0-1 0-0	5 8 5 3 4 2 4 2	1 2 3 2 1 1 2 0	11 25 4 8 4 4 4 4	4 2 0 3 4 4 0	1 2 1 0 0 0	1 2 0 0 0 0 0	0 4 0 0 0	31 36 24 23 32 19 16 4
Parrish LeDee Saunders Butler Waters Trammell Heide	* * *	2-7 10-17 2-3 3-8 7-9 1-4 2-2 1-3 1-3	1-3 1-2 0-1 0-0 3-4 1-2 0-0	6-7 4-5 0-0 2-5 2-2 1-3 0-1	5 8 5 3 4 2 4 2 2	1 2 3 2 1 1 2 0 2	11 25 4 8 4 4 4 2	4 2 0 3 4 4 0 0	1 2 1 0 0 0	1 2 0 0 0 0 0 0	1 0 4 0 0 0 1	31 36 24 23 32 19 16 4
Parrish LeDee Saunders Butler Waters Trammell Heide Pal	* * *	2-7 10-17 2-3 3-8 7-9 1-4 2-2 1-3	1-3 1-2 0-1 0-0 3-4 1-2 0-0	6-7 4-5 0-0 2-5 2-2 1-3 0-1 0-0	5 8 5 3 4 2 4 2	1 2 3 2 1 1 2 0	11 25 4 8 4 4 4 4	4 2 0 3 4 4 0	1 2 1 0 0 0	1 2 0 0 0 0 0	0 4 0 0 0	31 36 24 23 32 19 16 4 11
Parrish LeDee Saunders Butler Waters Trammell Heide Pal Byrd	* * *	2-7 10-17 2-3 3-8 7-9 1-4 2-2 1-3 1-3 0-0	1-3 1-2 0-1 0-0 3-4 1-2 0-0 0-0	6-7 4-5 0-0 2-5 2-2 1-3 0-1 0-0 0-0	5 8 5 3 4 2 4 2 2 2 0	1 2 3 2 1 1 2 0 2 0	11 25 4 8 4 4 4 2 2 0	4 2 0 3 4 4 0 0 0 0	1 2 1 0 0 0 0 0	1 2 0 0 0 0 0 0 0	1 0 4 0 0 0 1 0	31 36 24 23 32 19 16 4 11
Parrish LeDee Saunders Butler Waters Trammell Heide Pal Byrd Alger	* * *	2-7 10-17 2-3 3-8 7-9 1-4 2-2 1-3 1-3 0-0	1-3 1-2 0-1 0-0 3-4 1-2 0-0 0-0 0-2	6-7 4-5 0-0 2-5 2-2 1-3 0-1 0-0 0-0	5 8 5 3 4 2 4 2 2 0 0	1 2 3 2 1 1 2 0 2	11 25 4 8 4 4 4 2 2	4 2 0 3 4 4 0 0 0	1 2 1 0 0 0 0 0	1 2 0 0 0 0 0 0	1 0 4 0 0 0 1 0	31 36 24 23 32 19 16 4 11
Parrish LeDee Saunders Butler Waters Trammell Heide Pal Byrd Alger Lawin	* * *	2-7 10-17 2-3 3-8 7-9 1-4 2-2 1-3 1-3 0-0	1-3 1-2 0-1 0-0 3-4 1-2 0-0 0-0 0-2 0-0	6-7 4-5 0-0 2-5 2-2 1-3 0-1 0-0 0-0	5 8 5 3 4 2 4 2 2 2 0	1 2 3 2 1 1 2 0 2 0	11 25 4 8 4 4 4 2 2 0	4 2 0 3 4 4 0 0 0 0	1 2 1 0 0 0 0 0	1 2 0 0 0 0 0 0 0	1 0 4 0 0 0 1 0	31 36 24 23 32 19 16 4 11

Halftime: San Diego State 34, Saint Mary's 33. FG%: San Diego State 51.8, Saint Mary's 34.4. 3FG%: San Diego State 42.9, Saint Mary's 25.0. FT%: San Diego State 65.2, Saint Mary's 42.9. Officials: Tony Padilla, Ray Natili, Michael Irving. Technicals: Heide, San Diego State; Waters, San Dieno State.

Washingto	n	FG	3FG	FT	R	F	TP	A	TO	S	В	MP
Brooks Jr.	*	9-15	1-4	3-3	6	2	22	3	4	0	0	41
Wood	*	7-15	4-11	0-0	4	4	18	- 1	2	0	0	36
Kepnana	*	4-6	0-0	2-2	8	5	10	0	- 1	0	0	23
Wheeler	*	8-13	2-5	1-1	2	3	19	6	4	4	0	42
Mulcahy	*	3-9	0-0	5-8	4	3	- 11	13	1	3	1	39
Johnson		3-8	0-3	3-3	1	2	9	4	0	0	1	19
Meah		2-2	0-0	4-4	4	5	8	0	1	0	0	14
Holland		0-0	0-0	0-0	0	1	0	0	0	0	0	4
Breidenbach	1	0-0	0-0	0-0	2	2	0	0	0	0	0	7
TEAM					4				0			
Totals		36-68	7-23	18-21	35	27	97	27	13	7	2	225
San Diego	Sto	ite FG	3FG	FT	R	F	TP	A	TO	S	В	MP
Parrish	*	4-7	2-4	5-5	1	3	15	3	2	2	0	37
<u>Le Dee</u>	*	10-20	0-1	14-18	17	3	34	3	2	_1_	_1_	41
Saunders	*	4-8	3-3	5-6	8	2	16	1	1_	_1_	_1_	35
Butler	*	3-7	1-3	0-3	3	3	7	4	1_	5	1	32
Waters	*	3-11	1-5	6-6	0	3	13	2	0	0	1	37
Pal		2-5	0-0	1-2	1	1	5	1	0	0	0	8
Trammell		1-5	1-4	0-0	3	1	3	4	1	0	0	20
Byrd		2-3	1-2	0-1	2	2	5	- 1	0	- 1	0	9
Heide		1-3	0-0	0-0	2	- 1	2	0	0	0	0	6
TEAM					5				1			_
ICAN					J							

Halftime: San Diego State 43, Washington 40. FG%: Washington 52.9, San Diego State 43.5.
3FG%: San Diego State 40.9, Washington 30.4. FT%: Washington 85.7, San Diego State 75.6.
Officials: Tony Padilla, Ray Natili, Michael Irving. Technicals: None.

California		FG	3FG	FT	R	F	TP	Α	TO	S	В	MP
Bowser	*	0-2	0-2	0-0	6	1	0	0	0	0	0	17
Newell	*	4-12	2-7	1-2	8	3	11	0	4	1	0	34
Aimag	*	4-11	1-1	5-9	18	3	14	1	1	0	1	39
Cone	*	2-14	1-9	3-3	6	2	8	5	2	1	0	42
Tyson	*	9-21	2-10	3-4	5	5	23	1	4	0	0	41
Brown Jr.		3-4	3-3	0-0	3	2	9	0	1	1	0	25
Larson		1-4	0-2	0-0	3	4	2	0	0	0	0	
Pavlovic		0-0	0-0	0-0	0	- 1	0	0	0	0	0	
Okafor		0-0	0-0	0-0	0	2	0	0	0	0	0	6
Robinson		0-4	0-4	0-0	2	2	0	0	0	0	0	9
TEAM					1				2			
Totals		23-72	9-38	12-18	52	26	67	7	14	3	1	225
San Diego	Sta	te FG	3FG	FT	R	F	TP	A	TO	s	В	MP
Parrish	*	3-9	1-1	1-3	3	3	8	1	0	2	0	34
LeDee	*	6-13	0-2	7-10	7	3	19	2	0	1	_1	42
Saunders	*	2-6	1-3	2-2	5	4	7	2	0	0	0	30
Rutlor	*	0.5	Λ1	1 2	- 1	2	1	1	0	1		10

 LeDee
 *
 6-13
 0-2
 7-10
 7
 3
 19
 2
 0
 1
 1
 4

 Sounders
 *
 2-6
 1-3
 2-2
 5
 4
 7
 2
 0
 0
 0
 3

 Bufler
 *
 0-5
 0-1
 1-2
 4
 3
 1
 1
 0
 1
 0
 1
 0
 1
 0
 1
 0
 0
 3

 Worders
 *
 6-11
 2-3
 10-10
 7
 0
 24
 0
 1
 2
 0
 4

 Frommell
 2-7
 1-5
 4-4
 3
 0
 9
 1
 1
 2
 0
 3

 Byrd
 0-4
 0-4
 4-4
 3
 1
 4
 0
 1
 0
 0
 1
 1
 0
 0
 1
 1
 0
 0
 1
 1
 0
 0
 0
 0
 0
 0

Halftime: San Diego State 39, California 34. FG%: San Diego State 35.1, California 31.9.
3FG%: San Diego State 26.3, California 23.7. FT%: San Diego State 83.8, California 66.7. Officials: Michael Littlewood, Deron White, Larry Spaulding. Technicals: California Coach 2nd 9:24.



San Diego State 71 Point Loma Nazarene 51

Nov. 27, 2023 | San Diego, Calif. Vieigs Arena | Att.: 12.240

SAN DIEGO — Three Aztecs scored in double figures led by senior forward Jaedon LeDee's 15 points, 13 rebound double double, his fourth in seven games this season, as San Diego State beat Point Loma Nazarene 71-51 on Monday evening at Steve Fisher Court at Viejas Arena.

"That was a good game for us" Aztec head men's basketball coach Brian Dutcher said. "Point Loma is a ranked Division II program. They played us without their best player tonight. They stretch the floor, they shoot threes, and they provide a whole different challenge than we have faced this year. We've played teams where we're not even guarding certain players because they can't shoot, and we're trying to over-help, and this is a game where you really can't help off anybody because they shoot the ball so well. They do a good job spreading the floor, they run a good offense, and they have a good team. We played a pretty good first half, even though we got down, we had 15 baskets, and 13 of them assisted. We shot 51% from the field, made a lot of threes, and we played good offensive basketball."

Junior wing Reese Waters shot 4-of-9 from the floor, including 3-of-6 from 3-point range, and was 3-of-3 from the free throw line for 14 points and added four rebounds, two assists and a steal. Lamont Butler, a senior guard, had 10 points shooting 4-of-9 from the field with three rebounds, three assists and a steal. Senior guard Darrion Trammell finished with game-highs of five assists and three steals while totaling eight points.

Point Loma Nazarene hit two early 3-pointers to forge a 6-2 lead, but the Aztecs (6-1) responded with a 14-0 run over the next 3:38 of game time to turn that four-point deficit into a 16-6 advantage and never looked back. SDSU led by 15 at the half on its way to a 20-point victory.

San Diego State shot 45.6 percent for the game (26-of-57) while limiting the Sea Lions (4-3) to just 29.3 percent (17-of-58). It is SDSU's 15th straight win when holding its opponent to under 35 percent and the team improved to 50-2 in Brian Dutcher era when holding its opponent to less than 35 percent.

Luke Smith led the way for the Sea Lions with 19 points. Zack Paulsen added 13 points, six rebounds and two steals.

Paulsen	ac	ided I	3 poir	its, six	rebo	ound	s and	two	steals	i.		
Pt Loma No	ıza	rene FG	3FG	FT	R	F	TP	Α	TO	S	В	MP
Smith	*	6-11	5-7	2-2	4	2	19	0	1	0	0	34
Brown	*	2-6	0-1	0-1	4	4	4	3	2	1	_1_	24
T. Paulsen	*	2-8	1-5	0-0	_1_	2	5	_1_	_1_	0	2	30
Barnes	*	0-12	0-8	2-2	1	_1_	2	4	3	0	0	29
Z. Paulsen	*	5-11	3-8	0-0	6	4	13	_1_	2	2	0	36
Davis		0-0	0-0	0-0	2	0	0	0	0	0	0	7
<u>Matingou</u>		0-7	0-3	2-2	2	3	2	2	3	_1_	0	19
<u>Dhal</u>		2-2	0-0	2-2	4	0	6	0	0	2	0	15
Carlson		0-1	0-1	0-0	0	0	0	0	0	0	0	3
<u>Watkins</u>		0-0	0-0	0-0	0	0	0	0	0	0	0	3
TEAM					7				0			
Totals		17-58	9-33	8-9	31	17	51	11	12	6	3	200
c 5:	٠.				_		TP				_	
San Diego	<u>>10</u>		3FG	FT_	R			A	TO	<u>s</u>	<u>B</u>	MP
<u>Parrish</u>	*	2-6	1-3	0-0	5	2	<u>5</u>	4 0	1	0	0	25
<u>LeDee</u> Saunders	*	5-8	1-2 0-2	4-5 0-0	13 4	0	4	2	<u>4</u> 0	0	10	29 22
	*	2-6 4-9	1-4	1-3		1			2	1		
<u>Butler</u>	*	4-9	3-6	3-3	<u>3</u> 4	2	10 14	<u>3</u>	3	+	0	28 23
<u>Waters</u> Pal	_	3-4	0-0	0-0	3	1	6	1		0	0	<u>23</u> 14
<u>Trammell</u>		3-4	1-3	1-1	3	0	8	5	<u> </u>	3	0	25
Byrd		1-3	1-3	0-0		1	3	0	<u>_</u>	0	0	<u></u>
Heide		2-2	0-0	0-0	i	<u>-</u>	4	0	1	0	2	9
Davis		0-2	0-0	2-2	0	2	2	0	i	2	0	
Johnson Jr.		0-0	0-0	0-2	1	0	0	0	0	0	0	5
Alger		0-0	0-0	0-0	Ö	0	0	0	0	0	0	<u></u>
Lawin		0-0	0-0	0-0	0	0	0	Ō	Ō	0	0	2
Lopez		0-0	0-0	0-0	0	0	0	0	0	0	0	2
TEAM		- 00	- 00	- 00	7				0			
Totals		26-57	8-25	11-16	45	15	71	17	14	8	3	200

Halftime: San Diego State 41, Point Loma Nazarene 26. FG%: San Diego State 45.6, Point Loma Nazarene 29.3. 3FG%: San Diego State 32.0, Point Loma Nazarene 27.3. FT%: Point Loma Nazarene 88.9, San Diego State 68.8. Officials: Bill Vinovich, Tommy Nunez, Frank Harvey III. Tachnicals: None



GAME 8

San Diego State 63 UC San Diego 62

Dec. 1, 2023 | La Jolla, Calif. LionTree Arena | Att.: 4.000

LA JOLLA, Calif. — Four Aztecs reached double figures highlighted by double-doubles from Micah Parrish and Jaedon LeDee as San Diego State beat UC San Diego at the buzzer 63-62 on Friday night in LionTree Arena in La Jolla, California.

LeDee had a layup with 38 seconds left to play to pull the Aztecs (7-1) within 62-61. Bryce Pope missed a 3-pointer with 10 seconds to go and LeDee grabbed the rebound. Lamont Butler misfired from beyond the arc at the other end with two seconds remaining, but LeDee was there to grab the miss and score the winning basket.

Parrish topped San Diego State with 15 points and 10 rebounds. LeDee and Elijah Saunders scored 13 apiece with LeDee adding 10 boards. Butler scored 10 with five assists.

Francis Nwaokorie, Hayden Gray and Pope all finished with 15 points for the Tritons (4-4). Gray added five assists.

Prior to LeDee's game winner, San Diego State only led for 28 seconds at the beginning of the second half. With 7:36 remaining in the game, the Aztecs trailed 57-43 following a 10-0 Triton run. The Aztecs did not lose faith, going on a 13-0 run to bring the score to 57-56 with just over two minutes to go.

"We've got to weather the storm." Parrish said on the team's attitude when they trailed by 14. "We knew they were going to come in here and play hard. They had a great environment tonight. They have a great team. We knew we had to come in and step it up. We knew that we had to get stops and rely on defense getting stops and getting stops. We got three stops in a row at the end of the game. We knew we were going to go down and score. We just needed to get stops."

The Scarlet and Black outshot UC San Diego 41.3 percent (26-of-63) to 39.7 percent (23-of-58) from the field and 38.1 percent (8-of-21) to 34.5 percent (10-of-29) from beyond the arc. The biggest Aztec advantage came in rebounds, where SDSU led by a 43-28 margin overall and 14-5 on the offensive glass.

San Diego State faces a tough road test in its next matchup, when it travels to Phoenix to face the Grand Canyon Antelopes at 7 p.m. MT on Tuesday night. The game will be broadcast by ESPNU on television and San Diego Sports 760 on radio.

San Diego S	State	FG	3FG	FT	R	F	TP	Α	TO	s	В	MP
Parrish	*	6-12	2-5	1-1	10	2	15	- 1	2	2	0	36
LeDee	*	6-12	1-1	0-0	10	2	13	2	1	0	2	30
Saunders	*	5-6	3-4	0-0	5	1	13	1	2	0	0	31
Butler	*	4-11	2-4	0-0	2	3	10	5	2	0	0	33
Trammell	*	1-11	0-4	2-3	3	1	4	5	0	0	0	33
Waters		2-7	0-2	0-0	4	1	4	0	1	0	1	17
Heide		2-3	0-1	0-0	1	0	4	1	0	0	0	13
<u>Pal</u>		0-1	0-0	0-0	2	1	0	0	1	0	1	8
TEAM					6				1_			
Totals		26-63	8-21	3-4	43	11	63	15	10	2	4	200
UC San Die	ope	FG	3FG	FT	R	F	TP	A	TO	S	В	MP
UC San Die Tait-Jones	ego *	FG 3-10	3FG 0-1	FT	R	F	TP 7	A	TO	S	B	MP 28
Tait-Jones	*	3-10	0-1	1-1	6	i	7	4	0	2	0	28
Tait-Jones Brooks	*	3-10 0-0	0-1 0-0	1-1 0-0	6 2	1 2	7 0	4 1	0	0	0	28 11
Tait-Jones Brooks Nwaokorie Pope Gray	* *	3-10 0-0 4-14	0-1 0-0 4-10	1-1 0-0 3-4	6 2 4	2 2	7 0 15	4 1 0	0 0 2	0	0	28 11 38
Tait-Jones Brooks Nwaokorie Pope	* * * *	3-10 0-0 4-14 7-15	0-1 0-0 4-10 1-6	1-1 0-0 3-4 0-0	6 2 4 3	1 2 2 2	7 0 15 15	4 1 0 0	0 0 2 0	2 0 0	0 0 0	28 11 38 40
Tait-Jones Brooks Nwaokorie Pope Gray	* * * *	3-10 0-0 4-14 7-15 6-11	0-1 0-0 4-10 1-6 3-6	1-1 0-0 3-4 0-0 0-0	6 2 4 3 5	1 2 2 2	7 0 15 15	4 1 0 0 5	0 0 2 0	2 0 0 1 2	0 0 0 0	28 11 38 40 38
Tait-Jones Brooks Nwaokorie Pope Gray DeGraaf	* * * *	3-10 0-0 4-14 7-15 6-11 1-3	0-1 0-0 4-10 1-6 3-6 1-3	1-1 0-0 3-4 0-0 0-0 0-0	6 2 4 3 5	1 2 2 2 1	7 0 15 15 15 3	4 1 0 0 5 2	0 0 2 0 0	2 0 0 1 2	0 0 0 0 0	28 11 38 40 38 20
Tait-Jones Brooks Nwaokorie Pope Gray DeGraaf McCormick	* * * *	3-10 0-0 4-14 7-15 6-11 1-3 1-3	0-1 0-0 4-10 1-6 3-6 1-3 1-2	1-1 0-0 3-4 0-0 0-0 0-0 0-0	6 2 4 3 5 0	1 2 2 2 1 1	7 0 15 15 15 3 3	4 1 0 0 5 2 0	0 0 2 0 0 2 2	2 0 0 1 2 0	0 0 0 0 1 1	28 11 38 40 38 20 9
Tait-Jones Brooks Nwaokorie Pope Gray DeGraaf McCormick Tshimanga	* * * *	3-10 0-0 4-14 7-15 6-11 1-3 1-3	0-1 0-0 4-10 1-6 3-6 1-3 1-2 0-0	1-1 0-0 3-4 0-0 0-0 0-0 0-0 2-2	6 2 4 3 5 0 0	1 2 2 2 1 1 1	7 0 15 15 15 3 3	4 1 0 0 5 2 0	0 0 2 0 0 2 0	2 0 0 1 2 0 0	0 0 0 0 1 1 0 2	28 11 38 40 38 20 9

Halftime: UC San Diego 31, San Diego State 30. FG%: San Diego State 41.3, UC San Diego 39.7.
3FG%: San Diego State 38.1, UC San Diego 34.5. FT%: UC San Diego 85.7, San Diego State
75.0. Officials: Randy McCall, Mike Reed. Michael Kashirsky. Technicals: None.



GAME 9

Grand Canyon 79 No. 25 San Diego State 73

Dec. 5, 2023 | Phoenix, Ariz. GCU Arena | Att.: 7,282

PHOENIX — Jadeon LeDee recorded his sixth double double in nine games, 24 points and 10 rebounds and Micah Parrish passed the 1,000-point milestone for his career, but No. 25 San Diego State fell to Grand Canyon at GCU Arena 79-73 on Tuesday night.

"We didn't make enough plays to win a game like this," Aztecs coach Brian Dutcher said. "We played well in the second half. We shot 48% and scored one more basket than them. They beat us at the foul line. We both made eight threes. Rebounding was a little difference, but we had 13 offensive and they had 10. The difference was that they scored on theirs and we didn't score on

Joining LeDee in double figure scoring were Reese Waters and Darrion Trammell, each with 11 points, and the aforementioned Parrish who finished the game the 10 points.

The game started as a defensive struggle and turned into an offensive outburst to start the second half.

The Antelopes (7-1) got hot and didn't stop until late, using a 17-4 run to take a 13-point lead with 4 1/2 minutes left. Grand Canyon kept the Aztecs at bay from there despite not hitting a field goal over the final 4:27 to win its first game in 10 tries against ranked opponents.

Tyon Grant-Foster added 18 points for the Antelopes, off to their best start since joining Division I in 2013-14.

The Aztecs made shots early in the second half but faded during a key stretch, going more than four minutes without a field goal while the Antelopes revved up the crowd even more.

San Diego State has been one of the nation's best defensive teams, a hard-nosed identity that took the Aztecs to last season's national championship.

Grand Canyon collapsed in the lane to force difficult shots and the Aztecs missed several open 3s. San Diego State missed 13 of its first 16 shots and went scoreless over the final 2:54 of the first half.

McGlothian scored the final four points of a closing 9-0 run that put Grand Canyon up 35-28.

The teams switched gears to start the second half, trading baskets and leads until GCU went on an 17-4 run to go up 69-56.

Parrish	*	3-10	3-7	1-4	3	4	10	1	0	4	0	31
LeDee	*	9-16	2-3	4-6	10	2	24	0	2	- 1	0	35
Saunders	*	2-7	1-3	0-0	2	3	5	0	0	0	0	23
Butler	*	3-6	0-2	0-4	1	5	6	6	1	1	0	27
Waters	*	2-9	1-4	6-6	4	2	11	1	0	1	0	34
Johnson Jr.		0-1	0-0	0-0	2	0	0	0	0	0	0	3
Trammell		3-7	1-4	4-4	-1	- 1	-11	- 1	2	- 1	0	20
Pal		1-1	0-0	0-0	2	3	2	- 1	0	0	1	- 11
Byrd		1-4	0-2	0-0	3	2	2	0	1	2	0	9
Heide		1-1	0-0	0-0	1	0	2	0	0	0	0	7
TEAM					3				0			
Totals	:	25-62	8-25	15-24	32	22	73	10	6	10	1	200
Grand Can	yon	FG	3FG	FT	R	F	TP	A	TO	s	В	MP
Brennan	*	2-2	0-0	1-2	3	3	5	2	0	0	1	27
									U			
McGlothan	*	4-7	1-3	6-6	13	3	15	2	3	1	i	37
McGlothan Harrison	*										1 0	
	*	4-7	1-3	6-6	13	3	15	2	3	1	0 2	37
Harrison	*	4-7 6-11	1-3 2-6	6-6 9-10	13	3	15 23	2 1	3	1		37 34
Harrison Grant-Foster	*	4-7 6-11 5-15	1-3 2-6 2-8	6-6 9-10 6-9	13 8 5	3 3 1	15 23 18	2 1 5	3	1 2		37 34 36
Harrison Grant-Foster Moore	*	4-7 6-11 5-15 6-12	1-3 2-6 2-8 3-7	6-6 9-10 6-9 0-0	13 8 5 5	3 3 1 4	15 23 18 15	2 1 5 3	3	1 2 1	2 1	37 34 36 30
Harrison Grant-Foster Moore Curry	*	4-7 6-11 5-15 6-12 1-2	1-3 2-6 2-8 3-7 0-0	6-6 9-10 6-9 0-0 0-2	13 8 5 5	3 3 1 4 2	15 23 18 15 2	2 1 5 3 0	3 3 3 1	1 2 1	2 1 0	37 34 36 30 13
Harrison Grant-Foster Moore Curry Baker	*	4-7 6-11 5-15 6-12 1-2 0-0	1-3 2-6 2-8 3-7 0-0 0-0	6-6 9-10 6-9 0-0 0-2 0-0	13 8 5 5	3 3 1 4 2	15 23 18 15 2 0	2 1 5 3 0	3 3 3 1 1	1 2 1 1 0	2 1 0	37 34 36 30 13 9
Harrison Grant-Foster Moore Curry Baker Shaw	*	4-7 6-11 5-15 6-12 1-2 0-0 0-1	1-3 2-6 2-8 3-7 0-0 0-0 0-1	6-6 9-10 6-9 0-0 0-2 0-0 1-2	13 8 5 5 3 1	3 3 1 4 2 1 3	15 23 18 15 2 0	2 1 5 3 0 0	3 3 3 1 1 1 0	1 1 2 1 1 0	2 1 0 0	37 34 36 30 13 9
Harrison Grant-Foster Moore Curry Baker Shaw Wur	*	4-7 6-11 5-15 6-12 1-2 0-0 0-1	1-3 2-6 2-8 3-7 0-0 0-0 0-1 0-0	6-6 9-10 6-9 0-0 0-2 0-0 1-2	13 8 5 5 3 1	3 3 1 4 2 1 3	15 23 18 15 2 0	2 1 5 3 0 0	3 3 3 1 1 1 0	1 1 2 1 1 0	2 1 0 0	37 34 36 30 13 9

Halftime: Grand Canyon 35, San Diego State 28. FG%: Grand Canyon 48.0, San Diego State 40.3. 3FG%: San Diego State 32.0, Grand Canyon 32.0. FT%: Grand Canyon 74.2, San Diego State 62.5. Officials: Michael Irving, Brooks Wells, Mike Littlewood. Technicals: None.



GAME 10 San Diego State 63 UC Irvine 62

Dec. 9, 2023 | San Diego, Calif. Viejas Arena | Att.: 12,414



Darrion Trammell missed a 3-pointer, Jay Pal rebounded and fed Parrish, who made the bucket and drew a foul. He missed the free throw, UC Irvine rebounded and Justin Hohn missed a 3-pointer with about four seconds left.

The Aztecs (8-2) were playing without leading scorer Jaedon LeDee. Reese Waters recorded his first career double-double with 11 points and 12 rebounds. Pal scored 15 points, his most while playing with San Diego State. Trammell chipped in 10 points of his own.

Hohn banked in a 3-pointer with 58.4 seconds left for a 62-57 lead but missed two free throws with 41.5 seconds to go. Pal made a free throw and Trammell hit a 3-pointer with 30.5 seconds to pull the Aztecs within one before Parrish's winning shot.

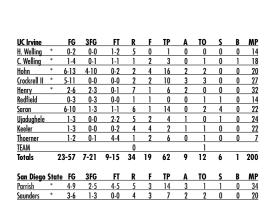
Hohn had 16 and Derin Saran 14 for UC Irvine (6-4), which lost its third straight game. Prior to that, the Anteaters had won six straight, including a 10-point upset win at then-No. 16 Southern California on Nov. 14.

SDSU beat the Anteaters on a Parrish shot for the second straight season.

The Aztecs led 42-26 with 16:40 left before the Anteaters came racing back behind Saran to tie it at 50-50. The Anteaters then took the lead on a 3-pointer by Hohn.

LeDee, the nation's sixth-leading scorer with an average of 22.8 points, sprained his right elbow in a 79-73 loss at Grand Canyon on Tuesday night.

SDSU hosts Saint Katherine on Dec. 19.



Heide

Butler

Waters

<u>Trammell</u>

Johnson J

Rvrd

TÉAM

1-1 4-4

0-0

0-1 2-2

2-3 5-7

0-0

18-47 8-20 19-22 31 20

Halftime: Son Diego State 33, UC Irvine 24. FG%: UC Irvine 40.4, Son Diego State 38.3. 3FG%: Son Diego State 40.0, UC Irvine 33.3. FF%: Son Diego State 86.4, UC Irvine 60.0. Officials: Bill Vinovich, Justin Shamion, Mike O'Neill. Technicals: Hohn, UC Irvine (2nd, 17:09); Parrish, Son Diego State (2nd, 17:09): Johnson Jr. Son Diego State (2nd, 13:40).

63 11 13



GAME 11

San Diego State 91 Saint Katherine 57

Dec. 19, 2023 | San Diego, Calif. Viejas Arena | Att.: 11,932

SAN DIEGO — Four Aztecs scored in double figures highlighted by Jaedon LeDee's 17 points as San Diego State cruised by Saint Katherine 91-57 on Tuesday evening at Viejas Arena.

Reese Waters dropped 15 points and Jay Pal and Darrion Trammell each scored 10 to join him in double figures.

Saint Katherine was led by Maur Tablada's 23 points and Xavier Cooper's 13 points.

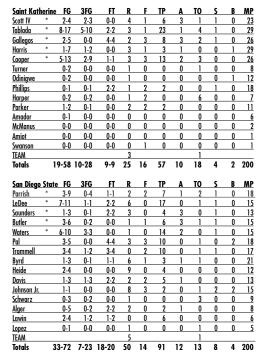
True to their name, the Firebirds (9-3) started out hot, making their first four attempts, including a trio of 3-pointers, to take an 11-7 lead. Their shots went cold as they finished the first half 4-of-21. The Aztecs (9-2) led by 30 at halftime, the 13th time that they have accomplished the feat since 1996-97, and coasted the rest of the way.

Miles Heide and Demarshay Johnson Jr. each set a career-high with nine and eight rebounds, respectively.

San Diego State's younger players earned more experience with Cade Alger scoring his first points of the season and BJ Davis and Cam Lawin both making their first collegiate baskets.

The Aztecs outshot Saint Katherine from the field: 45.8 percent (33-72) to 32.8 percent (19-58). The Firebirds shot better from deep: 35.7 percent (10-28) to 30.4 percent (7-23) and from the line: 100 percent (9-9) to 90 percent (18-20). SDSU led in most other fascets of the game: 42-4 in bench points, 46-12 in the paint, 33-2 off turnovers and 19-2 on second chance points. San Diego State had twice as many rebounds as Saint Katherine 50 (19 offensive. 31 defensive) to 25 (five offensive. 20 defensive).

San Diego State does not have a lot of time to prepare for its next game with a home matchup against the Stanford Cardinal set for 6 p.m. on Thursday night at Viejas Arena. The game will be broadcast on CBS Sports Network and San Diego Sports 760.



Halftimer: San Diego State 52, Saint Katherine 22. FG%: San Diego State 45.8, Saint Katherine 32.8. 3FG%: Saint Katherine 35.7, San Diego State 30.4. FT%: Saint Katherine 100.0, San Diego State 90.0. Officials: Verne Harris, Michaael Mojica, Randy Richardson. Technicals: Saint Katherine 100.0, 1.291.



GAME 12 San Diego State 74

Dec. 21, 2023 | San Diego, Calif. Viejas Arena | Att.: 12,414

Stanford 60

SAN DIEGO — San Diego State opened the second half on a 15-3 scoring run to pull away from Stanford, defeating the Cardinal 74-60 on Thursday night.

The Aztecs (10-2) started the game on just 2-of-9 shooting but rallied to end the half with four makes on their final five attempts. Darrion Trammell sent SDSU into the break with a two-point lead, hitting a floater at the buzzer to make it 34-32 at half.

SDSU carried that momentum into the second half, increasing their lead to double digits within the first three and a half minutes. From that point on, Stanford (5-5) never brought it back to a single-digit game the rest of the night.

Lamont Butler led all scorers with 18 points on 7-of-13 shooting. He also led the game with four assists on the night. Jaedon LeDee put up 16 points despite playing just 1:34 in the first half after being called for two quick fouls out of the gate. Micah Parrish also finished in double-figures with 10 points to go along with five rebounds and three assists.

The Aztecs outshot Stanford 45% to 41% on the back of a 53.8% shooting effort in the second half. They were 8-of-27 (30%) from beyond the arc compared to the Cardinal's 3-of-20 (15%). The Scarlet and Black also held the advantage in bench points (20-10), points off forced turnovers (15-6), and second chance points (10-4).

San Diego State will end the calendar year and their non-conference slate on the road at No. 15 Gonzaga on Friday, December 29.

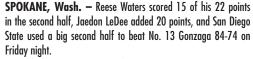
Angel	*	3-5	1-2	3-3	6	3	10	2	_1_	0	0	33
Raynaud	*	6-9	0-1	3-3	7	3	15	_1_	2	1	0	32
Bynum	*	1-6	1-3	2-2	2	3	5	3	3	0	0	26
Stojakovic	*	2-9	0-3	2-2	3	0	6	1	3	0	0	21
M. Jones	*	4-6	0-2	6-7	2	0	14	3	1	1	0	34
Carlyle		1-7	0-5	0-0	3	_1_	2	0	2	0	_1_	17
Gealer		3-7	1-4	0-0	4	4	7	_1_	_1_	1	0	22
Murrell		0-0	0-0	0-0	2	2	0	0	0	0	1	11
Keefe		0-0	0-0	1-2	1	0	1	0	0	0	0	4
Thompson		0-0	0-0	0-0	0	1	0	0	0	0	0	1
TEAM					2				3			
Totals		20-49	3-20	17-19	32	17	60	11	16	3	2	200
San Diego	Sto	ite FG	3FG	FT	R	F	TP	A	TO	s	В	MP
<u>San Diego</u> Parrish	Sto	te FG 4-9	3FG	FT 1-3	R	F	TP	A	TO	S	B	MP 30
Parrish	*	4-9	1-4	1-3	5	4	10	3	0	2	0	30
Parrish LeDee	*	4-9 5-8	1-4 0-1	1-3 6-8	5 4	4	10 16	3	0	2	0	30 22
Parrish LeDee Saunders	*	4-9 5-8 1-4	1-4 0-1 0-3	1-3 6-8 0-0	5 4 5	3 2	10 16 2	3 2 0	0 0	2 1 0	0	30 22 20
Parrish LeDee Saunders Butler	* * *	4-9 5-8 1-4 7-13	1-4 0-1 0-3 3-6	1-3 6-8 0-0 1-4	5 4 5 0	4 3 2	10 16 2 18	3 2 0 4	0 0	2 1 0 4	0 1 0	30 22 20 32
Parrish LeDee Saunders Butler Waters	* * *	4-9 5-8 1-4 7-13 4-12	1-4 0-1 0-3 3-6 0-4	1-3 6-8 0-0 1-4 0-0	5 4 5 0	4 3 2 1	10 16 2 18 8	3 2 0 4 3	0 0 0 1	2 1 0 4 0	0 1 0 1	30 22 20 32 33
Parrish LeDee Saunders Butler Waters Heide	* * *	4-9 5-8 1-4 7-13 4-12 0-2	1-4 0-1 0-3 3-6 0-4 0-0	1-3 6-8 0-0 1-4 0-0 0-0	5 4 5 0 3 7	4 3 2 1 1	10 16 2 18 8 0	3 2 0 4 3	0 0 0 1 1	2 1 0 4 0	0 1 0 1 0	30 22 20 32 33 17
Parrish LeDee Saunders Butler Waters Heide Pal	* * *	4-9 5-8 1-4 7-13 4-12 0-2 2-2	1-4 0-1 0-3 3-6 0-4 0-0 2-2	1-3 6-8 0-0 1-4 0-0 0-0	5 4 5 0 3 7 2	4 3 2 1 1 1 3	10 16 2 18 8 0 6	3 2 0 4 3 0	0 0 0 1 1 0 3	2 1 0 4 0 0	0 1 0 1 0	30 22 20 32 33 17 12 25
Parrish LeDee Saunders Butler Waters Heide Pal Trammell	* * *	4-9 5-8 1-4 7-13 4-12 0-2 2-2 1-4	1-4 0-1 0-3 3-6 0-4 0-0 2-2 0-3	1-3 6-8 0-0 1-4 0-0 0-0 0-0 4-4	5 4 5 0 3 7 2	4 3 2 1 1 1 3 2	10 16 2 18 8 0 6	3 2 0 4 3 0	0 0 0 1 1 0 3	2 1 0 4 0 0 0	0 1 0 1 0 1 0	30 22 20 32 33 17 12 25
Parrish LeDee Saunders Butler Waters Heide Pal Trammell Byrd	* * *	4-9 5-8 1-4 7-13 4-12 0-2 2-2 1-4 3-6	1-4 0-1 0-3 3-6 0-4 0-0 2-2 0-3 2-4	1-3 6-8 0-0 1-4 0-0 0-0 0-0 4-4 0-0	5 4 5 0 3 7 2	4 3 2 1 1 1 3 2	10 16 2 18 8 0 6 6	3 2 0 4 3 0 0	0 0 0 1 1 0 3 0	2 1 0 4 0 0 0	0 1 0 1 0 1 0 0	30 22 20 32 33 17 12 25

Halftime: San Diego State 34, Stanford 32. FG%: San Diego State 45.0, Stanford 40.8. 3FG%: San Diego State 29.6, Stanford 15.0. FT%: Stanford 89.5, San Diego State 63.2. Officials: Paul Szelc. Deron White. Glen Mayberry. Technicals: None.



San Diego State 84 No. 13 Gonzaga 74

Dec. 29, 2023 | Spokane, Wash. McCarthey Athletic Center | Att.: 6,000



The Aztecs (11-2) won their fourth straight and dominated long stretches late in the first half and early in the second half to take the nonconference matchup between two of the better programs on the West Coast.

"We're definitely happy. We came into a hostile environment, a team that's really good, ranked high and we came out and did what we were supposed to do," Waters said. "I think we're a really good team. We had two losses unfortunately but I don't think that defines who we are as a team."

San Diego State handed Gonzaga (9-4) its first nonconference loss on its home floor since falling to UCLA on Dec. 12, 2015. It was just the third home loss overall for the Zags since the start of the 2017 season and their first double-digit home loss since falling to Illinois 85-74 in December 2012.

"I thought we fought and hung in there and battled and played with great spirit, but we didn't play smart enough during this whole game," Gonzaga coach Mark Few said. "They deserve a lot of credit to come on the road and they played great."

After reaching the national title game last season, the Aztecs played a difficult nonconference schedule and lost road games at No. 14 BYU and at Grand Canyon. Winning at Gonzaga will likely be significant for San Diego State's NCAA tournament resume come March.

"We challenged ourselves. Most teams play a lot of these games at neutral sites and we decided we were going to go to Grand Canyon, we were going to go to BYU, we were going to go to Gonzaga and challenge ourselves," San Diego State head coach Brian Dutcher said.

Darrion Trammell added a season-high 17 points, including 15 in the first half and kept the Aztecs hanging around through some early struggles. But it was the end of the first half and start of the second half where the Aztecs took control and built a big enough lead to withstand Gonzaga's late rally.

San Diego S	State	e FG	3FG	FT	R	F	TP	A	TO	S	В	MP
Parrish	*	1-6	0-3	0-0	1	2	2	1	0	0	1	16
LeDee	*	5-12	1-1	9-12	7	3	20	3	3	0	0	33
Saunders	*	2-5	0-3	0-0	5	3	4	1	1	1	0	15
Butler	*	2-4	0-1	0-0	2	4	4	1	3	1	0	- 11
Waters	*	8-11	3-5	3-4	5	0	22	2	0	2	0	35
Pal		2-4	0-1	0-0	4	2	4	0	0	0	1	26
Trammell		7-13	3-7	0-0	1	1	17	1	1	0	1	33
Byrd		4-8	1-4	0-0	4	1	9	0	1	1	0	23
Heide		1-1	0-0	0-0	2	1	2	0	1	0	0	7
TEAM					2				1			
Totals		32-64	8-25	12-16	33	17	84	9	11	5	3	200
							• •	•				200
								-		-	-	
Gonzaga		FG	3FG	FT	R	F	TP	A	TO	s	В	MP
Gonzaga Ike	*							-		-	-	
	*	FG	3FG	FT	R	F	TP	A	TO	s	В	MP
Ike		FG 8-13	3FG 0-0	FT 4-6	R	F 2	TP 20	A	TO	S 2	B	MP 31
<u>Ike</u> Watson	*	FG 8-13 6-10	3FG 0-0 1-1	FT 4-6 3-5	R 10	F 2	TP 20 16	A 0 3	TO 3	\$ 2 3	B 0	MP 31 40
lke Watson Nembhard	*	FG 8-13 6-10 5-14	3FG 0-0 1-1 0-5	FT 4-6 3-5 5-7	10 4 5	F 2 4 2	TP 20 16 15	A 0 3 9	TO 3 1 5	\$ 2 3	B 0 0 0	MP 31 40 40
Ike Watson Nembhard Stromer Hickman	*	FG 8-13 6-10 5-14 1-3	3FG 0-0 1-1 0-5 1-2	4-6 3-5 5-7 2-2	R 10 4 5	F 2 4 2 1	TP 20 16 15 5	A 0 3 9	TO 3 1 5	\$ 2 3 1	B 0 0 0 0 0	MP 31 40 40 21
Ike Watson Nembhard Stromer	*	FG 8-13 6-10 5-14 1-3 2-9	3FG 0-0 1-1 0-5 1-2 2-4	4-6 3-5 5-7 2-2 1-1	R 10 4 5 4	F 2 4 2 1 1	TP 20 16 15 5 7	A 0 3 9	TO 3 1 5 1 2	\$ 2 3 1 0 1	B 0 0 0 0 0	MP 31 40 40 21 39
Ike Watson Nembhard Stromer Hickman Gregg	*	FG 8-13 6-10 5-14 1-3 2-9 2-6	3FG 0-0 1-1 0-5 1-2 2-4 1-5	FT 4-6 3-5 5-7 2-2 1-1 4-4	R 10 4 5 4 4 2	F 2 4 2 1 1 3	TP 20 16 15 5 7 9	A 0 3 9 1 1 0	10 3 1 5 1 2	\$ 2 3 1 0 1 0 0	B 0 0 0 0	MP 31 40 40 21 39 20
Ike Watson Nembhard Stromer Hickman Gregg Huff	*	FG 8-13 6-10 5-14 1-3 2-9 2-6 1-4	3FG 0-0 1-1 0-5 1-2 2-4 1-5 0-2	4-6 3-5 5-7 2-2 1-1 4-4 0-0	R 10 4 5 4 4 2	F 2 4 2 1 1 3 0	TP 20 16 15 5 7 9 2	A 0 3 9 1 1 0	TO 3 1 5 1 2 1 0	\$ 2 3 1 0 1 0 0 0	B 0 0 0 0 0	MP 31 40 40 21 39 20 8

Halftime: San Diego State 38, Gonzaga 37. FG%: San Diego State 50.0, Gonzaga 42.4. 3FG%: San Diego State 32.0, Gonzaga 26.3. FT%: Gonzaga 76.0, San Diego State 75.0. Officials: Mike Reed, Michael Irving, Doug Shows. Technicals: Stromer, Gonzaga (2nd, 15:09), Pal, San Diego State (2nd, 0:05).



GAME 14

San Diego State 74 Fresno State 47

Jan. 3, 2024 | San Diego, Calif. Viejas Arena | Att.: 12,414

SAN DIEGO — San Diego State opened Mountain West play with a commanding 74-47 win over Fresno State on Wednesday night. The 27-point victory is the second-largest margin of victory for the Aztecs in series history.

The Aztecs (12-2, 1-0 Mountain West) had three scorers in double-figures led by Jaedon LeDee's 21, his eighth 20-point game this season. Micah Parrish and Lamont Butler each added 11 points in the victory. Parrish also pulled down a game high seven rebounds while Butler dished out a game high four assists.

As a team, SDSU shot 53% from the field while holding Fresno State to 35% shooting. The Aztecs also dominated the glass, 39-28 with 31 coming on the defensive end.

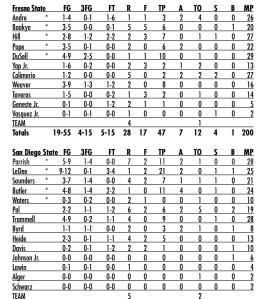
Fresno State (7-7, 0-1 MW) put points on the board first, but the Scarlet and Black responded with a 9-0 run to put them in front by eight. From there, SDSU never looked back taking a 13-point lead into halftime.

Similar to how the night started, the Bulldogs scored first coming out of the break, but the Aztecs responded with another huge scoring run to give themselves a 20-point advantage by the first media timeout of the second half.

The lead never dropped below 20 the rest of the night as the Aztecs cruised to a 74-47 win for their ninth consecutive victory over Fresno State.

It also marks the largest margin of victory over the Bulldogs since Jan 6, 1940, the second-ever meeting between the two proarams.

Up next for San Diego State is UNLY on Saturday. Tip-off from Steve Fisher Court at Vieias Arena will be at 1 p.m. on CBS.



Halftime: San Diego State 39, Fresno State 26. FG%: San Diego State 52.6, Fresno State 34.5. 3FG%: Fresno State 26.7, San Diego State 22.7. FT%: San Diego State 75.0, Fresno State 33.3. Officials: Gregory Nixon, DG Nelson, Mike Littlewood. Technicals: None.

74 13 12

30-57 5-22 9-12 39 13

Totals



GAME 15San Diego State 72

Jan. 6, 2024 | San Diego, Calif. Viejas Arena | Att.: 12,414

UNLV 61

SAN DIEGO — San Diego State took control from the opening tip and never looked back in a 72-61 victory over UNLV on Saturday afternoon.

Jaedon LeDee led the game with 20 points and 11 rebounds for his seventh double-double of the season. The senior forward nearly had the double-double in the first half alone with 11 points and eight boards at the half.

Micah Parrish and Darrion Trammell each reached double-figures as well with 14 and 10, respectively.

The Aztecs (13-2, 2-0 Mountain West) jumped out to a commanding 15-point lead through the first seven minutes of the contest. In that stretch, they shot 6-of-9 (66.7%) from the field while the defense held the Rebels (7-6, 0-1 MW) to a measly 1-of-11 (9.1%). At the break, the SDSU defense was holding UNLV to just 14% shooting from the field leading to a 10-point advantage for the Scarlet and Black.

UNLV came out of halftime with a 13-6 scoring run to shrink the Aztec lead to six points, but that is the closest they would get as San Diego State took their advantage back into double-digits and cruised the rest of the way for the 71-61 victory.

Up next for San Diego State is their first road competition of Mountain West play as they head to San Jose State for a matchup with the Spartans. Tip will be at 8 p.m. on CBS Sports Network.

UNLV		FG	3FG	FT	R	F	TP	Α	TO	S	В	MP
Hill	*	3-5	0-1	0-0	2	1	6	1	1	1	0	14
Ka. Boone	*	3-5	0-0	2-2	_1_	3	8	2	4	_1_	_1_	27
Webster	*	3-10	3-8	0-0	2	3	9	2	_1_	0	0	31
Thomas Jr.	*	6-15	1-6	0-4	3	2	13	5	1	2	0	38
Rodriguez	*	5-13	3-8	0-0	5	5	13	0	1	1	1	32
Cottrell		0-0	0-0	0-0	0	_1_	0	0	0	0	0	3
Ke. Boone		1-4	1-4	3-4	6	5	6	0	2	0	0	21
Johnson III		0-3	0-3	0-0	0	0	0	0	0	0	0	13
Whaley Jr.		2-3	0-0	2-2	5	4	6	0	2	2	1	18
Nowell		0-0	0-0	0-0	2	0	0	0	0	0	0	2
TEAM					2				2			
Totals		23-58	8-30	7-12	28	24	61	10	14	7	3	200
San Diego	Sto	ite FG	3FG	FT	R	F	TP	A	TO	s	В	MP
<u>San Diego</u> Parrish	Sto *	te FG 5-8	3FG 2-5	FT 2-2	R	F 2	TP	A	TO	S	B	<u>MP</u> 25
Parrish	*	5-8	2-5	2-2	2	2	14	0	1	3	0	25
Parrish LeDee	*	5-8 8-14	2-5 0-1	2-2 4-9	2	2	14 20	0	1	3	0	25 33
Parrish LeDee Saunders	*	5-8 8-14 1-2	2-5 0-1 1-2	2-2 4-9 2-2	2 11 2	2 3 1	14 20 5	0 0 2	1	3 3 0	0 0 1	25 33 20
Parrish LeDee Saunders Butler	* * *	5-8 8-14 1-2 1-3	2-5 0-1 1-2 0-1	2-2 4-9 2-2 3-4	2 11 2 0	2 3 1 3	14 20 5	0 0 2 3	1	3 3 0 0	0 0 1 0	25 33 20 28
Parrish LeDee Saunders Butler Trammell	* * *	5-8 8-14 1-2 1-3 3-10	2-5 0-1 1-2 0-1 1-3	2-2 4-9 2-2 3-4 3-3	2 11 2 0 2	2 3 1 3 2	14 20 5 5	0 0 2 3	1	3 3 0 0	0 0 1 0	25 33 20 28 29
Parrish LeDee Saunders Butler Trammell Waters	* * *	5-8 8-14 1-2 1-3 3-10 2-6	2-5 0-1 1-2 0-1 1-3 0-1	2-2 4-9 2-2 3-4 3-3 3-3	2 11 2 0 2	2 3 1 3 2 2	14 20 5 5 10	0 0 2 3 1	1	3 3 0 0 2 2	0 0 1 0 0	25 33 20 28 29 22
Parrish LeDee Saunders Butler Trammell Waters Byrd	* * *	5-8 8-14 1-2 1-3 3-10 2-6 2-3	2-5 0-1 1-2 0-1 1-3 0-1 1-2	2-2 4-9 2-2 3-4 3-3 3-3 2-2	2 11 2 0 2 2 2	2 3 1 3 2 2 0	14 20 5 5 10 10	0 0 2 3 1 1	1 4 2 1 1 1	3 3 0 0 2 2 2	0 0 1 0 0 0	25 33 20 28 29 22 16
Parrish LeDee Saunders Butler Trammell Waters Byrd Pal	* * *	5-8 8-14 1-2 1-3 3-10 2-6 2-3 0-2	2-5 0-1 1-2 0-1 1-3 0-1 1-2 0-1	2-2 4-9 2-2 3-4 3-3 3-3 2-2 7-8	2 11 2 0 2 2 2 4 6	2 3 1 3 2 2 2 0 3	14 20 5 5 10 10 7	0 0 2 3 1 1 0	1 4 2 1 1 1 1 3	3 3 0 0 2 2 2 0	0 0 1 0 0 0	25 33 20 28 29 22 16 20
Parrish LeDee Saunders Butler Trammell Waters Byrd Pal Heide	* * *	5-8 8-14 1-2 1-3 3-10 2-6 2-3 0-2	2-5 0-1 1-2 0-1 1-3 0-1 1-2 0-1 0-0	2-2 4-9 2-2 3-4 3-3 3-3 2-2 7-8 0-0	2 11 2 0 2 2 2 4 6	2 3 1 3 2 2 0 3 2	14 20 5 5 10 10 7 7	0 0 2 3 1 1 0 0	1 4 2 1 1 1 1 3 0	3 3 0 0 2 2 2 0 0	0 0 1 0 0 0 0	25 33 20 28 29 22 16 20 5

Halftime: San Diego State 35, UNLV 25. FG%: San Diego State 45.8, UNLV 39.7. 3FG%: San Diego State 31.3, UNLV 26.7. FT%: San Diego State 76.7, UNLV 58.3. Officials: Michael Reed, Eric Curry, Kristyne Esparza. Technicals: None.



No. 19 San Diego State 81 San Jose State 78

Jan. 9. 2024 | San Jose, Calif The Event Center | Att.: 4,299



LeDee, the Mountain West's leading scorer at 21.4 points per game, has scored at least 20 in four straight games.

"Just credit to the work and my God-given ability." LeDee said. "Coaches put me in great positions to be successful, and credit to them as well."

Lamont Butler added 16 points and Micah Parrish had 13 for the Aztecs (14-2, 3-0 Mountain West).

Jay Pal scored 10 points and blocked a potential tying layup by Trey Anderson with three seconds remaining to secure the victory for San Diego State.

"He went from goat, and I'm not saying greatest of all-time, to hero," Aztecs coach Brian Dutcher joked. "He basically messed the (defensive) switch up. ... To his credit, he kept playing and made a timely block."

Alvaro Cardenas led the Spartans (7-9, 0-3) with 21 points and six assists, but San Jose State lost its third in a row.

Myron Amey Jr. added 20 points and Tibet Gorener had 15.

San Jose State forced a shot clock violation with 13.6 seconds remaining to get the ball trailing 80-78. Cardenas found Anderson inside, but Pal swatted away his layup attempt and Butler recovered the loose ball for the Aztecs.

Butler was fouled and made one of two free throws. Diogo Seixas attempted a full-court heave for the tie but missed wide left.

"As crazy as it may sound, this is exactly how I thought the game would go," Dutcher said. "They're dynamic offensively. ... Tim Miles has got a good team this year. They just have not won the close game. And that's the difference between having the year we're having and the year they're having."

San Diego State won the rebound battle 37-28 and outscored San Jose State 38-24 in the paint.

The game featured 15 lead changes and 14 ties.

The Aztecs have won 12 in a row against the Spartans and 18 of 19 since San Jose State joined the Mountain West in 2013.

The Aztecs survived a scare to keep a couple of streaks alive. They've won 19 straight games when leading at halftime and 19 in a row when leading with five minutes remaining. San Diego State led 42-41 at the half and 70-67 with five minutes left.

San Diego St	ate FG	3FG	FT	R	F	TP	Α	TO.	S	В	MP
Parrish *	5-9	1-4	2-4	- 1	4	13	3	0	-1	1	27
LeDee *	8-14	1-2	14-19	10	3	31	2	3	0	0	36
Saunders *	1-5	0-3	0-0	5	- 1	2	- 1	2	2	0	13
Butler *	6-10	2-4	2-3	2	0	16	- 1	- 1	1	0	30
Waters *	3-8	1-3	0-0	- 1	1	7	- 1	0	0	- 1	34
Pal	3-6	1-1	3-3	9	4	10	0	0	0	2	22
Trammell	0-3	0-1	0-0	0	3	0	2	0	0	0	20
Byrd	0-1	0-0	0-0	3	2	0	0	0	0	0	13
Heide	1-1	0-0	0-0	1	1	2	0	1	0	0	4
TEAM				5				- 1			
Totals	27-57	6-18	21-29	37	19	81	10	8	4	4	200
San Jose Sta	ite FG	3FG	FT	R	F	TP	Α	TO	S	В	MP
Gorener *	4-9	4-8	3-5	2	3	15	0	- 1	0	0	35
T. Anderson *	3-11	0-3	5-5	6	3	_11_	3	0	_1_	0	36
Diongue *	1-1	0-0	0-0	4	5	2	0	1	0	0	13
Amey Jr. *	5-12	2-7	8-8	3	2	20	2	3	2	0	36
			0-0								
Cardenas *		3-7	6-6	4	2	21	6	2	0	0	39
Cardenas *									0	0	39 12
Caraenas	6-13	3-7	6-6	4	2	21	6	2			
Humer	6-13 0-0	3-7 0-0	6-6 0-0	4 1	2 4	21 0	6 0	2	0	0	12 9
Humer G. Anderson	6-13 0-0 2-2	3-7 0-0 0-0	6-6 0-0 0-0	1 0	2 4 0	21 0 4	6 0 0	1 0	0	0	12
Humer G. Anderson Seixas	6-13 0-0 2-2 2-6	3-7 0-0 0-0 0-2	6-6 0-0 0-0 1-1	4 1 0 2	2 4 0 3	21 0 4 5	6 0 0	2 1 0	0 0	0 0	12 9 16

Halftime: San Diego State 42, San Jose State 41. FG%: San Diego State 47.4, San Jose State 42.6. 3FG%: San Diego State 33.3, San Jose State 33.3. FT%: San Jose State 92.0, San Diego State 72.4 Officials: Verne Harris, Courtney Holmes, Frank Harvey. Technicals: Trammell, San Diego State (1st, 11:32).



GAME 17

New Mexico 88 No. 19 San Diego State 70

Jan. 13, 2024 | Albuquerque, N.M. The Pit | Att.: 15.437

ALBUQUERQUE, N.M. - Jaelen House scored 26 points as New Mexico beat No. 19 San Diego State 88-70 Saturday, ending the Aztecs' seven-game winning streak.

"Hats off to the Lobos. They've done what they're supposed to do. They held home court in the Mountain West," said Head Coach Brian Dutcher following the game. "We're going to have an NBA mentality. We're going to learn from up, we're going to put it behind us. We'll get ready for Nevada and our next game."

Jamal Mashburn Jr. added 19 for New Mexico (14-3, 2-2) and JT Toppin had 17 points and 16 rebounds.

Jaedon LeDee led the Aztecs (14-3, 3-1) with 15 points while Miles Byrd scored a career-high 13 points and Darrion Trammell chipped in 12.

The difference in the game was at the foul line, where the Lobos made 21 of 31 attempts. San Diego State was 11 of 20.

The Aztecs struggled with foul issues throughout the game, with starters Lamont Butler, Reese Waters and Micah Parrish spending significant time on the bench.

"I mean, obviously, we saw a couple guys I haven't seen, but it's a hard job. Officiating is a hard job," added Dutcher. "They do the best they can and sometimes the environment affects them too. Sometimes it doesn't, but I thought they did as good a job as they could. Obviously, we're wishing we got to the foul line more in the first half. Especially Jaedon [LeDee], he draws a lot of contact and just because you're big and strong doesn't mean you're not getting fouled. They just don't want to call as much when you're big and strong. Hopefully he'll get some more calls in our next game."

The game turned with five minutes remaining in the first half when New Mexico went on a 17-0 run, reversing a 35-23 San Diego State lead that was built on two 8-2 runs.

Trailing 40-37 at the half, the Aztecs never got any closer after the break. The Lobos took control with an 11-1 run seven minutes into the half and their advantage never fell below double digits.

San Diego State hosts Nevada at 8 p.m. PT on Wednesday night at Viejas Arena. There will be a halftime ceremony to hang the jerseys of Michael Cage, Milky Phelps and Judy Porter in the rafters of Viejas Arena next to Kawhi Leonard's #15 jersey. The game will be broadcast on CBS Sports Network and San Diego Sports 760.

San Diego Stat	e FG	3FG	FT	R	F	TP	Α	TO	S	В	MP
Parrish *	2-7	0-3	2-2	5	5	6	1	2	0	0	17
LeDee *	6-15	0-0	3-3	6	1	15	4	4	0	0	36
Saunders *	2-4	1-2	0-0	4	1	5	2	0	0	0	23
Butler *	2-5	0-1	3-6	0	4	7	5	2	1	0	27
Waters *	2-8	2-5	0-1	9	3	6	0	0	1	0	26
Trammell	5-11	1-5	1-2	2	2	12	3	2	2	0	31
Pal	1-4	0-2	2-3	4	- 1	4	0	2	0	- 1	17
Byrd	5-9	3-4	0-1	3	4	13	0	0	2	0	19
Heide	1-1	0-0	0-2	2	1	2	0	0	0	0	4
TEAM				2				1			
Totals	26-64	7-22	11-20	37	22	70	15	13	6	1	200
New Mexico	FG	3FG	FT	R	F	TP	A	TO.	S	В	MP
Toppin *	8-15	0-1	1-10	16	3	17	1	_1_	2	5	31
Jr. Joseph *	1-3	0-0	0-0	8	4	2	0	0	1	5	26
Dent *	1-8	0-3	4-4	4	1	6	4	2	0	1	34
Mashburn Jr. *	7-17	1-6	4-4	4	2	19	2	3	0	0	30
House *	7-16	4-9	8-8	6	3	26	5	_1_	3	_1_	33
Washington	2-4	0-2	0-0	3	2	4	0	1_	2	_1_	17
Amzil	3-4	2-3	4-5	4	3	12	0	2	0	1	19
Baker Jr.	0-0	0-0	0-0	0	0	0	0	0	0	0	4
Mushila	0-0	0-0	0-0	0	0	0	0	0	0	0	1
Forsling	1-1	0-0	0-0	0	0	2	0	0	0	0	4
Webb	0-0	0-0	0-0	0	0	0	0	0	0	0	1
TEAM				2				0			
Totals	30-68	7-24	21-31	47	18	88	12	10	8	14	200

Halftime: New Mexico 40, San Diego State 37. FG%: New Mexico 44.1, San Diego State 40.6. 3FG%: San Diego State 31.8, New Mexico 29.2. FT%: New Mexico 67.7, San Diego State 55.0 Officials: Mike Littlewood, Chance Moore, Tommy Johnson. Technicals: Amzil, New Mexico (2nd, 11:52); House, New Mexico (2nd, 2:00); Parrish, San Diego State (2nd, 2:00).



GAME 18

San Diego State 71 Nevada 59

Jan. 17, 2024 | San Diego, Calif. Viejas Arena | Att.: 12,414

SAN DIEGO — San Diego State topped Nevada 71-59 on Wednesday night to move to a perfect 12-0 against the Wolf Pack in Viejas Arena during the Mountain West era.

The Aztecs (15-3, 4-1 Mountain West) dominated the glass, outrebounding the Wolf Pack (15-3, 2-2 MW) 44-25 including a 20-7 advantage on the offensive end. San Diego State also owned a 15-2 advantage in fast break points and made 22 free throws compared to Nevada's seven from the stripe.

The game started with a Nevada score on the first possession of the night, but the Aztecs responded with 10 unanswered points to take control early. They would have a hot hand for the entirety of the first half, shooting 52.0% (13-of-25) from the field while holding the Wolf Pack to 37.5% (9-of-24) including 0-of-10 from beyond the arc. It led to a 14-point SDSU advantage heading into

However, Nevada came out of the break red hot, hitting 10 of their first 13 shots in the second half to tie the game with 11 minutes remaining.

In need of a momentum change, Lamont Butler managed a strip steal and fastbreak the other direction for a layup to end the SDSU scoring drought immediately followed by a Reese Waters three-pointer from to force a Nevada timeout.

The Wolf Pack came out of their personal timeout and scored five straight points of their own to even the score once again. After the under-eight media timeout, Jaedon LeDee took over with a 6-0 scoring run by himself to put the Aztecs back in front for good.

San Diego State wrapped up the night on a 18-6 scoring run to polish off their 71-59 triumph for their fourth win in Mountain West play.

LeDee recorded his ninth double-double of the year, leading the game with 22 points and 12 rebounds. It is his sixth game this season with at least 20 points and 10 rebounds.

Waters and Jay Pal nearly recorded double-doubles of their own in the win. Waters finished the night with 14 points and seven rebounds while Pal had eight points and 10 rebounds.

The Aztecs are back on the road for their next game heading into Idaho for a matchup against Boise State. Tipoff will be at 10 a.m. PT on CBS.

Nevada		FG	3FG	FT	R	F	TP	A	TO	S	В	MP
Coleman	*	6-10	4-7	0-2	4	1	16	0	1	1	-1	32
Davidson	*	1-4	0-2	0-0	2	3	2	1	1	0	0	25
Hymes	*	3-3	0-0	2-6	3	5	8	0	1	0	0	15
Lucas	*	3-10	1-6	2-2	4	4	9	0	1	2	0	33
Blackshear	*	6-12	0-1	2-5	5	4	14	7	3	3	0	32
Foster		1-3	1-3	0-0	3	4	3	2	1	1	1	23
McIntosh		0-2	0-1	1-2	_1_	2	1_	_1_	2	0	0	20
Gardner		2-3	0-1	0-0	2	0	4	0	_1_	0	_1_	11
Pope		0-0	0-0	0-0	0	2	0	0	0	0	0	2
Rolison		1-4	0-2	0-0	0	0	2	0	1	1	0	6
TEAM					_1_				2			
Totals		23-51	6-23	7-17	25	25	59	11	14	8	3	200
San Dieao	Sta	te FG	3FG	FT	R	F	TP	Α	то	s	В	MP
<u>San Diego</u> Parrish	Sta *	te FG 2-8	3FG	FT 3-4	R	F 3	<u>TP</u>	A 2	TO	S 2	B	<u>MP</u> 26
Parrish	*	2-8	1-5	3-4	3	3	8	2	1	2		26
Parrish LeDee	*	2-8 7-9	1-5 0-0	3-4 8-12	3 12	3 2	8 22	2 0	1	2	0	26 37
Parrish LeDee Saunders	*	2-8 7-9 1-5	1-5 0-0 0-2	3-4 8-12 0-0	3 12 2	3 2 2	8 22 2	2 0 0	1 5 0	2 3 0	0 1 0	26 37 22
Parrish LeDee Saunders Butler	* * *	2-8 7-9 1-5 4-9	1-5 0-0 0-2 0-2	3-4 8-12 0-0 2-6	3 12 2 4	3 2 2 2 3	8 22 2 10	2 0 0 3	1 5 0	2 3 0 2	0 1 0	26 37 22 35
Parrish LeDee Saunders Butler Waters	* * *	2-8 7-9 1-5 4-9 3-10	1-5 0-0 0-2 0-2 2-6	3-4 8-12 0-0 2-6 6-8	3 12 2 4 7	3 2 2 3 3	8 22 2 10 14	2 0 0 3	1 5 0 0	2 3 0 2 0	0 1 0 0	26 37 22 35 33
Parrish LeDee Saunders Butler Waters Pal	* * *	2-8 7-9 1-5 4-9 3-10 3-5	1-5 0-0 0-2 0-2 2-6 1-2	3-4 8-12 0-0 2-6 6-8 1-2	3 12 2 4 7 10	3 2 2 3 3	8 22 2 10 14 8	2 0 0 3 1 0	1 5 0 0 0 3	2 3 0 2 0	0 1 0 0 0	26 37 22 35 33 21
Parrish LeDee Saunders Butler Waters Pal Heide	* * *	2-8 7-9 1-5 4-9 3-10 3-5 0-0	1-5 0-0 0-2 0-2 2-6 1-2 0-0	3-4 8-12 0-0 2-6 6-8 1-2 0-0	3 12 2 4 7 10 0	3 2 2 3 3 2 1	8 22 2 10 14 8	2 0 0 3 1 0	1 5 0 0 0 3	2 3 0 2 0 0	0 1 0 0 0	26 37 22 35 33 21 6

Halftime: San Diego State 38, Nevada 24. FG%: Nevada 45.1, San Diego State 41.5. 3FG%: Nevada 26.1, San Diego State 23.8. FT%: San Diego State 64.7, Nevada 41.2. Officials: Gregor Nixon, Paul Szelc, Deron White. Technicals: None.



GAME 19 Boise State 67 San Diego State 66

Jan. 20, 2024 | Boise, Idaho ExtraMile Arena | Att.: 11,705

BOISE, Idaho — O'Mar Stanley's 17 points helped Boise State defeat San Diego State 67-66 at ExtraMile Arena on Saturday.

Boise State survived a late game comeback by SDSU. The Aztecs went on a 12-4 run over the final two minutes but ran out of time, falling by one. San Diego State's defense held the Broncos to just one made field goal over the final 5:30 of the game.

"Basketball is a game of runs," said Head Men's Basketball Coach Brian Dutcher following the game. "Like I said, we didn't get the stops we needed down the stretch, and they did. We have to get stops. It's a hard thing to do. It's easy to say it's a hard thing to do. We need to get timely stops in close games. I don't want to put down our defense like it wasn't good. It was good. It wasn't good with the game on the line. It wasn't what it needed to be to win on the road."

Stanley added seven rebounds for the Broncos (13-5, 4-1 Mountain West Conference). Roddie Anderson III scored 14 points while going 5 of 15 from the floor, including 1 for 4 from 3-point range, and 3 for 4 from the line. Chibuzo Agbo was 2 of 6 shooting, including 1 for 5 from 3-point range, and went 6 for 8 from the line to finish with 11 points.

The Aztecs (15-4, 4-2) were led by Jaedon LeDee, who recorded 13 points and eight rebounds. Reese Waters added 10 points for San Diego State. In addition, Darrion Trammell had nine points and six rebounds.

Boise State went into the half leading San Diego State 34-31 due to ten points from Stanley in the first half. The game featured ten lead changes but San Diego State only led for three minutes. The Aztecs outscored the Broncos 16-3 on fast breaks and 24-10 off the bench but it was not enough.

SDSU outshot Boise State from the field (43.1 percent-39.3 percent) and the free throw line (84.2 percent-70.0 percent) but the Broncos were better from deep (37.5 percent-25.0 percent). San Diego State had two more rebounds (34-32).

Next up for the Aztecs is a home game against Wyoming at Viejas Arena on Tuesday, January 23 at 6 p.m. The game will be broadcast on CBS Sports Network and San Diego Sports 760.

San Diego Sta	te FG	3FG	FT	R	F	TP	A	TO	s	В	MP
Parrish *	3-7	1-4	0-0	5	5	7	0	1	0	1	30
LeDee *	4-9	0-1	5-7	8	3	13	1	4	0	1	38
Saunders *	1-3	1-3	0-0	4	1	3	0	0	1	0	18
Butler *	3-6	1-4	2-2	4	3	9	2	2	1	0	29
Waters *	4-8	2-3	0-0	3	0	10	1	2	0	0	26
Trammell	4-8	1-5	0-0	6	- 1	9	2	0	0	0	25
Pal	1-3	0-1	4-4	3	3	6	0	2	1	_1_	15
Byrd	0-4	0-3	4-4	1	2	4	0	2	1	0	- 11
<u>Heide</u>	2-3	0-0	1-2	0	1	5	0	0	0	1	7
Johnson Jr	0-0	0-0	0-0	0	0	0	0	0	0	0	1
TEAM				0				0			
Totals	22-51	6-24	16-19	34	19	66	6	13	4	4	200
Boise State	FG	3FG	FT	R	F	TP	A	TO	s	В	MP
Stanley *	6-10	3-3	2-2	7	3	17	1	4	1	1	33
Degenhart *	5-9	0-1	1-2	4	- 1	- 11	0	0	1	0	33
Anderson III *	5-15	1-4	3-4	0	3	14	2	3	1	0	32
Agbo *	2-6	1-5	6-8	6	3	- 11	1	2	1	0	33
Rice *	1-8	1-6	1-2	7	4	4	3	1	1	0	33
Martin	1-2	1-1	1-2	3	1	4	2	0	1	0	14
Whiting	1-4	1-2	0-0	0	2	3	2	- 1	0	0	16
Meadow	1-2	1-2	0-0	0	0	3	0	0	0	0	6
TEAM				5				1			
Totals	22-56	9-24	14-20	32	17	67	11	12	6	- 1	200

Halftime: Boise State 34, San Diego State 31. FG%: San Diego State 43.1, Boise State 39.3.
3FG%: Boise State 37.5, San Diego State 25.0. FT%: San Diego State 84.2, Boise State 70.0
Officials: Randy McCall, Eric Curry, Gerry Pollard. Technicals: LeDee, San Diego State (1st, 9:11).



GAME 20

San Diego State 81 Wyoming 65

Jan. 23, 2024 | San Diego, Calif. Viejas Arena | Att.: 12,414

SAN DIEGO — San Diego State put together a dominant second half en route to an 81-65 victory over Wyoming at Steve Fisher Court at Vieigs Arena on Tuesday night.

After shooting 36.8 percent from the field through the first 20 minutes of play, the Aztecs (16-4, 5-2 Mountain West) shot a blistering 18-of-27 (66.7 percent) in the second half. San Diego State also forced Wyoming (10-9, 3-3 MW) to make 15 turnovers on the night leading to a 19-0 points off turnover advantage.

The night started as a back-and-forth battle as the first half saw 12 lead changes and seven ties. Ultimately, the Aztecs went into the break with a two-point lead, scoring six unanswered to close the half capped off by another Darrion Trammell halftime buzzer beater.

"These guys are veterans. You don't have to say a whole lot at halftime," said Head Coach Brian Dutcher following the win. "We just give them a few adjustments. There's no rah-rah pep talk, they're ready to go. They play hard. They know they play the right way. The ball started going, and Darrion Trammell came in and was dynamic offensively. Lamont tied a career-high tonight with 23 points. These guys are hard to guard. They're very good players, so it's not for me to motivate them, it's for me to put them in positions to be successful."

Reese Waters made the first shot of the second half but Wyoming responded with a 9-0 run on three consecutive three-pointers. However, the Aztecs immediately answered with a 9-0 scoring run of their own to reclaim the lead and never looked back. Outscoring the Cowboys by 21 across the final 17:53 of the game, SDSU cruised to their 81-65 victory.

Lamont Butler recorded his second career game with 20-plus points, leading all scorers and matching his career-high with 23. It is the second time this season he has led the Aztecs in scoring with SDSU winning both contests. He filled out the stat sheet with five rebounds, four assists, and three steals.

Jaedon LeDee scored 17 points in the win, his 17th game this season with 15-plus points this season and had a team-high seven rebounds. Trammell also reached double-figures with 12 points on 5-of-6 shooting from the field.

The Aztecs will have the rest of the week and weekend off from game action as they get ready for a trip to Colorado State next Tuesday, Jan. 30. Tip from Fort Collins will be at 7 p.m. MT (6 p.m. PT)

Wyoming		FG	3FG	FT	R	F	TP	Α	TO	S	В	MP
Walters	*	7-15	0-2	4-4	5	4	18	2	3	0	0	31
Powell	*	1-3	0-0	0-0	4	4	2	1	1_	0	0	19
Wenzel	*	0-8	0-6	5-6	8	3	5	0	3	0	0	38
Griffin	*	8-16	5-8	1-1	5	0	22	3	3	0	0	40
Kot	*	6-14	4-9	0-0	4	2	16	0	1_	0	1	40
Kojenets		0-0	0-0	0-0	1	0	0	1	1	0	0	11
Manyawu		1-1	0-0	0-0	5	1	2	1	2	1	0	20
Combs		0-0	0-0	0-0	_1_	0	0	0	0	0	0	2
TEAM					6				1			
Totals		23-57	9-25	10-11	39	14	65	8	15	1	1	200
San Diego	Sto	ate FG	3FG	FT	R	F	TP	A	TO	S	В	MP
Parrish	*	3-8	1-5	2-2	3	2	9	2	0	1	2	30
LeDee	*	6-13	1-3	4-7	7	1	17	- 1	0	2	1	36
Saunders	*	3-9	3-8	0-0	5	0	9	2	0	_1_	0	22
<u>Butler</u>	*	10-14	2-6	1-2	5	2	23	4	0	3	0	30
Waters	*	3-7	0-3	0-0	0	1	6	0	0	0	0	27
Pal		0-5	0-3	0-0	1_	1	0	1	2	1	2	10
Trammell		5-6	1-1	1-1	3	3	12	1	0	1	0	27
Byrd		1-2	0-1	1-1	_1_	0	3	2	0	1	0	11
Heide		0-0	0-0	0-0	1	4	0	0	0	0	1	5
Johnson Jr.		1-1	0-0	0-0	0	1	2	0	0	0	0	3
TEAM					3				0			
Totals		32-65	8-30	9-13	29	15	81	13	2	10	6	200

Halftime: San Diego State 34, Wyoming 32. FG%: San Diego State 49.2, Wyoming 40.4. 3FG%: Wyoming 36.0, San Diego State 26.7. FT%: Wyoming 90.9, San Diego State 69.2. Officials: Tony Padilla, Verne Harris, Doug Shows. Technicals: None.



GAME 21

San Diego State 71 Colorado State 79

Jan. 30, 2024 | Fort Collins, Colo. Moby Arena | Att.: 8,093

FORT COLLINS, Colo. — Isaiah Stevens and Nique Clifford each scored 20 points as Colorado State knocked off San Diego State 79-71 at Moby Arena on Tuesday evening.

After trailing by as many as 14 points, San Diego State came all the way back to take the lead at 61-60 with seven minutes and change remaining in the game. However, Colorado State came back with a 19-10 run to close out an eight point win.

"We have to execute. They executed," said SDSU Head Coach Brian Dutcher following the defeat. "They did enough to win and 15 turnovers is too many after two last game. They had 10. They shot 54 percent. They're a good team. I mean, this was a ranked team a week ago, on their home court."

Clifford added ten rebounds for the Rams (16-5, 4-4 Mountain West Conference). Stevens tacked on six rebounds to lead CSU. Joel Scott (15 points) and Isaiah Strong (10 points) also finished in double figures for Colorado State.

The Aztecs (16-5, 5-3) were led by Reese Waters, who scored 17 points on 7-of-9 shooting while making all three of his three point attempts. Lamont Butler added 16 points, five rebounds and four assists just a game after matching a career-high with 23 points. Jaedon LeDee posted 13 points and seven rebounds to continue his streak of ten or more points in every game this season. LeDee's first basket of the night made him a member of the 1,000 point club, with 708 of those points coming over his past two seasons in the Scarlet and Black.

SDSU outshot Colorado State from beyond the arc (43.5 percent-33.3 percent) and the free throw line (100.0 percent-72.7 percent) but the Rams were better from the field (53.8 percent-45.0 percent). San Diego State had three more rebounds (31-28).

San Diego State returns to Viejas Arena to play No. 17-ranked Utah State on Saturday, February 3 at 12:30 p.m. The game will be broadcast on FOX and San Diego Sports 760.

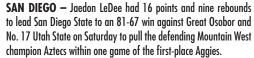
San Diego	State	e FG	3FG	FT	R	F	TP	Α	TO	S	В	MP
Parrish	*	2-8	2-8	3-3	3	3	9	0	0	0	0	20
<u>LeDee</u>	*	6-11	0-0	1-1	7	_1_	13	2	3	2	0	33
Saunders	*	1-3	0-2	0-0	3	2	2	1	4	1	0	18
Butler	*	6-15	3-5	1-1	5	_1_	16	4	4	4	0	30
Waters	*	7-9	3-3	0-0	4	2	17	0	1_	0	0	30
<u>Pal</u>		0-0	0-0	2-2	0	0	2	1_	0	0	0	9
Trammell		1-8	1-3	0-0	3	2	3	4	2	0	0	21
Byrd		4-6	1-2	0-0	2	2	9	2	0	1	1	23
Heide		0-0	0-0	0-0	_1_	3	0	0	1_	0	_1_	17
TEAM					3				0			
Totals		27-60	10-23	7-7	31	16	71	14	15	8	2	200
<u>Colorado</u>	State	e FG	3FG	FT	R	F	TP	A	TO	S	В	MP
Scott	*	4-7	2-3	5-10	3	2	15	2	2	1	0	30
Cartier	*	2-5	0-2	2-2	2	0	6	2	0	_1_	_1_	29
Strong	*	3-6	0-3	4-4	3	0	10	2	0	l_	_1_	32
Stevens	*	8-14	3-6	1-1	3	2	20	6	3	3	0	37
Clifford	*	8-11	2-4	2-3	10	4	20	5	2	4	1	30
<u>Lake</u>		2-3	0-1	0-0	_1_	_1_	4	_1_	2	0	0	15
Palmer		1-5	0-1	0-0	2	0	2	0	0	1	0	10
<u>Mbemba</u>		0-0	0-0	0-0	1	2	0	0	<u> </u>	0	0	11
Evans		0-0	0-0	2-2	0	0	2	0	0	0	0	4
<u>Johnson</u>		0-1	0-1	0-0	0	0	0	0	0	0	0	3
TEAM					3				0			
Totals		28-52	7-21	16-22	28	11	79	18	10	11	3	200

Halftime: Colorado State 37, San Diego State 29. FG%: Colorado State 53.8, San Diego State 45.0. 3FG%: San Diego State 43.5, Colorado State 33.3. FT%: San Diego State 100.0, Colorado State 72.7 Officials: Randy Richardson. Michael Reed. Michael Irvina. Technicals: None.



San Diego State 81 No. 17 Utah State 67

Feb. 3, 2024 | San Diego, Calif. Viejas Arena | Att.: 12,414



LeDee scored nine points in the second half of the showdown between the conference's top two scorers and rebounders. Osobor had 17 points and seven rebounds for the surprise conference leaders, who were picked ninth in the preseason media poll.

The Aztecs (17-5, 6-3 Mountain West) beat the Aggies (19-3, 7-2) for the fifth straight time. That streak includes a win in the conference tournament championship game, and the Aztecs went on to reach their first Final Four, where they lost to UConn in the national championship game.

Jay Pal scored a season-high 16 points to go with seven rebounds for the Aztecs while Micah Parrish added 14 and Darrion Trammell had 12.

SDSU has won 33 straight games when a loss is followed by a home game.

Mason Falslev scored 16 and Darius Brown II had 13 for Utah State.

SDSU took a 42-36 halftime lead on Reese Waters' corner 3-pointer with four seconds left.

LeDee took over by scoring nine points in the first 4 1/2 minutes of the second half, including a 3-pointer, to help the Aztecs take a 54-44 lend

The Aggies pulled within seven points with seven minutes to go before Elijah Saunders made consecutive shots for the Aztecs, including a 3-pointer that pushed the lead to 70-58.

While the big matchup was LeDee vs. Osobor, Dutcher shook up his lineup by starting Pal and Trammell over Parrish and Saunders.

The Aztecs improved to 10-0 at home against Utah State since it joined the Mountain West in 2013-14. Eight have been by double digits.

San Diego State held a 39-30 rebounding margin in the game. The Aztecs outshot the Aggies from the field (47.3%-41.0%) and from deep (45.0%-26.1%) while USU was better from the free throw line (84.6%-71.4%).

Next up for San Diego State is a road game at Air Force on Tuesday night, February 6, at 8:30 p.m. MT/7:30 p.m. PT. The game will be broadcast on FS1 and San Diego Sports 760.

Utah State		FG	3FG	FT	R	F	TP	Α	TO	S	В	MP
Osobor	*	8-14	0-2	1-1	7	4	17	1	0	3	0	37
Johnson	*	3-8	1-4	0-0	1	3	7	1	1	0	1	26
Martinez	*	1-7	1-4	5-7	3	1	8	5	4	0	0	36
Brown II	*	4-14	2-7	3-3	8	- 1	13	5	3	3	1	40
Falslev	*	7-11	2-3	0-0	5	5	16	1	1	1	0	26
Uduje		1-4	0-1	0-0	- 1	3	2	0	- 1	-1	0	16
Templin		1-1	0-0	2-2	0	2	4	0	0	0	2	9
Jackson		0-2	0-2	0-0	0	0	0	1	2	0	0	4
Sakho		0-0	0-0	0-0	1	2	0	1	0	0	0	5
TEAM					4				0			
Totals		25-61	6-23	11-13	30	21	67	15	12	8	4	200
San Diego	Çŧ,	ate FG	3FG	FT	R	F	TP	Α	то	s	В	MP
Pal	*	5-5	2-2	4-6	7	-i	16	0	1	1	1	26
LeDee	*	6-13	1-2	3-4	9	3	16	2	5	2	Ö	35
Butler	*	2-7	0-1	3-4	2	0	7	4	1	2	0	30
Trammell	*	3-5	1-2	5-6	2	3	12	3	2	1	1	30
Waters	*	2-8	1-4	2-2	2	0	7	1	0	1	0	25
Parrish		5-11	2-5	2-2	2	4	14	0	0	1	2	21
Byrd		0-1	0-0	0-0	4	1	0	0	1	0	1	14
Saunders		3-5	2-4	0-0	_1	1	8	0	0	0	0	14
Heide		0-0	0-0	1-4	4	0	- 1	0	0	0	0	5
TEAM					6				1			
Totals		26-55	9-20	20-28	39	13	81	10	11	8	5	200

Halftime: San Diego State 42, Utah State 36. FG%: San Diego State 47.3, Utah State 41.0. 3FG%: San Diego State 45.0, Utah State 26.1. FT%: Utah State 84.6, San Diego State 71.4. Officials: Deron White, Eric Curry, Jason Garretson. Technicals: None.



GAME 23

No. 24 San Diego State 77 Air Force 64

Feb. 6, 2024 | USAFA, Colo. Clune Areng | Att.: 1.556

AIR FORCE ACADEMY, Colo. — Reese Waters scored 15 points, making five of San Diego State's season-high 11 3-pointers, and the 24th-ranked Aztecs cruised to a 77-64 win over Air Force on Tuesday night.

The Aztecs (18-5, 7-3 Mountain West) took 5 1/2 minutes to settle in and grab their first lead, but once they did they never looked back. They broke open the game with a 13-0 first-half run and eventually led by 25 in winning their ninth straight over the Falcons (8-14, 1-9).

San Diego State moved into a four-way tie for first place in the conference standings, joining No. 25 New Mexico, No. 22 Utah State and Boise State.

The physical presence of Jaedon LeDee down low proved too much for Air Force to handle as he finished with 14 points and nine rebounds. San Diego State played hounding defense, too, and forced 14 turnovers - including three shot-clock infractions.

Beau Becker and Jeffrey Mills both had 15 points to lead Air Force. Two of the Falcons' top scorers, Rytis Petraitis and Ethan Taylor, were held to a combined 10 points. Petraitis got into foul trouble trying to help contain LeDee.

Micah Parrish added 14 points and Lamont Butler tacked on 11 for the Aztecs. Waters' five 3-pointers were a career-high and the most by an Aztec since the first game of the season on November 6.

San Diego State was dominant in the first half, leading 45-20 at the break. It was the second time since 1996-97 that the Aztecs led a Division One team on the road by that much at halftime. To build that lead, SDSU shot 70.0% from the field, 72.7% from beyond the arc and 75.0% from the free throw line while Air Force turned the hall over 11 times.

The Aztecs outshot the Falcons from the field (51.0%-45.7%) and from the free throw line (72.7%-57.1%) while both teams made half of their three point attempts. San Diego State had more rebounds (29-25) and fewer turnovers (9-14).

San Diego State heads to Reno, Nevada, to face the Wolf Pack on Friday, February 9, at 5 p.m. PT. The game will be broadcast on CBS Sports Network and San Diego Sports 760.

San Diego S	tate	FG	3FG	FT	R	F	TP	Α	TO	S	В	MP
<u>Parrish</u>	*	4-6	2-3	4-4	_1_	3	14	2	3	1	0	27
LeDee	*	4-9	0-0	6-8	9	3	14	2	0	_1_	0	25
DUITEI	*	5-8	0-0	1-2	3	2	- 11	_1_	3	1	0	24
<u>Trammell</u>	*	2-4	2-2	0-0	2	2	6	4	0	2	1	31
<u>Waters</u>	*	5-8	5-8	0-0	4	2	15	2	2	1	0	27
<u>Pal</u>		0-2	0-1	1-3	5	1	1	2	0	1	3	20
<u>Heide</u>		3-3	0-0	0-0	0	1	6	0	0	0	0	12
Byrd		1-5	1-5	0-0	1	1	3	0	0	1_	0	14
Saunders		1-2	1-2	4-4	2	3	7	1	1	0	1	12
Davis		0-0	0-0	0-1	0	1	0	0	0	0	0	3
Johnson Jr.		0-1	0-0	0-0	0	0	0	0	0	0	0	3
<u>Alger</u>		0-0	0-0	0-0	0	0	0	0	0	0	0	1
<u>Schwarz</u>		0-1	0-1	0-0	1	0	0	0	0	0	0	1
TEAM					1				0			
Totals	•								•	•	-	
Iotals	2	5-49	11-22	16-22	29	19	77	14	9	8	5	200
	2								-	-	-	
Air Force	*	FG	3FG	FT	R	F	TP	A	TO	s	В	MP
Air Force Becker		FG 5-6	3FG 4-4	FT 1-2	R	<u>F</u>	TP	A	TO	S	B	MP 29
Air Force Becker Petraitis	*	FG 5-6 0-6	3FG 4-4 0-0	FT 1-2 4-8	R 4	F 1 5	TP 15	A 2 3	TO	s	B 0	MP 29 30
Air Force Becker Petraitis Taylor	*	FG 5-6 0-6 3-12	3FG 4-4 0-0 0-5	1-2 4-8 0-0	R 4 8 4	F 1 5	TP 15 4 6	A 2 3 2	10 1 3 0	\$ 1 2	B 0 0 0	MP 29 30 34
Air Force Becker Petraitis Taylor Brown	* *	FG 5-6 0-6 3-12 3-5	3FG 4-4 0-0 0-5 0-0	FT 1-2 4-8 0-0 3-3	R 4 8	F 1 5	TP 15 4 6 9	A 2 3	TO	S 1 2	B 0	MP 29 30 34 36
Air Force Becker Petraitis Taylor Brown Mills	* * * *	FG 5-6 0-6 3-12 3-5 5-9	3FG 4-4 0-0 0-5	FT 1-2 4-8 0-0 3-3 2-2	R 4 8 4 3 0	F 1 5 2 3	TP 15 4 6	A 2 3 2 0 3	1 3 0 2	\$ 1 2 1 0 1	B 0 0 0	MP 29 30 34 36 36
Air Force Becker Petraitis Taylor Brown Mills Boylan	* * * *	FG 5-6 0-6 3-12 3-5	3FG 4-4 0-0 0-5 0-0 3-7	FT 1-2 4-8 0-0 3-3 2-2 0-0	R 4 8 4 3 0	F 1 5 2 3 2 2 2	TP 15 4 6 9 15	A 2 3 2 0 3 0	TO 1 3 0 2 2 2	\$ 1 2 1 0	0 0 0 2	MP 29 30 34 36 36
Air Force Becker Petraitis Taylor Brown Mills Boylan Beasley	* * * *	FG 5-6 0-6 3-12 3-5 5-9 1-3	3FG 4-4 0-0 0-5 0-0 3-7 0-1	FT 1-2 4-8 0-0 3-3 2-2	R 4 8 4 3 0	F 1 5 2 3 2	TP 15 4 6 9	A 2 3 2 0 3	10 3 0 2 2	\$ 1 2 1 0 1 0 0	B 0 0 0 2	MP 29 30 34 36 36 7
Air Force Becker Petraitis Taylor Brown Mills Boylan	* * * *	FG 5-6 0-6 3-12 3-5 5-9 1-3 0-0	3FG 4-4 0-0 0-5 0-0 3-7 0-1 0-0	FT 1-2 4-8 0-0 3-3 2-2 0-0 0-0	R 4 8 4 3 0 0	F 1 5 2 3 2 2 2 2	TP 15 4 6 9 15 2	A 2 3 2 0 3 0 0 0	10 1 3 0 2 2 2 0	\$ 1 2 1 0 1 0 1 1	B 0 0 0 2 0 0	MP 29 30 34 36 36 7 9
Air Force Becker Petraitis Taylor Brown Mills Boylan Beasley Kerney Giles	* * * *	FG 5-6 0-6 3-12 3-5 5-9 1-3 0-0 2-2	3FG 4-4 0-0 0-5 0-0 3-7 0-1 0-0 2-2	FT 1-2 4-8 0-0 3-3 2-2 0-0 0-0 1-2	R 4 8 4 3 0 0	F 1 5 2 3 2 2 2 1	TP 15 4 6 9 15 2 0 7	A 2 3 2 0 3 0 0 0 0	TO 1 3 0 2 2 0 1 1	\$ 1 2 1 0 1 0 1 1 1	B 0 0 0 2 0 0 0	MP 29 30 34 36 36 7
Air Force Becker Petraitis Taylor Brown Mills Boylan Beasley Kerney Giles Ruggles	* * * *	FG 5-6 0-6 3-12 3-5 5-9 1-3 0-0 2-2 2-3	3FG 4-4 0-0 0-5 0-0 3-7 0-1 0-0 2-2 1-1	FT 1-2 4-8 0-0 3-3 2-2 0-0 0-0 1-2 1-2	R 4 8 4 3 0 0 0 1 3	F 1 5 2 3 2 2 2 2 1	TP 15 4 6 9 15 2 0 7	2 3 2 0 3 0 0 0	TO 1 3 0 2 2 0 1 1 1 1	\$ 1 2 1 0 1 0 1 1 0 0 0 0 0 0 0 0 0 0 0 0	B 0 0 0 2 0 0 0 0	MP 29 30 34 36 36 7 9 10 8
Air Force Becker Petraitis Taylor Brown Mills Boylan Beasley Kerney Giles	* * * *	FG 5-6 0-6 3-12 3-5 5-9 1-3 0-0 2-2 2-3 0-0	3FG 4-4 0-0 0-5 0-0 3-7 0-1 0-0 2-2 1-1 0-0	FT 1-2 4-8 0-0 3-3 2-2 0-0 1-2 1-2 0-0	R 4 8 4 3 0 0 0 1 3 0	F 1 5 2 3 2 2 2 2 1 1	TP 15 4 6 9 15 2 0 7 6	2 3 2 0 3 0 0 0 0	10 1 3 0 2 2 2 0 1 1	\$ 1 2 1 0 1 0 1 0 0 0 0 0	B 0 0 0 0 0 0 0 0 0 0 0 0	MP 29 30 34 36 36 7 9 10 8

Halftime: San Diego State 45, Air Force 20. FG%: San Diego State 51.0, Air Force 45.7. 3FG%: San Diego State 50.0, Air Force 50.0. FT%: San Diego State 72.7, Air Force 57.1 Officials: Randy McCall, Shawn Lehigh, Chuck Jones. Technicals: None.



GAME 24

Nevada 70 No. 24 San Diego State 66

Feb. 9, 2024 | Reno, Nev. Lawlor Events Center | Att.: 11,394

RENO, Nev. — After trailing for the majority of the game, No. 24-ranked San Diego State came back to take a late lead but ran out of steam in overtime, falling 70-66 at Nevada on Friday evenina.

San Diego State (18-6, 7-4 Mountain West) was led by Jaedon LeDee, who scored 20 points and grabbed seven rebounds. Darrion Trammell totaled nine points for the Aztecs while Micah Parrish neared a double-double with nine points and ten rebounds. Parrish and Trammell also combined for eight of SDSU's ten assists.

For the Wolf Pack (19-5, 6-4), Kenan Blackshear scored 22 points including eight of the team's ten points in overtime. Jarod Lucas scored 15 and Nick Davidson tacked on 14.

Nevada led from the first possession of the game until there was 6:46 remaining in regulation, when SDSU evened the score at 46. The Aztecs claimed their first lead on a three-point play by Jay Pal with 3:47. The game remained close, with Nick Davidson making a layup with five seconds remaining to force overtime. San Diego State had a chance to win in regulation but Trammell was unable to get a shot off.

In the overtime period, SDSU started out by scoring the first four points before the Wolf Pack responded with six unanswered to take a two point lead. San Diego State tied things up with a pair of free throws before Tre Coleman scored a go-ahead layup with 12 seconds remaining. Trammell missed a three at the end for SDSU before a Nevada rebound and pair of free throws ended the game.

In a very physical game, San Diego State finished with 27 fouls and Nevada had 25 while both team had a starter foul out (Lamont Butler, SDSU; K.J. Hymes, Nevada). A defensive battle, each team turned the ball over 16 times and struggled from deep, hitting just three 3-pointers each (all in the first half) despite the first three baskets of the game coming from beyond the arc.

As Dutcher alluded to, Nevada outscored SDSU 15-6 on second chance points. The Aztecs outshot the Wolf Pack from the bonus stripe (85.2%-46.2%) but Nevada was better from the field (46.2%-40.8%) and long range (23.1%-15.8%).

San Diego State returns home to Viejas Arena for a pair of big Mountain West matchups next week. SDSU hosts Colorado State at 6 p.m. PT on Tuesday evening and No. 25-ranked New Mexico at 7 p.m. PT on Friday night. Tuesday's game will be televised on CBS Sports Network with a radio broadcast on San Diego Sports 760.

FT R F TP

San Diego State FG 3FG

Parrish * 2-11 1-7 4-4 10 3 9 4				
<u> Parrish * 2-11 1-7 4-4 10 3 9 4</u>	L_	0	0	38
LeDee * 4-8 0-0 12-14 7 4 20 1	7	- 1	0	33
Butler * 2-5 1-2 0-0 0 5 5 0	1	1	0	20
Trammell * 4-7 0-3 3-4 2 1 11 4	3	1	0	41
Waters * 3-9 1-4 0-0 3 3 7 1	0	2	- 1	29
Pal 1-2 0-0 1-1 2 4 3 0	- 1	- 1	2	24
Byrd 0-2 0-2 0-0 2 2 0 0	0	- 1	0	15
Saunders 2-3 0-1 2-2 3 2 6 0	0	0	0	13
Heide 2-2 0-0 1-2 2 3 5 0	2	0	0	12
TEAM 1	1			
Totals 20-49 3-19 23-27 32 27 66 10	16	7	3	220
Nevada FG 3FG FT R F TP A	TO	s	В	MP
	TO	S	B	<u>MP</u> 40
Nevada FG 3FG FT R F TP A				
Nevada FG 3FG FT R F TP A Coleman * 2-10 1-6 2-2 3 3 7 4	3	2	0	40
Nevada FG 3FG FT R F TP A Coleman * 2·10 1-6 2·2 3 3 7 4 Dovidson * 6·10 0·2 2·4 5 4 14 1	3	2 1	0	40 35
Nevada FG 3FG FT R F TP A Coleman * 2-10 1-6 2-2 3 3 7 4 Davidson * 6-10 0-2 2-4 5 4 14 1 Hymes * 0-1 0-0 2-4 1 5 2 0	3	2 1	0 0	40 35 15
Nevada FG 3FG FT R F TP A Coleman * 2-10 1-6 2-2 3 3 7 4 Davidson * 6-10 0-2 2-4 5 4 14 1 Hymes * 0-1 0-0 2-4 1 5 2 0 Lucus * 4-9 2-4 5-6 5 4 15 2	3 3 0 1	2 1 0	0 0 1 0	40 35 15 39
Nevada FG 3FG FT R F TP A Coleman * 2·10 1-6 2·2 3 3 7 4 Devidson * 6·10 0·2 2·4 5 4 14 1 tymes * 0·1 0·2 2·4 1 5 2 0 ucros * 4·9 2·4 5·6 5 4 15 2 Blockshear * 8·15 0·0 6·12 4 4 22 1	3 3 0 1	2 1 0 1 2	0 0 1 0	40 35 15 39 33
Nevada FG 3FG FT R F TP A Coleman * 2.10 1.6 2.2 3 3 7 4 Dovidson * 6.10 0.2 2.4 5 4 14 1 Hymes * 0.1 0.0 2.4 1 5 2 0 Lucos * 4.9 2.4 5.6 5 4 15 2 Blackshear * 8.15 0.0 6.12 4 4 22 1 Foster 0.1 0.0 2.2 6 2 2 4	3 3 0 1 6	2 1 0 1 2	0 0 1 0 0	40 35 15 39 33 32
Nevada FG 3FG FT R F TP A Coleman * 2.10 1.6 2.2 3 3 7 4 Davidson * 6.10 0.2 2.4 5 4 1 1 Hymes * 0.1 0.0 2.4 1 5 2 0 Lucos * 4.9 2.4 5.6 5 4 15 2 Blockshear * 8.15 0.0 6.12 4 4 22 1 Foster 0.1 0.0 2.2 6 2 2 4 Rolison 2.3 0.0 0.0 2 2 4 2	3 3 0 1 6	2 1 0 1 2 0	0 0 1 0 0	40 35 15 39 33 32 18
Nevada FG 3FG FT R F TP A Coleman * 2·10 1-6 2·2 3 3 7 4 Dovidson * 6·10 0·2 2·4 5 4 1 1 Hymes * 0·1 0·0 2·4 1 5 2 0 Lucos * 4·9 2·4 5-6 5 4 15 2 Blockshear * 8·15 0·0 6·12 4 4 22 1 Foster 0·1 0·0 2·2 6 2 2 4 Rolison 2·3 0·0 0·0 2 2 4 2 McIntosh 1·2 0·1 0·0 1 1 2 0	3 0 1 6 1 1	2 1 0 1 2 0 2	0 0 1 0 0 0 0	40 35 15 39 33 32 18 9

Halftime: Nevada 30, San Diego State 27. FG%: Nevada 46.2, San Diego State 40.8. 3FG%: Nevada 23.1, San Diego State 15.8. FT%: San Diego State 85.2, Nevada 59.4. Officials: Gregory Nixon. Maraues Petitiarew. Deldre Carr. Technicals: None.



GAME 25 San Diego State 71 Colorado State 55

Feb. 13, 2024 | San Diego, Calif. Viejas Arena | Att.:12,414

SAN DIEGO — San Diego State overcame a 14-point halftime deficit with a dominant second half to beat Colorado State, 71-55, on Tuesday night. It matches the Aztecs' largest deficit overcome in a victory this season.

The night's scoring started with a Jaedon LeDee dunk on the first possession of the game, but Colorado State responded with a 14-0 scoring run to take a double-digit lead within the first three and a half minutes. The Rams ultimately carried a 14-point lead into the break, giving SDSU their largest halftime deficit in a game this season.

In a tale of two halves, the Scarlet and Black outscored Colorado State 40-11 in the second half on their way to the 16-point victory. It is the second time this season the Aztecs have overcome a 14-point deficit in a victory, while the 11 second half points allowed is the fewest in a half this year.

With 9:47 left in regulation, a pair of Jay Pal free throws gave San Diego State their first lead since the first possession of the game. From that point on, the defense surrendered just three points to the Rams ending the game on an 18-3 scoring run.

LeDee was the second half spark after missing majority of the first 20 minutes due to early foul trouble. The senior forward put up 21 points in the second half, including 14 of the team's first 16. His 27 total points led all scorers.

Lamont Butler recorded the first double-double of his career with 11 points and a career-high 10 rebounds. He also had three of SDSU's eight steals. Darrion Trammell was the third and final Aztec in double-figures, scoring 11 points and adding a game-high five assists

San Diego State remains at home to close out the week as they welcome New Mexico to Viejas Arena on Friday night. Tip-off will be at 7 p.m. on FS1.

Colorado S	tate	FG	3FG	FT	R	F	TP	Α	TO	S	В	MP
Scott	*	1-3	0-0	2-2	6	5	4	1	1	1	0	17
Cartier	*	4-5	0-0	4-5	1	2	12	2	1	1	0	22
Strong	*	5-12	3-7	1-2	3	2	14	2	0	0	0	29
Stevens	*	4-13	3-6	0-0	4	1	- 11	5	2	1	_1_	35
Clifford	*	4-11	1-5	1-2	4	3	10	0	5	1	2	34
Mbemba		0-0	0-0	1-2	0	5	1_	0	1	0	0	11
<u>Palmer</u>		0-2	0-2	0-0	2	3	0	1	0	2	0	23
Lake		1-5	1-4	0-0	2	0	3	0	3	2	0	22
Evans		0-0	0-0	0-0	0	1	0	1	0	1_	0	5
Jackson		0-0	0-0	0-0	0	0	0	0	0	0	0	1
Payne		0-1	0-0	0-0	0	0	0	0	0	0	0	1
Johnson		0-1	0-1	0-0	0	0	0	0	0	0	0	1
TEAM					2				0			
Totals		19-53	8-25	9-13	24	23	55	12	13	9	3	200
C D.												
<u>San viego</u>	Sta	te FG	3FG	FT	R	F	TP	A	TO	S	В	MP
Parrish	*	te FG 2-8	3FG 0-2	1-2	R 5	3	5	3	TO	<u> </u>	<u>B</u>	MP 25
	*	2-8 10-14		1-2 7-11	5 6	3 2	5 27	3	1	1	1	25 26
Parrish LeDee Butler	*	2-8 10-14 3-7	0-2	1-2	5 6 10	3 2 0	5 27 11	3 0 1	1	1	1	25 26 34
Parrish LeDee	* * *	2-8 10-14 3-7 4-11	0-2 0-0 0-1 3-6	1-2 7-11 5-6 0-0	5 6 10 3	3 2 0 2	5 27 11 11	3 0 1 5	1 1 1 4	1 1 3 1	1 1 0	25 26 34 33
Parrish LeDee Butler Trammell Waters	*	2-8 10-14 3-7 4-11 1-6	0-2 0-0 0-1	1-2 7-11 5-6 0-0 2-2	5 6 10 3 6	3 2 0 2	5 27 11 11 4	3 0 1 5	1 1 1 4 3	1 1 3 1	1 1 0 0	25 26 34 33 22
Parrish LeDee Butler Trammell	* * *	2-8 10-14 3-7 4-11 1-6 1-1	0-2 0-0 0-1 3-6 0-3 0-0	1-2 7-11 5-6 0-0 2-2 1-2	5 6 10 3 6 7	3 2 0 2 1 2	5 27 11 11 4 3	3 0 1 5 2 2	1 1 1 4 3 2	1 3 1 1 0	1 1 0 0 0	25 26 34 33 22 21
Parrish LeDee Butler Trammell Waters Pal Byrd	* * *	2-8 10-14 3-7 4-11 1-6 1-1	0-2 0-0 0-1 3-6 0-3 0-0 1-2	1-2 7-11 5-6 0-0 2-2 1-2 2-2	5 6 10 3 6 7	3 2 0 2 1 2	5 27 11 11 4 3	3 0 1 5	1 1 1 4 3 2	1 1 3 1 1 0	1 1 0 0 0 0	25 26 34 33 22 21
Parrish LeDee Butler Trammell Waters Pal Byrd Saunders	* * *	2-8 10-14 3-7 4-11 1-6 1-1 1-2 2-5	0-2 0-0 0-1 3-6 0-3 0-0 1-2 1-3	1-2 7-11 5-6 0-0 2-2 1-2 2-2 0-0	5 6 10 3 6 7 1 2	3 2 0 2 1 2 0 3	5 27 11 11 4 3 5	3 0 1 5 2 2 0	1 1 1 4 3 2 1	1 1 3 1 1 0	1 1 0 0 0 0 3	25 26 34 33 22 21 10
Parrish LeDee Butler Trammell Waters Pal Byrd	* * *	2-8 10-14 3-7 4-11 1-6 1-1 1-2 2-5 0-0	0-2 0-0 0-1 3-6 0-3 0-0 1-2 1-3 0-0	1-2 7-11 5-6 0-0 2-2 1-2 2-2 0-0	5 6 10 3 6 7 1 2	3 2 0 2 1 2 0 3 2	5 27 11 11 4 3 5 5	3 0 1 5 2 2 0 1	1 1 1 4 3 2 1 0	1 1 3 1 1 0 1 0	1 1 0 0 0 3 0 0	25 26 34 33 22 21 10 12
Parrish LeDee Butler Trammell Waters Pal Byrd Saunders	* * *	2-8 10-14 3-7 4-11 1-6 1-1 1-2 2-5 0-0	0-2 0-0 0-1 3-6 0-3 0-0 1-2 1-3	1-2 7-11 5-6 0-0 2-2 1-2 2-2 0-0	5 6 10 3 6 7 1 2	3 2 0 2 1 2 0 3 2	5 27 11 11 4 3 5 5 0	3 0 1 5 2 2 0 1 0	1 1 4 3 2 1 0	1 1 3 1 1 0 1 0 0	1 1 0 0 0 3 0 0 0	25 26 34 33 22 21 10 12 10 3
Parrish LeDee Butler Trammell Waters Pal Byrd Saunders Heide	* * *	2-8 10-14 3-7 4-11 1-6 1-1 1-2 2-5 0-0 0-0	0-2 0-0 0-1 3-6 0-3 0-0 1-2 1-3 0-0 0-0 0-0	1-2 7-11 5-6 0-0 2-2 1-2 2-2 0-0 0-0	5 6 10 3 6 7 1 2 1 0	3 2 0 2 1 2 0 3 2 2 2	5 27 11 11 4 3 5 5 0 0	3 0 1 5 2 2 2 0 1 0	1 1 4 3 2 1 0 1	1 1 3 1 1 0 1 0 0 0	1 1 0 0 0 3 0 0 0	25 26 34 33 22 21 10 12 10 3
Parrish LeDee Butler Trammell Waters Pal Byrd Saunders Heide Johnson Jr.	* * *	2-8 10-14 3-7 4-11 1-6 1-1 1-2 2-5 0-0	0-2 0-0 0-1 3-6 0-3 0-0 1-2 1-3 0-0 0-0	1-2 7-11 5-6 0-0 2-2 1-2 2-2 0-0 0-0	5 6 10 3 6 7 1 2	3 2 0 2 1 2 0 3 2 2 0	5 27 11 11 4 3 5 5 0 0	3 0 1 5 2 2 0 1 0 0	1 1 4 3 2 1 0	1 1 3 1 0 1 0 0 0 0	1 1 0 0 0 3 0 0 0	25 26 34 33 22 21 10 12 10 3 1
Parrish LeDee Butler Trammell Waters Pal Byrd Saunders Heide Johnson Jr. Alger	* * *	2-8 10-14 3-7 4-11 1-6 1-1 1-2 2-5 0-0 0-0 0-0 0-0	0-2 0-0 0-1 3-6 0-3 0-0 1-2 1-3 0-0 0-0 0-0 0-0	1-2 7-11 5-6 0-0 2-2 1-2 2-2 0-0 0-0	5 6 10 3 6 7 1 2 1 0	3 2 0 2 1 2 0 3 2 2 0 0 0	5 27 11 11 4 3 5 5 0 0	3 0 1 5 2 2 0 1 0 0 0	1 1 4 3 2 1 0 1 0 0	1 1 3 1 0 1 0 0 0 0	1 1 0 0 0 3 0 0 0 0 0	25 26 34 33 22 21 10 12 10 3 1 1
Parrish LeDee Butler Trammell Waters Pal Byrd Saunders Heide Johnson Jr. Alger Lawin	* * *	2-8 10-14 3-7 4-11 1-6 1-1 1-2 2-5 0-0 0-0 0-0	0-2 0-0 0-1 3-6 0-3 0-0 1-2 1-3 0-0 0-0 0-0	1-2 7-11 5-6 0-0 2-2 1-2 2-2 0-0 0-0 0-0	5 6 10 3 6 7 1 2 1 0	3 2 0 2 1 2 0 3 2 2 0	5 27 11 11 4 3 5 5 0 0	3 0 1 5 2 2 0 1 0 0	1 1 4 3 2 1 0 1	1 1 3 1 0 1 0 0 0 0	1 0 0 0 3 0 0 0 0	25 26 34 33 22 21 10 12 10 3 1
Parrish LeDee Butler Trammell Waters Pal Byrd Saunders Heide Johnson Jr. Alger Lawin Davis	* * *	2-8 10-14 3-7 4-11 1-6 1-1 1-2 2-5 0-0 0-0 0-0 0-0	0-2 0-0 0-1 3-6 0-3 0-0 1-2 1-3 0-0 0-0 0-0 0-0	1-2 7-11 5-6 0-0 2-2 1-2 2-2 0-0 0-0 0-0 0-0	5 6 10 3 6 7 1 2 1 0 1	3 2 0 2 1 2 0 3 2 2 0 0 0	5 27 11 11 4 3 5 5 0 0	3 0 1 5 2 2 0 1 0 0 0	1 1 4 3 2 1 0 1 0 0	1 1 3 1 0 1 0 0 0 0	1 1 0 0 0 3 0 0 0 0 0	25 26 34 33 22 21 10 12 10 3 1 1

Halftime: Colorado State 44, San Diego State 30. FG%: San Diego State 44.4, Colorado State 33.8. 3FG%: Colorado State 32.0, San Diego State 29.4. FT%: San Diego State 72.0, Colorado State 69.2. Officials: DJ Carstensen, Randy Richardson, Bill Vinovich. Technicals: Colorado State Coach (2nd, 5:42).



GAME 26 San Diego State 81 New Mexico 70

Feb. 16, 2024 | San Diego, Calif. Viejas Arena | Att.: 12,414

SAN DIEGO — Jaedon LeDee's 23 points and career-high four steals led San Diego State past New Mexico 81-70 at Steve Fisher Court at Viejas Arena on Friday evening to extend SDSU's home winning streak to 19 games, the longest active streak in the nation.

Lamont Butler chipped in 13 points and three steals and Elijah Saunders added 12 for the Aztecs (20-6, 9-4 Mountain West). Eight of Saunders' 12 points came on an individual 8-2 run for him to help SDSU pull away late in the second half. Jay Pal grabbed seven rebounds to lead San Diego State while taking three steals of his own, a season-high. Sophomore Miles Byrd had a career-high four blocks and matched a career-high with six assists, becoming the first Aztec to accomplish the feat since at least 1996-97.

When asked about Saunders' stretch, Head Coach Brian Dutcher said: "Elijah Saunders hit critical threes for us in that stretch, and unafraid, he stepped up. He was open, he let it go. Those were important baskets he made."

Jaelen House had 22 points to lead the way for New Mexico (20-6, 8-5). JT Toppin (18 points, ten rebounds) and Mustapha Amzil (10 points, 11 rebounds) logged double-doubles and Donovan Dent scored 11 for the Lobos.

San Diego State shot 61.5% in the first half to take a 39-28 lead into the break. The Aztecs' defense held New Mexico to just 35.5% from the field and 22.7% from deep in the game while SDSU shot 56.9% and 41.2% from beyond the arc. New Mexico was better from the free throw line (91.3%-69.6).

SDSU's bench played a big role in the victory, outscoring New Mexico's reserves 25-15 while San Diego State's defense blocked six shots to the Lobos' O. Each team was sloppy with the ball as the Aztecs turned it over 20 times and New Mexico did so 19 times. SDSU spread the ball around, with every player who saw the court making at least one basket and the team totaling 20 assists on 29 made baskets.

San Diego State hits the road next week, playing at Utah State at 7 p.m. MT (6 p.m. PT) on Tuesday. The game will be televised on CBS Sports Network and can be heard on San Diego Sports 760.



GAME 27 Utah State 68 No. 19 San Diego State 63

Feb. 20, 2024 | Logan Utah Dee Glenn Smith Spectrum | Att.: 9,233

LOGAN, Utah — Darius Brown II scored a season-high 25 points as Utah State survived a late run by No. 19 San Diego State to win 68-63 on Tuesday night.

Jaedon LeDee led the Aztecs (20-7, 9-5) with 23 points and tied for the team lead with six rebounds. Reese Waters added 11 points and three assists while Miles Byrd scored 10 points including a pair of dunks

Great Osobor matched his career high with seven assists while adding 17 points and seven rebounds for the Aggies (22-5, 10-4). Mason Falslev chipped in 10 points to reach doubles figures for 11th State

San Diego State trailed 31-26 at halftime and Utah State pushed its lead to 58-49 with 7:52 remaining. The Aztecs responded with a 9-1 run including seven points from LeDee to make it a one-point game with 4:47 left.

The Aggies pulled away from there with SDSU not making another field goal until it cut the lead to five with three seconds remaining.

"We haven't made enough timely plays down the stretch. That's usually what the difference is," said Head Coach Brian Dutcher after the game. "You've got to make a timely play or two and I've watched them blow teams out in here. We fought. We held them to a pretty decent point total, 68 points when they're averaging close to 80 in here."

Utah State outshot the Aztecs from the field (49.0%-42.9%) and from the beyond the arc (31.8%-15.8%) while San Diego State was better from the free throw line (80.0%-73.3%).

San Diego State outscored Utah State off turnovers (20-7) and in bench points (28-6) but the Aggies scored more in the paint (36-26)

San Diego State will play at Fresno State on Saturday in SDSU's final weekend game of the regular season. With a 7 p.m. PT tip time, the game will be broadcast on CBS Sports Network and San Diego Sports 760.

New Mexico	FG	3FG	FT	R	F	TP	Α	TO	s	В	MP
	* 7-10	0-0	4-4	10	4	18	0	1	1	0	30
	* 1-4	0-0	0-0	2	4	2	0	- 1	0	0	14
Dent	* 3-10	0-0	5-5	2	3	11	2	6	3	0	32
Mashburn, Jr.	* 1-10	0-6	0-0	2	0	2	1	2	0	0	24
House	* 6-13	3-7	7-9	3	0	22	2	5	4	0	34
Amzil	2-5	1-2	5-5	-11	3	10	0	2	1	0	30
Baker Jr.	1-6	1-5	0-0	0	1	3	0	1	0	0	18
<u>Washington</u>	1-4	0-2	0-0	0	2	2	0	0	0	0	13
Forsling	0-0	0-0	0-0	0	0	0	0	0	0	0	2
Mushila	0-0	0-0	0-0	_1_	0	0	_1_	0	2	0	4
TEAM				2				1			
Totals	22-62	5-22	21-23	33	18	70	6	10	11	0	200
ioiuis	77-07	J-22	21-23	აა	10	70	0	19	11	U	200
							-			-	
San Diego S	itate FG	3FG	FT	R	F	TP	A	TO	s	В	MP
San Diego S Parrish	tate FG * 3-6	3FG	FT 0-0	R	F	TP 7	A	TO	S	B	MP 29
San Diego S Parrish Pal	* 3-6 * 2-6	3FG 1-3 0-1	FT 0-0 2-6	R 3	F 3	TP 7	A	TO 0 4	S 0 3	B 0	MP 29 21
San Diego S Parrish Pal LeDee	state FG * 3-6 * 2-6 * 7-10	3FG 1-3 0-1 1-2	FT 0-0 2-6 8-11	R	F	TP 7 6 23	A 4 2	TO	S	B	MP 29 21 35
San Diego S Parrish Pal LeDee Butler	* 3-6 * 2-6 * 7-10 * 5-9	3FG 1-3 0-1 1-2 1-3	FT 0-0 2-6 8-11 2-2	R 3 7 3	F 3 4 2	TP 7	A 4 2 2 2	70 0 4 2	\$ 0 3 4	B 0 0 0	MP 29 21 35 28
San Diego S Parrish Pal LeDee Butler	* 3-6 * 2-6 * 7-10 * 5-9	3FG 1-3 0-1 1-2	FT 0-0 2-6 8-11	R 3 7 3	F 3 4 2	7 6 23 13	A 4 2 2 1	10 0 4 2 3	\$ 0 3 4 3	B 0 0 0 0	MP 29 21 35 28 21
San Diego S Parrish Pal LeDee Butler Trammell Waters	* 3-6 * 2-6 * 7-10 * 5-9 * 2-5	3FG 1-3 0-1 1-2 1-3 1-3	FT 0-0 2-6 8-11 2-2 2-2	R 3 7 3 2 4	F 3 4 2 2 3 5	TP 7 6 23 13 7	A 4 2 2 1 1 4	70 0 4 2 3	\$ 0 3 4 3 0	B 0 0 0 0 0	MP 29 21 35 28
San Diego S Parrish Pal LeDee Butler Trammell	* 3-6 * 2-6 * 7-10 * 5-9 * 2-5 3-4	3FG 1-3 0-1 1-2 1-3 1-3 0-0	FT 0-0 2-6 8-11 2-2 2-2 2-2	R 3 7 3 2 4	F 3 4 2 3 5 1	TP 7 6 23 13 7 8	A 4 2 2 1 4 1	10 0 4 2 3 2 3	\$ 0 3 4 3 0	B 0 0 0 0	MP 29 21 35 28 21 25
San Diego S Parrish Pal LeDee Butler Trammell Waters Byrd	* 3-6 * 2-6 * 7-10 * 5-9 * 2-5 3-4	3FG 1-3 0-1 1-2 1-3 1-3 0-0	FT 0-0 2-6 8-11 2-2 2-2 2-2 0-0	R 3 7 3 2 4 1	F 3 4 2 3 5 1 1	TP 7 6 23 13 7 8 8 3	A 4 2 2 1 1 4 1 6	70 0 4 2 3 2 3	\$ 0 3 4 3 0 0	B 0 0 0 0 0 0	29 21 35 28 21 25
San Diego S Parrish Pal LeDee Butler Trammell Waters Byrd Saunders	* 3-6 * 2-6 * 7-10 * 5-9 * 2-5 3-4 1-2 5-8	3FG 1-3 0-1 1-2 1-3 1-3 0-0 1-1 2-4	FT 0-0 2-6 8-11 2-2 2-2 0-0 0-0	R 3 7 3 2 4 1 2 3	F 3 4 2 3 5 1 1 3	TP 7 6 23 13 7 8 3 12	A 4 2 2 1 1 4 1 6 0	70 0 4 2 3 2 3 3 3	\$ 0 3 4 3 0 0	B 0 0 0 0 0 0 0 0 0 4 0 0	29 21 35 28 21 25 17

Halftime: San Diego State 39, New Mexico 28. FG%: San Diego State 56.9, New Mexico 35.5. 3FG%: San Diego State 41.2, New Mexico 22.7. FT%: New Mexico 91.3, San Diego State 69.6. Officials: Michael Irving, Michael Red, Eric Curry. Technicals: Parrish, San Diego State (14:21, 2nd), Washington, New Mexico (14:21, 2nd), New Mexico Coach (2nd, 11:17).

San Diego	State	e 16	316	FI	K	t_	11	Α_	10	٠.	B	MP
Parrish	*	1-7	0-2	0-0	3	2	2	2	0	0	1	25
Pal	*	1-3	0-2	2-2	6	3	4	1	0	0	0	17
<u>LeDee</u>	*	8-13	0-0	7-9	6	3	23	0	1	0	0	33
Butler	*	0-5	0-3	0-0	2	3	0	0	3	2	0	23
Trammell	*	3-5	0-1	0-0	0	_1_	6	3	2	2	0	26
Waters		4-8	1-4	2-2	3	2	-11	3	_1_	0	0	26
Saunders		2-6	1-4	0-0	5	2	5	0	0	0	0	19
Heide		1-2	0-0	0-0	3	1	2	0	1	0	0	11
Byrd		4-7	1-3	1-2	3	2	10	2	1	2	0	20
TÉAM					3				0			
Totals		24-56	3-19	12-15	34	19	63	11	9	6	1	200
Utah Stat	e	FG	3FG	FT	R	F	TP	Α	TO	s	В	MP
Utah Stat Osobor	e		3FG 0-1		R	F 2	TP	A	TO	S	B	MP 38
Utah Stat Osobor Johnson		FG 7-10 3-4		FT 3-5 0-0								38
Osobor .	*	7-10	0-1	3-5	7	2	17		2	2	2	
Osobor Johnson Martinez	*	7-10 3-4	0-1 0-1	3-5 0-0	7 4	2	17 6	7	2	2	2	38 25 34
Osobor Johnson Martinez Brown II	*	7-10 3-4 2-11	0-1 0-1 0-4	3-5 0-0 0-0	7 4 6	2 2 3	17 6 4	7	2 0 2	2 0 1	0	38 25 34 39
Osobor Johnson Martinez	* * *	7-10 3-4 2-11 8-13	0-1 0-1 0-4 5-9	3-5 0-0 0-0 4-4	7 4 6 4	2 2 3 0	17 6 4 25	7 1 3 2	2 0 2 2	2 0 1	2 0 0	38 25 34
Osobor Johnson Martinez Brown II Falslev Sakho	* * *	7-10 3-4 2-11 8-13 3-9	0-1 0-1 0-4 5-9 1-5	3-5 0-0 0-0 4-4 3-4	7 4 6 4 3	2 2 3 0 2	17 6 4 25 10	7 1 3 2 2	2 0 2 2 4	2 0 1 0	2 0 0 0	38 25 34 39 31
Osobor Johnson Martinez Brown II Falslev	* * *	7-10 3-4 2-11 8-13 3-9 1-1	0-1 0-1 0-4 5-9 1-5 0-0	3-5 0-0 0-0 4-4 3-4 0-0	7 4 6 4 3	2 2 3 0 2 4	17 6 4 25 10 2	7 1 3 2 2 0	2 0 2 2 4 0	2 0 1 0 0	2 0 0 0 0	38 25 34 39 31 16
Osobor Johnson Martinez Brown II Falslev Sakho Uduje	* * * * *	7-10 3-4 2-11 8-13 3-9 1-1	0-1 0-1 0-4 5-9 1-5 0-0 1-2	3-5 0-0 0-0 4-4 3-4 0-0	7 4 6 4 3 2 3	2 2 3 0 2 4	17 6 4 25 10 2	7 1 3 2 2 0	2 0 2 2 4 0	2 0 1 0 0	2 0 0 0 0	38 25 34 39 31 16
Osobor Johnson Martinez Brown II Falslev Sakho Uduje TEAM	* * * * *	7-10 3-4 2-11 8-13 3-9 1-1 1-3	0-1 0-1 0-4 5-9 1-5 0-0 1-2	3-5 0-0 0-0 4-4 3-4 0-0 1-2	7 4 6 4 3 2 3 2	2 2 3 0 2 4	17 6 4 25 10 2 4	7 1 3 2 2 0	2 0 2 2 4 0 0	2 0 1 0 0 0	2 0 0 0 0	38 25 34 39 31 16 16

Halftime: Utah State 31, San Diego State 26. FG%: Utah State 49.0, San Diego State 42.9. 346%: Utah State 31.8, San Diego State 15.8. FT%: San Diego State 80.0, Utah State 73.3 Officials: Greg Nixon, Verne Harris, Chance Moore. Technicals: Sakho, Utah State (14:28, 2nd) Waters, San Diego State (10:16, 2nd).



No. 19 San Diego State 73 Fresno State 41

Feb. 24, 2023 | Fresno, Calif. Save Mart Center | Att.: 6.452

FRESNO, Calif. — No. 19-ranked San Diego State scored the first 12 points of the game and did not look back from there as it dismantled Fresno State 73-41 at Save Mart Center in Fresno, Calif., on Saturday night.

San Diego State (21-7, 10-5 Mountain West Conference) has won three of its last four.

Jaedon LeDee finished with 22 points on 8-of 11 shooting including 15 points in the first half and grabbed 11 rebounds for his 10th double-double of the season. He is the first Aztecs player to accomplish the feat since Jalen McDaniels in 2018-19. LeDee also had a season-high three blocks.

Jay Pal added 14 points for the Aztecs highlighted by a pair of dunks, Reese Waters had 12 and Micah Parrish 10.

It was the second straight double-digit loss for Fresno State (11-16, 4-10), which had a 27-point loss to the Aztecs on Jan. 3.

Isaiah Hill led the Bulldogs with 12 points. Xavier DuSell added 10.

San Diego State opened on a 29-5 run and led 42-16 at the break. LeDee was 5 of 7 from the floor, made all four of his free throws and grabbed eight rebounds in the first half. Fresno State shot 24% (6 of 25) and missed 11 of 13 3-point attempts before the break. The Bulldogs' 16 points in the first half was the second lowest total in a half allowed by SDSU on the season. The Aztecs also grabbed 25 rebounds and had eight assists to go with five blocks in the opening period.

The Aztecs outscored Fresno State 28-12 in the paint, 14-8 on second chance points, 17-0 on the fast break and 18-2 off the bench. SDSU also finished ahead of the Bulldogs in rebounds (52-34), assists (13-3) and blocks (9-4). San Diego State shot better in all three facets of the game: from the floor (41.8%-24.6%), from deep (29.6%-18.5%) and from the line (81.8%-66.7%).

San Diego State hosts San Jose State on Tuesday night on Steve Fisher Court at Viejas Arena. The Aztecs' Black History Month Celebration game will be broadcast on CBS Sports Network and San Diego Sports 760.

San Diego	Stat	e FG	3FG	FT	R	F	TP	Α	TO	S	В	MP
Parrish	*	3-10	2-5	2-2	7	2	10	- 1	1	1	1	24
Pal	*	6-9	0-1	2-3	5	-1	14	0	0	0	0	23
LeDee	*	8-11	1-1	5-6	11	1	22	2	0	0	3	26
Butler	*	1-6	0-2	0-0	5	2	2	3	1	1	1	19
Trammell	*	3-7	1-4	0-0	2	1	7	6	0	1	0	33
Waters		5-11	2-6	0-0	3	_1_	12	0	1_	0	0	24
Saunders		1-5	1-4	0-0	3	2	3	_1_	0	0	0	13
Byrd		1-3	1-2	0-0	3	0	3	0	1	0	_1_	12
Heide		0-2	0-0	0-0	5	1	0	0	0	0	2	12
Davis		0-1	0-1	0-0	0	2	0	0	0	0	0	5
Johnson Jr.		0-1	0-0	0-0	1	0	0	0	0	0	1	4
Alger		0-0	0-0	0-0	0	0	0	0	0	0	0	2
Lawin		0-0	0-0	0-0	0	0	0	0	0	0	0	2
<u>Schwarz</u>		0-1	0-1	0-0	1	0	0	0	0	0	0	2
TEAM					6				_1_			
Totals		28-67	8-27	9-11	52	13	73	13	5	3	9	200
Fresno Sto	ıte	FG	3FG	FT	R	F	TP	Α	TO	s	В	MP
Hill	*	5-14	1-6	1-2	3	ì	12	1	0	2	0	35
Weaver	*	1-6	0-2	1-2	3	0	3	2	0	0	2	28
Pope	*	2-11	2-6	3-4	5	3	9	0	1	2	0	31
Colimerio	*	2-4	0-1	1-2	8	3	5	0	1	0	0	31
DuSell	*	4-13	2-10	0-0	3	- 1	10	0	2	0	- 1	38
Taveras		0-4	0-0	0-0	2	0	0	0	2	0	1	10
Geneste Jr.		0-1	0-0	2-2	1	1	2	0	0	0	0	8
Vasquez Jr.		0-2	0-2	0-0	2	0	0	0	0	0	0	7
Courtney		0-2	0-0	0-0	3	2	0	0	1	0	0	12
TFΔM					4				n			

Halftime: San Diego State 42, Fresno State 16. FG%: San Diego State 41.8, Fresno State 24.6. 3FG%: San Diego State 29.6, Fresno State 18.5. FT%: San Diego State 81.8, Fresno State 66.7 Officials: Bill Vinovich, Kristyne Esparza, Michael Mojica. Technicals: None.

14-57 5-27 8-12 34 11

Totals



GAME 29

No. 20 San Diego State 72 San Jose State 64

Feb. 27, 2024 | San Diego, Calif Vieigs Arena | Att.: 12.414

SAN DIEGO — Jaedon LeDee had 27 points - 21 in the second half - and 11 rebounds for No. 20 San Diego State, which held off last-place San Jose State 72-64 on Tuesday night to keep pace in the tight Mountain West Conference race.

The defending regular-season and MWC Tournament champion Aztecs (22-7, 11-5) beat the Spartans for the 13th straight time to remain just behind conference co-leaders Utah State and Boise State. The Aztecs get six days off before playing at UNLV next Tuesday night and then finishing the regular season at home against Boise State on March 8.

LeDee helped the Aztecs to a 52-35 lead midway through the second half before the Spartans clawed back to 57-52. He rebounded Micah Parrish's missed 3-pointer and then had a steal and slam dunk as part of a three-point play to give SDSU a 62-54 advantage.

LeDee finished with his 11th double-double of the season.

"He's a dangerous player and to his credit, everybody knows it, and he still ends up with another double-double," Aztecs coach Brian Dutcher said. "That's a first-team All-American to me."

Dutcher called it "a quiet 27" for LeDee.

"He did it however he could. He rebounded the ball and got some putbacks, he ran the floor, got some baskets, and he scored a lot of different ways, which good players do. It's not just one-dimensional scoring," the coach said.

A 3-pointer by Alvaro Cardenas and a putback by Latrell Davis pulled the Spartans to 64-60 with 2:20 to ao.

Elijah Saunders had 10 points for SDSU, including a huge dunk with 50 seconds left following a San Jose State turnover to give the Aztecs a 66-60 lead. They made six free throws in the final 31 seconds.

Myron Amey Jr. scored 17 points for San Jose State (9-20, 2-14), and Trey Anderson had 14.

LeDee, continually pounded inside by double teams, made a turnaround jumper and a bank shot in the opening minute of the second half, giving the Aztecs a 33-22 lead. He then scored five points during a 15-2 run that pushed it to 52-35.

The Aztecs remained in The Associated Press Top 25 for a second straight week, dropping just one spot after a week in which they lost 68-63 at Utah State and won 73-41 at Fresno State.

San Jose Sto	ate	FG	3FG	FT	R	F	TP	Α	TO	s	В	MP
Gorener	*	3-7	0-3	0-0	3	3	6	1	2	0	0	33
T. Anderson	*	7-15	0-4	0-0	6	3	14	2	1	0	2	36
Seixas	*	1-1	1-1	0-0	3	4	3	0	0	0	_1_	12
Amey Jr.	*	6-14	5-9	0-0	10	3	17	4	4	1	0	33
Cardenas	*	4-12	3-8	0-0	1	3	-11	2	1	1	0	36
Davis		6-11	0-3	1-2	3	1	13	0	0	1	0	26
Humer		0-0	0-0	0-0	2	2	0	0	0	0	2	11
Mitchell Jr.		0-1	0-1	0-0	2	_1_	0	_1_	_1_	0	0	14
TEAM					_1_				_1_			
Totals		27-61	9-29	1-2	31	20	64	10	10	3	5	200
San Diego S	Sta	te FG	3FG	FT	R	F	TP	A	TO	s	В	MP
San Diego S Parrish	Sta *	te FG 3-6	3FG	FT 2-2	R	F 2	TP 9	A	TO	S	B	MP 29
Parrish	*	3-6	1-4	2-2	0	2	9		0	0	1	29
Parrish Pal	*	3-6 1-4	1-4 0-1	2-2 1-3	0	2	9	1 1	0	0	1	29 15
Parrish Pal LeDee	* *	3-6 1-4 9-16	1-4 0-1 0-0	2-2 1-3 9-11	0 3 11	1	9 3 27	1 1 0	0 1 3	0 0 2	0	29 15 35
Parrish Pal LeDee Butler	* * *	3-6 1-4 9-16 3-10	1-4 0-1 0-0 1-5	2-2 1-3 9-11 0-0	0 3 11 3	1 1	9 3 27 7	1 0 3	0 1 3 1	0 0 2 1	0 0 1	29 15 35 27
Parrish Pal LeDee Butler Trammell	* * *	3-6 1-4 9-16 3-10 0-3	1-4 0-1 0-0 1-5 0-3	2-2 1-3 9-11 0-0 0-0	0 3 11 3 4	1 1 1 0	9 3 27 7 0	1 0 3 8	0 1 3 1 3	0 0 2 1 0	1 0 0 1	29 15 35 27 32
Parrish Pal LeDee Butler Trammell Waters	* * *	3-6 1-4 9-16 3-10 0-3 1-6	1-4 0-1 0-0 1-5 0-3 1-2	2-2 1-3 9-11 0-0 0-0 2-2	0 3 11 3 4 6	2 1 1 1 0 0	9 3 27 7 0 5	1 0 3 8 3	0 1 3 1 3 0	0 0 2 1 0	1 0 0 1 0	29 15 35 27 32 19
Parrish Pal LeDee Butler Trammell Waters Saunders	* * *	3-6 1-4 9-16 3-10 0-3 1-6 4-7	1-4 0-1 0-0 1-5 0-3 1-2 2-4	2-2 1-3 9-11 0-0 0-0 2-2 0-0	0 3 11 3 4 6 2	2 1 1 1 0 0	9 3 27 7 0 5	1 0 3 8 3	0 1 3 1 3 0	0 0 2 1 0 0	1 0 0 1 0 0	29 15 35 27 32 19 22
Parrish Pal LeDee Butler Trammell Waters Saunders Byrd	* * *	3-6 1-4 9-16 3-10 0-3 1-6 4-7 2-4	1-4 0-1 0-0 1-5 0-3 1-2 2-4 0-1	2-2 1-3 9-11 0-0 0-0 2-2 0-0 2-2	0 3 11 3 4 6 2 4	1 1 1 0 0	9 3 27 7 0 5 10	1 0 3 8 3 0	0 1 3 1 3 0	0 0 2 1 0 0 0	0 0 1 0 0 0 0	29 15 35 27 32 19 22 16

Halftime: San Diego State 29, San Jose State 22. FG%: San Jose State 44.3, San Diego State 43.1. 3FG%: San Jose State 31.0, San Diego State 25.0. FT%: San Diego State 77.3, San Jose State 31.0, Officials: Mike Littlewood Deron White Scratt Brown Technicals: None



GAME 30

UNLV 62 No. 21 San Diego State 58

March 5, 2024 | Las Vegas, Nev. Thomas & Mack Center | Att.: 7,911

LAS VEGAS — Lamont Butler scored five points over the final 1:06 to tie a game that No. 21-ranked San Diego State once trailed by 17, but it was not enough as the Aztecs fell to UNLV 62-58 at the Thomas & Mack Center in Las Vegas on Tuesday night.

Elijah Saunders led San Diego State (22-8, 11-6 Mountain West) with 14 points, one of four Aztecs to score in double figures. Saunders' four three-pointers were a career-high. Jaedon LeDee added 12 points and seven rebounds while Micah Parrish scored 11 points and Butler put up ten and four steals. Jay Pal also had seven rebounds for SDSU and Darrion Trammell tallied seven assists and four swipes for the Scarlet and Black.

"It felt good," said Saunders on his shooting. "My shots have been feeling really good lately. I was in rhythm."

It was the fourth win against a ranked team for the surging Rebels (19-10, 12-5), who have won 10 of 11 overall. Keylan Boone had 16 points and 11 rebounds. Dedan Thomas led UNLV with 19 points.

San Diego State has dominated this rivalry in recent years, beating the Rebels in 37 of the previous 48 meetings including 13 of 14 at the Thomas & Mack Center.

UNLV took an early 27-10 lead to begin the game but the Aztecs got back into contention, going on a 13-1 run to close the gap to five points.

The Rebels held onto the lead until Lamont Butler made a 3 and then stole the ball and put in a layup to tie it at 58 with 44.6 seconds left.

Thomas then answered with a jumper with 18 seconds remaining to put UNLV back in front, and Kalib Boone blocked Micah Parrish's 3-point attempt. Thomas' two free throws with 6.5 seconds remaining sealed the victory.

SDSU was dominant on the offensive glass, matching a season-high by grabbing 20 offensive rebounds. The Aztecs spread the ball around, earning 14 assists on 18 made baskets. San Diego State also had ten steals defensively to UNLY's seven.

The Rebels shot better from the field (40.0%-28.1%) and from beyond the arc (44.4%-33.3%) while the Aztecs were better from the free throw line (73.3%-66.7%).

San Diego State wraps up its regular season with one last game at Viejas Arena on Friday night against Boise State. The game is scheduled for 7 p.m. PT and will be televised on FS1 and San Diego Sports 760. The Aztecs will be honoring their seniors prior to tipoff.

San Diego State FG 3FG FT R F TP

Totals		20-50	8-18	14-21	42	12	62	11	14	7	10	200
TEAM.					6_				2_			
Nowell		0-0	0-0	0-0	0	0	0	0	0	0	0	3
Johnson III		0-1	0-0	0-0	_1_	0	0	0	_1_	0	0	
Hicks		0-0	0-0	0-0	1	1	0	0	0	0	0	2 3
Webster		1-3	1-1	1-1	0	0	4	0	1	1	0	8
Jones		2-2	0-0	1-2	6	0	5	0	0	0	2	11
Rodriquez	*	2-8	1-2	3-4	8	2	8	2	2	1	0	30
Thomas Jr.	*	6-15	2-4	5-9	3	1	10	3	5	0	0	37
Ke. Boone	*	6-14	4-11	0-0	11	2	16	4	1	2	4	40
Ka. Boone	*	1-4	0-0	4-5	6	3	6	i	0	3	3	30
Whaley Jr.	*	2-3	0-0	0-0	0	3	4	î	2	0	1	37
UNLV		FG	3FG	FT	R	F	TP	А	то	s	В	MP
Totals		18-64	11-33	11-15	36	20	58	14	8	10	4	200
TEAM					4				0			
Heide		0-0	0-0	0-0	0	0	0	0	0	0	0	5
Byrd		1-3	1-2	0-0	2	1	3	1	0	0	1	17
Saunders		5-10	4-9	0-0	6	ī	14	0	2	1	2	27
Waters		1-4	1-4	0-0	1	2	3	0	1	0	0	15
Trammell	*	1-8	0-4	3-3	2	2	5	7	1	4	0	33
Butler	*	4-10	2-3	0-0	2	4	10	4	3	4	0	27
LeDee	*	2-12	0-2	8-12	7	3	12	0	1	0	0	35
Pal	*	0-5	0-0	0-0	7	3	0	0	0	0	1	13

Halftime: UNLV 33, San Diego State 28. FG%: UNLV 40.0, San Diego State 28.1. 3FG%: UNLV 44.4, San Diego State 33.3. FT%: San Diego State 73.3, UNLV 66.7 Officials: Mike Reed, Randy Richardson, Mike Littlewood. Technicals: San Diego State Coach (15:30, 2nd).



GAME 31 Boise State 79 No. 21 San Diego State 77

March 8, 2024 | San Diego, Calif. Viejas Arena | Att.: 12,414

SAN DIEGO — San Diego State suffered their first and only home loss of the season on Friday night, falling to Boise State, 79-77, in

The defeat snaps the Aztecs' 21-game home winning streak, which was the second-longest such streak in the country entering play, and denies them of their first perfect home season since 1966-67, finishing 14-1 on Steve Fisher Court at Viejas Arena.

SDSU twice had 10-point leads in regulation before the Broncos rallied. Lamont Butler made a layup for a 70-67 lead with 1:10 to go in regulation before a corner 3-pointer tied it with 52 seconds left. Butler made both ends of a one-and-one but then missed the front end with 31.1 seconds left and BSU's Roddie Anderson III hit a short jumper to send it to overtime.

In OT, Boise State's Max Rice heaved in a long 3-pointer as the shot clock expired to give BSU a 77-72 lead with 1:58 to go.

The Aztecs tied it with a shot off a rebound by Micah Parrish and a 3-pointer by Darrion Trammell. However, the Broncos' made a pair of free throws with just 1.7 seconds left and blocked the Aztecs' final shot at the buzzer to end the game.

Jaedon LeDee scored a game-high 21 points for the Aztecs while Butler scored 13, Micah Parrish 12 and Trammell 11. LeDee and Butler also pulled down six rebounds.

San Diego State will find out after Saturday's final league games what seed they will be for next week's conference tournament in Las Vegas.

GAME 32

[5] San Diego State 74 [4] UNLV 71

March 14, 2024 | Las Vegas, Nev. Thomas & Mack Center | Att.: 8.968

LAS VEGAS — Jaedon LeDee knocked down a jumper with 14 seconds left in overtime to give San Diego State the lead and added two free throws to set the final margin as the Aztecs topped UNLV 74-71 in the Quarterfinals of the Mountain West Conference tournament on Thursday.

San Diego State advances to Friday's Semifinals, where it will face Utah State, which needed overtime to get past Fresno State 87-75.

LeDee scored 34 points, a school record for a Mountain West tournament game, including seven in overtime, and added 16 rebounds for the Aztecs (23-9). Lamont Butler scored 12 points, finishing 5 of 8 from the floor. Darrion Trammell shot 4 for 9, including 3 for 4 from beyond the arc to finish with 11 points to go with a season-high five steals.

The Rebels (19-12) were led in scoring by Dedan Thomas Jr., who finished with 29 points and five assists. UNLV also got 17 points, eight rebounds and four blocks from Keylan Boone. Justin Webster finished with 14 points. The loss snapped the Rebels' fiveaame winning streak.

LeDee scored nine points in the first half as San Diego State went into halftime trailing 27-22. For the sixth time this season, Trammell made a field goal in the final three seconds of the first half as he closed the Aztecs' deficit to five points at the break. LeDee's 18-point second half helped San Diego State finish off the three-point victory.

San Diego State was dominant on the glass, outrebounding UNLV 50-31 and outscoring the Rebels 20-8 on second chance points. The Aztecs were better in the paint by a 32-20 scoring margin. SDSU also excelled in transition, with nine steals to UNLV's four and 11 points to the Rebels' four on fast breaks.

UNLY was the better shooting team in the game, with a higher percentage than SDSU from the field (40.0%-36.6%), from beyond the arc (36.8%-26.1%) and from the free throw line (75.9%-61.5%).

San Diego State's Semifinals matchup with Utah State is slated for 6:30 p.m. on Friday. The game will be broadcast on CBS Sports Network and San Diego Sports 760.

Boise State		FG	3FG	FT	R	F	TP	Α	TO	S	В	MP
Stanley	*	4-7	1-1	1-4	1	5	10	2	1	2	1	29
Degenhart	*	4-9	3-5	3-5	11	4	14	1	1	0	0	38
Anderson III	*	7-17	2-7	0-0	6	2	16	3	2	2	0	41
<u>Agbo</u>	*	4-13	2-6	0-0	5	2	10	0	0	1	0	29
Rice	*	3-7	2-6	2-2	1	2	10	2	3	0	0	34
Meadow		1-4	1-1	0-0	6	- 1	3	1	0	0	- 1	19
Whiting		2-3	0-0	2-2	2	0	6	2	0	0	0	12
Martin		3-4	0-1	4-6	4	4	10	2	2	0	0	22
Young		0-0	0-0	0-0	0	0	0	0	0	0	0	1
TEAM					1				2			
Totals		28-64	11-27	12-19	37	20	79	13	11	5	2	220
San Diego S	Sto	ıte FG	3FG	FT	R	F	TP	A	TO	s	В	MP
San Diego S Parrish	Stc *	te FG 5-14	3FG 2-8	FT 0-0	R	F	TP	A 2	TO	S	B	MP 25
<u>Parrish</u>	*	5-14	2-8	0-0	1	4	12	2	0	0	0	25
Parrish Pal	*	5-14 1-2	2-8 0-0	0-0 2-2	1 6	4	12	2	0	0	0	25 27
Parrish Pal LeDee Butler	*	5-14 1-2 9-15	2-8 0-0 0-0	0-0 2-2 3-7	6	4 2 5	12 4 21	2 2	0 2 4	0 1 0	0 3 1	25 27 40
Parrish Pal LeDee	* * *	5-14 1-2 9-15 5-10	2-8 0-0 0-0 0-3	0-0 2-2 3-7 3-4	1 6 6	4 2 5 4	12 4 21 13	2 1 2	0 2 4 2	0 1 0 1	0 3 1	25 27 40 34
Parrish Pal LeDee Butler Trammell	* * *	5-14 1-2 9-15 5-10 4-9	2-8 0-0 0-0 0-3 1-4	0-0 2-2 3-7 3-4 2-2	1 6 6 6 3	4 2 5 4 0	12 4 21 13	2 2 1 2 5	0 2 4 2	0 1 0 1 2	0 3 1 0	25 27 40 34 35
Parrish Pal LeDee Butler Trammell Waters	* * *	5-14 1-2 9-15 5-10 4-9 1-6	2-8 0-0 0-0 0-3 1-4 0-3	0-0 2-2 3-7 3-4 2-2 1-2	1 6 6 6 3	4 2 5 4 0	12 4 21 13 11 3	2 2 1 2 5	0 2 4 2 1	0 1 0 1 2	0 3 1 0 0	25 27 40 34 35 24
Parrish Pal LeDee Butler Trammell Waters Byrd	* * *	5-14 1-2 9-15 5-10 4-9 1-6 1-5	2-8 0-0 0-0 0-3 1-4 0-3 0-3	0-0 2-2 3-7 3-4 2-2 1-2 0-0	1 6 6 6 3 6 5	4 2 5 4 0	12 4 21 13 11 3	2 2 1 2 5 2 2	0 2 4 2 1 1	0 1 0 1 2 0	0 3 1 0 0	25 27 40 34 35 24
Parrish Pal LeDee Butler Trammell Waters Byrd Saunders	* * *	5-14 1-2 9-15 5-10 4-9 1-6 1-5 3-5	2-8 0-0 0-0 0-3 1-4 0-3 0-3 3-4	0-0 2-2 3-7 3-4 2-2 1-2 0-0 0-0	1 6 6 6 3 6 5 2	4 2 5 4 0	12 4 21 13 11 3 2	2 2 1 2 5 2 2 2	0 2 4 2 1 1 1	0 1 0 1 2 0 1	0 3 1 0 0 0	25 27 40 34 35 24 17 18

Halftime: Boise State 33, San Diego State 31. FG%: San Diego State 44.8, Boise State 43.8. 3FG%: Boise State 40.7, San Diego State 24.0. FT%: San Diego State 64.7, Boise State 63.2 Officials: Randy McCall, Michael Irving, Deldre Carr. Technicals: Parrish, San Diego State (16:54,

San Diego S	tate	FG	3FG	FT	R	F	TP	A	TO	S	В	MP
Parrish	*	0-8	0-6	2-4	5	3	2	1	1	1	0	31
Pal	*	4-10	1-4	1-2	9	4	10	1	2	0	0	28
LeDee	*	11-21	1-1	11-18	16	2	34	1	2	2	-1	39
Butler	*	5-8	0-1	2-2	3	1	12	3	2	0	1	40
Trammell	*	4-9	3-4	0-0	3	1	11	5	3	5	0	36
Waters		1-7	0-1	0-0	0	4	2	0	_1_	0	0	15
Saunders		0-5	0-4	0-0	2	0	0	0	0	_1_	0	17
Byrd		1-3	1-2	0-0	0	2	3	1	0	0	2	14
<u>Heide</u>		0-0	0-0	0-0	3	3	0	0	0	0	0	6
TEAM					9				2			
Totals		26-71	6-23	16-26	50	20	74	12	13	9	4	220
UNLV		FG	3FG	FT	R	F	TP	A	TO.	S	В	MP
UNLV Whaley Jr.	*	FG 2-7	3FG 0-0	FT 2-4	4	4	6	A	TO 2	S	B	MP 37
Whaley Jr. Ke. Boone	*	2-7 5-13		2-4 4-5	4 8	4	6 17		2		1 4	37 45
Whaley Jr.		2-7	0-0	2-4	4	4	6	1	2	0	1	37
Whaley Jr. Ke. Boone	*	2-7 5-13	0-0 3-8	2-4 4-5	4 8	4	6 17	1 1	2	0	1 4	37 45
Whaley Jr. Ke. Boone Nowell	*	2-7 5-13 0-2	0-0 3-8 0-1	2-4 4-5 0-0	4 8 5	4 3 5	6 17 0	1 1 1	2 1	0 0 1	1 4 0	37 45 27
Whaley Jr. Ke. Boone Nowell Thomas Jr.	*	2-7 5-13 0-2 10-21	0-0 3-8 0-1 1-5	2-4 4-5 0-0 8-10	4 8 5 0	4 3 5 0	6 17 0 29	1 1 1 5	2 1 1 2	0 0 1	1 4 0	37 45 27 43
Whaley Jr. Ke. Boone Nowell Thomas Jr. Rodriguez	*	2-7 5-13 0-2 10-21 0-3	0-0 3-8 0-1 1-5 0-1	2-4 4-5 0-0 8-10 2-2	4 8 5 0 6	4 3 5 0 5	6 17 0 29 2	1 1 5 0	2 1 1 2 3	0 0 1 1	1 4 0 0	37 45 27 43 41
Whaley Jr. Ke. Boone Nowell Thomas Jr. Rodriguez Ka. Boone	*	2-7 5-13 0-2 10-21 0-3 0-0	0-0 3-8 0-1 1-5 0-1 0-0	2-4 4-5 0-0 8-10 2-2 0-0	4 8 5 0 6 0	4 3 5 0 5	6 17 0 29 2	1 1 1 5 0	2 1 1 2 3 0	0 0 1 1 1 0	1 4 0 0 2	37 45 27 43 41
Whaley Jr. Ke. Boone Nowell Thomas Jr. Rodriguez Ka. Boone Jones	*	2-7 5-13 0-2 10-21 0-3 0-0 1-1	0-0 3-8 0-1 1-5 0-1 0-0 0-0	2-4 4-5 0-0 8-10 2-2 0-0 1-2	4 8 5 0 6 0	4 3 5 0 5 0 2	6 17 0 29 2 0	1 1 5 0 0	2 1 1 2 3 0	0 0 1 1 1 0	1 4 0 0 2 2 0	37 45 27 43 41 1 8
Whaley Jr. Ke. Boone Nowell Thomas Jr. Rodriguez Ka. Boone Jones Hicks	*	2-7 5-13 0-2 10-21 0-3 0-0 1-1 0-0	0-0 3-8 0-1 1-5 0-1 0-0 0-0	2-4 4-5 0-0 8-10 2-2 0-0 1-2 0-0	4 8 5 0 6 0 1	4 3 5 0 5 0 2	6 17 0 29 2 0 3	1 1 5 0 0 0	2 1 1 2 3 0 0	0 0 1 1 1 0 0	1 4 0 0 2 2 0 0	37 45 27 43 41 1 8
Whaley Jr. Ke. Boone Nowell Thomas Jr. Rodriguez Ka. Boone Jones Hicks Webster	*	2-7 5-13 0-2 10-21 0-3 0-0 1-1 0-0 3-5	0-0 3-8 0-1 1-5 0-1 0-0 0-0 0-0 3-4	2-4 4-5 0-0 8-10 2-2 0-0 1-2 0-0 5-6	4 8 5 0 6 0 1 0 2	4 3 5 0 5 0 2	6 17 0 29 2 0 3 0	1 1 1 5 0 0 0	2 1 1 2 3 0 0	0 0 1 1 1 0 0	1 4 0 0 2 0 0 0	37 45 27 43 41 1 8 4

Halftime: UNLV 27, San Diego State 22. FG%: UNLV 40.4, San Diego State 36.6. 3FG%: UNLV 36.8, San Diego State 26.1. FT%: UNLY 75.9, San Diego State 61.5 Officials: Randy McCall, Randy Richardson, Justin Shamion, Technicals: None



GAME 33 [5] San Diego State 86

[1] No. 18 Utah State 70

March 15, 2024 | Las Vegas, Nev. Thomas & Mack Center | Att.: 13,213

LAS VEGAS — Jaedon LeDee scored 22 points and San Diego State beat No. 18 Utah State 86-70 on Friday night to reach the final of the Mountain West Conference Tournament.

Lamont Butler added 16 points and Micah Parrish had 15 points for the Aztecs (24-9).

Great Osobor led the top-seeded Aggies (27-6) with 19 points and 10 rebounds while Ian Martinez scored 16 points and Isaac Johnson added 11.

San Diego State, the No. 5 seed, trailed by 17 in the first half but built a 69-56 lead with 8:12 left in the game led by LeDee, who scored 13 of his points during that span.

Both LeDee and Osobor were in foul trouble midway through the second half. Osobor picked up his third foul with 13:21 and sat out almost three minutes. LeDee picked up a third foul with 8:51, but stayed in game.

Osobor made one of two free throws to cut the Aztecs' lead to seven, but LeDee made two free throws and Butler added another to build the lead back to 10.

LeDee fouled out with 2:03 but the Aggies never got closer than eight points.

For the second straight game in the tournament, Darrion Trammell hit a 3-pointer as the half ended to cut the Aggies' lead to 39-36 at halftime.

Utah State led 34-17 when Osobor left the game with 6:22 left in the half. At that time, the MWC Player of the Year had 11 points. San Diego State immediately went on a seven-point run, sparked by a dunk by LeDee.

LeDee, who scored 34 points on Thursday against UNLV, played only eight minutes in the first half and scored five points.

SAN DIEGO STATE: The Aztecs had only five points off their bench on Thursday against UNLV, but had five in the first half against Utah State. Reese Waters scored 11 points off the bench against Utah State.

UTAH STATE: The Aggies, under first-year coach Danny Sprinkle, finished as regular-season champions and will wait until Sunday to find out their their NCAA Tournament fate.

San Diego State will play the winner of New Mexico and Colorado State in the championship game on Saturday.

San Diego S	tat	e FG	3FG	FT	R	F	TP	Α	TO	S	В	MP
<u>Parrish</u>	*	6-12	1-4	2-2	7	2	15	2	0	2	1	29
Pal	*	2-4	0-0	2-3	6	3	6	2	0	0	2	26
LeDee	*	8-14	1-1	5-6	8	5	22	2	1	1	0	25
<u>Butler</u>	*	4-8	3-5	5-8	5	3	16	3	1	1_	0	27
<u>Trammell</u>	*	2-5	2-4	4-5	0	3	10	5	1	1_	0	31
<u>Waters</u>		5-11	0-3	1-2	5	3	11	0	1	0	1	25
Saunders		1-5	1-5	0-0	2	2	3	0	0	0	1	17
<u>Heide</u>		1-2	0-0	1-2	3	2	3	0	0	1	_1_	12
Byrd		0-1	0-1	0-0	2	0	0	0	1_	0	0	8
Johnson Jr.		0-0	0-0	0-2	0	0	0	0	0	0	0	1
TEAM					5				0			
Totals		29-62	8-23	20-30	43	23	86	14	5	6	6	200
Utah State		FG	3FG	FT	R	F	TP	Α	TO_	S	В	MP
<u>Osobor</u>	*	7-10	0-0	5-10	5	3	19	1	3	0	3	31
<u>Johnson</u>	*	3-5	1-1	4-4	5	2	11	0	0	0	0	28
Martinez	*	3-7	3-6	7-7	5	5	16	2	_1_	0	0	34
Brown II	*	3-11	0-4	2-2	5	_1_	8	5	_1_	1	_1_	37
Falslev	*	3-8	0-3	0-1	2	3	6	0	1	0	0	20
Sakho		1-1	0-0	2-2	2	0	4	0	2	1_	0	8
<u>Uduje</u>		0-4	0-3	0-2	1	3	0	0	0	0	0	15
Templin		0-1	0-0	1-2	4	3	1	1	0	1	0	9
Jackson		2-8	1-3	0-0	1	2	5	1	0	0	0	17
Grant		0-0	0-0	0-0	0	0	0	0	0	0	0	0
Brenchley		0-0	0-0	0-2	0	0	0	0	0	0	0	1
Burris		0-0	0-0	0-0	0	0	0	0	0	0	0	1
TEAM					5				0			
Totals		22-55	5-20	21-32	35	22	70	10	8	3	4	200

Halftime: Utah State 39, San Diego State 36, FG%: San Diego State 46.8, Utah State 40.0. 3FG%: San Diego State 34.8, Utah State 25.0. FT%: San Diego State 66.7, Utah State 65.6 Officials: Randy McCall, Deron White, Eric Curry. Technicals: None.



GAME 34 [6] New Mexico 68 [5] San Diego State 61

March 16, 2024 | Las Vegas, Nev. Thomas & Mack Center | Att.: 11,112

LAS VEGAS (AP) Jaelen House had 28 points, Jamal Mashburn Jr. scored 21 and JT Toppin posted a double-double to propel sixth-seeded New Mexico to a 68-61 victory over No. 5 seed San Diego State in the championship game of the Mountain West Conference Tournament on Saturday at the Thomas & Mack Center, earning the Lobos an automatic berth in the NCAA Tournament.

New Mexico (26-9) had already made history by becoming the first team in the conference to win three games to reach the final. The Lobos won all three games by double digits and trailed for a total of 42 seconds. They were on the short end for just 6:38 against the Aztecs.

House had 15 points and Mashburn scored 13 to lead New Mexico to a 36-30 advantage at halftime. The Lobos led by as many as 14 and never trailed before intermission. Jaedon Ledee had a three-point play and scored five to spark a 10-2 run to close out the half for San Diego State (24-10).

New Mexico stayed in front in the second half until Reese Waters followed a three-point play with a 3-pointer to give the Aztecs a 44-43 lead with 12:12 remaining. The lead changed hands six times until Ledee made four straight free throws to put the Lobos up 54-51 with eight minutes left.

San Diego State took a 59-57 lead on two Ledee foul shots before House hit a pair to tie it. Toppin had a rebound basket for the lead and a layup and House added a three-point play in a victory-clinching 8-0 spurt and New Mexico led 67-59 with 36 seconds left.

House made 10 of 22 shots with three 3-pointers for the Lobos, adding five rebounds and three steals. Mashburn hit 6 of 16 shots with three 3-pointers. Toppin totaled 13 points and 11 rebounds.

Ledee finished with 25 points - going 11 for 11 at the free-throw line - for the Aztecs. Ledee sank 7 of 12 shots, while his teammates made just 13 of 44.

New Mexico won the tournament for the first time since it made its last NCAA Tournament appearance in 2014. It will be the school's 16th appearance in the event.

San Diego State, last season's national runners-up to UConn, upset top-seeded and 18th-ranked Utah State to reach the final.

New Mexic	0	FG	3FG	FT	R	F	TP	A	TO	s	В	MP
Toppin	*	6-8	0-0	1-2	11	3	13	1	0	1	0	35
Joseph	*	2-7	0-0	1-4	7	4	5	2	0	0	2	24
Dent	*	0-2	0-0	0-0	0	1	0	4	1	0	0	13
Mashburn, J	r.*	6-16	3-8	6-7	4	1	21	0	0	2	0	35
House	*	10-22	3-7	5-5	5	2	28	1	1_	3	0	37
Baker Jr.		0-3	0-2	0-0	4	1	0	0	1	0	2	21
<u>Amzil</u>		0-2	0-1	1-2	2	2	1_	0	0	1_	_1_	15
<u>Washington</u>		0-4	0-2	0-0	2	0	0	3	0	0	0	15
Mushila		0-0	0-0	0-0	0	2	0	0	0	0	0	4
Forsling		0-0	0-0	0-0	0	_1_	0	0	0	0	0	2
TEAM					7				1			
Tarada.		24-64	/ 00	14-20	42	17	/0		4	7	5	000
Totals		Z4-04	6-20	14-20	42	17	68	11	4	,	•	200
			0-20 3FG	14-20 FT	42 R	1/ F	oo TP	Α	4 TO	s	В	
San Diego Parrish									-	-	-	MP 28
San Diego	Sta	te FG	3FG	FT	R	F	TP	A	TO	s	В	MP
San Diego Parrish	Sta *	te FG 3-6	3FG	FT 0-0	R	F	TP 7	A	TO	S	B	MP 28
San Diego Parrish Pal	Sta *	te FG 3-6 3-6	3FG 1-3 0-1	FT 0-0 2-3	R 3	1 2	TP 7 8	A 0	TO 0	S	B 1 3	MP 28 23
San Diego Parrish Pal LeDee	Sta * *	te FG 3-6 3-6 7-12	3FG 1-3 0-1 0-1	FT 0-0 2-3 11-11	R 3 3 6	F 1 2 3	TP 7 8 25	0 1 2	TO 0 1 4	\$ 1 0	B 1 3	MP 28 23 37
San Diego Parrish Pal LeDee Butler	Sta * * *	te FG 3-6 3-6 7-12 2-13	3FG 1-3 0-1 0-1 2-6	0-0 2-3 11-11 1-2	R 3 3 6 0	F 1 2 3 0	7 8 25 7	0 1 2 3	10 0 1 4	\$ 1 0 1	B 1 3 0	MP 28 23 37 31
San Diego Parrish Pal LeDee Butler Trammell	Sta * * *	3-6 3-6 3-12 2-13 1-5	3FG 1-3 0-1 0-1 2-6 1-3	0-0 2-3 11-11 1-2 0-0	R 3 3 6 0 7	F 1 2 3 0 4	7 8 25 7	A 0 1 2 3 4	1 0 1 4 1	\$ 1 0 1 0 1 1	B 1 3 0 0	MP 28 23 37 31 32
San Diego Parrish Pal LeDee Butler Trammell Waters	Sta * * *	te FG 3-6 3-6 7-12 2-13 1-5 2-7	3FG 1-3 0-1 0-1 2-6 1-3 0-3	9-0 2-3 11-11 1-2 0-0 3-3	R 3 3 6 0 7 5	F 1 2 3 0 4 3	7 8 25 7 3	A 0 1 2 3 4	10 0 1 4 1 1	\$ 1 0 1 0 1 0 0	B 1 3 0 0	28 23 37 31 32
San Diego Parrish Pal LeDee Butler Trammell Waters Byrd	Sta * * *	3-6 3-6 7-12 2-13 1-5 2-7 0-2	3FG 1-3 0-1 0-1 2-6 1-3 0-3 0-1	9-0 2-3 11-11 1-2 0-0 3-3 0-0	R 3 3 6 0 7 5 6	F 1 2 3 0 4 3 2	7 8 25 7 3 7	A 0 1 2 3 4 0	10 0 1 4 1 1 2	\$ 1 0 1 0 1 0 0 0	B 1 3 0 0 0 1 3	28 23 37 31 32 17
San Diego Parrish Pal LeDee Butler Irammell Waters Byrd Saunders	Sta * * *	te FG 3-6 3-6 7-12 2-13 1-5 2-7 0-2 2-5	3FG 1-3 0-1 2-6 1-3 0-3 0-1 0-1	FT 0-0 2-3 11-11 1-2 0-0 3-3 0-0 0-0	R 3 3 6 0 7 5 6 3	F 1 2 3 0 4 3 2	7 8 25 7 3 7 0	A 0 1 2 3 4 0 1	10 0 1 4 1 1 2 1	\$ 1 0 1 0 0 0 0 0	B 1 3 0 0 0 1 3 0	28 23 37 31 32 17 13

Halftime: New Mexico 36, San Diego State 30. FG%: New Mexico 37.5, San Diego State 35.7. 3FG%: New Mexico 30.0, San Diego State 20.0. FT%: San Diego State 89.5, New Mexico 70.0. Officials: Verne Harris, Michael Irving, Greg Nixon. Technicals: House, New Mexico (14:41, 2nd).

GAME 35



[5] No. 24 San Diego State 74 [12] UAB 65

March 5, 2024 | Spokane, Wash. Spokane Veterans Memorial Arena | Att.: 11,051

SPOKANE, Wash. (AP) Within the first 5 minutes, Jaedon LeDee scored at the rim, hit a midrange jumper, threw down a powerful dunk and knocked down a 3-pointer.

This was bound to be a big game for LeDee, and San Diego State needed everything the third-team AP All-American had to offer.

LeDee dominated inside on the way to 32 points, Lamont Butler added 15 and the Aztecs - last year's national runners-up - held off 12th-seeded UAB 69-65 on Friday in the first round of the NCAA Tournament.

Again seeded No. 5 after their march to last year's title game, the Aztecs saw a 12-point second-half lead disappear before putting together a late surge behind LeDee to avoid a March Madness surprise in the East Region.

Quiet for most of the second half, LeDee scored on three straight possessions for the Aztecs (25-10) after UAB took a 56-53 lead. Butler hit a difficult fallaway, and LeDee climbed for an offensive rebound and was fouled with 1:01 left. LeDee hit both free throws to give SDSU a 66-63 lead, and he added two more foul shots with 20 seconds left.

UAB's Efrem Johnson had a contested look at a tying 3-pointer with 8 seconds left, but it rimmed off, and Reese Waters' free throw with 3 seconds remaining allowed the Aztecs a chance to exhale.

LeDee made 11 of 18 shots, was 9 of 10 at the free throw line and had eight rebounds. He topped 30 points for the fourth time this season and finished two short of his career high.

San Diego State will play No. 13 seed Yale, which knocked off highly regarded Auburn, in the second round on Sunday.

Johnson led UAB (23-12) with 19 points, but was scoreless over the final nine minutes. The Blazers' leading scorer, Yaxel Lendeborg, got into early foul trouble trying to defend LeDee and finished with 11 points. He fouled out in the closing seconds.

Eric Gaines added 14 points for the Blazers, who fell in the opening round for their second straight NCAA Tournament appearance. UAB lost two years ago to Houston in the first round, also as a No. 12 seed.

UAB trailed 44-32 early in the second half before a 17-5 run gave the Blazers their first lead of the game and set up the tense closing minutes.

For the second straight year, the Aztecs will face a No. 13 seed in the second round. Last year, the Aztecs beat 13th-seeded Furman after knocking off 12th-seeded Charleston.

UAB		FG	3FG	FT	R	F	TP	Α	TO	S	В	MP
Lendeborg	*	2-7	0-0	7-8	7	5	- 11	1	- 1	1	0	26
Coleman	*	1-3	0-0	0-0	0	4	2	_1_	4	2	0	19
Gaines	*	4-12	0-3	6-6	2	1	14	3	5	0	0	34
Vasquez	*	2-6	2-4	1-2	1	2	7	2	1	2	1	29
Johnson	*	7-14	5-10	0-0	3	1	19	2	2	1	0	37
Davis		2-4	0-0	3-6	4	5	7	0	1	0	1	28
<u>Ortiz</u>		1-5	0-3	0-0	_1_	0	2	0	0	0	0	8
Toney		1-2	0-0	0-0	2	0	2	0	0	1	0	13
Dunning Jr.		0-0	0-0	0-0	2	0	0	_1_	0	0	0	3
Shaver		0-0	0-0	1-2	0	0	1	0	0	0	0	4
TEAM					11				0			
Totals		20-53	7-20	18-24	33	18	65	10	14	7	2	200
	_				_	_		_		_	_	
San Diego		te FG	3FG	FT	R	F		Α		S	В	MP
Parrish							TP		TO			
	*	1-6	0-2	0-0	3	i	2	3	0	1	0	26
Pal	*	1-3	0-2 0-0	0-0 0-0	3 4	1 4	2	3 0	0	1	0 2	26 17
		1-3 11-18	0-2	0-0 0-0 9-10	3 4 8	i	2	3 0 0	0	1	0	26 17 35
Pal LeDee Butler	*	1-3	0-2 0-0	0-0 0-0 9-10 5-6	3 4 8 3	1 4 4	2	3 0 0 4	0 3 4 1	1 0 1 4	0 2	26 17 35 33
Pal LeDee	*	1-3 11-18	0-2 0-0 1-1	0-0 0-0 9-10	3 4 8	1 4	2 2 32	3 0 0	0 3 4	1 0 1	0 2	26 17 35
Pal LeDee Butler	*	1-3 11-18 5-9	0-2 0-0 1-1 0-2	0-0 0-0 9-10 5-6	3 4 8 3	1 4 4	2 2 32 15	3 0 0 4	0 3 4 1	1 0 1 4	0 2 1 0	26 17 35 33
Pal LeDee Butler Trammell	*	1-3 11-18 5-9 1-4	0-2 0-0 1-1 0-2 1-2	0-0 0-0 9-10 5-6 1-2	3 4 8 3 5	1 4 4 1 2	2 2 32 15 4	3 0 0 4 2	0 3 4 1 3	1 0 1 4 2	0 2 1 0	26 17 35 33 32
Pal LeDee Butler Trammell Waters	*	1-3 11-18 5-9 1-4 2-8	0-2 0-0 1-1 0-2 1-2 1-6	0-0 0-0 9-10 5-6 1-2 1-2	3 4 8 3 5	1 4 4 1 2	2 2 32 15 4 6	3 0 0 4 2	0 3 4 1 3	1 0 1 4 2	0 2 1 0	26 17 35 33 32 17
Pal LeDee Butler Trammell Waters Byrd	*	1-3 11-18 5-9 1-4 2-8 1-3	0-2 0-0 1-1 0-2 1-2 1-6 1-2	0-0 0-0 9-10 5-6 1-2 1-2 0-0	3 4 8 3 5 2 2	1 4 4 1 2 0 2	2 32 15 4 6 3	3 0 0 4 2 1 0	0 3 4 1 3 1	1 0 1 4 2 1	0 2 1 0 1 0	26 17 35 33 32 17 13
Pal LeDee Butler Trammell Waters Byrd Saunders	*	1-3 11-18 5-9 1-4 2-8 1-3 2-4	0-2 0-0 1-1 0-2 1-2 1-6 1-2	0-0 0-0 9-10 5-6 1-2 1-2 0-0	3 4 8 3 5 2 2 2	1 4 4 1 2 0 2	2 32 15 4 6 3	3 0 0 4 2 1 0	0 3 4 1 3 1 0	1 0 1 4 2 1 1	0 2 1 0 1 0 0	26 17 35 33 32 17 13 23

Halftime: San Diego State 35, UAB 29. FG%: San Diego State 43.6, UAB 37.7. 3FG%: UAB 35.0, San Diego State 27.8. FT%: San Diego State 80.0, UAB 75.0 Officials: Kipp Kissinger, Vladimir Voyard-Tadal, Chad Barlow. Technicals: None.

POSTSEASON HISTORY

National Postseason Tournaments 16 Division I NCAA Tournament Appearances (12-15)

					SDSU	Opp.	Opp.			
Year	Date	Region	Round	Site	Seed	Seed	NR	Opponent	Result	Score
1975	March 14	West	First	Tempe, Ariz. (Univ. Activity Center)			17	UNLV	L	80-90
1976	March 13	West	First	Eugene, Ore. (McArthur Court)			6	UCLA	L	64-74
1985	March 14	West	First	Salt Lake City, Utah (Special Events Center)		4	9	UNLV	L	80-85
2002	March 15	Midwest	First	Chicago, Ill. (United Center)	13	4	13	Illinois	L	64-93
2006	March 16	Oakland	First	Salt Lake City, Utah (Huntsman Center)	11	6		Indiana	L	83-87
2010	March 18	Midwest	First	Providence, R.I. (Dunkin' Donuts Center)	11	6	15/14	Tennessee	L	59-62
2011	March 17	West	Second	Tucson, Ariz. (McKale Center)	2	15		No. Colorado	W	68-50
	March 19	West	Third	Tucson, Ariz. (McKale Center)	2	7		Temple	2ot-W	71-64
	March 24	West	Sweet 16	Anaheim, Calif. (Honda Center)	2	3	9/8	Connecticut	L	67-74
2012	March 16	Midwest	Second	Columbus, Ohio (Nationwide Arena)	6	11		N.C. State	L	65-79
2013	March 22	South	Second	Philadelphia, Pa. (Wells Fargo Center)	7	10		Oklahoma	W	70-55
	March 24	South	Third	Philadelphia, Pa. (Wells Fargo Center)	7	15		Fla. Gulf Coast	L	71-81
2014	March 20	West	Second	Spokane, Wash. (Spokane Veterans Memorial Arena)	4	13		N.M. State	ot-W	73-69
	March 22	West	Third	Spokane, Wash. (Spokane Veterans Memorial Arena)	4	12		N.D. State	W	63-44
	March 27	West	Sweet 16	Anaheim, Calif. (Honda Center)	4	1	4/5	Arizona	L	64-70
2015	March 20	South	Second	Charlotte, N.C. (Time Warner Cable Arena)	8	9		St. John's	W	76-64
	March 22	South	Third	Charlotte, N.C. (Time Warner Cable Arena)	8	1	4/5	Duke	L	49-68
2018	March 15	West	First	Wichita, Kan. (INTRUST Bank Arena)	11	6	21/19	Houston	L	65-67
2021	March 19	Midwest	First	Indianapolis, Ind. (Hinkle Fieldhouse)	6	11		Syracuse	L	62-78
2022	March 17	Midwest	First	Fort Worth, Texas (Dickies Arena)	8	9		Creighton	ot-L	69-72
2023	March 16	South	First	Orlando, Fla. (Amway Center)	5	12		Charleston	W	63-57
	March 18	South	Second	Orlando, Fla. (Amway Center)	5	13		Furman	W	75-52
	March 24	South	Sweet 16	Louisville, Ky. (KFC Yum! Center)	5	1	1/2	Alabama	W	71-64
	March 26	South	Elite 8	Louisville, Ky. (KFC Yum! Center)	5	6	rv/22	Creiahton	W	57-56
	April 1	Final Four	National Semifinal	Houston, Texas (NRG Stadium)	5	9	25/25	Florida Atlantic	W	72-71
	April 3	Final Four	National Championship	Houston, Texas (NRG Stadium)	5	4	10/12	Connecticut	L	59-76
2024	March 22	East	First	Spokane, Wash. (Spokane Veterans Memorial Arena)	5	12		UAB	W	69-65
				•						

Six Division I Postseason NIT Appearances (8-6)

Year	Date	Round	Site	Opponent	Result	Score
1982	March 12	First	San Diego, Calif. (Sports Arena)	UC Irvine	L	69-70
2003	March 19	First	San Diego, Calif. (Cox Arena)	UC Santa Barbara	ot-W	67-62
	March 21	Second	Lubbock, Texas (United Spirit Arena)	at Texas Tech	L	48-57
2007	March 14	First	Springfield, Mo. (Hammons Student Center)	at Missouri State	W	74-70
	March 19	Second	Syracuse, N.Y. (Carrier Dome)	at Syracuse	L	64-80
2008	March 19	First	Gainesville, Fla. (O'Connell Center)	at Florida	L	49-73
2009	March 17	First	San Diego, Calif. (Cox Arena)	Weber State	W	65-49
	March 20	Second	San Diego, Calif. (Jenny Craig Pavilion)	Kansas State	W	70-52
	March 25	Quarterfinals	San Diego, Calif. (Cox Arena)	Saint Mary's	W	70-66
	March 31	Semifinals	New York, N.Y. (Madison Square Garden)	vs. Baylor	L	62-76
2016	March 16	First	San Diego, Calif. (Viejas Arena)	IPFW [*]	W	79-55
	March 21	Second	San Diego, Calif. (Viejas Arena)	Washington	W	93-78
	March 23	Quarterfinals	San Diego, Calif. (Viejas Arena)	Georgia Tech	W	72-56
	March 29	Semifinals	New York N.Y. (Madison Square Garden)	George Washington	I	46-65

Three Division II NCAA Appearances (5-3) | Two Quarterfinal Appearances (1957, 1967)

	Year	Date	Round	Site	Opponent	Result	Score
	1957	March 2	First	San Diego, Calif.	Chapman	W	75-56
_		March 9	Second	Denver, Colo.	at Regis (Colo.)	W	81-78
		March 13	Quarterfinals	Evansville, Ind.	vs. Cal State Los Angeles	L	55-57
_	1967	March 10	Sub-Regional	San Diego, Calif.	Portland State	W	101-73
		March 11	Region Champ.	San Diego, Calif.	Regis (Colo.)	W	81-78
		March 15	Quarterfinals	Evansville, Indiana	vs. Illinois State	3ot-L	76-77
_	1968	March 8	Sub-Regional	San Diego, Calif.	UC Irvine	L	69-78
		March 9	Regional Cons.	San Diego, Calif.	UC Davis	W	79-72

Six NAIA Appearances (15-5) | 1941 National Champions | Three Title Game Appearances

Year	Date	Round	Site	Opponent	Result	Score
1939	March 14	First	Kansas City, Mo.	Northern State (S.D.)	W	49-25
	March 15	Second	Kansas City, Mo.	East Texas State	W	41-36
	March 16	Quarterfinals	Kansas City, Mo.	Manchester	W	49-41
	March 17	Semifinals	Kansas City, Mo.	Peru State (Neb.)	W	49-29
	March 18	Finals	Kansas City, Mo.	Southwest College (Kan.)	L	31-32
1940	March 12	First	Kansas City, Mo.	East Central State (Okla.)	W	36-35
	March 13	Second	Kansas City, Mo.	Appalachian State (N.C.)	W	48-46
	March 14	Quarterfinals	Kansas City, Mo.	Pittsburg State (Kan.)	W	32-30
	March 15	Semifinals	Kansas City, Mo.	Delta State (Miss.)	W	30-28
	March 16	Finals	Kansas City, Mo.	Tarkio College (Mo.)	L	42-52
1941	March 11	First	Kansas City, Mo.	Montana State	W	46-29
	March 12	Second	Kansas City, Mo.	Culver Stockton (Mo.)	ot-W	46-41
	March 13	Quarterfinals	Kansas City, Mo.	Texas Wesleyan	W	44-42
	March 14	Semifinals	Kansas City, Mo.	West Texas State	W	43-40
	March 15	Finals	Kansas City, Mo.	Murray State	W	36-34
1942	March 10	First	Kansas City, Mo.	Chadron State (Neb.)	W	39-36
	March 11	Second	Kansas City, Mo.	Bemidji State	L	32-41
1954	March 1	First	Pasadena, Calif.	Pasadena Nazarene	L	87-90
1956	March 13	First	Kansas City, Mo.	Alderson-Broaddus	W	77-64
	March 14	Second	Kansas City, Mo.	Gustavus Adolpus	L	60-69
			•	· · · · · · · · · · · · · · · · · · ·		

1975 NCAA Tournament

(First Round)

No. 17 UNLV 90, San Diego State 80 March 15, 1975 • Tempe, Ariz. University Activity Center • Att.: NA

TEMPE, Ariz. -- SDSU's first postseason game at the Division I level nearly produced an upset, but UNLV hung on for a 90-80 victory in the first round of the NCAA tournament

The Aztecs received a game-high 25 points from Will Connelly and a double-double from Ray Leary, who added 10 points and a game-high 11 assists. San Diego State also tallied a double-double from Steve Copp, who pulled down a game-high 17 rebounds to go along with 16 points.

Eddie Owens and Ricky Sobers led UNLV with 21 points each and Lewis Brown posted 18 points and 12 rebounds.

UNIV forced 22 turnovers and SDSU struggled from the free-throw line, converting just 10-of-25 attempts, allowing the Rebels to advance to the next round.

CDCII	FG	FT	DED	DF	TP			В		
SDSU	5-10	6-11	REB 17	<u>PF</u> 4	16	<u>A</u> 2	TO 4	0	ST 0	MP 35
Copp Kovach	5-10	0-11	5	3	10	1	2	0	1	33
Connelly	12-22	1-4	12	2	25	0	3	2	0	39
Bunting	2-9	0-0	5	4	4	2	5 5	0	0	39
Leary	5-9	0-0	1	5	10	11	5	0	0	31
Delsman	2-3	2-5	2	0	6	2	2	0	0	10
Green	3-4	1-2	3	1	7	0	1	0	3	5
Earle	0-2	0-0	2	4	0	0	0	0	0	13
Contreras	1-1	0-0	0	0	2	1	0	0	0	2
Welshans	0-0	0-0	2	1	0	0	0	0	0	2
Team	0-0	0-1	4	'	U	U	U	U	U	
Totals	35-71	10-25	53	24	80	19	22	2	4	200
iorais	49.3	40.0	30		•	.,		-		200
	.,,,									
UNLV	FG	FT	REB	PF	TP	Α	TO	В	ST	MP
Robinson	4-11	1-3	8	2	9	2	3	2	-1	34
Gondrezick	4-11	0-0	4	5	8	1	0	0	0	18
Brown	9-14	0-1	12	4	18	0	- 1	3	2	30
Owens	10-15	1-4	8	2	21	0	4	0	4	31
Sobers	7-16	7-8	2	4	21	4	2	0	3	37
Batts	2-4	2-3	2	5	6	1	0	0	1	19
Smith	3-6	1-2	1	- 1	7	1	0	0	0	24
Milke	0-1	0-0	1	0	0	0	1	0	-1	4
Porter	0-1	0-1	- 1	0	0	0	0	0	0	2
Freeman	0-0	0-0	- 1	1	0	0	1	0	0	1
Team			3							
Totals	39-79	12-22	43	24	90	9	12	5	12	200
	49.4	54.5								
Score By Period	s	1	2		Tota	ıl				
San Diego State	-	43	37		- 8					

1976 NCAA Tournament

(First Round)

No. 6 UCLA 74, San Diego State 64
March 13, 1976 • Eugene, Ore.
McArthur Court • Att.: 9,100

EUGENE, Ore. -- Richard Washington, a 1976 second-team All-American, and Marques Johnson, the 1977 player of the year, combined for 44 points as UCLA defeated SDSU, 74-64, in the first round of the NCAA tournament.

The Aztecs gave the Bruins a game, trailing by just three points at intermission and using a 12-4 run to close to within eight with just under four minutes left

SDSU's Academic All-American Steve Copp led the Aztecs with 20 points and 11 rebounds. Bob Kovach (11), Will Connelly (11) and Allen Bunting (10) also scored in double figures for the Aztecs. Washington led all scorers with 25 points for UCLA

The Bruins used a stifling defense to hold SDSU to 34.2 percent shooting, but the Aztecs converted 14 of 19 free-throw opportunities. SDSU forced 19 UCLA turnovers, while limiting their own to only 11.

SDSU	FG	FI	REB	PF	TP.	Α	10	В	SI	MP
Leary	3-7	0-0	1	1	6	4	3	0	0	25
Earle	0-2	0-0	1	1	0	0	1	0	0	4
Delsman	2-4	0-0	2	3	4	2	1	0	1	18
Brown	0-0	0-0	1	0	0	0	0	0	0	1
Сорр	8-19	4-5	11	3	20	0	1	1	1	38
Dodd	0-0	0-0	0	0	0	0	0	0	0	1
Kovach	3-11	5-8	6	3	11	1	1	0	1	34
Connelly	5-14	1-2	9	3	11	0	0	0	0	38
Kramer	1-3	0-0	0	0	2	0	0	0	0	5
Bunting	3-13	4-4	5	3	10	2	4	1	0	36
Team			4							
Totals	25-73	14-19	40	17	64	9	11	2	3	200
	34.2	73. 7								

UCLA	FG	FT	REB	PF	TP	Α	TO	В	ST	MP
Townsend	3-6	0-0	0	2	6	2	- 1	0	2	33
Washington	10-15	5-5	8	3	25	4	5	1	0	36
Vroman	0-0	0-0	2	2	0	0	1	0	0	4
Greenwood	1-3	2-2	3	4	4	1	3	0	1	22
Drollinger	2-4	0-0	7	4	4	1	1	0	0	14
Spillane	1-2	0-0	1	2	2	1	1	0	0	10
McCarter	4-9	2-5	5	0	10	2	1	1	2	38
Olinde	0-0	0-0	0	0	0	0	1	0	0	1
Johnson	7-9	5-6	9	4	19	2	4	4	1	35
Smith	2-7	0-0	1	1	4	1	- 1	0	0	7
Team			8							
Totals	30-55	14-18	44	22	74	14	19	6	6	200
	54.5	77.7								

 Score By Periods
 1
 2
 Total

 San Diego State
 32
 32
 - 64

 UCLA
 35
 39
 - 74

 Officials: Fouty, Dreith.

1982 NIT

(First Round)

UC Irvine 70, San Diego State 69 March 12, 1982 • San Diego, Calif. San Diego Sports Arena • Att.: 8,114

SAN DIEGO -- San Diego State's rally from an 11-point second-half deficit fell short as UC Irvine claimed a 70-69 victory in the first round of the NIT.

The Aztecs, who never led after the opening five minutes of the game, trailed 63-55 with eight minutes remaining before an 11-4 run cut the deficit to 67-66 with 2:49 remaining. SDSU trailed 70-69 and had an opportunity to win, but Don Plummer was unable to convert on a 21-foot jumper at the buzzer.

Plummer led the Aztecs with 19 points and added seven rebounds. Keith Smith had eight points while dishing out 13 assists for San Diego State.

The Anteaters shot 60.9 percent from the field while holding SDSU to only 43.7 percent shooting. However, the Aztecs countered with an aggressive defense that led to 13 steals and 19 UCI turnovers. SDSU also outrebounded the Anteaters 36-30, but only managed to shoot 7 of 13 from the line.

UCI	FG	FT	REB	PF	TP	Α	TO	В	ST	MP
Rainer	1-4	5-6	4	1	7	2	4	0	0	31
McDonald	2-8	2-2	7	3	6	2	2	0	0	29
Magee	9-12	2-4	5	0	20	0	4	0	1	23
Fuller	5-7	4-6	3	4	14	7	5	0	2	40
Whieldon	9-10	0-1	3	2	18	5	2	1	1	39
Thornton	2-3	1-2	6	4	5	0	- 1	0	0	20
Crossley	0-2	0-0	0	2	0	2	- 1	0	0	18
Team			2							
Totals	28-46	14-21	30	16	70	18	19	1	4	200
	60.9	66.7								
SDSU	FG	FT	REB	PF	TP	Α	TO	В	ST	MP
Morris	3-10	3-4	2	3	9	1	1	0	2	21
Cage	5-10	0-0	9	2	10	0	1	1	1	40
Allen	1-1	0-0	2	0	2	0	0	0	0	7
Smith	3-12	2-4	0	4	8	13	5	0	3	38
Jones	6-16	1-3	5	3	13	2	1	1	1	36
Gordon	4-4	0-1	6	1	8	1	1	0	5	22
Caldwell	0-1	0-0	0	1	0	0	0	0	0	2
Plummer	9-16	1-1	7	3	19	1	3	0	0	27
Garwood	0-1	0-0	0	1	0	0	2	0	1	4
Holden	0-0	0-0	1	1	0	0	0	0	0	3
Team			4							
Totals	31-71	7-13	36	19	69	18	14	2	13	200
	43.7	53.8								
Score By Perior	ds	1	2		Tota					
UC Irvine		46	24		- 7	-				
San Diego State		40	29)	- 6	9				

1985 NCAA Tournament

(First Round

Officials: Bosone, Sitov, White.

No. 9 UNLV 85, San Diego State 80 March 14, 1985 • Salt Lake City, Utah Special Events Center • Att.: 7,351

SALT LAKE CITY -- SDSU made a late run at No. 9 UNLV but did not have enough firepower to overcome a 10-point halftime deficit as the Rebels earned an 85-80 victory in the first round of the NCAA tournament.

The Aztecs trailed by as many as 13 in the first half, but tied the game at 56 with under 10 minutes remaining. UNLV rebuilt the lead but SDSU did not give in to the more athletic Rebels as it cut the deficit to three, when Anthony Watson hit a jumper with 1:02 left. The Aztecs were forced to foul down the stretch and UNLV knocked down the free throws to secure the victory.

Leonard Allen poured in a game-high 23 points for SDSU and Anthony Watson scored 19. Forwards Michael Kennedy and John Martens also cracked double-figures as they added 11 points apiece. The Rebels were led by Armon Gilliam, who posted 21 points and 10 rebounds. Ritchie Adams, the Rebels' leading scorer on the season, was saddled with foul trouble from the start of the game and finished with 10 points in only 23 minutes of action

FG	FT	REB	PF	TP	Α	TO.	В	ST	MP
5-8	1-3	8	3	11	0	1	1	0	29
4-8	3-4	2	4	- 11	0	4	0	0	28
8-10	7-10	9	4	23	0	0	4	3	36
9-15	1-4	3	5	19	6	4	0	2	33
0-3	2-4	6	3	2	8	4	0	0	31
1-5	3-4	3	4	5	7	3	0	0	20
2-3	0-0	0	0	4	0	1	0	1	8
2-4	1-1	3	1	5	0	1	-1	0	8
0-0	0-0	0	1	0	0	0	0	0	7
		5							
31-56	18-30	39	25	80	21	18	6	6	200
55.4	60.0								
FG	FT	REB	PF	TP	Α	TO	В	ST	MP
3-8	4-4	2	3	10	4	3	0	1	27
7-12	7-12	10	2	21	2	2	-1	2	31
4-11	2-2	4	4	10	0	0	0	2	23
9-13	0-1	4	3	18	4	2	1	1	34
2-7	4-5	5	1	8	8	4	0	3	31
3-7	0-0	2	5	6	0	1	-1	0	20
J-/	0-0								
2-4	4-4	3	2	8	ì	1	0	0	15
				-	-	1	0	0	
2-4	4-4	3	2	8	1		-	•	
2-4 1-3	4-4 0-0	3 0	2	8	1	0	0	0	13
2-4 1-3	4-4 0-0	3 0 1	2	8	1	0	0	0	15 13 6
	5-8 4-8 8-10 9-15 0-3 1-5 2-3 2-4 0-0 31-56 55.4 FG 3-8 7-12 4-11 9-13 2-7	5-8 1-3 4-8 3-4 8-10 7-10 9-15 1-4 0-3 2-4 1-5 3-4 2-3 0-0 2-4 1-1 0-0 0-0 31-56 18-30 55.4 60.0 FG FT 3-8 4-4 7-12 7-12 4-11 2-2 9-13 0-1 2-7 4-5	5-8 1-3 8 4-8 3-4 2 8-10 7-10 9 9-15 1-4 3 0-3 2-4 6 1-5 3-4 3 2-3 0-0 0 2-4 1-1 3 0-0 0-0 0 5 31-56 18-30 39 55.4 60.0 FG FT REB 3-8 4-4 2 7-12 7-12 10 4-11 2-2 4 9-13 0-1 4 9-13 0-1 4 9-13 0-1 4	5-8 1-3 8 3 4-8 3-4 2 4 8-10 7-10 9 4 9-15 1-4 3 5 0-3 2-4 6 3 1-5 3-4 3 4 2-3 0-0 0 0 2-4 1-1 3 1 0-0 0-0 0 1 31-56 18-30 39 25 55.4 60.0 FG FT REB PF 3-8 4-4 2 3 7-12 7-12 10 2 4-11 2-2 4 4 9-13 0-1 4 3 2-7 4-5 5 1	5-8 1-3 8 3 11 4-8 3-4 2 4 11 8-10 7-10 9 4 23 9-15 1-4 3 5 19 0-3 2-4 6 3 2 1-5 3-4 3 4 5 2-3 0-0 0 0 0 4 2-4 1-1 3 1 5 0-0 0-0 5 31-56 18-30 39 25 80 55.4 60.0 FG FT REB PF TP 3-8 4-4 2 3 10 7-12 7-12 10 2 21 4-11 2-2 4 4 10 9-13 0-1 4 3 18 2-7 4-5 5 1 8	5-8 1-3 8 3 11 0 4-8 3-4 2 4 11 0 8-10 7-10 9 4 23 0 9-15 1-4 3 5 19 6 0-3 2-4 6 3 2 8 1-5 3-4 3 4 5 7 2-3 0-0 0 0 4 4 5 0-0 0-0 0 1 0 0 2-4 1-1 3 1 5 0 0-0 0-0 0 1 0 0 31-56 18-30 39 25 80 21 55.4 60.0 FG FT REB PF TP A 3-8 4-4 2 3 10 4 7-12 7-12 10 2 21 2 4-11 2-2 4 4 10 0 9-13 0-1 4 3 18 4 2-7 4-5 5 1 8 8	5-8 1-3 8 3 11 0 1 4-8 3-4 2 4 11 0 4 8-10 7-10 9 4 23 0 0 9-15 1-4 3 5 19 6 4 1-5 3-4 6 3 2 8 4 1-5 3-4 3 4 5 7 3 2-3 0-0 0 0 4 0 1 2-4 1-1 3 1 5 0 1 2-4 1-1 3 1 5 0 1 0-0 0-0 0 1 0 0 0 5 31-56 18-30 39 25 80 21 18 55.4 60.0 FG FT REB PF TP A TO 3-8 4-4 2 3 10 4 3 7-12 7-12 10 2 21 2 2 4-11 2-2 4 4 10 0 0 9-13 0-1 4 3 18 4 2 2-7 4-5 5 1 8 8 4	5-8 1-3 8 3 11 0 1 1 1 48 34 2 4 11 0 4 0 8-10 7-10 9 4 23 0 0 0 4 9-15 1-4 3 5 19 6 4 0 0 1-5 3 4 3 1 1 0 0 1 1 1 1 1 1 1 1 1 1 1 1 1 1 1	5-8

 Score By Periods
 1
 2
 Total

 San Diego State
 33
 47
 — 80

 UNILV
 43
 42
 — 85

 Officials: Leonard Westz. Caroll Kite. Charles Tanner.

2002 NCAA Tournament

(First Round)

No. 13 Illinois 93, San Diego State 64 March 15, 2002 • Chicago, Ill. United Center • Att.: 20,850

CHICAGO -- In its first NCAA tournament appearance since 1985, San Diego State was defeated by a balanced Illinois attack, falling to the Fighting Illini, 93-64.

Senior forward Randy Holcomb, SDSU's leading scorer during the year, was held to under 10 points for only the third time that season. He was limited to nine points in 29 minutes of play in his last game as an Aztec.

Al Faux, also playing in his last game, was the game's leading scorer with 27. Eighteen of his 27 came off of a 6-of-9 shooting performance from beyond the

The Aztecs were down by 15 points at the half and never came closer than 13 the rest of the game. They were down by as many as 37 with 9:03 remaining.

					_	_	_		_	_	
(13) SDSU	MP	FG	3FG	FT	R	F	_ <u>A</u>	TO.	В	S	TP
Holcomb	29	4-10	0-1	1-2	3	0	2	4	0	0	9
Bland	35	6-15	1-2	5-7	4	2	2	1	0	1	18
Mackell	25	4-7	0-0	2-2	6	3	1	1	0	0	10
Moore	28	0-3	0-2	0-1	0	1	0	1	0	1	0
Faux	37	9-16	6-9	3-4	3	0	2	3	0	2	27
Smith	3	0-0	0-0	0-0	0	1	1	1	0	1	0
Walton	12	0-0	0-0	0-0	1	5	1	1	0	0	0
Kovacic	5	0-4	0-4	0-0	0	0	0	1	0	0	0
Wardrop	1	0-0	0-0	0-0	0	0	0	0	0	0	0
Epps	12	0-1	0-0	0-0	0	2	- 1	4	0	0	0
Sanders	13	0-3	0-0	0-0	7	2	0	1	- 1	3	0
Team					2						
Totals	200	23-59	7-18	11-16	26	16	10	18	1	8	64
(4) Illinois	MP	FG	3FG	FT	R	F	A	TO	В	S	TP
Cook	28	5-8	1-3	1-1	8	2	0	2	1	1	12
Cook Bradford	28 30	5-8 5-10	1-3 3-7	1-1 0-0	8 2	2	0	2	1	1	12 13
Cook Bradford Archibald	28 30 22	5-8 5-10 0-2	1-3 3-7 0-0	1-1 0-0 3-4	8 2 8	2 3 2	0 1 1	2 2 0	1 1 2	1 2 2	12 13 3
Cook Bradford Archibald Head	28 30 22 21	5-8 5-10 0-2 8-11	1-3 3-7 0-0 3-6	1-1 0-0 3-4 0-0	8 2 8 0	2 3 2 1	0 1 1 4	2	1	1 2 2 3	12 13 3 19
Cook Bradford Archibald	28 30 22	5-8 5-10 0-2	1-3 3-7 0-0	1-1 0-0 3-4	8 2 8 0 3	2 3 2	0 1 1 4 8	2 2 0	1 1 2	1 2 2	12 13 3 19 25
Cook Bradford Archibald Head	28 30 22 21	5-8 5-10 0-2 8-11 9-13 1-1	1-3 3-7 0-0 3-6 5-6 1-1	1-1 0-0 3-4 0-0	8 2 8 0	2 3 2 1	0 1 1 4	2 2 0 4 1	1 1 2 0	1 2 2 3	12 13 3 19 25 5
Cook Bradford Archibald Head Williams	28 30 22 21 26	5-8 5-10 0-2 8-11 9-13	1-3 3-7 0-0 3-6 5-6	1-1 0-0 3-4 0-0 2-4	8 2 8 0 3 2 1	2 3 2 1 0 1	0 1 1 4 8 2 1	2 2 0 4 1 1 2	1 1 2 0 0	1 2 2 3 2	12 13 3 19 25 5 2
Cook Bradford Archibald Head Williams Johnson	28 30 22 21 26 11	5-8 5-10 0-2 8-11 9-13 1-1	1-3 3-7 0-0 3-6 5-6 1-1	1-1 0-0 3-4 0-0 2-4 2-2	8 2 8 0 3 2	2 3 2 1 0	0 1 1 4 8 2	2 2 0 4 1	1 1 2 0 0	1 2 2 3 2 0	12 13 3 19 25 5
Cook Bradford Archibald Head Williams Johnson Ferguson	28 30 22 21 26 11 6	5-8 5-10 0-2 8-11 9-13 1-1 1-2	1-3 3-7 0-0 3-6 5-6 1-1 0-0	1-1 0-0 3-4 0-0 2-4 2-2 0-0	8 2 8 0 3 2 1	2 3 2 1 0 1	0 1 1 4 8 2 1	2 2 0 4 1 1 2	1 1 2 0 0 0	1 2 2 3 2 0 0	12 13 3 19 25 5 2
Cook Bradford Archibald Head Williams Johnson Ferguson Harrington	28 30 22 21 26 11 6	5-8 5-10 0-2 8-11 9-13 1-1 1-2 0-1	1-3 3-7 0-0 3-6 5-6 1-1 0-0	1-1 0-0 3-4 0-0 2-4 2-2 0-0 0-0	8 2 8 0 3 2 1 2	2 3 2 1 0 1 1 4	0 1 1 4 8 2 1 3	2 2 0 4 1 1 2 2	1 1 2 0 0 0 0	1 2 2 3 2 0 0	12 13 3 19 25 5 2 0
Cook Bradford Archibald Head Williams Johnson Ferguson Harrington Howard	28 30 22 21 26 11 6 19	5-8 5-10 0-2 8-11 9-13 1-1 1-2 0-1 2-3	1-3 3-7 0-0 3-6 5-6 1-1 0-0 0-1	1-1 0-0 3-4 0-0 2-4 2-2 0-0 0-0	8 2 8 0 3 2 1 2 2	2 3 2 1 0 1 1 4	0 1 1 4 8 2 1 3 2	2 2 0 4 1 1 2 2	1 1 2 0 0 0 0 0	1 2 2 3 2 0 0 1	12 13 3 19 25 5 2 0 4
Cook Bradford Archibald Head Williams Johnson Ferguson Harrington Howard Krupalija	28 30 22 21 26 11 6 19 9	5-8 5-10 0-2 8-11 9-13 1-1 1-2 0-1 2-3 1-4	1-3 3-7 0-0 3-6 5-6 1-1 0-0 0-1	1-1 0-0 3-4 0-0 2-4 2-2 0-0 0-0 0-0	8 2 8 0 3 2 1 2 2	2 3 2 1 0 1 1 4 1	0 1 1 4 8 2 1 3 2 2	2 2 0 4 1 1 2 2 1	1 1 2 0 0 0 0 0	1 2 2 3 2 0 0 0 1 0	12 13 3 19 25 5 2 0 4 3
Cook Bradford Archibald Head Williams Johnson Ferguson Harrington Howard Krupalija Powell Smith Leam	28 30 22 21 26 11 6 19 9 15	5-8 5-10 0-2 8-11 9-13 1-1 1-2 0-1 2-3 1-4	1-3 3-7 0-0 3-6 5-6 1-1 0-0 0-1 0-0	1-1 0-0 3-4 0-0 2-4 2-2 0-0 0-0 0-0 1-2 2-2	8 2 8 0 3 2 1 2 2 6 4 0 3	2 3 2 1 0 1 1 4 1 1	0 1 1 4 8 2 1 3 2 2 0	2 2 0 4 1 1 2 2 1 1 0	1 1 2 0 0 0 0 0 0	1 2 2 3 2 0 0 0 1 0 0	12 13 3 19 25 5 2 0 4 3 4 3
Cook Bradford Archibald Head Williams Johnson Ferguson Harrington Howard Krupalija Powell Smith	28 30 22 21 26 11 6 19 9 15 7 6	5-8 5-10 0-2 8-11 9-13 1-1 1-2 0-1 2-3 1-4 1-2 1-1	1-3 3-7 0-0 3-6 5-6 1-1 0-0 0-1 0-0 0-1 0-0	1-1 0-0 3-4 0-0 2-4 2-2 0-0 0-0 0-0 1-2 2-2 1-4	8 2 8 0 3 2 1 2 2 6 4 0 3	2 3 2 1 0 1 1 4 1 1 0 1	0 1 1 4 8 2 1 3 2 2 0 0	2 0 4 1 1 2 2 1 1 0 2	1 1 2 0 0 0 0 0 0 0 0 0 0 0 2	1 2 2 3 2 0 0 1 0 0 0 0	12 13 3 19 25 5 2 0 4 3 4 3

Totals 200 35-58 13-25 12-19 41 17 24 18 6 11 93 Halftime: Illinois 40, SDSU 25. FG %: Illinois 58.6, SDSU 39.0. 3FG%: Illinois 52.0, SDSU 38.9. FT%: SDSU 68.8, Illinois 63.2. Officials: Edwin Edsall, Melanie Davis, Joe Lindsay. Technicals: None.

2003 NII

(First Round)

San Diego State 67, UC Santa Barbara 62 (ot)
March 19, 2003 • San Diego, Calif.
Cox Arena at Aztec Bowl • Att.: 5.390

SAN DIEGO -- SDSU needed overtime to win its first Division I postseason game, claiming a 67-62 NIT first-round victory over UC Santa Barbara.

Tony Bland, who became the third Aztec player to reach 1,000 points in just two seasons, sent the game into extra time by going the length of the floor to hit a bank shot with 1.9 seconds left. Then with 1:15 left in overtime, Tommy Johnson put SDSU ahead for good at 63-60 with a 3-pointer as the Aztecs closed the game with a 13-2 run.

In its sixth postseason appearance in 33 years at the Division I level, the Aztecs overcame their largest halftime deficit of the season (32-22) snapping a three-game losing streak, limiting UCSB to just 62 points and 42.6 percent shooting.

After a dunk by Evan Burns with 5:58 left in the first half, UCSB closed out the opening period with a 14-1 run to take a 10-point lead into the half. The Gauchos scored the first basket of the second half before Bland jump started the Aztecs with a free throw and layup to start a 10-0 run.

The game was tied at 50 with five minutes left and both teams buckled down defensively.

The Gauchos scored the first six points of overtime before SDSU's game-ending run, which included six straight Mike Mackell points to tie the game at 60 and set up Johnson's heroics.

UCSB	MP	FG	3FG	FT	R	F	Α	TO	В	S	TP
Hull	39	10-19	5-9	3-3	5	3	3	2	0	3	28
Cook	23	2-4	0-0	0-0	3	2	1	1	0	2	4
Jones	35	6-13	0-3	0-0	4	3	1	3	0	1	12
Atako	32	0-4	0-1	0-0	2	1	6	2	0	0	0
Fullove	23	2-7	1-3	0-0	3	3	1	5	0	1	5
Brown	24	3-7	0-0	0-0	3	0	0	1	0	0	6
Davis	14	0-2	0-1	1-2	3	0	1	0	0	1	1
Ward	13	1-1	0-0	0-0	2	2	3	0	0	1	2
Whitehead	22	2-4	0-0	0-0	3	3	0	1	0	1	4
Team					3						
Totals	225	26-61	6-17	4-5	31	17	16	15	0	10	62
SDSU	MP	FG	3FG	FT	R	F	Α	TO	В	s	TP
SDSU Burns	MP 34	FG 4-7	3FG 0-1	FT 4-4	R 9	<u>F</u>	A	TO	B	<u>\$</u>	<u>TP</u>
									_	_	
Burns	34	4-7	0-1	4-4	9	1	3	5	2	2	12
Burns Sanders	34 27	4-7 2-4	0-1 0-0	4-4 0-0	9 4	1	3	5	2	2	12 4
Burns Sanders Mackell	34 27 38	4-7 2-4 3-9	0-1 0-0 0-0	4-4 0-0 3-5	9 4 3	1 4 0	3 1 2	5 0 4	2 0 0	2 0 1	12 4 9
Burns Sanders Mackell Moore	34 27 38 36	4-7 2-4 3-9 1-5	0-1 0-0 0-0 0-3	4-4 0-0 3-5 2-2	9 4 3 9	1 4 0 3	3 1 2 2	5 0 4 1	2 0 0	2 0 1 0	12 4 9 4
Burns Sanders Mackell Moore Bland	34 27 38 36 35	4-7 2-4 3-9 1-5 7-16	0-1 0-0 0-0 0-3 0-4	4-4 0-0 3-5 2-2 3-6	9 4 3 9 3	1 4 0 3 0	3 1 2 2 2	5 0 4 1	2 0 0 0 2	2 0 1 0	12 4 9 4 17
Burns Sanders Mackell Moore Bland Johnson	34 27 38 36 35 25	4-7 2-4 3-9 1-5 7-16 3-4	0-1 0-0 0-0 0-3 0-4 1-2	4-4 0-0 3-5 2-2 3-6 3-4	9 4 3 9 3 4	1 4 0 3 0 3	3 1 2 2 2 2	5 0 4 1 1 2	2 0 0 0 2 2	2 0 1 0 1 2	12 4 9 4 17 10
Burns Sanders Mackell Moore Bland Johnson Sir	34 27 38 36 35 25	4-7 2-4 3-9 1-5 7-16 3-4 2-6	0-1 0-0 0-0 0-3 0-4 1-2 2-6	4-4 0-0 3-5 2-2 3-6 3-4 0-0	9 4 3 9 3 4 1	1 4 0 3 0 3	3 1 2 2 2 2 1	5 0 4 1 1 2 3	2 0 0 0 2 2 2	2 0 1 0 1 2 0	12 4 9 4 17 10 6
Burns Sanders Mackell Moore Bland Johnson Sir Sharper	34 27 38 36 35 25 19 7	4-7 2-4 3-9 1-5 7-16 3-4 2-6 1-2	0-1 0-0 0-0 0-3 0-4 1-2 2-6 1-2	4-4 0-0 3-5 2-2 3-6 3-4 0-0 0-0	9 4 3 9 3 4 1	1 4 0 3 0 3 1	3 1 2 2 2 1 1	5 0 4 1 1 2 3 0	2 0 0 0 2 2 2 0	2 0 1 0 1 2 0	12 4 9 4 17 10 6 3

Halftime: UCSB 32, SDSU 22. FG %: SDSU 44.4, UCSB 42.6. 3FG%: SDSU 35.3, UCSB 22.2. FT%: SDSU 80.0, UCSB 71.4. Officials: Tom Wood, Don McAllister, Mike Reed. Technicals.

2003 NIT

(Second Round)

Texas Tech 57, San Diego State 48 March 21, 2003 • Lubbock, Texas United Spirit Arena • Att.: 7,848

LUBBOCK, Texas -- Robert Tomaszek scored 14 points as Texas Tech beat SDSU, 57-48, in the second round of NIT.

Texas Tech led by 14 points in the first half but SDSU trailed by just one, 46-45, with 6:41 remaining. The Aztecs had a chance to take the lead but Tony Bland missed a layup with 6:14 left after he stole the ball from Kasib Powell and took it the lenath of the court.

San Diego then went scoreless for nearly five minutes before Evan Burns hit a 3-pointer from the right corner with 1:47 remaining in the game.

Powell scored 12 points, and Will Chavis and Andre Emmett - the Big 12's leading scorer - added nine each.

Deandre Moore scored 11 points and Mike Mackell added 10 to lead the Aztecs.

SDSU	MP	FG	3FG	FT	R	F	Α	TO	В	S	TP
Burns	32	2-8	1-4	0-0	6	0	-1	2	1	2	5
Sanders	25	1-3	0-0	0-0	5	3	0	1	0	0	2
Mackell	29	3-6	0-0	4-8	6	5	0	3	0	0	10
Moore	34	4-9	3-5	0-0	6	3	8	2	0	0	11
Bland	33	3-15	0-2	3-4	3	2	2	5	0	1	9
Johnson	22	3-7	3-6	0-1	4	4	0	4	0	1	9
Sir	7	0-2	0-2	0-0	1	0	0	1	0	0	0
Sharper	7	0-2	0-2	0-0	- 1	1	0	- 1	0	1	0

Davis	8	1-2	0-0	0-0	3	3	0	2	0	0	2
Manker	2	0-0	0-0	0-0	0	0	0	0	0	0	0
	_				-	-	-	-	-	-	-
Wardrop	1	0-0	0-0	0-0	0	0	0	0	0	0	0
<u>Team</u>					4						
Totals	200	17-54	7-21	7-13	39	21	11	21	1	5	48
Texas Tech	MP	FG	3FG	FT	R	F	Α	TO	В	s	TP
Emmett	40	2-10	0-1	5-8	15	1	3	2	0	2	9
Powell	38	3-8	0-0	6-9	6	2	3	3	0	0	12
Tomaszek	37	5-10	0-0	4-9	8	3	2	0	0	0	14
Doudney	18	2-4	1-2	0-0	4	2	1	2	0	1	5
Marshall	9	1-1	0-0	0-0	0	0	2	0	0	0	2
Chavis	27	4-9	0-2	1-2	1	1	0	4	0	1	9
Ross	29	3-6	0-0	0-0	2	3	5	1	1	6	6
Washington	2	0-1	0-1	0-0	0	1	0	0	0	0	0
Team											
Totals	200	20-49	1-6	16-28	36	13	16	12	1	10	57

Halftime: Texas Tech 33, SDSU 21. FG %: Texas Tech 40.8, SDSU 31.5. 3FG%: SDSU 33.3, Texas Tech 16.7. FT%: Texas Tech 57.1, SDSU 53.8. Officials: Kelly Self, Larry Spaulding, Shawn Lehigh. Technicals: None.

2006 NCAA Tournament

(First Round

Indiana 87, San Diego State 83 March 16, 2006 • Salt Lake City, Utah Huntsman Center • Att.: 15,122

SALT LAKE CITY — Making its third postseason appearance in five years, 11th-seeded San Diego State fell 87-83 to sixth-seeded Indiana in a nail-biter in the first round of the NCAA tournament.

The Hoosiers led by as many as nine points with just over six minutes remaining in the first half until Brandon Heath hit a three-pointer with 55 seconds left to give SDSU a one-point lead. As the half came to a close, Mohamed Abukar made a layup, giving the Aztecs a three-point cushion heading into halftime, despite hitting 62.1 percent of their field goals.

As the second half began, San Diego State started to pull away as it built a pair of 10-point leads, the last coming with 11:44 left in the contest.

Indiana chipped away at the Aztecs' lead and eventually tied the game at 76 with just under four minutes remaining. But just as it had all evening, SDSU pulled ahead until Heath lost the ball near midcourt with 55 seconds left, forcing a jump ball situation that the Hoosiers wound up winning.

After an Indiana timeout, the ensuing play saw Robert Vaden, who had 18 points, hit a three-point field goal giving the Hoosiers a two-point advantage with the clock showing five seconds.

On the inbounds play, Abukar sailed a pass out of bounds and the Aztecs fouled on the next possession sending IU to the line where they connected on both free-throw attempts to end the game.

Abukar led all scorers with 24 points and also had nine rebounds. Heath scored 15 with Marcus Slaughter contributing 13 points and 10 rebounds.

(11) SDSU	MP	FG	3FG	FT	R	F	Α	TO	В	S	TP
Spain	18	3-4	0-0	2-2	2	4	0	2	0	0	8
Abukar	31	8-13	2-2	6-6	9	2	0	4	2	1	24
Slaughter	38	5-8	0-0	3-5	10	4	1	2	0	1	13
Heath	38	6-17	3-9	0-0	2	2	5	2	0	1	15
Williams	39	5-6	2-3	0-0	6	4	8	5	0	4	12
Sharper	24	4-6	3-4	0-0	0	- 1	0	- 1	0	0	11
Davis	9	0-0	0-0	0-0	3	1	1	0	0	0	0
Thomas	1	0-0	0-0	0-0	0	0	0	0	0	0	0
Camara	2	0-1	0-0	0-2	0	1	0	0	0	0	0
<u>Team</u>					4						
Totals	200	31-55	10-18	11-15	36	19	15	16	2	7	83
(6) Indiana	MP	FG	3FG	FT	R	F	Α	TO	В	S	TP
Ratliff	MP 20	FG 2-7	3FG	FT 0-0	3	0	-1	- 1	B	S	TP 5
Ratliff Vaden							1	1 2			
Ratliff	20	2-7	1-4	0-0	3	0	-1	- 1	0	1	5
Ratliff Vaden	20 36	2-7 5-12	1-4 5-11	0-0 3-3	3 3	0	1	1 2	0	1	5 18
Ratliff Vaden Killingsworth	20 36 25	2-7 5-12 8-13	1-4 5-11 0-0	0-0 3-3 2-5	3 3 4	0 3 4	1 3 2	1 2 3	0 0	1 1 1	5 18 18
Ratliff Vaden Killingsworth Strickland	20 36 25 32	2-7 5-12 8-13 4-9	1-4 5-11 0-0 1-4	0-0 3-3 2-5 0-0	3 3 4 0	0 3 4 4	1 3 2 2	1 2 3 1	0 0 0 0	1 1 1	5 18 18 9
Ratliff Vaden Killingsworth Strickland Calloway	20 36 25 32 28	2-7 5-12 8-13 4-9 8-9	1-4 5-11 0-0 1-4 1-1	0-0 3-3 2-5 0-0 1-1	3 3 4 0 4	0 3 4 4 1	1 3 2 2 3	1 2 3 1	0 0 0 0	1 1 1 1 6	5 18 18 9
Ratliff Vaden Killingsworth Strickland Calloway Wilmont	20 36 25 32 28 23	2-7 5-12 8-13 4-9 8-9 4-13	1-4 5-11 0-0 1-4 1-1 0-5	0-0 3-3 2-5 0-0 1-1 3-6	3 3 4 0 4 6	0 3 4 4 1 2	1 3 2 2 3 0	1 2 3 1 1 0	0 0 0 0 0	1 1 1 6	5 18 18 9 18
Ratliff Vaden Killingsworth Strickland Calloway Wilmont Suhr	20 36 25 32 28 23 4	2-7 5-12 8-13 4-9 8-9 4-13 0-0	1-4 5-11 0-0 1-4 1-1 0-5 0-0	0-0 3-3 2-5 0-0 1-1 3-6 0-0	3 3 4 0 4 6 0	0 3 4 4 1 2 0	1 3 2 2 3 0	1 2 3 1 1 0 0	0 0 0 0 0 0	1 1 1 6 1 0	5 18 18 9 18 11 0
Ratliff Vaden Killingsworth Strickland Calloway Wilmont Suhr Allen	20 36 25 32 28 23 4 17	2-7 5-12 8-13 4-9 8-9 4-13 0-0 1-2	1-4 5-11 0-0 1-4 1-1 0-5 0-0	0-0 3-3 2-5 0-0 1-1 3-6 0-0 0-0	3 3 4 0 4 6 0 2	0 3 4 4 1 2 0	1 3 2 2 3 0 0	1 2 3 1 1 0 0	0 0 0 0 0 0	1 1 1 6 1 0	5 18 18 9 18 11 0 2
Ratliff Vaden Killingsworth Strickland Calloway Wilmont Suhr Allen Kline	20 36 25 32 28 23 4 17 6	2-7 5-12 8-13 4-9 8-9 4-13 0-0 1-2	1-4 5-11 0-0 1-4 1-1 0-5 0-0 0-1	0-0 3-3 2-5 0-0 1-1 3-6 0-0 0-0	3 3 4 0 4 6 0 2	0 3 4 4 1 2 0 1	1 3 2 2 3 0 0 1 1	1 2 3 1 1 0 0 0	0 0 0 0 0 0 0	1 1 1 6 1 0 0	5 18 18 9 18 11 0 2

Halftime: SDSU 44, Indiana 41. FG%: SDSU 56.4, Indiana 49.3. 3FG%: SDSU 55.6, Indiana 30.8. FT%: SDSU 73.3, Indiana 56.3. Officials: Tom Lopes, Michael Stuart, George Washinaton. Technicals: None.

2007 NIT

(First Round)

San Diego State 74, Missouri State 70 March 14, 2007 • Springfield, Mo. Hammons Student Center • Att.: 4,234

Springfield, Mo. -- SDSU captured just its second Division I postseason victory as it defeated Missouri State on the road, 74-70, in the first round of the NIT.

SDSU and MSU struggled early to keep the game close. The Aztecs were particularly sloppy as they committed eight turnovers in the first eight minutes. However, the Bears did not make their run until the 10-minute mark, outscoring the Aztecs, 14-4, to go up by eight with 7:49 left.

San Diego State responded with 11 unanswered points and closed out the half on an 18-5 run to head into the locker room with a 34-29 lead.

The Aztecs maintained its lead and watched it balloon to eight on a Brandon Heath jumper with 15:14 on the clock.

With the game tied at 49, MSU caught fire and enjoyed a six-point advantage with 7:26 left. But as it did before, SDSU used a 15-4 run, giving it a 69-64 cushion going into the final minutes.

The Bears fought back, eventually tying it at 70 with 41 seconds remaining. After an Aztec timeout, Heath connected on a three with one second left on the shot clock and seven seconds on the game clock.

With an opportunity to trim the Aztecs' lead, Nathan Bilyeu missed two free throws and Jer'Vaughn Johnson made one of two from the line to put the game out of reach

//\ cpcii	440		250						В		-
(6) SDSU	MP	FG	3FG	FT_	R	F_	A_	TO.	_	<u>S</u>	TP
Habel	*36	4-7	0-0	3-6	10	5	- 1	4	2	2	11
Wade	*28	2-6	1-4	2-2	4	2	4	3	0	1	7
Abukar	*32	6-9	0-0	3-4	6	5	0	4	1	1	15
Heath	*38	11-21	4-11	0-0	4	3	2	6	0	2	26
Williams	*34	2-5	0-2	2-2	6	2	5	4	0	4	6
Johnson	3	0-0	0-0	3-4	- 1	- 1	0	0	0	0	3
Pastorek	8	1-2	0-0	0-0	2	2	1	0	0	0	2
Spain	21	1-2	1-2	1-2	- 1	0	0	2	- 1	2	4
Team					2						
Totals	200	27-52	6-19	14-20	36	20	13	23	4	12	74
(3) MSU	MP	FG	3FG	FT	R	F	Α	TO	В	s	TP
Ard	*24	3-12	0-3	0-2	10	4	2	3	0	0	6
Chaney	*28	2-7	1-5	0-0	4	3	6	1	- 1	3	5
Richards	*29	5-9	0-0	5-7	8	3	1	2	0	1	15
Thomas, K.	*22	2-4	2-2	0-0	0	- 1	1	2	0	2	6
Ahearn	*32	5-14	3-9	2-3	0	i	3	4	0	0	15
Horton	2	0-0	0-0	0-0	0	Ó	0	0	0	0	0
Lamberth	20	1-5	0-2	0-0	3	2	0	0	0	0	2
Mitchell	27	2-4	0-0	12-14	5	4	2	2	0	3	16
Carter	0+	0-0	0-0	0-0	0	0	0	0	0	0	0
Thomas, D.	16	2-3	1-2	0-0	0	0	2	3	0	2	5
Team		2.0		0.0	ĭ	٠	-	٠	۰	-	-
Totals	200	22-58	7-23	19-26	31	18	17	17	1	11	70

Halftime: SDSU 34, Missouri St. 29. FG%: SDSU 51.9, Missouri St. 37.9. 3FG%: SDSU 31.6, Missouri St. 30.4. FT%: Missouri St. 73.1, SDSU 70.0. Officials: James Breeding, Bo Boroski, Archibald Whaley. Technicals: None.

2007 NIT

(Second Round)

Syracuse 80, San Diego State 64
March 19, 2007 • Syracuse, N.Y.
Carrier Dome • Att.: 26.752

Syracuse, N.Y. -- SDSU had its season end in the second round of the NIT as Syracuse downed the Aztecs, 80-64, before a record crowd at the Carrier Dome.

The second-round game between two teams led by national championship coaches in Steve Fisher and Jim Boeheim, attracted an NIT-record 26,752 fans and many went home happy as the home team connected on nine three-pointers and shut down SDSU in the second half.

The Aztecs held their own in the opening period as they trailed by only five points, 38-33, going into the locker room. However, the second half was a different story as the Orange jumped on San Diego State with a 19-7 run to open play and finished it with an 11-0 spurt to take a commanding lead.

At that point, Syracuse was up 59-40 with 13:41 remaining in the game. Unfortunately for the Aztecs, they never got closer than 13 points the rest of the way as the Orange had an answer for every Aztec basket.

Lorrenzo Wade led SDSU with 16 points and eight boards. Playing in their final game as Aztecs, Brandon Heath finished with 15 points and a game-high seven assists, while Mohamed Abukar contributed 14 points.

(6) SDSU	MP	FG	3FG	FT	R	F	Α	TO	В	S	TP
Habel	*29	3-9	0-0	1-2	3	0	0	2	0	0	7
Wade	*32	6-13	0-3	4-4	8	2	1	2	3	1	16
Abukar	*35	6-15	1-1	1-3	5	5	3	1	0	1	14
Heath	*35	5-17	3-12	2-4	0	0	7	2	0	2	15
Williams	*35	1-6	1-4	0-1	8	2	2	- 1	Λ	3	3

Johnson Pastorek Spain Team Totals (2) Florida Roberts Nichols Nuchsins Rautins	4 4 26	0-1 0-0	0-0 0-0	0-0 1-2	0	0	0	0	0	0	0
Spain Team Totals (2) Florida Roberts Nichols Watkins			0-0	12							
Team Totals (2) Florida Roberts Nichols Watkins	26	0.0		1-7	0	- 1	0	0	0	0	- 1
Totals (2) Florida Roberts Nichols Watkins		2-3	1-1	3-6	6	1	- 1	0	2	1	8
(2) Florida Roberts Nichols Watkins					3						
Roberts Nichols Watkins	200	23-64	6-21	12-22	33	11	14	8	5	8	64
Nichols Watkins	MP	FG	3FG	FT	R	F	Α	то	В	s	TP
Watkins	*29	4-4	0-0	0-0	8	3	0	2	0	1	8
	*31	7-18	3-11	3-4	5	0	2	3	0	0	20
Rautine	*25	2-3	0-0	0-0	8	4	- 1	0	6	1	4
	*28	5-10	5-9	0-0	6	1	5	2	0	1	15
Devendorf	*33	4-11	0-4	0-1	2	4	7	2	2	2	8
Thomas	2	0-2	0-0	0-0	0	0	0	0	0	0	0
Harris	23	5-10	0-0	2-5	7	0	3	3	1	0	12
Burach	1	1-1	0-0	0-0	2	0	0	0	0	0	2
Gorman	10	2-3	0-0	0-0	2	2	2	0	0	0	4
Wright	16	2-3	1-1	2-2	4	1	- 1	2	0	1	7
Presutti	1	0-1	0-0	0-0	0	0	0	0	0	0	0
DiLiegro	1	0-0	0-0	0-0	0	1	0	0	0	0	0
Team					5						
Totals	200	32-66	9-25	7-12	49	16	21	15	9	6	80

Halftime: Syracuse 38, SDSU 33. F6%: Syracuse 48.5, SDSU 35.9. 3F6%: Syracuse 36.0, SDSU 28.6. FT%: Syracuse 58.3, SDSU 54.5. Officials: Gary Maxwell, Gary Prager, Curtis Blair. Technicals: Eric Devendorf, Syracuse.

2008 NIT

(First Round)

Florida 73, San Diego State 49 March 19, 2008 • Gainesville, Fla. O'Connell Center • Att.: 5,188

GAINESVILLE, Fla. -- In its third consecutive postseason appearance and its second straight in the NIT, San Diego State was dropped by Florida, 73-49, in a first-round matchup at the O'Connell Center.

The second-seeded Gators never trailed in the game and opened the game on a 7-2 run, before the seventh-seeded Aztecs tied the score at nine with 14:12 remaining in the first half. SDSU, however, would never get closer than three points the rest of the way and Florida went into the half with a 35-23 cushion.

In the second half, the Gators' lead ballooned to 21 points with less than 10 minutes gone. San Diego State managed to cut the lead to 17 points with 5:42 left in the game, but Florida kept the Aztecs at bay as they cruised to the 24-point victory.

For the game, the Gators shot 53.4 percent from the field, including an amazing 63.0 percent in the second half. All five starters shot above 50 percent and Florida's two leading scorers, Marresse Speights (18 points) and Nick Calathes (16 points), combined to shoot 15-for-25.

SDSU, meanwhile, was led by Ryan Amoroso's game-high numbers of 19 points and seven rebounds.

(7) SDSU	MP	FG	3FG	FT	R	F	Α	TO	В	S	TP
White	*33	0-0	0-0	0-2	- 1	1	0	3	0	1	0
Amoroso	*33	8-16	1-3	2-2	7	3	0	1	0	0	19
Williams	*29	4-8	1-3	0-0	4	4	- 1	3	0	0	9
Thomas	*19	0-2	0-0	0-0	3	1	- 1	1	0	1	0
Gay	*30	2-5	1-3	0-0	2	1	- 1	1	0	0	5
Johnson	1	0-0	0-0	0-0	0	0	0	0	0	0	0
Pastorek	1	0-0	0-0	0-0	0	0	0	0	0	0	0
Lamb	9	0-1	0-0	0-0	- 1	0	- 1	0	1	0	0
Wade	30	5-13	0-0	1-5	2	1	7	3	0	0	11
Davis	15	2-4	1-3	0-0	0	0	0	2	0	1	5
Team					2						
Totals	200	21-49	4-12	3-9	22	11	11	14	1	3	49
(2) Florida	MP	FG	3FG	FT	R	F	A	TO	В	s	TP
(2) Florida Werner	MP *28	FG 4-5	3FG	FT 0-0	R 5	F	A	TO	B	S	TP 9
				0-0 0-0		0		0 4			
Werner	*28	4-5	1-2	0-0	5	0	1	0	2	2	9
Werner Calathes	*28 *29	4-5 7-11	1-2 2-3	0-0 0-0	5 5	0	1 5	0 4	2	2	9 16
Werner Calathes Speights	*28 *29 *28	4-5 7-11 8-14	1-2 2-3 0-0	0-0 0-0 2-2	5 5 6	0 1 3	1 5 1	0 4 2	2 0 0	2 1 0	9 16 18
Werner Calathes Speights Lucas	*28 *29 *28 *29	4-5 7-11 8-14 3-6	1-2 2-3 0-0 1-3	0-0 0-0 2-2 1-2	5 5 6 0	0 1 3 2	1 5 1 4	0 4 2 1	2 0 0	2 1 0 2	9 16 18 8
Werner Calathes Speights Lucas Hodge	*28 *29 *28 *29 *20	4-5 7-11 8-14 3-6 3-5	1-2 2-3 0-0 1-3 1-2	0-0 0-0 2-2 1-2 0-0	5 6 0 2	0 1 3 2 2	1 5 1 4 2	0 4 2 1 0	2 0 0 0	2 1 0 2 3	9 16 18 8 7
Werner Calathes Speights Lucas Hodge Mitchell	*28 *29 *28 *29 *20 10	4-5 7-11 8-14 3-6 3-5 1-2	1-2 2-3 0-0 1-3 1-2 1-2	0-0 0-0 2-2 1-2 0-0 0-0	5 5 6 0 2	0 1 3 2 2	1 5 1 4 2	0 4 2 1 0 2	2 0 0 0 0	2 1 0 2 3 0	9 16 18 8 7 3
Werner Calathes Speights Lucas Hodge Mitchell Allen	*28 *29 *28 *29 *20 10 15	4-5 7-11 8-14 3-6 3-5 1-2 1-4	1-2 2-3 0-0 1-3 1-2 1-2 1-2	0-0 0-0 2-2 1-2 0-0 0-0 0-0	5 5 6 0 2 1 2	0 1 3 2 2 1	1 5 1 4 2 0	0 4 2 1 0 2	2 0 0 0 0 0	2 1 0 2 3 0 0	9 16 18 8 7 3
Werner Calathes Speights Lucas Hodge Mitchell Allen Tyus	*28 *29 *28 *29 *20 10 15	4-5 7-11 8-14 3-6 3-5 1-2 1-4 2-5	1-2 2-3 0-0 1-3 1-2 1-2 1-2 0-0	0-0 0-0 2-2 1-2 0-0 0-0 0-0	5 6 0 2 1 2 6	0 1 3 2 2 1 1	1 5 1 4 2 0 1	0 4 2 1 0 2 1 0	2 0 0 0 0 0 0 0	2 1 0 2 3 0 0	9 16 18 8 7 3 3
Werner Calathes Speights Lucas Hodge Mitchell Allen Tyus Parsons	*28 *29 *28 *29 *20 10 15 18	4-5 7-11 8-14 3-6 3-5 1-2 1-4 2-5 2-6	1-2 2-3 0-0 1-3 1-2 1-2 1-2 0-0 0-2	0-0 0-0 2-2 1-2 0-0 0-0 0-0 0-0	5 6 0 2 1 2 6	0 1 3 2 2 1 1 1 2	1 5 1 4 2 0 1 1	0 4 2 1 0 2 1 0	2 0 0 0 0 0 0 0 0	2 1 0 2 3 0 0 0	9 16 18 8 7 3 3 4 5

Halftime: Florida 35, San Diego State 23. FG%: Florida 53.4, San Diego State 42.9.
3FG%: Florida 43.8, San Diego State 33.3. FT%: Florida 66.7, San Diego State 33.3.
Officials: Jim Burr, Steve Welmer, Brent Barnaky. Technicals: None.

2009 NIT

(First Round)

San Diego State 65, Weber State 49 March 17, 2009 • San Diego, Calif. Cox Arena • Att.: 4,314

SAN DIEGO -- Top-seeded San Diego State won its third-ever Division I postseason tournament game with its 65-49 first round National Invitation Tournament decision over eighth-seeded Weber State at Cox Arena.

San Diego State, which trailed for only 28 seconds in the entire game, was never threatened after Richie Williams nailed a three-pointer with 13:29 left in the first half giving the Aztecs a 12-8 lead. San Diego State subsequently unleashed a 22-4 run over the final 7:38 of the period to up, 39-17, at halftime.

Following the intermission, SDSU kept the pressure on Weber State as the Aztecs enjoyed a double-digit lead the rest of the way en route to victory.

Lorrenzo Wade continued his stellar play with 20 points and 10 rebounds, his third 20-point game and second double-double in his last four outings. Senior teammate Kyle Spain chipped in with 11 points.

Leading the way for Weber State was Kellen McCoy, who ended his night with $14\ points$.

(8) WSU	MP	FG	3FG	FT	R	F_	Α	TO	В	S	<u>TP</u>
Bulligner	*25	1-4	1-4	2-2	2	3	1	2	0	0	5
Lillard	*33	4-12	0-4	2-2	7	- 1	1	5	0	1	10
Hansen	*27	0-6	0-5	0-0	1	0	2	1	0	1	0
McCoy	*33	5-10	2-6	2-2	3	1	0	3	0	1	14
Panos	*18	2-5	0-0	0-0	3	1	0	- 1	0	0	4
Cottle	1	0-2	0-1	0-0	0	0	0	0	0	0	0
Benson	2	0-0	0-0	0-0	2	0	1	0	0	0	0
Ramos	2	1-1	0-0	0-0	3	0	0	0	0	0	2
Davis	24	2-4	0-1	0-0	3	4	2	4	1	2	4
Mahoney	13	2-2	0-0	0-4	3	0	- 1	0	2	0	4
Morris	22	3-4	0-0	0-0	1	0	0	0	1	0	6
<u>Team</u>					5						
Totals	200	20-50	3-21	6-10	33	10	8	16	4	5	49
(1) SDSU	MP	FG	3FG	FT	R	F	Α	TO	В	s	TP
Spain	*32	4-14	2-8	1-2	3	0	1	3	0	2	11
Wade	*32	9-14	0-2	2-2	10	2	3	2	1	1	20
White	*20	4-7	0-0	2-3	5	2	2	- 1	0	0	10
Amoroso	*23	3-5	1-1	0-0	3	3	1	- 1	- 1	1	7
Gay	*24	1-3	0-2	0-0	2	0	5	1	0	1	2
Island	1	0-1	0-1	0-0	0	0	0	0	0	0	0
Williams	24	3-7	2-4	0-0	2	- 1	1	- 1	0	0	8
Horton	1	0-1	0-0	0-0	0	0	0	0	0	0	0
Deutchman	2	0-0	0-0	0-0	1	0	0	0	0	0	0
Thomas	8	0-0	0-0	0-0	1	1	- 1	0	0	0	0
Shelton	15	1-4	0-1	2-2	5	0	1	0	0	1	4
Smith	2	0-1	0-1	0-0	0	0	0	0	0	0	0
Cheriet	16	1-5	0-1	1-2	2	2	0	- 1	1	0	3
T					3						
Team Totals	200	26-62	5-21	8-11	37	11	15	10	3	6	65

Halftime: San Diego State 39, Weber State 17. FG %: San Diego State 41.9, Weber State 40.0. 3FG%: San Diego State 23.8, Weber State 14.3. FT%: San Diego State 72.7, Weber State 60.0. Officials: Ruben Ramos. Bruce Hicks. Shawn Lehiah. Technicals: None.

2009 NIT

(Second Round)

San Diego State 70, Kansas State 52 March 20, 2009 • San Diego, Calif. Jenny Craig Pavilion • Att.: 5,100

SAN DIEGO -- Due to the first and second rounds of the NCAA Women's Basketball Tournament at Cox Arena, top-seeded San Diego State moved its game with fourth-seeded Kansas State to the University of San Diego's Jenny Craig Pavilion and dismissed the Wildcats in the second round of the NIT, 70-52, in front of a canacity crowd of 5.100.

SDSU led for the entire game and was spearheaded by the efforts of Kyle Spain, Richie Williams and Billy White. Spain finished with a game-high 16 points and seven rebounds, while Williams added 14 points and a game-high four steals. White, meanwhile, went 6-for-6 from the field and ended with 15 points.

SDSU led by as many as eight points nearly nine minutes into the game, but allowed K-State to creep back into it after the visitors scored the final five points of the first half to get within two, 27-25, at halftime.

The Wildcats scored the first bucket of the second half to knot the score at 27, but a layup by White gave the Aztecs a lead it would not relinquish. SDSU expanded its lead to 22 on a layup by Ryan Amoroso with 7:53 to go and the rout was on as the Aztecs cruised into the quarterfinals of the NIT.

(4) KSU	MP	FG	3FG	FT	R	F	Α	TO	В	S	TP
Sutton	*18	2-5	0-0	0-0	6	3	0	1	0	1	4
Kent	*22	3-10	0-1	2-2	6	1	2	0	0	0	8
Colon	*15	1-3	0-0	0-0	3	2	0	2	0	0	2

Pullen	*18	0-4	0-3	3-4	2	2	1	2	0	0	3
Clemente	*34	5-15	1-5	1-1	1	3	3	5	0	1	12
Brown	26	2-4	0-2	2-3	1	- 1	0	3	0	1	6
Werner	2	0-2	0-2	0-0	0	0	0	0	0	0	0
Awaji	20	3-5	1-2	0-0	3	- 1	- 1	0	0	1	7
Samuels	22	1-6	0-2	1-2	1	4	1	3	2	2	3
Ojeleye	2	0-1	0-0	0-0	3	0	0	0	0	0	0
Anderson	21	2-5	0-0	3-4	6	- 1	0	1	1	1	7
Team					3			1			
Totals	200	19-60	2-17	12-16	35	18	8	18	3	7	52
(1) SDSU	MP	FG	3FG	FT	R	F	Α	TO	В	s	TP
Spain	*31	5-13	0-2	6-7	7	2	2	2	0	2	16
Wade	*31	3-11	0-1	2-2	4	2	4	3	0	2	8
White	*24	6-6	0-0	3-4	4	3	- 1	0	3	1	15
Amoroso	*25	3-5	0-2	1-2	3	2	3	3	0	0	7
Williams	*32	4-5	2-2	4-4	3	2	1	4	0	4	14
Island	1	0-0	0-0	0-0	0	0	0	0	0	0	0
Horton	1	0-0	0-0	0-0	0	0	0	0	0	0	0
Deutchman	1	0-0	0-0	0-0	1	0	0	0	0	0	0
Thomas	6	0-0	0-0	0-1	0	0	1	0	0	1	0
Gay	16	1-1	0-0	0-0	0	- 1	0	1	0	0	2
Shelton	18	3-5	0-1	0-0	1	3	2	1	0	1	6
Smith	1	0-0	0-0	0-0	0	0	0	0	0	0	0
Cheriet	13	1-3	0-1	0-0	2	2	0	0	0	0	2
Team					7			1			
Totals	200	26-49	2-9	16-20	32	17	14	15	2	11	70

Halftime: San Diego State 27, Kansas State 25. FG %: San Diego State 53.1, Kansas State 31.7. 3FG%: San Diego State 22.2, Kansas State 11.8. FT%: San Diego State 80.0, Kansas State 75.0. Officials: Michael Irving, Martin Cota, Bobby McRoy. Technicals: None.

2009 NIT

(Quarterfinal)

San Diego State 70, Saint Mary's 66 March 25, 2009 • San Diego, Calif. Cox Arena • Att.: 12,414

SAN DIEGO -- San Diego State held its last game of the 2008-09 season at Cox Arena in front of a sold-out crowd of 12,414 for the NIT Quarterfinals against second-seeded Saint Mary's.

The Aztecs got out to an early 16-point lead, holding the Gaels scoreless with 11:07 to play in the first half.

SDSU maintained its lead throughout the game with Saint Mary's tying the score only once during the contest. San Diego State's Richie Williams was able to contain the Gaels' sophomore star, Patrick Mills, to 7-of-24 shooting for the game. Aztec Billy White proved to be a dominating presence in the paint by going 8-for-12 and had a team high of 17 points.

San Diego State went into halftime with an 11-point lead. When the two teams got back into action, the Aztecs continued to roll, scoring 42 of their 70 points in the paint. SDSU benefited from Saint Mary's mistakes by tallying 12 points off turnovers.

The Gaels would only tie the score once and were never able to take the lead away from SDSU despite outscoring the Aztecs 38-31 in the second half. In the end, it was San Diego State's speed and Saint Mary's mistakes that would decide the game.

With the win, the Aztecs headed to New York to play at Madison Square Garden. The 26th San Diego State win extended its school record and the marked farthest any SDSU team had advanced in the postseason.

(2) SMC	MP	FG	3FG	FT	R	F	Α	TO	В	s	TP
Simpson	*36	3-7	0-0	5-11	14	2	0	1	0	2	11
Samhan	*32	4-11	0-0	2-2	12	4	2	1	5	1	10
Mills	*40	7-24	4-13	0-1	1	5	5	5	0	1	18
Hunter	*32	4-10	1-5	0-0	6	3	0	1	1	2	9
McConnell	*4	0-0	0-0	0-0	0	0	0	1	0	0	0
Hughes	23	5-8	1-4	0-0	- 1	2	2	1	0	0	11
O'Leary	21	2-2	1-1	0-0	3	- 1	0	0	0	0	5
Smith	10	1-5	0-2	0-0	3	2	0	1	0	0	2
Walker	0+	0-0	0-0	0-0	0	0	0	0	0	0	0
Allen	2	0-0	0-0	0-0	0	0	1	0	0	0	0
Team					2						
Totals	200	26-67	7-25	7-14	43	19	10	11	6	6	66
(1) SDSU	MP	FG	3FG	FT	R	F	A	TO.	В	s	TP
(1) SDSU Spain	*28	5-11	1-3	0-0	6	4	2	1	B	1	11
(1) SDSU Spain Wade	*28 *36	5-11 5-13	1-3 0-1	0-0 0-0	6 4	4	2 1	1 3			11 10
(1) SDSU Spain	*28 *36 *24	5-11	1-3	0-0	6	4 1 2	2 1 0	1 3 0	0	1	11
(1) SDSU Spain Wade White Amoroso	*28 *36 *24 *31	5-11 5-13	1-3 0-1	0-0 0-0	6 4	4 1 2 4	2 1 0 2	1 3 0 3	0	1 2	11 10
(1) SDSU Spain Wade White	*28 *36 *24	5-11 5-13 8-12	1-3 0-1 0-0	0-0 0-0 1-1	6 4 4	4 1 2	2 1 0	1 3 0	0 0	1 2 0	11 10 17
(1) SDSU Spain Wade White Amoroso	*28 *36 *24 *31	5-11 5-13 8-12 4-9	1-3 0-1 0-0 2-3	0-0 0-0 1-1 2-2	6 4 4 6	4 1 2 4	2 1 0 2	1 3 0 3	0 0 0	1 2 0 0	11 10 17 12
(1) SDSU Spain Wade White Amoroso Williams	*28 *36 *24 *31 *29	5-11 5-13 8-12 4-9 2-5	1-3 0-1 0-0 2-3 0-1	0-0 0-0 1-1 2-2 4-6	6 4 4 6 4	4 1 2 4 2	2 1 0 2 5	1 3 0 3 2	0 0 0 1	1 2 0 0 2	11 10 17 12 8
(1) SDSU Spain Wade White Amoroso Williams Thomas	*28 *36 *24 *31 *29 7	5-11 5-13 8-12 4-9 2-5 0-1	1-3 0-1 0-0 2-3 0-1 0-0	0-0 0-0 1-1 2-2 4-6 0-0	6 4 4 6 4 1	4 1 2 4 2 0	2 1 0 2 5	1 3 0 3 2 0	0 0 0 1 0	1 2 0 0 2 0	11 10 17 12 8 0
(1) SDSU Spain Wade White Amoroso Williams Thomas Gay	*28 *36 *24 *31 *29 7 19	5-11 5-13 8-12 4-9 2-5 0-1 0-2	1-3 0-1 0-0 2-3 0-1 0-0 0-1	0-0 0-0 1-1 2-2 4-6 0-0 0-0	6 4 4 6 4 1 2	4 1 2 4 2 0 0	2 1 0 2 5 1	1 3 0 3 2 0 0	0 0 0 1 0 0	1 2 0 0 2 0 1	11 10 17 12 8 0
C1) SDSU Spain Wade White Amoroso Williams Thomas Gay Shelton	*28 *36 *24 *31 *29 7 19 20	5-11 5-13 8-12 4-9 2-5 0-1 0-2 1-6	1-3 0-1 0-0 2-3 0-1 0-0 0-1	0-0 0-0 1-1 2-2 4-6 0-0 0-0 3-7	6 4 4 6 4 1 2 6	4 1 2 4 2 0 0 2	2 1 0 2 5 1 1 2	1 3 0 3 2 0 0	0 0 0 1 0 0	1 2 0 0 2 0 1	11 10 17 12 8 0 0 5

Halftime: San Diego State 39, Saint Mary's 28. FG %: San Diego State 44.3, Saint Mary's 38.8. 3FG%: San Diego State 40.0, Saint Mary's 28.0. FT%: San Diego State 66.7, Saint Mary's 50.0. Officials: Mike Scyphers, Kevin Brill, Rick Batsell. Technicals: None.

2009 NIT

(Semifinal

Baylor 76, San Diego State 62 March 31, 2009 • New York, N.Y. Madison Square Garden • Att.: 11,352

NEW YORK -- SDSU was eliminated in the semifinal round in Madison Square Garden, ending its run for its first NIT Championship in a 76-62 loss to Baylor.

The Aztecs' chances at victory were deflated behind the perimeter as Baylor successfully relied on the 3-point shot, shooting 11-22 from the arc to pull away with a convincing win.

The Bears were anchored by Curtis Jerrells in the first half where he dropped 19 of his 24 points. The Aztecs were able to manage a close game in the opening 11:45 as a basket by Ryan Amoroso gave San Diego State the lead, 21-20.

In the ensuing possession, Baylor's Jerrells hit a three-pointer that ignited a 10-0 run. But SDSU managed to fight back as they closed out the period trailing by one point, 34-35.

Baylor's hot shooting performance proved to be too much in the second half. A layup by Amoroso to start the period was the last lead SDSU enjoyed. Baylor was anchored by another key player, this time by LaceDarius Dunn who scored 14 of his 23 points in the second half and was a vital part of the Bears' 17-4 run.

(3) Baylor	MP	FG	3FG	FT	R	F	Α	TO	В	s	TP
Rogers	*37	6-9	0-0	2-2	7	0	1	2	0	0	14
Lomers	*24	2-4	0-0	2-2	5	1	0	1	2	0	6
Jerrells	*35	8-11	3-5	6-11	4	2	4	1	0	3	25
Dunn	*35	7-12	6-9	3-4	6	1	2	3	0	1	23
Carter	*33	3-8	2-4	0-0	2	2	3	0	0	2	8
Ellis	1	0-0	0-0	0-0	0	1	0	0	0	0	0
Acy	1	0-0	0-0	0-0	0	0	0	1	1	0	0
Dugat	17	0-5	0-3	0-0	1	2	0	2	0	1	0
Diene	14	0-0	0-0	0-0	2	1	1	1	0	0	0
Jones	3	0-1	0-1	0-0	- 1	0	0	0	0	0	0
Team					0						
Totals	200	26-50	11-22	13-19	28	10	11	11	3	7	76
(1) SDSU	MP	FG	3FG	FT	R	F	Α	TO.	В	S	TP
Wade	*35	4-10	2-4	0-1	3	4	2	5	0	1	10
White	*29	4-5	0-0	2-2	4	4	0	0	0	1	20
Amoroso	*21	3-7	1-2	2-2	5	0	2	2	1	1	6
Williams	*34	0-7	0-5	0-0	5	4	4	1	0	3	10
Spain	*26	5-9	3-5	2-2	2	1	3	4	0	1	8
Island	0+	0-0	0-0	0-0	0	0	0	0	0	0	5
Horton	0+	0-0	0-0	0-0	0	0	0	0	0	0	2
Deutchman	0+	0-0	0-0	0-0	0	0	0	0	0	0	10
Thomas	0+	0-0	0-0	0-0	1	0	0	0	0	0	10
Gay	26	2-9	2-6	0-0	2	0	3	0	0	1	10
Shelton	18	4-6	1-1	1-1	7	4	1	1	1	0	10
Smith	0+	0-0	0-0	0-0	0	0	0	0	0	0	10
Cheriet	11	1-2	0-0	0-2	- 1	0	0	2	0	0	10
<u>Team</u>					4						
Totals	200	23-55	9-23	7-10	34	17	15	15	2	8	62

Halftime: San Diego State 34, Baylor 35. FG %: Baylor 52.0, San Diego State 41.8. 3FG%: Baylor 50.0, San Diego State 39.1. FT%: San Diego State 70.0, Baylor 68.4. Officials: Jim Burr, Bob Donato, Earl Walton. Technicals: None.

2010 NCAA Tournament

(First Round)

No. 15/14 Tennessee 62, San Diego State 59
March 18, 2010 • Providence, R.I.
Dunkin' Donuts Center • Att.: 10,788

PROVIDENCE, R.I. -- San Diego State had its second-half rally fall short as the 11th-seeded Aztecs dropped a 62-59 decision to sixth-seeded and No. 15/14 Tennessee in the first round of the NCAA tournament.

SDSU found itself down 34-26 at halftime after shooting 32.1 percent from the field, including a 2-for-12 effort from three-point range. Despite the poor shooting, the Aztecs were in the game until a 12-7 Volunteer run to end the half propelled the SEC school to its advantage at intermission.

Coming out of the break, San Diego State methodically chipped away at its deficit and put together a 19-10 scoring run to give the Aztecs a 45-44 lead with 9:20 to go in regulation. The lead was short-lived after Tennessee scored six unanswered points and took a five-point lead.

Over the course of the final 5:13, SDSU stayed within striking distance and cut the Volunteer lead to one point on three different occasions, the last of which saw D.J. Gay connect on three free throws with nine seconds left after Melvin Goins fouled the Aztec guard on a three-point attempt.

Down by one with nine seconds to go, SDSU fouled Wayne Chism, who knocked down both attempts, and gave the Vols a three-point lead. After the successful attempts, San Diego State raced the ball down the court and Kawhi Leonard's three-point attempt was off the mark giving UT the win.

(11) SDSU	MP	FG	3FG	FT	R	F	Α	TO	В	S	TP
Leonard	*33	5-15	0-4	2-2	10	3	2	2	3	2	12

White	*29	3-7	0-0	1-2	1	1	1	2	0	0	7
Thomas	*38	2-6	0-0	4-6	4	2	4	3	2	1	8
Gay	*40	4-8	2-6	6-6	3	2	1	1	0	0	16
Davis	*28	4-6	1-3	2-3	3	3	0	1	0	0	11
Shelley	3	0-3	0-1	0-0	- 1	1	1	0	0	0	0
Carlwell	13	1-3	0-1	1-2	6	0	0	0	0	0	3
Tapley	16	1-4	0-3	0-0	2	4	1	1	1	0	2
Team					3						
Totals	200	20-52	3-18	16-21	33	16	10	10	6	3	59
(6) UT	MP	FG	3FG	FT	R	F	Α	TO	В	s	TP
Chism	*35	4-12	1-3	2-2	5	3	0	2	1	1	11
Williams	*22	0-3	0-0	2-2	8	4	1	1	0	0	2
Maze	*23	3-7	1-2	4-4	0	2	2	0	0	0	11
Prince	*32	5-9	0-1	5-8	6	2	2	2	1	1	15
Hopson	*26	3-9	2-5	0-0	3	2	3	3	0	1	8
McBee	5	0-2	0-1	0-0	- 1	1	0	0	0	0	0
Hall	8	0-1	0-0	0-0	2	1	1	0	0	0	0
Goins	19	5-7	4-5	1-2	- 1	1	0	0	0	0	15
Pearl	15	0-1	0-0	0-0	2	2	1	0	0	0	0
Tatum	15	0-1	0-0	0-0	1	1	0	2	1	0	0
Team					3			1			
Totals	200	20-52	8-17	14-18	32	19	10	11	3	3	62

Halftime: Tennessee 34, San Diego State 26. FG %: San Diego State 38.5, Tennessee 38.5.

3FG%: Tennessee 47.1, San Diego State 16.7. FT%: Tennessee 77.8, San Diego State 76.2.

Officials: Paul H. Janssen, Gerry D. Pollard, Sean Casady. Technicals: None.

2011 NCAA Tournament

(First Round)

No. 6/5 San Diego State 68, Northern Colorado 50 March 17, 2011 • Tucson, Ariz. McKale Center • Att.: 10,101

TUCSON, Ariz. - No. 6/5 San Diego State, the No. 2 seed in the West Region, picked up its first-ever Division I NCAA tournament victory with a 68-50 win over 15th-seeded Northern Colorado.

The Aztecs, who were making their seventh NCAA Tournament appearance, snapped a six-game losing streak in the Division I tournament.

San Diego State struggled in the first half as they made just 32.4 percent of its shots, many of which were at the rim. Kawhi Leonard, Billy White and Chase Tapley, however, were effective as they combined for 26 of SDSU's 30 first-half points. Despite getting production from the aforementioned trio, the Aztecs had trouble stopping the Bears, but still led, 30-24, at halftime.

Early in the second half, NC's Devon Beitzel cut the SDSU lead to three with one of his six three-pointers, but the Aztecs had an answer. San Diego State received back-to-back threes from D.J. Gay and James Rahon, a jumper from Rahon, another three from Rahon and a jumper from White to turn in a 13-0 run, which gave SDSU a 16-point lead.

The Bears cut their deficit to 12 after consecutive buckets, but would get no closer as the Aztecs secured a spot in the third round against Temple.

(15) NC	MP	FG	3FG	FT	R	F	Α	TO	В	S	TP
Kaba	*38	4-14	1-6	1-3	6	0	2	- 1	0	1	10
Kingman	*19	0-5	0-3	0-0	1	3	2	2	0	0	0
Montgomery	*33	1-6	0-1	0-0	12	0	1	- 1	0	0	2
Lloyd	*36	4-7	1-1	0-0	2	1	3	2	0	0	9
Beitzel	*37	8-17	6-10	3-3	3	2	0	- 1	0	1	25
Addo	9	1-2	0-0	0-2	0	0	0	0	0	0	2
Garnica	4	0-1	0-1	0-0	0	0	0	- 1	0	0	0
Unruh	5	0-0	0-0	0-0	1	0	0	0	0	0	0
Proctor	19	1-4	0-0	0-0	6	1	0	0	0	0	2
<u>Team</u>					2			_1_			
Totals	200	19-56	8-22	4-8	33	7	8	9	0	2	50
(2) SDSU	MP	FG	3FG	FT	R	F	A	TO	В	s	TP
(2) SDSU Thomas	MP *26	FG 2-6	3FG 0-0	FT 0-1	R	F	1	TO	B 1	0	<u>TP</u>
Thomas	*26	2-6	0-0	0-1	4	1	1	0	1	0	4
Thomas Leonard	*26 *36	2-6 9-14	0-0 3-5	0-1 0-0	4 10	1 2	1	0	1	0	4 21
Thomas Leonard White	*26 *36 *34	2-6 9-14 5-13	0-0 3-5 1-2	0-1 0-0 1-2	4 10 13	1 2 2	1 2 2	0 1 1	1 1 0	0 0 3	4 21 12
Thomas Leonard White Tapley	*26 *36 *34 *27	2-6 9-14 5-13 5-11	0-0 3-5 1-2 2-6	0-1 0-0 1-2 2-3	4 10 13 4	1 2 2 2	1 2 2 3	0 1 1	1 1 0 1	0 0 3 1	4 21 12 14
Thomas Leonard White Tapley Gay	*26 *36 *34 *27 *34	2-6 9-14 5-13 5-11 2-11	0-0 3-5 1-2 2-6 1-5	0-1 0-0 1-2 2-3 0-0	4 10 13 4 4	1 2 2 2 0	1 2 2 3 3	0 1 1 1 0	1 1 0 1	0 0 3 1 0	4 21 12 14 5
Thomas Leonard White Tapley Gay Carlwell	*26 *36 *34 *27 *34	2-6 9-14 5-13 5-11 2-11 0-2	0-0 3-5 1-2 2-6 1-5 0-0	0-1 0-0 1-2 2-3 0-0 0-0	4 10 13 4 4 4	1 2 2 2 0 1	1 2 2 3 3 0	0 1 1 1 0 0	1 1 0 1 1	0 0 3 1 0	4 21 12 14 5 0
Thomas Leonard White Tapley Gay Carlwell Shelton	*26 *36 *34 *27 *34 10	2-6 9-14 5-13 5-11 2-11 0-2 0-2	0-0 3-5 1-2 2-6 1-5 0-0 0-1	0-1 0-0 1-2 2-3 0-0 0-0 0-0	4 10 13 4 4 4 2	1 2 2 2 0 1	1 2 2 3 3 0 0	0 1 1 1 0 0	1 0 1 1 1 0	0 0 3 1 0 0	4 21 12 14 5 0
Thomas Leonard White Tapley Gay Carlwell Shelton Rahon	*26 *36 *34 *27 *34 10 10	2-6 9-14 5-13 5-11 2-11 0-2 0-2 4-7	0-0 3-5 1-2 2-6 1-5 0-0 0-1 2-3	0-1 0-0 1-2 2-3 0-0 0-0 0-0 2-2	4 10 13 4 4 4 2 1	1 2 2 2 0 1 0	1 2 2 3 3 0 0	0 1 1 1 0 0 0	1 0 1 1 1 0 0	0 0 3 1 0 0 0	4 21 12 14 5 0 0

Halftime: San Diego State 30, Northern Colorado 24. FG%: San Diego State 40.9, Northern Colorado 33.9. 3FG%: San Diego State 40.9, Northern Colorado 36.4. FT%: San Diego State 62.5, Northern Colorado 50.0. Officials: Ted Valentine, Greg Nixon, Terry M. Moore. Tachnicals: None

2011 NCAA Tournament

(Second Round)

No. 6/5 San Diego State 71, Temple 64 (20t) March 19, 2011 • Tucson, Ariz. McKale Center • Att.: 11,127

TUCSON, Ariz. - No. 6/5 San Diego State needed two overtime sessions to hold off Temple, 71-64, in the third round of the NCAA tournament.

The Aztecs, who went 15,713 days between NCAA tournament victories and entered the tourney having never won a Division I NCAA tournament game, found themselves with two wins in nearly 50 hours and a spot in the Sweet 16.

Getting to the regional semifinals looked like a lock in the first half as SDSU was rolling and enjoying an 11-point lead with 3:13 left before halftime. Temple, however, closed the gap in a hurry, rattling off six straight points to trail, 36-31, at the break.

In the second half, things still looked promising for the Aztecs as they led, 52-45, with 7:16 remaining in regulation. But as the clock ticked, San Diego State had a hard time finding the bottom of the net and defending the Owls. After Billy White's jumper with 7:16 left, Temple went on a 9-2 run to tie the game at 54. SDSU's Chase Tapley had a chance to win the game in the final seconds, but his driving layup was contested and off the mark.

In the first OT, Juan Fernandez immediately hit a three and scored the Owls' first five points, but Kawhi Leonard answered with four straight points and was followed by a three-point play from Malcolm Thomas. Again, the Aztecs had a chance to win the game in the final moments, but Thomas' baby jumper missed.

In what proved to be the final five minutes, SDSU buckled down defensively and continued to go to the hoop, which resulted in it outscoring Temple, 10-3, to secure the victory.

(7) TU	MP	FG	3FG	FT	R	F	Α	TO	В	S	TP
Allen	*50	5-16	0-1	2-2	11	1	3	0	- 1	0	12
Jefferson	*50	2-8	0-0	1-3	12	2	2	0	0	0	5
Fernandez	*38	5-16	4-6	0-0	- 1	3	0	1	0	0	14
Brown	*9	1-3	0-1	0-0	0	0	1	1	0	0	2
Moore	*49	7-12	1-2	2-2	4	4	2	4	0	0	17
Wyatt	41	5-11	1-4	3-4	2	3	4	3	0	2	14
DiLeo	12	0-0	0-0	0-0	0	1	1	1	0	1	0
Randall	1	0-0	0-0	0-0	0	0	0	1	0	0	0
Team					5						
Totals	250	25-66	6-14	8-11	35	15	13	11	-1	3	64
(2) SDSU	MP	FG	3FG	FT	R	F	Α	TO	В	s	TP
(2) SDSU Thomas	MP *45	FG 6-12	3FG 0-0	FT	R 9	3	3	TO	B	S	TP
Thomas	*45	6-12	0-0	1-1	9	3	3	3	4	1	13
Thomas Leonard	*45 *46	6-12 5-14	0-0 0-1	1-1 6-6	9 9	3	3 3	3 4	4	1	13 16
Thomas Leonard White	*45 *46 *43	6-12 5-14 8-15	0-0 0-1 0-0	1-1 6-6 0-0	9 9 13	3 3 3	3 3 1	3 4 2	4 0 1	1 2 1	13 16 16
Thomas Leonard White Tapley	*45 *46 *43 *39	6-12 5-14 8-15 4-6	0-0 0-1 0-0 4-5	1-1 6-6 0-0 0-0	9 9 13 1	3 3 3 2	3 3 1 0	3 4 2	4 0 1 0	1 2 1 2	13 16 16 12
Thomas Leonard White Tapley Gay	*45 *46 *43 *39 *50	6-12 5-14 8-15 4-6 3-13	0-0 0-1 0-0 4-5 1-4	1-1 6-6 0-0 0-0 2-2	9 9 13 1 6	3 3 3 2 0	3 3 1 0 5	3 4 2 1	4 0 1 0	1 2 1 2 0	13 16 16 12 9
Thomas Leonard White Tapley Gay Carlwell	*45 *46 *43 *39 *50 8	6-12 5-14 8-15 4-6 3-13 1-2	0-0 0-1 0-0 4-5 1-4 0-0	1-1 6-6 0-0 0-0 2-2 0-0	9 9 13 1 6	3 3 2 0 1	3 3 1 0 5	3 4 2 1 1	4 0 1 0 0	1 2 1 2 0 0	13 16 16 12 9
Thomas Leonard White Tapley Gay Carlwell Shelton	*45 *46 *43 *39 *50 8 4	6-12 5-14 8-15 4-6 3-13 1-2 0-0	0-0 0-1 0-0 4-5 1-4 0-0 0-0	1-1 6-6 0-0 0-0 2-2 0-0 0-0	9 9 13 1 6 1	3 3 2 0 1	3 3 1 0 5 1	3 4 2 1 1 1	4 0 1 0 0 0	1 2 1 2 0 0	13 16 16 12 9 2 0

Halftime: San Diego State 36, Temple 31. End of Regulation: San Diego State 54, Temple 54. End of Overtime: San Diego State 61, Temple 61. F69%: San Diego State 43.1, Temple 37. 9. 3F6%: San Diego State 54.5, Temple 42.9. FT96: San Diego State 100.0, Temple 72.7. Officials: Ted Valentine, Michael Stephens, Greg Nixon. Technicals: None.

2011 NCAA Tournament

(Sweet 16)

No. 9/8 UConn 74, No. 6/5 San Diego State 67 March 24, 2011 • Anaheim, Calif. Honda Center • Att.: 17,890

ANAHEIM, Calif. - No. 6/5 San Diego State was unable to keep its magical NCAA tournament run going as the second-seeded Aztecs dropped a 74-67 decision to No. 3 seed and No. 9/8 Connecticut in the West Regional semifinal at the Honda Center

SDSU found itself trailing UConn, 36-27, at halftime after shooting 38.7 percent from the field. The Aztecs kept the game close until the Huskies went on a 6-0 run to close out the first half.

San Diego State came out of the break and chipped away at its deficit by putting together a 16-6 scoring run to take a 43-42 lead with 13:05 left in the second half. UConn quickly took the lead back, but SDSU kept within striking distance

After three ties, the Aztecs appeared to have gained the upper-hand after taking a 53-49 lead with 9:25 remaining in regulation. A technical foul, however, resulted in two momentum-killing free throws. The Huskies slowly regained the lead from there and attempted to out the game out of reach with a 11-2 run.

SDSU, however, clawed its way back to cut the margin to 65-64 on a three-pointer by D.J. Gay. UConn responded once again and finished the game

on an 9-3 run to spoil the Aztecs' comeback and clinch the victory.

(3) UCONN	MP	FG	3FG	FT	R	F	Α	TO	В	s	TP
Olander	*5	1-2	0-0	0-0	- 1	0	0	0	0	0	2
Smith	*32	2-4	1-2	0-0	8	3	- 1	1	2	1	5
Oriakhi	*35	2-7	0-0	1-2	9	3	2	2	1	0	5
Lamb	*30	9-11	3-3	3-4	2	3	- 1	- 1	0	1	24
Walker	*40	12-25	4-8	8-10	3	1	3	4	0	2	36
Beverly	3	0-0	0-0	0-0	0	2	0	0	0	0	0
Coombs-McDaniel	24	0-3	0-1	0-0	4	1	0	0	0	0	0
Giffey	1	0-0	0-0	0-0	0	1	0	0	0	0	0
Napier	21	1-5	0-2	0-0	3	2	6	- 1	0	1	2
Okwandu	9	0-0	0-0	0-0	0	0	0	0	0	0	0
Team					5						
Totals	200	27-57	8-16	12-16	35	16	13	9	3	5	74
(2) SDSU	MP	FG	3FG	FT	R	F	Α	TO	В	s	TP
Thomas	*33	6-11	0-0	1-4	8	2	3	0	0	0	13
Leonard	*29	5-12	1-4	1-2	9	4	4	2	0	0	12
White	*39	6-8	0-0	2-4	4	2	2	1	0	1	14
Tapley	*32	2-10	1-7	0-0	3	3	2	2	1	0	5
Gay	*35	5-15	4-9	2-3	4	1	0	3	0	2	16
Carlwell	7	1-3	0-0	0-0	- 1	0	0	0	0	0	2
Shelton	- 1	0-0	0-0	0-0	0	0	0	0	0	0	0
Rahon	18	1-4	1-2	0-0	- 1	0	2	0	0	0	3
Franklin, J.	6	1-1	0-0	0-0	2	2	- 1	1	0	1	2
Team					5						
Totals	200	27-64	7-22	6-13	37	14	14	9	1	4	67

Halftime: Connecticut 36, San Diego State 27. FG%: Connecticut 47.4, San Diego State 42.2. 3F6%: Connecticut 50.0, San Diego State 31.8. FT%: Connecticut 75.0, San Diego State 42. 46.2. Officials: Tom O'Neill, Steve Olson, Patrick Adams. Technicals: San Diego State - Kawhi Leonard. Jamaal Franklin.

2012 NCAA Tournament

(First Round)

North Carolina State 79, No. 22/23 San Diego State 65 March 16, 2012 • Columbus, Ohio Nationwide Arena • Att.: 17,030

COLUMBUS, Ohio — No. 22/23 San Diego State was unable to advance past the second round of the NCAA tournament, dropping a 79-65 decision to No. 11 seed North Carolina State at Nationwide Arena.

SDSU found itself down by just four, 33-29, at the half despite shooting 37.9 percent from the field. The Aztecs, however, shot 40 percent from three-point range compared to the 16.7 percent by the Wolfpack. NC State's 51.9 shooting percentage and 20-13 rebound advantage made up for the lack of three-point shots.

Coming out of the break, San Diego State managed to cut the deficit to one on a three-pointer by Chase Tapley. That would be short lived as North Carolina State used an 8-2 run to extend its lead to 43-36.

The Aztecs kept it close despite being down by as many as nine points and managed to pull within three after scoring on five consecutive possessions. Wolfpack head coach Mark Gottfried then called a timeout that sparked a 9-4 run and extended NC State's lead to 10 with 5:37 remaining.

From there, the Wolfpack never looked back and eventually won by a 14-point margin.

(11) NCSU	MP	FG	3FG	FT	R	F	Α	TO	В	s	TP
Howell	*28	10-12	0-0	2-4	2	4	2	1	1	1	22
Leslie	*32	5-10	0-1	5-9	5	3	1	1	0	0	15
Wood	*32	4-8	1-4	1-1	3	2	0	1	1	0	10
Brown	*40	5-9	2-2	5-6	9	1	8	5	1	2	17
Williams	*34	3-7	0-0	0-0	7	1	2	0	0	0	6
Painter	19	4-5	0-0	1-1	2	2	0	1	0	0	9
Johnson	15	0-2	0-2	0-0	3	0	0	1	0	0	0
Team					7						
Totals	200	31-53	3-9	14-21	38	13	13	10	3	3	79
(6) SDSU	MP	FG	3FG	FT	R	F	Α	TO	В	S	TP
(6) SDSU Shelton	MP *13	FG 0-2	3FG 0-0	FT 0-0	R 2	F	A	TO	B	S	<u>TP</u>
Shelton	*13	0-2	0-0	0-0	2	4	1	0	0	0	0
Shelton Thames	*13 *36	0-2 2-8	0-0 0-2	0-0 1-2	2	4	1	0 2	0	0	0
Shelton Thames Rahon	*13 *36 *34	0-2 2-8 5-11	0-0 0-2 1-5	0-0 1-2 0-0	2 3 3	4 2 1	1 1 0	0 2 1	0 0	0 1 0	0 5 11
Shelton Thames Rahon Franklin, J.	*13 *36 *34 *37	0-2 2-8 5-11 6-15	0-0 0-2 1-5 4-9	0-0 1-2 0-0 7-7	2 3 3 8	4 2 1 4	1 1 0 2	0 2 1 3	0 0 0	0 1 0	0 5 11 23
Shelton Thames Rahon Franklin, J. Tapley	*13 *36 *34 *37 *36	0-2 2-8 5-11 6-15 7-18	0-0 0-2 1-5 4-9 3-7	0-0 1-2 0-0 7-7 2-3	2 3 3 8 6	4 2 1 4 2	1 1 0 2 4	0 2 1 3 2	0 0 0 1	0 1 0 1	0 5 11 23 19
Shelton Thames Rahon Franklin, J. Tapley Franklin, L.	*13 *36 *34 *37 *36 4	0-2 2-8 5-11 6-15 7-18 0-1	0-0 0-2 1-5 4-9 3-7 0-0	0-0 1-2 0-0 7-7 2-3 0-0	2 3 3 8 6 0	4 2 1 4 2 0	1 1 0 2 4	0 2 1 3 2 0	0 0 0 1 0	0 1 0 1 1	0 5 11 23 19 0
Shelton Thames Rahon Franklin, J. Tapley Franklin, L. Green	*13 *36 *34 *37 *36 4 22	0-2 2-8 5-11 6-15 7-18 0-1 1-4	0-0 0-2 1-5 4-9 3-7 0-0	0-0 1-2 0-0 7-7 2-3 0-0 0-0	2 3 3 8 6 0	4 2 1 4 2 0	1 1 0 2 4 1	0 2 1 3 2 0 0	0 0 0 1 0 0	0 1 0 1 1 0 0	0 5 11 23 19 0 2

Halftime: North Carolina State 33, San Diego State 29. FG%: North Carolina State 58.5, San Diego State 37.7. 3FG%: San Diego State 34.8, North Carolina State 33.3. FT%: San Diego State 78.6, North Carolina State 66.7. Officials: Doug Shows, Mike Nance, Bert Smith. Technicals: None.

2013 NCAA Tournament

(First Round)

San Diego State 70, Oklahoma 55 March 22, 2013 • Philadelphia, Pa. Wells Fargo Center • Att.: 20,125

PHILADELPHIA - Seventh-seeded San Diego State rallied from a nine-point firsthalf deficit to beat 10th-seeded Oklahoma, 70-55, in the second round of the NCAA Tournament at Wells Fargo Center.

The win marked the third in program history and the third in the last three seasons for SDSU, which was 0-6 in the NCAA tournament prior to the 2011 ramagian

Jamaal Franklin led the way for the Aztecs with 21 points, eight rebounds, five assists and two steals. James Rahon added 17 points in 19 minutes off the bench and DeShawn Stephens collected a career-high 11 boards.

The Sooners broke the game open midway through the first half as a 12-0 surge propelled them to a 23-14 lead with 9:40 to go in the first half. The Aztecs, however, closed on a 17-10 run to trail, 33-31, at halftime.

In the final 20 minutes, SDSU took control of the boards, aided by five offensive and defensive rebounds by Stephens, and subsequently took control of the game.

Oklahoma led 36-35 with 18:03 left in regulation and it marked the final time the Sooners would have the lead. After OU tied the game at 48-48, SDSU went on an 8-0 run and never looked back. Romero Osby temporarily stopped the Aztec surge with a three-pointer, but San Diego State responded with seven unanswered points to move ahead by 12 with 2:11 to play and eventually sealed the 15-point victory.

SDSU finished with a 40-29 rebounding advantage after being minus-2 in the category at halftime. The Aztecs also held the Sooners to 37.0-percent shooting in the second half, while shooting 46.2 percent in the final 20 minutes themselves. SDSU also set a season-high for free-throw accuracy, finishing at 94.1 percent.

FT R F A TO R S TP

FG 3FG

(10) 00	INIP	ru	<u> əru</u>	rı		<u> </u>	A	10	D_	<u> </u>	<u>Ir</u>
M'Baye	*24	4-10	0-3	0-0	4	3	1	- 1	0	0	8
0sby	*37	9-15	2-3	2-3	8	3	2	- 1	0	1	22
Grooms	*18	1-3	1-2	0-0	0	1	3	2	0	0	3
Pledger	*22	1-8	1-6	0-0	2	4	0	0	0	0	3
Hornbeak	*24	2-5	0-2	1-2	2	4	1	0	0	1	5
Hield	25	2-5	0-3	0-0	4	3	1	2	0	1	4
Fitzgerald	3	0-0	0-0	0-0	0	0	0	0	0	0	0
Cousins	22	2-6	1-1	1-3	5	2	2	2	0	1	6
Neal	9	0-1	0-1	0-0	2	0	0	0	0	0	0
Clark	16	2-5	0-0	0-0	1	0	0	- 1	2	2	4
Team					_1						
Tarada	200	23-58	5-21	4-8	29	20	10	9	2	6	55
Totals	200	23-30	J-21	4-0	27	20	10	7		0	"
	MP	23-36 FG	3FG	4-0 FT	27 R	20 F	Α	7 TO	В	s	TP
(7) SDSU O'Brien								-	_		
(7) SDSU O'Brien	MP	FG	3FG	FT	R	F	A	TO	В	s	TP
(7) SDSU O'Brien Stephens	MP *28	FG 2-3	3FG 0-0	FT 2-2	R 4	F	A	TO	B 1	S	<u>TP</u>
(7) SDSU O'Brien Stephens Thames	MP *28 *26	FG 2-3 3-6	3FG 0-0 0-0	FT 2-2 1-2	R 4	F 2 2	A 3	TO 2 2	1 1	S 0 0	TP 6 7
(7) SDSU O'Brien Stephens Thames Franklin, J.	*28 *26 *34	FG 2-3 3-6 2-9	3FG 0-0 0-0 1-4	2-2 1-2 0-0	4 11 6	2 2 0	3 1 4	TO 2 2 3	1 1 0	S 0 0 1	TP 6 7 5
(7) SDSU O'Brien Stephens Thames	*28 *26 *34 *37	2-3 3-6 2-9 6-13	3FG 0-0 0-0 1-4 2-3	2-2 1-2 0-0 7-7	R 4 11 6 8	2 2 0 3	3 1 4 5	2 2 2 3 2	1 1 0 0	0 0 1 2	TP 6 7 5 21
(7) SDSU O'Brien Stephens Thames Franklin, J. Tapley	*28 *26 *34 *37 *28	2-3 3-6 2-9 6-13 3-10	0-0 0-0 1-4 2-3 1-4	2-2 1-2 0-0 7-7 3-3	R 4 11 6 8 3	2 2 0 3 2	3 1 4 5 2	2 2 3 2 1	1 1 0 0	0 0 1 2	TP 6 7 5 21 10
(7) SDSU O'Brien Stephens Thames Franklin, J. Tapley Spencer Rahon	*28 *26 *34 *37 *28	2-3 3-6 2-9 6-13 3-10 1-2	3FG 0-0 0-0 1-4 2-3 1-4 0-0	2-2 1-2 0-0 7-7 3-3 0-0	R 4 11 6 8 3 0	2 2 0 3 2 0	3 1 4 5 2 0	70 2 2 3 2 1 0	1 1 0 0 0	0 0 1 2 1 0	TP 6 7 5 21 10 2
(7) SDSU O'Brien Stephens Thames Franklin, J. Tapley Spencer	*28 *26 *34 *37 *28 14	2-3 3-6 2-9 6-13 3-10 1-2 6-11	3FG 0-0 0-0 1-4 2-3 1-4 0-0 2-4	2-2 1-2 0-0 7-7 3-3 0-0 3-3	R 4 11 6 8 3 0 2	2 2 0 3 2 0 1	3 1 4 5 2 0 0	70 2 2 3 2 1 0 0	B 1 1 0 0 0 1	\$ 0 0 1 2 1 0	TP 6 7 5 21 10 2 17

Halftime: Oklahoma 33, San Diego State 31. FG%: San Diego State 42.9, Oklahoma 39.7.
3FG%: San Diego State 40.0, Oklahoma 23.8. FT%: San Diego State 94.1, Oklahoma 50.0.
Officials: Ed Corbett, Lamar Simason. Ron Groover. Technicals: None.

2013 NCAA Tournament

(Second Round)

(10) (11)

Florida Gulf Coast 81, San Diego State 71 March 24, 2013 • Philadelphia, Pa. Wells Fargo Center • Att.: 20,125

PHILADELPHIA - Looking to advance to the Sweet 16 for the second time in three seasons, seventh-seeded SDSU's bid fell short as it fell to 15th-seeded Florida Gulf Const. 81-71 in the third round of NCAAs

With the win, the Eagles became the first 15-seed in NCAA history to reach the Sweet 16. For the Aztecs, the loss ended their season with a 23-11 record.

SDSU received 20 points and 11 rebounds from Jamaal Franklin and Chase Tapley poured in 17 points. James Rahon and DeShawn Stephens, meanwhile, added 12 and 10 points, respectively.

The first half was a fairly close affair. Florida Gulf Coast jumped out to an early 7-2 lead, but San Diego State answered with a 12-0 run to take a five-point lead of its own. No team led by more than four points the rest of the half until a 7-3 SDSU spurt propelled the Aztecs to a 35-29 lead with 2:20 to go. The Eagles, however, closed the first half with five straight points and San Diego State led, 35-34, at halftime.

The game remained tight over the course of the first eight minutes of the

second half. An Xavier Thames jumper in the paint brought the Aztecs to within, 54-52, with 11:33 to play. FGCU, however, caught fire from the field and forced San Diego State into quick shots, which turned into a 17-0 Eagles run.

During the deciding the surge, SDSU went scoreless for 7:14 before Thames made a layup with four minutes left in regulation. At this juncture, the Aztecs trailed by 17 and their hole was too deep.

(15) FGCU	MP	FG	3FG	FT	R	F	Α	TO	В	S	TP
McKnight	*26	4-7	0-0	1-2	4	2	0	2	4	2	9
Fieler	*33	5-7	0-1	1-1	3	- 1	1	1	- 1	1	11
Comer	*31	5-14	0-2	0-0	2	4	14	3	0	1	10
Thompson	*34	9-15	2-6	3-4	4	0	2	1	0	5	23
Brown	*26	6-8	2-3	3-4	8	3	2	1	0	2	17
Varidel	24	4-7	3-5	0-1	2	0	1	3	0	1	11
Cvjeticanin	4	0-1	0-1	0-0	0	2	0	1	0	0	0
Murray	16	0-0	0-0	0-0	2	0	0	0	0	1	0
Graf	6	0-0	0-0	0-0	2	- 1	1	1	0	0	0
<u>Team</u>					4						
Totals	200	33-59	7-18	8-12	31	13	21	13	5	13	81
(7) SDSU	MP	FG	3FG	FT	R	F	Α	TO	В	s	TP
O'Brien	*21	1-1	0-0	0-0	- 1	- 1	0	1	1	0	2
Stephens	*23	4-4	0-0	2-2	5	3	0	0	2	0	10
Thames	*37	3-8	1-3	1-2	3	- 1	6	2	1	2	8
Franklin, J.	*36	8-13	2-6	2-2	11	- 1	4	5	0	4	20
Tapley	*32	7-18	3-8	0-0	3	- 1	2	3	- 1	2	17
Spencer	11	0-3	0-0	0-0	4	0	0	2	- 1	0	0
Rahon	24	4-12	2-6	2-3	3	3	- 1	3	0	2	12
Shepard	16	0-2	0-0	2-4	3	- 1	3	1	0	0	2
Team					- 1						
Totals	200	27-61	8-23	9-13	34	11	16	17	6	10	71

Halftime: San Diego State 35, Florida Gulf Coast 34. FG%: Florida Gulf Coast 55.9, San Diego State 44.3. 3FG%: Florida Gulf Coast 38.9, San Diego State 34.8. FT%: San Diego State 69.2, Florida Gulf Coast 66.7. Officials: Jamie Luckie, Lamar Simpson, Gergory Nixon. Tachericals: No.

2014 NCAA Tournament

(First Round

No. 13/11 San Diego State 73, New Mexico State 69

March 20, 2014 • Spokane, Wash.

Spokane Veterans Memorial Arena • Att.: 10,862

SPOKANE, Wash. - San Diego State finally put away a pesky New Mexico State team, outscoring the Aggies, 13-9, in overtime for a 73-69 victory in the second round of the NCAA tournament.

The fourth-seeded Aztecs led by as many as 14 points in the first half, 12 at the break and seven with just 1:01 left in the second half, but 13th-seeded NMSU found a way to comeback and tie the game at 60-60 on a three-pointer by Kevin Aronis with six seconds left

Xavier Thames had a chance to win it in regulation, but his shot rimmed out as time expired forcing OT.

SDSU, however, Took control in the extra session as Thames and Dwayne Polee II scored five points apiece to move San Diego State into the third round against 17th-seeded North Dakota State

The Aztecs, who never trailed in the game, made 7 of 10 free-throws in overtime to seal the win. SDSU won its eighth straight overtime game and improved to 17-1 over its last 18 overtime contests.

It was the defense that came through once again for San Diego State. The Aztecs had nine blocks, their most ever in an NCAA tournament, eight steals, forced 13 turnovers and held New Mexico State to a season-low 20 points in the first half

Thames had game-highs of 23 points and five assists, to go along with three steals and two blocks in the win. Polee II had 15 points and six rebounds in 29 minutes off the bench, while Josh Davis recorded 10 points and 14 rebounds.

Skylar Spencer added a career-high four steals and four blocks. His first block of the night gave him the single-season school record.

(13) NMSU	MP	FG	3FG	FT	R	F	Α	TO	В	S	TP
Nephawe	*42	5-16	0-0	2-4	8	2	0	3	1	1	12
Bhullar	*29	6-9	0-0	2-5	7	5	0	0	2	0	14
Eldridge	*20	0-5	0-1	0-0	2	0	3	2	0	0	0
Aronis	*42	4-11	4-11	0-0	5	2	2	0	0	0	12
Mullings	*43	6-13	0-1	6-7	5	4	4	7	0	1	18
Baker	31	1-6	0-2	1-2	3	4	2	0	0	2	3
Buovac	0+	0-0	0-0	0-0	0	0	0	0	0	0	0
Dixon	18	4-5	1-1	1-2	7	5	2	0	-1	0	10
Team					4						
Totals	225	26-65	5-6	12-20	41	22	13	13	4	4	69
(4) SDSU	MP	FG	3FG	FT	R	F	Α	TO	В	s	TP
Spencer	*36	0-0	0-0	3-4	6	4	1	2	4	4	3
Shepard	*27	3-11	1-2	0-0	0	- 1	2	3	0	0	7
O'Brien	*23	3-6	1-2	0-0	4	4	0	0	-1	0	7
Davis	*41	5-10	0-0	0-0	14	2	- 1	3	0	1	10
Thames	*43	6-17	1-7	10-12	2	4	5	1	2	3	23

Totals	225	23-59	6-17	21-27	40	18	9	11	9	8	73
Team					5						
Shrigley	16	2-5	2-2	0-0	2	0	0	1	1	0	6
Johnson	- 1	0-0	0-0	0-0	0	1	0	0	0	0	0
Quinn	9	0-2	0-1	2-2	1	1	0	0	0	0	2
Polee II	29	4-8	1-3	6-9	6	1	0	1	1	0	15

Halftime: San Diego State 32, New Mexico State 20. FG%: New Mexico State 40.0, San Diego State 38.5. 3FG%: New Mexico State 31.3, San Diego State 35.3. FT%: New Mexco State 60.0, San Diego State 77.8. Officials: Doug Shows, James Breeding, Lee Cassell. Technicals: None.

2014 NCAA Tournament

(Second Round)

No. 13/11 San Diego State 63, North Dakota State, 44 March 22, 2014 • Spokane, Wash.

Spokane Veterans Memorial Arena • Att.: 11,623

SPOKANE, Wash. - Xavier Thames scored 30 points to lead fourth-seeded San Diego State past 12th-seeded North Dakota State, 63-44, and into a spot in the Sweet 16 for the second time in program history.

It was the second career 30-point game for Thames and the most points ever in the postseason (NCAA or NIT) by an Aztec player.

Thames was 9 for 19 from the field, including 4 for 9 from the 3-point arc and 8 of 9 from the free-throw line, with five assists. His 30 points were one off a career high of 31, set earlier in the year.

The win was the 31st for SDSU and propelled the team into the Sweet 16 in Anaheim

San Diego State's defense proved to be too much for the Bison, which came into the game with the top field-goal percentage (51.0) in the country. Additionally, SDSU held NDSU to 31.9 percent shooting and two 3-pointers.

(12) NDSU	MP	FG	3FG	FT	R	F	Α	TO	В	S	TP
Wright	*20	2-4	0-1	0-0	5	4	0	1	0	0	4
Bjorklund	*31	3-7	0-0	2-3	- 1	2	1	3	0	0	8
Alexander	*38	1-8	1-5	0-0	3	3	2	0	0	0	3
Brown	*38	4-7	1-1	4-4	4	3	1	0	2	1	13
Braun	*37	2-14	0-3	3-4	5	3	1	1	0	0	7
Newell	1	0-0	0-0	0-0	0	0	0	0	0	0	0
Felt	2	0-0	0-0	0-1	0	1	0	0	0	0	0
Chackal	1	0-0	0-0	0-0	0	0	0	0	0	0	0
Dupree	4	1-1	0-0	0-1	- 1	0	0	0	0	0	2
Kading	20	1-4	0-1	2-2	3	1	0	0	0	0	4
Werner	1	0-0	0-0	1-2	0	0	0	0	0	0	1
Aaberg	7	1-2	0-0	0-0	2	0	0	1	0	0	1
Team					3						
Totals	200	15-47	2-11	12-17	27	17	5	6	2	1	44
(4) SDSU	MP	FG	3FG	FT	R	F	Α	TO	В	s	TP
(4) SDSU Spencer	MP *27	FG 0-1	3FG 0-0	FT 0-0	R 4	F	A	TO	<u>В</u>	S	<u>TP</u>
Spencer											
	*27	0-1	0-0	0-0	4	4	0	0	1	0	0
Spencer Shepard	*27 *15	0-1 1-6	0-0 0-1	0-0 1-2	4 1	4 1	0 1	0	1 0	0	0
Spencer Shepard O'Brien	*27 *15 *30	0-1 1-6 2-4	0-0 0-1 0-0	0-0 1-2 2-5	4 1 5	4 1 1	0 1 0	0 1 1	1 0 0	0 0 0	0 3 4
Spencer Shepard O'Brien Davis	*27 *15 *30 *34	0-1 1-6 2-4 2-4	0-0 0-1 0-0 0-0	0-0 1-2 2-5 2-5	4 1 5 13	4 1 1 3	0 1 0 2	0 1 1	1 0 0	0 0 0 2	0 3 4 6
Spencer Shepard O'Brien Davis Thames	*27 *15 *30 *34 *35	0-1 1-6 2-4 2-4 9-19	0-0 0-1 0-0 0-0 4-9	0-0 1-2 2-5 2-5 8-9	4 1 5 13	4 1 1 3 1	0 1 0 2 5	0 1 1 1 3	1 0 0 1	0 0 0 2 1	0 3 4 6 30
Spencer Shepard O'Brien Davis Thames Allen	*27 *15 *30 *34 *35	0-1 1-6 2-4 2-4 9-19 0-0	0-0 0-1 0-0 0-0 4-9 0-0	0-0 1-2 2-5 2-5 8-9 0-0	4 1 5 13 1 0	4 1 1 3 1	0 1 0 2 5	0 1 1 1 3 0	1 0 0 1 0	0 0 0 2 1 0	0 3 4 6 30 0
Spencer Shepard O'Brien Davis Thames Allen Polee II	*27 *15 *30 *34 *35 1	0-1 1-6 2-4 2-4 9-19 0-0 4-8	0-0 0-1 0-0 0-0 4-9 0-0 2-4	0-0 1-2 2-5 2-5 8-9 0-0 5-6	4 1 5 13 1 0 6	4 1 1 3 1 1 2	0 1 0 2 5 0	0 1 1 1 3 0	1 0 0 1 0 0	0 0 0 2 1 0	0 3 4 6 30 0
Spencer Shepard O'Brien Davis Thames Allen Polee II Quinn	*27 *15 *30 *34 *35 1 30	0-1 1-6 2-4 2-4 9-19 0-0 4-8 2-3	0-0 0-1 0-0 0-0 4-9 0-0 2-4 1-1	0-0 1-2 2-5 2-5 8-9 0-0 5-6 0-0	4 1 5 13 1 0 6 2	4 1 1 3 1 1 2 3	0 1 0 2 5 0 0	0 1 1 1 3 0 0	1 0 0 1 0 0 0	0 0 0 2 1 0 0	0 3 4 6 30 0 15 5
Spencer Shepard O'Brien Davis Thames Allen Polee II Quinn Williams Johnson	*27 *15 *30 *34 *35 1 30 12	0-1 1-6 2-4 2-4 9-19 0-0 4-8 2-3 0-0	0-0 0-1 0-0 0-0 4-9 0-0 2-4 1-1	0-0 1-2 2-5 2-5 8-9 0-0 5-6 0-0 0-0	4 1 5 13 1 0 6 2	4 1 1 3 1 1 2 3 0	0 1 0 2 5 0 0 0	0 1 1 1 3 0 0 0	1 0 0 1 0 0 0	0 0 0 2 1 0 0	0 3 4 6 30 0 15 5
Spencer Shepard O'Brien Davis Thames Allen Polee II Quinn Williams	*27 *15 *30 *34 *35 1 30 12	0-1 1-6 2-4 2-4 9-19 0-0 4-8 2-3 0-0	0-0 0-1 0-0 0-0 4-9 0-0 2-4 1-1 0-0	0-0 1-2 2-5 2-5 8-9 0-0 5-6 0-0 0-0	4 1 5 13 1 0 6 2 0	4 1 1 3 1 1 2 3 0	0 1 0 2 5 0 0 0	0 1 1 1 3 0 0 0	1 0 0 1 0 0 0 0	0 0 0 2 1 0 0 1	0 3 4 6 30 0 15 5 0

Halftime: San Diego State 30, North Dakota State 23. FG%: North Dakota State 31.9, San Diego State 43.2. 3FG%: North Dakota State 18.2, San Diego State 43.8. FT%: North Dakota State 70.6, San Diego State 75.0. Officials: Pat Adams, James Breeding, Ray Natili.

2014 NCAA Tournament

(Sweet 16

No. 4/5 Arizona 70, No. 13/11 San Diego State 64 March 27, 2014 • Anaheim, Calif. Honda Center • Att.: 17,773

ANAHEIM, Calif. - Fourth-seeded San Diego State led top-seeded Arizona with under eight minutes to play, was tied with seven minutes left and trailed by one with 3:30 remaining in regulation, but could not pull the upset as the Wildcats came from behind to win, 70-64. The victory sent Arizona to the Elite Eight.

The rematch from the second game of the season was a see-saw affair until SDSU turned a 22-20 deficit into a 29-22 lead. After a Rondae Hollis-Jefferson lay-up to break the 9-0 run, Dwayne Polee II canned a three-pointer to put San Diego State ahead by eight, 32-24.

The Aztecs had an opportunity to put the Wildcats away right before halftime,

but missed their final three shots and committed two turnovers. Arizona, meanwhile, scored four points the rest of the way to trail San Diego State by just four at halftime.

Despite the missed chance to pull away, the Aztecs stuck to the game plan in the second half and eventually got their lead back up to eight points with 16:41 left in the second half thanks to six points from Xavier Thames.

In just over two minutes, however, Arizona was back within two. A Thames jumper temporarily halted the Wildcats' momentum, but the teams traded baskets over the next few minutes with Arizona taking its first lead, 50-49 (7:19), since 7-47 left in the first half

Nick Johnson, the Pac-12 Player of the Year, missed his first nine shots, but with SDSU trailing by three points, Winston Shepard lost control of the ball near midcourt and Johnson was wide open for a lay-up to put Arizona up, 56-51, with 2:44 left. Johnson scored 13 consecutive points for UA and 15 of the team's final 16

Totals	200	23-48	5-12	19-25	29	16	14	7	4	2	70
Team					2						
Pitts	4	1-1	1-1	0-0	0	0	0	0	0	0	3
Hollis-Jefferson	29	4-8	0-0	7-8	6	5	0	- 1	0	0	15
Mayes	7	0-0	0-0	0-0	0	0	1	0	0	0	0
Johnson	*39	2-12	1-5	10-10	8	1	3	- 1	0	1	15
McConnell	*35	5-9	1-1	0-0	4	0	3	2	0	1	11
York	*27	1-6	1-4	1-2	2	2	4	0	0	0	4
Tarczewski	*20	3-3	0-0	1-2	1	4	1	2	2	0	7
Gordon	*39	7-9	1-1	0-3	6	4	2	- 1	2	0	15
(1) UA	MP	FG	3FG	FT	R	F	Α	TO	В	s	TP
Totals	200	21-54	4-14	18-23	37	20	4	10	2	2	64
Team					4			2			
Shrigley	10	0-4	0-2	0-0	0	2	0	0	0	0	0
Quinn	5	0-0	0-0	0-0	1	0	0	0	0	0	0
Polee II	27	5-9	3-5	0-0	3	2	0	0	0	2	13
Thames	*35	9-22	1-6	6-6	1	3	1	- 1	0	0	25
Davis	*39	2-5	0-0	2-2	14	4	2	- 1	0	0	6
O'Brien	*34	1-5	0-0	4-6	4	2	0	- 1	0	0	6
Shepard	*28	3-8	0-1	3-5	3	3	1	4	0	0	9
Spencer	77	1-1	0-0	3-4	- /	4	U	- 1		U)

Halftime: San Diego State 32, Arizona 28. FG%: Arizona 47.9, San Diego State 38.9. 3FG%: Arizona 41.7, San Diego State 28.6. FT%: San Diego State 78.3, Arizona 76.0. Officials: Jamie Luckie, Michael Stephens, DJ Carstensen. Technicals: None.

2015 NCAA Tournament

(First Round)

(9) SJU

(4) SDSU

San Diego State 76, St. John's 64 March 20, 2015 • Charlotte, N.C. Time Warner Cable Arena • Att.: 16,945

CHARLOTTE, N.C. - Eighth-seeded San Diego State used a balanced attack to defeat ninth-seeded St. John's, 76-64, in the second round of the NCAA tournament. SDSU shot 47.2 percent from the floor, including 40.9 percent from three-

point range, and outrebounded the Red Storm, 40-32, and enjoyed a 13-7 advantage in offensive rebounds to earn a spot in the third round.

The Aztecs were buoyed by an impressive shooting display from deep in the first half. Dwayne Polee II was 4-for-6 and Matt Shrigley was 3-for-3 from behind the arc to help San Diego State take a 40-33 lead at halftime.

In the second half, SDSU opened with another three-pointer from Polee II to bump its lead to double figures, a margin the Aztrecs would enjoy for most of the period. The Red Storm twice ut its deficit to seven points, the last of which occurred with 6:57 left in regulation. San Diego State, however, answered with six straight points to take a 66-53 lead with 3:22 to go.

St. John's responded by going on a 7-2 spurt to get its hole down to eight points with two minutes left, but SDSU made its next seven free-throws to put the game away.

F TP A TO B S MP

Pointer*	9-16	0-2	3-4	10	4	21	2	4	2	2	39
Branch*	3-6	0-1	0-0	3	4	6	0	- 1	0	0	39
Greene IV*	4-11	1-4	0-0	4	3	9	1	- 1	0	1	39
Harrison*	7-16	1-6	3-4	9	5	18	2	2	0	1	39
Jordan*	4-7	1-2	1-3	3	3	10	1	2	0	3	21
Jones	0-1	0-0	0-0	0	0	0	0	0	0	0	10
Lipscomb	0-0	0-0	0-0	1	0	0	0	0	0	0	- 1
Balamou	0-0	0-0	0-0	0	0	0	0	0	0	0	- 1
Alibegovic	0-2	0-2	0-0	1	2	0	0	0	0	0	6
De La Rosa	0-0	0-0	0-0	0	0	0	0	0	0	0	4
Ndiaye	0-0	0-0	0-0	0	0	0	0	0	0	0	- 1
Team				1_							
Totals	27-59	3-17	7-11	32	21	64	6	10	2	7	200
(8) SDSU	FG	3FG	FT	R	F	TP	Α	TO	В	s	MP
Spencer*	4-6	0-0	2-4	7	1	10	0	0	2	1	22
Polee II*	5-7	5-7	0-1	3	- 1	15	0	- 1	0	3	19
Shepard*	1-8	0-3	5-6	5	4	7	1	4	0	1	26
O'Brien*	8-12	0-0	2-2	4	1	18	2	4	0	0	34
Quinn*	1-6	0-3	0-1	2	2	2	5	- 1	0	0	19
Chol	0-1	0-0	0-0	5	1	0	1	0	0	0	9

Allen	0-0	0-0	0-0	0	0	0	0	0	0	0	0+
Kell	0-4	0-3	6-12	3	2	6	- 1	1	0	0	21
Pope	2-4	0-1	2-4	7	0	6	- 1	1	1	0	24
Shrigley	4-5	4-5	0-0	2	0	12	1	0	0	0	26
Team				2				1			
Totals	25-53	9-22	17-30	40	12	76	12	13	3	5	200

Halftime: San Diego State 40, St. John's 33. FG%: San Diego State 47.2, St. John's 45.8. 3FG%: San Diego State 40.9, St. John's 17.6. FT%: St. John's 63.6, San Diego State 56.7. Officials: Bryan Kersey, Lamont Simpson, Thomas O'Neill. Technicals: None.

2015 NCAA Tournament

(Second Round)

No. 4/5 Duke 68, San Diego State 49 March 22, 2015 • Charlotte, N.C. Time Warner Cable Arena • Att.: 18,482

CHARLOTTE, N.C. - Eighth-seeded San Diego State could not solve top-seeded Duke's front line and fell, 68-49, in the third round of the NCAA tournament.

The Blue Devils' front court of Jahlil Okafor and Justise Winslow put up dominating performances. Okafor finished with a game-high 26 points, while adding six rebounds and three blocked shots. Winslow, meanwhile, had 13 points, game highs of 12 rebounds, five assists and four steals, and three blocked shots.

Duke asserted itself early by scoring the first eight points and led, 15-4, after consecutive buckets from Quinn Cook, which forced SDSU to call timeout.

The Blue Devils took a 28-13 lead with 5:15 left in the first half on an Okafor layup. The freshman's basket gave him 14 points, which was one more than SDSU had as a team. San Diego State closed the half on a 7-2 run to make the score 37-24 entering the locker room.

The Aztecs made a run early in the second half, spurred by a pair of Malik Pope three-pointers. After an Okafor jumper to open the period, SDSU embarked on a 13-5 run to cut its deficit to 44-37 with 12-42 left in the game. Cook answered with a three, which was followed by a Winslow dunk and Duke was on its way to a 11-0 run to put the Blue Devils out in front by 18.

Ageel Quinn made two free-throws to put an end to the spurt, but Duke scored 11 of the game's next 13 points to put the contest away.

(8) SDSU	FG	3FG	FT	R	F	TP	Α	TO	В	S	MP
Spencer*	1-3	0-0	0-0	4	3	2	0	0	4	1	27
Polee II*	2-6	0-2	0-0	4	0	4	0	0	0	0	20
Shepard*	5-11	0-1	3-4	5	2	13	0	3	0	1	32
O'Brien*	2-10	0-1	4-5	7	0	8	1	3	0	2	37
Quinn*	2-7	0-0	2-2	2	1	6	0	4	0	0	24
Chol	2-3	0-0	0-0	2	0	4	0	0	0	0	7
Kell	0-6	0-1	0-0	4	0	0	4	0	0	0	16
Pope	2-4	2-3	0-0	2	0	6	0	1	0	0	17
Shrigley	3-8	0-5	0-0	0	2	6	0	0	-1	2	20
Team				3							
Totals	19-58	2-13	9-11	33	8	49	5	11	5	6	200
(1) DU	FG	3FG	FT	R	F	TP	Α	TO	В	S	MP
(1) DU Winslow*	FG 6-10	3FG 1-2	FT 0-0	12	<u>F</u> 2	TP	A 5	TO 2	B	4	MP 34
Winslow*	6-10	1-2	0-0	12	2	13	5	2	3	4	34
Winslow* Okafor*	6-10 12-16	1-2 0-0	0-0 2-2	12 6	2	13 26	5 2	2	3	4	34 33
Winslow* Okafor* Cook*	6-10 12-16 6-13	1-2 0-0 3-8	0-0 2-2 0-0	12 6 5	2 1 0	13 26 15	5 2 2	2 2 1	3 3 0	4 1 0	34 33 38
Winslow* Okafor* Cook* Jones, T.*	6-10 12-16 6-13 3-9	1-2 0-0 3-8 0-1	0-0 2-2 0-0 0-0	12 6 5 3	2 1 0 0	13 26 15 6	5 2 2 6	2 2 1 2	3 3 0 0	4 1 0 2	34 33 38 36
Winslow* Okafor* Cook* Jones, T.* Jones, M.*	6-10 12-16 6-13 3-9 1-5	1-2 0-0 3-8 0-1 1-2	0-0 2-2 0-0 0-0 0-0	12 6 5 3 4	2 1 0 0 3	13 26 15 6 3	5 2 2 6 0	2 2 1 2	3 3 0 0	4 1 0 2 0	34 33 38 36 34
Winslow* Okafor* Cook* Jones, T.* Jones, M.* Allen	6-10 12-16 6-13 3-9 1-5 2-2	1-2 0-0 3-8 0-1 1-2 1-1	0-0 2-2 0-0 0-0 0-0 0-0	12 6 5 3 4	2 1 0 0 3 4	13 26 15 6 3 5	5 2 2 6 0	2 2 1 2 1 0	3 3 0 0 0	4 1 0 2 0 0	34 33 38 36 34
Winslow* Okafor* Cook* Jones, T.* Jones, M.* Allen Jefferson	6-10 12-16 6-13 3-9 1-5 2-2 0-0	1-2 0-0 3-8 0-1 1-2 1-1 0-0	0-0 2-2 0-0 0-0 0-0 0-0 0-0	12 6 5 3 4 1	2 1 0 0 3 4 1	13 26 15 6 3 5	5 2 2 6 0 0	2 2 1 2 1 0	3 3 0 0 0 0	4 1 0 2 0 0	34 33 38 36 34 9
Winslow* Okafor* Cook* Jones, T.* Jones, M.* Allen Jefferson Plumlee Kelly	6-10 12-16 6-13 3-9 1-5 2-2 0-0	1-2 0-0 3-8 0-1 1-2 1-1 0-0 0-0	0-0 2-2 0-0 0-0 0-0 0-0 0-0 0-0	12 6 5 3 4 1 0	2 1 0 0 3 4 1	13 26 15 6 3 5 0	5 2 2 6 0 0 0	2 2 1 2 1 0 0	3 3 0 0 0 0 0	4 1 0 2 0 0 0	34 33 38 36 34 9 9
Winslow* Okafor* Cook* Jones, T.* Jones, M.* Allen Jefferson Plumlee	6-10 12-16 6-13 3-9 1-5 2-2 0-0 0-0	1-2 0-0 3-8 0-1 1-2 1-1 0-0 0-0	0-0 2-2 0-0 0-0 0-0 0-0 0-0 0-0	12 6 5 3 4 1 0 0	2 1 0 0 3 4 1 1	13 26 15 6 3 5 0 0	5 2 2 6 0 0 0	2 2 1 2 1 0 0 0	3 3 0 0 0 0 0	4 1 0 2 0 0 0 0	34 33 38 36 34 9 7 0+

Halftime: Duke, 37, San Diego State 24. FG%: Duke 54.5, San Diego State 32.8. 3FG%: Duke 42.9, San Diego State 15.4. FT%: Duke 100.0, San Diego State 81.8. Officials: Mike Stephens, James Breeding, Keith Kimble. Technicals: None.

2016 NIT

(First Round)

San Diego State 79, IPFW 55 March 15, 2016 • San Diego, Calif. Viejas Arena • Att.: 8,324

SAN DIEGO - Second-seeded SDSU received a triple-double from Winston Shepard to help defeat seventh-seeded IPFW, 79-55, in the first round of the NIT.

Shepard had a career-high eight assists in the first half en route to a gamehigh 12, and then finished with 10 points and 10 rebounds to post SDSU's first triple-double in school history.

The forward was responsible for eight of the Aztecs' 10 first-half assists, which helped San Diego State jump out to a 40-22 lead at halftime. In the first half alone, SDSU made 53.3 percent of its attempts from the field, while holding the Mastodons to 27.6-percent shooting.

In the second half, San Diego State matched its first-half shooting effort, making an identical 16-of-30 shots from the field. Defensively, IPFW made a few

more shots than it did in the first, but it was not enough as the Aztecs enjoyed a lead no smaller than 19 points in the final 20 minutes.

Joining Shepard in double figures in scoring was Malik Pope, who had 15 points and eight rebounds, and Dakarai Allen, who finished with 10 points.

(7) IPFW	FG	3FG	FT	R	F	TP	Α	TO	В	S	MP
Reed*	5-13	0-4	7-7	5	2	17	0	5	0	1	33
Calhoun*	1-5	0-0	0-0	1	2	2	1	2	4	0	18
Konchar*	4-9	0-2	2-2	18	- 1	10	4	1	0	6	40
Landis*	5-15	4-9	0-0	3	4	14	1	6	0	1	38
Calder*	0-10	0-5	0-0	2	2	0	2	1	0	0	32
Stewart	2-4	1-2	0-0	1	4	5	0	0	0	1	24
Ruise Jr.	1-3	1-1	1-2	1	- 1	4	1	1	0	0	8
Harrell	1-1	1-1	0-0	0	0	3	0	0	0	0	- 1
Talla	0-1	0-1	0-0	0	0	0	0	0	0	0	5
Poulter	0-0	0-0	0-0	0	0	0	0	0	0	0	1
Team				1							
Totals	19-61	7-25	10-11	32	16	55	9	16	4	9	200

(2) SDSU	FG	3FG	FT	R	F	TP	Α	TO	В	s	MP
Spencer*	0-1	0-0	0-0	3	0	0	0	1	2	1	15
Shepard*	4-10	0-2	2-2	10	0	10	12	6	0	2	36
Pope*	6-10	3-4	0-0	8	0	15	0	0	2	0	25
Allen*	5-9	0-1	0-0	2	- 1	10	1	1	1	0	19
Kell*	3-7	2-5	0-1	3	- 1	8	0	0	0	0	20
Chol	3-3	0-0	1-2	2	2	7	0	0	0	0	14
Williams	0-0	0-0	0-0	0	2	0	0	0	0	0	9
Cheatham	4-5	0-0	1-2	4	3	9	1	5	1	0	16
Perez	1-2	0-1	0-0	0	0	2	0	0	0	2	5
Shrigley	2-5	2-4	0-1	2	- 1	6	2	0	1	0	18
U'u	0-1	0-0	0-0	0	2	0	1	-1	0	0	3
Federico	1-1	1-1	0-0	0	0	3	0	0	0	0	3
Hemsley	3-6	1-4	2-2	2	2	9	1	0	0	1	17
Team				1_							
Totals	32-60	9-22	6-10	37	14	79	18	14	7	6	200

Halftime: San Diego State 40, IPFW 22. F6%: San Diego State 53.3, IPFW 31.1. 3F6%: San Diego State 40.9, IPFW 28.0. F7%: IPFW 90.9, San Diego State 60.0. Officials: Mike Scyphers, D.G. Nelson, Deron White. Technicals: None.

2016 NIT

(Second Round)

San Diego State 93, Washington 78 March 21, 2016 • San Diego, Calif. Viejas Arena • Att.: 12,414

SAN DIEGO - San Diego State ended the first half on an 18-5 run, turning a three-point SDSU lead into a 16-point cushion and then fended off a second-half Washington run to defeat the visiting Huskies, 93-78, in front of a sold-out Viejas Arena crowd.

The Aztecs led by 11 points midway through the first half only to have Washington embark on a 12-4 run to trail, 27-24, with 5:19 left. SDSU, however, answered with a three-pointer from Malik Pope and a dunk from Skylar Spencer to jump start the aforementioned 18-5 run, which was punctuated by a Matt Shriqley trey with five seconds left to give the Aztecs a 45-29 lead at halftime.

San Diego State kept its double-digit lead intact for more than the first 10 minutes of the second half. It was when the clock dipped under 12 minutes to play, however, when the Huskies made their run at the Aztecs.

After Angelo Chol made two free throws, Marquese Chriss threw down a dunk to pull Washington to within 16 points. Eight combined misses from both teams highlighted the next minute and a half before Dejounte Murray made a layup to end the drought for both teams.

Washington's four unanswered points turned into an 11-0 run that made it a 69-64 game with 7:21 left in the second half. The Aztecs weathered the storm and had an answer for each Huskies basket and eventually built an 11-point lead with 3:28 to go before winning by 15.

(3) UW	FG	3FG	FT	R	F	TP	Α	TO	В	S	MP
Chriss*	6-14	1-2	6-7	4	5	19	0	0	2	2	21
Thybulle*	2-3	0-1	0-0	2	4	4	1	0	1	0	20
Dime*	1-1	0-0	0-0	1	4	2	0	0	1	0	10
Murray*	8-23	0-3	4-6	9	3	20	5	2	0	3	36
Andrews*	4-13	1-3	8-11	2	1	17	6	4	0	1	37
Crisp	0-3	0-2	0-0	3	1	0	1	1	0	1	15
Green	2-4	2-2	3-6	3	4	9	0	0	1	0	28
Duruisseau	3-6	0-1	1-1	8	3	7	0	0	1	0	30
Dorsey	0-1	0-1	0-0	1	- 1	0	0	0	0	0	3
Team				5							
Totals	26-68	4-15	22-31	38	26	78	13	7	6	7	200
Totals	26-68	4-15	22-31		26	78	13	7	6	7	200
	26-68 FG	4-15 3FG	22-31 FT		26 F	78 TP	13 A	7 T0	6 B	7 S	200 MP
Totals				38				-	-		
Totals (2) SDSU Spencer* Shepard*	FG	3FG	FT	38 R	F	TP	A	TO	В	s	MP
Totals (2) SDSU Spencer*	FG 3-3	3FG 0-0	FT 0-3	38 R 5	F	<u>TP</u> 6	A 2	TO	B	S	MP 26
Totals (2) SDSU Spencer* Shepard*	FG 3-3 7-12	3FG 0-0 0-0	FT 0-3 6-6	38 R 5 10	F 3 3	TP 6 20	A 2 4	TO 0 4	B	S 0 1	MP 26 34
Totals (2) SDSU Spencer* Shepard* Pope*	FG 3-3 7-12 3-8	3FG 0-0 0-0 1-2	FT 0-3 6-6 3-6	38 R 5 10 12	3 3 2	TP 6 20 10	2 4 0	0 4 1	B 4 0	0 1 0	MP 26 34 32
Totals (2) SDSU Spencer* Shepard* Pope* Allen*	3-3 7-12 3-8 3-8	3FG 0-0 0-0 1-2 0-1	FT 0-3 6-6 3-6 4-5	38 R 5 10 12 4	F 3 3 2 2	TP 6 20 10 10	2 4 0	0 4 1 0	B 4 0 1 0	0 1 0 0	MP 26 34 32 21

Shrigley	4-5	4-4	0-0	0	_	12	0	0	0	0	19
Hemsley Team	4-15	0-2	5-8	9)	13	5	U	1	1	19 26
Totals	30-67	7-12	26-36	48	21	93	11	11	6	2	200

Halftime: San Diego State 45, Washington 29. FG%: San Diego State 44.8, Washington 38.2. 3FG%: San Diego State 58.3, Washington 26.7. FT%: San Diego State 72.2, Washington 71.0. Officials: Michael Irving, David Hall, Deldre Carr. Technicals: Team - Washington.

2016 NIT

(Quarterfinal)

San Diego State 72, Georgia Tech 56 March 23, 2016 • San Diego, Calif. Viejas Arena • Att.: 12,414

SAN DIEGO - Second-seeded San Diego State went on a 12-4 run that took five minutes off the clock midway through the second half, which opened a 13-point lead, to defeat fourth-seeded Georgia Tech, 72-56, in the quarter

The Aztecs led the Yellow Jackets, 50-45, with 9:57 to go in the game and the score held for the next 1:31 until Dakarai Allen made one free throw. The point was the beginning of the previously mentioned 12-4 run, which helped create the separation SDSU needed to earn a trip to Madison Square Garden.

The Allen free throw led to a jumper from Jeremy Hemsley and a three-pointer from Trey Kell to push the lead to 11. The end of the run culminated in a pair of Allen free throws, which put San Diego State up, 62-49, with 3:30 to play. The Aztecs led by double digits the rest of the way in winning their 28th game of the 2015-16 senson

(4) GT	FG	3FG	FT	R_	F	<u>TP</u>	A_	TO	<u>B</u>	<u>s</u>	MP
Mitchell*	5-8	0-0	2-4	12	5	12	0	2	0	0	30
Stephens*	0-2	0-2	0-0	4	4	0	1	1	0	0	20
Jacobs*	4-9	0-0	0-0	3	2	8	0	3	2	0	28
Smith*	3-11	0-4	0-0	0	1	6	2	0	1	0	32
Georges-Hunt*	6-14	2-4	4-4	6	1	18	3	2	1	1	38
Jackson	2-2	0-0	2-2	0	0	6	0	0	0	1	13
Heath	1-1	0-0	1-2	0	1	3	2	0	0	1	20
White	0-1	0-0	0-0	2	3	0	0	0	0	0	10
Lammers	1-2	0-0	1-2	1	0	3	0	1	1	0	9
Team				2				4			
Totals	22-50	2-10	10-14	30	17	56	8	13	5	3	200
(2) SDSU	FG	3FG	FT	R	F	TP	Α	TO	В	S	MP
Spencer*	FG 4-4	3FG 0-0	FT 0-3	2	F 2	TP 8	A	TO	B	S	25
Spencer*	4-4	0-0	0-3	2	2	8	0	0	3	1	25
Spencer* Shepard* Pope* Allen*	4-4 4-10	0-0 0-0	0-3 4-6	2 5	2	8 12	0	0	3 0	1	25 31
Spencer* Shepard* Pope* Allen* Kell*	4-4 4-10 4-14	0-0 0-0 1-5	0-3 4-6 1-2	2 5 10 4 2	2 0 1 0 2	8 12 10	0 2 0 3 0	0 0 0	3 0 0	1 0 1	25 31 27
Spencer* Shepard* Pope* Allen* Kell* Chol	4-4 4-10 4-14 0-2	0-0 0-0 1-5 0-0	0-3 4-6 1-2 3-4	2 5 10 4 2 2	2 0 1 0 2 2	8 12 10 3	0 2 0 3 0 2	0 0 0 1 3	3 0 0 0	1 0 1 4	25 31 27 31
Spencer* Shepard* Pope* Allen* Kell*	4-4 4-10 4-14 0-2 7-12	0-0 0-0 1-5 0-0 4-5	0-3 4-6 1-2 3-4 0-0	2 5 10 4 2	2 0 1 0 2	8 12 10 3 18	0 2 0 3 0	0 0 0 1 3	3 0 0 0	1 0 1 4 0	25 31 27 31 31
Spencer* Shepard* Pope* Allen* Kell* Chol	4-4 4-10 4-14 0-2 7-12 3-6	0-0 0-0 1-5 0-0 4-5 0-0	0-3 4-6 1-2 3-4 0-0 0-0	2 5 10 4 2 2	2 0 1 0 2 2	8 12 10 3 18 6	0 2 0 3 0 2	0 0 0 1 3	3 0 0 0 0	1 0 1 4 0	25 31 27 31 31 15
Spencer* Shepard* Pope* Allen* Kell* Chol	4-4 4-10 4-14 0-2 7-12 3-6 2-3	0-0 0-0 1-5 0-0 4-5 0-0	0-3 4-6 1-2 3-4 0-0 0-0 2-2	2 5 10 4 2 2 2	2 0 1 0 2 2 2	8 12 10 3 18 6 6	0 2 0 3 0 2	0 0 0 1 3 0 2	3 0 0 0 0 0	1 0 1 4 0 0	25 31 27 31 31 15
Spencer* Shepard* Pope* Allen* Kell* Chol Cheatham Shrigley	4-4 4-10 4-14 0-2 7-12 3-6 2-3 0-2	0-0 0-0 1-5 0-0 4-5 0-0 0-0	0-3 4-6 1-2 3-4 0-0 0-0 2-2 0-0	2 5 10 4 2 2 2 2	2 0 1 0 2 2 2 2	8 12 10 3 18 6 6	0 2 0 3 0 2 1	0 0 0 1 3 0 2	3 0 0 0 0 0 1	1 0 1 4 0 0 0	25 31 27 31 31 15 13 9
Spencer* Shepard* Pope* Allen* Kell* Chol Cheatham Shrigley Hemsley	4-4 4-10 4-14 0-2 7-12 3-6 2-3 0-2	0-0 0-0 1-5 0-0 4-5 0-0 0-0	0-3 4-6 1-2 3-4 0-0 0-0 2-2 0-0	2 5 10 4 2 2 2 1 0	2 0 1 0 2 2 2 2	8 12 10 3 18 6 6	0 2 0 3 0 2 1	0 0 0 1 3 0 2	3 0 0 0 0 0 1	1 0 1 4 0 0 0 0	25 31 27 31 31 15 13 9

Halftime: San Diego State 31, Georgia Tech 31. FG%: San Diego State 45.2, Georgia Tech 44.0. 3FG%: San Diego State 42.9, Georgia Tech 20.0. FT%: Georgia Tech 71.4, San Diego State 58.8. Officials: Kevin Brill, Tommy Nunez, Larry Spaulding. Technicals: None.

2016 NIT

(Semifinal)

George Washington 65, San Diego State 46
March 29, 2016 • New York, N.Y.
Madison Square Garden • Att.: 8,298

NEW YORK - Second-seeded SDSU saw its season come to an end as it fell to fourth-seeded George Washington, 65-46, in the NIT semifinals.

The Aztecs struggled shooting, which denied them a trip to the championship game for the second straight time in the NIT (2009).

SDSU's wees from the outside put them in a tough position at halftime as it trailed the Colonels, 35-20. In the first 20 minutes, the Aztecs connected on just 6-of-25 from the floor, including a 1-for-9 effort from three-point distance. On the other end of the floor, San Diego State did an admirable job, holding GW to 38.9 percent from the field.

The second half was just a tad bit better offensively for SDSU, but a lot better for George Washington. In the final 20 minutes, the Aztecs shot 32.4 percent from the field, but allowed the Colonels to knock down 12 of their 25 attempts or 48.0 percent.

San Diego State was only outscored by four points in the second half, but its first-half deficit was too much to overcome.

(4) GW	FG	3FG	FT	R	F	TP	Α	TO	В	S	MP
Larsen*	3-8	0-2	1-2	4	3	7	1	2	-1	0	29
Cavanaugh*	7-15	2-5	4-4	11	1	20	2	1	1	1	36
Watanabe*	3-8	2-4	0-0	8	2	8	2	0	1	1	33

Garino*	6-12	1-4	0-0	5	2	13	1	1	1	0	29
McDonald*	4-7	0-0	1-3	4	2	9	6	1	0	2	31
Mitola	2-4	2-2	0-0	3	1	6	3	1	0	0	14
Jorgensen	1-5	0-2	0-0	1	1	2	1	0	0	0	- 11
Swan	0-0	0-0	0-0	0	- 1	0	0	0	0	0	3
Roland	0-0	0-0	0-0	0	0	0	0	0	0	0	3
Hart	0-2	0-0	0-0	2	2	0	1	0	0	0	10
Goss	0-0	0-0	0-0	0	0	0	0	0	0	0	1
Team				3							
Totals	26-61	7-19	6-9	41	15	65	17	6	4	4	200
(2) SDSU	FG	3FG	FT	R	F	TP	Α	TO	В	s	MP
Shepard*	3-13	0-4	1-2	3	0	7	3	1	0	0	35
Pope*	1-5	0-2	0-0	5	2	2	2	3	-1	1	28
Spencer*	1-3	0-0	0-1	6	2	2	0	0	3	0	23
Allen*	3-10	1-3	6-6	4	2	13	1	0	1	0	20
Kell*	3-8	1-5	0-0	1	1	7	- 1	2	0	1	29
Chol	1-2	0-0	0-0	3	2	2	0	2	0	0	10
Williams	0-0	0-0	0-0	0	0	0	0	0	0	0	1
Cheatham	3-7	0-0	1-1	10	1	7	1	1	0	1	16
Perez	0-0	0-0	0-0	0	0	0	0	0	0	0	1
Shrigley	1-4	1-4	0-0	1	2	3	0	0	0	1	15
U΄υ	0-0	0-0	0-0	0	0	0	0	0	0	0	1
Federico	0-1	0-1	0-0	0	0	0	0	0	0	0	1
Hemsley	1-6	0-3	1-2	1	2	3	0	1	1	0	20
Team				6				_1_			
Totals	17-59	3-22	9-12	40	14	46	8	11	6		200

Halftime: George Washington 35, San Diego State 20. FG%: George Washington 42.6, San Diego State 28.8. 3FG%: George Washington 36.8, San Diego State 13.6. FT%: San Diego State 17.5.0, George Washington 66.7. Officials: Earl Hess, James Breeding, Bo Boroski. Technicals: None.

2018 NCAA Tournament

(First Round)

No. 21/19 Houston 67, San Diego State 65 March 15, 2018 • Wichita, Kan. INTRUST Bank Arena • Att.: 14,019

WICHITA, Kan. - No. 11-seed San Diego State had a three-point attempt with 1.2 seconds left to win the game, but Trey Kell's shot was off the mark as the Aztecs' rally fell short in a 67-65 loss to sixth-seeded Houston in the first round of the NCAA tournament.

SDSU trailed, 39-29, at halftime and by as many as 13 points in the second half before it made its furious comeback.

The Aztecs were betrayed by their poor free-throw shooting in a first half that saw them make just 7 of 13 from the charity stripe. San Diego State was not much better in the second, but the quantity made up for its slightly improved success rate (14-22).

After facing its largest deficit of the night, Jeremy Hemsley knifed through the paint for a bucket and Houston responded with a Rob Gray free throw. SDSU then began its free-throw exhibition, scoring its next 10 points from the line, while missing just two over the ensuing 2:55 to make it a five-point Cougar lead.

During that stretch and beyond, Gray was Houston's only offense as he scored 11 consecutive points. By the time someone other than Gray scored for the Cougars, SDSU closed to within four points with 4:08 to play.

San Diego State finally tied the game with 1:06 remaining on a Devin Watson trey, but Gray answered with a three of his own. As the pace picked up after the Gray triple, Watson made another three-pointer, this time with 31 seconds left, tying the score at 65.

Houston held for the last shot, which ended with Gray twisting in the paint for a lay-up with 1.2 seconds left. SDSU called for time and Matt Mitchell threw a length-of-the-court pass to the top of the three-point line where Kell grabbed the ball, turned and shot, but the attempt was not on target.

Gray, who scored 19 of UH's final 20 points, finished with a career-high 39. Jalen McDaniels led SDSU with 18 points and nine boards, while Malik Pope had 11 points and 11 rebounds.

(11) SDSU	FG	3FG	FT	R	F	TP	Α	TO	В	S	MP
McDaniels*	4-11	1-2	9-12	9	4	18	1	2	1	0	28
Mitchell*	1-2	0-1	1-2	2	3	3	1	0	0	0	19
Pope*	4-8	0-1	3-8	11	4	11	2	4	3	0	34
Watson*	3-10	2-4	1-4	3	1	9	2	1	0	1	30
Kell*	4-14	0-3	4-5	8	2	12	4	2	0	0	38
Montana	2-4	1-3	0-0	2	1	5	0	2	0	1	14
Schakel	0-0	0-0	2-2	1	1	2	1	0	0	0	9
Hemsley	2-5	0-2	0-0	2	3	4	0	1	1	2	19
Rooks	0-0	0-0	1-2	1	0	- 1	0	0	0	0	9
Team				5							
Totals	20-54	4-16	21-35	44	19	65	11	12	5	4	200

(6) UH	FG	316	H	K	- 1	I۲	Α	10	B	٥.	M
Davis*	4-14	0-0	1-2	9	5	9	0	0	0	0	27
Brady*	0-0	0-0	0-0	2	- 1	0	0	0	0	0	-11
Davis Jr.*	2-10	0-5	5-5	4	2	9	2	1	0	1	38
Robinson Jr.*	2-3	1-1	0-0	2	4	5	2	1	0	0	24
Gray*	12-25	4-6	11-15	8	2	39	0	4	0	1	36
Harric Ir	1.1	0.0	0.0	1	- 1	2	Λ	Λ	Λ	Λ	

Totals	22-59	5-13	18-24	39	25	67	5	7	1	3	200
Team				3							
White Jr.	1-1	0-0	0-0	2	5	2	0	1	0	0	11
Grant	0-0	0-0	0-0	0	0	0	0	0	0	0	- 1
Zanna	0-1	0-0	1-2	- 1	3	1	1	0	0	1	27
Brooks	0-4	0-1	0-0	7	2	0	0	0	1	0	22

Halftime: Houston 39, San Diego State 29. FG%: Houston 37.3, San Diego State 37.0. 3FG%: Houston 38.5, San Diego State 25.0. FT%: Houston 75.0, San Diego State 60.0. Officials: Anthony Jordan, Kelly Pfeifer, Larry Spaulding. Technicals: None.

2021 NCAA Tournament

(First Round)

Syracuse 78, No. 16/18 San Diego State 62
March 19, 2021 • Indianapolis, Ind.
Hinkle Fieldhouse • Att.: 0

INDIANAPOLIS - The decades-old zone defense of Syracuse coach Jim Boeheim claimed another frustrated victim Friday night.

The No. 11 seed Orange held 6-seeded San Diego State without a field goal for nearly a quarter of the game, Buddy Boeheim hit seven 3-pointers and finished with 30 points, and Syracuse cruised to a 78-62 victory.

Boeheim finished 7-of-10 from beyond the arc and 11-of-15 from the field, and Marek Dolezaj added 11 points, as Syracuse advanced to play third-seeded West Virginia or No. 14 seed Morehead State for a spot in the Sweet 16.

The Orange were trailing 18-14 midway through the first half when they damped down on defense, holding San Diego State without a field goal the rest of the half. And when the Aztecs threatened to trim their deficit to less than 10 early in the second half, the son of the Syracuse coach was there to provide an answer

Boeheim hit three quick threes to put the game out of reach.

Jordan Schakel had 17 points, but the nation's third-best 3-point shooter was just 5-of-13 from distance. Matt Mitchell also had 17 points on 8-of-19 shooting.

SDSU made it clear from the moment it put up three treys on its first couple of possessions that the plan was to break Syracuse's zone by shooting over the top.

Problem was the Aztecs didn't make many.

Beginning with Boeheim's own 3-pointer with 9:17 left, the Aztecs never scored again in the first half. They missed their final 10 attempts from beyond the arc, finished 3 of 20 from the 3-point line in the first half, and even missed the front end of a one-and-one with a few seconds left before the break.

"Buddy Buckets" nearly outscored San Diego State by himself. Boeheim had 16 points as Syracuse built a 32-18 halftime lead; it was the fewest points Dutcher's high-scoring, perimeter-oriented team had scored in a half all season.

Schakel got a 3-pointer to go right out of halftime, giving the San Diego State fans a long-awaited reason to cheer. But the Aztecs promptly went into another long slump, and the Orange' built a 56-30 lead before coasting to the finish.

(11) Syracu	JSE	FG	3FG	FT	R	F	TP	Α	TO	S	В	MP
Guerrier	*	1-4	0-1	1-2	4	2	3	0	2	0	0	28
Dolezai	*	3-4	0-0	5-5	4	3	-11	5	2	0	2	34
Griffin	*	0-2	0-1	0-0	1	1	0	1	1	0	1	15
Girard III	*	3-10	3-8	3-3	6	2	12	7	4	0	0	28
Boeheim	*	11-15	7-10	1-1	4	2	30	0	1	0	0	35
Braswell		3-5	2-4	1-2	2	1	9	0	0	0	2	25
Richmond		3-5	2-2	0-0	2	2	8	- 1	2	0	2	16
Edwards		1-1	0-0	0-0	5	2	2	0	0	0	1	16
Ajak		0-0	0-0	0-0	0	0	0	0	0	0	0	0+
Newton		1-1	1-1	0-0	0	0	3	0	0	0	0	0+
0wens		0-0	0-0	0-0	0	0	0	0	0	0	0	0+
Team					6							
Totals		26-47	15-27	11-13	34	15	78	14	12	0	8	200
					_	_				_	_	
(6) SDSU	*	FG		FT	R	<u>F</u> _	TP	A	TO	S	B	MP
Milchell	*	8-19	1-9	0-1	8	3	17	4	1	0	0	36
MEHSUH	*	2-3	0-0	1-3	5	4	5	0	0	1	1	23
Gomez	*	1-7	1-7	0-0	1	1	3	0	1	0	0	22
ruillulli	*	3-7	2-3	0-0	4	4	. 8	6	1	3	0	26
Schakei	•	6-16	5-13	0-0	5	0	17	1	0	0	0	37
Seiko		0-3	0-3	0-0	1	1	0	1	0	0	0	16
Tomaic		1-2	0-0	0-0	1	0	2	1	0	0	0	15
Johnson		1-3	0-0	1-1	3	1	3	0	1	1	0	11
Butler		0-5	0-3	1-2	2	0	1	2	0	0	0	11
Dinwiddie		1-1	1-1	0-0	0	0	3	0	0	0	0	0+
Evans		1-1	1-1	0-0	0	0	3	0	0	0	0	0+
Alger		0-0	0-0	0-0	0	0	0	0	0	0	0	0+
Barnett		0-0	0-0	0-0	0	0	0	0	0	0	0	0+
Team					3				1_			
Totals		24-67	11-40	3-7	33	14	62	16	5	6	- 1	200

Halftime: Syracuse 32, San Diego State 18. FG%: Syracuse 55.3, San Diego State 35.8. 3FG%: Syracuse 55.6, San Diego State27.5. FT%: Syracuse 84.6, San Diego State 42.9. Officials: Chris Rastatter, Kelly Pfeifer, Clarence Armstong. Technicals: none.

2022 NCAA Tournament

(First Round)

Creighton 72, San Diego State 69 March 17, 2022 • Fort Worth, Texas Dickies Arena • Att.: 10.560

FORT WORTH, Texas - Trey Alexander converted a go-ahead, three-point play late in overtime, and Creighton rallied for a 72-69 victory over San Diego State in an NCAA Tournament opener Thursday night.

The Bluejays hadn't led since the first five minutes of the game when Alexander, who also had the tying bucket late in regulation, drove right and was fouled on the layup. The free throw put Creighton ahead 71-69 with 1:08 remaining.

Down by two, the Aztecs had the ball with 4.3 second left when Matt Bradley inbounded to Aguek Arop, then ran around him for the handoff. Bradley lost control of the ball before getting a shot off, and Creighton secured it with 0.8 to to ao.

Alexander scored 18 points, and Ryan Kalkbrenner had 16 points and 10 rebounds before leaving with an apparent left leg injury in overtime.

The ninth-seeded Bluejays (23-11) will play Saturday against the winner between Kansas, the top seed in the Midwest Region, and Texas Southern. Creighton reached the Sweet 16 last year.

Chad Baker-Mazara scored 15 of his 17 points in the first half for the Aztecs (23-9), who were in position for their first tournament win since 2015. Gus Bradley added 15.

Bradley had a chance to give San Diego State the lead on free throws with 6.4 seconds left in regulation when Alex O'Connell fouled him on a drive. Bradley missed the front end of a one-and-one, and Arthur Kaluma dribbled the length of the court before lofting an air ball from the baseline as time expired.

The Aztecs had led by at least five points since the middle of the first half when O'Connell hit just the second 3-pointer of the game for Creighton to get the Bluejays within four just inside the two-minute mark.

After a steal led to a layup from Kalkbrenner, Creighton forced another turnover before getting two shots blocked at the other end. The Bluejays thought they had the tying basket on another steal after the second block, but an official ruled San Diego State called timeout.

That ruling was reversed on replay, and Alexander hit the tying layup with 11 seconds to ao.

Kalkbrenner went down and grimaced after a posting up Arop as they made contact with each other early in overtime. The 7-foot-1 sophomore got up, tried to take a couple of steps and went back down, holding his left knee. After several microse, Kalkbrenner was helped off the floor without putting weight on his left

Baker-Mazara had a bucket and a three-point play during a 7-2 run that gave the Aztecs their first double-digit lead in the first half, then converted a four-point play to get the margin back to double digits at 27-15.

(9) Creighton	ı FG	3FG	FT	R	F	TP	Α	TO	S	В	MP
Kaluma *	3-10	1-6	5-6	6	4	12	1	5	1	0	44
Hawkins *	4-11	0-3	2-3	8	2	10	1	6	3	0	45
Kalkbrenner *	5-8	0-0	6-6	10	1	16	3	0	1	0	40
O'Connell *	6-11	1-3	2-2	8	5	15	2	3	1	0	41
Alexander *	7-15	0-2	4-5	4	4	18	5	4	2	0	29
Andronikashvi	li 0-1	0-0	0-0	3	- 1	0	1	2	0	0	20
Feazell	0-0	0-0	1-2	0	0	1	1	0	1	0	6
Team				2				0			
Totals	25-56	2-14	20-24	41	17	72	14	20	9	0	225
(8) SDSU	FG	3FG	FT	R	F	TP	Α	TO	S	В	MP
Johnson *	3-5	0-2	0-0	2	- 1	6	2	1	1	- 1	26
Mensah *	0-1	0-0	0-0	2	5	0	0	0	0	2	13
Bradley *	6-19	0-5	4-7	8	4	16	3	4	0	- 1	36
Pulliam *	6-14	2-2	0-2	3	- 1	14	3	5	2	0	37
Butler *	1-2	1-2	0-0	6	4	3	2	2	0	0	17
Seiko	2-5	1-4	0-0	2	0	5	0	2	1	0	29
Arop	3-7	0-1	0-1	2	- 1	6	2	0	3	- 1	31
Diabate	1-2	0-0	0-0	1	2	2	1	0	0	- 1	- 11
Baker-Mazara	5-8	1-2	6-7	3	- 1	17	1	1	0	0	17
Tomaic	0-1	0-1	0-0	1	- 1	0	0	0	0	0	10
Team				2				_1_			
Totals	27-64	5-19	10-17	32	20	69	14	16	7	6	225

Halftime: San Diego State 37, Creighton 30. FG%: Creighton 44.6, San Diego State 42.2. 3FG%: San Diego State 26.3, Creighton 14.3. FT%: Creighton 83.3, San Diego State 58.8. Officials: Brian Dorsey, Brent Hampton, Vlad Voyard-Todal. Technicals: None.

2023 NCAA Tournament

(First Round

No. 18/18 San Diego State 63, Charleston 57
March 16, 2023 • Orlando, Fla.
Amway Center • Att.: 16,650

ORLANDO, Fla. -- Matt Bradley scored 17 points, including two free throws in the final minute, and No. 5 seed San Diego State held on to beat 12th-seeded College of Charleston 63-57 in the first round of the NCAA Tournament on Thursday. The victory was a measure of redemption for Bradley, whose turnover in the waning seconds of overtime last year cost the Aztecs in a three-point loss to Creiaton.

The senior provided pivotal plays down the stretch in this one, helping the Aztecs (28-6) win their first game in the Big Dance since 2015. They ended a four-game losing streak in the tournament and snapped an 11-game skid for the Mountain West Conference.

"Everybody makes us aware of (the losing streak)," San Diego State coach Brian Dutcher said. "The thing that you can't lose sight of is every team and every season is different. You know, there is no history.

"This team is creating its own history right now," Dutcher continued. "So there are some returning players off our last year's team that experienced some things that were disappointing, but you learn from that. And so we're not worried about past failures or successes. We're only focused on the moment, and that's how you win aames."

The Cougars (31-4) lost for the first time in six weeks and have not won an NCAA tournament game since 1997.

San Diego State advanced to face 13th-seeded Furman in the South Region at the Amway Center on Saturday. The Paladins used a late steal and 3-pointer to stun No. 4 seed Virginia four years to the day since the Cavaliers became the first and only No. 1 seed to lose in the opening round.

Charleston looked to provide another upset in Orlando, but coach Pat Kelsey's scrappy team simpley couldn't do enough down the stretch.

San Diego State did.

Bradley scored on a driving layup coming out of a timeout with 2:37 to play, breaking a tie and ending a nearly 3-minute scoring drought for the Aztecs. Micah Parrish followed with a huge 3-pointer, giving them a little breathing room in the final minutes.

Charleston looked like it might be able to rally, but Jaylon Scott was called for a foul as Bradley shot a 3. He hit two of three from the charity stripe to essentially seal it.

Ante Brzovic led Charleston with 12 points and eight rebounds. Ryan Larson added 11 points, and seventh-year senior Dalton Bolon finished his college career with 10 points.

Bradley, one of four senior starters for San Diego State, chipped in seven rebounds and four assists.

BIG PICTURE

Charleston: The Cougars had three graduate-senior starters who carried them to the tournament, and coach Pat Kelsey will probably turn to the transfer portal to find replacements. The one glaring weakness against San Diego State was a post presence as the team got outscored by 12 points in the paint.

San Diego State: The Aztecs salvaged what looked to be another rough start for the Mountain West. Nevada lost in a play-in game Wednesday night to extend the league's losing skid to double digits, and Utah State made it 11 straight with a loss to Missouri early Thursday. But the conference champs stepped up and got the league back in the win column.

[12] Char	eston	FG	3FG	FT	R	F	TP	Α	TO	S	В
MP											
Brzovic *	5-13	0-4	2-2	8	2	12	1	2	2	1	30
Smith *	1-7	1-6	4-4	0	1	7	0	0	1	0	25
Bolon *	3-11	2-5	2-2	4	2	10	1	2	0	0	20
Larson *	4-12	1-6	2-2	3	3	11	1	1	1	0	29
Scott *	3-6	0-1	3-5	7	3	9	4	0	1	0	31
Robinson III	0-4	0-1	0-0	0	0	0	1	1	1	0	14
Burnham	0-1	0-0	3-4	4	3	3	0	2	_1_	0	18
Faye	1-1	0-0	0-0	2	3	2	_1_	_1_	0	1	10
Horton	1-1	1-1	0-0	3	1	3	0	1	2	0	22
TEAM				3				0			
Totals	18-56	5-24	16-19	34	18	57	9	10	9	2	200
[5] SDSU	FG	3FG	FT	R	F_	TP	A_	TO.	S	В	MP
Johnson *	3-7	0-1	2-2	2	1	8	0	T0	0	1	19
	3-7			2 4		8 2	0	1		1 2	
Johnson * Mensah * Butler *	3-7 1-2 3-5	0-1	2-2	2	3 4	8 2 7	0	1 1 3	0	1	19 14 30
Johnson * Mensah *	3-7 1-2 3-5	0-1 0-0	2-2 0-2	2 4	1 3	8 2	0	1	0	1 2	19 14
Johnson * Mensah * Butler *	3-7 1-2 3-5 1-7	0-1 0-0 1-3	2-2 0-2 0-0	2 4 2	3 4	8 2 7	0 0 5	1 1 3	0 0	1 2 0	19 14 30
Johnson * Mensah * Butler * Trammell *	3-7 1-2 3-5 1-7	0-1 0-0 1-3 1-6	2-2 0-2 0-0 2-5	2 4 2 4	1 3 4 3	8 2 7 5	0 0 5	1 1 3 3	0 0 0	1 2 0	19 14 30 23
Johnson * Mensah * Butler * Trammell * Bradley *	3-7 1-2 3-5 1-7 7-15	0-1 0-0 1-3 1-6 1-4	2-2 0-2 0-0 2-5 2-3	2 4 2 4 7	1 3 4 3	8 2 7 5 17	0 0 5 1 4	1 1 3 3	0 0 0 0	1 2 0 0	19 14 30 23 28
Johnson * Mensah * Butler * Trammell * Bradley * Seiko	3-7 1-2 3-5 1-7 7-15 0-1	0-1 0-0 1-3 1-6 1-4 0-0	2-2 0-2 0-0 2-5 2-3 1-2	2 4 2 4 7 0	1 3 4 3 1	8 2 7 5 17	0 0 5 1 4	1 1 3 3 1 0	0 0 0 0 0	1 2 0 0 1	19 14 30 23 28 15
Johnson * Mensah * Butler * Trammell * Bradley * Seiko Parrish	3-7 1-2 3-5 1-7 7-15 0-1 2-5	0-1 0-0 1-3 1-6 1-4 0-0 1-2	2-2 0-2 0-0 2-5 2-3 1-2 2-2	2 4 2 4 7 0 5	1 3 4 3 1 1	8 2 7 5 17 1	0 0 5 1 4 1	1 3 3 1 0	0 0 0 0 0 0	1 2 0 0 1	19 14 30 23 28 15 24
Johnson * Mensah * Butler * Trammell * Bradley * Seiko Parrish LeDee	3-7 1-2 3-5 1-7 7-15 0-1 2-5 3-6	0-1 0-0 1-3 1-6 1-4 0-0 1-2 0-0	2-2 0-2 0-0 2-5 2-3 1-2 2-2	2 4 2 4 7 0 5	1 3 4 3 1 1	8 2 7 5 17 1 7 8	0 0 5 1 4 1 0	1 1 3 3 1 0	0 0 0 0 0 0 0	1 2 0 0 1 0 1 2	19 14 30 23 28 15 24 25

Halftime: San Diego State 32, Charleston 29. FG%: San Diego State 42.9, Charleston 32.1. 3FG%: San Diego State 25.0, Charleston 20.8. FT%: Charleston 84.2, San Diego State 61.1. Officials: Kipp Kessinger, AJ Desai, Todd Austin. Technicals: none.

2023 NCAA Tournament

(Second Round

No. 18/18 San Diego State 75, Furman 52 March 18, 2023 • Orlando, Fla. Amway Center • Att.: 17,298

ORLANDO, Fla. -- San Diego State had little trouble ending the run of March Madness darling Furman, getting 16 points from Micah Parrish to pace a balanced scoring attack and pulling away for a 75-52 win on Saturday in the second round of the NCAA Tournament.

Darrion Trammell had 13 points, Lamont Butler added 12 and leading scorer Matt Bradley finished with 10 for San Diego State (29-6), which is heading to its first Sweet 16 since 2004.

The fifth-seeded Aztecs have won 11 of their past 13 games and will play top overall seed Alabama next week in the South Region semifinals in Louisville, Kentucky.

"You should play your best at the end of the season, and we're playing our best basketball as the end of the season," coach Brian Dutcher said.

"Obviously we hang our hat on defense. That's the one thing that we do every game," Dutcher added. "Then when we get the opportunity, we start making shots and play good offensively, then we're very good."

San Diego State is the first Mountain West Conference team to reach the Sweet 16 since Nevada in 2018. It'll be the third regional semifinal appearance for the Aztecs and the seventh for the Mountain West overall.

Two days after shrugging off cold shooting and overcoming a 12-point, second-half deficit to shock No. 4 seed Virginia 68-67 on JP Pegues' bracket-busting 3-pointer, Furman was outmuscled and gradually worn down by the much more physical Aztecs.

San Diego State led 39-25 at the half, getting 14 points off the bench from Parrish and limiting Furman to one field goal over the final 11 minutes leading into the break

The Aztecs took control during a 15-0 run that turned a two-point deficit into a 30-17 lead. Furman missed seven straight shots and turned the ball over four times during a 9:56 field goal drought that dumped the Paladins into the big halftime hale.

Southern Conference player and the year Jalen Slawson picked up his fourth foul with 16:27 remaining and fouled out shortly after returning midway through the second half. The super senior stomped the floor in frustration, drawing a technical foul that gave San Diego State a pair of free throws that put the Aztecs up 60-37.

Mike Bothwell led the 13th-seeded Paladins (28-8) with 15 points. Alex Williams had 11 and Pegues finished with 11 as Furman shot 32%, including 6 of 26 from 3-point range.

Like Slawson, Bothwell is a super senior who returned to Furman for a fifth season after the Paladins were denied the Southern Conference's automatic NCAA Tournament berth by a buzzer-beater in their league championship game.

[13] Furman FG	3FG	FT	R	F	TP	Α	TO	S	В	MP
Hien * 1-4	0-1	1-2	3	1	3	_1_	1	1	0	23
Slawson * 2-5	1-2	3-3	2	6	8	_1_	4	0	_1_	20
Pegues * 3-15	2-8	2-2	0	0	10	0	2	0	0	34
Bothwell * 4-9	1-4	6-9	2	0	15	0	1	1	0	38
Foster * 1-6	1-6	2-2	4	3	5	4	0	0	1	30
Williams 5-7	1-2	0-0	_1_	1	-11	0	1	1	0	20
Hughey 0-1	0-1	0-0	2	2	0	0	0	0	0	12
VanderWal 0-1	0-0	0-0	2	3	0	0	0	0	0	16
Whitt 0-2	0-2	0-0	1_	1	0	1	0	0	0	7
Lister 0-0	0-0	0-0	0	0	0	0	0	0	0	0+
TEAM			7				0			
Totals 16-50	6-26	14-18	24	17	52	7	9	3	3	200
[5] SDSU FG	3FG	FT	R	F	TP	A	TO	S	В	MP
Johnson * 3-3	0-0	1-3	3	2	7	2	1	0	0	17
Mensah * 3-3	0-0	0-0	9	2	6	1_	0	0	2	23
Butler * 5-10	0-3	2-2	6	3	12	6	2	2	0	26
Trammell * 4-9	3-6	2-2	2	3	13	2	1	_1_	0	25
<u>Bradley</u> * 3-10	0-3	4-5	3	2	10	2	1	1_	1	28
Seiko 1-3	0-2	0-0	_1_	0	2	0	0	0	0	16
Parrish 6-11	2-5	2-2	6	3	16	0	4	0	1	21
LeDee 1-4	0-0	0-0	4	2	2	2	0	1_	0	17
Arop 2-4	0-0	0-0	3	1	4	2	0	0	2	20
Barnett 1-1	1-1	0-0	0	0	3	0	0	0	0	2
Johnson Jr. 0-0	0-0	0-0	0	0	0	0	0	0	0	2
Alger 0-0	0-0	0-0	0	0	0	0	0	0	0	2
Saunders 0-0	0-0	0-0	0	0	0	0	_1_	0	0	2
TEAM			4				0			
Totals 29-58	6-20									

Halftime: San Diego State 39, Furman 25. FG%: San Diego State 50.0, Furman 32.0. 3FG%: San Diego State 30.0, Furman 23.1. FT%: San Diego State 78.6, Furman 77.8. Officials: Patrick Adams, Michael Reed, Anthony Chiazza. Technicals: Slawson (Furman)

2023 NCAA Tournament

(Sweet 16)

No. 18/18 San Diego State 71 No. 1/2 Alabama 64 March 24, 2023 • Louisville, Ky. KFC Yum! Center • Att.:

LOUISVILLE, Ky. (AP) San Diego State coach Brian Dutcher has insisted throughout the NCAA Tournament that if his team plays to its strengths, it doesn't matter what the opposition does.

The Aztecs certainly played the way they wanted to against the top overall seed in March Madness.

Darrion Trammell and San Diego State used a dominant defensive performance to knock Alabama out of the tournament, bottling up All-America freshman Brandon Miller in a 71-64 victory in the Sweet 16.

Trammell scored 21 points while Miller, whose outstanding season was marred by off-the-court complications, was held to nine points on 3-of-19 shooting and had six turnovers.

The fifth-seeded Aztecs (30-6) will face either Creighton or Princeton on Sunday in the West Region final as they seek their first Final Four in program history. Roughly 30 minutes later, the tournament's final remaining No. 1 seed, Houston, lost 89-75 to Miami, leaving March Madness without a single top seed among its final eight teams for the first time since seeding began in 1979. The other top seeds, Purdue and Kansas, lost during the tournament's opening weekend

"It's just parity," Dutcher said. "That's what it is. There's not a lot of difference between the best team in the country and the worst team in the country. You're seeing that on this stage."

San Diego State trailed 48-39 midway through the second half before going on a 12-0 run and controlling the game from there. The Aztecs finished with eight blocked shots - five by Nathan Mensah - and forced 14 turnovers.

Trammell scored the first eight points of SDSU's big run. He made a 3-pointer, stole the ball from Miller and converted a layup, and then buried another 3.

"We're going to go on our run," Trammell said, "and I just took the opportunities they gave me. I took my shot, and I just made a play on defense. From there, our team was in it. That's when the momentum changed."

So did the Crimson Tide's season.

The March Madness run of Alabama (31-6) was clouded by its response to the Jan. 15 fatal shooting of a 23-year-old woman in Tuscaloosa, which led to capital murder charges against a then-Crimson Tide player, Darius Miles.

Miller was at the scene of the shooting and has not been charged, but police have said in court documents that Miles texted Miller to bring him his gun. Authorities have said Miller is a cooperating witness, and he did not miss any playing time. Miller received armed security protection during the tournament.

Mark Sears had 16 points and Jahvon Quinerly and Charles Bediako scored 10 each for Alabama, which shot 32% overall and a miserable 3 of 27 (11.1%) from 3-point range. The Crimson Tide fell short of the second Elite Eight berth in school history.

"We came to this game prepared as much as we could possibly," Miller said.
"I think our shot-making could have been better. Our shot choices could have been better, but it's just that San Diego's a good group of guys. They're vets, so they have a lot of experience. I feel like they came out and played hard."

San Diego State's players knew they had to impose their will on Alabama's deep and gifted roster.

"Alabama's a great team. They have a lot of talented players and individuals," Trammell said. "We knew it was going to be hard. It was a dogfight. Very physical."

Sears' layup got Alabama within 66-64 with 46 seconds remaining, but Matt Bradley made two free throws and Micah Parrish followed by making three of four attempts, including two with 17 seconds left.

After the final buzzer sounded, Aztecs players and coaches rushed the court and hugged each other in a joyous celebration.

Jaedon LeDee finished with 12 points for the Aztecs.

San Diego State shot just 38% overall and was outrebounded 52-48, but made clutch shots to rally when Alabama seemed in control behind a faster pace after halftime. A technical foul on Dutcher also seemed to spark his seasoned team, which maintained its physical play and thwarted every attempt by the

BLOCK PARTY

Mensah and Johnson had emphatic rejections with San Diego State ahead 53-50.

Both blocks came on layup attempts by Quinerly. Mensah swatted the first and Johnson rejected a subsequent attempt seconds later. Trammell followed with a step-back jumper for a five-point cushion.

MILL OICTIIDE

<u>San Diego State</u>: The Aztecs never seemed fazed by Alabama or Miller. More impressive was their resilience when the game seemed to be slipping away.

Alabama: Other than the second-half run that put them ahead briefly, the Crimson Tide seemed out of sorts in multiple ways. The team's reliance on 3-pointers showed its desperation.

[5] SDSU	FG	3FG	FT	R	F	TP	Α	TO	S	В	MP
Johnson *	3-11	0-0	2-2	6	0	8	0	2	1	1	26
Mensah *	1-3	0-0	2-6	8	1	4	1	1	1	5	22
Butler *	1-7	0-2	2-4	4	4	4	4	0	3	1	22
Trammell *	9-16	3-5	0-0	5	1	21	0	1	2	0	30
Bradley *	2-9	0-2	2-2	_1_	4	6	0	_1_	1	0	19
Seiko	3-4	1-2	0-0	1	0	7	1	2	0	0	21
Parrish	2-8	2-6	3-4	8	3	9	3	1	0	0	28
LeDee	5-9	0-0	2-4	6	0	12	0	1	0	1	18
Arop	0-2	0-0	0-0	3	5	0	1	2	1	0	14
TEAM				6				_1_			
Totals	26-69	6-17	13-22	48	19	71	10	12	9	8	200
[1] Alaban	1a FG	3FG	FT	R	F	TP	Α	TO	S	В	MP
[1] Alaban Clowney *	1-6	3FG 0-3	FT -	R 8	F 5	TP 3	A 0	TO	S 2	B	<u>MP</u> 28
Clowney *	1-6	0-3	1-1	8	5	3	0	0	2	0	28
Clowney * Miller *	1-6 3-19	0-3 1-10	1-1 2-2	8	5	3 9	0	0	2	0	28 31
Clowney * Miller * Bediako *	1-6 3-19 5-7	0-3 1-10 0-0	1-1 2-2 0-0	8 11 7	5 2 1	3 9 10	0 3 0	0 6 1	2 1 0	0 1 0	28 31 25
Clowney * Miller * Bediako * Sears *	1-6 3-19 5-7 4-11	0-3 1-10 0-0 0-5	1-1 2-2 0-0 8-9	8 11 7 10	5 2 1 3	3 9 10 16	0 3 0 2	0 6 1 2	2 1 0	0 1 0	28 31 25 32
Clowney * Miller * Bediako * Sears * Quinerly *	1-6 3-19 5-7 4-11 4-13	0-3 1-10 0-0 0-5 1-3	1-1 2-2 0-0 8-9 1-3	8 11 7 10 3	5 2 1 3 2	3 9 10 16 10	0 3 0 2 3	0 6 1 2 3	2 1 0 1 0	0 1 0 0	28 31 25 32 33
Clowney * Miller * Bediako * Sears * Quinerly * Gurley	1-6 3-19 5-7 4-11 4-13 3-3	0-3 1-10 0-0 0-5 1-3 0-0	1-1 2-2 0-0 8-9 1-3 0-0	8 11 7 10 3 2	5 2 1 3 2	3 9 10 16 10 6	0 3 0 2 3	0 6 1 2 3	2 1 0 1 0	0 1 0 0 0	28 31 25 32 33 16
Clowney * Miller * Bediako * Sears * Quinerly * Gurley Burnett	1-6 3-19 5-7 4-11 4-13 3-3 0-2	0-3 1-10 0-0 0-5 1-3 0-0 0-1	1-1 2-2 0-0 8-9 1-3 0-0	8 11 7 10 3 2 2	5 2 1 3 2 1	3 9 10 16 10 6	0 3 0 2 3 1	0 6 1 2 3 1	2 1 0 1 0 0	0 1 0 0 0 0 3	28 31 25 32 33 16 7
Clowney * Miller * Bediako * Sears * Quinerly * Gurley Burnett Griffen	1-6 3-19 5-7 4-11 4-13 3-3 0-2 1-7	0-3 1-10 0-0 0-5 1-3 0-0 0-1 1-5	1-1 2-2 0-0 8-9 1-3 0-0 0-0	8 11 7 10 3 2 2 2 3 4	5 2 1 3 2 1 1 3	3 9 10 16 10 6 0	0 3 0 2 3 1 0	0 6 1 2 3 1 0	2 1 0 1 0 0	0 1 0 0 0 3 0	28 31 25 32 33 16 7
Clowney * Miller * Bediako * Sears * Quinerly * Gurley Burnett Griffen Pringle	1-6 3-19 5-7 4-11 4-13 3-3 0-2 1-7 2-2	0-3 1-10 0-0 0-5 1-3 0-0 0-1 1-5 0-0	1-1 2-2 0-0 8-9 1-3 0-0 0-0 0-0	8 11 7 10 3 2 2 2 3	5 2 1 3 2 1 1 1 3 3	3 9 10 16 10 6 0 3	0 3 0 2 3 1 0 0	0 6 1 2 3 1 0 0	2 1 0 1 0 0 1 0	0 1 0 0 0 3 0	28 31 25 32 33 16 7 14 9

Halftime: San Diego State 28, Alabama 23. FG%: San Diego State 37.7, Alabama 32.4. 3FG%: San Diego State 35.3, Alabama 11.1. FT%: Alabama 75.0, San Diego State 59.1. Officials: Tony Padilla, Don Daily, Marques Pettigrew. Technicals: Bench (San Diego State).

2023 NCAA Tournament

(Elite &

No. 18/18 San Diego State 57
No. rv/22 Creighton 56
March 26, 2023 • Louisville, Ky.
KFC Yum! Center • Att.:

LOUISVILLE, Ky. - Darrion Trammell converted a go-ahead free throw after he was fouled on a floater with 1.2 seconds left, and San Diego State muscled its way into its first Final Four, grinding out a 57-56 victory over Creighton on Sunday in the NCAA Tournament's South Region final.

Lamont Butler scored 18 points and Trammell had 12 for the fifth-seeded Aztecs (31-6), who slowed down the high-scoring, sixth-seeded Bluejays (24-13) and became the first Mountain West Conference team to reach the national semifinals

The experienced Aztecs, in their sixth season under coach Brian Dutcher, will play the surprising East Region champion, ninth-seeded Florida Atlantic, on Saturday in Houston for a spot in the national title game.

With the game tied at 56-all on San Diego State's final possession, Trammell drove toward the free-throw line, elevated for the shot and was fouled by Creighton's Ryan Nembhard. Trammell missed the first free throw but converted the second.

"I've been dreaming this my whole life, grateful to be here and thankful to everyone who believed in me," Trammell said.

Creighton's Baylor Scheierman threw the ensuing inbound pass the length of the floor. San Diego State's Aguek Arop and Creighton's Arthur Kaluma both jumped for it and the ball deflected out of bounds. Officials reviewed the play and determined that time had expired, and the celebration was on for the Arters.

"I wasn't given an explanation other than there was no time on the clock," Creighton coach Greg McDermott said. "They made no call on the floor but officiating is part of the game and we're not gonna go there."

Scheierman had tied the game at 56-all when he stole an inbounds pass and converted a layup with 34 seconds remaining.

Ryan Kalkbrenner scored 17 points and Scheierman and Kaluma had 12 apiece for the Bluejays, who went 2 of 17 from 3-point range.

The Aztecs, who got this far thanks to defense and physical play, held the Bluejays to 23 second-half points on 28% shooting as they won for the 14th time in 15 games. Creighton shot 40% overall.

San Diego State shot 38% but got clutch baskets from Nathan Mensah, whose jumper gave the Aztecs a 56-54 lead with 1:37 left, and Arop, who made two straight shots for a 54-50 advantage with 3:03 remaining.

Creighton, which beat San Diego State in overtime in the first round of last year's NCAA Tournament, fell just short of joining Big East rival UConn in the Final Four

The teams didn't appear to share any hard feelings from last year's meeting. They shared a round-trip flight to Hawaii last fall for the Maui Invitational, and there were no dustups during a tight, physical game in which no team led by more than eight points.

DIVIDED LOYALTIES

Kaluma played against his brother, San Diego State's Adam Seiko. Their parents sat a few rows up at midcourt, sitting quietly before joining Seiko to celebrate.

BIG PICTURI

Creighton's offense started well enough as the Bluejays built a 33-28 halftime lead and extended their advantage to seven in the second half. But Creighton didn't make a single 3-pointer after halftime.

San Diego State proved again that defense matters, especially since the Aztecs also scuffled for points. Their experience as depth showed as Mensah and Arop, who averaged just 6.1 and 4.5 points per game respectively, converted the last three baskets.

[6] Creighton FG	3FG	FT	R	F	TP	Α	TO	S	В	MP
Kaluma * 4-8	1-3	3-4	5	2	12	1	2	1	0	37
Kalkbrenner * 8-17	0-1	1-1	6	2	17	0	2	0	2	37
Nembhard* 3-8	0-3	1-1	4	3	7	_1_	3	1	0	35
Alexander * 4-11	0-5	0-0	5	4	8	2	1	0	0	37
Scheierman* 3-10	1-4	5-5	9	0	12	4	1	1	0	38
King 0-0	0-0	0-0	2	0	0	0	0	0	0	3
Farabello 0-0	0-0	0-0	1	0	0	1	0	0	0	6
Miller 0-1	0-1	0-0	0	0	0	0	0	0	0	4
Mitchell 0-0	0-0	0-0	0	0	0	0	0	0	0	7
TEAM			5				_1_			
Totals 22-52	2-17	10-11	37	11	56	9	10	3	2	200
[5] SDSU FG	3FG	FT	R	F	TP	Α	TO	s	В	MP
[5] SDSU FG Johnson * 2-4	3FG 0-1	FT 1-1	R	F	TP 5	A	TO	S	B	MP 27
Johnson * 2-4	0-1	1-1	5	1	5	1	0	0	0	27
Johnson * 2-4 Mensah * 3-8	0-1 0-0	1-1 2-2	5	1 0	5 8	1 0	0	0	0	27 19
Johnson * 2-4 Mensah * 3-8 Butler * 8-11	0-1 0-0 2-2	1-1 2-2 0-0	5 6 2	0 2	5 8 18	1 0 0	0 0	0 0	0 3 0	27 19 30
Johnson * 2-4 Mensah * 3-8 Butler * 8-11 Trammell * 5-14	0-1 0-0 2-2 1-4	1-1 2-2 0-0 1-2	5 6 2 5	1 0 2 0	5 8 18 12	1 0 0	0 0 1	0 0 0 0	0 3 0	27 19 30 31
Johnson * 2-4 Mensah * 3-8 Butler * 8-11 Trammell * 5-14 Bradley * 1-8	0-1 0-0 2-2 1-4 0-1	1-1 2-2 0-0 1-2 0-0	5 6 2 5 4	1 0 2 0 0	5 8 18 12 2	1 0 0 1 2	0 0 1 1	0 0 0 0	0 3 0 0	27 19 30 31 20
Dohnson * 2-4 Mensah * 3-8 Butler * 8-11 Trammell * 5-14 Bradley * 1-8 Seiko 0-1	0-1 0-0 2-2 1-4 0-1 0-0	1-1 2-2 0-0 1-2 0-0 0-0	5 6 2 5 4	1 0 2 0 0	5 8 18 12 2 0	1 0 0 1 2 2	0 0 1 1 1	0 0 0 0 0	0 3 0 0 0	27 19 30 31 20 23
Dohnson * 2-4 Mensah * 3-8 Butler * 8-11 Trammell * 5-14 Bradley * 1-8 Seiko 0-1 LeDee 3-9	0-1 0-0 2-2 1-4 0-1 0-0 0-0	1-1 2-2 0-0 1-2 0-0 0-0 0-1	5 6 2 5 4 1 6	1 0 2 0 0 0	5 8 18 12 2 0 6	1 0 0 1 2 2	0 0 1 1 1 1 2	0 0 0 0 0 0	0 3 0 0 0 0	27 19 30 31 20 23 20
Johnson * 2-4 Mensah * 3-8 Butler * 8-11 Irammell * 5-14 Bradley * 1-8 Seiko 0-1 LeDee 3-9 Arop 3-5	0-1 0-0 2-2 1-4 0-1 0-0 0-0	1-1 2-2 0-0 1-2 0-0 0-0 0-1 0-0	5 6 2 5 4 1 6 3	0 2 0 0 0 2 2 2	5 8 18 12 2 0 6	1 0 0 1 2 2 2 0	0 0 1 1 1 1 2	0 0 0 0 0 0	0 3 0 0 0 0	27 19 30 31 20 23 20 14

Halftime: Creighton 33, San Diego State 28. FG%: Creighton 40.0, San Diego State 37.9. 3FG%: San Diego State 23.1, Creighton 11.8. FT%: Creighton 90.9, San Diego State 66.7. Officials: Lee Cassell, Joe Lindsay, Michael Irving. Technicals: None.

2023 NCAA Tournament

(National Semifinal)

No. 18/18 San Diego State 72
No. 25/25 Florida Atlantic 71
April 1, 2023 • Houston, Texas
NRG Stadium • Att.:

HOUSTON - Lamont Butler made a jumper at the buzzer, sending San Diego State to its first national championship game with a 72-71 win over fellow mid-major Florida Atlantic in the Final Four on Saturday night.

"It's unbelievable," Butler said. "This is what I came here to do. I'm glad the shot went in. I'm just happy for my team right now."

The Aztecs (32-6) appeared to be in trouble as the free-flowing Owls (35-4) picked them apart while building a 14-point lead.

San Diego State got back in it, as it always does, with defense.

The Aziecs shut down FAU and pulled within one when Jaedon LeDee hit a short jumper with 36 seconds left. After FAU's Johnell Davis missed a contested layup, the Aziecs didn't call timeout and got the ball to Butler.

The clock ticking down, Butler dribbled to the baseline, found that cut off and circled back. He stepped back to create a little room and hit a jumper that sent the Aztecs racing out onto the floor - and into Monday's championship aame against UConn or Miami.

"The plan was just to get downhill," Butler said. "They cut me off a little bit. I looked up, there was two seconds left, so I got to a shot that I'm comfortable with. And I hit it."

San Diego State's defense has played a key role in its run to the final. It clamped down on four straight opponents to open the NCAA Tournament.

The Aztecs had no answer for the swaggy Owls in the first half, allowing them to hit 5 of 11 from 3-point range to build a 40-33 halftime lead.

FAU stretched the lead to 14 midway through the second half.

Then the Aztecs got gritty.

Contesting nearly every shot and pass while pulling down a string of offensive rebounds, San Diego State rallied into a tie at 65. Matt Bradley led the offense in the second half and finished with 21 points after struggling with his shot in the previous three games.

Alijah Martin kept FAU in it, scoring 19 of his 26 points in the second half, seeming to have an answer for every Aztecs move.

He didn't get a chance for a final one.

[9] FAU		FG	3FG	FT	R	F	TP	Α	TO	S	В	MP
Goldin	*	2-4	0-0	1-5	4	4	5	0	- 1	0	0	22
Davis	*	2-9	0-3	4-4	3	2	8	-1	2	2	0	30
Boyd	*	4-8	4-7	0-0	3	2	12	0	1	0	0	28
Greenlee	*	2-6	1-2	0-0	7	0	5	1	0	0	0	27
Martin	*	7-13	3-7	9-10	7	4	26	0	3	1	0	31
Rosado		4-4	0-0	0-0	-1	2	8	3	- 1	1	2	18
Forrest		1-3	0-1	0-0	1	0	2	1	0	0	0	12

Ī	Gaffney	1-2	1-1	0-0	3	0	3	0	1	2	0	15
l	Weatherspoo	n 0-3	0-1	2-2	2	3	2	0	0	0	0	16
l	TEAM				3				1			
l	Totals	23-52	9-22	16-21	34	17	71	6	10	6	2	200
l												
l	[5] SDSU	FG	3FG	FT	R	F	TP	Α	TO	S	В	MP
l	Johnson *	1-2	1-1	0-0	5	2	3	2	1	1	0	21
l	Mensah *	3-6	0-0	1-1	6	4	7	0	2	0	1	22
l	Butler *	3-6	1-1	2-2	2	1	9	3	3	- 1	0	29
l	Trammell *	2-8	1-4	0-0	3	1	5	0	- 1	- 1	0	28
l	Bradley *	5-12	4-8	7-9	6	2	21	2	1	0	0	32
l	Seiko	0-0	0-0	0-0	0	0	0	- 1	0	0	0	12
l	Parrish	2-6	2-4	0-2	5	2	6	0	0	0	0	21
l	LeDee	5-12	0-0	2-6	6	3	12	0	0	0	0	14
l	Arop	4-5	0-0	1-2	2	2	9	0	0	0	1	22
l	TEAM				0				0			
	Totals	25-57	9-18	13-22	35	17	72	8	8	3	2	200

Halftime: Florida Atlantic 40, San Diego State 33. FG%: Florida Atlantic 44.2, San Diego State 43.9. 3FG%: San Diego State 50.0, Florida Atlantic 40.9. FT%: Florida Atlantic 76.2, san Diego State 59.1. Officials: John Higgins, Kip Kissinger, Bert Smith. Technicals: Parrish (San Diego State 5).

2023 NCAA Tournament

(National Championship)

No. 10/12 Connecticut 76
No. 18/18 San Diego State 59
April 3, 2023 • Houston, Texas
NRG Stadium • Att.: 72,423

HOUSTON - After six games and 240 minutes of pure dominance that ran through March, then part of April, it finally became clear there was only one thing that could stop the UConn Huskies.

The final buzzer.

The team from Storrs, Connecticut, topped off one of the most impressive March Madness runs in history Monday night, clamping down early, then breaking things open late to bring home its fifth national title with a 76-59 victory over San Diego State.

"We knew we were the best team in the tournament going in, and we just had to play to our level," said Dan Hurley, who joined Jim Calhoun and Kevin Ollie as the third coach to lead UConn to a title.

UConn's lanky star forward, Adama Sanogo, won Most Outstanding Player honors, finishing with 17 points and 10 rebounds in the final. Tristen Newton also had a double-double with 19 points and 10 boards.

The Huskies (31-8) became the fifth team since the bracket expanded in 1985 to win all six NCAA Tournament games by double-digits on the way to a championship. They won those six games by an average of an even 20 points, only a fraction less than what North Carolina did in sweeping to the title in 2009

UConn built a 16-point lead late in the first half, only to see the Aztecs (32-7) trim it to five with 5:19 left. But Jordan Hawkins (16 points), - whose cousin, Angel Reese, won MOP honors the night before to help LSU take the women's title - answered with a 3 to trigger a 9-0 run.

"It's absolutely amazing that we both get this opportunity," Hawkins said. "The family reunion is going to be crazy."

Keshad Johnson scored 14 points for San Diego State, which came up one win shy in this, its first trip to the Final Four. Darrion Trammell and Lamont Butler, he of buzzer-beater fame in the semifinal against Florida Atlantic, had

San Diego State coach Brian Dutcher was an assistant with Michigan back in the Fab Five days, when the Wolverines lost in the final two years in a row. One of the Fab Five, current Wolverines coach Juwan Howard, was there to console his former coach.

"We had to be at our best. We weren't at our best," Dutcher said. "A lot had to do with UConn."

UConn, the favorite and best-seeded team at No. 4 for this Final Four full of underdogs, set the stage for this win over an 11:07 stretch in the first half during which the Aztecs didn't make a basket. Unable to shoot over or go around this tall, long UConn team, they missed 14 straight shots from the floor.

They went from leading by four to trailing by 11, and when they weren't getting shots blocked (Alex Karaban had three and Sanogo had one) or altered on the inside, they were coming up short - a telltale sign of a team that was out of hops after that 72-71 buzzer-beater win two nights earlier.

UConn fan Bill Murray, whose son is an assistant for the Huskies, was one of the few celebrities on hand to watch them make it five for five in title games. The one marked the last that Jim Nantz would call after 37 years behind the

"The one thing I learned through all of this is, everybody has a dream and everybody has a story to tell. Just try to find that story. Be kind," Nantz said as part of his final sign-off from the Final Four.

He's had a lot of UConn stories to tell over the years, though this certainly wasn't the most dramatic.

Even with that brief bout of uncertainty midway through the second half, UConn never truly let the fifth-seeded Aztecs, who overcame a 14-point deficit

in the semifinal, start thinking about any more last-second dramatics.

They didn't even think much about 3-point shooting at the start - didn't make one until more than 13 minutes into the game - instead skip passing into Sanogo on the post and wearing down SDSU while building the early lead two points at a time.

The Aztecs were too good a team to cave, and an over-pursuing defense is what triggered the late run to within five. But a team built on defense finished the game only shooting 32% from the floor.

"We cut it to five. I think there were people in the stands that thought,
'Hey, they're capable of doing it again,' and we were," Dutcher said. "But we
ran into too good of a team."

[5] SDSU	FG	3FG	FT	R	F	TP	Α	TO	S	В	MP
Johnson *	3-5	1-1	7-9	4	1	14	1	0	0	0	22
Mensah *	0-4	0-0	1-2	6	3	1	0	1	2	1	23
Butler *	5-11	3-7	0-0	4	1	13	2	4	1	1	32
Trammell *	5-11	1-3	2-2	3	3	13	1	2	3	0	29
Bradley *	2-9	0-4	4-5	3	2	8	_1_	_1_	_1_	0	27
Arop	0-3	0-0	0-0	4	_1_	0	_1_	_1_	0	0	15
<u>Seiko</u>	1-4	1-3	0-0	2	3	3	0	1	0	0	14
Parrish	0-5	0-4	0-0	3	4	0	0	0	0	0	17
LeDee	3-6	0-0	1-2	4	2	7	1	2	0	0	18
Barnett	0-0	0-0	0-0	0	0	0	0	0	0	0	1
Johnson Jr.	0-0	0-0	0-0	0	0	0	0	0	0	0	1
Alger	0-1	0-1	0-0	0	0	0	0	0	0	0	1
Saunders	0-0	0-0	0-0	0	0	0	0	0	0	0	1
TEAM				1				0			
Totals	19-59	6-23	15-20	34	20	59	7	12	7	2	200
[4] UConn	FG	3FG	FT	R	F	TP	Α	TO	S	В	MP
Karaban *	1-5	1-3	2-3	5	2	5	0	2	0	3	30
Sanogo *	5-9	0-0	7-8	10	2	17	- 1	0	0	1	
Newton *								U	U		30
	5-11	1-3	8-8	10	2	19	4	5	2	0	30
Hawkins *	5-11 5-9	1-3 2-4	8-8 4-4	10 4	2	19 16	4				
Hawkins * Jackson Jr. *								5	2	0	33
	5-9	2-4	4-4	4	2	16	0	5	2	0	33 29
Jackson Jr. *	5-9 1-3	2-4 0-1	4-4 1-2	3	2	16 3	0	5 1 2	1 2	0 1 0	33 29 35
Jackson Jr. * Alleyne	5-9 1-3 2-7	2-4 0-1 0-3	4-4 1-2 2-2	3	2 3 1	16 3 6	0 6 0	5 1 2 0	2 1 2 0	0 1 0	33 29 35 19
Jackson Jr. * Alleyne Clingan	5-9 1-3 2-7 2-3	2-4 0-1 0-3 0-0	4-4 1-2 2-2 0-0	4 3 3 3	2 3 1 3	16 3 6 4	0 6 0	5 1 2 0	2 1 2 0 2	0 1 0 0	33 29 35 19 10
Jackson Jr. * Alleyne Clingan Calcaterra	5-9 1-3 2-7 2-3 2-6	2-4 0-1 0-3 0-0 2-3	4-4 1-2 2-2 0-0 0-0	4 3 3 3 1	2 3 1 3 0	16 3 6 4 6	0 6 0 1	5 1 2 0 1 2	2 1 2 0 2	0 1 0 0 1 0	33 29 35 19 10 13
Jackson Jr. * Alleyne Clingan Calcaterra Diarra Springs	5-9 1-3 2-7 2-3 2-6 0-0	2-4 0-1 0-3 0-0 2-3 0-0	4-4 1-2 2-2 0-0 0-0 0-0	4 3 3 3 1 0	2 3 1 3 0	16 3 6 4 6	0 6 0 1 1	5 1 2 0 1 2	2 1 2 0 2 1 0	0 1 0 0 1 0	33 29 35 19 10 13 71
Jackson Jr. * Alleyne Clingan Calcaterra Diarra	5-9 1-3 2-7 2-3 2-6 0-0 0-0	2-4 0-1 0-3 0-0 2-3 0-0 0-0	4-4 1-2 2-2 0-0 0-0 0-0 0-0	4 3 3 3 1 0	2 3 1 3 0 0	16 3 6 4 6 0	0 6 0 1 1 0	5 1 2 0 1 2 0	2 1 2 0 2 1 0	0 1 0 0 1 0 0	33 29 35 19 10 13 71 1
Jackson Jr. * Alleyne Clingan Calcaterra Diarra Springs Hurley	5-9 1-3 2-7 2-3 2-6 0-0 0-0	2-4 0-1 0-3 0-0 2-3 0-0 0-0 0-0	4-4 1-2 2-2 0-0 0-0 0-0 0-0 0-0	4 3 3 3 1 0 0	2 3 1 3 0 0	16 3 6 4 6 0	0 6 0 1 1 0	5 1 2 0 1 2 0 0 0	2 1 2 0 2 1 0 0	0 1 0 0 1 0 0	33 29 35 19 10 13 71 1
Jackson Jr. * Alleyne Clingan Calcaterra Diarra Springs Hurley Roumoglou	5-9 1-3 2-7 2-3 2-6 0-0 0-0 0-0 0-0	2-4 0-1 0-3 0-0 2-3 0-0 0-0 0-0 0-0	4-4 1-2 2-2 0-0 0-0 0-0 0-0 0-0 0-0	4 3 3 3 1 0 0	2 3 1 3 0 0 0 0	16 3 6 4 6 0 0	0 6 0 1 1 0 0	5 1 2 0 1 2 0 0 0 0	2 1 2 0 2 1 0 0 0	0 1 0 0 1 0 0 0	33 29 35 19 10 13 71 1
Jackson Jr. * Alleyne Clingan Calcaterra Diarra Springs Hurley Roumoglou Johnson TEAM	5-9 1-3 2-7 2-3 2-6 0-0 0-0 0-0 0-0	2-4 0-1 0-3 0-0 2-3 0-0 0-0 0-0 0-0	4-4 1-2 2-2 0-0 0-0 0-0 0-0 0-0 0-0	4 3 3 3 1 0 0 0	2 3 1 3 0 0 0 0	16 3 6 4 6 0 0	0 6 0 1 1 0 0	5 1 2 0 1 2 0 0 0 0	2 1 2 0 2 1 0 0 0	0 1 0 0 1 0 0 0	33 29 35 19 10 13 71 1

Halftime: Connecticut 36, San Diego State 24. FG%: Connecticut 43.4, San Diego State 32.2. 3FG%: Connecticut 35.3, San Diego State 26.1. FT%: Connecticut 88.9, San Diego State 75.0. Officials: Ron Groover, Keith Kimble, Terry Oglesby. Technicals: None.

2024 NCAA Tournament

First Round

No. 24/25 San Diego State 69, UAB 65 March 22, 2024 • Spokane, Wash. Spokane Veterans Memorial Arena • Att.:

SPOKANE, Wash. (AP) Within the first 5 minutes, Jaedon LeDee scored at the rim, hit a midrange jumper, threw down a powerful dunk and knocked down a 3-pointer.

This was bound to be a big game for LeDee, and San Diego State needed everything the third-team AP All-American had to offer.

LeDee dominated inside on the way to 32 points, Lamont Butler added 15 and the Aztecs - last year's national runners-up - held off 12th-seeded UAB 69-65 on Friday in the first round of the NCAA Tournament.

"He's hard to guard," San Diego State coach Brian Dutcher said of his 6-foot-9, 240-pound forward. "He puts a lot of fouls on people. We find him and to his credit, he plays unselfishly. He moves the ball easily, but when his time comes, he was ready for it."

Again seeded No. 5 after their march to last year's title game, the Aztecs saw a 12-point second-half lead disappear before putting together a late surge behind LeDee to avoid a March Madness surprise in the East Region.

"They don't give out those All-American accolades just on a whim. You have to earn those," UAB coach Andy Kennedy said of LeDee. "Tremendous player."

Quiet for most of the second half, LeDee scored on three straight possessions for the Aztecs (25-10) after UAB took a 56-53 lead. Butler hit a difficult falloway, and LeDee climbed for an offensive rebound and was fouled with 1:01 left. LeDee hit both free throws to give SDSU a 66-63 lead, and he added two more foul shots with 20 seconds left.

UAB's Efrem Johnson had a contested look at a tying 3-pointer with 8 seconds left, but it rimmed off, and Reese Waters' free throw with 3 seconds remaining allowed the Aztecs a chance to exhole.

LeDee made 11 of 18 shots, was 9 of 10 at the free throw line and had eight rebounds. He topped 30 points for the fourth time this season and finished two short of his career high.

"I just was playing hard. My teammates was finding me in the right spots at the right times," LeDee said. "Shout out to UAB. They're a really good team. I just

was hitting shots today." San Diego State will play No. 13 seed Yale, which knocked off highly regarded Auburn, in the second round on Sunday.

Johnson led UAB (23-12) with 19 points, but was scoreless over the final nine minutes. The Blazers' leading scorer, Yaxel Lendeborg, got into early foul trouble trying to defend LeDee and finished with 11 points. He fouled out in the closing seconds.

"I tried to match LeDee's physicality. As soon as I did, boom, foul, and it messed with my head all game," Lendeborg said. "It took me a while to even start being aggressive again because I was scared of the charge call or anything with just messing up for my team any more than I already did."

Eric Gaines added 14 points for the Blazers, who fell in the opening round for their second straight NCAA Tournament appearance. UAB lost two years ago to Houston in the first round, also as a No. 12 seed. This season, UAB joined the American Athletic Conference and unexpectedly won the league tournament.

UAB trailed 44-32 early in the second half before a 17-5 run gave the Blazers their first lead of the game and set up the tense closing minutes.

For the second straight year, the Aztecs will face a No. 13 seed in the second round. Last year, the Aztecs beat 13th-seeded Furman after knocking off 12th-seeded Charleston.

FG	3FG	FT	R	F	TP	Α	TO	S	В	MP
2-7	0-0	7-8	7	5	11	1	- 1	1	0	26
1-3	0-0	0-0	0	4	2	1	4	2	0	19
4-12	0-3	6-6	2	1	14	3	5	0	0	34
2-6	2-4	1-2	- 1	2	7	2	- 1	2	1	29
7-14	5-10	0-0	3	- 1	19	2	2	1	0	37
2-4	0-0	3-6	4	5	7	0	1	0	1	28
1-5	0-3	0-0	1	0	2	0	0	0	0	8
1-2	0-0	0-0	2	0	2	0	0	1	0	13
0-0	0-0	0-0	2	0	0	_1_	0	0	0	3
0-0	0-0	1-2	0	0	1	0	0	0	0	4
			- 11				0			
20-53	7-20	18-24	33	18	65	10	14	7	2	200
EC	250	ET	D		TD		TO	c	D	MP
										26
							_	_	_	
										17 35
				_		_	_			33
										32
										17
						_	_	_	_	13
						_	_		_	
									_	23 5
U-U	0-0	0-0	_	3	U	U			U	
	2-7 1-3 4-12 2-6 7-14 2-4 1-5 1-2 0-0	2.7 0.0 1.3 0.0 4.12 0.3 2.6 2.4 7.14 5.10 2.4 0.0 1.5 0.3 1.2 0.0 0.0 0.0 0.0 0.0 0.0 0.0 0.0 0.0 0.0	2-7 0-0 7-8 1-3 0-0 0-0 4-12 0-3 6-6 2-6 2-4 1-2 7-14 5-10 0-0 2-4 0-0 3-6 1-5 0-3 0-0 0-0 0-0 0-0 0-0 0-0 1-2 20-53 7-20 18-24 FG 3FG FT 1-6 0-2 0-0 1-18 1-1 9-10 5-9 0-2 5-6 1-4 1-2 1-2 2-8 1-6 1-2 1-3 1-2 0-0 2-4 1-3 0-0	27 0-0 7-8 7	2.7	2-7	2-7	2-7	2-7	2-7

Halftime: San Diego State 35, UAB 29. FG%: San Diego State 43.6, UAB 37.7. 3FG%: UAB 35.0, San Diego State 27.8. FT%: San Diego State 80.0, UAB 75.0. Officials: Kipp Kissinger, Vladimir Voyard-Tadal, Chad Barlow. Technicals: None.

POSTSEASON HISTORY

National Postseason Tournaments SDSU Composite NCAA Tournament Statistics - Division I

Dimensi	GP	GS	AA:	A	TOT FG-FGA		3- 3FG-FGA	PTS Pct	FT-FTA	Pct	Off	REBOU		A	PF-FO	Δ	TO	Blk	Stl	Pts	A
Player Abukar, Mohamed	<u> </u>	<u> </u>	Min 31	31.0	8-13	.615		1.000	6-6	1.000	3	<u>Def</u> 6	Tot 9	Avg 9.0	2-0	0	4	2 DIK	<u> </u>	24	Avg 24.0
Alger, Cade	3	Ö	3	1.0	0-1	.000		.000	0-0	.000	0	Ö	Ó	0.0	0-0	Ö	0	0	Ö	0	0.0
Allen, Dakarai	2	0	1	0.5	0-0	.000	0-0	.000	0-0	.000	0	0	0	0.0	1-0	0	0	0	0	0	0.0
Allen, Leonard	1_	1_	36	36.0	8-10	.800			7-10	.700			9	9.0	4-0	0	0	4	3	23	23.0
Arop, Aguek		0	136	19.4	16-34	.471	0-1	.000	1-3	.333	9	11	20	2.9	16-1		7	4	6	33	4.7
Baker-Mazara, Chad	I3	<u> </u>	17	17.0	5-8 1-1	.625 1.000		.500 1.000	6-7	.857	0	<u>3</u> 0	<u>3</u> 0	3.0 0.0	1-0 0-0	<u> </u> 1	0	0	<u> </u>	17 3	17.0
Bland, Tony	<u> </u>	1	3 35	1.0 35.0	6-15	.400		.500	<u>0-0</u> 5-7	.000 .714	2	2	4	4.0	2-0	2	1	0	1	18	1.0 18.0
Bradley, Matt	7	7	190	27.1	26-82	.317		.185	23-31	.742	13	19	32	4.6	15-0	14	10	3	3	80	11.4
Brown, Jerry	í	0	170	1.0	0-0	.000		.103	0-0	.000	10	- 17	1	1.0	0-0	0	0	0	0	0	0.0
Bunting, Allen	2	2	66	33.0	5-22	.227			4-4	1.000			10	5.0	7-0	4	9	i	0	14	7.0
Butler, Lamont	9	8	230	28.8	31-66	.470	8-25	.320	12-16	.750	8	23	31	3.4	20-0	28	16	2	12	82	9.1
Byrd, Miles	1_	0	13	13.0	1-3	.333		.500	0-0	.000	0	2	2	2.0	2-0	0	0	0	1	3	3.0
Camara, Mohamed	1	0	2	2.0	0-1	.000		.000	0-2	.000	0	0	0	0.0	1-0	0	0	0	0	0	0.0
Carlwell, Brian	2	0	38	9.5	3-10	.333		.000	1-2	.500	<u>8</u> 3	44	12 7	3.0	2-0		0	0	0	<u>7</u> 4	1.75
Chol, Angelo Contreras, Raul	<u>/</u>	0	<u>16</u> 2	8.0 2.0	2-4 1-1	.500 1.000		.000	0-0 0-0	.000 .000	3	4	0	3.5 0	1-0 0-0	1	0	0	0	2	2.0 2.0
Connelly, Will	2	2	77	38.5	17-36	.472			2-6	.333			21	10.5	5-0	0	3	2	0	36	18.0
Copp, Steve	2	2	73	36.5	13-29	.448			10-16	.625			28	14	7-0	2	5	1	1	36	18.0
Davis, Josh	3	3	114	38.0	9-19	.474		.000	4-7	.571	13	28	41	13.7	9-0	5	5	1	3	22	7.3
Davis, Kelvin	1	1	28	28.0	4-6	.667	1-3	.333	2-3	.667	0	3	3	3.0	3-0	0	1	0	0	11	11.0
Davis, Trimaine	1_	0	9	9.0	0-0	.000	0-0	.000	0-0	.000	0	3	3	3.0	1-0	1	0	0	0	0	0.0
Delsman, Mark	2	0	28	14.0	4-7	.571			2-5	.400			4	2.0	3-0	4	3	0		10	5.0
Diabate, Tahirou		0		11.0	1-2	.500		.000	0-0	.000	0	1	1_	1.0	2-0	1	0	1	0	2	2.0
<u>Dinwiddie Jr., Keith</u> Dodd, Mike	<u> </u> 1	0	<u>1</u> 1	1.0 1.0	1-1 0-0	1.000 .000		1.000	0-0 0-0	.000 .000	0	0	<u> </u>	0.0	<u>0-0</u> 0-0	0 0	0	0 0	<u> </u>	<u>3</u> 0	3.0 0.0
Dorsey, Creon	1	<u>U</u>	31	31.0	0-0	.000			2-4	.500			0 6	6.0	3-0	<u>U</u>	4	0	0	2	2.0
Earle, Gary	2	0	17	8.5	0-3	.000			0-0	.000			3	1.5	5-0	0	1	0	0	0	0.0
Epps, Myron	ī	0	12	12.0	0-1	.000		.000	0-0	.000	0	0	0	0.0	2-0	ì	4	0	0	0	0.0
Evans, Che	1	0	1	1.0	1-1	1.000		1.000	0-0	.000	0	0	0	0.0	0-0	0	0	0	0	3	3.0
Faux, Al	1	1	37	37.0	9-16	.562		.666	3-4	.750	1	2	3	3.0	0-0	2	3	0	2	27	27.0
Franklin, LaBradford	1	0	4	4.0	0-1	.000		.000	0-0	.000	0	0	0	0.0	0-0	1	0	0	0	0	0.0
Franklin, Jamaal	5	3	118	23.6	21-42	.500		.444	16-16	1.000	4	25	29	5.8	10-0	12	1]		9	66	13.2
Gay, D.J.	4	4	159	39.8	14-47	.298		.333	10-11	.909	2	15	17	4.3	3-0	9	<u>5</u> 1	I	2	46	11.5
Gomez, Terrell Green, Bob	<u> </u>	0	<u>22</u> 5	22.0 5.0	1-7 3-4	.143 .750		.143	0-0 1-2	.000 .500	0	1	<u>1</u>	1.0 3.0	1-0 1-0	0	I	0 0	<u>0</u> 3	<u>3</u>	3.0 7.0
Green, Garrett	<u>-</u>	0	22	22.0	1-4	.250		.000	0-0	.000	1	0	1	1.0	1-0	0	0	1	0	2	2.0
Heath, Brandon	i	1	38	38.0	6-17	.353		.333	0-0	.000	i	1	2	2.0	2-0	5	2	0	1	15	15.0
Heide. Miles	1	0	5	5.0	0-0	.000		.000	0-0	.000	i	0	ī	1.0	3-0	0	0	0	1	0	0.0
Hemsley, Jeremy	1	0	19	19.0	2-5	.400		.000	0-0	.000	0	2	2	2.0	3-0	0	1	1	2	4	4.0
Holcomb, Randy	1	1	29	29.0	4-10	.400		.000	1-2	.500	1	2	3	3.0	0-0	2	4	0	0	9	9.0
Johnson Jr., Demarshay		0	2	1.0	0-0	.000		.000	0-0	.000	0	0	0	0.0	0-0	0	0	0	0	0	0.0
Johnson, James	2	0	2	1.0	0-0	.000		.000	0-0	.000	0	0	0	0.0	1-0	0	<u> </u>	0	0	0	0.0
Johnson, Keshad Kell, Trey	8	7	169 75	21.1 25.0	19-40 4-24	<u>.475</u> .167		.333	14-18 10-17	.778 .588	12 1	18 14	30 15	3.8 5.0	9-0 4-0	<u>8</u>	3	<u>3</u>	<u>4</u> 0	54 18	6.8
Kennedy, Michael	<u> </u>	<u>-</u> -	29	29.0	5-8	.625		.000	1-3	.333		14	8	8.0	3-0	0	<u>J</u>	1	0	11	11.0
Konek, Jeff	i	0	20	20.0	1-5	.200			3-4	.750			3	3.0	4-0	7	3	0	0	5	5.0
Kovach, Bob	2	2	67	33.5	8-22	.364			5-10	.500			11	5.5	6-0	2	3	0	2	21	10.5
Kovacić, Karlo	1	0	5	5.0	0-4	.000		.000	0-0	.000	0	0	0	0.0	0-0	0	1	0	0	0	0.0
Kramer, Joel	1	0	5	5.0	1-3	.333			0-0	.000			0	0.0	0-0	0	0	0	0	2	2.0
Leary, Ray	2	2	56	28.0	8-16	.500			0-0	.000			2	1.0	6-1	15	8	0	0	16	8.0
LeDee, Jaedon			147	21.0	31-64	.484		1.000	16-25	.640	16	28	44	6.3	14-0	4	10	4	4	<u>79</u>	11.3
Leonard, Kawhi	4	4	144	36.0	24-55	.436		.286	9-10 2-2	.900	6	32	38	9.5	12-0	11	9	4	4	61 10	15.3
Mackell, Mike Martens, John	1	1	25 28	25.0 28.0	4-7 4-8	.571 .500	0-0	.000	3-4	1.000 .750)		<u>0</u> 2	6.0 2.0	3-0 4-0	0	4	0	0	11	10.0 11.0
McDaniels, Jalen	i	i	28	28.0	4-11	.364		.500	9-12	.750	2	7	9	9.0	4-0	1	2	1	0	18	18.0
Mensah, Nathan	8	8	159	19.9	13-30	.433		.000	7-16	.438	15	31	46	5.8	22-1	2	5	17	4	33	4.1
Montana, Max	1	0	14	14.0	2-4	.500	1-3	.333	0-0	.000	0	2	2	2.0	1-0	0	2	0	1	5	5.0
Moore, Deandre	1	1	28	28.0	0-3	.000		.000	0-1	.000	0	0	0	0.0	1-0	0	1	0	1	0	0.0
Mitchell, Matt	2	2	55	27.5	9-21	.429		.100	1-3	.333	4	6	10	5.0	6-0	5	1	0	0	20	10.0
Murray, Gerald	<u> </u> 7	<u> </u>	207	7.0	0-0	.000		222	0-0	.000	1.4	1.5	0	0.0	1-0	0	0	0	0	0	0.0
O'Brien, JJ Owens, Bobby	/_	/_	<u>207</u> 8	29.6 8.0	18-39 2-3	.462 .667		.333	14-17 0-0	<u>.824</u> .000	14	15	<u>29</u> 0	4.1 0.0	11-0 0-0	<u>6</u> 0	12	<u>3</u>	2	51 4	7.3 4.0
Pal, Jay	- i	+	17	17.0	1-3	.333		.000	0-0	.000	2	2	4	4.0	4-0	0	3	2	0	4	2.0
Parrish, Micah	7	i	152	21.7	13-47	.277		.250	7-10	.700	6	27	33	4.7	18-0	6	6	2	2	40	5.7
Polee II, Dwayne	5	2	125	25.0	20-38	.526		.524	11-16	.688	3	19	22	4.4	6-0	0	2	1	5	62	12.4
Pope, Malik	3	ī	75	25.0	8-16	.500		.400	5-12	.417	4	16	20	6.7	4-0	3	6	4	Ō	23	7.7
Pulliam, Trey	2	2	63	31.5	9-21	.429		.800	0-2	.000	3	4	7	3.5	5-0	9	6	0	5	22	11.0
Quinn, Aqeel	5	2	69	13.8	5-18	.278		.200	4-5	.800	1	7	8	1.6	7-0	5	5	0	1	15	3.0
Rahon, James	6	1	131	21.8	21-48	.438		.429	7-8	.875	3	8	11	1.8	6-0	3	4	0	4	58	9.7
Rooks, Kameron		0	9	9.0	0-0	.000		.000	1-2	.500	1	0	1_	1.0	0-0	0	0	0	0		1.0
Ross, Andre Sanders, Aerick	<u>I</u> 1	0	8 13	8.0 13.0	2-4 0-3	.500 .000		.000	1-1 0-0	1.000 .000	2	5	<u>3</u> 7	3.0 7.0	1-0 2-0	0	<u> </u> 1	<u> </u> 1	<u>0</u> 3	<u>5</u>	5.0 0.0
Saunders, Aerick Saunders, Elijah	3	0	24	8.0	2-4	.500		.333	0-0 0-0	.000	1	2	3	1.0	3-0	0	1	1	<u> </u>	<u> </u>	1.7
Schakel, Jordan	2	1	46	23.0	6-16	.375		.385	2-2	1.000	3	3	6	3.0	1-0	2	0	0	0	19	9.5
Seiko, Adam	8	0	145	18.1	7-21	.333		.214	1-2	.500	0	8	8	1.0	5-0	6	6	0	1	18	2.3
Sharper, John	i	0	24	24.0	4-6	.667		.750	0-0	.000	0	0	0	0.0	1-0	0	ì	0	Ö	11	11.0
Shelley, Tyrone	1	0	3	3.0	0-3	.000		.000	0-0	.000	1	0	1	1.0	0-0	1	0	0	0	0	0.0
Shelton, Tim	4	1	28	7.0	0-4	.000	0-1	.000	0-0	.000	3	1	4	1.0	5-0	1	1	0	0	0	0.0
Shepard, Winston	7	5	158	22.6	14-48	.292		.125	14-21	.667	9	10	19	2.7	13-0	8	17	0	2	43	6.1
Shrigley, Matt	5	0	86	17.2	9-23	.391		.400	0-0	.000		6	7	1.4	4-0	1	<u> </u>	2	2	24	4.8
Slaughter, Marcus	<u> </u>	1	38	38.0	5-8	.625		.000	3-5	.600	4	6	10	10.0	4-0		2	0	1	13	13.0
Smith, Brandon		0	3	3.0	0-0	.000	0-0	.000	0-0	.000	0	0	0	0.0	1-0		I	0	0	0	0.0

					TOTA	L	3-	PTS				REBO	DUNDS								
<u>Player</u>	GP	GS	Min	Avq	FG-FGA	Pct	3FG-FGA	Pct	FT-FTA	Pct	Off	Def	Tot	Avq	PF-FO	Α	TO	Blk	Stl	Pts	Avg
Spain, Kyle	1	1	18	18.0	3-4	.750	0-0	.000	2-2	1.000	1	1	2	2.0	4-0	0	2	0	0	8	8.0
Spencer, Skylar	7	5	159	22.7	7-16	.438	0-0	.000	8-12	.667	13	19	32	4.6	18-0	1	5	15	6	22	3.1
Stephens, DeShawn	3	2	67	22.3	9-12	.750	0-0	.000	4-6	.667	9	9	18	6.0	8-0	1	2	3	0	22	7.3
Tapley, Chase	7	6	210	30.0	29-77	.377	14-40	.350	7-9	.778	3	19	22	3.1	16-0	14	11	4	7	79	11.3
Thames, Xavier	6	6	220	36.7	31-83	.373	8-31	.258	26-31	.839	2	14	16	2.7	11-0	22	12	3	8	96	16.0
Thomas, Malcolm	4	4	142	35.	16-35	.457	0-0	.000	6-12	.500	9	16	25	6.3	8-0	11	6	7	2	38	9.5
Thomas, Matt	1	0	1	1.0	0-0	.000	0-0	.000	0-0	.000	0	0	0	0.0	0-0	0	0	0	0	0	0.0
Tomaic, Joshua	2	0	25	12.5	1-3	.333	0-1	.000	0-0	.000	1	1	2	1.0	1-0	1	0	0	0	2	1.0
Trammell, Darrion	7	7	198	28.3	27-69	.391	11-30	.367	8-13	.615	6	21	27	3.9	13-0	7	12	1	9	73	10.4
Walton, Chris	1	0	12	12.0	0-0	.000	0-0	.000	0-0	.000	1	0	1	1.0	5-1	1	1	0	0	0	0.0
Wardrop, Ben	1	0	1	1.0	0-0	.000	0-0	.000	0-0	.000	0	0	0	0.0	0-0	0	0	0	0	0	0.0
Waters, Reese	1	0	17	17.0	2-8	.250	1-6	.167	1-2	.500	1	1	2	2.0	0-0	1	1	0	1	6	6.0
Watson, Anthony	1	1	33	33.0	9-15	.600			1-4	.250			3	3.0	5-1	6	4	0	2	19	19.0
Watson, Devin	1	1	30	30.0	3-10	.300	2-4	.500	1-4	.250	1	2	3	3.0	1-0	2	1	0	1	9	9.0
Welshans, Jeff	1	0	2	2.0	0-0	.000			0-1	.000			2	2.0	1-0	0	0	0	0	0	0.0
White, Billy	4	4	145	36.3	22-43	.512	1-2	.500	4-8	.500	15	16	31	7.8	8-0	6	6	1	5	49	12.3
Williams, D'Erryl	1	0	1	1.0	0-0	.000	0-0	.000	0-0	.000	0	0	0	0.0	0-0	0	0	0	0	0	0.0
Williams, Richie	1	1	39	39.0	5-6	.833	2-3	.667	0-0	.000	1	5	6	6.0	4-0	8	5	0	4	12	12.0
Team													79	3.0			8				
SDSU Totals	27			6	71-1,612	.416	151-452	.334	336-496	.667			1,037	38.4	441-5	312	320	100	151	1,829	67.7
Opponents	27			6	88-1,557	.442	147-435	.338	346-473	.732			956	35.4	469-14	309	309	104	159	1,885	69.8

NCAA Tournament Individual Game Records - Division I

Individual

Points Scored

32. Jaedon LeDee vs. UAB. 3-22-24

Field Goals

12, Will Connelly vs. UNLV, 3-15-75

Field Goals Attempted

22, Xavier Thames vs. Arizona, 3-27-14, Will Connelly vs. UNLV, 3-15-75

Highest FG Percentage (min. 5 made)

.833 (5-6), Richie Williams vs. Indiana, 3-16-06

Three-Point Field Goals

6, Al Faux vs. Illinois, 3-15-02

Three-Point Field Goals Attempted

13, Jordan Schakel vs. Syracuse, 3-19-21

13, Jordan Schaker Vs. Syracose, 3-17-2

Three-Point Field Goal Pct. (min. 4 made)
.800 (4-5), Matt Shrigley vs. St. John's, 3-20-15, Chase
Tapley vs. Temple, 3-19-11

Free Throws

10, Xavier Thames vs. New Mexico St., 3-20-14

Free Throws Attempted

12, Jalen McDaniels vs. Houston, 3-15-18, Trey Kell vs. St. John's, 3-20-15, Xavier Thames vs. New Mexico St., 3-20-14

Free-Throw Percentage (min. 7 made)

1.000 (7-7), Jamaal Franklin vs. Oklahoma, 3-22-13, Jamaal Franklin vs. North Carolina St., 3-16-12

*Offensive Rebounds

7, Billy White vs. Northern Colorado, 3-17-11

*Defensive Rebounds

10, Josh Davis vs. North Dakota St., 3-22-14, Josh Davis vs. New Mexico St., 3-20-14

Total Rebounds

17, Steve Copp vs. UNLV, 3-15-75

Assists

8, Richie Williams vs. Indiana, 3-16-06

Blocked Shots

5, Nathan Mensah vs. Alabama, 3-24-23

Steals

4, Lamont Butler vs. UAB, 3-22-24, Skylar Spencer vs. New Mexico St., 3-20-14, Jamaal Franklin vs. Florida Gulf Coast, 3-24-13, Richie Williams vs. Indiana, 3-16-06

Minutes Played

50, D.J. Gay vs. Temple, 3-19-11

Opponent Individual

Points Scored

39, Rob Gray, Houston, 3-15-18

Highest FG Percentage (min. 5 made)

.833 (5-6), Frank Williams, Illinois, 3-15-02

Three-Point Field Goals

7, Buddy Boeheim, Syracuse, 3-19-21

Three-Point Field Goal Pct. (min. 4 made)

.833 (5-6), Frank Williams, Illinois, 3-12-03

Rebounds

12, Justise Winslow, Duke, 3-22-15, Rahlir Jefferson, Temple, 3-19-11, Taylor Montgomery, Northern Colorado, 3-17-11

Assists

14, Brett Comer, Florida Gulf Coast, 3-24-13

Blocked Shots

4, Eric McKnight, Florida Gulf Coast, 3-24-13

Steals

6, Earl Calloway, Indiana, 3-16-06

* - Not recorded before 1985

NCAA Tournament Team Game Records - Division I

Most Points

83, vs. Indiana, March 16, 2006

Most Field Goals

35, vs. UNLV, March 14, 1975

Most Field Goals Attempted

73, vs. UCLA, March 13, 1976

Highest FG Percentage

56.4, vs. Indiana, March 16, 2006

Most Three-Point FG

11, vs. Syracuse, March 19, 2021

Most Three-Point FGA

40, vs. Syracuse, March 19, 2021

Highest Three-Point FG Pct.

55.6, vs. Indiana, March 16, 2006

Most Free Throws

21, vs. Houston, March 15, 2018;

vs. New Mexico State, March 20, 2014

Most Free Throws Att.

35, vs. Houston, March 15, 2018

Highest Free-Throw Pct.

100.0, vs. Temple, March 19, 2011

Total Rebounds

53, vs. UNLV, March 14, 1975

Assists

21, vs. UNLV, March 14, 1985

Blocked Shots

9, vs. New Mexico State, March 20, 2014

DACTO	EICON	THETABL
יו אווע	FVZLIM	HICHIEV
כוכטו	LHJUN	HISTORY

SDSU Career NCAA Postseason Statistics

	-		- 4		_	×	
CA	T)	1	A	п	H	H	k

Opponent	Rd.	Yr.	GP	GS	Min	Avg	FG-FGA	Pct :	3FG-FGA	Pct	FT-FTA	Pct	Off	Def	Tot	Avg	PF-FO	Α	TO	Blk	Stl	Pts	Avg
Syracuse	1R	22	1	0	1	٠	0-0	.000	0-0	.000	0-0	.000	0	0	0	•	0-0	0	0	0	0	0	•
Furman	2R	23	1	0	1		0-0	.000	0-0	.000	0-0	.000	0	0	0		0-0	0	0	0	0	0	
Connecticut	NC	23	1	0	0+		0-1	.000	0-1	.000	0-0	.000	0	0	0		0-0	0	0	0	0	0	
			3	0	2	0.7	0-1	.000	0-1	.000	0-0	.000	0	0	0	0.0	0-0	0	0	0	0	0	0.0

LAMONT BUTLER

Opponent	Rd.	Yr.	GP	GS	Min	Avg	FG-FGA	Pct	3FG-FGA	Pct	FT-FTA	Pct	Off	Def	Tot	Avg	PF-FO	Α	TO	Blk	Stl	Pts	Avg
Syracuse	1R	21	1	0	11	•	0-5	.000	0-3	.000	1-2	.500	1	1	2		0-0	2	0	0	1	1	•
Creighton	1R	22	1	1	17		1-2	.500	1-2	.500	0-0	.000	1	5	6		4-0	2	2	0	0	3	
Charleston	1R	23	1	1	30		3-5	.600	1-3	.333	0-0	.000	0	2	2		4-0	1	3	0	0	5	
Furman	2R	23	1	1	26		5-10	.500	0-3	.000	2-2	1.000	2	4	6		3-0	6	2	0	2	12	
Alabama	S16	23	1	1	22		1-7	.143	0-2	.000	2-4	.500	1	3	4		4-0	4	0	1	3	4	
Creighton	E8	23	1	1	29		8-11	.727	2-2	1.000	0-0	.000	1	1	2		2-0	0	1	0	0	19	
Fla. Atlantic	FF	23	1	1	29		3-6	.500	1-1	1.000	2-2	1.000	0	2	2		1-0	3	3	0	1	9	
Connecticut	NC	23	1	1	32		5-11	.455	3-7	.429	0-0	.000	1	3	4		1-0	2	4	1	1	13	
UAB	1R	24	1	1	34		5-9	.556	0-2	.000	5-6	.833	1	2	3		1-0	4	1	0	4	15	
			9	8	230	25.6	3166	.470	8-25	.320	12-16	.750	8	23	31	3.4	20*0	28	26	2	12	82	9.1

MILES BYRD

Opponent	Rd.	Yr.	GP	GS	Min	Avg	FG-FGA	Pct	3FG-FGA	Pct	FT-FTA	Pct	Off	Def	Tot	Avg	PF-FO	Α	TO	Blk	Stl	Pts	Avg
UĀB	1R	24	1	0	13		1-3	.333	1-2	.500	0-0	.000	0	2	2		2-0	0	0	0	1	3	
			1	n	13	130	1.3	333	1.2	500	0-0	000	n	2	2	2.0	2-0	n	n	n	1	3	3.0

MILES HEIDE

Opponent	Rd.	Yr.	GP	GS	Min	Avg	FG-FGA	Pct	3FG-FGA	Pct	FT-FTA	Pct	Off	Def	Tot	Avg	PF-FO	Α	TO	Blk	Stl	Pts	Avg
UĀB	1 R	24	1	0	5		0-0	.000	0-0	.000	0-0	.000	1	0	1	•	3-0	0	0	0	1	0	
			1	0	5	5.0	0-0	.000	0-0	.000	0-0	.000	1	0	1	1.0	3-0	0	0	0	1	0	0.0

DEMARSHAY JOHNSON JR.

Opponent	Rd.	Yr.	GP	GS	Min	Avq	FG-FGA	Pct	3FG-FGA	Pct	FT-FTA	Pct	Off	Def	Tot	Avg	PF-FO	Α	TO	Blk	Stl	Pts	Avq
Furman	2R	23	1	0	1		0-0	.000	0-0	.000	0-0	.000	0	0	0	•	0-0	0	0	0	0	0	
Connecticut	NC	23	1	0	0+		0-0	.000	0-0	.000	0-0	.000	0	0	0		0-0	0	0	0	0	0	
			2	n	1	0.5	0-0	000	0-0	000	0-0	000	n	n	n	0.0	0-0	n	n	n	0	n	0.0

JAEDON LEDEE

Opponent	Rd.	Yr.	GP	GS	Min	Avq	FG-FGA	Pct	3FG-FGA	Pct	FT-FTA	Pct	Off	Def	Tot	Avq	PF-FO	Α	TO	Blk	Stl	Pts	Avq
Charleston	1R	24	1	0	25	•	3-6	.500	0-0	.000	2-2	1.000	3	7	10	•	1-0	1	1	2	1	8	•
Furman	2R	23	1	0	17		1-4	.250	0-0	.000	0-0	.000	1	3	4		2-0	2	0	0	1	4	
Alabama	S16	23	1	0	18		5-9	.556	0-0	.000	2-4	.500	1	5	6		0-0	0	1	1	0	12	
Creighton	E8	23	1	0	20		3-9	.333	0-0	.000	0-1	.000	3	3	6		2-0	0	2	0	1	6	
Fla. Atlantic	FF	23	1	0	14		5-12	.417	0-0	.000	2-6	.333	4	2	6		3-0	0	0	0	0	12	
Connecticut	NC	23	1	0	18		3-6	.500	0-0	.000	1-2	.500	0	4	4		2-0	1	2	0	0	7	
UAB	1R	24	1	1	35		1-18	.611	1-1	1.000	9-10	.900	4	4	8		4-0	0	4	1	1	32	
			7	1	1.47	21.0	21 44	101	1.1	1 000	14 25	440	14	20	44	4.9	140	4	10	4	4	70	11 2

JAY PAL

Opponent	Rd.	Yr.	GP	GS	Min	Avg	FG-FGA	Pct	3FG-FGA	Pct	FT-FTA	Pct	Off	Def	Tot	Avg	PF-FO	Α	TO	Blk	Stl	Pts	Avg
Syracuse	1R	22	1	0	8	•	0-0	.000	0-0	.000	0-0	.000	0	0	0		1-0	0	0	0	0	0	•
UAB	1R	24	1	1	17		1-3	.333	0-0	.000	0-0	.000	2	2	4		4-0	0	3	2	0	2	
			2	1	25	12.5	1-3	.333	0-0	.000	0-0	.000	2	2	4	2.0	5-0	0	3	2	0	2	1.0

MICAH PARRISH

Opponent	Rd.	Yr.	GP	GS	Min	Avg	FG-FGA	Pct	3FG-FGA	Pct	FT-FTA	Pct	Off	Def	Tot	Avg	PF-FO	Α	TO	Blk	Stl	Pts	Avg
Charleston	1R	24	1	0	24		2-5	.400	1-2	.500	2-2	1.000	0	5	5	•	1-0	0	1	1	1	7	7.0
Furman	2R	23	1	0	21		6-11	.545	2-5	.400	2-2	1.000	1	5	6		3-0	0	4	1	0	16	
Alabama	S16	23	1	0	28		2-8	.250	2-6	.333	3-7	.750	2	6	8		3-0	3	1	0	0	9	
Creighton	E8	23	1	0	16		0-6	.000	0-5	.000	0-0	.000	1	2	3		4-0	0	0	0	0	0	
Fla. Atlantic	FF	23	1	0	21		2-6	.333	2-4	.500	0-2	.000	1	4	5		2-0	0	0	0	0	6	
Connecticut	NC	23	1	0	17		0-5	.000	0-4	.000	0-0	.000	1	2	3		4-0	0	0	0	0	0	
UAB	1R	24	1	1	25		1-6	.167	0-2	.000	0-0	.000	0	3	3		1-0	3	0	0	1	2	
			7	- 1	152	21.7	13.47	277	7.28	250	7-10	700	6	27	33	47	18_0	6	6	2	2	40	5.7

ELIJAH SAUNDERS

Opponent	Rd.	Yr.	GP	GS	Min	Avq	FG-FGA	Pct	3FG-FGA	Pct	FT-FTA	Pct	Off	Def	Tot	Avq	PF-FO	Α	TO	Blk	Stl	Pts	Avg
Furman	2R	23	1	0	1	·	0-0	.000	0-0	.000	0-0	.000	0	0	0	•	0-0	0	1	0	0	0	•
Connecticut	NC	23	0	0	0+		0-0	.000	0-0	.000	0-0	.000	0	0	0		0-0	0	0	0	0	0	
UAB	1R	24	1	0	23		2-4	.500	1-3	.333	0-0	.000	1	2	3		3-0	0	0	1	0	5	
			3	0	24	8.0	2-4	.500	1-3	.333	0-0	.000	1	2	3	1.0	3-0	0	1	1	0	5	11.7

POSTSEASON HISTORY

National Postseason Tournaments

DARRION TRAMMELL

Opponent	Rd.	Yr.	GP	GS	Min	Avg	FG-FGA	Pct	3FG-FGA	Pct	FT-FTA	Pct	Off	Def	Tot	Avg	PF-FO	Α	TO	Blk	Stl	Pts	Avg
Charleston	1R	23	1	1	23	•	1-7	.143	1-6	.167	2-5	.400	0	4	4	•	3-0	1	2	0	0	5	
Furman	2R	23	1	1	25		4-9	.444	3-6	.500	2-2	1.000	0	2	2		3-0	2	1	0	1	13	
Alabama	S16	23	1	1	30		9-16	.563	3-5	.600	0-0	.000	0	5	5		1-0	0	1	0	2	21	
Creighton	E8	23	1	1	31		5-14	.357	1-4	.250	1-2	.500	1	4	5		0-0	1	1	0	0	12	
Fla. Atlantic	FF	23	1	1	28		2-8	.250	1-4	.250	0-0	.000	1	2	3		1-0	0	1	0	1	5	
Connecticut	NC	23	1	1	29		5-11	.455	1-3	.333	2-2	1.000	1	2	3		3-0	1	2	0	3	13	
UAB	1R	24	11	1	32		1-4	.250	1-2	.500	1-2	.500	3	2	5		2-0	2	3	1	2	4	
			7	7	198	28.3	27-69	391	11-30	367	8-13	615	6	21	27	39	13-0	7	12	1	9	73	10 4

REESE WATERS

Opponent	Rd.	Yr.	GP	GS	Min	Avq	FG-FGA	Pct	3FG-FGA	Pct	FT-FTA	Pct	Off	Def	Tot	Avq	PF-FO	A	TO	Blk	Stl	Pts	Avq
Drake	1R	21	1	0	1	•	0-1	.000	0-0	.000	0-0	.000	0	0	0	•	0-0	0	0	0	0	0	•
Kansas	2R	21	1	0	4		0-0	.000	0-0	.000	0-0	.000	0	0	0		1-0	0	0	0	0	0	
Oregon	S16	21	1	0	1		0-0	.000	0-0	.000	0-0	.000	0	0	0		0-0	0	0	0	0	0	
Miami	1 R	22	1	0	28		5-6	.833	2-2	1.000	4-5	.800	0	2	2		2-0	1	2	1	0	16	
Michigan Sta	te 1R	23	1	0	29		4-11	.364	2-4	.500	0-0	.000	1	3	4		2-0	2	3	1	0	10	
UAB	1 R	24	1	0	16		2-8	.250	1-6	.167	1-2	.500	1	1	2		0-0	1	1	0	1	6	
			6	0	79	9.9	11-26	.423	5-12	.417	5-7	.714	2	6	8	1.3	5-0	4	4	- 1	- 1	32	5.3

n	г	rn	חח	DOOM	
к	•		KH	BOOK	

		est Tourname	<u>nt</u>		
2000 Seed: # Quarters	8 M.9	Las Vegas, Nev. (TM)	(#1) UNLV	L	72-77
2001 Seed: # Quarters	7 M.8	Las Vegas, Nev. (TM)	(#3) Wyoming	L	58-73
2002 Seed: #	5 I Moun	tain West Champion			
Quarters	M.7	Las Vegas, Nev. (TM)	(#4) BYU	W	62-51
Semis	M.8	Las Vegas, Nev. (TM)	(#1) Wyoming	W	70-69
Champ	M.9	Las Vegas, Nev. (TM)	(#3) UNLV	W	78-75
2003 Seed: # Quarters	5 M.13	Las Vegas, Nev. (TM)	(#4) UNLV	L	67-83
2004 Seed: # Quarters	6 M.11	Denver, Colo. (PC)	(#3) Utah	L	69-75
2005 Seed: #	6				
Quarters	M.10	Denver, Colo. (PC)	(#3) Air Force	W	73-68
Semis	M.11	Denver, Colo. (PC)	(#2) New Mexico	L	67-77
		tain West Champion			
Quarters	M.9	Denver, Colo. (PC)	(#8) Colorado State	W	64-52
Semis	M.10	Denver, Colo. (PC)	(#4) UNLV	W ot-W	63-60 69-64
Champ	M.11	Denver, Colo. (PC)	(#7) Wyoming	UI-VV	07-04
2007 Seed: # Quarters	3 M.8	Las Vegas, Nev. (TM)	(#6) Colorado State	L	64-69
2008 Seed: #	-				
Quarters	M.13	Las Vegas, Nev. (TM)	(#5) Air Force	W	53-49
Semis	M.14	Las Vegas, Nev. (TM)	(#1)(24/23) BYU	L	54-63
2009 Seed: #		I W N (TM)	//F\ IIIII/		71 57
Quarters Semis	M.12 M.13	Las Vegas, Nev. (TM) Las Vegas, Nev. (TM)	(#5) UNLV (#1)(25/-) BYU	W W	71-57 64-62
Champ	M.13 M.14	Las Vegas, Nev. (TM)	(#2) Utah	L	50-52
·			(// Z/ Oldii	-	30 32
		tain West Champion			
Quarters	M.11	Las Vegas, Nev. (TM)	(#5) Colorado State	W	72-71
Semis Champ	M.12 M.13	Las Vegas, Nev. (TM) Las Vegas, Nev. (TM)	(#1)(8/8) New Mexico (#3) UNLV	W W	72-69 55-45
·		• .	(#3) ONLY	"	JJ- T J
		tain West Champion	(#7) II+~L	W	44 50
Quarters Semis	M.10 M.11	Las Vegas, Nev. (TM) Las Vegas, Nev. (TM)	(#7) Utah (#3) UNLV	W W	64-50 74-72
Champ	M.12	Las Vegas, Nev. (TM)	(#1)(8/8) BYU	W	72-54
2012 Seed: #	1	• , , , ,			
Quarters	M.8	Las Vegas, Nev. (TM)	(#8) Boise State	W	65-62
Semis	M.9	Las Vegas, Nev. (TM)	(#4) Colorado State	W	79-69
Champ	M.10	Las Vegas, Nev. (TM)	(#2) New Mexico	L	59-68
2013 Seed: #	4				
Quarters	M.13	Las Vegas, Nev. (TM)	(#5) Boise State	W	73-67
Semis	M.14	Las Vegas, Nev. (TM)	(#1)(15/14) New Mexico	L	50-60
2014 Seed: #	•	Las Vanna Nau (TM)	(#0) IIIL C	W	72.20
Quarters Semis	M.13 M.14	Las Vegas, Nev. (TM) Las Vegas, Nev. (TM)	(#8) Utah State (#4) UNLV	W W	73-39 59-51
Champ	M.15	Las Vegas, Nev. (TM)	(#2) (20/20) New Mexico		58-64
2015 Seed: #	2				
Quarters	M.12	Las Vegas, Nev. (TM)	(#7) UNLV	W	67-64
Semis	M.13	Las Vegas, Nev. (TM)	(#3) Colorado State	W	56-43
Champ	M.14	Las Vegas, Nev. (TM)	(#4) Wyoming	L	43-45
2016 Seed: #		1 W N 7744	//0. II. 1 C	w	71 /5
Quarters Semis	M.10 M.11	Las Vegas, Nev. (TM)	(#9) Utah State	W	71-65 67.55
Champ	M.11 M.12	Las Vegas, Nev. (TM) Las Vegas, Nev. (TM)	(#5) Nevada (#2) Fresno State	W L	67-55 63-68
				-	
2017 Seed: # Opening	б М.8	Las Vegas, Nev. (TM)	(#11) UNLV	ot-W	62-52
Quarters	M.9	Las Vegas, Nev. (TM)	(#3) Boise State	W	87-68
Semis	M.10	Las Vegas, Nev. (TM)	(#2) Colorado State	Ë	63-71

2018 Seed: #	5 I Mount	tain West	Champion			
Quarters	M.8	Las Vegas,		(#4) Fresno State	W	64-52
Semis	M.9	Las Vegas,	Nev. (TM)	(#1) (22/22) Nevada	W	90-73
Champ	M.10	Las Vegas,		(#3) New Mexico	W	82-75
2019 Seed: #	4					
Quarters	м.14	Las Vegas,	Nev (TM)	(#5) UNLV	W	63-55
Semis	M.15	Las Vegas,		(#1) (14/17) Nevada	W	65-56
Champ	M.16	Las Vegas,		(#2) (rv/rv) Utah State	ï	57-64
Ciump	m. 10	Lus vogus,	nov. (im)	(// Z/ (I V/ I V/ Oldil Sidic	-	31-04
2020 Seed: #	1					
Quarters	M.4	Las Vegas,	Nev. (TM)	(#9) Air Force	W	73-60
Semis	M.5	Las Vegas,	Nev. (TM)	(#5) Boise State	W	81-68
Champ	M.6	Las Vegas,	Nev. (TM)	(#2) Utah State	L	56-59
2021 Seed: #	1 Moun	tain West	Champion			
Quarters	M.11	Las Vegas,		(#8) Wyoming	W	69-66
Semis	M.12	Las Vegas,		(#5) Nevada	W	77-70
Champ	M.13	Las Vegas,		(#2) Utah State	W	68-57
2022 Seed: #	3					
Quarters	M.10	Las Vegas,	Nev. (TM)	(#6) Fresno State	W	53-46
Semis	M.11	Las Vegas,		(#2) (23/24) Colorado State	W	63-58
Champ	M.12	Las Vegas,		(#1) Boise State	Ë	52-53
2023 Seed: #	1 Moun	tain West	Champion			
Quarters	M.9	Las Vegas,		(#8) Colorado State	W	64-61
Semis	M.10	Las Vegas,		(#5) San Jose State	W	64-49
Champ	M.11	Las Vegas,		(#3) Utah State	W	62-57
		Lus Yogus,	nov. (iiii)	(// O/ Oldil Sidio	"	02 37
2024 Seed: #						
Quarters	M.14	Las Vegas,		(#4) UNLV	W-ot	74-71
Semis	M.15		Nev. (TM)	(#1) (18/18) Utah State	W	86-70
Champ	M.16	Las Vegas,	Nev. (TM)	(#6) (rv/rv) New Mexico	L	61-68
						_

AA - Arena-Auditorium (Laramie, Wyo.); DC - Delta Center (Salt Lake City, Utah); HA - Don Haskins Center (El Paso, Texas); HC - Huntsman Center (Salt Lake City, Utah); MC - Marriott Center (Provo, Utah); PC - Pepsi Center (Denver, Colo.); Pl - The Pit (Albuquerque, N.M.); TM - Thomas & Mack Center (Las Vegas, Nev.).

MW Tournament Co	mposit	<u>e</u>						
School	·W	L	Pct.	OR	QF	SF	CH	SD vs.
San Diego State	44	18	.710	1-0	20-5	16-4	7-9	-
Utah State	17	9	.654	5-0	6-5	4-2	2-2	4-3
UNLV	29	21	.580	5-1	13-10	8-5	3-5	7-5
New Mexico	24	20	.545	3-4	9-12	7-2	5-2	2-5
Boise State	9	11	.450	2-0	5-9	1-4	1-0	5-1
Fresno State	9	11	.450	4-2	3-7	1-2	1-0	2-1
Colorado State	19	24	.442	5-5	11-9	2-9	1-1	5-3
Nevada	8	11	.421	1-3	5-4	1-4	1-0	4-0
Wyoming	16	24	.400	5-8	9-8	2-7	1-1	4-1
Air Force	6	25	.194	6-7	0-17	0-0	0-0	2-0
San Jose State	1_	10	.091	0-9	1-0	0-1	0-0	1-0

SDSU	Recor	d By M	W See	d										
SDSU		•			0	ppone	nt See	d						
Seed	Yrs.	W-L	CH	- 1	2	·· 3	4	5	6	7	8	9	10	11
No. 1	7	17-4	3	-	1-4	1-0	3-0	4-0		1-0	5-0	2-0		
No. 2	2	5-1	1	1-0	-	2-0	0-1			2-0				
No. 3	2	2-2		0-1	1-0	-			1-1					
No. 4	5	9-4	1	3-2	0-2	1-0	-	5-0						
No. 5	4	8-2	2	3-0		2-0	3-1	-	0-1					
No. 6	3	3-3			0-2	2-1			-					1-0
No. 7	1	0-1				0-1				-				
No. 8	1	0-1		0-1							-			
Totals	25	44-18	7	7-4	2-8	8-2	6-2	9-0	1-7	3-0	5-0	2-0	0-0	1-0

Mountain West Tournament Game Records/Superlatives

Individual

Points Scored

34. Jaedon LeDee at UNLV. 3-14-24

Field Goals

11, Jaedon LeDee at UNLV, 3-14-24 Billy White vs. New Mexico, 3-12-10

Field Goals Attempted

27, Brandon Heath vs. Wyoming, 3-11-06

Highest Field Goal Percentage (min. 5 made)

.875 (7-8), Max Hoetzel vs. Boise State, 3-9-17 Jerome Habel vs. Colorado State. 3-8-07

3-Point Field Goals

5, Ageel Quinn at UNLV, 3-12-15 Chase Tapley vs. New Mexico, 3-10-12 Brandon Heath vs. Colorado State, 3-8-07

3-Point Field Goals Attempted

10, Brandon Heath vs. Colorado State, 3-8-07

3-Point Field Goal Percentage (min. 3 made)

1.000 (3-3), Lamont Butler vs. Boise State, 3-12-22

Free Throws

11, Jaedon LeDee vs. New Mexico, 3-16-24 Jaedon LeDee at UNLV, 3-14-24 Lorrenzo Wade vs. Brigham Young, 3-13-09

Free Throws Attempted

18, Jaedon LeDee at UNLV, 3-14-24

Free-Throw Percentage (min. 5 made)

1.000 (11-11), Jaedon LeDee vs. New Mexico,

(11-11), Lorrenzo Wade vs. BYU, 3-13-09 (10-10), Brandon Heath vs. Air Force, 3-10-05

(7-7), Billy White vs. BYU, 3-12-11

(6-6), Matt Mitchell vs. Utah State, 3-13-21, Matt Mitchell vs. Wyoming, 3-11-21, JJ O'Brien at UNLV, 3-12-15 Mike Mackell vs. UNLV, 3-7-02

(5-5), Devin Watson vs. Nevada, 3-9-18 Xavier Thames at UNLV, 3-14-14 Billy White vs. New Mexico, 3-12-10

Offensive Rebounds

8, Marcus Slaughter vs. Colorado State, 3-9-06

Defensive Rebounds

14, Kawhi Leonard at UNLV, 3-13-10

Total Rebounds

21, Kawhi Leonard at UNLV, 3-13-10

9. Lorrenzo Wade vs. Colorado State. 3-8-07

Rincked Shots

Nathan Mensah vs. Fresno State, 3-10-22 Valentine Izundu at UNLV, 3-8-17

Steals

6. Josh Davis vs. Utah State. 3-13-14

Minutes Played

41, Brandon Heath vs. Wyoming, 3-11-06

Team

Points Scored

90, vs. Nevada, 3-9-18

Fewest Points

43, vs. Wyoming, 3-14-15

Fewest Points in Win

55. at UNLV. 3-13-10

Winning Margin

34, vs. Utah State, 3-13-14

Losing Margin

16, at UNLV, 3-13-03

Field Goals

33. at UNLV. 3-9-02

Field Goals Attempted

71, at UNLV, 3-14-24

Highest Field Goal Percentage

.547 (29-53), vs. Boise State, 3-9-17

Three-Point Field Goals

10. vs. New Mexico, 3-12-10

Three-Point Field Goals Attempted

24, vs. Colorado State, 3-8-07

Three-Point Field Goal Percentage

.643 (9-14), vs. Boise State, 3-9-17

Free Throws

28, vs. Wyoming, 3-11-06

Free Throws Attempted

37, vs. Wyoming, 3-11-06

Free-Throw Percentage (min. 5 made)

.923 (12-13), vs. Wyoming, 3-11-21

Offensive Rebounds

25, at UNLV, 3-14-24

Defensive Rebounds

32. at UNLV. 3-8-17 vs. Boise State, 3-13-13

Total Rebounds 51, vs. Wyoming, 3-11-06

Assists

20, vs. Colorado St., 3-8-07

Blocked Shots

10, at UNLV, 3-8-17

Steals

11, vs. Nevada, 3-11-16 vs. New Mexico, 3-15-14 vs. Utah State, 3-13-14

Turnovers

19, vs. Boise State, 3-13-13 vs. UNLV. 3-9-02

Fewest Turnovers

4. vs. Wyoming, 3-14-15 vs. New Mexico, 3-15-15

Opponent Individual

Points Scored

31, Marcus Bailey, Wyoming, 3-8-02

Highest Field Goal Percentage (min. 5 made)

.778 (7-9), Stuart Creason, Colorado State, 3-8-07

Three-Point Field Goals

7, Nick Jacobson, Utah, 3-11-04

Three-Point Field Goal Percentage (min. 4 made)

1.000 (4-4), Marcus Bailey, Wyoming, 3-8-02

17, Kaspars Kambala, UNLV, 3-9-00

9, Mark Dickel, UNLV, 3-9-00

Blocked Shots

6, Justin Williams, Wyoming, 3-11-06 Michael Harrison, Colorado State, 3-9-06

Steals

7, Tim Anderson, Air Force, 3-13-08

Opponent Team

Points Scored

83, UNLV, 3-13-03

Highest Field Goal Percentage

.558 (29-52), UNLV, 3-13-03

Three-Point Field Goals

13. Air Force. 3-10-05

Three-Point Field Goal Percentage

.533 (8-15), Colorado State, 3-11-10

Rebounds

45, Brigham Young, 3-7-02

Assists

20, UNLV, 3-9-00

Blocked Shots

10, Colorado State, 3-9-06, Wyoming, 3-8-01

11, Fresno State, 3-12-1

Mountain West Tournament Career Records

152 by Malik Pope, 2015-18 (12 games)

Scoring Average

Rebound Average

20.4 by Brandon Heath, 2004-07 (7 games)

73 by Marcus Slaughter, 2004-06 (6 games) 12.2 by Marcus Slaughter, 2004-06 (6 games)

31 by Richie Williams, 2006-09 (9 games)

Assist Average

4.3 by Lorrenzo Wade, 2007-09 (6 games)

Minutes Played

350, Matt Mitchell, 2018-21 (12 gms.)

Average Minutes Played

36.6 by Brandon Heath, 2004-07 (7 games)

Field Goals

57 by Malik Pope, 2015-18 (12 games)

Free Throws

42, Matt Mitchell, 2018-21 (12 gms.)

Three-Point Field Goals 22 by Chase Tapley, 2010-13 (11 games)

Blocked Shots 22 by Skylar Spencer, 2013-16 (11 games)

Steals

19 by Chase Tapley, 2010-13 (11 games)

SDSU Composite Mountain West Tournament Statistics

	-				TO	ΓAL	3-	PTS				REBO	UNDS								
Player	GP	GS	Min	Avq	FG-FGA	Pct 3	FG-FGA	Pct	FT-FTA	Pct	Off	Def	Tot	Avq	PF-FO	Α	TO	Blk	Stl	Pts	Avg
Abramowitz, David	2	0	61	30.5	10-22	.455	3-11	.273	0-0	.000	2	5	7	3.5	5-0	8	2	0	1	23	11.5
Abukar, Mohamed	4	4	136	34.0	15-48	.313	0-12	.000	10-14	.714	6	12	18	4.5	12-0	4	7	4	3	40	10.0
Alger, Cade	1	0	- 1	1.0	0-0	.000	0-0	.000	0-0	.000	0	0	0	0.0	1-0	0	0	0	0	0	0.0
Allen, Dakarai	9	5	210	23.3	16-41	.390	2-12	.167	13-27	.481	6	22	28	3.1	18-1	9	13	5	11	47	5.2
Amoroso, Ryan	5	5	141	28.2	23-45	.511	1-4	.250	16-22	.727	7	21	28	5.6	14-0	1	5	2	2	63	12.6
Arop, Aquek	14	0	220	15.7	22-50	.440	1-4	.250	6-8	.750	17	20	37	2.6	23-0	7	13	11	9	51	3.6
Baker-Mazara, Chad	3	0	41	13.7	5-16	.313	1-2	.500	2-2	1.000	3	6	9	3.0	6-0	0	3	1	2	13	4.3
Barnett, Jared	1	0	1	1.0	0-0	.000	0-0	.000	0-0	.000	0	0	0	0.0	0-0	0	0	0	0	0	0.0

SDSU Composite Mountain West Tournament Statistics

Player	GP	GS	Min	Avg	TOTA FG-FGA	Pct 3FG-FGA	PTS Pct	FT-FTA	Pct	Off	Def	BOUNDS Tot	Avg		Α	TO	Blk	Stl	Pts	
erokoff, Jeffrey	1	11	27	27.0	2-5	.400 1-3	.333	0-1	.000	1	3	4	4.0	3-0	4	1	0	2	5	5
land, Tony	4	4	133	33.3	14-38	.368 0-3	.000	13-17	.765	5	20	25			12	12	1	3	41	
radley, Matt Jurns, Evan	<u>6</u> 1	6 1	162 28	27.0 28.0	23-63 3-11	.365 8-19 .273 0-4	.421	12-15 1-3	.800 .333	<u>6</u> 3	<u>22</u> 4	28 7	4.7 7.0		10 1	14 3	<u>0</u>	<u>J</u>	66	
utler, Lamont	12	9	296	24.7	35-85	.412 14-35	.400	27-36	.750	6	19	25			28	16	1	7	111	7 I
Syrd, Miles	3	Ó	32	10.7	1-6	.167 1-4	.250	0-0	.000	1	7	8	2.7		2	2	5	0	3	
Camara, Mohamed	5	0	31	6.2	0-1	.000 0-0	.000	0-0	.000	i	4	5	1.0		2	0	0	2	0)
Carlwell, Brian	6	0	62	10.3	3-9	.333 0-0	.000	7-10	.700	2	9	11	1.8	7-0	2	8	1	0	13	
Cheatham, Zylan	6_	1	117	19.5	15-29	.517 0-1	.000	15-22	.682	10	12	22			3	13	5	2	45	5
Cheriet, Mehdi		0	31	15.5	0-2	.000 0-1	.000	0-0	.000	3	4	7	3.5		1	3	0	0_	0	
Chol, Angelo	<u>6</u>	0 2	72	12.0 28.5	6-16 7-16	.375 0-0 .438 0-0	.000	9-11	.818 1.000	<u>6</u>	6_ 11	12 17			2	6	<u>U</u>	7	21 18	
Correa, Marcelo Davis, Josh	3	3	57 94	31.3	7-10	.438 0-0 .412 0-0	.000	4-4 0-0	.000	5	20	25			1	2	0	<u> </u>	14	1
Davis, Kelvin	5	3	107	21.4	7-17	.304 4-15	.267	1-4	.250	1	4	5	1.0		4	5	0	7	19	
Davis, Trimaine	5	0	62	12.4	5-11	.455 0-0	.000	3-4	.750	4	9	13			0	2	3	2	13	
Diabate, Tahirou	2	0	6	2.0	0-2	.000 0-0	.000	0-0	.000	0	1_	1	0.5		0	0	0	0	0)
Epps, Myron	5	2	95	19.0	7-17	.412 0-0	.000	7-12	.583	5	11	16			1	10	0	0	21	
Faux, Al	4	4	141	35.3	24-61	.393 6-20	.300	8-11	.727	2	14	16				9	0	2	62	2 1
Feagin, KJ	3	3	105	35.0	13-31	.419 8-20	.400	3-3	1.000	3	12	15			6	I	0		37	
Flynn, Malachi Franklin, LaBradford	3	3 0	107 32	35.7 10.7	17-43 2-5	.395 8-21 .400 1-3	.381 .333	12-14 0-0	.857 .000	2	13	15 2	5.0 0.7		15 4	3	<u>U</u>	<u> </u>	<u>54</u> 5	
Franklin, Jamaal	8	5	195	24.4	29-67	.433 14-28	.500	25-33	.758	12	31	43			17	18	1	5	97	
Gay, D.J.	11	8	347	31.5	18-72	.250 11-40	.275	10-14	.714	1	15	16			18	17	2	5	57	,
Gill-Caesar, Montaque	i	Ō	7	7.0	0-2	.000 0-0	.000	0-0	.000	0	1	1	1.0		0	0	0	Ō	0)
Gomez, Terrell	3	3	82	27.3	15-28	.536 3-12	.250	5-5	1.000	0	5	5	1.7		5	3	0	4	38	3 1
Green, Garrett	3	0	58	19.3	6-8	.750 1-1	1.000	5-7	.714	3	10	13			ļ	2	3	0	18	
Habel, Jerome	1	1 7	36	36.0	7-8	.875 0-0	.000	0-2	.000	9	3	7	7.0		0	17	1	0	142	
Heath, Brandon Heide, Miles	7	/ 0	256 20	36.6 6.8	49-122 1-2	.402 18-50 .500 0-0	.360	27-34 1-2	.794 .500	2	23 4	32	4.6 2.3		20 0	17 0	0	11	143	3 2 3
Hemsley, Jeremy	12	6	297	24.8	30-85	.353 8-29	.276	10-20	.500	5	26	31	2.6		21	24	3	6	<u>3</u> 78	
Hoetzel (Montana), Max	6	0	86	14.3	11-26	.423 8-20	.400	7-10	.700	5	7	12			1	4	1	0	37	7
Holcomb, Randy	4	4	141	35.3	27-53	.509 2-5	.400	17-26	.654	11	19	30	7.5	10-0	8	13	4	1	73	3 1
Izundu, Valentine	3	3	61	20.3	5-8	.625 0-0	.000	2-3	.667	5	2	7	2.3	6-0	0	2	10	0	12	2
Jackson, Bradley	1		33	33.0	2-6	.333 1-3	.333	1-2	.500	1	2	3			2	4	0	2	6	
Johnson Jr., Demarshay	2	<u>0</u>	<u>1</u> 8	0.5 4.0	0-0 1-1	.000 0-0 1.000 0-0	.000	0-2 0-0	.000 .000	0	<u>0</u> 1	<u>0</u> 1	0.0 0.5		<u> </u>	1 0	0	0 0	<u>0</u> 2	
Johnson, James Johnson, Jer'Vaughn	<u>/</u>	0	3	3.0	0-0	1.000 0-0 .000 0-0	.000	0-0	.000	0	0	0	0.0		0	0	0	0	0	
Johnson, Keshad	9	6	160	17.8	16-35	.457 0-6	.000	8-13	.615	7	23	30			5	6	5	3	40	
Johnson, Tommy	3	0	35	11.3	5-9	.556 3-5	.600	0-1	.000	0	2	2	0.7	4-0	5	i	0	0	13	3
Kell, Trey	12	9	337	28.1	43-120	.358 10-39	.256	40-52	.769	8	39	47	3.9	14-0	29	18	5	13	136	5 1
Kovacic, Karlo	1	0	2	2.0	0-0	.000 0-0	.000	0-0	.000	0	0	0	0.0	0-0	0	0	0	0	0)
Lamb, Chris	2	0	6	3.0]-]	1.000 0-0	.000	0-0	.000	1	0	1	0.5		0	1	0	0	2	
LeDee, Jaedon	6	3	154	25.6	34-63 27.70	.540 2-3	.667	36-48	.750	24	24	48			10	13	4	10	106	
Leonard, Kawhi Mackell, Mike	<u>6</u> 4	<u>6</u> 4	192 99	32.0 24.8	37-79 17-35	.468 6-14 .486 0-0	.429	14-15 9-11	.933 .818	23 5	44 10	67 15	11.2 3.8		11 0	<u>16</u> 5	<u>3</u>	10 0	94 43	
Manker, Chris	3	0	31	10.3	4-7	.571 1-3	.333	3-5	.600	3	4	7	2.3		0	0	0	1	12	
Mann, Joe	1	0	13	13.0	0-2	.000 0-0	.000	2-2	1.000	2		3	3.0		1	0	0	0	2	2
Marion, Michael	i	Ö	1	1.0	0-0	.000 0-0	.000	0-0	.000	0	0	0	0.0	0-0	Ö	Ö	Ö	Ŏ	0	
McDaniels, Jalen	6	6	164	27.3	29-60	.483 3-8	.375	16-21	.762	12	41	53			10	9	5	6	77	7 1
Mensah, Nathan	12	12	263	21.9	55-54	.407 0-0	.000	10-23	.435	33	41	74			11	9	20	5	54	1
Mitchell, Matt	12	12	350	29.2	36-89	.404 14-47	.299	42-53	.792	<u>8</u> 2	46	54 7			18	28 4	4	10	128	
Moore, Deandre	<u>5</u> 4	<u>5</u> 0	134 33	26.8 8.3	11-28 3-5	.393 4-15 .600 0-0	.267 .000	6-8 0-1	.750 .000	2	<u>5</u>	5	1.4		13 0	1	I	/	32	
Narain, Nolan O'Brien, JJ	8	8	232	29.0	21-53	.396 1-6	.167	15-20	.750	9	13	22			12	7	0	7	58	
Okotie, Vincent	1	0	13	13.0	2-5	.400 1-2	.500	3-5	.600	Ó	0	0			0	1	0	0	8	3
Pal, Jay	3	3	75	25.0	9-20	.450 1-5	.200	5-8	.625	9	9	16			4	3	5	0	24	
Parrish, Micah	6	3	153	25.5	14-52	.269 4-28	.143	12-16	.750	9	21	30	5.0	12-0	5	2	3	5	44	1
Pastorek, Jon	2	0	3	1.5	0-0	.000 0-0	.000	0-0	.000	0	0	0			0	0	0	0	0)
Polee II, Dwayne	7	1	126	18.0	18-40	.450 9-17	.529	13-15	.867	5	15	20			6	6	0	4	58	3 2 1
Pope, Malik Pullian Trav	12 9	9	288 229	24.0	57-110	.518 14-23 .500 2-12	.609	24-32 3-7	.750	21	41	62	5.2 1.9		12 27	<u>6</u>	<u>6</u>	13	152	<u>/ I</u>
Pulliam, Trey Quinn, Ageel	- 4	3	121	25.4 20.2	34-68 16-34	.500 <u>2-12</u> .471 9-18	.167 .500	3-7 4-6	.429 .667	0	15 9	17 9	1.5		6	11	- 1	13	73 45	
Rahon, James	8	3	182	22.8	15-50	.300 5-25	.200	0-0	.000	2	9	11	1.4		8	2	0	4	35	
Rooks, Kameron	3	0	45	15.0	3-5	.600 0-0	.000	7-10	.700	7	8	15			ĭ	3	2	Ö	13	
Roban, Jim	1	0	12	12.0	0-2	.000 0-1	.000	0-0	.000	0	1	1	1.0	2-0	1	0	0	1	0)
Sanders, Aerick	5	2	98	19.6	18-35	.514 0-0	.000	1-3	.333	10	11	21	4.2		4	3	8	4	37	
Saunders, Elijah	4	0	51	12.8	3-15	.200 1-11	.091	0-0	.000	<u> </u>	6	7	1.8		2	0	<u> </u>	<u> </u>		<u>, </u>
Schakel, Jordan	12	6	272	22.7	24-61	393 15-44	.341	13-16	.813	<u>8</u> 3	27	35			<u>5</u>	2		5	76	
Seiko, Adam Sharper, John	15 7	0 2	228 153	15.2 21.9	13-39 10-27	.333 9-32 .370 7-23	.281 .304	16-20 8-8	.800 1.000	3	12 4	15 5			<u>14</u> 5	<u>6</u> 6	I	4	51 35	
Shelley, Tyrone	3	0	23	7.7	3-4	.750 0-0	.000	2-2	1.000	0	1	1	0.7		2	2	n O	1	8	3
Shelton, Tim	9	3	120	13.3	17-33	.515 3-6	.500	3-7	.429	10	9	19			5	3	1	i	40	
Shepard, Winston	11	9	308	28.0	38-105	.362 1-9	.111	38-61	.623	23	46	69	6.3	15-1	22	19	7	9	115	5 1
Shrigley, Matt	11	2	177	16.1	9-34	.265 6-25	.240	3-4	.750	4	14	18			4	6	1	6	27	
Sir, Steve		0	10	10.0	2-4	.500 1-2	.500	0-0	.000	0	0	0			1 7	1/	0	0	104)
Slaughter, Marcus Smith, Tyler	6	6 0	203	33.8 8.0	32-64 0-1	.500 0-1 .000 0-1	.000	40-53 0-2	.755 .000	28 0	45	73			7	16	3	12 0	104 0	
Smith, Tyler Sohikish, Michael	<u>/</u>	0	<u>16</u> 1	1.0	<u>U-1</u> 0-0	.000 0-1	.000	0-2 0-0	.000	0	0	0	0.5 0.0		0	0	0	0	<u>U</u>	
Stokes, Wesley	1	1	35	35.0	3-13	.231 0-5	.000	0-0	.000	0	0	0	0.0		7	3	0	0	<u>U</u>	
Smith, Brandon	3	<u>.</u>	20	6.7	1-2	.500 1-1	1.000	0-0	.000	2	2	4	1.3		0	i	0	Ö	3	
Spain, Kyle	7	6	187	26.7	18-58	.310 5-18	.278	15-24	.625	17	21	38	5.4	13-0	9	10	4	9	56	5
Spencer, Skylar	11	9	253	23.0	12-25	.480 0-0	.000	1-4	.250	23	23	46			2	8	22	10	25	5
stephens, DeShawn	5	2	96	19.2	6-13	.462 0-0	.000	2-5	.400	7	20	27	5.4			3	4	2	14	
Tapley, Chase	11	8	302	27.5	55-110	.500 22-45	.489	8-11	.727	3	31	34			26	13	0	19	140	
Thames, Xavier Thomas, Malcolm	<u>8</u>	<u>8</u> 6	260 208	32.5 34.7	33-80 24-48	.413 10-29 .500 0-0	.345	28-33 16-28	.848 .571	<u>5</u> 15	25 29	30 44			30 25	17 10	<u>I</u>	12 5	104 64	
homas, Matt	10	4	186	18.6	7-35	.200 2-7	.286	2-6	.333	13	17	31	3.1		11	7	10	7	18	
iomaic, Joshua	6	0	76	12.7	6-15	.400 3-5	.600	0-2	.000	5	6	11			i i	5	Ö	3	15	
rammell, Darrion	6	6	164	27.3	13-38	.342 8-20	.400	9-12	.750	2	16	18	3.0	13-0	18	6	1	9	43	3
Vade, Lorrenzo	6	6	203	33.8	27-67	.403 5-16	.313	25-26	.962	6	26	32	5.3	19-1	26	15	2	12	84	1 1
Valton, Chris	7	3	133	19.0	12-37	.324 5-16	.313	3-5	.600	5	19	24	3.4	17-0	13	3	3	3	32	
Vardrop, Ben	2	0	2	1.0	0-0	.000 0-0	.000	0-0	.000	0	0	0			0	0 7	0	0	0.00	
Vatson, Devin	6 3	6	202	33.7	25-64 8 25	391 16-40	.400	29-35	.829	3	19 7	22			20	7	0	3	95	
Vaters, Reese	3	<u>0</u> 3	56 84	18.7 28.0	8-25 14-26	. 320 0-7 .538 0-1	.000	4-5 6-8	<u>.800</u> .750	<u>3</u> 8	14	10 22			<u>0</u> 3	<u>4</u> 5	2	4	20 34	
<u>/etzell, Yanni</u> /hite, Billy	<u>3</u> 11	<u>3</u>	318	28.9	14-26 47-84	.538 U-1 .559 1-5	.200	27-35	./50 .771	24	30	54			14	<u>5</u> 18	7	13	122	
Villiams, D'Erryl	5	0	47	9.4	47-04	.444 0-1	.000	4-5	.800	1	3	4	0.8		5	2	0	13	122	
Villiams, Richie	9	9	268	29.8	23-54	.426 10-26	.385	9-14	.643	12	19	31	3.4		31	22	1	15	65	
	<u> </u>	í	20	20.0	5-7	.714 3-4	.750	1-2	.500	ī	1	2	2.0		1	1	0	.0	14	
/ilson, Donte																			 '	
	62				1442-3470	.416 348-1059		864-1208	.715	72 679	80 1469	152 2178		1083-20	737	16 674	231	336 387	4096	

Individual Season Records

п	n		•			
	•	•	п	м	•	c
		u	ш			Э

Rk	DI	Name	Pts.	Yr.
1.	1.	Jaedon LeDee (Sr.)	728	24
2.	2.	Michael Cage (Sr.)	686	84
3.	3.	Brandon Heath (Sr.)	637	07
4.	5.	Xavier Thames (Sr.)	633	14
5.	5.	Anthony Watson (Sr.)	630	86
6.	6.	Brandon Heath (Jr.)	607	06
7.	-	Bob Brady (Jr.)	585	53
8.	7.	Malachi Flynn (Jr.)	564	20
9.	8.	Jamaal Franklin (Jr.)	560	13
10.	9.	Randy Holcomb (Sr.)	558	02
11.	10.	Jamaal Franklin (So.)	557	12
		Kawhi Leonard (So.)	557	- 11
13.	12.	Michael Cage (Jr.)	547	83
14.	13.	Anthony Watson (Jr.)	544	85
15.	14.	Devin Watson (Sr.)	543	19
16.	15.	Matt Bradley (Sr.)	542	22
17.	16.	Jalen McDaniels (So.)	541	19
18.	17.	Chase Tapley (Jr.)	537	12
19.	18.	Brandon Heath (So.)	532	05
		Kim Goetz (Sr.)	532	79
21.	-	Tony Pinkins (Sr.)	529	57
22.	-	Bernie Finlay (Sr.)	522	60
	-	Tony Pinkins (Jr.)	522	56
24.	20.	Shawn Jamison (Jr.)	520	90
	-	Steve Copp (Sr.)	520	76

Scoring Average

	J			
Rk	DI	Name (Class)	PPG	Yr.
1.	1.	Michael Cage (Sr.)	24.5	84
2.	2.	Anthony Watson (Sr.)	22.5	86
3.	3.	Jaedon LeDee (Sr.)	21.4	24
4.	-	Bob Brady (Jr.)	20.9	53
5.	4.	Kim Goetz (Sr.)	20.5	79
6.	-	Bernie Finlay (Sr.)	20.1	60
7.	-	Tony Pinkins (Sr.)	19.6	57
8.	5.	Michael Cage (Jr.)	19.5	83
9.	6.	Brandon Heath (Sr.)	19.3	07
10.	-	Bob Brady (Sr.)	18.7	54
11.	7.	Brandon Heath (Jr.)	18.4	06
	-	Von Jacobsen (So.)	18.4	69
13.	8.	Brandon Heath (So.)	18.34	05
14.	9.	Carlus Groves (Sr.)	18.27	94
15.	-	Tony Pinkins (Jr.)	18.0	56
16.	10.	Steve Copp (Sr.)	17.9	76
17.	11.	Marcus Slaughter (So.)	17.8	05
18.	12.	Will Connelly (So.)	17.7	75
19.	13.	Malachi Flynn (Jr.)	17.63	20
20.	14.	Jason Richey (Jr.)	17.6	97
21.	15.	Xavier Thames (Sr.)	17.58	14
22.	16.	Anthony Watson (Jr.)	17.5	85
23.	17.	Steve Malovic (Sr.)	17.44	79
24.	18.	Jamaal Franklin (So.)	17.41	12
25.	19.	Jason Richey (Sr.)	17.36	98
26.	20.	Zach Jones (Jr.)	17.1	81
27.	21.	Al Faux (Sr.)	17.0	02
28.		Marty Dow (Sr.)	17.0	91
29.	23.	Jamaal Franklin (Jr.)	16.97	13
30.	24.	Matt Bradley (Sr.)	16.94	22

Rebounds

Rk	DI	Name (Class)	Rebs.	Yr.
_1.	-	Al Skalecky (Jr.)	394	67
2.	1.	Kawhi Leonard (So.)	380	11
3.	-	Al Skalecky (So.)	356	66
4.	2.	Michael Cage (Fr.)	355	81
5.	3.	Michael Cage (Jr.)	354	83
6.	4.	Michael Cage (Sr.)	352	84
7.	5.	Chris McMurray (Jr.)	350	72
8.	-	Tony Pinkins (Jr.)	346	56
9.	6.	Josh Davis (Sr.)	342	14
10.	-	Al Skalecky (Sr.)	340	68
11.	7.	Kawhi Leonard (Fr.)	336	10
12.	8.	Marcus Slaughter (Jr.)	329	06
13.	9.	Jamaal Franklin (Jr.)	312	13
14.	10.	Malcolm Thomas (Sr.)	301	11
15.	11.	Randy Holcomb (Sr.)	296	02
16.	12.	Aerick Sanders (Sr.)	295	04

17.	13.	Jaedon LeDee (Sr.)	285	24
18.	14.	Jalen McDaniels (So.)	281	19
19.	-	Eric Martensen (Jr.)	278	69
20.	-	Larry Meek (So.)	277	63
21.	16.	Marty Dow (Sr.)	274	91
22.	17.	Steve Malovic (Sr.)	265	79
23.	18.	Malcolm Thomas (Jr.)	260	10
24.	18.	Will Connelly (Jr.)	258	76
25.	20.	Joel Kramer (Jr.)	257	77

Rebound Average

	,,,,,,,,,,,,,,,,,,,,,,,,,,,,,,,,,,,,,,,	ia Atorago		
Rk	DI	Name (Class)	RPG	Yr.
1.	-	Al Skalecky (So.)	13.7	66
2.	-	Al Skalecký (Jr.)	13.6	67
3.	1.	Michael Cage (Fr.)	13.1	81
4.	2.	Michael Cage (Jr.)	12.64	83
5.	-	Al Skalecky (Sr.)	12.59	68
6.	3.	Michael Cage (Sr.)	12.57	84
7.	4.	Chris McMurray (Jr.)	12.50	72
8.	-	Tony Pinkins (Jr.)	11.9	56
9.	5.	Marcus Slaughter (Jr.)	11.0	06
10.	-	Larry Meek (Sr.)	10.68	65
11.	-	Larry Meek (So.)	10.654	63
12.	6.	Kawhi Leonard (So.)	10.56	11
13.	7.	Chris McMurray (Sr.)	10.1	73
14.	8.	Josh Davis (Sr.)	10.06	14
15.	9.	Kawhi Leonard (Fr.)	9.9	10
16.	10.	Aerick Sanders (Sr.)	9.83	04
17.	11.	Steve Malovic (Sr.)	9.81	79
18.	12.	Jamaal Franklin (Jr.)	9.45	13
19.	13.	Marty Dow (Sr.)	9.4	91
20.	14.	Will Connelly (So.)	9.19	75
21.	15.	Joel Kramer (Jr.)	9.18	77
22.	16.	Steve Copp (Jr.)	9.15	75
23.	17.	Joel Kramer (Sr.)	9.11	78
24.	18.	Randy Holcomb (Sr.)	8.97	02
25.	19.	Marcus Slaughter (So.)	8.96	05

Assists

		in existence since 1972-73	3 season
Rk	Name (Class)	Assts.	Yr.
1.	Tony Gwynn (Jr.)	221	80
2.	Keith Smith (Jr.)	212	82
3.	Dean Decker (Sr.)	176	78
4.	Wesley Stokes (Jr.)	175	04
5.	Creon Dorsey (Jr.)	171	85
6.	Tony Gwynn (Sr.)	164	81
7.	Malachi Flynn (Jr.)	163	20
	Ray Leary (Sr.)	163	76
9.	Tony Gwynn (So)	153	79
10.	Richie Williams (So.)	151	07
11.	Raymond King (Fr.)	150	96
12.	Bryan Williams (Jr.)	148	88
13.	Devin Watson (Sr.)	142	19
14.	Arthur Massey (Sr.)	139	91
15.	Keith Smith (Śr.)	137	83
16.	Jeff Konek (Jr.)	132	84
17.	Dean Decker (Jr.)	131	77
18.	Xavier Thames (So.)	128	12
19.	Richie Williams (Fr.)	127	06
20.	Lamont Butler (Jr.)	126	23
	Richie Williams (Sr.)	126	09
22.	Michael Best (Sr.)	125	90
23.	Devin Watson (Jr.)	124	18
	Deandre Moore (So.)	124	03
25.	Deandre Moore (Sr.)	122	01
	Chad Nelson (Jr.)	122	96

Assist Average

		in existence since 19/2-/3	season
Rk	Name (Class)	APG	Yr.
_1	Tony Gwynn (Jr.)	8.2	80
2.	Keith Smith (Jr.)	7.3	82
3.	Tony Gwynn (Sr.)	6.31	81
4.	Dean Decker (Sr.)	6.28	78
5.	Wesley Stokes (Jr.)	5.8	04
6.	Bryan Williams (Jr.)	5.8	88
7.	Keith Smith (Sr.)	5.71	83
8.	Tony Gwynn (So.)	5.67	79

9.	Ray Leary (Sr.)	5.6	76
10	Crean Darsey (Ir)	5.5	85

Field Goals

Rk	DI	Name (Class)	FG	Yr.
1.	1.	Michael Cage (Sr.)	250	84
2.	2.	Jaedon LeDee (Sr.)	246	24
	3.	Anthony Watson (Sr.)	246	86
4.	4.	Kim Goetz (Sr.)	229	79
5.	5.	Brandon Heath (Sr.)	225	07
6.	6.	Anthony Watson (Jr.)	222	85
7.	7.	Randy Holcomb (Sr.)	220	02
8.	8.	Jalen McDaniels (So.)	212	19
9.	9.	Kawhi Leonard (So.)	211	11
10.	10.	Marty Dow (Sr.)	207	91
		Steve Copp (Sr.)	207	76
12.	12.	Kim Goetz (Jr.)	206	78
13.	13.	Brandon Heath (Jr.)	204	06
14.	14.	Shawn Jamison (Jr.)	203	90
15.	15.	Chase Tapley (Jr.)	200	12
		Aerick Sanders (Sr.)	200	04
17.	17.	Will Connelly (So.)	196	75
18.	18.	Steve Malovic (Sr.)	192	79
19.	19.	Michael Cage (Jr.)	191	83
20.	20.	Xavier Thames (Sr.)	188	14
21.	21.	Will Connelly (Jr.)	187	76
22.	22.	Matt Bradley (Sr.)	186	22
23.	23.	Mohamed Abukar (Sr.)	185	07
24.	24.	Tony Bland (Jr.)	185	02
25.	25.	Malachi Flynn (Jr.)	184	20
		•		

Field Goal Attempts

DI	Name (Class)	FGA	Yr
1.	Brandon Heath (Sr.)	534	07
2.	Anthony Watson (Sr.)	520	86
3.	Brandon Heath (Jr.)	481	06
4.	Kawhi Leonard (So.)	475	11
	Anthony Watson (Jr.)	475	8.5
6.	Xavier Thames (Sr.)	457	14
7.	Jalen McDaniels (So.)	455	19
8.	Kim Goetz (Sr.)	451	79
9.	Michael Cage (Sr.)	445	84
10.	Jaedon LeDee	440	24
	Chase Tapley (Jr.)	440	12
12.	Brandon Heath (So.)	432	0.5
13.	Matt Bradley (sr.)	430	23
14.	Chris McMurray (Jr.)	428	72
15.	Randy Holcomb (Sr.)	426	02
16.	Matt Bradley (Sr.)	425	22
17.	Devin Watson (Sr.)	421	19
18.	Malachi Flynn (Jr.)	417	20
	Steve Copp (Sr.)	417	76
20.	Tony Bland (Jr.)	416	02
21.	Jimmy Harris (Sr.)	413	72
22.	Will Connelly (So.)	410	75
23.	Jamaal Franklin (Jr.)	409	13
24.	Kim Goetz (Jr.)	401	78
25.	Jamaal Franklin (So.)	400	12

Field Goal Percentage

		_	min. 5 FGA per	game
Rk	DI	Name (Class)	Pct.	Yr.
_1.	-	Danny Newport (Fr.)	79.9	54
2.	1.	Billy White (So.)	66.3	09
3.	2.	Billy White (Fr.)	61.5	08
4.	3.	Leon Carter (Sr.)	60.5	96
5.	4.	Leonard Allen (Sr.)	60.1	85
6.	5.	Kevin Betts (Sr.)	59.8	98
7.	6.	Jerome Habel (Jr.)	59.6	07
8.	7.	Yanni Wetzell (Sr.)	59.2	20
9.	8.	Jalen McDaniels (Fr.)	58.6	18
10.	9.	Billy White (Jr.)	58.3	10
11.	10.	Mitch McMullen (Sr.)	58.0	89
12.	11.	Joe McNaull (So.)	57.9	92
13.	12.	Nathan Mensah (Jr.)	57.8	21
14.	13.	Von Jacobsen (Sr.)	57.3	71
15.	14.	Marty Dow (Sr.)	57.2	91
16.	15.	Michael Cage (Jr.)	57.0	83
17.	16.	Kevin Betts (Jr.)	56.9	97

Individual Season Records

18.	17.	Shawn Jamison (Jr.)	56.23	90
19.	18.	Leonard Allen (So.)	56.20	83
20.	19.	Billy White (Sr.)	56.18	- 11
		Michael Cage (Sr.)	56.18	84
22.	21.	Steve Malovic (Jr.)	56.0	78
23.	22.	Michael Kennedy (Sr.)	55.93	85
24.	23.	Jaedon LeDee (Śr.)	55.91	24
25.	23.	Leonard Allen (Jr.)	55.88	84
26.	24.	Roy Kruiswyk (Sr.)	55.84	98
27.	25.	Michael Cage (Fr.)	55.83	81

Three-Point Field Goals

		in existence since 1986-87	season
Rk	Name (Class)	3FGs	Yr.
1.	Tony Ross (Fr.)	104	87
2.	Tony Ross (So.)	100	88
3.	Brandon Heath (Jr.)	98	06
4.	Devin Watson (Sr.)	89	19
5.	Brandon Heath (Sr.)	87	07
6.	Jordan Schakel (Sr.)	83	21
7.	John Sharper (Sr.)	79	06
8.	Chase Tapley (Jr.)	77	12
9.	Malachi Flynn (Jr.)	76	20
10.	D.J. Gay (Sr.)	73	11
11.	Jason Richey (Sr.)	72	98
12.	Jordan Schakel (Jr.)	71	20
	Trey Kell (So.)	71	16
14.	Chase Tapley (Sr.)	70	13
15.	Kyle Spain (Sr.)	67	09
16.	Al Faux (Sr.)	66	02
	Tony Ross (Jr.)	66	89
18.	Jason Richey (Jr.)	64	97
19.	Xavier Thames (Sr.)	61	14
	D.J. Gay (Jr.)	61	10
21.	Matt Bradley (Sr.)	57	23
	Matt Bradley (Sr.)	57	22
23.	Jeremy Hemsley (So.) 56	17
	Michael Best (Sr.)	56	90
25.	Josko Visnjic (Jr.)	55	98
	•		

Three-Point Field Goal Atts.

		in existence since 1986-8	37 season
Rk	Name (Class)	3FGA	Yr.
1.	Brandon Heath (Sr.)	247	07
2.	Brandon Heath (Jr.)	240	06
3.	Devin Watson (Sr.)	233	19
4.	Tony Ross (Fr.)	223	87
5.	Tony Ross (So.)	213	88
6.	Malachi Flynn (Jr.)	204	20
	D.J. Gay (Sr.)	204	11
8.	Jason Richey (Sr.)	202	98
9.	John Sharper (Sr.)	188	06
10.	Chase Tapley (Sr.)	186	13
11.	Trey Kell (So.)	185	16
12.	Jordan Schakel (Sr.)	180	21
13.	Josko Visnjic (Jr.)	179	98
	Jason Richey (Jr.)	179	97
15.	Chase Tapley (Jr.)	178	12
16.	Michael Best (Sr.)	173	90
17.	Kyle Spain (Sr.)	171	09
18.	Xavier Thames (Sr.)	164	14
19.	Jordan Schakel (Jr.)	163	20
20.	Al Faux (Sr.)	161	02
21.	Matt Bradley (Sr.)	160	23
	D.J. Gay (Jr.)	160	10
	Brandon Heath (Fr.)	160	04
24.	Darrion Trammell (Sr	.) 159	23
25.	Jamaal Franklin (So.)	157	12

Three-Point FG Percentage

	min. 20 3FGs; in exister	nce since 1986-87	season "
Rk	Name (Class)	Pct.	Yr.
1.	Jason Hamilton (Fr.)	50.0	93
2.	Tony Ross (So.)	46.9	88
3.	Chad Nelson (Fr.)	46.7	94
4.	Tony Ross (Fr.)	46.6	87
5.	Jordan Schakel (Sr.)	46.1	21
6.	Richie Williams (So.)	45.8	07
7.	Adam Seiko (Sr.)	45.7	23

8.	Jordan Schakel (Jr.)	43.6	20
9.	James Rahon (So.)	43.4	11
10.	Chase Tapley (Jr.)	43.3	12
_11.	Tony Ross (Jr.)	43.1	89
12.	Michael Best (Jr.)	42.9	89
13.	Al Faux (Jr.)	42.1	01
14.	John Sharper (Sr.)	42.0	06
15.	Jordan Schakel (So.)	41.5	19
16.	Al Faux (Sr.)	41.0	02
17.	Brady Trenkle (So.)	40.84	97
18.	Brandon Heath (Jr.)	40.83	06
19.	Adam Seiko (Sr.)	40.43	22
20.	Steve Sir (Fr.)	40.4	03
21.	Terrell Gomez (Sr.)	40.2	21
22.	Matt Bradley (Sr.)	40.1	22
23.	John Sharper (So.)	40.0	04
24.	Matt Mitchell (Jr.)	39.3	20
25.	Chad Baker-Mazara (So.)	39.28	22

Free Throws Rk DI Name (Class)

_Rk	DI	Name (Class)	FT	Yr.
_1.	1.	Jaedon LeDee (Sr.)	219	24
2.	-	Bob Brady (Jr.)	213	53
3.	2.	Xavier Thames (Sr.)	196	14
4.	3.	Marcus Slaughter (Jr.)	192	06
5.	4.	Michael Cage (Sr.)	186	84
	-	Bernie Finlay (Sr.)	186	60
7.	5.	Jamaal Franklin (Jr.)	180	13
8.	-	Tony Pinkins (So.)	170	55
9.	6.	Michael Cage (Jr.)	165	83
	-	Tony Pinkins (Sr.)	165	57
11.	7.	Jamaal Franklin (So.)	160	12
12.	-	Tony Pinkins (Jr.)	150	56
13.	-	Bob Brady (Sr.)	145	54
14.	8.	Chad Nelson (Sr.)	142	97
15.	9.	Marcus Slaughter (So.)	141	05
16.	10.	Anthony Watson (Sr.)	138	86
17.	9.	Winston Shepard (Sr.)	137	16
		Kyle Spain (Sr.)	137	09
		Leonard Allen (Sr.)	137	85
20.	12.	Brandon Heath (So.)	132	05
21.	13.	John Martens (Sr.)	130	86
22.	14.	Matt Mitchell (Sr.)	123	21
23.	15.	Jason Richey (Jr.)	122	97
		Chad Nelson (So.)	122	95
25.	17.	Malachi Flynn (Jr.)	120	20
		Tony Bland (Jr.)	120	02
		Devin Watson (Sr.)	118	19

Free Throw Attempts

DI	Name (Class)	FTA	Yr.
1.	Jaedon LeDee (Sr.)	296	24
2.	Marcus Slaughter (Jr.)	252	06
3.	Michael Cage (Sr.)	251	84
4.	Xavier Thames (Sr.)	235	14
5.	Shawn Jamison (Jr.)	232	90
6.	Jamaal Franklin (Jr.)	229	13
7.	Michael Cage (Jr.)	221	83
8.	Leonard Allen (Sr.)	204	85
9.	Winston Shepard (So.)	202	14
	Marcus Slaughter (So.)	202	05
11.	Jamaal Franklin (So.)	200	12
12.	Winston Shepard (Sr.)	194	16
13.	John Martens (Sr.)	183	86
14.	Anthony Watson (Sr.)	182	86
15.	Mitch McMullen (Jr.)	181	88
16.	Mitch McMullen (Sr.)	175	89
17.	Lorrenzo Wade (Jr.)	173	08
18.	Myron Epps (So.)	172	00
19.	Tony Bland (Sr.)	171	03
20.	Tony Bland (Jr.)	169	04
21.	Malcolm Thomas (Jr.)	167	10
	Randy Holcomb (Sr.)	167	02
23.	Chad Nelson (Sr.)	166	97
24.	Kyle Spain (Sr.)	164	09
25.	Mike Mackell (Sr.)	164	03

Free Throw Percentage

		•	min. 3 FTA per	game
Rk	DI	Name (Class)	Pct.	Yr.
1.	1.	Kim Goetz (Sr.)	90.2	79
2.	2.	Matt Mitchell (Jr.)	87.3	20
3.	3.	Jason Richey (Sr.)	85.7	98
4.	4.	Malachi Flynn (Jr.)	85.7	20
5.	5.	Chad Nelson (Sr.)	85.5	97
6.	6.	Gary Schneider (Sr.)	85.2	71
7.	7.	Brandon Heath (Jr.)	84.9	06
8.	8.	Steve Malovic (Sr.)	83.7	79
9.	9.	Kyle Spain (Sr.)	83.5	09
10.	10.	Xavier Thames (Sr.)	83.4	14
11.	-	Mike Spilger (Sr.)	83.3	70
	-	Bob Brady (Sr.)	83.3	54
13.	11.	Mohamed Abukar (Sr.)	82.9	07
14.	12.	Xavier Thames (So.)	82.8	12
15.	-	Bernie Finlay (So.)	82.6	59
16.	13.	Brandon Heath (So.)	82.0	05
17.	14.	Courtie Miller (Jr.)	81.7	93
18.	15.	Mark Delsman (Sr.)	81.3	77
19.	16.	Courtie Miller (Sr.)	81.1	94
		Steve Malovic (Jr.)	81.1	78
21.	18.	Matt Mitchell (Sr.)	80.9	21
22.	19.	Jamaal Franklin (So.)	80.0	12
		Kyle Spain (Jr.)	80.0	08
24.	21.	Chad Nelson (Jr.)	79.8	96
25.	22.	Tony Gwynn (Jr.)	79.0	80
			-	

Blocks

		in existence since	1978-79	season
Rk	Name (Class)		Blks.	Yr.
_1.	Skylar Spencer (Jr.)		91	15
2.	Skylar Spencer (So.)		89	14
3.	Leonard Allen (Sr.)		82	85
4.	Malcolm Thomas (Sr.)		75	11
5.	Skylar Spencer (Sr.)		72	16
6.	Nathan Mensah (Sr.)		71	22
7.	Nathan Mensah (Sr.)		64	23
8.	Valentine Izundu (Sr.)		53	17
8.	Malcolm Thomas (Jr.)		52	10
10.	Skylar Spencer (Fr.)		51	13

Steals

		in existence since	1978-79	season
Rk	Name (Class)		Stls.	Yr.
1.	Richie Williams (Sr.)		77	09
2.	Anthony Watson (Jr.)		74	85
3.	Richie Williams (So.)		69	07
4.	Matt Watts (Sr.)		65	99
	Michael Best (Sr.)		65	90
6.	Brandon Heath (Sr.)		64	07
7.	Brandon Heath (So.)		63	05
	Raymond King (Fr.)		63	96
	Creon Dorsey (Jr.)		63	85
10.	Lorrenzo Wade (So.)		62	07

Minutes Played

	_	since 1978-79 s	season
Rk	Name (Class)	Min.	Yr.
1.	D.J. Gay (Sr.)	1,302	- 11
2.	Brandon Heath (Sr.)	1,217	07
3.	JJ O'Brien (Sr.)	1,183	15
4.	D.J. Gay (Jr.)	1,175	10
5.	Kawhi Leonard (So.)	1,172	11
6.	Brandon Heath (Jr.)	1,164	06
7.	Chase Tapley (Jr.)	1,157	12
8.	Devin Watson (Sr.)	1,155	19
9.	Tony Bland (Jr.)	1,140	02
10.	Malcolm Thomas (Sr.)	1,126	11
11.	Xavier Thames (Sr.)	1,126	14
12.	Richie Williams (So.)	1,123	07
13.	Jaedon LeDee (Sr.)	1,115	24
14.	Jamaal Franklin (Jr.)	1,091	13
15.	Richie Williams (Sr.)	1,090	09
16.	Michael Cage (Sr.)	1,085	84
17.	Trey Kell (So.)	1,084	16
18.	Shawn Jamison (Jr.)	1.082	90

Individual Season Records

19.	Michael Cage (So.)	1,076	82
20.	Malachi Flynn (Jr.)	1,072	20
21.	Michael Cage (Jr.)	1,070	83
22.	Winston Shepard (Sr.)	1,067	16
	Randy Holcomb (Sr.)	1,067	02
24.	Kawhi Leonard (Fr.)	1,064	10
25	Malcolm Thomas (Ir)	1 063	10

Efficiency Points

	•	since 1978-79	season
Rk	Name (Class)	Pts.	Yr.
1.	Michael Cage (Sr.)	820	84
2.	Jaedon LeDee (Sr.)	765	24
3.	Kawhi Leonard (So.)	725	11
4.	Michael Cage (Jr.)	717	83
5.	Jamaal Franklin (Jr.)	659	13
6.	Marcus Slaughter (Jr.)	643	06
7.	Aerick Sanders (Sr.)	634	04
8.	Malcolm Thomas (Sr.)	628	11
9.	Steve Malovic (Sr.)	620	79
10.	Malachi Flynn (Sr.)	619	20
11.	Kawhi Leonard (Fr.)	597	10
12.	Jalen McDaniels (So.)	589	19
	Marty Dow (Sr.)	589	91
14.	Randy Holcomb (Sr.)	584	02
15.	Leonard Allen (Sr.)	584	85
16.	Xavier Thames (Sr.)	558	14
17.	Jamaal Franklin (So.)	545	12
18.	Michael Cage (Fr.)	537	81
19.	Anthony Watson (Sr.)	527	86
20.	Malcolm Thomas (Jr.)	525	10
21.	Jalen McDaniels (Fr.)	519	18
22.	Chase Tapley (Jr.)	517	12
23.	Leon Carter (Sr.)	504	96
24.	Brandon Heath (Sr.)	503	07
25.	Rodney Hawkins (Sr.)	503	98

Efficiency Average

LIIICI	city Average	since 1978-79	season
Rk	Name (Class)	EPG	Yr.
1.	Michael Cage (Sr.)	29.29	84
2.	Michael Cage (Jr.)	25.61	83
3.	Steve Malovic (Sr.)	22.96	79
4.	Jaedon LeDee (Sr.)	22.50	24
5.	Marcus Slaughter (Jr.)	21.43	06
6.	Aerick Sanders (Sr.)	21.13	04
7.	Nathan Mensah (Sr.)	21.06	23
8.	Marty Dow (Sr.)	20.31	91
9.	Kawhi Leonard (So.)	20.14	- 11
10.	Jamaal Franklin (Jr.)	19.97	13
11.	Michael Cage (Fr.)	19.89	81
12.	Malachi Flynn (Jr.)	19.34	20
13.	Leonard Allen (Sr.)	18.84	85
14.	Anthony Watson (Sr.)	18.82	86
15.	Kim Goetz (Sr.)	18.23	79
16.	Marcus Slaughter (So.)	18.22	05
17.	Keshad Johnson (Sr.)	17.99	23
18.	Randy Holcomb (Sr.)	17.70	02
19.	Kawhi Leonard (Fr.)	17.55	10
20.	Leon Carter (Sr.)	17.38	96
21.	Rodney Hawkins (Sr.)	17.34	88
22.	Jalen McDaniels (So.)	17.32	19
23.	Lamont Butler (Jr.)	17.28	23
24.	Aguek Arop (Sr.)	17.05	23
25.	Jamaal Franklin (So.)	17.03	12

Pts.-Rebs.-Assists (PRA)

		since 1972-73 s	eason
Rk	Name (Class)	PRA	Yr.
_1	Jaedon LeDee (Sr.)	1,058	24
2.	Michael Cage (Sr.)	1,050	84
3.	Kawhi Leonard (So.)	1,028	11
4.	Jamaal Franklin (Jr.)	981	13
5.	Michael Cage (Jr.)	932	83
6.	Randy Holcomb (Sr.)	911	02
7.	Jalen McDaniels (So.)	894	19
8.	Brandon Heath (Sr.)	884	07
9.	Marcus Slaughter (Jr.)	879	06

10.	Malachi Flynn (Jr.)	870	20
_11.	Anthony Watson (Sr.)	868	86
12.	Jamaal Franklin (So.)	856	12
13.	Xavier Thames (Sr.)	853	14
14.	Kawhi Leonard (Fr.)	834	10
15.	Brandon Heath (Jr.)	832	06
	Steve Copp (Sr.)	832	76
17.	Aerick Sanders (Sr.)	808	04
18.	Malcolm Thomas (Sr.)	807	11
19.	Matt Bradley (Sr.)	801	22
20.	Steve Malovic (Sr.)	793	79
21.	Devin Watson (Sr.)	791	19
22.	Marty Dow (Sr.)	786	91
23.	Will Connelly (Jr.)	771	76
24.	Winston Shepard (Sr.)	768	16
25.	Tony Bland (Jr.)	762	02
	•		

PRA Average

		since 19/2-/3:	season
Rk	Name (Class)	PRA/G	Yr.
1.	Michael Cage (Sr.)	37.50	84
2.	Michael Cage (Jr.)	33.29	83
3.	Jaedon LeDee (Sr.)	31.12	24
4.	Anthony Watson (Sr.)	31.00	86
5.	Jamaal Franklin (Jr.)	29.73	13
6.	Steve Malovic (Sr.)	29.37	79
7.	Marcus Slaughter (Jr.)	29.30	06
8.	Steve Copp (Sr.)	28.69	76
9.	Chris McMurray (Jr.)	28.64	72
10.	Kawhi Leonard (So.)	28.56	11
11.	Marcus Slaughter (So.)	28.04	05
12.	Randy Holcomb (Sr.)	27.61	02
13.	Will Connelly (So.)	27.52	75
14.	Malachi Flynn (Jr.)	27.19	20
15.	Marty Dow (Sr.)	27.10	91
16.	Aerick Sanders (Sr.)	26.93	04
17.	Brandon Heath (Sr.)	26.78	07
18.	Kim Goetz (Sr.)	26.77	79
19.	Jamaal Franklin (So.)	26.75	12
20.	Will Connelly (Jr.)	26.59	76
21.	Jalen McDaniels	26.29	19
22.	Carlus Groves (Sr.)	25.95	94
23.	Brandon Heath (So.)	25.52	05
24.	Jason Richey (Jr.)	25.48	97
25.	Brandon Heath (Jr.)	25.21	06

Victories DI Name (Class)

	Name (Class)	vvins	ır.
1.	Brian Carlwell (Sr.)	34	11
	D.J. Gay (Sr.)	34	- 11
	James Rahon (So.)	34	11
	Malcolm Thomas (Sr.)	34	11
5.	Kawhi Leonard (So.)	33	11
	Billy White (Sr.)	33	11
7.	Matt Bradley (Sr.)	32	23
	Lamont Butler (Sr.)	32	23
	Keshad Johnson (Sr.)	32	23
	Jaedon LeDee (Sr.)	32	23
	Nathan Mensah (Sr.)	32	23
	Micah Parrish (Jr.)	32	23
7.	Aguek Arop (Sr.)	31	23
	Darrion Trammell (Sr.)	31	23
	Matt Shrigley (Fr.)	31	14
	Skylar Spencer (So.)	31	14
	Xavier Thames (Sr.)	31	14
	Chase Tapley (So.)	31	11
11.	Adam Seiko (Sr.)	30	23
	KJ Feagin (Sr.)	30	20
	Malachi Flynn (Jr.)	30	20
	Matt Mitchell (Jr.)	30	20
	Trey Pulliam (Jr.)	30	20
	Jordan Schakel (Jr.)	30	20
	Yanni Wetzell (Sr.)	30	20
	Josh Davis (Sr.)	30	14
	JJ O'Brien (So.)	30	14
	Winston Shepard (So.)	30	14
20.	Dwayne Polee II (Jr.)	29	14
	Ageel Quinn (Jr.)	29	14
22.	Dakarai Allen (Jr.)	28	16
	Angelo Chol (Sr.)	28	16

	Zylan Cheatham (Fr.)	28	16
	Trey Kell (So.)	28	16
	Malik Pope (So.)	28	16
	Skylar Spencer (Sr.)	28	16
	Tim Shelton (Jr.)	28	- 11
29.	Adam Seiko (So.)	27	20
	Jeremy Hemsley (Fr.)	27	16
	Winston Shepard (Sr.)	27	16
	JJ O'Brien (Sr.)	27	16
	Winston Shepard (Jr.)	27	16
	Skylar Spencer (Jr.)	27	16

Individual Career Records

Po	ints				
Rk	DI	Name	Years	GP	Points
1.	1.	Brandon Heath	04-05-06-07	125	2,189
2.	2.	Michael Cage	81-82-83-84	112	1,846
3.	3.	Anthony Watson	83-84-85-86	110	1,735
4.	4.	Chase Tapley	10-11-12-13	134	1,526
5.	-	Tony Pinkins	55-56-57	82	1,475
_ 6.	5.	Matt Mitchell	18-19-20-21	124	1,471
7.	6.	Trey Kell	15-16-17-18	134	1,403
_ 8.	7.	Winston Shepard	13-14-15-16	139	1,401
9.	8.	Jeremy Hemsley	16-17-18-19	134	1,392
10.	-	Bob Brady	52-53-54	74	1,389
11.	9.	Steve Copp	73-74-75-76	93	1,307
12.	10.	Billy White	08-09-10-11	134	1,294
13.	-	Al Skalecky	66-67-68	82	1,271
14.	11.	Tony Ross	87-88-89	85	1,259
15.	12.	Xavier Thames	12-13-14	97	1,232
16.	13.	Kyle Spain	06-07-08-09	115	1,230
17.	14.	Chad Nelson	94-95-96-97	112	1,225
18.	15.	Marcus Slaughter	04-05-06	87	1,211
19.	16.	Lorrenzo Wade	07-08-09	92	1,200
20.	17.	Will Connelly	75-76-77	82	1,188
	-	Von Jacobsen	69-70-71	78	1,188
22.	18.	Jamaal Franklin	11-12-13	87	1,181
23.	19.	D.J. Gay	08-09-10-11	140	1,178
24.	20.	Malik Pope	15-16-17-18	125	1,111
25.	-	Bernie Finlay	58-59-60	73	1,110
26.	21.	Myron Epps	99-00-01-02	113	1,090
27.	22.	Eddie Morris	80-81-82-83	105	1,089
28.	-	Danny Newport	54-55-56	76	1,048
29.	-	Milton Phelps	39-40-41	97	1,043
30.	23.	Jaedon LeDee	23-24	73	1,037
31.	24.	Jordan Schakel	18-19-20-21	121	1,034
	-	Dave Miller	66-67-68	82	1,034
33.	25.	Matt Bradley	22-23	71	1,033
34.	26.	Leonard Allen	82-83-84-85	116	1,019
35.	27.	Tony Bland	02-03	63	1,012
		Kim Goetz	78-79	54	1,005
37.	28.	Randy Holcomb	01-02	61	1,002
38.	29.	Lamont Butler	21-22-23-24	129	992
39.	30.	Kawhi Leonard	10-11	70	990

Scoring Average

300	Scoring Average				
		•	min. 600 points		
Rk	DI	Name	Years	GP	PPG
1.	-	Bob Brady	52-53-54	74	18.8
2.	1.	Kim Goetz	78-79	54	18.6
3.	-	Tony Pinkins	55-56-57	83	18.1
4.	2.	Brandon Heath	04-05-06-07	125	17.51
5.	3.	Jason Richey	97-98	52	17.46
6.	4.	Michael Cage	81-82-83-84	112	16.5
7.	5.	Randy Holcomb	01-02	61	16.4
8.	6.	Tony Bland	02-03	63	16.1
9.	7.	Anthony Watson	83-84-85-86	110	15.8
10.	-	Al Skalecky	66-67-68	82	15.5
11.	-	Von Jacobsen	69-70-71	77	15.4
12.	8.	Chris McMurray	72-73	42	15.238
13.	9.	Steve Malovic	78-79	55	15.236
14.	-	Bernie Finlay	58-59-60	73	15.205
15.	10.	Mohamed Abukar	06-07	54	15.167
16.	-	Dick Maureau	61-62	49	15.1
17.	11.	Marty Dow	90-91	52	14.9
18.	12.	Jimmy Harris	71-72	54	14.814
19.	13.	Tony Ross	87-88-89	85	14.812
20.	14.	Zack Jones	81-82	54	14.7
21.	15.	Matt Bradley	22-23	71	14.54
22.	16.	Will Connelly	75-76-77	82	14.48
23.	-	Bob Lundgren	67-68	45	14.3
24.	17.	Devin Watson	18-19	67	14.18
25.	18.	Kawhi Leonard	10-11	70	14.14

Rebounds

Rk	DI	Name	Years	GP	Rebs.	
1.	1.	Michael Cage	81-82-83-84	112	1,317	
2.	-	Al Skalecky	66-67-68	82	1,090	
3.	2.	Nathan Mensah	19-20-21-22-23	146	899	
4.	3.	Marcus Slaughter	04-05-06	87	775	
5.	-	Larry Meek	63-64-65	75	764	
6	4	Steve Conn	73-74-75-76	93	737	

_7	5.	Leonard Allen	82-83-84-85	116	724
8.	6.	Kawhi Leonard	10-11	70	716
9.	7.	Joel Kramer	74-76-77-79	99	711
10.	8.	Winston Shepard	13-14-15-16	139	708
11.	9.	Aerick Sanders	01-02-03-04	109	686
12.	10.	Skylar Spencer	13-14-15-16	144	652
13.	-	Noel Mickelsen	54-55-56	79	642
14.	11.	Will Connelly	75-76-77	82	641
15.	12.	Malik Pope	15-16-17-18	125	636
16.	13.	Eddy Gordon	80-81-82-83	107	631
17.	14.	Billy White	08-09-10-11	134	614
18.	15.	Jamaal Franklin	11-12-13	87	605
19.	-	Tony Pinkins	55-56-57	82	604
20.	16.	Kyle Spain	06-07-08-09	115	596

Rebound Average

Rk	DI	Name	Years	GP	RPG
1.	-	Al Skalecky	66-67-68	82	13.3
2.	1.	Michael Cage	81-82-83-84	112	11.8
3.	2.	Kawhi Leonard	10-11	70	10.2
4.	3.	Marcus Slaughter	04-05-06	87	8.9
5.	4.	Steve Malovic	78-79	55	8.8
6.	5.	Marty Dow	90-91	52	7.98
7.	6.	Steve Copp	73-74-75-76	93	7.9247
8.	7.	Larry Jones	72-73	53	7.9245
9.	8.	Malcolm Thomas	10-11	71	7.90
10.	9.	Jalen McDaniels	18-19	67	7.896
11.	10.	Randy Holcomb	01-02	61	7.89
12.	11.	Will Connelly	75-76-77	82	7.82
13.	12.	Joel Kramer	74-76-77-78	99	7.2
14.	13.	Mitch McMullen	88-89	58	7.03
15.	14.	Jamaal Franklin	11-12-13	87	6.95
16.	15.	Leon Carter	95-96	57	6.93
17.	16.	John Anderson	73-74	52	6.8
18.	17.	Jaedon LeDee	23-24	73	6.7
	17.	Joe McNaull	91-92-93	86	6.7
20.	19.	Aerick Sanders	01-02-03-04	109	6.294
21.	20.	Roy Kruiswyk	97-98	55	6.290

Assists

		since 1	972-73	season
Rk	Name	Years	GP	<u>Assists</u>
_1	Tony Gwynn	78-79-80-81	107	590
2.	Richie Williams	06-07-08-09	127	479
3.	Chad Nelson	94-95-96-97	112	412
4.	Brandon Heath	04-05-06-07	125	394
5.	Mark Delsman	74-75-76-77	109	376
6.	Anthony Watson	83-84-85-86	110	356
_7	Keith Smith	82-83	53	349
8.	D.J. Gay	08-09-10-11	140	344
9.	Deandre Moore	01-02-03	88	339
10.	Lamont Butler	21-22-23-24	129	329
11.	Trey Kell	15-16-17-18	134	320
12.	Xavier Thames	12-13-14	97	316
13.	Winston Shepard	13-14-15-16	139	315
14.	Dean Decker	77-78	56	307
15.	Chase Tapley	10-11-12-13	134	303
16.	Jeremy Hemsley	16-17-18-19	134	286
17.	Ray Leary	74-75-76	76	279
18.	Lorrenzo Wade	07-08-09	92	275
19.	Mike Dodd	76-77-78-79	91	271
20.	Devin Watson	18-19	67	266

Assist Average

	•	min. 50 games: since	1972-73	season
Rk	Name	Years	GP	APG
1.	Keith Smith	82-83	53	6.6
2.	Tony Gwynn	78-79-80-81	107	5.51
3.	Dean Decker	77-78	56	5.48
4.	Creon Dorsey	85-86	59	4.5
_ 5.	Michael Best	89-90	56	4.3
6.	Devin Watson	18-19	67	3.97
7.	Deandre Moore	01-02-03	88	3.85
8.	Richie Williams	06-07-08-09	127	3.77
9.	Jeff Konek	85	57	3.702
10.	Chad Nelson	94-95-96-97	112	3.679

Field Goals

Rk	DI	Name	Years	GP	FG
1.	1.	Brandon Heath	04-05-06-07	125	749
2.	2.	Anthony Watson	83-84-85-86	110	702
3.	3.	Michael Cage	81-82-83-84	112	679
4.	4.	Chase Tapley	10-11-12-13	134	573
5.	5.	Billy White	08-09-10-11	134	529
6.	6.	Steve Copp	73-74-75-76	93	507
_7.	-	Tony Pinkins	55-56-57	82	495
8.	7.	Jeremy Hemsley	16-17-18-19	134	483
		Eddie Morris	80-81-82-83	105	483
10.	-	Al Skalecky	66-67-68	82	481
11.	9.	Will Connelly	75-76-77	82	477
12.	10.	Matt Mitchell	18-19-20-21	124	472
13.	11.	Winston Shepard	13-14-15-16	139	466
14.	12.	Trey Kell	15-16-17-18	134	461
	-	Bob Brady	52-53-54	74	461
15.	13.	Von Jacobsen	69-70-71	78	457
16.	14.	Lorrenzo Wade	07-08-09	92	448
17.	15.	Kim Goetz	78-79	54	435
18.	16.	Malik Pope	15-16-17-18	125	421
19.	17.	Tony Ross	87-88-89	85	413
20.	18.	Myron Epps	99-00-01-02	113	407

Field Goal Attempts

	• • • • • • • • • • • • • • • • • • • •			
Rk	Name	Years	GP	FGA
1.	Brandon Heath	04-05-06-07	125	1,815
2.	Anthony Watson	83-84-85-86	110	1,576
3.	Chase Tapley	10-11-12-13	134	1,247
4.	Michael Cage	81-82-83-84	112	1,238
5.	Trey Kell	15-16-17-18	134	1,212
6.	Winston Shepard	13-14-15-16	139	1,164
7.	Jeremy Hemsley	16-17-18-19	134	1,135
8.	Steve Copp	73-74-75-76	93	1,126
9.	Eddie Morris	80-81-82-83	105	1,098
10.	Matt Mitchell	18-19-20-21	124	1,075
11.	D.J. Gay	08-09-10-11	140	1,046
12.	Will Connelly	75-76-77	82	1,020
13.	Lorrenzo Wade	07-08-09	92	977
14.	Xavier Thames	12-13-14	97	949
15.	Tony Ross	87-88-89	85	933
16.	Kyle Spain	06-07-08-09	115	912
17.	Malik Pope	15-16-17-18	125	910
18.	Billy White	08-09-10-11	134	881
19.	Lamont Butler	21-22-23-24	129	875
20.	Jamaal Franklin	11-12-13	87	857

Field Goal Percentage

			min. 5	500 career a	ttempts
Rk	DI	Name	Years	FG/FGA	FG%
_1.	1.	Billy White	08-09-10-11	529/881	60.0
2.	2.	Leonard Allen	82-83-84-85	396/692	57.2
3.	3.	Mitch McMullen	88-89	296/527	56.2
4.	4.	Marty Dow	90-91	309/557	55.5
5.	5.	Steve Malovic	78-79	337/609	55.3
6.	-	Danny Newport	54-55-56	379/686	55.2
7.	6.	Michael Cage	81-82-83-84	679/1,238	54.8
8.	7.	Aerick Sanders	01-02-03-04	334/619	54.0
9.	8.	Malcolm Thomas	10-11	298/553	53.88
10.	9.	Mike Mackell	02-03	291/543	53.6
11.	10.	Nathan Mensah	19-20-21-22-23	376/703	53.5
12.	11.	Joe McNaull	91-92-93	333/627	53.1
13.	12.	Jaedon LeDee	23-24	355/673	52.8
14.	13.	Joel Kramer	74-76-77-78	406/779	52.1
15.	14.	Mike Dodd	76-77-78-79	392/758	51.7
16.	15.	Kim Goetz	78-79	435/852	51.1
17.	16.	Myron Epps	99-00-01-02	407/803	50.7
18.	17.	Jalen McDaniels	18-19	338/670	50.4
19.	18.	Marcelo Correa	97-98-99-00-01	273/546	50.0
20.	19.	Jimmy Wilkins	71-72	253/517	48.9
		,		•	

Three-Point Field Goals

		in existence since	1986-87	season
Rk	Name	Years	GP	3FG
1.	Brandon Heath	04-05-06-07	125	281
2.	Tony Ross	87-88-89	85	270
3.	Jordan Schakel	18-19-20-21	121	225
4.	Chase Tapley	10-11-12-13	134	223
5.	D.J. Gay	08-09-10-11	140	219

Individual Career Records

7. John Sharper 03-04-05-06 119 8. Adam Seiko 19-20-21-22-23 154 Jeremy Hemsley 16-17-18-19 134 10. Trey Kell 15-16-17-18 134 11. Devin Watson 18-19 67 Matt Shrigley 14-15-16-17 113 13. Jason Richey 97-98 52 14. Kyle Spain 06-07-08-09 15 15. James Rahon 11-12-13 100 16. Chad Nelson 94-95-96-97 112 17. Matt Bradley 22-23 71 Xavier Thomes 12-13-14 97 19. Richie Williams 06-07-08-09 127 20. Michael Best 89-90 56 Lamont Butler 21-22-23-24 129					
8. Adam Seiko 19-20-21-22-23 154 Jeremy Hemsley 16-17-18-19 134 10. Trey Kell 15-16-17-18 134 11. Devin Watson 18-19 67 Matt Shrigley 14-15-16-17 113 13. Jason Richey 97-98 52 14. Kyle Spain 06-07-08-09 115 15. James Rahon 11-12-13 100 16. Chad Nelson 94-95-96-97 112 17. Matt Bradley 22-23 71 Xavier Thames 12-13-14 97 19. Richie Williams 06-07-08-09 127 20. Michael Best 89-90 56 Lamont Butler 21-22-23-24 129	6.	Matt Mitchell	18-19-20-21	124	166
Jeremy Hemsley 16-17-18-19 134	7.	John Sharper	03-04-05-06	119	166
10. Trey Kell 15-16-17-18 134 11. Devin Watson 18-19 67 Matt Shrigley 14-15-16-17 113 13. Jason Richey 97-98 52 14. Kyle Spain 06-07-08-09 115 15. James Rahon 11-12-13 100 16. Chad Nelson 94-95-96-97 112 17. Matt Bradley 22-23 71 Xavier Thames 12-13-14 97 19. Richie Williams 06-07-08-09 127 20. Michael Best 89-90 56 Lamont Butler 21-22-23-24 129	8.	Adam Seiko	19-20-21-22-23	154	153
11. Devin Watson 18-19 67 Matt Shrigley 14-15-16-17 113 13. Jason Richey 97-98 52 14. Kyle Spain 06-07-08-09 115 15. James Rahon 11-12-13 100 16. Chad Nelson 94-95-96-97 112 17. Matt Bradley 22-23 71 Xavier Thomes 12-13-14 97 19. Richie Williams 06-07-08-09 127 20. Michael Best 89-90 56 Lamont Butler 21-22-23-24 129		Jeremy Hemsley	16-17-18-19	134	153
Matt Shrigley	10.	Trey Kell	15-16-17-18	134	150
13. Jason Richey 97-98 52 14. Kyle Spain 06-07-08-09 115 15. James Rahon 11-12-13 100 16. Chad Nelson 94-95-96-97 112 17. Matt Bradley 22-23 71 Xavier Thames 12-13-14 97 19. Richie Williams 06-07-08-09 127 20. Michael Best 89-90 56 Lamont Butler 21-22-23-24 129	11.	Devin Watson	18-19	67	138
14. Kyle Spain 06-07-08-09 115 15. James Rahon 11-12-13 100 16. Chad Nelson 94-95-96-97 112 17. Matt Bradley 22-23 71 Xavier Thames 12-13-14 97 19. Richie Williams 06-07-08-09 127 20. Michael Best 89-90 56 Lamont Butler 21-22-23-24 129		Matt Shrigley	14-15-16-17	113	138
15. James Rahon 11-12-13 100 16. Chad Nelson 94-95-96-97 112 17. Matt Bradley 22-23 71 Xavier Thomes 12-13-14 97 19. Richie Williams 06-07-08-09 127 20. Michael Best 89-90 56 Lamont Butler 21-22-23-24 129	13.	Jason Richey	97-98	52	136
16. Chad Nelson 94-95-96-97 112 17. Matt Bradley 22-23 71 Xavier Thames 12-13-14 97 19. Richie Williams 06-07-08-09 127 20. Michael Best 89-90 56 Lamont Butler 21-22-23-24 129	14.	Kyle Spain	06-07-08-09	115	130
17. Matt Bradley 22-23 71 Xavier Thomes 12-13-14 97 19. Richie Williams 06-07-08-09 127 20. Michael Best 89-90 56 Lamont Butler 21-22-23-24 129	15.	James Rahon	11-12-13	100	129
Xavier Thames 12-13-14 97 19. Richie Williams 06-07-08-09 127 20. Michael Best 89-90 56	16.	Chad Nelson	94-95-96-97	112	122
19. Richie Williams 06-07-08-09 127 20. Michael Best 89-90 56 Lamont Butler 21-22-23-24 129	17.	Matt Bradley	22-23	71	114
20. Michael Best 89-90 56 Lamont Butler 21-22-23-24 129		Xavier Thames	12-13-14	97	114
Lamont Butler 21-22-23-24 129	19.	Richie Williams	06-07-08-09	127	112
	20.	Michael Best	89-90	56	107
Micah Parrish 23-24 74		Lamont Butler	21-22-23-24	129	102
		Micah Parrish	23-24	74	94

Three-Point Field Goal Attempts

		in existence since	-0 1004-07	
Rk	Name	Years	GP	3FGA
l.	Brandon Heath	04-05-06-07	125	798
2.	D.J. Gay	08-09-10-11	140	607
3.	Tony Ross	87-88-89	85	589
4.	Chase Tapley	10-11-12-13	134	565
5.	Jordan Schakel	18-19-20-21	121	527
6.	Trey Kell	15-16-17-18	134	485
7.	Matt Mitchell	18-19-20-21	124	469
8.	Jeremy Hemsley	16-17-18-19	134	443
9.	Matt Shrigley	14-15-16-17	113	420
10.	John Sharper	03-04-05-06	119	412
11.	Adam Seiko	19-20-21-22-23	154	381
	Jason Richey	97-98	52	381
13.	James Rahon	11-12-13	100	368
14.	Devin Watson	18-19	67	359
15.	Chad Nelson	94-95-96-97	112	337
16.	Kyle Spain	06-07-08-09	115	332
17.	Jamaal Franklin	11-12-13	87	328
18.	Xavier Thames	12-13-14	97	320
19.	Lamont Butler	21-22-23-24	129	319
20.	Richie Williams	06-07-08-09	127	303

Three-Point Field Goal Percentage

		min. 100 career three-point field goals		
Rk	Name		3FG/3FGA	3FG%
1.	Tony Ross	87-88-89	270/589	45.84
2.	Jordan Schakel	18-19-20-21	225/527	42.69
3.	Al Faux	01-02	106/256	41.41
4.	John Sharper	03-04-05-06	166/412	40.29
5.	Adam Seiko	19-20-21-22-23	153/381	40.15
6.	Chase Tapley	10-11-12-13	223/565	39.47
7.	Kyle Spain	06-07-08-09	130/332	39.16
8.	Devin Watson	18-19	138/359	38.44
9.	Matt Bradley	22-23	114/302	37.74
10.	Richie Williams	06-07-08-09	112/303	36.96
11.	Michael Best	89-90	107/292	36.64
12.	Chad Nelson	94-95-96-97	122/337	36.20
13.	D.J. Gay	08-09-10-11	219/607	36.08
14.	Jason Richey	97-98	136/381	35.69
15.	Xavier Thames	12-13-14	114/320	35.62
16.	Matt Mitchell	18-19-20-21	166/469	35.39
17.	Brandon Heath	04-05-06-07	281/798	35.21
18.	James Rahon	11-12-13	129/368	35.05
19.	Jeremy Hemsley	16-17-18-19	153/443	34.53
20.	Matt Shrigley	14-15-16-17	138/420	32.85

Free Throws

Rk	DI	Name	Years	GP	<u>FT</u>
_1.	1.	Michael Cage	81-82-83-84	112	488
2.	-	Tony Pinkins	55-56-57	82	485
3.	-	Bob Brady	52-53-54	74	467
4.	2.	Winston Shepard	13-14-15-16	139	428
		Chad Nelson	94-95-96-97	112	415
6.	4.	Brandon Heath	04-05-06-07	125	410
7.	5.	Marcus Slaughter	04-05-06	87	388
8.	6.	Xavier Thames	12-13-14	97	372
9.	7.	Matt Mitchell	18-19-20-21	124	361

10.	-	Bernie Finlay	58-59-60	73	352
11.	8.	Jamaal Franklin	11-12-13	87	349
12.	9.	Kyle Spain	06-07-08-09	115	336
13.	10.	Trey Kell	15-16-17-18	134	331
		Anthony Watson	83-84-85-86	110	331
15.	12.	Jaedon LeDee	23-24	73	310
16.	-	Al Skalecky	66-67-68	82	309
17.	14.	Courtie Miller	90-91-92-93-94	101	302
18.	15.	Steve Copp	73-74-75-76	93	293
19.		Danny Newport	54-55-56	76	290
20.	17.	Myron Epps	99-00-01-02	113	274
21.	18.	Jeremy Hemsley	16-17-18-19	134	273
22.	19.	Tony Gwynn	78-79-80-81	107	245
23.	20.	Lorrenzo Wade	07-08-09	92	240
24.	21.	Will Connelly	75-76-77	82	234
25.	22.	Tony Bland	02-03	63	233

Free Throw Attempts

DI	Name	Years	GP	FTA
1.	Michael Cage	81-82-83-84	112	667
2.	Winston Shepard	13-14-15-16	139	653
3.	Marcus Slaughter	04-05-06	87	530
4.	Brandon Heath	04-05-06-07	125	524
5.	Chad Nelson	94-95-96-97	112	519
6.	Trey Kell	15-16-17-18	134	468
7.	Myron Epps	99-00-01-02	113	466
8.	Matt Mitchell	18-19-20-21	124	449
9.	Jamaal Franklin	11-12-12	87	446
	Anthony Watson	83-84-85-86	110	446
11.	Xavier Thames	12-13-14	97	443
12.	Steve Copp	73-74-75-76	93	439
13.	Kyle Spain	06-07-08-09	115	434
14.	Jaedon LeDee	23-24	73	421
15.	Jeremy Hemsley	16-17-18-19	134	406
16.	Courtie Miller	90-91-92-93-94	101	398
17.	Will Connelly	75-76-77	82	376
18.	Leonard Allen	82-83-84-85	116	369
19.	Mitch McMullen	88-89	58	356
20.	Nathan Mensah	19-20-21-22-23	146	341
	Lorrenzo Wade	07-08-09	92	341

Free Throw Percentage

			min. 100 career free	throws
Rk	DI	Name	Years FT/FTA	FT%
_1.	1.	Jordan Schakel	18-19-20-21 147/169	86.98
2.	2.	Malachi Flynn	20 120/140	85.71
3.	3.	Kim Goetz	78-79 135/158	85.44
4.	-	Mike Spigler	69-70 112/134	83.58
5.	4.	Xavier Thames	12-13-14 372/449	82.85
6.	5.	Steve Malovic	78-79 164/199	82.41
_7.	6.	Mohamed Abukar	06-07 186/226	82.30
8.	7.	Jason Richey	97-98 218/271	80.44
9.	8.	Matt Mitchell	18-19-20-21 361/449	80.40
10.	9.	Tony Ross	87-88-89 163/203	80.30
11.	10.	Chad Nelson	94-95-96-97 415/519	79.96
12.	11.	Matt Bradley	22-23 205/260	78.84
13.	12.	Jamaal Franklin	11-12-13 349/446	78.25
14.	13.	Brandon Heath	04-05-06-07 410/524	78.24
15.	14.	Matt Bradley	22 113/145	77.93
16.	15.	Mike Dodd	76-77-78-79 144/185	77.84
17.	-	Bernie Finlay	58-59-60 352/453	77.70
18.	16.	Kyle Spain	06-07-08-09 336/434	77.42
19.	17.	Chris McMurray	72-73 130/169	76.92
20.	18.	Chase Tapley	10-11-12-13 157/206	76.21

Blocks

		since l	978-79	season
Rk	Name	Years	GP	Blk.
1.	Skylar Spencer	13-14-15-16	144	303
2.	Nathan Mensah	19-20-21-22-23	146	236
3.	Leonard Allen	82-83-84-85	116	214
4.	Malcolm Thomas	10-11	71	127
5.	Michael Cage	81-82-83-84	112	118
6.	Joe McNaull	91-92-93	86	114
7.	Malik Pope	15-16-17-18	125	113
8.	Aerick Sanders	01-02-03-04	109	105
9.	Billy White	08-09-10-11	134	102
10.	Marcelo Correa	97-98-99-00-01	112	100
11	Marcus Slaughter	04-05-06	87	78

12.	Lorrenzo Wade	07-08-09	92	72
13.	Eddy Gordon	80-81-82-83	107	71
14.	Marty Dow	90-91	52	68
	Rodney Hawkins	86-87-88	70	68
16.	Dakarai Allen	14-15-16-17	133	66
17.	Leon Carter	95-96	57	58
18.	Marc Carter	94-95	56	55
19.	Chase Tapley	10-11-12-13	134	54
20.	Valentine Izundu	17	30	53

Steals

		since	1978-79	season
Rk	Name	Years	GP	Steals
_1	Richie Williams	06-07-08-09	127	246
2.	Brandon Heath	04-05-06	125	217
3.	Anthony Watson	83-84-85-86	110	192
4.	Chase Tapley	10-11-12-13	134	187
5.	Lamont Butler	21-22-23-24	129	181
6.	Chad Nelson	94-95-96-97	112	175
7.	Billy White	08-09-10-11	134	149
8.	Tony Gwynn	78-79-80-81	107	141
9.	Kyle Spain	06-07-08-09	115	137
10.	Eddie Morris	80-81-82-83	105	131
11.	Matt Mitchell	18-19-20-21	124	129
12.	Lamont Butler	21-22-23	94	127
13.	Trey Kell	15-16-17-18	134	126
	D.J. Gay	08-09-10-11	140	126
	Matt Watts	98-99	53	126
	Michael Best	89-90	56	126
	Michael Cage	81-82-83-84	112	126
18.	Lorrenzo Wade	07-08-09	92	125
19.	Dakarai Allen	14-15-16-17	133	121
20.	Xavier Thames	12-13-14	97	120

Games Played

Rk	DI	Name"	Years	GP
_1.	1.	Adam Seiko	19-20-21-22-23	154
2.	2.	Nathan Mensah	19-20-21-22-23	146
3.	3.	Skylar Spencer	13-14-15-16	144
4.	4.	D.J. Gay	08-09-10-11	140
5.	5.	Winston Shepard	13-14-15-16	139
6.	6.	Aguek Arop	19-20-21-22-23	135
_7.	7.	Jeremy Hemsley	16-17-18-19	134
		Trey Kell	15-16-17-18	134
		Chase Tapley	10-11-12-13	134
		Billy White	08-09-10-11	134
11.	11.	Dakarai Allen	14-15-16-17	133
12.	12.	Lamont Butler	21-22-23-24	129
13.13	Richie	Williams	06-07-08-09	127
14.	14.	Malik Pope	15-16-17-18	125
		Brandon Heath	04-05-06-07	125
16.	16.	Matt Mitchell	18-19-20-21	124
17.	17.	Matt Thomas	05-06-07-08-09	124
18.	18.	Jordan Schakel	18-19-20-21	121
19.	19.	John Sharper	03-04-05-06	119
20.	20.	Leonard Allen	82-83-84-85	116

Games Started

			since 19	78-79
Rk	Name	Years	GP	GS
1.	Nathan Mensah	19-20-21-22	146	130
2.	Billy White	08-09-10-11	134	124
3.	D.J. Gay	08-09-10-11	140	120
	Brandon Heath	04-05-06-07	125	120
5.	Chase Tapley	10-11-12-13	134	114
6.	Trey Kell	15-16-17-18	134	112
	Michael Cage	81-82-83-84	112	112
8.	Leonard Allen	82-83-84-85	116	110
9.	Richie Williams	06-07-08-09	127	109
10.	Matt Mitchell	18-19-20-21	124	108
11.	JJ O'Brien	13-14-15	105	104
12.	Chad Nelson	94-95-96-97	112	103
13.	Skylar Spencer	13-14-15	144	102
14.	Winston Shepard	13-14-15	139	101
15.	Lamont Butler	21-22-23-24	129	100
16.	Jeremy Hemsley	16-17-18-19	134	95
	Kyle Spain	06-07-08-09	115	95
18.	Anthony Watson	83-84-85-86	110	93
19.	Xavier Thames	12-13-14	97	91

Individual Career Records

Consecutive Games Started

		since	1980-81	season
Rk	Name	Years	GP	CGS
1.	Michael Cage	81-82-83-84	112	112
2.	Chad Nelson	94-95-96-97	112	103
3.	Brandon Heath	04-05-06-07	125	85
4.	Skylar Spencer	13-14-15-16	144	76
5.	Matt Bradley	22-23	71	71
	Keshad Johnson	20-21-22-23	113	71
	D.J. Gay	08-09-10-11	140	71
8.	Leonard Allen	82-83-84-85	116	70
9.	Malcolm Thomas	10-11	71	68
10.	Devin Watson	2018-19	67	67
11.	Nathan Mensah	19-20-21-22	146	66
	Trey Kell	15-16-17	106	66
13.	Kawhi Leonard	10-11	70	64
14.	Winston Shepard	13-14-15-16	139	62
	JJ O'Brien	13-14-15	105	62
16.	Randy Holcomb	01-02	61	61
17.	Matt Mitchell	18-19-20-21	124	60
	Aerick Sanders	01-02-03-04	109	60
19.	Trey Pulliam	20-21-22	91	59
20.	Myron Epps	99-00-01-02	113	58

Minutes Played

•	since 1978-79 season		
Name	Years	GP	Min.
Brandon Heath	04-05-06-07	125	4,275
Michael Cage	81-82-83-84	112	4,262
D.J. Gay	08-09-10-11	140	4,222
Chase Tapley	10-11-12-13	134	3,813
Richie Williams	06-07-08-09	127	3,780
Chad Nelson	94-95-96-97	103	3,692
Trey Kell	15-16-17-18	134	3,640
Jeremy Hemsley	16-17-18-19	134	3,632
Winston Shepard	13-14-15-16	139	3,583
Billy White	08-09-10-11	134	3,532
Matt Mitchell	18-19-20-21	124	3,340
Anthony Watson	83-84-85-86	110	3,330
Leonard Allen	82-83-84-85	116	3,191
Nathan Mensah	19-20-21-22-23	146	3,107
Skylar Spencer	13-14-15-16	144	3,100
JJ O'Brien	13-14-15	105	3,077
Xavier Thames	12-13-14	97	3,035
Lamont Butler	21-22-23-24	129	3,010
Myron Epps	99-00-01-02	113	2,971
Kyle Spain	06-07-08-09	115	2,948
	Name Brandon Heath Michael Cage D.J. Gay Chase Tapley Richie Williams Chad Nelson Trey Kell Jeremy Hemsley Winston Shepard Billy White Matt Mitchell Anthony Watson Leonard Allen Nathan Mensah Skylar Spencer JJ O'Brien Xavier Thames Lamont Buller Myron Epps	Name Years	Name since 1978-79 Name Years GP Brandon Heath 04-05-06-07 125 Michael Cage 81-82-83-84 112 D.J. Gay 08-09-10-11 140 Chase Tapley 10-11-12-13 134 Richie Williams 06-07-08-09 127 Chad Nelson 94-95-96-97 103 Trey Kell 15-16-17-18 134 Jeremy Hemsley 16-17-18-19 134 Winston Shepard 13-14-15-16 139 Billy White 08-09-10-11 134 Matt Mitchell 18-19-20-21 124 Anthony Watson 83-84-85-86 110 Leonard Allen 82-83-84-85 116 Nathan Mensah 19-20-21-22-23 146 Skylor Spencer 13-14-15-16 144 JJ O'Brien 31-14-15 105 Xavier Thames 12-13-14 97 Kaper Thames 12-13-14 97 Myron Epps 99-00-01-02 113

Efficiency Points

	•	since 19	778-79	season
Rk	Name	Years	GP E	ff. Pts.
1.	Michael Cage	81-82-83-84	112	2,534
2.	Nathan Mensah	19-20-21-22-23	146	1,667
3.	Brandon Heath	04-05-06-07	125	1,652
4.	Billy White	08-09-10-11	134	1,635
5.	Chase Tapley	10-11-12-13	134	1,574
6.	Marcus Slaughter	04-05-06	87	1,495
7.	Matt Mitchell	18-19-20-21	124	1,485
8.	Steve Copp	73-74-75-76	93	1,450
9.	Joel Kramer	74-76-77-78	99	1,407
10.	Leonard Allen	82-83-84-85	116	1,395
13.	Chad Nelson	94-95-96-97	112	1,351
14.	Winston Shepard	13-14-15-16	139	1,343
15.	Anthony Watson	83-84-85-86	110	1,337
16.	Kawhi Leonard	10-11	70	1,322
17.	Malik Pope	15-16-17-18	125	1,311
18.	Kyle Spain	06-07-08	115	1,308
19.	Trey Kell	15-16-17-18	134	1,302
20.	Aerick Sanders	01-02-03-04	109	1,276

97-98-99-00-01 112 91 Efficiency Average

	•	min. 50 games; since	1978-79	season
Rk	Name	Years	GP	EPG
_1.	Michael Cage	81-82-83-84	112	22.63
2.	Nathan Mensah	19-20-21-22-23	146	21.46
3.	Steve Malovic	78-79	55	20.67
4.	Kawhi Leonard	10-11	70	18.89
5.	Matt Bradley	22-23	71	17.80
6.	Marty Dow	90-91	52	17.52
7.	Marcus Slaughter	04-05-06	87	17.18
8.	Keshad Johnson	20-21-22-23	113	17.11
9.	Jalen McDaniels	18-19	67	16.54
10.	Malcolm Thomas	10-11	71	16.24
11.	Kim Goetz	78-79	54	16.09
12.	Jaedon LeDee	23-24	72	15.80
13.	Steve Copp	73-74-75-76	93	15.59
14.	Randy Holcomb	01-02	61	15.34
15.	Will Connelly	75-76-77	82	14.83
16.	Jamaal Franklin	11-12-13	87	14.74
17.	Jason Richey	97-98	52	14.40
18.	Joel Kramer	74-76-77-78	99	14.21
19.	Mohamed Abukar	06-07	54	14.20
20.	Leon Carter	95-96	57	13.82

Point	s-R	ehoi	ınds	:-Δc	cicto
I VIIII	2-1/1	GUUI	u lus)-H3	21212

		since i	9/2-/3	season
Rk	Name	Years	GP	PRA
1.	Michael Cage	81-82-83-84	112	3,261
2.	Brandon Heath	04-05-06-07	125	3,002
3.	Anthony Watson	83-84-85-86	110	2,453
4.	Winston Shepard	13-14-15-16	139	2,424
5.	Matt Mitchell	18-19-20-21	124	2,259
6.	Trey Kell	15-16-17-18	134	2,241
7.	Chase Tapley	10-11-12-13	134	2,238
8.	Steve Copp	73-74-75-76	93	2,215
9.	Marcus Slaughter	04-05-06	87	2,099
10.	Billy White	08-09-10-11	134	2,069
11.	Chad Nelson	94-95-96-97	112	2,007
12.	Jeremy Hemsley	16-17-18-19	134	2,000
13.	Kyle Spain	06-07-08-09	115	1,959
14.	Jamaal Franklin	11-12-13	87	1,952
15.	Nathan Mensah	19-20-21-22-23	146	1,947
16.	Lorrenzo Wade	07-08-09	92	1,918
17.	Will Connelly	75-76-77	82	1,901
18.	Malik Pope	15-16-17-18	124	1,869
19.	Kawhi Leonard	10-11	70	1,862
20.	Xavier Thames	12-13-14	97	1,833

Victories

			since 19	975-76
Rk	Name	Years	GP	Wins
1.	Adam Seiko	19-20-21-22-23	154	120
2.	Nathan Mensah	19-20-21-22-23	146	112
3.	Skylar Spencer	13-14-15-16	144	109
4.	D.J. Gay	08-09-10-11	140	105
5.	Winston Shepard	13-14-15-16	139	104
6.	Chase Tapley	10-11-12-13	134	103
7.	Aguek Arop	19-20-21-22-23	135	102
8.	Billy White	08-09-10-11	134	101
9.	Lamont Butler	21-22-23-24	129	99
	Dakarai Allen	14-15-16-17	133	99
11.	Matt Mitchell	18-19-20-21	124	96
12.	Trey Kell	15-16-17-18	134	92
13.	Jordan Schakel	18-19-20-21	121	90
14.	Jeremy Hemsley	16-17-18-19	134	87
15.	Malik Pope	15-16-17-18	125	86
16.	Matt Shrigley	14-15-16-17	113	85
	Tim Shelton	08-09-10-11-12	109	85
	Richie Williams	06-07-08-09	127	85
19.	JJ O'Brien	13-14-15	105	80
	Kyle Spain	06-07-08-09	115	80

Conference Victories

		since 1975-76		
Rk	Name	Years	CGP	Wins
1.	Adam Seiko	19-20-21-22-23	83	65
2.	Nathan Mensah	19-20-21-22-23	72	55
3.	Winston Shepard	13-14-15-16	70	55

	Skylar Spencer	13-14-15-16	70	55
5.	Aguek Arop	19-20-21-22-23	70	54
6.	Lamont Butler	21-22-23-24	67	52
7.	Dakarai Allen	14-15-16-17	68	51
8.	Matt Mitchell	18-19-20-21	66	50
9.	Matt Shrigley	14-15-16-17	64	49
10.	Trey Kell	15-16-17-18	68	48
	Malik Pope	15-16-17-18	67	48
12.	Jordan Schakel	18-19-20-21	63	47
13.	Jeremy Hemsley	16-17-18-19	69	45
	D.J. Gay	08-09-10-11	64	45
15.	Trey Pulliam	20-21-22	51	43
	Billy White	08-09-10-11	56	43
17.	Chase Tapley	10-11-12-13	59	41
18.	JJ O'Brien	13-14-15	51	39
	Richie Williams	06-07-08-09	60	39
20.	Kyle Spain	06-07-08-09	51	36
	Leonard Allen	82-83-84-85	64	36

Division 1 Freshman Season Records

Points

Rk	Name	Points	Year
_1.	Tony Ross	455	1987
2.	Jeremy Hemsley	443	2016
3.	Kawhi Leonard	433	2010
4.	Brandon Heath	413	2004
5.	Matt Mitchell	346	2018
6.	Jalen McDaniels	345	2018
	Eddy Gordon	345	1980
8.	Presnell Gilbert	338	1977
9.	Anthony Watson	319	1983
9.	Eddie Morris	319	1980

Scoring Average

Rk	Name	PPG	Year
_1.	Tony Ross	16.3	1987
2.	Presnell Gilbert	15.4	1977
3.	Brandon Heath	13.8	2004
4.	Eddie Morris	13.3	1980
5.	Eddy Gordon	12.8	1980
6.	Kawhi Leonard	12.7	2010
_7.	Jeremy Hemsley	12.0	2016
8.	Myron Epps	11.8	1999
9.	Anthony Watson	11.4	1983
10.	Michael Cage	10.9	1981

Rebounds

Rk	Name	Rebounds	Year
_1.	Michael Cage	355	1981
2.	Kawhi Leonard	336	2010
3.	Jalen McDaniels	248	2018
4.	Eddy Gordon	239	1980
5.	Zylan Cheatham	205	2016
6.	Marcus Slaughter	204	2004
7.	Billy White	195	2008
8.	Nathan Mensah	187	2019
9.	Steve Copp	173	1973
10.	Tim Shelton	161	2009

Rebound Average

_KK	Name	KPG	<u>Year</u>
1.	Michael Cage	13.1	1981
2.	Kawhi Leonard	9.9	2010
3.	Eddy Gordon	8.9	1980
4.	Jalen McDaniels	7.5	2018
5.	Marcus Slaughter	6.8	2004
6.	Steve Copp	6.7	1973
7.	Presnell Gilbert	6.5	1977
8.	Billy White	5.9	2008
9.	Kyle Spain	5.6	2006
	Myron Epps	5.6	1999

Assists

Rk	Name	Assists	Year
1.	Raymond King	150	1996
2.	Richie Williams	127	2006
3.	Mark Delsman	120	1974
4.	Bradley Jackson	101	2000
5.	Jason Hamilton	97	1993
6.	Chad Nelson	90	1994
7.	Anthony Watson	85	1983
8.	Tracy Dildy	73	1986
9.	Chase Tapley	72	2010
10	Inramy Hamelay	40	2014

Assist Average

Rk	Name	APG	Year
_1	Raymond King	5.2	1996
2.	Mark Delsman	4.6	1974
3.	Richie Williams	3.8	2006
4.	Jason Hamilton	3.7	1993
5.	Bradley Jackson	3.6	2000
6.	Chad Nelson	3.2	1994
7.	Anthony Watson	3.0	1983
8.	Tracy Dildy	2.5	1986
9.	David Abramowitz	2.3	1999
10.	Chase Tapley	2.2	2010

Blocks

Rk	Name	Blocks	Yea
_1	Skylar Spencer	51	2013
2.	Leonard Allen	45	1985
3.	Eddy Gordon	43	1980
4.	Nathan Mensah	39	2019
5.	Joe McNaull	32	199
6.	Zylan Cheatham	26	201
7.	Billy White	25	200
	Evan Burns	25	200
9.	Malik Pope	24	201:
10.	Kawhi Leonard	24	2010

Steals

Rk	Name	Steals	Yea
_1.	Raymond King	63	1996
2.	Richie Williams	58	2006
3.	Jason Hamilton	55	1993
4.	Kawhi Leonard	47	2010
	Billy White	47	2008
6.	Brandon Heath	41	2004
7.	Tracy Dildy	40	1986
8.	Bradley Jackson	38	2000
9.	Chase Tapley	37	2010
10.	Matt Mitchell	36	2018
	Chad Nelson	36	1994

Field Goals

Rk	Name	FG	Year
_1	Kawhi Leonard	166	2010
2.	Tony Ross	152	1987
3.	Eddy Gordon	149	1980
4.	Presnell Gilbert	148	1977
5.	Jeremy Hemsley	147	2016
6.	Brandon Heath	144	2004
	Eddie Morris	144	1980
8.	Anthony Watson	132	1983
9.	Jalen McDaniels	126	2018
10.	Billy White	118	2008

Field Goal Attempts

Rk	Name	FGA	Year
_1.	Brandon Heath	368	2004
2.	Kawhi Leonard	365	2010
3.	Tony Ross	364	1987
4.	Jeremy Hemsley	342	2016
5.	Eddie Morris	326	1980
6.	Presnell Gilbert	321	1977
7.	Anthony Watson	320	1983
8.	Eddy Gordon	312	1980
9.	Matt Mitchell	258	2018
10.	Myron Epps	241	1999

Field Goal Percentage

min. 5 FGA per game

Rk	Name	Pct.	Year
1.	Billy White	61.5	2008
2.	Jalen McDaniels	58.6	2018
3.	Michael Cage	55.8	1981
4.	Zylan Cheatham	52.8	2016
5.	Tim Shelton	50.2	2009
6.	Chase Tapley	50.0	2010
7.	Kyle Spain	49.5	2006
8.	Evan Burns	49.2	2003
9.	Myron Epps	48.1	1999
10.	Eddy Gordon	47.8	1980

Three-Point Field Goals

in existence since 1986-87 season

Rk	Name	3FGs	Year
_1.	Tony Ross	104	1987
2.	Matt Mitchell	49	2018
3.	Brandon Heath	48	2004
4.	Steve Sir	46	2003
5.	D.J. Gay	45	2008
6.	Jeremy Hemsley	42	2016
7.	Matt Shrigley	40	2014
8.	Chase Tapley	35	2010
9.	David Abramowitz	29	1999

10.	Jason Hamilton	28	1993

Three-Point Field Goal Attempts in existence since 1986-87 season

Rk	Name	3FGA	Year
_1.	Tony Ross	223	1987
2.	Brandon Heath	160	2004
3.	Matt Mitchell	137	2018
4.	D.J. Gay	121	2008
5.	Jeremy Hemsley	118	2016
6	Steve Sir	114	2003
7.	Matt Shrigley	113	2014
8.	Chase Tapley	93	2010
9.	David Abramowitz	87	1999
10.	Robert Ringo	84	1992

Three-Point Field Goal Pct.

min.	20 3FGs; in existen	ce since 1986-8.	7 season
Rk	Name	Pct.	Year
_1.	Jason Hamilton	50.0	1993
2.	Chad Nelson	46.7	1994
3.	Tony Ross	46.6	1987
4.	Steve Sir	40.4	2003
5.	Chase Tapley	37.6	2010
6.	D.J. Gay	37.2	2008
7.	Matt Mitchell	35.8	2018
8.	Jeremy Hemsley	35.6	2016
9.	Matt Shrigley	35.4	2014
10.	Jordan Schakel	34.6	2018

Free Throws

Rk	Name	FT	Year
_1	Zylan Cheatham	111	2016
2.	Jeremy Hemsley	107	2016
3.	Jalen McDaniels	89	2018
4.	Kawhi Leonard	85	2010
5.	Brandon Heath	77	2004
6.	Myron Epps	76	1999
7.	Steve Copp	76	1973
8.	Matt Mitchell	65	2018
	Matt Thomas	65	2005
	Michael Cage	65	1981

Free Throw Attempts Rk Name

1.	Zylan Cheatham	155	2016
2.	Myron Epps	147	1999
3.	Jeremy Hemsley	141	2016
4.	Kawhi Leonard	117	2010
5.	Jalen McDaniels	113	2018
	Steve Copp	113	1973
7.	Brandon Heath	110	2004
8.	Vincent Okotie	96	1999
9.	Matt Thomas	95	2005
10	Kylo Spain	02	2006

Free Throw Percentage

min. 2.5 FTA per game

Rk	Name	Pct.	Year
1.	Jalen McDaniels	78.8	2018
2.	Matt Mitchell	76.5	2018
3.	Jeremy Hemsley	75.9	2016
4.	Michael Cage	75.6	1981
5.	Bradley Jackson	74.0	2000
6.	Chad Nelson	73.2	1994
7.	Kawhi Leonard	72.6	2010
8.	Marcus Slaughter	72.4	2004
9.	Zylan Cheatham	71.6	2016
	Richie Williams	71.6	2006

Minutes Played

since 1978-79 season

Rk	Name	Min.	Year
1.	Kawhi Leonard	1,064	2010
2.	Michael Cage	1,031	1981
3.	Raymond King	1,016	1996
4.	Jeremy Hemsley	1,014	2016
5.	Billy White	946	2008
6.	Richie Williams	935	2006

	7.	Brandon Heath	897	2004
	8.	Matt Mitchell	874	2018
		Jason Hamilton	874	1993
7	ın	Bradley Inckson	830	2000

Efficiency Points

since 1978-79 season

Rk	Name	Points	Year
1.	Kawhi Leonard	597	2010
2.	Michael Cage	537	1981
3.	Jalen McDaniels	519	2018
4.	Eddy Gordon	453	1980
5.	Billy White	429	2008
6.	Zylan Cheatham	390	2016
7.	Marcus Slaughter	360	2004
8.	Matt Mitchell	350	2018
9.	Nathan Mensah	343	2019
10.	Jeremy Hemsley	339	2016

Efficiency Average since 1978-79 season

	Since 1770 77 Souson							
Rk	Name	EPG	Year					
1.	Michael Cage	19.89	1981					
2.	Kawhi Leonard	17.55	2010					
3.	Eddy Gordon	16.78	1980					
4.	Jalen McDaniels	15.73	2018					
5.	Billy White	13.00	2008					
6.	Marcus Slaughter	12.00	2004					
7.	Evan Burns	11.69	2003					
8.	Kyle Spain	11.43	2006					
9.	Matt Mitchell	10.61	2018					
10.	Jason Hamilton	10.42	1993					

Points-Rebs.-Assists (PRA)

	since 19/2	-/3 season	
Rk	Name	PRA	Year
1.	Kawhi Leonard	834	2010
2.	Michael Cage	661	1981
3.	Eddy Gordon	630	1980
4.	Jalen McDaniels	622	2018
5.	Jeremy Hemsley	600	2016
6.	Tony Ross	551	1987
7.	Brandon Heath	546	2004
8.	Zylan Cheatham	541	2016
9.	Matt Mitchell	534	2018
10.	Presnell Gilbert	516	1977

PRA Average

since 1972-73 season

Rk	Name	PRAPG	Year
1.	Kawhi Leonard	24.53	2010
2.	Michael Cage	24.48	1981
3.	Presnell Gilbert	23.45	1977
4.	Eddy Gordon	23.33	1980
5.	Tony Ross	19.68	1987
6.	Jalen McDaniels	18.85	2018
7.	Steve Copp	18.31	1973
8.	Brandon Heath	18.20	2004
9.	Eddie Morris	18.08	1980
10.	Myron Epps	17.96	1999

SAN DIEGO STATE SCHEDULE/RESULTS

Record: 25-10 (Home: 14-1, Away: 6-8, Neutral: 5-1) **Mountain West: 11-7** (Home: 8-1, Away: 3-6)

	SDSU								San Diego State High		
Date	NR	Opponent		l Result	W-L	Record	MW	Scorer	Rebounder	Assists	Attendance
Nov. 6	17/15	CAL STATE FULLERTON	W	83-57	W1	1-0		LeDee - 27	LeDee - 10	Butler - 7	12,414
Nov. 10	17/15	at Brigham Young	L	65-74	L1	1-1		LeDee - 21	LeDee - 7	Butler - 3	15,689
Nov. 14	rv/rv	LONG BEACH STATE	W	88-76	W1	2-1		LeDee - 27	LeDee - 11	Trammell - 6	12,414
Nov. 17	rv/rv	#vs. Saint Mary's	W	79-54	W2	3-1		LeDee - 25	LeDee - 8	Byrd, Parish, Trammell - 4	2,307
Nov. 19	rv/rv	#vs. Washington	ot-W	100-97	W3	4-1		LeDee - 34	LeDee - 17	Butler, Trammell - 4	2,064
Nov. 25	rv/rv	^vs. California	ot-W	76-67	W4	5-1		Waters - 27	LeDee, Waters - 7	LeDee, Saunders - 2	2,293
Nov. 27	rv/rv	POINT LOMA NAZARENE	W	71-51	W5	6-1		LeDee - 15	LeDee - 13	Trammell - 5	12,240
Dec. 1	rv/rv	at UC San Diego	W	63-62	W6	7-1		Parrish - 15	LeDee, Parrish - 10	Butler, Trammell - 5	4,000
Dec. 5	25/rv	at Grand Canyon	L	73-79	L1	7-2		LeDee - 24	LeDee - 10	Butler - 6	7,282
Dec. 9	25/rv	UC IRVINE	W	63-62	W1	8-2		Pal - 15	Waters- 12	Parrish - 3	12,414
Dec. 19	rv/rv	SAINT KATHERINE	W	91-57	W2	9-2		LeDee - 17	Heide - 9	Butler, Saunders - 3	11,932
Dec. 21	rv/rv	STANFORD	W	74-60	W3	10-2		Butler - 18	Heide- 7	Butler - 4	12,414
Dec. 29	rv/rv	at (13/16) Gonzaga	W	84-74	W4	11-2		Waters - 24	LeDee - 7	LeDee - 3	6,000
Jan. 3	rv/rv	*FRESNO STATE	W	74-47	W5	12-2	1-0	LeDee - 21	Parrish - 7	Butler - 4	12,414
Jan. 6	rv/rv	*UNLV	W	72-61	W6	13-2	2-0	LeDee - 20	LeDee - 11	Butler - 3	12,414
Jan. 9	19/19	*at San Jose State	W	81-78	W7	14-2	3-0	LeDee - 31	LeDee - 10	Parrish - 3	4,299
Jan. 13	19/19	*at New Mexico	L	88-70	L1	14-3	3-1	LeDee - 15	Waters - 9	Butler - 5	15,437
Jan. 17	rv/24	*NEVADA	W	71-59	W1	15-3	4-1	LeDee - 22	LeDee - 12	Butler - 3	12,414
Jan. 20	rv/24	*at Boise State	L	66-67	L1	15-4	4-2	LeDee - 13	LeDee - 8	Butler, Trammell - 2	11,705
Jan. 23	rv/rv	*WYOMING	W	81-65	W1	16-4	5-2	Butler - 23	LeDee - 7	Butler - 4	12,414
Jan. 30	rv/rv	*at Colorado State	L	71-79	L1	16-5	5-3	Waters - 17	LeDee - 7	Butler, Trammell - 4	8,093
Feb. 3	rv/rv	*(17/17) UTAH STATE	W	81-67	W1	17-5	6-3	LeDee, Pal - 16	LeDee - 9	Butler - 4	12,414
Feb. 6	24/24	*at Air Force	W	77-64	W2	18-5	7-3	Waters - 15	LeDee - 9	Trammell - 4	1,556
Feb. 9	24/24	*at Nevada	ot-L	66-70	L1	18-6	7-4	LeDee - 20	Parrish - 10	Parrish, Trammell - 4	11,394
Feb. 13	rv/rv	*COLORADO STATE	W	71-55	W1	19-6	8-4	LeDee - 27	Butler - 10	Trammell - 5	12,414
Feb. 16	rv/rv	*NEW MEXICO	W	81-70	W2	20-6	9-4	LeDee - 23	Pal - 7	Byrd - 6	12,414
Feb. 20	19/19	*at Utah State	L	63-68	L1	20-7	9-5	LeDee - 23	LeDee, Pal - 6	Trammell, Waters - 3	9,233
Feb. 24	19/19	*at Fresno State	W	73-41	W1	21-7	10-5	LeDee - 22	LeDee - 11	Trammell - 6	6,452
Feb. 27	19/19	*SAN JOSE STATE	W	72-64	W2	22-7	11-5	LeDee - 27	LeDee - 11	Trammell - 8	12,414
March 5	21/19	*at UNLV	L	58-62	L1	22-8	11-6	Saunders - 14	LeDee, Pal - 7	Trammell - 7	7,911
March 9	21/19	*BOISE STATE	ot-L	77-79	L2	22-9	11-7	LeDee - 21	LeDee, Pal, Butler, Waters - 6	Trammell - 5	12,414
March 14		+at [4] UNLV (Quarterfinal)	ot-W	74-71	W1	23-9		LeDee - 34	LeDee - 16	Trammell - 5	8,968
March 15	rv/rv	+vs. (18/18) [1] Utah State (Semifinal)		86-70	W2	24-9		LeDee - 34 LeDee - 22	LeDee - 10	Trammell - 5	13,213
March 16	rv/rv	+vs. [6] New Mexico (Championship)		61-68	WZ L1	24-10		LeDee - 25	Trammell - 7	Trammell - 4	11,112
March 22	24/25	&vs. [12] UAB - NCAA 1st Rd.	W	69-65	W1	25-10		LeDee = 332	LeDee - 8	Butler - 4	11,051
march ZZ	Z4/ Z3	œvs. LIZ] UAD - NCAA ISI KQ.	W	07-03	WI	23-10		Levee =392/2	T6D66 - 0	DUII8F - 4	11,001

Caps denotes home game. # - Continental Tires Main Event (Las Vegas, Maui). ^ - SoCal Showcase (San Juan Capistrano, Calif.). * — Mountain West Game. + - Mountain West Men's Basketball Championship (Thomas & Mack Center; Las Vegas, Nevada). & - NCAA First & Second Round (Spokane, Wash.). SDSU NR - San Diego State national ranking (Associated Press and USA Today coaches polls at game time). Time to the right of opponent name indicates time remaining on a game-winning shot.

Record/Attendance Summary

	G	W-L	Total	Average	High
Home	15	14-1	185,554	12,370	12,414 - 13 times; last: vs. Boise State (March 8)
Mountain West	9	8-1	111,726	12,414	12,414 - 9 times, last vs. Boise State (March 8)
Away	14	6-8	118,019	8,429	15,689 at Brigham Young (Nov. 10)
Mountain West	9	3-6	76,080	8,453	15,437 at New Mexico (Jan. 13)
<u>Neutral</u>	6	5-1	42,040	7,006	13,213 vs. Utah State (March 15)
Total	33	24-9	322,895	9,785	15,689 at Brigham Young (Nov. 10)
Mountain West	18	11-7	187,461	10,415	15,437 at New Mexico (Jan. 13)

	Margii

	1_	2	3	4	5	6	7	8	9	10	11	12	13	14	15	16	17	18	19	20	21	25	26	27	32	34	=<3	=<5	=<10
Win	2		3	1				1	1	1	2	2	1	2		3				1		1	1	1	1	1	5	6	9
Loss	1	1		2	1	1	1	1	1									1									2	5	9

SEASON STATISTICS

Record: 25-10 (Home: 14-1, Away: 6-8, Neutral:5-1)

							TOTAL			3-PTS						REBO	UNDS									
No.	Player	GP	GS	Min	Avg	FG	FGA	Pct	3FG	FGA	Pct	FT	FTA	Pct	Off	Def	Tot	Avg	PF	FO	A	TO	Blk	Stl	Pts	Avg
13	LEDEE, Jaedon	34	34	1115	32.8	246	440	.559	17	40	.425	219	296	.740	113	172	285	8.4	82	2	45	81	19	40	728	21.4
14	WATERS, Reese	35	23	909	26.0	120	292	.411	46	128	.359	65	72	.903	16	113	129	3.7	52	0	42	36	8	20	351	10.0
05	BUTLER, Lamont	35	35	971	27.7	123	291	.423	30	101	.297	53	90	.589	20	73	93	2.7	78	2	103	52	7	54	329	9.4
03	PARRISH, Micah	35	34	968	27.7	114	293	.389	45	153	.294	55	75	.733	33	108	141	4.0	99	3	65	27	16	39	328	9.4
12	TRAMMELL, Darrion	33	16	911	27.6	84	222	.378	34	109	.312	50	62	.806	18	63	81	2.5	51	1	108	45	3	40	252	7.6
25	SAUNDERS, Elijah	35	21	703	20.1	79	189	.418	37	115	.322	23	24	.958	39	90	129	3.7	65	0	29	27	11	17	218	6.2
04	PAL, Jay	35	11	604	17.3	59	128	.461	10	33	.303	54	77	.701	51	96	147	4.2	73	0	28	44	36	10	182	5.2
21	BYRD, Miles	32	0	446	13.9	42	114	.368	20	70	.286	22	26	.846	12	70	82	2.6	42	0	29	27	19	26	126	3.9
40	HEIDE, Miles	35	1	305	8.7	31	48	.646	0	3	.000	7	19	.368	41	38	79	2.3	49	0	3	15	18	8	69	2.0
08	LAWIN, Cam	7	0	18	2.6	2	6	.333	1	4	.250	1	2	.500	0	1	1	0.1	0	0	1	0	0	0	6	0.9
10	DAVIS, BJ	10	0	62	6.2	1	13	.077	1	- 11	.091	5	7	.714	0	5	5	0.5	12	0	1	4	1	2	8	0.8
11	JOHNSON, Demarshay	14	0	72	5.1	3	7	.429	0	0	.000	0	5	.000	5	9	14	1.0	12	0	1	3	4	3	6	0.4
02	ALGER, Cade	7	0	17	2.4	0	5	.000	0	2	.000	2	2	1.000	1	2	3	0.4	1	0	1	2	0	0	2	0.3
24	SCHWARZ, Ryan	5	0	16	3.2	0	5	.000	0	4	.000	0	0	.000	0	3	3	0.6	0	0	0	3	0	0	0	0.0
32	LOPEZ, Desai	3	0	8	2.7	0	1	.000	0	0	.000	0	0	.000	0	1	1	0.3	0	0	0	1	0	0	0	0.0
	TEAM														64	73	137	3.9	0			22			0	
SAN	DIEGO STATE	35				904	2054	.440	241	773	.312	556	757	.734	413	917	1330	38.0	616	8	456	389	142	259	2605	74.4
OPP	ONENTS	35				807	1998	.404	252	822	.307	462	651	.710	351	819	1170	33.4	658	22	396	437	111	209	2328	66.5
SCO	RE BY PERIODS:		<u>1 st</u>		<u>2nd</u>		<u>0T</u>	<u>Total</u>																		
SAN I	DIEGO STATE		1231		1326		48	-2605																		
OPPO	NENTS		1104		1185		39	-2328																		

Mountain West: 11-7 (Home: 8-1, Away: 3-6)

							TOTAL			3-PTS						REBO	UNDS									
No.	Player	GP	GS	Min	Avg	FG	FGA	Pct	3FG	FGA	Pct	FT	FTA	Pct	Off	Def	Tot	Avg	PF	FO	Α	TO	Blk	Stl	Pts	Avg
13	LEDEE, Jaedon	18	18	598	33.2	121	218	.555	5	15	.333	110	155	.710	52	85	137	7.6	43	1	22	47	9	22	357	19.8
05	BUTLER, Lamont	18	18	500	27.8	66	147	.449	14	50	.280	30	44	.682	12	44	56	3.1	40	1	45	29	2	32	176	9.8
03	PARRISH, Micah	18	17	476	26.4	59	155	.381	23	86	.267	29	33	.879	18	48	66	3.7	55	2	31	12	10	12	170	9.4
14	WATERS, Reese	18	11	442	24.6	50	129	.388	22	64	.344	17	21	.810	10	54	64	3.6	25	0	20	19	2	6	139	7.7
12	TRAMMELL, Darrion	17	11	494	29.1	48	119	.403	14	52	.269	21	24	.875	11	33	44	2.6	30	1	62	23	1	20	131	7.7
25	SAUNDERS, Elijah	18	8	327	18.2	41	94	.436	24	65	.369	8	8	1.000	20	38	58	3.2	28	0	12	15	4	7	114	6.3
04	PAL, Jay	18	7	340	18.9	28	66	.424	5	19	.263	36	52	.692	29	65	94	5.2	38	0	14	28	22	9	97	5.4
21	BYRD, Miles	18	0	269	14.9	27	67	.403	13	38	.342	14	16	.875	8	38	46	2.6	19	0	19	16	12	15	81	4.5
40	HEIDE, Miles	18	0	144	8.0	16	21	.762	0	1	.000	5	13	.385	16	17	33	1.8	25	0	0	7	10	2	37	2.1
11	JOHNSON, Demarshay	7	0	23	3.3	1	3	.333	0	0	.000	0	0	.000	0	1	1	0.1	3	0	0	0	2	0	2	0.3
10	DAVIS, BJ	4	0	19	4.8	0	3	.000	0	2	.000	1	3	.333	0	3	3	0.8	5	0	0	1	1	0	1	0.3
32	LOPEZ, Desai	1	0	1	1.0	0	0	.000	0	0	.000	0	0	.000	0	0	0	0.0	0	0	0	0	0	0	0	0.0
24	SCHWARZ, Ryan	3	0	5	1.7	0	2	.000	0	2	.000	0	0	.000	0	2	2	0.7	0	0	0	0	0	0	0	0.0
08	LAWIN, Cam	3	0	7	2.3	0	1	.000	0	1	.000	0	0	.000	0	1	1	0.3	0	0	0	0	0	0	0	0.0
02	ALGER, Cade	4	0	5	1.3	0	0	.000	0	0	.000	0	0	.000	0	1	1	0.3	0	0	0	1_	0	0	0	0.0
	TEAM														28	35	63	3.5	0			9			0	
SAN	DIEGO STATE	18				457	1025	.446	120	395	.304	271	369	.734	204	465	669	37.2	311	5	225	207	75	125	1305	72.5
OPP	ONENTS	18				416	1008	.413	131	415	.316	221	324	.682	174	402	576	32.0	330	11	200	223	60	113	1184	65.8
	RE BY PERIODS:		<u>l st</u>		2nd		<u>0T</u>	<u>Total</u>																		
SAN	DIEGO STATE		624		670		11	-1305																		

17

-1184

552

615

OPPONENTS

HOME/AWAY STATISTICS

OPPONENTS

656

Home: 14-1

							TOTAL			3-PTS						REBO	UNDS									
No.	Player	GP	GS	Min	Avg	FG	FGA	Pct	3FG	FGA	Pct	FT	FTA	Pct	Off	Def	Tot	Avg	PF	FO	Α	TO	Blk	Stl	Pts	Avg
13	LEDEE, Jaedon	14	14	436	31.1	104	167	.623	7	17	.412	81	116	.698	34	76	110	7.9	30	1	13	35	8	25	296	21.1
05	BUTLER, Lamont	15	15	432	28.8	60	131	.458	11	48	.229	27	42	.643	5	39	44	2.9	28	0	47	18	4	25	158	10.5
03	PARRISH, Micah	15	14	406	27.1	57	129	.442	21	67	.313	20	29	.690	13	41	54	3.6	42	0	32	9	8	18	155	10.3
14	WATERS, Reese	15	11	370	24.7	43	117	.368	16	49	.327	27	30	.900	9	49	58	3.9	16	0	24	18	0	7	129	8.6
12	TRAMMELL, Darrion	13	6	345	26.5	35	85	.412	13	40	.325	27	32	.844	9	24	33	2.5	21	- 1	41	21	0	15	110	8.5
25	SAUNDERS, Elijah	15	10	289	19.3	38	87	.437	18	52	.346	10	10	1.000	16	34	50	3.3	24	0	14	11	1	5	104	6.9
04	PAL, Jay	15	4	268	17.9	29	53	.547	8	18	.444	29	43	.674	21	47	68	4.5	30	0	17	30	16	6	95	6.3
21	BYRD, Miles	14	0	190	13.6	16	43	.372	8	27	.296	13	14	.929	6	32	38	2.7	12	0	17	18	10	12	53	3.8
40	HEIDE, Miles	15	1	131	8.7	12	21	.571	0	2	.000	4	10	.400	24	22	46	3.1	22	0	2	8	12	5	28	1.9
10	DAVIS, BJ	6	0	49	8.2	1	12	.083	1	10	.100	5	6	.833	0	5	5	0.8	9	0	1	4	1	2	8	1.3
08	LAWIN, Cam	5	0	15	3.0	2	6	.333	1	4	.250	1	2	.500	0	1	1	0.2	0	0	1	0	0	0	6	1.2
11	JOHNSON, Demarshay	9	0	60	6.7	3	4	.750	0	0	.000	0	3	.000	4	7	11	1.2	12	0	1	3	3	3	6	0.7
02	ALGER, Cade	4	0	13	3.3	0	5	.000	0	2	.000	2	2	1.000	1	2	3	0.8	1	0	1	1	0	0	2	0.5
24	SCHWARZ, Ryan	3	0	13	4.3	0	3	.000	0	2	.000	0	0	.000	0	1	1	0.3	0	0	0	3	0	0	0	0.0
32	LOPEZ, Desai	3	0	8	2.7	0	1	.000	0	0	.000	0	0	.000	0	1	1	0.3	0	0	0	1	0	0	0	0.0
	TEAM														28	31	59	3.9	0			10			0	
SAN	DIEGO STATE	15				400	864	.463	104	338	.308	246	339	.726	170	412	582	38.8	247	2	211	190	63	123	1150	76.7
OPP	ONENTS	15				335	859	.390	107	362	.296	153	215	.712	133	330	463	30.9	296	10	152	214	36	94	930	62.0
_	RE BY PERIODS:		<u>l st</u>		<u>2nd</u>	0		<u>Total</u>																		
SAN	DIEGO STATE		561		584		5	-1150																		
OPPO	NENTS		448		475		7	-930																		

Away/Neutral: 11-9 (Away: 6-8, Neutral: 5-1)

							TOTAL			3-PTS						RFRO	UNDS									
No.	Player	GP	GS	Min	Avq	FG	FGA	Pct	3FG	FGA	Pct	FT	FTA	Pct	Off	Def	Tot	Ava	PF	FO	Α	TO	Blk	Stl	Pts	Avg
13	LEDEE, Jaedon	20	20	679	34.0	142	273	.520	10	23	.435	138	180	.767	79	96	175	8.8	52	1	32	46	11	15	432	21.6
14	WATERS, Reese	20	12	539	27.0	77	175	.440	30	79	.380	38	42	.905	7	64	71	3.6	36	0	18	18	8	13	222	11.1
03	PARRISH, Micah	20	20	562	28.1	57	164	.348	24	86	.279	35	46	.761	20	67	87	4.4	57	3	33	18	8	21	173	8.7
05	BUTLER, Lamont	20	20	539	27.0	63	160	.394	19	53	.358	26	48	.542	15	34	49	2.5	50	2	56	34	3	29	171	8.6
12	TRAMMELL, Darrion	20	10	566	28.3	49	137	.358	21	69	.304	23	30	.767	9	39	48	2.4	30	0	67	24	3	25	142	7.1
25	SAUNDERS, Elijah	20	11	414	20.7	41	102	.402	19	63	.302	13	14	.929	23	56	79	4.0	41	0	15	16	10	12	114	5.7
04	PAL, Jay	20	7	336	16.8	30	75	.400	2	15	.133	25	34	.735	30	49	79	4.0	43	0	- 11	14	20	4	87	4.4
21	BYRD, Miles	18	0	256	14.2	26	71	.366	12	43	.279	9	12	.750	6	38	44	2.4	30	0	12	9	9	14	73	4.1
40	HEIDE, Miles	20	0	174	8.7	19	27	.704	0	1	.000	3	9	.333	17	16	33	1.7	27	0	1	7	6	3	41	2.1
08	LAWIN, Cam	2	0	3	1.5	0	0	.000	0	0	.000	0	0	.000	0	0	0	0.0	0	0	0	0	0	0	0	0.0
11	JOHNSON, Demarshay	5	0	12	2.4	0	3	.000	0	0	.000	0	2	.000	1	2	3	0.6	0	0	0	0	1	0	0	0.0
02	ALGER, Cade	3	0	4	1.3	0	0	.000	0	0	.000	0	0	.000	0	0	0	0.0	0	0	0	1	0	0	0	0.0
24	SCHWARZ, Ryan	2	0	3	1.5	0	2	.000	0	2	.000	0	0	.000	0	2	2	1.0	0	0	0	0	0	0	0	0.0
10	DAVIS, BJ	4	0	13	3.3	0	1	.000	0	1	.000	0	1	.000	0	0	0	0.0	3	0	0	0	0	0	0	0.0
	TEAM														36	42	78	3.9	0			12			0	
SAN	DIEGO STATE	20				504	1190	.424	137	435	.315	310	418	.742	243	505	748	37.4	369	6	245	199	79	136	1455	72.8
OPP	ONENTS	20				472	1139	.414	145	460	.315	309	436	.709	218	489	707	35.3	362	12	244	223	75	115	1398	69.9
			_																							
	RE BY PERIODS:		<u>l st</u>		<u>2nd</u>		<u>0T</u>	<u>Total</u>																		
SAN	DIEGO STATE		670		742		43	-1455																		

-1398

WIN/LOSS STATISTICS

762

342

810

OPPONENTS

OPPONENTS

Wins: 25

							TOTAL			3-PTS						REBO	UNDS									
No.	Player	GP	GS	Min	Avg	FG	FGA	Pct	3FG	FGA	Pct	FT	FTA	Pct	Off	Def	Tot	Avg	PF	FO	Α	TO	Blk	Stl	Pts	Avg
13	LEDEE, Jaedon	24	24	762	31.8	182	313	.581	15	30	.500	162	221	.733	81	134	215	9.0	56	1	33	48	16	34	541	22.5
14	WATERS, Reese	25	17	650	26.0	89	213	.418	34	92	.370	49	54	.907	13	74	87	3.5	31	0	32	26	4	14	261	10.4
03	PARRISH, Micah	25	24	699	28.0	87	207	.420	31	99	.313	45	61	.738	24	73	97	3.9	64	0	52	19	13	32	250	10.0
05	BUTLER, Lamont	25	25	687	27.5	93	205	.454	19	68	.279	42	69	.609	14	59	73	2.9	48	0	74	32	7	39	247	9.9
12	TRAMMELL, Darrion	23	11	627	27.3	55	148	.372	27	75	.360	37	47	.787	13	41	54	2.3	37	1	75	30	3	26	174	7.6
25	SAUNDERS, Elijah	25	16	502	20.1	56	136	.412	26	83	.313	21	22	.955	27	66	93	3.7	47	0	22	20	9	10	159	6.4
04	PAL, Jay	25	7	434	17.4	49	99	.495	10	26	.385	39	59	.661	40	72	112	4.5	50	0	21	36	24	6	147	5.9
21	BYRD, Miles	23	0	302	13.1	26	72	.361	14	48	.292	17	19	.895	5	50	55	2.4	25	0	21	21	14	16	83	3.6
40	HEIDE, Miles	25	1	227	9.1	23	38	.605	0	3	.000	5	13	.385	34	31	65	2.6	36	0	3	10	16	7	51	2.0
10	DAVIS, BJ	9	0	58	6.4	1	13	.077	1	11	.091	5	7	.714	0	5	5	0.6	12	0	1	4	1	2	8	0.9
08	LAWIN, Cam	7	0	18	2.6	2	6	.333	1	4	.250	1	2	.500	0	1	1	0.1	0	0	1	0	0	0	6	0.9
11	JOHNSON, Demarshay	12	0	68	5.7	3	6	.500	0	0	.000	0	5	.000	4	8	12	1.0	12	0	1	3	4	3	6	0.5
02	ALGER, Cade	7	0	17	2.4	0	5	.000	0	2	.000	2	2	1.000	1	2	3	0.4	1	0	1	2	0	0	2	0.3
24	SCHWARZ, Ryan	5	0	16	3.2	0	5	.000	0	4	.000	0	0	.000	0	3	3	0.6	0	0	0	3	0	0	0	0.0
32	LOPEZ, Desai	3	0	8	2.7	0	1	.000	0	0	.000	0	0	.000	0	1	1_	0.3	0	0	0	1_	0	0	0	0.0
	TEAM														53	55	108	4.3	0			20			0	
SAN	DIEGO STATE	25				666	1467	.454	178	545	.327	425	581	.731	309	675	984	39.4	419	2	337	275	111	189	1935	77.4
OPP	ONENTS	25				556	1430	.389	176	601	.293	306	424	.722	241	554	795	31.8	484	19	264	323	65	142	1594	63.8
	DE DV DEDIGDS																									
	RE BY PERIODS:		<u>lst</u>		<u>2nd</u>		<u>OT</u>	<u>Total</u>																		
SAN	DIEGO STATE		936		962		37	-1935																		

Losses: 10

-1594

-734

22

							TOTAL			3-PTS						REBO	UNDS									
No.	Player	GP	GS	Min	Avg	FG	FGA	Pct	3FG	FGA	Pct	FT	FTA	Pct	Off	Def	Tot	Avg	PF	FO	Α	TO	Blk	Stl	Pts	Avg
13	LEDEE, Jaedon	10	10	353	35.3	64	127	.504	2	10	.200	57	75	.760	32	38	70	7.0	26	1	12	33	3	6	187	18.7
14	WATERS, Reese	10	6	259	25.9	31	79	.392	12	36	.333	16	18	.889	3	39	42	4.2	21	0	10	10	4	6	90	9.0
05	BUTLER, Lamont	10	10	284	28.4	30	86	.349	-11	33	.333	- 11	21	.524	6	14	20	2.0	30	2	29	20	0	15	82	8.2
12	TRAMMELL, Darrion	10	5	284	28.4	29	74	.392	7	34	.206	13	15	.867	5	22	27	2.7	14	0	33	15	0	14	78	7.8
03	PARRISH, Micah	10	10	269	26.9	27	86	.314	14	54	.259	10	14	.714	9	35	44	4.4	35	3	13	8	3	7	78	7.8
25	SAUNDERS, Elijah	10	5	201	20.1	23	53	.434	- 11	32	.344	2	2	1.000	12	24	36	3.6	18	0	7	7	2	7	59	5.9
21	BYRD, Miles	9	0	144	16.0	16	42	.381	6	22	.273	5	7	.714	7	20	27	3.0	17	0	8	6	5	10	43	4.8
04	PAL, Jay	10	4	170	17.0	10	29	.345	0	7	.000	15	18	.833	- 11	24	35	3.5	23	0	7	8	12	4	35	3.5
40	HEIDE, Miles	10	0	78	7.8	8	10	.800	0	0	.000	2	6	.333	7	7	14	1.4	13	0	0	5	2	1	18	1.8
11	JOHNSON, Demarshay	2	0	4	2.0	0	1	.000	0	0	.000	0	0	.000	1	1	2	1.0	0	0	0	0	0	0	0	0.0
10	DAVIS, BJ	1	0	4	4.0	0	0	.000	0	0	.000	0	0	.000	0	0	0	0.0	0	0	0	0	0	0	0	0.0
	TEAM														11	18	29	2.9	0			2			0	
SAN	DIEGO STATE	10				238	587	.405	63	228	.276	131	176	.744	104	242	346	34.6	197	6	119	114	31	70	670	67.0
OPP	ONENTS	10				251	568	.442	76	221	.344	156	227	.687	110	265	375	37.5	174	3	132	114	46	67	734	73.4
	DE DV DEDIODC		٠.		0 1		0. T																			
	RE BY PERIODS:		<u>1st</u>		2nd		OT	<u>Total</u>																		
SAN	DIEGO STATE		295		364		11	-670																		

2023 CONTINENTAL TIRE MAIN EVENT

Record: 2-0 (Neutral: 2-0)

							TOTAL			3-PTS						REBO	UNDS									
No.	Player	GP	GS	Min	Avg	FG	FGA	Pct	3FG	FGA	Pct	FT	FTA	Pct	Off	Def	Tot	Avg	PF	FO	Α	TO	Blk	Stl	Pts	Avg
13	LEDEE, Jaedon	2	2	77	38.5	20	37	.541	1	3	.333	18	23	.783	12	13	25	12.5	5	0	5	3	1	3	59	29.5
14	WATERS, Reese	2	2	70	35.0	10	20	.500	4	9	.444	8	8	1.000	0	4	4	2.0	4	0	4	1	1	1	32	16.0
03	PARRISH, Micah	2	2	68	34.0	6	14	.429	3	7	.429	- 11	12	.917	0	6	6	3.0	4	0	7	3	1	3	26	13.0
25	SAUNDERS, Elijah	2	2	59	29.5	6	- 11	.545	3	4	.750	5	6	.833	5	8	13	6.5	5	0	1	3	5	1	20	10.0
05	BUTLER, Lamont	2	2	54	27.0	6	15	.400	1	3	.333	2	8	.250	3	3	6	3.0	5	0	7	2	1	5	15	7.5
04	PAL, Jay	2	0	12	6.0	3	8	.375	0	0	.000	1	2	.500	2	1	3	1.5	1	0	1	0	0	0	7	3.5
21	BYRD, Miles	2	0	21	10.5	3	6	.500	1	4	.250	0	1	.000	1	3	4	2.0	4	0	5	0	1	2	7	3.5
12	TRAMMELL, Darrion	2	0	39	19.5	2	9	.222	2	6	.333	1	3	.333	0	5	5	2.5	2	0	8	1	0	0	7	3.5
40	HEIDE, Miles	2	0	21	10.5	3	5	.600	0	0	.000	0	1	.000	4	2	6	3.0	3	0	0	0	1	0	6	3.0
10	DAVIS, BJ	1	0	1	1.0	0	0	.000	0	0	.000	0	0	.000	0	0	0	0.0	0	0	0	0	0	0	0	0.0
08	LAWIN, Cam	1	0	1	1.0	0	0	.000	0	0	.000	0	0	.000	0	0	0	0.0	0	0	0	0	0	0	0	0.0
02	ALGER, Cade	1	0	2	2.0	0	0	.000	0	0	.000	0	0	.000	0	0	0	0.0	0	0	0	1	0	0	0	0.0
	TEAM														3	7	10	5.0	0			3			0	
SAN	DIEGO STATE	2				59	125	.472	15	36	.417	46	64	.719	30	52	82	41.0	33	0	38	17	11	15	179	89.5
OPP	ONENTS	2				57	129	.442	13	47	.277	24	35	.686	24	44	68	34.0	44	2	37	23	5	10	151	75.5

 SCORE BY PERIODS:
 1st
 2nd
 OT
 Total

 SAN DIEGO STATE
 77
 87
 15
 -179

 OPPONENTS
 73
 66
 12
 -151

2023 SOCAL SHOWCASE

Record: 1-0 (Neutral: 1-0)

						TOTAL			3-PTS						REBO	UNDS									
No.	Player	GP GS	Min	Avg	FG	FGA	Pct	3FG	FGA	Pct	FT	FTA	Pct	Off	Def	Tot	Avg	PF	FO	Α	TO	Blk	Stl	Pts	Avg
14	WATERS, Reese	1 1	40	40.0	6	- 11	.545	2	3	.667	10	10	1.000	0	7	7	7.0	0	0	0	1	0	2	24	24.0
13	L <u>E</u> DEE, Jaedon	1 1	42	42.0	6	13	.462	0	2	.000	7	10	.700	2	5	7	7.0	3	0	2	0	1	1	19	19.0
12	TRAMMELL, Darrion	1 0	30	30.0	2	7	.286	1	5	.200	4	4	1.000	0	3	3	3.0	0	0	1	1	0	2	9	9.0
03	PARRISH, Micah	1 1	34	34.0	3	9	.333	1	1	1.000	1	3	.333	0	3	3	3.0	3	0	1	0	0	2	8	8.0
25	SAUNDERS, Elijah	1 1	30	30.0	2	6	.333	1	3	.333	2	2	1.000	1	4	5	5.0	4	0	2	0	0	0	7	7.0
21	BYRD, Miles	1 0	13	13.0	0	4	.000	0	4	.000	4	4	1.000	0	3	3	3.0	1	0	0	1	0	0	4	4.0
04	PAL, Jay	1 0	- 11	11.0	0	1	.000	0	0	.000	2	2	1.000	3	0	3	3.0	1	0	0	2	0	0	2	2.0
40	HEIDE, Miles	1 0	7	7.0	1	1	1.000	0	0	.000	0	0	.000	0	0	0	0.0	0	0	0	0	0	0	2	2.0
05	BUTLER, Lamont	1 1	18	18.0	0	5	.000	0	1_	.000	1	2	.500	1	3	4	4.0	3	0	1	0	0	1	1	1.0
	TEAM													0	3	3	3.0	0			0			0	
SAN	DIEGO STATE	1			20	57	.351	5	19	.263	31	37	.838	7	31	38	38.0	15	0	7	5	1	8	76	76.0
<u>OPP</u>	ONENTS	1			23	72	.319	9	38	.237	12	18	.667	21	31	52	52.0	25	_1_	7	14	_1_	3	67	<u>67.0</u>

 SCORE BY PERIODS:
 1st
 2nd
 OT
 Total

 SAN DIEGO STATE
 39
 24
 13
 -76

 OPPONENTS
 34
 29
 4
 -67

MOUNTAIN WEST TOURNAMENT

Record: 2-1 (Away: 1-0; Neutral: 1-1)

							TOTAL			3-PTS						REBO	UNDS									
No.	Player	GP	GS	Min	Avg	FG	FGA	Pct	3FG	FGA	Pct	FT	FTA	Pct	Off	Def	Tot	Avg	PF	FO	Α	TO	Blk	Stl	Pts	Avg
13	L <u>E</u> DEE, Jaedon	3	3	101	33.7	26	47	.553	2	3	.667	27	35	.771	14	16	30	10.0	10	1	5	7	1	4	81	27.0
05	BUTLER, Lamont	3	3	97	32.3	- 11	29	.379	5	12	.417	8	12	.667	2	6	8	2.7	4	0	9	4	1	1	35	11.7
12	TRAMMELL, Darrion	3	3	97	32.3	7	19	.368	6	11	.545	4	5	.800	1	9	10	3.3	8	0	14	5	0	7	24	8.0
04	PAL, Jay	3	3	77	25.7	9	20	.450	1	5	.200	5	8	.625	9	9	18	6.0	9	0	4	3	5	0	24	8.0
03	PARRISH, Micah	3	3	88	29.3	9	26	.346	2	13	.154	4	6	.667	5	10	15	5.0	6	0	3	1	2	4	24	8.0
14	WATERS, Reese	3	0	58	19.3	8	25	.320	0	7	.000	4	5	.800	3	7	10	3.3	10	0	0	4	2	0	20	6.7
25	SAUNDERS, Elijah	3	0	51	17.0	3	15	.200	1	11	.091	0	0	.000	1	6	7	2.3	3	0	2	0	1	1	7	2.3
40	HEIDE, Miles	3	0	21	7.0	1	2	.500	0	0	.000	1	2	.500	3	4	7	2.3	6	0	0	0	1	1	3	1.0
21	BYRD, Miles	3	0	34	11.3	1	6	.167	1	4	.250	0	0	.000	1	7	8	2.7	4	0	2	2	5	0	3	1.0
11	JOHNSON, Demarshay	1	0	1	1.0	0	0	.000	0	0	.000	0	2	.000	0	0	0	0.0	0	0	0	0	0	0	0	0.0
	TEAM														10	8	18	6.0	0			2			0	
SAN	DIEGO STATE	3				75	189	.397	18	66	.273	53	75	.707	49	82	131	43.7	60	1	39	28	18	18	221	73.7
OPP	ONENTS	3				67	171	.392	18	59	.305	57	81	.704	34	74	108	36.0	62	3	30	25	16	14	209	69.7

SCORE BY PERIODS:	lst	2nd	OT	Total
SAN DIEGO STATE	88	124	9	-221
OPPONENTS	102	101	6	-209

NCAA TOURNAMENT

Record: 1-0 (Neutral: 1-0)

						TOTAL			3-PTS						REBO	UNDS									
No.	Player	GP G	S Min	Avg	FG	FGA	Pct	3FG	FGA	Pct	FT	FTA	Pct	Off	Def	Tot	Avg	PF	FO	Α	TO	Blk	Stl	Pts	Avg
13	LEDEE, Jaedon	1	1 35	35.0	- 11	18	.611	1	1	1.000	9	10	.900	4	4	8	8.0	4	0	0	4	1	1	32	32.0
05	BUTLER, Lamont	1	1 34	34.0	5	9	.556	0	2	.000	5	6	.833	1	2	3	3.0	1	0	4	1	0	4	15	15.0
14	WATERS, Reese	1	0 16	16.0	2	8	.250	1	6	.167	1	2	.500	1	1	2	2.0	0	0	1	1	0	1	6	6.0
25	SAUNDERS, Elijah	1	0 23	23.0	2	4	.500	1	3	.333	0	0	.000	1	2	3	3.0	3	0	0	0	1	0	5	5.0
12	TRAMMELL, Darrion	1	1 32	32.0	1	4	.250	1	2	.500	1	2	.500	3	2	5	5.0	2	0	2	3	1	2	4	4.0
21	BYRD, Miles	1	0 13	13.0	1	3	.333	1	2	.500	0	0	.000	0	2	2	2.0	2	0	0	0	0	1	3	3.0
04	PAL, Jay	1	1 17	17.0	1	3	.333	0	0	.000	0	0	.000	2	2	4	4.0	4	0	0	3	2	0	2	2.0
03	PARRISH, Micah	1	1 25	25.0	1	6	.167	0	2	.000	0	0	.000	0	3	3	3.0	1	0	3	0	0	1	2	2.0
40	HEIDE, Miles	1	0 5	5.0	0	0	.000	0	0	.000	0	0	.000	1	0	1	1.0	3	0	0	0	0	1	0	0.0
	TEAM													1	3	4	4.0	0			1			0	
SAN	DIEGO STATE	1			24	55	.436	5	18	.278	16	20	.800	14	21	35	35.0	20	0	10	13	5	11	69	69.0
OPP	ONENTS	1			20	53	.377	7	20	.350	18	24	.750	14	19	33	33.0	18	2	10	14	2	7	65	65.0

SCORE BY PERIODS:	lst	2nd	Total
SAN DIEGO STATE	35	34	-69
OPPONENTS	29	36	-65

TEAM GAME-BY-GAME

at (17/15) SDSU	12 5 7 2 11 3 6 2 11 3 12 4 5 7 3 3	28-37 65 33-41 74 47-41 88 39-37 76 34-45 79 33-21 54 43-42-15 100
at Brigham Young 11/10 26-61 .426 10-27 .370 12-16 .750 12-30 42 19 13 14 at (rv/rv) SDSU H 28-58 .483 9-24 .375 23-30 .767 12-22 34 19 20 18 Long Beach State 11/14 27-54 .500 7-17 .412 15-20 .750 3-21 24 25 10 18 (rv/rv) SDSU N 29-56 .518 6-14 .429 15-23 .652 13-27 40 14 19 9 vs. (rv/rv) Saint Mary's 11/17 21-61 .344 6-24 .250 6-14 .429 16-17 33 17 10 10 (rv/rv) SDSU N 30-69 .435 9-22 .409 31-41 .756 17-25 42 19 19 8 vs. Washington 11/19 36-68 .529 7-23 .304 18-21 .857 8-27 35 27 27 13	6 2 11 3 12 4 5 7 3 3 10 4 7 2	33-41 74 47-41 88 39-37 76 34-45 79 33-21 54 43-42-15 100
Long Beach State 11/14 27-54 .500 7-17 .412 15-20 .750 3-21 24 25 10 18 (rv/rv) SDSU N 29-56 .518 6-14 .429 15-23 .652 13-27 40 14 19 9 vs. (rv/rv) Saint Mary's 11/17 21-61 .344 6-24 .250 6-14 .429 16-17 33 17 10 10 (rv/rv) SDSU N 30-69 .435 9-22 .409 31-41 .756 17-25 42 19 19 8 vs. Washington 11/19 36-68 .529 7-23 .304 18-21 .857 8-27 35 27 27 13 (rv/rv) SDSU N 20-57 .351 5-19 .263 31-37 .838 7-31 38 15 7 5	12 4 5 7 3 3 10 4 7 2	39-37 76 34-45 79 33-21 54 43-42-15 100
vs. (rv/rv) Saint Mary's 11/17 21-61 .344 6-24 .250 6-14 .429 16-17 33 17 10 10 (rv/rv) SDSU N 30-69 .435 9-22 .409 31-41 .756 17-25 42 19 19 8 vs. Washington 11/19 36-68 .529 7-23 .304 18-21 .857 8-27 35 27 27 13 (rv/rv) SDSU N 20-57 .351 5-19 .263 31-37 .838 7-31 38 15 7 5	3 3 10 4 7 2	33-21 54 43-42-15 100
vs. Washington 11/19 36-68 .529 7-23 .304 18-21 .857 8-27 35 27 27 13 (rv/rv) SDSU N 20-57 .351 5-19 .263 31-37 .838 7-31 38 15 7 5	7 2	
		40-45-12 97
• • • • • • • • • • • • • • • • • • •	8 1 3 1	39-24-13 76 34-29-4 67
at (rv/rv) SDSU H 26-57 .456 8-25 .320 11-16 .688 12-33 45 15 17 14 Point Loma Nazarene 11/27 17-58 .293 9-33 .273 8-9 .889 9-22 31 17 11 12	8 3 6 3	41-30 71 26-25 51
(rv/rv) SDSU A 26-63 .413 8-21 .381 3-4 .750 14-29 43 11 15 10 at UC San Diego 12/1 23-58 .397 10-29 .345 6-7 .857 5-23 28 10 12 4	2 4 5 4	30-33 63 31-31 62
(25/rv) SDSU A 25-62 .403 8-25 .320 15-24 .625 13-19 32 22 10 6 at Grand Canyon 12/5 24-50 .480 8-25 .320 23-31 .742 10-30 40 21 13 13	10 1 6 5	28-45 73 35-44 79
at (25/rv) SDSU H 18-47 .383 8-20 .400 19-22 .864 5-26 31 20 11 13 UC Irvine 12/9 23-57 .404 7-21 .333 9-15 .600 10-24 34 19 9 12	6 3 6 1	33-30 63 24-38 62
at (rv/rv) SDSU H 33-72 .458 7-23 .304 18-20 .900 19-31 50 14 12 13 Saint Katherine 12/19 19-58 .328 10-28 .357 9-9 1.000 5-20 25 16 10 18	8 4 4 2	52-39 91 22-35 57
at (rv/rv) SDSU H 27-60 .450 8-27 .296 12-19 .632 8-25 33 20 14 7 Stanford 12/21 20-49 .408 3-20 .150 17-19 .895 6-26 32 17 11 16	9 3 3 2	34-40 74 32-24 60
(rv/rv) SDSU A 32-64 .500 8-25 .320 12-16 .750 8-25 33 17 9 11 at (13/16) Gonzaga 12/29 25-59 .424 5-19 .263 19-25 .760 11-24 35 13 14 13	5 3 7 2	38-46 84 37-37 74
at (rv/rv) SDSU H 30-57 .526 5-22 .227 9-12 .750 8-31 39 13 13 12 Fresno State 1/3 19-55 .345 4-15 .267 5-15 .333 9-19 28 17 7 12	4 6 4 1	39-35 74 26-21 47
at (rv/rv) SDSU H 22-48 .458 5-16 .313 23-30 .767 11-27 38 17 8 17 UNLV 1/6 23-58 .397 8-30 .267 7-12 .583 11-17 28 24 10 14	9 3 7 3	35-37 72 25-36 61
(19/19) SDSU A 27-57 .474 6-18 .333 21-29 .724 13-24 37 19 10 8 at San Jose State 1/9 23-54 .426 9-27 .333 23-25 .920 8-20 28 23 13 10	4 4 3 0	42-39 81 41-37 78
(19/19) SDSU A 26-64 .406 7-22 .318 11-20 .550 8-29 37 22 15 13 at (rv/rv) New Mexico 1/13 30-68 .441 7-24 .292 21-31 .677 14-33 47 18 12 10	6 1 8 14	37-33 70 40-48 88
at (rv/24) SDSU H 22-53 .415 5-21 .238 22-34 .647 20-24 44 17 6 12 (rv/rv) Nevada 1/17 23-51 .451 6-23 .261 7-17 .412 7-18 25 25 11 14	8 3 8 3	38-33 71 24-35 59
(rv/24) SDSU A 22-51 .431 6-24 .250 16-19 .842 8-26 34 19 6 13 at (rv/) Boise State 1/20 22-56 .393 9-24 .375 14-20 .700 10-22 32 17 11 12	4 4 6 1	31-35 66 34-33 67
at (rv/rv) SDSU H 32-65 .492 8-30 .267 9-13 .692 6-23 29 15 13 2 Wyoming 1/23 23-57 .404 9-25 .360 10-11 .909 10-29 39 14 8 15	10 6 1 1	34-47 81 32-33 65
(rv/rv) SDSU A 27-60 .450 10-23 .435 7-7 1.000 12-19 31 16 14 15 at (rv/rv) Colorado State 1/30 28-52 .538 7-21 .333 16-22 .727 7-21 28 11 18 10	8 2 11 3	29-42 71 37-42 79

2023-24 STATISTICS

TEAM GAME-BY-GAME

Opponent	Site/Date	FG-FGA	Pct	3P-3PA	Pct	FT-FTA	Pct	Off-Def	Tot	PF	AT	TO	ST	BS	1st-2nd	Pts
at (rv/rv) SDSU	H	26-55	.473	9-20	.450	20-28	.714	12-27	39	13	10	11	8	5	42-39	81
(17/17) Utah State	2/3	25-61	.410	6-23	.261	11-13	.846	10-20	30	21	15	12		4	36-31	67
(24/24) SDSU	A	25-49	.510	11-22	.500	16-22	.727	9-20	29	19	14	9	8	5	45-32	77
at Air Force	2/6	21-46	.457	10-20	.500	12-21	.571	8-17	25	19	10	14	7	2	20-44	64
(24/24) SDSU	A	20-49	.408	3-19	.158	23-27	.852	6-26	32	27	10	16	7	3	27-33-6	66
at Nevada	2/9	24-52	.462	3-13	.231	19-32	.594	11-23	34	25	14	16	8	1	30-30-10	70
at (rv/rv) SDSU	H	24-54	.444	5-17	.294	18-25	.720	14-32	46	17	14	16	8	5	30-41	71
(rv/25) Colorado State	2/13	19-53	.358	8-25	.320	9-13	.692	4-20	24	23	12	13	9	3	44-11	55
at (rv/rv) SDSU	H	29-51	.569	7-17	.412	16-23	.696	7-25	32	22	20	20	12	6	39-42	81
(rv/rv) New Mexico	2/16	22-62	.355	5-29	.227	21-23	.913	15-18	33	18	6	19	11	0	28-42	70
(19/19) SDSU	A	24-56	.429	3-19	.158	12-15	.800	8-26	34	19	11	9	6	1	26-37	63
at (rv/rv) Utah State	2/20	25-51	.490	7-22	.318	11-15	.733	4-27	31	14	16	10	3	3	31-37	68
(19/19) SDSU	A	28-67	.418	8-27	.296	9-11	.818	17-35	52	13	13	5	3	9	42-31	73
at Fresno State	2/24	14-57	.246	5-27	.185	8-12	.667	11-23	34	11	3	7	4	4	16-25	41
at (20/19) SDSU	H	25-58	.431	5-20	.250	17-22	.773	13-27	40	6	18	10	5	4	29-43	72
San Jose State	2/27	27-61	.443	9-29	.310	1-2	.500	8-23	31	20	10	10	3	5	22-42	64
(21/19) SDSU	A	18-64	.281	11-33	.333	11-15	.733	20-16	36	20	14	8	10	4	28-30	58
at UNLV	3/5	20-50	.400	8-18	.444	14-21	.667	14-28	42	12	11	14	7	10	33-29	62
at (21/19) SDSU	H	30-67	.448	6-25	.240	11-17	.647	12-28	40	18	16	11	5	4	31-41-5	77
(rv/rv) Boise State	3/9	28-64	.438	11-27	.407	12-19	.632	13-24	37	20	13	11	5	2	33-39-7	79
(rv/rv) [5] SDSU	A	26-71	.366	6-23	.261	16-26	.615	25-25	50	20	12	13	9	4	22-43-9	74
at [4] UNLV	3/14	21-52	.404	7-19	.368	22-29	.759	9-22	31	23	9	13	4	7	27-38-6	71
(rv/rv) [5] SDSU	N	29-62	.468	8-23	.348	20-30	.667	14-29	43	23	14	5	6	6	36-50	86
vs. (18/18) [1] Utah State	3/15	22-55	.400	5-20	.250	21-32	.656	10-25	35	22	10	8	3	4	39-31	70
(rv/rv) [5] SDSU	N	20-56	.357	4-20	.200	17-19	.895	10-28	38	17	13	10	3	8	30-31	61
vs. (rv/rv) [6] New Mexico		24-64	.375	6-20	.300	14-20	.600	15-27	42	17	11	4	7	5	32-31	6
(24/25) [5] SDSU	N	24-55	.436	5-18	.278	16-20	.800	14-21	35	20	10	13	11	5	35-34	69
vs. [12] UAB		20-53	.377	7-20	.350	18-25	.750	14-19	33	18	10	14	7	2	29-36	65

INDIVIDUAL GAME-BY-GAME (POINTS/REBOUNDS/ASSISTS)

0	0 Magoon	2 Cade	3 Micah	4 Jay	5 Lamont	8 Cam	10 BJ	11 Demarshay	12 Darrion	13 Jaedon	14 Reese	21 Miles	24 Ryan	25 Elijah	32 Desai	40 Miles	42 Ryan
Opponent CAL STATE FULLERTON	Gwath INJ	Alger INJ	Parrish 17/6/3	Pal 3/1/1	8/4/7	Lawin 0/0/1	Davis 0/0/0	Johnson Jr. 0/2/0	Trammell INJ	LeDee 27/10/1	Waters 15/3/3	Byrd 1/3/2	Schwarz 0/0/0	Saunders 9/5/1	Lopez DNP	Heide 3/5/0	Radd DNP
at Brigham Young	DNT	DNT	5/6/1	2/2/1	9/0/3	DNP	0/0/0	INJ	7/1/0	21/7/1	15/4/2	I/3/2 INJ	DNP	6/4/2	DNT	0/1/0	DNT
LONG BEACH STATE	INJ	INJ	13/5/2	2/2/1	14/2/4	DNP	0/0/0	INT	4/2/6	27/11/2	15/2/1	INJ	INJ	11/6/0	DNP	2/2/2	DNP
#vs. Saint Mary's	DNT	0/0/0	13/3/2	2/2/0	8/3/3	0/0/0	0/0/0	INT	4/2/4	25/8/2	19/4/2	2/2/4	DNT	4/5/0	DNT	4/4/0	DNT
#vs. Washinaton	DNT	DNP	15/1/3	5/1/1	7/3/4	DNP	DNP	INI	3/3/4	34/17/3	13/0/2	5/2/1	DNT	16/8/1	DNT	2/2/0	DNT
^vs. California	INJ	DNP	8/3/1	2/3/0	1/4/1	DNP	DNP	DNP	9/3/1	19/7/2	24/7/0	4/3/0	INJ	7/5/2	DNT	2/0/0	DNT
POINT LOMA NAZARENE	INJ	0/0/0	5/5/4	6/3/1	10/3/3	0/0/0	2/0/0	0/1/0	8/3/5	15/13/0	14/4/2	3/1/0	INJ	4/4/2	0/0/0	4/1/0	DNP
at UC San Diego	INJ	DNP	15/10/1	0/2/0	10/3/3	DNP	DNP	DNP	4/3/5	13/10/2	4/4/0	INJ	DNP	13/5/1	DNP	4/1/1	DNP
at Grand Canyon	INJ	DNT	10/3/1	2/2/1	6/1/6	DNP	DNP	0/2/0	11/1/1	24/10/0	11/4/1	2/3/0	DNP	5/2/0	DNT	2/1/0	DNT
UC IRVINE	INJ	INJ	14/5/3	15/4/2	2/1/2	DNP	DNP	2/0/1	10/2/1	INJ	11/12/1	2/0/0	DNP	7/4/2	DNP	0/3/0	DNP
SAINT KATHERINE	INJ	2/2/1	7/2/1	10/3/0	6/1/3	6/0/0	5/2/1	2/8/0	10/0/0	17/6/0	15/1/2	3/6/1	0/1/0	4/3/3	0/1/0	4/9/0	DNP
STANFORD	INJ	DNP	10/5/3	6/2/0	18/0/4	DNP	DNP	0/0/0	6/1/2	16/4/2	8/3/3	8/2/0	DNP	2/5/0	DNP	0/7/0	DNP
at Gonzaga	INJ	DNP	2/1/1	4/4/0	4/2/1	DNP	DNP	DNP	17/1/1	20/7/3	22/5/2	9/4/0	DNP	4/5/1	DNT	2/2/0	DNT
*FRESNO STATE	INJ	0/0/0	11/7/2	6/6/2	11/1/4	0/1/0	1/2/0	0/0/0	9/4/0	21/1/2	0/2/0	3/2/2	0/0/0	7/4/1	DNP	5/4/0	DNP
*UNLV	DND	DNP	14/2/0	7/6/0	5/0/3	DND	DNP	0/0/0	10/2/1	20/11/0	4/3/2	7/4/0	DNP	5/2/2	DNP	0/2/0	DNP
*at San Jose State	DND	DNP	13/1/3	10/9/0	16/2/1	DNT	DNP	DNP	0/0/2	31/10/2	7/1/1	0/3/0	DNP	2/5/1	DND	2/1/0	DNT
*at New Mexico	DND	DNP	6/5/1	4/4/0	7/0/5	DNT	DNP	DNP	12/2/3	15/6/4	6/9/0	13/3/0	DNT	5/4/2	DNT	2/2/0	DNT
*NEVADA	DND	DNP	8/3/2	8/10/0	10/4/3	DNP	DNP	DNP	DND	22/12/0	14/7/1	7/3/0	DNP	2/2/0	DNP	0/0/0	DNP
*at Boise State	DND	DNP	7/5/0	6/3/0	9/4/2	DNT	DNP	0/0/0	9/6/2	13/8/1	10/3/1	4/1/0	DNP	3/4/0	DNT	5/0/0	DNT
*WYOMING	DND	DNP	9/3/2	0/1/1	23/5/4	DNP	DNP	2/0/0	12/3/1	17/7/1	6/0/0	3/1/2	DNP	9/5/2	DNP	0/1/0	DND
*at Colorado State	DND	DNT	9/3/0	2/0/1	16/5/4	DNP	DNP	DNP	3/3/4	13/7/2	17/4/0	9/2/2	DNP	2/3/1	DNT	0/1/0	DNT
*UTAH STATE	DND	DNP	14/2/0	16/7/0	7/2/4	DNP	DNP	DNP	12/2/3	16/9/2	7/2/1	0/4/0	DNP	8/1/0	DNP	1/4/0	DND
*at Air Force	DND	DNP	14/1/2	1/5/2	11/3/1	DNT	0/0/0	0/0/0	6/2/4	17/9/2	15/4/2	3/1/0	0/1/0	7/2/1	DNT	6/0/0	DNT
*at Nevada	DNT	DNP	9/10/4	3/2/0	5/0/0	DNT	DNP	DNP	11/2/4	20/7/1	7/3/1	0/2/0	DNT	6/3/0	DNT	5/2/0	DNT
*COLORADO STATE	DND	0/1/0	5/5/3	3/7/2	11/10/1	0/0/0	0/1/0	0/0/0	11/3/5	27/6/0	4/6/2	5/1/0	DNP	5/2/1	0/0/0	0/1/0	DND
*NEW MEXICO	DND	DNP	7/3/4	6/7/2	13/2/1	DNP	DNP	DNP	7/4/4	23/3/2	8/1/1	3/2/6	DNP	12/3/0	DNP	2/3/0	DND
*at Utah State	DND	DNP	2/3/2	4/6/1	0/2/0	DNP	DNP	DNP	6/0/3	23/6/0	11/3/3	10/3/2	DNP	5/5/0	DNT	2/3/0	DNT
*at Fresno State	DNT	0/0/0	10/7/1	14/5/0	2/5/3	0/0/0	0/0/0	0/1/0	7/2/6	22/11/2	12/3/0	3/3/0	0/1/0	3/3/1	DNT	0/5/0	DNT
*SAN JOSE STATE	DND	DNP	9/0/1	3/3/1	7/3/3	DNP	DNP	DNP	0/4/8	27/11/0	5/6/3	6/4/2	DNP	10/2/0	DNP	5/1/0	DND
*at UNLV	DND	DNP	11/5/2	0/7/0	10/2/4	DNP	DNP	DNP	5/2/7	12/7/0	3/1/0	3/2/1	DNP	14/6/0	DNT	0/0/0	DNT
*BOISE STATE	DND	DNP	12/1/2	4/6/2	13/6/2	DNP	DNP	DNP	11/3/5	21/6/1	3/6/2	2/5/2	DNP	9/2/0	DNP	2/3/0	DND
+at [4] UNLV (MWC-QF)	DND	DNP	2/5/1	10/9/1	12/3/3	DNP	DNP	DNP	11/3/5	34/16/1	2/0/0	3/0/1	DNP	0/2/0	DNP	0/3/0	DND
+vs. [1] Utah State (MWC-SF)	DND	DNP	15/7/2	6/6/2	16/5/3	DNP	DNP	0/0/0	10/0/5	22/8/2	11/5/0	0/2/0	DNP	3/2/0	DNP	3/3/0	DND
+vs. [6] New Mexico (MWC-CH)	DND	DNP	7/3/0	8/3/1	7/0/3	DNP	DNP	DNP	3/7/4	25/6/2	7/5/0	0/6/1	DNP	4/3/2	DNP	0/1/0	DND
&vs. [12] UAB (MWC-1R)	DND	DNP	2/3/3	2/4/0	15/3/4	DNP	DNP	DNP	4/5/2	32/8/0	6/2/1	3/2/0	DNP	5/3/0	DNT	0/1/0	DNT

Red indicates players started. DNP — Did Not Play-Coach's Decision. DND - Did Not Dress. DNT - Did Not Travel. INJ — Did Not Play-Injured. SUSP - Suspension. Caps denotes home game. # - Continental Tires Main Event (T-Mobile Arena; Las Vegas, Nev.). ^ - SoCal Showcase (The Pavillion; San Juan Capistrano, Calif.). * - Mountain West Game. + - Mountain West Men's Basketball Championship (Thomas & Mack Center; Las Vegas, Nevada). & - NCAA First & Second Round (Spokane, Wash.).

STARTING LINEUPS

F	F	G	G	G	W-L	Record As SDSU Starter	Season	Career*
LeDee	Saunders	Waters	Parrish	Butler	13-5	Lamont Butler	25-10	76-24
LeDee	Pal	Trammell	Parrish	Butler	6-4	Miles Heide	1-0	1-0
LeDee	Parrish	Waters	Trammell	Butler	2-1	Jaedon LeDee	24-10	25-10
LeDee	Saunders	Trammell	Parrish	Butler	2-0	Jay Pal	7-4	7-4
Heide	Saunders	Waters	Parrish	Butler	1-0	Micah Parrish	24-10	25-10
LeDee	Pal	Waters	Trammell	Butler	1-0	Elijah Saunders	16-5	16-5
						Darrion Trammell	9-5	41-13
						Reese Waters	17-6	17-6

^{* -} Aztec career

2023-24 STATISTICS

INDIVIDUAL SUPERLATIVES

Category	San Diego State	Opponent
Points Scored	34 - 2x; last: Jaedon LeDee at UNLV (3-14-24)	29, Dedan Thomas Jr., UNLV (3-14-24)
Field Goals	11 - 2x; last: Jaedon LeDee vs. UAB (3-22-24)	10 - 2x; last: Jaelen House, New Mexico (3-16-24)
Field Goals Attempted	21, Jaedon LeDee at UNLV (3-14-24)	22, Jaelen House, New Mexico (3-16-24)
Highest FG Percentage (min. 5 made)	1.000 (5-of-5), Jay Pal vs. *Utah State (2-3-24)	.833 (5-of-6), Beau Becker, *Air Force (2-6-24)
Highest FG Percentage (min. 10 made)	.714 (10-14) - 2x; last: Jaedon LeDee vs. *Colorado State (2-13-24)	.476 (10-21), Dedan Thomas Jr., UNLV (3-14-24)
3-Point Field Goals Made	5 - 2x; last: Reese Waters at *Air Force (2-6-24)	5 -5x; last: Myron Amey Jr., *San Jose State (2-27-24)
3-Point Field Goals Attempted	8 - 4x; last: Micah Parrish vs. *Boise State (3-8-24)	11 - 2x; last: Keylan Boone, *UNLV (3-5-24)
3-Point Field Goal Percentage (min. 4 made)	.833 (5-of-6), Micah Parrish vs. Cal State Fullerton (11-6-23)	1.000 (4-of-4), Beau Becker, *Air Force (2-6-24)
3-Point Field Goal Percentage (min. 5 made)	.833 (5-of-6), Micah Parrish vs. Cal State Fullerton (11-6-23)	.714 (5-of-7), Luke Smith, Point Loma Nazarene (11-27-23)
Free Throws	14 - 2x; last: Jaedon LeDee at *San Jose State (1-9-24)	9, Ray Harrison, Grand Canyon (12-5-23)
Free Throws Attempted	19, Jaedon LeDee at San Jose State (1-9-24)	12, Kenan Blackshear, *Nevada (2-9-24)
Free Throw Percentage (min. 7 made)	1.000 (11-of-11) - 3x; last: Jaedon LeDee vs. New Mexico (3-16-24)	1.000 (7-of-7) - 3x; last: lan Martinez, *Utah State (3-15-24)
Free Throw Percentage (min. 10 made)	1.000 (11-of-11) - 3x; last: Jaedon LeDee vs. New Mexico (3-16-24)	
Offensive Rebounds	9, Jaedon LeDee vs. Washington (11-19-23)	9, JT Toppin, *New Mexico (1-13-24)
Defensive Rebounds	12, Reese Waters vs. UC Irvine (12-9-23)	10, Fardaws Aimaq, California (11-25-23)
Total Rebounds	17, Jaedon LeDee vs. Washington (11-19-23)	18, Fardaws Aimaq, California (11-25-23)
Assists	8, Darrion Trammell vs. *San Jose State (2-27-24)	13, Paul Mulcahy, Washington (11-19-23)
Blocked Shots	4 - 2x; last: Miles Byrd vs. *New Mexico (2-16-24)	5 - 2x; last: JT Toppin, Nelly Joseph, *New Mexico (1-13-24)
Steals	5 - 2x; last: Darrion Trammell at UNLV (3-14-24)	4 - 5x; last: Jalen House, *New Mexico (2-16-24)
Minutes Played	42:22, Jaedon LeDee vs. California (11-25-23)	45:00, Keylan Boone, UNLV (3-14-24)

TEAM SUPERLATIVES

				_
SDSU High	SDSU Low	Category	Opponent High	Opponent Low
100, vs. Washington (11-19-23)	58, at *UNLV (3-5-24)	Points Scored	97, Washington (11-19-23)	41, *Fresno State (1-24-24)
33, vs. Saint Katherine (12-19-23)	18 - 2x; last: at *UNLV (3-5-24)	Field Goals	36, Washington (11-19-23)	14, *Fresno State (1-24-24)
72, vs. Saint Katherine (12-19-23)	47, vs. UC Irvine (12-9-23)	Field Goals Attempted	72, California (11-25-23)	46, *Air Force (2-6-24)
.569, vs. *New Mexico (2-16-24)	.281, at *UNLV (3-5-24)	FG Percentage	.538, *Colorado State (1-30-24)	.246, *Fresno State (1-24-24)
11 - 2x; last: at *UNLV (3-5-24)	3 - 2x; last: at *Utah State (2-20-24)	3-Point Field Goals Made	11, *Boise State (3-8-24)	3 - 2x; last: *Nevada (2-9-24)
33, at *UNLV (3-5-24)	14, vs. Saint Mary's (11-17-23)	3-Point Field Goals Attempted	38, California (11-25-23)	13, *Nevada (2-9-24)
.500, at *Air Force (2-6-24)	.158 - 2x; last: at *Utah State (2-20-24)	3-Point Field Goal Percentage	.500, *Air Force (2-6-24)	.150, Stanford (12-21-23)
31 - 2x; last: vs. California (11-25-23)	3, at UC San Diego (12-1-23)	Free Throws Made	23 - 2x; last: *San Jose State (1-9-24)	1, *San Jose State (2-27-24)
41, vs. Washington (11-19-23)	4, at UC San Diego (12-1-23)	Free Throws Attempted	32, 2x; last: Utah State (3-15-24)	2, *San Jose State (2-27-24)
1.000, at *Colorado State (1-30-24)	.550, at *New Mexico (1-13-24)	Free Throw Percentage	1.000, Saint Katherine (12-19-23)	.333, *Fresno State (1-3-24)
25, at UNLV (3-14-24)	5, vs. UC Irvine (12-9-23)	Offensive Rebounds	21, California (11-25-23)	3, Long Beach State (11-14-23)
35, at *Fresno State (2-24-24)	16, at *UNLV (3-5-24)	Defensive Rebounds	33, *New Mexico (1-13-24)	17 - 3x; last: *Air Force (2-6-24)
52, at *Fresno State (2-24-24)	29 - 2x; last: at *Air Force (2-6-24)	Total Rebounds	52, California (11-25-23)	24 - 2x,; last: *Colorado State (2-13-24)
27, at *Nevada (2-9-24)	6, vs. *San Jose State (2-27-24)	Fouls	27, Washington (11-19-23)	10, UC San Diego (12-1-23)
1 - 8x; last vs. Utah State (3-15-24)	0 - 24x; last: at *UNLV (3-5-24)	Fouled Out	2 -5x; last: vs. *UAB (3-22-24)	0 - 17x; last: *UNLV (3-5-24)
20 - 2x; last: vs. *New Mexico (2-16-24)	6 - 2x; last: at *Boise State (1-20-24)	Assists	27, Washington (11-19-23)	3, *Fresno State (1-24-24)
20, vs. *New Mexico (2-16-24)	2, vs. *Wyoming (1-23-24)	Turnovers	19, *New Mexico (2-16-24)	4 - 2x; last: New Mexico (3-16-24)
9, at *Fresno State (2-24-24)	1 - 4x; last: at *Utah State (2-20-24)	Blocked Shots	14, *New Mexico (1-13-24)	0 - 2x; last: *New Mexico (2-16-24)
12 - 2x; last: *New Mexico (2-16-24)	2, at UC San Diego (12-1-23)	Steals	12, Long Beach State (11-14-23)	3 - 6x; last: *San Jose State (2-27-24)
	•		· •	
52 (1st), vs. Saint Katherine (12-19-23)	22 (1st), at UNLV (3-14-24)	Points/Half	48 (2nd), *New Mexico (1-13-24)	11 (2nd), *Colorado State (2-13-24)
.700 (1st), at *Air Force (2-6-24)	.222 (2nd), vs. California (11-25-23)	FG Percentage/Half	.600 (2nd), Grand Canyon (12-5-23)	.120 (2nd), *Colorado State (2-13-24)
5 - 2x; last: vs. Utah State (3-15-24)	2 - 5x; last: vs. *San Jose State (2-27-24)	Double-Figure Scorers	6, *Boise State (3-8-24)	1, *Fresno State (1-3-24)
+25, vs. Saint Katherine (12-19-23)	-14, vs. California (11-25-23)	Rebound Margin	+14, California (11-25-23)	-25, Saint Katherine (12-19-23)
+30, vs. Saint Katherine (12-19-23)	-14, vs. *Colorado State (2-13-24)	Halftime Scoring Margin	+14, *Colorado State (2-13-24)	-30, Saint Katherine (12-19-23)

BIGGEST LEADS/TIME IN LEAD/SPECIALTY STATISTICS

				SDSU Big	Opp Big			SDSU in	Opp in		Pa	int	Off	TOs	2nd	l Ch.	Ве	nch
Date	Opponent	SDS	SU Result	Lead	Lead	Ties	LC	Lead	Lead	Tied	SD	Орр	SD	Орр	SD	Орр	SD	Орр
Nov. 6	CAL STATE FULLERTON	W	83-57	27	0	1	0	! 39:18	0:00	0:42	36	30	22	16	7	12	7	17
Nov. 10	at Brigham Young	L	65-74	7	11	6	9	16:49	20:07	3:04	22	26	10	11	8	6	9	42
Nov. 14	LONG BEACH STATE	W	88-76	16	0	1	0	! 38:19	0:00	1:41	38	34	19	20	13	5	8	27
Nov. 17	#vs. Saint Mary's	W	79-54	28	6	6	8	22:38	14:01	3:21	44	30	11	11	12	11	12	11
Nov. 19	#vs. Washington	ot-W	100-97	12	7	11	13	22:45	15:46	6:29	28	46	22	13	17	12	15	17
Nov. 25	^vs. California	ot-W	76-67	12	5	7	5	35:34	2:58	6:28	14	26	15	8	7	8	17	11
Nov. 27	POINT LOMA NAZARENE	W	71-51	26	4	0	1	! 35:30	3:06	1:24	36	14	14	4	4	5	23	8
Dec. 1	at UC San Diego	W	63-62	2	14	6	3	0:28	35:38	3:54	32	18	10	13	13	0	8	10
Dec. 5	at Grand Canyon	L	73-79	3	13	7	10	4:17	32:58	2:45	20	26	11	5	9	16	17	3
Dec. 9	UC IRVINE	W	63-62	16	6	4	5	24:05	13:10	2:45	18	30	10	13	9	20	29	26
Dec. 19	SAINT KATHERINE	W	91-57	37	7	1	1	34:15	4:34	1:11	46	12	33	2	19	2	42	4
Dec. 21	STANFORD	W	74-60	15	5	9	10	22:52	11:16	5:52	32	28	15	6	10	4	20	10
Dec. 29	at Gonzaga	W	84-74	15	8	8	6	! 24:11	12:49	3:00	40	36	21	19	10	11	32	11
Jan. 3	*FRESNO STATE	W	74-47	31	2	0	3	! 38:33	0:39	0:48	38	30	18	12	9	9	24	15
Jan. 6	*UNLV	W	72-61	16	0	0	0	! 39:11	0:00	0:49	28	28	13	19	10	11	18	12
Jan. 9	*at San Jose State	W	81-78	8	3	14	15	23:08	8:42	8:10	38	24	14	6	18	9	12	9
Jan.13	*at New Mexico	L	70-88	12	22	1	3	13:16	25:00	11:44	32	38	11	16	12	15	31	18
Jan. 17	*NEVADA	W	71-58	16	2	2	1	! 36:22	1:57	1:41	30	28	19	12	18	15	15	10
Jan. 20	*at Boise State	L	66-67	3	10	4	10	3:01	34:47	2:12	24	22	12	11	8	8	24	10
Jan. 23	*WYOMING	W	81-65	18	5	7	14	25:47	8:31	5:42	34	22	19	0	3	9	17	2
Jan. 30	*at Colorado State	L	71-79	1	14	0	2	0:16	39:00	0:44	22	30	13	14	13	10	14	8
Feb. 3	*UTAH STATE	W	81-67	15	7	4	4	! 26:10	11:02	2:38	22	32	15	11	13	8	23	6
Feb. 6	*at Air Force	W	77-64	25	3	3	1	! 34:33	2:48	2:39	26	22	18	6	8	8	17	15
Feb. 9	*at Nevada	ot-L	66-70	4	7	8	2	4:50	35:14	4:56	22	30	11	12	6	15	14	10
Feb. 13	*COLORADO STATE	W	71-55	16	14	2	4	9:43	29:39	0:38	34	20	14	6	11	6	13	4
Feb. 16	*NEW MEXICO	W	81-70	13	3	1	1	! 33:09	5:28	1:23	34	32	25	26	12	10	25	15
Feb. 20	*at Utah State	L	63-68	3	10	5	6	2:34	32:34	4:52	26	36	20	7	10	9	28	6
Feb. 24	*at Fresno State	W	73-41	32	0	0	0	! 38:43	0:00	1:17	28	12	8	3	14	8	18	2
Feb. 27	*SAN JOSE STATE	W	72-64	17	5	3	5	25:56	10:32	3:32	40	30	19	18	11	8	23	13
March 5	*at UNLV	L	58-62	0	17	1	0	0:00	36:59	3:01	12	22	16	8	16	11	20	9
March 8	*BOISE STATE	ot-L	77-79	7	10	5	12	17:51	22:08	5:01	44	34	13	12	15	16	16	19
March 14	1 at [4] +UNLV (QF)	ot-W	74-71	10	10	6	5	18:26	23:08	3:26	32	20	16	13	20	8	5	17
	vs. [1] +Utah State (SF)	W	86-70	16	17	7	7	19:01	17:42	3:17	26	26	13	2	20	15	17	10
	vs. [6] +New Mexico (CH)	L	61-68	4	14	7	8	6:38	30:24	2:58	20	28	0	14	6	18	11	1
	2 vs. [12] &UAB (NCAA-1R)	W	69-65	12	3	4	2	32:28	4:25	3:07	30	22	17	5	12	9	14	12

LARGEST LEADS/DEFICITS

LEADS AND DEFICITS	SEASON	MOUNTAIN WEST GAME
SDSU Biggest Halftime Lead	30, vs. Saint Katherine (12-19-23)	26, at Fresno State (1-24-24)
SDSU Biggest Halftime Lead Lost	9, vs. UC Irvine (12-9-23)	14, vs. Nevada (1-17-24)
SDSU Biggest Halftime Lead Lost in a Loss		
SDSU Biggest Halftime Deficit	14, vs. Colorado State (2-13-24)	14, vs. Colorado State (2-13-24)
SDSU Biggest Halftime Deficit Overcome	14, vs. Colorado State (2-13-24)	14, vs. Colorado State (2-13-24)
SDSU Biggest Halftime Deficit Overcome for Victory	14, vs. Colorado State (2-13-24)	14, vs. Colorado State (2-13-24)
SDSU Biggest Lead	37, vs. Saint Katherine (12-19-23)	32, at Fresno State (1-24-24)
SDSU Biggest Lead Lost	16, vs. UC Irvine (12-9-23)	14, vs. Nevada (1-17-24)
SDSU Biggest Lead Lost in a Loss	12, at New Mexico (1-13-24)	12, at New Mexico (1-13-24)
SDSU Biggest Deficit	17, vs. Utah State (3-15-24)	22, at New Mexico (1-13-24)
SDSU Biggest Deficit Overcome	17, vs. Utah State (3-15-24)	14, vs. Colorado State (2-13-24), at Colorado State (1-30-24)
SDSU Biggest Deficit Overcome in a Victory	17, vs. Utah State (3-15-24)	14, vs. Colorado State (2-13-24)

2023-24 STATISTICS

LARGEST SAN DIEGO STATE RUNS (runs of at least 10-0)

Date	Opponent	Run	нт	ime Elapsed	SDSU First Scored	Opponent Scored	SDSU FGM-A	SDSU 3FG-A			Opp. 3FG-A	Opp. FTM-A	San Diego State Points By:
Nov. 6	CAL STATE FULLERTON	14-0	lst	4:42	19:18	14:36	5-8	2-4	2-3	0-9	0-5	0-0	LeDee 6, Saunders, 5, Waters 3
Nov 14	LONG BEACH STATE	10-0	lst	1:56	12:14	10:18	4-4	2-2	0-1	0-2	0-0	0-0	Butler 5, Parrish 3, Pal 2
Nov. 17	#vs. Saint Mary's	11-0	2nd	3:28	16:38	13:10	4-5	1-1	2-2	0-4	0-3	0-1	LeDee 8, Waters 3
	,	14-0	2nd	3:47	6:49	3:02	5-5	1-1	0-0	0-7	0-4	0-0	LeDee 5, Trammell 3, Butler 2,
													Saunders 2, Waters 2
Nov. 27	POINT LOMA NAZARENE	14-0	1st	3:59	17:35	13:36	6-7	4-4	0-0	0-6	0-5	0-0	Waters 8, LeDee 5, Butler 3
		10-0	2nd	6:22	11:29	5:07	4-11	4-7	0-0	0-10	0-5	0-0	Trammell 5, Waters 3, Butler 2
Dec. 1	at UC San Diego	13-0	2nd	5:13	6:57	1:46	5-7	2-3	1-1	0-8	0-4	0-0	Butler 8, Parrish 3, LeDee 2
Dec. 9	UC IRVINE	11-0	1st/2nd	4:26	1:27/1st	17:01/2nd	3-6	1-2	2-2	0-8	0-5	0-0	Saunders 7, Johnson Jr. 2, Trammell 2
Dec. 19	SAINT KATHERINE	20-0	1st	6:54	11:22	4:28	9-18	2-6	0-0	0-9	0-6	0-0	Waters 8, Heide 4, Pal 4, LeDee 2,
													Saunders 2
		12-0	1st/2nd	5:01	3:10/1st	18:09/2nd	3-6	0-1	6-7	0-5	0-1	0-0	Waters 4, Butler 2, Pal 2, Saunders 2,
													Trammell 2
Dec. 21	STANFORD	11-0	2nd	4:16	18:37	14:21	5-8	0-2	1-2	0-5	0-3	0-0	LeDee 5, Waters 4, Butler 2
Dec. 29	at Gonzaga	10-0	1st	2:17	13:22	11:05	3-4	2-2	2-2	0-2	0-1	0-0	Trammell 6, LeDee 2, Parrish 2
		11-0	1st/2nd	2:55	1:25/1st	18:30/2nd	5-7	1-3	0-0	0-4	0-2	0-0	Butler 4, Trammell 3, Saunders 2,
													Waters 2
Jan. 3	*FRESNO STATE	12-0	2nd	3:50	18:08	14:18	5-5	1-1	1-1	0-6	0-2	0-0	Butler 7, LeDee 5
Jan. 6	*UNLV	10-0	1st	4:01	16:36	12:35	3-5	1-2	3-3	0-7	0-4	0-0	LeDee 4, Butler 3, Byrd 3
Jan. 17	*NEVADA	10-0	1st	5:17	19:06	13:49	4-7	1-1	1-2	0-6	0-6	0-0	Parrish 6, Butler 2, LeDee 2
Jan. 30	*at Colorado State	10-0	1st	1:31	9:29	7:58	4-4	2-2	0-0	0-2	0-1	0-0	Waters 5, Trammell 3, Byrd 2
Feb. 6	*at Air Force	10-0	1st	2:22	14:54	12:32	3-4	1-1	3-3	0-1	0-0	0-0	Parrish 3, Trammell 3, Heide 2,
													Saunders 2
		13-0	1st	4:58	10:07	5:09	5-6	1-2	2-3	0-6	0-1	0-0	LeDee 6, Butler 4, Waters 3
Feb. 13	*COLORADO STATE	14-0	2nd	5:30	9:03	4:33	4-6	1-3	5-6	0-4	0-2	0-0	Parrish 5, LeDee 4, Trammell 3, Butler 2
Feb. 24	*at Fresno State	12-0	1st	3:31	18:43	15:12	5-8	2-2	0-0	0-5	0-5	0-0	LeDee 5, Parrish 5, Pal 2
		12-0	1st	5:05	14:24	9:19	4-5	2-3	2-2	0-6	0-3	0-1	LeDee 6, Byrd 3, Saunders 3
March 5	*at UNLV	10-0	1st	1:26	5:57	4:31	3-3	2-2	2-2	0-0	0-0	0-0	Butler 5, Saunders 3, LeDee 2
March 8	*BOISE STATE	11-0	2nd	3:07	16:52	13:45	4-4	0-0	1-1	0-3	0-1	0-0	LeDee 6, Trammell 3, Parrish 2
March 14	at +UNLV	12-0	2nd	2:57	17:15	13:18	5-7	2-3	0-0	0-4	0-0	0-0	Trammell 6, LeDee 4, Pal 2

Caps denotes home game. D - Game what was played during the day. # - Continental Tires Main Event (T-Mobile Arena; Las Vegas, Nev.). ^ - SoCal Showcase (The Pavillion; San Juan Capistrano, Calif.). * — Mountain West Game. + - Mountain West Men's Basketball Championship (Thomas & Mack Center; Las Vegas, Nevada).

MISCELLANEOUS STATISTICS

	SDSU Team	Leader		Games With					Double-Doubles-	
SEASON	Points	Rebounds	Assists	10+ Pts	20+Pts	30+Pts	10+Rebs	10+Ast	Point/Reb.	Point/Ast.
ALGER, Cade										
BUTLER, Lamont	2	2	16	18	1		1		1	
BYRD, Miles			2	2						
DAVIS, BJ										
GWATH, Magoon										
HEIDE, Miles		2								
JOHNSON JR., Demarshay										
LAWIN, Cam										
LEDEE, Jaedon	26	26	2	34	22	4	12		12	
PAL, Jay	2	4		6			1			
PARRISH, Micah	1	3	4	16			2		1	
RAAD, Ryan										
SAUNDERS, Elijah	1		2	6						
SCHWARZ, Ryan										
TRAMMELL, Darrion		1	17	13						
WATERS, Reese	4	4	1	18	2		1	·	1	

CAREER	SDSU/Tean	1 Leader		Games With -					Double-Doubles	
CAREER	Points	Rebounds	Assists	10+ Pts	20+Pts	30+Pts	10+Rebs	10+Ast	Point/Reb.	Point/Ast.
ALGER, Cade										
BUTLER, Lamont	8	2	41	43	2		1		1	
BYRD, Miles			2	2						
DAVIS, BJ										
GWATH, Magoon										
HEIDE, Miles		2								
JOHNSON JR., Demarshay										
LAWIN, Cam										
LEDEE, Jaedon	32	45	3	53	25	4	16		14	
PAL, Jay	11	26	3	33	3		9		7	
PARRISH, Micah	7	17	8	59	3		7		5	
RAAD, Ryan										
SAUNDERS, Elijah	1	1	2	6						
SCHWARZ, Ryan										
TRAMMELL, Darrion	32	7	84	80	26	5		1		1
WATERS, Reese	8	4	2	34	3		1		1	

Jaedon LeDee at Gonzaga (12-29-23).

SEASON BESTS DUNKS

DUNKS	Season	Gm. High
Jay Pal	19	3
Jaedon LeDee	18	2
Elijah Saunders	9	2
Lamont Butler	7	2
Miles Heide		2
Miles Byrd	4	2
Micah Parrish	4	2
Reese Waters	2	1
Demarshay Johnson Jr.	2	1
TOTAL	70	4
TOP SCORING PERFORMANCES		
Jaedon LeDee at UNLV (3-14-24) Jaedon LeDee vs. Washington (11-19-23)		34
Jaedon LeDee vs. Washington (11-19-23)		34
Jaedon LeDee vs. UAB (3-22-24) Jaedon LeDee at *San Jose State (1-9-24)		32
Jaedon LeDee at *San Jose State (1-9-24)		31
Jaedon LeDee vs. *San Jose State (2-27-24)		27
Jaedon LeDee vs. *San Jose State (2-27-24) Jaedon LeDee vs. *Colorado State (2-13-24) Jaedon LeDee vs. Long Beach State (11-14-23) Jaedon LeDee vs. Cal State Fullerton (11-6-23)		27
Jaedon LeDee vs. Long Beach State (11-14-23)		27
Jaedon LeDee vs. Cal State Fullerton (11-6-23)		27
Idedon Lellee Vs. New Mexico (3-17-74)		75
Jaedon LeDee vs. Saint Mary's (11-1/-23)		25
Jaedon LeDee vs. Saint Mary's (11-17-23) Jaedon LeDee at Grand Canyon (12-5-23) Reeese Waters vs. California (11-25-23)		24
Reeese Waters vs. California (11-25-23)		24
Jaedon LeDee at *Utah State (2-20-240		23
Jaedon LeDee vs. *New Mexico (2-16-24)		23
Lamont Burtler vs. *Wyoming (1-23-24)		23
Jaedon LeDee vs. Utah STate (3-15-24)		22
Jaedon LeDee at *Fresno State (2-24-24)		22
Jaedon LeDee vs. *Nevada (1-17-23)		22
Reese Waters at Gonzaga (12-29-23)	•••••	22
Jaedon LeDee vs.*Boise State (3-8-24)	•••••	21
Jaedon LeDee vs. *Fresno State (1-3-24)	•••••	21
Jaedon LeDee at Brigham Young (11-10-23)	•••••	21
Jaedon LeDee at *Nevada (2-9-24)	•••••	20
Jaedon LeDee vs. *UNLV (1-6-24)		20

TOP REBOUNDING PERFORMANCES	
TOP REBOUNDING PERFORMANCES Jaedon LeDee vs. Washington (11-19-23)	17
Jaedon LeDee at UNLV (3°14-23) Jaedon LeDee vs. Point Loma Nazarene (11-27-23)	16
Jaedon LeDee vs. Point Loma Nazarene (11-27-23)	13
Jaedon LeDee vs. *Nevada (1-17-24)	12
Reese Wateres vs. UC Irvine (12-9-23)	12
Jaedon LeDee vs. *San Jose State (2-27-24)	11
Jaedon LeDee vs. *IJNIV (1-6-24)	11
Jaedon LeDee vs. *UNLV (1-6-24) Jaedon LeDee vs. Long Beach State (11-14-23)	11
LaeDon LeDee at *Fresno State (2-24-24)	11
Lamont Butler vs. *Colorado State (2-13-24)	10
Micah Parrish at *Nevada (2-9-24)	
Jav Pal vs. *Nevada (1-17-24)	10
Jay Pal vs. *Nevada (1-17-24) Jaedon LeDee at *San Jose State (1-9-24)	10
Jaedon LeDee at Grand Canyon (12-5-23)	10
Jaedon LeDee at UC San Diego (12-1-23)	10
Micah Parrish at IIC San Diego (12-1-23)	10
Micah Parrish at UC San Diego (12-1-23) Jaedon LeDee vs. Cal State Fullerton (11-6-23)	10
TOP ASSISTS PERFORMANCES Darrion Trammell vs. *San Jose State (2-27-24)	
Darrion Irammell vs. *San Jose State (2-27-24)	<u>8</u>
Darrion Trammell at *UNLV (3-5-24) Lamont Butler vs. Cal State Fullerton (11-6-23)	<u>/</u>
Lamont Butler vs. Cal State Fullerton (11-6-23)	/
Darrion Trammell at *Fresno State (2-24-24)	ģ
Miles Byrd vs. *New Mexico (2-16-24)	6
Lamont Butler at Grand Canyon (12-5-23)	6
Darrion Trammell vs. Long Beach State (11-14-23)	6
TOP 3-POINT FG PERFORMANCES	
TOP 3-POINT FG PERFORMANCES Reese Waters at *Air Force (2-6-24)	- 5
Micah Parrish vs. Cal State Fullerton (11-6-23)	5
Fliigh Squaders at *IINIV (3-5-24)	Δ
Elijah Saunders at *UNLV (3-5-24) Lamont Butler vs. Utah State (3-15-24)	3
Darrion Trammell at UNLV (3-14-24)	3
Elijah Saunders vs. *Boise State (3-8-24)	3
Enjan Suchucis 13. Bolso Stato (0 0 E 1/	

Darrion Trammell vs. *Colorado State (2-13-24)	3
Lamont Butler at *Colorado State (1-30-24)	3
Reese Waters at *Colorado State (1-30-24)	3
Elijah Saunders vs. *Wyoming (1-23-24)	3
Miles Byrd at *New Mexico (1-13-24)	
Reese Waters at Gonzaga (12-29-23)	3
Darrion Trammell at Gonzaga (12-29-23)	3
Lamont Butler vs. Stanford (12-21-23)	3
Reese Waters vs. Saint Katherine (12-19-23)	3
Elijah Saunders at UC San Diego (12-1-23)	3
Elijah Saunders vs. Washington (11-19-23)	3
Reese Waters vs. Point Loma Nazarene (11-27-23)	
Reese Waters vs. Saint Mary's (11-17-23)	3
Reese Waters vs. Long Beach State (11-14-23)	
•	

TOP STEALS PERFORMANCES	
Darrion Trammell at UNLV (3-14-24)	5
Lamont Butler vs. Washington (11-19-23)	
Lamont Butler vs. UAB (3-21-24)	4
Lamont Butler at *UNLV (3-5-24)	4
Darrion Trammell at *UNLV (3-5-24)	4
Jaedon LeDee vs. *New Mexico (2-16-24)	4
Lamont Butler at *Colorado State (1-30-24)	4
Lamont Butler vs. Stanford (12-21-23)	4
Micah Parrish at Grand Canyon (12-5-23)	4
Micah Parrish vs. Cal State Fullerton (11-6-23)	
Elijah Saunders at Brigham Young (11-10-23)	4
1 0 0,000	

GAMES MISSED	
Ryan Schwarz	8
Cade Alger	6
Demarshay Johnson Jr.	4
Miles Byrd'	3
Darrion Trammell	2

 $^{^{\}ast}$ - conference game. ^ - conference tournament game. red - career high

SEASON/CAREER HIGHS

#2 • CADE ALGER

	Season	Career
Points	2 vs. Saint Katherine, 12-19-23	6 vs. Wyoming*, 1-30-21
Rebounds	2 vs. Saint Katherine, 12-19-23	2 - 3x; last: vs. Saint Katherine, 12-19-23
Assists	1 vs. Saint Katherine, 12-19-23	1 vs. Saint Katherine, 12-19-23
Steals		1 - 2x; last: vs. Long Beach State, 11-30-21
Blocked Shots		1 vs. UNLV*, 1-24-22
Minutes	7:50 vs. Saint Katherine, 12-19-23	7:50 vs. Saint Katherine, 12-19-23
10+ Scoring Games		·

#3 • MICAH PARRISH (+ - at Oakland)

	Season	Career
Points	17 vs. Cal State Fullerton, 11-6-23	20 - 3x; last +Wright State, 3-3-22
Rebounds	10 - 2x; last: at *Nevada, 2-9-24	12 - 3x; last: at +West Virginia, 11-9-21
Assists	4 - 4x; last: vs. *New Mexico, 2-16-24	4 - 9x; last: vs. *New Mexico, 2-16-24
Steals	4 - 2x; last: at Grand Canyon, 12-5-23	4 - 9x; last: at Grand Canyon, 12-5-23
Blocked Shots	2 - 3x; last: vs. *Utah State, 2-3-24	2 - 10x; last: vs. *Utah State, 2-3-24
Minutes	37:52 at *Nevada, 2-9-24	48:09 at +Milwaukee, 2-20-21
20+ Scoring Games		3 times (1-2)
10+ Scoring Games	17 times (14-3)	59 times (38-21)
10+ Rebounding Games	2 times (1-1)	7 times (1-6)
Double Doubles	1 time (1-0)	5 times (1-4)

#4 • JAY PAL (+- at Campbell. ^ - at Jacksonville State)

	Season	Career
Points	16 vs. *Utah State, 2-3-24	26 vs. +UNC Ashville, 3-5-23
Rebounds	10 vs. *Nevada, 1-17-24	12 at +Radford, 2-25-23
Assists	3 vs. Long Beach State, 11-14-23	5 vs. ^Tennessee State, 1-14-21
Steals	3 vs. *New Mexico, 2-16-24	4 vs. +Jacksonville, 11-23-22
Blocked Shots	3 - 4x; last vs. New Mexico, 3-17-24	4 - 2x: last: vs. +Jacksonville, 11-23-22
Minutes	27:51 at UNLV (3-14-24)	41 vs. +Charleston Southern, 1-21-23
20+ Scoring Games		3 times (2-1)
10+ Scoring Games	6 times (6-0)	33 times (20-13)
10+ Rebounding Games	1 time (1-0)	9 times (5-4)
Double Doubles		7 times (3-4)

#5 • LAMONT BUTLER

Season	Career
23 vs. *Wyoming, 1-23-24	23 - 2x; last: vs. *Wyoming, 1-23-24
10 vs. *Colorado State, 2-13-24	10 vs. *Colorado State, 2-13-24
7 vs. Cal State Fullerton, 11-6-23	7 - 2x; last: vs. Cal State Fullerton, 11-6-23
5 vs. Washington, 11-19-23	6 vs. Brigham Young, 11-11-22
1 - 7x; last: at UNLV (3-14-24)	1 - 15x; last: at UNLV (3-14-24)
40:07 at UNLV (3-14-24)	40:07 at UNLV (3-14-24)
	1 time (1-0)
17 times (14-3)	43 times (35-8)
1 time (1-0)	2 times (2-0)
1 time (1-0)	1 time (1-0)
1 time (1-0)	1 time (1-0)
	23 vs. *Wyoming, 1-23-24 10 vs. *Colorado State, 2-13-24 7 vs. Cal State Fullerton, 11-6-23 5 vs. Washington, 11-19-23 1 - 7x; last: at UNLV (3-14-24) 40:07 at UNLV (3-14-24) 17 times (14-3) 1 time (1-0) 1 time (1-0)

#8 • CAM LAWIN

	Season	Career
Points	6 vs. Saint Katherine, 12-19-23	6 vs. Saint Katherine, 12-19-23
Rebounds	1 vs. *Fresno State, 1-3-24	1 vs. *Fresno State, 1-3-24
Assists	1 vs. Cal State Fullerton, 11-6-23	1 vs. Cal State Fullerton, 11-6-23
Steals	·	
Blocked Shots		
Minutes	6:29 vs. Saint Katherine, 12-19-23	6:29 vs. Saint Katherine, 12-19-23
10+ Scoring Games	·	·

#10 • BJ DAVIS

	Season	Career
Points	5 vs. Saint Katherine, 12-19-23	5 vs. Saint Katherine, 12-19-23
Rebounds	2 - 2x; last: vs. *Fresno State, 1-3-24	2 - 2x; last: vs. *Fresno State, 1-3-24
Assists	1 vs. Saint Katherine, 12-19-23	1 vs. Saint Katherine, 12-19-23
Steals	2 vs. Point Loma Nazarene, 11-27-23	2 vs. Point Loma Nazarene, 11-27-23
Blocked Shots	1 vs. *Fresno State, 1-3-24	1 vs. *Fresno State, 1-3-24
Minutes	13:38 vs. Cal State Fullerton, 11-6-23	13:38 vs. Cal State Fullerton, 11-6-23
10+ Scoring Games		

#11 • DEMARSHAY JOHNSON JR.

	Season	Career	
Points	2 - 3x; last: vs. *Wyoming, 1-23-24	8 vs. Occidental, 12-2-22	
Rebounds	8 vs. Saint Katherine, 12-19-23	8 vs. Saint Katherine, 12-19-23	
Assists	1 vs. UC Irvine, 12-9-23	1 - 2x; last: vs. UC Irvine, 12-9-23	
Steals	2 vs. Saint Katherine, 12-19-23	2 vs. Saint Katherine, 12-19-23	
Blocked Shots	2 vs. Saint Katherine, 12-19-23	2 vs. Saint Katherine, 12-19-23	
Minutes	16:39 vs. UC Irvine, 12-9-23	16:39 vs. UC Irvine, 12-9-23	
10+ Scoring Games	-	·	

#12 • DARRION TRAMMELL (+ - at Seattle U)

	Season	Career
Points	17 at Gonzaga, 12-29-23	39 vs. +Abilene Christian, 3-11-22
Rebounds	7 vs. New Mexico, 3-17-24	8 vs. +Utah Valley, 1-12-22
Assists 8 vs. *San Jose State, 2-27-24 13 vs. +Portle		13 vs. +Portland, 12-30-20
Steals	5 at UNLV, 3-14-24	6 - 2x; last: vs. +UC San Diego, 12-12-21
Blocked Shots	1 - 3x; last: vs. UAB, 3-22-24	2 - 2x; last: vs. *UNLV, 2-11-23
Minutes	40:50 at *Nevada, 2-9-24	41 at +Cal Baptist, 1-17-22
30+ Scoring Games		5 times (2-3)
20+ Scoring Games		26 times (15-11)
10+ Scoring Games	13 times (9-4)	80 times (55-25)
10+ Assist Games		1 time (1-0)
Double Doubles		1 time (1-0)

#13 • JAEDON LeDEE (+- at Ohio State)

	Season	Career	
Points	34 - 2x; last at UNLV, 3-14-24	34 - 2x; last at UNLV, 3-14-24	
Rebounds	17 vs. Washington, 11-19-23	17 vs. Washington, 11-19-23	
Assists	4 at *New Mexico, 1-13-24	4, at *New Mexico, 1-13-24	
Steals	4 vs. *New Mexico, 2-16-24	4 vs. *New Mexico, 2-16-24	
Blocked Shots	3 at *Fresno State, 2-24-24	4 vs. +Purdue Fort Wayne, 11-11-18	
Minutes	42:22 vs. California, 11-25-23	40:56 vs. Washington, 11-19-23	
30+ Scoring Games	4 times (4-0)	4 times (4-0)	
20+ Scoring Games	22 times (16-6)	25 times (18-7)	
10+ Scoring Games	34 times (24-10)	53 times (39-14)	
10+ Rebounding Games	12 times (11-1)	16 times (15-1)	
Double Doubles	12 times (11-1)	14 times (13-1)	

#14 • REESE WATERS (+- at Southern California)

	Season	Career	
Points	24 vs. California, 11-25-23	24 vs. California, 11-25-23	
Rebounds	12 vs. UC Irvine, 12-9-23	12 vs. UC Irvine, 12-9-23	
Assists	3 - 4x; last: vs. *San Jose State, 2-27-24	4 - 2x; last: vs. +Utah, 1-14-23	
Steals	2 - 5x; last: at *Nevada, 2-9-24	3 - 2x; last: at +Washington State, 12-4-21	
Blocked Shots	2 at Brigham Young, 11-10-23	2 - 5x; last: at Brigham Young, 11-10-23	
Minutes	39:55 vs. California, 11-25-23	40 vs. +Tennessee, 11-24-22	
20+ Scoring Games	2 time (2-0)	3 times (3-0)	
10+ Scoring Games	18 times (13-5)	34 times (24-10)	
10+ Rebounding Games	1 time (1-0)	1 time (1-0)	
Double Doubles	1 time (1-0)	1 time (1-0)	

#21 • MILES BYRD

	Season	Career	
Points	13 at *New Mexico, 1-13-24	13 at *New Mexico, 1-13-24	
Rebounds	6 - 2x; last: vs. New Mexico, 3-17-24	6 - 2x; last: vs. New Mexico, 3-17-24	
Assists	6 vs. *New Mexico, 2-16-24	6 - 2x; las: vs. *New Mexico, 2-16-24	
Steals	2 - 6x; last: vs. *San Jose State, 2-27-24	2 - 5x; last: at *Utah State, 2-20-24	
Blocked Shots	4 vs. *New Mexico, 2-16-24	4 vs. *New Mexico, 2-16-24	
Minutes	22:57 at Gonzaga, 12-29-23	22:57 at Gonzaga, 12-29-23	
10+ Scoring Games	2 times (0-2)	2 times (0-2)	

#24 • RYAN SCHWARZ

	Season	Career
Points		
Rebounds	1 - 3x; last: at *Fresno State, 2-24-24	1 - 3x; last: at *Fresno State, 2-24-24
Assists		
Steals		
Blocked Shots		
Minutes	8:59 vs. Saint Katherine, 12-19-23	8:59 vs. Saint Katherine, 12-19-23
10+ Scoring Games	·	· •

^{* -} Mountain West game; ^ - Mountain West Tournament game.

SEASON/CAREER HIGHS

#25 • ELIJAH SAUNDERS

	Season	Career		
Points	16 vs. Washington, 11-19-23	16 vs. Washington, 11-19-23		
Rebounds	8 vs. Washington, 11-19-23 8 - 2x; last: vs. Washington, 11-19			
Assists	3 vs. Saint Katherine, 12-19-23 3 - 3x; last: vs. Saint Katherine, 12			
Steals	4 at Brigham Young, 11-10-23	4 at Brigham Young, 11-10-23		
Blocked Shots	4 vs. Saint Mary's, 11-17-23	4 vs. Saint Mary's, 11-17-23		
Minutes	35:23 vs. Washington, 11-19-23	35:23 vs. Washington, 11-19-23		
10+ Scoring Games	6 times (5-1)	6 times (5-1)		

#40 • MILES HEIDE

	Season	Career
Points	6 at *Air Force, 2-6-24	6 at *Air Force, 2-6-24
Rebounds	9 vs. Saint Katherine, 12-19-23	9 vs. Saint Katherine, 12-19-23
Assists	2 vs. Long Beach State, 11-14-23	2 vs. Long Beach State, 11-14-23
Steals	3 vs. Long Beach State, 11-14-23	3 vs. Long Beach State, 11-14-23
Blocked Shots	3 vs. UC Irvine, 12-9-23	3 vs. UC Irvine, 12-9-23
Minutes	16:44 at *Colorado State, 1-30-24	16:44 at *Colorado State, 1-30-24
10+ Scoring Games	·	·

^{* -} Mountain West game; ^ - Mountain West Tournament game.

MISCELLANEOUS STATISTICS

San Diego State's Record When...

	2023-24	Dutcher	SDSU	
Category Home	Season 14-1	Era 97-11	Streak Lost 1	Note SDSU is 51-3 in its last 54, 69-6 in its last 75 and 78-7 in its last 85 home games; 20-game homecourt win streak snapped by Boise State (3-8-24)
Away	6-8	45-31	Won 3	SDSU is 37-17 in its last 54 road games and 100-61 in its last 161 road games; Aztecs are 97-51 in last 148 road games vs. non-AP top 25 teams.
Neutral	5-1	34-15	Won 1	Aztecs have won 66 of the last 99 games at neutral sites (67-32); 8-game win streak snapped by Connecticut (4-3-23); Won six of last 12 meetings with AP Top 25 teams
Scoring First	11-2	115-22 61-33	Won 5	SDSU is 233-58 in its last 291 games in which it has scored first. Last loss: at New Mexico, 1-13-24
Opponent Scores First Leading at Half	14-8 21-0	156-16	Lost 1 Won 27	SDSU is 50-21 in its last 71 and 132-59 in its last 191 games in which the opponent has scored first SDSU is 87-5 in its last 92; 125-8 in its last 133 and 219-24 in its last 243 games when ahead at half; 161-8 in last 169 at home when leading at half
Trailing at Half	4-10	25-38	Lost 1	SDSU is 30-50 the last 80 times trailing at the half and 56-79 since the start of 10-11
Tied at Half		1-3	Lost 1	SDSU is 8-6 in last 14 games that have been tied at half
1 h	00.0	150.10		W 43 (1.45 344
Leading with 5:00 Left Trailing with 5:00 Left	22-2 3-8	158-12 14-41	Lost 1 Won 1	Won 411 of last 427; 164-game win streak snapped vs. Boise (2-27-16); Last loss before 164-game win streak: at WYO (1-9-10); 37-game streak snapped vs. Creighton (3-17-22) SDSU is 21-84 in its last 105; 2023-24 wins: at UC San Diego (12-1-23), vs. UC Irvine (12-9-23), vs. UAB (3-22-24)
Tied with 5:00 Left	J-0	4-4	Won 1	SDSU is 21-04 in its last 103, 2023-24 withs, at the Suit biego (12-1-23), vs. the fivine (12-7-23), vs. the (3-22-24)
In Overtime	3-2	6-4	Won 1	SDSU is 27-5 in its last 32 in OT; Last loss: vs. Boise State (3-8-24); 9-1 in last 10 overtime home games
SDSU Outrebounds Opp.	19-4	129-16	Won 3	SDSU is 81-7 in its last 88; 97-8 in its last 105; 160-23 in its last 183 and 270-42 in its last 312 games
SDSU is Outrebounded SDSU Commits Fewer TOs	4-6 15-4	39-41 121-30	Lost 2 Won 2	SDSU is 29-26 in its last 55 and 79-71 in its last 150 games when outrebounded; Last win: vs. New Mexico (2-16-24) SDSU is 92-18 in its last 110 and 165-31 in its last 196 when committing fewer turnovers. Last loss: at UNLV (3-5-24)
Opp. Commits Fewer TOs	4-4	40-28	Lost 1	SDSU is 103-62 in its last 165 games when committing more turnovers; Last win: vs. New Mexico (2-16-24)
SDSU More FT Attempts	15-0	117-8	Won 37	SDSU is 88-3 in its last 91 and 255-33 in its last 288 games in the category. Last loss: vs. Arizona (11-22-22)
Opp. More FT Attempts	7-9	54-42	Won 1	SDSU is 97-73 in its last 170 games in this category. Last win: vs. UAB (3-22-24)
SDSU Shoots Better than Opp.	19-3	142-11	Won 2	SDSU is 61-5 in last 66; 115-7 in last 122; 145-11 in last 156; 305-21 in last 326 with higher FG pct. Last loss: vs. Boise State (3-8-24)
Opp. Shoots Better than SDSU SDSU Shoots 50% or Better	6-7 5-0	34-46 58-1	Lost 1 Won 46	SDSU is 66-94 since the start of '10-11 when the opponent has a higher FG pct.; Last win: at UNLV (3-14-24) 70-game win streak snapped at California (12-8-18). Have won 98 straight at home when FG pct. >= 50.0 pct. (last loss: UNLV, 1-26-02)
SDSU Shoots Between 40-50%	17-8	85-31	Won 2	Since March 3, 2010, SDSU is 181-49 overall and 98-12 at home
SDSU Shoots 40% or Less	2-2	32-25	Lost 1	SDSU is 165-32 when shooting 38.9 pct. or better (since Jan. 31, 2015); SDSU is 124-9 since Feb. 22, 2012, at home, when shooting at least 38.9 pct.
Opp. Shoots 50% or Better	2-1	5-14	Lost 1	Last win: vs. Washington (11-19-23)
Opp. Shoots Between 40-50%	10-6	61-31	Won 2	Last loss: vs. Boise State (3-8-24); Last win: vs. Utah State (3-15-24)
Opp. Shoots 40% or Less Opp. Shoots 35% or Less	13-3 7-0	111-12 54-2	Won 1 Won 18	SDSU is 87-9 in last 96; 320-42 in last 362 times the opponent has shot 40 pct. or less; Last loss: vs. New Mexico (3-17-24) Had won 35 straight until vs. Boise State (1-22-22); Prior last loss in the category was at CSU (2-25-17); SDSU 43-1 in last 44 gms. at Viejas dating back to 12-18-15 (GCU)
Obb. 200012 22% of ress	7-0	J 4- Z	WUII 10	THUE WOLL SO STATE
SDSU Bench Outscores Opp.	19-8	120-30	Won 1	SDSU is 98-23 in its last 121 and 246-55 in this category since the beginning of the 2010-11 season; Aztecs are 214-51 in last 265 games
Opp. Bench Outscores SDSU	5-2	52-26	Won 1	SDSU is 108-59 in this category since the beginning of the 2010-11 season
CDCII.C I TI (0	0.1	4.10		COCH 17 M 1 1 1 1 1 1 1 1 1 1 1 1 1 1 1 1 1
SDSU Scores Less Than 60 SDSU Scores At Least 60 & Less Than 70	0-1 0 3-5	4-18 45-25	Lost 2 Won 1	SDSU is 27-46 in its last 73 games when scoring less than 60 pts; Last wins: vs. Creighton (3-26-23), at Fresno St. (2/15/23), vs. Fresno St. (3-10-22) - snapped 9-gm losing streak SDSU is 101-48 in its last 149 games. Last loss: vs. New Mexico (3-17-24); 18-4 since March 15, 2019 at home
SDSU Scores Between 70-79	12-4	68-11	Won 1	SDSU is 70-11 in last 81, 157-19 in its last 176 when scoring 70-79; 31-game win streak snapped vs. Arizona (11-22-22); 112-9 at home in last 121
SDSU Scores Between 80-89	8-0	42-3	Won 35	SDSU is 63-5 in its last 68 games when scoring between 80-89 points
SDSU Scores Between 90-99	1-0	15-0	Won 28	The Aztecs have won 30 straight games and are 35-2 since 1999-2000 when scoring 90+ points
SDSU Scores 100+	1-0	2-0	Won 28	The Aztecs have won 28 straight games when reaching triple digits. SDSU is 5-0 in games where it has scored 100+ points since the 1999-2000 season
Opp. Scores Less Than 50	3-0	19-1	Won 8	SDSU is 23-1 in last 24; 87-5 in last 92 in this category (losses: at UW, 12-7-14; vs. Wyo., 3-14-15; Little Rock, 11-21-15; vs. Boise 1-22-22)
Opp. Scores Less Than 60	7-0	90-7	Won 24	SDSU is 97-8 in its last 105 games in the category; Last loss: vs. Boise State (3-12-22)
				SDSU is 177-7 the last 184 & has won 20 straight home games when holding the opponent to 60 points or less (last loss: vs. Boise State, 1-22-22)
Opp. Scores Between 50-59	6-0	67-5	Won 19	SDSU is 84-8 in its last 92 games and 165-18 in last 183 games in this category
Opp. Scores Between 60-69	9-4	54-14	Won 1	SDSU is 76-8 in last 44 games; 109-36 in the category since the start of 2010-11 & 177-72 in the Dutcher/Fisher era.
Opp. Scores Between 70-79	6-5	30-20	Won 2	SDSU is 47-42 in its last 89 games when allowing between 70-79 points
Opp. Scores Between 80-89 Opp. Scores Between 90-99	0-1 1-0	1-13 1-3	Lost 6 Won 1	SDSU is 3-17 since the beginning of the 2010-11 season in this category. SDSU snapped a 24-game losing streak in the category by winning at TCU (3-3-12); Last win: vs. Washington (11-19-23)
Opp. Scores 100+	1-0	1-0	Lost 9	The Aztecs are 0-3 in this category since the 1999-00 season.
.,,,,,,,,,,,,,,,,,,,,,,,,,,,,,,,,,,,,,,				•
Wearing Black	6-8	54-37	Won 2	SDSU is 40-20 in last 60 and 97-68 in its last 165 in the black uniforms; Last worn at home: vs. Air Force (2-12-22)
Wearing Alternate Black (Red Writing Wearing Red	ng)	19-6 2-0	Lost 1 Won 3	Worn for first time of season at Colorado St. (1-18-23; Last loss vs. Connecticut (4-3-23) Aztecs are 17-5 in their last 22 when wearing red since the start of 2010-11; Last worn: vs. Nevada (1-18-20)
Wearing Kea Wearing White	19-2	113-18	Won 1	Aztecs are 83-9 in last 92; Last worn on the road at Fresno State (2-24-24); Last neutral: vs. New Mexico (3-17-24)
Wearing Retro White	17.2	3-1	Won 2	Wore vs. USD and vs. No. 2/3 kansas in 2015-16; vs. Alabama State, Wyomina, Air Force in 2016-17; vs. Georgia and California, USU, CSU in 2017-18
Wearing Retro White Shorts		7-0	Won 7	Debuted vs. Colorado State (1-4-21)
Wearing Camouflage			Lost 1	SDSU lost to No. 9/9 Syracuse (11-11-12)
Wearing Pewter Gray	1.0		Won 2	Uniforms made its debut vs. USD (12-15-12); Also worn against UNLV (1-16-13), FS (2-9-13), BSU (3-13-13)
Wearing Turquoise	1-0	7-1	Won 1	Made its debut vs. Bakersfield (11-20-14); Also vs. SD Christian (11-18-15), vs. Savannah St. (11-28-16), vs. McNeese (11-17-17), vs. Jackson St. (11-27-18), vs. Tennessee State (11-25-19), vs. UC Irvine (11-27-20), vs. UT Arlinaton (11-20-21), vs. UC Irvine (11-29-22), vs. Saint Mary's (12-10-22), vs. Long Beach State (11-14-23)
				15. Tellinessee Julie (11-22-17), vs. OC ITVIIIe (11-27-20), vs. OT Allingfull (11-22-21), vs. OC ITVIIIe (11-27-22), vs. OC ITVIIIe (11-17-23)
On Monday	2-0	12-2	Won 2	Aztecs are 24-4 on Monday since the beginning of 2010-11. Last loss: vs. Connecticut (4-3-23) which snapped a 10-game win streak on the day
On Tuesday	7-4	31-13	Lost 1	SDSU is 63-20 in its last 83 games played on Tuesday. Last loss: at UNLV (3-5-24)
On Wednesday	2-0	28-7	Won 7	SDSU is 43-11 in last 54 and 73-19 in its last 92 games played on Wednesday
On Thursday On Friday	2-0 6-3	21-3 25-8	Won 4 Won 2	Aztecs played just 46 Thursday games since the start of the 2010-11 season and only once this regular season (12-21-23 vs. Stanford) SDSU is 47-13 in its last 60 games played on the day
On Saturday	5-3	49-23	Lost 1	SDSU is 103-47 in its last 150 games played on Saturday
On Sunday	1-0	9-1	Won 9	The Aztecs have played only 32 Sunday games since the beginning of the 2010-11 campaign (22-8)
In November	6-1	36-9	Won 5	SDSU is 70-18 in November since the beginning of the 2010-11 campaign
In December	5-1	29-9 39-17	Won 4	The Azters are 73-18 in their last 91 games played in December. Last loss: at Grand Canyon (12-5-23)
In January In February	5-3 6-2	39-17 43-10	Lost 1 Won 2	SDSU is 67-24 in last 91 and 83-28 in last 111 January games SDSU is 70-23 in its last 93 games played during the month
In March	3-3	28-11	Won 1	The Aztecs are 74-28 in their last 102 March games
In April		1-1	Lost 1	SDSU beat Florida Atlantic (4-1-23) in first-ever April game, but lost to Connecticut (4-3-23) in the national championship game