SAN DIEGO STATE BASKETBALL

14 NCAA Tournament Appearances (9 times in last 13 years) • Record 14-Time Mountain West Conference Champion Contacts: Richard Stern, Assistant Athletic Director - Media Relations (e-mail: rstern@sdsu.edu) • Michael Abbott, Assistant Media Relations Director (e-mail: mjabbott@sdsu.edu)

LIVE COVERAGE

TV/Stream:

Neil Harwell (play-by-play) Michael Watson (commentary) TJ McGinnis (producer)



Aztec Radio Network: San Diego Sports 760

(pregame starts at 11:30 a.m. PT) Ted Leitner (play-by-play) Jon Schaeffer (pre-half-post)



Live Stats: GoAztecs.com

SiriusXM: Channel 132 or 202 SiriusXM App: Channel 965

SCHEDULE / RESULTS

Record: 7-2 | Home: 5-0, Away: 1-0, Neutral: 1-2 MW Record: 0-0 | Home: 0-0, Away: 0-0

Date	SDSU	Opp.	Opponent (TV/Stream)	Time/Results
<u>N.7</u>	19/20		CAL STATE FULLERTON (YurView)	<u>W, 80-57</u>
<u>N.11</u>	19/20		BRIGHAM YOUNG (YurView)	W, 82-75
<u>N.15</u>	17/19		at Stanford (Pac-12 Network)	W, 74-62
<u>N.21</u>	17/19		^vs. Ohio State (ESPN2)	<u>W, 88-77</u>
<u>N.22</u>	17/19	14/12	^vs. Arizona (ESPN)	L, 70-87
<u>N.23</u>	17/19	9/9	vs. Arkansas (ESPN2)	ot-L, 74-78
<u>N.29</u>	24/24		UC IRVINE (YurView)	
<u>D.2</u>	24/24		OCCIDENTAL (YurView)	
D.5	22/22		TROY (YurView)	
D.10	22/22		#vs. Saint Mary's (ESPN+)	1 p.m. MT
D.12			KENNESAW STATE (YurView)	7 p.m. PT
D.20			UC SAN DIEGO (FS1)	
<u>D.28</u>			*AIR FORCE (FS1)	
D.31			*at UNLV (CBS)	
<u>J.7</u>			*at Wyoming (CBS)	
<u>J.10</u>			*NEVADA (CBSSN)	
<u>J.14</u>			*NEW MEXICO (CBSSN)	
<u>J.18</u>			*at Colorado State (FS1)	8:30 p.m. MT
<u>J.21</u>			*at Air Force (CBSSN)	8 p.m. MT
<u>J.25</u>			*UTAH STATE (CBSSN)	<u>8 p.m. PT</u>
<u>J.28</u>			*SAN JOSE STATE (FS1)	
<u>J.31</u>			*at Nevada (CBSSN)	8 p.m. PT
F.3			*BOISE STATE (FS1)	6 p.m. PT
<u>F.8</u>			*at Utah State (CBSSN)	<u>8 p.m. MT</u>
<u>E11</u>			*UNLV (FOX)	
<u>F.15</u>			*at Fresno State (CBSSN)	
<u>F.21</u>			*COLORADO STATE (CBSSN)	8 p.m. PT
<u>F.25</u>			*at New Mexico (CBSSN)	8 p.m. MT
<u>F.28</u>			*at Boise State (CBSSN)	7 p.m. MT
<u>M.4</u>			*WYOMING (CBSSN)	7 p.m. PT
<u>M.9</u>			+MWT Quarterfinal (CBSSN)	TBA
M.10			+MWT Semifinal (CBSSN)	
M.11		_	+MWT Championship (CBS)	
	lim Maui In Colangolo ()		(Lahaina, Maui)	

- Jerry Colangelo Classic (Phoenix, Ariz.)

* - Mountain West Game. + - MW Tournament (Thomas & Mack Center, Las Vegas Nev.)

GAME 10 | JERRY COLANGELO CLASSIC

No. 22/22 SAN DIEGO STATE AZTECS (7-2) vs. SAINT MARY'S GAELS (7-3)

Sat., Dec. 10 • 1 p.m. MT/12 p.m. PT (tip) • Footprint Center • Phoenix, Ariz.



SAINT MARY'S Head Coach: Randy Bennett

Head Coach: Kandy Bennett Career Record: 487-203 (22nd season) Record at Saint Mary's: Same Record vs. SDSU: 5-5

OFF THE BOUNCE (through games of Wednesday, Dec. 7)

- Competing in its third of four contests in 11 days, the San Diego State men's basketball team plays a neutral site game against the Saint Mary's Gaels on Saturday afternoon in the Jerry Colangelo Classic at the Footprint Center in Phoenix.
- The Aztecs and Saint Mary's are meeting for the 14th time in school history, and for the third consecutive season and second straight at the Jerry Colangelo Classic, face off on a neutral floor.
 - We that the gaels in the 2021 Jerry Colangelo Classic, San Diego State leads the all-time series 7-6 and has defeated Saint Mary's in each of the last three meetings.
- SERIES INFORMATIONOverall:San Diego State leads, 7-6Current Streak:San Diego State, W3In San Diego:San Diego State, 3-2In Moraga:tied, 2-2Neutral Sites:tied, 2-2Last Meeting:SDSU, 63-53, D.17.21
- San Diego State will don their turquoise Nike N7 uniforms for the game in a show of support and to honor Native American populations
 and Aboriginal youth. The Aztecs are 9-0 in games in which it plays in its Nike N7 kit, but is wearing them away from Viejas Arena for
 the first time.
- According to the Sagarin Ratings through the games of Dec. 7, San Diego State's schedule strength, which includes three games against top-25 opponents, is 20th-ranked in the nation.
- Once again the San Diego State defense is playing at an elite level, according to Kenpom, which has the Aztecs ranked No. 19 nationally
 in adjusted defense. In addition, the SDSU offense, which ended the 2021-22 campaign ranked No. 167 in adjusted offense, slots in at No.
 50 so far this year and is No. 27 in adjusted efficiency margin. Two of the three rankings, adjusted defense and margin, lead all Mountain
 West programs with adjusted offense ranked third in the league through the games of Dec. 7.
- San Diego State remained in the Associated Press Top 25 & USA Today Coaches Poll this week, slotting in at No. 22 in each of the polls
 released on Dec. 5. Nationally ranked for a fifth consecutive week, the Aztecs are occupying the No. 22 ranking position for the fifth
 time in program history.
- San Diego State is enjoying its 93rd appearance in the AP Top 25 Poll this week (all have occurred since the start of the 2010-11 campaign). Since the start of the '10-11 season, SDSU's 93 weeks in the top 25 are the 18th most nationally.
- SDSU enters tonight's game with a 7-2 record, with its two losses coming against then No. 14 Arizona and No. 9 Arkansas at the 2022 Maui Jim Maui Invitational. The Aztecs have the No. 34-ranked strength of schedule in the nation according to ESPN Basketball Power Index.
- In addition to its No. 34 strength of schedule, SDSU is ranked No. 24 in strength of record and No. 35 in BPI.
- San Diego State, which in 2021-22 reached the Mountain West championship game for the fifth time in head coach Brian Dutcher's five
 seasons, looks for its unprecedented 15th Mountain West men's basketball title. Entering the 2022-23 season, San Diego State, the most
 successful program in conference history, has won eight regular season and six Mountain West tournament titles.
- For the fourth time since the start of the 2010-11 season, San Diego State entered a season ranked in the preseason AP Top 25 Poll. The Aztecs No. 19 ranking in the initial poll is the second highest in program history, trailing only the 2014-15 preseason poll in which it was No. 16. Since the start of the 2010-11 and at the conclusion of last week's action, SDSU had appeared in the AP poll for 93 weeks, more than any program in the state of California; ahead of UCLA (72 weeks), Saint Mary's (44 weeks), Southern California (35 weeks)

CAREER BLOCKS

Nathan Mensah, 2021-22 MW Defensive Player of the Year, is one of 10 Aztecs with 100 career blocked shots.

Rk.	Player, Seasons	GP	Blks.
1.	Skylar Spencer, 13-14-15-16	144	303
2.	Leonard Allen, 82-83-84-85	116	214
3.	Nathan Mensah, 19-20-21-22-23	116	184
4.	Malcolm Thomas, 10-11	71	127
5.	Michael Cage, 81-82-83-84	112	118
6.	Joe McNaull, 91-92-93	86	114
7.	Malik Pope, 15-16-17-18	125	113
8.	Aerick Sanders, 01-02-03-04	109	105
9.	Billy White, 08-09-10-11	134	102
10.	Marcelo Correa, 97-98-99-00-01	112	100

BEST OF THE BEST

Below is a look at the best records since the start of the 2019-20 campaign.

Rk.	Team	W	L	Pct.
1.	Gonzaga	96	10	.906
2.	Baylor	88	15	.854
3.	Houston	92	18	.836
4.	Kansas	91	19	.827
5.	San Diego State	83	18	.822
6.	Belmont	83	23	.783
7.	Liberty	81	24	.771
8.	Stephen F. Austin	70	22	.761
9.	Arizona	78	25	.757
10.	Duke	79	26	.752

ROAD/NEUTRAL BEST

Below is a look at the best road/neutral records since the start of the 2009-10 campaign.

Rk.	Team	W	L	Pct.
1.	Gonzaga	205	53	.795
2.	Kansas	183	73	.715
3.	Duke	178	75	.704
4.	Villanova	177	85	.676
5.	Wichita State	151	78	.659
6.	Kentucky	159	86	.649
7.	Virginia	141	80	.638
8.	San Diego State	150	87	.633
9.	Belmont	164	94	.636
10.	Saint Mary's	132	78	.629

Mary's), 2022	2022-23 Record:	iego State Azt 7-2 (H: 5-0; A: 1-0; N: 1-2) 0-0 MW	NIT, 2010-15 NCAA, 2016 NIT, 2018, 2021 SDSU has won 40 of last 43 ams. when lead	of the last 16 sea- Since its Founding in 1999, no men's basketball program has 16 NCAA, 2007-09 won more Mountain West championships (regular-season and & 2022 NCAA). tournament) than San Diego State's 14. ing at the half. Since 2006, SDSU's 13 appearances in its conference champi-
vs. Saint Mary's Footprint Center Phoenix, Ariz. Dec. 10, 2022		mpions, 13 Postseason Berths in Last 15 Keshad Johnson Forward, 6-7, 225, Sr3L Oakland, Calif. (San Leandro HS)	Years • SDSU has won its last 79-of-84 when havin • SDSU is 8th nationally in winning percentag PPG RPG APG FG 3FG FT 2022-23 6.6 3.9 0.8 .548 2/11 11/20 Career 5.0 3.6 0.7 .506 .229 .577 Career Highs: Pis: 15, Wyoming (1-30-21) Rebs: 13, San Jose State (2-8-21) Asts: 4, UC San Diego (12-22-21)	
'hoenix, A	2	Adam Seiko Guard, 6-3, 210 Sr4L Boston, Mass. (Sierra Canyon HS (Calif.))	PPG RPG APG FG 3FG FT 2022-23 6.8 1.9 0.7 .543 .481 10/11 Career 3.8 1.5 0.8 .412 .386 .763 Career Highs: Pis: 20, Occidental (12-2-22) Rebs: 7, at UNLV (1-1-22) Asts: 5, 2x, last: San Jose State (2-8-21)	Last 12 gms.: 6.3 ppg, 23-49 FGs (46.9 pct.), 10 assts 28 career gms. w/multiple treys (24-4) CH 6 3s vs. Occidental (12/2) <u>Made 10 straight 3s from CSF (12- 8-21) to UCSD (12-22-21)</u> Only 77 TOs in 2,128 career mins. (1 TO every 27.6 mins.) 75.7 pct. of career FGs are threes (112-of-148) Career 1.38:1 A/TO ratio Competed for the Ugandan NT in AfroBasket 2021 Know for "3 & D" 6th yr. Aztec
Center P	3	Micah Parrish Forward, 6-6, 200, JrTR Detroit, Mich. (River Rouge HS/Oakland Univ.)	PPG RPG APG FG 3FG FT 2022-23 7.9 2.6 0.7 .407 .389 13/17 Career 10.1 5.4 1.2 .475 .358 .762 Career Highs: Pis 20, 3x, last: at Wright St. (3-322) Rebs: 12, 3x	2021-22 Horizon League All-Def. Team Hit game winning 3 w/ 2.4 secs. to play vs. UC IrivneLast 10 gms.: 6.1 ppg (43.5 F6%, 40.0 3F6%, 77.8 FT%), 3.0 rpg, 0.6 apg Has multiple steals in 33-of-68 games (88 total) Has grabbed 5+ rebounds 40 times, incl. 5 games w/double digit boards One t/o or less in 37-of-68 career gms Shot .400+ from field in 43 gms & in those games shot a cum. 58.1 percent.
Footprint	5	Lamont Butler Guard, 6-2, 195, Jr2L Moreno Valley, Calif. (Riverside Poly HS)	PPG RPG APG FG 3FG FT 2022-23 8.3 2.1 3.3 .439 .320 9/13 Career 6.1 1.9 2.0 .402 .317 .714 Career Highs: Pts: 16, 2x, last: vs. Boise St. (3-12-22) <u>Rebs:</u> 6, 3x, last: vs. Creighton (3-17-22) <u>Asts:</u> 6, 3x, last: at Stanford (11-15-22)	2021-22 MW All-Def. Team16 pts (tied CH), 5-6 FG, 3-3 3FG vs. Boise St. in 2022 MW title game Last 11 gms.: 8.5 ppg, 2.3 rpg, 3.0 apg, 1.8 spg 33 assists in his last 11 games 1st Aztec in last 26 yrs w/ a perfect shooting night (6-of-6 FG & 3-of-3 3FG vs. Georgetown, 11-25-21) w/ those minimums 2nd Aztec w/ 6:1 a-to-t/o ratio & 4 stls in a game vs. CC Fullerton (11-7-22) since 1999-00.
IES	11	Demarshay Johnson Jr. Forward, 6-9, 225, R-FrHS Richmond, Calif. (Salesian College Prep)	PPG RPG APG FG 3FG FT 2022-23 4.0 1.5 0.5 3/5 - 2/2 Career 4.0 1.5 0.5 3/5 - 2/2 Career Highs: Pis: 8, Occidental (12-2-22) Rebs: 3, Occidental (12-2-22) tal (12-2-22) Asts: 1, Occidental (12-2-22) Asts: 1, Occidental (12-2-22)	Set CHs in points (8), rebounds (3) assists & blocks (1) vs Occidental 3-star recruit out of HS & ranked the No. 27 center in the nation by <i>247Sports.com</i> Was 101-12 in his HS career, including a 37-0 record in Tri-County Athletic League contests Was back-to-back (Fr. & So. yr) CIF North Coast Section Division III champion In first three HS yrs, Salesian HS finished ranked No. 16, No. 14 & No. 31 nationally, respectively.
NOTES	12	Darrion Trammell Guard, 5-10, 175, SrTR (DAIRY-on TRAH-mel) Marin City, Calif. (Saint Ignatius HS/CCSF/Seattle U)	PPG RPG APG FG 3FG FT 2022-23 13.3 2.4 3.5 .373 .314 .846 Career 18.0 3.6 5.0 .404 .342 .841 Career Highs: Pis: 39, Abilene Christian (3-11-22) <u>Rebs:</u> 8, Utah Valley (1-12-22) <u>Asts:</u> 13, Portland (12-30-20) -	2022-23 MW Preseason Newcomer of the Year MW Player of the Week (11/14) 2021-22 1st team NABC District 6, 1st team All-WAC, WAC All-Def. Team Ranked 5th most productive pick & roll scorer in the nation (6.9 ppg) according to Synergy Sports Last 9 gms.: 16.1 ppg (41-104, 39.4 FG%, 50-59, 84.7 FT%), 2.9 rpg, 3.3 apg, 2.0 7spg In 62 career games: 10+ point gms: 54; 20+ point gms: 24
/ER	13	Jaedon LeDee Forward, 6-9, 240, SrTR (JAY-din) Houston, Texas (The Kinkaid School/Ohio State/TCU)	PPG RPG APG FG 3FG FT 2022-23 8.4 3.7 1.1 .456 0/4 .727 Career 4.2 2.9 0.3 .485 .000 .720 Career Highs: Pis: 23, vs. BYU (11-11-21) Rebs: 8, 4x, last: at West Virginia (3-4-21) <u>Asts:</u> 3, 2x, last: UC Irvine (11-29-22) .451 .451 .452 .451	Redshirted in 2021-22 after playing at Ohio St. (2018-19) & TCU (2019-20, 2020- 21) <u>Last 11 gms.: 7.4 ppg, 3.6 rebs, 28-of-64 FG (43.8 pct.)</u> Hit .500+ FG in 36 career games 23 pts (career high), 8-16 FG, 7-11 FT, 6 rebs vs. BYU (11/11) One turnover or less in 76 of 88 career games <u>Career per 40 mins. played avg. 14.3 pts,</u> 9.9 rebs, 1.0 assists, 1.1 steals, 0.9 blocks, 48.5 FG%.
PLA	20	Matt Bradley Guard, 6-4, 220, Sr1L San Bernardino, Calif. (Wasatch Academy/Cal)	PPG RPG APG FG 3FG FT 2022-23 12.1 4.2 2.0 .398 .314 20/23 Career 15.4 4.6 2.0 .433 .396 .820 Career Highs: Pis: 30, at Wyoming (2-28-22) Rebs: 10, 4x, last: Fresno State (3-322) <u>Asts:</u> 8, 0ccidental (12-2-22)	2022-23 Preseason All-MW Jerry West Award Watch List Last 6 gms.: 14.7 ppg, 4.2 rpg, 2.3 apg, 31-of-65 FG (47.7 pct.), 10-of-27 3FG (37.0 pct.) Has a trey in 25 of last 31 games (60 total) Multiple treys in 12 of last 25 games (46 total) 81 rebs. in last 15 gms. (5.4 rpg) Multiple assists in 71 career games (222 total) Career: 10+ point games: 101; 20+ point games: 36 <u>2021-22 MW NoY & 1st-team all MW</u> .
H	21	Miles Byrd Guard, 6-7, 175, FrHS Stockton, Calif. (Lincoln HS)	PPG RPG APG FG 3FG FT 2022-23 5.0 0.5 3.0 4/10 2/7 - Career 5.0 0.5 3.0 4/10 2/7 - Career 5.0 0.5 3.0 4/10 2/7 - Career Highs: Pis: 8, Occidental (12-2-22) Rebs: 1, Occidental (12-2-22) Rebs: 1, Occidental (12-2-22)	Set CHs in pts (8), rebs (1) assts (6) vs Occidental 6 assts equals 2nd most for Frosh in the Dutcher/Fisher era (Chase Tapley 9 on 12/31/09) <u>4-star prospect rated No. 89</u> <u>nationally, No. 20 shooting guard & No. 10 overall in Calif McDonald's All-American</u> <u>nominee</u> Sr. yr. avg 17.2 pts, 5.2 rebs, 3.3 assists, 2.8 steals and 1.2 blocks 1st tm All-Nor Cal, first-team all-state CalHiSports, SacHiSports PoY & Tri-City AL MVP & PoY.
STA	25	Elijah Saunders Forward, 6-8, 240, FrHS (ee-LIE-zha SAWN-ders) Phoenix, Ariz. (Sunnyslope HS)	PPG RPG APG FG 3FG FT 2022-23 1.0 2.3 0.8 2/9 0/4 0/2 Career 1.0 2.3 0.8 2/9 0/4 0/2 Career Highs: Pts: 4, Occidental (12-2-22) Rebs: 8, Occidental (12-2-22) dental (12-2-22) Asts: 3, Occidental (12-2-22) Asts: 9, Occidental (12-2-22)	Set CHs in pts (4), rebs (8) assts (3) vs Occidental <u>4-star prospect, 1,000-pt scorer</u> <u>& McDonald's All-American nominee</u> As a Jr. & Sr., earned back-to-back Conference 6A Player of the Year, 6A Southwest Section Player of the Year, and Arizona Republic All-Arizona Team honors In his final 2 seasons, was 46-4 and 14-0 in Conference 6A play & won a state championship As a Sr. averaged 22.3 pts, 8.4 rebs and 2.4 assists.
09	31	Nathan Mensah Forward, 6-10, 230, Sr4L Labadi, Accra, Ghana (Findlay Prep (Nev.))	PPG RPG APG FG 3FG FT 2022-23 7.6 6.1 0.6 .643 - 14/21 Career 6.9 6.2 0.6 .547 .143 .616 Career Highs: Pis: 19, UC San Diego (12-22-21) Rebs: 15, at Arizona State (12-10-20) Asts: 4, San Jose State (3-12-19)	2021-22 MW Def. PoY/2nd team All-MW No. 3 on SDSU career blocks list (184) Had a 4-block, 5-steal gm. vs. UNM (1-31-22), the 1st Aztec to do that in the Dutcher/ <u>Fisher era</u> Shot 50.0 percent or better from the field in 16 of his last 24 games (68- 119 FG, 57.1 pct.) When he shoots at least 50.0 pct., SDSU is 57-15 A block in 37 of last 41 games incl. multiple blocks in 24 of those 37 games.
	33	Aguek Arop Forward, 6-7, 225, Sr4L (ah-GWUK ah-ROPE) Omaha, Neb. (Omaha South HS)	PPG RPG APG FG 3FG FT 2022-23 4.9 2.9 0.9 18/24 0/2 3/8 Career 3.5 2.7 0.7 .491 .178 .515 Career Highs: Pis: 14, at Air Force (11-22-21) Rebs: 8, 3x, last: at Colorado St. (2-4-22) Ast: 3, 5x, last: Colorado St. (1-8-22)	Avg. 11.7 pts. and 6.9 rebs. per 40 minutes played this year Averaging a career-high 16.6 mins in 2022-23 103-of-201 rebs since 2019-20 are on off. glass Multiple offensive rebounds in 17 of the last 45 games he has played Has won 72.3 percent of gms he has played (77-of-106) Avg. 4.2 off. rebounds per 40 mins. last sea- son When he grabs at least 2 off. boards, SDSU is 29-8 Has a 7-foot wingspan.
SAN DIEGO STATE	RED indicates probable starter,	Brian Dutcher 6th year Head Coacd 24th season at SDSU / 34th seas BLACK indicates reserve, GOLD indicates player is injured and is not exp		 His teams are 107-8 when owning a higher FG. Pct. easons as HC. His teams are 81-9 when the opponent shoots 40 pct. or less from the floor. pionship game His teams are 72-9 at home & 46-4 in its last 50 hm gms.

SCH	EDULE/RESULTS		
Date	Opponent (Television/Stree		Note
N.1	SAN DIEGO CHRISTIAN (exhibition)	W, 102-52	» The Aztecs are 10-0 vs. San Diego Christian; SDSU has outscored SDCC 864-to-500 in the series, an average of 86.4-to-50.0 points per game.
N.7	CAL STATE FULLERTON (YurView)	W, 80-57	» San Diego State is 23-10 all-time against the Titans including wins in each of the last four; On its home floor SDSU is 14-4 against the Titans.
<u>N.11</u>	BRIGHAM YOUNG (YurView)	W, 82-75	» The Aztecs improve to 8-9 against the Cougars in Viejas Arena & have wins in five of the last seven games against Brigham Young.
<u>N.15</u>	at Stanford (Pac-12 Network)	W, 74-62	» In its first game agaisnt Stanford since the 1997-98 season, SDSU (1-4) wins its first game in the series.
N.21	^vs. Ohio State (ESPN2)	W, 88-77	» San Diego State is 3-1 vs. the Buckeyes, including back-to-back wins in the quarterfinal round of the Maui Jim Maui Invitational.
N.22	^vs. Arizona (ESPN)	L, 70-87	» Arizona has won 25-of-32 all-time, including the last two matchups, both in the Maui Invitational.
N.23	^vs. Arkansas (ESPN)	ot-L, 74-78	» The Aztecs are 0-3 vs. Arkansas and the last matchup prior to this year's Maui Invitational coming on 12/3/85.
N.29	UC IRVINE (YurView)	W, 72-69	» SDSU has won 12 of the 19 games in the series, including the last four straight, the longest win streak in the series.
<u>D.2</u>	OCCIDENTAL (YurView)	W, 95-57	» Overall SDSU is 26-8 in a series which began in 1927, incl. wins in the last 11 straight.
D.5	TROY (YurView)	W, 60-55	» SDSU ties series w/ victory (1-1); 6 FGs allowed in the 2nd half are the 3rd fewest in a half since the start of 1999-00 (5 FG - 11 times, 3 FG - 2 times
D.10	#vs. Saint Mary's (ESPN+)	1 p.m. MT	» The Aztecs have won 7 of the 13 all-time meetings & are 2-2 on a neutral court, including a 63-53 win at the 2021 Jerry Colangelo Classic.
<u>D.12</u>	KENNESAW STATE (YurView)	7 p.m. PT	» SDSU has never played Kennesaw State; San Diego State is 2-1 against ASUN opponents, incl. a home win vs. N. Florida (90-79) in the 1992 season.
D.20	UC SAN DIEGO (FS1)	7:30 p.m. PT	» Aztecs are 12-0 vs. UCSD, including a 78-57 win (12/22/21) last year in the first match-up where both programs were Division I.
D.28	*AIR FORCE (FS1)	8 p.m. PT	» SDSU is 34-6 vs. Air Force in games played in San Diego; Aztecs are 15-0 in Viejas against the Falcons since the 2005 season.
<u>D.31</u>	*at UNLV (CBS)	1 p.m. PT	» Aztecs 19-2 in last 21 vs. UNLV (any location); SDSU 12-1 in its last 13 games vs. UNLV at Thomas & Mack Center.
<u>J.7</u>	*at Wyoming (CBS)	2 p.m. MT	» SDSU is 10-1 in last 11 games vs. Cowboys regardless of location; The Aztecs were the only visitor to win in the Arena-Auditorium last year.
<u>J.10</u>	*NEVADA (CBSSN)	8 p.m. PT	» SDSU is 10-0 vs. Nevada at home in the MW era and is 12-1 all-time at home vs. the Wolf Pack.
<u>J.14</u>	*NEW MEXICO (CBSSN)	6 p.m. PT	» The Aztecs 25.4 average margin of victory since 2019-20 is largest by any opponent in at least 24 years; 7-1 in last eight vs. UNM at home.
<u>J.18</u>	*at Colorado State (FS1)	8:30 p.m. PT	» SDSU is 11-5 in its last 16 at CSU. Two of the last three times CSU lost by double digits in Moby Arena, it has been at the hands of the Aztecs.
<u>J.21</u>	*at Air Force (CBSSN)	8 p.m. MT	» The Aztecs are 23-17 all-time in games played at USAFA; Aztecs are 6-2 in last eight visits to the Academy, including wins in its last three in a row.
<u>J.25</u>	*UTAH STATE (CBSSN)	8 p.m. PT	» SDSU is 8-0 vs. Utah State at home since Aggies joined the league in '13-14 & seven of those eight wins are by double digits.
<u>J.28</u>	*SAN JOSE STATE (FS1)	6 p.m. PT	» The Aztecs are 31-8 all-time vs. SJSU at home and 13-1 in their last 14, including 10 in a row.
J.31	*at Nevada (cbssn)	8 p.m. PT	» SDSU snapped Nevada's 20-game home MW winning streak on 2/29/20, its last game in Reno before a 79-78 win to cap last year's regular season.
F.3	*BOISE STATE (FS1)	6 p.m. PT	» San Diego State is 7-3 all-time at home against the Broncos & had a five-game win streak snapped last year in a 37-42 loss.
<u>F.8</u>	*at Utah State (CBSSN)	8 p.m. MT	» SDSU is 4-4 at USU in the MW era & has dropped the last three in Logan, equaling its longest losing streak on the Aggies home floor.
<u>F.11</u>	*UNLV (fox)	1 p.m. PT	» SDSU had gone 342 days without a loss & had a 26-game win streak snapped the last time UNLV was in Viejas (2-22-20). SDSU is 7-1 in the last 8 in VA.
<u>F.15</u>	*at Fresno State (CBSSN)	8 p.m. PT	» Dating back to 1941, SDSU is 25-33 in Fresno, but in the 13 games since the Save Mart Center opened the Aztecs are 9-4.
F.21	*COLORADO STATE (CBSSN)	8 p.m. PT	» SDSU has won eight of the last 10 meetings regardless of location; 19-4 vs. Colorado State all-time in Viejas Arena.
F.25	*at New Mexico (CBSSN)	8 p.m. MT	» The 28-point win (85-57 on 1-29-20) in its last game at New Mexico is SDSU's largest in The Pit in 42 all-time games.
F.28	*at Boise State (CBSSN)	7 p.m. MT	» SDSU is 4-6 all-time in Boise; the Aztecs were swept in the season series last year for just the second time since the series started in 1976-77.
<u>M.</u> 4	*WYOMING (CBSSN)	7 p.m. PT	» San Diego State closes the regular season against Wyoming for the first time in the MW era & is 30-11 vs. the Cowboys in SD.
Mounta	iin West Championship (Thomo	as & Mack Cente	r; Las Vegas, Nev.)
<u>M.8</u>	First Round (MWN)	TBA	» The Aztecs will be in search of their seventh Mountain West tournament championship.
<u>M.9</u>	Quarterfinal (CBSSN)	TBA	» San Diego State has won tourney titles in 2002, 2006, 2010, 2011, 2018, and 2021.
<u>M.10</u>	Semifinal (CBSSN)	TBA	» SDSU is 37-16 all-time at the MW Championship, representing the best overall record in the event in league history.

M.11 Championship (css) TBA » San Diego State has won a Mountain West-high 14 conference crowns (regular season, tournament).

^ - Maui Jim Maui Invitational, Lahaina Civic Center, Lahaina, Maui; # - Jerry Colangelo Classic, Footprint Center, Phoenix, Ariz.; * - Mountain West game. All times local to the site. Games and times are subject to change.

and California (11 weeks).

- San Diego State owns a 83-18 record (82.2 percent) since the start of the 2019-20 campaign. That is the fifth best record in the nation, trailing only Gonzaga (96-10), Baylor (88-15), Houston (92-18) and Kansas (91-19). The 10 winningest programs since 2019-20 are listed in the box on the first page.
- In its second game against Troy, in the history of the Aztec program, No. 22 San Diego State walked away with a 60-55 victory to pick up the
 equalizing game in the all-time series. The Aztecs 92.3 percent shooting from the line (12-of-13) was the season best for the team. Since the
 start of the Dutcher/Fisher era it was the 17th time the team has shot at least .923 from the charity stripe on a minimum of 13 attempts and
 in those games SDSU is 16-1 and has won the last 16 in a row.
- Senior Matt Bradley led the Aztecs with 19 points. It was the third time this season he has paced SDSU in the scoring column and the 65th time in his college career. In 126 career games, Bradley has reached double figure scoring 101 times. His .700 field goal percentage (7-of-10) marks the fifth time in his college career he has shot at least 70.0 percent on a minimum of 10 attempts, and the third time he has done it as an Aztec.
- With 14 points, senior Darrion Trammell reached double-digit scoring for the third time in his last four games as an Aztec and 54th time in 62 college contests. He led the team in assists (4) for the seventh time in eight appearances as an Aztec and for the 55th time in his collegiate career.
- Brian Dutcher is now in his sixth season as San Diego State's head coach and his 24th season on the Aztec sidelines. In his five-plus seasons
 as head coach, he has led the Aztecs to four conference titles, five Mountain West championship game appearances, a 126-42 overall record,
 and has been named the national coach of the year and twice the Mountain West Conference Coach of the Year.

CALIFORNIA DREAMIN' FOR SDSU...CALIFORNIA NIGHTMARE FOR IN-STATE OPPONENTS

Since the start of the Coach Dutcher/Fisher era (1999-2000), the Aztecs are 129-34 (.791) against 24 of the other 25 current Division I schools in California (SDSU has not played Cal Baptist), and have a winning record against all but four of those 24 opponents.

MEDIA RELATIONS

MEDIA RELATIONS OFFICE

Fowler Athletics Center 5302 55th Street, Suite 3014 San Diego, CA 92182 Office: 619.594.5547 Fax: 619.582.6541

RICHARD STERN

Assistant Athletic Director - Media Relations Coaching Staff Interviews E-Mail: rstern@sdsu.edu Office: 619.594.5548 Cell: 408.318.8111

MICHAEL ABBOTT

Assistant Media Relations Director Student-Athlete Interviews E-Mail: mjabbott@sdsu.edu Office: 619.594.5242 Cell: 949.241.9243

SERIES VS. SAINT MARY'S

	Series: San Diego State leads 7-6							
Home (Viejas Arena) 3-2 (2-1)								
Away (UCU Pavi	ion)		2-2 (0-0)					
Neutral								
SDSU as Top 25	eam		1-0					
vs. Top 25 Saint	Mary's Team		0-0					
<u>Dutcher vs. Saint</u>	Mary's		<u>2-0</u>					
Date SD SN	Location		Score					
F.3.61	San Diego (AG)	L	58-81					
J.6.83	San Diego (PG)	W	80-55					
N.28.83	Moraga (so)	ot-W	72-67					
<u>J.6.04</u>	Moraga	L	66-80					
D.14.04	San Diego (CA)	L	64-73					
<u>N.11.06</u>	Moraga (SI)	W	74-73					
D.8.07	N-Anaheim (d) (WC)	L	64-69					
D.13.08	N-Anaheim (d) (WC)	L	64-67					
M.25.09	~San Diego (CA) (QF)	W	70-66					
<u>N.16.09</u>	Moraga	L	58-80					
D.1.10 17	San Diego (VA)	W	<u>69-55</u>					
D.22.20	N-San Luis Obispo, Calif.	W	74-49					
D.17.21	N-Phoenix, Ariz.	W	63-53					

AG - Aztec Gym, PG - Peterson Gym, CA - Cox Arena, VA - Viejas Arena, so - season opener, N - neutral site, d - day game, SI - Shamrock Invite, WC - Wooden Classic, QF - Quarterfinal, ~ - NIT

SERIES HISTORY VS. WEST COAST CONFERENCE

۱۸/

vs. CURRENT MEMBERSHIP

vs. WCC: 139-157 (H: 90-55, A: 39-96, N: 10-6) Streak: W2 (last: N.11.22 vs. Brigham Young)

	Ŵ	L
Brigham Young	26	50
Gonzaga	2	2
Loyola Marymount	33	26
Pacific	13	12
Pepperdine	18	35
Portland	3	5
Saint Mary's	7	6
San Diego	32	19
San Francisco	4	2
Santa Clara	1	0
TOTAL	139	157

CHASING AZTEC HISTORY

Senior Nathan Mensah entered the 2022-23 season on the precipice of Aztec history.

He has the opportunity to become just the second player in program history to amass at least 800 points, 700 rebounds and 200 blocked shots in the course of a career.

At the start of this season. Mensah had 732 points, has added 68 more in the first nine games, and has reached the 800 point plateau.

The Accra, Ghana native, has grabbed 55 rebounds since the start of the season to eclipse the 700-rebound milestone. He surpassed 700 boards vs. No. 14 Arizona in the Maui Invitational, and currently sits at 722 entering the Troy game. He enters today's game with 184 blocks, 16 shy of 200 for his career.

If he achieves all three marks, Mensah will join Leonard Allen (1982-85) as the only Aztec to reach those combined numbers. Allen ranks No. 32 in points (1.019), and No. 7 in rebounds (716) and No. 2 in blocks (214).

- In the last 96 home games against those same 24 opponents, and also starting in 1999-2000, San Diego State is 85-11 (.885).
- In program history against the 24 schools, the Aztecs are 463-324 (.588) overall.

San Diego State opened the 2022-23 season hosting an in-state foe in Cal State Fullerton and improved to 23-10 against the Titans in the all-time series. The Aztecs won at Stanford on Nov. 15, 74-62 to capture its first win against the Cardinal in five tries and most recently downed UC Irvine 72-69 on Nov. 29. SDSU has four games remaining on the schedule against in-state Division I opponents, including a game against Saint Mary's College in Phoenix, Ariz., on Dec. 10.

ROAD (AND NEUTRAL) WARRIORS

With San Diego State playing its fifth of 14 regular season road/neutral contest at the Jerry Colangelo Classic here are some road and neutral site facts about SDSU:

- Since the start of the 2009-10 season. San Diego State's 94-57 (.623) record in road games is the seventh best in the nation.
- Since the start of the 2009-10 season, San Diego State's 150-87 (.633) record in road/neutral games is the ninth best in the nation.
- Since the start of the 2009-10 season, among teams that have played at least 80 neutral site games, San Diego State's 56-30 (.651) record is the 12th best in the nation.
- Since the start of the 2009-10 season, San Diego State's 72-43 (.626) in road games against the Mountain West, which leads the conference.
- San Diego State and Saint Mary's are two of the most successful road/neutral teams since the start of the 2009-10 season. In that time frame, the Aztecs own the eighth best record, 150-87 (63.3 percent), with the Gaels slotting in at No. 10 with a 132-78 record (62.9 percent).

NIKE N7 UNIFORMS

In a show of support and to honor Native American populations and Aboriginal youth, including the 22 federally recognized indigenous tribes in the state of Arizona, the San Diego State men's basketball team will don its Nike N7 turquoise uniforms when it plays in the 2022 Jerry Colangelo Classic against the Saint Mary's Gaels on Saturday.

- San Diego State is 9-0 all-time in its Nike N7 uniforms.
- San Diego State debuted its turquoise Nike N7 uniforms on November 20, 2014, in a 51-27 victory over CSU Bakersfield.
- The Aztecs most recently wore the Nike N7 kit against UC Irvine, in a 72-69 win, on November 29, 2022.
- San Diego State has never worn its Nike N7 uniforms away from Viejas Arena. •

BRADLEY HEATING UP

Senior Matt Bradley is one of the nations elite scoring guards. In 2021-22 he was one of six players in the nation to average 16.9 points and 5.4 rebounds, while shooting 43.8 percent from the floor, 40.1 percent from the bonus distance, 77.9 percent from the line. In addition, he was one of two players, who in a minimum of 15 home games, averaged 18.2 points while shooting at least 48.2 percent from the floor (with a minimum of 195 shot attempts) and 46.4 percent (on a minimum of 69 3-point attempts)...and is the only Division I player who has returned in 2022-23 with those stats.

- In the team's first five games he averaged 8.8 points on 15-of-52 FG (28.8 percent), with 3.4 rebounds and 1.0 assist.
- Since then, in the last four games, he is averaging 16.3 points on 24-of-46 FG (52.2 percent), with 5.3 rebounds and 3.3 assists.
- For his career, Bradley is a 15.4 points per game scorer on 644-of-1,486 FG (43.3 percent) with 4.6 rebounds and 2.0 assists per game.

RECORDS SET VS. OCCIDENTAL

- San Diego State set or equaled team and individual and team records in its 95-57 win over Occidental on Friday night.
- The Aztecs knocked down 19 three-pointers, setting the program record, and matching the Viejas Arena record which was established by Troy on Nov. 30, 2003, the team it will face on Monday night .
- SDSU committed just four personal fouls which are the fewest for the team since at least the start of the 1996-97, bettering the previous low of seven fouls vs. Boise State on Feb. 16, 2020, vs. St. Katherine on Dec. 27, 2013, and vs. Southern California on Nov. 17, 2011. Only six teams have had fewer fouls in a Division I game since at least the 1996-97 season.
- Senior Adam Seiko hit a career-record six 3-pointers and scored a career-high 20 points off the bench.
- Senior Matt Bradley had a career-best eight assists.
- Freshman Miles Byrd set career-highs in points (8), assists (6), rebounds (1) and steals (1). His six assists are the most by an Aztec . true freshman since Chase Tapley recorded nine vs. Pomona-Pitzer on Dec. 31, 2009 and equals Jeremey Hemsley vs. East Carolina (11/23/15) and Lamont Butler vs. Wyoming on Jan. 28, 2021 among those who have competed in the Dutcher/Fisher era.
- Freshman Demarshay Johnson Jr. set career-highs in points (8), rebounds (2), assists (1) and blocks (1).
- Freshman Elijah Saunders set career-highs in points (4), rebounds (8), assists (1) and blocks (1).

OFF THE BENCH

San Diego State's bench scored 53 of the team's 95 points (55.8 percent) vs. Occidental, and this group of reserves may be the program's best since the start of the Dutcher/Fisher era (1999-00 season).

- The Aztecs bench is averaging 31.1 points per game, 8.2 more than the 22.9 of the 2020-21 team's bench, the highest since the start of the 1999-00 season.
- SDSU's 12.5 rebounds from the bench are 0.9 more than the average of the 2015-16 reserves.
- In addition, the 2022-23 bench's 3.4 three-pointers, 8.6 three-point attempts, 4.9 assists, 9.4 defensive rebounds, 10.8 field goals, 21.8 field goal attempts, 6.3 free throws and 8.8 free throw attempts are all single-season highs.
- The 49.4 percent field goal shooting, 39.1 three-point field goal percentage, 71.4 free throw percentage, and 2.9 steals rank second for the bench since the start of the Dutcher/Fisher era.
- Since Brian Dutcher assumed control of the program, the 2022-23 bench is trending as the best in his now sixth season as head coach.

STREAKS ON THE LINE FOR THE AZTECS ON SATURDAY

- When the Aztecs play at Saint Mary's on Saturday here are the streaks that are on the line for SDSU:
- 35-game win streak when shooting 50 percent or better. ٠
 - 22-game win streak in games in which it scores between 80-89 points.
- 13-game win streak when outrebounding its opponent.

- 9-game win streak in its turquoise Nike N7 uniforms.
- 5-game win streak in games played in December.
- 3-game win streak against Saint Mary's, regardless of location.

SERIES HISTORY VS. SAINT MARY'S

- San Diego State leads Saint Mary's 7-6 in the all-time series and will be looking to earn its third straight neutral site victory over the Gaels after a 74-49 victory at Cal Poly on Dec. 22, 2020 and a 63-53 win at the Footprint Center on Dec. 17, 2021.
- A win over Saint Mary's on Saturday would be the team's fourth in a row overall against the Gaels and the first time either team has strung together three wins since the teams first played on Feb. 3, 1961.
- Since the series began in the 1960-61 season, there have been two breaks of at least 20 years (1960-61-to-1982-83 and 1983-84-to2003-04) and most recently a 10-year break 2010-11-to-2020-21, which was halted two years ago.
- In the four neutral site meetings, the Gaels have defeated San Diego State by an average of 4.0 points (64-69 on Dec. 8, 2007 & 64-67 on Dec. 13, 2008), while SDSU won the last two matchups by an average of 17.5 points per game.
- The Aztecs two previous back-to-back wins against the Gaels came on Jan. 6, 1983 & Nov. 28, 1983, and Dec. 1, 2010 & Dec. 22, 2020.
- All-time series meetings between San Diego State and Saint Mary's can be found in the column on page four.
- Below are current Aztecs' career stat lines vs. Saint Mary's.

Player	Record	GP	GS	MinAvg.	FG-A	Pct.	3FG-A	Pct.	FT-A	Pct.	OR	DR	TR	RPG	Ast.	TO	Blk.	Stl.	Pts.	PPG
Matt Bradley	1-2	3	3	104-34.7	14-39	.359	5-10	.500	10-10	1.000	4	5	9	3.0	7	4	3	2	43	14.3
Nathan Mensah	2-0	2	2	54-27.0	10-19	.526	0-0	.000	3-4	.750	8	18	26	13.0	1	4	9	2	23	11.5
Adam Seiko	2-0	2	1	48-24.0	5-7	.714	5-7	.714	2-3	.667	1	6	7	3.5	1	2	0	0	17	8.5
Keshad Johnsor	ı 2-0	2	1	43-21.5	2-3	.667	0-0	.000	3-5	.600	0	6	6	3.0	1	2	2	3	7	3.5
Aguek Arop	2-0	2	1	30-15.0	2-10	.200	0-1	.000	1-2	.500	3	2	5	2.5	2	2	0	2	5	2.5
Lamont Butler	1-0	1	0	9-9.0	1-2	.500	0-1	.000	0-0	.000	0	0	0	0.0	0	1	0	1	2	2.0

SAN DIEGO STATE VS. THE WEST COAST CONFERENCE

• San Diego State is 12-5 in its last 17 vs. current members of the West Coast Conference, including four of the last five vs. Saint Mary's.

- In the Dutcher era, the Aztecs have emerged the victor in eight of its 11 games against WCC opponents and has an average margin of
- victory of 10.3 points per game.
- San Diego State is facing its second of two WCC teams this season, after an 82-75 win over Brigham Young on Nov. 11, 2022.

LAST TIME VS. SAINT MARY'S

San Diego State 63, Saint Mary's 53

Nov. 17, 2021 | Footprint Center | Phoenix, Ariz. | Attn: 1,500

PHOENIX – Senior guard Trey Pulliam was one of three Aztecs in double figures and for the eighth time in 10 games San Diego State's men's basketball team limited its opponent to under 40 percent shooting in a 63-53 victory over the Saint Mary's Gaels at the Footprint Center.

Pulliam led all scorers with 15 points on 6-of-11 shooting from the field, including going 1-of-1 from the bonus distance and was 2-of-2 from the line. In addition, he totaled a game-high six assists and had a steal. Matt Bradley recorded 14 points to go along with two assists, two rebounds and two steals and Adam Seiko equaled a career-best four 3-pointers on four attempts and finished with a season-high 12 points.

Leading 26-25 at the half, San Diego State (7-3) came out in the second half and built an 11-point advantage, 46-35 with 14:23 to play. It looked like SDSU would run away with the game, but Saint Mary's (10-3) had other ideas.

The Gaels went on a 13-3 run over the next seven minutes to slice the Aztecs' lead to a single point, 49-48 with 7:33 to go.

SDSU then sank five free throws followed by a Seiko three to push its advantage back to nine points. Saint Mary's then hit five unanswered points to cut its deficit to four, 57-53 with 2:49 left. From there Bradley hit a layup, and Pulliam added two free throws and another layup to secure the 63-53 victory.

Senior Forward Nathan Mensah dominated on the defensive end finishing with 13 rebounds, five points and three blocks. In two games against Saint Mary's, in the last two years, Mensah scored 23 points, grabbed 26 rebounds and blocked nine shots

LAST TIME OUT

No. 22/22 San Diego State 60, Troy 55

Dec. 5, 2022 | Steve Fisher Court at Viejas Arena | San Diego, Calif. | Attn: 12,038

SAN DIEGO - Matt Bradley scored 19 points and No. 22 San Diego State beat Troy 60-55 on Monday night.

Darrion Trammell made a layup in traffic, converted two free throws and forced a key steal in the final three minutes to seal the win for the Aztecs (7-2).

"Another hard-fought game," San Diego State coach Brian Dutcher said. "The schedule has been tough on us, there is no question about that. We knew Troy was good, they had our full attention."

Aamer Muhammad scored 21 points for the Trojans (6-4).

"Muhammad was dynamic," Dutcher said. "He created space and shoots it. Whether we had a guard or a big on him, you weren't doing anything about that."

Both teams had been averaging about 80 points per game. Troy relied on a pesky defense to limit the Aztecs to 4-for-22 shooting on 3-pointers.

"Troy took away all of our entries, they do a great job denying," Dutcher said. "We were 12 of 13 from the line, that is really good free throw shooting in a close game so that was part of the win."

San Diego State's defense limited the Trojans to 32.8% shooting for the game. The Aztecs shot 41.5% from the floor.

"The key to the game is Troy hit seven 3s in the first half and if they would have made seven in the second half they would have won, but they only made two," Dutcher said. "We guarded like crazy tonight. ... Our defense won the game."

Troy played without guard Duke Miles and forward Nate Tshimanga, who were both in concussion protocol. Additionally, forward Lydell Geffrard left the game with an apparent right knee injury after playing only two minutes in the first half.

"We are grinding games out -- we have had a hard schedule. We have played a lot of great teams," Trammell said. "But we are a tough group of guys, so it is going to pay off."

The Aztecs won points in the paint versus Troy, 30-16, allowing them to get just enough offense to win.

"We our pulling out a lot of tough games," Bradley said. "It's been tough but I'm happy with our record and where we sit right now."

AZTEC COACHING STAFF

HEAD COACH

BRIAN DUTCHER

- Sixth season as head coach (126-42 record)
- 24th year at San Diego State
- 1989 NCAA Champion
- 3 NCAA title game appearances
- 19 NCAA tournament appearances
- 14-time Mountain West champion
- 2020 USA Today National Coach of the Year
- 2020 & 2021 MW Coach of the Year (coaches & media)
 2020 & 2021 NABC District 17 Coach of the Year
- 2020 a 2021 WARC DISTRICT 17 Coach of the
 2020 USBWA District IX Coach of the Year

ASSISTANT COACH

DAVE VELASQUEZ

- 21st season at San Diego State / 10th as AC
- Started as a student manager in 2002-03, then head manager, walk-on, scholarship athlete, director of player development and now AC

ASSISTANT COACH

CHRIS ACKER

- 4th season with San Diego State
- 8th year as a Division I AC
- Was 92-9 in six years as HC at Citrus College in Los Angeles
- Won a state title w/Citrus College in 2008
- Played professionally both internationally and domestically

ASSISTANT COACH

JAYDEE LUSTER

- 2nd season with San Diego State
- 7th as a Division I AC

ELITE LEADERS

Through his first five seasons, head coach Brian Dutcher has led the Aztecs to 126 wins, the most by any SDSU coach in the 101 seasons of basketball on The Mesa.

Since the start of the 2017-18, the wo first time head coaches who were hired that year that have the most victories are:

1. Brian Dutcher, San Diego State (126)

2. Bob Richey, Furman (117)

AP APPEARANCES (since 2010-11)

California schools ranked by total number of appearances.

Rk.	Team	No.
1.	San Diego State	93
2.	UCLA	72
3.	Saint Mary's	44
4.	USC	35
5.	California	11
5.	California	I

STAY CONNECTED

- Athletics Website: goaztecs.com
- Twitter:@GoAztecs / @Aztec_MBB
- Facebook: facebook.com/goaztecs / AztecMBB
- Instagram: @goaztecs / aztec_mbb
- YouTube: youtube.com/goaztecscom

2022-23 MW STANDINGS (through Dec.7)

	Con	feren	ice	Overall			
	W	L	Pct.	W	L	Pct	
UNLV (rv/rv)	0	0	.000	9	0	1.000	
New Mexico (rv/)	0	0	.000	8	0	1.000	
Utah State (/rv)	0	0	.000	7	0	1.000	
Nevada	0	0	.500	8	2	.800	
San Diego St. (22/22)	0	0	.000	7	2	.778	
Boise State	0	0	.000	7	2	.778	
San Jose State	0	0	.000	7	3	.700	
Colorado State	0	0	.000	6	3	.667	
Air Force	0	0	.000	6	4	.600	
Wyoming	0	0	.000	4	5	.444	
Fresno State	0	0	.000	5	5	.375	

2022-23 MW PREDICTED ORDER OF FINISH

Place	Team	Points (1st place votes)
1.	San Diego State	216 (16)
2.	Wyoming	204 (4)
3.	Boise State	166
4.	Colorado State	156
5.	New Mexico	136
6.	UNLV	110
7.	Fresno State	101
8.	Utah State	96
9.	Nevada	73
10.	San Jose State	35
11.	Air Force	27

2022-23 MW PRESEASON AWARDS

Preseason All-Conference Team

Matt Bradley, Sr., G, San Diego State Isaiah Stevens, Sr., G, Colorado State Jamal Mashburn Jr., Jr., G, New Mexico Graham Ike, Jr., F, Wyoming Hunter Maldonado, Sr., G, Wyoming

Preseason Player of the Year

Graham Ike, Jr., F, Wyoming

Preseason Newcomer of the Year Darrion Trammell, Sr., G, San Diego State

Preseason Freshman of the Year Joseph Hunter, G, Fresno State

2022-23 MW PLAYERS OF THE WEEK

Date	Player
Nov. 14	Darrion Trammell, Sr., G, San Diego State
	(Freshman) Darrion Williams, F, Nevada
Nov. 21	Ed Harkless, Sr., G, UNLV
	(Freshman) Darrion Williams, F, Nevada
Nov. 28	Maurice Udeze, Sr., F, New Mexico
	(Freshman) Corbin Green, F, Air Force
Dec. 5	Max Rice, Sr., G, Boise State
	(Freshman) Donavan Dent, G, New Mexico

NOTABLE

This was the second all-time matchup between the schools. The Trojans defeated the Aztecs 93-84 on Nov. 30, 2003, at Viejas Arena. UP NEXT

San Diego State travels to Phoenix, Arizona to play St. Mary's (6-3) on Saturday in the Jerry Colangelo Classic. The Gaels have a three game losing streak after starting 6-0, including a 75-65 win over Vanderbilt on Nov. 23.

DUTCHER KEEPS THE BALL ROLLING...AND ROLLING

Brian Dutcher has on The Mesa in now his 24th season, 18 of them as the top man on San Diego State Hall of Fame Head Coach Steve Fisher's bench. In that time, he's experienced 509 victories, 14 Mountain West titles and helped the Aztecs to 15 postseason tournaments, including 10 NCAA appearances and a pair of Sweet 16 berths (2011, 2014).

- Since his ascension to the top job, prior to the 2017-18 season, he has captured four Mountain West crowns and guided his team to the championship game in the league tournament each of his five years.
- In his inaugural campaign, in 2017-18, he was the only first-year Division I head coach to guide his team to the NCAA Tournament.
- He is the only head coach in program history to win at least 21 games in each of his first five seasons.
- His 119 wins in his first five seasons are a program record for victories in a coach's first five campaigns.
- His 126 wins to date are the most of any head coach who started at his current institution at the start of the 2017-18 season.

TOP-25 FACTS

- San Diego State opened the 2022-23 season ranked No. 19 in the Associated Press Top 25 Poll. It is the fourth time that SDSU has been
 included in the AP's preseason poll; all coming during the Dutcher/Fisher era, and is the second highest ranking for the program in the
 initial poll of a year.
- The previous three occasions when San Diego State was ranked in the preseason poll by the AP voters was prior to the 2010-11 season
 when the Aztecs were initially No. 25; prior to the 2012-13 campaign, when SDSU was No. 20; and the most recent appearance before this
 year, was 2014-15 when the Scarlet and Black was No. 16, the program's highest ranking in the preseason poll.
- How important is the preseason ranking or what does it portend? The three previous Aztec teams which were ranked in the preseason AP
 poll, finished a combined 84-23, including a 44-3 mark in Viejas Arena. Each squad made at least the round of 32 in the NCAA tournament
 with the 2010-11 team reaching the Sweet 16 and finishing the season with a 34-3 record.
- San Diego State's longest consecutive streak of weeks ranked in the AP Top-25 is 22 straight (Dec. 2, 2013 to Dec. 15, 2014).
- Entering this season, the Aztecs had appeared in the AP Poll for 88 weeks, and all have come since the start of the 2010-11 campaign.
 - As of the Monday, Dec. 5 poll, San Diego State's 93 appearances since the start of the 2010-11 campaign, are the most of any school in California. (See box in the left column of page 5)
- Prior to this season's ranking, the last time the Aztecs appeared in the AP poll was March 15, 2021, the final poll of the 2020-21 season, and the Aztecs were ranked No. 16.
- Since the start of the 2019-20 season San Diego State has appeared in the USA Today Coaches Poll 21 times, including this year's preseason
 ranking of No. 20 and each successive week this year.

PLAYER TIDBITS

Senior Guard Matt Bradley

2022-23: 12.1 points, 4.2 rebounds, 2.0 assists, 39.8 FG%, 31.4 3FG%, 87.0 FT%

Career: 15.4 points, 4.6 rebounds, 2.0 assists, 43.3 FG%, 39.6 3FG%, 82.0 FT%

- 2022-23 Preseason All-Mountain West
- 2021-22 2nd-team NABC All District 17, MW Newcomer of the Year, 1st-team All-MW
- Is utilizing the extra year of eligibility offered by the NCAA due to the COVID-19 pandemic.
- The only active player in Division I, whose first collegiate season was in 2018-19, who has at least 1,940 points, 584 rebounds and has shot at least .433 from both the field and at least .396 from 3-point range.
- In his last five neutral site games averaging 15.8 pts, 5.2 rebs, 1.4 assists.
- In his last four games is averaging 16.3 points, 24-of-46 FG (52.2 percent), 5.3 rebounds and 3.3 assists, compared to 8.8 points, 15-of-52 FG (28.8 percent) 3.4 rebounds and 1.0 assists in his first five games of the campaign.
- One of three Aztecs to start all 32 games and played at least 30 minutes in 23 contests last year.
 - In 2021-22, was one of nine players in the nation and the second Aztec since the start of the 1996-97 season, to shoot at least 43.8 percent from the field (minimum 425 shots attempts), 40.1 percent from the bonus distance (minimum 142 shot attempts).
- Became the 37th Aztec to score at least 30 points in a game when he totaled 30 at Wyoming (2/28/22).
- Led the team in scoring 18 times (14-4), in assists 13 times (8-5) & rebounds nine times (7-2) in 2021-22.
- One of six players in the nation to average 16.9 points and 5.4 rebounds, while shooting 43.8 percent from the floor, 40.1 percent from the bonus distance, 77.9 percent from the line last season.
- Established career-highs in nearly every statistical category.
- One of two players in the nation, who in a minimum of 15 home games, averaged 18.2 points while shooting at least 48.2 percent from the floor (with a minimum of 195 shot attempts) and 46.4 percent (on a minimum of 69 3-point attempts)... and is the only Division I player returning in 2022-23 with those stats.
 - Won 23 games in 2021-22, matching the win total from his last two years at Cal combined (19-20 & 20-21).
- In 2020-21, was one of just five players in Division I to average 18.0 points per game, while shooting at least .455 from the field, .364 from the bonus distance, a minimum of .821 from the line, and grab 4.6 rebounds per game.

Senior Forward Nathan Mensah

2022-23: 7.6 points, 6.1 rebounds, 1.3 blocks, 64.3 FG%, 66.7 FT%

Career: 6.9 points, 6.2 rebounds, 1.6 blocks, 54.7 FG%, 14.3 3FG%, 61.6 FT%

- 2021-22 Mountain West Defensive Player of the Year, Mountain West All-Defensive Team, Third-Team All-MW
- Is utilizing the extra year of eligibility offered by the NCAA due to the COVID-19 pandemic.
- Is 16 blocks from becoming the second player in program history to achieve 800 points, 700 rebounds and 200 blocked shots (also: Leonard Allen - 1982-85).
- Only Aztec, since the start of the 1996-97 season, to shoot 100 percent with a minimum 3 FGA and grab 7 rebounds in a game. Has
 done it three times including vs. Arizona (11/21).
- One of two active Division I players who have amassed at least 800 points, 722 rebounds, 184 blocks and hit a 3-pointer & the only one

playing for the school where he started his college career. Ranks No. 3 on the program's list for career blocked shots (184) and has averaged 1.6 blocks per game in his 116 career games. At that pace, he can pass Leonard Allen (1982-85), who is No. 2 with 214 blocks, in 19 games. The program leader in career blocked shots is Skylar Spencer who swatted 303 shots in his Aztec career (2013-16). Last season, was one of five players nationally who are 6-10 or taller to block at least 71 shots and make at least one 3-pointer. In his last 19 games has totaled 37 blocked shots (1.9 per game). Has at least one block in 45 of his last 50 games, including two or more in 26 of those 45 outings. Among seven double-digit scoring games in 2021-22, he established a career-high vs. UC San Diego (12/22) with 19 points. Six of his 16 career double-digit rebounding games came in 2021-22 led by a pair of 13 rebound efforts: vs. Saint Mary's (12/17) and vs. San Jose State (2/25). Eaualed a career-high with seven offensive boards vs. Boise State (3/12/22) in the championship game of the Mountain West tournament. Has recorded a block in 32 of his last 34 appearances & had at least two blocks in 23 contests (SDSU was 17-6 in those games). In games in which he had a minimum of three blocks, the Aztecs are 11-3 since the start of the 2021-22 season (34 games). He became the first Aztec player in at least 25 seasons to produce a game with at least 18 points, 13 rebounds and six blocked shots (vs. Saint Mary's on 12/22/20). He was one of just two players to do it in Division I basketball that season (also: Charles Bassey, Western Kentucky). Junior Guard Lamont Butler 2022-23: 8.3 points, 2.1 rebounds, 3.3 assists, 43.9 FG%, 32.0 3FG%, 69.2 FT% Career: 6.1 points, 1.9 rebounds, 2.0 assists, 1.4 steals, 40.2 FG%, 31.7 3FG%, 71.4 FT% 2021-22 - Mountain West All-Defensive Team, Paycom Wooden Legacy All-Tournament Team A physical quard who can score from all three levels and is an elite defender. The team is 49-15 in games in which he has played, and is 27-9 in his starts, where he is averaging 7.6 points, 2.3 rebounds & 2.6 assists. His 10 assists in the first two games of 2022-23, and again in games two & three equals the best two game total in his collegiate career. Has begun 2022-23 with a career-best 1.76:1 assist-to-turnover & 1.12 steals-to-turnover ratios. Since the start of the Dutcher/Fisher era (1999-00) he is just the second Aztec to have four steals and a 6:1 assist-to-turnover ratio in a game (also Deandre Moore vs. Wyoming on March 1, 2001). He did it in the season opener vs. Cal State Fullerton (11/7). Dished out six assists without a turnover at Stanford (11/15). In 14 career neutral site games is shooting 42.2 percent from the field (38-of-90), including 37.5 from the bonus distance (12-of-32), while averaging 7.7 points, 1.6 rebs. & assists and 1.0 steals. A starter in 34 of his last 36 appearances. Was the only Aztec true freshman (2020-21) to start back-to-back games since Nathan Mensah on March 15 & 16, 2019 and is just the third freshman in the last five seasons to start a game for SDSU (Matt Mitchell & Nathan Mensah). Led the team and was second in the Mountain West in steals (46) in his sophomore campaign. Recorded multiple steals in 15 contests last season with the Aztecs, going 13-2 in those games, and when he had a minimum of three steals San Diego State was 6-0. Scored a career-best 16 points (6-of-6 FG & 3-of-3 3FG) vs. Georgetown in the semifinal of the Paycom Wooden Legacy (the first SDSU player in 26 seasons to post a perfect night shooting from the field with at least six field goal attempts and at least three 3-point field goal attempts). In 2021-22, shot 50.0 percent or better in nine games (6-3) and 40.0 percent or better in 13 games (9-4). Senior Guard Darrion Trammell 2022-23: 13.3 points, 2.4 rebs, 3.5 assists, 2.1 steals, 37.3 FG%, 31.4 3FG%, 84.6 FT% Career: 18.0 points, 5.0 assists, 3.6 rebounds, 2.3 steals, 40.4 FG%, 34.2 3FG%, 84.1 FT% 2022-23 - Preseason Mountain West Newcomer of the Year, MW Player of the Week (Nov. 14) 2021-22 - 1st-team NABC All District 6, 1st-team All-WAC, WAC All-Defensive Team, WAC All-Tournament Team Can play both point and shooting guard & score from all three levels & sas 54 career games scoring at least 10 points and his team is 35-19 in those contests. Vs. Cal State Fullerton (11/7) became the first Aztec to shoot at least .857 (6-of-7 FG) with a minimum six made field goals in an SDSU debut since the start of the 1996-97 season. In 10 career neutral site games, is avg. 17.9 points on 57-of-143 shooting (39.9 percent), incl. 53-of-68 from the line (77.9 percent), while grabbing 3.2 boards, and dishing out 3.7 assists. Is 1-of-4 active players in the nation to score at least 1,000 points, while shooting at least 40.0 percent from the floor, and dish out 300 assists since the start of the 2020-21 season. For his career, he has a 1.68:1 assist-to-turnover ratio on 308 dimes in 62 career aames. Tallied 44 points (14.7 ppg.) over three games at the Maui Jim Maui Invitational. Became the fourth active player in the nation to score at least 1,000 points, while shooting at least 40.0 percent from the floor, and dish out 300 assists since the start of the 2020-21 season. In two games in week one, averaged 19.5 pts, 2.5 rebs, 2.5 assists, 2.0 steals vs. Cal State Fullerton & Brigham Young & earned MW Player of the Week. One of four players in Division I who totaled at least 539 points, dished out at least 157 assists and had a 1.73:1 assist-to-turnover ratio and if you add his 5-10 height to the mix, he is the only player to accomplish those statistics in 2021-22. Left Seattle U ranked No. 2 in free throw percentage (.840), No. 2 in steals average (2.3/g), No. 3 in assists average (5.1), No. 9 in steals (123) and No. 10 in scoring average (18.7 ppg) on its career lists. Feb. 3, 2014 Ranked as the 5th most productive pick and roll scorer in the nation (6.9 ppg) according to Synergy Sports. Feb. 10, 2014 In the 21 games in 2021-22 in which he made a minimum of four field goals, his team was 15-6, and in the 16 games in which he shot at Feb. 17, 2014 least 40.0 percent from the floor, the Redhawks were 11-5. Feb. 24, 2014 Reached double figure scoring in 28-of-31 games averaging 17.3 ppg (No. 5 in the WAC) in his final season at Seattle U. Mar. 3. 2014 Led the WAC in steals (78), assists (155) and assists per game. Mar. 10. 2014

At Stanford, he failed to sink a bucket for the first time in his major college career (57 games), but was 6-of-7 from the line and had six
assists with just one turnover.

Senior Forward Keshad Johnson

2022-23: 6.6 points, 3.9 rebounds, 0.8 assists, 54.8 FG%, 18.2 3FG%, 55.0 FT%

SDSU AS A	ΝΛΤΙΩΙ		NKED	TEVW		
Date*		VALLI-NA Pts.		Rcrd.	14	lks.
2010-11 season - 1					V	K5.
Oct. 28, 2010	25	158	к. т т ши 	0-0	PS	1
Nov. 15, 2010	25	162		1-0	15	2
Nov. 22, 2010	18	567	22	4-0		3
Nov. 29, 2010	17	594	19	6-0		4
Dec. 6, 2010	14	759	15	8-0		5
Dec. 13, 2010	11	914	10	10-0		6
Dec. 20, 2010	7	1,134	7	12-0		7
Dec. 27, 2010	7	1,157	7	14-0		8
Jan. 3, 2011	6	1,198	6	15-0		9
Jan. 10, 2011	6	1,249	6	17-0		10
Jan. 17, 2011	6	1,294	6	19-0		11
Jan. 24, 2011	4	1,386	4	20-0		12
Jan. 31, 2011	7	1,218	7	21-1		13
Feb. 7, 2011	6	1,259	6	23-1		14
Feb. 14, 2011	6	1,256	6	25-1		15
Feb. 21, 2011	6	1,327	4	27-1		16
Feb. 28, 2011	9	1,151	9	27-2		17
Mar. 7, 2011	7	1,197	6	29-2	-	18
Mar. 14, 2011	6	1,322	5	32-2	F	19
2011-12 season - 1	2 weeks	Highest Ran	k: 13 Fir	al Rank: 2	22	
Dec. 26, 2011	25	119		11-2		1
Jan. 2, 2012	24	196	25	12-2		2
Jan. 9, 2012	22	313	22	13-2		3
Jan. 16, 2012	16	621	16	15-2		4
Jan. 23, 2012	13	832	12	17-2		5
Jan. 30, 2012	17	566	17	18-3		6
Feb. 6, 2012	13	728	14	20-3		7
Feb. 13, 2012	13	688	15	20-4		8
Feb. 20, 2012	24	176	25	20-6		9
Feb. 27, 2012	21	304	23	22-6		10
Mar. 5, 2012	18	441	21	24-6	-	11
Mar. 12, 2012	22	223	23	26-7	F	12
2012-13 season - 1	2 weeks	Highest Ran	k: 15			
Oct. 26, 2012	20	463	20	0-0	PS	13
Nov. 12, 2012	25	128	23	0-1		14
Nov. 19, 2012	25	98	25	2-1		15
Nov. 26, 2012	23	182	21	4-1		16
Dec. 3, 2012	17	410	15	5-1		17
Dec. 10, 2012	18	491	15	7-1		18
Dec. 17, 2012	18	493	15	8-1		19
Dec. 24, 2012	17	557	16	11-1		20
Dec. 31, 2012	19	437	17	11-2		21
Jan. 7, 2013	16	591	15	12-2		22
Jan. 14, 2013	15	704	14	14-2		23
Jan. 28, 2013	22	302	20	16-4		1
2013-14 season - 1	6 weeks	Highest Ran	k: 5 Fino	I Rank: 13	3	
Dec. 2, 2013	24	150		5-1		1
Dec. 9, 2013	25	159	24	7-1		2
Dec. 16, 2013	24	176	23	7-1		3
Dec. 23, 2013	20	378	20	9-1		4
Dec. 30, 2013	21	371	19	10-1		5
Jan. 6, 2014	13	823	15	12-1		6
Jan. 13, 2014	10	1,020	11	14-1		7
Jan, 20, 2014	7	1,211	7	16-1		8
Jan. 27, 2014	5	1,337	5	18-1		9

* - indicates date of poll. PS - preseason ranking. F - final ranking. Continued in the column on the next page.

5

5

6

13

10

8

13

Mar. 17, 2014

1,370

1.373

1,232

886

995

1.143

890

5

5 21-1

7

13

10

7

11

19-1

22-2

23-3

25-3

27-3

29-4

10

11

12

13

14

15

F 16

SDSU AS A	NATIO	NALLY	RANKE	D TEAM	(conti
Date*	AP	Pts.	CO	Rcrd.	
2014-15 season -	7 weeks	Highest R	ank: 13		
Oct. 31, 2014	16	560	17	0-0	PS
Nov. 17, 2014	16	564	16	1-0	
Nov. 24, 2014	15	736	15	3-0	
Dec. 1, 2014	13	784	14	5-1	
Dec. 8, 2014	18	390	16	6-2	
Dec. 15, 2014	19	424	17	7-2	
Feb. 23, 2015	24	117	22	22-6	
2019-20 season -	15 weeks	Highest	Rank: 4 Fi	nal Rank:	6
Dec. 9, 2019	25	197		10-0	
Dec. 16, 2019	20	431	20	10-0	
Dec. 23, 2019	15	763	14	12-0	
Dec. 30, 2019	13	780	12	13-0	
Jan. 6, 2020	7	1,130	7	15-0	
Jan. 13, 2020	7	1,266	6	17-0	
Jan. 20, 2020	4	1,422	4	19-0	
Jan. 27, 2020	4	1,408	4	21-0	
Feb. 3, 2020	4	1,447	4	23-0	
Feb. 10, 2020	4	1,422	4	24-0	
Feb. 17, 2020	4	1,404	4	26-0	
Feb. 24, 2020	5	1,287	5	26-1	
March 2, 2020	5	1,375	5	28-1	
March 9, 2020	6	1,261	6	30-2	
March 18, 2020	6	1,279	6	30-2	F
2020-21 season -	7 weeks	Highest R	ank: 16		
Dec. 7, 2020	24	123		4-0	
Dec. 14, 2020	18	455	20	5-0	
Dec. 28, 2020			23	6-1	
Feb. 1 <i>5,</i> 2021	25	75		15-4	
Feb. 22, 2021	22	222	25	17-4	
March 1, 2021	19	406	21	19-4	
March 8, 2021	19	462	19	20-4	
March 15, 2021	16	521	18	23-4	F
2022-23 season -	5 weeks	Highest R	ank: 17		
Oct. 17, 2022	19	394		0-0	PS
Nov. 14, 2022	17	524	19	2-0	
Nov. 21, 2022	17	601	19	4-0	
Nov. 28, 2022	24	189	24	4-2	
Dec. 5, 2022	22	265	22	6-2	

* - indicates date of poll. PS - preseason ranking. F - final ranking.

Career: 5.0 points, 3.6 rebounds, 0.7 assists, 50.6 FG%, 22.9 3FG%, 57.7 FT% 2021-22 - Mountain West Player of the Week (Jan. 3)

The prototypical Aztec wing with strength, speed and the ability to play above and finish at the rim.

- In his career, when he grabs at least 4 rebounds in a game the Aztecs are 30-7, and he averages 7.4 points, 6.0 rebounds and 1.2 assists in those games.
- Shot over 50.0 percent from the floor in 12 of the final 13 games of the 2021-22 season and 18 of his last 22 overall where he is 62-of-103 (60.2 percent) from the floor and SDSU is 17-5.
- In his last three games against WCC opponents (2-1), he is shooting .500 (10-of-20) from the field & averages 4.3 points and 3.3 rebounds.
- Has a 67-16 record in his college career.

inued)

Wks.

17

18

19

20

21

22

1

1

2

3

4

5

6

7 8

9

10

11

12

13

14 15

1

2 1

1

2 3

4

5

1

2

3

4

5

- Has one or fewer turnovers in 67-of-83 career games and in those 67 games San Diego State has a 54-13 record.
- In the 25 career games in which he has grabbed multiple offensive boards, SDSU is 18-7.
- A starter in all 41 games since the start of 2021-22 after coming off the bench in the first 42 of his career.
- Averaged 7.2 points, 4.5 rebounds & 1.0 assists in 23.8 minutes per game last year.
- Shot a career-best 88-of-159 (55.3 percent) from the field, including 6-of-33 (18.2 percent) from beyond the arc, but was 5-of-11 (54.6 percent) in the final 10 games of the 2021-22 season.
- In his junior campaign, established career-best in nearly every statistical category, including field goal percentage.
 - Reached double figure scoring 10 times last season after achieving the mark twice in his first two seasons.
- Recorded his first double double (10 points & 11 rebounds) vs. UNLV (1/1/22) and collected his first MW Player of the Week honor.
- Second double double (14 points, 10 rebounds) came against New Mexico (1/31/22).

Junior Guard Micah Parrish

2022-23: 7.9 points, 2.6 rebounds, 0.7 assists, 1.0 steals, 40.7 FG%, 38.9 3FG%, 76.5 FT% Career: 10.1 points, 5.4 rebounds, 1.6 steals, 1.2 assists, 47.5 FG%, 35.8 3FG%, 76.2 FT% 2021-22 - Horizon League All-Defensive Team A wing who can score from all three levels, plays Aztec-level defense and is an accomplished rebounder. Hit the game-winner against UC Irvine (11/29) when he drained a 3-pointer from the corner with 2.4 seconds left, putting the Aztecs up 71-69 to seal a 72-69 victory. • In 11 career neutral site games, is averaging 8.4 points 30-of-70 FG (42.9 percent), 14-of-37 3FG (37.8 percent), 18-of-24 (75.0 percent) with 5.6 rebounds, 1.7 assists and 1.2 steals. In his last 20 gms., is averaging 12.0 pts on .438 shooting (74-of-169), including 41-of-104 (39.4 percent) beyond the arc & 50-of-63 (79.4 percent) from the line, 4.3 rebs and 1.1 assists. A starter in his last 57 appearances at Oakland, including all 30 last season. In 2021-22, reached double figure scoring in 19 games, including three times reaching a career high 20 points at Northern Kentucky (2/4), Cleveland State (2/26) and at Wright State (3/3). Recorded two double doubles 10 points and 12 rebounds at West Virginia (11/9) and 15 points and 11 rebounds at Bowling Green (12/7) last season. Shot at least 40.0 percent in 17 contests and 50.0 percent or better in 12 games as a sophomore. Would have been the fourth player in the MW in 2021-22 to have scored 363 points, dished out 43 assists, and totaled 51 steals, Add in his 179 rebounds and he is one of two and the only one who will compete in the Mountain West in 2022-23. Senior Forward Jaedon LeDee 2022-23: 8.4 points, 3.7 rebounds, 1.1 assists, 0.7 steals, 45.6 FG%, 72.7 FT% Career: 4.2 points, 2.9 rebounds, 0.3 steals, 0.3 assists, 48.5 FG%, 72.0 FT% Sat out the 2021-22 season due to NCAA transfer rules. Reached double figure scoring in three consecutive games (Cal State Fullerton to Stanford) for the first time in his career. In three career neutral site aames is averaging 5.7 points. 3.0 rebounds and 0.7 assists. At Stanford, shot 75.0 percent (6-of-8 FG) and scored 14 points. It was the first time in his career he shot at least 75 percent on a minimum of 8 FGAs. In 34 games in which he grabs at least 4 rebounds, he averages 7.0 points on 73-of-135 shooting (.541) and 5.3 rebounds and is 5-0 in the last five games.

- For his career, averages 14.3 points (48.5 FG percentage), 9.9 rebounds, 1.1 steals, 1.0 assists and 0.9 blocks per 40 minutes played.
- Three of his 11 career double digit scoring games have come in his first three as an Aztec, incl. a career-high 23 vs. Brigham Young.
- In his last year of competition, 2020-21, played in 23 of the team's 26 games, including his first start for TCU vs. Providence (12/9/20).
- Set career-highs in points, points per game, assists, rebounds, minutes, field goals, field goal attempts and field goal percentage in 2020-21, his last season at TCU.
- Totaled five double figure scoring contests in 53 games at TCU & three in 26 games at Ohio State. Has two in his two SDSU contests.
- As a junior, ranked No. 5 on the Horned Frogs in points per game (5.8) despite playing fewer minutes than any of the top-9 regular players.
- Twice, at Iowa (2/9/21) & at Vest Virginia (3/4/21) equaled a career-best with 8 rebounds, among 10 games of 5+ rebounds.
- His 3.9 rebounds per game ranked No. 3 on the team & his 40 offensive boards were the second most among the Horned Frogs in 2020-21.

Senior Forward Aguek Arop

2022-23: 4.9 points, 2.9 rebounds, 0.9 steals, 0.9 assists, 75.0 FG%, 0.0 3FG%, 37.5 FT% Career: 3.5 points, 2.7 rebounds, 0.7 assists, 0.7 steals, 49.1 FG%, 17.8 3FG%, 51.5 FT%

- Is utilizing the extra year of eligibility offered by the NCAA due to the COVID-19 pandemic.
- Generally does not practice, to limit wear and tear on his body.
- When he grabs at least one offensive rebound, the Aztecs are 53-19, and when he has two or more offensive boards, SDSU has a 29-8 record.
- Has shot .500 or better in 7-of-8 appearances this season & in 51 career games SDSU is 41-10 when he shoots at least .500 from the field.
- For his career per 40 minutes played, averages 10.3 points, 7.8 rebounds, 2.0 steals, 2.0 assists and 0.9 blocks.
- In 60-of-106 career games, his defensive boards are fewer than or equal to his offensive rebounds.
- When he totals more offensive than defensive boards in a game (30 times), SDSU is 24-6 and in games where his offensive rebounds are
 greater than or equal his defensive numbers (67 times) SDSU is 50-17.
- Grabbed 95 offensive rebounds in 869 minutes in the last three seasons, an average of 4.4 offensive boards per 40 minutes played.

- Since the start of the 2019-20 season has pulled down more offensive boards (103) than defensive (98).
- Does all the little things that don't end up in the box score but are needed to win games.
- Pound-for-pound the strongest player on the team who can play from the three to the five.
- 6-7 tall with a 7-1 wingspan.

Senior Guard Adam Seiko

<u>2022-23:</u> 6.8 points, 1.9 rebounds, 0.7 assists, 54.3 FG%, 48.1 3FG%, 90.9 FT% <u>Career:</u> 3.8 points, 1.5 rebounds, 0.8 assists, 0.4 steals, 41.2 FG%, 38.6 3FG%, 76.3 FT%

- Utilizing the extra year of eligibility offered by the NCAA due to the COVID-19 pandemic.
- His calling card is "3 and D"... 3-pointers and defense.
- 112-of-148 career buckets (75.7 percent) have been from distance and 290-of-359 shots (80.8) percent) have come from beyond the
 three-point line.
- Competed for the Ugandan National Team in AfroBasket 2021 & in 5 games, averaged 13.0 points (.488 FG%, .469 3FG% & 1.000 FT%), 3.4 rebounds, 2.5 assists & 1.2 steals.
- Made 10 consecutive 3-pointers over the course of three games (from Cal State Fullerton (12/22/21) to UC San Diego (12/28/21). In
 available information, was the only player to reach double-digit consecutive made 3-pointers in 2021-22 and the first to do it since Kyle
 Guy (Virginia) made 11 in a row in the 2018-19 season.
- Has 29 career games with multiple 3-pointers & the Aztecs are 25-4 in those games and have won 17 of the last 18.
- His 4-of-4 shooting from beyond the arc vs. Saint Mary's (12/17/22) marked the ninth time in the Dutcher/Fisher era that an SDSU player has been perfect from three-point range, minimum four attempts, in a game.
- San Diego State is 53-13 (.803) in games in which Seiko has at least one 3-pointer and is 47-9 (.839) when he shoots at least 50.0 percent
 from the field.
- One of four Aztecs, since 1999-00, to record multiple seasons of shooting at least 41.0 percent from both the field and beyond the 3-point line with a minimum of 25 3-point attempts (also: Al Faux, John Sharper & Jordan Schakel).
- Is the 21st Aztec to reach the 100 career 3-point milestone and is No. 8 on the career 3-point percentage list (minimum 100 makes).

SAN DIEGO STATE FINISHES IN FOURTH PLACE IN THE MAUI INVITATIONAL

In 2022 San Diego State participated in the Maui Invitational for the fourth time.

- With its 78-74 defeat versus Arkansas on Wednesday, the Aztecs went 1-2 in the 2022 edition of the Maui Invitational, have a 6-6 overall
 record, and in its four trips to Maui have second, third, fourth and sixth place finishes.
- In 2003, the team went 2-1, defeated Ohio State 83-61 in the quarterfinal, then lost to Dayton 76-71 before winning the tournament's third-place game 75-67 over host Chaminade.
- The 2014 edition also saw No. 15 SDSU post a 2-1 record. The team opened with a double-overtime victory against Brigham Young, 92-87, and followed that up with a 74-57 win against Pittsburgh. In the championship game, the No. 3 Arizona Wildcats got the better of the Scarlet and Black 61-59.
- The last time the Aztecs competed in the Maui Invitational prior to 2022 was in 2018, opening against No. 1 Duke, which resulted in a 90-64 loss. The team bounced back against Xavier with a 79-74 victory, but Iowa State handed SDSU another lopsided loss, 87-57.
- Three current Aztecs Aguek Arop, Nathan Mensah and Adam Seiko, were on the squad which competed in 2018 and are the largest number
 of players who are on the same team to have competed twice in the Maui Invitational.

AZTECS NO. 22 IN THE ASSOCIATED PRESS & COACHES POLLS

Despite falling to a pair of teams ranked in the top-15, No. 9 Arkansas and No. 14 Arizona, at the 2022 Maui Invitational, the San Diego State men's basketball team remained in the Associated Press Top 25 and USA Today Coaches Polls, slotting in at No. 24 in each organization's rankings. SDSU totaled 189 points in the AP poll and 126 in the Coaches poll and continues to be the only Mountain West program to be ranked in either.

- This marks the 93rd week San Diego State has been ranked in the AP Top 25 since the start of the 2010-11 season, the most of any
 program in the state of California in that time frame.
- San Diego State is ranked No. 22 for the fifth time in school history. SDSU has appeared in every position in the poll between No. 4 and No. 25, except for No. 12.
- Today's poll ranking, released on Dec. 5, marks the fifth time SDSU has appeared in the AP Top 25 on this date.
- Dec. 5, 2010 No. 17
- Dec. 5, 2012 No. 17
- Dec. 5, 2013 No. 24
- Dec. 5, 2014 No. 13

TRAMMELL EARNS MOUNTAIN WEST PLAYER OF THE WEEK

Darrion Trammell, a senior guard, is the Mountain West men's basketball Player of the Week, for the week ending Sunday, Nov. 13. The announcement was made Monday morning at the league office in Colorado Springs, Colo.

- The Marin City, Calif., native, shot 60.0 percent from the floor (12-of-20), 70.0 percent from distance (7-of-10), and sank 80.0 percent of his free throws (8-of-10) in wins over Cal State Fullerton and Brigham Young, a pair of 2022 NCAA tournament teams.
- Trammell opened the 2022-23 season, his first as an Aztec, with 18 points against Cal State Fullerton. Trammell was 6-of-7 from the field, including 4-of-5 five from beyond the arc, and knocked down both his free throw attempts. He added three steals, two rebounds, and an assist in 24 minutes of action.
- Trammell hit his first two shots against CSF, a 3-pointer, 13 seconds in to stake the Aztecs to a 3-0 lead, and just before the first media timeout, a jumper to extend the advantage to five points, 9-4. His next shot was off the mark, but for the rest of the contest he did not miss in SDSU's 80-57 win over the Titans.
- Against Brigham Young, Trammell totaled 21 points, hitting 6-of-13 shot attempts from the floor (46.2 percent), 3-of-5 from the bonus distance (60.0 percent), and 6-of-8 from the line (75.0 percent), with four assists, three rebounds and a steal in a team-high 35 minutes on the floor.
- Trailing 60-58 with 8:23 to play, Trammell hit a jumper in the paint and was fouled. He sank the free throw to give SDSU its first lead, 61-60, since a 20-18 advantage with 11:55 to play in the first half.
- The Cougars jumped back in front 67-61, but Trammell hit a three and followed that with a free throw to bring SDSU back to within a bucket. He dished out assists on the team's next two possessions and with 3:48 left, helped put the Aztecs up 71-68.
- With 2:03 to go in the contest and the score 73-70 in San Diego State's favor, Trammell nailed a baseline three as the shot clock expired

BEST OF THE BEST...OF THE BEST

Below is a look at the best records since the start of the 2009-10 campaign. (through the games of Dec. 7)

Team	W	L	Pct.
Gonzaga	400	65	.858
Kansas	395	85	.823
Duke	378	96	.797
Kentucky	371	103	.783
Wichita State	338	107	.760
Villanova	346	111	.757
Saint Mary's	335	108	.756
San Diego State	339	111	.753
Arizona	342	114	.750
Belmont	327	110	.748
	Gonzaga Kansas Duke Kentucky Wichita State Villanova Saint Mary's San Diego State Arizona	Gonzaga400Kansas395Duke378Kentucky371Wichita State338Villanova346Saint Mary's335San Diego State339Arizona342	Gonzaga 400 65 Kansas 395 85 Duke 378 96 Kentucky 371 103 Wichita State 338 107 Villanova 346 111 Saint Mary's 335 108 San Diego State 339 111 Arizona 342 114

BEST HOME RECORDS

Below is a look at the best home records in the nation since the start of the 2009-10 campaign. (through the games of Dec. 7)

Rk.	Team	W	L	Pct.
1.	Kansas	212	12	.946
2.	Gonzaga	195	13	.938
3.	Kentucky	211	17	.925
4.	Belmont	163	15	.916
5.	Duke	199	21	.905
6.	South Dakota State	160	18	.899
7.	San Diego State	189	24	.887
9.	Arizona	196	27	.879
9.	Murray State	173	24	.878
10.	Stephen F. Austin	176	25	.876

BEST ROAD RECORDS

Below is a look at the best road records in the nation since the start of the 2009-10 campaign. (through the games of Dec. 7)

Rk.	Team	W	L	Pct.
1.	Gonzaga	105	24	.814
2.	Wichita State	102	43	.703
3.	Saint Mary's	91	42	.684
4.	Kansas	91	46	.664
5.	Villanova	101	57	.639
6.	Belmont	129	76	.629
7.	Murray State	108	65	.624
8.	San Diego State	94	57	.623
9.	Vermont	129	78	.623
10.	Stephen F. Austin	104	66	.612

BEST ROAD & NEUTRAL RECORDS

Below is a look at the best road and neutral records in the nation since the start of the 2009-10 campaign. (through the games of Dec. 7)

Rk.	Team	w	L	Pct.
1.	Gonzaga	205	53	.795
2.	Kansas	183	73	.715
3.	Duke	179	75	.705
4.	Villanova	177	85	.676
5.	Wichita State	151	78	.659
6.	Kentucky	160	86	.650
7.	Virginia	141	80	.638
8.	San Diego State	150	87	.633
9.	Belmont	164	95	.633
10.	Saint Mary's	132	78	.629

AZTECS IN THE TOP-100 NATIONALLY (through Dec. 7)

TEAM RANKINGS

Bench Points per Game (No. 19)	
Turnover Margin (No. 39)	+4.1/g
Steals per Game (No. 41)	9.Ž
Free Throws Made per Game (No. 44)	
Turnovers Forced per Game (No. 51)	
Winning Percentage (No. 52)	
Free Throw Attempts per Game (No. 54)	
Free Throw Percentage (No. 76)	
Fast Break Points (No. 81)	13.0/g
Scoring Offense (No. 99)	
Effective Field Goal Percentage (No. 100)	

PLAYER RANKINGS

Lamont Butler (Guard)

Steals (No. 52)	
Steals per Game (No. 58)	
<u>Nathan Mensah (Forward)</u>	
Blocks (No. 82)	13
Blocks per Game (No. 95)	

	Darrion Trammell (Guard)	
Steals per Game (No.	58)	2.11
Steals (No. 99)		17

AZTECS IN THE MOUNTAIN WEST (through Dec. 7)

TEAM RANKINGS

Scoring Offense (No. 4)	77.22/q
Scoring Defense (No. 9)	
Scoring Margin (No. 7)	
Field Goal Percentage (No. 6)	
Field Goal Percentage Defense (No. 10)	
Three-Point Field Goals Made (No. 9)	7.11/g
Three-Point Field Goal Percentage (No. 8)	
Three-Point Field Goal Percentage Defense (No. 5)	
Free Throw Percentage (No. 4)	
Rebounding Offense (No. 9)	
Rebounding Defense (No. 7)	
Rebounding Margin (No. 7)	
Offensive Rebounds per Game (No. 6)	
Defensive Rebounds per Game (No. 11)	25.11/g
Assists (No. 6)	14.22/g
Assist-to-Turnover Ratio (No. 6)	
Turnover Margin (No. 3)	+4.11/g
Turnover Margin (No. 3) Steals (No. 2)	9.22/g
Blocked Shots (No. 9)	2.56/g

PLAYER RANKINGS

Lamont Butler (Guard) Steals (No. 5)...

2.11/a Assist-to-Turnover Ratio (No. 11). 176.1

Jaedon LeDee (Forward) Free Throw Percentage (No. 15)...

Nathan Mensah (Forward)

Blocked Shots (No. 3)	 1.44/a	
Offensive Rebounds (No. 7)		
Rebounding (No. 11)		
defensive Rebounds (No. 14)		
Steals (No. 14)		
Micah Parrish (Guard)		

3-Point Field Goals (No. 15)...

Darrion Trammell (Guard)

Steals (No. 4)	2.13/g
Assist-to-Turnover Ratio (No. 9)	
Free Throw Percentage (No. 4)	
Assists (No. 14)	3.50/g
Scoring (No. 17)	13.25/a
J, ,	

to extend the Aztecs' cushion to six points. Down the stretch he sank each of his four free throw attempts to secure the 82-75 victory over the program's longtime rival.

• This is the first Mountain West men's basketball Player of the Week award in Trammell's career and the first for an Aztec this season.

SDSU INKS TWO IN EARLY SIGNING PERIOD

San Diego State's men's basketball program bolstered its roster on Thursday signing guard B.J. Davis and forward Miles Heide to National Letters of Intent. The pair will compete for the Scarlet and Black beginning in the 2023-24 school year.

Davis, a 6-1, 170-pound point guard, will graduate in May from Modesto (Calif.) Christian High School. He is a three-star prospect who is ranked as the No. 137 recruit in the country, including a No. 22 national ranking at his position, and a No. 20 ranking overall within the state of California according to 247Sports.com.

Davis is a lanky ball handler whose athletic ability and crafty playing style make him explosive on both ends of the court. He possesses an impressive offensive skill set; able to create shots for both him and his teammates, as well as knocking down spot-up opportunities at an efficient rate. Defensively, Davis has proven to have great hands, finding ways to get into passing lanes and poke balls free consistently. He is an exciting and explosive addition for the Aztecs, who already have a strong backcourt coming back next year.

Davis, a team captain, led Modesto Christian as the primary ball handler in the 2021-22 campaign, averaging 17.0 points, 6.5 rebounds, 4.5 assists, and 2.6 steals per game, according to Maxpreps. He was very efficient offensively, completing the season shooting 52.4 percent from the field, 41.7 percent from the bonus distance, 88.6 percent from the line, and a 2.18:1 assist-to-turnover ratio.

He led Modesto Christian to a second-place finish at the 2022 CIF State Finals Open Division and an overall record of 30-6. Highlighting the playoff run was a 28-point performance in routing touted San Jose's Archbishop Mitty, 77-55, to reach the tournament's semifinals and was named to the All-Northern California basketball team in his junior year as well as the first-team All-Tri City Athletic League.

Davis chose the Aztecs over offers from 15 other schools including Washington and Ole Miss as well as Mountain West programs Wyoming, Boise State, and Fresno State.

Heide is a 6-9, 225-pound forward who is set to graduate from Mount Si High School in Snoqualmie, Washington, at the conclusion of the school year. He is a three-star recruit who ranks No. 274 player in the nation according to PrepHoops, the No. 30 rated center in the country, and the No. 3 recruit out of the state of Washington, according to 247 Sports.

Heide is a lean big man who is a skilled interior player. His athleticism allows him to swallow up rebounds on both ends of the court, and his efficient offensive close to the basket is elite. Heide's defensive presence shows up in his block statistics. 2.3 per outing. He is a skilled big who can run the floor and contribute to the Aztecs fast-paced offense.

Heide's most productive year is his most recent, finishing his junior campaign averaging 14.5 points, 10.1 rebounds, and 2.3 blocks per game according to Maxpreps. He led Mount Si to an impressive 25-1 record on the year, including a 16-0 mark in 4A KingCo District play. Perhaps most impressive from Heide, apart from his double-double average, is his efficiency scoring the ball, shooting 71.0 percent from the field. Even more, the big man improved from his offensive totals as a sophomore significantly, more than doubling his point production which suggests he will continue to grow as a scorer within the Aztecs offense.

Heide chose the Aztecs over 13 other programs, including BYU, Iowa, and Loyola Chicago, as well as Mountain West programs Fresno State and New Mexico.

HOME COURT ADVANTAGE

San Dieao State has advanced to the NCAA tournament 10 of the last 12 seasons in which a national championship has been crowned, and has an NIT national semifinalist appearance during that span as well. One reason for the success is that Viejas Arena is a very tough place for opponents. Since the start of the 2009-10 campaign, and after four home games this season, San Diego State has the eighth-highest winning percentage in the country, amassing a 188-24 home record, winning 88.7 percent of its home games during that span. With the 2022-23 season underway, here are a few of the categories to keep an eye on.

- In its last 220 home games, San Diego State has compiled a 195-25 mark, including a 101-12 record against non-conference competition
- at Vieias Arena.
- Since the start of the 2012-13 campaign, the Aztecs are 144-20 at home, including a 65-9 record in non-conference home contests during that stretch (62-7 against non-top 25 non-conference foes).
- The Aztecs are 65-9 in their last 74 non-conference home games.

MORE HOME COOKING

- In the last 43 home games, San Diego State is 39-4, with an average scoring margin of +16.3 points in those victories. Of the 39 home • wins. 27 were decided in the Aztecs' favor by at least nine points.
- The Aztecs 11-game non-conference home court win streak, snapped on Dec. 18, 2020, by Brigham Young, is the seventh-longest in school history and longest since a 13-game win streak from Dec. 16, 2000 to Nov. 23, 2002.
- San Diego State is 55-6 in its last 61 home games dating back to Dec. 29, 2018.
- The Aztecs are 31-3 in their 34 Mountain West Conference home games since Jan. 24, 2018.
- San Diego State has never had an undefeated home season as a Division I program. The last time the Aztecs made it through the home . portion of the schedule unscathed was 1966-67. That season, San Diego State went 16-0 at home en route to a 24-5 record. In the Division I era, SDSU has ended the home portion of its schedule with a single loss on seven occasions (1977-78, 2009-10, 2010-11, 2012-13, 2013-14, 2014-15 and 2019-20).

OPENERS

.727

1.56/g

- With its 80-57 victory over Cal State Fullerton on Monday evening, San Diego State improved its record to 69-33 (.676) in season opening games, regardless of location.
- In its now 53rd season of Division I basketball, San Diego State is 34-19 (.642) in DI season-opening games.
- San Diego State has won its last 18 home openers, regardless of whether the game was the season opener.
- The Aztecs have won 10 consecutive season openers, regardless of location.

AZTECS PREDICTED TO FINISH FIRST IN MOUNTAIN WEST PRESEASON MEDIA POLL

- San Dieao State has won an unprecedented 14 Mountain West titles in men's basketball (eight regular season & six tournament), six more than any other Mountain West program, and despite not winning either the regular season and tournament crowns in 2021-22, but returning four starters, has been predicted to finish in first by a poll of the media that regularly cover the conference.
- SDSU has been predicted to finish either first or second in the Mountain West media's preseason poll in each of the last nine years.
- It is also the 14th time in the last 18 years that San Dieao State has been picked first or second in the Mountain West's preseason poll. •

2022-23 SAN DIEGO STATE ALPHABETICAL ROSTER

Most R	Most Recent Division Season									
No.	Name	Pos.	Ht.	Wt.	Yr.	Exp.	PPG	RPG	APG	Hometown (High School/Previous School)
14	Cade Alger	F	6-9	195	Jr.	SQ	0.6	0.3	0.0	Oakdale, Calif. (Ripon Christian High/Seattle U)
33	Aguek Arop	F	6-7	225	*Sr.	4L	3.5	3.3	0.5	Omaha, Neb. (Omaha South High)
4	Jared Barnett	G	6-1	155	Sr.	1L	0.5	0.3	0.1	Los Angeles, Calif. (Westchester High)
20	Matt Bradley	G	6-4	220	*Sr.	1L	16.9	5.4	2.6	San Bernardino, Calif. (Wasatch Academy (Utah)/California)
42	Triston Broughton	G	6-4	190	Jr.	SQ	0.0	0.3	0.3	Ladera Ranch, Calif. (Tesoro High)
24	Tyler Broughton	G	6-4	190	Jr.	SQ	0.0	0.8	0.2	Ladera Ranch, Calif. (Tesoro High)
5	Lamont Butler	G	6-2	195	Jr.	2L	7.3	2.1	2.1	Moreno Valley, Calif. (Riverside Poly High)
21	Miles Byrd	G	6-7	175	Fr.	HS				Stockton, Calif. (Lincoln High)
11	Demarshay Johnson	Jr. F	6-10	235	R-Fr.	HS				Oakland, Calif. (Salesian College Prep)
0	Keshad Johnson	F	6-7	225	Sr.	3L	7.2	4.5	1.0	Oakland, Calif. (San Leandro High)
10	Cam Lawin	G	6-3	175	Fr.	HS				Chicago, Ill. (Orr Academy)
13	Jaedon LeDee^	F	6-9	240	Sr.	TR	5.8	3.9	0.3	Houston, Texas (The Kincaid School/Ohio State/TCU)
31	Nathan Mensah	F	6-10	230	*Sr.	4L	7.0	6.9	0.6	Labadi, Accra, Ghana (Findlay Prep (Nev.))
3	Micah Parrish^	G/F	6-6	200	Jr.	TR	12.1	6.0	1.4	Detroit, Mich. (River Rouge High/Oakland University)
25	Elijah Saunders	F	6-8	240	Fr.	HS				Phoenix, Ariz. (Sunnyslope High)
2	Adam Seiko	G	6-3	210	*Sr.	4L	5.3	2.0	0.9	Boston, Mass. (Sierra Canyon High (Calif.))
12	Darrion Trammell	^ G	5-10	175	Sr.	TR	17.4	3.8	5.1	Marin City, Calif. (St. Ignatius High/City College of San Francisco/Seattle U)

^ - Stats from the final full season at his previous Division I institution. * - utilizing the extra year of eligibility offered by the NCAA due to COVID-19. + - Will sit out the 2021-22 season due to NCAA transfer rules

2021-22 SAN DIEGO STATE NUMERICAL ROSTER

Most R	Most Recent Division I Season									
No.	Name	Pos.	Ht.	Wt.	Yr.	Exp.	PPG	RPG	APG	Hometown (High School/Previous School)
0	Keshad Johnson	F	6-7	225	Sr.	3L	7.2	4.5	1.0	Oakland, Calif. (San Leandro High)
2	Adam Seiko	G	6-3	210	*Sr.	4L	5.3	2.0	0.9	Boston, Mass. (Sierra Canyon High (Calif.))
3	Micah Parrish	G/F	6-6	200	Jr.	TR	12.1	6.0	1.4	Detroit, Mich. (River Rouge High/Oakland University)
4	Jared Barnett	G	6-1	155	Sr.	11	0.5	0.3	0.1	Los Angeles, Calif. (Westchester High)
5	Lamont Butler	G	6-2	195	Jr.	2L	7.3	2.1	2.1	Moreno Valley, Calif. (Riverside Poly High)
10	Cam Lawin	G	6-3	175	Fr.	HS				Chicago, Ill. (Orr Academy)
11	Demarshay Johnson	Jr. F	6-10	235	R-Fr.	HS				Oakland, Calif. (Salesian College Prep)
12	Darrion Trammell	G	5-10	175	Sr.	TR	17.4	3.8	5.1	Marin City, Calif. (St. Ignatius High/City College of San Francisco/Seattle U)
13	Jaedon LeDee	F	6-9	240	Sr.	TR	5.8	3.9	0.3	Houston, Texas (The Kincaid School/Ohio State/TCU)
14	Cade Alger	F	6-9	195	Jr.	SQ	0.6	0.3	0.0	Oakdale, Calif. (Ripon Christian High/Seattle U)
20	Matt Bradley	G	6-4	220	Sr.	11	16.9	5.4	2.6	San Bernardino, Calif. (Wasatch Academy (Utah)/California)
21	Miles Byrd	G	6-7	175	Fr.	HS				Stockton, Calif. (Lincoln High)
24	Tyler Broughton	G	6-4	190	Jr.	SQ	0.0	0.8	0.2	Ladera Ranch, Calif. (Tesoro High)
25	Elijah Saunders	F	6-8	240	Fr.	HS				Phoenix, Ariz. (Sunnyslope High)
31	Nathan Mensah	F	6-10	230	*Sr.	4L	7.0	6.9	0.6	Labadi, Accra, Ghana (Findlay Prep (Nev.))
33	Aguek Arop	F	6-7	225	*Sr.	4L	3.5	3.3	0.5	Omaha, Neb. (Omaha South High)
42	Triston Broughton	G	6-4	190	Jr.	SQ	0.0	0.3	0.3	Ladera Ranch, Calif. (Tesoro High)

^ - Stats from the final full season of competition at previous Division I institution

* - Utilizing extra year of eligibility offered by the NCAA due to COVID-19

Head Coach: Assistant Coaches:

Assistant to the Head Coach: Assistant A.D. - Director of Operations: Director of Player Development: Graduate Assistant: Brian Dutcher (Minnesota, 1982), Sixth Season (24th Season Overall at SDSU) David Velasquez (San Diego State, 2007), 10th Season (21st Season Overall at SDSU) Chris Acker (Chaminade, 2004), Fourth Season (Fourth Season Overall at SDSU) JayDee Luster (Wyoming, 2011) Second Season (Second Season Overall at SDSU) Mark Fisher (Michigan, 2001), 10th Season (21st Season Overall at SDSU) Matt Soria (San Diego State, 2002), 16th Season (23rd Season Overall at SDSU) JD Pollock (Kennesaw State, 2009), Sixth Season (Sixth Season Overall at SDSU) Ali Tavakol (San Diego State, 2022) First Season (First Season Overall at SDSU)

PRONUNCIATIONS

Cade **Alger** AL-jer (like Alger Hiss)

Aguek Arop uh-GWUK uh-ROPE BROUGHT-in Keshad Johnson

KEY-shawd

Triston & Tyler Broughton

Jaedon LeDee JAY-den

Nathan Mensah

MEN-suh

Jaedon LeDee JAY-den Nathan **Mensah**

MEN-suh

Micah Parrish MIKE-uh

Elijah Saunders ee-LIE-zhah SAWN-ders Adam **Seiko** SAY-ko

Darrion Trammell DAIRY-on truh-MEL

SDSU BROADCAST ROSTER San Diego State vs. Saint Mary's | Footprint Center | Phoenix, Ariz. | Dec. 10, 2022



0 Keshad Johnson Forward 6-7, 225, Senior - 3L Oakland, Calif. San Leandro High PPG: 6.6 RPG: 3.9 APG: 0.9 FG%: 54.8 3FG: 18.2 FT%: 55.0



#4 Jared Barnett Guard 6-1, 155, Senior - SQ Los Angeles, Calif. Westchester High PPG: 1.5 RPG: 1.5 APG: 0.5 FG%: 25.0 3FG%: 50.0 FT%:



#12 Darrion Trammell Guard 5-10, 175, Senior - TR Marin City, Calif. Saint Ignatius High/Seattle U

PPG: 13.3 RPG: 2.4 APG: 3.5 FG%: 37.3 3FG%: 31.4 FT%: 84.6



20 Matt Bradley

Guard 6-4, 220, Senior - TR San Bernardino, Calif. Wasatch Academy/California PPG: 12.1 RPG: 4.2 APG: 2.0 FG%: 39.8 3FG%: 31.4 FT%: 87.0





Assistant Coach

6-10, 230, Senior - 4L Labadi, Accra, Ghana Findley Prep (Nev.) PPG: 7.6 RPG: 6.1 BPG: 1.3 FG%: 64.3 3FG%: - FT%: 66.7



Dave Velasquez 10th season (231-80, 121-39 MW) **Defensive emphasis** 21st season overall at SDSU In 2002-03 was a student manager, then head manager, walk-on, scholarship athlete, director of player development and now AC













2

Adam Seiko Guard 6-3, 210, Senior - 4L Boston, Mass. Sierra Canyon High (Calif.) PPG: 6.8 RPG: 1.9 APG: 0.7 FG%: 54.3 3FG%: 48.1 FT%: 90.9

#5 Lamont Butler

Guard 6-2, 195, Junior - 2L Moreno Valley, Calif. **Riverside Poly High**

PPG: 8.3 RPG: 2.1 APG: 3.3 FG%: **43.9** 3FG%: **31.7** FT%: **69.2**

#13 Jaedon LeDee

Forward 6-9, 240, Senior - TR Houston, Texas The Kinkaid School/Ohio State/TCU PPG: 8.4 RPG: 3.7 APG: 1.1

Miles Byrd Guard 6-7,175, Freshman - HS Stockton, Calif. Lincoln Hiah PPG: 5.0 RPG: 0.5 APG: 3.0 FG%: 40.0 3FG%: 28.6 FT%:

33 Aquek Arop Forward 6-6, 220, Senior - 4L Omaha, Neb. Omaha South High PPG: 4.9 RPG: 2.9 APG: 0.9 FG%: 75.0 3FG%: 0.0 FT%: 37.5


Assistant Coach Chris Acker 4th season (83-18, 44-8 MW) Offensive emphasis 8th season as a Division 1 AC In 6 seasons as HC at Citrus College (92-9), and led Citrus to a California state title in 2008













#3

Micah Parrish Guard

6-6, 200, Junior - TR Detroit, Mich. River Rogue High/Oakland PPG: 7.9 RPG: 2.6 APG: 0.7 FG%: 40.7 3FG%: 38.9 FT%: 76.5

#11

Demarshay Johnson Jr. Forward 6-10, 235, Redshirt Freshman - HS Oakland, Calif. Salesian College Prep PPG: 4.0 RPG: 1.5 APG: 0.5 FG%: 60.0 3FG%: - FT%:100.0

#14

Cade Alaer Forward 6-9, 195, Junior - SQ Ripon, Calif. Ripon Christian High/Seattle U PPG: 3.0 RPG: 1.0 APG: 0.0 FG%: 66.7 3FG%: 66.7 FT%:

25 Eliiah Saunders Forward 6-8, 240, Freshman - HS Phoenix, Ariz. Sunnyslope High PPG: 1.0 RPG: 2.3 APG: 0.8 FG%: 22.2 3FG%: 0.0 FT%: 0.0

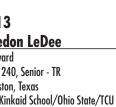
Head Coach

Brian Dutcher 6th season (126-42, 66-22 MW) Honors USA Today National Coach of the Year 2x NABC Division I District 17 Coach of the Year IISBWA District IX Couch of the Year 2x MW Coach of the Year Naismith Coach of the Year Finalist

Assistant Coach

JayDee Luster 2nd season (30-11, 13-4 MW) **Recruiting emphasis** 7th season as a Division I AC







21

BRIAN DUTCHER

Head Coach Sixth Season • 24th Season Overall at SDSU • Minnesota, 1982

Brian Dutcher enters his sixth season as San Diego State head men's basketball coach, building on the previous five years in which he led the Aztecs to five title games in Mountain West tournament, its conference-record 11th, 12th, 13th & 14th Mountain West crowns, and to a bid to the NCAA tournament three times. He is the only coach in the 101-year history of San Diego State men's basketball to win at least 20 games in each of his first five seasons. His 119 victories in five seasons (119-40) are the most for any Division I head coach whose first year guiding his current program was 2017-18 and the accompanying win percentage, 74.8 percent, is the highest for any head basketball coach in San Diego State history.

Dutcher has been recognized twice, following the 2019-20 and 2020-21 seasons, with Mountain West Coach of the Year honors and was the National Association of Basketball Coaches (NABC) Division I District 17 Coach of the Year in both those years as well. In addition, Dutcher earned USA Today National Coach of the Year and United States Basketball Writers Association (USBWA) District IX Coach of the Year distinction following the 2019-20 campaign and was one of five finalists for the 2020 Werner Ladder Naismith Men's College Coach of the Year Award.

His teams have faced top-25 ranked opponents on 15 occasions and posted a 9-6 record (60.0 percent) and includes wins over Gonzaga, UCLA and Arizona State as well as Nevada (four times) and Colorado State (twice). Since the start of the 2018-19 season, his Aztecs are 4-2 against Pac-12 opponents and 8-4 in multi-team events in season. Since the start of the 2017-18 season, SDSU has the 14th best home win percentage in the nation (88.3 percent), and in the last three years, San Diego State has posted a 91.1-win percentage (41-4) in Viejas Arena, the ninth best in the nation.

The team's success on the court is reflected in the honors his players have earned under his tutelage. In 2020 Malachi Flynn was a consensus All-American, the third Aztecs to earn that honor and the following season Matt Mitchell was recognized by the Associated Press with the All-American moniker.

San Diego State put a player on the USBWA's All-District IX first team in 2020 (Flynn) and 2021 (Mitchell). The NABC has bestowed its All-District 17 honors seven times to an Aztec in the last five years. In 2019, Jalen McDaniels earned first team designation. Flynn, Yanni Wetzell were first team and Mitchell was second team in 2020. In 2021, Mitchell and Jordan Schakel earned first team and second team honors, respectively and in 2022 Matt Bradley was a second team performer.

Within the Mountain West, Flynn was named the 2020 Mountain West Male Athlete of the Year, Player of the Year, Defensive Player of the Year, Newcomer of the Year and a member of the All-Defensive Team. In the same season, KJ Feagin was named to the all-defensive team and one year prior, Jeremy Hemsley was included on the league's all-defensive team. In 2021, Mitchell earned Mountain West Player of the Year, first team All-Mountain West and inclusion on the all-defensive team along with Nathan Mensah. In 2022, Mensah was the Mountain West Defensive Player of the Year and a member of the all-defensive team. Stadley was the Newcomer of the Year. Chad Baker-Mazara was named the Sixth Man of the Year and Lamont Butler garnered all-defensive team honors.

His players have earned 14 all-Mountain West designations and 15 player of the week honors. Two Aztecs, Trey Kell in 2018 and Mitchell in 2021, were named Mountain West tournament MVP among 10 SDSU players who have been included on the league's all-tournament team. In his five seasons, his charges have garnered 14 league all-academic team distinctions with Flynn being named to the 2020 NABC Honors Court.

The 2021-22 campaign featured a 23-9 record and SDSU's second straight appearance in the NCAA tournament and its second consecutive single-digit seed, No. 8. Six of its nine losses were by 6 points or less and after Dec. 8, 2021, five of the team's six defeats were by six points or less. Twice during that stretch, the Aztecs defeated nationally ranked Colorado State.

The team's No. 2 ranking in KenPom's adjusted defensive efficiency was the best for a Dutcher coached team and matched the program's best rating since the start of the 2006-07 season (the team was No. 2 following the 2010-11 campaign). Among its national rankings, SDSU was No. 2 in scoring defense, No. 4 in field goal percentage defense, No. 25 in 3-point field goal percentage defense and No. 32 in blocks per game.

The defensive success was in part due to Mountain West Defensive Player of the Year Nathan Mensah. The Acrra, Ghana native averaged 2.2 blocks per game to lead the Mountain West, totaled a career-high 71 blocks for the season, and was No. 5 in offensive rebounds, No. 7 in total rebounds and No. 13 in defensive boards.

Offensively, the team was led by first year player Matt Bradley, who transfered into the program in the summer of 2021. The Mountain West Newcomer of the Year and first-team all-league designee, led the team in virtually every offensive statistical category, including points (542), field goals (186), 3-pointers (57) and free throws (113).

In 2020-21, he guided San Diego State to the Mountain West regular-season and tournament crowns and earned a No. 6-seed in the NCAA tournament. The Aztecs went 23-5 and finished the regular season ranked No. 7 in field goal percentage defense (.387), No. 8 in scoring defense (60.6), No. 12 in scoring margin (+13.5), No. 14 in total steals (233), and No. 16 in turnover margin (+3.9) nationally. Among the Mountain West teams, San Diego State led the league in turnovers forced (15.15), steals per game (8.19), assist-to-turnover ratio (1.25:1), three-point field goal percentage (.381), field goal percentage defense, scoring defense, scoring margin, turnover margin and total steals. The team posted a 14-game win streak, which is the fourth longest in school history and is the third of at least nine games under Dutcher.

The 2019-20 squad ripped off a program-record 26-straight wins to open the season and peaked, for eight weeks, at a No. 4 ranking in both national polls, before finishing the regular season at No. 6. The Aztecs went 30-2, including 17-1 in Mountain West play.

In program history, his team's 30 wins in 2019-20 are the third most in a season and its two defeats are the fewest. SDSU's 17 wins in conference play are the most in program history, and its one loss is the fewest in the Aztecs' Division I era and equals the fewest since 1926-27, when it moved from junior college competition to the National Association of Intercollegiate Athletics (NAIA). San Diego State opened the 2019-20 league slate with a 15-game

winning streak, which set a new Mountain West record.

Led by junior guard and consensus second-team All-American Malachi Flynn, the team won the Continental Tires Las Vegas Invitational with a blowout victory over Creighton and a 16-point comeback win against Iowa in the championship game. A month later, three days after Utah defeated then No. 6 Kentucky, the Aztecs handed the Utes a 28-point drubbing in the Basketball Hall of Fame Classic.

With the expected return for the postseason of forward Nathan Mensah, who had been sidelined for the final 19 games of the year, San Diego State was poised for a deep run in the NCAA Tournament. The Aztecs were projected to be either a No. 1 or No. 2 seed and some felt were a Final Four team, but the corona virus pandemic put an end to the postseason and fans were left to wonder what could have been.

In 2017-18, his first season as head coach, he was the only Division I coach to guide his team to the NCAA Tournament after going 22-10 in the regular season, including winning the 2018 Mountain West Tournament championship.

Over the course of his 23 years at San Diego State, Dutcher has helped the Aztecs reach the postseason 16 times, including 11 trips to the NCAA tournament, win a conference-best 14 Mountain West titles and record 17 seasons of at least 20 victories.


Since 2008-09, SDSU has twice advanced to the NCAA Sweet 16 (2011, 2014) and NIT semifinal (2009, 2016), won at least 25 games eight times and captured 11 MW championships (seven regular season, four tournament).

In his first year on The Mesa (1999-00) the Aztecs won only five games, but improved upon their win total from the season before. After that, San Diego State posted a 14-14 record in 2000-01, before winning the 2002 MW Championship, earning an NCAA tournament bid, and finishing with a 21-12 record. The 2002-03 campaign saw SDSU receive an NIT invitation, which culminated in the program's first Division I postseason victory.

After helping attract the program's first McDonald's All-American to the 2002-03 squad, Dutcher assisted in securing the signatures of future starters and all-league performers Brandon Heath and Marcus Slaughter. The duo started their first two seasons on The Mesa, leading to the 2005-06 campaign that produced the school's first MW regular-season and tournament title sweep. The Aztecs advanced to the NCAA tournament and ultimately won a then-school-record 24 games. That appearance led to a string of 10 consecutive postseason berths.

Brian Dutcher Year-By-Year (Division I Only)

		'	-			1.
		Ove	rall	Confe	rence	
Year	School (Position)	W-L	Pct.	W-L	Pct.	<u>Postseason/Championships</u>
10 Seasons	at Michigan (AC)	233-98	.704	111-67	.624	8 NCAAs, 10 Postseason Appearances
						NCAA Champion (1989), NCAA Runne
						Up (1992, 93)
		Ove	rall	Confe	rence	
Year	School (Position)	W-L	Pct.	W-L	Pct.	Postseason/Championships
1999-00	SDSU (Asst. HC)	5-23	.179	0-14	.000	
2000-01	SDSU (Asst. HC)	14-14	.500	4-10	.286	
2001-02	SDSU (Asst. HC)	21-12	.636	7-7	.500	NCAA 1st round; MW Tournament
2002-03	SDSU (Asst. HC)	16-14	.533	6-8	.429	NIT second round
2003-04	SDSU (Asst. HC)	14-16	.467	5-9	.357	
2004-05	SDSU (Asst. HC)	11-18	.379	4-10	.286	
2005-06	SDSU (Asst. HC)	24-9	.727	13-3	.813	NCAA 1st Round; MW RS, Tournamen
2006-07	SDSU (Asst. HC)	22-11	.667	10-6	.625	NIT 2nd Round
2007-08	SDSU (Asst. HC)	20-13	.606	9-7	.563	NIT 1st Round
2008-09	SDSU (Asst. HC)	26-10	.722	11-5	.688	NIT Semifinals
2009-10	SDSU (Asst. HC)	25-9	.735	11-5	.688	NCAA 1st Round; MW Tournament
2010-11	SDSU (Asst. HC)	34-3	.919	14-2	.875	NCAA Sweet 16; MW RS, Tournament
2011-12	SDSU (HCIW)	26-8	.765	10-4	.714	NCAA 2nd Round; MW RS
2012-13	SDSU (HCIW)	23-11	.676	9-7	.563	NCAA 3rd Round
2013-14	SDSU (HCIW)	31-5	.861	16-2	.889	NCAA Sweet 16; MW RS
2014-15	SDSU (HCIW)	27-9	.750	14-4	.778	NCAA 3rd Round; MW Co-RS
2015-16	SDSU (HCIW)	28-10	.737	16-2	.889	NIT Semifinals; MW RS
<u>2016-17</u>	SDSU (HCIW)	19-14	.576	9-9	.500	0.11614
18 Seasons	as Asst. Coach	386-209	.648	168-114	.596	8 NCAAs, 13 Postseason Appearances
2017-18	SDSU (HC)	22-11	.667	11-7	.611	NCAA 1st Round; MW Tournament
2018-19	SDSU (HC)	21-13	.617	11-7	.611	
2019-20	SDSU (HC)	30-2	.966	17-1	.944	MW Regular Season (postseason canceled
2020-21	SDSU (HC)	23-5	.821	14-3	.824	NCAA 1st Round, MW RS & Tourname
2021-22	SDSU (HC)	23-9	.719	13-4	.765	NCAA 1st Round
2022-23	SDSU (HC)	7-2	.778	0-0	.000	
5+ Season	as SDSU HC	126-42	.750	66-22	.750	3 NCAA, 4 MW Titles
23+ Seaso	ns at SDSU	512-251	.671	234-136	.632	11 NCAAs, 16 Postseason Appearance
		Ove	rall	Confe	rence	
		W-L	Pct.	W-L	Pct.	Postseason
33+-Seaso	n Career Totals	745-349	.681	345-203	.630	19 NCAAs, 26 Postseason Appearance



0	oin	oint

Season	11 at Stanford (11/15/22)
Career	15 vs. Wyoming (1/30/21)

Rebounds

Season 7	′ vs. Arkansas (11/23/22)
Career 1	3 vs. San Jose State (2/8/21)

Assists

 Season
 2 vs. UC Irvine (11/29/22)

 2 vs. Ohio State (11/21/22)
 2 vs. Cal State Fullerton (11/7/22)

 2 vs. Cal State Fullerton (11/7/22)
 2 vs. Cal State Fullerton (11/7/22)

 Career
 4 vs. UC San Diego (12/22/21)

Field Goals

 Season
 5 at Stanford (11/15/22)

 Career
 6 at Fresno State (2/19/22)

 6 vs. New Mexico (1/31/22)
 6 vs. UC San Diego (12/22/21)

 6 vs. Wyoming (1/30/21)

Field Goals Attempted

Season	8 at Stanford (11/15/22)
Career	12 vs. Texas Southern (11/5/19)

Three-Point Field Goals

Season	1 vs. UC Irvine (11/29/22)
	1 at Stanford (11/15/22)
Career	3 vs. UC Irvine (11/27/20)

Three-Point FG Attempted

Season	3 vs. UC Irvine (11/29/22)
	3 at Stanford (11/15/22)
Career	7 vs. Texas Southern (11/5/19)

Free Throws

Season	3 vs. UC Irvine (11/29/22)
Career	6 vs. San Jose State (2/25/22)

Free Throws Attempted

Season	6 vs. UC Irvine (11/29/22)
Career	6 vs. UC Irvine (11/29/22)
	6 vs. San Jose State (2/25/22)
	6 vs. Colorado State (1/8/22)
Steals	
Season	1 vs. UC Irvine (11/29/22)
	1 at Stanford (11/15/22)
Career	3 at Colorado State (2/4/22)
	3 vs. Texas Southern (11/5/19)
Blocked S	Shots
Season	1 vs. Occidental (12/2/22)
	1 vs. UC Irvine (11/29/22)
	1 vs. Arkansas (11/23/22)
Career	3 at Nevada (3/5/22)
	3 vs. UC San Diego (12/22/21)
	-
<u>Minutes</u>	Played
	35:16 vs. Arkansas (11/23/22)
Career	42:06 vs. Fresno State (3/3/22)



• Has a 65-16 record in his college career.

MW Rankings: No. 14 in offensive rebounds

As a Senior (2022-23 Season)

As a Junior (2021-22 Season) <u>MW Rankings:</u> No. 15 in blocks

his first MW Player of the Week honor.

range, and 22-of-40 (55.0 percent) from the line.

As a Sophomore (2020-21 Season)

his career to that point.

in a loss to BYU (12/18).

points and 10 rebounds.

(12/18).

•

14 points vs. UC Irvine (11/27).

As a Freshman (2019-20 Season)

Stanford (11/15).

five games.

•

Quick Hits

• KESHAD JOHNSON (KEY-shawd)

FORWARD • 6-7 • 225 • SENIOR - 3L OAKLAND, CALIF. (SAN LEANDRO HIGH)

The prototypical Aztec wing with strength, speed and the ability to play above and finish at the rim.

Recorded his first double-digit scoring game of the season and 13th of his career, 11 points, at

Totaled 10 points vs. Arkansas in a season-high 35 minutes and has shot .500+ FG% in the last

Shot a career-best 88-of-159 (55.3 percent) from the field, including 6-of-33 (18.2 percent) from beyond the arc, but was 5-of-11 (54.6 percent) in the final 10 games of the season. Established career-best in nearly every statistical category, including field goal percentage. Reached double figure scoring 10 times after achieving the mark twice in his first two seasons.

Recorded his first double double (10 points & 11 rebounds) vs. UNLV (1/1) and in doing so collected

Shot 33-of-73 (45.2 percent) from the floor, including 7-of-21 (33.3 percent) from three-point

Enjoyed his first two double-digit scoring games - a career-high 15 points vs. Wyoming (1/30) and

Totaled six games of multiple offensive rebounds and 10 games of four or more defensive boards.
 In his first 22 career games, went 22-0, at the time the third longest streak in the nation, snapped

Made his collegiate debut against Texas Southern on Nov. 5, 2019, recording season-highs of seven

Played at least 12 minutes in a contest three times, with a season-high 21 vs. San Diego Christian

Played double digit minutes in 18-of-24 contests, with a career-high 22 vs. Wyoming (1/30). Appeared in the last 17 games of the season, the longest streak of consecutive games played in

In the 25 career games in which he has grabbed multiple offensive boards, SDSU is 19-6.

Tallied 10 points vs. UC Irvine, his second consecutive game with 10 points.

A starter in all 32 games after coming off the bench in the first 42 of his career.

Second double double (14 points, 10 rebounds) came against New Mexico (1/31).

Appeared in 24 games, all off the bench, averaging 4.0 points and 3.6 rebounds.

Appeared in 18 games, all off the bench, averaging 1.9 points and 1.7 rebounds.

Appeared in the first five games of the season, the longest streak of the year for him. Launched a season-high 12 shots, including seven three pointers against Texas Southern. Committed more than one turnover in only 1-of-18 games in which he played.

Twice, against Texas Southern and at New Mexico, hit a season-best three field goals.

Averaged 7.2 points, 4.5 rebounds & 1.0 assists in 23.8 minutes per game.

2021-22 Mountain West Player of the Week (Jan. 3)

	2022	2-23	UAIN	C-D1-	UAIV	IE JIAI	1311	LS				
Opponent	GS	MP	FG	3FG	FT	O-D-R	PF	TP	A	TO	s	В
CAL STATE FULLERTON	*	17	1-4	0-1	2-4	0-3-3	1	4	2	1	0	0
BRIGHAM YOUNG	*	7	2-3	0-0	0-0	1-1-2	2	4	0	0	0	0
at Stanford	*	24	5-8	1-3	0-1	0-2-2	0	11	0	1	1	0
vs. Ohio State	*	22	2-4	0-1	2-3	1-4-5	1	6	2	0	0	0
vs. Arizona	*	16	3-6	0-0	2-3	4-1-5	2	8	0	1	0	0
vs. Arkansas	*	35	4-6	0-1	2-3	1-6-7	5	10	1	1	0	1
UC IRVINE	*	26	3-5	1-3	3-6	1-3-4	3	10	1	2	1	1
OCCIDENTAL	*	15	3-3	0-0	0-0	4-1-5	1	6	1	1	0	1
TROY	*	14	0-3	0-2	0-0	0-2-2	0	0	0	2	0	0
vs. Saint Mary's												
KENNESAW STATE												
UC SAN DIEGO												
AIR FORCE												
at UNLV												
at Wyoming												
NEVADA												
NEW MEXICO												
at Colorado State												
at Air Force												
UTAH STATE												
SAN JOSE STATE												
<u>at Nevada</u>												
BOISE STATE												
<u>at Utah State</u>												
UNLV												
at Fresno State												
COLORADO STATE												
at New Mexico												
at Boise State												
WYOMING												

2022-23 GAME-RY-GAME STATISTICS

MISCELLANEOUS STATS/SAN DIEGO STATE RECORD

2022-2	3 Season		Career	
Category	Games	SDSU W/L	Games	SDSU W/L
Double-Figure Scoring	3	2-1	15	14-1
15-Point Games	0	0-0	1	1-0
Double-Figure Rebounding	0	0-0	4	4-0
Dobuble Doubles	0	0-0	2	2-0
Led SDSU in Scoring	0	0-0	1	1-0
Led SDSU in Rebounding	2	1-1	12	9-3
Led SDSU in Assists	0	0-0	2	2-0
Multiple Steals	0	0-0	8	7-1
One Turnover or Less	7	5-2	67	54-13

Consecutive Games	Current	Long
Consecutive Games Played	58	58*
Scoring A Point	-	21
Scoring in Double Digits	-	3
One Turnover or Less	-	27

In his career, when he grabs at least 4 rebounds in a game the Aztecs are 30-7, and he averages 7.4 points, 6.0 rebounds and 1.2 assists in those games.

- Shot over 50.0 percent from the floor in 12 of the final 13 games of the 2021-22 season and 18 of his last 22 overall where he is 62-of-103 (60.2 percent) from the floor and SDSU is 17-5
- In his last three games against WCC opponents (2-1), he is shooting .500 (10-of-20) from the field & averages 4.3 points and 3.3 rebounds.
 - Has one or fewer turnovers in 67-of-83 career games and in those 67 games San Diego State has a 54-13 record.

JOHNSON CAREER STATISTICS

JUIL		CAREER JI	AIIDIICD																
Year	G-GS	MinAvg.	FG-FGA	Pct.	3P-3PA	Pct.	FT-FTA	Pct.	OR	DR	Reb	Avg.	PF-D	AT	TO	BS	ST	Pts	Avg.
19-20	18-0	107-5.9	12-34	.353	4-18	.222	6-16	.375	12	18	30	1.7	12-0	4	8	1	5	34	1.9
20-21	24-0	321-13.4	33-73	.452	7-21	.333	22-40	.550	25	61	86	3.6	26-1	16	12	13	6	95	4.0
21-22	32-32	762-23.8	88-159	.553	6-33	.182	47-73	.644	43	101	144	4.5	39-0	32	37	20	21	229	7.2
<u>22-23</u>	9-9	178-19.8	23-42	.548	2-11	.182	11-20	.550	12	23	35	3.9	15-1	7	9	3	2	59	6.6
TOTAL	83-41	1,368-16.5	156-308	.506	19-83	.229	86-149	.577	92	203	295	3.6	92-2	59	66	37	34	417	5.0

Points	
Season	20 vs. Occidental (12/2/22)
Career	20 vs. Occidental (12/2/22)
Rebound	ls
Season	5 vs. Ohio State (11/21/22)
Career	7 at UNLV (1/1/22)
<u>Assists</u>	
Season	1 vs. Occidental (12/2/22)
	1 vs. UC Irvine (11/29/22)
	1 vs. Arkansas (11/23/22)
	1 at Stanford (11/15/22)

1 vs. Arkansas (11/23/22)
1 at Stanford (11/15/22)
1 vs. Brigham Young (11/11/22)
1 vs. Cal State Fullerton (11/7/22)
5 vs. San Jose State (2/8/21)
5 at Air Force (1/22/21)

Field Goals

7 vs. Occidental (12/2/22) Season Career 7 vs. Occidental (12/2/22)

Field Goals Attempted

11 vs. Occidental (12/2/22) Season 11 vs. Occidental (12/2/22) Career

Three-Point Field Goals

6 vs. Occidental (12/2/22) Season 6 vs. Occidental (12/2/22) Career

Three-Point FG Attempted

9 vs. Occidental (12/2/22) Season

Career 9 vs. Occidental (12/2/22)

Free Throws

3 vs. Cal State Fullerton (11/7/22) Season Career 6 vs. Pepperdine (12/6/20)

Free Throws Attempted

Season	3 vs. Ohio State (11/21/22)
	3 vs. Cal State Fullerton (11/7/22)
Career	8 - 2x; last: vs. Colorado St. (3/11/22

Steals

2 vs. Troy (12/5/22) Season 3 vs. Jackson State (11/27/18) Career

Blocked Shots Season

Career 1 at New Mexico (2/5/19)

Minutes Played

Season	21:48 at Stanford (11/15/22)
Career	38:06 at UNLV (1/1/22)

IN THE SDSU RECORD BOOK

CAREER

Conference Victories
No. 3 - 51
Victories
No. 7 - 97
3-Point Field Goal Percentage
No. 73862
Games
No. 10 - 126
3-Point Field Goals
No. 17 - 112

SINGLE SEASON

3-Point Field Goal Percentage

No. 19 - .4042 (2021-22) Victories

No. 29 - 27 (2019-20)

CEINO CADEED CTATICTICC

SEIKU CAKEEK STATISTICS																		
G-GS	MinAvg.	FG-FGA	Pct.	3P-3PA	Pct.	FT-FTA	Pct.	OR	DR	Reb	Avg.	PF-D	AT	TO	BS	ST	Pts	Avg.
32-0	389-12.2	17-40	.425	14-33	.424	21-28	.750	3	28	31	1.0	27-0	20	19	1	9	69	2.2
29-0	359-12.4	28-65	.431	20-54	.370	7-9	.778	4	26	30	1.0	27-0	16	10	0	10	83	2.9
27-7	542-20.1	34-98	.347	27-82	.329	18-23	.783	6	48	54	2.0	39-0	37	19	0	15	113	4.2
29-7	681-23.5	50-121	.413	38-94	.404	15-22	.682	7	50	57	2.0	29-0	27	24	0	15	153	5.3
9-0	167-18.6	19-35	.543	13-27	.481	10-11	.909	4	13	17	1.9	7-0	6	5	0	5	61	6.8
126-14	2,138-17.0	148-359	.412	112-290	.386	71-93	.763	24	165	189	1.5	129-0	106	77	1	54	479	3.8
	G-GS 32-0 29-0 27-7 29-7 9-0	G-GS MinAvg. 32-0 389-12.2 29-0 359-12.4 27-7 542-20.1 29-7 681-23.5	G-GS MinAvg. FG-FGA 32-0 389-12.2 17-40 29-0 359-12.4 28-65 27-7 542-20.1 34-98 29-7 681-23.5 50-121 9-0 167-18.6 19-35	G-GS MinAvg. FG-FGA Pct. 32.0 389-12.2 17-40 .425 29.0 359-12.4 28-65 .431 27-7 542-20.1 34-98 .347 29-7 681-23.5 50-121 .413 9-0 167-18.6 19-35 .543	G-GS MinAvg. FG-FGA Pct. 3P-3PA 32-0 389-12.2 17-40 .425 14-33 29-0 359-12.4 28-65 .431 20-54 27-7 542-20.1 34-98 .347 27-82 29-7 681-23.5 50-121 .413 38-94 9-0 167-18.6 19-35 .543 13-27	G-GS MinAvg. FG-FGA Pct. 3P-3PA Pct. 32.0 389-12.2 17-40 .425 14-33 .424 29-0 359-12.4 28-65 .431 20-54 .370 27-7 542-20.1 34-98 .347 27-82 .329 29-7 681-23.5 50-121 .413 38-94 .404 9-0 167-18.6 19-35 .543 13-27 .481	G-GS MinAvg. FG-FGA Pct. 3P-3PA Pct. FT-FTA 32-0 389-12.2 17-40 .425 14-33 .424 21-28 29-0 359-12.4 28-65 .431 20-54 .370 7-9 27-7 542-20.1 34-98 .347 27-82 .329 18-23 29-7 681-23.5 50-121 .413 38-94 .404 15-22 9-0 167-18.6 19-35 .543 13-27 .481 10-11	G-GS MinAvg. FG-FGA Pct. 3P-3PA Pct. FT-FTA Pct. 32.0 389-12.2 17-40 .425 14-33 .424 21-28 .750 29-0 359-12.4 28-65 .431 20-54 .370 7-9 .778 27-7 542-20.1 34-98 .347 27-82 .329 18-23 .783 29-7 681-23.5 50-121 .413 38-94 .404 15-22 .682 9-0 167-18.6 19-35 .543 13-27 .481 10-11 .909	G-GS MinAvg. FG-FGA Pct. 3P-3PA Pct. FT-FTA Pct. OR 32-0 389-12.2 17-40 .425 14.33 .424 21-28 .750 3 29-0 359-12.4 28-65 .431 20-54 .370 7-9 .778 4 27-7 542-20.1 34-98 .347 27-82 .329 18-23 .783 6 29-7 681-23.5 50-121 .413 38-94 .404 15-22 .682 7 9-0 167-18.6 19-35 .543 13-27 .481 10-11 .909 4	G-GS MinAvg. FG-FGA Pct. 3P-3PA Pct. FT-FTA Pct. OR DR 32-0 389-12.2 17-40 .425 14-33 .424 21-28 .750 3 28 29-0 359-12.4 28-65 .431 20-54 .370 7-9 .778 4 26 27-7 542-20.1 34-98 .347 27-82 .329 18-23 .783 6 48 29-7 681-23.5 50-121 .413 38-94 .404 15-22 .682 7 50 9-0 167-18.6 19-35 .543 13-27 .481 10-11 .909 4 13	G-GS MinAvg. FG-FGA Pct. 3P-3PA Pct. FT-FTA Pct. OR DR Reb 32-0 389-12.2 17-40 .425 14-33 .424 21-28 .750 3 28 31 29-0 359-12.4 28-65 .431 20-54 .370 7-9 .778 4 26 30 27-7 542-20.1 34-98 .347 27-82 .329 18-23 .783 6 48 54 29-7 681-23.5 50-121 .413 38-94 .404 15-22 .682 7 50 57 9-0 167-18.6 19-35 .543 13-27 .481 10-11 .909 4 13 17	G-GSMinAvg.FG-FGAPct.3P-3PAPct.FT-FTAPct.ORDRRebAvg.32-0389-12.217-40.42514-33.42421-28.750328311.029-0359-12.428-65.43120-54.3707-9.778426301.027-7542-20.134-98.34727-82.32918-23.783648542.029-7681-23.550-121.41338-94.40415-22.682750572.09-0167-18.619-35.54313-27.48110-11.909413171.9	G-GSMinAvg.FG-FGAPct.SP-3PAPct.FT-FTAPct.ORDRRebAvg.PF-D32.0389-12.217.40.42514.33.42421.28.750328311.027-029-0359-12.428.65.43120.54.3707-9.778426301.027-027-7542-20.134.98.34727-82.32918-23.783648542.039-029-7681-23.550-121.41338-94.40415-22.682750572.029-09-0167-18.619-35.54313-27.48110-11.909413171.97-0	G-GSMinAvg.FG-FGAPct.3P-3PAPct.FT-FTAPct.ORDRRebAvg.PF-DAT32.0389-12.217-40.42514-33.42421-28.750328311.027-02029-0359-12.428-65.43120-54.3707-9.778426301.027-01627-7542-20.134-98.34727-82.32918-23.783648542.039-03729-7681-23.550-121.41338-94.40415-22.682750572.029-0279-0167-18.619-35.54313-27.48110-11.909413171.97-06	G-GSMinAvg.FG-FGAPct.3P-3PAPct.FT-FTAPct.ORDRRebAvg.PF-DATTO32.0389-12.217-40.42514-33.42421-28.750328311.027-0201929-0359-12.428-65.43120-54.3707-9.778426301.027-0161027-7542-20.134-98.34727-82.32918-23.783648542.039-0371929-7681-23.550-121.41338-94.40415-22.682750572.029-027249-0167-18.619-35.54313-27.48110-11.909413171.97-065	G-GS MinAvg. FG-FGA Pct. ST-FTA Pct. OR DR Reb Avg. PF-D AT TO BS 32-0 389-12.2 17-40 .425 14-33 .424 21-28 .750 3 28 31 1.0 27-0 20 19 1 29-0 359-12.4 28-65 .431 20-54 .370 7-9 .778 4 26 30 1.0 27-0 16 10 0 27-7 542-20.1 34-98 .347 27-82 .329 18-23 .783 6 48 54 2.0 39-0 37 19 0 29-7 681-23.5 50-121 .413 38-94 .404 15-22 .682 7 50 57 2.0 29-0 27 24 0 9-0 167-18.6 19-35 .543 13-27 .481 10-11 .909 4 13 17 1.9 <td>G-GS MinAvg. FG-FGA Pct. 3P-3PA Pct. FT-FTA Pct. OR DR Reb Avg. PF-D AT TO BS ST 32-0 389-12.2 17-40 .425 14-33 .424 21-28 .750 3 28 31 1.0 27-0 20 19 1 9 29-0 359-12.4 28-65 .431 20-54 .370 7-9 .778 4 26 30 1.0 27-0 16 10 0 10 27-7 542-20.1 34-98 .347 27-82 .329 18-23 .783 6 48 54 2.0 39-0 37 19 0 15 29-7 681-23.5 50-121 .413 38-94 .404 15-22 .682 7 50 57 2.0 29-0 27 24 0 15 9-0 167-18.6 19-35 .543 13-27</td> <td>G-GSMinAvg.FG-FGAPct.SP-3PAPct.FT-FTAPct.ORDRRebAvg.PF-DATTOBSSTPts32.0389-12.217-40.42514-33.42421-28.750328311.027-02019196929-0359-12.428-65.43120-54.3707-9.778426301.027-016100108327-7542-20.134-98.34727-82.32918-23.783648542.039-0371901511329-7681-23.550-121.41338-94.40415-22.682750572.029-027240151539-0167-18.619-35.54313-27.48110-11.909413171.97-0650561</td>	G-GS MinAvg. FG-FGA Pct. 3P-3PA Pct. FT-FTA Pct. OR DR Reb Avg. PF-D AT TO BS ST 32-0 389-12.2 17-40 .425 14-33 .424 21-28 .750 3 28 31 1.0 27-0 20 19 1 9 29-0 359-12.4 28-65 .431 20-54 .370 7-9 .778 4 26 30 1.0 27-0 16 10 0 10 27-7 542-20.1 34-98 .347 27-82 .329 18-23 .783 6 48 54 2.0 39-0 37 19 0 15 29-7 681-23.5 50-121 .413 38-94 .404 15-22 .682 7 50 57 2.0 29-0 27 24 0 15 9-0 167-18.6 19-35 .543 13-27	G-GSMinAvg.FG-FGAPct.SP-3PAPct.FT-FTAPct.ORDRRebAvg.PF-DATTOBSSTPts32.0389-12.217-40.42514-33.42421-28.750328311.027-02019196929-0359-12.428-65.43120-54.3707-9.778426301.027-016100108327-7542-20.134-98.34727-82.32918-23.783648542.039-0371901511329-7681-23.550-121.41338-94.40415-22.682750572.029-027240151539-0167-18.619-35.54313-27.48110-11.909413171.97-0650561

Is the 21st Aztec to reach the 100 career 3-point milestone and is No. 7 on the career 3-point percentage list (minimum 100 makes).

Scored 13 points off the bench in the 3 games (most points off the bench for SDSU) at the Maui Jim Maui Invitational (MJMI), including going 3-for-5 (.600) from three-point range.

One of four Aztecs, since 1999-00, to record multiple seasons of shooting at least 41.0 percent from both the field and beyond the 3-point line with a minimum of 25 3-point attempts

San Diego State is 53-13 (.803) in games in which Seiko has at least one 3-pointer and is 47-9 (.839) when he shoots at least 50.0 percent from the field.



His calling card is "3 and D"... 3-pointers and defense.

percent) have come from beyond the three-point line.

Quick Hits

row in the 2018-19 season.

attempts, in a game.

As a Senior in 2022-23

Stanford (11/15).

Maui Invitational

As a Senior in 2021-22

the bonus distance.

As a Junior in 2020-21

As a Sophomore in 2019-20

As a Redshirt Freshman in 2018-19

(also: Al Faux, John Sharper & Jordan Schakel).

٠

Trending

٠

minutes of action vs. Occidental (12/2).

total of double digit games (from 3 to 9).

3-pointers vs. UC San Diego (12/22).

from beyond the arc (minimum: 50 field goals).

•

•

2 • ADAM SEIKO (SAY-ko)

GUARD • 6-3 • 210 • SENIOR - 4L BOSTON, MASS. (SIERRA CANYON HIGH (CALIF.))

2022-23 GAME-BY-GAME STATISTICS

	Opponent	GS	MP	FG	3FG	FT	O-D-R	PF	TP	A	TO	S	B
	CAL STATE FULLERTON		16	1-1	1-1	3-3	0-1-1	2	6	1	0	0	0
	BRIGHAM YOUNG		16	0-1	0-1	0-0	1-1-2	3	0	1	0	0	0
	at Stanford		22	2-3	2-3	2-2	1-2-3	1	8	1	1	0	0
	vs. Ohio State		22	5-6	2-3	2-2	0-5-5	1	14	0	1	0	0
	vs. Arizona		21	1-2	0-1	0-0	0-1-1	0	2	0	0	1	0
	vs. Arkansas		16	0-1	0-1	2-2	0-2-2	1	2	1	3	1	0
	UC IRVINE		17	2-4	1-3	1-2	0-0-0	0	6	1	0	1	0
	OCCIDENTAL		18	7-11	6-9	0-0	1-0-1	0	20	1	0	0	0
	TROY		19	1-6	1-5	0-0	1-1-2	0	3	0	0	2	0
•	vs. Saint Mary's												
	KENNESAW STATE												
	UC SAN DIEGO												
	AIR FORCE												_
	at UNLV												_
	at Wyoming												
	NEVADA												
	NEW MEXICO												
	at Colorado State												_
	at Air Force												_
	UTAH STATE												
	SAN JOSE STATE												
	at Nevada												
	BOISE STATE												_
	at Utah State												
	UNLV												_
	at Fresno State												
	COLORADO STATE												
	at New Mexico												_
	at Boise State												
	WYOMING												
													_

MISCELLANEOUS STATS/SAN DIEGO STATE RECORD

2022-2	23 Season		Career	
	Games	SDSU W/L	Games	SDSU W/L
Double-Figure Scoring	2	2-0	12	10-1
15-Point Games	1	1-0	1	1-0
Led SDSU in Scoring	1	1-0	2	2-0
Led SDSU in Rebounding	1	1-0	2	2-0
Led SDSU in Assists	0	0-0	3	2-1
Multiple Steals	1	1-0	10	9-1
One Turnover or Less	8	7-1	108	85-23

Consecutive Games	Current	Long
Consecutive Games Played	28	36
Scoring A Point	7	26
One Turnover or Less	3	22
At Least One Three-Pointer	3	5
* - Denotes an active streak		

Utilizing the extra year of eligibility offered by the NCAA due to the COVID-19 pandemic.

Made 10 consecutive 3-pointers over the course of three games (from Cal State Fullerton

(12/22/21) to UC San Diego (12/28/21). At the time, the only player to reach double-digit con-

secutive made 3-pointers in 2021-22 and the first to do it since Kyle Guy (Virginia) made 11 in a

112-of-148 career buckets (75.7 percent) have been from distance and 290-of-359 shots (80.8)

Competed for the Ugandan National Team in AfroBasket 2021 & in 5 games, averaged 13.0 points

His 4-of-4 shooting from beyond the arc vs. Saint Mary's (12/17/21) marks the ninth time in the

Dutcher/Fisher era that an SDSU player has been perfect from three-point range, minimum four

Totaled a then season-best 8 points, including his first game of the year with multiple triples, at

Shot 66.7 percent (6-of-9) from the floor, 40.0 percent (2-of-5) from distance, w/ 8 rebs at 2022

Scored a career-high 20 points and shot 66.7 percent (6-of-9) from bonus distance in just 18

Went 50-of-121 (41.3 percent) from the field, including 38-of-94 (a team-best 40.4 percent) from

Reached double-digit scoring six times and the Aztecs were 6-0 in those games, tripling his career

One of two players in the Mountain West to have at least 76 percent of his total field goals coming

Three consecutive double digit scoring games, the longest of his career, started with three straight

Appeared in 29 games off the bench, including a career-high 23 straight from Nov. 22-to-Feb. 22.

Made his collegiate debut vs. Arkansas-Pine Bluff on Nov. 6, 2018, scoring two points in 11 minutes.

For his career, he averages 0.6 turnovers per game & has a 1.36:1 assist-to-turnover ratio.

Has 29 career games with multiple 3-pointers & the Aztecs are 25-4 in those games and have won 17 of the last 18.

Appeared in 27 games and earned the first start of his career vs. Colorado State (1/2).

Hit a career-high 26 3-pointers & had seven games in which he hit multiple threes.

A team high 71.4 percent of his field goals were from the bonus distance (20-of-28).

Made seven starts in 29 total appearances, playing a career-high 23.5 minutes per game.

(.488 FG%, .469 3FG% & 1.000 FT%), 3.4 rebounds, 2.5 assists & 1.2 steals.

Hit a 3-pointer & was 3-of-3 from the charity stripe vs. Cal State Fullerton (11/7).

Equaled a then career-high with 14 points vs. Ohio State (11/21).

Averaged 5.3 points, 2.0 rebounds and 0.9 assists per game.

Set career-highs with 14 pts and five assists at Air Force (1/22).

Points	
Season	15 vs. Ohio State (11/21/22)
Career	20 at Wright State (3/3/22)*
	20 vs. Cleveland State (2/26/22)
	20 at Northern Kentucky (2/4/22

Rebounds

Season 5 vs. UC Irvine (11/29/22) 5 vs. Ohio State (11/21/22) 12 at West Virginia (11/9/21)* Career 12 at Milwaukee (2/20/21)* 12 vs. Cleveland State (2/5/21)*

Assists

2 vs. Brigham Young (11/11/22) Season 2 vs. Cal State Fullerton (11/7/22) 4 at Robert Morris (2/11/22)* Career 4 vs. Michigan Dearborn (1/24/22)* 4 vs. Ohio Christian (1/7/22)* 4 vs. Cleveland State (3/9/21)* 4 vs. Northern Kentucky (3/8/21)*

Field Goals

Season	6 vs. Ohio State (11/21/22)
Career	7 vs. Ohio Christian (1/7/22)*
	7 at Detroit (12/26/20)*

Field Goals Attempted

Season	11 vs. Occidental (12/2/22)
Career	14 vs. Purdue Fort Wayne (2/24/22)*
	14 at Northern Kentucky (2/4/22)*

Three-Point Field Goals

Season	4 vs. Occidental (12/2/22)
Career	5 vs Wright State (2/18/22)*

Dating CC Assa

Season	9 vs. Occidental (12/2/22)
Career	10 vs. IUPUI (3/1/22)*
Free Th	rows
Season	7 vs. Brigham Young (11/11/22)
Career	11 at Robert Morris (2/13/21)*
Free Th	rows Attempted
Season	8 vs. Brigham Young (11/11/22)
Career	15 at Robert Morris (2/13/21)*
Steals	
Season	3 vs. Brigham Young (11/11/22)
Career	4 vs. IUPUI (3/1/22)*
	4 vs. Purdue Fort Wayne (2/24/22)*
	4 vs. Northern Kentucky (2/20/22)*

vs. Northern Kentucky (2/20/22) 4 vs. Michigan Dearborn (1/24/22)* 4 vs. Youngstown State (3/2/21)* 4 at Robert Morris (2/13/21)* 4 vs. Detroit (2/23/21)*

Blocked Shots

Season	
Career	2 vs. Cleveland State (3/9/21)*
	2 at Milwaukee (2/20/21)*
	2 vs. Youngstown State (1/16/21)*
	2 vs. Wright State (1/2/21)*
	5

Minutes Played

28:10 vs. Arkansas (11/23/22) Season 48 at Milwaukee (2/20/21)* Career

* - at Oakland



A starter in each of his 30 appearances.

and 11 rebounds at Bowling Green (12/7).

His 179 rebounds were the second most on the squad.

No. 3 among Golden Grizzlies in steals (51) and assists (43).

Reached double figure scoring in 19 games, including three times reaching a career high 20 points at Northern Kentucky (2/4), Cleveland State (2/26) and at Wright State (3/3).

Shot at least 40.0 percent in 17 contests and 50.0 percent or better in 12 games.

(11/9) and 11 each at Bowling Green (12/7) and at Wright State (2/5).

Among 13 games with multiple assists, Oakland was 11-2 in those contests. His 1.15:1 steal to turnover ratio, would have ranked No. 2 on the 2021-22 Aztecs.

Recorded two double doubles 10 points and 12 rebounds at West Virginia (11/9) and 15 points

Totaled double digit rebounds in three contests: matching his career-high with 12 at West Virginia

Grabbed at least five boards in 20 games and the Golden Grizzlies were 14-6 in those contests.

Would have been the fourth player in the MW in 2021-22 to have scored 363 points, dished out

43 assists, and totaled 51 steals. Add in his 179 rebounds and he is one of two and the only one

In games in which he had multiple steals, Oakland was 12-5, and he averaged 2.6 thefts per

Quick Hits

.

•

.

•

.

•

outina

MICAH PARRISH (MIKE-uh)

$GUARD/FORWARD \bullet 6-6 \bullet 200 \bullet JUNIOR - TR$ ROCHESTER, MICH, (RIVER ROUGE HIGH/OAKLAND UNIVERSITY)

2021-22 Horizon League All-Defensive Team 2020-21

Horizon League All-Freshman Team, Three-Time Horizon League Freshman of the Week

Quick Hits		2022-23 GAME-BY-GAME STATISTICS
First name pronounced MIKE-uh.		
• A wing who can score from all three levels, plays Aztec-level defense and is an accomplished	Opponent	GS MP FG 3FG FT O-D-R PF TP A TO S B
rebounder.	CAL STATE FULLERTON	21 1-3 1-1 2-2 0-0-0 0 5 2 1 1 0
	BRIGHAM YOUNG	<u>19 0-3 0-2 7-8 0-2-2 0 7 2 1 3 0</u> 18 3-7 2-5 1-1 0-2-2 4 9 0 0 0
 A starter in his last 57 appearances at Oakland. 	at Stanford	
	vs. Ohio State	<u>23 6-8 3-5 0-1 0-5-5 1 15 1 0 0 0</u> 25 4-7 2-5 0-0 0-4-4 2 10 0 2 1 0
As a Junior (2022-23 Season)	<u>vs. Arizona</u> vs. Arkansas	<u>25 4-7 2-5 0-0 0-4-4 2 10 0 2 1 0</u> 28 0-4 0-4 2-2 0-1-1 2 2 1 2 1 0
MW Rankings: No. 12 in three-point field goals	UC IRVINE	
Debuted as an Aztec vs. Cal State Fullerton (11/7) and finished with 5 points, two assists and a	OCCIDENTAL	* 25 5-11 4-9 0-1 0-2-2 0 14 0 2 1 0
	TROY	14 0-4 0-2 0-0 0-2-2 1 0 0 2 1 0
steal in just shy of 21 minutes.	vs. Saint Mary's	
 Scored 9 points at Stanford (11/15), where he knocked down multiple threes for the first time as 	KENNESAW STATE	
an Aztec, and for the 19th time in his collegiate career.	UC SAN DIEGO	
• Has a season-best 15 pts. vs. Ohio State (11/21) on 6-of-8 FG (75.0 percent), the eighth time he	AIR FORCE	
	<u>at UNLV</u>	
has shot at least 75 percent with a minimum of four FGA & the first as an Aztec.	at Wyoming	
 Recorded consecutive double-digit scoring games w/ 10 vs. Arizona (11/22). 	NEVADA	
• Hit the game-winner against UC Irvine (11/29) when he drained a 3-pointer from the corner with	NEW MEXICO at Colorado State	
2 seconds left, putting the Aztecs up 71-69 to seal the win.	at Air Force	
	UTAH STATE	
 Reached double figure scoring, 14 pts vs. Occidental (12/2), for the third time in the last five 	SAN JOSE STATE	
games.	at Nevada	
	BOISE STATE	
As a Sophomore at Oakland (2021-22 Season)	at Utah State	
	UNLV	
<u>Horizon League Rankings:</u> No. 6 in steals per game, No. 7 in free-throw percentage, No. 8 in steals,	at Fresno State	
No. 8 in minutes per game, No. 9 in free throws, No. 15 in minutes	COLORADO STATE	
<u>NCAA Rankings:</u> No. 105 in steals per game, No. 115 in steals, No. 122 in minutes per game, No.	at New Mexico	
154 in free-throw percentage, No. 285 in free throws, No. 314 in minutes	at Boise State	
	WYOMING	

MISCELLANEOUS STATS/SAN DIEGO STATE & OAKLAND RECORD

2022-	23 Season		Career	
Category	Games	OAK W/L	Games	SDSU/OAK W/L
Double-Figure Scoring	3	2-1	36	19-17
15-Point Games	1	1-0	17	8-9
10-Rebound Games	0	0-0	5	0-5
Double Doubles	0	0-0	4	0-4
Led TEAM in Scoring	0	0-0	4	3-1
Led TEAM in Rebounding	1	1-0	13	3-10
Led TEAM in Assists	0	0-0	3	2-1
Multiple Three-Pointers	5	4-1	23	13-10
One Turnover or Less	3	3-0	36	18-18

Consecutive Games	Current	Long
Consecutive Games Played	28	28*
Scoring A Point	-	58
One Turnover or Less	-	5
* - Denotes an active streak		

As a Freshman at Oakland (2020-21 Season)

who will compete in the Mountain West in 2022-23.

Horizon League Rankings: No. 1 in steals, No. 3 in steals per game, No. 9 in minutes, No. 10 in offensive rebounds, No. 11 in rebounds, No. 14 in double doubles NCAA Rankings: No. 34 in steals, No. 82 in steals per game, No. 137 in offensive rebounds, No. 186 in rebounds, No. 212 in minutes, No. 333 in double doubles Made his college debut at Xavier (11/25) grabbing eight rebounds, dishing out an assist and having three steals with two points.

- Among 29 appearances, earned a starting assignment in each of the last 27 games.
- Shot over 40.0 percent in 21 games, over 50.0 percent in 19, over 60.0 percent in 15 and 70.0 percent or higher in nine. .
- Reached double figure scoring in 14 games, including a season-high 18 points on two occasions: at Detroit (12/26) and at Robert Morris (2/13).
- Nabbed multiple rebounds in 28 games with a season-high 12 coming vs. Cleveland State (2/5) and then matched at Milwaukee (2/20). .

Trending

- Streak of 57 consecutive starts halted vs. Cal State Fullerton (11/7) and failed to grab at least one rebound for just the second time in his collegiate career (61 games)
- In his last 20 gms., is averaging 12.0 pts on .438 shooting (74-of-169), including 41-of-104 (39.4 percent) beyond the arc & 50-of-63 (79.4 percent) from the line, 4.3 rebs and 1.1 assists
- Versus Troy (12/5) failed to score a point for just the third time in his college career (68 games) and the first time as an Aztec. •

DADDICH CADEED CTATICTICS

PAKE	<u>(ірп С</u>	<u>AKEEK JIA</u>															* - at	Oakland	
Year	G-GS	MinAvg.	FG-FGA	Pct.	3P-3PA	Pct.	FT-FTA	Pct.	OR	DR	Reb	Avg.	PF-D	AT	TO	BS	ST	Pts	Avg.
20-21*	29-27	842-29.0	93-169	.550	15-43	.349	53-75	.707	69	98	167	5.8	79-3	33	32	15	50	254	8.8
21-22*	30-30	1030-34.3	114-259	.440	47-133	.353	88-110	.800	50	129	179	6.0	74-3	43	56	7	51	363	12.1
22-23	9-1	194-21.6	22-54	.407	14-36	.389	13-17	.765	2	21	23	2.6	11-0	6	12	0	9	71	7.9
TOTAL	68-58	2,064-30.4	229-482	.475	76-212	.358	154-202	.762	121	248	369	5.4	164-6	82	100	22	110	688	10.1

1100	
ason	9 vs. Occidental (12/2/22)
ireer	10 vs. IUPUI (3/1/22)*

Π.	- •		
- 10	•11i	116	-

Season Career	3 vs. Occidental (12/2/22) 3 vs. Occidental (12/2/22)
Reboun	
noznaZ	2 vs. Occidental (12/2/22)

Season	2 vs. Occidental (12/2/22)
Career	2 vs. Occidental (12/2/22)

Assists	
Season	1 vs. Cal State Fullerton (11/7/22)
Career	1 vs. Syracuse (3/19/21)
	1 vs. Wyoming (1/30/21)
	1 at Air Force (1/22/21)
	1 vs. St. Katherine (12/2/20)
	1 vs. New Mexico (2/11/20)
	1 vs. Cal Poly (12/28/19)

Field Goals

Season	1 vs. Occidental (12/2/22)
Career	1 vs. Occidental (12/2/22)
	1 vs. New Mexico (1/31/22)
	1 vs. UNLV (1/24/22)
	1 vs. San Jose State (2/8/21)
	1 vs. Wyoming (1/28/21)
	1 vs. Texas Southern (11/5/19)

Field Goals Attempted

4 vs. Occidental (12/2/22) Season 4 vs. Occidental (12/2/22) Career

Three-Point Field Goals

Season	1 vs. Occidental (12/2/22)
Career	1 vs. Occidental (12/2/22)

Three-Point FG Attempted

Season	2 vs. Occidental (12/2/22)
Career	2 vs. Occidental (12/2/22)

Free Throws

Season Career 1 vs. Cal Poly (12/28/19)

Free Throws Attempted

Season Career	2 vs. Cal Poly (12/28/19)
Steals	
Season	1 vs. Occidental (12/2/22)
Career	1 vs. Occidental (12/2/22)
	1 vs. UNLV (1/24/22)
	1 vs. San Jose State (2/8/21)
	1 vs. Wyoming (1/30/21)
	1 at Air Force (1/22/21)
	1 vs. Texas Southern (11/5/19

Blocked Shots Season

Career

Minutes Played 11:13 vs. Occidental (12/2/22) Season Career 11:13 vs. Occidental (12/2/22)



JARED BARNETT

GUARD • 6-1 • 155 • SENIOR - SQ PLAYA VISTA, CALIF. (WESTCHESTER HIGH)

Quick Hits

A non-scholarship player who has appeared in 28 games (27-1) in his three seasons as an Aztec.

As A Senior (2022-23 Season)

• Had a rebound and an assist, both matching a career-high, vs. Cal State Fullerton (11/7).

4

• Sank a 3-pointer and grabbed two rebounds in a career-high 11 minutes vs. Occidental (12/2).

As A Junior (2021-22 Season)

- Made eight appearances all off the bench, with his season debut coming vs. Georgetown (11/25).
- Saw a career-high 18 minutes of action, including a season-high 3:13 vs. New Mexico (1/31). •
- Scored buckets against UNLV (1/24) and New Mexico (1/31) matching a career high. •
- Snatched his first offensive board vs. UNLV (1/24) and had a defensive rebound vs. Colorado • State (1/8).
- Lone assists came vs. New Mexico (1/31) and had a steal vs. UNLV (1/34). •

As A Sophomore (2020-21 Season)

- Made his season debut vs. UC Irvine (11/27) and grabbed his first collegiate rebound.
- In a season-high 3:44 of action vs. St. Katherine (12/2) picked up his first assist and attempted • his first shot of the season.
- Grabbed his first steal of the year at Air Force (1/22).
- Sank his first bucket of the season vs. Wyoming (1/28). .
 - Had an assist & a steal vs. Wyoming (1/30).
- . Scored his second bucket of the year vs. San Jose State (2/8) and added a steal and rebound in the aame.
- Totaled one assist vs. Syracuse in the NCAA Tournament (3/19).

As A Freshman (2019-20 Season)

- Made his collegiate debut vs. Texas Southern (11/5).
- Averaged 0.3 points, 0.2 assists, 0.1 steals in 1.6 minutes per game.
- Went 1-of-6 from the floor (16.7 percent) and 1-of-2 from the free throw line (50.0 percent).
- Bucket came vs. Texas Southern where he also picked up his steal.
- Free throw was hit against Cal Poly (12/28), where he also recorded his first collegiate assist.
- Second assist came versus New Mexico (2/11). •
- Saw a season-high four minutes of floor time against San Diego Christian (12/18).
- Appeared in a season-high three consecutive games, from 12/18 (vs. San Diego Christian) to 12/28 (vs. Cal Poly).

High School

.

.

- A 2019 graduate of Westchester High School in Los Angeles, Calif.
- Earned second-team All-Western League honors as a senior after averaging 13.0 points, 6.0 assists • and 3.0 rebounds per game.
- Helped guide the Comets to a 24-5 record and a berth in the Los Angeles City Section finals in 2018-19.
- Was named to the academic honor roll in each of his four years.
- Also competed in track and field.

2020-21 Mountain West Scholar-Athlete, Academic All-Mountain West

2022-23 GAME-BY-GAME STATISTICS												
Opponent	GS	MP	FG	3FG	FT	O-D-R		TP	A		s	B
CAL STATE FULLERTON		4	0-0	0-0	0-0	0-1-1	0	0	1	2	0	0
BRIGHAM YOUNG		DNP										
at Stanford		DNP										
<u>vs. Ohio State</u>		DNP										
<u>vs. Arizona</u>		DNP										
<u>vs. Arkansas</u>		DNP										
UC IRVINE		DNP										
OCCIDENTAL		11	1-4	1-2	0-0	1-1-2	1	3	0	1	1	0
TROY		DNP										
<u>vs. Saint Mary's</u>												
KENNESAW STATE												
UC SAN DIEGO												
AIR FORCE												
at UNLV												
at Wyoming												
NEVADA												
NEW MEXICO												
at Colorado State												
at Air Force												
UTAH STATE												
SAN JOSE STATE												
at Nevada												
BOISE STATE												
<u>at Utah State</u>												
UNLV												
at Fresno State												
COLORADO STATE												
at New Mexico												
at Boise State												
WYOMING												

MISCELLANEOUS STATS/SAN DIEGO STATE RECORD

2022-	23 Season		Career				
Category	Games	SDSU W/L	Games	SDSU W/L			
Double-Figure Scoring	0	0-0	0	0-0			
15-Point Games	0	0-0	0				
	•						
Led SDSU in Scoring	0	0-0	0	0-0			
Led SDSU in Rebounding	0	0-0	0	0-0			
Led SDSU in Assists	0	0-0	0	0-0			
Multiple Three-Pointers	0	0-0	0	0-0			
One Turnover or Less	1	1-0	27	26-1			

Consecutive Games	Current	Long
Consecutive Games Played	-	5
Without Fouling Out	28	28*
Scoring A Point	1	2
At Least One Three-Pointer	1	1*
One Turnover or Less	1	26
* - Denotes an active streak		

RARNETT CAREER STATISTICS

DANI		ANLLN JIA																	
Year	G-GS	MinAvg.	FG-FGA	Pct.	3P-3PA	Pct.	FT-FTA	Pct.	OR	DR	Reb	Avg.	PF-D	AT	TO	BS	ST	Pts	Avg.
19-20	10-0	16-1.6	1-6	.167	0-1	.000	1-2	.500	0	0	0	0.0	5-0	2	2	0	1	3	0.3
20-21	8-0	17-2.1	2-3	.667	0-0	.000	0-0	.000	0	2	2	0.3	1-0	4	3	0	3	4	0.5
21-22	8-0	18-2.3	2-4	.500	0-0	.000	0-0	.000	1	1	2	0.3	0-0	1	1	0	1	4	0.5
22-23	2-0	15-7.5	1-4	.250	1-2	.500	0-0	.000	1	2	3	1.5	1-0	1	3	0	1	3	1.5
TOTAL	28-0	66-2.4	6-17	.353	1-3	.333	1-2	.500	2	5	7	0.3	7-0	8	9	0	6	14	0.5

	3
I UIIII	2

UIIIS	
Season	15 vs. Ohio State (11/21/22)
Career	16 vs. Boise State (3/12/22)
	16 vs. Georgetown (11/25/21)

I/CDOOII	12
Season	4 vs. Occidental (12/2/22)
	4 vs. UC Irvine (11/29/22)
Career	6 vs. Creighton (3/17/22)
	6 vs. New Mexico (1/31/22)
	6 vs. Colorado State (1/8/22)

<u>Assists</u>

Season	6 at Stanford (11/15/22)
	6 vs. Cal State Fullerton (11/7/22)
Career	6 at Stanford (11/15/22)
	6 vs. Cal State Fullerton (11/7/22)
	6 vs. Wyoming (1/28/21)

Field Goals

Season	6 vs. Ohio State (11/21/22)
Career	6 vs. Ohio State (11/21/22)
	6 vs. Georgetown (11/25/21)
	6 at Utah State (1/16/21)

Field Goals Attempted

12 vs. Ohio State (11/21/22) Season 14 vs. Southern California (11/26/21) Career

Three-Point Field Goals

2 vs. Occidental (12/2/22) Season 2 at Stanford (11/15/22)) 3 vs. Boise State (3/12/22) Career 3 vs. Georgetown (11/25/21)

Three-Point FG Attempted

Season	4 vs. Troy (12/5/22)
	4 vs. Cal State Fullerton (11/7/22)
Career	6 vs. Arizona State (11/18/21)

Free Throws

Season	3 vs. Arkansas (11/23/22) 3 at Stanford (11/15/22)
Career	5 vs. UC Riverside (11/9/21) 5 vs. Nevada (3/12/21)

Free Throws Attempted

Season	5 vs. Arkansas (11/23/22)
Career	7 vs. Nevada (3/12/21)
	7 at Fresno State (2/20/21)

Steals

Season	6 vs. Brigham Young (11/11/22)
Career	6 vs. Brigham Young (11/11/22)

Blocked Shots

Season	1 vs. UC Irvine (11/29/22)
	1 at Stanford (11/15/22)
Career	1 vs. UC Irvine (11/29/22)
	1 at Stanford (11/15/22)
	1 at Utah State (1/26/22)
	1 vs. Boise State (1/22/22)
	1 vs. Colorado State (1/8/22)
	1 vs. Long Beach State (11/30/21)
	1 vs. Pepperdine (12/6/20)

Minutes Played

31:20 vs. Ohio State (11/21/22) Season Career 35:16 at San Jose State (2/9/22)

LAMONT BUTLER

GUARD • 6-2 • 195 • JUNIOR - 2L MORENO VALLEY, CALIF. (RIVERSIDE POLY HIGH)

2021-22 Mountain West All-Defensive Team Paycom Wooden Legacy All-Tournament Team 2020-21

Mountain West Scholar-Athlete, Academic All-Mountain West

2022-23 GAME-RY-GAME STATISTICS

	202	2-23	GAM	C-D1-	GAN	IE STAT	וונו	US				
Opponent	GS	MP	FG	3FG	FT	O-D-R	PF	TP	A	TO	s	B
CAL STATE FULLERTON	*	23	5-10	1-4	0-0	0-3-3	3	11	6	1	4	0
BRIGHAM YOUNG	*	23	2-4	1-2	0-0	0-2-2	4	5	4	4	6	0
at Stanford	*	28	3-5	2-3	3-4	0-0-0	1	11	6	0	1	1
vs. Ohio State	*	31	6-12	1-3	2-2	0-2-2	2	15	3	0	1	0
vs. Arizona	*	25	2-8	0-2	0-0	0-0-0	4	4	1	5	1	0
<u>vs. Arkansas</u>	*	22	3-9	0-1	3-5	0-2-2	2	9	0	3	1	0
UC IRVINE	*	30	3-7	0-3	0-0	0-4-4	4	6	4	1	3	1
OCCIDENTAL	*	17	3-5	2-3	1-2	1-3-4	0	9	3	1	0	0
TROY	*	22	0-6	1-4	0-0	0-2-2	3	5	3	2	2	0
vs. Saint Mary's												
KENNESAW STATE												
UC SAN DIEGO												
AIR FORCE												
at UNLV												
at Wyoming												
NEVADA												
NEW MEXICO												
at Colorado State												
at Air Force												
UTAH STATE												
SAN JOSE STATE												
<u>at Nevada</u>												
BOISE STATE												
<u>at Utah State</u>												
UNLV												
at Fresno State												
COLORADO STATE												
at New Mexico												_
at Boise State												
WYOMING												

MISCELLANEOUS STATS/SAN DIEGO STATE RECORD

2022-	23 Season		Career	
Category	Games	SDSU W/L	Games	SDSU W/L
Double-Figure Scoring	3	3-0	15	12-3
Led SDSU in Scoring	0	0-0	2	1-1
Led SDSU in Rebounding	0	0-0	0	0-0
Led SDSU in Assists	2	2-0	10	9-1
Multiple Three-Pointers	2	2-0	9	6-3
Multiple Steals	3	3-0	23	20-3
One Turnover or Less	5	5-0	37	31-6

Consecutive Games	Current	Long
Consecutive Games Played	29	35
Scoring A Point	14	32
One Turnover or Less	-	5
* Donotos an activo stroak		

Trending

•

- The team is 49-15 in games in which he has played, and is 27-9 in his starts where he is averaging 7.6 points, 2.3 rebounds & 2.6 assists.
 - His 10 assists in the first two games of 2022-23 equals the best two game total in his collegiate career and equaled it in the second and third games of the campaign.
- Has begun 2022-23 with a career-best 1.76:1 assist-to-turnover & 1.12 steals-to-turnover ratios.
- In three games in the 2022 Mountain West tournament averaged 9.7 points on 52.9 percent shooting (9-of-17) and 2.3 assists.
- In two of the teams first three games recorded six assists and one or few turnovers.
- In 14 career neutral site games is shooting 42.2 percent from the field (38-of-90), including 37.5 from the bonus distance (12-of-32), while averaging 7.7 points, 1.6 rebs. & assists and 1.0 steals.

RIITIFR CARFER STATISTICS

DOIL		NEEN JIAI																	
Year	G-GS	MinAvg.	FG-FGA	Pct.	3P-3PA	Pct.	FT-FTA	Pct.	OR	DR	Reb	Avg.	PF-D	AT	TO	BS	ST	Pts	Avg.
20-21	28-2	349-12.4	40-101	.396	9-31	.290	32-48	.667	5	43	48	1.7	49-1	43	35	1	24	121	4.3
21-22	27-25	685-25.4	70-179	.391	23-70	.329	34-44	.773	11	46	57	2.1	67-1	57	53	4	46	197	7.3
<u>22-23</u>	9-9	219-24.3	29-66	.439	8-25	.320	9-13	.692	1	18	19	2.1	23-0	30	17	2	19	75	8.3
TOTAL	64-36	1,252-19.6	139-346	.402	40-126	.317	75-105	.714	17	107	124	1.9	139-2	130	105	7	89	393	6.1



Quick Hits

- A physical guard who can score from all three levels and is an elite defender.
- Was the only Aztec true freshman (2020-21) to start back-to-back games since Nathan Mensah • on March 15 & 16, 2019 and is just the third freshman in the last five seasons to start a game for SDSU (Matt Mitchell & Nathan Mensah).
- Is the 25th Aztec since the start of the 1999-00 season to finish a game with a 6:1 assists-to-turnover ratio (vs. Cal State Fullerton - 11/7/22) and if you include his 4 steals, he is one of two SDSU players, and the first since Deandre Moore vs. Wyoming on 3/1/01.
- Since the start of the Dutcher/Fisher era (1999-00) is just the second Aztec to have four steals & a 6:1 assist-to-turnover ratio in a game (also Deandre Moore vs. Wyoming on March 1, 2001). He did it in the season opener vs. Cal State Fullerton (11/7).

As a Junior (2022-23 Season)

MW Rankings: No. 5 in steals, No. 12 in assists-to-turnover, No. 15 in assists NCAA Rankings: No. 57 in steals per game, No. 63 in steals

- Scored 11 pts vs. Cal State Fullerton (11/7) with three boards and a aame-high 6 assists & 1 turnover and four steals. Since the start of the Dutcher/Fisher era (1999-00) he is just the second Aztec to have four steals and a 6:1 assist-to-turnover ratio in a game (also Deandre Moore vs. Wyoming on March 1, 2001).
- Back-to-back double digit scoring games for the first time this season, at Stanford (11/15) & vs. Ohio State (11/21), incl. a season-best 15 pts. vs. Ohio State, where he matched a career-high six FG.

As a Sophomore (2021-22 Season)

MW Rankings: No. 2 in steals NCAA Rankings: No. 104 in steals per game, No. 191 in steals

- In the first seven games, averaged 9.7 points on 45.8 percent shooting (22-of-48), 47.1 percent from distance (8-of-17) and 72.7 percent from the line (16-of-22), 2.1 rebounds and 2.0 assists, before a wrist injury sidelined him for 40 days.
- Led the team and was second in the Mountain West in steals (46).
- Scored a career-best 16 points (6-of-6 FG & 3-of-3 3FG) vs. Georgetown in the semifinal of the Paycom Wooden Legacy (the first SDSU player in 26 seasons to post a perfect night shooting from the field with at least six field goal attempts and at least three 3-point field goal attempts).

As A Freshman (2020-21 Season)

- Is the only player, regardless of class, to compile at least 13 points & five steals off the bench (at Utah State on 1/16/21) for SDSU in the last 26 years.
- Combine his 13 pts & 5 steals at Utah State & he is just the third San Diego State true freshman to have at least that many points and steals in a game since the start of the 1996-97 season (Kyle Spain & Richie Williams in 2005-06).
- Made his collegiate debut in the season opener vs. No. 22/21 UCLA (11/25).
- Was the only freshman on the roster to appear in all 28 aames and earned his first two starts at Air Force (1/22 & 1/24).
- His 13 pts at Utah State (1/16) are the most by a San Diego State true freshman since Matt Mitchell scored 17 points at Air Force on Feb. 21, 2018.

Points 8 vs. Occidental (12/2/22) Season Rebounds 3 vs. Occidental (12/2/22) Season

Assists 1 vs. Occidental (12/2/22) Season

Field Goals 3 vs. Occidental (12/2/22) Season

Field Goals Attempted 5 vs. Occidental (12/2/22) Season

Three-Point Field Goals Season

Three-Point FG Attempted Season

Free Throws 2 vs. Occidental (12/2/22) Season

Free Throws Attempted 2 vs. Occidental (12/2/22) Season

Steals Season

Blocked Shots

1 vs. Occidental (12/2/22) Season

Minutes Played

Season 13:54 vs. Occidental (12/2/22)



DEMARSHAY JOHNSON JR. 11

FORWARD • 6-10 • 235 • REDSHIRT FRESHMAN - HS OAKLAND, CALIF. (SALESIAN COLLEGE PREP)

Quick Hits

In four high school seasons, led his team to a 101-12 record, including a 37-0 mark in Tri-County Athletic League (TCAL) player.

As A Sophomore (2022-23 Season)

• Appeared in his first game as an Aztec playing 4 minutes vs. Cal State Fullerton (11/7). • Scored a season-high eight points in the win over Occidental (12/2), also added 3 rebs, a block

As A Freshman (2021-22 Season)

Utilized his redshirt season.

High School

and an assist.

- A 2021 graduate of Salesian College Prep in Richmond, California.
- A three-star recruit according to Rivals and 247Sports, who also had him rated as the No. 27 center in the nation. •
- The program won three TCAL championships and back-to-back (2017-18 & 2018-19) CIF North Coast Section Division III titles.
- As a sophomore earned honorable mention All-TCAL distinction as Salesian went 31-1, including 10-0 in league play.
- As a junior (2019-20) Salesian posted a 25-7 record, were TCAL champions with a 10-0 mark, • and reached the semifinals of the CIF North Coast Section Open Division playoffs.
- In each of his first three years, Salesian finished the season nationally ranked No. 16 (2017-18), • No. 14 (2018-19) and No. 31 (2019-20) according to maxpreps.com.
- Selected San Diego State among offers from UNLV, Pepperdine, and Cal Poly among others.

2022-23 GAME-BY-GAME STATISTICS

Opponent	GS	MP	FG	3FG	FT	O-D-R	PF	TP	A	TO	s	B
CAL STATE FULLERTON		4	0-0	0-0	0-0	0-0-0	1	0	0	0	0	0
BRIGHAM YOUNG		DNP										
at Stanford		DNP										
<u>vs. Ohio State</u>		DNP										
vs. Arizona		DNP										
vs. Arkansas		DNP										
UC IRVINE		DNP										
OCCIDENTAL		14	3-5	0-0	2-2	1-2-3	0	8	1	1	0	1
TROY		DNP										
vs. Saint Mary's												
KENNESAW STATE												
UC SAN DIEGO												
AIR FORCE												
at UNLV												_
at Wyoming												_
NEVADA												
NEW MEXICO												
at Colorado State												
at Air Force												
UTAH STATE												
SAN JOSE STATE												
at Nevada												
BOISE STATE												
<u>at Utah State</u>												
UNLV												
at Fresno State												
COLORADO STATE												
at New Mexico												
at Boise State												_
WYOMING									_			_

MISCELLANEOUS STATS/SAN DIEGO STATE RECORD

2022-	23 Season		Career	
Category	Games	SDSU W/L	Games	SDSU W/L
Double-Figure Scoring	0	0-0	0	0-0
15-Point Games	0	0-0	0	0-0
Double Figure Rebounds	0	0-0	0	0-0
Led SDSU in Scoring	0	0-0	0	0-0
Led SDSU in Rebounding	0	0-0	0	0-0
Led SDSU in Assists	0	0-0	0	0-0
Multiple Blocked Shots	0	0-0	0	0-0
One Turnover or Less	2	2-0	2	2-0

Consecutive Games	Current	Long
Consecutive Games Played	-	ī
Without Fouling Out	2	2*
Scoring A Point	1]*
At Least One Three-Pointer	-	
One Turnover or Less	1]*
* Demotes an active stand		

notes an active strea

JOHI	ISON J	R. CAREE	R STATIS	TICS															
Year	G-GS	MinAvg.	FG-FGA	Pct.	3P-3PA	Pct.	FT-FTA	Pct.	OR	DR	Reb	Avg.	PF-D	AT	TO	BS	ST	Pts	Avg.
22-23	2-0	18-9.0	3-5	.600	0-0	.000	2-2	1.000	1	2	3	1.5	1-0	1	1	1	0	8	4.0

I UIII J	
Season	21 vs. Arizona (11/22/22)
	21 vs. Brigham Young (11/11/22)
Career	39 vs. Abilene Christian (3/11/22)
Rebound	ds

Season	4 vs. Troy (12/5/22)
Career	8 vs. Utah Valley (1/12/22)*

Assists

Season	6 at Stanford (11/15/22)
Career	13 vs. Portland (12/30/20)*

Field Goals

Season	6 vs. Arizona (11/22/22)
	6 vs. Brigham Young (11/11/22)
	6 vs. Cal State Fullerton (11/7/22)
Career	12 vs. UC San Diego (12/12/21)*

Field Goals Attempted

16 vs. Arizona (11/22/22) Season 24 at Long Beach State (12/6/20)* Career

Three-Point Field Goals

4 vs. Cal State Fullerton (11/7/22) Season 5 at California Baptist (3/5/21)* Career 5 at Dixie State (2/6/21)* 5 at Long Beach State (12/6/20)*

Three-Point FG Attempted

7 vs. Arizona (11/22/22) Season 12 at California Baptist (3/5/21) * Career

Free Throws

8 vs. Arizona (11/22/22) Season Career 17 vs. Abilene Christian (3/11/22)*

Free Throws Attempted

9 vs. Arizona (11/22/22) Season Career 20 vs. Abilene Christian (3/11/22)*

Steals

Season	4 at Stanford (11/15/22)
Career	6 vs. UC San Diego (12/12/21)*
	6 vs. McNeese (12/1/21)*

Blocked Shots

Season 2 vs. CSUN (11/30/20)* Career

Minutes Played

35:46 vs. Troy (12/5/22) Season 42 at California Baptist (1/17/22) * Career

* - at Seattle U



12 • DARRION TRAMMELL (DAIRY-on trah-MEL)

GUARD • 5-10 • 175 • SENIOR - TR

MARIN CITY, CALIF. (ST. IGNATIUS HIGH/CITY COLLEGE OF SAN FRANCISCO/SEATTLE U)

NABC First Team All-District 6, First Team All-Western Athletic Conference (WAC), WAC All-Defensive Team, WAC All-Tournament Team 2020-21

NABC First Team All-District 6, First-Team All-WAC, WAC All-Newcomer Team, WAC All-Tournament Team, Two-Time WAC Player of the Week

Quick Hits

- Can play both point and shooting guard & score from all three levels.
- One of four players in Division I who totaled at least 539 points, dished out at least 157 assists and had a 1.73:1 assist-to-turnover ratio and if you add his 5-10 height to the mix, he is the only player to accomplish those statistics in 2021-22.
- Left Seattle U ranked on its career lists, No. 2 in free throw percentage (.840), No. 2 in steals average (2.3/g), No. 3 in assists average (5.1), No. 9 in steals (123) and No. 10 in scoring average (18.7 ppg).
- Named Mountain West Player of the Week (Nov. 14)

As a Senior (2022-23 Season)

MW rankings: No. 4 in steals, No. 7 in assist-to-turnover ratio, No. 9 in free throw percentage, No. 12 in assists, No. 16 in scoring

NCAA Rankings: No. 53 in steals per game

- Made his Aztec debut vs. Cal State Fullerton (11/7) & totaled a team-high 18 pts on 6-of-7 shoot ing, incl. 4-of-5 from behind the arc.
- Is the first Aztec to shoot at least .857 (6-of-7 FG) with a minimum 6 made field goals in an SDSL debut since the start of the 1996-97 season.
- Led the team with six assists and four steals at Stanford (11/15).
 - Matched a season-best w/ 21 pts. vs. Arizona (11/22).
- . Tallied 44 points (14.7 ppg.) over three games at the Maui Jim Maui Invitational.

As a Junior at Seattle U (2021-22 Season) WA

WAC Rankings: No. 1 in assists, No. 1 in assists per game, No. 1 in steals, No. 1 in steals per game, No.	
2 in free throws, No. 3 in free throw attempts, No. 5 in points, No. 5 in free-throw percentage, No. 5	at
in points per game, No. 6 in field goal attempts, No. 6 in minutes per game, No. 7 in field goals, No.	at
7 in field-goal percentage, No. 8 in assist-to-turnover ratio, No. 8 in minutes, No. 9 in 3-point field	W
qoal attempts	

NCAA Rankings: No. 5 in steals, No. 5 in steals per game, No. 19 in free throws, No. 33 in free throw attempts, No. 39 in assists per game, No. 45 in assists, No. 96 in points per game, No. 110 in points, No. 116 in free-throw percentage, No. 143 in field goal attempts, No. 177 in assist-to-turnover ratio

- Ranked as the 5th most productive pick and roll scorer in the nation (6.9 ppg) according to Synergy Sports.
- In the 21 games in which he made a minimum of four field goals, the team was 15-6, and in the 16 games in which he shot at least 40.0 percent from the floor, the Redhawks were 11-5.
- Reached double figure scoring in 28-of-31 games averaging 17.3 ppg (No. 5 in the WAC).
- Led the WAC in steals (78), assists (155) and assists per game.

As a Sophomore at Seattle U (2020-21 Season)

WAC Rankings: No. 1 in points, No. 1 in points per game, No. 1 in field goal attempts, No. 1 in goals, No. 1 in steals, No. 1 in steals per game, No. 1 in 3-point field goals, No. 1 in 3-point field goal attempts, No. 1 in free throw attempts, No. 1 in free throws, No. 1 in free-throw percentage, No. 1 in minutes, No. 2 in assists, No. 2 in assists per game, No. 2 in 3-point field goals per game, No. 2 in minutes per game, No. 3 in assist-to-turnover ratio, No. 6 in field goal percentage

NCAA Rankings: No. 17 in free throws, No. 19 in points per game, No. 33 in assists per game, No. 34 in free throw attempts, No. 36 in free-throw percentage, No. 38 in steals per game, No. 43 in points No. 47 in assists, No. 47 in minutes per game, No. 51 in steals, No. 56 in field goal attempts, No. 115 *- Denotes an activ in field goals

- Led the WAC (No. 19 nationally) in scoring at 20.5 ppg, reaching double figure scoring 21 times, including 11 games of 20 or more and three games of 30 or more points. Made at least three buckets in every contest, led by a single-game best 11 field goals at Dixie State (2/6) and also knocked down 10 baskets at Long Beach State (12/6) and at Dixie
- State (2/5). The two Dixie State games marked the sixth time since the start of the 2008-09 season that a Redhawk made 10 or more buckets in back-to-back games Ranked No. 33 nationally and No. 3 in the WAC in assists (5.3/g).
- . Led the conference and was No. 36 nationally with a 86.6 percent shooting mark from the line.

Trending

- Has 54 career games scoring at least 10 points and his team is 35-19 in those contests.
 - Knocked down at least one FG in the first 56 games of his collegiate career, a streak broken at Stanford (11/15).
- . In 10 career neutral site games, is avg. 17.9 points on 57-of-143 shooting (39.9 percent), incl. 53-of-68 from the line (77.9 percent), while grabbing 3.2 boards, and dishing out 3.7 assists.
- For his career, he has a 1.68:1 assist-to-turnover ratio on 308 dimes in 62 career games.
- Is the fourth active player in the nation to score at least 1,000 points, while shooting at least 40.0 percent from the floor, and dish out 300 assists since the start of the 2020-21 season.

TDAMMELL CADEED STATISTICS

IKAN		LAREER J	MALIDIN	.)													Τ.	· at Seattle	<u> </u>
Year	G-GS	MinAvg.	FG-FGA	Pct.	3P-3PA	Pct.	FT-FTA	Pct.	OR	DR	Reb	Avg.	PF-D	AT	TO	BS	ST	Pts	Avg.
20-21*	23-18	820-35.7	148-359	.412	46-132	.348	129-149	.866	14	73	87	3.8	57-2	123	79	6	45	471	20.5
21-22*	31-31	1036-33.5	162-403	.402	54-158	.342	161-196	.821	15	102	117	3.8	70-1	157	91	4	80	539	17.4
<u>22-23</u>	8-8	241-30.1	31-83	.373	11-35	.314	33-39	.846	1	18	19	2.4	17-0	28	13	0	17	106	13.31
TOTAL	62-57	2,098-33.8	341-845	.404	111-325	.342	323-384	.841	30	193	223	3.6	144-3	308	183	10	144	1,116	18.0

		2022	-23	GAM	E-BY-	GAM	e stat	ISTI	CS				
Ь	Opponent	GS	MP	FG	3FG	FT	O-D-R	PF	TP	A	TO	s	B
er	CAL STATE FULLERTON	*	24	6-7	4-5	2-2	0-2-2	1	18	1	2	3	0
1	BRIGHAM YOUNG	*	35	6-13	3-5	6-8	1-2-3	1	21	4	1	1	0
	at Stanford	*	29	0-5	0-2	6-7	0-3-3	3	6	6	1	4	0
s	<u>vs. Ohio State</u>	*	23	1-8	0-3	4-6	0-2-2	1	6	4	1	1	0
g	vs. Arizona	*	30	6-16	1-7	8-9	0-2-2	4	21	2	1	3	0
9	vs. Arkansas	*	34	5-13	1-4	2-2	0-2-2	0	13	2	2	2	0
	UC IRVINE	*	31	3-8	1-3	0-0	0-1-1	3	7	5	3	1	0
	OCCIDENTAL		INJ										_
	TROY	*	36	4-13	1-6	5-5	0-4-4	4	14	4	2	2	0
	vs. Saint Mary's												
,	KENNESAW STATE												_
-	UC SAN DIEGO												
	AIR FORCE												_
	at UNLV												
ŀ-	at Wyoming												
	NEVADA												
	NEW MEXICO												
U	at Colorado State												_
	at Air Force												
	UTAH STATE												
	SAN JOSE STATE												
	at Nevada												
	BOISE STATE												
	<u>at Utah State</u>												
	UNLV												
•	at Fresno State												
). r	COLORADO STATE												
5	at New Mexico												
).	at Boise State												
d	WYOMING												

2021-22

MISCELLANEOUS STATS/SAN DIEGO STATE & SEATTLE U RECORD

2022-2	23 Season		Career	
Category	Games	SDSU W/L	Games	SDSU/SU W/L
Double-Figure Scoring	5	3-2	54	35-19
15-Point Games	3	2-1	40	25-15
Double-Figure Assists	0	0-0	1	1-0
Double Doubles	0	0-0	1	1-0
Led TEAM in Scoring	2	0-1	28	16-12
Led TEAM in Rebounding	0	0-0	6	3-3
Led TEAM in Assists	7	5-2	55	35-20
Multiple Steals	5	3-2	38	22-16
One Turnover or Less	4	3-1	12	10-2

.

onsecutive Games	Current	Long
onsecutive Games Played	1	26
coring A Point	62	62*
ne Turnover or Less	-	2
- Denotes an artive streak		

	Double Doubles	0	0-0	1]-
	Led TEAM in Scoring	2	0-1	28	16-1
	Led TEAM in Rebounding	0	0-0	6	3-
	Led TEAM in Assists	7	5-2	55	35-2
in field	Multiple Steals	5	3-2	38	22-1
Inon hl	0 . İ	4	2.1	10	10

Consecutive Games	Current	Long
Consecutive Games Played	1	26
Scoring A Point	62	62*
One Turnover or Less	-	2

- Points
- 23 vs. Brigham Young (11/11/22) Season 23 vs. Brigham Young (11/11/22) Career

Rebounds

Season	6 vs. Brigham Young (11/11/22))
Career	8 at West Virginia (3/4/21)*
	8 at Iowa State (2/9/21)*
	8 at Kansas (3/4/20)*
	8 vs. Cleveland State (11/23/18)

Assists

Season	3 vs. UC Irvine (11/29/22)
	3 vs. Cal State Fullerton (11/7/22)
Career	3 vs. UC Irvine (11/29/22)
	3 vs. Cal State Fullerton (11/7/22)

Field Goals

Season	8 vs.	Brigham	Young	(11/11/22)
Career	8 vs.	Brigham	Young	(11/11/22)

Field Goals Attempted Season 16 vs. Brigham Young (11/11/22) Career 16 vs. Brigham Young (11/11/22)

Three-Point Field Goals

Seasor Career

Three-Point FG Attempter

Season	2 vs. Brigham Young (11/11/22)
Career	2 vs. Brigham Young (11/11/22)
	2 vs. Northwestern State (12/2/20)*

Free Throws

Season	7 vs. Brigham Young (11/11/22)
Career	12 vs. Purdue Ft. Wayne (11/11/18)+

Free Throws Attempter

Season	11 vs. Brigham Young (11/11/22)
Career	14 vs. Purdue Ft. Wayne (11/11/18)+

Steals

Season	3 vs. Arizona (11/22/22)
Career	3 vs. Arizona (11/22/22)
	3 vs. UC Irvine (11/21/19)*

Blocked Shots

1 vs. Ohio State (11/21/22) Season 1 vs. Brigham Young (11/11/22) 4 vs. Purdue Ft. Wayne (11/11/18)+ Career

Minutes Played

- 28:35 vs. Brigham Young (11/11/22) noznaZ 28:35 vs. Brigham Young (11/11/22) Career
- * at TCU

+ - at Ohio State

13 • JAEDON LEDEE (JAY-den)

FORWARD \bullet 6-9 \bullet 240 \bullet SENIOR - TR HOUSTON, TEXAS (THE KINKAID SCHOOL/OHIO STATE/TCU)

Quick Hits • First name is pronounced JAY-den.

Sat out the 2021-22 season due to NCAA transfer rules.

As a Senior (2022-23 Season)

- Scored 11 points and dished out a career-best 3 assists vs. Cal State Fullerton (11/7), in his first career game as an Aztec.
- Totaled 23 points vs. Brigham Young, a career-high, on 8-of-16 FGs, both also career-bests.
- Was an efficient 6-of-8 (.750) from the floor in a 14-point effort at Stanford (11/15), his third straight double digit scoring effort to start his Aztec career.
- As a Senior (2021-22 Season)
- Utilized his redshirt season

As a Junior at TCU (2020-21 Season)

- Played in 23 of the team's 26 games, including his first start for the Horned Frogs vs. Providence (12/9).
- Set career-highs in points, points per game, assists, rebounds, minutes, field goals, field goal attempts and field goal percentage.
- Totaled three double figure scoring games including a career-high 20 points at West Virginia (3/4). Ranked No. 5 on the team in points per game (5.8) despite playing fewer minutes than any of the
- top-9 regular players.
- Twice, at Iowa (2/9) & at Vest Virginia (3/4) equaled a career-best with 8 rebounds, among nine games of 5+ rebounds.
- 3.9 rebounds per game ranked No. 3 on the team & his 40 offensive boards were the second most among the Horned Frogs.
- Dished out a single-game high two assists against Oklahoma (12/6).
- In his most productive college game, went 7-of-10 from the floor, and 6-of-8 from the line with 8 rebounds in 19 minutes at West Virginia.

As a Sophomore at TCU (2019-20 Season)

- Played in all 30 games for the Horned Frogs.
- Made his TCU debut vs. Air Force (11/18) after transferring from Ohio State. .
- His .523 field goal percentage (23-of-44) ranked No. 2 on the squad.
 - 2.9 rebounds per game was 5th best on the team and tops among non-starters.
- Twice scored a season-high 11 points vs. Winthrop (12/11) & at Oklahoma (1/18).
- Had seven games of 5+ rebounds, including equaling his career-best 8 at Kansas (3/4).
- Attempted a season-high 10 free throws vs. Winthrop and sank a season-best 7 at Oklahoma.
- Totaled three steals vs. UC Irvine (11/21), a career-high.
- Played double-digit minutes in 17 games with a single-game high 24 vs. UC Irvine.
- In 12-of-14 games in which he attempted 2+ field goals, he shot at least 50 percent.

As a Freshman at Ohio State (2018-19 Season)

- Made his collegiate debut vs. Purdue Fort Wayne (11/11) and played in 26 games, making two starts.
- Averaged 3.0 points and 1.7 rebounds in 6.6 minutes per game.
- Reached double-figure scoring three times, including season-highs of 16 points vs. Purdue Fort Wayne (11/11) and at Purdue (3/2).
- Swatted a season-best 4 shots vs. Purdue Fort Wayne. .
- Grabbed a season-best 8 rebounds vs. Cleveland State. (11/23).
- Attempted & converted a season-high 14 and 12 free throws, respectively vs. Purdue Fort Wayne.

Trending

- Reached double figure scoring in three consecutive games (Cal State Fullerton to Stanford) for the first time in his career.
- In 34 games in which he grabs at least 4 rebounds, he averages 7.0 points on 73-of-135 shooting (.541) and 5.3 rebounds and is 5-0 in the last five games.
 - For his career, averages 14.3 points (48.5 FG percentage), 9.9 rebounds, 1.1 steals, 1.0 assists and 0.9 blocks per 40 minutes played.
- In three career neutral site games is averaging 5.7 points, 3.0 rebounds and 0.7 assists.

LEDEE	CARE	ER SIAIIS	lics														+ - at Ol	hio State	*- at TCU
Year	G-GS	MinAvg.	FG-FGA	Pct.	3P-3PA	Pct.	FT-FTA	Pct.	OR	DR	Reb	Avg.	PF-D	AT	TO	BS	ST	Pts	Avg.
18-19+	26-2	171-6.6	18-47	.383	0-3	.000	41-55	.745	18	27	45	1.7	27-0	6	12	6	3	77	3.0
19-20*	30-0	348-11.6	23-44	.523	0-0	.000	36-51	.706	45	41	86	2.9	75-2	3	14	12	13	82	2.7
20-21*	23-1	350-15.2	49-91	.538	0-4	.000	35-50	.700	40	50	90	3.9	48-0	6	12	3	7	133	5.8
<u>22-23</u>	9-0	160-17.8	26-57	.456	0-4	.000	24-33	.727	11	22	33	3.7	16-0	10	9	2	5	76	8.4
TOTAL	88-3	1029-11.7	116-239	.485	0-11	.000	136-189	.720	114	140	254	2.9	166-2	25	47	23	28	368	4.2

	2022	2-23	GAM	E-BY	-GAN	ie stat	ISTI	CS				
Opponent	GS	MP	FG	3FG	FT	O-D-R	PF	TP	A	T0	S	В
CAL STATE FULLERTON		18	4-9	0-1	3-6	1-3-4	1	11	3	1	1	0
BRIGHAM YOUNG		29	8-16	0-2	7-11	3-3-6	3	23	0	3	1	1
at Stanford		22	6-8	0-0	2-2	0-4-4	2	14	0	1	0	0
vs. Ohio State		21	2-6	0-0	2-2	1-4-5	2	6	1	1	0	1
vs. Arizona		15	1-7	0-0	3-4	1-2-3	2	5	1	1	3	0
<u>vs. Arkansas</u>		15	2-4	0-0	2-2	0-1-1	3	6	0	0	0	0
UC IRVINE		13	0-2	0-1	0-0	1-2-3	0	0	3	0	0	0
OCCIDENTAL		17	2-4	0-0	3-4	3-2-5	1	7	2	0	0	0
TROY		11	1-1	0-0	2-2	1-1-2	2	4	0	2	0	0
<u>vs. Saint Mary's</u>												
KENNESAW STATE												
UC SAN DIEGO												
AIR FORCE												
at UNLV												
at Wyoming												
NEVADA												
NEW MEXICO												
at Colorado State												
at Air Force												
UTAH STATE												
SAN JOSE STATE												
<u>at Nevada</u>												
BOISE STATE												
<u>at Utah State</u>												
UNLV												
at Fresno State												
COLORADO STATE												
at New Mexico												
at Boise State												
WYOMING												

MISCELLANEOUS STATS/OHIO STATE-TCU RECORD

2022-	23 Season		Career	SDSU/TCU/OSU
Category	Games	SDSU W/L	Games	W/L
Double-Figure Scoring	3	3-0	13	7-4
15-Point Games	1	1-0	4	2-2
Led TEAM in Scoring	2	2-0	4	2-2
Led TEAM in Rebounding	1	1-0	7	3-4
Led TEAM in Assists	0	0-0	0	0-0
Multiple Blocked Shots	0	0-0	4	4-0
Multiple Steals	1	0-1	5	4-1
One Turnover or Less	7	5-2	76	39-37

onsecutive Games	Current	Long
onsecutive Games Played	32	32*
Vithout Fouling Out	40	40*
coring A Point	2	22
t Least One Three-Pointer	-	
ne Turnover or Less	-	23
- Denotes an artive streak		

3 vs. Occidental (12/2/22)
3 vs. Cal State Fullerton (11/7/22)
6 vs. Wyoming (1/30/21)

Rebounds

2 vs. Occidental (12/2/22) Season 2 vs. Occidental (12/2/22) Career 2 at Air Force (1/24/21)

Assists Season

Career

Field Goals

1 vs. Occidental (12/2/22) Season 1 vs. Cal State Fullerton (11/7/22) Career 2 vs. Wyoming (1/30/21) 2 at Air Force (1/24/21)

Field Goals Attempted

2 vs. Occidental (12/2/22) Career 3 vs. Long Beach State (11/30/21) 3 at Air Force (1/24/21)

Three-Point Field Goals

Season	1 vs. Occidental (12/2/22)
	1 vs. Cal State Fullerton (11/7/22)
Career	1 vs. Occidental (12/2/22)
	1 vs. Cal State Fullerton (11/7/22)

Three-Point FG Attempted

2 vs. Occidental (12/2/22)
2 vs. Occidental (12/2/22)
2 vs. Long Beach State (11/30/21)

Free Throws

Season Career 2 vs. Wyoming (1/30/21)

Free Throws Attempted

beason	
Career	2 vs. Wyoming (1/30/21)
	2 at Air Force (1/24/21)

Steals

Season Career 1 vs. Long Beach State (11/30/21) 1 vs. Georgetown (11/25/21)

Blocked Shots

euson			
Career	1 vs.	UNLV	(1/24/22

Minutes Played

TOTAL

Season	5:08 vs. Occidental (12/2/22)
Career	5:08 vs. Occidental (12/2/22)



14 • CADE ALGER (AL-ier)

Opponent CAL STATE FULLERTON

BRIGHAM YOUNG

at Stanford

vs. Ohio State

vs. Arizona

vs. Arkansas

UC IRVINE

TROY

OCCIDENTAL

vs. Saint Mary's

KENNESAW STATE

UC SAN DIEGO

AIR FORCE at UNLV

at Wyoming

at Air Force UTAH STATE SAN JOSE STATE

<u>at Nevada</u> BOISE STATE

at Utah State UNLV

at Fresno State

at Boise State

WYOMING

COLORADO STATE at New Mexico

at Colorado State

NEVADA NEW MEXICO

FORWARD \bullet 6-9 \bullet 195 \bullet JUNIOR - SQ OAKDALE, CALIF. (RIPON CHRISTIAN HIGH/SEATTLE U)

Quick Hits

 A non-scholarship player who has appeared in 17 games (16-1) in his three seasons as an Aztec. • His .833 field goal percentage (5-of-6), without minimums applied, was the highest on the squad in 2020-21.

As a Junior (2022-23 Season)

- Knocked down his first career 3-pointer vs. Cal State Fullerton (11/7).
- Scored his second career 3-pointer vs. Occidental, and hauled in 2 rebounds vs. Occidental (12/2).

As a Sophomore (2021-22 Season)

- Appeared in seven games and played a total of 15 minutes, all of the bench.
- Sank 2-of-8 field goal attempts.
- Set single-season bests with a block vs. UNLV (1/24) and two steals, one each vs. Georgetown (11/25) and Long Beach State (11/30).
- Attempted the first three 3-pointers of his career, including a single-game high two vs. Long Beach State.

As a Redshirt Freshman (2020-21 Season)

- Made his collegiate debut vs. UC Irvine (11/27). .
- Saw a season-high 3:44 of action vs. St. Katherine (12/2). •
- Recorded his first collegiate points at Air Force (1/22).
- Scored four points and grabbed the first two rebounds of his career at Air Force (1/24).
- Went 2-of-2 from the floor & the line against Wyoming (1/30) to set a career-high w/ 6 pts. •
- Scored in back-to-back games (at Air Force 1/22 & 1/24) for the first time in his college career. .
- . Five consecutive appearances (Jan. 22 at Air Force-to-Feb. 8 vs. San Jose State) are a career-high.

As a Freshman at Seattle U (2019-20 Season)

Utilized his redshirt season.

High School

- A graduate of Ripon (Calif.) Christian High School.
- As a senior averaged 18.0 points, 13.2 rebounds and 3.0 assists (according to MaxPreps.com) and finished his career with more than 1,000 points.
- Led his team to a 20-11 record, 10-2 in Trans Valley League (TVL) play, and a berth in the CIF state tournament in 2018-19 and a two-time first-team All-TVL selection.
- In his senior year (2018-19) was named a first-team Front Row Preps All-Region and CalHiSports. com All-State performer as well as D5 Scholar Athlete of the Year.
- As a junior, led team to the CIF Sac-Joaquin Division 6 Section championship, was named Modesto Bee All-District Team and earned the CIF Sac-Joaquin Sportsmanship Award.
- Named team MVP as a sophomore and senior.

INI INJ INJ INJ 5 1-2 1-2 0-0 0-2-2 1 3 0 0 DNP

MP GS

DNP

DNP

2

MISCELLANEOUS STATS/SAN DIEGO STATE RECORD

	/			
2022-	23 Season		Career	
Category	Games	SDSU W/L	Games	SDSU W/L
Double-Figure Scoring	0	0-0	0	0-0
15-Point Games	0	0-0	0	0-0
Led SDSU in Scoring	0	0-0	0	0-0
Led SDSU in Rebounding	0	0-0	0	0-0
Led SDSU in Assists	0	0-0	0	0-0
Multiple Three-Pointers	0	0-0	0	0-0
One Turnover or Less	2	2-0	17	16-1

Consecutive Games	Current	Long
Consecutive Games Played	-	5
Without Fouling Out	17	17*
Scoring A Point	3	3*
At Least One Three-Pointer	2	2*
One Turnover or Less	17	17*

ALGER CAREER STATISTICS G-(Year 20-21 8-21-22 7-22-23 2

<u>n van</u>	LLN JIAII																
G-GS	MinAvg.	FG-FGA	Pct.	3P-3PA	Pct.	FT-FTA	Pct.	OR	DR	Reb	Avg.	PF-D	AT	TO	BS	ST	Pts
8-0	17-2.1	5-6	.833	0-0	.000	3-5	.600	2	0	2	0.3	1-0	0	1	0	0	13
7-0	15-2.1	2-8	.250	0-3	.000	0-0	.000	0	2	2	0.3	1-0	0	1	1	2	4
2-0	7-3.5	2-3	.667	2-3	.667	0-0	.000	0	2	2	1.0	1-0	0	0	0	0	6
17-0	39-2.3	9-17	.529	2-6	.333	3-5	.600	2	4	6	0.4	3-0	0	2	1	2	23

2020-21 Academic All-Mountain West

Avg.

1.6

0.6

3.0

1.4

2022-23 GAME-BY-GAME STATISTICS

FG 3FG FT O-D-R PF TP A TO S

1-1 1-1 0-0 0-0-0 0 3 0 0 0

Points

Season	23 vs. Arkansas (11/23/22)
Career	30 at Wyoming (2/28/22)

Rebounds

7 vs. Arkansas (11/23/22) Season 10 - 4x; last vs. Fresno State (3/3/22) Career

Assists

8 vs. Occidental (12/2/22) Season 8 vs. Occidental (12/2/22) Career

Field Goals

9 vs. Arkansas (11/23/22) Season Career 10 - 4x; last at Wyoming (2/28/22)

Field Goals Attempted

20 vs. Arkansas (11/23/22) Season 21 vs. Arizona State (12/3/20)* Career

Three-Point Field Goals

4 vs. Ohio State (11/21/22) Season Career 5 - 7x; last at Wyoming (2/28/22)

Three-Point FG Attempted

7 vs. Arkansas (11/23/22) Season 9 - 4x; last at Wyoming (2/28/22) Career

1100 11	10113
Season	4 - 3x; last vs. Troy (12/5/22)
Career	11 - 2x; last at Nevada (3/5/22)

Free Throws Attempted

Season	5 vs. Arkansas (11/23/22)
Career	12 at Nevada (3/5/22)

Steals

3 vs. Arkansas (11/23/22) Season Career 4 vs. Colorado (3/13/19)*

Blocked Shots

1 at Stanford (11/15/22) Season 2 - 2x; last vs. San Francisco (12/5/18)* Career

Minutes Played

Season	35:29 vs. Arkansas (11/23/22)
Career	42 vs. Washington (2/27/20)*

*-at California

IN THE SDSU RECORD BOOK

CAREER

Free Throw Percentage No. 13 - .7917

SINGLE SEASON

Field Goal Attempts No. 14 - 425 (2021-22)

Points

No. 15 - 542 (2021-22)

Points, Rebounds & Assists No. 18 - 801 (2021-22)

Field Goals No. 21 - 186 (2021-22)

3-Point Field Goals

No. 21 - 57 (2021-22)

3-Point Field Goal Percentage No. 21 - .401 (2021-22)

NDADIEV CADEED CTATICTICS

<u>BKA</u>	DLEY (/	<u>AKEEK SIA</u>	AIISTICS													*-(nt Califor	nia	
Year	G-GS	MinAvg.	FG-FGA	Pct.	3P-3PA	Pct.	FT-FTA	Pct.	OR	DR	Reb	Avg.	PF-D	AT	TO	BS	ST	Pts	Avg.
18-19*	31-19	879-28.0	109-264	.412	50-106	.472	69-87	.763	28	84	112	3.4	84-3	63	58	11	27	337	10.4
19-20*	32-30	1062-33.2	181-414	.437	66-172	.384	131-151	.868	22	136	158	4.9	89-3	49	75	7	15	559	17.5
20-21*	22-19	665-30.2	130-286	.455	40-110	.364	96-117	.821	23	79	102	4.6	59-2	37	61	4	8	396	18.0
21-22	32-32	1007-31.5	186-425	.438	57-142	.401	113-145	.779	28	146	174	5.4	74-0	84	85	7	33	542	16.9
<u>22-23</u>	9-9	230-25.6	39-98	.398	11-35	.314	20-23	.870	7	31	38	4.2	18-1	18	15	1	6	109	12.1
TOTAL	126-109	3,845-30.5	644-1486	.433	224-565	.396	428-522	.820	108	476	584	4.6	324-9	252	294	30	89	1,940	15.4



from the bonus distance (minimum 142 shot attempts).

Dished out a career-high eight assists vs. Occidental (12/2).

field goal percentage, No. 12 in defensive rebounding, No. 14 in rebounding

points, No. 124 in free throws, No. 129 in field goals, No. 132 in free throw attempts

One of three Aztecs to start all 32 games and played at least 30 minutes in 23 contests.

Led the team in scoring 18 times (14-4), in assists 13 times (8-5) & rebounds nine times (7-2).

percent from the floor, 40.1 percent from the bonus distance, 77.9 percent from the line.

One of six players in the nation to average 16.9 points and 5.4 rebounds, while shooting 43.8

One of two players in the nation, who in a minimum of 15 home games, averaged 18.2 points

while shooting at least 48.2 percent from the floor (with a minimum of 195 shot attempts) and 46.4 percent (on a minimum of 69 3-point attempts)... and is the only Division I player returning

Pac-12 Rankings: No. 3 in scoring, No. 8 in free throw percentage, No. 9 in 3-point field goals, No. 24

NCAA Rankings (top-200): No. 66 in points per game, No. 78 in free throws, No. 114 in free throw percentage, No. 115 in free throw attempts, No. 145 in points, No. 198 in field goal percentage

Pac-12 Rankings: No. 2 in free throw percentage, No. 5 in scoring, No. 7 in 3-point field goals, No. 8

NCAA Rankings (top-200): No. 81 in points, No. 84 in free throws, No. 98 in points per game, No. 115

in field goal attempts, No. 144 in field goals, No. 161 in free throw attempts, No. 162 in minutes, No.

In his last five neutral site games averaging 15.8 pts, 5.2 rebs, 1.4 assists.

In 24 career games with at least four FTA without a miss, his team is 16-8.

line, and grab 4.6 rebounds per game.

line with a minimum of four attempts.

As a Senior (2022-23 Season)

Arkansas (11/23).

•

(2/28).

over UC Irvine (11/29).

As a Senior (2021-22 Season)

in 2022-23 with those stats.

in 3-point field goal percentage

Trendina

.

As a Junior at California (2020-21 Season)

As a Sophomore at California (2019-20 Season)

169 in 3-point field goals, No. 195 in field goal percentage

in minutes. No. 10 in 3-point field aval percentage

at least .396 from 3-point range.

Is utilizing the extra year of eligibility offered by the NCAA due to the COVID-19 pandemic.

Had a season-best five rebounds & hit his first 3-pointer of the season at Stanford (11/15).

Quick Hits

MATT BRADLEY

GUARD • 6-4 • 220 • SENIOR - 1L SAN BERNARDINO, CALIF. (WASATCH ACADEMY (UTAH)/CALIFORNIA)

2021-22

Second-Team NABC All-District 17 Mountain West Newcomer of the Year (coaches & media), First-Team All-MW (coaches) Second-Team All-MW (media), MW All-Tournament Team, Two-Time MW Player of the Week ESPN National Player of the Week (March 7), NCAA March Madness Player of the Week (Match 7)

2022-23 GAME-BY-GAME STATISTICS MP FG 3FG FT O-D-R PF TP A TO S Opponent CAL STATE FULLERTON In 2021-22, was one of nine in the nation and the second Aztec, since the start of the 1996-97 23 2-7 0-2 4-4 2-2-4 season, to shoot at least 43.8 percent from the field (minimum 425 shots attempts), 40.1 percent BRIGHAM YOUNG 29 3-16 0-1 0-0 1-3-4 0 6 22 3-10 1-5 0-0 at Stanford 0-5-5 <u>vs. Ohio State</u> 18 6-11 4-6 2-2 1-0-1 In 2020-21, was one of just five players in Division I to average 18.0 points per game, while 5 18 Λ vs. Arizona 22 1-8 0-2 3-4 0-3-3 0 2 0 shooting at least .455 from the field, .364 from the bonus distance, a minimum of .821 from the vs. Arkansas 35 9-20 1-7 4-5 0-7-7 UC IRVINE 24 5-12 1-3 3-4 2-4-6 1 14 4 OCCIDENTAL 24 3-4 3-4 0-0 0-4-4 9 0 8 30 7-10 1-3 4-4 1-3-4 TROY 19 vs. Saint Mary's Was 4-of-4 FTs vs. Cal State Fullerton (11/7), the 23rd time in his career he was perfect from the KENNESAW STATE UC SAN DIEGO AIR FORCE at UNLV Posted his first two double digit scoring games vs. Ohio State (11/21) & a season-best 23 pts vs. at Wyoming NEVADA NEW MEXICO Scored in double digits for the third time in his last four games when he scored 14 points in the win at Colorado State at Air Force UTAH STATE SAN JOSE STATE <u>at Nevada</u> BOISE STATE <u>MW Rankings:</u> No. 6 in free throw percentage, No. 8 in 3-point field goals, No. 9 in scoring, No. 11 in at Utah State UNLV <u>at Fresno Stat</u>e NCAA Rankings (top-200): No. 104 in points per game, No. 105 in field goal attempts, No. 107 in COLORADO STATE at New Mexico at Boise State WYOMING Became the 37th Aztec to score at least 30 points in a game when he totaled 30 at Wyoming

MISCELLANEOUS STATS/CAL & SAN DIEGO STATE RECORD

2022-	23 Season		Career	
Category	Games	SDSU W/L	Games	SDSU/Cal W/L
Double-Figure Scoring	4	3-1	101	48-53
15-Point Games	3	2-1	65	34-31
Double-Figure Rebounds	0	0-0	4	2-2
Double Dobules	0	0-0	4	2-2
Led TEAM in Scoring	3	2-1	65	31-34
Led TEAM in Rebounding	2	1-1	22	12-10
Led TEAM in Assists	1	1-0	31	18-13
Multiple Three-Pointers	2	2-0	67	33-34
Multiple Assists	4	4-0	70	38-32
Multiple Steals	1	0-1	18	9-9
One Turnover or Less	4	3-1	42	18-24

Consecutive Games	Current	Long
Consecutive Games Played	53	70
Without Fouling Out	5	35
Scoring A Point	107	107*
At Least One Three-Pointer	4	20
* - Denotes an active streak		

<u>As a Freshman at California (2018-19 Season)</u>
<u>Pac-12 Rankings:</u> No. 1 in 3-point field goal percentage, No. 10 in free throw percentage
Tranding

The only active player in Division I, whose first collegiate season was in 2018-19, who has at least 1,940 points, 584 rebounds and has shot at least 1.433 from both the field and

His 81 points in three games from Feb. 4-9, 2022 are the most in a three-game stretch for an Aztec since Jamaal Franklin scored 84 from Feb. 25-to-March 3, 2012.

SEASON HIGHS

 Points

 Season
 8 vs. Occidental (12/2/22)

 Rebounds
 Season
 1 vs. Occidental (12/2/22)

Assists

Season 6 vs. Occidental (12/2/22)

 Field Goals

 Season
 3 vs. Occidental (12/2/22)

Field Goals Attempted Season 9 vs. Occidental (12/2/22)

Three-Point Field Goals Season 2 vs. Occidental (12/2/22)

Three-Point FG Attempted Season 7 vs. Occidental (12/2/22)

Free Throws Season

Free Throws Attempted Season

Steals

Season 1 vs. Occidental (12/2/22)

Blocked Shots Season

Minutes Played

Season 19:35 vs. Occidental (12/2/22)



21 • MILES BYRD

GUARD • 6-7 • 175 • FRESHMAN - HS STOCKTON, CALIF. (LINCOLN HIGH)

<u>Quick Hits</u>

 A four-star prospect according to 247Sports.com who was rated, at the time of his signing, the No. 89 recruit nationally, the No. 20 shooting guard and No. 10 overall in California.

<u>As a Freshman (2022-23)</u>

Collegiate debut came vs Cal State Fullerton (11/7) where he knocked down his first FG attempt.
 Scored a season-high eight points, incl. a season-best two 3-pointers, and dished out a season-high six assists vs. Occidental (12/2).

<u>High School</u>

- A 2022 graduate of Lincoln High School in Stockton, California.
- A four-star prospect according to 247Sports.com who was rated, at the time of his signing, the No. 89 recruit nationally, the No. 20 shooting guard and No. 10 overall in California.
- In his senior campaign he averaged 17.2 points, 5.2 rebounds, 3.3 assists, 2.8 steals and 1.2 blocks according to MaxPreps.
- As a senior was a McDonald's All-American nominee, named first team All-Northern California by MaxPreps, first-team all-state by CalHiSports and the SacHiSports Winter Player of the Year, TCAL co-Most Valuable Player of the Year.
- In three varsity seasons, according to MaxPreps, his teams went 58-11, including 26-4 in Tri-City Athletic League (TCAL) action and, as a senior, won the TCAL title for the first time since 2018 and its first playoff game since 2013.
- He led the program to the state playoffs for the first time since 1982.
- In the classroom, earned inclusion on the West team of the All-Academic All-America Game as a senior and was an honor roll designee in six of his eight high school semesters
- In a shortened junior campaign, due to COVID, he averaged 16.8 points, 6.8 rebounds 3.5 assists, 3.5 steals and 2.2 blocks
- Chose San Diego State over the likes of Villanova, Washington, Minnesota, Saint Mary's, and Colorado State among others.

2022-23 GAME-BY-GAME STATISTICS

Opponent	GS	MP	FG	3FG	FT	O-D-R	PF	TP	A	TO	s	B
CAL STATE FULLERTON		3	1-1	0-0	0-0	0-0-0	0	2	0	0	0	0
BRIGHAM YOUNG		DNP										
at Stanford		DNP										
<u>vs. Ohio State</u>		INJ										
vs. Arizona		INJ										
<u>vs. Arkansas</u>		INJ										
UC IRVINE		INJ										
OCCIDENTAL		20	3-9	2-7	0-0	0-1-1	0	8	6	3	1	0
TROY		DNP										
<u>vs. Saint Mary's</u>												
KENNESAW STATE												
UC SAN DIEGO												
AIR FORCE												_
at UNLV												
at Wyoming												
NEVADA												
NEW MEXICO												
at Colorado State												_
at Air Force												
UTAH STATE												
SAN JOSE STATE												
at Nevada												
BOISE STATE												_
<u>at Utah State</u>												
UNLV												_
at Fresno State												
COLORADO STATE												
at New Mexico												_
at Boise State												_
WYOMING												

MISCELLANEOUS STATS/SAN DIEGO STATE RECORD

2022-	23 Season		Career			
Category	Games	SDSU W/L	Games	SDSU W/L		
Double-Figure Scoring	0	0-0	0	0-0		
15-Point Games	0	0-0	0	0-0		
Led SDSU in Scoring	0	0-0	0	0-0		
Led SDSU in Rebounding	0	0-0	0	0-0		
Led SDSU in Assists	0	0-0	0	0-0		
Multiple Three-Pointers	1	1-0	1	1-0		
One Turnover or Less	1	1-0	1	1-0		

onsecutive	Gamos	Current	Lona
DIIZECOLIAG	Guilles	Correin	LUIIQ

6

Consecutive Games Played		1
Without Fouling Out	2	2*
Scoring A Point	2	2*
At Least One Three-Pointer	1]*
One Turnover or Less	-	1
* - Denotes an active streak		

BYRD CAREER STATISTICS Min.-Avg. 3P-3PA FT-FTA Ävg. Avg. Year G-GS FG-FGA Pct. Pct. Pct. OR DR PF-D AT то BS ST Pts Reb 22-23 2-0 23-11.5 4-10 .400 2-7 .286 0-0 .000 0 1 1 0.5 0-0 6 3 ٥ 1 10 5.0

SEASON HIGHS

Points Season 4 vs. Occidental (12/2/22)

 Rebounds

 Season
 8 vs. Occidental (12/2/22)

Assists Season 3 vs. Occidental (12/2/22)

Field Goals Season 2 vs. Occidental (12/2/22)

Field Goals Attempted Season 5 vs. Occidental (12/2/22)

Three-Point Field Goals Season

Three-Point FG Attempted Season 2 vs. Cal State Fullerton (11/7/22)

Free Throws Season

Free Throws Attempted Season 2 vs. Occidental (12/2/22)

Steals Season

Blocked Shots

Season 1 vs. Occidental (12/2/22)

Minutes Played Season 24:58 vs. Occidental (12/2/22)



25 • ELIJAH SAUNDERS

FORWARD • 6-8 • 240 • FRESHMAN - HS Phoenix, Ariz. (Sunnyslope High)

Quick Hits

 A four-star prospect by 247Sports.com who was ranked No. 115 at his position nationally and No. 23 at power forward and No. 8 in Arizona.

As a Freshman (2022-23)

- Made his collegiate debut vs. Cal State Fullerton (11/7) playing nine minutes.
 Scored his first collegiate points vs. Occidental (12/2) also hauled in a game h
- Scored his first collegiate points vs. Occidental (12/2), also hauled in a game-best eight rebounds and recorded three assists.

<u>High School</u>

- A 2022 graduate of Sunnyslope High School in Phoenix, Arizona.
- As a senior, averaged 22.3 points, 8.4 rebounds, and 2.4 assists per game according to MaxPreps and had 11 double doubles.
- Physically is ready to play immediately and can score from all three levels.
- In three seasons at Sunnyslope, according to MaxPreps, his teams went 69-10, including 23-3 in league play & never finished worse than second place and won the 2021 6A state championship and 2021-22 6A Southwest title finishing ranked No. 6 in the state.
- The Arizona Republic honored him with inclusion on its All-Arizona team following both his junior and senior campaigns.
- Chose San Diego State over the likes of Miami, Notre Dame, South Carolina, St. John's and Virginia, and multiple teams in the Mountain West.

2022-23 GAME-BY-GAME STATISTICS

Opponent	GS	MP	FG	3FG	FT	O-D-R	PF	TP	A	TO	S	B
CAL STATE FULLERTON		9	0-2	0-2	0-0	0-0-0	1	0	0	1	0	0
BRIGHAM YOUNG		DNP										
at Stanford		DNP										
vs. Ohio State		DNP										
vs. Arizona		4	0-2	0-1	0-0	0-0-0	1	0	0	0	0	0
vs. Arkansas		DNP										
UC IRVINE		DNP										
OCCIDENTAL		25	2-5	0-1	0-2	3-5-8	0	4	3	2	0	_1
TROY		3	0-0	0-0	0-0	0-1-1	0	0	0	1	0	0
vs. Saint Mary's												
KENNESAW STATE												
UC SAN DIEGO												
AIR FORCE												
at UNLV												_
at Wyoming												
NEVADA												
NEW MEXICO												
at Colorado State												
at Air Force												
UTAH STATE												_
SAN JOSE STATE												
at Nevada												
BOISE STATE												
at Utah State												_
UNLV												_
at Fresno State												_
COLORADO STATE												
at New Mexico												
at Boise State												
WYOMING												

MISCELLANEOUS STATS/SAN DIEGO STATE RECORD

2022-	23 Season		Career	
Category	Games	SDSU W/L	Games	SDSU W/L
Double-Figure Scoring	0	0-0	0	0-0
15-Point Games	0	0-0	0	0-0
Led SDSU in Scoring	0	0-0	0	0-0
Led SDSU in Rebounding	1	1-0	1	1-0
Led SDSU in Assists	0	0-0	0	0-0
Multiple Three-Pointers	0	0-0	0	0-0
One Turnover or Less	3	2-1	3	2-1

Consecutive Games	Current	Long
Consecutive Games Played	2	2*
Without Fouling Out	4	4*
Scoring A Point	-]*
At Least One Three-Pointer	-	
One Turnover or Less	1	2
* - Denotes an active streak		

SAU	NDERS	CAREER S	TATISTIC	S															
Year	G-GS	MinAvg.	FG-FGA	Pct.	3P-3PA	Pct.	FT-FTA	Pct.	OR	DR	Reb	Avg.	PF-D	AT	TO	BS	ST	Pts	Avg.
22-23	4-0	41-10.3	2-9	.222	0-4	.000	0-2	.000	3	6	9	2.3	2-0	3	4	1	0	4	1.0

Point:

18 vs. UC Irvine (11/29/22) Season 19 vs. UC San Diego (12/22/21) Career Rebounds

10 vs. Brigham Young (11/11/22) Season Career 15 at Arizona State (12/10/20)

Assists 2 vs. Troy (12/5/22) Season

4 vs. San José State (3/2/19) Career

Field Goals 7 vs. UC Irvine (11/29/22) Season Career 9 vs. UC San Diego (12/22/21)

Field Goals Attempted

11 vs. UC Irvine (11/29/22) Season 14 at UNLV (1/1/22) Career

Three-Point Field Goals

Season

Career 1 vs. Arizona State (11/18/21)

<u>Three-Point FG Attempted</u>

Season 2 at Arizona State (12/10/20) Career

Free Throws

6 vs. Brigham Young (11/11/22) Season 8 vs. Nevada (1/7/21) Career

Free Throws Attempted

8 vs. Brigham Young (11/11/22) Season 12 at Brigham Young (11/12/21) Career

Steals

4 vs. Brigham Young (11/11/22) Season 5 vs. New Mexico (1/31/22) Career

Blocked Shots

4 vs. Ohio State (11/21/22) Season Career 6 vs. Saint Mary's (12/22/20)

Minutes Played

30:38 vs. Troy (12/5/22) Season 34:12 vs. Utah State (2/15/22) Career

IN THE SDSU RECORD BOOK

CAREER

Blocked Shots No. 3 - 184

Field Goal Percentage No. 8 - .5467

Rebounds

No. 7 - 722

Conference Victories

No. T-15 - 40 Starts

No. 13 - 101 Games

No. 17 - 116

SINGLE SEASON

Blocked Shots

No. 6 - 71 (2021-22)

Field Goal Percentage No. 13 - .578 (2020-21)

FRESHMAN

Blocked Shots

No. 4 - 39

Rebounds

No. 8 - 187

	1001
	1 SAL
	SC
_	

NATHAN MENSAH (MFN-suh)

FORWARD • 6-10 • 230 • SENIOR - 4L

LABADI, ACCRA, GHANA (FINDLEY PREP (NEV.))

Mountain West Defensive Player of the Year. Mountain West All-Defensive Team. Third-Team All-Mountain West 2020-21

Honorable Mention All-Mountain West, Mountain West All-Defensive Team, Dr. Jim Malik Academic Achievement

Quick Hits

- Utilizing the extra year of eligibility offered by the NCAA due to the COVID-19 pandemic.
- Entered the season with 171 career blocks (No. 3 on the program's career list), currently at 180. Is 16 blocks from becoming the second player in program history to achieve 800 points, 700 rebounds and 200 blocked shots (also: Leonard Allen - 1982-85).
- One of two active Division I players who have amassed at least 800 points, 722 rebounds, 184 blocks and hit a 3-pointer & the only one playing for the school where he started his college career.

As a Senior (2022-23 Season)

MW Rankings: No. 2 in blocks, No. 10 in offensive rebounds, No. 13 in rebounds, No. 15 in steals NCAA Rankings: No. 79 in blocks, No. 88 in blocks per gam

- Totaled 10 points, on 5-of-6 from the floor, and grabbed 6 rebounds vs. Cal State Fullerton (11/7). 14-point, 10 rebound double double vs. Brigham Young (11/11) is his first of the campaign and
- seventh of his career.
- Posted a season-high 18 points off of 7-11 (63.6%) shooting from the floor in the win over UC Irvine (11/29).

As a Senior (2021-22 Season)

MW Rankings: No. 1 in blocks, No. 5 in offensive rebs, No. 7 in rebounds, No. 11 in defensive rebounds, No. 15 in steals.

NCAA Rankings: No. 26 in blocks, No. 30 in blocks per game, No. 146 in offensive rebounds per game, No. 166 in rebounds, No. 168 in rebounds per game, No. 304 in defensive rebounds per game Was one of five players nationally who are 6-10 or taller to block at least 71 shots and make at

- least one 3-pointer.
- Against Long Beach State (11/30) grabbed 11 rebounds without scoring a point and became the only Aztec to grab double digit boards without appearing in the scoring column, since the start of the 1996-97 season.
- Six of his 15 career double-digit rebounding games came in 2021-22.
- Equaled a career-high with seven offensive boards vs. Boise State (3/12) in the championship agme of the Mountain West tournament.
- Recorded a block in 30-of-32 appearances & had at least two blocks in 22 contests (SDSU was 16-6 in those games).

As a Junior (2020-21 Season)

MW Rankings: 3rd in blocks, 9th in offensive rebounds, 9th in rebounds, 14th in defensive rebounds <u>NCAA Rankings:</u> 64th in blocks, 97th in blocks per game, 170th in rebounds, 251st in offensive rebounds per game, 314th in rebounds per game, 333rd in double doubles

- Led the team in field goal percentage, offensive, defensive and overall rebounds, and blocks. •
 - Recorded his fifth and sixth career double doubles.
- Was one of three players in Div. I, to record at least 18 points, 13 rebounds and 6 blocks in a game and had the best shooting .889 (8-of-9 FGs) & free throw percentage 1.000 (2-of-2).
- Had nine games with multiple blocks including a career-high six vs. Saint Mary's (12/22).

As A Sophomore (2019-20 Season)

- Despite the limited number of games his 22 blocks would have still ranked ninth in the MW and extrapolated out to 32 games, he would have led the league with 54
- Shot a team-leading 61.7 percent (37-of-60), regardless of the number of games played.

As a Freshman (2018-19 Season)

- MW Rankings: 5th in blocks, 10th in offensive rebounds, 16th in rebounds.
- 187 rebounds and a team-leading 39 blocks rank eighth and fourth, respectively, in SDSU's Division I freshman record book.
- Shot a team-high .541 (72-of-133) from the floor; the only player to shoot over .500 with a minimum of 100 shot attempts.
- Scored a season-high 16 points on 7-of-7 shooting against New Mexico, equaling a MW & Viejas Arena single-game field goal percentage record.

Trending

- Only Aztec, since 1996-97, to shoot 100 percent with a minimum 3 FGA and 7 rebounds in a game. Has done it three times incl. vs. Arizona (11/21).
- Has at least one block in 45 of his last 50 games, including two or more in 26 of those 45 outings.
- Has shot at least 50.0 percent in 8-of-9 games this season & for his career, when he shoots at least 40.0 percent, SDSU is 66-20.
- . In seven career double doubles, averages 13.9 points on 65.5 percent shooting (38-of-58) and 11.7 boards, and the Aztecs are 6-1 in those contests.
- After a medical issue in 2019-20 which cost him the last 19 games of the season, has played in 69 straight, the most among Aztecs who have only played for SDSU in his career.

MENCAL CADEED CTATICTICS

IVIEIN	JAN CA	<u>ANEEN JIA</u>																	
Year	G-GS	MinAvg.	FG-FGA	Pct.	3P-3PA	Pct.	FT-FTA	Pct.	OR	DR	Reb	Avg.	PF-D	AT	TO	BS	ST	Pts	Avg.
18-19	34-20	642-18.9	72-133	.541	0-0	.000	46-65	.708	80	107	187	5.5	94-4	20	22	39	9	190	5.6
19-20	13-13	263-20.2	37-60	.617	0-0	.000	16-25	.640	27	62	89	6.8	30-0	4	14	22	10	90	6.9
20-21	28-27	600-21.4	88-152	.579	0-3	.000	51-85	.600	56	114	170	6.1	75-2	16	32	39	16	227	8.1
21-22	32-32	791-24.7	92-191	.482	1-4	.250	40-75	.533	76	145	221	6.9	89-4	20	40	71	27	225	7.0
<u>22-23</u>	9-9	197-21.9	27-42	.643	0-0	.000	14-21	.667	18	37	55	6.1	18-1	5	10	12	11	68	7.6
TOTAL	116-101	2,494-21.5	316-578	.547	1-7	.143	167-271	.616	257	465	722	6.2	306-11	65	118	184	73	800	6.9

	2022	2-23	GAM	E-BY-	GAN	ie stat	ISTI	CS				
Opponent	GS	MP	FG	3FG	FT	O-D-R	PF	TP	A	T0	s	B
CAL STATE FULLERTON	*	23	5-6	0-0	0-0	1-5-6	3	10	0	0	1	1
BRIGHAM YOUNG	*	28	4-6	0-0	6-8	4-6-10	2	14	1	1	4	3
at Stanford	*	22	1-2	0-0	0-1	1-5-6	2	2	0	3	0	0
<u>vs. Ohio State</u>	*	23	1-3	0-0	0-0	2-3-5	2	2	0	1	0	4
vs. Arizona	*	24	3-3	0-0	3-4	3-4-7	2	9	0	0	2	1
vs. Arkansas	*	11	1-2	0-0	0-0	1-3-4	5	2	1	2	1	0
UC IRVINE	*	26	7-11	0-0	4-6	1-5-6	2	18	0	2	1	2
OCCIDENTAL	*	9	2-4	0-0	0-0	1-1-2	0	4	1	0	1	1
TROY	*	31	3-5	0-0	1-2	4-5-9	0	7	2	1	1	1
vs. Saint Mary's												
KENNESAW STATE												
UC SAN DIEGO												
AIR FORCE												
at UNLV												
at Wyoming												
NEVADA												
NEW MEXICO												
at Colorado State												
at Air Force												
UTAH STATE												
SAN JOSE STATE												
at Nevada												
BOISE STATE												
<u>at Utah State</u>												
UNLV												
at Fresno State												
COLORADO STATE												
at New Mexico												_
at Boise State												
WYOMING												

2021-22

Award, Aztec Scholar-Athlete

MISCELLANFOUS STATS/SAN DIEGO STATE RECORD

2022-23 Season		Career		
Category	Games	SDSU W/L	Games	SDSU W/L
Double-Figure Scoring	3	3-0	30	25-5
15-Point Games	1	1-0	8	7-1
10-Rebounding Games	1	1-0	16	14-2
Double-Doubles	1	1-0	7	6-1
Led SDSU in Scoring	1	1-0	9	5-4
Led SDSU in Rebounding	7	6-1	48	37-11
Led SDSU in Assists	0	0-0	1	1-0
One Turnover or Less	6	5-1	86	62-24

Consecutive Games	Current	Long
Double-Figure Scoring	-	4
Double-Figure Rebounding	-	2
Consecutive Games Played	69	69*
Without Fouling Out	3	24
Scoring A Point	9	33
With A Block	3	24
One Turnover or Less	2	15

* - Denotes an active strea

Points

Season 8 vs. Troy (12/5/22) Career 14 at Air Force (1/22/21)

Rebounds

5 vs. Troy (12/5/22) Season 8 at Colorado State (2/4/22) Career 8 vs. Colorado State (1/8/22) 8 at UNLV (1/1/22)

Assist

Season	2 vs. Ohio State (11/21/22)
	2 at Stanford (11/15/22)
Career	3 vs. Colorado State (1/8/22)
	3 vs. Pepperdine (12/6/20)
	3 at UNLV (3/14/19)
	3 at Utah State (2/26/19)
	3 at Colorado State (2/12/19)

Quick Hits

.

•

.

•

•

.

.

•

•

•

.

equal.

Trending

•

•

career-hest

from the line.

at Colorado State (2/4).

As a Junior (2020-21 Season)

As a Sophomore (2019-20 Season

As a Freshman (2018-19 Season)

Limited to 20 games, including earning his first seven career starts. Averaged 4.2 points and 2.3 rebounds in 13.9 minutes per game. Shot 33-of-68 (48.5 percent), 2-of-13 from distance, & 15-of-31 from the line.

five offensive boards vs. San Jose State (2/8).

Due to injury was limited to 22 games, all off the bench.

Is playing a career-high 16.4 minutes per game in 2022-23.

Field Goals

4 vs. Troy (12/5/22) Season Career 5 at Air Force (1/22/21)

Field Goals Attempted

5 vs. Troy (12/5/22) Season Career 9 vs. UCLA (11/25/20) 9 at Brigham Young (11/9/19)

Three-Point Field Goals

Seasor Career 1 - 8x; last: vs. Colorado St. (3/11/22)

Three-Point FG Attempted

Season	1 vs. Arizona (11/22/22)
	1 vs. Brigham Young (11/11/22)
Career	3 vs. Pepperdine (12/6/20)

Free Throws

Season	2 vs. Ohio State (11/21/22)
Career	4 at Air Force (1/22/21) 4 vs. UC Irvine (11/27/20)
	4 vs. Brown (12/29/18)

Free Throws Attempted

Season	2 vs. Arkansas (11/23/22)
	2 vs. Ohio State (11/21/22)
	2 vs. Brigham Young (11/11/22)
	2 vs. Cal State Fullerton (11/7/22)
Career	8 vs. UC Irvine (11/27/20)

Steals

3 at Stanford (11/15/22) Season 4 at UNLV (1/1/22) Career 4 at Colorado State (2/12/19)

Blocked Shots

1 vs. Arkansas (11/23/22) Season Career 2 - 8x; last: at Wyoming (2/28/22)

Minutes Played

Season	28:09 vs. Arkansas (11/23/22)
Career	30:34 vs. Creighton (3/17/22)
Cureer	30.34 VS. Creigilion (3/17/22)

IN THE SDSU RECORD BOOK

<u>CAREER</u>

Victories No. 18 - 77

Conference Victories No. T-15 - 40

ADOD CAREER STATISTICS

ANVI		<u>len Jiaiij</u>																	
Year	G-GS	MinAvg.	FG-FGA	Pct.	3P-3PA	Pct.	FT-FTA	Pct.	OR	DR	Reb	Avg.	PF-D	AT	TO	BS	ST	Pts	Avg.
18-19	31-0	453-14.6	37-83	.446	3-15	.200	19-31	.613	34	49	83	2.7	48-1	30	26	18	17	96	3.1
19-20	22-0	218-9.9	32-64	.500	0-6	.000	5-8	.625	26	24	50	2.3	23-0	8	13	5	8	69	3.1
20-21	20-7	278-13.9	33-68	.485	2-13	.154	15-31	.484	30	16	46	2.3	45-0	13	18	3	14	83	4.2
21-22	25-0	375-15.0	37-81	.457	3-9	.333	11-25	.440	39	43	82	3.3	36-0	13	21	7	25	88	3.5
<u>22-23</u>	8-0	131-16.4	18-24	.750	0-2	.000	3-8	.375	8	15	23	2.9	17-0	7	5	1	7	39	4.9
TOTAL	106-7	1,455-13.7	157-320	.491	8-45	.178	53-103	.515	137	147	284	2.7	169-1	71	83	34	71	375	3.5

For his career per 40 minutes played, averages 10.3 points, 7.8 rebounds, 2.0 steals, 2.0 assists and 0.9 blocks.

When he grabs at least one offensive rebound, the Aztecs are 53-19, and when he has two or more offensive boards, SDSU has a 29-8 record.

Has shot .500 or better in 7-of-8 appearances this season and in 51 career games is 41-10 when he shoots at least .500 from the field.



Is utilizing the extra year of eligibility offered by the NCAA due to the COVID-19 pandemic.

Snatched 39 offensive boards, a single-season high, and his 82 total rebounds was one off his

Set a career-high at UNLV (1/1) with 8 rebounds and then matched it vs. Colorado State (1/8), &

In 9-of-20 games, totaled more offensive than defensive boards, including a season and career-high

Scored a career-high 14 points at Air Force (1/22) where he went 5-of-5 from the floor and 4-of-6

In 11-of-22 games he had either more offensive than defensive rebounds or the two stats were

Enjoyed two games in double figure scoring; vs. Brown (11 pts.) and vs. New Mexico (10 pts.)

For the second consecutive season grabbed more offensive (30) than defensive rebounds (16).

The only Aztec to record more offensive rebounds (26) than defensive boards (24).

Season-best two blocks came versus Utah State, in the MW championship game (3/7).

Had at least one offensive rebound in 10-of-11 games to finish the season.

Had 83 rebounds in just 453 minutes this season (7.3 rebounds per 40 minutes).

33 • AGUEK AROP (ah-GWOOK ah-ROPE)

FORWARD \bullet 6-6 \bullet 220 \bullet SENIOR - 4L OMAHA, NEB. (OMAHA SOUTH HIGH)

2022-23 GAME-BY-GAME STATISTICS

•	Is utilizing the extra year ot eligibility ottered by the NCAA due to the COVID-19 pandemic.												
	Generally does not practice, to limit wear and tear on his body.	Opponent	GS	MP	FG	3FG	FT	O-D-R	PF	TP	A TO	S	B
		CAL STATE FULLERTON		10	1-1	0-0	0-2	0-1-1	2	2	0 1	1	0
	In 60-of-106 career games, his defensive boards are fewer than or equal to his offensive rebounds.	BRIGHAM YOUNG		16	1-3	0-1	0-2	1-3-4	2	2	1 0	1	0
	When he totals more offensive than defensive boards in a game (32 times), SDSU is 26-6 and in	at Stanford		12	3-3		0-0	0-0-0	4	6	2 1	3	0
	games where his offensive rebounds are greater than or equal his defensive numbers (59 times)	vs. Ohio State		17	2-3		2-2	1-3-4	1	6	2 1	1	0
	SDSU is 47-12.	vs. Arizona		18	3-4		0-0	1-2-3	1	6	0 1	0	0
		<u>vs. Arkansas</u>		28	3-3	0-0		1-2-3	4	7	1 0	<u> </u>	<u> </u>
	Grabbed 95 offensive rebounds in 869 minutes in the previous three seasons, an average of 4.4	UC IRVINE		12	1-2	0-0	0-0	1-2-3	1	2	0 0) ()	0
	offensive boards per 40 minutes played.	OCCIDENTAL		DNP									_
	In the previous three years has pulled down more offensive (95) than defensive rebounds (83).	TROY		20	4-5	0-0	0-0	3-2-5	2	8			
		vs. Saint Mary's											—
	Does all the little things that don't end up in the box score, but are needed to win games.	KENNESAW STATE											-
		AIR FORCE											—
٩s	a Senior (2022-23 Season)	at UNLV											—
	In 10 minutes vs. Cal State Fullerton (11/7) scored 2 pts, grabbed a rebound & had a steal.	at Wyomina											_
	1/5	NEVADA											_
	Against Brigham Young, became the third Aztec on the roster to play in at least 100 career games	NEW MEXICO											-
	for SDSU.	at Colorado State											_
	Picked up a then season-best six points on 3-of-3 shooting from the floor vs. Stanford (11/15).	at Air Force									-	-	_
	Against Arkansas (11/23) scored a season-best 7 pts, the 5th time (4-1) in his career where he shot	UTAH STATE											_
	3	SAN JOSE STATE											_
	100 percent in a game w/ a minimum of 3 FGA.	at Nevada											_
		BOISE STATE											_
١.	a Senior (2021-22 Season)	<u>at Utah State</u>											_
		UNLV											_
M	<u>V Rankings:</u> No. 10 in offensive rebounds	at Fresno State											_
	Appeared in 24 games, the most since he played in 31 as a freshman.	COLORADO STATE											_
	Matched single-season bests for field goals (37) and 3-pointers (3) and set a new career-high with	at New Mexico											_
		at Boise State											_
	25 steals.	WYOMING											_
	Control of a first the second of the second birds and birds and a second s												

MISCELLANEOUS STATS/SAN DIEGO STATE RECORD

2022-	23 Season		Career	
Category	Games	SDSU W/L	Games	SDSU W/L
Double-Figure Scoring	0	0-0	5	4-1
15-Point Games	0	0-0	0	0-0
Led SDSU in Scoring	0	0-0	0	0-0
Led SDSU in Rebounding	1	1-0	5	3-2
Led SDSU in Assists	0	0-0	3	2-1
Multiple Steals	1	1-0	14	8-6
One Turnover or Less	7	5-2	84	60-24

Consecutive Games	Current	Long
Consecutive Games Played	12	17
Without Fouling Out	103	103*
Scoring A Point	11	16
One Turnover or Less	9	12
* - Denotes an active streak		



GAME 1 San Diego State 80 Cal State Fullerton 57

Nov. 7, 2022 | San Diego, Calif. Viejas Arena | Att: 11,923

SAN DIEGO - Darrion Trammell hit three 3-pointers during a 29-10 run to open the second half and finished with 18 points for No. 19 San Diego State, which beat Cal State Fullerton 80-57 Monday night to begin one of the most eagerly anticipated seasons in school history.

Fellow newcomer Jaedon LeDee and Lamont Butler scored 11 points apiece and Nathan Mensah had 10 for the Aztecs, who won their 10th straight opener and their 17th in 18 seasons.

Vincent Lee scored 11 and Jalen Harris 10 for the Titans, the defending Big West Conference champions.

SDSU was the preseason pick to win the Mountain West Conference and Trammell was selected preseason newcomer of the year.

"I just play basketball," Trammell said. "All the accolades are nice but I came here to win. I have bigger things on my mind, tournament dreams. I'm all about the team."

Trammell made a 3-pointer to open the game. The Titans stayed close throughout the first half and the Aztecs made only two shots in the last five minutes to lead 32-25 at halftime.

But SDSU came to life in the opening minutes of the second half. Trammell hit a 3 and Keshad Johnson and Matt Bradley had slam dunks for a 44-29 lead that prompted the Titans to call a timeout. SDSU continued to pour it on with two more 3-pointers from Trammell and 3s from Butler and Micah Parrish. The Aztecs pushed the lead to 61-35 with 11:25 to go.

"We can wear teams down," Trammell said. "We've got a very deep team. Everyone has their own thing that they do. That's definitely going to carry us deep all year."

San Diego State coach Brian Dutcher said the Aztecs had too many turnovers in the first half so he called more set plays in the second half to get them into a pattern.

"I don't want to do that. I want to run, I want to play free and I want them to make better decisions on the break," Dutcher said. "I think that will come as the season goes on.

Cal State Ful		3FG	FT	R	F	TP	A	TO	S	B	MP
Lee *	3-5	0-0	5-6	5	3	11	2	1	0	1	27
<u>Harris</u> *	5-11	0-2	0-1	0	3	10	1	4	1	0	26
Jones *	2-8	2-5	3-3	2	3	9	0	4	0	0	31
<u>Wrightsell Jr. *</u>	3-10	0-6	2-2	3	2	8	1	5	0	0	28
<u>San Antonio</u> *	1-2	0-0	0-0	3	5	2	1	1	0	0	27
Eaton	2-4	0-1	0-0	3	1	4	1	1	1	0	14
Wade	1-4	0-2	1-1	7	1	3	0	1	0	2	22
Bastian	1-1	0-0	1-2	1	1	3	0	0	2	0	9
Doumbia	0-0	0-0	1-2	1	1	1	0	1	1	0	4
Carper	2-6	2-6	0-0	1	0	6	0	0	1	0	<u>9</u> 3
Blackmore	0-0	0-0	0-0	0	0	0	0	0	0	0	3
TEAM				5				0			
Totals	20-51	4-22	13-17	31	20	57	6	18	6	3	200
San Diego St	ate FG	3FG	FT	R	F	TP	A	TO	s	В	MP
Johnson *	1-4	0-1	2-4	3	1	4	2	1	0	0	17
Mensah *	5-6	0-0	0-0	6	3	10	0	0	1	1	23
Butler *	5-10	1-4	0-0	3	3	11	6	1	4	0	23
Trammell *	6-7	4-5	2-2	2	1	18	1	2	3	0	24
Bradley *	2-7	0-2	4-4	4	2	8	2	1	1	0	23
LeDee	4-9	0-1	3-6	4	1	11	3	1	1	0	18
Seiko	1-1	1-1	3-3	1	1	6	1	0	0	0	16
Parrish	1-3	1-1	2-2	0	0	5	2	1	1	0	21
Arop	1-1	0-0	0-2	1	2	2	0	1	1	0	10
Saunders	0-2	0-2	0-0	0	1	0	0	1	0	0	9
Byrd	1-1	0-0	0-0	0	0	2	0	0	0	0	<u>9</u> 3
Barnett	0-0	0-0	0-0	1	0	0	1	2	0	0	4
Johnson Jr.	0-0	0-0	0-0	0	1	0	0	0	0	0	
Alger	1-1	1-1	0-0	0	0	3	0	0	0	0	2
Ty. Broughton	0-0	0-0	0-0	0	0	0	0	1	0	0	4 2 2 2 2
Tr. Broughton	0-0	0-0	0-0	0	0	0	0	0	0	0	2
TEAM				5				0			
Totals	28-52	8-18	16-23	30	16	80	18	12	12	1	200

Halftime: San Diego State 32, Cal State Fullerton 25. FG%: San Diego State 42.3, Cal State Fullerton 40.7. 3FG%: San Diego State 25.0, Cal State Fullerton 0.0. FT%: Cal State Fullerton 100, San Diego State 66.7. Officials: John Higgins, Mike Reed, Tommy Johnson. Technicals: none.



GAME 2 San Diego State 82 Brigham Young 75

Nov. 11, 2022 | San Diego, Calif. Viejas Arena | Att.: 12,414

SAN DIEGO - Jaedon LaDee scored 26 points and Darrion Trammell added 21 to help No. 19 San Diego State beat rival BYU 82-75 on Friday night.

2022-23 RECAPS AND BOX SCORES

San Diego State led by two with 2 minutes left when Trammell hit a 3-pointer with the shot clock winding down to almost zero. BYU then respond to get back within two with 83 seconds left.

LaDee sealed the game with a layup that gave the Aztecs a fivepoint lead.

Spencer Johnson scored 17 points and Rudi Williams added 15 for BYU.

After a lackluster opening half, the Aztecs turned up their offense in the back-and-forth second half, but were unable to solve BYU's aggressive defense until the final minutes.

"I don't know if it was poetry, but it was hard-fought basketball," said Aztecs coach Brian Dutcher. "We've worn teams down in the first couple of games. We continue to play hard, even though we don't play great all the time. We just made enough plays to get a win today."

For BYU, San Diego State proved to be "a different animal" than Idaho State, the Cougars' season-opening opponent last Monday, reflecting Pope's post-game warning to his team after that tight five-point win.

Last Monday, when San Diego State opened its season with a convincing 80-57 win at home over Cal State Fullerton, 14 of its roster players saw action. That wasn't the case against BYU, as Dutcher went with his core starting lineup, with only four subs coming off the bench.

The Aztecs more than lived up to their preseason billing as a Top 20 team, which gave their raucous 2,500-strong student cheering section known as "The Show" plenty to cheer and jeer about.

Despite the loss, the Cougars retain a 50-26 overall advantage against SDSU. A year from now, the two teams are scheduled to meet in a non-conference game after BYU's move to the Big 12, ending 11 seasons in the WCC.

Friday night's first half ended with BYU holding a 4-point lead, 40-36 lead.

BIG PICTURE

San Diego State: The Aztecs are widely favored to win the league title again under sixth-year coach Brian Dutcher.

Brigham You	ng FG	3FG	FT	R	F	TP	Α	TO	S	В	MP
George *	4-7	2-3	1-1	6	4	11	2	2	1	0	30
Traore *	5-6	0-0	4-4	4	4	14	1	2	0	1	24
Robinson *	2-10	1-7	0-0	3	5	5	0	1	0	1	20
Williams *	6-12	1-5	2-4	4	1	15	3	8	3	0	29
Johnson *	7-11	3-5	0-0	7	2	17	1	2	0	0	33
Waterman	0-1	0-0	1-2	1	3	1	0	0	0	0	10
Ally Atiki	1-5	0-0	1-3	4	2	3	0	0	0	2	16
Stewart	1-6	1-5	1-2	1	3	4	1	1	1	0	12
Hall	1-2	0-0	0-0	1	2	2	2	4	0	0	15
Saunders	1-1	1-1	0-0	3	0	3	0	0	0	0	11
TEAM				3				0			
Totals	28-61	9-26	10-16	37	26	75	10	20	5	4	200
San Diego St	ate FG	3FG	FT	R	F	TP	A	TO	s	В	MP
Johnson *		0-0	0-0	2	2	4	0	0	0	0	7
Mensah *	4-6	0-0	6-8	10	2	14	1	1	4	3	28
Butler *	2-4	1-2	0-0	2	4	5	4	4	6	0	23
Trammell *	6-13	3-5	6-8	3	1	21	4	1	1	0	35
Bradley *	3-16	0-1	0-0	4	2	6	2	0	0	0	29
Seiko	0-1	0-1	0-0	2	3	0	1	0	0	0	16
LeDee	8-16	0-2	7-11	6	3	23	0	3	1	1	29
Parrish	0-3	0-2	7-8	2	0	7	2	1	3	0	19
Arop	1-3	0-1	0-2	4	2	2	1	0	1	0	16
TEAM				4	_			0			
Totals	26-65	4-14	26-37	39	19	82	15	10	16	4	200

Halftime: Brigham Young 40, San Diego State 36. FG%: Brigham Young 45.9, San Diego State 40.0. 3FG%: Brigham Young 34.6, San Diego State 28.6. FT%: San Diego State 70.3, Brigham Young 62.5. Officials: David Hall, Randy McCall, Verne Harris. Technicals: none.



GAME 3 San Diego State 74 Stanford 62

Nov. 15, 2022 | Stanford, Calif. Maples Pavilion | Att.: 3,945

STANFORD, Calif. — Jaedon LeDee scored 10 of his 14 points in the first half and No. 17 San Diego State beat Stanford for the first time, 74-62 on Tuesday night.

The Aztecs (3-0) never trailed to improve to 1-4 in the series. "We play pretty hard against anybody we play," San Diego State coach Brian Dutcher said. "I told them that we're on a really hard five-game stretch — BYU at home, Stanford at home and then three in Maui. Let's see how we do, if we're ready for that kind of challenge."

Lamont Butler had 11 points and six assists and Keshad Johnson added 11 points for the Aztecs.

Spencer Jones led Stanford (1-2) with 15 points, six rebounds and three blocks. Harrison Ingram had 11 points.

"We knew coming in it would be a battle and we'd have to play our A game to be able to get there," Stanford coach Jerod Haase said. "I don't think we played our A game but I also think that they certainly deserve a lot of credit for playing really well."

San Diego State had a 10-0 run early to open a 17-5 advantage and led by 17 in the first half.

Stanford closed the half on a 6-0 spurt to cut it to 41-30. The Cardinal later had a 10-2 run to get within six with 10:10 remaining, but the Aztecs answered with a 16-6 surge to put it out of reach.

"We kind of jumped on them in that first half a little bit and then they kind of fought back, as I thought," LeDee said. "We knew that they were going to fight back. They're at home. They're talented. It's just a little adversity for us. But we just kept wearing them down."

San Diego State scored 21 points off 17 Stanford turnovers. The Aztecs shot 51% from the field, making 8 of 21 3-point attempts. "I was most pleased that our point guards had 12 assists and one turnover," Dutcher said. "That kind of play from the point guard position will get you wins."

BIG PICTURE

The Aztecs were victorious in their first road game of the season, fighting off every Stanford run in the second half. San Diego State displayed its depth and balance offensively, along with its usual tenacious defense. The Aztecs showed why they were picked first in the preseason Mountain West poll.

San Diego	Sto	nte FG	3FG	FT	R	F	TP	Α	TO	S	В	MP
Johnson	*	5-8	1-3	0-1	2	1	11	0	1	1	0	24
Mensah	*	1-2	0-0	0-1	6	2	2	0	3	0	0	22
Butler	*	3-5	2-3	3-4	0	3	11	6	0	1	1	28
Trammell	*	0-5	0-2	6-7	3	6	6	6	1	4	0	29
Bradley	*	3-10	1-5	0-0	5	4	7	0	2	0	1	22
Seiko		2-3	2-3	2-2	3	1	8	1	1	0	0	22
Parrish		3-7	2-5	1-1	2	4	9	0	0	0	0	18
LeDee		6-8	0-0	2-2	4	2	14	0	1	0	0	22
Arop		3-3	0-0	0-0	0	4	6	2	1	3	0	12
TEAM					2				1			
Totals		26-51	8-21	14-18	27	21	74	15	11	9	2	200
		FG	3FG	FT	R	F	-					
Stanford												
							TP	<u>A</u>	<u>T0</u>	<u>s</u>	B	MP
Keefe	*	3-5	0-0	3-5	4	2	9	0	2	0	0	24
	*	3-5 3-5	0-0 0-2	3-5 3-4	4	2	9 9	0 1	2 3	0	0	24 28
Keefe Angel Ingram	*	3-5	0-0	3-5	4 4 4	2	9	0	2 3 3	0	0	24 28 32
Keefe Angel	*	3-5 3-5	0-0 0-2	3-5 3-4	4	2 2 5 4	9 9	0 1	2 3	0	0	24 28
Keefe Angel Ingram	*	3-5 3-5 4-9	0-0 0-2 1-3	3-5 3-4 2-2	4 4 4	2 2 5	9 9 11	0 1 2	2 3 3	0 0 0	0 0 1	24 28 32
<u>Keefe</u> Angel Ingram O'Connell	*	3-5 3-5 4-9 0-2	0-0 0-2 1-3 0-2	3-5 3-4 2-2 1-2	4 4 4 2	2 2 5 4	9 9 11 1	0 1 2 1	2 3 3 2	0 0 0 1	0 0 1 0	24 28 32 22
Keefe Angel Ingram O'Connell Jones	*	3-5 3-5 4-9 0-2 0-4	0-0 0-2 1-3 0-2 0-1	3-5 3-4 2-2 1-2 0-1	4 4 4 2 3	2 2 5 4 3	9 9 11 1 0	0 1 2 1 3	2 3 3 2 2	0 0 0 1 1	0 0 1 0 0	24 28 32 22 27
Keefe Angel Ingram O'Connell Jones Silva	*	3-5 3-5 4-9 0-2 0-4 2-5	0-0 0-2 1-3 0-2 0-1 0-1	3-5 3-4 2-2 1-2 0-1 1-1	4 4 4 2 3 0	2 2 5 4 3 3	9 9 11 1 0 5	0 1 2 1 3 2	2 3 3 2 2 2 2	0 0 1 1 0	0 0 1 0 0 0	24 28 32 22 27 16
Keefe Angel Ingram O'Connell Jones Silva Jones	*	3-5 3-5 4-9 0-2 0-4 2-5 4-15	0-0 0-2 1-3 0-2 0-1 0-1 2-7	3-5 3-4 2-2 1-2 0-1 1-1 5-7	4 4 4 2 3 0 6	2 2 5 4 3 3 1	9 9 11 1 0 5 15	0 1 2 1 3 2 1	2 3 2 2 2 2 0	0 0 1 1 0 1	0 0 1 0 0 0 3	24 28 32 22 27 16 26
Keefe Angel Ingram O'Connell Jones Silva Jones Raynaud	*	3-5 3-5 4-9 0-2 0-4 2-5 4-15 3-5	0-0 0-2 1-3 0-2 0-1 0-1 2-7 0-1	3-5 3-4 2-2 1-2 0-1 1-1 5-7 1-2	4 4 4 2 3 0 6 3	2 2 5 4 3 3 1 1	9 9 11 1 0 5 15 7	0 1 2 1 3 2 1 0	2 3 2 2 2 2 0 1	0 0 1 1 0 1 0	0 0 1 0 0 0 3 0	24 28 32 27 27 16 26 15

Halftime: San Diego State 41, Stanford 30. FG%: San Diego State 59.3, Stanford 40.7. 3FG%: San Diego State 40.0, Stanford 22.2. FT%: San Diego State 100.0, Stanford 85.7. Officials: Tony Padilla, Mike Reed, Gregory Nixon. Technicals: none.





GAME 4 San Diego State 88 Ohio State 77

Nov. 21, 2022 | Lahaina, Maui Lahaina Civic Center| Att.: 2,400

LAHAINA, Maui – Matt Bradley scored 18 points before fouling out in the final minutes and helped No. 17 San Diego State rally from a slow start to beat Ohio State 88-77 Monday night in the first round of the Maui Invitational.

Lamont Butler and Micah Parrish had 15 points apiece and Adam Seiko added 14 for the Aztecs (4-0).

Sean McNeil scored 20 of his 22 points in the second half for Ohio State (3-1), which was playing away from Columbus for the first time this season. Brice Sensabuagh scored 17 and Bruce Thornton 13.

Ohio State threatened to turn the momentum three times in the final minutes but the Aztecs answered each time.

Tanner Holden made a dunk and was fouled by Bradley, which was determined to be flagrant. He made both free throws to pull the Buckeyes to 80-72. Sensabaugh made one of two free throws for the Buckeyes before Parrish drained a 3 to give the Aztecs a double-digit lead.

Bradley fouled out with 2:53 left and Thornton made both free throws to pull the Buckeyes to 83-75.

Darrion Trammell of SDSU then made two free throws with 1:49 left.

In a crazy sequence with more than 13 minutes left, the Buckeyes closed within four points but then saw SDSU extend the lead back to double digits. Sensabaugh made a 3-pointer and there was a foul away from the play allowing the Buckeyes to keep the ball, and McNeil made a jumper to pull OSU to 51-47.

But the Aztecs came back to score eight points in less than a minute to jump ahead 59-47. Parrish had consecutive 3s and Butler had a steal and fed Aguek Arop for a layup. The Aztecs extended the run to 17-5 on a 3-pointer by Seiko.

Bradley made 4 of 6 3-pointers, including one to start the second half for a 40-26 lead. He scored 10 points in the first half, when the Aztecs missed their first eight shots and fell behind 5-0 before Seiko made a jumper about five minutes in to get SDSU on the board. Bradley began to heat up, including hitting two 3-pointers.

Seiko and Lamont Butler also hit big 3s to help the Aztecs to a 37-26 halftime lead.

Ohio State	e	FG	3FG	FT	R	F	TP	Α	TO	S	В	MP
Sueing	*	3-11	0-1	0-0	6	2	6	1	1	1	1	23
Key	*	3-8	0-0	1-1	3	4	7	1	0	0	1	21
Thorton	*	4-8	2-5	3-3	3	5	13	3	1	2	0	25
McNeil	*	9-14	3-7	1-1	2	3	22	1	1	0	0	31
Likekele	*	0-5	0-1	2-2	5	1	2	1	3	0	0	29
Sensabaugh	1	5-10	2-4	5-6	5	1	17	0	1	0	1	24
Holden		1-3	0-1	2-2	3	1	4	1	0	0	0	23
Gayle Jr.		1-5	0-3	0-0	0	1	1	2	1	1	0	11
Okpara		2-2	0-0	0-0	2	0	4	0	1	0	1	12
TEAM					5				0			
						~ ~		•			4	000
Totals		28-66	7-22	14-15	34	20	77	9	8	4	4	200
Totals <u>San Diego</u>	Sto		7-22 3FG	14-15 FT	34 R	20 F	77 TP	9 A	8 T0	4 S	4 B	200 MP
	Ste *							-	-	-	-	
San Diego		ite FG	3FG	FT	R	F	TP	A	TO	s	B	MP
San Diego Johnson	*	te FG 2-4	3FG 0-1	FT 2-3	R 5	F	<u>TP</u>	A 2	TO	S 0	B	<u>MP</u> 21
<mark>San Diego</mark> Johnson Mensah	*	te FG 2-4 1-3	3FG 0-1 0-0	FT 2-3 0-0	R 5 5	F 1	TP 6 2	A 2 0	TO 0	S 0	B 0 4	<u>MP</u> 21 23
<mark>San Diego</mark> Johnson Mensah Butler	* * *	te FG 2-4 1-3 6-12	3FG 0-1 0-0 1-3	FT 2-3 0-0 2-2	R 5 5 2	F 1 2 2	TP 6 2 15	A 2 0 3	TO 0 1	S 0 0	B 0 4	<u>MP</u> 21 23 31
<mark>San Diego</mark> Johnson Mensah Butler Trammell	* * *	te FG 2-4 1-3 6-12 1-8	3FG 0-1 0-0 1-3 0-3	FT 2-3 0-0 2-2 4-6	R 5 5 2 2	F 1 2 2	TP 6 2 15 6	A 2 0 3 4	TO 0 1 0	S 0 1	B 0 4 0	MP 21 23 31 23
San Diego Johnson Mensah Butler Trammell Bradley	* * *	te FG 2-4 1-3 6-12 1-8 6-11	3FG 0-1 0-0 1-3 0-3 4-6	FT 2-3 0-0 2-2 4-6 2-2	R 5 5 2 2 1	F 1 2 2 1 5	TP 6 2 15 6 18	A 2 0 3 4	TO 0 1 0 1 2	S 0 1 1 0	B 0 4 0 0 0	MP 21 23 31 23 18
San Diego Johnson Mensah Butler Trammell Bradley Seiko	* * *	te FG 2-4 1-3 6-12 1-8 6-11 5-6	3FG 0-1 0-0 1-3 0-3 4-6 2-3	FT 2-3 0-0 2-2 4-6 2-2 2-2 2-2	R 5 5 2 2 2 1 5	F 1 2 2 1 5 1	TP 6 2 15 6 18 14	A 2 0 3 4	TO 0 1 0 1 2 1	S 0 1 1 0 0	B 0 4 0 0 0 0	MP 21 23 31 23 18 21
San Diego Johnson Mensah Butler Trammell Bradley Seiko Parrish	* * *	te FG 2-4 1-3 6-12 1-8 6-11 5-6 6-8	3FG 0-1 0-0 1-3 0-3 4-6 2-3 3-5	FT 2-3 0-0 2-2 4-6 2-2 2-2 2-2 0-1	R 5 5 2 2 2 1 5 5	F 1 2 1 5 1	TP 6 2 15 6 18 14 15	A 2 0 3 4 1 0 1	TO 0 1 0 1 2 1 0	S 0 1 1 0 0 0	B 0 4 0 0 0 0 0 0	MP 21 23 31 23 18 21 22
San Diego Johnson Mensah Butler Trammell Bradley Seiko Parrish LeDee	* * *	te FG 2-4 1-3 6-12 1-8 6-11 5-6 6-8 2-6	3FG 0-1 0-0 1-3 0-3 4-6 2-3 3-5 0-0	FT 2-3 0-0 2-2 4-6 2-2 2-2 2-2 0-1 2-2	R 5 5 2 2 2 1 5 5 5 5	F 1 2 1 5 1 1 2	TP 6 2 15 6 18 14 15 6	A 2 0 3 4 1 0 1 1	TO 0 1 0 1 2 1 0 1	S 0 1 1 0 0 0 0	B 0 4 0 0 0 0 0 0	MP 21 23 31 23 18 21 22 20

Halftime: San Diego State 37, Ohio State 26. FG%: San Diego State 50.8, Ohio State 42.4. 3FG%: San Diego State 47.6, Ohio State 42.4. FT%: Ohio State 93.3, San Diego State 80.0. Officials: Jeff Clark, Lee Cassell, Tommy Morissey. Technicals: none.



GAME 5 No. 14 Arizona 87 No. 17 San Diego State 70

Nov. 22, 2022 | Lahaina, Maui Lahaina Civic Center| Att.: 2,400

LAHAINA, Maui – Courtney Ramey and Kerr Kriisa scored 21 points apiece and No. 14 Arizona pulled away in the second half to beat 17th-ranked San Diego State 87-70 on Tuesday night in the semifinals of the Maui Invitational.

Arizona (5-0) will play No. 10 Creighton in Wednesday's championship game. San Diego State will take on No. 9 Arkansas in the consolation finals.

Azuola Tubelis had all 14 of his points in the first half and Ramey scored 12 for Arizona. A twisting layup by Tubelis on an alley-oop pass gave the Wildccats a 31-15 lead at 5:06 before intermission. Darrion Trammell hit a 3-pointer for San Diego State and turned two steals into layups to help the Aztecs close out the half on an 18-6 run to get within 37-33.

Keshad Johnson had two rebound baskets and a three-point play dunk and San Diego State used a 9-3 spurt to grab a 42-40 lead just 2:40 into the second half. It was the Aztecs first and only lead of the game.

Pelle Larsson sank a 3-pointer, Trammell missed a 3 and Oumar Ballo followed with a three-point play to put Arizona up 46-42. The Wildcats upped their lead to 10 on a Ballo free throw with 11:43 remaining and pushed it to 71-56 on a Cedric Henderson jumper with 6:58 left to play.

Ramey, a graduate transfer from the University of Texas, hit all five of his 3-point shots in his second game with Arizona. Kerr added five assists. Ballo finished with 12 points and nine rebounds before fouling out. Henderson scored 10.

Trammell topped San Diego State with 21 points. Micah Parrish scored 10.

Arizona, which came in leading the nation shooting 62.9% from the floor, shot 58.6% against the Aztecs and made 9 of 20 from beyond the arc. SDSU shot 38% overall and made only 3 of 19 from distance. GAME 6 No. 9 Arkansas 78 No. 17 San Diego State 74

> Nov. 23, 2022 | Lahaina, Maui Lahaina Civic Center| Att.: 2,400

LAHAINA, Maui - Trevon Brazile had 20 points and nine rebounds off the bench, Ricky Council scored 19 points, and No. 9 Arkansas defeated No. 17 San Diego State 78-74 in overtime on Wednesday night to take third place at the Maui Invitational.

Kamani Johnson's two-handed follow of a missed layup tied the game as time ran out in regulation. In overtime, a 3-pointer by Darrion Trammell gave the Aztecs a 70-69 lead with 3:56 left but Council countered with a jumper that gave the Razorbacks a lead they would not surrender. In the final seconds, the Aztecs' Matt Bradley missed a potential tying layup with 3 seconds left and Johnson made a pair of free throws to seal the win.

San Diego State had a couple of chances to wrap up a win in the final minute or so of regulation. Bradley's reverse layup gave the Aztecs a 65-63 lead with 1:02 remaining and Adam Seiko added two free throws for a 67-63 lead with 17 seconds left. But the Aztecs' Lamont Butler fouled Anthony Black, who made both free throws, then the Razorbacks trapped the inbounds pass and Brazile came up with a steal. A few seconds later, Johnson followed a miss by Black and the game went to overtime.

Bradley scored 23 points, making 9 of 20 shots and grabbing seven rebounds for the Aztecs (4-2). Trammell scored 13 points and Keshad Johnson added 10 points with seven rebounds.

Black finished with 15 points for Arkansas (5-1).

The teams combined to miss their first 17 3-point attempts before Brazile hit one for Arkansas with 19:41 left in the game. Arkansas finished 3 for 17 from distance and San Diego State made 2 of 18.

Despite the rough 3-point shooting, Arkansas managed to shoot 40% from the field and San Diego State finished at 43.5%.

San Diego	State	FG FG	3FG	FT	R	F	TP	Α	TO	S	B	MP
Johnson	*	3-6	0-0	2-3	5	2	8	0	1	0	0	16
Mensah	*	3-3	0-0	3-4	7	2	9	0	0	2	1	24
Butler	*	2-8	0-2	0-0	0	4	4	1	5	1	0	25
Trammell	*	6-16	1-7	8-9	2	4	21	2	1	3	0	30
Bradley	*	1-8	0-2	3-4	3	2	5	0	2	0	0	22
Seiko		1-2	0-1	0-0	1	0	2	0	0	1	0	21
Parrish		4-7	2-5	0-0	4	2	10	0	2	1	0	24
LeDee		1-7	0-0	3-4	3	2	5	1	1	3	0	14
Arop		3-4	0-1	0-0	3	1	6	0	1	0	0	18
Saunders		0-2	0-1	0-0	0	1	0	0	0	0	0	4
TEAM					3				0			
Totals	2	4-63	3-19	19-24	30	20	22	70	4	11	1	200

Arizona		FG	3FG	FT	R	F	TP	Α	TO	S	B	MP
Tuebelus	*	6-8	0-0	2-2	7	4	14	1	4	0	2	27
Ballo	*	5-6	0-0	2-5	9	5	12	2	2	2	1	29
Ramey	*	8-12	5-5	0-0	6	4	21	1	1	1	0	27
Larrson	*	3-6	1-3	0-0	5	3	7	3	3	0	0	31
Krissa	*	6-14	3-10	6-6	4	0	21	5	5	1	0	32
Henderson		5-9	0-2	0-1	2	2	10	2	1	0	0	27
Bal		0-1	0-0	0-0	3	2	0	2	2	1	1	14
Veesaar		1-2	0-0	0-0	1	1	2	0	0	1	0	10
Boswell		0-0	0-0	0-0	0	1	0	1	0	0	0	3
TEAM					4				0			
Totals		34-58	9-20	10-14	41	22	87	16	19	6	4	200

Halftime: Arizona 37, San Diego State 33. FG%: Arizona 58.6, San Diego State 38.1.

3FG%: Arizona 45.0, San Diego State 15.8. FT%: San Diego State 79.2, Arizona 71.4. Officials: Jeff Clark, Rob Riley, Jeb Hartness. Technicals: none.

San Diego	o Stat	e FG	3FG	E	R	- F	TP	A	10	S	В	MP
Johnson	*	4-6	0-1	2-3	7	5	10	1	1	0	1	35
Mensah	*	1-2	0-0	0-0	4	5	2	1	2	1	0	11
Butler	*	3-9	0-1	3-5	2	2	9	0	3	1	0	21
Trammell	*	5-13	1-4	2-2	2	0	13	2	2	2	0	33
Bradley	*	9-20	1-7	4-5	7	1	23	1	1	3	0	35
LeDee		2-4	0-0	2-2	1	3	6	0	0	0	0	15
Seiko		0-1	0-1	2-2	2	1	2	1	3	1	0	16
Parrish		0-4	0-4	2-2	1	2	2	1	2	1	0	28
Arop		3-3	0-0	1-2	3	4	7	1	0	0	1	28
TEAM					4				1			
Totals	2	27-62	2-18	18-23	34	23	74	8	15	9	2	225

Arkansas		FG	3FG	FT	R	F	TP	Α	TO	S	B	MP
Walsh	*	3-7	0-2	1-2	5	4	7	2	1	0	1	33
Mitchell	*	0-0	0-0	2-2	3	1	2	0	0	1	0	11
Black	*	3-11	0-2	9-10	5	2	15	1	4	1	0	39
Council IV	*	6-19	0-3	7-11	3	3	19	4	3	2	0	41
Davis	*	1-4	0-2	0-0	2	0	2	1	1	0	0	17
Brazile		6-14	3-8	5-8	9	3	20	0	1	2	0	40
Mitchell		3-3	0-0	0-0	3	3	6	0	1	0	2	14
Graham		0-0	0-0	0-0	0	0	0	0	0	0	0	2
Dunning Jr.		0-0	0-0	0-0	0	1	0	0	1	1	0	8
Johnson		2-2	0-0	3-5	7	3	7	0	1	2	0	19
TEAM					3	_			3	_		
Totals		24-60	3-17	27-38	40	20	78	8	16	9	3	225

Halftime: San Diego State 35, Arkansas 26. FG%: San Diego State 43.5, Arkansas 40.0. 3FG%: Arkansas 17.6, San Diego State 11.1. FT%: San Diego State 78.3, Arkansas 71.1. Officials: Terry Oglesby, Byron Jarrett, Jeb Hartness. Technicals: Matt Bradley (San Diego State)



GAME 7 No. 24 San Diego State 72 UC Irvine 69

Nov. 29, 2022 | San Diego, Calif. Viejas Arena | Att.: 12,414

SAN DIEGO — Micah Parrish hit a 3-pointer from the left corner with 2.4 seconds left to give host No. 24 San Diego State a comefrom-behind 72-69 win over UC Irvine on Tuesday night.

"I knew it was good," Parrish said of his winning shot. "As soon as it left my hand, I looked away. I looked back and I saw it was in."

Nathan Mensah scored 18 points to lead the Aztecs (5-2), who came into the game looking to rebound after consecutive defeats to Arizona and Arkansas at the Maui Invitational last week.

"Players are just tired from the flight. It is a long trip," Mensah said of the journey back from Hawaii and having to face a tough Anteaters squad. "It was not just a hangover from Maui but also we played good competition in UC Irvine."

DJ Davis scored 28 points to lead the Anteaters (6-2), who had a three-game winning streak snapped.

"UC Irvine's guards are dynamic," San Diego State coach Brian Dutcher said. "You go out there to take away the three away, you can't give him (Davis) the three."

Davis was 4-for-6 on threes despite the attempt by the Aztecs defense to limit his perimeter shots.

"He shot so far away I couldn't believe it," Dutcher said of Davis. "So you are going to give him angles. You are guarding him 30 feet from the hoop and he is going to get by you."

It was a tight game throughout, especially in the second half when the lead see-sawed between the teams. San Diego State maintained a small advantage throughout the first half and lead 32-30 at the break.

"The first game after Hawaii is always tough. I have been around long enough to know that. It's super tough when you schedule a team that is 6-1 and playing really good basketball," Dutcher said. "We made a lot of mistakes in the first half. Offensively too careless with the ball."

Matt Bradley had 14 points for the Aztecs and had the crucial assist to Parrish for the game-winner.

"Matt is one of the best passers on the team. I know last year he led the team in assists and he doesn't get enough credit for that," Parrish said. "He is a brilliant passer when he doesn't have a shot." San Diego State shot 6-for-21 for three-point shooting but hit several huge threes in the final minutes, which clinched the win.

UC Irvine		FG	3FG	FT	R	F	TP	Α	TO	S	В	MP
Tillis	*	3-6	1-2	0-0	8	1	7	1	2	3	0	21
Leuchten	*	0-2	0-1	0-0	5	3	0	0	1	0	0	20
Baker	*	6-11	2-4	0-0	1	4	14	0	2	1	0	23
Crockrell II	*	2-5	0-0	0-0	1	1	4	2	1	0	0	23
Davis	*	9-17	4-6	6-7	2	2	28	2	4	2	0	31
Keeler		3-4	0-0	2-2	2	2	8	0	0	0	1	16
McBirney-Gr	iffin	0-0	0-0	0-0	0	0	0	1	0	0	0	5
Butler		0-2	0-1	0-0	1	0	0	1	0	0	0	12
Hohn		0-4	0-1	4-5	5	1	4	4	3	1	0	17
Hutchison		1-1	0-0	0-0	2	2	0	0	0	0	0	7
Henry		1-3	0-1	0-0	1	1	2	2	1	0	0	14
Ujadughele		0-1	0-1	0-0	0	2	0	0	0	0	0	12
TÉAM					3				2			
Totals	;	25-56	7-17	12-14	31	19	69	13	16	7	1	200
San Diego	Stat	e FG	3FG	FT	R	F	TP	A	TO	s	В	MP
Johnson	*	3-5	1-3	3-6	4	3	10	1	2	1	1	26
	*	7-11	0-0	4-6	6	2	18	0	2	1	1	26
Mensah		7-11	0-0	4-0	0	7						
	*	3-7	0-0	<u>4-0</u> 0-0	4	4	6	4	1	3	1	30
Butler	*				-			4	1 3	3 1	1	<u>30</u> 31
Butler Trammell		3-7	0-3	0-0	4	4	6				<u> </u>	
Butler Trammell Bradley	*	3-7 3-8	0-3	0-0	4	4	6 7	5	3	1	0	31
Butler Trammell Bradley Parrish	*	3-7 3-8 5-12	0-3 1-3 1-5	0-0 0-0 3-4	4	4 3 1	6 7 14	5	3 4	1	0	31 24
	*	3-7 3-8 5-12 3-7	0-3 1-3 1-5 2-3	0-0 0-0 3-4 1-2	4 1 6 5	4 3 1 1	6 7 14 9	5 2 0	3 4 2	1	0 0 0	31 24 21 13
Butler Trammell Bradley Parrish LeDee	*	3-7 3-8 5-12 3-7 0-2	0-3 1-3 1-5 2-3 0-1	0-0 0-0 3-4 1-2 0-0	4 1 6 5 3	4 3 1 1 0	6 7 14 9 0	5 2 0 3	3 4 2 0	1 1 1 0	0 0 0 0	31 24 21
Butler Trammell Bradley Parrish LeDee Arop	*	3-7 3-8 5-12 3-7 0-2 1-2	0-3 1-3 1-5 2-3 0-1 0-0	0-0 0-0 3-4 1-2 0-0 0-0	4 1 6 5 3 3	4 3 1 1 0	6 7 14 9 0 2	5 2 0 3 0	3 4 2 0 0	1 1 1 0 0	0 0 0 0 0 0 0 0 0	31 24 21 13 12

Halftime: San Diego State 32, UC Irvine 30. FG%: UC Irvine 43.5, San Diego State 38.7. 3FG%: UC Irvine 50.0, San Diego State 21.4. FT%: UC Irvine 75.0, San Diego State 55.6. Officials: Gerry Pollard, Keith Kimble, Larry Spaulding. Technicals: DJ Davis, Pierre Cockrell II (UC Irvine)



GAME 8 No. 24 San Diego State 95 Occidental 57

Dec. 2, 2022 | San Diego, Calif. Viejas Arena | Att.: 12,115

SAN DIEGO - Adam Seiko scored 20 points, including six 3s, to lead No. 24 San Diego State over Division III Occidental 95-57 on Friday night.

The Aztecs (6-2) hit 19 of 37 shots from 3-point range. They won their second in a row after consecutive defeats to Arizona and Arkansas at the Maui Invitational.

"We found our mission, we were moving the ball around. It was good to see it go in for everybody," Seiko said. "We put that (Maui Invitational losses) behind us. ...We want to just get better from here on out."

San Diego State did not use regulars Aguek Arup (knee) and Darrion Trammell (hamstring).

"We sat them intentionally, they could have both played if we needed them," coach Brian Dutcher said. "We tried to get them extra rest leading into Monday because Monday will be a difficult game (hosting Troy)."

Occidental (2-3) trailed 30-18 with 7:40 left in the first half. The Aztecs then broke loose and led 59-29 at the break.

"It was the first zone we have seen all year," Dutcher said. "So that is good because Troy plays some zone and they will zone us on Monday."

Seven players for the Aztecs hit 3s, including four for Micah Parrish. Dutcher said his team needs to hit seven 3s a game in the Mountain West Conference on average.

Against Occidental, the Aztecs were hitting 3s in bunches, including 13 for 22 in the first half.

"It's fun to see the basketball go in and to make 19 3s, I think it was an arena record ... 26 assists, everybody that played scored a basket," Dutcher said. "I thought Matt Bradley was absolutely sensational."

Bradley had nine points and dished out eight assists.

"Matt moved it freely, he got everybody sharing the ball," Dutcher said. "He is by far our best playmaker so when he is playing like that everybody gets involved."

Aiden Williams scored 14 points for the overmatched Tigers.

Occidental		FG	3FG	FT	R	F	TP	A	TO	s	В	MP
Hollerich	*	6-10	0-2	0-0	5	1	12	3	4	0	1	27
Hakl	*	2-4	0-0	0-0	2	2	4	1	3	3	0	22
Cassidy	*	1-2	0-0	0-0	1	0	2	2	1	1	1	16
Shipp	*	5-11	1-3	0-0	2	2	11	6	2	1	0	34
Waldman	*	3-9	1-3	0-0	5	1	7	1	1	0	0	28
Williams		5-11	4-8	0-0	5	2	14	1	3	1	0	26
Nolet		0-2	0-1	0-0	1	1	0	0	1	0	0	9
Koretz		0-2	0-1	0-0	0	2	0	1	1	1	0	15
Clotfelter		2-3	1-2	2-2	0	2	7	0	0	0	0	9
Ellis		0-0	0-0	0-0	1	0	0	0	0	0	0	<u>9</u> 3
Wilson		0-1	0-0	0-0	1	1	0	0	0	0	0	3
Miller		0-2	0-0	0-0	2	0	0	0	0	0	0	3
Cheung		0-0	0-0	0-0	0	0	0	0	0	0	0	3
Preston		0-0	0-0	0-0	0	0	0	0	0	0	0	1
Amsler		0-0	0-0	0-0	0	0	0	0	0	0	0	1
TEAM					1				1			
Totals		24-57	7-21	2-2	26	14	57	15	17	7	2	200
Totals	Sta		7-21 3FG	2-2 FT	· ·	14 F	57 TP	15 A		7 S	2 B	200 MP
Totals San Diego	Sta *	te FG			26				17	-	-	MP
Totals			3FG	FT	26 R	F	TP	A	17 TO	s	В	<u>MP</u> 15
Totals San Diego Johnson Parrish	*	te FG 3-3	3FG 0-0	FT	26 R 5	F	<u>TP</u>	A	17 10	S 0	B	<u>MP</u> 15 25
Totals San Diego Johnson	*	te FG <u>3-3</u> 5-11	3FG 0-0 4-9	FT 0-0 0-1	26 R 5 2	F	TP 6	A 1 0	17 10 1 2	S 0	B 1	<u>MP</u> 15
Totals San Diego Johnson Parrish Mensah	* * *	te FG 3-3 5-11 2-4	3FG 0-0 4-9 0-0	FT 0-0 0-1 0-0	26 R 5 2 2	F 1 0	TP 6 14 4	A 1 0 1	17 TO 1 2 0	S 0 1	B 1 0	<u>MP</u> 15 25 9
Totals San Diego Johnson Parrish Mensah Butler	* * *	te FG 3-3 5-11 2-4 3-5	3FG 0-0 4-9 0-0 2-3	FT 0-0 0-1 0-0 1-2	26 R 5 2 2 2 4	F 1 0 0	TP 6 14 4 9	A 1 0 1 3	17 10 1 2 0 1	S 0 1 1 0	B 1 0 1 0	<u>MP</u> 15 25 9 17 24
Totals San Diego Johnson Parrish Mensah Butler Bradley	* * *	te FG 3-3 5-11 2-4 3-5 3-4	3FG 0-0 4-9 0-0 2-3 3-4	FT 0-0 0-1 0-0 1-2 0-0	26 R 5 2 2 2 4 4	F 1 0 0 0	TP 6 14 4 9 9	A 1 0 1 3 8	17 10 1 2 0 1 1	S 0 1 1 0	B 1 0 1 0 0	MP 15 25 9 17
Totals San Diego Johnson Parrish Mensah Butler Bradley Seiko	* * *	te FG 3-3 5-11 2-4 3-5 3-4 7-11	3FG 0-0 4-9 0-0 2-3 3-4 6-9	FT 0-0 0-1 0-0 1-2 0-0 0-0	26 R 5 2 2 4 4 1	F 1 0 0 0 0	TP 6 14 4 9 9 20	A 1 0 1 3 8 1	17 10 1 2 0 1 1 1 0	S 0 1 1 0 1 0	B 1 0 1 0 0 0	MP 15 25 9 17 24 18 17
Totals San Diego Johnson Parrish Mensah Butler Bradley Seiko LeDee Saunders	* * *	te FG 3-3 5-11 2-4 3-5 3-4 7-11 2-4	3FG 0-0 4-9 0-0 2-3 3-4 6-9 0-0	FT 0-0 0-1 0-0 1-2 0-0 0-0 3-4	26 R 5 2 2 4 4 1 5	F 1 0 0 0 0 0	TP 6 14 4 9 9 20 7	A 1 0 1 3 8 1 2	17 10 1 2 0 1 1 1 0 0	S 0 1 1 0 1 0 0	B 1 0 1 0 0 0 0 0	<u>MP</u> <u>15</u> <u>25</u> <u>9</u> <u>17</u> <u>24</u> <u>18</u>
Totals San Diego Johnson Parrish Mensah Butler Bradley Seiko LeDee	* * *	te FG 3-3 5-11 2-4 3-5 3-4 7-11 2-4 2-5	3FG 0-0 4-9 0-0 2-3 3-4 6-9 0-0 0-1	FT 0-0 0-1 0-0 1-2 0-0 0-0 3-4 0-2	26 R 5 2 2 4 4 1 5 8	F 1 0 0 0 0 0 1 0	TP 6 14 4 9 9 9 20 7 4	A 1 0 1 3 8 1 2 3	17 10 1 2 0 1 1 1 0 0 2	S 0 1 1 0 1 0 0 0	B 1 0 1 0 0 0 0 0	MP 15 25 9 17 24 18 17 25
Totals San Diego Johnson Parrish Mensah Butler Bradley Seiko LeDee Saunders Byrd	* * *	te FG <u>3-3</u> <u>5-11</u> <u>2-4</u> <u>3-5</u> <u>3-4</u> <u>7-11</u> <u>2-4</u> <u>2-5</u> <u>3-9</u>	3FG 0-0 4-9 0-0 2-3 3-4 6-9 0-0 0-1 2-4	FT 0-0 0-1 0-0 1-2 0-0 0-0 3-4 0-2 0-0	26 R 5 2 2 4 4 1 5 8 1	F 1 0 0 0 0 0 1 0 0 0	TP 6 14 4 9 9 20 7 4 8	A 1 0 1 3 8 1 2 3 6	17 10 1 2 0 1 1 1 0 0 2 3	S 0 1 1 0 1 0 0 0 0 0	B 1 0 1 0 0 0 0 0 1 0	MP 15 25 9 17 24 18 17 25 20 14
Totals San Diego Johnson Parrish Mensah Butler Bradley Seiko LeDee Saunders Byrd Johnson Jr.	* * *	te FG 3-3 5-11 2-4 3-5 3-4 7-11 2-4 2-5 3-9 3-5	3FG 0-0 4-9 0-0 2-3 3-4 6-9 0-0 0-1 2-4 0-0	FT 0-0 0-1 0-0 1-2 0-0 0-0 3-4 0-2 0-0 2-2	26 R 5 2 2 4 4 1 5 8 1 3	F 1 0 0 0 0 0 0 1 0 0 0 0 0 0	TP 6 14 4 9 9 9 20 7 4 8 8 8	A 1 0 1 3 8 1 2 3 6 1	17 10 1 2 0 1 1 1 0 0 2 3 1	S 0 1 0 1 0 0 0 0 0 1 0	B 1 0 0 0 0 0 0 1 0 1	MP 15 25 9 17 24 18 17 25 20
Totals San Diego Johnson Parrish Mensah Butler Bradley LeDee Saunders Byrd Johnson Jr. Barnett	* * *	te FG 3-3 5-11 2-4 3-5 3-4 7-11 2-4 2-5 3-9 3-5 1-4	3FG 0-0 4-9 0-0 2-3 3-4 6-9 0-0 0-1 2-4 0-0 1-2	FT 0-0 0-1 0-0 1-2 0-0 0-0 3-4 0-2 0-0 2-2 0-0	26 R 5 2 2 4 4 1 5 8 1 3 2	F 1 0 0 0 0 0 0 1 0 0 0 1	TP 6 14 4 9 9 20 7 4 8 8 8 3	A 1 0 1 3 8 1 2 3 6 1 0	17 10 1 2 0 1 1 0 0 2 3 1 1 1	S 0 1 1 0 1 0 0 0 0 1 0 1	B 1 0 0 0 0 0 0 1 0 1 0	MP 15 25 9 17 24 18 17 25 20 14 11

Halftime: San Diego State 59, Occidental 29. FG%: San Diego State 52.2, Occidental 42.1.

Harrime: San Diego State 57, Occidentia 27, Fore: San Diego State 52.2, Occidenta 42.1. 3FG%: San Diego State 51.4, Occidental 33.3, FT%-Occidental 100.0, San Diego State 54.5 Officials: John Higgins, Paul Szelc, Ryan Holmes. Technicals: none.



Dec. 5, 2022 | San Diego, Calif. Viejas Arena | Att.: 12,038

SAN DIEGO - Matt Bradley scored 19 points and No. 22 San Diego State beat Troy 60-55 on Monday night.

Darrion Trammell made a layup in traffic, converted two free throws and forced a key steal in the final three minutes to seal the win for the Aztecs (7-2).

"Another hard-fought game," San Diego State coach Brian Dutcher said. "The schedule has been tough on us, there is no question about that. We knew Troy was good, they had our full attention."

Aamer Muhammad scored 21 points for the Trojans (6-4). "Muhammad was dynamic," Dutcher said. "He created space and shoots it. Whether we had a guard or a big on him, you weren't doing anything about that."

Both teams had been averaging about 80 points per game. Troy relied on a pesky defense to limit the Aztecs to 4-for-22 shooting on 3-pointers.

"Troy took away all of our entries, they do a great job denying," Dutcher said. "We were 12 of 13 from the line, that is really good free throw shooting in a close game so that was part of the win."

San Diego State's defense limited the Trojans to 32.8% shooting for the game. The Aztecs shot 41.5% from the floor.

"The key to the game is Troy hit seven 3s in the first half and if they would have made seven in the second half they would have won, but they only made two," Dutcher said. "We guarded like crazy tonight.... Our defense won the game."

Troy played without guard Duke Miles and forward Nate Tshimanga, who were both in concussion protocol. Additionally, forward Lydell Geffrard left the game with an apparent right knee injury after playing only two minutes in the first half.

"We are grinding games out -- we have had a hard schedule. We have played a lot of great teams," Trammell said. "But we are a tough group of guys, so it is going to pay off."

The Aztecs won points in the paint versus Troy, 30-16, allowing them to get just enough offense to win.

"We our pulling out a lot of tough games," Bradley said. "It's been tough but I'm happy with our record and where we sit right now."

Troy		FG	3FG	FT	R	F	TP	Α	TO	S	B	MP
Williams	*	3-9	0-1	2-2	6	4	8	1	3	1	1	30
Turner	*	1-4	0-0	1-3	4	2	3	1	2	2	0	31
Punter	*	1-7	1-5	0-0	7	1	3	0	1	1	0	27
McNeill	*	0-1	0-0	0-0	1	1	0	1	2	0	1	17
Phillips	*	3-9	1-6	0-0	5	2	7	2	2	0	0	26
Muhammad		6-17	4-10	5-6	1	3	21	2	0	2	0	26
Eugene		4-8	2-4	0-0	1	2	10	3	4	1	0	29
Fields		1-3	1-2	0-0	1	1	3	0	1	0	0	12
Geffrard		0-0	0-0	0-0	0	0	0	0	1	0	0	2
TEAM					6				1			
Totals		19-58	9-28	8-11	32	16	55	10	17	1	2	200
<u>San Diego</u>			3FG	FT	R	F	TP	A	<u>T0</u>	S	B	MP
Johnson	*	0-3	0-2	0-0	2	0	0	0	2	0	0	14
Mensah	*	3-5	0-0	1-2	9	0	7	2	1	1	1	31
Butler	*	2-6	1-4	0-0	2	3	5	3	2	2	0	22
Trammell	*	4-13	1-6	5-5	4	4	14	4	2	2	0	36
Bradley	*	7-10	1-3	4-4	4	1	19	2	2	0	0	30
Arop		4-5	0-0	0-0	5	2	8	1	1	1	0	20
Parrish		0-4	0-2	0-0	2	1	0	0	2	1	0	14
Seiko		1-6	1-5	0-0	2	0	3	0	0	2	0	19
LeDee		1.1	0-0	2-2	2	2	4	0	2	0	0	11
Saunders		0-0	0-0	0-0	1	0	0	0	1	0	0	3
TEAM					4				2			
Totals		22-53	4-22	12-13	37	13	60	12	17	9	1	200

Halftime: Troy 33, San Diego State 29. FG%: San Diego State 41.5, Troy 32.8. 3FG%: Troy, 32.1, San Diego State 18.2. FT%: San Diego State 92.3, Troy 72.7. Officials: Verne Harris, May Bonner, Marcus Hicks. Technicals: Parrish (San Diego State), Williams (Troy).

SAN DIEGO STATE SCHEDULE/RESULTS

Record: 7-2 (Home: 5-0, Away: 1-0, Neutral: 1-2) Mountain West: 0-0 (Home: 0-0, Away: 0-0)

	SDSU	•	cheu						San Diego State High		A 1
Date Nov. 7	NR 19/20	Opponent CAL STATE FULLERTON	<u>הכתכ</u>	Result 80-57	<u>W-L</u> W1	Record 1-0	MW	Scorer Trammell - 18	Rebounder Mensah - 6	Assists Butler - 6	Attendance 11,934
Nov. 11	19/20 19/20	BRIGHAM YOUNG	w	82-75	W2	2-0		LeDee - 23	Mensah - 10	Butler, Trammell - 4	12,414
Nov. 11	17/19	at Stanford	w	02-73 74-62	W2 W3	2-0 3-0		LeDee - 14	Mensah - 6	Butler, Trammell - 6	3,954
Nov. 13	17/19	#vs. Ohio State (D)	w	88-77	W3 W4	3-0 4-0		Bradley - 18	four players - 5	Trammell - 4	2,400
Nov. 21 Nov. 22	17/19	#vs. 14/12 Arizona		70-87	U1	4-1		Trammell - 21	Mensah - 7	Trammell - 2	2,400
Nov. 22	17/19	#vs. 9/9 Arkansas	c	74-78	L1	4-2		Bradley - 23	Bradley, Johnson - 7	Trammell - 2	2,400
Nov. 23	24/24	UC IRVINE	W	72-69	Ŵ	5-2		Mensah - 18	Bradley, Sonnson - 7 Bradley, Mensah - 6	Trammell - 5	12,414
Nov. 27 Dec. 2	24/24	OCCIDENTAL	w	95-57	W2	6-2		Seiko - 20	Saunders - 8	Bradley - 8	12,115
Dec. 5	29/29	TROY	w	60-55	W2 W3	7-2		Bradley - 19	Mensah - 9	Trammell - 4	12,113
Dec. 10	<i>LL LL</i>	^vs. Saint Mary's (D)	w	00-33	113	7-2		bruuley - 17	Melisuli - 7		12,030
Dec. 12		KENNESAW STATE									
Dec. 20		UC SAN DIEGO									
Dec. 28		*AIR FORCE									
Dec. 31		*at UNLV (D)									
Jan. 7		*at Wyoming (D)									
Jan. 10		*NEVADA									
Jan. 14		*NEW MEXICO									
Jan. 18		*at Colorado State									
Jan. 21		*at Air Force									
Jan. 25		*UTAH STATE									
Jan. 28		*SAN JOSE STATE									
Jan. 31		*at Nevada									
Feb. 3		*BOISE STATE									
Feb. 8		*at Utah State									
Feb. 11		*UNLV									
Feb. 15		*at Fresno State									
Feb. 21		*COLORADO STATE									
Feb. 25		*at New Mexico									
Feb. 28		*at Boise State									
March 4		*WYOMING									
March 9		+MW Quarterfinal									
March 10		+MW Semifinal									
March 11		+MW Championship									

Caps denotes home game. # - Maui Jim Maui Invitational (Lahaina, Maui). ^ - Jerry Colangelo Classic (Phoenix, Ariz.). * — Mountain West Game. + - Mountain West Men's Basketball Championship (Thomas & Mack Center; Las Vegas, Nevada). SDSU NR - San Diego State national ranking (Associated Press and USA Today coaches polls at game time). Time to the right of opponent name indicates time remaining on a game-winning shot. D - Indicates game played during the afternoon.

Record/Attendance Summary

	G	Ŵ-L	Total	Average	High	
Home	5	5-0	60,915	12,183	12,414 vs. Brigham Young (Nov. 11), UC Irvine (Nov. 29)	
Mountain West						
Away	1	1-0	3,945	3,945	3,945 at Stanford (Nov.15)	
Mountain West						
Neutral	3	1-2	7,200	2,400	2,400 vs. Ohio State (Nov. 21), Arizona (Nov. 22), Arkansas (Nov. 23)	
Total	9	7-2	72,060	8,007	12,414 vs. Brigham Young (Nov. 11), UC Irvine (Nov. 29)	
Mountain West						

Win/Loss Margin

•••••	FOJ		. <u>y</u>																										
	1	2	3	4	5	6	7	8	9	10	11	12	13	14	15	16	17	18	19	20	21	22	23	25	30	38	=<3	=<5	=<10
Win			1		1		1				1	1											1			1	1	1	3
Loss				1													1											1	

SEASON STATISTICS

Record: 7-2 (Home: 5-0, Away: 1-0, Neutral: 1-2)

							TOTAL			3-PTS						REBO	UNDS									
No.	Player	GP	GS	Min	Avg	FG	FGA	Pct	3FG	FGA	Pct	FT	FTA	Pct	Off	Def	Tot	Avg	PF	FO	A	TO	Bik	Stİ	Pts	Avg
12	TRAMMELL, Darrion	8	8	241	30.1	31	83	.373	11	35	.314	33	39	.846	1	18	19	2.4	17	0	28	13	0	17	106	13.3
20	BRADLEY, Matt	9	9	230	25.6	39	98	.398	11	35	.314	20	23	.870	7	31	38	4.2	18	1	18	15	1	6	109	12.1
13	LEDEE, Jaedon	9	0	160	17.8	26	57	.456	0	4	.000	24	33	.727	11	22	33	3.7	16	0	10	9	2	5	76	8.4
05	BUTLER, Lamont	9	9	219	24.3	29	66	.439	8	25	.320	9	13	.692	1	18	19	2.1	23	0	30	17	2	19	75	8.3
03	PARRISH, Micah	9	1	194	21.6	22	54	.407	14	36	.389	13	17	.765	2	21	23	2.6	11	0	6	12	0	9	71	7.9
<u>31</u>	MENSAH, Nathan	9	9	197	21.9	27	42	.643	0	0	.000	14	21	.667	18	37	55	6.1	18	1	5	10	12	11	68	7.6
02	SEIKO, Adam	9	0	167	18.6	19	35	.543	13	27	.481	10	11	.909	4	13	17	1.9	7	0	6	5	0	5	61	6.8
00	JOHNSON, Keshad	9	9	178	19.8	23	42	.548	2	11	.182	11	20	.550	12	23	35	3.9	15	1	7	9	3	2	59	6.6
21	BYRD, Miles	2	0	23	11.5	4	10	.400	2	7	.286	0	0	.000	0	1	1	0.5	0	0	6	3	0	1	10	5.0
33	AROP, Aguek	8	0	131	16.4	18	24	.750	0	2	.000	3	8	.375	8	15	23	2.9	17	0	7	5	1	7	39	4.9
11	JOHNSON JR, Demarsha	2	0	18	9.0	3	5	.600	0	0	.000	2	2	1.000	1	2	3	1.5	1	0	1	1	1	0	8	4.0
14	ALGER, Cade	2	0	7	3.5	2	3	.667	2	3	.667	0	0	.000	0	2	2	1.0	1	0	0	0	0	0	6	3.0
04	BARNETT, Jared	2	0	15	7.5	1	4	.250	1	2	.500	0	0	.000	1	2	3	1.5	1	0	1	3	0	1	3	1.5
25	SAUNDERS, Elijah	4	0	41	10.3	2	9	.222	0	4	.000	0	2	.000	3	6	9	2.3	2	0	3	4	1	0	4	1.0
42	BROUGHTON, Triston	1	0	2	2.0	0	0	.000	0	0	.000	0	0	.000	0	0	0	0.0	0	0	0	0	0	0	0	0.0
24	BROUGHTON, Tyler	1	0	2	2.0	0	0	.000	0	0	.000	0	0	.000	0	0	0	0.0	0	0	0	1	0	0	0	0.0
	TEAM														14	15	29	3.2	0			4			0	
	DIEGO STATE	9				246	532	.462	64	191	.335	139	189	.735	83	226		34.3	147	3	128	111	23	83	695	77.2
OPP	ONENTS	9				223	519	.430	59	191	.309	112	151	.742	82	222	304	33.8	176	4	97	148	27	54	617	68.6
sco	RE BY PERIODS:		1 st		2nd		OT	Total																		
	DIEGO STATE		334		354		7	-695																		
	DIEGO STATE		554 276		330 330		11	-617																		
UFPU	INEINIS		2/0		220		11	-01/																		

HOME/AWAY STATISTICS

Home: 5-0

							TOTAL			3-PTS						REBO	UNDS									
No.	Player	GP	GS	Min	Avg	FG	FGA	Pct	3FG	FGA	Pct	FT	FTA	Pct	Off	Def	Tot	Avg	PF	FO	Α	TO	Blk	Stl	Pts	Avg
12	TRAMMELL, Darrion	4	4	125	31.3	19	41	.463	9	19	.474	13	15	.867	1	9	10	2.5	9	0	14	8	0	7	60	15.0
20	BRADLEY, Matt	5	5	131	26.2	20	49	.408	5	15	.333	11	12	.917	6	16	22	4.4	6	0	16	8	0	3	56	11.2
31	MENSAH, Nathan	5	5	116	23.2	21	32	.656	0	0	.000	11	16	.688	11	22	33	6.6	7	0	4	4	7	8	53	10.6
13	LEDEE, Jaedon	5	0	88	17.6	15	32	.469	0	4	.000	15	23	.652	9	11	20	4.0	7	0	8	6	1	2	45	9.0
05	BUTLER, Lamont	5	5	114	22.8	15	32	.469	5	16	.313	1	2	.500	1	14	15	3.0	14	0	20	9	1	15	36	7.2
02	SEIKO, Adam	5	0	86	17.2	11	23	.478	9	19	.474	4	5	.800	3	3	6	1.2	4	0	4	0	0	3	35	7.0
03	PARRISH, Micah	5	1	100	20.0	9	28	.321	7	17	.412	10	13	.769	2	9	11	2.2	2	0	4	8	0	7	35	7.0
21	BYRD, Miles	2	0	23	11.5	4	10	.400	2	7	.286	0	0	.000	0	1	1	0.5	0	0	6	3	0	1	10	5.0
00	JOHNSON, Keshad	5	5	80	16.0	9	18	.500	1	6	.167	5	10	.500	6	10	16	3.2	7	0	4	6	2	1	24	4.8
11	JOHNSON JR, Demarsha	2	0	18	9.0	3	5	.600	0	0	.000	2	2	1.000	1	2	3	1.5	1	0	1	1	1	0	8	4.0
33	AROP, Aguek	4	0	56	14.0	7	11	.636	0	1	.000	0	4	.000	5	8	13	3.3	7	0	2	2	0	3	14	3.5
14	ALGER, Cade	2	0	7	3.5	2	3	.667	2	3	.667	0	0	.000	0	2	2	1.0	1	0	0	0	0	0	6	3.0
04	BARNETT, Jared	2	0	15	7.5	1	4	.250	1	2	.500	0	0	.000	1	2	3	1.5	1	0	1	3	0	1	3	1.5
25	SAUNDERS, Elijah	3	0	37	12.3	2	7	.286	0	3	.000	0	2	.000	3	6	9	3.0	1	0	3	4	1	0	4	1.3
42	BROUGHTON, Triston	1	0	2	2.0	0	0	.000	0	0	.000	0	0	.000	0	0	0	0.0	0	0	0	0	0	0	0	0.0
24	BROUGHTON, Tyler	1	0	2	2.0	0	0	.000	0	0	.000	0	0	.000	0	0	0	0.0	0	0	0	1	0	0	0	0.0
	TEAM														6	11	17	3.4	0			2			0	
SAN	DIEGO STATE	5				138	295	.468	41	112	.366	72	104	.692	55	126	181	36.2	67	0	87	65	13	51	389	77.8
OPP	ONENTS	5				116	283	.410	36	114	.316	45	60	.750	43	114	157	31.4	95	2	54	88	12	32	313	62.6
sco	RE BY PERIODS:		1 st		2nd	Τα	tal																			
	DIEGO STATE		188		201		389																			
	NENTS		157		156		313																			

Away/Neutral: 2-2 (Away: 1-0, Neutral: 1-2)

							TOTAL			3-PTS						REBO	UNDS									
No.	Player	GP	GS	Min	Avg	FG	FGA	Pct	3FG	FGA	Pct	FT	FTA	Pct	Off	Def	Tot	Avg	PF	FO	Α	TO	Blk	Stl	Pts	Avg
20	BRADLEY, Matt	4	4	99	24.8	19	49	.388	6	20	.300	9	11	.818	1	15	16	4.0	12	1	2	7	1	3	53	13.3
12	TRAMMELL, Darrion	4	4	116	29.0	12	42	.286	2	16	.125	20	24	.833	0	9	9	2.3	8	0	14	5	0	10	46	11.5
05	BUTLER, Lamont	4	4	105	26.3	14	34	.412	3	9	.333	8	11	.727	0	4	4	1.0	9	0	10	8	1	4	39	9.8
03	PARRISH, Micah	4	0	94	23.5	13	26	.500	7	19	.368	3	4	.750	0	12	12	3.0	9	0	2	4	0	2	36	9.0
00	JOHNSON, Keshad	4	4	98	24.5	14	24	.583	1	5	.200	6	10	.600	6	13	19	4.8	8	1	3	3	1	1	35	8.8
13	LEDEE, Jaedon	4	0	72	18.0	11	25	.440	0	0	.000	9	10	.900	2	11	13	3.3	9	0	2	3	1	3	31	7.8
02	SEIKO, Adam	4	0	81	20.3	8	12	.667	4	8	.500	6	6	1.000	1	10	11	2.8	3	0	2	5	0	2	26	6.5
33	AROP, Aguek	4	0	75	18.8	11	13	.846	0	1	.000	3	4	.750	3	7	10	2.5	10	0	5	3	1	4	25	6.3
31	MENSAH, Nathan	4	4	81	20.3	6	10	.600	0	0	.000	3	5	.600	7	15	22	5.5	11	1	1	6	5	3	15	3.8
25	SAUNDERS, Elijah	1	0	4	4.0	0	2	.000	0	1	.000	0	0	.000	0	0	0	0.0	1	0	0	0	0	0	0	0.0
	TEAM														8	4	12	3.0	0			2			0	
SAN	DIEGO STATE	4				108	237	.456	23	79	.291	67	85	.788	28	100	128	32.0	80	3	41	46	10	32	306	76.5
OPP	ONENTS	4				107	236	.453	23	77	.299	67	91	.736	39	108	147	36.8	81	2	43	60	15	22	304	76.0
			_																							
	RE BY PERIODS:		<u>1 st</u>		<u>2nd</u>		<u>0T</u>	<u>Total</u>																		
	DIEGO STATE		146		153		7	-306																		
OPPO	INENTS		119		174		11	-304																		

OPPONENTS

OPPONENTS

WIN/LOSS STATISTICS

Wins: 7

							TOTAL			3-PTS																
No.	Player	GP	GS	Min	Avg	FG	FGA	Pct	3FG	FGA	Pct	FT	FTA	Pct	Off	Def	Tot	Avg	PF	FO	A	TO	Blk	Stl	Pts	Avg
12	TRAMMELL, Darrion	6	6	177	29.5	20	54	.370	9	24	.375	23	28	.821	1	14	15	2.5	13	0	24	10	0	12	72	12.0
20	BRADLEY, Matt	7	7	172	24.6	29	70	.414	10	26	.385	13	14	.929	7	21	28	4.0	15	1	17	12	1	3	81	11.6
13	LEDEE, Jaedon	7	0	131	18.7	23	46	.500	0	4	.000	19	27	.704	10	19	29	4.1	11	0	9	8	2	2	65	9.3
05	BUTLER, Lamont	7	7	173	24.7	24	49	.490	8	22	.364	6	8	.750	1	16	17	2.4	17	0	29	9	2	17	62	8.9
03	PARRISH, Micah	7	1	141	20.1	18	43	.419	12	27	.444	11	15	.733	2	16	18	2.6	7	0	5	8	0	7	59	8.4
31	MENSAH, Nathan	7	7	161	23.0	23	37	.622	0	0	.000	11	17	.647	14	30	44	6.3	11	0	4	8	11	8	57	8.1
02	SEIKO, Adam	7	0	130	18.6	18	32	.563	13	25	.520	8	9	.889	4	10	14	2.0	6	0	5	2	0	3	57	8.1
00	JOHNSON, Keshad	7	7	126	18.0	16	30	.533	2	10	.200	7	14	.500	7	16	23	3.3	8	0	6	7	2	2	41	5.9
21	BYRD, Miles	2	0	23	11.5	4	10	.400	2	7	.286	0	0	.000	0	1	1	0.5	0	0	6	3	0	1	10	5.0
33	AROP, Aguek	6	0	85	14.2	12	17	.706	0	1	.000	2	6	.333	6	11	17	2.8	12	0	6	4	0	7	26	4.3
11	JOHNSON JR, Demarsha	2	0	18	9.0	3	5	.600	0	0	.000	2	2	1.000	1	2	3	1.5	1	0	1	1	1	0	8	4.0
14	ALGER, Cade	2	0	7	3.5	2	3	.667	2	3	.667	0	0	.000	0	2	2	1.0	1	0	0	0	0	0	6	3.0
04	BARNETT, Jared	2	0	15	7.5	1	4	.250	1	2	.500	0	0	.000	1	2	3	1.5	1	0	1	3	0	1	3	1.5
25	SAUNDERS, Elijah	3	0	37	12.3	2	7	.286	0	3	.000	0	2	.000	3	6	9	3.0	1	0	3	4	1	0	4	1.3
42	BROUGHTON, Triston	1	0	2	2.0	0	0	.000	0	0	.000	0	0	.000	0	0	0	0.0	0	0	0	0	0	0	0	0.0
24	BROUGHTON, Tyler	1	0	2	2.0	0	0	.000	0	0	.000	0	0	.000	0	0	0	0.0	0	0	0	1	0	0	0	0.0
	TEAM														8	14	22	3.1	0			3			0	
SAN	DIEGO STATE	7				195	407	.479	59	154	.383	102	142	.718	65	180	245	35.0	104	1	116	83	20	63	551	78.7
OPP	ONENTS	7				165	401	.411	47	154	.305	75	99	.758	63	160	223	31.9	134	3	73	113	20	39	452	64.6
SCO	RE BY PERIODS:		<u>] st</u>		<u>2nd</u>		tal																			
SAN I	DIEGO STATE		266		285	-!	551																			

206 285 213 239

63

91

11

-165

-452

Losses: 2

			T	OTAL		3-PTS						REBO	UNDS									
No. Player	GP GS	Min Avg	FG	FGA Pct	3FG	FGA	Pct	FT	FTA	Pct	Off	Def	Tot	Avg	PF	FO	Α	TO	Blk	Stl	Pts	Avg
12 TRAMMELL, Darrion	22	64 32.0	11	29.379	2	11	.182	10	11	.909	0	4	4	2.0	4	0	4	3	0	5	34	17.0
20 BRADLEY, Matt	22	58 29.0	10	28 .357	1	9	.111	7	9	.778	0	10	10	5.0	3	0	1	3	0	3	28	14.0
00 JOHNSON, Keshad	22	52 26.0	7	12 .583	0	1	.000	4	6	.667	5	7	12	6.0	7	1	1	2	1	0	18	9.0
05 BUTLER, Lamont	22	46 23.0	5	17 .294	0	3	.000	3	5	.600	0	2	2	1.0	6	0	1	8	0	2	13	6.5
33 AROP, Aguek	20	46 23.0	6	7.857	0	1	.000	1	2	.500	2	4	6	3.0	5	0	1	1	1	0	13	6.5
03 PARRISH, Micah	20	53 26.5	4	11 .364	2	9	.222	2	2	1.000	0	5	5	2.5	4	0	1	4	0	2	12	6.0
31 MENSAH, Nathan	22	36 18.0	4	5.800	0	0	.000	3	4	.750	4	7	11	5.5	7	1	1	2	1	3	11	5.5
13 LEDEE, Jaedon	20	29 14.5	3	11 .273	0	0	.000	5	6	.833	1	3	4	2.0	5	0	1	1	0	3	11	5.5
02 SEIKO, Adam	20	37 18.5	1	3.333	0	2	.000	2	2	1.000	0	3	3	1.5	1	0	1	3	0	2	4	2.0
25 SAUNDERS, Elijah	1 0	4 4.0	0	2 .000	0	1	.000	0	0	.000	0	0	0	0.0	1	0	0	0	0	0	0	0.0
TEAM											6	1	7	3.5	0			1			0	
SAN DIEGO STATE	2		51	125 .408	5	37	.135	37	47	.787	18	46	64	32.0	43	2	12	28	3	20	144	72.0
OPPONENTS	2		58	118 .492	12	37	.324	37	52	.712	19	62	81	40.5	42	1	24	35	7	15	165	82.5
SCORE BY PERIODS: San Diego State	<u>1st</u> 68	<u>2nd</u> 69	<u>0</u>]		<u>tal</u> 44																	

2022 MAUI JIM MAUI INVITATIONAL TOURNAMENT

Record: 1-2 (Neutral: 1-2)

						TOTAL			3-PTS						REBO	UNDS									
No.	Player	GP G	S Mir	ı Avg	FG	FGA	Pct	3FG	FGA	Pct	FT	FTA	Pct	Off	Def	Tot	Avg	PF	FO	A	TO	Blk	Stl	Pts	Avg
20	BRADLEY, Matt	3	3 70	25.3	16	39	.410	5	15	.333	9	11	.818	1	10	11	3.7	8	1	2	5	0	3	46	15.3
12	TRAMMELL, Darrion	3	3 87	29.0	12	37	.324	2	14	.143	14	17	.824	0	6	6	2.0	5	0	8	4	0	6	40	13.3
05	BUTLER, Lamont	3	3 77	25.7	11	29	.379	1	6	.167	5	7	.714	0	4	4	1.3	8	0	4	8	0	3	28	9.3
03	PARRISH, Micah	3	0 70	25.3	10	19	.526	5	14	.357	2	3	.667	0	10	10	3.3	5	0	2	4	0	2	27	9.0
00	JOHNSON, Keshad	3	3 74	24.7	9	16	.563	0	2	.000	6	9	.667	6	11	17	5.7	8	1	3	2	1	0	24	8.0
33	AROP, Aguek	3	0 63	8 21.0	8	10	.800	0	1	.000	3	4	.750	3	7	10	3.3	6	0	3	2	1	1	19	6.3
02	SEIKO, Adam	3	0 59) 19.7	6	9	.667	2	5	.400	4	4	1.000	0	8	8	2.7	2	0	1	4	0	2	18	6.0
13	LEDEE, Jaedon	3	0 50) 16.7	5	17	.294	0	0	.000	7	8	.875	2	7	9	3.0	7	0	2	2	1	3	17	5.7
31	MENSAH, Nathan	3	3 59) 19.7	5	8	.625	0	0	.000	3	4	.750	6	10	16	5.3	9	1	1	3	5	3	13	4.3
25	SAUNDERS, Elijah	1	0 4	4.0	0	2	.000	0	1	.000	0	0	.000	0	0	0	0.0	1	0	0	0	0	0	0	0.0
	TEAM													7	3	10	3.3	0			1			0	
SAN	DIEGO STATE	3			82	186	.441	15	58	.259	53	67	.791	25	76	101	33.7	59	3	26	35	8	23	232	77.3
OPP	ONENTS	3			86	184	.467	19	59	.322	51	67	.761	27	88	115	38.3	62	2	33	43	11	19	242	80.7
<u>sco</u>	RE BY PERIODS:	-	<u>l st</u>	<u>2nd</u>		<u>ot</u>	Tot	al																	

SAN DIEGO STATE	105	120	7	-232
OPPONENTS	89	142	11	-242

TEAM GAME-BY-GAME

Opponent	Site/Date	FG-FGA	Pct	3P-3PA	Pct	FT-FTA	Pct	Off-Def	Tot	PF	AT	TO	ST	BS	1 st-2nd	Pts
at (19/20) SDSU	H	28-52	.538	8-18	.444	16-23	.696	5-25	30	16	18	12	12	1	32-48	80
Cal State Fullerton	11/7	20-51	.392	4-22	.182	13-17	.765	8-23	31	20	6	18	6	3	25-32	57
at (19/20) SDSU	H	26-65	.400	4-14	.286	26-37	.703	14-25	39	19	15	10	16	4	36-46	82
Brigham Young	11/11	28-61	.459	9-26	.346	10-16	.625	10-27	37	26	10	20	5	4	40-35	75
(17/19) SDSU	A	26-51	.510	8-21	.381	14-18	.778	3-24	27	21	15	11	9	2	41-33	74
at Stanford	11/15	21-52	.404	4-18	.222	16-24	.667	12-20	32	19	10	17	3	4	30-32	62
(17/19) SDSU	N	31-61	.508	10-21	.476	16-20	.800	7-30	37	16	14	7	3	5	37-51	88
vs. Ohio State	11/21	28-66	.424	7-22	.318	14-15	.933	8-26	34	20	9	8	4	4	26-51	77
(17/19) SDSU	N	24-63	.381	3-19	.158	19-24	.792	11-19	30	20	4	13	11	1	33-37	70
vs. (14/12) Arizona	11/22	34-58	.586	9-20	.450	10-14	.714	9-32	41	22	16	19	6	4	37-50	87
(17/19) SDSU	N	27-63	.435	2-18	.111	18-23	.783	7-27	34	23	8	15	9	2	35-32-7	74
vs. (9/9) Arkansas	11/23	24-60	.400	3-17	.176	27-38	.711	10-30	40	20	8	16	9	3	26-41-11	78
at (24/24) SDSU	H	27-58	.466	6-21	.286	12-20	.600	10-24	34	15	16	14	9	3	32-40	72
UC Irvine	11/29	25-56	.446	7-17	.412	12-14	.857	7-24	31	19	13	16	7	1	30-39	69
at (24/24) SDSU	H	35-67	.522	19-37	.514	6-11	.545	15-26	41	4	26	12	5	4	59-36	95
Occidental	12/2	24-57	.421	7-21	.333	2-2	1.000	5-21	26	14	15	17	7	2	29-28	57
at (22/22) SDSU	H	22-53	.415	4-22	.182	12-13	.923	11-26	37	13	12	17	9	1	29-31	60
Troy	12/5	19-58	.328	9-28	.321	8-11	.727	13-19	32	16	10	17	7	2	33-22	55

INDIVIDUAL GAME-BY-GAME (POINTS/REBOUNDS/ASSISTS)

	0 Keshad	2 Adam	3 Micah	4 Jared		11 Demarshay		13 Jaedon	14 Cade	20 Matt	21 Miles	24 Tyler	25 Elijah	31 Nathan	33 Aguek	42 Triston
Opponent	Johnson	Seiko	Parrish	Barnett	Butler	Johnson Jr.		LeDee	Alger	Bradley	Byrd	Broughton		Mensah	Arop	Broughton
CAL STATE FULLERTON	4/3/2	6/1/1	5/0/2	0/1/1	11/3/6	0/0/0	18/2/1	11/4/3	3/0/0	8/4/2	2/0/0	0/0/0	0/0/0	10/6/0	2/1/0	0/0/0
BRIGHAM YOUNG	4/2/0	0/2/1	7/2/2	CD	5/2/4	CD	21/3/4	23/6/0	CD	6/4/2	CD	CD	CD	14/10/1	2/4/1	CD
at Stanford	11/2/0	8/3/1	9/2/0	CD	11/0/6	CD	6/3/6	14/4/0	CD	7/5/0	CD	DNT	CD	2/6/0	6/0/2	DNT
#vs. Ohio State	6/5/2	14/5/0	15/5/1	CD	15/2/3	CD	6/2/4	6/5/1	INJ	18/1/1	INJ	DNT	CD	2/5/0	5/4/2	DNT
#vs. Arizona	8/5/0	2/1/0	10/4/0	CD	4/0/1	CD	21/2/2	5/3/1	INJ	5/3/0	INJ	DNT	0/0/0	9/7/0	6/3/0	DNT
#vs. Arkansas	10/7/1	2/2/1	2/1/1	CD	9/2/0	CD	13/2/2	6/1/0	INJ	23/7/1	INJ	DNT	CD	2/4/1	7/3/1	DNT
UC IRVINE	10/4/1	6/0/1	9/5/0	CD	6/4/4	CD	7/1/5	0/3/0	INJ	14/6/2	INJ	INJ	CD	18/6/0	2/3/0	INJ
OCCIDENTAL	6/5/1	20/1/1	14/2/0	3/2/0	9/4/3	8/3/1	INJ	7/5/2	3/2/0	9/4/8	8/1/6	INJ	4/8/3	4/2/1	INJ	INJ
TROY	0/2/0	3/2/0	0/2/0	CD	5/2/3	CD	14/4/4	4/2/0	CD	19/4/2	CD	CD	0/1/0	7/9/2	8/5/1	CD
^vs. Saint Mary's																
KENNESAW STATE																
UC SAN DIEGO																
*AIR FORCE																
*at UNLV																
*at Wyoming																
*NEVADA																
*NEW MEXICO																
*at Colorado State																
*at Air Force																
*UTAH STATE																
*SAN JOSE STATE																
*at Nevada																
*BOISE STATE																
*at Utah State																
*UNLV																
*at Fresno State																
*COLORADO STATE																
*at New Mexico																
*at Boise State																
*WYOMING																
+vs. (MWC-QF)																
+vs. MWC-SF)																
+vs. (MWC-CH)																

+vs. (MWC-CH)

Red indicates players started. CD – Did Not Play-Coach's Decision. DND - Did Not Dress. DNT - Did Not Travel. INJ – Did Not Play-Injured. SUSP - Suspension. Caps denotes home game. # - Lahaina Civic Center (Lahaina, Maui). ^ - Footprint Center, (Phoenix, Ariz.). * - Mountain West Game. + - Mountain West Man's Basketball Championship (Thomas & Mack Center; Las Vegas, Nevada).

STARTING LINEUPS

F	F	G	G	G	W-L	Record As SDSU Starter	Season	Career*
Johnson	Mensah	Bradley	Butler	Trammell	6-2	Matt Bradley	7-2	30-11
Johnson	Mensah	Bradley	Butler	Parrish	1-0	Lamont Butler	7-2	27-9
						Keshad Johnson	7-2	30-11
						Nathan Mensah	7-2	78-23
						Micah Parrish	1-0	1-0
						Darrion Trammell	6-2	6-2

* - Aztec career

INDIVIDUAL SUPERLATIVES

Category	San Diego State	Opponent
Points Scored	23 - two times, last: Matt Bradley vs. Arkansas (11-23-22)	28, DJ Davis, UC Irvine (11-29-22)
Field Goals	9, Matt Bradley vs. Arkansas (11-23-22)	9, - two times, last: DJ Davis, UC Irvine (11-29-22)
Field Goals Attempted	20, Matt Bradley vs. Arkansas (11-23-22))	19, Ricky Council IV, Arkansas (11-23-22)
Highest FG Percentage (min. 5 made)	.857 (6-7), Darrion Trammell vs. Cal State Fullerton (11-7-22)	.833 (5-6) - two times, last: Oumar Ballo, Arizona (11-22-22)
Highest FG Percentage (min. 10 made)		
3-Point Field Goals Made	6 - Adam Seiko vs. Occidental (12-2-22)	5, Courtney Ramey, Arizona (11-22-22)
3-Point Field Goals Attempted	9 - Adam Seiko vs. Occidental (12-2-22)	10 - two times, last: Aamer Muhammad, Troy (12-5-22)
3-Point Field Goal Percentage (min. 4 made)	.800 (4-5), Darrion Trammell vs. Cal State Fullerton (11-7-22)	1.000 (5-5), Courtney Ramey, Arizona (11-22-22)
3-Point Field Goal Percentage (min. 5 made)	.667 (6-9), Adam Seiko vs. Occidental (12-2-22)	1.000 (5-5), Courtney Ramey, Arizona (11-22-22)
Free Throws	8, Darrion Trammell vs. Arizona (11-22-22)	9, Anthony Black, Arkansas (11-23-22)
Free Throws Attempted	11, Jaedon LeDee vs. Brigham Young (11-11-22)	11, Ricky Council IV, Arkansas (11-23-22)
Free Throw Percentage (min. 7 made)	.889 (8-9), Darrion Trammell vs. Arizona (11-22-22)	.900 (9-10), Anthony Black, Arkansas (11-23-22)
Free Throw Percentage (min. 10 made)		
Offensive Rebounds	4 - four times, last: Nathan Mensah vs. Troy (12-5-22)	4 - two times, last: Kamani Johnson, Arkansas (11-23-22)
Defensive Rebounds	7, Matt Bradley vs. Arkansas (11-23-22)	9 - two times, last: Trevon Brazile, Arkansas (11-23-22)
Total Rebounds	10, Nathan Mensah vs. Brigham Young (11-11-22)	9 - two times, last: Trevon Brazile, Arkansas (11-23-22)
Assists	8, Matt Bradley vs. Occidental (12-2-22)	6, Sydney Shipp, Occidental (12-2-22)
Blocked Shots	4, Nathan Mensah vs. Ohio State (11-21-22)	3, Spencer Jones, Stanford (11-15-22)
Steals	6, Lamont Butler vs. Brigham Young (11-11-22)	3, - three times, last: Ryan Hakl, Occidental (12-2-22)
Minutes Played	35:46, Darrion Trammell vs. Troy (12-5-22)	41:03, Ricky Council IV, Arkansas (11-23-22)

TEAM SUPERLATIVES

SDSU High	SDSU Low	Category	Opponent High	Opponent Low
95, vs. Occidental (12-2-22)	60, vs. Troy (12-5-22)	Points Scored	87, Arizona (11-22-22)	55, Troy (12-5-22)
35, vs. Occidental (12-2-22)	22, vs. Troy (12-5-22)	Field Gogls	34, Arizona (11-22-22)	19, Troy (12-5-22)
67, vs. Occidental (12-2-22)	51, at Stanford (11-15-22)	Field Goals Attempted	66, Ohio State (11-21-22)	51, Cal State Fullerton (11-7-22)
.538, vs. Cal State Fullerton (11-7-22)	.381, vs. Arizona (11-22-22)	FG Percentage	.586, Arizona (11-22-22)	.328, Troy (12-5-22)
19, vs. Occidental (12-2-22)	2, vs. Arkansas (11-23-22)	3-Point Field Goals Made	9 - three times, last: Troy (12-5-22)	3, Arkansas (11-23-22)
37, vs. Occidental (12-2-22)	14, vs. Brigham Young (11-11-22)	3-Point Field Goals Attempted	28, Troy (12-5-22)	17 - two times, last: UC Irvine (11-29-22)
.514, vs. Occidental (12-2-22)	.111, vs. Arkansas (11-23-22)	3-Point Field Goal Percentage	.450, Arizona (11-22-22)	.176, Arkansas (11-23-22)
26, vs. Brigham Young (11-11-22)	6, vs. Occidental (12-2-22)	Free Throws Made	27, Arkansas (11-23-22)	2, Occidental (12-2-22)
37, vs. Brigham Young (11-11-22)	11, vs. Occidental (12-2-22)	Free Throws Attempted	38, Arkansas (11-23-22)	2, Occidental (12-2-22)
.923, vs. Troy (12-5-22)	.545, vs. Occidental (12-2-22)	Free Throw Percentage	1.000, Occidental (12-2-22)	.625, Brigham Young (11-11-22)
15, vs. Occidental (12-2-22)	3, at Stanford (11-15-22)	Offensive Rebounds	13, Troy (12-5-22)	5, Occidental (12-2-22)
30, vs. Ohio State (11-21-22)	19, vs. Arizona (11-22-22)	Defensive Rebounds	32, Arizona (11-22-22)	19, Troy (12-5-22)
41, vs. Occidental (12-2-22)	27, at Stanford (11-15-22)	Total Rebounds	41, Arizona (11-22-22)	26, Occidental (12-2-22)
23, vs. Arkansas (11-23-22)	4, vs. Occidental (12-2-22)	Fouls	26, Brigham Young (11-11-22)	14, Occidental (12-2-22)
2, vs. Arkansas (11-23-22)	0 - seven times, last: vs. Troy (12-5-22)	Fouled Out	1 - four times, last: Arizona (11-22-22)	0 - five times, last: Troy (12-5-22)
26, vs. Occidental (12-2-22)	4, vs. Arizona (11-22-22)	Assists	16, Arizona (11-22-22)	6, Cal State Fullerton (11-7-22)
17, vs. Troy (12-5-22)	7, vs. Ohio State (11-21-22)	Turnovers	20, Brigham Young (11-11-22)	8, Ohio State (11-21-22)
5, vs. Ohio State (11-21-22)	1 - three times, last: vs. Troy (12-5-22)	Blocked Shots	4 - four times, last: Arizona (11-22-22)	1, UC Irvine (11-29-22)
16, vs. Brigham Young (11-11-22)	3, vs. Ohio State (11-21-22)	Steals	9, Arkansas (11-23-22)	3, Stanford (11-15-22)
59 (1st), vs. Occidental (12-2-22)	29 (1st), vs. Troy (12-5-22)	Points/Half	51 (2nd), Ohio State (11-21-22)	22 (2nd), Troy (12-5-22)
.654 (2nd), vs. Cal State Fullerton (11-7-22)	.345 (2nd), vs. Troy (12-5-22)	FG Percentage/Half	.677 (2nd), Arizona (11-22-22)	.207 (2nd), Troy (12-5-22)
4 - two times, last vs. Ohio State (11-21-22)	2 - three times, last: vs. Troy (12-5-22)	Double-Figure Scorers	5, Arizona (11-22-22)	2 - four times, last: Troy (12-5-22)
+15, vs. Occidental (12-2-22)	-11, vs. Arizona (11-22-22)	Rebound Margin	+11, Arizona (11-22-22)	-15, Occidental (12-2-22)
+30, vs. Occidental (12-2-22)	-4 - three times, last: vs. Troy (12-5-22)	Halftime Scoring Margin	+4 - three times, last: Troy (12-5-22)	-30, Occidental (12-2-22)

BIGGEST LEADS/TIME IN LEAD/SPECIALTY STATISTICS

				SDSU Big	Opp Big			SDSU in	Opp in		P	aint	Off	TOs	2nd	Ch.	Be	nch	
Date	Opponent	SDS	U Result	Lead	Lead	Ties	LC	Lead	Lead	Tied	SD	Орр	SD	Орр	SD	Орр	SD	Орр	
Nov. 7	CAL STATE FULLERTON	W	80-57	28	0	0	0	! 39:47	0:00	0:13	32	24	22	12	7	9	29	17	
Nov. 11	BRIGHAM YOUNG	W	82-75	9	10	5	8	5:46	30:54	3:20	36	34	17	9	19	14	32	13	
Nov. 15	at Stanford	W	74-62	17	0	0	0	! 39:35	0:00	0:25	26	34	21	7	0	11	37	32	
Nov. 21	#vs. Ohio State	W	88-77	16	5	0	1	32:37	5:07	2:16	28	26	9	8	9	9	41	27	
Nov. 22	#vs. Arizona	L	87-70	2	21	1	2	0:15	38:59	0:46	28	36	23	14	13	10	23	12	
Nov. 23	#vs. Arkansas	ot-L	78-74	13	4	5	10	33:47	8:52	2:21	34	32	16	16	4	11	17	33	
Nov. 29	UC IRVINE	W	72-69	9	4	3	8	29:08	8:27	2:25	32	30	9	16	5	8	17	16	
Dec. 2	OCCIDENTAL	W	95-57	43	2	1	3	! 36:05	2:22	1:33	30	24	15	10	19	2	53	21	
Dec. 5	TROY	W	60-55	8	8	6	4	15:50	18:47	5:23	30	16	14	7	15	5	15	34	

Caps denotes home game. 1 - Game in which San Diego State never trailed in the second half. D - Game what was played during the day (tip prior to 5 p.m. local time). # - Maui Jim Maui Invitational (Lahaina Civic Center; Lahaina, Maui). ^ - Jerry Colangelo Classic (Footprint Center; Phoenix, Ariz.). * – Mountain West Game. + - Mountain West Men's Basketball Championship (Thomas & Mack Center; Las Vegas, Nevada).

LARGEST SAN DIEGO STATE RUNS (runs of at least 10-0)

					SDSU First	Opponent	SDSU	SDSU	SDSU	Opp.	Opp.	Opp.	San Diego State
Date	Opponent	Run	H Ti	me Elapsed	Scored	Scored	FGM-A	3FG-A	FTM-A	FGM-A	3FG-A	FTM-A	Points By:
Nov. 7	CAL STATE FULLERTON	13-0	2nd	3:43	18:44	15:01	5-8	2-3	1-2	0-3	0-3	0-0	Butler 5, Johnson 3, Trammell 3, Bradley 2
Nov. 11	BRIGHAM YOUNG	12-0	1 st	2:46	14:32	11:46	3-6	1-3	5-5	0-2	0-0	0-0	Parrish 5, LeDee 4, Trammell 3
Nov. 15	at Stanford	10-0	1 st	1:56	14:22	12:26	3-3	3-3	1-1	0-5	0-0	0-0	Parrish 4, Johnson 3, Butler 3
Nov. 23	#vs. Arkansas	11-0	1 st	5:03	9:47	5:44	3-5	0-1	5-7	0-6	0-3	0-0	Bradley 4, LeDee 4, Butler 3
Dec. 2	OCCIDENTAL	13-0	1st/2nd	3:35	0:59/1st	17:19/2nd	5-8	3-3	0-0	0-5	0-1	0-0	Bradley 6, Byrd 3, Johnson 2, Mensah 2
Dec. 5	TROY	11-0	2nd	6:14	10:24	4:10	4-8	2-3	1-1	0-9	0-1	0-0	Butler 3, Seiko 3, Arop 2, Bradley 2,
													Trammell 1

Caps denotes home game. D - Game what was played during the day. # - Maui Jim Maui Invitational (Lahaina, Maui). @ - Jerry Colangelo Classic (Phoenix, Ariz.). * - Mountain West Game. + - Mountain West Men's Basketball

LARGEST LEADS/DEFICITS

LEADS AND DEFICITS	SEASON	MOUNTAIN WEST GAME	
SDSU Biggest Halftime Lead	30, vs. Occidental (12-2-22)		
SDSU Biggest Halftime Lead Lost	9, vs. Arkansas (11-23-22)		
SDSU Biggest Halftime Lead Lost in a Loss	9, vs. Arkansas (11-23-22)		
SDSU Biggest Halftime Deficit	4 - three times, last: vs. Troy (12-5-22)		
SDSU Biggest Halftime Deficit Overcome	4 - three times, last: vs. Troy (12-5-22)		
SDSU Biggest Halftime Deficit Overcome for Victory	4 - two times, last: vs. Troy (12-5-22)		
SDSU Biggest Lead	43, vs. Occidental (12-2-22)		
SDSU Biggest Lead Lost	13, vs. Arkansas (11-23-22)		
SDSU Biggest Lead Lost in a Loss	13, vs. Arkansas (11-23-22)		
SDSU Biggest Deficit	21 vs. Arizona (11-22-22)		
SDSU Biggest Deficit Overcome	16 vs. Arizona (11-22-22)		
SDSU Biggest Deficit Overcome in a Victory	10 vs. Brigham Young (11-11-22)		

MISCELLANEOUS STATISTICS

	SDSU Team	Leader		Games With					Double-Doubles	
SEASON	Points	Rebounds	Assists	10+ Pts	20+Pts	30+Pts	10+Rebs	10+Ast	Point/Reb.	Point/Ast
Cade Alger										
Aguek Arop										
Jared Barnett										
Matt Bradley	3	2	1	4	1					
Triston Broughton										
Tyler Broughton										
Lamont Butler			3	3						
Miles Byrd										
Demarshay Johnson Jr.										
Keshad Johnson		2		3						
Cam Lawin										
Jaedon LeDee	2	1		3	1					
Nathan Mensah	1	7		3			1		1	
Micah Parrish		1		3						
Elijah Saunders		1		-						
Adam Seiko	1	1		2	1					
Darrion Trammell	2	•	7	5	2					
	SDSU Team	Leader		Games With					Double-Doubles	
CAREER	Points	Rebounds	Assists	10+ Pts	20+Pts	30+Pts	10+Rebs	10+Ast	Point/Reb.	Point/Ast
Cade Alger										
Aguek Arop		-	-							
		4	3	4						
Jared Barnett		4	3	4						
Jared Barnett Matt Bradley	22	4 17	<u> </u>	101	36	1	4		4	
Matt Bradley	22	•			36	1	4		4	
Matt Bradley Triston Broughton	22	•			36	1	4		4	
Matt Bradley	22	•		101	36	1	4		4	
Matt Bradley Triston Broughton Tyler Broughton		•	14		36	1	4		4	
Matt Bradley Triston Broughton Tyler Broughton Lamont Butler Miles Byrd		•	14	101	36	1	4		4	
Matt Bradley Triston Broughton Tyler Broughton Lamont Butler Miles Byrd Demarshay Johnson Jr.		•	14	101	36	1	4		4	
Matt Bradley Triston Broughton Tyler Broughton Lamont Butler Miles Byrd Demarshay Johnson Jr. Keshad Johnson		17	14 7	101 15	36	1			· · ·	
Matt Bradley Triston Broughton Tyler Broughton Lamont Butler Miles Byrd Demarshay Johnson Jr. Keshad Johnson Cam Lawin	2	17	14 7	101 15 15		1			· · ·	
Matt Bradley Triston Broughton Tyler Broughton Lamont Butler Miles Byrd Demarshay Johnson Jr. Keshad Johnson Cam Lawin Jaedon LeDee		17 17 8 7	14 7	101 15 15 11	36	1	2		· · ·	
Matt Bradley Triston Broughton Tyler Broughton Lamont Butler Miles Byrd Demarshay Johnson Jr. Keshad Johnson Cam Lawin Jaedon LeDee Nathan Mensah	2	17 17 8 7 43	14 7 3	101 15 15 11 30	2	1			2	
Matt Bradley Triston Broughton Tyler Broughton Lamont Butler Miles Byrd Demarshay Johnson Jr. Keshad Johnson Cam Lawin Jaedon LeDee Nathan Mensah Micah Parrish	2 1 4 7	17 17 8 7	14 7 3 1	101 15 15 11		1	2 16		2 7	
Matt Bradley Triston Broughton Tyler Broughton Lamont Butler Miles Byrd Demarshay Johnson Jr. Keshad Johnson Cam Lawin Jaedon LeDee Nathan Mensah	2 1 4 7	17 17 8 7 43 14	14 7 3 1	101 15 15 11 30	2	1	2 16		2 7	

SEASON BESTS

DUNKS	Season	Gm. High
Keshad Johnson		2
Nathan Mensah	8	3
Jaedon LeDee		2
Aguek Arop		1
Demarshav Johnson Jr.		2
Elijah Saunders		2
Lamont Butler		1
Matt Bradley		i
Miles Byrd		i
TOTAL	30	3

TOP SCORING PERFORMANCES	
Matt Bradley vs. Arkansas (11-23-22)	
Jaedon LeDee vs. Brigham Young (11-11-22)	
Darrion Trammell vs. Arizona (11-22-22)	
Darrion Trammell vs. Brigham Young (11-11-22)	
Adam Seiko vs. Occidental (12-2-22)	20
Matt Bradley vs. Troy (12-5-22)	
Nathan Mensah vs. ÚC Irvine (11-29-22)	
Matt Bradley vs. Ohio State (11-21-22)	
Darrion Trammell vs. Cal State Fullerton (11-7-22)	18
Lamont Butler vs. Ohio State (11-21-22)	15
Micah Parrish vs. Ohio State (11-21-22)	15
Darrion Trammell vs. Troy (12-5-22)	14
Micah Parrish vs. Occidental (12-2-22)	14
Matt Bradley vs. UC Irvine (11-28-22)	14
Adam Seiko vs. Ohio State (11-21-22)	14
Jaedon Ledee at Stanford (11-15-22)	

Nathan Mensah vs. Brigham Young (11-11-22)	. 14
TOP REBOUNDING PERFORMANCES	
Nathan Mensah vs. Brigham Young (11-11-22)	. 10
Nathan Mensah vs. Troy (12-5-22)	
Elijah Saunders vs. Occidental (12-2-22)	
Matt Bradley vs. Arkansas (11-23-22)	
Keshad Johnson vs. Arkansas (11-23-22)	7
Nathan Mensah vs. Arizona (11-22-22)	
Matt Bradley vs. UC Irvine (11-29-22)	
Nathan Mensah vs. UC Irvine (11-29-22)	
Jaedon LeDee vs. Brigham Young (11-11-22)	
Nathan Mensah at Stanford (11-15-22)	
Nathan Mensah vs. Cal State Fullerton (11-7-22)	
	0
TOP ASSISTS PERFORMANCES	
8 Matt Bradley vs. Occidental (12-2-22)	8
Miles Byrd vs. Occidental (12-2-22)	

Miles Byrd vs. Occidental (12-2-22)	6
Lamont Butler at Stanford (11-15-22)	6
Darrion Trammell at Stanford (11-15-22)	6
Lamont Butler vs. Cal State Fullerton (11-7-22)	6
Darrion Trammell vs. UC Irvine (11-29-22)	5
Darrion Trammell vs. Troy (12-5-22)	4
Lamont Butler vs. UC Irvine (11-29-22)	4
Darrion Trammell vs. Ohio State (11-21-22)	4
Lamont Butler vs. Brigham Young (11-11-22)	4
Darrion Trammell vs. Brigham Young (11-11-22)	4

I	TOP 3-POINT FG PERFORMANCES	_
	Adam Seiko vs. Occidental (12-2-22)	6
	Matt Bradley vs. Ohio State (11-21-22)	4
	Darrion Trammell vs. Cal State Fullerton (11-7-22)	4
	Micah Parrish vs. Ohio State (11-21-22)	
	Darrion Trammell vs. Brigham Young (11-11-22)	3

TOP STEALS PERFORMANCES

Lamont Butler vs. Brigham Young (11-11-22)	6
Darrion Trammell at Stanford (11-15-22)	4
Nathan Mensah vs. Brigham Young (11-11-22)	4
Lamont Butler vs. Cal State Fullerton (11-7-22)	4
Lamont Butler vs. UC Irvine (11-29-22)	3
Matt Bradley vs. Arkansas (11-23-22)	3
Jaedon LeDee vs. Arizona (11-22-22)	3
Darrion Trammell (11-22-22)	3
Aquek Arop at Stanford (11-15-22)	3
Micah Parrish vs. Brigham Young (11-11-22)	3
Darrion Trammell vs. Cal State Fullerton (11-7-22)	3

GAMES MISSED

Cade Alger 4	Ł
Miles Byrd 4	ł
Triston Broughton)
Tyler Broughton	,
Aguek Arop	i
Darrion Trammell	

 \ast - conference game. ^ - conference tournament game. red - career high

#0 • KESHAD JOHNSON

	Season	Career
Points	11 at Stanford, 11-15-22	15 vs. Wyoming*, 1-30-21
Rebounds	7 vs. Arkansas, 11-23-22	13 vs. San Jose State*, 2-8-21
Assists	2 - 2x; last: vs. Ohio State, 11-21-22	4 vs. UC San Diego, 12-22-21
Steals	1 - 2x; last: vs. UC Irvine, 11-29-22	3 - 2x; last: at Colorado State*, 2-4-22
Blocked Shots	1 - 3x; last: vs. Occidental, 12-2-22	3 - 2x; last: at Nevada*, 3-5-22
Minutes	35:16 vs. Arkansas, 11-23-22	42:06 vs. Fresno State*, 3-3-22
10+ Scoring Games	2 times	15 times (14-1)
10+ Rebounding Games		4 times (4-0)
Double-Doubles		2 times (2-0)

#2 • ADAM SEIKO

	Season	Career
Points	20 vs. vs. Occidental, 12-2-22	20 vs. Occidental, 12-2-22
Rebounds	5 vs. Ohio State, 11-21-22	7 at UNLV*, 1-1-22
Assists	1 - 6x; last: vs. Occidental, 12-2-22	5 - 2x; last: vs. San Jose State*, 2-8-21
Steals	2 vs. Troy (12-5-22)	3 vs. Jackson State, 11-27-18
Blocked Shots		1 at New Mexico*, 2-5-19
Minutes	21:48 at Stanford, 11-15-22	38:06 at UNLV*, 1-1-22
20+ Scoring Games	1 time (1-0)	
10+ Scoring Games	2 time (2-0)	11 times (10-1)

#3 • MICAH PARRISH

	Season	Career
Points	15 vs. Ohio State, 11-21-22	20 - 3x; last Wright State#, 3-3-22
Rebounds	5 - 2x; last: vs. UC Irvine, 11-29-22	12 - 3x; last: at West Virginia#, 11-9-21
Assists	2 - 2x; last: vs. Brigham Young, 11-11-22	4 - 5x; last: at Robert Morris#, 2-11-22
Steals	3 vs. Brigham Young, 11-11-22	4 - 7x; last: vs. IUPUI#, 3-1-22
Blocked Shots		2 - 4x; last: vs. Cleveland State#, 3-9-21
Minutes	28:10 vs. Arkansas, 11-23-22	48:09 at Milwaukee#, 2-20-21
20+ Scoring Games		3 times (1-2)
10+ Scoring Games	3 times (2-1)	36 times (19-17)
10+ Rebounding Games		5 times (0-5)
Double-Doubles		4 times (0-4)

#4 • JARED BARNETT

	Season	Career
Points	3 vs. Occidental, 12-2-22	3 vs. Occidental, 12-2-22
Rebounds	2 vs. Occidental, 12-2-22	2 vs. Occidental, 12-2-22
Assists	1 vs. Cal State Fullerton, 11-7-22	1 - 8x; last: vs. Cal State Fullerton, 11-7-22
Steals	1 vs. Occidental, 12-2-22	1 - 6x; last: vs. Occidental, 12-2-22
Blocked Shots		
Minutes	11:13 vs. Occidental, 12-2-22	11:13 vs. Occidental, 12-2-22
	,	

#5 • LAMONT BUTLER

	Season	Career
Points	15 vs. Ohio State, 11-21-22	16 - 2x; last vs. Boise State, 3-12-22
Rebounds	4 - 2x; last: vs. Occidental, 12-2-22	6 - 3x; last: vs. Creighton, 3-17-22
Assists	6 - 2x; last: at Stanford, 11-15-22	6 - 3x; last: at Stanford, 11-15-22
Steals	6 vs. Brigham Young, 11-11-22	6 vs. Brigham Young, 11-11-22
Blocked Shots	1 - 2x; last: vs. UC Irvine, 11-29-22	1 - 7x; last: vs. UC Irvine, 11-29-22
Minutes	31:20 vs. Ohio State, 11-21-22	35:16 at San Jose State*, 2-9-22
10+ Scorina Games	3 times (3-0)	15 times (12-3)

#11 • DEMARSHAY JOHNSON JR.

	Season	Career
Points	8 vs. Occidental, 12-2-22	8 vs. Occidental, 12-2-22
Rebounds	3 vs. Occidental, 12-2-22	3 vs. Occidental, 12-2-22
Assists	1 vs. Occidental, 12-2-22	1 vs. Occidental, 12-2-22
Steals		
Blocked Shots	1 vs. Occidental, 12-2-22	1 vs. Occidental, 12-2-22
Minutes	13:54 vs. Occidental, 12-2-22	13:54 vs. Occidental, 12-2-22
10+ Scoring Games		

#12 • DARRION TRAMMELL

	Season	Career
Points	21 - 2x; last: vs. Arizona, 11-22-22	39 vs. Abilene Christian+, 3-11-22
Rebounds	4 vs. Troy (12-5-22)	8 vs. Utah Valley+, 1-12-22
Assists	6 at Stanford, 11-15-22	13 vs. Portland+, 12-30-20
Steals	4 at Stanford, 11-15-22	6 - 3x; last: at Stanford, 11-15-22
Blocked Shots		2 vs. CSUN+, 11-30-20
Minutes	35:46 vs. Troy (12-5-22)	41 at Cal Baptist+, 1-17-22
20+ Scoring Games	2 times (1-1)	24 times (13-11)
10+ Scoring Games	5 times (3-2)	54 times (35-19)
10+ Assist Games		1 time (1-0)
Double-Doubles		1 time (1-0)

#13 • JAEDON LeDEE

	Season	Career
Points	23 vs. Brigham Young, 11-11-22	23 vs. Brigham Young, 11-11-22
Rebounds	6 vs. Brigham Young, 11-11-22	8 - 4x; last: at West Virginia&, 3-4-21
Assists	3 - 2x; last: vs. UC Irvine, 11-29-22	3 - 2x; last: vs. UC Irvine, 11-29-22
Steals	3 vs. Arizona, 11-22-22	3 - 2x; last: vs. Arizona, 11-22-22
Blocked Shots	1 - 2x; last: vs. Ohio State, 11-21-22	4 vs. Purdue Fort Wayne@, 11-11-18
Minutes	28:35 vs. Brigham Young, 11-11-22	24 vs. UC Irvine&, 11-21-19
20+ Scoring Games	1 time (1-0)	2 times (1-1)
10+ Scoring Games	3 times (3-0)	11 times (7-4)

#14 • CADE ALGER

	Season	Career
Points	3 - 2x; last: vs. Occidental, 12-2-22	6 vs. Wyoming, 1-30-21
Rebounds	2 vs. Occidental, 12-2-22	2 - 2x; last: vs. Occidental, 12-2-22
Assists		
Steals		1 - 2x; last: vs. Long Beach State, 11-30-21
Blocked Shots		1 vs. UNLV, 1-24-22
Minutes	5:08 vs. Occidental, 12-2-22	5:08 vs. Occidental, 12-2-22
10+ Scoring Games		

#20 • MATT BRADLEY

	Season	Career
Points	23 vs. Arkansas, 11-23-22	30 at Wyoming*, (2-28-22)
Rebounds	7 vs. Arkansas, 11-23-22	10 - 4x; last: vs. Fresno State*, 3-3-22
Assists	8 vs. Occidental, 12-2-22	8 vs. Occidental, 12-2-22
Steals	3 vs. Arkansas, 11-23-22	4 vs. Colorado~, 3-13-19
Blocked Shots	1 - 2x; last: vs. Ohio State, 11-21-22	2 - 2x; last: vs. San Francisco~, 12-5-18
Minutes	35:29 vs. Arkansas, 11-23-22	42 vs. Washington~, 1-11-20
20+ Scoring Games	1 time (0-1)	36 times (19-17)
10+ Scoring Games	4 times (3-1)	101 times (48-53)
10+ Rebounding Games		4 times (2-2)
Double-Doubles		4 times (2-2)

#21 • MILES BYRD

	Season	Career
Points	8 vs. Occidental, 12-2-22	8 vs. Occidental, 12-2-22
Rebounds	1 vs. Occidental, 12-2-22	1 vs. Occidental, 12-2-22
Assists	6 vs. Occidental, 12-2-22	6 vs. Occidental, 12-2-22
Steals	1 vs. Occidental, 12-2-22	1 vs. Occidental, 12-2-22
Blocked Shots		
Minutes	19:35 vs. Occidental, 12-2-22	19:35 vs. Occidental, 12-2-22
10+ Scoring Games		·

#25 • ELIJAH SAUNDER

	Season	Career
Points	4 vs. Occidental, 12-2-22	4 vs. Occidental, 12-2-22
Rebounds	8 vs. Occidental, 12-2-22	8 vs. Occidental, 12-2-22
Assists	3 vs. Occidental, 12-2-22	3 vs. Occidental, 12-2-22
Steals		
Blocked Shots	1 vs. Occidental, 12-2-22	1 vs. Occidental, 12-2-22
Minutes	24:58 vs. Occidental, 12-2-22	24:58 vs. Occidental, 12-2-22
10+ Scoring Games		

* - Mountain West game; ^ - Mountain West Tournament game; ~ - at California; # - at Oakland; @ - at Ohio State; + - at Seattle U; & - at TCU

#31 • NATHAN MENSAH

	Season	Career
Points	18 vs. UC Irvine, 11-29-22	19 vs. UC San Diego, 12-22-21
Rebounds	10 vs. Brigham Young, 11-11-22	15 at Arizona State, 12-10-20
Assists	2 vs. Troy (12-5-22)	4 vs. San Jose State*, 3-2-19
Steals	4 vs. Brigham Young, 11-11-22	5 vs. New Mexico*, 1-31-22
Blocked Shots	4 vs. Ohio State, 11-21-22	6 vs. Saint Mary's, 12-22-20
Minutes	30:38 vs. Troy (12-5-22)	34:12 vs. Utah State*, 2-15-22
10+ Scoring Games	3 times (3-0)	30 times (26-5)
10+ Rebounding Games	1 time (1-0)	16 times (14-2)
Double-Doubles	1 time (1-0)	7 times (6-1)

#33 • AGUEK AROP

	Season	Career
Points	8 vs. Troy (12-5-22)	14, at Air Force*, 1-22-21
Rebounds	5 vs. Troy (12-5-22)	8 - 3x; last: at Colorado State*, 2-4-22
Assists	2 - 2x; last: vs. Ohio State, 11-21-22	3 - 5x; last: vs. Colorado State*, 1-8-22
Steals	3 at Stanford, 11-15-22	4 - 2x; last:: at UNLV*, 1-1-22
Blocked Shots	1 vs. Arkansas, 11-23-22	2 - 8x; last: at Wyoming* (2-28-22)
Minutes	28:09 vs. Arkansas, 11-23-22	30:34 vs. Creighton, 3-17-22
10+ Scoring Games		5 times (4-1)

* - Mountain West game; ^ - Mountain West Tournament game

MISCELLANEOUS STATISTICS

San Diego State's Record When...

	2022-23	Dutcher	SDSU	
Category	Season		Streak	Note CDCU: 2011: In Lat 2014/Ali In Lat Cound CC C in In Lat (O have a more 1/ and have a more than 1/ and 1/ and 1/ and 1/ and 1/ and 1/ and 1/ and 1/ and 1/ and 1/ and 1/ and 1/ and 1/
Home Away	<u>5-0</u> 1-0	72-9 32-21	Won 12 Won 3	SDSU is 28-1 in its last 29, 46-4 in its last 50 and 55-5 in its last 60 home games; 16-game homecourt win streak snapped vs. Boise State (1-22-22) SDSU is 24-7 in its last 31 road games and 87-50 in its last 137 road games; Aztecs are 84-40 in last 124 road games vs. non-AP top 25 teams.
Neutral	1-2	21-12	Lost 2	Actes have won 54 of the last 83 agrees at neutral sites (54-29): Won four of last nine meetings with AP top 25 teams.
Scoring First	5-0	88-20	Won 5	SDSU is 205-54 in its last 259 games in which it has scored first. Last loss: vs. Creighton (3-17-22)
Opponent Scores First	2-2	<u>38-22</u> 109-14	Won 1 Won 2	SDSU is 27-10 in its last 37 and 109-48 in its last 157 games in which the opponent has scored first SDSU is 40-3 in its last 43; 78-6 in its last 84 and 172-22 in its last 194 games when ahead at half; 139-9 in last 1487 at home when leading at half
Leading at Half Trailing at Half	<u>5-1</u> 2-1	109-14	Won 2 Won 1	SDSU is 40-3 in its last 43, 70-6 in its last 64 and 172-22 in its last 144 games when aneda at hair, 139-9 in last 1467 at nome when reading at hair SDSU is 20-37 the last 57 times trailing at the half and 45-66 since the start of '10-11
Tied at Half	21	1.2	Won 1	SDSU is 8-5 in last 13 games that have been tied at half
Leading with 5:00 Left	5-1	115-9	Won 2	Won 368 of last 382; 164-game win streak snapped vs. Boise (2-27-16); Last loss before 164-game win streak: at WYO (1-9-10); 37-game streak snapped vs. Creighton (3-17-22)
Trailing with 5:00 Left	2-1	8-30	Won 1	SDSU is 15-73 in its last 88; Last wins: vs. UC Irvine (11-29-22), vs. Brigham Young (11-11-22), vs. Fresno State (3-4-22), vs. Arizona State (11-18-21)
Tied with 5:00 Left In Overtime	0-1	3-3 2-2	Lost 2 Lost 2	SDSU is 6-6 in last 12 outings SDSU is 23-4 in its last 27 in OT; Last loss: vs. Arkansas (11-23-22); Won last nine OT home games
	0-1	L-L	LUSI Z	10-0 15 2-5 "T III 101, LIST 105. 15. AIKAIISUS (11-20-22), ITAI IIIO IIIIIII 01 IIIIII 01 IIIIII 01 IIIIII 01
SDSU Outrebounds Opp.	5-0	90-10	Won 13	SDSU is 42-1 in its last 43; 59-2 in its last 61; 121-17 in its last 138 and 231-36 in its last 267 games
SDSU is Outrebounded	2-2	30-32	Lost 2	SDSU is 20-17 in its last 37 and 70-62 in its last 132 games when outrebounded; Last win: at Stanford (11-15-22)
SDSU Commits Fewer TOs	6-2	88-18	Won 2	SDSU is 60-12 in its last 72 and 133-25 in its last 158 when committing fewer turnovers. Last loss: vs. Arkansas (11-23-22)
Opp. Commits Fewer TOs	<i>C</i> 1	26-21	Won 3	SDSU is 89-55 in its last 144 games when committing more turnovers; Last win: vs. Fresno State (3-10-22)
SDSU More FT Attempts Opp. More FT Attempts	5-1 2-1	80-8 42-29	Won 3 Lost 1	SDSU is 51-3 in its last 54 and 218-33 in its last 251 games in the category. Last loss: vs. Arizona (11-22-22) SDSU is 85-60 in its last 145 games in this category. Last win: vs.Ohio State (11-21-22)
opp. more i i Anempis	2-1	42-27	LUSI I	3030 IS 05-00 m IIS 031 F43 guines in inis curegoly. Lusi will vs.vino 3101e [11-21-22]
SDSU Shoots Better than Opp.	6-1	107-8	Won 3	SDSU is 25-2 in last 27; 79-4 in last 83; 109-8 in last 117; 269-18 in last 287 with higher FG pct. Last loss: vs. Arkansas (11-23-22)
Opp. Shoots Better than SDSU	1-1	18-34	Lost 1	SDSU is 52-82 since the start of '10-11 when the opponent has a higher FG pct.; Last win: vs. Brigham Young (11-11-22)
SDSU Shoots 50% or Better	4-0	47-1	Won 35	70-game win streak snapped at California (12-8-18). Have won 92 straight at home when FG pct. >= 50.0 pct. (last loss: UNLY, 1-26-02)
SDSU Shoots Between 40-50%	3-1	58-19	Won 2	Since March 3, 2010, SDSU is 153-37 overall and 82-10 at home
SDSU Shoots 40% or Less	0-1	20-22	Lost 2	SDSU is 150-27 when shooting 38.9 pct. or better (since Jan. 31, 2015); SDSU is 115-8 since Feb. 22, 2012, at home, when shooting at least 38.9 pct.
Opp. Shoots 50% or Better	0-1	2-12	Lost 2	Last win: at Air Force (1-22-21)
Opp. Shoots Between 40-50%	5-0	42-21	Won 5	Last loss: vs. Creighton (3-17-22); Last win: vs.Occidental (12-2-22)
Opp. Shoots 40% or Less	2-1	82-9	Won 1	SDSU is 60-6 in last 66; 291-39 in last 330 times the opponent has shot 40 pct. or less; Last loss: vs. Arkansas (11-23-22)
Opp. Shoots 35% or Less	1-0	38-2	Won 2	Had won 35 straight until vs. Boise State (1-22-22); Prior last loss in the category was at CSU (2-25-17); SDSU 35-1 in last 36 gms. at Viejas dating back to 12-18-15 (GCU)
	()	70.10	W 0	
SDSU Bench Outscores Opp. Opp. Bench Outscores SDSU	<u>6-1</u> 1-1	79-19 44-22	Won 2 Won 1	SDSU is 58-11 in its last 69 and 206-43 in this category since the beginning of the 2010-11 season; Aztecs are 174-39 in last 213 games SDSU is 100-56 in this category since the beginning of the 2010-11 season
opp. bench ouscoles 5050	1-1	44-22		Jood is too-Jo in this curegory since the beginning of the 2010-11 Secon
SDSU Scores Less Than 60		2-16	Lost 1	SDSU is 25-44 in its last 69 games when scoring less than 60 points; Last win: vs. Fresno State (3-10-22), snapped 9-game losing streak
SDSU Scores At Least 60 & Less Than 70		35-16	Won 1	SDSU is 91-39 in its last 130 games. Last loss: vs. Creighton (3-17-22) in which 34-game win streak when scoring at least 65 points was snapped; 68-2 since March 15, 2019
SDSU Scores Between 70-79	2-2	45-7	Won 1	SDSU is 47-7 in last 54, 134-15 in its last 149 when scoring 70-79; 31-game win streak snapped vs. Arizona (11-22-22); 48-3 at home in last 51
SDSU Scores Between 80-89	3-0	29-3	Won 22	SDSU is 50-5 in its last 55 games when scoring between 80-89 points
SDSU Scores Between 90-99 SDSU Scores 100+	1-0	<u>14-0</u> 1-0	Won 29 Won 27	The Aztecs have won 29 straight games and are 39-2 since 1999-2000 when scoring 90+ points The Aztecs have won 27 straight games when reaching triple digits. SDSU is 4-0 in games where it has scored 100+ points since the 1999-2000 season.
2020 20162 100+		1-0	WUII 27	the Azlets have world? straight games when reaching hipe argins, 3030 is the in games where it has stored for the points since the 1777-2000 season.
Opp. Scores Less Than 50		14-1	Won 3	SDSU is 18-1 in last 19; 67-4 in last 71 in this category (losses: at UW, 12-7-14; vs. Wyo., 3-14-15; Little Rock, 11-21-15; vs. Boise 1-22-22)
Opp. Scores Less Than 60	3-0	69-7	Won 3	SDSU is 78-7 in its last 85 games in the category; Last loss: vs. Boise State (3-12-22)
				SDSU is 133-4 the last 137 home games when holding the opponent to 60 points or less (last loss: vs. Boise State, 1-22-22)
Opp. Scores Between 50-59	2-0	53-5	Won 2	SDSU is 53-5 in its last 58 games and 93-13 in last 106 games in this category
Opp. Scores Between 60-69 Opp. Scores Between 70-79	<u>2-0</u> 2-1	<u>38-8</u> 18-13	Won 9 Lost 1	SDSU is 21-2 in last 23 games; 93-30 in the category since the start of 2010-11. SDSU is 34-34 in its last 68 games when allowing between 70-79 points
Opp. Scores Between 80-89	0-1	10-13	Lost 5	SDSU is 3-1-3-4 in its task of gaines when anowing between 7-7-7 points SDSU is 3-16 since the beginning of the 2010-11 season in this category.
Opp. Scores Between 90-99		0-3	Lost 3	SDSU snapped a 24-game losing streak in the category by winning at TCU (3-3-12)
Opp. Scores 100+			Lost 9	The Aztecs are 0-3 in this category since the 1999-2000 season.
Wearing Black	0-1	40-27	Lost 2	SDSU is 26-10 in last 36 and 83-58 in its last 141 in the black uniforms; Last worn at home: vs. Air Force (2-12-22)
Wearing Alternate Black (Red Writin Wearing Red	ng)	<u>14-4</u> 2-0	Lost 1 Won 3	Worn at San Diego, vs. Creighton, at CSU, at USU, at WYO, at Fresno State, at UNLY, at UNM, at AFA at Boise State, vs. UNLY, at NEV, at ASU, vs. SMC Aztecs are 17-5 in their last 22 when wearing red since the start of 2010-11; Last worn: vs. Nevada (1-18-20)
Wearing White	7-1	79-15	Won 3	50-6 in last 56; Last worn on the road at Stanford (11-15-22); Last neutral: vs. Arkansas (11-23-22); 15-game win streak ended vs. Utah State (3-7-20)
Wearing Retro White	/ 1	3-1	Won 2	Wore vs. USD and vs. No. 2.7% Kanssa in 2015-16; vs. Alabama State Wyoning, Alfred Terre in 2016-17; vs. Georgia and California, USU, CSU in 2017-18
Wearing Retro White Shorts		7-0	Won 7	Debuted vs. Colorado State (1-4-21)
Wearing Camouflage			Lost 1	SDSU lost to No. 9/9 Syracuse (11-11-12)
Wearing Pewter Gray			Won 2	Uniforms made its debut vs. USD (12-15-12); Also worn against UNLV (1-16-13), FS (2-9-13), BSU (3-13-13)
Wearing Turquoise	1-0	6-0	Won 9	Made its debut vs. Bakersfield (11-20-14); Also vs. SD Christian (11-18-15), vs. Savannah St. (11-28-16), vs. McNeese (11-17-17), vs. Jackson St. (11-27-18),
				vs. Tennessee State (11-25-19), vs. UC Irvine (11-27-20), vs. UT Arlington (11-20-21), vs. UC Irvine (11-29-22)
On Monday	3-0	10-1	Won 9	Aztecs are 22-3 on Monday since the beginning of 2010-11. Last loss: vs. (1/1) Duke (11-19-18)
On Tuesday	2-1	21-7	Won 1	SDSU is 53-14 in its last 67 games played on Tuesday. Last loss: vs. Arizona (11-22-22)
On Wednesday	0-1	21-7	Lost 1	SDSU is 36-11 in last 47 and 66-19 in its last 85 games played on Wednesday
On Thursday	• •	17-3	Lost 1	Aztecs played just 42 Thursday games since the start of the 2010-11 season.
On Friday On Saturday	2-0	16-5	Won 4	SDSU is 38-10 in its last 48 games played on the day SDSU is 88-42 in its last 130 games played on Saturday. Seven-game win streak snapped vs. UNLV (2-22-20)
On Saturday On Sunday		34-18 7-1	Lost 1 Won 7	SUSU is 88-42 in its last 130 games played on Saturday. Seven-game win streak snapped vs. UNLV (2-22-20) The Aztecs have played only 28 Sunday games since the beginning of the 2010-11 campaign (20-8)
		, ,	///////////////////////////////////////	
In November	5-2	30-8	Won 1	SDSU is 64-17 in November since the beginning of the 2010-11 campaign
In December	2-0	20-7	Won 5	The Aztecs are 64-16 in their last 80 games played in December. Last loss: at Michigan (12-4-21)
In January		28-12	Won 1	SDSU is 56-19 in last 74 and 72-23 in last 95 January games
In February In March		<u>31-7</u> 17-8	Won 2 Lost 2	SDSU is 58-20 in its last 78 games played during the month The Aztecs are 63-25 in their last 88 March games
in marcin		17-0	LUSI Z	