# SAN DIEGO STATE AZTECS

2024 NCAA Championship First Round Media Notes Spokane Veterans Memorial Arena | Spokane, Wash. | March 22, 2023

27

ΤM

,**0**0

# NCAA TOURNAMENT INFORMATION

# SAN DIEGO STATE NCAA DIVISION I CHAMPIONSHIP HISTORY

# 16th NCAA Appearance; Record: 11-15; Best Finish: National Runner-Up (2023)

Year	Seed	Region-Round	Site	[Seed] Opponent	Result	Score
1975		West-First	Tempe, Ariz. (University Activity Center)	UNLV	L	80-90
1976		West-First	Eugene, Ore. (McArthur Court)	UCLA	L	64-74
1985		West-First	Salt Lake City, Utah (Special Events Center)	[4] UNLV	L	80-85
2002	13	Midwest-First	Chicago, Ill. (United Center)	[4] Illinois	L	64-93
2006	11	Oakland-First	Salt Lake City, Utah (Huntsman Center)	[6] Indiana	L	83-87
2010	11	Midwest-First	Providence, R.I. (Dunkin' Donuts Center)	[6] Tennessee	L	59-62
2011	2	West-Second	Tucson, Ariz. (McKale Center)	[15] No. Colorado	W	68-50
	2	West-Third	Tucson, Ariz. (McKale Center)	[7] Temple	2ot-W	71-64
	2	West-Sweet 16	Anaheim, Calif. (Honda Center)	[3] Connecticut	L	67-74
2012	6	Midwest-Second	Columbus, Ohio (Nationwide Arena)	[11] N.C. State	L	65-79
2013	7	South-Second	Philadelphia, Pa. (Wells Fargo Center)	[10] Oklahoma	W	70-55
	7	South-Third	Philadelphia, Pa. (Wells Fargo Center)	[15] Fla. Gulf Coast	L	71-81
2014	4	West-Second	Spokane, Wash. (Spokane Veterans Memorial Arena)	[13] N.M. State	ot-W	73-69
	4	West-Third	Spokane, Wash. (Spokane Veterans Memorial Arena)	[12] N.D. State	W	63-44
	4	West-Sweet 16	Anaheim, Calif. (Honda Center)	[1] Arizona	L	64-70
2015	8	South-Second	Charlotte, N.C. (Time Warner Cable Arena)	[9] St. John's	W	76-64
	8	South-Third	Charlotte, N.C. (Time Warner Cable Arena)	[1] Duke	L	49-68
2018	11	West-First	Wichita, Kan. (INTRUST Bank Arena)	[6] Houston	L	65-67
2021	6	Midwest-First	Indianapolis, Ind. (Hinkle Fieldhouse)	[11] Syracuse	L	62-78
2022	8	Midwest-First	Fort Worth, Texas (Dickies Arena)	[9] Creighton	ot-L	<u>69-72</u>
2023	5	South-First	Orlando, Fla. (Amway Center)	[12] Charleston	W	63-57
	5	South-Second	Orlando, Fla. (Amway Center)	[13] Furman	W	75-52
	5	South-Sweet 16	Louisville, Ky. (KFC Yum! Center)	[1] Alabama	W	71-64
	5	South-Elite 8	Louisville, Ky. (KFC Yum! Center)	[6] Creighton	W	57-56
	5	National Semifinal	Houston, Texas (NRG Stadium)	[9] Florida Atlantic	W	72-71
	5	National Championship	Houston, Texas (NRG Stadium)	[4] Connecticut	L	59-76

## SAN DIEGO STATE NCAA TOURNAMENT NOTES

- San Diego State has advanced to the NCAA tournament for the 16th time in program history.
- San Diego State opened the tournament as the higher seed for the ninth time and is 10-5 in games in which it is better seeded.
- San Diego State is a single-digit seed for the ninth time.
- San Diego State competed won a Sweet 16, Elite 8 and Final Four game first time in program history in 2023.
- San Diego State has averaged 69.0 point per game in its 11 victories.
- Brian Dutcher guides his team to the NCAA tournament for the fifth time in the last seven years that a national champion has been crowned.
- Brian Dutcher has been part of 21 previous NCAA tournaments; 16 as an assistant coach and fifth as head coach.
- Brian Dutcher has coached in four Final Fours and won the National Championship in 1989

# SAN DIEGO STATE NCAA TOURNAMENT MEDIA INFORMATION

#### **TEAM HOTEL**

Historic Davenport 10 S. Post Street Spokane, Wash. 99201

## FIRST ROUND - MARCH 22

5-seed San Diego State vs. 12-seed UAB Spokane Veterans Memorial Arena - Spokane, Wash. Tipoff: 10:30 a.m. PT Broadcast: TNT Lisa Byington (play-by-play), Steve Smith (analyst), Robbie Hummel (analyst), Lauren Shehadi (sideline), Bert Bondi (producer)

#### **TEAM AVAILABILITY (Thursday)**

Student-Athlete News Conference 1	1:05	p.m. ·	- 11:20	p.m.	PT
Brian Dutcher News Conference 1	1:20	a.m.	- 11:35	p.m.	PT
Open Practice 1	1:45	a.m. ·	- 12:25	p.m.	PT

#### TEAM AVAILABILITY (Saturday)\*

Open Locker Room	1:35 p.m 2:15 p.m. PT
Student-Athlete News Conference	1:35 p.m 1:55 p.m. PT
Brian Dutcher News Conference	1:55 p.m 2:15 p.m. PT
* - If San Diego State wins Friday.	

#### **MEDIA RELATIONS**

Assistant Athletic Director Richard Stern, Senior Associate Athletics Director Jamie McConeghy and Media Relations Coordinator Sam Meyers are with the team in Spokane, Wash. Please direct any questions toward them.

Assistant Athletic Director: Richard Stern

Cell Phone: 408-318-8111.....E-mail: rstern@sdsu.edu

Senior Associate Athletic Director: Jamie McConeghy Cell Phone: 607-435-5577...... E-mail: jmcconeg@sdsu.edu

Media Relations Coordinator: Sam Meyers Cell Phone: 925-787-9781......E-mail: scmeyers@sdsu.edu

#### San Diego State Social Media

Website: www.GoAztecs.com Twitter: @GoAztecs / @Aztec\_MBB Facebook: facebook.com/goaztecs / @AztecMBB Instagram: @goaztecs / @aztec\_mbb YouTube: youtube.com/goaztecscom

#### VIDEO

San Diego State will provide news conference video and interviews to media outlets through the athletics department file server and through the NCAA Digital Media Hub (ncaa.veritone.com/). Please contact a San Diego State representative for more information.

#### **Director of Video Services: Andrew Burton**

Cell: 619-757-1084.....Email: aburton2@sdsu.edu

# QUICK FACTS

# **General Information**

Location	San Diego, Calif., 92182
Founded	
Enrollment	
Nickname	Aztecs
Colors	Scarlet and Black
PMS Color	
Arena	/iejas Arena at Aztec Bowl
Opened	
Capacity	
Affiliation	NCAA Division I
Conference	Mountain West
President	Adela de la Torre
Athletics Director	John David Wicker
Alma Mater (Year)	Mississippi State (1992)

# **History**

Seasons of Basketball	
First Season of Basketball	
All-Time Record	1,617-1,157-1
NCAA Tournament Appearances	
Seasons of Division I Basketball	53rd
First Season of Division I Basketball	
All-Time Division I Record	929-712
NCAA Division I Tournament Appearances	
Last NCAA Appearance	2023
NIT Appearances	6
Last NIT Appearance	2016

# **Team Information**

	Total	Home	Away	Neu.
2023-24 Record	24-10	14-1	6-8	4-1
2023-24 MW Record	11-7	8-1	3-6	
Mountain West Finish				5th
MW Tournament			Runner-U	p (2-1)
Starters Returning/Lost				2/3
Letterwinners Returning/Lost				4/5

# **Basketball Staff**

Head Coach	Brian Dutcher
Alma Mater (Year)	Minnesota (1982)
Record at SDSU (Years)	175-57( 7th)
Record Overall (Years)	175-57 ( 7th)
Assistant Coach	Dave Velasquez
Alma Mater (Year)	
Assistant Coach	Chris Acker
Alma Mater (Year)	University of Phoenix (2010)
Assistant Coach	JayDee Luster
Alma Mater (Year)	Wyoming (2011)
Assistant to the Head Coach	Mark Fisher
Alma Mater (Year)	Michigan (2001)
Director of Basketball Operations	
Alma Mater (Year)	San Diego State (2002)
Director of Player Development	Aguek Arop
Alma Mater (Year)	
Assistant Director of Athletic Medicine.	Sergio Ibarra
Alma Mater (Year)	Alfred University (2006)
Assistant Director of Strength & Condit	ioning Daniel Marshall
Alma Mater (Year)	Arizona (2008)
Graduate Student Manager	Ali Tavakol
Alma Mater (Year)	
	-

# **DIEGO STATE BASKETBA**

16 NCAA Tournament Appearances (11 times in last 15 years) • Record 16-Time Mountain West Conference Champion Contact: Richard Stern, Assistant Athletic Director - Media Relations (e-mail: rstern@sdsu.edu)

# LIVE COVERAGE

# TV/Stream: TNT

Lisa Byington (play-by-play), Steve Smith (analyst) Robbie Hummel (analyst), Lauren Shehadi (sideline) Bert Biondi (producer)



# Aztec Radio Network: San Diego Sports 760

(pregame starts at 10 a.m. PT) Ted Leitner (play-by-play), Jon Schaeffer (pre, half, post)



National Radio: Westwood One (Sirius Channel 210 or XM Channel 204) Ryan Radtke (play-by-play), Dan Dickau (analyst)

# SCHEDULE / RESULTS

Record: 24-10 | Home: 14-1, Away: 6-8, Neutral: 4-1 MW Record: 11-7 | Home: 8-1, Away: 3-6

Date	SDSU	Opp.	Opponent (TV/Stream)	Time/Results
N.6	17/15		CAL STATE FULLERTON (FS1)	W, 83-57
<u>N.10</u>	17/15		at Brigham Young (ESPN+)	L, 65-74
N.14	rv/rv		LONG BEACH STATE (YurView)	
N.17	rv/rv	rv/rv	^vs. Saint Mary's (ESPN+)	W, 79-54
N.19	rv/rv		^vs. Washington (ESPN2)	
N.25	rv/rv		#vs. California (мwn)	
N.27	rv/rv		POINT LOMA NAZARENE (YurView	
D.1	rv/rv		at UC San Diego (ESPN+)	
D.5	25/rv		at Grand Canyon (ESPNU)	
D.9	25/rv		UC IRVINE (FS1)	
D.19	rv/rv		SAINT KATHERINE (YurView)	W, 91-57
D.21	rv/rv		STANFORD (CBSSN)	W, 74-60
D.29		13/16		W, 84-74
J.3	rv/rv		*FRESNO STATE (FS1)	W, 74-47
J.6	rv/rv		*UNLV (CBS)	W, 72-61
J.9	19/19		*at San Jose State (CBSSN)	W, 81-78
J.13		/rv		L, 70-88
J.17	rv/24			W, 71-59
<u>J.20</u>	rv/24	rv/		L, 66-67
J.23	rv/rv		*WYOMING (CBSSN)	W, 81-65
<u>J.30</u>	rv/rv	rv/rv	*at Colorado State (CBSSN)	L, 71-79
F.3	rv/rv	17/17	*UTAH STATE (Fox)	W, 81-67
F.6	24/24		*at Air Force (FS1)	W, 77-64
F.9	24/24		*at Nevada (CBSSN)	ot-L, 66-70
<u>F.13</u>	rv/rv	rv/25	*COLORADO STATE (CBSSN)	W, 71-55
<u>F.16</u>	rv/rv	rv/rv	*NEW MEXICO (FS1)	W, 81-70
F.20	19/19	rv/rv	*at Utah State (CBSSN)	L, 63-68
F.24	19/19		*at Fresno State (CBSSN)	W, 73-41
F.27	20/19		*SAN JOSE STATE (CBSSN)	W, 72-64
M.5	21/19		*at UNLV (CBSSN)	L, 58-62
M.8	21/19	rv/rv	*BOISE STATE (FS1)	ot-L, 77-79
<u>M.14</u>	rv/rv		+at UNLV (QF) (CBSSN)	ot-W, 74-71
<u>M.15</u>		18/18	+vs. Utah State (SF) (CBSSN)	W, 86-70
M.16			+vs. New Mexico (CH) (CBS)	
<u>M.22</u>	24/25		@vs. [12] UAB (TNT)	<u>10:45 a.m. PT</u>

^ - Continental Tires Main Event (Las Vegas, Nev.) ; # - SoCal Showcase (San Juan Capistrano, Calif.)



# **GAME 35 - NCAA TOURNAMENT FIRST ROUND**

# No. 24/25 [5-Seed] SAN DIEGO STATE AZTECS (24-10) vs. [12-Seed] UAB BLAZERS (23-11)

Friday, March 22 • 10:45 a.m. PT • Spokane Veterans Memorial Arena • Spokane, Wash.



#### Head Coach: Brian Dutcher Career Record: 175-57 (7th Season) Record at San Diego State: Same

# 🖪 UAB

Head Coach: Andy Kennedy Career Record: 366-205 (17th season) Record at UAB: 101-36 (4th season) Record vs. SDSU: 0-0

#### **OFF THE BOUNCE** (through the games of March 16) The San Diego State, the 5-seed in the East Region, opens play in the 2024 NCAA

- Men's Basketball Championship with a first-round matchup against 12-seed UAB on Friday morning at 10:45 a.m. PT at Spokane Veterans Memorial Arena in Spokane, Wash.
- The Aztecs are making their 16th appearance in the Division I event, owning an 11-15 record. Head coach Brian Dutcher has been on the Aztec sidelines for 23 of the program's 26 all-time tournament games and all 11 of the program's victories.
- This is the fifth NCAA appearance for Dutcher, the two-time Mountain West Confer-• ence Coach of the Year, in his seven seasons as head coach with a likely appearance in the 2019-20, when the Aztecs were 30-2, canceled because of the COVID pandemic.
- This is the program's 11th tournament appearance in the last 14 seasons that a champion was crowned. That total does not include the 2019-20 season when SDSU was 30-2 and ranked sixth in the AP poll when the season ended prior to the tournament.
- San Diego State will compete in the East Region for the first time in program history. In first and second round games, SDSU has a 5-3 • record in the South Region, a 4-5 mark in the West Region, and are 0-3 in the Midwest Region for an overall record in the first weekend of 9-11.
- The Aztecs come into the NCAA Tournament having played in its seventh consecutive Mountain West Tournament championship game, its 10th in the last 11 years and over all its 16th in the 25 years of the conference's existence.
- The Aztecs metrics rank among the best in the nation. Through the games of March 16, the Aztecs were ranked No. 18 in the NET, No. 15 in KPI, No. 18 in Kenpom, No. 29 in T-Rank and No. 35 in BPI. San Diego State's NET strength of schedule is No. 28.
- San Diego State owns a 132-33 record (80.0 percent) since the start of the 2019-20 campaign. That's the THIRD-BEST record in the nation, trailing Gonzaga's 146-20 (88.0 percent), and Houston's 146-26 (84.8 percent), and ahead of Baylor's 127-34 (78.9 percent) and Kansas' 133-36 (78.7 percent) records.
- San Diego State owns the SIXTH-BEST record in the nation since the start of the 2009-10 campaign, 359-115 (.757), and is 160-90 (.640) road and neutral site contests in that time frame which is the SEVENTH BEST in the nation.
- San Diego State and UAB are meeting for the second time with the Blazers owning the lone victory in the series. The first meeting came on Dec. 23, 1989, in the championship game at the UAB Classic in Birmingham. The Blazers cruised to a 91-46 victory.
- San Diego State is 12-19 all-time against the current membership of the American Athletic Conference, and won its last game against the • conference. 72-71 over Florida Atlantic in last year's Final Four game in Houston.
- With its win over No. 18 Utah State (March 15), San Diego State improved to 14-9 (.609) under Brian Dutcher against AP Top-25 teams. • The Aztecs were 29-98 (.228) against AP Top-25 teams prior to Dutcher taking over as head coach in 2017-18. SDSU's .609 winning percentage against AP Top-25 teams since the 2017-18 season is the highest in the country (min. 20 games). Rounding out the top 5 are Kansas (.602), Virginia (.591), Duke (.588) and Gonzaga (.587).
- Seven of San Diego State's 10 losses this season have come on the road against Quad 1 opponents, and six of those seven defeats have • come by nine points or less. SDSU has lost Quad 1 road or neutral site games, eight in all, by 1, 4, 5, 6, 7, 8, 9 & 18 points. The other

# **ON NEUTRAL FLOORS**

Below is a look at the best neutral site records (min. 95 games) in the nation since the start of the 2009-10 campaign.

1.         Duke         108         26         .806           2.         Gonzaga         110         33         .769           3.         Kansas         99         31         .762           4.         Villanova         82         31         .726           5.         Kentucky         84         36         .700           6.         Connecticut         69         32         .683           7.         San Diego State         68         33         .673           8.         Florida         80         41         .661           9.         Arizona         68         35         .660           10.         Michiaan         73         38         .658	Rk.	Team	W	L	Pct.
3. Kansas         99         31         .762           4. Villanova         82         31         .726           5. Kentucky         84         36         .700           6. Connecticut         69         32         .683           7. San Diego State         68         33         .673           8. Florida         80         41         .661           9. Arizona         68         35         .660	1.	Duke	108	26	.806
4. Villanova         82         31         .726           5. Kentucky         84         36         .700           6. Connecticut         69         32         .683           7. San Diego State         68         33         .673           8. Florida         80         41         .661           9. Arizona         68         35         .660	2.	Gonzaga	110	33	.769
5.         Kentucky         84         36         .700           6.         Connecticut         69         32         .683           7.         San Diego State         68         33         .673           8.         Florida         80         41         .661           9.         Arizona         68         35         .660	3.	Kansas	99	31	.762
6.         Connecticut         69         32         .683           7.         San Diego State         68         33         .673           8.         Florida         80         41         .661           9.         Arizona         68         35         .660	4.	Villanova	82	31	.726
7.         San Diego State         68         33         .673           8.         Florida         80         41         .661           9.         Arizona         68         35         .660	5.	Kentucky	84	36	.700
8. Florida 80 41 .661 9. Arizona 68 35 .660	6.	Connecticut	69	32	.683
9. Arizona 68 35 .660	7.	San Diego State	68	33	.673
	8.	Florida	80	41	.661
10. Michigan 73 38 .658	9.	Arizona	68	35	.660
	10.	Michigan	73	38	.658

# INSIDE THE MATCHUP

Below is a look at the season averages of both San Diego State and UAB during the 2023-24 season.

Statistic	SDSU	UAB
Scoring	74.6	77.8
Scoring Defense	66.6	75.2
Field Goal Percentage	44.0	45.1
Field Goal Percentage Defense	40.5	44.5
3-Point FG Percentage	31.3	32.6
3-Point FG Percentage Defense	30.5	34.6
Rebounds	38.1	38.1
Turnovers per Game	11.1	11.5
Assists per Game	13.1	13.6
Steals per Game	5.9	6.9

**ELITE DEFENSE** 

Below is a look at the best adjusted defensive ratings according to KenPom through the games of March 16.

Rk.	Team	Rating
1.	Iowa State	87.1
2.	Houston	87.1
3.	Tennessee	91.0
4.	Auburn	91.7
5.	Rutgers	91.8
6.	North Carolina	93.2
7.	Virginia	93.3
8.	Michigan State	93.7
9.	San Diego State	93.8
10.	Kansas	94.2



# San Diego State Aztecs<sup>1</sup>

2023-24 Record: 24-10 (H: 14-1; A: 6-8; N: 4-1) 11-7 MW 16-Time MW Champions, 15 Postseason Berths in Last 17 Years

SDSU has won at least 19 games in 18 straight seasons. SDSU has advanced to the postseason in 15 of the last 17 sea-SDS on a durating of the possessor in 15 of the rash 17 sec-sons in which a champion was crowned (2006 NCA, 2007-09 NIT, 2010-15 NCAA, 2016 NIT, 2018, 2021-23 NCAA). SDSU has won 78 of last 83 gms. when leading at the half.

SDSU has won its last 114-of-123 when having a higher FG

the beginning of the 2005-06 season. Since its founding in 1999, no men's basketball program has won more Mountain West championships (regular-season and tournament) than San Diego State's 16.

SDSU is SIXTH nationally in winning percentage (.740) since

Since 2006, SDSU's 14 appearances in its conference champi

16-1ime MW Champions, 15 Postseason Berths in Last 17	<ul> <li>SDSU has won its last 114-ot-123 when having a higher FG</li> <li>Since 2006, SDSU's 14 ap pct.</li> </ul>	
2 Cade Alger Forward, 6-9, 196, SrSQ (AL-jer) Oakdale, Calif. (Ripon Christian HS/Seattle U)	PPG         RPG         APG         FG         3FG         FT           23-24         0.3         0.4         0.1         0/5         0/2         2/2           eer         0.3         0.3         0.0         9/24         2/10         5/7           reer         Highs:         Pts:         6, Wyoming (1-30-21)   Rebs:         2, 3x, last:         nt Katherine (12-19-23)   Asts:         1, Saint Katherine (12-19-23)         Astars         5.7 rebounds and 1.3 steals per 40 minutes	s. PLNU Played in a career-high r 3-point FGs vs. CSF (11-7-22) & hooter (9-of-24) Averages 15.9 played.
<b>3 Micah Parrish</b> (MIKE-uh) Forward, 6-6, 195, Sr1L Detroit, Mich. (River Rouge HS/Oakland Univ.)	PPG         RPG         APG         FG         3FG         FT           23-24         9.6         4.1         1.8         .394         .298         .733           eer         9.3         4.7         1.2         .430         .335         .756           reer         Highs:         Pts: 20, 3x, last: Wright St. (3-3-22)   Rebs: 12, 3x, Wriginia (11-9-21)   Asts: 4, 9x, last: New Mexico (2-16-24)         Lone double double as an Aztec (15 pts, 10 rebs) a Avg. 6.3 pts, 5.0 rebs, 0.5 assists in 6 NCAA Tourn games 5+ rebs 68 times in 132 career games, im at SDSU w/ 2+ 3FGM Shot .400+ in 73-of-132 g CS Fullerton (11-6-23) 2021-22 Horizon League and the state of th	ney games Multiple steals in 47 cl. 7 games in double digits 22-6 ames Equaled CH w/ 5-3-ptrs vs. All-Def. Team
4 Jay Pal Forward, 6-9, 185, SrTR Omaha, Neb. (Omaha Central HS/Campbell)	PPG         RPG         APG         FG         3FG         FT           23-24         5.3         4.2         0.8         .464         .303         .701           eer         6.6         4.6         1.1         .510         .287         .688           reer         Highs:         Pts:         26, UNC-Asheville         (3-5-23) <u>Rebs:</u> 12, image           fford         (2-25-23) <u>Asts:</u> 5, Tennessee State         (1-14-21)         SH         16 pts vs. Utah State         (2/3) on 5-of-5 FG, 2-of-2	blocks in a game 31 times (20-11) 7-0 when he knocks down at least unds <u>No. 3 in blocks &amp; rebound-</u> 1% FG) & 6.9 rebs in 2022-23.
5 Lamont Butler Guard, 6-2, 205, Sr3L Moreno Valley, Calif. (Riverside Poly HS)	PPG         RPG         APG         FG         3FG         FT           23-24         9.2         2.6         2.9         4.18         303         571           eer         7.6         2.3         2.5         4.11         322         6.71           reer         Highs: Pts;         23, 2x, last: Wyo. (1-23-24)   Rebs;         10,         software he has 10+ pts SDSU is 55-10 when he has 3           Avg. 8.4 pts, 3.5 rebs, 3.0 assists in 8 NCAA Tourney         Avg. 8.4 pts, 3.5 rebs, 3.0 assists in 8 NCAA Tourney	<u>if. Team Only player in Final Four</u> ( <u>vs. FAU, 4-1-23</u> ) SDSU is 34-8 i+ assists & 30-7 when he has 4+ <u>games</u> .
<b>10 BJ Davis</b> Guard, 6-2, 160, FrHS Modesto, Calif. (Modesto Christian HS)	PPG         RPG         APG         FG         3FG         FT           23-24         0.8         0.5         0.1         1/13         1/11         5/7           eer         0.8         0.5         0.1         1/13         1/11         5/7           reer         Highs:         Pts:         5         St. Katherine (12-19-23)   Rebs:         2, 2x,           sno State (1-3-24),   Asts:         1, St. Katherine (12-19-23)         Rebs:         2, 2x,         quin Section co-MVP, and Sacramento Bee Player of	e than 1,400 pts, 500 rebs & 400 l assists & 1.9 steals Sac-Joaquin state third-team honoree, Sac-Joa-
<b>Demarshay Johnson Jr.</b> Forward, 6-9, 205, SoSQ Richmond, Calif. (Salesian College Prep)	PPG         RPG         APG         FG         3FG         FT         Set CHs in pts (8) vs Occidental (12-2-22), rebs (8)         Set CHs in pts (8) vs Occidental (12-2-22), rebs (8)         Set CHs in pts (8) vs Occidental (12-2-22), rebs (8)         Ferruit ranked the No. 27 center in the nation by his HS career, including a 37-0 record in Tri-Coun back-to-back (Fr. & So. yr) CIF North Coast Section D           herine (12-19-23)         Asts: 1, 2x; last: UC Irvine (12-9-23)         Hebs: 8, Saint         HS finished ranked No. 16, No. 14	247Sports.com Was 101-12 in ty Athletic League contests Was ivision III champion In first three
<b>12 Darrion Trammell</b> Guard, 5-10, 175, Sr11 (DAIRY-on TRAH-mel) Marin City, Calif. (Saint Ignatius HS/CCSF/Seattle U)	PPG         RPG         APG         FG         3FG         FT           23-24         7.8         2.4         3.3         .381         .308         .817           eer         13.2         3.0         4.0         .391         .329         .817           reer         Highs:         Pts:         39, Abilene Christian (3-11-22)   Rebs:         8, 40 in the last 7 games (5.7) ln 124 career gr           4h Valley (1-12-22)   Asts:         13, Portland (12-30-20)         .90         .31         .35	<mark>nd SDSU to Final Four</mark> Has scored ga) SH 8 assists vs. SJSU (2/27) ns: 10+ pt gms: 80; 20+ pt gms:
<b>13</b> Jaedon LeDee Forward, 6-9, 240, Sr11 (JAY-din) Houston, Texas (The Kinkaid School/Ohio State/TCU)	PPG         RPG         APG         FG         3FG         FT         1st-leam All-MWNo. 1-14 scorer in the nation (21)           23-24         21.1         8.4         1.4         .557         .410         .734           eer         8.6         4.7         0.6         .525         .291         .728           reer         Highs:         Pts:         34, 2x; lost: at UNLV (3-14-24)   Rebs: 17, shington (11-19-23)   Asts: 4, New Mexico (1-13-24)         .734	gms - 23.6 ppg - 57.1 FG%, 50.0 /48 as an Aztec One turnover or , all w/SDSU & 12 this year <u>No.</u>
<b>14</b> Reese Waters Guard, 6-6, 212, JrTR Long Beach, Calif. (St. Bernard HS/Southern Calif.)	PPG         RPG         APG         FG         3FG         FT           23-24         10.1         3.7         1.2         .415         .369         .914           eer         7.5         2.7         0.9         .426         .359         .849           reer         Highs:         Pts:         24, California (11-25-23)         Rebs:         12, UC           ne         (12-9-23)         Asts:         4, 2x, last:         Utah (1-14-23)         NCA	10+ pt gms (24-10 overall & 13-5 ar 23 starts at SDSU are a career 2 at SDSU) <u>2022-23 Pac-12 Sixth</u>
21 Miles Byrd Guard, 6-7, 185, SoSQ Stockton, Calif. (Lincoln HS)	PPG         RPG         APG         FG         3FG         FT           23-24         4.0         2.6         0.9         .369         .279         .846           eer         4.0         2.3         1.0         .387         .280         .821           reer         Highs:         .Pts:         1.3         .New Mexico (1-13-24)         .Rebs:         .6         Saint           herine (12-19-23)         .Asts:         .6         .xes:         .6         Saint         No. 20 shooting guard & No. 10 overall in Calif.	12/31/09) 10 pts at Utah State I 4 blocks vs. New Mexico (2/16)
25 Elijah Saunders Forward, 6-8, 225, SoSQ Phoenix, Ariz. (Sunnyslope H5)	PPG         RPG         APG         FG         3FG         FT           23-24         6.3         3.7         0.9         4.16         .321         23/24           eer         4.5         2.9         0.7         .404         .321         .833           reer         Highs:         Pts:         16, Washington (11-19-23)         Rebs:         8, 2x, lost:           shington (11-19-23)         Jast: Saint Katherine (12-19-23)         Rebs:         8, 2x, lost:         64 Player of the Year, 6A Southwest Section Player	ing gms (6 in total) have come this <u>4-star prospect, 1,000-pt scorer &amp;</u> r., earned back-to-back Conference
40 Miles Heide Forward, 6-10, 224, FrHS North Bend, Wash. (Mount Si HS) (HIGH-dee)	PPG         RPG         APG         FG         3FG         FT           23-24         2.0         2.3         0.1         .646         0/3         7/19           seer         2.0         2.3         0.1         .646         0/3         7/19           reer         Highs:         Pts:         6, at Air Force (2-6-24)         Rebs:         9, St.           herine (12-19-23)         Asts:         2, Long Beach State (11-14-23)         State champs in 2020, r	. 2022-23 4A KingCo Player of the ebs, 2.0 blks In 3 varsity seasons was 76-9, incl. 44-1 in league play
<b>Brian Dutcher</b> 7th year Head Coach 25th season at SDSU / 35th seas	<ul> <li>the NCAA tournament in 2017-18 season.</li> <li>At least 21 victories in each of his first 6 seasons as HC.</li> <li>A member of all of SDSU's record 16 MW championships.</li> <li>His teams are 142-12 where the season of the floor.</li> </ul>	gram's first national title in 1989 en owning a higher FG. Pct. en the opponent shoots 40 pct. or ome & 70-6 in its last 76 hm gms.

SCHE	DULE/RESULTS		
Date	Opponent (Television/Strea	m)	Note
<u>Oct. 30</u>	CSU SAN MARCOS (exhibition)	W, 81-50	» The Aztecs and Cougars met for the first time despite being only 31 miles apart, and SDSU won its 30th consecutive exhibition game.
<u>Nov. 6</u>	CAL STATE FULLERTON (FS1)	W, 83-57	» San Diego State is 24-10 all-time against CSF; on its home floor SDSU is 15-4 against the Titans, incl. an 80-57 victory last season.
<u>Nov. 10</u>	at Brigham Young (ESPN+)	L, 65-74	» San Diego State is 4-31 in games at the Marriott Center; overall Coach Dutcher is 3-3 vs. the Cougars.
<u>Nov. 14</u>	LONG BEACH STATE (YurView)	W, 88-76	» SDSU is 22-10 at home against the Beach, including wins in 10-of-the last 11 at home since 1978 & are 8-0 in the Dutcher/Fisher Era vs. LBSU.
<u>Nov. 17</u>	^vs. Saint Mary's (ESPN+)	W, 79-54	» Aztecs are one of two teams since the start of 2010-11 to hand Saint Mary's multiple 23 point or worse losses (also: Gonzaga)
<u>Nov. 19</u>	^vs. Washington (ESPN2)	ot-W, 100-97	» SDSU & Washington are tied 3-3 in the all-time series, and the Aztecs move to 2-0 in the program's last two meetings.
<u>Nov. 25</u>	#vs. California (MWN)	ot-W, 76-67	» The Aztecs are 8-6 vs. California all-time incl. three neutral site wins.
<u>Nov. 27</u>	POINT LOMA NAZARENE (YurView)	W, 71-51	» San Diego State is 10-5 all-time vs. PNLU, but 9-1 at home against the Sea Lions. Since moving to DI, SDSU is 3-0 w/ a 19-pt win margin vs. PNLU.
Dec. 1	at UC San Diego (ESPN+)	W, 63-62	» SDSU leads 14-0 in the all-time series and is 3-0 w/ UCSD as a Division I opponents, including 1-0 at UC San Diego.
Dec. 5	at Grand Canyon (ESPNU)	L, 73-79	» Return game from 2019; Aztecs trail 1-4 in the series incl. losses of 74-79 (12-7-16) & 73-79 (12-5-23) in appearances at GCU.
<u>Dec. 9</u>	UC IRVINE (FS1)	W, 63-62	» SDSU is 13-7 all-time & 9-3 in home games vs. the Anteaters, but have met only three since 1997, all Aztec victories.
Dec. 19	SAINT KATHERINE (YurView)	W, 91-57	» SDSU is 3-0 vs. the Firebirds and has won those games by an average of 53.0 points.
Dec. 21	STANFORD (CBSSN)	W, 74-60	» SDSU is 2-4 vs. the Cardinal with the Aztecs winning both matchups against Stanford in the two games played since 1997.
Dec. 29	at Gonzaga (ESPN2)	W, 84-74	» SDSU leads the series 3-2 w/ the Aztecs going 2-1 in games in Spokane. SDSU is 2-0 in its last two meetings, both w/ Gonzaga nationally ranked.
<u>Jan. 3</u>	*FRESNO STATE (FS1)	W, 74-47	» SDSU leads 71-56 in the all-time series; 27-point win is the 2nd-highest in the series for SDSU which has won nine straight vs. Fresno State
<u>Jan. 6</u>	*UNLV (CBS)	W, 72-61	» Aztecs are 9-1 in the last 10 vs. UNLV in VA; Had gone 342 days w/o a loss & had a 26-game win streak snapped by UNLV in Viejas (2-22-20).
<u>Jan. 9</u>	*at San Jose State (CBSSN)	W, 81-78	» SDSU has won 12 straight (regardless of location), and is 6-4 at The Event Center, but just 14-26 in San Jose against the Spartans.
<u>Jan. 13</u>	*at New Mexico (CBS)	L, 70-88	» Aztecs' last 3 games at NM; a 28-point win (85-57 on 1-29-20), SDSU's largest in The Pit in 43 games & Butler's buzzer-beater last year & this season
<u>Jan. 17</u>	*NEVADA (CBSSN)	W, 71-59	» SDSU is 12-0 vs. Nevada in Viejas Arena in the MW era and is 14-1 all-time at home vs. the Wolf Pack.
<u>Jan. 20</u>	*at Boise State (CBS)	L, 66-67	» SDSU is 4-8 all-time in Boise w/ seven of the 12 meetings have been decided by 6 points or less.
<u>Jan. 23</u>	*WYOMING (CBSSN)	W, 81-65	» Aztecs are 32-11 vs. the Cowboys in San Diego incl. 19-5 in VA. SDSU has won 16 straight in VA and has not lost at home since 2007 vs. Wyoming.
<u>Jan. 30</u>	*at Colorado State (CBSSN)	L, 71-79	» SDSU is 12-6 in its last 18 at CSU incl. a 4-2 record in Moby Arena in the last six & 3 of those 4 Aztec wins have been by double digits.
<u>Feb. 3</u>	*UTAH STATE (Fox)	W, 81-67	» SDSU is 10-0 vs. Utah State at home since the Aggies joined the MW in '13-14 & eight of those 10 wins are by double digits.
<u>Feb. 6</u>	*at Air Force (FS1)	W, 77-64	» The Aztecs are 25-17 all-time at USAFA; Aztecs are 9-2 in the last nine visits to Clune Arena, including wins in its last five, all by double digits.
<u>Feb. 9</u>	*at Nevada (cbssn)	ot-L, 60-77	» Overall SDSU is 7-7 in games in Reno & 6-6 in Lawlor Events Center, which included losses in its last two appearances in the facility.
Feb. 13	*COLORADO STATE (CBSSN)	W, 71-55	» SDSU is 12-3 in the last 15 regardless of location; 21-4 vs. CSU in Viejas Arena & CSU's 11 point second half are its fewest in the MW era.
<u>Feb. 16</u>	*NEW MEXICO (FS1)	W, 81-70	» The Aztecs 17.8 average margin of victory since 2019-20 is largest by any opponent in at least 25 years; 8-2 in last 10 vs. UNM at home.
<u>Feb. 20</u>	*at Utah State (CBSSN)	L, 63-68	» SDSU is 5-5 at USU in the MW era & the Aggies snapped San Diego State's 5-game win streak in the series with its victory.
<u>Feb. 24</u>	*at Fresno State (CBSSN)	W, 73-41	» SDSU is 11-4 in Save Mart Center and has won the last six including a limiting the Bulldogs to 84 points combined in its last two games in Fresno.
Feb. 27	*SAN JOSE STATE (CBSSN)	W, 72-64	» The Aztecs are 33-8 all-time vs. SJSU at home incl. 13-0 at VA and are 19-1 in their last 20 regardless of location, including the last 12 in a row.
March 5	*at UNLV (CBSSN)	L, 58-62	» Aztecs 21-3 in last 24 vs. UNLV (any location); SDSU 13-2 in its last 15 games vs. UNLV at Thomas & Mack Center
March 8	*BOISE STATE (FS1)	ot-L, 77-79	» San Diego State is 8-4 all-time at home against the Broncos & its 20-pt loss at VA last year, is Boise State's second worst MW road loss since 2013-14.
Mountai	in West Championship (Thoma	s & Mack Center	; Las Vegas, Nev.)
	[4] at UNLV (QF) (CBSSN)	ot-W, 74-71	» San Diego State has won Mountain West tourney titles in 2002, 2006, 2010, 2011, 2018, 2021 & 2023 and is in search of its eighth title in 2024.
March 15	[1] Utah State (SF) (CBSSN)	W, 86-70	» SDSU is 44-18 (.710) all-time at the MW Championship, representing the best overall record in league history.
March 16	[6] New Mexico (CH) (CBS)	L, 61-68	» San Diego State has won a Mountain West-high 16 conference crowns (regular season, tournament).
NCAA To	ournament - First and Second	Round (Spokane	Veterans Memorial Arena; Spokane, Wash.)
March 22	2 <b>F121 UAB</b> mm	10:45 a.m. PT	» San Diego State lost to UAB in their one meeting 91-46, at the UAB Invitational on Dec. 23, 1989

March 22 [12] UAB (mm) 10:45 a.m. PT » San Diego State lost to UAB in their one meeting, 91-46, at the UAB Invitational on Dec. 23, 1989.

^ - Continental Tires Main Event (Las Vegas, Nev.).# - SoCal Showdown (San Juan Capistrano, Calif.). \* - Mountain West game. + - Mountain West Tournament (Las Vegas, Nev.). Times are local to the site.

Quad 1 loss came in its last regular-season game, 77-79, vs. Boise State in Viejas Arena. The Aztecs loneother loss was a Quad 2 game at UNLV, 71-74, on the Rebels Senior Night.

- San Diego State's 36 conference tournament wins since the 2008-09 season are the most in the country over that span (Gonzaga is second at 33).
- Senior forward Jaedon LeDee has been named a second-team All-American by The Sporting News and Field of 68, a third-team honoree
  by the Associated Press and an honorable mention performer by the USBWA. In addition, he is a finalist for the Karl Malone Award, which
  recognizes the nation's to power forward and is on the national ballot for the John R. Wooden Award for the national player of the year, but
  strangley did not win the Mountain West Player of the Year as voted on by the coaches in the league.
- Brian Dutcher is in his seventh season as San Diego State's head coach and his 25th season on the Aztec sidelines. In his six-plus seasons as
  head coach, he has led the Aztecs to five conference titles, seven Mountain West championship game appearances, a 175-56 (.758) overall
  record, the 2023 NCAA national championship game, has been named the national coach of the year, and twice the Mountain West Conference
  Coach of the Year.

# THE EAST REGION & THE CITY OF SPOKANE

- San Diego State is competing in the East Region for the first time in program history.
- While this will be the Aztecs first time playing in the East Region, the city of Spokane is not new for San Diego State.
- SDSU, in the West Region in 2014, went 2-0 in Spokane Veterans Memorial Arena. As a 4-seed, the Aztecs defeated New Mexico State (73-69) and North Dakota State (63-44).
- In three regular season games at Gonzaga, San Diego State has a 2-1 mark, including an 84-74 victory on Dec. 29, 2023. The teams split
  the first two matchups: a 79-76 win on Nov. 16, 2010, and a 69-48 loss on Nov. 14, 2016. In each of those games Gonzaga was nationally
  ranked: No. 11 in the 2010 meeting, No. 14 in 2016 and No. 13 this season.

# **MEDIA RELATIONS**

**MEDIA RELATIONS OFFICE** Fowler Athletics Center 5302 55th Street, Suite 3014 San Diego, CA 92182 Office: 619.594.5547 Fax: 619.582.6541

# **RICHARD STERN**

Assistant Athletic Director - Media Relations Coaching Staff & Player Interviews E-Mail: rstern@sdsu.edu Office: 619.594.4348

# STAY CONNECTED

- Athletics Website: goaztecs.com
- Twitter:@GoAztecs / @Aztec\_MBB
- Facebook: facebook.com/goaztecs / AztecMBB
- Instagram: @goaztecs / aztec\_mbb
- YouTube: youtube.com/goaztecscom

# SERIES VS. UAB

Series:	IIAR I	ends	1-0			
			0.0/0	٥١		
						-
Neut	r <b>al</b>				0	)-0
SDSU as Top 25 Team					0	)-0
vs. Top 25 UAB Team					0	)-0
MWC	Era				0	)-0
<u>Dutche</u>	r vs.	UAB			0	<u>)-0</u>
Date	SD	AB	Location		Sco	ore
<u>D.23.89</u>			Birmingham		L 41-	<u>.96</u>

# SERIES HISTORY VS. AMERICAN ATHLETIC

vs. AAC: 12-19 (H: 6-7, A: 3-9, N: 3-3) Streak: W1 (last: A.1.23 vs. Florida Atlantic)

	W	L
Charlotte	0	2
East Carolina	1	0
Florida Atlantic	3	0
Memphis	0	1
North Texas	0	1
Rice	3	1
SMU	0	2
South Florida		
Temple	2	0
Texas-San Antonio		
Tulane		
Tulsa	2	6
UAB	0	1
Wichita State	1	5
TOTAL	12	19

# HISTORY VS. CONFERENCES IN THE TOURNEY

Below are San Diego State's records vs. conference's in the NCAA Tournament. (Note: conference affiliation are based on the 2023-24 season)

· · · · · · · ·	W	L
American Athletic	2	0
ASUN	0	1
Atlantic Coast	0	3
<u>Big 10</u>	0	2
Big 12	1	<u> </u>
Big East	2	3
Big Sky	1	0
Colonial	1	0
Conference USA	1	0
Mountain West	0	2
Pac-12	0	2
SEC	1	1
Southern	1	0
Summit	1	0
	11	15

# HOW WE WIN

- Once again, this season, San Diego State is trending as one of the nation's best in defense. After the games of March 16, according to KenPorn, the Aztecs are ninth in adjusted defensive efficiency (93.8), 20th in 3-point percentage defense (30.5), and 33rd in effective field goal percentage (47.2).
- San Diego State has won 111 of its last 120 games (111-9; 92.5 percent) when holding its opponent to less than 60 points.
- San Diego State is 97-8 (92.4 percent) the last 105 times it has outrebounded its opponent.
- San Diego State has won 204 of its last 235 games (204-31; 85.5 percent) when limiting opponents to 30.0 percent or less from 3-point range.
- In its last 432 games in which it has forced at least 10 turnovers, San Diego State has won 341 times (341-91; 78.9 percent).
- San Diego State is 76-15 (83.5 percent) in its last 91 games in which it had blocked at least three shots.
- San Diego State has won 33 of its last 38 games (33-5; 86.8 percent) when it limits its opponent to five or fewer offensive rebounds.
  - San Diego State is 75-21 (78.1 percent) in its last 96 games in which it has at least five steals.
  - San Diego State is 38-7 (84.4 percent) when Lamont Butler has multiple steals in a game.
  - San Diego State is 25-6 (80.6 percent) when Jaedon LeDee has at least five defensive rebounds.

# SAN DIEGO STATE'S RESUME

Below is a look at some highlights from San Diego State's NCAA tournament resume (through the games of March 16).

- The Aztecs have impressive metrics, including 20th in the NET, 21st in KenPom, 16th in KPI, 29th in T-Rank, and 35th in BPI.
- San Diego State has played the THIRD toughest schedule in the nation based on its RPI strength of schedule.
- While the Aztecs have 10 losses, nine are Quad 1 games, eight on the road and one at home. Its other loss is a Quad 2 on the road.
- San Diego State has a 10-10 record in Quad 1 and Quad 2 games this year and has won two of its last three Quad I games.
- San Diego State has quality NET wins, including a 25-point win over No. 16 Saint Mary's (79-54), a 10-point win at No. 17 Gonzaga (84-74), an 11-point home win over No. 22 New Mexico (81-70), and a 16-point victory at the Mountain West Tournament over No. 38 Utah State (86-70).
- San Diego State enters the tournament with a 18-1 record in Quad 2 (6-1), Quad 3 (6-0) and Quad 4 (6-0) games.
- San Diego State's nine Quad 1 losses came by a combined total of 62 points (6.9 ppg).
- Overall, the Aztecs are 4-9 in Q1 games, but it is worth noting that only two of those 13 games were played at home.
- San Diego State has lost only one home game (vs. NET No. 26 Boise State).
- San Diego State has suffered one loss on a neutral floor (vs. NET No. 22 New Mexico).
- All of SDSU's losses have come against teams that are playing in the postseason. Nine of the Aztecs' 10 losses came against teams that are
  part of the 68-team field of the NCAA Tournament and the other is competing in the NIT.
- Through the games of March 16, San Diego State has the No. 25 NET strength of schedule.

# **KEYS TO VICTORY**

- San Diego State is 20-0 this season when leading at the half. (SDSU is 211-24 (.898) in the last 235)
- San Diego State is 22-2 this season when leading with five minutes to play. (SDSU is 411-16 (.963) in the last 427)
- San Diego State 10-2 this season when scoring first. (SDSU is 232-58 (.800) in the last 290)
- San Diego State is 18-4 this season when it out-rebounds its opponent. (SDSU is 269-42 (.865) in the last 311)
- San Diego State is 16-0 this season when it attempts more free throws than its opponent. (SDSU is 251-33 (.884) in the last 284)
- San Diego State is 18-3 this season when it shoots a higher field goal percentage. (SDSU is 304-21 (.935) in the last 325)
- San Diego State is 12-3 this season when its opponent shoots 40% or lower. (SDSU is 318-42 (.883) in the last 360)
- San Diego State is 8-0 this season when it holds its opponent to under 60 points. (SDSU is 99-7 (.934) in the last 106)
- San Diego State is 15-4 this season when it commits fewer turnovers than its opponent. (SDSU is 163-31 (.840) in the last 194)

# **ROAD (AND NEUTRAL) WARRIORS**

With San Diego State playing 19 neutral site and true road games during the 2023-24 regular season and conference tournament (5 neutral site and 14 true road games), here are some road and neutral site facts about SDSU:

- Since the start of the 2009-10 season, San Diego State's 107-67 (.615) record in road games is the SEVENTH best in the nation.
- Since the start of the 2009-10 season, San Diego State's 68-33 (.673) record in neutral site games (min. 100 games) is the SEVENTH best in the nation.
- Since the start of the 2009-10 season, in a minimum of 250 games, San Diego State's 175-100 (.636) record in road/neutral games is the SIXTH best in the nation.
- Since the start of the 2009-10 season, San Diego State's 77-51 (.602) record in road games against the Mountain West, leads the conference.

# STREAKS ON THE LINE FOR THE AZTECS ON FRIDAY

When the Aztecs play UAB on Friday here are some of the streaks that are on the line for SDSU:

- 46-game win streak when shooting 50 percent or better.
- 37-game win streak when attempting more free throws than its opponent.
- 35-game win streak when scoring between 80 and 89 points.
- 26-game win streak when leading at the half.
- 24-game win streak when holding its opponent to under 60 points.
- 18-game win streak when limiting its opponent to shooting 35 percent or less from the field.
- 4-game win streak when scoring first.
- 2-game win streak at Spokane Veterans Memorial Arena

# THE ELITE OF THE ELITE DEFENSE

Known for one of the nation's staunchest defenses, since former head coach Steve Fisher arrived on The Mesa prior to the 1999-00 season, current Aztecs' head coach Brian Dutcher has kept the stifling defense as the calling card of his program as well.

- San Diego State has ranked in the top 25 of KenPom's Adjusted Defensive Efficiency in each of the last five seasons: No. 10 in 2019-20, No. 21 in 2020-21, No. 2 in 2021-22, No. 4 last year and No. 9 this year (through the games of March 16).
- San Diego State is one of three programs in the nation who have been in the top 25 in Kenpom's Adjusted Defensive Efficiency ranking in each of the last five campaigns. The other two are Houston and Kansas.

# LEDEE CLIMBING THE AZTECS' SINGLE-SEASON LIST

Jaedon LeDee is authoring one of the most impressive single seasons in San Diego State history. Here is where he stands on some of the program's single season lists entering the NCAA Tournament and the program record for that category.

- No. 1 in points (696)
- No. 1 in free throw attempts (286)
- No. 2 in free throws (210)/No. 1 (213 by Bob Brady, 1952-53)
- No. 2 in efficiency points (735)/No. 1 (820 by Michael Cage, 1983-84)
- No. 3 in scoring average (21.1)/No. 1 (24.5 by Michael Cage, 1983-84)
- No. 3 in field goals (235)/No. 1 (250 by Michael Cage, 1983-84)
- No. 3 in points/rebounds/assists (1,018)/No. 1 (1,050 by Michael Cage, 1983-84)
- No. 4 in points/rebounds/assists average (30.85)/ No. 1 (37.50 by Michael Cage, 1983-84)
- No. 16 in field goal attempts (422)/No. 1 (534 by Brandon Heath, 2006-07)
- No. 18 in minutes (1,080)/No. 1 (1,302 by D.J. Gay, 2010-11)
- No. 19 in rebounds (277)/No. 1 (394 by Al Skalecky, 1966-67)

# SAN DIEGO STATE VS. THE MOUNTAIN WEST CONFERENCE

- San Diego State is 441-319 (.580) overall against current members of the Mountain West Conference. (H: 256-92, A: 145-206, N: 40-21)
- The Aztecs are 160-45 (.780) all-time at home against all members of the Mountain West (since the start of the 1999-00 season). Of those
  160 victories, 98 have come by 10 or more points (61.6 percent).
- SDSU has won 36 of its last 38 (36-2; 94.7 percent) league games at Steve Fisher Court and has outscored its opponents by 16.3 points per game in those wins.
- San Diego State is 100-101 all-time in road contests against all members of the Mountain West (since the start of the 1999-00 season). Of those 100 victories, 50 have come by 10 or more points.
- In league contests against all members of the Mountain West, San Diego State has a 260-146 (.642) record.

# **CLOSING OUT GAMES**

San Diego State is one of the elite teams when it comes to closing out opponents and chalking up the wins.

- SDSU is 22-2 this year, 158-12 under Brian Dutcher and 411-16 in its last 427 games in which it has a lead with five minutes to play.
- The Aztecs are 14-3 in their last 17 games that have been decided by one possession or which have gone into overtime.
- Since Brian Dutcher took control of the program (since the start of the 2017-18 season), San Diego State has won 24-of-39 games (24-15) which have been decided by one possession or which have gone into overtime.

# **MOUNTAIN WEST TOURNAMENT NOTES**

- San Diego State's seven consecutive Mountain West championship appearances and 16 overall championship appearances are a league record.
- Jaedon LeDee becomes San Diego State's single-season scoring leader with 696 points, passing Michael Cage's 686 set in the 1983-84 campaign.
- Jaedon LeDee becomes the 37th Aztec with 1,000 career points while playing at San Diego State.
- Jaedon LeDee's 13.2 points per game improvement (21.1 from 7.9) from last season is the second-highest improvement of any Aztec 1,000-point scorer (Jamaal Franklin, 14.5 (17.4 from 2.9 from 2010-11 to 2011-12)).
- Jaedon LeDee set an Aztec record with 81 points in a Mountain West tournament, easily passing the previous team record of 62 set by Chase Tapley in the 2012 tournament.
- Jaedon LeDee was named to the all-Mountain West tournament team after averaging 27.0 points and 10.0 rebounds per game.
- San Diego State falls to 175-57 (.754) under head coach Brian Dutcher, including a 27-11 (.711) mark in games played in March.
- San Diego State falls to 7-9 all-time in Mountain West Championship games.
- San Diego State falls to 44-18 in the Mountain West tournament for a winning percentage of 71.0 percent. The 44 wins are still easily
- the most by any team current or former in league history (second currently is tournament host UNLV with 29).
- San Diego State fell to 17-4 in its last 21 Mountain West tournament games.
- San Diego State falls to 10-2 in its last 12 postseason games (5-1 in MW tournament, 5-1 in NCAA Tournament).
- San Diego State falls to 8-2 as the No. 5 seed in the Mountain West tournament. The rest of the No. 5 seeds in the Mountain West tourna
  ment are 7-21.

# **BIG NOTES**

- The Aztecs committed just six fouls against SJSU, their fewest against any DI team since at least the 1996-97 season.
- San Jose State's two free throw attempts on Feb. 27 match the fewest by an Aztec opponent since at least the start of the Mountain West era (1999-00). It was the ninth time an Aztec opponent has attempted only two free throws and the first since Occidental took that many on Dec. 2, 2022.
- San Diego State's nine blocked shots at Fresno State (Feb. 20) are the most in all games since it swatted 10 shots against No. 25 Utah on Nov. 18, 2014, and the most in a road game since it totaled 10 at UNLV on Feb. 16, 2013.
- San Diego State is 59-37 (.615) in Mountain West road games & 88-12 (.880) in league home games since the start of the 2013-14 season (when the current configuration of the league started), which are the best records in the league in both categories in that time frame.
- San Diego State stands at 101-101 in road games against Mountain West teams since the start of the conference (1999-00). The only
  program with at least a .500-win percentage in games against Mountain West team on the road.
- San Diego State is 28-4 in its last 32 games immediately following a loss.
- San Diego State has lost back-to-back games just four times in its last 209 games (since Feb. 14, 2018).
- San Diego State committed just two turnovers against Wyoming (Jan. 23). The two turnovers are the fewest in program history, the fewest in Viejas Arena history, equaled the second fewest in Mountain West history (all games including league games) and is tied for the second fewest in a Division I game this season.
- Jaedon LeDee has three career games with at least 20 points, 10 rebounds and 3 steals, which is tied with Jamaal Franklin for the most by an Aztec since the 2005-06 season. The complete list of Aztecs with at least 20 points, 10 rebounds and 3 steals in a game since 2005-06: Jaedon LeDee - 3, Jamaal Franklin - 3, Kawhi Leonard - 1, Jalen McDaniels - 1, Chase Tapley - 1, Billy White - 1.
- Head Coach Brian Dutcher has recorded at least 21 victories for the seventh consecutive season.
- At San Jose State (Jan. 9), forward Jaedon LeDee recorded his second game of at least 30 points and at least 10 rebounds of the season

# **AZTEC COACHING STAFF**

**HEAD COACH** 

# **BRIAN DUTCHER**

- Seventh season as head coach (175-57 record)
- 25th year at San Diego State
- 1989 NCAA Champion
- 4 NCAA title game appearances
- 20 NCAA tournament appearances
- 16-time Mountain West champion
- 2020 USA Today National Coach of the Year
- 2020 & 2021 MW Coach of the Year (coaches & media)
- 2020 & 2021 NABC District 17 Coach of the Year
- 2020 USBWA District IX Coach of the Year

# **ASSISTANT COACH**

# **DAVE VELASQUEZ**

- 22nd season at SDSU / 11th as AC (280-95 record)
- Started as a student manager in 2002-03, then head manager, walk-on, scholarship athlete, director of player development and now AC

# **ASSISTANT COACH**

# **CHRIS ACKER**

- 5th season with San Diego State (132-33 record)
- 9th year as a Division I AC
- Was 92-9 in six years as HC at Citrus College in Los Angeles
- Won a state title w/Citrus College in 2008
- Played professionally both internationally and domestically

# **ASSISTANT COACH**

# **JAYDEE LUSTER**

- 3rd season with San Diego State (76-26 record)
- 8th as a Division I AC

# ELITE LEADER

In his seventh season head coach Brian Dutcher has led the Aztecs to 175 wins, the most by any SDSU coach, in that time frame, in its 103 seasons of basketball on The Mesa and the fifth most by any head coach in the nation since the start of the 2017-18 campaign.

Since the start of the 2017-18 season only two first time head coaches who were hired that year, have amassed at least 150 victories:

- 1. Brian Dutcher, San Diego State (175)
- 2. Bob Richey, Furman (156)

# **BEST COMBINED FB & MBB RECORDS**

Below is a look at the best combined football and basketball records in the nation since fall 2010-11. (through the games of March 16)

Rk.	Team	W	L	Pct.
1.	San Diego State	480	179	.728
2.	Ohio State	481	182	.725
3.	Oregon	481	194	.713
4.	Duke	470	197	.705
5.	Alabama	462	206	.692
6.	Wisconsin	462	207	.691
7.	Arizona	451	203	.690
8.	Kentucky	461	208	.689
9.	Michigan State	454	209	.685
10.	Cincinnati	441	206	.682

# 2023-24 MW STANDINGS (through March 16)

	Conference		Overall			
	W	L	Pct.	W	L	Pct
Utah State (20/19)	14	4	.778	27	6	.818
Nevada (rv/rv)	13	5	.765	26	7	.788
Boise State (rv/rv)	13	5	.765	22	10	.688
UNLV	12	6	.667	19	12	.613
San Diego State (24/25)	11	7	.611	24	10	.706
New Mexico (rv/rv)	10	8	.556	25	10	.714
Colorado State (rv/)	10	8	.556	24	10	.706
Wyoming	8	10	.444	15	17	.469
Fresno State	4	14	.222	11	20	.355
San Jose State	2	16	.111	9	23	.281
Air Force	2	16	.111	9	22	.300

# MOUNTAIN WEST PLAYER OF THE WEEK

Nov. 13	Kenan Blackshear, Gr., G, Nevada
	(Freshman) Cam Manyawu, F, Wyoming
Nov. 20	Jaedon LeDee, Sr., F, San Diego State
	(Freshman) JT Toppin, F, New Mexico
Nov. 27	Isaiah Stevens, Gr., G, Colorado State
	(Freshman) JT Toppin, F, New Mexico
Dec. 4	Isaiah Stevens, Gr., G, Colorado State
	(Freshman) Tru Washington, G, New Mexico
Dec. 11	Donovan Dent, So., G, New Mexico
	(Freshman) JT Toppin, F, New Mexico
Dec. 18	Ian Martinez, Sr., G, Utah State
	(Freshman) Dedan Thomas Jr., G, UNLV
Dec. 26	Jarod Lucas, Sr., G, Nevada
	(Freshman) JT Toppin, F, New Mexico
	Reese Waters, Jr., G, San Diego State
Jan. 8	Great Osobor, Jr., F, Utah State
	(Freshman) Mason Falslev, G, Utah State
Jan. 15	Great Osobor, Jr., F, Utah State
	(Freshman) JT Toppin, F, New Mexico
Jan. 22	Sam Griffin, Sr., G, Wyoming
	(Freshman) JT Toppin, F, New Mexico
Jan. 29	Jalen House, Sr., G, New Mexico
r   r	(Freshman) JT Toppin, F, New Mexico
Feb. 5	Max Rice, Sr., G, Boise State
F   10	(Freshman) Dedan Thomas Jr., G, UNLV
Feb. 12	
Cab. 10	(Freshman) Dedan Thomas Jr., G, UNLV Jaedon LeDee, Sr., F, San Diego State
red. 19	(Freshman) JT Toppin, F, New Mexico
Cab 96	Darius Brown II, Sr., G, Utah State
Tep. 20	Mason Falslev, G, Utah State
March 4	
murtir T	(Freshman) JT Toppin, F, New Mexico
March 11	Darius Brown II, Sr., G, Utah State
multil 11	Mason Falslev, G, Utah State
	muson ruisiev, 0, oluli siule

# AZTECS VS. MOUNTAIN WEST

# vs. CURRENT MEMBERSHIP

Record: 442-320 (H: 255-92, A: 146-206, N: 40-22) Strenk: 11 (Inst: M 16 24 vs. New Mexico)

JICUR. LI (II	JI CUR. LI (IUSI. M. I U.24 VS. NEW MERICU)						
	Overall	Home	Away	Neu.	Strk		
	W-L	W-L	W-L	W-L			
Air Force	65-24	35-6	25-17	5-1	W9		
Boise State	18-13	10-4	4-8	4-1	L3		
Colorado State	52-44	31-14	15-28	6-2	W1		
Fresno State	72-56	41-20	27-33	3-3	W10		
Nevada	26-8	14-1	7-7	5-0	L1		
New Mexico	45-51	29-14	13-31	3-6	LI		
San Jose State	49-35	33-8	14-26	2-1	W13		
UNLV	44-38	20-13	23-23	1-2	W1		
Utah State	20-10	10-1	5-6	5-3	W1		
Wyoming	51-41	32-11	13-27	6-3	W11		
TÓTAL	442-320	255-92	146-206	40-22			

(also: vs. Washington – 11/19/23) and is one of four players in the country who have accomplished the feat twice this season (also: Kansas' Hunter Dickinson, Purdue's Zach Edey & New Hampshire's Clarence Daniels).

- At San Jose State (Jan. 9), Jaedon LeDee had SDSU's eighth game of at least 30 pts and at least 10 rebs since the start of the 1996-97 campaign. LeDee and Jamaal Franklin have done it twice (Franklin did it on 2/25/12 vs. Colorado State and on 3/3/12 vs. TCU).
  - San Diego State's 32-point win against Fresno State (Feb. 24) was its largest margin of victory of the season against a Division I opponent and largest since a 34-point triumph over Kennesaw State on Dec. 12, 2022 (W, 88-54).
  - The Aztecs snapped Gonzaga's 59-game home winning streak against non-conference opponents (last loss was a 71-66 setback against UCLA on Dec. 12, 2015). At the time, SDSU handed Gonzaga its second home loss in its last 92 games (90-2) (since Jan. 27, 2018).
  - The Aztecs handed Gonzaga their largest home loss since an 11-point setback on Dec. 8, 2012, vs. No. 13 Illinois.
  - Gonzaga had gone 173 straight home games without losing by 10 or more points prior to the Aztecs 84-74 win, which was the second-longest active streak in the country since at least the 1996-97 season.
  - San Diego State is 14-9 (.609) under Brian Dutcher against AP Top-25 teams. The Aztecs were 29-98 (.228) against AP Top-25 teams prior to Dutcher taking over as head coach in 2017-18. SDSU's .609 win percentage vs. Top 25 teams since 2017-18 is the best in the nation.
  - San Diego State has won 70 of its 76 home games (70-6) since the start of the 2019-20 season, and its six home losses are tied for the fifth fewest in the nation in that time frame.
  - Micah Parrish (15 points, 10 rebounds) and Jaedon LeDee (13 points, 10 rebounds) finished the UC San Diego game with double doubles. It marked the 54 time since 1979 that two Aztecs had a double double in the same game and first since Winston Shepard (20 points, 10 rebounds) and Malik Pope (10 points, 12 rebounds) did it against Washington on March 21, 2016, in the second round of the 2016 NIT.
  - Against Washington, Jaedon LeDee became the first Aztec since at least 1996-97 to have at least 34 points and 17 rebounds in a game
    and is the only player in Mountain West history to do it and shoot at least 50.0 percent.
  - Following the Washington game, Jaedon LeDee was the second Division I player over the last 10 seasons to score 20+ points on at least 55.0 percent shooting in the first five games of a season, joining Obi Toppin in 2019-20 en route to the Wooden Award.

## **THE AWARDS**

- Senior forward Jaedon LeDee earned first-team all-conference honors in voting by the league's coaches and media that regularly cover the Mountain West and the Player of the Year from the media. LeDee is averaging 21.1 points, 8.4 rebounds and has shot 55.7 percent from the floor on the season and led the Aztecs, in the regular season, in points (696), points per game, field goal (235), field goal attempts (422), rebounds (277), free throws (210) and free throw attempts (286). He was second in steals (39) and third in blocks (18).
- LeDee has also received national recognition being named a second-team All-American by The Sporting News and Field of 68, third team
  by Associated Press, honorable mention by the USBWA, is a finalist for the Karl Malone Award, and is on the national ballot for the John
  R. Wooden Award.
- Senior guard Lamont Butler is the Mountain West Defensive Player of the Year, a member of the All-Defensive Team and an honorable
  mention performer as voted on by the conference's coaches. Butler is the league's third consecutive Defensive Player of the Year honoree
  and was named an honorable mention designee in a vote of the media who regularly covers the league. Butler is averaging a career-best
  9.2 points per game. He leads the team in steals (50) and is No. 2 in assists (99).

# **NON-CONFERENCE RECAP**

Here is a brief look at the Aztecs non-conference slate:

- San Diego State finished the non-conference schedule with a 6-0 home record and owns a 98-10 mark in non-conference home games since the start of the 2002-10 season.
- Since the start of the 2019-20 campaign, San Diego State is 27-1 in non-conference home games and, including this season, has not lost
  a non-conference home contest in four of the last five seasons. It's lone non-conference home loss since the start of the 2019-20 was a
  62-72 defeat at the hands of Brigham Young on Dec. 18, 2020.
- San Diego State finished the non-conference slate 4-2 in Quad 1 & Quad 2 games, with both its losses coming in Quad 1 road games (at Brigham Young and Grand Canyon) and a Quad 1 win at Gonzaga.
- The Aztecs went 3-0 in neutral site games and won the 2023 Continental Tire Main Event in Las Vegas after defeating Saint Mary's 79-54
  and Washington 100-97. They then played California in the SoCal Showcase in San Juan Capistrano, Calif., and beat the Golden Bears
  76-67 to win that event.
- Three of San Diego State's four true road games were Quad 1 games and SDSU went 2-2 on the road in those games including 1-2 in Quad 1 contests.
- Senior forward Jaedon LeDee, following the Continental Tire Main Event, was named Mountain West Player of the Week, NCAA March Madness National Player of the Week, Lute Olson Award National Player of the Week, *ESPN* National Player of the Week, Oscar Robertson Award National Player of the Week, and Continental Tire Main Event Most Valuable Player.
- Junior wing Reese Waters was named the SoCal Showcase Most Valuable Player.

## **MORE ON THE DEFENSE**

San Diego State's second half defense against Colorado State, which limited the Rams to 11 points on 12.0 percent shooting was good, but just shy of some records.

- The fewest points scored in a half by a current member of the conference are nine (9) by San Jose State in the second half of its game
  against Wyoming on Feb. 15, 2014 and by San Diego State in the first half of a game at Wyoming on Jan. 19, 2013.
- The worst field goal percentage in a half is 8.3 percent (1-of-26) by Wyoming in the first half of its game against East Tennessee State on Dec. 21, 2018.
- In addition, Air Force totaled 10 points in the first half at Brigham Young on Feb. 23, 2003 and on four other occasions; Boise State vs. Charlotte (11-17-22), New Mexico vs. Villanova (3-18-05), Wyoming at UNLV (3-8-12) & vs. East Tennessee State (12-21-18) matched Colorado State with 11 points in a half.
- In its last three regular season road games, San Diego State held its opponents to a combined 58.7 points below their average on their home floor this year (an average of 19.6 points per game less than they normally score at home).
- The Aztecs held Utah State (Feb. 20) to 68 points, 16.4 points below the average output in its 12 home games this year. At Fresno State, on Feb. 24, SDSU limited Fresno State to 41 points, 28.8 points below its average in home games this year and at UNLV (March 5), San Diego State kept the Runnin' Rebels to 62 points, 13.5 points below its total in home contests.

## WHAT HAPPENS IN LAS VEGAS... IS USUALLY GOOD FOR SAN DIEGO STATE

• San Diego State's 47 victories at Thomas & Mack Center since the start of the 2008-09 campaign (28 neutral and 19 road wins) are the

most by any team in any building in which it has not played at least one home game. Villanova is second with 37 victories at Madison Square Garden.

- Since March 5, 2014, San Diego State is 14-2 against the Rebels in TMC, while the rest of the country is 52-110 in the facility.
- Since the start of the 2008-09 season, no Division I team has won more road games against a single opponent than San Diego State's 19
  victories over UNLV at Thomas & Mack Center. Saint Mary's (at Loyola Marymount) and Gonzaga (at Pepperdine) are second with 15 wins.
- San Diego State is 19-2 in its last 21 games in Thomas & Mack and 36-9 in its last 45 games in the city, regardless of facility.
- In four regular-season MTEs in Las Vegas, San Diego State has three tournament titles (2010 Las Vegas Holiday Hoops Classic, 2019 Continental Tire Las Vegas Invitational & 2023 Continental Tire Main Event) and was the runner up at the 2015 Continental Tire Las Vegas Invitational.
- In going 7-1 in its Las Vegas MTEs, the Aztecs are 2-0 vs. ranked opponents with wins against No.14/13 California & No. rv/22 West Virainia in 2015.

# **DUTCHER KEEPS THE PARTY GOING**

Brian Dutcher has been on The Mesa for now 25 seasons, 18 of them as the top man on San Diego State Hall of Fame Head Coach Steve Fisher's bench. In that time, he's experienced 559 victories, 16 Mountain West titles and helped the Aztecs to 17 postseason tournaments, including 12 NCAA appearances, a three of Sweet 16 berths (2011, 2014, 20223) and last season past the Sweet 16, to the Elite 8, Final Four and 2023 national championship game.

- Since his ascension to the top job, prior to the 2017-18 season, he has captured six Mountain West crowns and guided his team to the championship game in the league tournament each of his seven years.
- In his inaugural campaign, in 2017-18, he was the only first-year Division I head coach to guide his team to the NCAA Tournament.
- He is the only head coach in program history to win at least 21 games in each of his first seven seasons.
- His 175 wins in his first six-plus seasons are a program record for victories in a coach's first seven campaigns.
- His 175 wins to date are the most of any first-year head coach who started at his current institution at the start of the 2017-18 season.
- His .754-career winning percentage (175-57) is the SIXTH best in the nation since the start of the 2017-18 season.
- His .907-career winning percentage (97-10) at Steve Fisher Court is tied for the FIFTH best in the nation since the start of the 2017-18 season.
- At the start of the 2023-24 season, in a minimum of 100 games coached, Brian Dutcher ranked No. 4 among winningest head coaches
  nationally with a .763 win percentage.
- Dutcher is the No. 24-ranked head coach in the nation according to CBSSport.com top-25 and 1 coaches' rating.

# **DUTCHER INKED TO A FIVE-YEAR EXTENSION**

San Diego State head men's basketball coach Brian Dutcher has signed a contract extension that will keep him on the SDSU bench through the 2027-28 season. The 2019-20 USA Today National Coach of the Year, who guided the Aztecs to the 2023 NCAA Tournament National Championship game, is in the midst of his seventh season as head coach at SDSU and 25th campaign on The Mesa.

The five-year extension follows the greatest season in Aztec history, one that featured the program's 16th Mountain West title and SDSU's and the conference's first wins in the NCAA Tournament's Sweet 16, Elite 8 and Final Four on its way to an appearance in the national championship game.

In 102 previous seasons of Aztec basketball, no head coach previous to Dutcher has won 21 or more games in each of his first seven seasons or compiled more victories to date (173). Dutcher's 75.9 percent winning percentage is the best in program history. He has earned a reputation as a big-game coach, guiding his team to the championship game of the Mountain West Tournament in each of his six years as head coach and, if the 2020 postseason had been contested, would have guided the Aztecs to the NCAA Tournament in five of his six years. In his six-plus seasons, San Diego State owns a 13-9 record against AP Top 25 teams, which is the best record nationally during that span (maximum of 22 games played).

In his time leading the program, Dutcher has been named the USA Today National Coach of the Year, United States Basketball Writers Association (USBWA) District IX Coach of the Year, as well as a pair of National Association of Basketball Coaches (NABC) Division I District 17 Coach of the Year, and two Mountain West Coach-of-the-Year awards. In addition, he has been a finalist for the Werner Ladder Naismith Men's College Coach of the Year.

## LEDEE NAMED KARL MALONE AWARD FINALIST

The Naismith Basketball Hall of Fame announced the five finalists for the 2024 Karl Malone Award, honoring the nation's top power forward, and San Diego State men's basketball player Jaedon LeDee was among the honorees.

LeDee enters the week leading San Diego State in points (615) and points per game (20.5). His 615 points rank fifth for the program in a single-season and his 20.5 points per game rank No. 4 in the single-season list. In addition, he tops the squad in minutes as well as offensive, defensive and total rebounds. He is second in steals and blocks.

On a national level, 6-9, 240-pound forward, starts the week ranked No. 8 in free throw attempts, No. 11 in free throws, No. 28 in points per game, No. 31 in total points and No. 35 in field goals, and offensive rebounds.

LeDee put the nation on notice in the second week of the season, when in three games, concluding at the Continental Tire Main Event, he averaged 28.7 points, 12.0 rebounds, 2.3 assists, 2.0 steals and added a block. In the three games, he shot 57.1 percent from the floor (28-of-39), including 50.0 percent from the bonus distance (2-of-4) and 84.8 percent from the line (28-of-33). In addition, he dished out seven assists, had six steals and a block.

For his efforts, he was named the Continental Tire Main Event Most Valuable Player, a tournament that featured the Aztecs handing Saint Mary's a 79-54 drubbing as well as an overtime win against Washington. Following his MVP performance, he was chosen as ESPN National Player of the Week as well as Lute Olson and NCAA March Madness Player of the Week and garnered his first Oscar Robertson National Player of the Week honor.

LeDee has scored in double figures in each of his 30 appearances this year and has totaled 11 double doubles, matching Jalen McDaniels (11 in 2018-19) with the most double-doubles by an Aztec since Jamaal Franklin had 13 in the 2012-13 season.

At the start of the week, LeDee was one of two players in the nation to average at least 20.5 points and 8.2 rebounds while shooting at least 55.0 percent from the floor and the only player in the nation who is averaging at least 20.5 points and 8.2 rebounds while also having hit 14 3-pointers. In addition, he is the second Division I player over the last 10 seasons to score 20+ points on at least 55.0 percent shooting in the first five games of a season, joining Obi Toppin in 2019-20 who did it en route to the Wooden Award.

A two-time Mountain West Player of the Week, he has been included on the John R. Wooden Award Oscar Robertson Award and Lute Olson Award late season Watch Lists.

# **A UNICORN**

Below is a list of men's basketball players who, in the history of the NCAA Tournament, with his team trailing, have scored a game-winning basket in the Final Four.

Rk.	Player	Year	Time Left
_1.	Lamont Butler	2023	0.0 seconds

# TO 1,000-POINTS & BEYOND

Below is the list of current Aztecs who have scored 700 or more points in their college careers.

Rk.	Player	Points (at SDSU)
1.	Darrion Trammell	1,631 (621)
2.	Jaedon LeDee	1,297 (1,005)
3.	Micah Parrish	1,233 (616)
4.	Lamont Butler	977 (977)
5.	Jay Pal	793 (180)
6.	Reese Waters	792 (345)

# AZTEC SINGLE-SEASON DOUBLE DOUBLES

Below is the list of the most Aztec single-season double doubles since the start of the 1975-76 season.

Rk.	Player	Year	No.
1.	Kawhi Leonard (So.)	2010-11	23
	Michael Cage (Sr.)	1983-84	23
6.	Randy Holcomb (Sr.)	2001-02	14
7.	Jamaal Franklin (Jr.)	2012-13	13
	Marty Doe (Sr.)	1990-91	13
9.	Jaedon LeDee (Sr.)	2023-24	12
	Jamaal Franklin (So.)	2011-12	12
	Aerick Sanders (Sr.)	2003-04	12

# SECOND HOME

Below is a list of most victories by a team in a venue since the start of the 2008-09 campaign in which the team has not played a home game.

Rk.	Team	Venue	N-A	Wins
1.	San Diego State	TMC	28-19	47
2.	Villanova	MSG	26-11	37
3.	Kansas	TM	36-0	36
	Gonzaga	0A	36-0	36
5.	New Mexico State	0A	29-0	29

N-A - indicates how many of the victories have been on a neutral and away. TMC - Thomas & Mack Center, TM - T-Mobile Center, TMSG - Madison Square Garden, OA - Orleans Arena.

# **CLASS OF THE MOUNTAIN WEST**

Below is a list of the most men's basketball championships (regular-season & tournament) won by current Mountain West teams.

Rk.	Team	Wins
1.	San Diego State	16
2.	New Mexico	9
3.	UNLV	4
4.	Utah State	4
5.	Boise State	3
	Nevada	3
	Wyoming	3
8.	Air Force	1
	Colorado State	1
	Fresno State	1
10.	San Jose State	0

# 2023-24 PLAYER HONORS

# Jaedon LeDee

Second-Team All-American (The Sporting News & Field of 68) Third-Team All-American (AP) Honorable Mention All-American (USBWA) Mountain West All-Tournament Team

First-Team All-Mountain West Mountain West Player of the Year (media)

First-Team Mountain West (media) Karl Malone Award Finalist John R. Wooden Award National Ballot 2x Oscar Robertson Award National Player of the Week

# 2x Mountain West Player of the Week

NCAA March Madness National Player of the Week Lute Olson Award National Player of the Week ESPN National Player of the Week 2x Oscar Robertson Award National Player of the Week Continental Tire Main Event MVP & All-Tournament Team

# **Micah Parrish**

Continental Tire Main Event All-Tournament Team

# Lamont Butler

Defensive Player of the Year All-Defensive Team Honorable Mention All-Mountain West Honorable Mention All-Mountain West (media)

# Reese Waters

Mountain West Player of the Week Oscar Robertson Award National Player of the Week SoCal Showcase Most Valuable Player

Purple - denotes Mountain West honors Black - denotes all other honors

# AZTECS IN THE MOUNTAIN WEST (through games of March 16)

# TEAM RANKINGS

Scoring Offense (No. 6)	74.59/g
Scoring Defense (No. 1)	
Scoring Margin (No. 5)	+8.03/g
Field Goal Percentage (No. 11)	
Field Goal Percentage Defense (No. 1)	
Three-Point Field Goals Made (No. 6)	6.94/g
Three-Point Field Goal Percentage (No. 11)	
Three-Point Field Goal Percentage Defense (No. 3)	
Free Throw Percentage (No. 4)	
Rebounding Offense (No. 2)	
Rebounding Defense (No. 7)	
Rebounding Margin (No. 2)	
Offensive Rebounds per Game (No. 2)	11.74/g
Defensive Rebounds per Game (No. 3)	
Assists (No. 8)	13.12/g
Assist-to-Turnover Ratio (No. 7)	1.19:Ĭ
Turnover Margin (No. 5)	+1.38/g
Steals (No. 2)	7.29/g
Blocked Shots (No. 4)	4.03/g
	-

# PLAYER RANKINGS

Lamont Butler (Guara)	
Steals (No. 6)	.1.47/g
Assists (No. 15)	. 2.91/a

## Jaedon LeDee (Forward)

Scoring (No. 1)	
Offensive Rebounds (No. 2)	3.30/q
Field Goal Percentage (No. 3)	
Rebounding (No. 3)	8.39/q
Defensive Rebounds (No. 7)	5.09/a
Free Throw Percentage (No. 11)	

Jay Pal (Forward) Blocks (No. 9)	0.97/a			
Darrion Trammell (Guard)				
Assist-to-Turnover Ratio (No. 6)				
Assists (No. 11)	3.31/g			

# THE VIEJAS BUMP

San Diego State has advanced to the NCAA tournament 11 of the last 13 seasons in which a national championship has been crowned, and has an NIT national semifinalist appearance during that span as well. One reason for the success is that Viejas Arena is a very tough place for opponents. Since the start of the 2009-10 campaign, San Diego State has the SIXTH-highest winning percentage in the country, amassing a 213-26 home record, winning 89.1 percent of its home games during that span.

At the conclusion of the 2023-24 regular season, here are a few of the categories to keep an eye on.

- In its last 249 home games, San Diego State has compiled a 223-27 mark (89.2 percent), including a 114-12 record (90.5 percent) in its last 126 home games against non-conference competition.
  - Since the start of the 2002-03 season, San Diego State has a 153-31 (83.2 percent) home record against conference opponents.
- Since the start of the 2012-13 campaign, the Aztecs are 168-22 (88.4 percent) at home, including a 73-9 (89.0 percent) record in non-conference home contests during that stretch and 70-7 (90.9 percent) against non-top 25 non-conference foes.
- The Aztecs are 94-12 (88.7 percent) in their last 106 conference home games and 85-10 (89.5 percent) in their last 95 non-conference home games.

# **MORE HOME COOKING**

- In the last 74 home games, San Diego State is 68-6 (.919), with an average scoring margin of +16.2 points in those victories. In 53 of
  those 68 home wins, the game was decided in the Aztecs' favor by at least nine points.
- The Aztecs are 55-6 (90.2 percent) in their 61 Mountain West Conference home games since January 24, 2018.
- San Diego State is 79-12 (86.8 percent) in its last 91 home games.
- The Aztecs current 20-game non-conference home court win streak, started on November 9, 2021, against UC Riverside, and is the second-longest in school history, trailing a 27-game win streak from Nov. 22, 2008 to Nov. 30, 2011.

San Diego State finished the regular season 14-1 in Viejas Arena and has never had an undefeated home season slate as a Division I program. The last time the Aztecs made it through the home portion of the schedule unscathed was 1966-67. That season, San Diego State went 16-0 at home en route to a 24-5 record. In the Division I era, SDSU has ended the home portion of its schedule with a single loss on 10 occasions (1977-78, 2009-10, 2010-11, 2012-13, 2013-14, 2014-15, 2019-20, 2021-22, 2022-23 & 2023-24).

# **BECAUSE YOU CAN NEVER HAVE ENOUGH LEDEE INFO**

- With 25 points in the title game of the Mountain West Tournament, LeDee became the 37th player in program history to score 1,000 points while wearing the Scarlet and Black and established a new program single-season scoring (696 points) & free throw attempts (286) records.
- Nationally: No. T-14 in scoring (21.1/g) & No. 10 in points (696) in the top-35 of six other statistical categories.
- Ranks FIFTH in the nation in fouls drawn per 40 minutes played (7.7).
- His 13.2 points per game improvement (21.1 from 7.9) from last season is the second-highest improvement of any Aztec 1,000-point scorer (Jamaal Franklin, 14.5 (17.4 from 2.9 from 2010-11 to 2011-12)).
- Set an Aztec record with 81 points in a Mountain West tournament, easily passing the previous team record of 62 set by Chase Tapley in the 2012 tournament.
- Named to the all-Mountain West tournament team after averaging 27.0 points and 10.0 rebounds per game.
- One of two players in the nation w/ two games of at least 30 points and at least 10 rebounds this season, who shot 50.0 percent or better in each game with at least 14 of his points coming from the free throw line in each game (also: Purdue's Zach Edey).
- Through March 16 Is one of two players in the nation to average at least 21.1 pts and 8.4 rebs while shooting at least 55.7 percent from the floor (also: Purdue's Zach Edey).
- Only player in the nation who is averaging at least 21.1 points and 8.4 rebounds while also have hit 16 3-pointers.
- The first Aztec since at least 1996-97 to have at least 34 points and 17 rebounds in a game (vs. Washington) and is the only player in Mountain West history to do it and shoot at least 50.0 percent.
- The first Aztecs to score 34 points in a game since Aerick Sanders vs. Portland on Dec. 31, 2003.
- The second Division 1 player over the last 10 seasons to score 20+ points on at least 55.0 percent shooting in the first five games of a season, joining Obi Toppin in 2019-20 who did it en route to the Wooden Award.

# **TOP GUNS AT AIR FORCE**

At Air Force, San Diego State had its sharp shooters out in the first half, and they were on target.

- The Aziecs were 14-of-20 (70.0 percent) from the field in the first 20 minutes. It was the second time in the Mountain West era that SDSU shot it at an at least 70.0 percent clip in a first half (also: 70.4 percent on Jan. 22, 2021 at Air Force)
- Overall, since the start of the 1999-00 campaign, San Diego State has shot at least 70 percent from the field in a half on four occasions, the previously mentioned two times and twice in the second half of a game: 70.8 percent vs. UNLV on Jan. 26, 2019 and 77.8 percent at Fresno State on Feb. 20, 2021.
- SDSU was even better from the bonus distance, knocking down 8-of-11 triples (72.7 percent) in the first half at Air Force. Was the third time versus a Division I opponent the Aztecs have hit at least 72.7 percent from beyond the arc since the start of the 1999-00 season. (also: 75.0 percent at Nevada on March 9, 2019 and 72.7 percent vs. Wyoming on Jan. 28, 2021)

# **10-PLUS POINT HALFTIME LEAD UNDER BRIAN DUTCHER...LOCK IT IN**

- Under Brian Dutcher's leadership, since the start of the 2017-18 season, the Aztecs have played 227 games and in 77 of them, SDSU has taken a 10-plus point lead into halftime.
- The Aztecs have a 96.1 percent winning percentage (74-3) when they lead by double digits at the intermission.
- SDSU has taken a 10-point or greater lead into the break in Mountain West games 47 times and has closed out its opponent 44 times (44-3; 93.6 percent)
- In games at Steve Fisher Court at Viejas Arena when San Diego State takes at least a 10-point advantage into the break in the Dutcher era, the team is 50-0.

# TRAMMELL PLAYS BEAT THE CLOCK...AND WINS

If the Aztecs need a bucket in the last seconds of the first half Darrion Trammell is the man they call on. The senior guard has made seven shots in the last three seconds of the first half this season, the first three and last two of which came in successive games.

• Three of Trammell's last second shots broke a tie and sent the Aztecs into the intermission with a lead while the other two increased an Aztec lead and the other two cut a lead by its opponent en route to SDSU wins.

- Versus Washington (Nov. 19) Trammell splashed a 3-pointer with two seconds on the clock to send the Aztec to a 43-40 lead at the break
  and SDSU went on to win the game and the Continental Tire Main Event with a 100-97 victory in overtime
- Versus California (Nov. 25) Trammell sank a jumper in the paint with <u>three seconds on the clock</u> to push the Aztecs advantage to 39-34 en route to a 76-67 overtime win in the SoCal Showcase.
- Against Point Loma Nazarene (Nov. 27) Trammell nailed a driving layup, was fouled and completed the old school 3-point play with no time left on the clock to give the Aztecs a 41-26 lead on the way to a 71-51 decision.
- Against Stanford (Dec. 21) Trammell drove into the paint and hit a jumper, with <u>no time on the clock</u>, to send San Diego State to the locker room with a 34-32 advantage. SDSU would go on to win the game 74-60.
- Against Wyoming (Jan. 23), Trammell hit a fall-away jumper in the lane with <u>three seconds to play in the half</u> to give the Aztecs a 34-32 lead at the break, en route to an 81-65 victory.
- At UNLV (March 14), Trammell stole an inbounds pass and hit a straight-away 3-pointer with one second on the clock to just the Rebels lead to 27-22, on the way to a 74-71 overtime win.
- Against No. 18 Utah State (March 15), Trammell hoisted a 3-pointer which got nothing but net with two seconds to play before the intermission to cut the Aggies lead in half, 39-36, and SDSU erased a 17-point first half deficit and won 86-70.

# SAN DIEGO STATE VS. THE MOUNTAIN WEST CONFERENCE

- San Diego State is 442-320 (.580) overall against current members of the Mountain West Conference. (H: 255-92, A: 146-206, N: 40-22)
- The Aztecs are 160-45 (.780) all-time at home against all members of the Mountain West (since the start of the 1999-00 season). Of those
  160 victories, 98 have come by 10 or more points (61.6 percent).
- SDSU has won 36 of its last 38 (36-2; 94.7 percent) league games at Steve Fisher Court and has outscored its opponents by 16.3 points per game in those wins.
- San Diego State is 100-101 all-time in road contests against all members of the Mountain West (since the start of the 1999-00 season). Of those 100 victories, 50 have come by 10 or more points.
- Historically, in league contests, against all members of the Mountain West, San Diego State has a 260-146 (.642) record.

# **SEEING DOUBLES**

Through the conclusion of the regular season, four Aztecs have combined to record 14 double doubles.

- San Diego State's 15 double doubles in 2023-24 are the most in a season since the 2012-13 squad totaled 16.
- The Aztecs' record for double doubles in a season since the start of 1975-76 is 36 in 2010-11, followed by 30 in 1983-84 and 1975-76.
- The most players in a single season to achieve a double double since the start of the 1975-76 campaign is seven in the 1976-77 season.
   Senior forward Jaedon LeDee leads the team with 12 double doubles in 33 appearances, Lamont Butler, Reese Waters and Micah Parrish
- Senior forward Jaeaon Lebee leads the feam with 12 double doubles in 33 appearances, Lamont Butter, keese waters and Mican Pal have one each.
- Prior to LeDee this season, the last Aztec to record 10 or more double doubles in a season was Jalen McDaniels in the 2018-19 campaign
  when he accomplished it 11 times.
- The record for consecutive games with a double double in a single season, since the start of 1975-76, is EIGHT by Michael Cage in 1983-84...and he did it twice that year.
- The most consecutive double doubles for the program are Michael Cage's NINE, which covered the final game of 1982-83 and the first eight of 1983-84.

# **TO 1,000-CAREER POINTS AND BEYOND**

The Aziecs have three players who have scored 1,000-plus points in their college careers: Darrion Trammell, Jaedon LeDee, and Micah Parrish.

- At New Mexico (Jan. 13), senior guard Trammell finished the game 12 points, eclipsed the 1,500-career point milestone and enters the NCAA Tournament with 1,631-career points.
- Trammell is one of two active players, who stand less than 5-11, that has scored at least 1,600 points since the start of the 2020-21 season.
- LeDee, a senior forward, entered the Colorado State (Jan. 30) game with 998-career points, got to 1,000 on his first shot and enters the NCAA Tournament with 1,297 career points.
- LeDee became the 37th player in program history to score 1,000 points in his Aztec career when he finished the title game of the Mountain West Tournament with 25 points and comes into the team's game against UAB with 1,005 points as an Aztec.
- When the Aztecs played at Grand Canyon on Dec. 5, Parrish, a senior wing, started the game with 996-career points, scored 10 in the
  game to pass the 1,000-point milestone and starts the NCAA Tournament with <u>1,233-career points</u>.
- Parrish and LeDee are the fifth and sixth players, respectively, to reach 1,000-career points while wearing an Aztec kit, since the start of
  the 2019-20 season. (also: Malachi Flynn & Matt Mitchell in 2019-20, Jordan Schakel in 2020-21 and Matt Bradley in 2022-23). Note:
  Flynn scored 564 of his 1,355-career points while at SDSU, Bradley, who scored 2,322-career points, had 1,033 at San Diego State and
  1,289 at California, Parrish has scored 616 in Scarlet and Black & 617 at Oakland, and LeDee totaled 292 points in 79 games at Ohio
  State and TCU and 1,005 in the 72 games he has competed in for SDSU.
- Senior guard Lamont Butler comes into the team's game in the first round of the NCAA Tournament with 977-career points.

# **TOP-25 FACTS**

- San Diego State opened the 2023-24 season ranked No. 17 in the Associated Press Top 25 Poll. It was the fifth time that SDSU has been
  included in the AP top-25 preseason poll; all coming during the Dutcher/Fisher era, and is the second highest preseason ranking for the
  program in the poll. The program's highest preseason ranking is No. 16, prior to the 2014-15 season.
- The previous four occasions when San Diego State has been ranked in the preseason poll by the AP voters were prior to the 2010-11 season when the Aztecs were initially No. 25; prior to the 2012-13 campaign (No. 20); before 2014-15 (No. 16) and last season at No. 19.
- How important is the preseason ranking or what does it portend? The four previous Aztec teams which were ranked in the preseason AP
  poll, finished a combined 116-30, including a 59-4 mark in Viejas Arena. Each squad made at least the round of 32 in the NCAA tournament with the 2010-11 team reaching the Sweet 16 and finishing the season with a 34-3 record and last season's run to the national
  championship game.
- San Diego State's longest consecutive streak of weeks ranked in the AP Top-25 is 22 straight (Dec. 2, 2013, to Dec. 15, 2014).
- At the conclusion of the regular season, the Aztecs have appeared in the AP Poll for 109 weeks, and all have come since the start of the 2010-11 campaign.
- San Diego State's 109 appearances in the AP poll are the most of any school in California.
- Since the start of the 2019-20 season SDSU has appeared in the USA Today Coaches Poll 42 times, including eight times this season.

# BEST OF THE BEST...OF THE BEST

Below is a look at the best records since the start of the 2009-10 campaign. (through March 16)

Rk.	Team	W	L	Pct.
1.	Gonzaga	450	76	.856
2.	Kansas	437	102	.811
3.	Duke	420	111	.791
4.	Kentucky	410	122	.771
5.	Saint Mary's	381	120	.760
6.	San Diego State	388	126	.755
_7.	Arizona	388	128	.752
8.	Belmont	362	130	.736
9.	Villanova	377	138	.732
10.	Virginia	364	135	.729
6. 7. 8.	San Diego State Arizona Belmont Villanova	388 388 362 377	126 128 130 138	.75 .75 .73 .73

# **BEST HOME RECORDS**

Below is a look at the best home records in the nation since the start of the 2009-10 campaign. (through March 16)

Rk.	Team	W	L	Pct.
1.	Kansas	237	14	.944
2.	Gonzaga	220	16	.932
3.	Belmont	184	19	.906
4.	Kentucky	234	25	.903
5.	Duke	224	24	.903
6.	South Dakota State	181	22	.892
_7.	San Diego State	213	26	.891
8.	Arizona	222	30	.881
9.	Saint Mary's	227	35	.866
10.	Akron	201	32	.863

# **BEST ROAD RECORDS**

Below is a look at the best road records in the nation since the start of the 2009-10 campaign. (through March 16)

Rk.	Team	W	L	Pct.
1.	Gonzaga	120	27	.816
2.	Saint Mary's	106	44	.707
3.	Wichita State	110	56	.663
4.	Kansas	101	57	.639
5.	Vermont	146	84	.635
6.	VCU	105	65	.618
7.	San Diego State	107	67	.615
8.	Belmont	141	90	.610
9.	Arizona	98	63	.609
10.	Villanova	110	72	.604

# **BEST NEUTRAL SITE RECORDS**

Below is a look at the best neutral site records (min. 95 games) in the nation since the start of the 2009-10 campaign. (through March 16)

Rk.	Team	W	L	Pct.
1.	Duke	108	26	.806
2.	Gonzaga	110	33	.769
3.	Kansas	99	31	.762
4.	Villanova	82	31	.726
5.	Kentucky	84	36	.700
6.	Connecticut	69	32	.683
7.	San Diego State	68	33	.673
8.	Florida	80	41	.661
9.	Arizona	68	35	.660
10.	Michigan	73	38	.658

# SDSU AS A NATIONALLY-RANKED TEAM

Date*	AP	Pts.	(0	Rcrd.	W	/ks.		
2010-11 season - 19 weeks   Highest Rank: 4   Final Rank: 6								
Oct. 28, 2010	25	158		0-0	PS	1		
Nov. 15, 2010	25	162		1-0		2		
Nov. 22, 2010	18	567	22	4-0		3		
Nov. 29, 2010	17	594	19	6-0		4		
Dec. 6, 2010	14	759	15	8-0		5		
Dec. 13, 2010	11	914	10	10-0		6		
Dec. 20, 2010	7	1,134	7	12-0		7		
Dec. 27, 2010	7	1,157	7	14-0		8		
Jan. 3, 2011	6	1,198	6	15-0		9		
Jan. 10, 2011	6	1,249	6	17-0		10		
Jan. 17, 2011	6	1,294	6	19-0		11		
Jan. 24, 2011	4	1,386	4	20-0		12		
Jan. 31, 2011	7	1,218	7	21-1		13		
Feb. 7, 2011	6	1,259	6	23-1		14		
Feb. 14, 2011	6	1,256	6	25-1		15		
Feb. 21, 2011	6	1,327	4	27-1		16		
Feb. 28, 2011	9	1,151	9	27-2		17		
Mar. 7, 2011	7	1,197	6	29-2		18		
Mar. 14, 2011	6	1,322	5	32-2	F	19		

2011-12 season - 12 weeks | Highest Rank: 13 | Final Rank: 22 Dec. 26, 2011 25 119 11-2 25 Jan. 2, 2012 24 196 12-2 Jan. 9, 2012 22 313 22 13-2 Jan. 16, 2012 16 621 16 15-2 Jan. 23, 2012 13 832 12 17-2 Jan. 30, 2012 17 566 17 18-3 Feb. 6, 2012 728 13 14 20-3 Feb. 13, 2012 688 20-4 13 15 Feb. 20, 2012 24 176 25 20-6 Feb. 27, 2012 21 304 23 22-6 441 Mar. 5, 2012 18 21 24-6 Mar. 12, 2012 22 223 23 26-7 F 12 2012-13 season - 12 weeks | Highest Rank: 15 Oct. 26, 2012 20 463 0-0 PS 13 20 Nov. 12, 2012 25 128 23 0-1 Nov. 19, 2012 25 98 25 2-1 Nov. 26, 2012 23 182 21 4-1 Dec. 3, 2012 17 410 15 5-1 Dec. 10, 2012 18 491 15 7-1 Dec. 17, 2012 18 493 15 8-1 Dec. 24, 2012 17 11-1 557 16 Dec. 31, 2012 19 437 17 11-2 Jan. 7, 2013 16 591 15 12-2 Jan. 14, 2013 15 704 14 14-2 Jan. 28, 2013 22 302 20 16-4 2013-14 season - 16 weeks | Highest Rank: 5 | Final Rank: 13 Dec. 2, 2013 24 150 5-1 Dec. 9, 2013 7-1 25 159 24 Dec. 16, 2013 24 176 23 7-1 Dec. 23, 2013 20 378 20 9-1 Dec. 30, 2013 21 371 19 10-1 Jan. 6, 2014 13 823 15 12-1

Jan. 13, 2014	10	1,020	11	14-1		7
Jan, 20, 2014	7	1,211	7	16-1		8
Jan. 27, 2014	5	1,337	5	18-1		9
Feb. 3, 2014	5	1,370	5	19-1		10
Feb. 10, 2014	5	1,373	5	21-1		11
Feb. 17, 2014	6	1,232	7	22-2		12
Feb. 24, 2014	13	886	13	23-3		13
Mar. 3, 2014	10	995	10	25-3		14
Mar. 10, 2014	8	1,143	7	27-3		15
Mar. 17, 2014	13	890	11	29-4	F	16

\* - indicates date of poll. PS - preseason ranking. F - final ranking. Continued in the column on the next page.

#### LAST TIME OUT

New Mexico 68, San Diego State 61

March 16, 2024 | Thomas & Mack Center | Las Vegas, Nev. | Attn: 11,112

LAS VEGAS (AP) Jalen House had 28 points, Jamal Mashburn Jr. scored 21 and JT Toppin posted a double-double to propel sixth-seeded New Mexico to a 68-61 victory over No. 5 seed San Diego State in the championship game of the Mountain West Conference Tournament on Saturday at the Thomas & Mack Center, earning the Lobos an automatic berth in the NCAA Tournament.

New Mexico (26-9) had already made history by becoming the first team in the conference to win three games to reach the final. The Lobos won all three aames by double diaits and trailed for a total of 42 seconds. They were on the short end for just 6:38 against the Aztecs.

House had 15 points and Mashburn scored 13 to lead New Mexico to a 36-30 advantage at halftime. The Lobos led by as many as 14 and never trailed before intermission. Jaedon Ledee had a three-point play and scored five to spark a 10-2 run to close out the half for San Diego State (24-10)

New Mexico stayed in front in the second half until Reese Waters followed a three-point play with a 3-pointer to give the Aztecs a 44-43 lead with 12:12 remaining. The lead changed hands six times until Ledee made four straight free throws to put the Lobos up 54-51 with eight minutes left.

San Diego State took a 59-57 lead on two Ledee foul shots before House hit a pair to tie it. Toppin had a rebound basket for the lead and a layup and House added a three-point play in a victory-clinching 8-0 spurt and New Mexico led 67-59 with 36 seconds left.

House made 10 of 22 shots with three 3-pointers for the Lobos, adding five rebounds and three steals. Mashburn hit 6 of 16 shots with three 3-pointers. Toppin totaled 13 points and 11 rebounds.

Ledee finished with 25 points - going 11 for 11 at the free-throw line - for the Aztecs. Ledee sank 7 of 12 shots, while his teammates made just 13 of 44.

New Mexico won the tournament for the first time since it made its last NCAA Tournament appearance in 2014. It will be the school's 16th appearance in the event.

San Diego State, last season's national runners-up to UConn, upset top-seeded and 18th-ranked Utah State to reach the final.

## THE WATERS LINE

1

2

3

4

5

6

7

8

9

10

11

14

15

16

17

18

19

20

21

22

23

1

1

2

3

4

5

6

Junior wing Reese Waters began the season a perfect 40-of-40 from the free throw line through the 12th game of the year.

At Gonzaga, Waters pushed the streak to 43-of-43, but with 23 seconds to play saw his final attempt rim out.

- Nationally, through the games of March 16, he has made 64-of-70 attempts (91.4 percent) from the charity stripe which, if he met the minimum of 2.5 made per game, would be the NINTH best percentage in the nation.
- The Aztecs single-season free throw percentage leader at San Diego State is Kim Goetz who was 74-of-82 (90.2 percent) from the charity stripe in the 1978-79 campaign.

# **PLAYER TIDBITS**

# Senior Forward Jaedon LeDee

2023-24: 21.1 points, 8.4 rebounds, 1.4 assists, 55.7 FG%, 41.0 3FG%, 73.4 FT%

MW: 19.8 points, 7.6 rebounds, 1.2 assists, 55.5 FG%, 33.3 3FG%, 71.0 FT%

Career: 8.6 points. 4.7 rebounds. 0.6 assists. 52.5 FG%. 29.1 3FG%. 72.8 FT%

2023-24 - First Team All-Mountain West, 2x Mountain West Player of the Week (Feb. 19 & Nov. 20), Mountain West All-Tournament Team, Karl Malone Award Finalist, John R. Wooden Award National Ballot, John R. Wooden Award Midseason Watch List (Jan. 10), Lute Olson Award Midseason Watch List (Jan. 10), Continental Tire Main Event MVP & All-Tournament Team, NCAA March Madness National Player of the Week (Nov. 20), 2x Oscar Robertson Award National Player of the Week (Nov. 20 & Feb. 19), Lute Olson National Player of the Week (Nov. 20), ESPN National Player of the Week (Nov. 20)

2022-23 - Mountain West All-Tournament Team

- In six NCAA Tournament games, averaged 7.8 points, shooting 43.5 percent (20-of-46) from the field, and 6.0 rebounds per game.
- Nationally: No. T-14 in scoring (21.1/g) & No. 10 in points (696) in the top-35 of six other statistical categories. •
- Has scored 1,005 points in 72 games as an Aztec after totaling 292 in his first 79 games (26 at Ohio State & 53 at TCU).
- Set the program's single season scoring mark with 696 in 2023-24.
- As of March 16 Is one of two players in the nation to average at least 21.1 pts and 8.4 rebs while shooting at least 55.7 percent from the floor (also: Purdue's Zach Edey).
- Only player in the nation who is averaging at least 21.1 points, on at least 55.7 percent shooting, and 8.4 rebounds while also having hit • 16 3-pointers.
- Has three of SDSU's four games with at least 20 points, 10 rebounds and 3 steals in the last 10-plus seasons (since 2013-14) (Jan. 17 vs. Nevada, Jan. 6 vs. UNLV and Nov. 14 vs. Long Beach State), joining Jalen McDaniels (Jan. 26, 2019 vs. UNLV).
- The first Aztec since at least 1996-97 to have at least 34 points and 17 rebounds in a game (vs. Washington) and is the only player in Mountain West history to do it and shoot at least 50.0 percent.
- The second Division I player over the last 10 seasons to score 20+ points on at least 55.0 percent shooting in the first five games of a season, joining Obi Toppin in 2019-20 who did it en route to the Wooden Award.
  - The first Mountain West player ever to average 25.0+ points and 10.0+ rebounds over his first five games of a season.
- Became the seventh Aztec since 1996-97 with at least 27 points and 10 rebounds & repeated it two games later (10th & 11th occasions ٠ overall for the Aztecs) and the first since Jalen McDaniels had 30 and 13 vs. UNLV on Jan. 26, 2019.
- One of two players nationally in 2022-23 to compete in at least 30 games with no more than one start, who shot at least 48.0 percent from the field, grabbed at least 200 rebounds and averaged at least 7.9 points per game.
  - Has 12 double doubles in 33 aames this year and all 14 of his career double doubles have come in the 72 aames of his Aztec career.
- First player in the Dutcher/Fisher era to score at least 20 points in each of the opening five games of a season.
- Averaged 5.1 pts & 3.6 rebs in his first three seasons, in his last 33 games he is averaging 21.1 points and 8.4 rebounds.
- Is the second Aztec to grab at least 12 boards and score two or fewer points in a game since the start of the 1996-97 season (also: Josh Davis vs. Fresno State - January 15, 2014, 13 rebounds, 0 points).
- One of 11 Aztecs, since the start of the Dutcher/Fisher era (1999-00), to have a game with at least 11 free throw attempts in which he shot at least .900 from the line.
- At Stanford (11/15/22), shot 75.0 percent (6-of-8 FG) and scored 14 points. It was the first time in his career he shot at least 75 percent on a minimum of 8 FGAs.

<ul> <li>In 70 career games in which he grabs at least 5 rebounds, his team has a 51-19 record, and he is 40-12 as an Aztec when he does it.</li> <li>In 44 of his 52-career double digit scoring games have come in 72 games as an Aztec, incl. a career-high 34 vs. Washington (11/19).</li> </ul>	SDSU AS A	<b>NATIO</b>	NALLY RA	NKED	) TEAM (
<ul> <li>Totaled a combined eight double figure scoring contests in 53 games at TCU &amp; 26 games at Ohio State. Has 44 in his 72 SDSU contests.</li> </ul>	Date*	AP	Pts.	0	Rcrd.
	2014-15 season				
Junior Guard Reese Waters	Oct. 31, 2014	16	560	17	0-0
1023-24: 10.1 points, 3.7 rebounds, 1.2 assists, 41.5 FG%, 36.9 3FG%, 91.4 FT%	Nov. 17, 2014	16	564	16	1-0
<u>AW:</u> 7.7 points, 3.6 rebounds, 1.1 assists, 38.8 FG%, 34.4 3FG%, 81.0 FT% Career: 7.5 points, 2.7 rebounds, 0.9 assists, 42.6 FG%, 35.9 3FG%, 84.9 FT%	Nov. 24, 2014	15	736	15	3-0
2023-24 - SoCal Showcase Most Valuable Player, Oscar Robertson Award National Player of the Week (Jan. 3),	Dec. 1, 2014	13	784	14	5-1
Mountain West Player of the Week (Jan. 2), Preseason Mountain West Newcomer of the Year	Dec. 8, 2014 Dec. 15, 2014	18 19	390 424	16 17	6-2 7-2
2022-23 - Pac-12 Sixth Player of the Year	Feb. 23, 2014	24	424	22	22-6
In five NCAA Tournament games, averaged 5.2 points, shooting 50.0 percent (9-of-18) from the field, and 1.2 rebounds per game.					
• Has scored in double figures in 21 of the last 38 games, including 18-of-34 to start his Aztec career.	2019-20 season		-		
Recorded his first collegiate double double with 11 points & 12 rebounds vs. UC Irvine (12/9).	Dec. 9, 2019	25	197	24	10-0
Each of Waters' 12 boards vs. UC Irvine (Dec. 9) came on the defensive glass and he joined Trey Kell (March 1, 2017 vs. Air Force) as the	Dec. 16, 2019	20 15	431 763	20 14	10-0 12-0
only Aztecs in the Dutcher/Fisher era to have a game of at least 12 rebounds without at least one coming on the offensive glass. If he met the minimum of 2.5 free throws per game, would rank NINTH in free throw percentage (.914; 64-of-70) in the nation and	Dec. 23, 2019 Dec. 30, 2019	13	780	14	12-0
attempted more free throws (43) without a miss to start the season than any player in the country.	Jan. 6, 2020	7	1,130	7	15-0
A starter in 23-of-33 games as an Aztec, a career best & his run of 10 starts in a row, which ended vs. New Mexico (Feb. 16) is his	Jan. 13, 2020	7	1,266	6	17-0
career-high.	Jan. 20, 2020	4	1,422	4	19-0
One of four players in the nation in the previous two seasons to have shot at least .439 from the field, .359 from the distance, and .809	Jan. 27, 2020	4	1,408	4	21-0
from the line while playing in at least 62 games and starting no more than eight times.	Feb. 3, 2020	4	1,447	4	23-0
With 24 points, including 10-of-10 from the line, vs. California, becomes the eighth Aztec to score at least 20 points in a game and be	Feb. 10, 2020	4	1,422	4	24-0
perfect from the line with a minimum of 10 free throw attempts in the Dutcher/Fisher era.	Feb. 17, 2020	4	1,404	4	26-0
In his last 41 games (seven as a Trojan), has averaged 10.4 points on 42.3 percent shooting from the floor, including 38.2 percent from	Feb. 24, 2020	5	1,287	5	26-1
the bonus distance, 3.9 rebounds and 1.1 assists.	March 2, 2020	5	1,375	5	28-1
Shot 40.0 percent or better in 15-of-29 appearances in 2022-23 and 16-of-34 games as an Aztec.	March 9, 2020	6	1,261	6	30-2
<ul> <li>Has knocked down multiple 3-pointers in 26 college games and his team is 20-6 when he does, including 10-3 as an Aztec.</li> </ul>	March 18, 2020	6	1,279	6	30-2
<ul> <li>In the 27 career games (20-6) in which he records at least two assists, he is averaging 10.6 points, 3.1 rebounds and 2.3 assists.</li> <li>In his first 45 career games, averaged 4.0 points, 1.6 rebounds &amp; 0.4 assists vs. the last 61 games in which those numbers have gone up to</li> </ul>	2020-21 season	7 weeks	Hinhest Rank:	16	
10.0 points, 3.5 rebounds & 1.2 assists, which includes 10.1 points, 3.7 rebounds and 1.3 assists in 34 games as an Aztec.	Dec. 7, 2020	24	123		4-0
Among 24 players in the Pac-12 last year who played in at least 29 games w/no more than 8 starts, his 9.8 pts ranked No. 1 in the league.	Dec. 14, 2020	18	455	20	5-0
	Dec. 28, 2020			23	6-1
enior Guard <mark>Micah Parrish</mark>	Feb. 15, 2021	25	75		15-4
2 <b>023-24:</b> 9.6 points, 4.1 rebounds, 1.8 assists, 39.4 FG%, 29.8 3FG%, 73.2 FT%	Feb. 22, 2021	22	222	25	17-4
<u>NW:</u> 9.4 points, 3.7 rebounds, 1.7 assists, 38.1 FG%, 26.7 3FG%, 87.9 FT%	March 1, 2021	19	406	21	19-4
<u>areer:</u> 9.3 points, 4.7 rebounds, 1.2 assists, 43.0 FG%, 33.5 3FG%, 75.6 FT%	March 8, 2021	19	462	19	20-4
2023-24 - Continental Tire Main Event All-tournament Team	March 15, 2021	16	521	18	23-4
<b>2021-22</b> - Horizon League All-Defensive Team Averaged 6.3 points and 5.0 rebounds per game in the NCAA Tournament with shooting splits of 29.3 pct. FG (12-of-41), 29.3 pct. 3PFG	2022-23 season	13 weeks	Hiahest Ran	c 17	
(7-of-26) and 70.0 pct. FT (7-of-10).	Oct. 17, 2022	19	394	20	0-0
<ul> <li>In the GCU game passed the 1,000-career point milestone (1,233 career points entering the NCAA Tournament).</li> </ul>	Nov. 14, 2022	17	524	19	2-0
s one of six active players, who began their career in 2020-21, with at least 1,230 points, 625 rebounds and 165 steals in their careers.	Nov. 21, 2022	17	601	19	4-0
• At UCSD (12/1) recorded first double double as an Aztec (15 pts, 10 rebs) & the fifth of his career, but it was the first in a winning effort.	Nov. 28, 2022	24	189	24	4-2
Five 3-pointers vs. Cal State Fullerton (11/6) matches a single game career-high.	Dec. 5, 2022	22	265	22	6-2
Hit the game-winner against UC Irvine (11/29/22) when he drained a 3-pointer from the corner with 2.4 seconds left, putting the Aztecs	Jan. 9, 2023	23	222	25	12-3
up 71-69 to seal a 72-69 victory & a game-winning layup vs. the Anteaters (12/9/23) with 11 seconds to play in a 63-62 victory.	Jan. 30, 2023	22	170		17-4
In 28 games as an Aztec in which he's hit multiple 3-pointers, the team is 22-6 and he is shooting 47.4 percent from the floor and .474	Feb. 6, 2023	25	96	23	18-5
from beyond the arc.	Feb. 13, 2023	21	271	20	20-5
In the 36 games in which he has grabbed at least four rebounds, the Aztecs are 31-7.	Feb. 20, 2023	22	336	20	21-5
	Feb. 27, 2023	18	552	19	23-5
enior Guard Lamont Butler	March 6, 2023	20	370	20	24-6
2023-24: 9.2 points, 2.6 rebounds, 2.9 assists, 41.8 FG%, 30.3 FG%, 57.1 FT% MW: 9.8 points, 3.1 rebounds, 2.5 assists, 44.9 FG%, 28.0 3FG%, 68.2 FT%	March 13, 2023	18	550	18	27-6
areer: 7.6 points, 2.3 rebounds, 2.5 assists, 41.1 FG%, 32.2 3FG%, 67.1 FT%	April 4, 2023			2	32-7
2023-24 - Mountain West Defensive Player of the Year, MW All-Defensive Team, Honorable Mention All-Mountain	2023-24 season	· 9 weeks   I	Highest Rank:	17	
West	Oct. 16, 2023	17	529	15	0-0
2023 - NCAA All-Tournament Team, NCAA South Regional All-Tournament Team, Mountain West All-Defensive Team,	Dec. 4, 2023	25	168		7-1
Third-Team All-Mountain West	Jan. 8, 2024	19	386	19	13-2
2021-22 - Mountain West All-Defensive Team, Paycom Wooden Legacy All-Tournament Team	Jan. 15, 2024			24	14-3
Knocked down two game-winning buzzer-beaters in 2022-23: at New Mexico & vs. Florida Atlantic to send the Aztecs to the national	Feb. 5, 2024	24	141	24	17-5
championship game.	Feb. 19, 2024	19	374	19	20-6
The only player in Final Four history to hit a game-winning buzzer beater, when his team was trailing.	Feb. 26, 2024	20	305	19	21-7
In eight career NCAA tournament games, has 67 points (8.4 ppg), 28 rebounds (3.5 rpg) and 24 assists (3.0 apg) in 24.5 minutes.	March 4, 2024	21	338	19	22-7
In his first two seasons, 55 total games, had 12 double figure scoring games, versus 30 in his last 73 games.	March 18, 2024	24	158	25	24-10
Recorded his first career double double (11 points, career-high 10 rebounds) vs. Colorado State (Feb. 13, 2024).					
<ul> <li>Posted career-high in assists (7) vs. UNLV (Feb. 11, 2023).</li> <li>The term in 09, 20 in games in which he has alread and in 72, 24 in his starts.</li> </ul>	AP APPEA	KANCES (	(since 2010-1	1)	
<ul> <li>The team is 98-30 in games in which he has played and is 72-24 in his starts.</li> <li>With 23 points without a turnover vs. Wyoming (1/7/22 &amp; 1/23/24), is the sixth Aztec, since the inception of the Mountain West, to</li> </ul>	California schoo	ls ranked h	v total numbe	r of ann	earances
<ul> <li>With 23 points without a turnover vs. Wyoming (1///22 &amp; 1/23/24), is the sixth Aztec, since the inception of the Mountain West, to score at least 23 points without turning the ball over and is the third Aztec to do it multiple times (also: Xavier Thames &amp; Aerick Sanders).</li> </ul>	Rk. Team		,	444	
score at least 23 points without turning the ball over and is the mitra Aztect to do it multiple times (also: Advier Inames & Aerick Sanders).		ieao State			

- score at least 23 points without turning the ball over and is the third Aztec to do it multiple times (also: Xavier Thames & Aerick Sanders). Since the start of the Dutcher/Fisher era (1999-00) he is just the second Aztec to have four steals and a 6:1 assist-to-turnover ratio in a game (also Deandre Moore vs. Wyoming on March 1, 2001). He did it in the season opener vs. Cal State Fullerton (11/7).
- Dished out six assists without a turnover at Stanford (11/15/22) & at Grand Canyon (12/5/23). .
- When he totals at least four assists and one or fewer turnovers, the team is 15-1 and all those wins have come when he starts. •

19 13-2 24 14-3 2 --41 24 17-5 1 74 19 20-6 1 05 19 21-7 2 38 19 3 22-7 58 25 1 24-10 F 2010-11) number of appearances. <u>No.</u> leam San Diego State 109 UCLA 86 Saint Mary's 59 USC 38 California 11

1.

2

3.

4.

5.

RANKED TEAM (continued) Rcrd.

Wks.

18

19

20

21

22

1

1

2

3

4

5

6

7 8

9

10

11

12

13

14

1

2

1

1

2

3

4

5

2

3

4

5

1

1

2

3

4

5

6

7 F

1

1

F

PS 1

F

PS 1

F 15

PS 17

# AZTECS IN THE NCAA TOP-100 (through March 16)

#### TEAM RANKINGS

Field Goal Percentage Defense (No. 19)	
Three-Point Percentage Defense (No. 27)	
Scoring Defense (No. 38)	66.6
W/L Percentage (No. 43)	706
Rebound Margin (No. 44)	+4.6/g
Free Throws Made per Game (No. 51)	15.9
Scoring Margin (No. 52)	
Rebounds per Game (No. 59)	38.09
Free Throw Attempts per Game (No. 65)	
Offensive Rebounds per Game (No. 69)	11.74
Blocks per Game (No. 84)	
Defensive Rebounds per Game (No. 86)	26.35
Steals per Game (No. 89)	7.3
Turnover Margin (No. 92)	+1.4/g

#### PLAYER RANKINGS

#### Jaedon LeDee (Forward)

696
3.30
12
557
8.4

#### Darrion Trammell (Guard)

# 30-WIN SEASONS IN CALIFORNIA (since 2010-11)

California schools that have compiled 30 win seasons since the start of the 2010-11 campaign.

#### San Diego State (4) 34-3 (2010-11) 31-5 (2013-14) 30-2 (2019-20) 32-7 (2022-23)

Saint Mary's (1) 30-6 (2017-18)

UCLA (2)

31-5 (2016-17)

31-6 (2022-23)

# **CLASS OF THE MOUNTAIN WEST**

The most men's basketball championships (regular-season & tournament) won by current Mountain West teams.

Rk.	Team	Titles
1.	San Diego State	16
2.	New Mexico	
3.	UNLV	4
	Utah State	4
5.	Boise State	3
	Nevada	3
	Wyoming	3
8.	Air Force	
	Colorado State	1
	Fresno State	1
10.	San Jose State	0

- In games in which he has one or fewer turnovers San Diego State has a 55-11 record & in games in which he has started and recorded one or fewer turnovers, SDSU is 37-9.
- Has 20 games of three or more steals and in those contests San Diego State has an 18-2 record.
- SDSU has won 27 of its last 30 games in which Butler has shot at least 50.0 percent and for his career the Aztecs are 43-7 when he
  makes at least half of his field goal attempts.
- Was the only Aztec true freshman (2020-21) to start back-to-back games since Nathan Mensah on March 15 & 16, 2019 and is just the
  third freshman in the last five seasons to start a game for SDSU (Matt Mitchell & Nathan Mensah).
- Scored a then-best 16 points (6-of-6 FG & 3-of-3 3FG) vs. Georgetown in the semifinal of the Paycom Wooden Legacy (the first SDSU player in 26 seasons to post a perfect night shooting from the field with at least six field goal attempts and at least three 3-point field goal attempts).

#### Senior Guard Darrion Trammell

2023-24: 7.8 points, 2.4 rebs, 3.3 assists, 38.1 FG%, 30.8 3FG%, 81.7 FT%

MW: 7.7 points, 2.6 rebounds, 3.6 assists, 40.3 FG%, 26.9 3FG%, 87.5 FT%

Career: 13.2 points, 3.0 rebounds, 4.0 assists, 39.1 FG%, 32.9 3FG%, 81.7 FT%

2023 - South Region Most Outstanding Player, NCAA South Regional All-Tournament Team, MW Player of the Week (Nov. 14)

- 2021-22 1st-team NABC All District 6, 1st-team All-WAC, WAC All-Defensive Team, WAC All-Tournament Team In six NCAA Tournament games last year, averaged 11.5 points, 3.7 rebounds and 0.8 assist per game.
- In four games in the South Regional, averaged 12.8 points, 4.0 rebounds w/ a .413 shooting percentage, including .381 from the bonus distance & hit the game winning FT to send SDSU to the Final Four.
- Is the only active player to have scored at least 1,630 points, dished out at least 495 assists, had 210 steals, and committed no more than 273 turnovers since the start of the 2020-21 season.
- When he totals at least four assists in a game, his team is 56-19, and as an Aztec he is 27-7 when he does it.
- Can play both point and shooting guard, score from all three levels & in 124 career games, has 80 in which he has scored at least 10 points and his team is 55-25 in those 80 contests.
- Scored 19 points (6.3 avg.) with 8 rebounds (2.7 avg.) in the 2023 Mountain West Tournament (3 games).
- Versus Cal State Fullerton (11/7/22) became the first Aztec to shoot at least .857 (6-of-7 FG), with a minimum six made field goals, in an SDSU debut since the start of the 1996-97 season.
- The only player in the MW with at least 110 assists, at least 46 steals, and no more than 59 turnovers in 2022-23.
- One of eight active players in Division 1, since the start of the 2020-21 campaign, who has shot at least 81.7 percent from the line with a minimum of 500 attempts.
- Only active player in the nation to score at least 1,631 points, while shooting at least 39.0 percent, getting 213 steals and dishing out at least 498 assists since the start of 2020-21.
- Only active player under 5' 11" in the nation, who since the start of 2020-21 has at least 498 assists, 213 steals and 17 blocked shots.
- One of four players in Division I who totaled at least 539 points, dished out at least 157 assists and had a 1.73:1 assist-to-turnover ratio and if you add his 5-10 height to the mix, he is the only player to accomplish those statistics in 2021-22.

#### Sophomore Forward Elijah Saunders

2023-24: 6.3 points, 3.7 rebounds, 0.9 assists, 41.6 FG%, 32.1 3FG%, 95.8 FT%

MW: 6.3 points, 3.2 rebounds, 0.7 assists, 43.6 FG%, 36.9 3FG%, 100.0 FT%

- <u>Career:</u> 4.5 points, 2.9 rebounds, 0.7 assists, 40.4 FG%, 30.9 3FG%, 83.3 FT%
- Earned the first start of his college career vs. Cal State Fullerton (11/6) where he set a then career-high w/ 9 points.
- This year as a starter (21 games) averaged 6.0 ppg on 40.4 percent shooting from the floor & 29.0 from the bonus distance, while coming off the bench (10 games) is scoring 7.9 ppg on .500 & .436 shooting from the field and beyond the arc, respectively.
- Set his current career-best 16 points vs. Washington (11/19).
- Four blocks vs. Saint Mary's is a career-high and the most since Nathan Mensah swatted five vs. Alabama in the Sweet 16.
- In the first game of 2023-24 scored nearly 65% of his total point output from 2022-23 (9 pts in 2023-24 vs. 14 pts in 2022-23).
- In games in which he has shot at least 50.0 percent from the field, SDSU is 11-4.
- In the first five games in 2023-24, all starts, bettered his entire stat line from his freshman season (16 games).
- Collected five of his six career blocks in two games (vs. Saint Mary's & Washington), including a career-high 4 vs. Saint Mary's (11/17).
- In 19 starts this season, is averaging 6.1 points, 4.3 rebounds while shooting 41.2 percent (42-of-102) vs. 0.9 points, 1.1 rebounds while shooting 27.8 percent (5-of-18) in 16 games last season.
- 35 consecutive appearances, from vs. Connecticut-to-vs. Boise State, is the longest such streak of his career.

#### Senior Forward Jay Pal

2023-24: 5.3 points, 4.2 rebounds, 0.8 assists, 46.4 FG%, 30.3 3FG%, 70.1 FT%

<u>MW:</u> 5.4 points, 5.2 rebounds, 0.8 assists, 42.4 FG%, 26.3 3FG%, 69.2 FT%

Career: 6.6 points, 4.6 rebounds, 1.1 assists, 51.0 FG%, 28.7 3FG%, 68.8 FT%

- In 2022-23 was the only player in Division I who, on a minimum of 250 field goal attempts, shot at least 58.0 percent from the field and at least 32.5 percent from the bonus distance in a minimum of 75 3-point shot attempts.
  - 22 of his 24 blocks on the season came in Mountain West games.
- Has reached double figure scoring five times this season, including a season-high 16 on 5-of-5 FG, 2-of-2 3FG & 4-of-6 FT vs. No. 17 Utah State (Feb. 3, 2024) in his first start of the campaign.
- In games in which he attempted at least one field goal, he shot 50.0 percent in 20 of the final 22 games of the 2022-23 season.
- Shot at least 40.0 percent 30-of-31 games in which he attempted at least one field goal last season.
- Scored in double figures in 23 games in 2022-23 and among them recorded seven double doubles.
- In the 31 career games in which he has at least two blocked shots, he is averaging 9.8 points (52.9 FG%) and grabs 6.7 boards and his team is 19-12 in those games. When he does it as an Aztec, the team is 9-3.
- In 76 career games in which he has committed one or fewer turnovers, his teams are 51-27, but as an Aztec when he does it he is 15-7.

# 2023-24 SAN DIEGO STATE ALPHABETICAL ROSTER

#### **Most Recent Division I Season** E<u>xp</u>. No. Name Pos. Wt. PPG RPG APG Hometown (High School/Previous School) Ht. Yr. 2 Cade Alger 6-9 196 \*Sr. SQ 7.4 3.6 0.6 Oakdale, Calif. (Ripon Christian High/Seattle U) F 5 Lamont Butler G 6-2 205 Sr. 3L 8.7 2.7 3.2 Moreno Valley, Calif. (Riverside Poly High) 21 Miles Byrd G 6-7 185 SQ 4.3 0.5 1.5 Stockton, Calif. (Lincoln High) So. 10 **B.J.** Davis G 6-2 165 Fr. HS Modesto, Calif. (Modesto Christian High) ---------Euless, Texas (Veritas Prep (Ca.)) 0 Magoon Gwath F 7-0 190 Fr. HS ---------**Miles Heide** F 6-10 224 North Bend, Wash. (Mount Si High) 40 Fr. HS ---------0.9 0.1 Oakland, Calif. (Salesian College Prep) 11 Demarshay Johnson Jr. F 6-10 205 So. SQ 0.6 RS Chicago, Ill. (Orr Academy) 8 **Cameron Lawin** G 6-3 180 R-Fr. ---------Jaedon LeDee 6-9 240 \*Sr. 7.9 5.3 0.9 Houston, Texas (The Kincaid School/Ohio State/TCU) 13 F 1L Fremont, Calif. (Saint Francis High/College of San Mateo) 32 Desai Lopez 6-3 195 Jr. TR G ---------^12.3 6.9 Omaha, Neb. (Omaha Central High/Jacksonville State/Campbell) F \*Sr. 1.4 4 Jav Pal 6-9 185 TR 3 Micah Parrish G/F 195 Sr. 1L 7.4 3.6 0.6 Detroit, Mich. (River Rouge High/Oakland University) 6-6 42 **Rvan Raad** G 6-5 190 Fr. HS La Crescenta, Calif. (Crescenta Valley High) --------25 **Elijah Saunders** F 6-8 225 So. SQ 0.9 1.1 0.5 Phoenix, Ariz. (Sunnyslope High) G 24 Ryan Schwarz 6-1 175 Jr. HS Orinda, Calif. (Miramonte High) ---------9.8 2.4 2.9 Marin City, Calif. (St. Ignatius High/CCSF/Seattle U) 12 Darrion Trammell G 5-10 175 \*Sr. 11 **Reese Waters** 212 TR **^9.8** 3.2 Long Beach, Calif. (St. Bernard High/Southern California) 14 G 6-6 Jr. 1.1

^ - Stats from the final full season at his previous Division I institution. \* - utilizing the extra year of eligibility offered by the NCAA due to COVID-19. + - Will sit out the 2021-22 season due to NCAA transfer rules

# 2023-24 SAN DIEGO STATE NUMERICAL ROSTER

# Most Recent Division I Season

MOSTR	MOST RECENT DIVISION I SEASON											
No.	Name	Pos.	Ht.	Wt.	Yr.	Exp.	PPG	RPG	APG	Hometown (High School/Previous School)		
0	Magoon Gwath	F	7-0	190	Fr.	ĤS				Euless, Texas (Veritas Prep (Ca.))		
2	Cade Alger	F	6-9	196	*Sr.	SQ	0.7	0.2	0.0	Oakdale, Calif. (Ripon Christian High/Seattle U)		
3	Micah Parrish	G/F	6-6	195	Sr.	11	7.4	3.6	0.6	Detroit, Mich. (River Rouge High/Oakland University)		
4	Jay Pal	F	6-9	185	*Sr.	TR	^12.3	6.9	1.4	Omaha, Neb. (Omaha Central High/Jacksonville State/Campbell)		
5	Lamont Butler	G	6-2	205	Sr.	3L	8.7	2.7	3.2	Moreno Valley, Calif. (Riverside Poly High)		
8	Cameron Lawin	G	6-3	180	R-Fr.	RS				Chicago, Ill. (Orr Academy)		
10	B.J. Davis	G	6-2	165	Fr.	HS				Modesto, Calif. (Modesto Christian High)		
11	Demarshay Johnson	ı Jr. F	6-10	205	So.	SQ	0.9	0.6	0.1	Oakland, Calif. (Salesian College Prep)		
12	Darrion Trammel	G	5-10	175	*Sr.	11	9.8	2.4	2.9	Marin City, Calif. (St. Ignatius High/City College of San Francisco/Seattle U)		
13	Jaedon LeDee	F	6-9	240	*Sr.	11	7.9	5.3	0.9	Houston, Texas (The Kincaid School/Ohio State/TCU)		
14	Reese Waters	G	6-6	212	Jr.	TR	^9.8	3.2	1.1	Long Beach, Calif. (St. Bernard High/Southern California)		
21	Miles Byrd	G	6-7	185	So.	SQ	4.3	0.5	1.5	Stockton, Calif. (Lincoln High)		
24	Ryan Schwarz	G	6-1	175	Jr.	HS				Orinda, Calif. (Miramonte High)		
25	Elijah Saunders	F	6-8	225	So.	SQ	0.9	1.1	0.5	Phoenix, Ariz. (Sunnyslope High)		
32	Desai Lopez	G	6-3	195	Jr.	TR				Fremont, Calif. (Saint Francis High/College of San Mateo)		
40	Miles Heide	F	6-10	224	Fr.	HS				North Bend, Wash. (Mount Si High)		
42	Ryan Raad	G	6-5	190	Fr.	HS				La Crescenta, Calif. (Crescenta Valley High)		

^ - Stats from the final full season of competition at previous Division I institution \* - Utilizing extra year of eligibility offered by the NCAA due to COVID-19

# Head Coach: Assistant Coaches:

Assistant to the Head Coach: Assistant A.D. - Director of Operations: Director of Player Development: Graduate Assistant: Assistant Director of Athletic Medicine: Assistant Director of Strength & Conditioning:

#### Brian Dutcher (Minnesota, 1982), Seventh Season (25th Season Overall at SDSU) David Velasquez (San Diego State, 2007), 11th Season (22nd Season Overall at SDSU) Chris Acker (Chaminade, 2004), Fifth Season (Fifth Season Overall at SDSU) JayDee Luster (Wyoming, 2011) Third Season (Third Season Overall at SDSU) Mark Fisher (Michigan, 2001), 11th Season (22nd Season Overall at SDSU) Mark Fisher (Michigan, 2001), 11th Season (22nd Season Overall at SDSU) Matt Soria (San Diego State, 2002), 17th Season (24th Season Overall at SDSU) Aguek Arop (San Diego State, 2022), First Season (First Season Overall at SDSU) Ali Tavakol (San Diego State, 2022) Second Season (Second Season Overall at SDSU) Sergio Ibarra (Alfred University, 2006), Eighth Season (Eighth Season Overall at SDSU)

# PRONUNCIATIONS

#### Cade **Alger** AL-jer (like Alger Hiss)

Magoon Gwath MAH-goon GA-wath

Cam **Lawin** lah-WEEN

Miles Heide

HIGH-dee

Jaedon LeDee JAY-den LUH-dee

Desai Lopez

DEH-sigh

**Micah** Parrish MIKE-uh

rad

Ryan Raad

Daniel Marshall (Arizona, 2008), First Season (First Season Overall at SDSU)

**Elijah Saunders** ee-LIE-zhah SAWN-ders

ers DAIRY-

Ryan **Schwarz** SH-war-zz Darrion Trammell DAIRY-on truh-MEL

# San Diego State vs. UAB | NCAA First Round | Spokane Veterans Memorial Arena | Spokane, Wash. | March 22, 2024

# 2



# 0 Magoon Gwath

Forward 7-0, 190, Freshman - HS Euless, Texas Veritas Prep (Calif.) PPG: - RPG: - APG: FG%: - 3FG: - FT%:

# 4 Jay Pal Forward 6-9, 185, Senior - TR Omaha, Neb. Omaha Central High/Campbell PPG: 5.3 RPG: 4.2 APG: 0.8 FG%: 46.4 3FG%: 30.3 FT%: 70.1



# # 11 <u>Demarshay Johnson Jr.</u> Forward

6-10, 205, Sophomore - SQ Oakland, Calif. Salesian College Prep PPG: 0.4 RPG: 1.0 APG: 0.1 FG%: 42.9 3FG%: - FT%: 0.0



# # 14 <u>Reese Waters</u>

Guard 6-6, 212, Junior - TR Long Beach, Calif. St. Bernard High/Southern California PPG: 10.1 RPG: 3.7 APG: 1.2 FG%: 41.5 3FG%: 36.9 FT%: 91.4



# # 40 Miles Heide

Forward 6-10, 224, Freshman - HS North Bend, Wash. Mount Si High PPG: 2.0 RPG: 2.3 BPG: 0.1 FG%: 64.6 3FG%: 0.0 FT%: 36.8



Assistant Coach Dave Velasquez 11th season (280-95, 147-49 MW) Defensive emphasis 22nd season overall at SDSU In 2002-03 was a student manager, then head manager, walk-on, scholarship athlete, director of player development and

now AC





6-9, 196, Senior - SQ Ripon, Calif. Ripon Christian High/Seattle U PPG: 0.3 RPG: 0.4 APG: 0.1 F6%: 0.0 3FG%: 0.0 FT%: 100

# # 5 Lamont Butler

Guard 6-2, 205, Senior - 3L Moreno Valley, Calif. Riverside Poly High

 PPG:
 9.2
 RPG:
 2.6
 APG:
 2.9
 FG%:
 41.8
 3FG%:
 30.3
 FT%:
 57.1

# # 12 Darrion Trammell

Guard 5-10, 175, Senior - 1L Marin City, Calif. Saint Ignatius High/Seattle U

 PPG:
 7.8
 RPG:
 2.4
 APG:
 3.3
 FG%:
 38.1
 3FG%:
 30.8
 FT%:
 81.7
 81.7
 81.7
 81.7
 81.7
 81.7
 81.7
 81.7
 81.7
 81.7
 81.7
 81.7
 81.7
 81.7
 81.7
 81.7
 81.7
 81.7
 81.7
 81.7
 81.7
 81.7
 81.7
 81.7
 81.7
 81.7
 81.7
 81.7
 81.7
 81.7
 81.7
 81.7
 81.7
 81.7
 81.7
 81.7
 81.7
 81.7
 81.7
 81.7
 81.7
 81.7
 81.7
 81.7
 81.7
 81.7
 81.7
 81.7
 81.7
 81.7
 81.7
 81.7
 81.7
 81.7
 81.7
 81.7
 81.7
 81.7
 81.7
 81.7
 81.7
 81.7
 81.7
 81.7
 81.7
 81.7
 81.7
 81.7
 81.7
 81.7
 81.7
 81.7
 81.7
 81.7
 81.7
 81.7
 81.7
 81.7
 81.7
 81.7
 81.7
 8

# 21 <u>Miles Byrd</u> Guard 6-7, 185, Sophomore - SQ Stockton, Calif. Lincoln High PPG: 4.0 RPG: 2.6 APG: 0.9 FG%: 36.9 3FG%: 27.9 FT%: 84.6

# Head Coach Brian Dutcher Tth coscon (175, 57, 92)

7th season (175-57, 92-32 MW) <u>Honors</u>

USA Today National Coach of the Year 2x NABC Division I District 17 Coach of the Year USBWA District IX Coach of the Year 2x MW Coach of the Year Naismith Coach of the Year Finalist

Assistant Coach Chris Acker 5th season (132-33, 70-18 MW) <u>Offensive emphasis</u> 9th season as a Division 1 AC In 6 seasons as HC at Citrus College (92-9), and led Citrus to a California state title in 2008



#3

Guard

# 10

Guard

#13

Forward

**BJ Davis** 

Modesto, Calif. Modesto Christian High

6-2, 165, Freshman - HS

Micah Parrish

6-6, 195, Senior - 1L

River Rogue High/Oakland

PPG: 9.6 RPG: 4.1 APG: 1.8

FG%: 39.4 3FG%: 29.8 FT%: 73.3

PPG: 0.8 RPG: 0.5 APG: 0.1 FG%: 7.7 3FG%: 9.1 FT%: 71.4

Jaedon LeDee

The Kinkaid School/Ohio State/TCU

PPG: 21.1 RPG: 8.4 APG: 1.4

FG%: 55.7 3FG%: 41.0 FT%: 73.4

6-9, 240, Senior - 1L

Houston, Texas

Detroit, Mich.








# 25 Elijah Saunders Forward 6-8, 225, Sophomore - SQ Phoenix, Ariz. Sunnyslope High PPG: 6.3 RPG: 3.7 APG: 0.9 FG%: 41.6 3FG%: 32.1 FT%: 95.8

Highlights Won at least 21 games in all 7 season as HC 172 wins - most for 1st time HC hired in '17-18 Only 1st-yr HC to take team to 2018 NCAA Tourney




Assistant Coach

JayDee Luster 3rd season (79-26, 39-14 MW) Recruiting emphasis 8th season as a Division I AC





# **BRIAN DUTCHER**



Head Coach Seventh Season • 25th Season Overall at SDSU • Minnesota, 1982

Brian Dutcher enters his seventh season as head coach after leading the Aztecs to six Mountain West title games, their conference-high 11th, 12th, 13th, 14th, 15th and 16th Mountain West titles and four trips to the NCAA tournament, including a run to the 2023 national championship game.

Dutcher, who ascended to head coach following Steve Fisher's retirement announcement on April 11, 2017, was on The Mesa for all of Fisher's 18 seasons. He held the title of associate head coach/head coach in waiting for six years and is the program's 15th head coach.

Over the course of his 24 years at San Diego State, Dutcher has helped the Aztecs reach the postseason 17 times, including 12 trips to the NCAA tournament, win a conference-best 16 Mountain West titles and record 18 seasons of at least 20 victories. He is the only coach in the 102-year history of San Diego State men's basketball to win at least 20 games in each of his first six seasons and his 151 victories are the most of any first-time Division I head coach who began at their current institution since the start of the 2017-18 season.

His .763-win percentage (151-47) entering the 2023-24 season is the best in program history, as is his .550-win percentage (11-9) against top-25 opposition.

In 2017-18, Dutcher's first roster as head coach featured a pair of seniors, Trey Kell and Malik Pope, that had won multiple league titles and had NCAA tournament experience. The Aztecs won six consecutive games to end the regular season and captured the program's 11th crown, the Mountain West tournament title, and returned to the NCAA tournament. Dutcher was the only first-year head coach to guide his team to the 2018 NCAA tourney and one of six to have won at least 20 games. SDSU finished the campaign with a 22-11 record, with the 22 wins representing the most by a first-year Aztec men's basketball head coach and the second-most among first-year coaches that season.

The 2018-19 season saw the Aztecs return to the Mountain West championship game after twice defeating nationally ranked Nevada, including a 65-56 victory over the Wolf Pack in the semifinal of the MW tournament. The team was 21-13, the 13th consecutive season with at least 19 victories.

In 2019-20, his squad ripped off a program-record 26 straight wins to open the season and peaked, for eight weeks, at No. 4 in both the AP and Coaches top-25 polls, before finishing the regular season at No. 6. The Aztecs went 30-2 on the year, including 17-1 in Mountain West play and Dutcher earned USA Today National Coach of the Year, Mountain West Coach of the Year (in both the coaches and media polls), NABC Division I District 17 Coach of the Year and USBWA District IX Coach of the Year. In addition, he was a finalists for the 2020 Werner Ladder Naismith Men's College Coach of the Year Award.

In program history, the team's 30 wins are the fifth most and its two defeats are the fewest. SDSU's 17 wins in MW play are the most in program history. Its one loss in league action is the fewest in the Aztecs' Division I era and equals the fewest since 1926-27, when it moved from junior college to the National Association of Intercollegiate Athletics (NAIA). San Diego State opened the 2019-20 league slate with a 15-game winning streak also which set a Mountain West record.

Led by junior guard and consensus All-American Malachi Flynn, who would be a first-round selection of the NBA Toronto Raptors, the team won the Continental Tires Las Vegas Invitational with a blowout victory over Creighton and a 16-point comeback win against Iowa in the championship game. In addition, the Aztecs handed Utah a 28-point loss in the Basketball Hall of Fame Classic, three days after the Utes beat No. 6 Kentucky.

In the COVID-affected season of 2020-21, the Aztecs were once again the cream of the Mountain West crop posting a 23-5 record, including a 14-3 mark in league play. San Diego State earned the league's regular season and tournament crowns an in the NCAA tournament were a 6-seed. For the second consecutive campaign, Dutcher was named Coach of the Year of both the Mountain West and NABC Division I District 17.

The Aztecs opened 2020-21 with a win over No. 22 UCLA and later won at No. 23 Arizona State. The team reached the MW title game for the fourth straight season earning a measure of revenge in the championship game, defeating Utah State, 68-57, which had knocked them off in the previous two league title games.

The team was led by seniors Matt Mitchell and Jordan Schakel, who became the 34th and 35th players in program history, respectively, to score 1,000 points in their careers. Mitchell was named an honorable-mention AP All-American honors, Mountain West Player of the Year, first-team All-Mountain West, Mountain West All-Defensive Team, NABC first-team All-District 17, USBWA first-team All-District IX, Basketball Times West Coast All-District Team, Mountain West Tournament Most Valuable Player, Mountain West All-Tournament Team and was the sixth player, and first Aztec, in Mountain West history to earn Player of the Year & Tournament MVP in the same year. Schakel was second-team All-District 17 and a Mountain West All-Tournament Team honoree.

The 2021-22 campaign demonstrated that despite losing its top three scorers from the previous

season, the Aztecs reload while other programs rebuild. For the fifth consecutive year, Dutcher guided the Aztecs to 20-plus wins (23-9), and a bid to the NCAA tournament, the third since taking the helm of the program. If not for the cancellation of the 2020 NCAA tournament, SDSU, which was projected to be a No. 1 or No. 2 seed with a 30-2 record, the 2021-22 season would have marked the program's third straight, and fourth overall, NCAA appearance under Dutcher.

San Diego State authored a 79-49 dismantling of No. 20 Colorado State at Viejas Arena, the worst beating SDSU has ever handed to a ranked opponent, and a 63-58 win over the No. 23 Rams in the semifinal of the Mountain West Championship. Entering 2022-23, Dutcher was 5-0 against top-25 opponents in Viejas Arena and 9-6 overall against ranked teams.

Matt Bradley, a transfer from California, slipped seamlessly into the Aztecs offense, led the team in scoring, 16.9 points per game, and was named the Mountain West Newcomer of the Year, first-team All-Mountain West, second team NABC All-District 17 and earned both ESPN and NCAA March Madness National Player of the Week honors. In addition, sophomore guard Lamont Butler was a Mountain West All-Defensive Team designee and Chad Baker was the league's sixth man of the year.

The years leading to 2022-23 set the stage for men's basketball history. Following its 15th and 16th Mountain West Crowns, San Diego State earned a No. 5-seed in the NCAA Tournament and began the most epic run in program history. In its 10th appearance in the last 13 NCAA Tournaments, the Aztecs ended five multi-game win streaks in snapping the College of Charleston's 10-game win streak in the NCAA First Round and Furman's seven-game win streak in the second round. It then ended No. 1/2 Alabama's five-game win streak in the Sweet 16, Creighton's three-game win streak in the Elite 8 and Florida Atlantic's 11-game win streak in the Final Four.

# Brian Dutcher Year-By-Year (Division I Only)

		Ove	rall	Confe	rence				
Year	School (Position)	W-L	Pct.	W-L	Pct.	Postseason/Championships			
10 Seasons	s at Michigan (AC)	233-98	.704	111-67	.624	8 NCAAs, 10 Postseason Appearances			
						NCAA Champion (1989), NCAA Runne			
						Up (1992, 93)			
		Ove			rence				
Year	School (Position)	W-L	Pct.	W-L	Pct.	Postseason/Championships			
1999-00	SDSU (Asst. HC)	5-23	.179	0-14	.000				
2000-01	SDSU (Asst. HC)	14-14	.500	4-10	.286				
2001-02	SDSU (Asst. HC)	21-12	.636	7-7	.500	NCAA 1st round; MW Tournament			
2002-03	SDSU (Asst. HC)	16-14	.533	6-8	.429	NIT second round			
2003-04	SDSU (Asst. HC)	14-16	.467	5-9	.357				
2004-05	SDSU (Asst. HC)	11-18	.379	4-10	.286				
2005-06	SDSU (Asst. HC)	24-9	.727	13-3	.813	NCAA 1st Round; MW RS, Tournamen			
2006-07	SDSU (Asst. HC)	22-11	.667	10-6	.625	NIT 2nd Round			
2007-08	SDSU (Asst. HC)	20-13	.606	9-7	.563	NIT 1st Round			
2008-09	SDSU (Asst. HC)	26-10	.722	11-5	.688	NIT Semifinals			
2009-10	SDSU (Asst. HC)	25-9	.735	11-5	.688	NCAA 1st Round; MW Tournament			
2010-11	SDSU (Asst. HC)	34-3	.919	14-2	.875	NCAA Sweet 16; MW RS, Tournament			
2011-12	SDSU (HCIW)	26-8	.765	10-4	.714	NCAA 2nd Round; MW RS			
2012-13	SDSU (HCIW)	23-11	.676	9-7	.563	NCAA 3rd Round			
2013-14	SDSU (HCIW)	31-5	.861	16-2	.889	NCAA Sweet 16; MW RS			
2014-15	SDSU (HCIW)	27-9	.750	14-4	.778	NCAA 3rd Round; MW Co-RS			
2015-16	SDSU (HCIW)	28-10	.737	16-2	.889	NIT Semifinals; MW RS			
2016-17	SDSU (HCIW)	19-14	.576	9-9	.500				
18 Seasons	s as Asst. Coach	386-209	.648	168-114	.596	8 NCAAs, 13 Postseason Appearance			
2017-18	SDSU (HC)	22-11	.667	11-7	.611	NCAA 1st Round; MW Tournament			
2018-19	SDSU (HC)	21-13	.617	11-7	.611				
2019-20	SDSU (HC)	30-2	.966	17-1	.944	MW Regular Season (postseason cancele			
2020-21	SDSU (HC)	23-5	.821	14-3	.824	NCAA 1st Round, MW RS & Tourname			
2021-22	SDSU (HC)	23-9	.719	13-4	.765	NCAA 1st Round			
2022-23	SDSU (HC)	32-7	.821	15-3	.833	NCAA title game, MW RS & Tourname			
2023-24	SDSU (HC)	24-10	.706	11-7	.611	•			
6+ Season	s as SDSU HC	175-57	.754	92-32	.742	4 NCAA, 6 MW Titles			
24 Seasons at SDSU		561-266	.678	260-146	.640	12 NCAAs, 17 Postseason Appearanc			
		Ove	rall	Confe	rence				
		W-L	Pct.	W-L	Pct.	Postseason			
34-Season	Career Totals	794-366	.684	371-213	.635	21 NCAAs, 27 Postseason Appearanc			

POINTS	
Season	2 vs. Saint Katherine (12/19/23
Career	6 vs. Wyoming (1/30/21)
Dahauu	da

٢Ì

Season	2 vs. Saint Katherine (12/19/23)
Career	2 vs. Saint Katherine (12/19/23)
	2 vs. Occidental (12/2/22)
	2 at Air Force (1/24/21)

# Assists

Season	1 vs. Saint Katherine (12/19/23)
Career	1 vs. Saint Katherine (12/19/23)

#### **Field Goals**

Season Career 2 vs. Wyoming (1/30/21) 2 at Air Force (1/24/21)

# **Field Goals Attempted**

5 vs. Saint Katherine (12/19/23) Season 5 vs. Saint Katherine (12/19/23) Career

# **Three-Point Field Goals**

Season Career 1 vs. Occidental (12/2/22) 1 vs. Cal State Fullerton (11/7/22)

#### **Three-Point FG Attempted**

2 vs. Saint Katherine (12/19/23) Season Career 2 vs. Saint Katherine (12/19/23) 2 vs. Occidental (12/2/22) 2 vs. Long Beach State (11/30/21)

#### Free Throws

2 vs. Saint Katherine (12/19/23) Season 2 vs. Saint Katherine (12/19/23) Career 2 vs. Wyoming (1/30/21)

# Free Throws Attempted

2 vs. Saint Katherine (12/19/23) Season 2 vs. Saint Katherine (12/19/23) Career 2 vs. Wyoming (1/30/21) 2 at Air Force (1/24/21)

#### **Steals** Season

Career 1 vs. Long Beach State (11/30/21) 1 vs. Georgetown (11/25/21)

# **Blocked Shots**

Season 1 vs. UNLV (1/24/22) Career

# **Minutes Played**

7:50 vs. Saint Katherine (12/19/23) Season 7:50 vs. Saint Katherine (12/19/23) Career

# HONORS

# 2020-21

Academic All-Mountain West

# AIGED CADEED CTATICTICS

ALUE	<u>к сак</u>	EEK JIAII	21172																
Year	G-GS	MinAvg.	FG-FGA	Pct.	3P-3PA	Pct.	FT-FTA	Pct.	OR	DR	Reb	Avg.	PF-D	AT	TO	BS	ST	Pts	Avg.
20-21	8-0	17-2.1	5-6	.833	0-0	.000	3-5	.600	2	0	2	0.3	1-0	0	1	0	0	13	1.6
21-22	7-0	15-2.1	2-8	.250	0-3	.000	0-0	.000	0	2	2	0.3	1-0	0	1	1	2	4	0.6
22-23	9-0	18-2.0	2-5	.400	2-5	.400	0-0	.000	0	2	2	0.2	2-0	0	0	0	0	6	0.7
<u>23-24</u>	7-0	17-2.4	0-5	.000	0-2	.000	2-2	1.000	1	2	3	0.4	1-0	1	2	0	0	2	0.3
TOTAL	31-0	63-2.0	9-24	.375	2-10	.200	5-7	.714	3	6	9	0.3	5-0	1	4	1	2	25	0.8



# 2 • CADE ALGER (AL-ier)

# FORWARD $\bullet$ 6-9 $\bullet$ 196 $\bullet$ SENIOR - SQ OAKDALE, CALIF. (RIPON CHRISTIAN HIGH/SEATTLE U)

SDSU Record: 29-2 (.935) MW Record: 16-0 (1.000)

# **Quick Hits**

٠	Earned a scholarship prior to 2023-24 after three years (24 appearances in the last three seasons)	
	as a non-scholarship player.	2
٠	Utilizing the NCAA's offer of an additional year of eligibility due to the COVID-19 pandemic.	Ū
	His .833 field goal percentage (5-of-6), without minimums applied, was the highest on the squad	Ľ
	in 2020-21.	V

# As a Senior (2023-24 Season)

- Made his season debut vs. Saint Mary's (11/17). Logged a season-high two minutes against Point Loma Nazarene (11/27).
- Scored his first points of the season and recorded his first career assist vs. Saint Katherine (12/19
- Played for two minutes against Fresno State (1/3).
- Appeared for one minute at Air Force (2/6). •
- Grabbed a rebound against Colorado State (2/13). .
- Saw two minutes of action at Fresno State (2/24).

# As a Junior (2022-23 Season)

- Appeared in a career-high nine contests. •
- . Knocked down his first career 3-pointer vs. Cal State Fullerton (11/7).
- Scored his second career 3-pointer vs. Occidental, and hauled in 2 rebounds vs. Occidental (12/2) .
- Was on the floor for a career-high 5:08 vs. Occidental.
- Attempted one shot vs. UConn (4/3) in the NCAA national championship game.

# As a Sophomore (2021-22 Season)

- Appeared in seven games and played a total of 15 minutes, all of the bench.
- Sank 2-of-8 field goal attempts.
- Set single-season bests with a block vs. UNLV (1/24) and two steals, one each vs. Georgetow (11/25) and Long Beach State (11/30).
- Attempted the first three 3-pointers of his career, including a single-game high two vs. Long Beach State

# As a Redshirt Freshman (2020-21 Season)

- Made his collegiate debut vs. UC Irvine (11/27).
- Saw a season-high 3:44 of action vs. St. Katherine (12/2). •
- Recorded his first collegiate points at Air Force (1/22).
- Scored four points and grabbed the first two rebounds of his career at Air Force (1/24). •
  - Went 2-of-2 from the floor & the line against Wyoming (1/30) to set a career-high w/ 6 pts.
  - Scored in back-to-back games (at Air Force 1/22 & 1/24) for the first time in his college career.
- . Five consecutive appearances (Jan. 22 at Air Force-to-Feb. 8 vs. San Jose State) are a career-high. One Turnover or Less

# As a Freshman at Seattle U (2019-20 Season)

• Utilized his redshirt season.

## **High School**

•

- A graduate of Ripon (Calif.) Christian High School.
- As a senior averaged 18.0 points, 13.2 rebounds and 3.0 assists (according to MaxPreps.com) and finished his career with more than 1,000 points.
  - Led his team to a 20-11 record, 10-2 in Trans Valley League (TVL) play, and a berth in the CIF state tournament in 2018-19 and a two-time first-team All-TVL selection.
  - In his senior year (2018-19) was named a first-team Front Row Preps All-Region and CalHiSports.com All-State performer as well as D5 Scholar Athlete of the Year.
- As a junior, led team to the CIF Sac-Joaquin Division 6 Section championship, was named Modesto Bee All-District Team and earned the CIF Sac-Joaquin Sportsmanship Award. .

# Named team MVP as a sophomore and senior.

#### DNP DNP MISCELLANEOUS STATS/SAN DIEGO STATE RECORD

2023- Category	24 Season Games	SDSU W/L	Career Games	SDSU W/L					
	Guilles		Oullies						
Double-Figure Scoring	0	0-0	0	0-0					
15-Point Games	0	0-0	0	0-0					
Led SDSU in Scoring	0	0-0	0	0-0					
Led SDSU in Rebounding	0	0-0	0	0-0					
Led SDSU in Assists	0	0-0	0	0-0					
Multiple Three-Pointers	0	0-0	0	0-0					
0	7	7.0	21	20.2					

Consecutive Games	Current	Long
Consecutive Games Played	-	5
Without Fouling Out	31	31*
Scoring A Point	-	3
At Least One Three-Pointer	-	2
One Turnover or Less	31	31*
* - Denotes an active streak		

vs. New Mexico

2023-24 GAME-BY-GAME STATISTICS

FG 3FG FT O-D-R PF TP A TO S

MP

GS

	opponent	65	INIE	ru	JLO	<b>F</b> 1	0-D-K	<b>FF</b>	IF	A	10	2	D
	CAL STATE FULLERTON		INJ										
	at Brigham Young		INJ										
ıd	LONG BEACH STATE		DNP										
	vs. Saint Mary's		1	0-0	0-0	0-0	0-0-0	0	0	0	1	0	0
	vs. Washington		DNP										
	vs. California		DNP										
	POINT LOMA NAZARENE		2	0-0	0-0	0-0	0-0-0	1	0	0	0	0	0
	at UC San Diego		DNP										
	at Grand Canyon		DNP										
	UC IRVINE		INJ										
).	SAINT KATHERINE		8	0-5	0-2	2-2	1-1-2	0	2	1	0	0	0
	STANFORD		DNP										
	at Gonzaga		DNP										
	FRESNO STATE		2	0-0	0-0	0-0	0-0-0	0	0	0	0	0	0
	UNLV		DNP										
	at San Jose State		DNP										
	at New Mexico		DNP										
	NEVADA		DNP										
	at Boise State		DNP										
	WYOMING		DNP										
	at Colorado State		DNT										
	UTAH STATE		DNP										
).	at Air Force		1	0-0	0-0	0-0	0-0-0	0	0	0	0	0	0
	at Nevada		DNP										
	COLORADO STATE		1	0-0	0-0	0-0	0-1-1	0	0	0	0	0	0
	NEW MEXICO		DNP										
	at Utah State		DNP										
	at Fresno State		2	0-0	0-0	0-0	0-0-0	0	0	0	0	0	0
	SAN JOSE STATE		DNP										
	at UNLV		DNP										
	BOISE STATE												
vn	at UNLV		DNP										
111	vs. Utah State		DNP										
						_		_		_			_

-					
Р.		۲	12	۰.	
г	U.				i

POINTS	
Season	17 vs. Cal State Fullerton (11/6/23
Career	20 at Wright State (3/3/22)*
	20 vs. Cleveland State (2/26/22)*
	20 at Northern Kentucky (2/4/22)*

# Rok

Kepound	IS
Season	10 at Nevada (2/9/24)
	10 at UC San Diego (12/1/23)
Career	12 at West Virginia (11/9/21)*
	12 at Milwaukee (2/20/21)*
	12 vs. Cleveland State (2/5/21)*

# Assists

Season	4 vs. New Mexico (2/16/24)
	4 at Nevada (2/9/24)
	4 vs. Point Loma Nazarene (11/27/23)
	4 vs. Saint Mary's (11/17/23)
Career	4 - 9x; last vs. New Mexico (2/16/24)

# **Field Goals**

6 vs. Utah State (3/15/24)
6 at UC San Diego (12/1/23)
6 vs. Cal State Fullerton (11/6/23)
8 vs. Kennesaw State (12/12/22)

# Field Goals Attempted

14 vs. Boise State (3/8/24) Career 14 vs. Boise State (3/8/24) 14 vs. Purdue Fort Wayne (2/24/22) 14 at Northern Kentucky (2/4/22)\*

#### The -Point Field Goal

Till ee-	
Season	5 vs. Cal State Fullerton (11/6/23)
Career	5 vs. Cal State Fullerton (11/6/23)
	5 vs. Wright State (2/18/22)*

# **Three-Point FG Attempted**

8 vs. Boise State (3/8/24) Season 8 at Colorado State (1/30/24) 10 vs. IUPUI (3/1/22)\* Career

## **Free Throws**

#### 6 vs. Saint Mary's (11/17/23) Season 11 at Robert Morris (2/13/21)\* Career

Free Throws Attempted 7 vs. Saint Mary's (11/17/23) 15 at Robert Morris (2/13/21)\* Season Career <u>Steals</u> 4 at Grand Canyon (12/5/23) 4 vs. Cal State Fullerton (11/6/23) Season Career 4 - 9x; last: at GCU (12/5/23) **Blocked Shots** 2 vs. Utah State (2/3/24) Season 2 vs. Wyoming (1/23/24) 2 vs. Long Beach State (11/14/23) Career 2 - 10x; last vs. Utah State (2/3/24)

# Minutes Played

37:52 at Nevada (2/9/24) Season 48:09 at Milwaukee (2/20/21)\* Career - at Oakland

# HONORS

# 2023-24

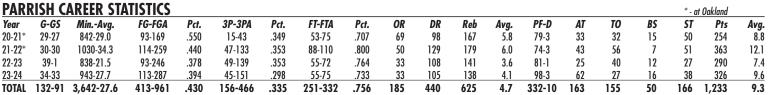
# Continental Tire Main Event All-Tournament Team

# 2021-22

Horizon League All-Defensive Team

# 2020-21

Horizon League All-Freshman Team Three-Time Horizon League Freshman of the Week





SDSU Record: 56-17 (.767) MW Record: 26-10 (.722)

# **Quick Hits**

- First name pronounced MIKE-uh. • A wing who can score from three levels, plays Aztec-level def. and is an accomplished rebounder.
- Has two years of eligibility available.

- As a Senior (2023-24 Season) Scored in double figures & matched a career high w/ 2 blocks against Long Beach State (11/14)
- Matched a career-high with four assists vs. Saint Mary's (11/17), vs. Point Loma Naza-rene (11/27), at Nevada (2/9) and vs. New Mexico (2/16). Versus Washington (11/19) reached double figure scoring for the fourth time in five
- aames.
- Put together his first double-double as an Aztec at UC San Diego (12/1)
- Made the game winning shot with 11 seconds left to beat UC Irvine (12/9). Reached double figures for the seventh time in nine games at San Jose State (1/9).
- .
- Matched a career-high with two blocks against Wyoming (1/23) and Utah State (2/3). .
- Scored 14 points in consecutive games against Utah State (2/3) and at Air Force (2/6). •

# As a Junior (2022-23 Season)

- Hit the game-winner against UC Irvine (11/29) when he drained a 3-pointer from the
- corner with 2 seconds left, putting the Aztecs up 71-69 to seal the win. Set season-best in points (19), field goals (8) and matched a season-high with 13 field goal attempts (13) vs. Kennesaw State (12/12).
- Is the second Aztec (also: Winston Shepard) since at least 1999-00 to go scoreless from the floor, but be successful on at least 7 free throws without a miss (at Air Force, 1/21).
- Scored 16 points (6-for-11 FG, 2-for-5 3PFG) with 6 rebounds off the bench vs. Furman in the NCAA Second Round, including 14 in the first half.

As a Sophomore at Oakland (2021-22 Season)
 <u>Horizon League Rankings:</u> No. 6 in steals per game, No. 7 in free-throw percentage, No. 8 in steals, No. 8 in minutes per game, No. 9 in free throws, No. 15 in minutes
 <u>NCAA Rankings:</u> No. 105 in steals per game, No. 115 in steals, No. 122 in minutes per game, No. 154 in free-throw percentage, No. 285 in free throws, No. 314 in minutes
 Reached double figure scoring in 19 games, including three times reaching a career high 20 points at Northern Kentucky (2/4), Cleveland State (2/26) and at Wright State (2/26)

- (3/3).•
- Recorded two double doubles 10 points and 12 rebounds at West Virginia (11/9) and 15 points and 11 rebounds at Bowling Green (12/7)
- Shot at least 40.0 percent in 17 contests and 50.0 percent or better in 12 games. .
  - His 179 rebounds were the second most on the squad.
- Grabbed at least five boards in 20 games and the Golden Grizzlies were 14-6 in those contests.
- Among 13 games with multiple assists, Oakland was 11-2 in those contests, Would have been the fourth player in the MW in 2021-22 to have scored 363 points, dished out 43 assists, and totaled 51 steals. Add in his 179 rebounds and he is one of two and the only one who will compete in the Mountain West in 2022-23.

As a Freshman at Oakland (2020-21 Season) <u>Horizon League Rankings:</u> No. 1 in steals, No. 3 in steals per game, No. 9 in minutes, No. 10 in offensive rebounds, No. 11 in rebounds, No. 14 in double doubles

- <u>NCAA Rankings:</u> No. 34 in steals, No. 82 in steals per game, No. 137 in offensive rebounds, No. 186 in rebounds, No. 212 in minutes, No. 333 in double doubles
   Made his college debut at Xavier (11/25) grabbing eight rebounds, dishing out an assist and having three steals with two points.
   Shot over 40.0 percent in 21 games, over 50.0 percent in 19, over 60.0 percent in 15 and 70.0 percent or higher in nine.

## Trendina

•

- In career NCAA Tournament games, he is averaging 6.3 points and 5.0 rebounds per game. In Mountain West games this season, he averaged 9.4 points, 3.7 rebounds and 1.7 assists per game.
- In 28 games as an Aztec in which he's hit multiple 3-pointers, the team is 22-6 and he is shooting 46.7% from the floor (113-of-242) and 46.2% (67-of-145) from beyond the arc. .

  - In the 38 games in which he has grabbed at least four rebounds, the Aztecs are 31-7. <u>At UCSD (12/1) recorded first double double as an Aztec (15 pts, 10 rebs) & the fifth of his career, but it was the first in a winning effort.</u> <u>Is the only active player with at least 1,000 points, 600 rebounds, 130 made 3-pointers and 163 steals in their career in less than 3,700 minutes.</u>

# 2023-24 GAME-BY-GAME STATISTICS

MICAH PARRISH (MIKE-uh)

Opponent	GS	MP	FG	3FG	FT	O-D-R	PF	TP	Α	TO	S	B
CAL STATE FULLERTON	*	21	6-8	5-6	0-2	0-6-6	4	17	3	1	4	0
<u>at Brigham Young</u>	*	27	2-4	1-3	0-1	0-6-6	5	5	1	4	1	0
LONG BEACH STATE	*	36	5-10	1-4	2-4	0-5-5	1	13	2	0	2	2
<u>vs. Saint Mary's</u>	*	31	2-7	1-3	6-7	0-5-5	1	11	4	1	1	1
<u>vs. Washington</u>	*	37	4-7	2-4	5-5	0-1-1	3	15	3	2	2	0
<u>vs. California</u>	*	34	3-9	1-1	1-3	0-3-3	3	8	1	0	2	0
POINT LOMA NAZARENE	*	25	2-6	1-3	0-0	1-4-5	3	5	4	1	0	0
at UC San Diego	*	36	6-12	2-5	1-1	5-5-10	2	15	1	2	2	0
at Grand Canyon	*	31	3-10	3-7	1-4	1-2-3	4	10	1	0	4	0
UC IRVINE	*	34	4-9	2-5	4-5	1-4-5	3	14	3	1	1	0
SAINT KATHERINE	*	18	3-9	0-4	1-1	0-2-2	2	7	1	2	1	0
STANFORD	*	30	4-9	1-4	1-3	2-3-5	4	10	3	0	2	0
at Gonzaga	*	16	1-6	0-3	0-0	0-1-1	2	2	1	0	0	1
FRESNO STATE	*	28	5-9	1-4	0-0	1-6-7	2	11	2	1	0	0
UNLV	*	25	5-8	2-5	2-2	1-1-2	2	14	0	1	3	0
<u>at San Jose State</u>	*	27	5-9	1-4	2-4	0-1-1	4	13	3	0	1	1
at New Mexico	*	17	2-7	0-3	2-2	2-3-5	5	6	1	2	0	0
NEVADA	*	26	2-8	1-5	3-4	2-1-3	3	8	2	1	2	0
at Boise State	*	30	3-7	1-4	0-0	2-3-5	5	7	0	1	0	1
WYOMING	*	30	3-8	1-5	2-2	0-3-3	2	9	2	0	1	2
at Colorado State	*	20	2-8	2-8	3-3	0-3-3	3	9	0	0	0	0
UTAH STATE		21	5-11	2-5	2-2	1-1-2	4	14	0	0	1	2
at Air Force	*	27	4-6	2-3	4-4	0-1-1	3	14	2	3	1	0
<u>at Nevada</u>	*	38	2-11	1-7	4-4	1-9-10	3	9	4	1	0	0
COLORADO STATE	*	25	2-8	0-2	1-2	3-2-5	3	5	3	1	1	1
NEW MEXICO	*	29	3-6	1-3	0-0	0-3-3	3	7	4	0	0	0
<u>at Utah State</u>	*	25	1-7	0-2	0-0	1-2-3	2	2	2	0	0	1
at Fresno State	*	24	3-10	2-5	2-2	2-5-7	2	10	1	1	1	1
SAN JOSE STATE	*	29	3-6	1-4	2-2	0-0-0	2	9	1	0	0	1
<u>at UNLV</u>	*	30	4-12	3-9	0-0	1-4-5	3	11	2	0	1	0
BOISE STATE	*	25	5-14	2-8	0-0	1-0-1	4	12	2	0	0	0
at UNLV	*	31	0-8	0-6	2-4	4-1-5	3	2	1	1	1	0
<u>vs. Utah State</u>	*	29	6-12	1-4	2-2	1-6-7	2	15	2	0	2	1
vs. New Mexico	*	28	3-6	1-3	0-0	0-3-3	1	7	0	0	1	1

	2023-	24 Season		Career	
	Category	Games	SDSU W/L	Games	SDSU/OAK W/L
;	Double-Figure Scoring	17	14-3	59	38-21
	15-Point Games	4	4-0	24	15-9
)	10-Rebound Games	2	1-1	7	1-6
	Double Doubles	1	1-0	5	1-4
	Led TEAM in Scoring	1	1-0	7	6-1
	Led TEAM in Rebounding	3	2-1	17	6-11
)	Led TEAM in Assists	4	3-1	8	6-2
	Multiple Three-Pointers	12	8-4	46	31-15
	One Turnover or Less	28	20-8	89	58-31
,					

Consecutive Games	Current	Long
Consecutive Games Played	92	92 <sup>*</sup>
Scoring A Point	34	58
One Turnover or Less	11	19
* - Denotes an active streak		

Season	16 vs. Utah State (2/3/24)
Career	26 vs. UNC Asheville (3/5/23)*

#### Rebounds

10 vs. Nevada (1/17/24) Season 12 at Radford (2/25/23)\* Career

#### Assists

3 vs. Long Beach State (11/14/23) Season 5 vs. Tennessee State (1/14/21)+ Career

#### **Field Goals**

6 at Fresno State (2/24/24) Season 11 vs. UNC Asheville (3/5/23)\* Career

#### **Field Goals Attempted**

10 at UNLV (3/14/24) Season 18 vs. UNC Asheville (3/5/23)\* Career

#### Three-Point Field Goals

Season	2 vs. Utah State (2/3/24)
	2 vs. Stanford (12/21/23)
	2 vs. UC Irvine (12/9/23)
Career	3 vs. Charleston Southern (2/15/23)
	3 at Longwood (2/4/23)*

# Three-Point FG Attempted

4 at UNLV (3/14/24) Season Career 7 vs. UNC Asheville (3/5/23)\* 7 at Longwood (2/4/23)\* 7 vs. UNC Asheville (1/28/23)\*

#### Free Throws

Season	7 vs. UNLV (1/6/24)
Career	8 vs. Presbyterian (3/1/23)*

## **Free Throws Attempted**

Season	8 vs. UNLV (1/6/24)
Career	10 vs. Presbyterian (3/1/23)*

# Storly Store

## **Blocked Shots**

Season	3 vs. New Mexico (3/18/24)
	3 vs. Boise State (3/8/24)
	3 vs. Colorado State (2/13/24)
	3 at Air Force (2/6/24)
Career	4 vs. Jacksonville (11/23/22)*
	4 vs. St. Augustine's College (11/7/22)

#### Minutes Played

27:51 at UNLV (3/14/24) Season 41 at Charleston Southern (1/21/23)\* Career

#### \* - at Camphell

+ - at Jacksonville State

ΙΔΥ ΡΔ

SDSU Record: 24-10 (.706) MW Record: 11-7 (.611)

# **Quick Hits**

The prototypical Aztec wing with strength, speed and the ability to play above and finish at the rim. In 2022-23 was the only player in Division I who on a minimum of 250 field goal attempts shot at least 58.0 percent from the field and at least 32.5 percent from the bonus distance in a minimum of 75 3-point shot attempts.

Utilizing the NCAA's offer of an additional year of eligibility due to the COVID-19 pandemic.

# As a Senior (2023-24 Season)

- Recorded a game-high two blocks in his first game as an Aztec vs. Cal State Fullerton (11/6). Set a season high with three assists while matching a season high with two rebounds against Long
- Beach State (11/14). Set a season-high and led the team with 15 points against UC Irvine (12/9).
- Blocked multiple shots and scored in double figures each for the second time as an Aztec vs. Saint
- Katherine (12/19). Made his most free throws as an Aztec (7) while grabbing six rebounds for the second straight
- game against UNLV (1/6). Ğrabbed his most rebounds as an Aztec (10) vs. Nevada (1/17).
- Scored a season-high 16 points on 100% shooting (5-of-5, 2-of-2 from deep) while grabbing seven rebounds against Utah State (2/3).
- Made a season-high three blocks at Air Force (2/6), vs. Colorado St. (2/13) and vs. Boise St. (3/8).
- Lagged multiple steals for the first time as an Arze with three against New Mexico (2/16). Put together ten points and nine rebounds at UNLV to start the MW tournament (3/14).

## As a Senior at Campbell (2022-23 Season)

#### Big South Rankings: No. 3 in blocks, No. 3 in defensive rebounding, No. 5 in rebounding, No. 8 in offensive rebounding, No. 16 in scoring

## NCAA Rankings: No. 59 in blocks per game, No. 63 in blocks, No. 107 in double doubles, No. 175 in rebounds per game, No. 178 in defensive rebounds per game, No. 186 in rebounds, No. 279 in offensive rebounds per game R()

- A starter in all 32 games in which he appeared.
- Averaged 12.3 points and 6.9 rebounds in 31.1 minutes per game. Shot 58.0 percent (149-of-257) from the floor, including 32.9 percent (26-of-79) from the bonus . vs New Mexico distance, and 73.4 percent (69-of-94) from the line.
- More than doubled his steals (13-to-30) and guadrupled his blocks (12-to-48) from 2021-22 to 2022-23.
- Shot at least 40.0 percent 30-of-31 games in which he attempted at least one field goal.
- Scored in double figures in 23 games and among them recorded seven double doubles.

#### As a Junior at Jacksonville State (2021-22 Season)

- Appeared in 28 games including one start for the ASUN regular-season champs. Averaged 2.9 points and 2.5 rebounds in 11.4 minutes per game. Shot 29-of-57 (50.9 percent) from the field, including 8-of-13 (61.5 percent) in the final nine games of the campaian.
- The team finished 21-11 overall, 13-3 in the ASUN and played 2-seed Auburn in the NCAA Tournament

## As a Sophomore at Jacksonville State (2020-21 Season)

- NCAA Rankinas: No. 318 in blocks
- Appeared in 27 games, earning starting assignments in 21.
- Averaged 5.2 points, 4.4 rebounds and 1.7 assists in 24.3 minutes per game. Shot 52-of-126 (41.3 percent) from the floor, including 16-of-62 (25.8 percent) from three-point
- range, and 20-of-31 (64.5 percent) from the line. •
- Played at least 20 minutes in 23-of-27 appearances, including a season-high 36 at Morehead State (1/9)

# As a Freshman at Clarendon (Texas) College (2019-20 Season)

- Appeared in 16 games, including nine starts, averaging 10.3 points and 5.6 rebounds. Shot 59.0 percent from the field, including 55.3 percent from distance.
- .
- Helped lead the program to a 29-3 record and a top-10 National Junior College Athletic Association (NJCAA) ranking.

#### **Trending**

- In career NCAA Tournament games, he is averaging 8.0 minutes per game. In Mountain West games this season, he averaged 5.4 points, 5.2 rebounds and 0.8 assists per game. In the last 52 games in which he has attempted at least one field goal, he's shot 50.0 percent from the floor in 34 contests.
- In the 30 career games in which he has at least two blocked shots, he is averaging 9.6 points (51.7 FG%) and grabs 6.7 boards.
- In 77 career games in which he has committed one or fewer turnovers, his teams are 51-27, but as an Aztec when he does it he is 15-7.

# CADEED CTATICTICS

PAL (	LAKEE	<u> </u>	S												+ - at Ja	cksonville St	ate *- at	Campbell	
Year	G-GS	MinAvg.	FG-FGA	Pct.	3P-3PA	Pct.	FT-FTA	Pct.	OR	DR	Reb	Avg.	PF-D	AT	TO	BS	ST	Pts	Avg.
20-21+	27-21	655-24.3	52-126	.413	16-62	.258	20-31	.645	34	86	120	4.4	56-2	46	39	18	17	140	5.2
21-22+	28-1	320-11.4	29-57	.509	4-21	.190	18-32	.563	20	51	71	2.5	15-0	18	13	12	13	80	2.9
22-23*	32-32	994-31.1	149-257	.580	26-79	.329	69-94	.734	65	156	221	6.9	88-7	45	57	48	30	393	12.3
<u>23-24</u>	34-10	587-17.3	58-125	.464	10-33	.303	54-77	.701	49	94	143	4.2	69-0	28	41	34	10	180	5.3
TOTAL	121-64	2.559-21.1	288-565	.510	56-195	.287	161-234	.688	168	387	555	4.6	228-9	137	150	111	70	793	6.6



UT

at

UC San Diego		8	0-1	0-0	0-0	1-1-2		0	0		0	
Grand Canyon		11	1-1	0-0	0-0	1-1-2	3	2	1	0	0	1
C IRVINE		24	4-6	2-3	5-7	1-3-4	1	15	2	1	0	0
AINT KATHERINE		18	3-5	0-0	4-4	1-2-3	3	10	0	1	0	2
TANFORD		12	2-2	2-2	0-0	0-2-2	3	6	0	3	0	0
t Gonzaga		26	2-4	0-1	0-0	2-2-4	2	4	0	0	0	1
RESNO STATE		19	2-2	1-1	1-2	2-4-6	2	6	2	5	0	2
NLV		20	0-2	0-1	7-8	2-4-6	3	7	0	3	0	0
San Jose State		22	3-6	1-1	3-3	3-6-9	4	10	0	0	0	2
New Mexico		17	1-4	0-2	2-3	0-4-4	1	4	0	2	0	1
EVADA		21	3-5	1-2	1-2	3-7-10	2	8	0	3	0	0
Boise State		15	1-3	0-1	4-4	1-2-3	3	6	0	2	1	1
YOMING		10	0-5	0-3	0-0	0-1-1	1	0	1	2	1	2
t Colorado State		9	0-0	0-0	2-2	0-0-0	0	2	1	0	0	0
TAH STATE	*	26	5-5	2-2	4-6	2-5-7	1	16	0	1	1	1
Air Force		20	0-2	0-1	1-3	1-4-5	1	1	2	0	1	3
Nevada		24	1-2	0-0	]-]	0-2-2	4	3	0	1	1	2
DLORADO STATE		21	1-1	0-0	1-2	4-3-7	2	3	2	2	0	3
EW MEXICO	*	21	2-6	0-1	2-6	4-3-7	4	6	2	4	3	0
t Utah State	*	17	1-3	0-2	2-2	0-6-6	3	4	1	0	0	0
Fresno State	*	23	6-9	0-1	2-3	1-4-5	1	14	0	0	0	0
AN JOSE STATE	*	15	1-4	0-1	1-3	0-3-3	1	3	1	1	0	0
I UNLV	*	13	0-5	0-0	0-0	4-3-7	3	0	0	0	0	1
OISE STATE	*	27	1-2	0-0	2-2	2-4-6	2	4	2	2	1	3
t UNLV	*	28	4-10	1-4	1-2	4-5-9	4	10	1	2	0	0
s. Utah State	*	26	2-4	0-0	2-3	2-4-6	3	6	2	0	0	2

FT O-D-R PF

0-0 0-0

0-2-2

0-2-2

1-1-2

1-0-1

TP A TO

0

0 0 1

0 0 0

# MISCELLANEOUS STATS/SDSU-CAMPBELL-JACKSONVILLE ST.

23 3-6 0-1 2-3 3-0-3 2 8 1 1 0

2023-2	4 Season		Career	
Category	Games	SDSU W/L	Games	SDSU/CU/JSU W/L
Double-Figure Scoring	6	6-0	33	20-13
15-Point Games	2	2-0	15	9-6
Double-Figure Rebounding	1	1-0	9	5-4
Double Doubles	0	0-0	7	3-4
Led Team in Scoring	2	2-0	11	7-4
Led Team in Rebounding	4	1-3	26	11-15
Led Team in Assists	0	0-0	3	1-2
Multiple Blocks	11	8-3	30	18-12
One Turnover or Less	22	15-7	78	51-27

Consecutive Games	Current	Long
Consecutive Games Played	49	49*
Scoring A Point	4	39
Scoring in Double Digits	-	8
One Turnover or Less	2	17
* - Denotes an active streak		

Points	
Season	23 vs. Wyoming (1/23/24)
Career	23 vs. Wyoming (1/23/24)
	23 at Wyoming (1/7/23)
Rebound	ls
Season	10 vs. Colorado State (2/13/24
Career	10 vs. Colorado State (2/13/24)
Assists	
Season	7 vs. Cal State Fullerton (11/6/

# 7 vs. Cal State Fullerton (11/6/23) 7 vs. UNLV (2/11/23) Caree

#### **Field Goals**

~	10 vs. Wyoming (1/23/24)
Lareer	10 vs. Wyoming (1/23/24)

#### Field Goals Atte

Season	15 at Colorado State (1/30/24)
Career	15 at Colorado State (1/30/24)
	15 at Wyoming (1/7/23)

Three-Point Field Goals Season 3 vs. Utah State (3/15/24) 3 at Colorado State (1/30/24) 3 vs. Stanford (12/21/23) Career 5 at Wyoming (1/7/23)

Three-Point FG Attempted Season 6 vs. New Mexico (3/16/24) 6 vs. Wyoming (1/23/24) 6 vs. Stanford (12/21/23) 6 vs. Long Beach State (11/14/23) 11 at Wyoming (1/7/23) Career

Free Thro	WS
Season	5 vs. Utah State (3/15/24)
	5 vs. Colorado State (2/13/24)
Career	5 vs. Utah State (3/15/24)
	5 vs. Colorado State (2/13/24)
	5 vs. Colorado State (2/21/23)
	5 vs. Saint Mary's (12/10/22)
	5 vs. UC Riverside (11/9/21)
	5 vs. Nevada (3/12/21)

#### **Free Throws Attempted**

Career	8 vs. Utah State (3/15/24) 8 vs. Utah State (3/15/24) 8 vs. Saint Mary's (12/10/22)
Steals	
<u>Steals</u> Season	5 vs. Washington (11/19/23)
Carpor	6 vs. Brigham Young (11/11/22)

# **Blocked Shots**

7x: last at UNLV (3/14/24) Season 1 - 16x: last at UNLV (3/14/24) Career

# Minutes Played Season 40:07 at UNLV (3/14/24)

Career 40:07 at UNLV (3/14/24)

# HONORS

# 2023-24

Preseason All-Mountain West

## 2022-23

NCAA All-Tournament Team NCAA All-South Regional Team Mountain West All-Defensive Team Third Team All-Mountain West

## 2021-22

Mountain West All-Defensive Team Paycom Wooden Legacy All-Tournament Team Academic All-Mountain West

#### 2020-21

Mountain West Scholar-Athlete Academic All-Mountain West

# DUITIED CADEED CTATICTICS

BUIL	BUILER CAREER STATISTICS																		
Year	G-GS	MinAvg.	FG-FGA	Pct.	3P-3PA	Pct.	FT-FTA	Pct.	OR	DR	Reb	Avg.	PF-D	AT	TO	BS	ST	Pts	Avg.
20-21	28-2	349-12.4	40-101	.396	9-31	.290	32-48	.667	5	43	48	1.7	49-1	43	35	1	24	121	4.3
21-22	27-25	685-25.4	70-179	.391	23-70	.329	34-44	.773	11	46	57	2.1	67-1	57	53	4	46	197	7.3
22-23	39-38	1010-25.9	128-304	.421	40-117	.342	49-67	.731	17	88	105	2.7	106-1	126	79	4	57	345	8.8
<u>23-24</u>	34-34	937-27.6	118-282	.418	30-99	.303	48-84	.571	19	71	90	2.6	77-2	99	51	7	50	314	9.2
TOTAL	128-99	2980-23.3	356-866	.411	102-317	.322	163-243	.671	52	248	300	2.3	299-5	325	218	16	177	977	7.6



# 5 • LAMONT BUTLER

# GUARD • 6-2 • 205 • SENIOR - 3L MORENO VALLEY, CALIF. (RIVERSIDE POLY HIGH)

SDSU Record: 98-30 (.766) MW Record: 52-17 (.754)

#### **Quick Hits**

- A physical guard who can score from all three levels and is an elite defender.
- Had fwo game-winning shots at the buzzer (no time left) in 2022-23, including in the Final Four vs. Florida Atlantic on April 1 and at New Mexico on Feb. 25.
- Completed his high school career as the leading scorer in Riverside Poly history, passing NBA Hallof-Fame inductee Reggie Miller.
- Was the only Aztec true freshman (2020-21) to start back-to-back games since Nathan Mensah on March 15 & 16, 2019 and is just the third freshman in the last five seasons to start a game for SDSU (Matt Mitchell & Nathan Mensah).
- Since the start of the Dutcher/Fisher era (1999-00) is just the second Aztec to have four steals & a 6:1 assist-to-turnover ratio in a game (also Deandre Moore vs. Wyoming on March 1, 2001). He did it in the 2022-23 season opener vs. Cal State Fullerton (11/7).

#### As a Senior (2023-24 Season)

- Matched his single-game high with 7 assists vs. Cal State Fullerton (11/6). Recorded five steals against Washington (11/19), a season-high and one shy of a career-high. Scored in double figures in consecutive games against Point Loma Nazarene (11/27) and at UC
- San Diego (12/1).
- Reached double figures for the fifth time in his last ten games at San Jose State (1/9).
- Matched a career-high with 23 points on a career-best ten field goals vs. Wyoming (1/24). Led the Aztecs with four assists and finished second with 16 points at Colorado State (1/30).
- Logged his first career double-double with 11 points and a career-high ten reboudns vs. Colorado State (2/13).
- Became the first Aztec under 6 feet, 3 inches with a points/rebounds double-double and multiple steals in a game since Chad Nelson on Dec. 10, 1996. .

#### As a Junior (2022-23 Season)

<u>MW Rankings:</u> No. 7 in steals, No. 10 in assists-to-turnover ratio, No. 12 in assists NCAA Rankings: No. 82 in steals, No. 141 in assists, No. 199 in steals per game, No. 209 in assist-to-turnover ratio, No. 179 in assists per game.

- Scored game-winning jumper as time expired in Aztec win over Florida Atlantic (4/1) in Final Four, making the first buzzer beater in an NCAA Final Four game when trailing. Set a career-high with 23 points at Wyoming (1/7) with a career-best five 3-pointers and overall
- eight made field goals.
- Hit the game-winning three at New Mexico (2/25) to secure at least a share of the MW RS title. Became the second Aztec to record at least 12 points, 6 rebounds and 6 assists in an NCAA Tour-nament game against Furman (3/18), joining Richie Williams vs. Indiana on March 16, 2006.

## As a Sophomore (2021-22 Season)

<u>MW Rankings:</u> No. 2 in steals

- In the first seven games, averaged 9.7 points on 45.8 percent shooting (22-of-48), 47.1 percent from distance (8-of-17) and 72.7 percent from the line (16-of-22), 2.1 rebounds and 2.0 assists, before a wrist injury sidelined him for 40 days.
- Scored a then CH 16 points (6-of-6 FG & 3-of-3 3FG) vs. Georgetown in the SF of the Paycom Wooden Legacy (the first SDSU player in 26 seasons to post a perfect night shooting from the field with at least six field goal attempts and at least three 3-point field goal attempts).

# As A Freshman (2020-21 Season)

- Is the only player, regardless of class, to compile at least 13 points & five steals off the bench (at Utah State on 1/16/21) for SDSU in the last 26 years.
- Combine his 13 pts & 5 steals at Utah State & he is just the third San Diego State true freshman to have at least that many points and steals in a game since the start of the 1996-97 season (Kyle Spain & Richie Williams in 2005-06).
- His 13 pts at Utah State (1/16) are the most by a San Diego State true freshman since Matt Mitchell scored 17 points at Air Force on Feb. 21, 2018.

#### Trending

- In career games NCAA Tournament games, he is averaging 8.4 points, 3.5 rebounds and 3.0 assists per game.
- In Mountain West games this season, he averaged 9.8 points, 3.1 rebounds and 2.5 assists per game.
- As an Aztec is 98-30 in games in which he has played, and is 75-24 in his starts. In 42 career games with at least 10 points, SDSU has a 34-8 record.
- In games in which he has one or fewer turnovers San Diego State has a 55-11 record & in games in which he has started and recorded one or fewer turnovers, SDSU is 37-9. •
  - Has 21 career games of three or more steals and in those contests San Diego State has an 18-3 record.
- One of seven players in the nation who will compete in 2023-24, that last season shot at least 42.0 percent from the field, 34.0 percent from distance (min. 115 attempts), had 126
- In six 2023 NCAA Tourney games, averaged 10.5 pts, 3.3 rebs, and 3.3 assists. while shooting 50.0 percent (25-of-50) from the floor, incl. 38.9 percent (7-of-18) from distance.

ŋ	0000	2/1 (	CVW	DV	CVI	NE STA	гіст					
	023	-24 (	JAIMI	-D I-	UAI	NE JIA	1121	IC3				
Opponent	GS	MP	FG	3FG	FT	O-D-R	PF	TP	Α	TO	S	B
CAL STATE FULLERTON	*	28	3-9	0-3	2-2	0-4-4	4	8	7	2	1	1
<u>at Brigham Young</u>	*	32	3-11	2-4	1-2	0-0-0	1	9	3	1	0	0
LONG BEACH STATE	*	34	5-10	2-6	2-3	0-2-2	2	14	4	3	1	1
<u>vs. Saint Mary's</u>	*	23	3-8	0-0	2-5	2-1-3	2	8	3	1	0	0
<u>vs. Washington</u>	*	32	3-7	1-3	0-3	1-2-3	3	7	4	1	5	1
<u>vs. California</u>	*	18	0-5	0-1	1-2	1-3-4	3	1	1	0	1	0
POINT LOMA NAZARENE	*	28	4-9	1-4	1-3	1-2-3	1	10	3	2	1	0
<u>at UC San Diego</u>	*	33	4-11	2-4	0-0	0-2-2	3	10	5	2	0	0
at Grand Canyon	*	27	3-6	0-2	0-4	0-1-1	5	6	6	1	1	0
UC IRVINE	*	25	1-7	0-1	0-0	0-1-1	3	2	1	0	1	0
SAINT KATHERINE	*	15	3-6	0-2	0-0	0-1-1	1	6	3	1	1	0
STANFORD	*	32	7-13	3-6	1-4	0-0-0	1	18	4	1	4	1
at Gonzaga	*	11	2-4	0-1	0-0	0-2-2	4	4	1	3	1	0
FRESNO STATE	*	24	4-8	1-4	2-2	0-1-1	0	11	4	0	1	0
UNLV	*	28	1-3	0-1	3-4	0-0-0	3	5	3	1	0	0
at San Jose State	*	30	6-10	2-4	2-3	0-2-2	0	16	1	1	1	0
at New Mexico	*	27	2-5	0-1	3-6	0-0-0	4	7	5	2	1	0
NEVADA	*	35	4-9	0-2	2-6	1-3-4	3	10	3	0	2	0
at Boise State	*	29	3-6	1-4	2-2	2-2-4	3	9	2	2	1	0
WYOMING	*	30	10-14	2-6	1-2	0-5-5	2	23	4	0	3	0
at Colorado State	*	30	6-15	3-5	1-1	2-3-5	1	16	4	4	4	0
UTAH STATE	*	30	2-7	0-1	3-4	1-1-2	0	7	4	1	2	0
at Air Force	*	24	5-8	0-0	1-2	0-3-3	2	11	1	3	1	0
at Nevada	*	20	2-5	1-2	0-0	0-0-0	5	5	0	1	1	0
COLORADO STATE	*	34	3-7	0-1	5-6	0-10-10	0	11	1	1	3	0
NEW MEXICO	*	28	5-9	1-3	2-2	0-2-2	3	13	1	3	3	0
at Utah State	*	23	0-5	0-3	0-0	0-2-2	3	0	0	3	2	0
at Fresno State	*	19	1-6	0-2	0-0	3-2-5	2	2	3	1	1	1
SAN JOSE STATE	*	27	3-10	1-5	0-0	1-2-3	1	7	3	1	1	1
at UNLV	*	27	4-10	2-3	0-0	1-1-2	4	10	4	3	4	Ó
BOISE STATE	*	34	5-10	0-3	3-4	1-5-6	4	13	2	2	1	0
at UNLV	*	40	5-8	0-1	2-2	1-2-3	1	12	3	2	0	1
vs. Utah State	*	27	4-8	3-5	5-8	1-4-5	3	16	3	1	1	0
vs. New Mexico	*	31	2-13	2-6	1-2	0-0-0	0	7	3	1	0	0
									-			

# MISCELLANEOUS STATS/SAN DIEGO STATE RECORD

2023-	24 Season		Career	
Category	Games	SDSU W/L	Games	SDSU W/L
Double-Figure Scoring	16	13-3	42	34-8
15-Point Games	5	4-1	13	11-2
Led SDSU in Scoring	2	2-0	8	7-1
Led SDSU in Rebounding	2	]-]	2	1-1
Led SDSU in Assists	15	11-4	40	33-7
Multiple Three-Pointers	10	6-4	27	19-8
Multiple Steals	10	7-3	45	38-7
One Turnover or Less	19	16-3	65	55-10

Consecutive Games	Current	Long
Consecutive Games Played	93	93*
Scoring A Point	7	35
One Turnover or Less	2	5
* - Denotes an active streak		

# **SEASON HIGHS**

Points Season 6 vs. Saint Katherine (12/19/23) Rebounds

Season 1 vs. Fresno State (1/3/24)

Assists Season 1 vs. Cal State Fullerton (11/6/23)

Field Goals Season 2 vs. Saint Katherine (12/19/23)

Field Goals Attempted Season 4 vs. Saint Katherine (12/19/23)

Three-Point Field Goals Season 1 vs. Saint Katherine (12/19/23)

Three-Point FG Attempted Season 2 vs. Saint Katherine (12/19/23)

Free Throws Season 1 vs. Saint Katherine (12/19/23)

Free Throws Attempted Season 2 vs. Saint Katherine (12/19/23)

Season

Blocked Shots

Minutes Played

Season 6:29 vs. Saint Katherine (12/19/23)



8 • CAM LAWIN (Iah-WEEN)

GUARD • 6-3 • 180 • REDSHIRT-FRESHMAN - HS CHICAGO, ILL. (ORR ACADEMY)

SDSU Record: 7-0 (1.000) MW Record: 3-0 (1.000)

# A non-scholarship player who is in his second season as an Aztec and has appeared in five contests.

#### As a Sophomore (2023-24 Season)

- Made his college debut vs. Cal State Fullerton (11/6), where he had an assist.
- Played a career-high 2:03 against Point Loma Nazarene (11/27).
- Scored the first points of his collegiate careeer vs. Saint Katherine (12/19).
- Grabbed his first career rebound against Fresno State (1/3).
- Played for one minute against Colorado State (2/13).
  Saw two minutes of action at Fresno State (2/24).
- Saw two minutes of action at Fresho State (2/24)

# As a Freshman (2022-23 Season)

Utilized his redshirt season.

# High School

**Quick Hits** 

- A 2022 graduate of Orr High School in Chicago, Ill.
- As a senior was a fourth-team *Chicago Sun-Times* All-City Team performer.
- Chose to attend San Diego State after offers from De Paul and Detroit Mercy.

	2023-	-24 (	GAM	E-BY-	GAN	NE STA	TIST	ICS				
Opponent	GS	MP	FG	3FG	FT	O-D-R	PF	TP	A	TO	s	B
CAL STATE FULLERTON		2	0-1	0-1	0-0	0-0-0	0	0	1	0	0	0
<u>at Brigham Young</u>		DNP										
LONG BEACH STATE		DNP										
<u>vs. Saint Mary's</u>		1	0-0	0-0	0-0	0-0-0	0	0	0	0	0	0
<u>vs. Washington</u>		DNP										
<u>vs. California</u>		DNP										
POINT LOMA NAZARENI		2	0-0	0-0	0-0	0-0-0	0	0	0	0	0	0
<u>at UC San Diego</u>		DNP										
at Grand Canyon		DNP										
UC IRVINE		DNP										_
SAINT KATHERINE		6	2-4	1-2	1-2	0-0-0	0	6	0	0	0	0
STANFORD		DNP										
<u>at Gonzaga</u>		DNP										
FRESNO STATE		4	0-1	0-1	0-0	0-1-1	0	0	0	0	0	0
UNLV		DND										_
at San Jose State		DNT										
at New Mexico		DNT										
NEVADA		DNP										
at Boise State		DNT										
WYOMING		DNP										_
at Colorado State		DNP										
UTAH STATE		DNP										
at Air Force		DNT										
<u>at Nevada</u>		DNT										
COLORADO STATE		1	0-0	0-0	0-0	0-0-0	0	0	0	0	0	0
NEW MEXICO		DNP										
<u>at Utah State</u>		DNP										
at Fresno State		2	0-0	0-0	0-0	0-0-0	0	0	0	0	0	0
SAN JOSE STATE		DNP										
at UNLV		DNP										
BOISE STATE		DNP										
at UNLV		DNP										
vs. Utah State		DNP										
vs. New Mexico		DNP										

2023-2	24 Season		Career	
Category	Games	SDSU W/L	Games	SDSU W/L
Double-Figure Scoring	0	0-0	0	0-0
15-Point Games	0	0-0	0	0-0
Led SDSU in Scoring	0	0-0	0	0-0
Led SDSU in Rebounding	0	0-0	0	0-0
Led SDSU in Assists	0	0-0	0	0-0
Multiple Three-Pointers	0	0-0	0	0-0
One Turnover or Less	7	7-0	7	7-0

Consecutive Games	Current	Long
Consecutive Games Played	-	ī
Without Fouling Out	7	7*
Scoring A Point	-	1
At Least One Three-Pointer	-	1
One Turnover or Less	7	7*
* - Denotes an active streak		

LAW	N CAR	EER STATI	STICS																
Year	G-GS	MinAvg.	FG-FGA	Pct.	3P-3PA	Pct.	FT-FTA	Pct.	OR	DR	Reb	Avg.	PF-D	AT	TO	BS	ST	Pts	Avg.
23-24	7-0	18-2.6	2-6	.333	1-4	.250	1-2	.500	0	1	1	0.1	0-0	1	0	0	0	6	0.9

# SEASON HIGHS

Points 5 vs. Saint Katherine (12/19/23) Season Rebounds 2 vs. Fresno State (1/3/24) Season 2 vs. Saint Katherine (12/19/23)

<u>Assists</u> 1 vs. Saint Katherine (12/19/23) Season

**Field Goals** 1 vs. Saint Katherine (12/19/23) Season

**Field Goals Attempted** 4 vs. Cal State Fullerton (11/6/23)

Season

**Three-Point Field Goals** 1 vs. Saint Katherine (12/19/23) Season

Three-Point FG Attempted 4 vs. Cal State Fullerton (11/6/23) Season

#### Free Throws

2 vs. Saint Katherine (12/19/23) Season 2 vs. Point Loma Nazarene (11/27/23)

#### Free Throws Attempted

2 vs. Fresno State (1/3/24) Season 2 vs. Saint Katherine (12/19/23) 2 vs. Point Loma Nazarene (11/27/23)

**Steals** 

Season 2 vs. Point Loma Nazarene (11/27/23)

#### **Blocked Shots**

1 vs. Fresno State (1/3/24) Season

Minutes Played

13:38 vs. Cal State Fullerton (11/6/23) Season



# **BJ DAVIS**

# GUARD • 6-2 • 165 • FRESHMAN - HS MODESTO, CALIF. (MODESTO CHRISTIAN HIGH)

SDSU Record: 9-1 (.900) MW Record: 4-0 (1.000)

#### **Quick Hits**

.

.

A four-star prospect according to 247Sports.com who was rated, at the time of his signing, the No. 122 recruit nationally, the No. 17 point guard and No. 18 overall in California.

## As a Freshman (2023-24 Season)

- Made his college debut in 14 minutes of action vs. Cal State Fullerton (11/6). ۰ •
  - Recorded the first two points and first two steals of his college career against Point Loma Nazarene (11/27).
- Made his first career field goal and had his first rebounds and assists vs. Saint Katherine (12/19).
- Blocked a shot for the first time in his career against Fresno State (1/3).
- Saw three minutes of action at Air Force (2/6). .
- Grabbed a rebound against Colorado State (2/13). .
- Played for five minutes at Fresno State (2/24).

#### High School

- A 2023 graduate of Modesto (Calif.) High School.
- In his senior campaign he averaged 18.4 points, 5.8 rebounds, 4.4 assists, and 1.9 steals, while shooting 44.8 percent from the field, 43.9 percent from distance and 82.4 percent from the line according to MaxPreps.

• In leading the Crusaders to a Sac-Joaquin Section Division I championship and the NorCal Regional Open Division final, was named a California All-State third-team honoree, the Sac-Joaquin Section co-MVP, and the Sacramento Bee's Player of the Year in his senior campaign.

- In two varsity seasons, according to MaxPreps, his teams went 57-13, including 23-1 in Tri-City ٠ Athletic League (TCAL) action.
  - Completed his high school career with over 1,400 points, 500 rebounds and 400 assists.
- Chose San Diego State over the likes of Washington, Ole Miss, Washington State as well as Boise State, Fresno State, Wyoming and San Francisco among others.

#### 2023-24 GAME-BY-GAME STATISTICS

	.025	-24 0	AIVI	- ו ע-	UAN		1131	ICJ				
Opponent	GS	MP	FG	3FG	FT	O-D-R	PF	TP	A	TO	s	B
CAL STATE FULLERTON		14	0-4	0-4	0-0	0-0-0	3	0	0	1	0	0
at Brigham Young		4	0-0	0-0	0-0	0-0-0	0	0	0	0	0	0
LONG BEACH STATE		4	0-1	0-0	0-0	0-0-0	0	0	0	1	0	0
vs. Saint Mary's		1	0-0	0-0	0-0	0-0-0	0	0	0	0	0	0
vs. Washington		DNP										
vs. California		DNP										
POINT LOMA NAZARENE		7	0-2	0-2	2-2	0-0-0	2	2	0	1	2	0
at UC San Diego		DNP										_
at Grand Canyon		DNP										
UC IRVINE		DNP										
SAINT KATHERINE		13	1-3	1-3	2-2	0-2-2	2	5	1	0	0	0
STANFORD		DNP										
at Gonzaga		DNP										_
FRESNO STATE		10	0-2	0-1	1-2	0-2-2	2	1	0	0	0	1
UNLV		DNP										
at San Jose State		DNP										
at New Mexico		DNP										
NEVADA		DNP										_
at Boise State		DNP										
WYOMING		DNP										
at Colorado State		DNP										
UTAH STATE		DNP										
at Air Force		3	0-0	0-0	0-1	0-0-0	1	0	0	0	0	0
at Nevada		DNP										
COLORADO STATE		1	0-0	0-0	0-0	0-1-1	0	0	0	0	0	0
NEW MEXICO		DNP										
at Utah State		DNP										
at Fresno State		5	0-1	0-1	0-0	0-0-0	2	0	0	0	0	0
SAN JOSE STATE		DNP										
at UNLV		DNP										
BOISE STATE		DNP										
at UNLV		DNP										
vs. Utah State		DNP										_
vs. New Mexico		DNP										

2023-	24 Season	Career								
Category	Games	SDSU W/L	Games	SDSU W/L						
Double-Figure Scoring	0	0-0	0	0-0						
15-Point Games	0	0-0	0	0-0						
Led SDSU in Scoring	0	0-0	0	0-0						
Led SDSU in Rebounding	0	0-0	0	0-0						
Led SDSU in Assists	0	0-0	0	0-0						
Multiple Three-Pointers	0	0-0	0	0-0						
One Turnover or Less	9	8-1	9	8-1						

Consecutive Games	Current	Long
Consecutive Games Played	-	4
Without Fouling Out	9	9*
Scoring A Point	-	2
At Least One Three-Pointer	-	1
One Turnover or Less	9	9*
* - Denotes an active streak		

DAVI	<u>s car</u>	EER STATIS	STICS																
Year	G-GS	MinAvg.	FG-FGA	Pct.	3P-3PA	Pct.	FT-FTA	Pct.	OR	DR	Reb	Avg.	PF-D	AT	TO	BS	ST	Pts	Avg.
23-24	10-0	61-6.2	1-13	.077	1-11	.091	5-7	.714	0	5	5	0.5	12-0	1	4	1	2	8	0.8

Points	
Season	2 vs. Wyoming (1/23/24)
	2 vs. Saint Katherine (12/19/23)
	2 vs. UC Irvine (12/9/23)
Career	8 vs. Occidental (12/2/22)

#### Rebounds

Season	8 vs. Saint Katherine (12/19/23)
Career	8 vs. Saint Katherine (12/19/23)

# <u>Assists</u>

Season	1 vs. UC Irvine (12/9/23)
Career	1 vs. UC Irvine (12/9/23)
	1 vs. Occidental (12/2/22)

# Field Goals

Season	1 vs. Wyoming (1/23/24)
	1 vs. Saint Katherine (12/19/23)
	1 vs. UC Irvine (12/9/23)
Career	3 vs. Occidental (12/2/22)

#### **Field Goals Attempted**

 Season
 2 vs. UC Irvine (12/9/23)

 Career
 5 vs. Occidental (12/2/22)

#### **Three-Point Field Goals**

Season Career

#### Three-Point FG Attempted

Season Career

# Free Throws

#### Season Career 2 vs. Occidental (12/2/22)

#### Free Throws Attempted

2 vs. Utah State (3/15/24)
2 vs. Point Loma Nazarene (11/27/23)
2 vs. Utah State (3/15/24)
2 vs. Point Loma Nazarene (11/27/23)
2 vs. Occidental (12/2/22)

#### <u>Steals</u>

Season	2 vs. Saint Katherine (12/19/23)
Career	2 vs. Saint Katherine (12/19/23)

#### **Blocked Shots**

Season2 vs. Saint Katherine (12/19/23)Career2 vs. Saint Katherine (12/19/23)

# Minutes Played

Season 16:39 vs. UC Irvine (12/9/23) Career 16:39 vs. UC Irvine (12/9/23)



# 1 • DEMARSHAY JOHNSON JR.

# FORWARD • 6-10 • 205 • SOPHOMORE - SQ OAKLAND, CALIF. (SALESIAN COLLEGE PREP)

SDSU Record: 20-3 (.870) MW Record: 9-1 (.900)

# <u>Quick Hits</u>

 In four high school seasons, led his team to a 101-12 record, including a 37-0 mark in Tri-County Athletic League (TCAL) play.

# As a Sophomore (2023-24 Season)

- Played seven minutes, grabbing two rebounds and one steal vs. Cal State Fullerton (11/6).
- Played five minutes and grabbed a rebound against Point Loma Nazarene (11/27).
- Matched a season-high with two rebounds at Grand Canyon (12/5).
   Recorded his first two points and first rebound of the season vs. IIC Irvi
- Recorded his first two points and first rebound of the season vs. UC Irvine (12/9).
   Blocked multiple shots for the first time in his career and reached a career-high with eight rebounds against Saint Katherine (12/19).
- Appeared in a career-high fourth straight game vs. Stanford (12/21).
- Had a dunk on an alley-oop from Miles Byrd against Wyoming (1/23).
- Saw three minutes of action at Air Force (2/6) and against Colorado State (2/13).
- Logged a rebound and a block at Fresno State (2/24).

# As A Redshirt Freshman (2022-23 Season)

- Appeared in his first game as an Aztec playing 4 minutes vs. Cal State Fullerton (11/7).
- Scored a season-high eight points in the win over Occidental (12/2), also added three rebounds, a block and an assist in a career-high 13:54 of court time.
- In total, saw time in nine games.

# <u>As A Freshman (2021-22 Season)</u>

# • Utilized his redshirt season.

# <u>High School</u>

- A 2021 graduate of Salesian College Prep in Richmond, California.
- A three-star recruit according to Rivals and 247Sports, who also had him rated as the No. 27 center in the nation.
- The program won three TCAL championships and back-to-back (2017-18 & 2018-19) CIF North Coast Section Division III titles.
- As a sophomore earned honorable mention All-TCAL distinction as Salesian went 31-1, including 10-0 in league play.
- As a junior (2019-20) Salesian posted a 25-7 record, were TCAL champions with a 10-0 mark, and reached the semifinals of the CIF North Coast Section Open Division playoffs.
- In each of his first three years, Salesian finished the season nationally ranked No. 16 (2017-18), No. 14 (2018-19) and No. 31 (2019-20) according to maxpreps.com.
- Selected San Diego State among offers from UNLY, Pepperdine, and Cal Poly among others.

Opponent	GS	MP	FG	3FG	FT	O-D-R	PF	TP	A	TO	s	B
CAL STATE FULLERTON		7	0-0	0-0	0-1	1-1-2	2	0	0	0	1	0
at Brigham Young		INJ										_
LONG BEACH STATE		INJ										
<u>vs. Saint Mary's</u>		INJ										
vs. Washington		INJ										
vs. California		DNP										
POINT LOMA NAZARENE		5	0-0	0-0	0-2	0-1-1	0	0	0	0	0	0
at UC San Diego		DNP										
at Grand Canyon		3	0-1	0-0	0-0	1-1-2	0	0	0	0	0	0
UC IRVINE		17	1-2	0-0	0-0	0-0-0	4	2	1	2	0	0
SAINT KATHERINE		15	1-1	0-0	0-0	3-5-8	3	2	0	1	2	2
STANFORD		2	0-0	0-0	0-0	0-0-0	0	0	0	0	0	0
at Gonzaga		DNP										
FRESNO STATE		6	0-0	0-0	0-0	0-0-0	0	0	0	0	0	1
UNLV		3	0-0	0-0	0-0	0-0-0	0	0	0	0	0	0
at San Jose State		DNP										
at New Mexico		DNP										
NEVADA		DNP										
at Boise State		1	0-0	0-0	0-0	0-0-0	0	0	0	0	0	0
WYOMING		3	1-1	0-0	0-0	0-0-0	1	2	0	0	0	0
at Colorado State		DNP										
UTAH STATE		DNP							_	_	_	_
at Air Force		3	0-1	0-0	0-0	0-0-0	0	0	0	0	0	0
at Nevada		DNP										_
COLORADO STATE		3	0-0	0-0	0-0	0-0-0	2	0	0	0	0	0
NEW MEXICO		DNP										
at Utah State		DNP									_	_
at Fresno State		4	0-1	0-0	0-0	0-1-1	0	0	0	0	0	1
SAN JOSE STATE		DNP										
at UNLV		DNP										
BOISE STATE		DNP										
at UNLV		DNP	0.0		0.0			•			_	
<u>vs. Utah State</u>		1	0-0	0-0	0-2	0-0-0	0	0	0	0	0	0
vs. New Mexico		DNP										

2023-24 GAME-BY-GAME STATISTICS

# MISCELLANEOUS STATS/SAN DIEGO STATE RECORD

2023-	24 Season		Career	
Category	Games	SDSU W/L	Games	SDSU W/L
Double-Figure Scoring	0	0-0	0	0-0
15-Point Games	0	0-0	0	0-0
Double Figure Rebounds	0	0-0	0	0-0
Led SDSU in Scoring	0	0-0	0	0-0
Led SDSU in Rebounding	0	0-0	0	0-0
Led SDSU in Assists	0	0-0	0	0-0
Multiple Blocked Shots	1	1-0	1	1-0
One Turnover or Less	13	11-2	21	18-3

Consecutive Games	Current	Long
Consecutive Games Played	-	4
Without Fouling Out	23	23*
Scoring A Point	-	2
One Turnover or Less	10	9*
* Denotes an active stands		

# JOHNSON JR. CAREER STATISTICS

Year	G-GS	MinAvg.	FG-FGA	Pct.	3P-3PA	Pct.	FT-FTA	Pct.	OR	DR	Reb	Avg.	PF-D	AT	TO	BS	ST	Pts	Avg.
22-23	9-0	28-3.1	3-5	.600	0-0	.000	2-2	1.000	1	4	5	0.6	1-0	1	4	1	0	8	0.9
<u>23-24</u>	14-0	72-5.1	3-7	.429	0-0	.000	0-5	.000	5	9	14	1.0	12-0	1	3	4	3	6	0.4
TOTAL	23-0	100-4.3	6-12	.500	0-0	.000	2-7	.286	6	13	19	0.8	13-0	2	7	5	3	14	0.6

-		•		
Ρ	6	۲	п	ч
	U	L	ш	L

romis	
Season	17 at Gonzaga (12/29/23)
Career	39 vs. Abilene Christian (3/11/22)
<u>Rebour</u> Season	7 vs. New Mexico (3/16/24)
6	0 11. 1 11 11 /10 /001*

#### Career 8 vs. Utah Valley (1/12/22)

ASSISTS	
Season	8 vs. San Jose State (2/27/24)
Career	13 vs. Portland (12/30/20)*

#### **Field Goals**

Season	7 at Gonzaga (12/29/23)
Career	12 vs. UC San Diego (12/12/21)*

#### **Field Goals Attempted**

Season	13 at Gonzaga (12/29/23)
Career	24 at Long Beach State (12/6/20)*

# Three-Point Field Goals

Season	3 at UNLV (3/14/24)
	3 vs. Colorado State (2/13/24)
	3 at Gonzaga (12/29/23)
Career	5 at California Baptist (3/5/21)*
	5 at Dixie State (2/6/21)*
	5 at Long Beach State (12/6/20)*

#### **Three-Point FG Attempted**

7 at Gonzaga (12/29/23) 12 at California Baptist (3/5/21) \* Season Career

#### **Free Throws**

Season	5 vs. Utah State (2/3/24)
Career	17 vs. Abilene Christian (3/11/22)*

#### Free Throws Attempted

Season	6 vs. Utah State (2/3/24)
Career	20 vs. Abilene Christian (3/11/22)*

#### **Steals**

Season	5 at UNLV (3/14/24)
Career	6 vs. UC San Diego (12/12/21)*
	6 vs. McNeese (12/1/21)*

#### **Blocked Shot**

Season	1 at Air Force (2/6/24)
	1 vs. Utah State (2/3/24)
	1 at Gonzaga (12/29/23)
Career	2 vs. UNLV (2/11/23)
	2 vs. CSUN (11/30/20)*

#### **Minutes Played**

40:50 at Nevada (2/9/24) Season Career 41 at California Baptist (1/17/22) \* - at Seattle U

# HONORS

#### 2022-23

NCAA South Regional Most Outstanding Player **All-South Regional Team** Mountain West Player of the Week (Nov. 14)

## 2021-22

NABC First Team All-District 6 First Team All-Western Athletic Conference (WAC) WAC All-Defensive Team WAC All-Tournament Team

## 2020-21

NABC First Team All-District 6 First-Team All-WAC WAC All-Newcomer Team WAC All-Tournament Team Two-Time WAC Player of the Week

TRAMMELL CAREER STATISTICS											*	- at Seattle	U						
Year	G-GS	MinAvg.	FG-FGA	Pct.	3P-3PA	Pct.	FT-FTA	Pct.	OR	DR	Reb	Avg.	PF-D	AT	TO	BS	ST	Pts	Avg.
20-21*	23-18	820-35.7	148-359	.412	46-132	.348	129-149	.866	14	73	87	3.8	57-2	123	79	6	45	471	20.5
21-22*	31-31	1036-33.5	162-403	.402	54-158	.342	161-196	.821	15	102	117	3.8	70-1	157	91	4	80	539	17.4
22-23	38-37	1033-27.2	123-340	.362	50-159	.314	77-104	.740	11	80	91	2.4	60-0	112	61	4	50	373	9.8
<u>23-24</u>	32-15	879-27.5	83-218	.381	33-107	.308	49-60	.817	15	61	76	2.4	49-1	106	42	2	38	248	7.8
TOTAL	124-101	3,770-30.4	516-1,320	.391	183-556	.329	416-509	.817	55	316	371	3.0	236-4	498	273	17	213	1,631	13.2



# 12 • DARRION TRAMMELL (DAIRY-on trah-MEL)

Opponent CAL STATE FULLERTON

at Brigham Young

LONG BEACH STATE

POINT LOMA NAZARENE

vs. Saint Mary's

vs. Washington

at UC San Dieao

at Grand Canvon

SAINT KATHERINE

UC IRVINE

STANFORD

at Gonzaga

FRESNO STATE

UNLV at San Jose State

at New Mexico

at Boise State

at Colorado State

COLORADO STATE

NEW MEXICO

at Utah State

at Fresno State

SAN JOSE STATE

at UNLV

BOISE STATE

<u>vs. Utah Stat</u>e

vs New Mexico

WYOMING

UTAH STATE

at Air Force

at Nevada

NEVADA

vs. California

GUARD ● 5-10 ● 175 ● SENIOR - 1L MARIN CITY, CALIF. (ST. IGNATIUS HIGH/CITY COLLEGE OF SAN FRANCISCO/SEATTLE U)

SDSU Record: 53-17 (.757) MW Record: 25-10 (.714)

#### Quick Hits

- Can play both point and shooting guard & scores from all three levels.
- Utilizing the NCAr's offer of an additional year of eligibility due to the COVID-19 pandemic. One of four players in Division 1 who totaled at least 539 points, dished out at least 157 assists and . had a 1.73:1 assist-to-turnover ratio and if you add his 5-10 height to the mix, he is the only player to accomplish those statistics in 2021-22.

#### As a Senior (2023-24 Season)

- Led SDSU with a season-best six assists against Long Beach St. (11/14) at and Fresno St. (2/24).
- . Has led the team in assists in games from Long Beach State to Washington. .
- Scored in double figures for the first time this season at Grand Canyon (12/5) with 11 points.
- Scored at least ten points for the third straight game against Saint Katherine (12/19). •
- Scored a season-high 17 points including 15 on 6-of-9 shooting in the first half at Gonzaga (12/29). Reached double figures for the sixth time in his last nine games at New Mexico (1/13).
- •
- •
- Grabbed a season-high six rebounds at Boise State (1/20). Made a season-high five free throws to reach 12 points vs. Utah State (2/3). . •
- Recorded blocks in consecutive games against Utah State (2/3) and at Air Force (2/6).
- Dished out eight assists, his most as an Aztec vs. San Jose State (2/27).
- Grabbed a season-high five steals at UNLV (3/14).

#### As a Senior (2022-23 Season)

# <u>MW rankings:</u> No. 1 in field goal percentage, No. 1 in 3-point field goal percentage, No. 1 in 3-point field goals made, No. 5 in points scored, No. 6 in steals

- McA<u>R ankings</u>: No. 38 in field goal percentage
   Made his Aztec debut vs. Cal State Fullerton (11/7) & totaled a team-high 18 pts on 6-of-7 shooting, incl. 4-of-5 from behind the arc.
- Is the first Aztec to shoot at least .857 (6-of-7 FG) with a minimum 6 made field goals in an SDSU debut since the start of the 1996-97 season.

#### As a Junior at Seattle U (2021-22 Season)

at UNLV WAC Rankings: No. 1 in assists, No. 1 in assists per game, No. 1 in steals, No. 1 in steals per game, No. 2 in free throws, No. 3 in free throw attempts, No. 5 in points, No. 5 in free-throw percentage, No. 5 in points per game, No. 6 in field goal attempts, No. 6 in minutes per game, No. 7 in field goals, No. 7 in field-goal percentage, No. 8 in assist-to-turnover ratio, No. 8 in minutes, No. 9 in 3-point field goal attempts

NCAA <u>Rankings:</u> No. 5 in steals, No. 5 in steals per game, No. 19 in free throws, No. 33 in free throw attempts, No. 39 in assists per game, No. 45 in assists, No. 96 in points per game, No. 110 in points, No. 116 in free-throw percentage, No. 143 in field goal attempts, No. 177 in assist-to-turnover ratio
 Ranked as the 5th most productive pick and roll scorer in the nation (6.9 ppg) according to Synergy

- In the 21 games in which he made a minimum of four field goals, the team was 15-6, and in the 16 games in which he shot at least 40.0 percent from the floor, the Redhawks were 11-5.
- Reached double figure scoring in 28-of-31 games averaging 17.3 ppg (No. 5 in the WAC).
- Led the WAC in steals (78), assists (155) and assists per game. .
- In 20 games recorded at least five assists and the Redhawks has a 16-4 record in those contests.

#### As a Sophomore at Seattle U (2020-21 Season)

<u>WAC Rankings:</u> No. 1 in points, No. 1 in points per game, No. 1 in field goal attempts, No. 1 in field goals, No. 1 in steals, No. 1 in steals per game, No. 1 in 3-point field goals, No. 1 in 3-point field goal attempts, No. 1 in free throw attempts, No. 1 in free throws, No. 1 in free-throw percentage, No. 1  $\frac{1}{5}$ in minutes, No. 2 in assists, No. 2 in assists per game, No. 2 in 3-point field goals per game, No. 2 in 🧕 minutes per game, No. 3 in assist-to-turnover ratio, No. 6 in field goal percentage

NCAA Rankings: No. 17 in free throws, No. 19 in points per game, No. 33 in assists per game, No. 34

in free throw attempts, No. 36 in free-throw percentage, No. 38 in steals per game, No. 43 in points, No. 47 in assists, No. 47 in minutes per game, No. 51 in steals, No. 56 in field goal attempts, No. 115 in field goals

- Led the WAC (No. 19 nationally) in scoring at 20.5 ppg, reaching double figure scoring 21 times, including 11 games of 20 or more and three games of 30 or more points. Made at least three buckets in every contest, led by a single-game best 11 field goals at Dixie State (2/6) and also knocked down 10 baskets at Long Beach State (12/6) and at Dixie State (2/5). The two Dixie State games marked the sixth time since the start of the 2008-09 season that a Redhawk made 10 or more buckets in back-to-back games ٠ •

#### **Trending**

- In career NCAA Tournament games, he is averaging 11.5 points and 3.7 rebounds per game. In Mountain West games this season, he averaged 7.7 points, 2.6 rebounds and 3.6 assists per game.
- Has 80 career games scoring at least 10 points and his team is 55-25 in those contests, but when he does it as an Aztec he is 23-8. Knocked down at least one FG in the first 56 games of his collegiate career, a streak broken at Stanford (11/15/22). •

- When he totals at least four assists in a game, his team is 56-19, but as an Aztec he is 27-7 when he does it. Has made at least one 3-pointer in 52 of his 68 games as an Aztec and the team is 40-12, when he knocks down a minimum of one trey in a game. .
  - Is the only active player to have scored at least 1,550 points, dished out at least 450 assists, recoreded at least 150 steals and committed no more than 275 turnovers in fewer than 150 aames.

onsecutive Games	Current	Lon
onsecutive Games Played	16	3
coring A Point	5	7
ne Turnover or Less	2	
Donotos an activo stroak		

Category Games SDSU W/L Double-Figure Scoring 13 15-Point Games Double-Figure Assists 0 Double Double Led TEAM in Scoring Led TEAM in Rebounding

2023-24 Seasor

0-1 <u>3-4</u> 55-29 Led TEAM in Assists 84 17 10-7 **Multiple Steals** 5-2 34-20 One Turnover or Less 15-6

2023-24 GAME-BY-GAME STATISTICS

FT O-D-R PF

1-2 1-4 1-3

1-4 1-2 1-3 0-2-2

1-5 0-0

1-5 1-4 0-0

3-8 1-3 1-1

23 2-8 2-6 4-4

28 4-9 0-2 1-1

29 3-10 1-3 3-3

31 5-11 1-5 1-2

33 1-11 0-4 2-3 0-3-3

20 3-7 1-4 4-4 0-1-1

17 3-4 1-2 3-4 0-0-0

33 7-13 3-7 0-0 0-1-1

20 0-3 0-1 0-0 0-0-0

5-6 1-1 1-1 0-3-3

1-8 1-3 0-0

31 2-4 2-2 0-0 0-2-2

3-6 0-0

1-4 0-0

0-3 0-0

3-4 0-0

9-4

1-0

0-0

0-0

0-0

33 1-8 0-4 3-3 0-2-2

30 3-5 1-2 5-6

41 4-7 0-3 3-4

21 2-5 1-3 2-2

35 4-9 1-4 2-2

31 2-5 2-4 4-5

1-5 1-3 0-0

MISCELLANEOUS STATS/SAN DIEGO STATE-SEATTLE U RECORD

3-5 0-1 0-0

1-4 0-3 4-4

0-1-1

1-1-2

0-3-3

0-3-3

1-2-3

1-1-2 0 10

0-1-1

2-2-4

1-1-2

1-1-2

1-5-6

2-1-3

0-2-2

0-2-2

1-2-3

1-3-4

0-0-0

1-1-2

0-4-4

1-2-3

1-2-3

0-0-0

0-7-7

TP A TO S

0 4

0 0

0

2

0 2 0 0

> 2 0 0

0 2 4

2 0

2 0

0

4 0

2 0

SDSU/SU W/L

55-25

31-15

1-0

1-0

20-12

39-9

0

1

1 0

4 4 0 0 0

10 ٥ 1

6

17

9 0

10

0 2 0 0 0

12

9

12

6

11 4 3 1 0

11

6 3 2

5

11

11

10 3

Caree

Games

80

32

3 4

5 1 0

4 1 1 0

3 12 1 0 1 0

FG 3FG

3-6 1-2 0-1

2-7

MP

INJ

22

24

19

20

31

25

25

INJ

25 4-8 1-5 0-0

27

21

26

32 0-3

36 4-9

32

33 4-11

33 3-7

GS

onsecutive Games	Current	Long
onsecutive Games Played	16	31
coring A Point	5	77
Ine Turnover or Less	2	6
- Denotes an active streak		

Points	
Season	34 at UNLV (3/14/24)
	34 vs. Washington (11/19/23)
Career	34 at UNLV (3/14/24)
	34 vs. Washington (11/19/23)
	<b>2</b>

# Rebounds

Season	17 vs. Washington (11/19/23)
Career	17 vs. Washington (11/19/23)
Assists	

#### 4 at New Mexico (1/13/24) Season 4 at New Mexico (1/13/24) Career

#### **Field Goals**

11 at UNLV (3/14/24) Season 11 at UNLV (3/14/24) Career

#### **Field Goals Attempted**

Season	21 at UNLV (3/14/24)
Career	21 at UNLV (3/14/24)

#### **Three-Point Field Goals**

2 at Grand Canyon (12/5/23) Season Career 2 at Grand Canyon (12/5/23)

#### Three-Point FG Attempted

3 at Grand Canyon (12/5/23) Season 3 at Brigham Young (11/10/23) 3 vs. Cal State Fullerton (11/6/23) 3 at Grand Canyon (12/5/23) Career 3 at Brigham Young (11/10/23) 3 vs. Cal State Fullerton (11/6/23)

#### Free Throw

Season	14 at San Jose State (1/9/24)
	14 vs. Washington (11/19/23)
Career	14 at San Jose State (1/9/24)
	14 vs. Washington (11/19/23)

#### **Free Throws Attempted**

# Steals

Season	4 vs. New Mexico (2/16/24)
Career	4 vs. New Mexico (2/16/24)

#### **Blocked Shots**

3 at Fresno State (2/24/24) Season 4 vs. Purdue Ft. Wayne (11/11/18)+ Career

#### Minutes Played

42:22 vs. California (11/25/23) Season 42:22 vs. California (11/25/23) Career - at TCU + - at Ohio State

# HONORS

# 2023-24

MW Player of the Week (11/20) NCAA March Madness National POW (11/20) Oscar Robertson Award National POW (11/20) ESPN National POW (11/20) Lute Olson National POW (11/20)

## 2022-23

Arthur Ashe Jr. Sports Scholar

#### 2021-22

Mountain West Scholar-Athlete

0

CA

<u>at</u> LO

<u>vs.</u>

VS.

ST/

<u>at</u> FRI

at !

<u>at</u> NE

<u>at</u> WY

<u>at (</u>

UT/ at I

at CO NE at

at | SAI

at

BO at VS.

# FORWARD $\bullet$ 6-9 $\bullet$ 240 $\bullet$ SENIOR - 1L HOUSTON, TEXAS (THE KINKAID SCHOOL/OHIO STATE/TCU)

SDSU Record: 55-17 (.764) MW Record: 26-10 (.722)

# Quick Hits

- Name is pronounced JAY-den luh-DEE. shooting in the first five games of a season, joining Obi Toppin in 2019-20 en route to the Wooden
- Utilizing the NCAA's offer of an additional year of eligibility due to the COVID-19 pandemic. Nationally: No. 18 in scoring (21.1/g) & in the top-15 of four other statistical categories.

# As a Senior (2023-24 Season)

- <u>vs.</u> PO a Senior (2023-24 Season) Became the seventh Aztec since 1996-97 with at least 27 points and 10 rebounds (against Cal State Fullerton (11/6)) and the first since Jalen McDaniels had 30 and 13 vs. UNLV on Jan. 26, 2019 & repeated it two games later (10th & 11th occasions overall). Set career highs against Washington (11/19) in points (34), free throws (14), free throw attempts (18), rebs (17), off. rebs (9), assists (3), field goals (10) and minutes (40:56). His 34 pts vs. Washington marked the first time since Aerick Sanders vs. Portland on Dec. 31, 2003 that an Aztec finished a game with that point total. Scored at least 15 points in seven straight games to start the season & double figures in all games. at <u>at</u> <u>SAI</u>

- that an Aztec finished a game with that point total. Scored at least 15 points in seven straight games to start the season & double figures in all games. Finished with his fifth double-double of the season on the game winner at UC San Diego (12/1). Logged a double-double including his first career game with multiple 3-pointers at GCU (12/5). Led the team with 21 points on season-high 75.0% shooting (9-of-12) vs. Fresno State (1/3). Posted the eighth 30 point, ten rebound performance by an Aztec since 1996-97 at SLSU (1/9). Outscored the opponent 22-11 in the second half against Colorado State (2/13). Had a career-high four steals to go with a team-leading 23 points vs. New Mexico (2/16). Became the first Aztec with at least 11 double-doubles in a season since Jalen McDaniels in 2018-19 with 27 points and 11 rebounds against San Jose State (2/25). Set a school MW tournament record with 34 points and 16 rebounds at UNLV (3/14).

- <u>As a Senior (2022-23 Season)</u> <u>MW Rankings:</u> No. 6 in assists-to-turnover ratio, No. 11 in assists <u>W Rankings:</u> No. 6 in assists-to-turnover ratio, No. 11 in assists One of two players nationally in 2022-23 to compete in at least 30 games with no more than one start, who shot at least 48.0 percent from the field, grab at least 200 rebounds and average at least 7.9 points per game. In three years before competing for SDSU (79 games) scored in double figures 8 times (4-4 record), vs. in 2022-23 (39 games) he did it 11 times and SDSU was 11-0 in those contests. Led SDSU in rebounds 13 times and in those games the Azters went 11-2.

- In games in which he grabs at least 5 rebounds, the Aztecs went 20-2.
- Committed one or fewer turnovers in 28 games (SDSU was 25-3 in those contests). First two career-double doubles came vs. Utah State & at the time all four 10+ rebounding games
- have come at SDSU.

# As a Senior (2021-22 Season) • Utilized his redshirt season

- As a Junior at TCU (2020-21 Season) Played in 23 games, including his first start for the Horned Frogs vs. Providence (12/9). Ranked No. 5 on the team in points per game (5.8) despite playing fewer minutes than any of the
- top-9 regular players.

- As a Sophomore at TCU (2019-20 Season) Made his TCU debut vs. Air Force (11/18) after transferring from Ohio State. His .523 field goal percentage (23-of-44) ranked No. 2 on the squad. 2.9 rebounds per game was 5th best on the team and tops among non-starters.

# As a Freshman at Ohio State (2018-19 Season)

Made his collegiate debut vs. Purdue Fort Wayne (11/11) and played in 26 games w/ two starts. Reached double-figure scoring three times, including season-highs of 16 points vs. Purdue Fort Wayne (11/11) and at Purdue (3/2).

#### Trending

- In career NCAA Tournament games, he is averaging 7.8 points and 6.0 rebounds per game. In Mountain West games this season, he averaged 19,8 points on 55,5% shooting (121-of-218), 7.6 rebounds and 1.2 assists per game.
- Is one of only two players in the nation to average at least 21.0 points and 8.0 rebounds while shooting at least 55.0% (Purdue's Zach Edey) and if you factor in his 16 3-pointers,
- he is the only one. Is the first Aztec to average 25.0 ppg over six games to open a season since at least the start of the 1996-97 campaign. Is the first Aztec since at least 1996-97 to have at least 34 pts and 17 rebs in a game and is the only player in Mountain West history to do it and shoot at least 50.0 percent. First player in Mountain West history to average 25.0+ points and 10.0+ rebounds over his first five games of a season. In games in which he grabs at least 5 rebounds in his career, his team is 51-19 & when he has done it as an Aztec, SDSU is 40-12.

  - Averaged 5.1 ppg scorer & 3.6 rebounder in his first three seasons, in his last 34 games he is averaging 20.7 points (55.6 FG%) and 8.3 rebounds. Started his career 0-of-18 from the bonus distance, but snapped the streak w/ his first collegiate triple vs. Cal State Fullerton (11/6/23).

LEDEE CAREER STATISTICS + - at Ohio State *- at TCU																			
Year	G-GS	MinAvg.	FG-FGA	Pct.	3P-3PA	Pct.	FT-FTA	Pct.	OR	DR	Reb	Avg.	PF-D	AT	TO	BS	ST	Pts	Avg.
18-19+	26-2	171-6.6	18-47	.383	0-3	.000	41-55	.745	18	27	45	1.7	27-0	6	12	6	3	77	3.0
19-20*	30-0	348-11.6	23-44	.523	0-0	.000	36-51	.706	45	41	86	2.9	75-2	3	14	12	13	82	2.7
20-21*	23-1	350-15.2	49-91	.538	0-4	.000	35-50	.700	40	50	90	3.9	48-0	6	12	3	7	133	5.8
22-23	39-1	706-18.1	109-223	.489	0-9	.000	91-125	.728	80	125	205	5.3	75-1	37	39	14	19	309	7.9
<u>23-24</u>	33-33	1080-32.7	235-422	.557	16-39	.410	210-286	.734	109	168	277	8.4	78-2	45	77	18	39	696	21.1
TOTAL	151-37	2,650-17.5	434-827	.525	16-55	.291	413-567	.728	292	411	703	4.7	303-5	97	154	53	81	1,297	8.6

	2023	-24	GAMI	E-BY-	GAMI	e stati	STI	CS .				
pponent	GS	MP	FG	3FG	FT	O-D-R	PF	TP	A	T0	S	В
AL STATE FULLERTON	*	34	8-12	1-3	10-15	4-6-10	1	27	1	2	1	1
Brigham Young	*	32	9-16	0-3	3-5	3-4-7	1	21	1	3	1	1
ING BEACH STATE	*	34	8-12	1-1	10-10	4-7-11	3	27	2	4	3	0
. Saint Mary's	*	36	10-17	1-2	4-5	3-5-8	2	25	2	1	2	0
. Washington	*	41	10-20	0-1	14-18	9-8-17	3	34	3	2	1	1
. California	*	42	6-13	0-2	7-10	2-5-7	3	19	2	0	1	1
DINT LOMA NAZAREN		29	5-8	1-2	4-5	4-9-13	2	15	0	4	1	1
UC San Diego	*	30	6-12	1-1	0-0	3-7-10	2	13	2	1	0	2
Grand Canyon	*	35	9-16	2-3	4-6	6-4-10	2	24	0	2	1	0
C IRVINE		INJ										_
INT KATHERINE	*	15	7-11	1-1	2-2	3-3-6	0	17	0	1	1	0
ANFORD	*	22	5-8	0-1	6-8	0-4-4	3	16	2	0	1	1
Gonzaga	*	33	5-12	1-1	9-12	2-5-7	3	20	3	3	0	0
ESNO STATE	*	25	9-12	0-1	3-4	0-1-1	2	21	2	0	1	1
NLV	*	33	8-14	0-1	4-9	4-7-11	3	20	0	4	3	0
San Jose State	*	36	8-14	1-2	14-19	7-3-10	3	31	2	3	0	0
New Mexico	*	36	6-15	0-0	3-3	1-5-6	1	15	4	4	0	0
EVADA	*	37	7-9	0-0	8-12	5-7-12	2	22	0	5	3	1
Boise State	*	38	4-9	0-1	5-7	2-6-8	3	13	1	4	0	1
YOMING	*	36	6-13	1-3	4-7	1-6-7	1	17	1	0	2	1
Colorado State	*	33	6-11	0-0	1-1	4-3-7	1	13	2	3	2	0
TAH STATE	*	35	6-13	1-2	3-4	1-8-9	3	16	2	5	2	0
Air Force	*	25	4-9	0-0	6-8	4-5-9	3	14	2	0	1	0
Nevada	*	33	4-8	0-0	12-14	2-5-7	4	20	1	7	1	0
DLORADO STATE	*	26	10-14	0-0	7-11	0-6-6	2	27	0	1	1	1
EW MEXICO	*	35	7-10	1-2	8-11	1-2-3	2	23	2	2	4	0
Utah State	*	33	8-13	0-0	7-9	4-2-6	3	23	0	1	0	0
Fresno State	*	26	8-11	1-1	5-6	3-8-11	1	22	2	0	0	3
N JOSE STATE	*	35	9-16	0-0	9-11	6-5-11	1	27	0	3	2	0
UNLV	*	35	2-12	0-2	8-12	6-1-7	3	12	0	1	0	0
DISE STATE	*	40	9-15	0-0	3-7	1-5-6	5	21	1	4	0	1
UNLV	*	39	11-21	1-1	11-18	7-9-16	2	34	1	2	2	1
. Utah State	*	25	8-14	1-1	5-6	4-4-8	5	22	2	1	1	0
. New Mexico	*	37	7-12	0-1	11-11	3-3-6	3	25	2	4	1	0

# MISCELLANEOUS STATS/SDSU-OHIO STATE-TCU RECORD

2023-2	24 Season		Career	SDSU/TCU/OSU
Category	Games	SDSU W/L	Games	W/L
Double-Figure Scoring	33	23-10	52	38-14
20-Point Games	21	15-6	24	17-7
Double Figure Rebounding	12	11-1	16	15-1
Double Doubles	12	11-1	14	13-1
Led TEAM in Scoring	25	17-8	31	21-10
Led TEAM in Rebounding	25	18-7	44	31-13
Led TEAM in Assists	2	2-0	3	3-0
Multiple Blocked Shots	2	2-0	9	9-0
Multiple Steals	10	9-1	17	14-3
One Turnover or Less	13	11-2	110	70-40
Consecutive Games	Current	Long		

Consecutive Games	Current	Long
Consecutive Games Played	24	71
Without Fouling Out	1	60
Scoring A Point	55	55*
One Turnover or Less	-	23
* - Denotes an active streak		

Season Career	24 vs. California (11/25/23) 24 vs. California (11/25/23)
Reboun	ds
Season	12 vs. UC Irvine (12/9/23)
Career	12 vs. UC Irvine (12/9/23)

W221212	
Season	3 vs. San Jose State (2/27/24)
	3 at Utah State (2/20/24)
	3 vs. Washington (11/19/23)
	3 vs. Cal State Fullerton (11/6/23)
Career	4 vs. Long Beach State (12/14/22)*
	4 vs. Utah (1/14/23)*

#### Field Goals

8 at Gonzaga (12/29/23) Season Career 8 at Gonzaga (12/29/23) 8 vs. Long Beach State (12/14/22)\*

#### Field Goals Attempted

13 vs. Cal State Fullerton (11/6/23) Season Career 15 vs. Arizona (3/2/23)\*

#### **Three-Point Field Goals**

5 at Air Force (2/6/24) Season Career 5 at Air Force (2/6/24)

#### **Three-Point FG Attempted**

8 at Air Force (2/6/24) Season Career 8 at Air Force (2/6/24)

#### Free Throws

10 vs. Callifornia (11/25/23) Season Career 10 vs. California (11/25/23)

## Free Throws Attempted

10 vs. California (11/25/23) eason Career 10 vs. California (11/25/23)

#### Storly 1

Season	2 at Nevada (2/9/24)
	2 at Gonzaga (1/30/23)
	2 vs. California (11/25/23)
	2 at Brigham Young (11/10/23)
	2 vs. Cal State Fullerton (11/6/23)
Career	3 at Washington State (12/4/21)*
	3 vs. Saint Joseph's (11/25/21)*

#### **Blocked Shots**

2 at Brigham Young (11/10/23) Season Career 2 at Brigham Young (11/10/23) 2 vs. Utah (1/14/23)\* 2 vs. Colorado (1/12/23)\* 2 vs. Long Beach State (12/14/22)\* 2 vs. Tennessee (11/24/22)\*

#### Minutes Played

39:55 vs. California (11/25/23) Season Career 40 vs. Tennessee (11/24/22)\* - at Southern California

# HONORS

## 2023-24

Oscar Robertson Award National POW (12/31) SoCal Showcase Most Valuable Player Mountain West Newcomer of the Year Blue Ribbon Yearbook - Newcomer of the Year

# 2022-23 Pac-12 Sixth Player of the Year

WAT	ERS' C	AREER STA	TISTICS											*- (	at Southern	<u>California</u>			
Year	G-GS	MinAvg.	FG-FGA	Pct.	3P-3PA	Pct.	FT-FTA	Pct.	OR	DR	Reb	Avg.	PF-D	AT	TO	BS	ST	Pts	Avg.
20-21*	10-0	33-3.3	2-8	.250	1-6	.167	0-0	.000	2	4	6	0.6	6-0	0	2	1	0	5	0.5
21-22*	33-0	454-13.8	49-111	.441	23-50	.496	38-44	.864	21	38	59	1.8	45-2	18	21	6	13	159	4.8
22-23*	29-8	734-25.3	102-233	.438	24-81	.296	55-71	.775	22	71	93	3.2	62-0	33	55	12	21	283	9.8
<u>23-24</u>	34-23	893-26.3	118-284	.415	45-122	.369	64-70	.914	15	112	127	3.7	52-0	41	35	8	19	345	10.1
TOTAL	106-33	2,112-19.9	271-636	.426	93-259	.359	157-185	.849	60	225	285	2.7	165-2	92	113	27	53	792	7.5



# REESE WATERS 4

GUARD • 6-6 • 212 • JUNIOR - TR LONG BEACH, CALIF. (ST. BERNARD HIGH/SOUTHERN CALIFORNIA)

SDSU Record: 24-11 (.686) MW Record: 11-8 (.579)

# **Quick Hits**

•

•	A transfer who is immediatel	y available and has two	years of eligibility remaining.

- Reigning Pac-12 Sixth Player of the Year.
- 2023 SoCal Showcase Most Valuable Player

#### As a Junior (2023-24 Season)

## Vs. Long Beach State (11/14), recorded 15 points for the third consecutive game.

- Set career-highs in points (24) and rebounds (7) vs. California (11/25). .
- Grabbed a career-high 12 rebounds and had his first double-double with 11 points vs. UCI (12/9). .
- Finished with 22 points while matching a career-high with eight field goals at Gonzaga (12/19). .
- Led the Aztecs with 17 points on 7-of-9 shooting (3-of-3 from three) at Colorado State (1/30).
- Set a career-high with five three-pointers at Air Force (2/6). .

## As a Sophomore (2022-23 Season)

- Earned his first career start in the season opener, vs. Florida Gulf Coast (11/7), and then started the next six contests, as well as the team's regular-season finale vs. Arizona State (3/4).
- Averaged 9.8 points and 3.2 rebounds in 25.3 minutes per game.
- Added 33 assists, 21 steals and 12 blocks in 734 minutes
- . Shot 102-of-233 (43.8 percent), 24-of-81 from distance (29.6 percent), & 55-of-71 from the line (77.5 percent).
- Scored in double figures in 13 times, including a career-high 20 vs. Long Beach State (12/14). .
- Shot 40.0 percent or better in 15 contests, including a 7-of-7 effort at No. 10 UCLA (1/5). •
- Established a career-high when he made three 3-pointers vs. Alabama State (11/10).
- In four games pulled down a career-best six rebounds at California (11/30), vs. Utah (1/14), at Utah (2/25) and vs No. 8 Arizona (3/2).
- Dished out a season-best four assists vs. Long Beach State and Utah among 10 multi-assist games, including a season-high two assists vs. Mount Saint Mary's (11/18), Cal State Fullerton (12/7), Long Beach State, No. 19 Auburn (12/18), Washington State (12/2) and Stanford.
- Set and then equaled a career-best two blocks vs. No. 22 Tennessee (11/24), Long Beach State, Colorado (1/12) and Utah.
- Saw a career-high 40 minutes of action vs. Tennessee.

## As a Freshman (2021-22 Season)

- Appeared in 33 of the team's 34 games, all off the bench.
- Averaged 4.8 points and 1.8 rebounds in 13.8 minutes per game.
- Led the Trojans in both three-point (46.0 percent) and free throw shooting (86.4 percent on 38-. of-44)
- In games in which he attempted multiple field goals, the team went 20-5 and he shot 46.2 percent (49-of-106).
- When he grabbed at least three rebounds, the team posted an 11-2 mark.

## As a Freshman (2020-21 Season)

Joined the team in midseason and made his collegiate debut against Santa Clara (12/29) hitting his first shot attempt, a 3-pointer, and grabbing a rebound while scoring five points in five minutes. Played a season-best 10 minutes vs. Stanford (3/3), where he arabbed a season-high two rebounds.

#### Trending

- In career NCAA Tournament games, he is averaging 9.0 points and 3.8 rebounds per game. •
  - In Mountain West games this season, he averaged 7.7 points, 3.6 rebounds and 1.1 assists per game.
- In his last 41 games (seven as a Trojan), has averaged 10.4 points on 146-of-345 shooting from the floor (42.3 percent), including 55-of-144 from the bonus distance (38.2 percent), 3.9 rebounds and 1.1 assists.
- Has knocked down multiple 3-pointers in 26 college games and his team is 20-6 when he does and in those games he is hitting treys at a 57.4 percent clip (62-of108).
- In the 27 career games (21-6) in which he records at least two assists, he is averaging 10.6 points, 3.1 rebounds and 2.3 assists.
- In his first 45 career games, averaged 4.0 points, 1.6 rebounds & 0.4 assists vs. the last 60 games in which those numbers have gone up to 10.0 points, 3.5 rebounds & 1.2 assists, . which includes 10.1 points, 3.7 rebounds and 1.2 assists in 34 games as an Aztec.
- Has scored in double figures in 20 of the last 36 games, including 18-of-34 to start his Aztec career.
- Attempted more free throws (43) without a miss to start the season than any player in the country.

GAME-BY-GAN	

	2023	24 (	JAIMI	יו ע־ב	UAI	NL JIA	1131	IC.J				
Opponent	GS	MP	FG	3FG	FT	O-D-R	PF	TP	A	TO	S	B
CAL STATE FULLERTON	*	34	5-13	2-5	3-3	0-3-3	0	15	3	1	2	0
<u>at Brigham Young</u>	*	36	5-11	1-3	4-4	0-4-4	3	15	2	2	2	2
LONG BEACH STATE	*	22	5-10	3-6	2-2	1-1-2	4	15	1	1	0	0
<u>vs. Saint Mary's</u>	*	32	7-9	3-4	2-2	0-4-4	1	19	2	1	1	0
<u>vs. Washington</u>	*	37	3-11	1-5	6-6	0-0-0	3	13	2	0	0	1
<u>vs. California</u>	*	40	6-11	2-31		0-7-7	0	24	0	1	2	0
POINT LOMA NAZARENE	*	23	4-9	3-6	3-3	0-4-4	2	14	2	3	1	0
at UC San Diego		17	2-7	0-2	0-0	0-4-4	1	4	0	1	0	1
at Grand Canyon	*	34	2-9	1-4	6-6	0-4-4	2	11	1	0	1	0
UC IRVINE	*	35	3-7	1-1	4-4	0-12-12	0	11	1	1	1	0
SAINT KATHERINE	*	15	6-10	3-3	0-0	0-1-1	0	15	2	0	1	0
<u>STANFORD</u>	*	33	4-12	0-4	0-0	0-3-3	1	8	3	1	0	0
<u>at Gonzaga</u>	*	35	8-11	3-5	3-4	1-4-5	0	22	2	0	2	0
FRESNO STATE	*	10	0-3	0-2	0-0	0-2-2	1	0	0	1	0	0
UNLV		22	2-6	0-1	0-0	0-3-3	1	4	2	3	0	0
at San Jose State	*	34	3-8	1-3	0-0	0-1-1	1	7	1	0	0	1
at New Mexico	*	26	2-8	2-5	0-1	0-9-9	3	6	0	0	1	0
NEVADA	*	33	3-10	2-6	6-8	3-4-7	3	14	1	0	0	0
at Boise State	*	26	4-8	2-3	0-0	0-3-3	0	10	1	2	0	0
WYOMING	*	27	3-7	0-3	0-0	0-0-0	1	6	0	0	0	0
at Colorado State	*	30	7-9	3-3	0-0	1-3-4	2	17	0	1	0	0
UTAH STATE	*	25	2-8	1-4	2-2	1-1-2	0	7	1	0	1	0
at Air Force	*	27	5-8	5-8	0-0	0-4-4	2	15	2	2	1	0
at Nevada	*	29	3-9	1-4	0-0	0-3-3	3	7	1	0	2	1
COLORADO STATE	*	22	1-6	0-3	2-2	3-3-6	1	4	2	3	1	0
NEW MEXICO		25	3-4	0-0	2-2	0-1-1	1	8	1	3	0	0
<u>at Utah State</u>		26	4-8	1-4	2-2	0-3-3	2	11	3	1	0	0
at Fresno State		24	5-11	2-6	0-0	0-3-3	1	12	0	1	0	0
SAN JOSE STATE		19	1-6	1-2	2-2	0-6-6	0	5	3	0	0	0
at UNLV		15	1-4	1-4	0-0	1-0-1	2	3	0	1	0	0
BOISE STATE		24	1-6	0-3	1-2	1-5-6	1	3	2	1	0	0
at UNLV		15	1-7	0-1	0-0	0-0-0	4	2	0	1	0	0
vs. Utah State		25	5-11	0-3	1-2	3-2-5	3	11	0	1	0	1
vs. New Mexico		17	2-7	0-3	3-3	0-5-5	3	7	0	2	0	1

# MISCELLANEOUS STATS/SDSU-SOUTHERN CALIFORNIA RECORD

2023-2	24 Season		Career	SDSU/USC
Category	Games	SDSU W/L	Games	W/L
Double-Figure Scoring	18	13-5	34	24-10
15-Point Games	9	7-2	16	10-6
Led TEAM in Scoring	4	3-1	8	5-3
Led TEAM in Rebounding	4	2-2	4	2-2
Led TEAM in Assists	1	0-1	2	1-1
Multiple Steals	5	3-2	14	12-2
One Turnover or Less	26	19-7	76	58-18

Consecutive Games	Current	Lond
onsecutive Games Played	41	41
Vithout Fouling Out	67	67*
coring A Point	20	48
One Turnover or Less	-	19
* - Denotes an active streak		

# SEASON HIGHS

	٠			
 n	1		Т	c
U	L	ш	L	E

Season Career	13 at New Mexico (1/13/24) 13 at New Mexico (1/13/24)
Reboun	ds
Season	6 vs. New Mexico (3/18/24)
	6 vs. Saint Katherine (12/19/23)
C	( un Nous Maurice (2/10/24)

Career	6 vs. New Mexico (3/18/24) 6 vs. Saint Katherine (12/19/23)

#### Assists

Season	6 vs. New Mexico (2/16/24)
Career	6 vs. New Mexico (2/16/24)
	6 vs. Occidental (12/2/22)

#### **Field Goals**

5 at New Mexico (1/13/24) Season 5 at New Mexico (1/13/24) Career

#### Field Goals Attempted

Season	9 at New Mexico (1/13/24)
Career	9 at New Mexico (1/13/24)
	9 vs. Occidental (12/2/22)

# Three-Point Field Goals

Season	3 at New Mexico (1/13/24)
Career	3 at New Mexico (1/13/24)

#### Three-Point FG Attempted

5 at Air Force (2/6/24) Season 7 vs. Occidental (12/2/22) Career

1100 11	10113
Season	4 at Boise State (1/20/24)
	4 vs. California (11/25/23)
Career	4 at Boise State (1/20/24)
	4 vs. California (11/25/23)
Free Th	rows Attempted

Season	4 at Boise State (1/20/24)
	4 vs. California (11/25/23)
Career	4 at Boise State (1/20/24)
	4 vs. California (11/25/23)
Steals	
Season	2 vs. San Jose State (2/27/24
	2 at Utah State (2/20/24)

	2 at New Mexico (1/13/24)
	2 vs. Stanford (12/21/23)
	2 vs. UC Irvine (12/9/23)
	2 at Grand Canyon (12/5/23)
Career	2 vs. San Jose State (2/27/24)
	2 at Utah State (2/20/24)
	2 at New Mexico (1/13/24)
	2 vs. Stanford (12/21/23)
	2 vs. UC Irvine (12/9/23)
	2 at Grand Canyon (12/5/23)

#### **Blocked Shots**

Season 4 vs. New Mexico (2/16/24) 4 vs. New Mexico (2/16/24) Career

## **Minutes Played**

Season	22:57 at Gonzaga (12/29/23)
Career	22:57 at Gonzaga (12/29/23)

GUARD • 6-7 • 185 • SOPHOMORE - SQ STOCKTON, CALIF. (LINCOLN HIGH)

21 • MILES BYRD

SDSU Record: 26-9 (.743) MW Record: 11-7 (.611)

## **Quick Hits**

A four-star prospect according to 247Sports.com who was rated, at the time of his signing, the No. 89 recruit nationally, the No. 20 shooting guard and No. 10 overall in California.

# As a Sophomore (2023-24 Season)

- Pulled down a career-best three rebounds vs. Cal State Fullerton (11/6).
- Tied for the team lead with four assists vs. Saint Mary's (11/17), a career best.
- Scored a season-best five points against Washington (11/19), incl. his first trey of the campaign. Set a career high for free throws (4) while matching a career high for rebounds (3) vs. California .
- (11/25). Recorded multiple steals for the first time in his career while matching a career-high with three rebounds at Grand Canyon (12/5).
- Logged multiple steals for the second consecutive game against UC Irvine (12/9).
- Grabbed a career-high six rebounds vs. Saint Katherine (12/19).
- Set a career-high with nine points at Gonzaga (12/29).
- Made a 3-pointer for a career-high third straight game against Fresno State (1/3). •
- Extended career-long streaks in games played, games without fouling out, games scoring a point,
- games making a 3-pointer and games without multiple turnovers vs. UNLV (1/6). Scored a career-high 13 points at New Mexico (1/13).
- Logged multiple blocks for the first time in his career against Nevada (1/17).
- Matched a career-high by going 4-of-4 from the free throw line at Boise State (1/20).
- Scored nine points on efficient 4-of-6 shooting at Colorado State (1/30).
- Blocked a career-high four shots and matched a career-high with a team-leading six assists vs. New Mexico, becoming the first Aztec to do both since at least 1996-97.
- Reached double figures for the second time in his career with 10 points at Utah State (2/20).

#### As a Freshman (2022-23)

- Collegiate debut came vs Cal State Fullerton (11/7) where he knocked down his first FG attempt.
- Scored a season-high eight points, incl. a season-best two 3-pointers, and dished out a season-high six assists vs. Occidental (12/2).
- Was 3-of-3 vs. Kennesaw State (12/12), the second game, out of three appearances, where he is perfect from the floor (also: vs. Cal State Fullerton).
- Appeared in back-to-back games (vs. Kennesaw State & UC San Diego) for the first time in his college career.

#### **High School**

- A 2022 graduate of Lincoln High School in Stockton, California.
- A four-star prospect according to 247Sports.com who was rated, at the time of his signing, the No. 89 recruit nationally, the No. 20 shooting guard and No. 10 overall in California.
- In his senior campaign he averaged 17.2 points, 5.2 rebounds, 3.3 assists, 2.8 steals and 1.2 blocks according to MaxPreps.
- As a senior was a McDonald's All-American nominee, named first team All-Northern California by MaxPreps, first-team all-state by CalHiSports and the SacHiSports Winter Player of the Year, TCAL co-Most Valuable Player of the Year.
- In three varsity seasons, according to MaxPreps, his teams went 58-11, including 26-4 in Tri-City Athletic Legaue (TCAL) action and, as a senior, won the TCAL title for the first time since 2018 and its first playoff game since 2013.
- He led the program to the state playoffs for the first time since 1982.
- In the classroom, earned inclusion on the West team of the All-Academic All-America Game as a senior and was an honor roll designee in six of his eight high school semesters
- In a shortened junior campaign, due to COVID, he averaged 16.8 points, 6.8 rebounds 3.5 assists, 3.5 steals and 2.2 blocks
- Chose San Diego State over the likes of Villanova, Washington, Minnesota, Saint Mary's, and Colorado State among others,

#### Trending

- In Mountain West games this season, he averaged 4.5 points, 2.6 rebounds and 1.1 assists per game.
- When he hits multiple field goals, the team is 8-3 and he is knocking down shots at a 52.3 percent rate (34-of-65).
- When he dishes out at least two assists in a game, the team is 7-3.

# RYRD CARFFR STATISTICS

		LIN JIAIIJ																	
Year	G-GS	MinAvg.	FG-FGA	Pct.	3P-3PA	Pct.	FT-FTA	Pct.	OR	DR	Reb	Avg.	PF-D	AT	TO	BS	ST	Pts	Avg.
22-23	4-0	40-10.0	7-13	.538	2-7	.286	1-2	.500	0	2	2	0.5	3-0	6	4	0	2	17	4.3
<u>23-24</u>	31-0	433-14.0	41-111	.369	19-68	.279	22-26	.846	12	68	80	2.6	40-0	29	27	19	25	123	4.0
TOTAL	35-0	473-13.5	48-124	.387	21-75	.280	23-28	.821	12	70	82	2.3	43-0	35	31	19	27	140	4.0

#### 2023-24 GAME-BY-GAME STATISTICS

-		-	// unit		-							
Opponent	GS	MP	FG	3FG	FT	O-D-R	PF	TP	Α	TO	S	B
CAL STATE FULLERTON		19	0-3	0-3	1-2	0-3-3	2	1	2	3	1	1
at Brigham Young		INJ										
LONG BEACH STATE		INJ										_
<u>vs. Saint Mary's</u>		11	1-3	0-2	0-0	0-2-2	2	2	4	0	1	1
<u>vs. Washington</u>		9	2-3	1-2	0-1	1-1-2	2	5	1	0	1	0
<u>vs. California</u>		13	0-4	0-4	4-4	0-3-3	1	4	0	1	0	0
POINT LOMA NAZARENE		7	1-3	1-3	0-0	0-1-1	1	3	0	0	0	0
at UC San Diego		INJ										
at Grand Canyon		9	1-4	0-2	0-0	1-2-3	2	2	0	1	2	0
UC IRVINE		9	0-1	0-1	2-2	0-0-0	2	2	0	1	2	0
SAINT KATHERINE		21	1-3	0-1	1-1	1-5-6	1	3	1	1	0	0
<u>STANFORD</u>		9	3-6	2-4	0-0	0-2-2	3	8	0	1	2	0
at Gonzaga		23	4-8	1-4	0-0	0-4-4	1	9	0	1	1	0
FRESNO STATE		8	1-1	1-1	0-0	0-2-2	0	3	2	1	0	1
UNLV		16	2-3	1-2	2-2	0-4-4	0	7	0	1	0	1
at San Jose State		13	0-1	0-0	0-0	0-3-3	2	0	0	0	0	0
at New Mexico		19	5-9	3-4	0-1	0-3-3	4	13	0	0	2	0
NEVADA		20	2-7	1-4	2-2	1-2-3	1	7	0	3	1	2
at Boise State		11	0-4	0-3	4-4	0-1-1	2	4	0	2	1	0
WYOMING		11	1-2	0-1	1-1	0-1-1	0	3	2	0	1	0
at Colorado State		23	4-6	1-2	0-0	0-2-2	2	9	2	0	1	1
UTAH STATE		14	0-1	0-0	0-0	1-3-4	1	0	0	1	0	1
at Air Force		14	1-5	1-5	0-0	1-0-1	1	3	0	0	1	0
<u>at Nevada</u>		15	0-2	0-2	0-0	0-2-2	2	0	0	0	1	0
COLORADO STATE		10	1-2	1-2	2-2	0-1-1	0	5	0	1	1	0
NEW MEXICO		17	1-2	1-1	0-0	0-2-2	1	3	6	3	1	4
<u>at Utah State</u>		20	4-7	1-3	1-2	1-2-3	2	10	2	1	2	0
at Fresno State		12	1-3	1-2	0-0	0-3-3	0	3	0	1	0	1
SAN JOSE STATE		16	2-4	0-1	2-2	0-4-4	0	6	2	1	2	0
<u>at UNLV</u>		17	1-3	1-2	0-0	1-1-2	1	3	1	0	0	1
BOISE STATE		17	1-5	0-3	0-0	3-2-5	0	2	2	1	1	0
<u>at UNLV</u>		14	1-3	1-2	0-0	0-0-0	2	3	1	0	0	2
<u>vs. Utah State</u>		8	0-1	0-1	0-0	0-2-2	0	0	0	1	0	0
vs. New Mexico		13	0-2	0-1	0-0	1-5-6	2	0	1	1	0	3

2023-	24 Season		Career	
Category	Games	SDSU W/L	Games	SDSU W/L
Double-Figure Scoring	2	0-2	2	0-2
15-Point Games	0	0-0	0	0-0
Led SDSU in Scoring	0	0-0	0	0-0
Led SDSU in Rebounding	0	0-0	0	0-0
Led SDSU in Assists	2	2-0	2	2-0
Multiple Three-Pointers	2	1-1	3	2-1
One Turnover or Less	26	18-8	29	21-8

Consecutive Games	Current	Long
Consecutive Games Played	26	26*
Without Fouling Out	35	35*
Scoring A Point	-	12
At Least One Three-Pointer	-	4
One Turnover or Less	8	13
* - Denotes an active streak		

**Points** Season

#### Rebounds

1 at Fresno State (2/24/24) Season 1 at Air Force (2/6/24) 1 vs. Saint Katherine (12/19/23)

<u>Assists</u> Season

**Field Goals** Season

Field Goals Attempted Season 2 vs. Saint Katherine (12/19/23)

**Three-Point Field Goals** Season

**Three-Point FG Attempted** Season 3 vs. Saint Katherine (12/19/23)

Free Throws Season

**Free Throws Attempted** Season

**Steals** 

Season

**Blocked Shots** Season

**Minutes Played** Season 8:59 vs. Saint Katherine (12/19/23)



# 24 • RYAN SCHWARZ

# GUARD • 6-1 • 175 • JUNIOR - HS ORINDA, CALIF. (MIRAMONTE HIGH)

SDSU Record: 5-0 (1.000) MW Record: 3-0 (1.000)

# Quick Hits

A non-scholarship player who has been a member of the program since the start of the 2021-22 season as a student manager.

# As a Junior (2023-24 Season)

- Made his college debut in two minutes of action vs. Cal State Fullerton (11/6). ٠ •
  - Grabbed his first career rebound in nine minutes against Saint Katherine (12/19).
  - Played for two minutes vs. Fresno State (1/3).
  - Grabbed a rebound in a minute of action at Air Force (2/6).
  - Recorded a rebound in two minutes at Fresno State (2/24)

## **High School**

•

•

•

- A 2021 graduate of Miramonte High School in Orinda, Calif.
- A three-year letterwinner who, as a senior, earned first-team All-Diablo Athletic League (DAL) • honors and was named the team's most inspirational player.
- In his junior season, he garnered the squads most improved player award and second-team All-DAL • designation.
- In each of his four years at Miramonte High, he participated in Boys Team Charity, a volunteer service organization dedicated to developing an altruistic spirit in young men through active participation in philanthropic projects in their communities.
- Chose San Diego State over UC Santa Cruz and Cal Lutheran among others.

#### 2023-24 GAME-BY-GAME STATISTICS

Opponent	GS	MP	FG	3FG	FT	O-D-R	PF	TP	A	T0	S	B
CAL STATE FULLERTON		2	0-0	0-0	0-0	0-0-0	0	0	0	0	0	0
at Brigham Young		DNP										
LONG BEACH STATE		INJ										_
<u>vs. Saint Mary's</u>		INJ										
<u>vs. Washington</u>		INJ										
<u>vs. California</u>		INJ										
POINT LOMA NAZARENE		INJ										
at UC San Diego		INJ										_
at Grand Canyon		DNP										
UC IRVINE		DNP										
SAINT KATHERINE		9	0-3	0-2	0-0	0-1-1	0	0	0	3	0	0
STANFORD		DNP										
at Gonzaga		DNP										_
FRESNO STATE		2	0-0	0-0	0-0	0-0-0	0	0	0	0	0	0
UNLV		DNP										
at San Jose State		DNP										
at New Mexico		DNP										
NEVADA		DNP										
at Boise State		DNP										_
WYOMING		DNP										_
at Colorado State		DNP										_
UTAH STATE		DNP										_
at Air Force		1	0-1	0-1	0-0	0-1-1	0	0	0	0	0	0
at Nevada		DNT										_
COLORADO STATE		DNP										_
NEW MEXICO		DNP										_
at Utah State		DNP										_
at Fresno State		2	0-1	0-1	0-0	0-1-1	0	0	0	0	0	0
SAN JOSE STATE		DNP										_
at UNLV		DNP										_
BOISE STATE		DNP										_
at UNLV		DNP										_
vs. Utah State		DNP										_
vs. New Mexico		DNP										_
												_

2023-	24 Season		Career	
Category	Games	SDSU W/L	Games	SDSU W/L
Double-Figure Scoring	0	0-0	0	0-0
15-Point Games	0	0-0	0	0-0
Led SDSU in Scoring	0	0-0	0	0-0
Led SDSU in Rebounding	0	0-0	0	0-0
Led SDSU in Assists	0	0-0	0	0-0
Multiple Three-Pointers	0	0-0	0	0-0
One Turnover or Less	4	4-0	4	4-0

Consecutive Games	Current	Long
Consecutive Games Played	-	ī
Without Fouling Out	5	5*
Scoring A Point	-	
At Least One Three-Pointer	-	
One Turnover or Less	3	3*
* - Denotes an active streak		

SCHWARZ CAREER STATISTICS																			
Year	G-GS	MinAvg.	FG-FGA	Pct.	3P-3PA	Pct.	FT-FTA	Pct.	OR	DR	Reb	Avg.	PF-D	AT	TO	BS	ST	Pts	Avg.
23-24	5-0	16-3.2	0-5	.000	0-4	.000	0-0	.000	0	3	3	0.6	0-0	0	3	0	0	0	0.0

# SEASON HIGHS

-			
שו	٥i	<b>H</b> 1	r
	UI	ш	E

ruins	
Season	16 vs. Washington (11/19/23)
Career	16 vs. Washington (11/19/23)
Reboun	lds 🛛
Season	8 vs. Washington (11/19/23)
Career	8 vs. Washington (11/9/23)
	8 vs. Occidental (12/2/22)

Season	3 vs. Saint Katherine (12/19/23)
Career	3 vs. Saint Katherine (12/19/23)
	3 vs. Kennesaw State (12/12/22)
	3 vs. Occidental (12/2/22)

# **Field Goals**

Season	5 at UNLV (3/5/24)
	5 at UC San Diego (12/1/23)
Career	5 at UNLV (3/5/24)
	5 at UC San Diego (12/1/23)

#### **Field Goals Attempted**

10 at UNLV (3/5/24) Season 10 at UNLV (3/5/24) Career

## **Three-Point Field Goals**

Season	4 at UNLV (3/5/24)
Career	4 at UNLV (3/5/24)

#### **Three-Point FG Attempted**

Season	9 at UNLV (3/5/24)	
Career	9 at UNLV (3/5/24)	

## Free Throws

Season	6 vs. Long Beach State (11/14/23)
Career	6 vs. Long Beach State (11/14/23)

#### **Free Throws Attempted**

Season	6 vs. Washington (11/19/23)
	6 vs. Long Beach State (11/14/23)
Career	6 vs. Washington (11/19/23)
	6 vs. Long Beach State (11/14/23)
	-

# **Steals**

Season	4 at Brigham Young (11/10/23)
Career	4 at Brigham Young (11/10/23)

#### **Blocked Shots**

4 vs. Saint Mary's (11/17/23) Season 4 vs. Saint Mary's (11/17/23) Career

#### **Minutes Played**

35:23 vs. Washington (11/19/23) Season Career 35:23 vs. Washington (11/19/23)



# 25 • ELIJAH SAUNDERS

# FORWARD • 6-8 • 225 • SOPHOMORE - SQ PHOENIX, ARIZ. (SUNNYSLOPE HIGH)

SDSU Record: 37-13 (.740) MW Record: 17-8 (.680)

**Quick Hits** A four-star prospect by 247Sports.com who was ranked No. 115 at his position nationally and No. 23 at power forward and No. 8 in Arizona at the time of his signing.

# As a Sophomore (2023-24 Season)

- First career start vs. Cal State Fullerton (11/6) & established a then career-high w/ 9 points.
- Played a CH 25 minutes at Brigham Young (11/10) while dishing out a season-best two dimes. Versus Long Beach State (11/14) reached double figures for the first time w/ 11 points while setting a career high going 6-of-6 from the line.
  - Recorded a career high four blocks vs. Saint Mary's (11/17).
- Dropped a career high 16 points against Washington (11/19).
- Set career-highs in made baskets (5) and made 3-pointers (3) at UC San Diego (12/1).
- Matched a season-high with two assists vs. UC Irvine (12/9).
- Tied a career-high with three assists against Saint Katherine (12/19).
- Finished second on the team with five rebounds vs. Stanford (12/21).
- Grabbed five rebounds for the second straight game at Gonzaga (12/29).
- Scored seven points for the first time in his last four games against Fresno State (1/3).
- Led the team with two steals at San Jose State (1/9).
- Matched a career-high with three 3-pointers vs. Wyoming (1/23).
- Went on an individual 8-2 run to help pull away against New Mexico (2/16).
- Reached double figures with ten points vs. San Jose State (2/27).
- Led San Diego State with 14 points including a career-high four 3-pointers at UNLV (3/5).

#### As a Freshman (2022-23)

- Made his collegiate debut vs. Cal State Fullerton (11/7) playing nine minutes.
- Scored his first collegiate points vs. Occidental (12/2), also hauled in a game-best eight rebounds • and recorded three assists.
- In hitting his first two 3-ptrs of the year, set a season-best w/ 6 points vs. Kennesaw State • (12/12).

## **High School**

.

•

.

- A 2022 graduate of Sunnyslope High School in Phoenix, Arizona.
- As a senior, averaged 22.3 points, 8.4 rebounds, and 2.4 assists per game according to MaxPreps and had 11 double doubles.
- Physically is ready to play immediately and can score from all three levels.
- In three seasons at Sunnyslope, according to MaxPreps, his teams went 69-10, including 23-3 in league play & never finished worse than second place and won the 2021 6A state championship and 2021-22 6A Southwest title finishing ranked No. 6 in the state.
- The Arizona Republic honored him with inclusion on its All-Arizona team following both his junior and senior campaigns.
- Chose San Diego State over the likes of Miami, Notre Dame, South Carolina, St. John's and Virginia, and multiple teams in the Mountain West.

## Trending

- In career NCAA Tournament games, he is averaging 0.5 minutes per game.
- In Mountain West games this season, he averaged 6.3 points, 3.2 rebounds and 0.7 assists per
- Collected five of his 11 career blocks in two games (vs. Saint Mary's & Washington), including a career-high 4 vs. Saint Mary's (11/17).
- In 21 starts this season, is averaging 6.0 points, 4.3 rebounds while shooting 40.4 percent (46-of-114) vs. 0.9 points, 1.1 rebounds while shooting 27.8 percent (5-of-18) in 16 . games last season.
- 35 consecutive appearances, from vs. Connecticut-to-vs. New Mexico, is the longest such streak of his career.
- In a small sample size, when he grabs at least four rebounds, the team is 14-5.

# SAUNDERS CAREER STATISTICS

JAU	<b>IDEN2</b>	VANELN J		J															
Year	G-GS	MinAvg.	FG-FGA	Pct.	3P-3PA	Pct.	FT-FTA	Pct.	OR	DR	Reb	Avg.	PF-D	AT	TO	BS	ST	Pts	Avg.
22-23	16-0	92-6.1	5-18	.278	2-11	.182	2-6	.333	5	12	17	1.1	3-0	8	8	1	1	14	0.9
<u>23-24</u>	34-21	680-20.0	77-185	.416	36-112	.321	23-24	.958	38	88	126	3.7	62-0	29	27	10	17	213	6.3
TOTAL	50-21	773-15.5	82-203	.404	38-123	.309	25-30	.833	43	100	143	2.9	65-0	37	35	11	18	227	4.5

# 2023-24 GAME-BY-GAME STATISTICS

	2020	211	7		0/111			100				
Opponent	GS	MP	FG	3FG	FT	O-D-R	PF	TP	A	TO	S	B
CAL STATE FULLERTON	*	18	4-8	1-4	0-0	1-4-5	3	9	1	2	2	0
at Brigham Young	*	25	3-7	0-2	0-0	1-3-4	4	6	2	1	4	0
LONG BEACH STATE	*	25	2-7	1-4	6-6	2-4-6	3	11	0	1	0	0
<u>vs. Saint Mary's</u>	*	24	2-3	0-1	0-0	2-3-5	3	4	0	2	0	4
vs. Washington	*	35	4-8	3-3	5-6	3-5-8	2	16	1	1	1	1
vs. California	*	30	2-6	1-3	2-2	1-4-5	4	7	2	0	0	0
POINT LOMA NAZAREN		22	2-6	0-2	0-0	2-2-4	0	4	2	0	0	0
at UC San Diego	*	31	5-6	3-4	0-0	2-3-5	1	13	1	2	0	0
at Grand Canyon	*	23	2-7	1-3	0-0	1-1-2	3	5	0	0	0	0
UC IRVINE	*	20	3-6	1-3	0-0	1-3-4	3	7	2	2	0	0
SAINT KATHERINE	*	13	1-3	0-1	2-2	1-2-3	0	4	3	0	1	0
STANFORD	*	20	1-4	0-3	0-0	0-5-5	2	2	0	0	0	0
at Gonzaga	*	15	2-5	0-3	0-0	0-5-5	3	4	1	1	1	0
FRESNO STATE	*	21	3-7	1-4	0-0	1-3-4	2	7	1	1	1	0
UNLV	*	20	1-2	1-2	2-2	1-1-2	1	5	2	2	0	1
at San Jose State	*	13	1-5	0-3	0-0	0-5-5	1	2	1	2	2	0
at New Mexico	*	23	2-4	1-2	0-0	1-3-4	1	5	2	0	0	0
NEVADA	*	22	1-5	0-2	0-0	2-0-2	2	2	0	0	0	0
at Boise State	*	18	1-3	1-3	0-0	0-4-4	1	3	0	0	1	0
WYOMING	*	22	3-9	3-8	0-0	3-2-5	0	9	2	0	1	0
at Colorado State	*	18	1-3	0-2	0-0	3-0-3	2	2	1	4	1	0
UTAH STATE		14	3-5	2-4	0-0	0-1-1	1	8	0	0	0	0
at Air Force		12	1-2	1-2	4-4	2-0-2	3	7	1	1	0	1
<u>at Nevada</u>		13	2-3	0-1	2-2	1-2-3	2	6	0	0	0	0
COLORADO STATE		12	2-5	1-3	0-0	1-1-2	3	5	1	0	0	0
NEW MEXICO		19	5-8	2-4	0-0	0-3-3	3	12	0	3	0	0
at Utah State		19	2-6	1-4	0-0	1-4-5	2	5	0	0	0	0
at Fresno State		13	1-5	1-4	0-0	0-3-3	2	3	1	0	0	0
SAN JOSE STATE		22	4-7	2-4	0-0	1-1-2	0	10	0	0	0	0
at UNLV		27	5-10	4-9	0-0	3-3-6	1	14	0	2	1	2
BOISE STATE		18	3-5	3-4	0-0	0-2-2	1	9	0	0	0	0
at UNLV		17	0-5	0-4	0-0	0-2-2	0	0	0	0	1	0
vs. Utah State		17	1-5	1-5	0-0	0-2-2	2	3	0	0	0	1
vs. New Mexico		17	2-5	0-2	0-0	1-2-3	1	4	2	0	0	0

2023-	24 Season		Career	
Category	Games	SDSU W/L	Games	SDSU W/L
Double-Figure Scoring	6	5-1	6	5-1
15-Point Games	1	1-0	1	1-0
Led SDSU in Scoring	1	0-1	1	0-1
Led SDSU in Rebounding	0	0-0	1	1-0
Led SDSU in Assists	2	2-0	2	2-0
Multiple Three-Pointers	8	6-2	9	7-2
One Turnover or Less	25	17-8	40	29-11

Consecutive Games	Current	Long
Consecutive Games Played	35	35*
Without Fouling Out	51	51*
Scoring A Point	2	31
At Least One Three-Pointer	-	7
One Turnover or Less	4	13
* - Denotes an active streak		

Point: Season

Rebounds

9 vs. Saint Katherine (12/19/23) Season

6 at Air Force (2/6/24)

Assists 2 vs. Long Beach State (11/14/23) Season

**Field Goals** 

3 at Air Force (2/6/24) Season **Field Goals Attempted** 

4 vs. Saint Katherine (12/19/23) Season 4 vs. Long Beach State (11/14/23)

**Three-Point Field Goals** Season

#### Three-Point FG Attempted

1 vs. Fresno State (1/3/24) Season 1 at UC San Diego (12/1/23) 1 vs. Long Beach State (11/14/23)

#### Free Throws

1 vs. Utah State (3/15/24) Season 1 vs. San Jose State (2/27/24) 1 at Nevada (2/9/24) 1 vs. Utah State (2/3/24) 1 at Boise State (1/20/24) 1 vs. Fresno State (1/3/24) 1 vs. Cal State Fullerton (11/6/23)

# Free Throws Attempted

4 vs. Utah State (2/3/24) Season

Steals 3 vs. Long Beach State (11/14/23) Season

# **Blocked Shots**

3 vs. UC Irvine (12/9/23) Season

Minutes Played

16:44 vs. Colorado State (1/30/24) Season



# • MILES HEIDE (HIGH-dee)

# FORWARD • 6-10 • 224 • FRESHMAN - HS NORTH BEND, WASH. (MOUNT SI HIGH)

SDSU Record: 24-10 (.706) MW Record: 11-7 (.611)

# **Quick Hits**

.

#### Last name pronounced HIGH-dee A three-star prospect by 247Sports.com who was ranked No. 218 nationally and No. 32 at power forward and No. 3 in Washington.

# As a Freshman (2023-24 Season)

- Made his college debut vs. Cal State Fullerton (11/6) w/ three points and five boards.
- Notched his first career assists (2) and set season-high with 3 steals vs. Long Beach State (11/14).
- Set a season-high four points while getting his first college block vs. Saint Mary's (11/17). •
- Made his only attempt in a win over California (11/25).
- Put together his first career multi-block game against Point Loma Nazarene (11/27). •
  - Made multiple shots for the third time in his career at UC San Diego (12/1).
- Made his first career start and set a career-high with three blocks vs. UC Irvine (12/9). .
- Grabbed a career-high nine rebounds against Saint Katherine (12/19). •
- Led San Diego State with seven rebounds vs. Stanford (12/21).
- Set a career-high with five points against Fresno State (1/3). .
- Matched a career-high with five points at Boise State (1/20).
- Blocked a shot in consecutive games for the first time in his career at Boise State (1/20), vs. Wyoming (1/23), and at Colorado State (1/30).
- Scored a career-high six points on 3-of-3 shooting at Air Force (2/6).
- Blocked two shots in consecutive games at Fresno State (2/24) and vs. San Jose State (2/27). .

## **High School**

•

- A 2023 graduate of Mount Si High School in Snoqualmie, Washington.
  - As a senior, averaged 17.4 points (shooting 68.7 percent), 13.4 rebounds, 2.7 assists and 2.0 blocks per game according to MaxPreps and had 26 double doubles in 29 games.
- Named the 2022-23 4A KingCo Player of the Year. .
- In three seasons at Mount Si (not including 2020-21 due to the COVID-19 pandemic), according to MaxPreps, his teams went 76-9, including 44-1 in league play & won three 4A KingCo championships and won the 2020 4A state championship and was the state runner-up in 2022 and finished fourth in 2023.
- Chose San Diego State over offers from Brigham Young, Iowa, Washington State, and multiple teams in the Mountain West among others.

## Trending

- In Mountain West games this season, he averaged 2.1 points on 76.2% shooting (16-of-21) and 1.8 rebounds per game.
- Has scored in 22 of his first 34 games as an Aztec.
- In his last 31 games is shooting 67.4 percent (29-of-43) from the field, scoring 2.1 points & grabbing 2.3 boards.
- Has shot 100% from the field in 13 of the 22 games that he has scored in.

# 2023-24 GAME-BY-GAME STATISTICS

			// unit		07.01							
Opponent	GS	MP	FG	3FG	FT	O-D-R	PF	TP	A	TO	S	B
CAL STATE FULLERTON		9	1-1	0-0	1-2	3-2-5	1	3	0	2	0	0
<u>at Brigham Young</u>		8	0-0	0-0	0-0	0-1-1	2	0	0	1	1	0
LONG BEACH STATE		11	1-4	0-1	0-1	2-0-2	1	2	2	1	3	0
<u>vs. Saint Mary's</u>		16	2-2	0-0	0-1	2-2-4	2	4	0	0	0	1
vs. Washington		6	1-3	0-0	0-0	2-0-2	1	2	0	0	0	0
vs. California		6	1-1	0-0	0-0	0-0-0	0	2	0	0	0	0
POINT LOMA NAZARENI		9	2-2	0-0	0-0	0-1-1	2	4	0	1	0	2
at UC San Diego		13	2-3	0-1	0-0	0-1-1	0	4	1	0	0	0
at Grand Canyon		7	1-1	0-0	0-0	1-0-1	0	2	0	0	0	0
UC IRVINE	*	13	0-1	0-0	0-0	1-2-3	4	0	0	2	0	3
SAINT KATHERINE		12	2-4	0-0	0-0	5-4-9	0	4	0	0	0	0
<u>STANFORD</u>		17	0-2	0-0	0-0	4-3-7	1	0	0	0	0	1
<u>at Gonzaga</u>		7	1-1	0-0	0-0	1-1-2	1	2	0	1	0	0
FRESNO STATE		13	2-3	0-1	1-1	2-2-4	2	5	0	0	0	0
UNLV		5	0-0	0-0	0-0	1-1-2	2	0	0	0	1	1
at San Jose State		4	1-1	0-0	0-0	1-0-1	1	2	0	1	0	0
at New Mexico		4	1-1	0-0	0-2	1-1-2	1	2	0	0	0	0
NEVADA		6	0-0	0-0	0-0	0-0-0	1	0	0	0	0	0
at Boise State		7	2-3	0-0	1-2	0-0-0	1	5	0	0	0	1
WYOMING		5	0-0	0-0	0-0	0-1-1	4	0	0	0	0	1
at Colorado State		17	0-0	0-0	0-0	0-1-1	3	0	0	1	0	1
UTAH STATE		5	0-0	0-0	1-4	2-2-4	0	1	0	0	0	0
at Air Force		12	3-3	0-0	0-0	0-0-0	1	6	0	0	0	0
at Nevada		12	2-2	0-0	1-2	2-0-2	3	5	0	2	0	0
COLORADO STATE		10	0-0	0-0	0-0	1-0-1	2	0	0	1	0	0
NEW MEXICO		5	1-1	0-0	0-0	1-2-3	0	2	0	0	1	2
at Utah State		11	1-2	0-0	0-0	1-2-3	1	2	0	1	0	0
at Fresno State		12	0-2	0-0	0-0	2-3-5	1	0	0	0	0	2
SAN JOSE STATE		6	2-2	0-0	1-2	0-1-1	1	5	0	1	0	2
at UNLV		5	0-0	0-0	0-0	0-0-0	0	0	0	0	0	0
BOISE STATE		5	1-1	0-0	0-0	2-1-3	1	2	0	0	0	0
at UNLV		6	0-0	0-0	0-0	0-3-3	3	0	0	0	0	0
vs. Utah State		12	1-2	0-0	1-2	3-0-3	2	3	0	0	1	1
vs. New Mexico		3	0-0	0-0	0-0	0-1-1	1	0	0	0	0	0

# MISCELLANEOUS STATS/SAN DIEGO STATE RECORD

2023-2	24 Season		Career	
Category	Games	SDSU W/L	Games	SDSU W/L
Double-Figure Scoring	0	0-0	0	0-0
15-Point Games	0	0-0	0	0-0
Led SDSU in Scoring	0	0-0	0	0-0
Led SDSU in Rebounding	2	2-0	2	2-0
Led SDSU in Assists	0	0-0	0	0-0
Multiple Three-Pointers	0	0-0	0	0-0
One Turnover or Less	29	21-8	29	21-8

Consecutive Games	Current	Long
Consecutive Games Played	34	34*
Without Fouling Out	34	34*
Scoring A Point	-	7
At Least One Three-Pointer	-	
One Turnover or Less	9	12
* Donotos an activo stroak		

# **HEIDE CAREER STATISTICS**

Min.-Avg. G-GS Year 23-24 34-1 300-8.8

3P-3PA

0-3

Pct.

.000

Pct. .368

FT-FTA

7-19

OR DR 40 38

Reb

78

Avg.

2.3

PF-D AT 46-0 3 TO

15

BS ST 18 7

Avg. 2.0

Pts

69





# GAME 1 No. 17 San Diego State 83 Cal State Fullerton 57

Nov. 6, 2023 | San Diego, Calif. Viejas Arena | Att: 12,414

**SAN DIEGO** – Jaedon LeDee scored six of his career-high 27 points in the first three minutes of the second half and No. 17 San Diego State broke open a close game to beat Cal State Fullerton 83-57 in their season opener Monday night.

LeDee also pulled down 10 rebounds for SDSU, runner-up for last season's national title. Before the game, the school unveiled banners for being an NCAA finalist and for winning the Mountain West regular-season and tournament crowns. The Aztecs reached their first Final Four, beat Florida Atlantic 72-71 on Lamont Butler's buzzer-beater and then lost to UConn 76-59 in the championship game.

"It's great. I'm going to look at it every day and then go to work," coach Brian Dutcher said. "Step onto Steve Fisher Court and look at a Final Four banner. A lot of good stuff's happened here. And the crowd tonight, come on. The energy in the building was incredible. We feed off that. It's a fun place to play and a fun place to come watch a game. It was exciting."

Micah Parrish had five 3-pointers and scored 17 for SDSU, while newcomer Reese Waters added 15.

The Aztecs went on a 15-4 run after the Titans closed to 39-38 on Grayson Carper's 3 early in the second half. The spurt started when LeDee scored six straight points, including a coast-to-coast dunk and a 3-point play. Elijah Saunders had a steal and dunk, Parrish hit a 3 and Butler sank a jumper to make it 54-42.

The Aztecs say it's time to move on from last year's thrilling run through March Madness.

Dominic Brewton scored 13 for the Titans. Max Jones had 11 points and Donovan Oday added 10.

San Diego State lost five key players from last season's team, including leading scorer Matt Bradley and leading rebounder Nathan Mensah. Aztecs guard Darrion Trammell, the leading returning scorer, has been sidelined with a shoulder injury since early October.

SDSU is at former league rival BYU on Friday night, where the Aztecs are 4-30 overall but have split the last two games there.

Cal State F	ulle	rton FG	3FG	FT	R	F	TP	A	TO	S	В	MP
Lee	*	4-4	0-0	1-1	4	2	9	0	1	0	0	12
Square	*	0-0	0-0	2-2	3	4	2	0	0	0	0	11
Jones	*	4-18	3-9	0-0	8	3	11	1	6	1	0	30
Brewton	*	4-15	1-5	4-6	2	1	13	6	2	4	0	34
Carper	*	2-5	1-4	0-0	9	2	5	0	1	0	1	23
Kabamba		1-3	0-0	1-3	4	3	3	1	2	0	0	24
Oday		3-9	0-2	4-6	2	2	10	0	3	2	0	21
De Luna		1-1	0-0	0-0	2	1	2	0	1	0	1	14
Cooper		1-3	0-1	0-0	4	4	2	0	1	0	0	15
Robinson		0-3	0-3	0-0	0	0	0	1	1	0	0	13
Shipp		0-0	0-0	0-0	1	0	0	0	0	0	0	2
Williams		0-0	0-0	0-0	0	0	0	0	0	0	0	2
TEAM					3				0			
Totals		20-61	5-24	12-18	42	22	57	9	18	7	2	200
San Dieaa	Sto	ite FG	3FG	FT	R	F	TP	A	TO	s	В	MP
<u>San Diega</u> Parrish	Stc	<u>ite FG</u> 6-8	<b>3FG</b> 5-6	<b>FT</b> 0-2	<b>R</b> 6	<b>F</b>	<b>TP</b> 17	<b>A</b> 3	<b>TO</b>	<b>S</b> 4	<b>B</b> 0	
												21
Parrish	*	6-8	5-6	0-2	6	4	17	3	1	4	0	21 34
Parrish LeDee	*	6-8 8-12	5-6 1-3	0-2 10-15	6 10	4	17 27	3	1 2	4	0	21 34 18
Parrish LeDee Saunders	* * *	6-8 8-12 4-8	5-6 1-3 1-4	0-2 10-15 0-0	6 10 5	4	17 27 9	3	1 2 2	4 1 2	0 1 0	21 34 18 28
Parrish LeDee Saunders Butler Waters	* * *	6-8 8-12 4-8 3-9	5-6 1-3 1-4 0-3	0-2 10-15 0-0 2-2	6 10 5 4	4 1 3 4	17 27 9 8	3 1 1 7	1 2 2 2	4 1 2 1	0 1 0 1	21 34 18 28 34
Parrish LeDee Saunders Butler	* * *	6-8 8-12 4-8 3-9 5-13	5-6 1-3 1-4 0-3 2-5	0-2 10-15 0-0 2-2 3-3	6 10 5 4 3	4 1 3 4 0	17 27 9 8 15	3 1 1 7 3	1 2 2 2 1	4 1 2 1 2	0 1 0 1 0	21 34 18 28 34 19
Parrish LeDee Saunders Butler Waters Byrd	* * *	6-8 8-12 4-8 3-9 5-13 0-3	5-6 1-3 1-4 0-3 2-5 0-3	0-2 10-15 0-0 2-2 3-3 1-2	6 10 5 4 3 3	4 1 3 4 0 2	17 27 9 8 15 1	3 1 1 7 3 2	1 2 2 2 1 3	4 1 2 1 2 1	0 1 0 1 0 1	21 34 18 28 34 19 14
Parrish LeDee Saunders Butler Waters Byrd Davis	* * *	6-8 8-12 4-8 3-9 5-13 0-3 0-3	5-6 1-3 1-4 0-3 2-5 0-3 0-4	0-2 10-15 0-0 2-2 3-3 1-2 0-0	6 10 5 4 3 3 0	4 1 3 4 0 2 3	17 27 9 8 15 1 0	3 1 1 7 3 2 0	1 2 2 1 3 1	4 1 2 1 2 1 0	0 1 0 1 0 1 0	21 34 18 28 34 19 14 12
Parrish LeDee Saunders Butler Waters Byrd Davis Pal	* * *	6-8 8-12 4-8 3-9 5-13 0-3 0-3 0-4 1-3	5-6 1-3 1-4 0-3 2-5 0-3 0-4 0-2	0-2 10-15 0-0 2-2 3-3 1-2 0-0 1-1	6 10 5 4 3 3 0 1	4 1 3 4 0 2 3 1	17 27 9 8 15 1 0 3	3 1 1 7 3 2 0 1	1 2 2 1 3 1 0	4 1 2 1 2 1 0 0	0 1 0 1 0 1 0 1 0 2	21 34 18 28 34 19 14 12 9 7
Parrish LeDee Saunders Butler Waters Byrd Davis Pal Heide	* * *	6-8 8-12 4-8 3-9 5-13 0-3 0-3 0-4 1-3 1-1	5-6 1-3 1-4 0-3 2-5 0-3 0-4 0-2 0-0	0-2 10-15 0-0 2-2 3-3 1-2 0-0 1-1 1-2	6 10 5 4 3 3 0 1 5	4 1 3 4 0 2 3 1 1	17 27 9 8 15 1 0 3 3	3 1 7 3 2 0 1 0	1 2 2 1 3 1 0 2	4 1 2 1 2 1 0 0 0	0 1 0 1 0 1 0 2 0	21 34 18 28 34 19 14 12 9 7
Parrish LeDee Saunders Butler Waters Byrd Davis Pal Heide Johnson Jr.	* * *	6-8 8-12 4-8 3-9 5-13 0-3 0-3 0-4 1-3 1-1 0-0	5-6 1-3 1-4 0-3 2-5 0-3 0-4 0-2 0-0 0-0 0-0	0-2 10-15 0-0 2-2 3-3 1-2 0-0 1-1 1-2 0-0	6 10 5 4 3 3 0 1 5 2	4 1 3 4 0 2 3 1 1 1 2	17 27 9 8 15 1 0 3 3 0	3 1 7 3 2 0 1 0 0	1 2 2 1 3 1 0 2 0	4 1 2 1 2 1 0 0 0 0 1	0 1 0 1 0 1 0 2 0 0	21 34 18 28 34 19 14 12 9 7 7 2
Parrish LeDee Saunders Butler Waters Byrd Davis Pal Heide Johnson Jr. Schwarz	* * *	6-8 8-12 4-8 3-9 5-13 0-3 0-4 1-3 1-1 0-0 0-0	5-6 1-3 1-4 0-3 2-5 0-3 0-4 0-2 0-0 0-0 0-0 0-0 0-0	0-2 10-15 0-0 2-2 3-3 1-2 0-0 1-1 1-2 0-0 1-1 1-2 0-1 0-0	6 10 5 4 3 3 0 1 5 2 0	4 1 3 4 0 2 3 1 1 1 2 0	17 27 9 8 15 1 0 3 3 3 0 0	3 1 7 3 2 0 1 0 0 0 0 0	1 2 2 1 3 1 0 2 0 0 0	4 1 2 1 2 1 0 0 0 0 1 0	0 1 0 1 0 1 0 2 0 0 0 0	MP 21 34 18 28 34 19 14 12 9 7 7 2 2 2

Halftime: San Diego State 37, Cal State Fullerton 35. FG%: San Diego State 45.1, Cal State Fullerton 32.8. 3FG%: San Diego State 29.0, Cal State Fullerton 20.8. FT%: Cal State Fullerton 66.7, San Diego State 64.2. Officials: Bil Vinovich, Frank Harvey III, Janetta Graham. Technicals: Cooper, Cal State Fullerton.



# <u>GAME 2</u> Brigham Young 74 No. 17 San Diego State 65

Nov. 10, 2023 | Provo, Utah Marriott Center | Att.: 15,689

**PROVO, Utah** – Dallin Hall scored 16 of his 18 points in the second half to lead BYU to a 74-65 victory over No. 17 San Diego State on Friday night.

Jaxson Robinson, Richie Saunders and Fousseyni Traore each finished with 12 points for the Cougars and Traore grabbed a teamhigh eight rebounds as BYU earned just its fifth victory over an AP Top 25 opponent in coach Mark Pope's tenure.

Hall and Trevin Knell combined for three 3-pointers to fuel a 9-0 run that gave BYU a 57-50 lead with 5:30 left.

Micah Parrish cut the deficit to two on back-to-back baskets, but the Aztecs were unable to draw closer. Hall made a pair of free throws and followed with a pair of baskets to help boost BYU's lead to 66-57 with 2:34 remaining.

Hall, who is working his way back from a knee injury, played for 25 minutes.

Jaedon LeDee led San Diego State with 21 points and seven rebounds and Reese Waters chipped in 15 points.

Keeping BYU off the glass proved to be a chore for the Aztecs. The Cougars outrebounded San Diego State 42-32.

The Cougars missed 13 of their first 17 shots as they struggled to create a consistent rhythm against a stifling Aztec defense.

Once Robinson got going, however, San Diego State struggled to cool off the Cougars.

BYU took its first lead midway through the half, going up 17-15 on Robinson's 3-pointer that capped a 7-0 run. Robinson then made back-to-back baskets to fuel a 10-0 run that put the Cougars up 29-20.

The Aztecs went 5 1/2 minutes without making a basket late in the first half. They missed seven straight shots and committed four turnovers in that stretch.

BYU outscored San Diego 42-9 in bench points. Hall, Robinson, and Saunders — three of the Cougars' top four scorers — did not start. Hall and Robinson combined for six of BYU's 10 3-pointers.

The Aztecs were thin on bench depth because of injuries to rotation players Miles Byrd and Demarshay Johnson, Jr.

San Diego State: Prolonged scoring droughts and a lack of depth put the Aztecs in a tough position. San Diego State has some work to do to reach a similar level it enjoyed a season ago when it reached the national championship game.

San Diego State: Hosts Long Beach State on Tuesday.

San Diego	State	FG	3FG	FT	R	F	TP	A	TO	S	В	MP
Parrish	*	2-4	1-3	0-1	6	5	5	1	4	1	0	27
LeDee	*	9-16	0-3	3-5	7	1	21	1	3	1	1	32
Saunders	*	3-7	0-2	0-0	4	4	6	2	1	4	0	25
Butler	*	3-11	2-4	1-2	0	1	9	3	1	0	0	32
Waters	*	5-11	1-3	4-4	4	3	15	2	2	2	2	36
Heide		0-0	0-0	0-0	1	2	0	0	1	1	0	8
Pal		1-3	0-1	0-1	2	2	2	1	0	1	0	15
Trammell		3-6	1-2	0-0	1	0	7	0	1	1	0	22
Davis		0-0	0-0	0-0	0	0	0	0	0	0	0	4
TEAM					7				0			
Totals	2	6-58	5-18	8-13	32	18	65	10	13	11	3	200
Brigham Y	oung	FG	3FG	FT	R	F	TP	A	TO	S	В	MP
<mark>Brigham Y</mark> Waterman	<u>oung</u> *	<b>FG</b> 0-3	<b>3FG</b> 0-1	<b>FT</b> 0-0	<b>R</b> 5	<b>F</b> 5	<b>TP</b> 0	<b>A</b> 1	<b>TO</b>	<b>S</b> 0	<b>B</b> 0	<u>MP</u> 18
										-		
Waterman	*	0-3	0-1	0-0	5	5	0	1	1	0	0	18
<u>Waterman</u> Traore	*	0-3 5-9	0-1 0-0	0-0 2-2	5 8	5	0 12	1 4	1 2	0	0	18 30
Waterman Traore Stewart	* * *	0-3 5-9 1-4	0-1 0-0 1-3	0-0 2-2 0-0	5 8 2	5 1 2	0 12 3	1 4 0	1 2 3	0 0 0	0 1 0	18 30 15
<u>Waterman</u> Traore Stewart Johnson	* * *	0-3 5-9 1-4 4-11	0-1 0-0 1-3 2-5	0-0 2-2 0-0 0-2	5 8 2 7	5 1 2 2	0 12 3 10	1 4 0 2	1 2 3 2	0 0 0 0 0	0 1 0 0	18 30 15 33
Waterman Traore Stewart Johnson Knell Hall Khalifa	* * *	0-3 5-9 1-4 4-11 2-7	0-1 0-0 1-3 2-5 1-4	0-0 2-2 0-0 0-2 2-3	5 8 2 7 4	5 1 2 2 2	0 12 3 10 7	1 4 0 2 1	1 2 3 2 0	0 0 0 0 0 2	0 1 0 0 0	18 30 15 33 30
Waterman Traore Stewart Johnson Knell Hall	* * *	0-3 5-9 1-4 4-11 2-7 6-13	0-1 0-0 1-3 2-5 1-4 4-8	0-0 2-2 0-0 0-2 2-3 2-3	5 8 2 7 4 2	5 1 2 2 2 2 2	0 12 3 10 7 18	1 4 0 2 1 3	1 2 3 2 0 4	0 0 0 0 2 1	0 1 0 0 0 0	18 30 15 33 30 25
Waterman Traore Stewart Johnson Knell Hall Khalifa	* * *	0-3 5-9 1-4 4-11 2-7 6-13 0-0	0-1 0-0 1-3 2-5 1-4 4-8 0-0	0-0 2-2 0-0 0-2 2-3 2-3 0-0	5 8 2 7 4 2 0	5 1 2 2 2 2 2 2 2 2	0 12 3 10 7 18 0	1 4 0 2 1 3 0	1 2 3 2 0 4 0	0 0 0 0 2 1 0	0 1 0 0 0 0 0	18 30 15 33 30 25 5
Waterman Traore Stewart Johnson Knell Hall Khalifa Robinson	* * *	0-3 5-9 1-4 4-11 2-7 6-13 0-0 5-10	0-1 0-0 1-3 2-5 1-4 4-8 0-0 2-5	0-0 2-2 0-0 2-3 2-3 2-3 0-0 0-0	5 8 2 7 4 2 0 4	5 1 2 2 2 2 2 2 2 1	0 12 3 10 7 18 0 12	1 0 2 1 3 0 1	1 2 3 2 0 4 0 1	0 0 0 2 1 0 1	0 1 0 0 0 0 0 0 1	18 30 15 33 30 25 5 21
Waterman       Traore       Stewart       Johnson       Knell       Hall       Khalifa       Robinson       Saunders	* * *	0-3 5-9 1-4 4-11 2-7 6-13 0-0 5-10 3-4	0-1 0-0 1-3 2-5 1-4 4-8 0-0 2-5 0-1	0-0 2-2 0-0 2-3 2-3 2-3 0-0 0-0 6-6	5 8 2 7 4 2 0 4 3	5 1 2 2 2 2 2 2 1 1	0 12 3 10 7 18 0 12 12	1 4 0 2 1 3 0 1 1	1 2 3 2 0 4 0 1 0	0 0 0 2 1 0 1 1	0 1 0 0 0 0 0 0 1 0	18 30 15 33 30 25 5 5 21 21 22

Halftime: Brigham Young 33, San Diego State 28. FG%: San Diego State 44.8, Brigham Young 42.6. 3FG%: Brigham Young 37.0, San Diego State 27.8. FT%: Brigham Young 75.0, San Diego State 61.5. Officials: Kipp Kissinger, Keith Kimble, Brooks Wells. Technicals: None.



# GAME 3 San Diego State 88 Long Beach State 76

Nov. 14, 2023 | San Diego, Calif. Viejas Arena | Att.: 12,414

SAN DIEGO – Senior forward Jaedon LeDee matched his career-high with 27 points to lead the San Diego State Aztecs in an 88-76 win over Long Beach State on Tuesday evening at Steve Fisher Court at Viejas Arena.

LeDee also contributed 11 rebounds and three steals for the Aztecs who improve to 2-1 on the year. Reese Waters scored 15 points for the third time in as many games while shooting 5-of-10, including 3-of-6 from beyond the arc. Lamont Butler had 14 points and shot 5-for-10 (2-of- 6 from 3-point range) and 2-of 3-from the free throw line. Micah Parrish added 13 points also on 5-of-10 from the floor and Elijah Saunders set a career-best with 11 points and pulled down six rebounds. Each of the aforementioned five players started the game and the contest marked the first time all five SDSU starters reached double digits in the scoring column since Feb. 16, 2020, when the Aztecs won 72-55 at Boise State.

SDSU won its 36th straight game against a current Big West school. In addition, SDSU defeated Long Beach State for the 16th time in the last 17 meeting between these programs, regardless of location, and for the eighth straight time.

San Diego State got the first bucket of the contest, a LeDee layup just 16 second in, and never trailed in the game for the second time in three games this season. SDSU used a 10-0 run over 2:08 of the first half to turn a 15-12 lead into a 25-12 advantage with 10:36 to play before intermission and took a 47-39 lead into the break.

The Beach (1-2) which were led in scoring by Marcus Tsohonis, who finished with 17 points, cut the lead to three twice early in the second half. But the Aztecs put together a 12-2 run midway through the half to go up 78-63 and never looked back in the 12 point victory.

San Diego State returns to action on Friday, when it plays Saint Mary's College in it's opening game at the Continental Tire Main Event in Las Vegas.

Long Bead	ı Sta	ite FG	3FG	FT	R	F	TP	A	TO	S	B	MP
L. Traore	*	3-6	0-0	0-0	4	5	6	0	1	0	0	21
A. Traore	*	4-4	0-0	6-9	6	4	14	8	3	1	2	30
Tsohonis	*	7-17	3-7	0-0	5	4	17	0	3	1	0	33
Silva	*	0-1	0-0	2-3	1	1	2	2	1	2	0	20
Jones	*	3-6	2-5	2-3	1	5	10	0	2	2	2	16
Stroud		1-1	1-1	0-0	2	3	2	0	3	1	0	21
Thompson		3-7	0-3	0-0	0	1	6	0	3	3	0	24
George		5-10	0-0	5-5	3	1	15	0	1	1	0	29
Lewis		1-1	1-1	0-0	0	1	3	0	1	1	0	7
TEAM					2				0			
Totals		27-54	7-17	15-20	24	25	76	10	18	12	4	200
San Dieao	Sto	ite FG	3FG	FT	R	F	TP	A	TO	s	В	MP
<u>San Diego</u> Parrish	Sto	i <u>te FG</u> 5-10	3FG 1-4	<b>FT</b> 2-4	<b>R</b> 5	<b>F</b>	<b>TP</b> 13	<b>A</b> 2	<b>TO</b>	<b>S</b> 2	<b>B</b> 2	<u>MP</u> 36
						-					-	
Parrish	*	5-10	1-4	2-4	5	1	13	2	0	2	2	36
Parrish LeDee	*	5-10 8-12	1-4 1-1	2-4 10-10	5 11	1	13 27	2 2	0 4	2	2	36 34
Parrish LeDee Saunders	* * *	5-10 8-12 2-7	1-4 1-1 1-4	2-4 10-10 6-6	5 11 6	1 3 3	13 27 11	2 2 0	0 4 1	2 3 0	2 0 0	36 34 25
Parrish LeDee Saunders Butler	* * * *	5-10 8-12 2-7 5-10	1-4 1-1 1-4 2-6	2-4 10-10 6-6 2-3	5 11 6 2	1 3 3 2	13 27 11 14	2 2 0 4	0 4 1 3	2 3 0 1	2 0 0 1	36 34 25 34
Parrish LeDee Saunders Butler Waters	* * * *	5-10 8-12 2-7 5-10 5-10	1-4 1-1 1-4 2-6 3-6	2-4 10-10 6-6 2-3 2-2	5 11 6 2 2	1 3 3 2 4	13 27 11 14 15	2 2 0 4 1	0 4 1 3 1	2 3 0 1 0	2 0 0 1 0	36 34 25 34 22
Parrish LeDee Saunders Butler Waters Trammell	* * * *	5-10 8-12 2-7 5-10 5-10 1-3	1-4 1-1 1-4 2-6 3-6 1-2	2-4 10-10 6-6 2-3 2-2 1-4	5 11 6 2 2 2 2	1 3 3 2 4 2	13 27 11 14 15 4	2 2 0 4 1 6	0 4 1 3 1 3	2 3 0 1 0 2	2 0 0 1 0 0	36 34 25 34 22 22 24
Parrish LeDee Saunders Butler Waters Trammell Pal	* * * *	5-10 8-12 2-7 5-10 5-10 1-3 1-1	1-4 1-1 2-6 3-6 1-2 0-0	2-4 10-10 6-6 2-3 2-2 1-4 0-0	5 11 6 2 2 2 2 2 2 2	1 3 3 2 4 2 3	13 27 11 14 15 4 2	2 2 0 4 1 6 3	0 4 1 3 1 3 1	2 3 0 1 0 2 0	2 0 1 0 0 0 0	36 34 25 34 22 24 10
Parrish LeDee Saunders Butler Waters Trammell Pal Heide	* * * *	5-10 8-12 2-7 5-10 5-10 1-3 1-1 1-4	1-4 1-1 2-6 3-6 1-2 0-0 0-1	2-4 10-10 6-6 2-3 2-2 1-4 0-0 0-1	5 11 6 2 2 2 2 2 2 2 2 2	1 3 3 2 4 2 3 1	13 27 11 14 15 4 2 2	2 2 0 4 1 6 3 2	0 4 1 3 1 3 1 1 1	2 3 0 1 0 2 0 3	2 0 1 0 0 0 0 0	36 34 25 34 22 24 10 11

Halftime: San Diego State 47, Long Beach State 35. FG%: Long Beach State 50.0, San Diego State 48.3. 3FG%: Long Beach State 41.2, San Diego State 37.5. FT%: San Diego State 76.7, Long Beach State 75.0. Officials: Eric Curry, Robert Lehigh, De Selle Dean. Technicals: None.



# <u>GAME 4</u> San Diego State 79 Saint Mary's 54

Nov. 17, 2023 | Las Vegas, Nev. T-Mobile Arena | Att.: 2,307

LAS VEGAS – Jaedon LeDee scored 25 points as San Diego State beat Saint Mary's 79-54 in the Main Event at T-Mobile Arena on Friday night.

LeDee added eight rebounds for the Aztecs (3-1). Reese Waters shot 7 for 9, including 3 for 4 from beyond the arc to add 19 points. Micah Parrish shot 2 for 7 (1 for 3 from 3-point range) and 6 of 7 from the free throw line to finish with 11 points.

Mitchell Saxen led the Gaels (2-2) in scoring, finishing with 16 points, eight rebounds and two blocks. Joshua Jefferson added 12 points and four assists. Aidan Mahaney also had eight points.



# <u>GAME 5</u> San Diego State 100 Washington 97 (OT)

Nov. 19, 2023 | Las Vegas, Nev. T-Mobile Arena | Att.: 2,064

LAS VEGAS – Jaedon LeDee scored a career-high 34 points - 10 after regulation - and grabbed 17 rebounds to help San Diego State beat Washington 100-97 in overtime Sunday night and win the Continental Tire Main Event championship.

2023-24 RECAPS AND BOX SCORES

Elijah Saunders made 3 of 3 from 3-point range and scored 16 points for San Diego State (4-1). Micah Parrish added 15 points and Reese Waters 13.

Keion Brooks Jr. scored eight of his 22 points in overtime, Sahvir Wheeler finished with 19 points and six assists, and Moses Wood added 18 points for Washington (3-2). Paul Mulcahy had 11 points and tied his career-high with 13 of the Huskies' 27 assists - their most since recording 30 against California on February 10, 2011.

LeDee made two free throws with 1:17 to play and hit layup with 36 seconds left gave the Aztecs the lead for good at 98-97. Waters made two free throws to cap the scoring with 9 seconds left and Moses Wood missed a potential tying 3-point shot as time expired.

Wheeler made a layup with 50 seconds left in regulation, Mulcahy also made a layup and Wheeler followed with a third that trimmed Washington's deficit to 85-84 with 7 seconds left. After a tie-up on the inbounds, Washington gained possession, threw the ball in to Mulcahy, who drove into the lane and drew a foul on a fadeaway with 1.0 seconds left. The grad transfer from Rutgers missed the first of two free throws but made the second to force overtime.

San Diego State plays California at the SoCal Showcase on Saturday and Washington is off until the Huskies play host to UC San Diego on Nov. 28.



# GAME 6 San Diego State 76 California 67 (OT)

Nov. 25, 2023 | San Juan Capistano, Calif. The Pavilion | Att.: 2,293

SAN JUAN CAPISTRANO, Calif. – Jaedon Ledee knocked down a pair of jumpers and Reese Waters was 4-for-4 from the line in overtime and San Diego State hit 9-of-10 free-throw attempts in overtime as the Aztecs beat California 76-67 in the SoCal Showcase Saturday in San Juan Capistrano.

San Diego State is now 8-6 all-time against the Golden Bears and 3-0 in games played on a neutral court this season. The Aztecs (5-1) entered the game after winning the 2023 Continental Main Event tournament while Cal (2-5) lost both of its games at the SoCal Classic tournament.

Ledee hit two free throws with 6:15 left to take a 63-54 lead but did not score again in regulation. Rodney Brown Jr. hit back-to-back 3-pointers and Fardaws Aimaq hit 3 of 4 from the line to tie the game with 1:42 left and force overtime.

Waters hit 6 of 11 from the field, including 2 of 3 from long range, and was 10-for-10 from the line to lead the Aztecs with 24 points. Ledee added 19 points, going 7 of 10 from the line. The Aztecs collectively were 31 of 37 from the line (83.8%).

Jaylon Tyson hit 9 of 21 from the field, including 2 of 10 from distance, to lead the Golden Bears with 23 points before fouling out of the game. Aimaq had a double-double, scoring 14 points and grabbing 18 rebounds.

San Diego State plays host to Point Loma Nazarene Monday. Cal will look to snap a four-game losing streak when it plays host to Santa Clara December 2.

Saint Mary's		3FG	FT	R	F	TP	A	TO	S	B	MP
Jenerson	* 5-11	0-4	2-2	5	3	12	4	3	1	1	23
Saxen	* 7-13	0-0	2-5	8	3	16	0	0	1	2	30
Multionons	* 0-5	0-3	0-0	2	1	0	0	1	0	0	17
mananey	* 3-12	2-5	0-1	1	3	8	1	0	0	0	37
Ducas	* 2-7	2-5	1-2	4	2	1	1	0	0	0	26
Wessels	0-1	0-0	0-0	0	2	0	0	1	0	0	8
Forbes	0-1	0-0	0-2	3	1	0	0	1	0	0	10
Barrett	2-4	1-2	0-0	4	1	5	0	0	0	0	21
Howell	0-4	0-3	1-2	0	1	1	2	1	0	0	14
Ross	1-1	0-0	0-0	2	0	2	1	1	1	0	9
Bennett	0-1	0-1	0-0	0	0	0	1	0	0	0	3
Hawke	1-1	1-1	0-0	0	0	3	0	0	0	0	1
TEAM				4				2			
Totals	21-61	6-24	6-14	33	17	54	10	10	3	3	200
San Diego S		3FG	FT	R	F	TP	A	TO	S	B	MP
Parrish	* 2-7	1-3	6-7	5	1	11	4	1	1	1	31
Parrish LeDee	* <u>2-7</u> * 10-17	1-3 1-2	6-7 4-5	5 8	1	11 25	4 2	1	1 2	1	31 36
Parrish LeDee Saunders	* <u>2-7</u> * 10-17 * <u>2-3</u>	1-3 1-2 0-1	6-7 4-5 0-0	5 8 5	1 2 3	11 25 4	4 2 0	1 1 2	1 2 0	1 0 4	31 36 24
Parrish LeDee Saunders Butler	* <u>2-7</u> * <u>10-17</u> * <u>2-3</u> * <u>3-8</u>	1-3 1-2 0-1 0-0	6-7 4-5 0-0 2-5	5 8 5 3	1 2 3 2	11 25 4 8	4 2 0 3	1 1 2 1	1 2 0	1 0 4 0	31 36 24 23
Parrish LeDee Saunders Butler Waters	* <u>2-7</u> * <u>10-17</u> * <u>2-3</u> * <u>3-8</u> * 7-9	1-3 1-2 0-1 0-0 3-4	6-7 4-5 0-0 2-5 2-2	5 8 5 3 4	1 2 3 2 1	11 25 4 8 4	4 2 0 3 4	1 1 2 1 0	1 2 0 0 0	1 0 4 0 0	31 36 24 23 32
Parrish LeDee Saunders Butler Waters Trammell	* 2-7 * 10-17 * 2-3 * 3-8 * 7-9 1-4	1-3 1-2 0-1 0-0 3-4 1-2	6-7 4-5 0-0 2-5 2-2 1-3	5 8 5 3 4 2	1 2 3 2 1 1	11 25 4 8 4 4 4	4 2 0 3 4 4	1 1 2 1 0 0	1 2 0 0 0 0	1 0 4 0 0 0	31 36 24 23 32 19
Parrish LeDee Saunders Butler Waters Trammell Heide	* 2-7 * 10-17 * 2-3 * 3-8 * 7-9 1-4 2-2	1-3 1-2 0-1 0-0 3-4 1-2 0-0	6-7 4-5 0-0 2-5 2-2 1-3 0-1	5 8 5 3 4 2 4	1 2 3 2 1 1 2	11 25 4 8 4 4 4 4 4	4 2 0 3 4 4 4 0	1 1 2 1 0 0 0	1 2 0 0 0 0 0 0	1 0 4 0 0 0 1	31 36 24 23 32 19 16
Parrish LeDee Saunders Butler Waters Trammell Heide Pal	* 2-7 * 10-17 * 2-3 * 3-8 * 3-8 * 7-9 1-4 2-2 1-3	1-3 1-2 0-1 0-0 3-4 1-2 0-0 0-0	6-7 4-5 0-0 2-5 2-2 1-3 0-1 0-0	5 8 5 3 4 2 4 2	1 2 3 2 1 1 2 0	11 25 4 8 4 4 4 4 4 2	4 2 0 3 4 4 4 0 0	1 2 1 0 0 0 0	1 2 0 0 0 0 0 0 0	1 0 4 0 0 0 1 0	31 36 24 23 32 19 16 4
Parrish LeDee Saunders Butler Waters Trammell Heide Pal Byrd	* 2-7 * 10-17 * 2-3 * 3-8 * 3-8 * 7-9 1-4 2-2 1-3 1-3	1-3 1-2 0-1 0-0 3-4 1-2 0-0 0-0 0-0 0-2	6-7 4-5 0-0 2-5 2-2 1-3 0-1 0-0 0-0	5 8 5 3 4 2 4 2 4 2 2 2	1 2 3 2 1 1 2 0 2	11 25 4 8 4 4 4 4 2 2	4 2 0 3 4 4 4 0 0 0 4	1 1 2 1 0 0 0 0 0 0	1 2 0 0 0 0 0 0 0 1	1 0 4 0 0 0 1 1 0	31 36 24 23 32 19 16 4 11
Parrish LeDee Saunders Butler Waters Trammell Heide Pal Byrd Alger	* 2-7 * 10-17 * 2-3 * 3-8 * 3-8 * 7-9 1-4 2-2 1-3 1-3 0-0	1-3 1-2 0-1 0-0 3-4 1-2 0-0 0-0 0-0 0-2 0-0	6-7 4-5 0-0 2-5 2-2 1-3 0-1 0-0 0-0 0-0 0-0	5 8 5 3 4 2 4 2 2 2 0	1 2 3 2 1 1 2 0 2 0 2 0	11 25 4 8 4 4 4 4 2 2 0	4 0 3 4 4 0 0 0 4 0	1 1 2 1 0 0 0 0 0 0 1	1 2 0 0 0 0 0 0 0 1 0	1 0 4 0 0 0 1 0 1 0	31 36 24 23 32 19 16 4 11
Parrish LeDee Saunders Butler Waters Trammell Heide Pal Byrd Alger Lawin	* 2-7 * 10-17 * 2-3 * 3-8 * 7-9 1-4 2-2 1-3 1-3 0-0 0-0	1-3 1-2 0-1 0-0 3-4 1-2 0-0 0-0 0-0 0-2 0-0 0-0 0-0	6-7 4-5 0-0 2-5 2-2 1-3 0-1 0-0 0-0 0-0 0-0 0-0	5 8 5 3 4 2 4 2 2 2 0 0	1 2 3 2 1 1 2 0 2 0 0 0	11 25 4 8 4 4 4 4 2 2 0 0 0	4 2 3 4 4 0 0 0 4 0 0 0	1 1 0 0 0 0 0 0 1 0	1 2 0 0 0 0 0 0 1 0 0 0	1 0 4 0 0 0 1 1 0 1 0 0	31 36 24 23 32 19 16 4 11 1 1 1
Parrish LeDee Saunders Butler Waters Trammell Heide Pal Byrd Alger Lawin Davis	* 2-7 * 10-17 * 2-3 * 3-8 * 3-8 * 7-9 1-4 2-2 1-3 1-3 0-0	1-3 1-2 0-1 0-0 3-4 1-2 0-0 0-0 0-0 0-2 0-0	6-7 4-5 0-0 2-5 2-2 1-3 0-1 0-0 0-0 0-0 0-0	5 8 5 3 4 2 4 2 2 2 0 0 0 0	1 2 3 2 1 1 2 0 2 0 2 0	11 25 4 8 4 4 4 4 2 2 0	4 0 3 4 4 0 0 0 4 0	1 1 2 1 0 0 0 0 0 0 1 0 0 0 0 0 0 0 0 0 0 0 0 0	1 2 0 0 0 0 0 0 0 1 0	1 0 4 0 0 0 1 0 1 0	31 36 24 23 32 19 16 4 11
Parrish LeDee Saunders Butler Waters Trammell Heide Pal Byrd Alger Lawin Davis TEAM	* 2-7 * 10-17 * 2-3 * 3-8 * 7-9 1-4 2-2 1-3 1-3 0-0 0-0 0-0	1-3 1-2 0-1 0-0 3-4 1-2 0-0 0-0 0-0 0-2 0-0 0-0 0-0 0	6-7 4-5 0-0 2-5 2-2 1-3 0-1 0-0 0-0 0-0 0-0 0-0 0-0	5 8 5 3 4 2 4 2 2 2 0 0 0 0 5	1 2 3 2 1 1 2 0 2 0 0 0 0 0	11 25 4 8 4 4 4 2 2 0 0 0 0	4 2 3 4 4 0 0 4 0 0 0 0 0	1 1 2 0 0 0 0 0 0 1 0 0 1 0 0 2	1 2 0 0 0 0 0 0 0 1 0 0 0 0 0 0 0 0 0 0 0 0 0	1 0 4 0 0 0 1 1 0 1 0 0 0	31 36 24 23 32 19 16 4 11 1 1 1
Parrish LeDee Saunders Butler Waters Trammell Heide Pal Byrd Alger Lawin Davis	* 2-7 * 10-17 * 2-3 * 3-8 * 7-9 1-4 2-2 1-3 1-3 0-0 0-0	1-3 1-2 0-1 0-0 3-4 1-2 0-0 0-0 0-0 0-2 0-0 0-0 0-0 0	6-7 4-5 0-0 2-5 2-2 1-3 0-1 0-0 0-0 0-0 0-0 0-0	5 8 5 3 4 2 4 2 2 2 0 0 0 0	1 2 3 2 1 1 2 0 2 0 0 0	11 25 4 8 4 4 4 4 2 2 0 0 0	4 2 3 4 4 0 0 0 4 0 0 0	1 1 2 1 0 0 0 0 0 0 1 0 0 0 0 0 0 0 0 0 0 0 0 0	1 2 0 0 0 0 0 0 1 0 0 0	1 0 4 0 0 0 1 1 0 1 0 0	31 36 24 23 32 19 16 4 11 1 1 1

Officials: Tony Padilla, Ray Natili, Michael Irving. Technicals: Heide, San Diego State; Waters,

San Diego State

Washina FG 3FG Brooks Jr 9-15 1-4 3-3 Wood 7-15 4-11 0-0 Kepnar 4-6 0-0 2.2 Wheele 8-13 2-5 1-1 19 42 0-0 5-8 39 Mulcahy 3-9 Johnsor 0-3 3-3 3-8 0-0 4-4 Meah 2-2 14 Holland 0-0 0-0 0-0 **Breidenbach** 0-0 0-0 0-0 TEAM 36-68 7-23 18-21 35 27 97 27 13 7 2 225 Totals San Diego State FG 3FG F Parrish 4.7 2-4 5-5 0-1 14-18 LeDee 10-20 17 41 34 Saunder 4-8 3-3 5-6 16 35 Butler 1-3 0-3 32 Waters 3-11 1-5 6-6 37 1-2 Pal 2-5 0-0 8 Tramme 0-0 20 1-4 1-5

 TEAM
 5
 1

 Totals
 30-69
 9-22
 31-41
 42
 19
 100
 19
 8
 10
 4
 225

Λ

<u>Byrd</u>

Heide

2-3 1-2 0-1

1-3

0-0 0-0

Halftime: San Diego State 43, Washington 40. FG%: Washington 52.9, San Diego State 43.5. 3FG%: San Diego State 40.9, Washington 30.4. FT%: Washington 85.7, San Diego State 75.6. Officials: Tony Padilla, Ray Natili, Michael Irving. Technicals: None.

<u>California</u>		FG	3FG	FT	R	F	TP	A	TO	S	B	MP
Bowser	*	0-2	0-2	0-0	6	1	0	0	0	0	0	17
Newell	*	4-12	2-7	1-2	8	3	11	0	4	1	0	34
Aimaq	*	4-11	1-1	5-9	18	3	14	1	1	0	1	39
Cone	*	2-14	1-9	3-3	6	2	8	5	2	1	0	42
Tyson	*	9-21	2-10	3-4	5	5	23	1	4	0	0	41
Brown Jr.		3-4	3-3	0-0	3	2	9	0	1	1	0	25
Larson		1-4	0-2	0-0	3	4	2	0	0	0	0	11
Pavlovic		0-0	0-0	0-0	0	1	0	0	0	0	0	1
<u>Okafor</u>		0-0	0-0	0-0	0	2	0	0	0	0	0	6
Robinson		0-4	0-4	0-0	2	2	0	0	0	0	0	9
TEAM					1				2			
Totals		23-72	9-38	12-18	52	26	67	7	14	3	1	225
<u>San Diego</u>	Sta	te FG	3FG	FT	R	F	TP	A	то	s	B	MP
<u>San Diego</u> Parrish	Sta *	te FG 3-9	<b>3FG</b> 1-1	<b>FT</b> 1-3	<b>R</b> 3	<b>F</b> 3	<b>TP</b> 8	<b>A</b> 1	<b>TO</b> 0	<b>S</b> 2	<b>B</b> 0	<b>MP</b> 34
Parrish LeDee Saunders	*	3-9	1-1	1-3	3	3	8	1	0	2	0	34
Parrish LeDee	*	3-9 6-13	1-1 0-2	1-3 7-10	3	3	8 19	1	0 0	2	0	34 42
Parrish LeDee Saunders	* * *	3-9 6-13 2-6	1-1 0-2 1-3	1-3 7-10 2-2	3 7 5	3 3 4	8 19 7	1 2 2	0 0 0	2 1 0	0 1 0	34 42 30
Parrish LeDee Saunders Butler	* * *	3-9 6-13 2-6 0-5	1-1 0-2 1-3 0-1	1-3 7-10 2-2 1-2	3 7 5 4	3 3 4 3	8 19 7 1	1 2 2 1	0 0 0	2 1 0 1	0 1 0 0 0 0	34 42 30 18
Parrish LeDee Saunders Butler Waters	* * *	3-9 6-13 2-6 0-5 6-11	1-1 0-2 1-3 0-1 2-3	1-3 7-10 2-2 1-2 10-10	3 7 5 4 7	3 3 4 3 0	8 19 7 1 24	1 2 2 1 0	0 0 0 0	2 1 0 1 2	0 1 0 0 0	34 42 30 18 40
Parrish LeDee Saunders Butler Waters Trammell	* * *	3-9 6-13 2-6 0-5 6-11 2-7	1-1 0-2 1-3 0-1 2-3 1-5	1-3 7-10 2-2 1-2 10-10 4-4	3 7 5 4 7 3	3 3 4 3 0 0	8 19 7 1 24 9	1 2 2 1 0 1	0 0 0 1 1	2 1 0 1 2 2 2	0 1 0 0 0 0	34 42 30 18 40 31
Parrish LeDee Saunders Butler Waters Trammell Byrd	* * *	3-9 6-13 2-6 0-5 6-11 2-7 0-4	1-1 0-2 1-3 0-1 2-3 1-5 0-4	1-3 7-10 2-2 1-2 10-10 4-4 4-4	3 7 5 4 7 3 3	3 3 4 3 0 0 1	8 19 7 1 24 9 4	1 2 2 1 0 1 0	0 0 0 1 1 1	2 1 0 1 2 2 0	0 1 0 0 0 0 0	34 42 30 18 40 31 13
Parrish LeDee Saunders Butler Waters Trammell Byrd Pal	* * *	3-9 6-13 2-6 0-5 6-11 2-7 0-4 0-1	1-1 0-2 1-3 0-1 2-3 1-5 0-4 0-0	1-3 7-10 2-2 1-2 10-10 4-4 4-4 4-4 2-2	3 7 5 4 7 3 3 3 3	3 3 4 3 0 0 1 1	8 19 7 1 24 9 4 2	1 2 2 1 0 1 0 0	0 0 0 1 1 1 2	2 1 0 1 2 2 0 0	0 1 0 0 0 0 0 0 0	34 42 30 18 40 31 13 11

Halfhime: San Diego State 39, California 34. FG%: San Diego State 35.1, California 31.9. 3FG%: San Diego State 26.3, California 23.7. FT%: San Diego State 83.8, California 66.7. Officials: Michael Littlewood, Deron White, Larry Spaulding. Technicals: California Coach 2nd 9:24.



# <u>GAME 7</u> San Diego State 71 Point Loma Nazarene 51

Nov. 27, 2023 | San Diego, Calif. Viejas Arena | Att.: 12,240

SAN DIEGO – Three Aztecs scored in double figures led by senior forward Jaedon LeDee's 15 points, 13 rebound double double, his fourth in seven games this season, as San Diego State beat Point Loma Nazarene 71-51 on Monday evening at Steve Fisher Court at Viejas Arena.

"That was a good game for us" Aztec head men's basketball coach Brian Dutcher said. "Point Loma is a ranked Division II program. They played us without their best player tonight. They stretch the floor, they shoot threes, and they provide a whole different challenge than we have faced this year. We've played teams where we're not even guarding certain players because they can't shoot, and we're trying to over-help, and this is a game where you really can't help off anybody because they shoot the ball so well. They do a good job spreading the floor, they run a good offense, and they have a good team. We played a pretty good first half, even though we got down, we had 15 baskets, and 13 of them assisted. We shot 51% from the field, made a lot of threes, and we played good offensive basketball."

Junior wing Reese Waters shot 4-of-9 from the floor, including 3-of-6 from 3-point range, and was 3-of-3 from the free throw line for 14 points and added four rebounds, two assists and a steal. Lamont Butler, a senior guard, had 10 points shooting 4-of-9 from the field with three rebounds, three assists and a steal. Senior guard Darrion Trammell finished with game-highs of five assists and three steals while totaling eight points.

Point Loma Nazarene hit two early 3-pointers to forge a 6-2 lead, but the Aztecs (6-1) responded with a 14-0 run over the next 3:38 of game time to turn that four-point deficit into a 16-6 advantage and never looked back. SDSU led by 15 at the half on its way to a 20-point victory.

San Diego State shot 45.6 percent for the game (26-of-57) while limiting the Sea Lions (4-3) to just 29.3 percent (17-of-58). It is SDSU's 15th straight win when holding its opponent to under 35 percent and the team improved to 50-2 in Brian Dutcher era when holding its opponent to less than 35 percent.

Luke Smith led the way for the Sea Lions with 19 points. Zack Paulsen added 13 points, six rebounds and two steals.

Pt Loma No	aza	rene FG	3FG	FT	R	F	TP	A	TO	S	B	MP
Smith	*	6-11	5-7	2-2	4	2	19	0	1	0	0	34
Brown	*	2-6	0-1	0-1	4	4	4	3	2	1	1	24
T. Paulsen	*	2-8	1-5	0-0	1	2	5	1	1	0	2	30
Barnes	*	0-12	0-8	2-2	1	1	2	4	3	0	0	29
Z. Paulsen	*	5-11	3-8	0-0	6	4	13	1	2	2	0	36
Davis		0-0	0-0	0-0	2	0	0	0	0	0	0	7
Matingou		0-7	0-3	2-2	2	3	2	2	3	1	0	19
Dhal		2-2	0-0	2-2	4	0	6	0	0	2	0	15
Carlson		0-1	0-1	0-0	0	0	0	0	0	0	0	3
Watkins		0-0	0-0	0-0	0	0	0	0	0	0	0	3
TEAM					7				0			
Totals		17-58	9-33	8-9	31	17	51	11	12	6	3	200
San Diego	Sto	nte FG	3FG	FT	R	F	TP	A	TO	s	В	MP
Parrish	*	2-6	1-3	0-0	5	3	5	4	1	0	0	25
LeDee	*	5-8	1-2	4-5	13	2	15	0	4	1	1	29
Saunders	*	2-6	0-2	0-0	4	0	4	2	0	0	0	22
Butler	*	4-9	1-4	1-3	3	1	10	3	2	1	0	28
Waters	*	4-9	3-6	3-3	4	2	14	2	3	1	0	23
Pal		3-4	0-0	0-0	3	1	6	1	1	0	0	14
Trammell		3-8	1-3	1-1	3	0	8	5	1	3	0	25
Byrd		1-3	1-3	0-0	1	1	3	0	0	0	0	7
Heide		2-2	0-0	0-0	1	2	4	0	1	0	2	9
Davis		0-2	0-2	2-2	0	2	2	0	1	2	0	7
Johnson Jr.		0-0	0-0	0-2	1	0	0	0	0	0	0	5
Alger		0-0	0-0	0-0	0	0	0	0	0	0	0	2
Lawin		0-0	0-0	0-0	0	0	0	0	0	0	0	2
Lopez		0-0	0-0	0-0	0	0	0	0	0	0	0	2
TEAM					7				0			
Totals		26-57	8-25	11-16	45	15	71	17	14	8	3	200

Halftime: San Diego State 41, Point Loma Nazarene 26. FG%: San Diego State 45.6, Point Loma Nazarene 29.3. 3FG%: San Diego State 32.0, Point Loma Nazarene 27.3. FT%: Point Loma Nazarene 88.9, San Diego State 68.8. Officials: Bill Vinovich, Tommy Nunez, Frank Harvey III. Technicals: Nane.



# GAME 8 San Diego State 63 UC San Diego 62

Dec. 1, 2023 | La Jolla, Calif. LionTree Arena | Att.: 4,000

LA JOLLA, Calif. – Four Aztecs reached double figures highlighted by double-doubles from Micah Parrish and Jaedon LeDee as San Diego State beat UC San Diego at the buzzer 63-62 on Friday night in LionTree Arena in La Jolla, California.

LeDee had a layup with 38 seconds left to play to pull the Aztecs (7-1) within 62-61. Bryce Pope missed a 3-pointer with 10 seconds to go and LeDee grabbed the rebound. Lamont Butler misfired from beyond the arc at the other end with two seconds remaining, but LeDee was there to grab the miss and score the winning basket.

Parrish topped San Diego State with 15 points and 10 rebounds. LeDee and Elijah Saunders scored 13 apiece with LeDee adding 10 boards. Butler scored 10 with five assists.

Francis Nwaokorie, Hayden Gray and Pope all finished with 15 points for the Tritons (4-4). Gray added five assists.

Prior to LeDee's game winner, San Diego State only led for 28 seconds at the beginning of the second half. With 7:36 remaining in the game, the Aztecs trailed 57-43 following a 10-0 Triton run. The Aztecs did not lose faith, going on a 13-0 run to bring the score to 57-56 with just over two minutes to go.

"We've got to weather the storm." Parrish said on the team's attitude when they trailed by 14. "We knew they were going to come in here and play hard. They had a great environment tonight. They have a great team. We knew we had to come in and step it up. We knew that we had to get stops and rely on defense getting stops and getting stops. We got three stops in a row at the end of the game. We knew we were going to go down and score. We just needed to get stops."

The Scarlet and Black outshot UC San Diego 41.3 percent (26of-63) to 39.7 percent (23-of-58) from the field and 38.1 percent (8-of-21) to 34.5 percent (10-of-29) from beyond the arc. The biggest Aztec advantage came in rebounds, where SDSU led by a 43-28 margin overall and 14-5 on the offensive glass.

San Diego State faces a tough road test in its next matchup, when it travels to Phoenix to face the Grand Canyon Antelopes at 7 p.m. MT on Tuesday night. The game will be broadcast by ESPNU on television and San Diego Sports 760 on radio.

San Diego S	tate	FG	3FG	FT	R	F	TP	A	TO	S	B	MP
Parrish	*	6-12	2-5	1-1	10	2	15	1	2	2	0	36
LeDee	*	6-12	1.1	0-0	10	2	13	2	1	0	2	30
Saunders	*	5-6	3-4	0-0	5	1	13	1	2	0	0	31
Butler	*	4-11	2-4	0-0	2	3	10	5	2	0	0	33
<u>Trammell</u>	*	1-11	0-4	2-3	3	1	4	5	0	0	0	33
Waters		2-7	0-2	0-0	4	1	4	0	1	0	1	17
<u>Heide</u>		2-3	0-1	0-0	1	0	4	1	0	0	0	13
Pal		0-1	0-0	0-0	2	1	0	0	1	0	1	8
TEAM					6				1			
			8-21	3-4	43	11	63	15	10	2	4	200
Totals		26-63	ð-21	3-4	73		05			-	7	200
											-	
Totals <u>UC San Die</u> Tait-Jones		26-63 FG 3-10	8-21 3FG 0-1	<b></b> FT		F1	<b>TP</b> 7	A	<u>TO</u>	2 5 2	<b>B</b>	MP
UC San Die		FG	3FG	FT	R	F	TP	A	TO	s	B	<u>MP</u> 28
<u>UC San Die</u> Tait-Jones	<u>go</u> *	<b>FG</b> 3-10	<b>3FG</b> 0-1	<b>FT</b>	<b>R</b> 6	<b>F</b>	<b>TP</b> 7	<b>A</b> 4	<b>TO</b>	<b>S</b> 2	<b>B</b>	MP 28 11
<u>UC San Die</u> Tait-Jones Brooks	go *	FG 3-10 0-0	3FG 0-1 0-0	FT 1-1 0-0	<b>R</b> 6 2	<b>F</b> 1 2	<b>TP</b> 7	<b>A</b> 4	<b>TO</b> 0	<b>S</b> 2 0	<b>B</b> 0	MP 28 11 38
<u>UC San Die</u> Tait-Jones Brooks Nwaokorie	<b>go</b> * *	FG 3-10 0-0 4-14	3FG 0-1 0-0 4-10	FT 1-1 0-0 3-4	<b>R</b> 6 2 4	F 1 2 2	<b>TP</b> 7 0 15	<b>A</b> 4 1	<b>TO</b> 0 0 2	<b>S</b> 2 0 0	<b>B</b> 0 0	MP 28 11 38 40
<u>UC San Die</u> Tait-Jones Brooks Nwaokorie Pope	<b>go</b> * * *	FG 3-10 0-0 4-14 7-15	<b>3FG</b> 0-1 0-0 4-10 1-6	FT 1-1 0-0 3-4 0-0	R 6 2 4 3	F 1 2 2 2	TP 7 0 15 15	<b>A</b> 4 1 0 0	<b>TO</b> 0 0 2 0	S 2 0 0	B 0 0 0 0	<b>MP</b> 28
UC San Die Tait-Jones Brooks Nwaokorie Pope Gray	<b>go</b> * * *	FG 3-10 0-0 4-14 7-15 6-11	3FG 0-1 0-0 4-10 1-6 3-6	FT 1-1 0-0 3-4 0-0 0-0	R 6 2 4 3 5	F 1 2 2 2 1	<b>TP</b> 7 0 15 15 15	<b>A</b> 4 1 0 0 5	TO 0 2 0 0	<b>S</b> 2 0 0 1 2	B 0 0 0 0	MP 28 11 38 40 38 20
UC San Die Tait-Jones Brooks Nwaokorie Pope Gray DeGraaf	<b>go</b> * * *	FG 3-10 0-0 4-14 7-15 6-11 1-3	3FG 0-1 0-0 4-10 1-6 3-6 1-3	FT 1-1 0-0 3-4 0-0 0-0 0-0 0-0	R 6 2 4 3 5 0	F 1 2 2 2 1 1	<b>TP</b> 7 0 15 15 15 3	A 4 1 0 0 5 2	<b>TO</b> 0 0 2 0 0 0 2	<b>S</b> 2 0 0 1 2 0	B 0 0 0 0 1 1	<u>MP</u> 28 11 38 40 38
UC San Die Tait-Jones Brooks Nwaokorie Pope Gray DeGraaf McCormick	<b>go</b> * * *	FG 3-10 0-0 4-14 7-15 6-11 1-3 1-3	3FG 0-1 0-0 4-10 1-6 3-6 1-3 1-2	FT 1-1 0-0 3-4 0-0 0-0 0-0 0-0 0-0	R 6 2 4 3 5 0 0	F 1 2 2 2 1 1 1	<b>TP</b> 7 0 15 15 15 3 3 3	A 4 1 0 5 5 2 0	TO 0 2 0 0 2 0 2 0 0 2 0	<b>S</b> 2 0 1 2 0 0 0	B 0 0 0 0 1 1 0	MP 28 11 38 40 38 20 9 10
UC San Die Tait-Jones Brooks Nwaokorie Pope Gray DeGraaf McCormick Tshimanga	<b>go</b> * * *	FG 3-10 0-0 4-14 7-15 6-11 1-3 1-3 1-1	3FG 0-1 0-0 4-10 1-6 3-6 1-3 1-2 0-0	FT 1-1 0-0 3-4 0-0 0-0 0-0 0-0 0-0 0-0 2-2	R 6 2 4 3 5 0 0 0 4	F 1 2 2 1 1 1 0	<b>TP</b> 7 0 15 15 15 3 3 3 4	A 4 1 0 5 2 0 0	TO 0 2 0 0 2 0 2 0 0 0 0 0 0 0	S 2 0 1 2 0 0 0 0 0	B 0 0 0 1 1 0 2	MP 28 11 38 40 38 20 9

Halftime: UC San Diego 31, San Diego State 30. FG%: San Diego State 41.3, UC San Diego 39.7. 3FG%: San Diego State 38.1, UC San Diego 34.5. FT%: UC San Diego 85.7, San Diego State 75.0. Officials: Randy McCall, Mike Reed, Michael Kashirsky. Technicals: None.

# GAME 9 Grand Canyon 79 No. 25 San Diego State 73

Dec. 5, 2023 | Phoenix, Ariz. GCU Arena | Att.: 7,282

**PHOENIX** – Jadeon LeDee recorded his sixth double double in nine games, 24 points and 10 rebounds and Micah Parrish passed the 1,000-point milestone for his career, but No. 25 San Diego State fell to Grand Canyon at GCU Arena 79-73 on Tuesday night.

"We didn't make enough plays to win a game like this," Aztecs coach Brian Dutcher said. "We played well in the second half. We shot 48% and scored one more basket than them. They beat us at the foul line. We both made eight threes. Rebounding was a little difference, but we had 13 offensive and they had 10. The difference was that they scored on theirs and we didn't score on ours."

Joining LeDee in double figure scoring were Reese Waters and Darrion Trammell, each with 11 points, and the aforementioned Parrish who finished the game the 10 points.

The game started as a defensive struggle and turned into an offensive outburst to start the second half.

The Antelopes (7-1) got hot and didn't stop until late, using a 17-4 run to take a 13-point lead with 4 1/2 minutes left. Grand Canyon kept the Aztecs at bay from there despite not hitting a field goal over the final 4:27 to win its first game in 10 tries against ranked opponents.

Tyon Grant-Foster added 18 points for the Antelopes, off to their best start since joining Division I in 2013-14.

The Aztecs made shots early in the second half but faded during a key stretch, going more than four minutes without a field goal while the Antelopes revved up the crowd even more.

San Diego State has been one of the nation's best defensive teams, a hard-nosed identity that took the Aztecs to last season's national championship.

Grand Canyon collapsed in the lane to force difficult shots and the Aztecs missed several open 3s. San Diego State missed 13 of its first 16 shots and went scoreless over the final 2:54 of the first half.

McGlothian scored the final four points of a closing 9-0 run that put Grand Canyon up 35-28.

The teams switched gears to start the second half, trading baskets and leads until GCU went on an 17-4 run to go up 69-56.

San Diego S	tate	FG	3FG	FT	R	F	TP	A	TO	S	В	MP
Parrish	*	3-10	3-7	1-4	3	4	10	1	0	4	0	31
LeDee	*	9-16	2-3	4-6	10	2	24	0	2	1	0	35
Saunders	*	2-7	1-3	0-0	2	3	5	0	0	0	0	23
Butler	*	3-6	0-2	0-4	1	5	6	6	1	1	0	27
Waters	*	2-9	1-4	6-6	4	2	11	1	0	1	0	34
Johnson Jr.		0-1	0-0	0-0	2	0	0	0	0	0	0	3
Trammell		3-7	1-4	4-4	1	1	11	1	2	1	0	20
Pal		1.1	0-0	0-0	2	3	2	1	0	0	1	11
Byrd		1-4	0-2	0-0	3	2	2	0	1	2	0	9
Heide		1.1	0-0	0-0	1	0	2	0	0	0	0	7
TEAM					3				0			
Totals		25-62	8-25	15-24	32	22	73	10	6	10	1	200
Grand Can	yon	FG	3FG	FT	R	F	TP	A	TO	s	В	MP
-	*											
Brennan	*	2-2	0-0	1-2	3	3	5	2	0	0	1	27
<u>Brennan</u> McGlothan	*	<u>2-2</u> 4-7	<u>0-0</u> 1-3	<u>1-2</u> 6-6	3	3	5	2	0	0	1	
											<u> </u>	27
McGlothan	*	4-7	1-3	6-6	13	3	15	2	3	1	1	27 37
<u>McGlothan</u> Harrison	*	4-7 6-11	1-3 2-6	6-6 9-10	13 8	3	15 23	2 1	3	1	1	27 37 34
McGlothan Harrison Grant-Foster	* * *	4-7 6-11 5-15	1-3 2-6 2-8	6-6 9-10 6-9	13 8 5	3 3 1	15 23 18	2 1 5	3 3 3	1 1 2	1 0 2	27 37 34 36
<u>McGlothan</u> Harrison Grant-Foster Moore	* * *	4-7 6-11 5-15 6-12	1-3 2-6 2-8 3-7	6-6 9-10 6-9 0-0	13 8 5 5	3 3 1 4	15 23 18 15	2 1 5 3	3 3 3 1	1 1 2 1	1 0 2 1	27 37 34 36 30
McGlothan Harrison Grant-Foster Moore Curry	* * *	4-7 6-11 5-15 6-12 1-2	1-3 2-6 2-8 3-7 0-0	6-6 9-10 6-9 0-0 0-2	13 8 5 5 3	3 3 1 4 2	15 23 18 15 2	2 1 5 3 0	3 3 3 1 1	1 1 2 1 1	1 0 2 1 0	27 37 34 36 30 13
McGlothan Harrison Grant-Foster Moore Curry Baker	* * *	4-7 6-11 5-15 6-12 1-2 0-0	1-3 2-6 2-8 3-7 0-0 0-0	6-6 9-10 6-9 0-0 0-2 0-0	13 8 5 5 3 1	3 3 1 4 2 1	15 23 18 15 2 0	2 1 5 3 0 0	3 3 3 1 1 1	1 2 1 1 0	1 0 2 1 0 0	27 37 34 36 30 13 9
McGlothan Harrison Grant-Foster Moore Curry Baker Shaw	* * *	4-7 6-11 5-15 6-12 1-2 0-0 0-1	1-3 2-6 2-8 3-7 0-0 0-0 0-1	6-6 9-10 6-9 0-0 0-2 0-0 1-2	13 8 5 5 3 1	3 3 1 4 2 1 3	15 23 18 15 2 0 1	2 1 5 3 0 0 0	3 3 3 1 1 1 1 0	1 2 1 1 0 0	1 0 2 1 0 0 0	27 37 34 36 30 13 9 12

Halftime: Grand Canyon 35, San Diego State 28. FG%: Grand Canyon 48.0, San Diego State 40.3. 3FG%: San Diego State 32.0, Grand Canyon 32.0. FT%: Grand Canyon 74.2, San Diego State 62.5. Officials: Michael Irving, Brooks Wells, Mike Littlewood. Technicals: None.



# GAME 10 San Diego State 63 UC Irvine 62

Dec. 9, 2023 | San Diego, Calif. Viejas Arena | Att.: 12,414

SAN DIEGO – Micah Parrish made a layup with 10.4 seconds left for No. 25 San Diego State to beat UC Irvine 63-62 at Viejas Arena on Saturday night.

Darrion Trammell missed a 3-pointer, Jay Pal rebounded and fed Parrish, who made the bucket and drew a foul. He missed the free throw, UC Irvine rebounded and Justin Hohn missed a 3-pointer with about four seconds left.

The Aztecs (8-2) were playing without leading scorer Jaedon LeDee. Reese Waters recorded his first career double-double with 11 points and 12 rebounds. Pal scored 15 points, his most while playing with San Diego State. Trammell chipped in 10 points of his own.

Hohn banked in a 3-pointer with 58.4 seconds left for a 62-57 lead but missed two free throws with 41.5 seconds to go. Pal made a free throw and Trammell hit a 3-pointer with 30.5 seconds to pull the Aztecs within one before Parrish's winning shot.

Hohn had 16 and Derin Saran 14 for UC Irvine (6-4), which lost its third straight game. Prior to that, the Anteaters had won six straight, including a 10-point upset win at then-No. 16 Southern California on Nov. 14.

SDSU beat the Anteaters on a Parrish shot for the second straight season.

The Aztecs led 42-26 with 16:40 left before the Anteaters came racing back behind Saran to tie it at 50-50. The Anteaters then took the lead on a 3-pointer by Hohn.

LeDee, the nation's sixth-leading scorer with an average of 22.8 points, sprained his right elbow in a 79-73 loss at Grand Canyon on Tuesday night.

SDSU hosts Saint Katherine on Dec. 19.



# GAME 11 San Diego State 91

Dec. 19, 2023 | San Diego, Calif. Viejas Arena | Att.: 11,932

Saint Katherine 57

**SAN DIEGO** – Four Aztecs scored in double figures highlighted by Jaedon LeDee's 17 points as San Diego State cruised by Saint Katherine 91-57 on Tuesday evening at Viejas Arena.

2023-24 RECAPS AND BOX SCORES

Reese Waters dropped 15 points and Jay Pal and Darrion Trammell each scored 10 to join him in double figures.

Saint Katherine was led by Maur Tablada's 23 points and Xavier Cooper's 13 points.

True to their name, the Firebirds (9-3) started out hot, making their first four attempts, including a trio of 3-pointers, to take an 11-7 lead. Their shots went cold as they finished the first half 4-of-21. The Aztecs (9-2) led by 30 at halftime, the 13th time that they have accomplished the feat since 1996-97, and coasted the rest of the way.

Miles Heide and Demarshay Johnson Jr. each set a career-high with nine and eight rebounds, respectively.

San Diego State's younger players earned more experience with Cade Alger scoring his first points of the season and BJ Davis and Cam Lawin both making their first collegiate baskets.

The Aztecs outshot Saint Katherine from the field: 45.8 percent (33-72) to 32.8 percent (19-58). The Firebirds shot better from deep: 35.7 percent (10-28) to 30.4 percent (7-23) and from the line: 100 percent (9-9) to 90 percent (18-20). SDSU led in most other fascets of the game: 42-4 in bench points, 46-12 in the paint, 33-2 off turnovers and 19-2 on second chance points. San Diego State had twice as many rebounds as Saint Katherine 50 (19 offensive, 31 defensive) to 25 (five offensive, 20 defensive).

San Diego State does not have a lot of time to prepare for its next game with a home matchup against the Stanford Cardinal set for 6 p.m. on Thursday night at Viejas Arena. The game will be broadcast on CBS Sports Network and San Diego Sports 760.

23
23)

# GAME 12 San Diego State 74 Stanford 60

Dec. 21, 2023 | San Diego, Calif. Viejas Arena | Att.: 12,414

SAN DIEGO – San Diego State opened the second half on a 15-3 scoring run to pull away from Stanford, defeating the Cardinal 74-60 on Thursday night.

The Aztecs (10-2) started the game on just 2-of-9 shooting but rallied to end the half with four makes on their final five attempts. Darrion Trammell sent SDSU into the break with a two-point lead, hitting a floater at the buzzer to make it 34-32 at half.

SDSU carried that momentum into the second half, increasing their lead to double digits within the first three and a half minutes. From that point on, Stanford (5-5) never brought it back to a single-digit game the rest of the night.

Lamont Butler led all scorers with 18 points on 7-of-13 shooting. He also led the game with four assists on the night. Jaedon LeDee put up 16 points despite playing just 1:34 in the first half after being called for two quick fouls out of the gate. Micah Parrish also finished in double-figures with 10 points to go along with five rebounds and three assists.

The Aztecs outshot Stanford 45% to 41% on the back of a 53.8% shooting effort in the second half. They were 8-of-27 (30%) from beyond the arc compared to the Cardinal's 3-of-20 (15%). The Scarlet and Black also held the advantage in bench points (20-10), points off forced turnovers (15-6), and second chance points (10-4).

San Diego State will end the calendar year and their non-conference slate on the road at No. 15 Gonzaga on Friday, December 29.

UC Irvine		FG	3FG	FT	R	F	TP	A	то	s	В	MP
H. Welling	*	0-2	0-0	1-2	5	0	1	0	0	0	0	14
C. Welling	*	1-4	0-1	1-1	1	2	3	0	1	0	1	18
Hohn	*	6-13	4-10	0-2	2	4	16	2	2	0	0	20
Crockrell II	*	5-11	0-0	0-0	2	2	10	3	3	0	0	27
Henry	*	2-6	2-3	0-1	7	1	6	2	0	0	0	32
Redfield		0-3	0-3	0-0	1	1	0	0	1	1	0	14
Saran		6-10	1-3	1-1	6	1	14	0	2	4	0	22
<u>Ujadughele</u>		1-3	0-0	2-2	5	2	4	1	0	1	0	24
Keeler		1-3	0-0	0-2	4	4	2	1	1	0	0	22
Thoerner		1-2	0-1	4-4	1	2	6	0	1	0	0	7
TEAM					0				1			
<u>TEAM</u> Totals		23-57	7-21	9-15	0 34	19	62	9	12	6	1	200
Totals					34			-	12	-	-	
Totals <u>San Diego</u>	Sta	te FG	3FG	FT	34 R	F	TP	A	12 TO	s	B	MP
<b>Totals</b> <u>San Diego</u> Parrish	Sta *	te FG 4-9	3FG 2-5	<b>FT</b> 4-5	34 R 5	<b>F</b>	<b>TP</b> 14	<b>A</b> 3	12 TO	<b>S</b>	<b>B</b> 0	<u>MP</u> 34
Totals <u>San Diego</u> Parrish Saunders	Sta *	te FG 4-9 3-6	3FG 2-5 1-3	FT 4-5 0-0	34 R 5 4	F 3	<b>TP</b> 14 7	<b>A</b> 3 2	12 TO 1 2	<b>S</b> 1	<b>B</b> 0	MP 34 20
Totals <u>San Diego</u> Parrish Saunders Heide	Sta * *	te FG 4-9 3-6 0-1	3FG 2-5 1-3 0-0	FT 4-5 0-0 0-0	34 R 5 4 3	F 3 3 4	<b>TP</b> 14 7 0	A 3 2 0	12 TO 1 2 2	<b>S</b> 1 0	B 0 0 3	MP 34 20 13
Totals San Diego Parrish Saunders Heide Butler	<u>Sta</u> * * *	te FG 4-9 3-6 0-1 1-7	3FG 2-5 1-3 0-0 0-1	FT 4-5 0-0 0-0 0-0	<b>R</b> 5 4 3 1	F 3 3 4 3	TP 14 7 0 2	A 3 2 0	12 TO 1 2 2 0	<b>S</b> 1 0 0	B 0 0 3 0	MP 34 20 13 25
Totals San Diego Parrish Saunders Heide Butler Waters	Sta * *	te FG 4-9 3-6 0-1 1-7 3-7	3FG 2-5 1-3 0-0 0-1 1-1	FT 4-5 0-0 0-0 0-0 4-4	<b>R</b> 5 4 3 1 12	F 3 3 4 3 0	TP 14 7 0 2 11	A 3 2 0 1	12 TO 1 2 0 1	<b>S</b> 1 0 1 1	B 0 0 3 0 0	<u>MP</u> 34 20 13 25 35
Totals San Diego Parrish Saunders Heide Butler Waters Pal	<u>Sta</u> * * *	te FG 4-9 3-6 0-1 1-7 3-7 4-6	3FG 2-5 1-3 0-0 0-1 1-1 2-3	FT 4-5 0-0 0-0 0-0 4-4 5-7	<b>R</b> 5 4 3 1 12 4	F 3 3 4 3 0	<b>TP</b> 14 7 0 2 11 15	A 3 2 0 1 1 2	12 TO 1 2 0 1 1	<b>S</b> 1 0 1 1 0	B 0 3 0 0 0	<u>MP</u> <u>34</u> 20 13 25 35 24
Totals San Diego Parrish Saunders Heide Butler Waters Pal Trammell	<u>Sta</u> * * *	te FG 4-9 3-6 0-1 1-7 3-7 4-6 2-8	<b>3FG</b> 2-5 1-3 0-0 0-1 1-1 2-3 2-6	FT 4-5 0-0 0-0 0-0 4-4 5-7 4-4	<b>R</b> 5 4 3 1 12 4 2	F 3 3 4 3 0 1 0	<b>TP</b> 14 7 0 2 11 15 10	A 3 2 0 1 1 2 1 2	12 TO 1 2 0 1 1 3	<b>S</b> 1 0 1 1 0 1	B 0 3 0 0 0 0 0	MP 34 20 13 25 35 24 23
Totals San Diego Parrish Saunders Heide Butler Waters Pal Trammell Johnson Jr.	<u>Sta</u> * * *	te FG 4-9 3-6 0-1 1-7 3-7 4-6 2-8 1-2	<b>3FG</b> 2-5 1-3 0-0 0-1 1-1 2-3 2-6 0-0	FT 4-5 0-0 0-0 0-0 4-4 5-7 4-4 0-0	<b>R</b> 5 4 3 1 12 4 2 0	F 3 3 4 3 0 1 0 4	TP 14 7 0 2 11 15 10 2	A 3 2 0 1 1 2 1 1	12 TO 1 2 2 0 1 1 3 2	<b>S</b> 1 0 1 1 0 1 0	B 0 0 3 0 0 0 0 0 0	MP 34 20 13 25 35 25 24 23 17
Totals San Diego Parrish Saunders Heide Butler Waters Pal Trammell Johnson Jr. Byrd	<u>Sta</u> * * *	te FG 4-9 3-6 0-1 1-7 3-7 4-6 2-8	<b>3FG</b> 2-5 1-3 0-0 0-1 1-1 2-3 2-6	FT 4-5 0-0 0-0 0-0 4-4 5-7 4-4	<b>R</b> 5 4 3 1 12 4 2 0 0	F 3 3 4 3 0 1 0	<b>TP</b> 14 7 0 2 11 15 10	A 3 2 0 1 1 2 1 2	12 TO 1 2 2 0 1 1 3 2 1 1 3 2 1	<b>S</b> 1 0 1 1 0 1	B 0 3 0 0 0 0 0	MP 34 20 13 25 35 24 23
Totals San Diego Parrish Saunders Heide Butler Waters Pal Trammell Johnson Jr.	<u>Sta</u> * * *	te FG 4-9 3-6 0-1 1-7 3-7 4-6 2-8 1-2	<b>3FG</b> 2-5 1-3 0-0 0-1 1-1 2-3 2-6 0-0	FT 4-5 0-0 0-0 0-0 4-4 5-7 4-4 0-0	<b>R</b> 5 4 3 1 12 4 2 0	F 3 3 4 3 0 1 0 4	TP 14 7 0 2 11 15 10 2	A 3 2 0 1 1 2 1 1	12 TO 1 2 2 0 1 1 3 2	<b>S</b> 1 0 1 1 0 1 0	B 0 0 3 0 0 0 0 0 0	MP 34 20 13 25 35 25 24 23 17

Halftime: San Diego State 33, UC Irvine 24. FG%: UC Irvine 40.4, San Diego State 38.3. 3FG%: San Diego State 40.0, UC Irvine 33.3. FT%: San Diego State 86.4, UC Irvine 60.0. Officials: Bill Vinovich, Justin Shamion, Mike O'Neill. Technicals: Hohn, UC Irvine (2nd, 17:09); Parrish, San Diego State (2nd, 17:09); Johnson Jr, San Diego State (2nd, 13:41).

						_						
Saint Kath	erino *		3FG	FT	R	F	TP	A	TO	S	B	MP
Scott IV	*	2-4	2-3	0-0	4	1	6	3	1	1	0	23
<u>Tablada</u>		8-17	5-10	2-2	3	1	23	1	4	1	0	29
<u>Gallegos</u>	*	2-5	0-0	4-4	2	3	8	3	2	1	0	26
<u>Harris</u>		1-7	1-2	0-0	3	1	3	1	0	0	1	29
Cooper	*	5-13	2-9	1-1	3	3	13	2	3	0	0	26
Turner		0-2	0-0	0-0		0	0	0	1	0	0	8
<u>Odinigwe</u>		0-2	0-0	0-0	1	0	0	0	0	0	1	12
<u>Phillips</u>		0-1	0-1	2-2	1	2	2	0	0	1	0	18
Harper		0-2	0-2	0-0	1	2	0	0	6	0	0	7
Parker		1-2	0-1	0-0	2	2	2	0	0	0	0	11
<u>Amador</u>		0-1	0-0	0-0	0	0	0	0	0	0	0	6
<u>McManus</u>		0-0	0-0	0-0	0	0	0	0	0	0	0	2
Amiot		0-0	0-0	0-0	0	0	0	0	0	0	0	1
Swanson		0-0	0-0	0-0	0	1	0	0	0	0	0	1
TEAM					3				1			
Totals	i	19-58	10-28	9-9	25	16	57	10	18	4	2	200
<u>San Diego</u>	Stat	e FG	3FG	FT	R	F	TP	A	то	s	B	MP
<u>San Diego</u> Parrish	*	e FG 3-9	<b>3FG</b> 0-4	<b>FT</b>	<b>R</b> 2	<b>F</b> 2	<b>TP</b> 7	<b>A</b>	<b>TO</b> 2	<b>S</b>	<b>B</b> 0	<u>MP</u> 18
	*											
Parrish	* * *	3-9	0-4	]-]	2	2	7	1 0 3	2	1	0	18 15 13
Parrish LeDee	*	3-9 7-11	0-4 1-1	1-1 2-2	2	2 0	7 17	1 0	2	1	0 0	18 15
Parrish LeDee Saunders	* * *	3-9 7-11 1-3	0-4 1-1 0-1	1-1 2-2 2-2	2 6 3	2 0 0	7 17 4	1 0 3	2 1 0	1 1 1	0 0 0	18 15 13
Parrish LeDee Saunders Butler	* * *	3-9 7-11 1-3 3-6	0-4 1-1 0-1 0-2	1-1 2-2 2-2 0-0	2 6 3 1	2 0 0 1	7 17 4 6	1 0 3 3	2 1 0 1	1 1 1	0 0 0 0	18 15 13 15
Parrish LeDee Saunders Butler Waters	* * *	3-9 7-11 1-3 3-6 6-10	0-4 1-1 0-1 0-2 3-3	1-1 2-2 2-2 0-0 0-0	2 6 3 1 1	2 0 0 1 0	7 17 4 6 14	1 0 3 3 2	2 1 0 1 0	1 1 1 1	0 0 0 0 0	18 15 13 15 15
Parrish LeDee Saunders Butler Waters Pal	* * *	3-9 7-11 1-3 3-6 6-10 3-5	0-4 1-1 0-1 0-2 3-3 0-0	1-1 2-2 2-2 0-0 0-0 4-4	2 6 3 1 1 3	2 0 1 0 3	7 17 4 6 14 10	1 0 3 3 2 0	2 1 0 1 0 1	1 1 1 1 0	0 0 0 0 0 2	18 15 13 15 15 15 18
Parrish LeDee Saunders Butler Waters Pal Trammell	* * *	3-9 7-11 1-3 3-6 6-10 3-5 3-4	0-4 1-1 0-1 0-2 3-3 0-0 1-2	1-1 2-2 2-2 0-0 0-0 4-4 3-4	2 6 3 1 1 3 0	2 0 1 0 3 2	7 17 4 6 14 10 10	1 0 3 3 2 0 0	2 1 0 1 0 1 1	1 1 1 1 0	0 0 0 0 0 2 0	18 15 13 15 15 15 18 17
Parrish LeDee Saunders Butler Waters Pal Trammell Byrd	* * *	3-9 7-11 1-3 3-6 6-10 3-5 3-4 1-3	0-4 1-1 0-1 0-2 3-3 0-0 1-2 0-1	1-1 2-2 2-2 0-0 0-0 4-4 3-4 1-1	2 6 3 1 1 3 0 6	2 0 1 0 3 2 1	7 17 4 6 14 10 10 3	1 0 3 3 2 0 0 0	2 1 0 1 0 1 1 1	1 1 1 1 0 1 0	0 0 0 0 2 0 0	18 15 13 15 15 15 18 17 21
Parrish LeDee Saunders Butler Waters Pal Trammell Byrd Heide	* * *	3-9 7-11 1-3 3-6 6-10 3-5 3-4 1-3 2-4	0-4 1-1 0-1 0-2 3-3 0-0 1-2 0-1 0-0	1-1 2-2 0-0 0-0 4-4 3-4 1-1 0-0	2 6 3 1 1 3 0 6 9	2 0 1 3 2 1 0	7 17 4 6 14 10 10 3 4	1 3 3 2 0 0 1 0	2 1 0 1 1 1 1 1 0	1 1 1 0 1 0 0	0 0 0 0 2 0 0 0 0	18 15 13 15 15 15 18 17 21 12
Parrish LeDee Saunders Butler Waters Pal Trammell Byrd Heide Davis	* * *	3-9 7-11 1-3 3-6 6-10 3-5 3-4 1-3 2-4 1-3	0-4 1-1 0-2 3-3 0-0 1-2 0-1 0-0 1-3	1-1 2-2 2-2 0-0 0-0 4-4 3-4 1-1 0-0 2-2	2 6 3 1 1 3 0 6 9 2	2 0 1 3 2 1 0 2	7 17 4 6 14 10 10 3 4 5	1 3 3 2 0 0 1 0 1	2 1 0 1 1 1 1 1 0 0	1 1 1 0 1 0 0 0 0	0 0 0 0 2 0 0 0 0 0	18 15 13 15 15 15 18 17 21 12 12
Parrish LeDee Saunders Butler Waters Pal Trammell Byrd Heide Davis Johnson Jr.	* * *	3-9 7-11 1-3 3-6 6-10 3-5 3-4 1-3 2-4 1-3 1-1	0-4 1-1 0-2 3-3 0-0 1-2 0-1 0-0 1-3 0-0	1-1 2-2 2-2 0-0 4-4 3-4 1-1 0-0 2-2 0-0	2 6 3 1 1 3 0 6 9 9 2 8	2 0 1 3 2 1 0 2 3	7 17 4 6 14 10 10 3 3 4 5 2	1 3 3 2 0 0 1 0 1 0	2 1 0 1 1 1 1 0 0 0 1	1 1 1 0 1 0 0 0 0 2	0 0 0 2 0 0 0 0 0 0 2	18 15 13 15 15 15 18 17 21 21 12 13 15
Parrish LeDee Saunders Butler Waters Pal Trammell Byrd Heide Davis Johnson Jr. Schwarz	* * *	3-9 7-11 1-3 3-6 6-10 3-5 3-4 1-3 2-4 1-3 1-1 0-3	0-4 1-1 0-2 3-3 0-0 1-2 0-1 0-0 1-3 0-0 0-2	1-1 2-2 2-2 0-0 4-4 3-4 1-1 1-1 0-0 2-2 0-0 0-0	2 6 3 1 1 3 0 6 9 9 2 8 8 1	2 0 1 3 2 1 0 2 3 0	7 17 4 6 14 10 10 3 4 5 5 2 0	1 0 3 2 0 0 1 0 1 0 1 0 0	2 1 0 1 1 1 1 0 0 0 1 3	1 1 1 0 1 0 0 0 0 2 0	0 0 0 2 0 0 0 0 0 0 0 2 0 0 0 0 0 0 0	18 15 13 15 15 15 18 17 21 17 21 12 13 15 9
Parrish LeDee Saunders Butler Waters Pal Trammell Byrd Heide Davis Johnson Jr. Schwarz Alger	* * *	3-9 7-11 1-3 3-6 6-10 3-5 3-4 1-3 2-4 1-3 2-4 1-3 1-1 0-3 0-5	0-4 1-1 0-2 3-3 0-0 1-2 0-1 0-0 1-3 0-0 0-2 0-2 0-2	1-1 2-2 2-2 0-0 4-4 3-4 1-1 0-0 2-2 0-0 0-0 0-0 2-2	2 6 3 1 1 3 0 6 9 9 2 8 8 1 2	2 0 1 3 2 1 0 2 3 0 0 0	7 17 4 6 14 10 10 3 4 5 5 2 0 0 2	1 0 3 2 0 0 1 0 1 0 0 1 0 0 1	2 1 0 1 1 1 1 0 0 0 1 3 0	1 1 1 0 1 0 0 0 0 2 0 0 0 0	0 0 0 2 0 0 0 0 0 0 2 0 0 0 0 0 0 0 0	18 15 13 15 15 15 18 17 21 21 12 13 15 9 8
Parrish LeDee Saunders Butler Waters Pal Trammell Byrd Heide Davis Johnson Jr. Schwarz Alger Lawin	* * *	3-9 7-11 1-3 3-6 6-10 3-5 3-4 1-3 2-4 1-3 1-1 0-3 0-5 2-4	0-4 1-1 0-2 3-3 0-0 1-2 0-1 0-0 1-3 0-0 0-2 0-2 0-2 1-2	1-1 2-2 2-2 0-0 0-0 4-4 3-4 1-1 0-0 2-2 0-0 0-0 2-2 0-0 0-0 2-2 1-2	2 6 3 1 1 3 0 6 9 9 2 8 1 2 8 1 2 0	2 0 1 0 3 2 1 0 2 3 0 0 0 0 0	7 17 4 6 14 10 10 3 4 5 2 0 0 2 6	1 0 3 2 0 0 1 0 1 0 0 1 0 0 1 0 0	2 1 0 1 1 1 0 0 1 3 0 0 0	1 1 1 0 1 0 0 0 0 2 0 0 0 0 0 0	0 0 0 2 0 0 0 0 0 0 2 0 0 0 0 0 0 0 0 0	18 15 13 15 15 15 18 17 21 21 21 21 21 3 3 15 9 9 8 8 6

Halftime: San Diego State 52, Saint Katherine 22. FG%: San Diego State 45.8, Saint Katherine 32.8. 3FG%: Saint Katherine 35.7, San Diego State 30.4. FT%: Saint Katherine 100.0, San Diego State 90.0. Officials: Verne Harris, Michaael Majica, Randy Richardson. Technicals: Saint Katherine teum (2nd, 1:29).

Stanford		FG	3FG	FT	R	F	TP	A	TO	s	B	MP
Angel	*	3-5	1-2	3-3	6	3	10	2	1	0	0	33
Raynaud	*	6-9	0-1	3-3	7	3	15	1	2	1	0	32
Bynum	*	1-6	1-3	2-2	2	3	5	3	3	0	0	26
Stojakovic	*	2-9	0-3	2-2	3	0	6	1	3	0	0	21
M. Jones	*	4-6	0-2	6-7	2	0	14	3	1	1	0	34
Carlyle		1-7	0-5	0-0	3	1	2	0	2	0	1	17
Gealer		3-7	1-4	0-0	4	4	7	1	1	1	0	22
Murrell		0-0	0-0	0-0	2	2	0	0	0	0	1	11
Keefe		0-0	0-0	1-2	1	0	1	0	0	0	0	4
Thompson		0-0	0-0	0-0	0	1	0	0	0	0	0	1
TEAM					2				3			
Totals	2	20-49	3-20	17-19	32	17	60	11	16	3	2	200
San Dieao	Stat	e FG	3FG	FT	R	F	TP	A	то	s	В	MP
<u>San Diego</u> Parrish	Stat *	e FG 4-9	3FG 1-4	<b>FT</b> 1-3	<b>R</b> 5	<b>F</b> 4	<b>TP</b> 10	<b>A</b> 3	<b>TO</b>	<b>S</b> 2	<b>B</b> 0	<u>MP</u> 30
						-					-	
Parrish	*	4-9	1-4	1-3	5	4	10	3	0	2	0	30
Parrish LeDee	*	4-9 5-8	1-4 0-1	1-3 6-8	5	4	10 16	3 2	0	2 1	0	30 22
Parrish LeDee Saunders	* * *	4-9 5-8 1-4	1-4 0-1 0-3	1-3 6-8 0-0	5 4 5	4 3 2	10 16 2	3 2 0	0 0 0	2 1 0	0 1 0	30 22 20
Parrish LeDee Saunders Butler	* * *	4-9 5-8 1-4 7-13	1-4 0-1 0-3 3-6	1-3 6-8 0-0 1-4	5 4 5 0	4 3 2 1	10 16 2 18	3 2 0 4	0 0 0 1	2 1 0 4	0 1 0 1 1 1	30 22 20 32
Parrish LeDee Saunders Butler Waters	* * *	4-9 5-8 1-4 7-13 4-12	1-4 0-1 0-3 3-6 0-4	1-3 6-8 0-0 1-4 0-0	5 4 5 0 3	4 3 2 1 1	10 16 2 18 8	3 2 0 4 3	0 0 0 1	2 1 0 4 0	0 1 0 1 0 1 0 0	30 22 20 32 33
Parrish LeDee Saunders Butler Waters Heide	* * *	4-9 5-8 1-4 7-13 4-12 0-2	1-4 0-1 0-3 3-6 0-4 0-0	1-3 6-8 0-0 1-4 0-0 0-0	5 4 5 0 3 7	4 3 2 1 1 1	10 16 2 18 8 0	3 2 0 4 3 0	0 0 1 1 0	2 1 0 4 0 0	0 1 0 1 0 1 0	30 22 20 32 33 17
Parrish LeDee Saunders Butler Waters Heide Pal	* * *	4-9 5-8 1-4 7-13 4-12 0-2 2-2	1-4 0-1 0-3 3-6 0-4 0-0 2-2	1-3 6-8 0-0 1-4 0-0 0-0 0-0	5 4 5 0 3 7 2	4 3 2 1 1 1 3	10 16 2 18 8 0 6	3 2 0 4 3 0 0	0 0 1 1 0 3	2 1 0 4 0 0 0	0 1 0 1 0 1 0	30 22 20 32 33 17 12 25 9
Parrish LeDee Saunders Butler Waters Heide Pal Trammell	* * *	4-9 5-8 1-4 7-13 4-12 0-2 2-2 1-4	1-4 0-1 0-3 3-6 0-4 0-0 2-2 0-3	1-3 6-8 0-0 1-4 0-0 0-0 0-0 0-0 0-0 4-4	5 4 5 0 3 7 2 1 2 0	4 3 2 1 1 1 3 2	10 16 2 18 8 0 6 6	3 2 0 4 3 0 0 2	0 0 1 1 0 3 0	2 1 0 4 0 0 0 0 0	0 1 0 1 0 1 0 0 0	30 22 20 32 33 17 12 25
Parrish LeDee Saunders Butler Waters Heide Pal Trammell Byrd	* * *	4-9 5-8 1-4 7-13 4-12 0-2 2-2 1-4 3-6	1-4 0-1 0-3 3-6 0-4 0-0 2-2 0-3 2-4	1-3 6-8 0-0 1-4 0-0 0-0 0-0 4-4 0-0	5 4 5 0 3 7 2 1 2	4 3 2 1 1 1 3 2 3	10 16 2 18 8 0 6 6 8	3 2 0 4 3 0 0 0 2 0	0 0 1 1 0 3 0 1	2 1 0 4 0 0 0 0 0 2	0 1 0 1 0 1 0 0 0 0	30 22 20 32 33 17 12 25 9

Halftime: San Diego State 34, Stanford 32. FG%: San Diego State 45.0, Stanford 40.8. 3FG%: San Diego State 29.6, Stanford 15.0. FT%: Stanford 89.5, San Diego State 63.2. Officials: Paul Szelc, Deron White, Glen Mayberry. Technicals: None.



# GAME 13 San Diego State 84 No. 13 Gonzaga 74

Dec. 29, 2023 | Spokane, Wash. McCarthey Athletic Center | Att.: 6,000

**SPOKANE, Wash.** – Reese Waters scored 15 of his 22 points in the second half, Jaedon LeDee added 20 points, and San Diego State used a big second half to beat No. 13 Gonzaga 84-74 on Friday night.

The Aztecs (11-2) won their fourth straight and dominated long stretches late in the first half and early in the second half to take the nonconference matchup between two of the better programs on the West Coast.

"We're definitely happy. We came into a hostile environment, a team that's really good, ranked high and we came out and did what we were supposed to do," Waters said. "I think we're a really good team. We had two losses unfortunately but I don't think that defines who we are as a team."

San Diego State handed Gonzaga (9-4) its first nonconference loss on its home floor since falling to UCLA on Dec. 12, 2015. It was just the third home loss overall for the Zags since the start of the 2017 season and their first double-digit home loss since falling to Illinois 85-74 in December 2012.

"I thought we fought and hung in there and battled and played with great spirit, but we didn't play smart enough during this whole game," Gonzaga coach Mark Few said. "They deserve a lot of credit to come on the road and they played great."

After reaching the national title game last season, the Aztecs played a difficult nonconference schedule and lost road games at No. 14 BYU and at Grand Canyon. Winning at Gonzaga will likely be significant for San Diego State's NCAA tournament resume come March.

"We challenged ourselves. Most teams play a lot of these games at neutral sites and we decided we were going to go to Grand Canyon, we were going to go to BYU, we were going to go to Gonzaga and challenge ourselves," San Diego State head coach Brian Dutcher said.

Darrion Trammell added a season-high 17 points, including 15 in the first half and kept the Aztecs hanging around through some early struggles. But it was the end of the first half and start of the second half where the Aztecs took control and built a big enough lead to withstand Gonzaga's late rally.

San Diego	Stat	te FG	3FG	FT	R	F	TP	A	TO	S	В	MP
<u>Parrish</u>	*	1-6	0-3	0-0	1	2	2	1	0	0	1	16
LeDee	*	5-12	1-1	9-12	7	3	20	3	3	0	0	33
Saunders	*	2-5	0-3	0-0	5	3	4	1	1	1	0	15
Butler	*	2-4	0-1	0-0	2	4	4	1	3	1	0	11
Waters	*	8-11	3-5	3-4	5	0	22	2	0	2	0	35
Pal		2-4	0-1	0-0	4	2	4	0	0	0	1	26
Trammell		7-13	3-7	0-0	1	1	17	1	1	0	1	33
Byrd		4-8	1-4	0-0	4	1	9	0	1	1	0	23
Heide		1-1	0-0	0-0	2	1	2	0	1	0	0	7
TEAM					2				1			
Totals		32-64	8-25	12-16	33	17	84	9	11	5	3	200
Gonzaga		FG	3FG	FT	R	F	TP	A	TO	s	В	MP
Ike	*	8-13	0-0	4-6	10	2	20	0	3	2	0	31
Watson	*	6-10	1-1	3-5	4	4	16	3	1	3	0	40
Nembhard	*	5-14	0-5	5-7	5	2	15	9	5	1	0	40
Stromer	*	1-3	1-2	2-2	4	1	5	1	1	0	0	21
	*	2-9	2-4	1-1	4	1	7	1	2	1	0	39
Hickman					2	3	9	0	1	0	1	20
		2-6	1-5	4-4								-
<u>Hickman</u> Gregg Huff		<u>2-6</u> 1-4	<u>1-5</u> 0-2	<u>4-4</u> 0-0	1	0	2	0	0	0	1	8
Gregg						0	<u>2</u> 0	0	0	0	1 0	<u>8</u>
Gregg Huff		1-4	0-2	0-0	1					-	<u> </u>	

Halftime: San Diego State 38, Gonzaga 37. FG%: San Diego State 50.0, Gonzaga 42.4. 3FG%: San Diego State 32.0, Gonzaga 26.3. FT%: Gonzaga 76.0, San Diego State 75.0. Officials: Mike Reed, Michael Irving, Doug Shows. Technicals: Stromer, Gonzaga (2nd, 15:09), Pal, San Diego State (2nd, 0:05).



# GAME 14 San Diego State 74 Fresno State 47

Jan. 3, 2024 | San Diego, Calif. Viejas Arena | Att.: 12,414

**SAN DIEGO** – San Diego State opened Mountain West play with a commanding 74-47 win over Fresno State on Wednesday night. The 27-point victory is the second-largest margin of victory for the Aztecs in series history.

The Aztecs (12-2, 1-0 Mountain West) had three scorers in double-figures led by Jaedon LeDee's 21, his eighth 20-point game this season. Micah Parrish and Lamont Butler each added 11 points in the victory. Parrish also pulled down a game high seven rebounds while Butler dished out a game high four assists.

As a team, SDSU shot 53% from the field while holding Fresno State to 35% shooting. The Aztecs also dominated the glass, 39-28 with 31 coming on the defensive end.

Fresno State (7-7, 0-1 MW) put points on the board first, but the Scarlet and Black responded with a 9-0 run to put them in front by eight. From there, SDSU never looked back taking a 13-point lead into halftime.

Similar to how the night started, the Bulldogs scored first coming out of the break, but the Aztecs responded with another huge scoring run to give themselves a 20-point advantage by the first media timeout of the second half.

The lead never dropped below 20 the rest of the night as the Aztecs cruised to a 74-47 win for their ninth consecutive victory over Fresno State.

It also marks the largest margin of victory over the Bulldogs since Jan 6, 1940, the second-ever meeting between the two programs.

Up next for San Diego State is UNLV on Saturday. Tip-off from Steve Fisher Court at Viejas Arena will be at 1 p.m. on CBS.

Fresno Stat		FG	3FG	FT	R	F	TP	A	TO	S	B	MP
Andre	*	1-4	0-1	1-6	1	1	3	2	4	0	0	26
Boakye	*	3-5	0-0	0-1	5	5	6	0	0	0	1	20
Hill	*	2-8	1-2	2-2	2	3	7	0	1	1	0	27
Pope	*	3-5	0-1	0-0	2	0	6	2	0	0	0	22
DuSell	*	4-9	2-5	0-0	1	1	10	0	1	0	0	29
Yap Jr.		1-6	0-2	0-0	2	3	2	1	2	0	0	13
Colimerio		1-2	0-0	0-0	5	0	2	2	2	2	0	27
Weaver		3-9	1-3	1-2	2	0	8	0	0	0	0	16
Taveras		1-5	0-0	0-2	1	3	2	0	1	0	0	14
Geneste Jr.		0-1	0-0	1-2	2	1	1	0	0	0	0	5
Vasquez Jr.		0-1	0-1	0-0	1	0	0	0	0	1	0	2
TEAM					4				1			
Totals		19-55	4-15	5-15	28	17	47	7	12	4	1	200
San Diego	Sta	ite FG	3FG	FT	R	F	TP	A	TO	s	В	MP
Parrish	*	5-9	1-4	0-0	7	2	11	2	1	0	0	28
LeDee	*	9-12	0-1	3-4	1	2	21	2	0	1	1	25
Saunders	*	3-7	1-4	0-0	4	2	7	1	1	1	0	21
Butler	*	4-8	1-4	2-2	1	0	11	4	0	1	0	24
Waters	*	0-3	0-2	0-0	2	1	0	0	1	0	0	10
Pal		2-2	1-1	1-2	6	2	6	2	5	0	2	19
Trammell		4-9	0-2	1-1	4	0	9	0	0	1	0	28
Byrd		1-1	1-1	0-0	2	0	3	2	1	0	1	8
Heide		2-3	0-1	1-1	4	2	5	0	0	0	0	13
Davis		0-2	0-1	1-2	2	2	1	0	0	0	1	10
		0-0	0-0	0-0	0	0	0	0	0	0	1	6
Johnson Jr.					1	0	0	0	0	0	0	4
Johnson Jr. Lawin		0-1	0-1	0-0		0						
		0-1 0-0	<u>0-1</u> 0-0	<u>0-0</u> 0-0	0	0	Ő	Ő	1	Ő	Ŭ	2
Lawin											-	
Lawin Alger		0-0	0-0	0-0	Ö	0	0	0	1	Ō	0	2

Halftime: San Diego State 39, Fresno State 26. FG%: San Diego State 52.6, Fresno State 34.5. 3FG%: Fresno State 26.7, San Diego State 22.7. FT%: San Diego State 75.0, Fresno State 33.3. Officials: Gregory Nixon, DG Nelson, Mike Littlewood. Technicals: None.

UNIV		FG	3FG	FT	R	F	TP	A	TO	s	В	MP
Hill	*	3-5	0-1	0-0	2	1	6	1	1	1	0	14
Ka. Boone	*	3-5	0-0	2-2	1	3	8	2	4	1	1	27
Webster	*	3-10	3-8	0-0	2	3	9	2	1	0	0	31
<u>Thomas Jr.</u>	*	6-15	1-6	0-4	3	2	13	5	1	2	0	38
Rodriguez	*	5-13	3-8	0-0	5	5	13	0	1	1	1	32
Cottrell		0-0	0-0	0-0	0	1	0	0	0	0	0	3
Ke. Boone		1-4	1-4	3-4	6	5	6	0	2	0	0	21
Johnson III		0-3	0-3	0-0	0	0	0	0	0	0	0	13
<u>Whaley Jr.</u>		2-3	0-0	2-2	5	4	6	0	2	2	1	18
Nowell		0-0	0-0	0-0	2	0	0	0	0	0	0	2
TEAM					2				2			
Totals		23-58	8-30	7-12	28	24	61	10	14	7	3	200
C	۰.		250				TD		-			
San Diego			3FG	FT	R	F	TP	A	TO	S	B	MP
Parrish	*	5-8	2-5	2-2	2	2	14	0	1	3	0	25
Parrish LeDee	*	5-8 8-14	2-5 0-1	2-2 4-9	2 11	2	14 20	0 0	1 4	3 3	0	25 33
Parrish LeDee Saunders	* *	5-8 8-14 1-2	2-5 0-1 1-2	2-2 4-9 2-2	2 11 2	2 3 1	14 20 5	0 0 2	1 4 2	3 3 0	0 0 1	25 33 20
Parrish LeDee Saunders Butler	* * *	5-8 8-14 1-2 1-3	2-5 0-1 1-2 0-1	2-2 4-9 2-2 3-4	2 11 2 0	2 3 1 3	14 20 5 5	0 0 2 3	1 4 2 1	3 3 0 0	0 0 1 0	25 33 20 28
Parrish LeDee Saunders Butler Trammell	* *	5-8 8-14 1-2 1-3 3-10	2-5 0-1 1-2 0-1 1-3	2-2 4-9 2-2 3-4 3-3	2 11 2 0 2	2 3 1 3 2	14 20 5 5 10	0 0 2 3 1	1 4 2 1 1	3 3 0 0 2	0 0 1 0 0	25 33 20 28 29
Parrish LeDee Saunders Butler Trammell Waters	* * *	5-8 8-14 1-2 1-3 3-10 2-6	2-5 0-1 1-2 0-1 1-3 0-1	2-2 4-9 2-2 3-4 3-3 3-3	2 11 2 0 2 2	2 3 1 3 2 2 2	14 20 5 5 10 10	0 0 2 3 1	1 4 2 1 1 1	3 3 0 0 2 2 2	0 0 1 0 0 0	25 33 20 28 29 22
Parrish LeDee Saunders Butler Trammell Waters Byrd	* * *	5-8 8-14 1-2 1-3 3-10 2-6 2-3	2-5 0-1 1-2 0-1 1-3 0-1 1-2	2-2 4-9 2-2 3-4 3-3 3-3 3-3 2-2	2 11 2 0 2 2 4	2 3 1 3 2 2 2 0	14 20 5 5 10 10 7	0 0 2 3 1 1 0	1 4 2 1 1 1 1	3 0 0 2 2 2 0	0 0 1 0 0 0 0	25 33 20 28 29 29 22 16
Parrish LeDee Saunders Butler Trammell Waters Byrd Pal	* * *	5-8 8-14 1-2 1-3 3-10 2-6 2-3 0-2	2-5 0-1 1-2 0-1 1-3 0-1 1-2 0-1	2-2 4-9 2-2 3-4 3-3 3-3 3-3 2-2 7-8	2 11 2 0 2 2 4 6	2 3 1 3 2 2 2 0 3	14 20 5 5 10 10 7 7	0 0 2 3 1 1 0 0	1 2 1 1 1 1 3	3 0 0 2 2 0 0	0 0 1 0 0 0 1 0	25 33 20 28 29 22 16 20
Parrish LeDee Saunders Butler Trammell Waters Byrd Pal Heide	* * *	5-8 8-14 1-2 1-3 3-10 2-6 2-3 0-2 0-2 0-0	2-5 0-1 1-2 0-1 1-3 0-1 1-3 0-1 1-2 0-1 0-0	2-2 4-9 2-2 3-4 3-3 3-3 2-2 7-8 0-0	2 11 2 0 2 2 4 6 2	2 3 1 3 2 2 0 3 2	14 20 5 5 10 10 7 7 0	0 2 3 1 1 0 0	1 4 2 1 1 1 1 3 0	3 0 0 2 2 0 0 0	0 0 1 0 0 0 1 0 1 0	25 33 20 28 29 22 16 20 5
Parrish LeDee Saunders Butler Trammell Waters Byrd Pal Heide Johnson Jr.	* * *	5-8 8-14 1-2 1-3 3-10 2-6 2-3 0-2	2-5 0-1 1-2 0-1 1-3 0-1 1-2 0-1	2-2 4-9 2-2 3-4 3-3 3-3 3-3 2-2 7-8	2 11 2 0 2 2 4 6 2 0	2 3 1 3 2 2 2 0 3	14 20 5 5 10 10 7 7	0 0 2 3 1 1 0 0	1 4 2 1 1 1 1 3 0 0	3 0 0 2 2 0 0	0 0 1 0 0 0 1 0	25 33 20 28 29 22 16 20
Parrish LeDee Saunders Butler Trammell Waters Byrd Pal Heide	* * *	5-8 8-14 1-2 1-3 3-10 2-6 2-3 0-2 0-2 0-0	2-5 0-1 1-2 0-1 1-3 0-1 1-2 0-1 0-0 0-0	2-2 4-9 2-2 3-4 3-3 3-3 2-2 7-8 0-0	2 11 2 0 2 2 4 6 2	2 3 1 3 2 2 0 3 2	14 20 5 5 10 10 7 7 0	0 2 3 1 1 0 0	1 4 2 1 1 1 1 3 0	3 0 0 2 2 0 0 0	0 0 1 0 0 0 1 0 1 0	25 33 20 28 29 22 16 20 5

Halftime: San Diego State 35, UNLV 25. FG%: San Diego State 45.8, UNLV 39.7. 3FG%: San Diego State 31.3, UNLV 26.7. FT%: San Diego State 76.7, UNLV 58.3. Officials: Michael Reed, Eric Curry, Kristyne Esparza. Technicals: None.

GAME 15 San Diego State 72 UNLV 61

Jan. 6, 2024 | San Diego, Calif. Viejas Arena | Att.: 12,414

SAN DIEGO – San Diego State took control from the opening tip and never looked back in a 72-61 victory over UNLV on Saturday afternoon.

Jaedon LeDee led the game with 20 points and 11 rebounds for his seventh double-double of the season. The senior forward nearly had the double-double in the first half alone with 11 points and eight boards at the half.

Micah Parrish and Darrion Trammell each reached double-figures as well with 14 and 10, respectively.

The Aztecs (13-2, 2-0 Mountain West) jumped out to a commanding 15-point lead through the first seven minutes of the contest. In that stretch, they shot 6-of-9 (66.7%) from the field while the defense held the Rebels (7-6, 0-1 MW) to a measly 1-of-11 (9.1%). At the break, the SDSU defense was holding UNLV to just 14% shooting from the field leading to a 10-point advantage for the Scarlet and Black.

UNLV came out of halftime with a 13-6 scoring run to shrink the Aztec lead to six points, but that is the closest they would get as San Diego State took their advantage back into double-digits and cruised the rest of the way for the 71-61 victory.

Up next for San Diego State is their first road competition of Mountain West play as they head to San Jose State for a matchup with the Spartans. Tip will be at 8 p.m. on CBS Sports Network.



# GAME 16 No. 19 San Diego State 81 San Jose State 78

Jan. 9, 2024 | San Jose, Calif. The Event Center | Att.: 4,299

SAN JOSE, Calif. – Jaedon LeDee had 31 points and 10 rebounds, and No. 19 San Diego State held off San Jose State 81-78 on Tuesday night for its seventh straight win.

LeDee, the Mountain West's leading scorer at 21.4 points per game, has scored at least 20 in four straight games.

"Just credit to the work and my God-given ability," LeDee said. "Coaches put me in great positions to be successful, and credit to them as well."

Lamont Butler added 16 points and Micah Parrish had 13 for the Aztecs (14-2, 3-0 Mountain West).

Jay Pal scored 10 points and blocked a potential tying layup by Trey Anderson with three seconds remaining to secure the victory for San Diego State.

"He went from goat, and I'm not saying greatest of all-time, to hero," Aztecs coach Brian Dutcher joked. "He basically messed the (defensive) switch up. ... To his credit, he kept playing and made a timely block."

Alvaro Cardenas led the Spartans (7-9, 0-3) with 21 points and six assists, but San Jose State lost its third in a row.

Myron Amey Jr. added 20 points and Tibet Gorener had 15.

San Jose State forced a shot clock violation with 13.6 seconds remaining to get the ball trailing 80-78. Cardenas found Anderson inside, but Pal swatted away his layup attempt and Butler recovered the loose ball for the Aztecs.

Butler was fouled and made one of two free throws. Diogo Seixas attempted a full-court heave for the tie but missed wide left.

"As crazy as it may sound, this is exactly how I thought the game would go," Dutcher said. "They're dynamic offensively. ... Tim Miles has got a good team this year. They just have not won the close game. And that's the difference between having the year we're having and the year they're having."

San Diego State won the rebound battle 37-28 and outscored San Jose State 38-24 in the paint.

The game featured 15 lead changes and 14 ties.

The Aztecs have won 12 in a row against the Spartans and 18 of 19 since San Jose State joined the Mountain West in 2013.

The Aztecs survived a scare to keep a couple of streaks alive. They've won 19 straight games when leading at halftime and 19 in a row when leading with five minutes remaining. San Diego State led 42-41 at the half and 70-67 with five minutes left.

<u>San Diego Sta</u>	ite FG	3FG	FT	R	F	TP	A	TO	s	B	MP
Parrish *	5-9	1-4	2-4	1	4	13	3	0	1	1	27
LeDee *	8-14	1-2	14-19	10	3	31	2	3	0	0	36
Saunders *	1-5	0-3	0-0	5	1	2	1	2	2	0	13
Butler *	6-10	2-4	2-3	2	0	16	1	1	1	0	30
<u>Waters</u> *	3-8	1-3	0-0	1	1	7	1	0	0	1	34
<u>Pal</u>	3-6	1-1	3-3	9	4	10	0	0	0	2	22
Trammell	0-3	0-1	0-0	0	3	0	2	0	0	0	20
Byrd	0-1	0-0	0-0	3	2	0	0	0	0	0	13
Heide	1-1	0-0	0-0	1	1	2	0	1	0	0	4
TEAM				5				1			
Totals	27-57	6-18	21-29	37	19	81	10	8	4	4	200
<u>San Jose Sta</u>	te FG	3FG	FT	R	F	TP	A	TO	s	В	MP
<u>San Jose Sta</u> Gorener *	te FG 4-9	<b>3FG</b> 4-8	<b>FT</b> 3-5	<b>R</b> 2	<b>F</b> 3	<b>TP</b> 15	<b>A</b> 0	<b>TO</b>	<b>S</b> 0	<b>B</b> 0	<u>MP</u> 35
	4-9										
Gorener *	4-9 3-11	4-8	3-5	2	3	15	0	1		0	35
Gorener * T. Anderson * Diongue * Amey Jr. *	4-9 3-11 1-1 5-12	4-8 0-3	3-5 5-5	2	3 3 5 2	15 11	0	1 0 1 3	0	0	35 36 13 36
Gorener * T. Anderson * Diongue *	4-9 3-11 1-1 5-12	4-8 0-3 0-0	3-5 5-5 0-0	2 6 4	3 3 5	15 11 2	0 3 0	1 0 1	0 1 0	0 0 0	35 36 13 36 39
Gorener * T. Anderson * Diongue * Amey Jr. *	4-9 3-11 1-1 5-12	4-8 0-3 0-0 2-7	3-5 5-5 0-0 8-8	2 6 4 3	3 3 5 2	15 11 2 20	0 3 0 2	1 0 1 3	0 1 0 2	0 0 0 0	35 36 13 36
<u>Gorener *</u> <u>T. Anderson *</u> <u>Diongue *</u> <u>Amey Jr. *</u> <u>Cardenas *</u>	4-9 3-11 1-1 5-12 6-13	4-8 0-3 0-0 2-7 3-7	3-5 5-5 0-0 8-8 6-6	2 6 4 3 4	3 3 5 2 2	15 11 2 20 21	0 3 0 2 6	1 0 1 3 2	0 1 0 2 0	0 0 0 0 0	35 36 13 36 39
Gorener * T. Anderson * Diongue * Amey Jr. * Cardenas * Humer	4-9 3-11 1-1 5-12 6-13 0-0	4-8 0-3 0-0 2-7 3-7 0-0	3-5 5-5 0-0 8-8 6-6 0-0	2 6 4 3 4 1	3 3 5 2 2 2 4	15 11 2 20 21 0	0 3 0 2 6 0	1 0 1 3 2 1	0 1 0 2 0 0	0 0 0 0 0 0	35 36 13 36 39 12
Gorener * T. Anderson * Diongue * Amey Jr. * Cardenas * Humer G. Anderson	4.9 3-11 1-1 5-12 6-13 0-0 2-2	4-8 0-3 0-0 2-7 3-7 0-0 0-0	3-5 5-5 0-0 8-8 6-6 0-0 0-0	2 6 4 3 4 1 0	3 3 5 2 2 2 4 0	15 11 20 20 21 0 4	0 3 0 2 6 0 0	1 0 1 3 2 1 0 0 0	0 1 0 2 0 0 0 0	0 0 0 0 0 0 0	35 36 13 36 39 39 12 9
Gorener * T. Anderson * Diongue * Amey Jr. * Cardenas * Humer G. Anderson Seixas	4-9 3-11 1-1 5-12 6-13 0-0 2-2 2-6	4-8 0-3 0-0 2-7 3-7 0-0 0-0 0-0 0-2	3-5 5-5 0-0 8-8 6-6 0-0 0-0 0-0 1-1	2 6 4 3 4 1 0 2	3 3 5 2 2 2 4 0 3	15 11 2 20 21 0 4 5	0 3 0 2 6 0 0 0	1 0 1 3 2 1 0 0	0 1 0 2 0 0 0 0 0 0	0 0 0 0 0 0 0 0 0	35 36 13 36 39 12 9 16

Halftime: San Diego State 42, San Jose State 41. FG%: San Diego State 47.4, San Jose State 42.6. **3FG%:** San Diego State 33.3, San Jose State 33.3. FT%: San Jose State 92.0, San Diego State 72.4. Officials: Verme Harris, Courtney Holmes, Frank Harvey. **Technicals:** Trammell, San Diego State (1st, 11:32).



## <u>GAME 17</u> New Mexico 88 No. 19 San Diego State 70

Jan. 13, 2024 | Albuquerque, N.M. The Pit | Att.: 15,437

ALBUQUERQUE, N.M. – Jaelen House scored 26 points as New Mexico beat No. 19 San Diego State 88-70 Saturday, ending the Aztecs' seven-game winning streak.

"Hats off to the Lobos. They've done what they're supposed to do. They held home court in the Mountain West," said Head Coach Brian Dutcher following the game. "We're going to have an NBA mentality. We're going to learn from up, we're going to put it behind us. We'll get ready for Nevada and our next game."

Jamal Mashburn Jr. added 19 for New Mexico (14-3, 2-2) and JT Toppin had 17 points and 16 rebounds.

Jaedon LeDee led the Aztecs (14-3, 3-1) with 15 points while Miles Byrd scored a career-high 13 points and Darrion Trammell chipped in 12.

The difference in the game was at the foul line, where the Lobos made 21 of 31 attempts. San Diego State was 11 of 20.

The Aztecs struggled with foul issues throughout the game, with starters Lamont Butler, Reese Waters and Micah Parrish spending significant time on the bench.

"I mean, obviously, we saw a couple guys I haven't seen, but it's a hard job. Officiating is a hard job," added Dutcher. "They do the best they can and sometimes the environment affects them too. Sometimes it doesn't, but I thought they did as good a job as they could. Obviously, we're wishing we got to the foul line more in the first half. Especially Jaedon [LeDee], he draws a lot of contact and just because you're big and strong doesn't mean you're not getting fouled. They just don't want to call as much when you're big and strong. Hopefully he'll get some more calls in our next game."

The game turned with five minutes remaining in the first half when New Mexico went on a 17-0 run, reversing a 35-23 San Diego State lead that was built on two 8-2 runs.

Trailing 40-37 at the half, the Aztecs never got any closer after the break. The Lobos took control with an 11-1 run seven minutes into the half and their advantage never fell below double digits.

San Diego State hosts Nevada at 8 p.m. PT on Wednesday night at Viejas Arena. There will be a halftime ceremony to hang the jerseys of Michael Cage, Milky Phelps and Judy Porter in the rafters of Viejas Arena next to Kawhi Leonard's #15 jersey. The game will be broadcast on CBS Sports Network and San Diego Sports 760.

San Diego Sta	te FG	3FG	FT	R	F	TP	A	TO	S	В	MP
Parrish *	2-7	0-3	2-2	5	5	6	1	2	0	0	17
LeDee *	6-15	0-0	3-3	6	1	15	4	4	0	0	36
Saunders *	2-4	1-2	0-0	4	1	5	2	0	0	0	23
Butler *	2-5	0-1	3-6	0	4	7	5	2	1	0	27
Waters *	2-8	2-5	0-1	9	3	6	0	0	1	0	26
Trammell	5-11	1-5	1-2	2	2	12	3	2	2	0	31
Pal	1-4	0-2	2-3	4	1	4	0	2	0	1	17
Byrd	5-9	3-4	0-1	3	4	13	0	0	2	0	19
Heide	1-1	0-0	0-2	2	1	2	0	0	0	0	4
TEAM				2				1			
Totals	26-64	7-22	11-20	37	22	70	15	13	6	1	200
New Mexico	FG	3FG	FT	R	F	TP	A	TO	S	B	MP
<u>Toppin *</u>	8-15	0-1	1-10	16	3	17	1	1	2	5	31
Jr. Joseph *	1-3	0-0	0-0	8	4	2	0	0	1	5	26
Dent *	1-8	0-3	4-4	4	1	6	4	2	0	1	34
<u>Mashburn Jr. *</u>	7-17	1-6	4-4	4	2	19	2	3	0	0	30
House *	7-16	4-9	8-8	6	3	26	5	1	3	1	33
<u>Washington</u>	2-4	0-2	0-0	3	2	4	0	1	2	1	17
Amzil	3-4	2-3	4-5	4	3	12	0	2	0	1	19
Baker Jr.	0-0	0-0	0-0	0	0	0	0	0	0	0	4
Mushila	0-0	0-0	0-0	0	0	0	0	0	0	0	1
Forsling	1-1	0-0	0-0	0	0	2	0	0	0	0	4
Webb	0-0	0-0	0-0	0	0	0	0	0	0	0	1
TEAM				2				0			
Totals	30-68	7-24	21-31	47	18	88	12	10	8	14	200

Halftime: New Mexico 40, San Diego State 37. FG%: New Mexico 44.1, San Diego State 40.6. 3FG%: San Diego State 31.8, New Mexico 29.2. FT%: New Mexico 67.7, San Diego State 55.0 Officials: Mike Littlewood, Chance Moore, Tommy Johnson. Technicals: Anzil, New Mexico (2nd, 11:52); House, New Mexico (2nd, 2:00); Parrish, San Diego State (2nd, 2:00).



# GAME 18 San Diego State 71 Nevada 59

Jan. 17, 2024 | San Diego, Calif. Viejas Arena | Att.: 12,414

SAN DIEGO — San Diego State topped Nevada 71-59 on Wednesday night to move to a perfect 12-0 against the Wolf Pack in Viejas Arena during the Mountain West era.

The Aztecs (15-3, 4-1 Mountain West) dominated the glass, outrebounding the Wolf Pack (15-3, 2-2 MW) 44-25 including a 20-7 advantage on the offensive end. San Diego State also owned a 15-2 advantage in fast break points and made 22 free throws compared to Nevada's seven from the stripe.

The game started with a Nevada score on the first possession of the night, but the Aztecs responded with 10 unanswered points to take control early. They would have a hot hand for the entirety of the first half, shooting 52.0% (13-of-25) from the field while holding the Wolf Pack to 37.5% (9-of-24) including 0-of-10 from beyond the arc. It led to a 14-point SDSU advantage heading into halftime.

However, Nevada came out of the break red hot, hitting 10 of their first 13 shots in the second half to tie the game with 11 minutes remaining.

In need of a momentum change, Lamont Butler managed a strip steal and fastbreak the other direction for a layup to end the SDSU scoring drought immediately followed by a Reese Waters three-pointer from to force a Nevada timeout.

The Wolf Pack came out of their personal timeout and scored five straight points of their own to even the score once again. After the under-eight media timeout, Jaedon LeDee took over with a 6-0 scoring run by himself to put the Aztecs back in front for good.

San Diego State wrapped up the night on a 18-6 scoring run to polish off their 71-59 triumph for their fourth win in Mountain West play.

LeDee recorded his ninth double-double of the year, leading the game with 22 points and 12 rebounds. It is his sixth game this season with at least 20 points and 10 rebounds.

Waters and Jay Pal nearly recorded double-doubles of their own in the win. Waters finished the night with 14 points and seven rebounds while Pal had eight points and 10 rebounds.

The Aztecs are back on the road for their next game heading into Idaho for a matchup against Boise State. Tipoff will be at 10 a.m. PT on CBS.

Nevada		FG	3FG	FT	R	F	TP	A	TO	S	В	MP
Coleman	*	6-10	4-7	0-2	4	1	16	0	1	1	1	32
Davidson	*	1-4	0-2	0-0	2	3	2	1	1	0	0	25
Hymes	*	3-3	0-0	2-6	3	5	8	0	1	0	0	15
Lucas	*	3-10	1-6	2-2	4	4	9	0	1	2	0	33
Blackshear	*	6-12	0-1	2-5	5	4	14	7	3	3	0	32
Foster		1-3	1-3	0-0	3	4	3	2	1	1	1	23
McIntosh		0-2	0-1	1-2	1	2	1	1	2	0	0	20
Gardner		2-3	0-1	0-0	2	0	4	0	1	0	1	11
Pope		0-0	0-0	0-0	0	2	0	0	0	0	0	2
Rolison		1-4	0-2	0-0	0	0	2	0	1	1	0	6
TEAM					1				2			
Totals		23-51	6-23	7-17	25	25	59	11	14	8	3	200
San Diego	Sta	te FG	3FG	FT	R	F	TP	A	TO	s	В	MP
Parrish	*	2-8	1-5	3-4	3	3	8	2	1	2	0	26
LeDee	*	7-9	0-0	8-12	12	2	22	0	5	3	1	37
Saunders	*	1-5	0-2	0-0	2	2	2	0	0	0	0	22
Butler	*	4-9	0-2	2-6	4	3	10	3	0	2	0	35
Waters	*	3-10	2-6	6-8	7	3	14	1	0	0	0	33
Pal		3-5	1-2	1-2	10	2	8	0	3	0	0	21
Heide		0-0	0-0	0-0	0	1	0	0	0	0	0	6
Byrd		2-7	1-4	2-2	3	1	7	0	3	1	2	20
TÉAM					3				0			

Halftime: San Diego State 38, Nevada 24. FG%: Nevada 45.1, San Diego State 41.5. 3FG%: Nevada 26.1, San Diego State 23.8. FT%: San Diego State 64.7, Nevada 41.2. Officials: Gregory Nixon, Paul Szelc, Deron White. Technicals: None.



# GAME 19 Boise State 67 San Diego State 66

Jan. 20, 2024 | Boise, Idaho ExtraMile Arena | Att.: 11,705

BOISE, Idaho – O'Mar Stanley's 17 points helped Boise State defeat San Diego State 67-66 at ExtraMile Arena on Saturday.

Boise State survived a late game comeback by SDSU. The Aztecs went on a 12-4 run over the final two minutes but ran out of time, falling by one. San Diego State's defense held the Broncos to just one made field goal over the final 5:30 of the game.

"Basketball is a game of runs," said Head Men's Basketball Coach Brian Dutcher following the game. "Like I said, we didn't get the stops we needed down the stretch, and they did. We have to get stops. It's a hard thing to do. It's easy to say it's a hard thing to do. We need to get timely stops in close games. I don't want to put down our defense like it wasn't good. It was good. It wasn't good with the game on the line. It wasn't what it needed to be to win on the road."

Stanley added seven rebounds for the Broncos (13-5, 4-1 Mountain West Conference). Roddie Anderson III scored 14 points while going 5 of 15 from the floor, including 1 for 4 from 3-point range, and 3 for 4 from the line. Chibuzo Agbo was 2 of 6 shooting, including 1 for 5 from 3-point range, and went 6 for 8 from the line to finish with 11 points.

The Aztecs (15-4, 4-2) were led by Jaedon LeDee, who recorded 13 points and eight rebounds. Reese Waters added 10 points for San Diego State. In addition, Darrion Trammell had nine points and six rebounds.

Boise State went into the half leading San Diego State 34-31 due to ten points from Stanley in the first half. The game featured ten lead changes but San Diego State only led for three minutes. The Aztecs outscored the Broncos 16-3 on fast breaks and 24-10 off the bench but it was not enough.

SDSU outshot Boise State from the field (43.1 percent-39.3 percent) and the free throw line (84.2 percent-70.0 percent) but the Broncos were better from deep (37.5 percent-25.0 percent). San Diego State had two more rebounds (34-32).

Next up for the Aztecs is a home game against Wyoming at Viejas Arena on Tuesday, January 23 at 6 p.m. The game will be broadcast on CBS Sports Network and San Diego Sports 760.

San Diego Sta	nte FG	3FG	FT	R	F	TP	A	TO	S	В	MP
Parrish *	3-7	1-4	0-0	5	5	7	0	1	0	1	30
LeDee *	4-9	0-1	5-7	8	3	13	1	4	0	1	38
Saunders *	1-3	1-3	0-0	4	1	3	0	0	1	0	18
Butler *	3-6	1-4	2-2	4	3	9	2	2	1	0	29
Waters *	4-8	2-3	0-0	3	0	10	1	2	0	0	26
Trammell	4-8	1-5	0-0	6	1	9	2	0	0	0	25
Pal	1-3	0-1	4-4	3	3	6	0	2	1	1	15
Byrd	0-4	0-3	4-4	1	2	4	0	2	1	0	11
Heide	2-3	0-0	1-2	0	1	5	0	0	0	1	7
Johnson Jr	0-0	0-0	0-0	0	0	0	0	0	0	0	1
TEAM				0				0			
Totals	22-51	6-24	16-19	34	19	66	6	13	4	4	200
Boise State	FG	3FG	FT	R	F	TP	A	TO	s	В	MP
Stanley *	6-10	3-3	2-2	7	3	17	1	4	1	1	33
Degenhart *	5-9	0-1	1-2	4	1	11	0	0	1	0	33
Anderson III *	5-15	1-4	3-4	0	3	14	2	3	1	0	32
Agbo *	2-6	1-5	6-8	6	3	11	1	2	1	0	33
Rice *	1-8	1-6	1-2	7	4	4	3	1	1	0	33
Martin	1-2	]-]	1-2	3	1	4	2	0	1	0	14
Whiting	1-4	1-2	0-0	0	2	3	2	1	0	0	16
Meadow	1-2	1-2	0-0	0	0	3	0	0	0	0	6
TEAM				5				1			

Halftime: Boise State 34, San Diego State 31. FG%: San Diego State 43.1, Boise State 39.3. 3FG%: Boise State 37.5, San Diego State 25.0. FT%: San Diego State 84.2, Boise State 70.0 Officials: Randy McCall, Eric Curry, Gerry Pollard. Technicals: LeDee, San Diego State (1st, 9:11).



## GAME 20 San Diego State 81

Wyoming 65 Jan. 23, 2024 | San Diego, Calif. Viejas Arena | Att.: 12,414

SAN DIEGO — San Diego State put together a dominant second half en route to an 81-65 victory over Wyoming at Steve Fisher Court at Viejas Arena on Tuesday night.

2023-24 RECAPS AND BOX SCORES

After shooting 36.8 percent from the field through the first 20 minutes of play, the Aztecs (16-4, 5-2 Mountain West) shot a blistering 18-of-27 (66.7 percent) in the second half. San Diego State also forced Wyoming (10-9, 3-3 MW) to make 15 turnovers on the night leading to a 19-0 points off turnover advantage.

The night started as a back-and-forth battle as the first half saw 12 lead changes and seven ties. Ultimately, the Aztecs went into the break with a two-point lead, scoring six unanswered to close the half capped off by another Darrion Trammell halftime buzzer beater.

"These guys are veterans. You don't have to say a whole lot at halftime," said Head Coach Brian Dutcher following the win. "We just give them a few adjustments. There's no rah-rah pep talk, they're ready to go. They play hard. They know they play the right way. The ball started going, and Darrion Trammell came in and was dynamic offensively. Lamont tied a career-high tonight with 23 points. These guys are hard to guard. They're very good players, so it's not for me to motivate them, it's for me to put them in positions to be successful."

Reese Waters made the first shot of the second half but Wyoming responded with a 9-0 run on three consecutive three-pointers. However, the Aztecs immediately answered with a 9-0 scoring run of their own to reclaim the lead and never looked back. Outscoring the Cowboys by 21 across the final 17:53 of the game, SDSU cruised to their 81-65 victory.

Lamont Butler recorded his second career game with 20-plus points, leading all scorers and matching his career-high with 23. It is the second time this season he has led the Aztecs in scoring with SDSU winning both contests. He filled out the stat sheet with five rebounds, four assists, and three steals.

Jaedon LeDee scored 17 points in the win, his 17th game this season with 15-plus points this season and had a team-high seven rebounds. Trammell also reached double-figures with 12 points on 5-of-6 shooting from the field.

The Aztecs will have the rest of the week and weekend off from game action as they get ready for a trip to Colorado State next Tuesday, Jan. 30. Tip from Fort Collins will be at 7 p.m. MT (6 p.m. PT).

Wyoming		FG	3FG	FT	R	F	TP	A	TO	S	В	MP
Walters	*	7-15	0-2	4-4	5	4	18	2	3	0	0	31
Powell	*	1-3	0-0	0-0	4	4	2	1	1	0	0	19
Wenzel	*	0-8	0-6	5-6	8	3	5	0	3	0	0	38
Griffin	*	8-16	5-8	1-1	5	0	22	3	3	0	0	40
Kot	*	6-14	4-9	0-0	4	2	16	0	1	0	1	40
Kojenets		0-0	0-0	0-0	1	0	0	1	1	0	0	11
Manyawu		1-1	0-0	0-0	5	1	2	1	2	1	0	20
Combs		0-0	0-0	0-0	1	0	0	0	0	0	0	2
TEAM					6				1			
Totals		23-57	9-25	10-11	39	14	65	8	15	1	1	200
<u>San Diego</u>	Sto	ate FG	3FG	FT	R	F	TP	A	TO	S	В	MP
Parrish	*	3-8	1-5	2-2	3	2	9	2	0	1	2	30
LeDee	*	6-13	1-3	4-7	7	1	17	1	0	2	1	36
Saunders	*	3-9	3-8	0-0	5	0	9	2	0	1	0	22
Butler	*	10-14	2-6	1-2	5	2	23	4	0	3	0	30
Waters	*	3-7	0-3	0-0	0	1	6	0	0	0	0	27
Pal		0-5	0-3	0-0	1	1	0	1	2	1	2	10
Trammell		5-6	1-1	1-1	3	3	12	1	0	1	0	27
Byrd		1-2	0-1	1-1	1	0	3	2	0	1	0	
Heide		0-0	0-0	0-0	1	4	0	0	0	0	1	5
Johnson Jr.		1-1	0-0	0-0	0	1	2	0	0	0	0	3
TEAM					3				0			
Totals		32-65	8-30	9-13	29	15	81	13	2	10	6	200

Halftime: San Diego State 34, Wyoming 32. FG%: San Diego State 49.2, Wyoming 40.4. 3FG%: Wyoming 36.0, San Diego State 26.7. FT%: Wyoming 90.9, San Diego State 69.2. Officials: Tony Padilla, Verne Harris, Doug Shows. Technicals: None.



# <u>GAME 21</u> San Diego State 71 Colorado State 79

Jan. 30, 2024 | Fort Collins, Colo. Moby Arena | Att.: 8,093

FORT COLLINS, Colo. – Isaiah Stevens and Nique Clifford each scored 20 points as Colorado State knocked off San Diego State 79-71 at Moby Arena on Tuesday evening.

After trailing by as many as 14 points, San Diego State came all the way back to take the lead at 61-60 with seven minutes and change remaining in the game. However, Colorado State came back with a 19-10 run to close out an eight point win.

"We have to execute. They executed," said SDSU Head Coach Brian Dutcher following the defeat. "They did enough to win and 15 turnovers is too many after two last game. They had 10. They shot 54 percent. They're a good team. I mean, this was a ranked team a week ago, on their home court."

Clifford added ten rebounds for the Rams (16-5, 4-4 Mountain West Conference). Stevens tacked on six rebounds to lead CSU. Joel Scott (15 points) and Isaiah Strong (10 points) also finished in double figures for Colorado State.

The Aztecs (16-5, 5-3) were led by Reese Waters, who scored 17 points on 7-of-9 shooting while making all three of his three point attempts. Lamont Butler added 16 points, five rebounds and four assists just a game after matching a career-high with 23 points. Jaedon LeDee posted 13 points and seven rebounds to continue his streak of ten or more points in every game this season. LeDee's first basket of the night made him a member of the 1,000 point club, with 708 of those points coming over his past two seasons in the Scarlet and Black.

SDSU outshot Colorado State from beyond the arc (43.5 percent-33.3 percent) and the free throw line (100.0 percent-72.7 percent) but the Rams were better from the field (53.8 percent-45.0 percent). San Diego State had three more rebounds (31-28).

San Diego State returns to Viejas Arena to play No. 17-ranked Utah State on Saturday, February 3 at 12:30 p.m. The game will be broadcast on FOX and San Diego Sports 760.

San Diego St	tate	FG	3FG	FT	R	F	TP	A	TO	S	В	MP
Parrish	*	2-8	2-8	3-3	3	3	9	0	0	0	0	20
LeDee	*	6-11	0-0	1-1	7	1	13	2	3	2	0	33
Saunders	*	1-3	0-2	0-0	3	2	2	1	4	1	0	18
Butler	*	6-15	3-5	1-1	5	1	16	4	4	4	0	30
Waters	*	7-9	3-3	0-0	4	2	17	0	1	0	0	30
Pal		0-0	0-0	2-2	0	0	2	1	0	0	0	9
Trammell		1-8	1-3	0-0	3	2	3	4	2	0	0	21
Byrd		4-6	1-2	0-0	2	2	9	2	0	1	1	23
Heide		0-0	0-0	0-0	1	3	0	0	1	0	1	17
TEAM					3				0			
Totals	2	7-60	10-23	7-7	31	16	71	14	15	8	2	200
Colorado St		FG	250	FT		-	-					
Colorado Si	are	- ru	3FG	11	R	F	TP	A	TO	S	B	MP
Scott	*	4-7	2-3	5-10	3	2	15	2	2	1	0	30
<u>Scott</u> Cartier	*				3	2		2		-		30 29
<u>Scott</u> Cartier	*	4-7	2-3	5-10	3	2	15	2	2 0 0	1	0	30
<u>Scott</u> Cartier Strong	*	4-7 2-5	2-3 0-2	5-10 2-2	3	2	15 6	2	2 0	1	0	30 29
<u>Scott</u> Cartier Strong Stevens	* * *	4-7 2-5 3-6	2-3 0-2 0-3	5-10 2-2 4-4	3 2 3	2 0 0	15 6 10	2 2 2 2	2 0 0	1	0 1 1	30 29 32
<u>Scott</u> Cartier Strong Stevens	* * *	4-7 2-5 3-6 8-14	2-3 0-2 0-3 3-6	5-10 2-2 4-4 1-1	3 2 3 3	2 0 0 2	15 6 10 20	2 2 2 2 6	2 0 0 3	1 1 1 3	0 1 1 0	30 29 32 37
<u>Scott</u> Cartier Strong Stevens Clifford	* * *	4-7 2-5 3-6 8-14 8-11	2-3 0-2 0-3 3-6 2-4	5-10 2-2 4-4 1-1 2-3	3 2 3 3 10	2 0 0 2 4	15 6 10 20 20	2 2 2 6 5	2 0 0 3 2	1 1 1 3 4	0 1 1 0	30 29 32 37 30
Scott Cartier Strong Stevens Clifford Lake	* * *	4-7 2-5 3-6 8-14 8-11 2-3	2-3 0-2 0-3 3-6 2-4 0-1	5-10 2-2 4-4 1-1 2-3 0-0	3 2 3 3 10	2 0 0 2 4 1	15 6 10 20 20 4	2 2 2 6 5	2 0 3 2 2	1 1 1 3 4 0	0 1 1 0 1 0	30 29 32 37 30 15
Scott Cartier Strong Stevens Clifford Lake Palmer	* * *	4-7 2-5 3-6 8-14 8-11 2-3 1-5	2-3 0-2 0-3 3-6 2-4 0-1 0-1	5-10 2-2 4-4 1-1 2-3 0-0 0-0	3 2 3 3 10 1 2	2 0 0 2 4 1 0	15 6 10 20 20 4 2	2 2 2 6 5 1 0	2 0 3 2 2 0	1 1 3 4 0 1	0 1 1 0 1 0 0 0	30 29 32 37 30 15 10
<u>Scott</u> Cartier Strong Stevens Clifford Lake Palmer Mbemba	* * *	4-7 2-5 3-6 8-14 8-11 2-3 1-5 0-0	2-3 0-2 0-3 3-6 2-4 0-1 0-1 0-1	5-10 2-2 4-4 1-1 2-3 0-0 0-0 0-0	3 2 3 3 10 1 2 1	2 0 2 4 1 0 2	15 6 10 20 20 4 20 4 2 0	2 2 2 6 5 1 0 0	2 0 3 2 2 0 1	1 1 3 4 0 1 0	0 1 1 0 1 0 0 0 0	30 29 32 37 30 15 10 11
Scott Cartier Strong Stevens Clifford Lake Palmer Mbemba Evans	* * *	4-7 2-5 3-6 8-14 8-11 2-3 1-5 0-0 0-0	2-3 0-2 0-3 3-6 2-4 0-1 0-1 0-0 0-0	5-10 2-2 4-4 1-1 2-3 0-0 0-0 0-0 0-0 2-2	3 2 3 3 10 1 2 1 2 1	2 0 2 4 1 0 2 0	15 6 10 20 20 4 2 0 2 0 2	2 2 2 6 5 1 0 0	2 0 3 2 2 0 1 0	1 1 3 4 0 1 0 0	0 1 1 0 1 0 0 0 0 0	30 29 32 37 30 15 10 11

Halftime: Colorado State 37, San Diego State 29. FG%: Colorado State 53.8, San Diego State 45.0. 3FG%: San Diego State 43.5, Colorado State 33.3. FT%: San Diego State 100.0, Colorado State 72.7 Officials: Randy Richardson, Michael Reed, Michael Irving. Technicals: None.



# GAME 22 San Diego State 81 No. 17 Utah State 67

Feb. 3, 2024 | San Diego, Calif. Viejas Arena | Att.: 12,414

**SAN DIEGO** – Jaedon LeDee had 16 points and nine rebounds to lead San Diego State to an 81-67 win against Great Osobor and No. 17 Utah State on Saturday to pull the defending Mountain West champion Aztecs within one game of the first-place Aggies.

LeDee scored nine points in the second half of the showdown between the conference's top two scorers and rebounders. Osobor had 17 points and seven rebounds for the surprise conference leaders, who were picked ninth in the preseason media poll.

The Aztecs (17-5, 6-3 Mountain West) beat the Aggies (19-3, 7-2) for the fifth straight time. That streak includes a win in the conference tournament championship game, and the Aztecs went on to reach their first Final Four, where they lost to UConn in the national championship game.

Jay Pal scored a season-high 16 points to go with seven rebounds for the Aztecs while Micah Parrish added 14 and Darrion Trammell had 12.

SDSU has won 33 straight games when a loss is followed by a home game.

Mason Falslev scored 16 and Darius Brown II had 13 for Utah State.

SDSU took a 42-36 halftime lead on Reese Waters' corner 3-pointer with four seconds left.

LeDee took over by scoring nine points in the first 4 1/2 minutes of the second half, including a 3-pointer, to help the Aztecs take a 54-44 lead.

The Aggies pulled within seven points with seven minutes to go before Elijah Saunders made consecutive shots for the Aztecs, including a 3-pointer that pushed the lead to 70-58.

While the big matchup was LeDee vs. Osobor, Dutcher shook up his lineup by starting Pal and Trammell over Parrish and Saunders.

The Aztecs improved to 10-0 at home against Utah State since it joined the Mountain West in 2013-14. Eight have been by double digits.

San Diego State held a 39-30 rebounding margin in the game. The Aztecs outshot the Aggies from the field (47.3%-41.0%) and from deep (45.0%-26.1%) while USU was better from the free throw line (84.6%-71.4%).

Next up for San Diego State is a road game at Air Force on Tuesday night, February 6, at 8:30 p.m. MT/7:30 p.m. PT. The game will be broadcast on FS1 and San Diego Sports 760.

Utah State	)	FG	3FG	FT	R	F	TP	A	TO	S	B	MP
Osobor	*	8-14	0-2	1-1	7	4	17	1	0	3	0	37
Johnson	*	3-8	1-4	0-0	1	3	7	1	1	0	1	26
Martinez	*	1-7	1-4	5-7	3	1	8	5	4	0	0	36
Brown II	*	4-14	2-7	3-3	8	1	13	5	3	3	1	40
Falslev	*	7-11	2-3	0-0	5	5	16	1	1	1	0	26
Uduje		1-4	0-1	0-0	1	3	2	0	1	1	0	16
Templin		1-1	0-0	2-2	0	2	4	0	0	0	2	9
Jackson		0-2	0-2	0-0	0	0	0	1	2	0	0	4
Sakho		0-0	0-0	0-0	1	2	0	1	0	0	0	5
TEAM					4				0			
			/ 00	11-13	30	21	67	15	12	8	4	200
Totals		25-61	0-23	11-13	30	41	07		14	•	•	200
			6-23 3FG	FT	R	F	TP	A	TO	s	в	MP
<b>Totals</b> <u>San Diega</u> Pal										-	-	
San Diego	o Sta	te FG	3FG	FT	R	F	TP	A	TO	s	B	MP
<b>San Diega</b> Pal	sta *	te FG 5-5	3FG 2-2	<b>FT</b> 4-6	<b>R</b>	<b>F</b>	<b>TP</b>	<b>A</b>	<b>TO</b>	<b>S</b>	<b>B</b>	<u>MP</u> 26
<mark>San Diega</mark> Pal LeDee Butler	sta *	te FG 5-5 6-13	3FG 2-2 1-2	FT 4-6 3-4	<b>R</b> 7 9	<b>F</b>	<b>TP</b> 16 16	<b>A</b> 0 2	<b>TO</b> 1 5	<b>S</b> 1 2	<b>B</b> 1	MP 26 35 30
<mark>San Diega</mark> Pal LeDee	o Sta * *	te FG 5-5 6-13 2-7	3FG 2-2 1-2 0-1	FT 4-6 3-4 3-4	R 7 9 2	F 1 3 0	<b>TP</b> 16 16 7	A 0 2 4	<b>TO</b> 1 5	<b>S</b> 1 2	B 1 0	MP 26 35 30 30
<mark>San Diega</mark> Pal LeDee Butler Trammell	• Sta * * *	te FG 5-5 6-13 2-7 3-5	3FG 2-2 1-2 0-1 1-2	FT 4-6 3-4 3-4 5-6	R 7 9 2 2	F 1 3 0 3	TP 16 16 7 12	A 0 2 4 3	1 5 1 2	<b>S</b> 1 2	B 1 0 0	MP 26 35 30
<mark>San Diega</mark> Pal LeDee Butler Trammell Waters	• Sta * * *	te FG 5-5 6-13 2-7 3-5 2-8	3FG 2-2 1-2 0-1 1-2 1-4	FT 4-6 3-4 3-4 5-6 2-2	R 7 9 2 2 2	F 1 3 0 3 0	<b>TP</b> 16 16 7 12 7	A 0 2 4 3 1	<b>TO</b> 1 5 1 2 0	<b>s</b> 1 2 2 1 1	B 1 0 0 1 0	MP 26 35 30 30 25
San Diega Pal LeDee Butler Trammell Waters Parrish	• Sta * * *	te FG 5-5 6-13 2-7 3-5 2-8 5-11	3FG 2-2 1-2 0-1 1-2 1-4 2-5	FT 4-6 3-4 3-4 5-6 2-2 2-2	R 7 9 2 2 2 2 2	F 1 3 0 3 0 4	<b>TP</b> 16 16 7 12 7 14	A 0 2 4 3 1 0	1 5 1 2 0 0	<b>S</b> 1 2 2 1 1 1	B 1 0 0 1 0 2	MP 26 35 30 30 25 21
San Diega Pal LeDee Butler Trammell Waters Parrish Byrd	• Sta * * *	te FG 5-5 6-13 2-7 3-5 2-8 5-11 0-1	<b>3FG</b> 2-2 1-2 0-1 1-2 1-2 1-4 2-5 0-0	FT 4-6 3-4 5-6 2-2 2-2 0-0	R 7 9 2 2 2 2 2	F 1 3 0 3 0 4 1	<b>TP</b> 16 16 7 12 7 14 0	A 0 2 4 3 1 0 0	10 1 5 1 2 0 0 1	<b>S</b> 1 2 2 1 1 1 0	B 1 0 1 1 0 2 1	MP 26 35 30 30 25 21 14
San Diega Pal LeDee Butler Trammell Waters Parrish Byrd Saunders	• Sta * * *	te FG 5-5 6-13 2-7 3-5 2-8 5-11 0-1 3-5	3FG 2-2 1-2 0-1 1-2 1-4 2-5 0-0 2-4	FT 4-6 3-4 5-6 2-2 2-2 2-2 0-0 0-0	R 7 9 2 2 2 2 2 4 1	F 1 3 0 3 0 4 1 1	<b>TP</b> 16 16 7 12 7 14 0 8	A 0 2 4 3 1 0 0 0	<b>TO</b> 1 5 1 2 0 0 1 1 0	S 1 2 1 1 1 0 0	B 1 0 1 0 2 1 0	MP 26 35 30 30 25 21 14 14

Halftime: San Diego State 42, Utah State 36. FG%: San Diego State 47.3, Utah State 41.0. 3FG%: San Diego State 45.0, Utah State 26.1. FT%: Utah State 84.6, San Diego State 71.4. Officials: Deron White, Eric Curry, Jason Garretson. Technicals: None.



# GAME 23 No. 24 San Diego State 77 Air Force 64

Feb. 6, 2024 | USAFA, Colo. Clune Arena | Att.: 1,556

AIR FORCE ACADEMY, Colo. – Reese Waters scored 15 points, making five of San Diego State's season-high 11 3-pointers, and the 24th-ranked Aztecs cruised to a 77-64 win over Air Force on Tuesday night.

The Aztecs (18-5, 7-3 Mountain West) took 5 1/2 minutes to settle in and grab their first lead, but once they did they never looked back. They broke open the game with a 13-0 first-half run and eventually led by 25 in winning their ninth straight over the Falcons (8-14, 1-9).

San Diego State moved into a four-way tie for first place in the conference standings, joining No. 25 New Mexico, No. 22 Utah State and Boise State.

The physical presence of Jaedon LeDee down low proved too much for Air Force to handle as he finished with 14 points and nine rebounds. San Diego State played hounding defense, too, and forced 14 turnovers - including three shot-clock infractions.

Beau Becker and Jeffrey Mills both had 15 points to lead Air Force. Two of the Falcons' top scorers, Rytis Petraitis and Ethan Taylor, were held to a combined 10 points. Petraitis got into foul trouble trying to help contain LeDee.

Micah Parrish added 14 points and Lamont Butler tacked on 11 for the Aztecs. Waters' five 3-pointers were a career-high and the most by an Aztec since the first game of the season on November 6.

San Diego State was dominant in the first half, leading 45-20 at the break. It was the second time since 1996-97 that the Aztecs led a Division One team on the road by that much at halftime. To build that lead, SDSU shot 70.0% from the field, 72.7% from beyond the arc and 75.0% from the free throw line while Air Force turned the ball over 11 times.

The Aztecs outshot the Falcons from the field (51.0%-45.7%) and from the free throw line (72.7%-57.1%) while both teams made half of their three point attempts. San Diego State had more rebounds (29-25) and fewer turnovers (9-14).

San Diego State heads to Reno, Nevada, to face the Wolf Pack on Friday, February 9, at 5 p.m. PT. The game will be broadcast on CBS Sports Network and San Diego Sports 760.

San Diego S	Stat	e FG	3FG	FT	R	F	TP	A	TO	S	В	MP
Parrish	*	4-6	2-3	4-4	1	3	14	2	3	1	0	27
LeDee	*	4-9	0-0	6-8	9	3	14	2	0	1	0	25
Butler	*	5-8	0-0	1-2	3	2	11	1	3	1	0	24
Trammell	*	2-4	2-2	0-0	2	2	6	4	0	2	1	31
Waters	*	5-8	5-8	0-0	4	2	15	2	2	1	0	27
Pal		0-2	0-1	1-3	5	1	1	2	0	1	3	20
Heide		3-3	0-0	0-0	0	1	6	0	0	0	0	12
Byrd		1-5	1-5	0-0	1	1	3	0	0	1	0	14
Saunders		1-2	1-2	4-4	2	3	7	1	1	0	1	12
Davis		0-0	0-0	0-1	0	1	0	0	0	0	0	3
Johnson Jr.		0-1	0-0	0-0	0	0	0	0	0	0	0	3
Alger		0-0	0-0	0-0	0	0	0	0	0	0	0	1
Schwarz		0-1	0-1	0-0	1	0	0	0	0	0	0	1
TEAM					1				0			
Totals		25-49	11-22	16-22	29	19	77	14	9	8	5	200
Air Force		FG	3FG	FT	R	F	TP	A	TO	s	В	MP
n 1							11		10	2	D	
Becker	*	5-6	4-4	1-2	4	1	15	2	10	<u> </u>	0	
	*	<u>5-6</u> 0-6	4-4 0-0	1-2 4-8		-					_	29 30
Petraitis					4	1	15	2	1	1	0	29 30
<u>Becker</u> Petraitis Taylor Brown	*	0-6	0-0	4-8	4	1	15 4	2 3	1	1 2	0	29
Petraitis Taylor	*	0-6 3-12	0-0	4-8 0-0	4 8 4	1 5 2	15 4 6	2 3 2	1 3 0	1 2 1	0 0 0	29 30 34 36
Petraitis Taylor Brown Mills	* * *	0-6 3-12 3-5	0-0 0-5 0-0	4-8 0-0 3-3	4 8 4 3	1 5 2 3	15 4 6 9	2 3 2 0	1 3 0 2	1 2 1 0	0 0 0 2	29 30 34 36 36
<u>Petraitis</u> Taylor Brown	* * *	0-6 3-12 3-5 5-9	0-0 0-5 0-0 3-7	4-8 0-0 3-3 2-2	4 8 4 3 0	1 5 2 3 2	15 4 6 9 15	2 3 2 0 3	1 3 0 2 2	1 2 1 0 1	0 0 0 2 0	29 30 34 36
Petraitis Taylor Brown Mills Boylan Beasley	* * *	0-6 3-12 3-5 5-9 1-3	0-0 0-5 0-0 3-7 0-1	4-8 0-0 3-3 2-2 0-0	4 8 4 3 0 0	1 5 2 3 2 2 2	15 4 6 9 15 2	2 3 2 0 3 0	1 3 0 2 2 0	1 2 1 0 1 0	0 0 0 2 0 0	29 30 34 36 36 7 9
Petraitis Taylor Brown Mills Boylan Beasley Kerney	* * *	0-6 3-12 3-5 5-9 1-3 0-0	0-0 0-5 0-0 3-7 0-1 0-0	4-8 0-0 3-3 2-2 0-0 0-0	4 8 4 3 0 0 0	1 5 2 3 2 2 2 2	15 4 6 9 15 2 0	2 3 2 0 3 0 0	1 3 0 2 2 2 0 1	1 2 1 0 1 0 1	0 0 2 0 0 0	29 30 34 36 36 7 9 10
Petraitis Taylor Brown Mills Boylan Beasley Kerney Giles	* * *	0-6 3-12 3-5 5-9 1-3 0-0 2-2	0-0 0-5 0-0 3-7 0-1 0-0 2-2	4-8 0-0 3-3 2-2 0-0 0-0 1-2	4 8 4 3 0 0 0 0	1 5 2 3 2 2 2 2 2 1	15 4 6 9 15 2 0 7	2 3 2 0 3 0 0 0 0 0	1 3 0 2 2 2 0 1 1	1 2 1 0 1 0 1 1	0 0 2 0 0 0 0 0	29 30 34 36 36 7 9
Petraitis Taylor Brown Mills Boylan Beasley Kerney Giles Ruggles	* * *	0-6 3-12 3-5 5-9 1-3 0-0 2-2 2-3	0-0 0-5 0-0 3-7 0-1 0-0 2-2 1-1	4-8 0-0 3-3 2-2 0-0 0-0 1-2 1-2 1-2 0-0	4 8 4 3 0 0 0 0 1 3	1 5 2 3 2 2 2 2 1 1	15 4 6 9 15 2 0 7 6	2 3 2 0 3 0 0 0 0 0 0	1 3 0 2 2 0 1 1 1	1 2 1 0 1 0 1 1 0	0 0 2 0 0 0 0 0 0 0	29 30 34 36 36 7 9 9 10 8
Petraitis Taylor Brown Mills Boylan	* * *	0-6 3-12 3-5 5-9 1-3 0-0 2-2 2-3 0-0	0-0 0-5 0-0 3-7 0-1 0-0 2-2 1-1 0-0	4-8 0-0 3-3 2-2 0-0 0-0 1-2 1-2	4 8 4 3 0 0 0 0 1 3 0	1 5 2 3 2 2 2 2 1 1 0	15 4 6 9 15 2 0 7 6 0	2 3 0 3 0 0 0 0 0 0 0	1 3 0 2 2 0 1 1 1 1 0	1 2 1 0 1 1 1 0 0 0	0 0 2 0 0 0 0 0 0 0 0	29 30 34 36 36 7 9 9 10 8 1

Halftime: San Diego State 45, Air Force 20. FG%: San Diego State 51.0, Air Force 45.7. 3FG%: San Diego State 50.0, Air Force 50.0. FT%: San Diego State 72.7, Air Force 57.1 Officials: Randy

McCall, Shawn Lehigh, Chuck Jones. Technicals: None.

**RENO, Nev.** – After trailing for the majority of the game, No. 24-ranked San Diego State came back to take a late lead but ran out of steam in overtime, falling 70-66 at Nevada on Friday evening.

**GAME 24** 

Nevada 70

No. 24 San Diego State 66

Feb. 9, 2024 | Reno, Nev. Lawlor Events Center | Att.: 11,394

San Diego State (18-6, 7-4 Mountain West) was led by Jaedon LeDee, who scored 20 points and grabbed seven rebounds. Darrion Trammell totaled nine points for the Aztecs while Micah Parrish neared a double-double with nine points and ten rebounds. Parrish and Trammell also combined for eight of SDSU's ten assists.

For the Wolf Pack (19-5, 6-4), Kenan Blackshear scored 22 points including eight of the team's ten points in overtime. Jarod Lucas scored 15 and Nick Davidson tacked on 14.

Nevada led from the first possession of the game until there was 6:46 remaining in regulation, when SDSU evened the score at 46. The Aztecs claimed their first lead on a three-point play by Jay Pal with 3:47. The game remained close, with Nick Davidson making a layup with five seconds remaining to force overtime. San Diego State had a chance to win in regulation but Trammell was unable to get a shot off.

In the overtime period, SDSU started out by scoring the first four points before the Wolf Pack responded with six unanswered to take a two point lead. San Diego State tied things up with a pair of free throws before Tre Coleman scored a go-ahead layup with 12 seconds remaining. Trammell missed a three at the end for SDSU before a Nevada rebound and pair of free throws ended the game.

In a very physical game, San Diego State finished with 27 fouls and Nevada had 25 while both team had a starter foul out (Lamont Butler, SDSU; K.J. Hymes, Nevada). A defensive battle, each team turned the ball over 16 times and struggled from deep, hitting just three 3-pointers each (all in the first half) despite the first three baskets of the game coming from beyond the arc.

As Dutcher alluded to, Nevada outscored SDSU 15-6 on second chance points. The Aztecs outshot the Wolf Pack from the bonus stripe (85.2%-46.2%) but Nevada was better from the field (46.2%-40.8%) and long range (23.1%-15.8%).

San Diego State returns home to Viejas Arena for a pair of big Mountain West matchups next week. SDSU hosts Colorado State at 6 p.m. PT on Tuesday evening and No. 25-ranked New Mexico at 7 p.m. PT on Friday night. Tuesday's game will be televised on CBS Sports Network with a radio broadcast on San Diego Sports 760.

San Diego S	State	FG	3FG	FT	R	F	TP	A	TO	S	B	MP
Parrish	*	2-11	1-7	4-4	10	3	9	4	1	0	0	38
LeDee	*	4-8	0-0	12-14	7	4	20	1	7	1	0	33
Butler	*	2-5	1-2	0-0	0	5	5	0	1	1	0	20
Trammell	*	4-7	0-3	3-4	2	1	11	4	3	1	0	41
Waters	*	3-9	1-4	0-0	3	3	7	1	0	2	1	29
Pal		1-2	0-0	1-1	2	4	3	0	1	1	2	24
Byrd		0-2	0-2	0-0	2	2	0	0	0	1	0	15
Saunders		2-3	0-1	2-2	3	2	6	0	0	0	0	13
Heide		2-2	0-0	1-2	2	3	5	0	2	0	0	12
TEAM					1				1			
Totals		20-49	3-19	23-27	32	27	66	10	16	7	3	220
Nevada		FG	3FG	FT	R	F	TP	A	TO	s	В	MP
Coleman	*	2-10	1-6	2-2	3	3	7	4	3	2	0	40
Davidson	*	6-10	0-2	2-4	5	4	14	1	3	1	0	35
Hymes	*	0-1	0-0	2-4	1	5	2	0	0	0	1	15
Lucas	*	4-9	2-4	5-6	5	4	15	2	1	1	0	39
Blackshear	*	8-15	0-0	6-12	4	4	22	1	6	2	0	33
Diacksnear		0.17	0-0	0-12								
		0-1	0-0	2-2	6	2	2	4	1	0	0	32
Foster Rolison									1	0 2	<u>0</u> 0	<u>32</u> 18
Foster Rolison		0-1	0-0	2-2	6	2	2	4	· · ·		-	
Foster		0-1 2-3	0-0 0-0	2-2 0-0	6	2	2 4	4	1	2	0	18
Foster Rolison McIntosh		0-1 2-3 1-2	0-0 0-0 0-1	2-2 0-0 0-0	6	2 2 1	2 4 2	4 2 0	1	2	0	18 9

Halfhime: Nevada 30, San Diego State 27. FG%: Nevada 46.2, San Diego State 40.8. 3FG%: Nevada 23.1, San Diego State 15.8. FT%: San Diego State 85.2, Nevada 59.4. Officials: Gregory Nixon, Marques Pettigrew, Deldre Carr. Technicals: None.



# GAME 25 San Diego State 71 Colorado State 55

Feb. 13, 2024 | San Diego, Calif. Viejas Arena | Att.:12,414

**SAN DIEGO** – San Diego State overcame a 14-point halftime deficit with a dominant second half to beat Colorado State, 71-55, on Tuesday night. It matches the Aztecs' largest deficit overcome in a victory this season.

The night's scoring started with a Jaedon LeDee dunk on the first possession of the game, but Colorado State responded with a 14-0 scoring run to take a double-digit lead within the first three and a half minutes. The Rams ultimately carried a 14-point lead into the break, giving SDSU their largest halftime deficit in a game this season.

In a tale of two halves, the Scarlet and Black outscored Colorado State 40-11 in the second half on their way to the 16-point victory. It is the second time this season the Aztecs have overcome a 14-point deficit in a victory, while the 11 second half points allowed is the fewest in a half this year.

With 9:47 left in regulation, a pair of Jay Pal free throws gave San Diego State their first lead since the first possession of the game. From that point on, the defense surrendered just three points to the Rams ending the game on an 18-3 scoring run.

LeDee was the second half spark after missing majority of the first 20 minutes due to early foul trouble. The senior forward put up 21 points in the second half, including 14 of the team's first 16. His 27 total points led all scorers.

Lamont Butler recorded the first double-double of his career with 11 points and a career-high 10 rebounds. He also had three of SDSU's eight steals. Darrion Trammell was the third and final Aztec in double-figures, scoring 11 points and adding a game-high five assists.

San Diego State remains at home to close out the week as they welcome New Mexico to Viejas Arena on Friday night. Tip-off will be at 7 p.m. on FS1.



## GAME 26 San Diego State 81 New Mexico 70

Feb. 16, 2024 | San Diego, Calif. Viejas Arena | Att.: 12,414

SAN DIEGO – Jaedon LeDee's 23 points and career-high four steals led San Diego State past New Mexico 81-70 at Steve Fisher Court at Viejas Arena on Friday evening to extend SDSU's home winning streak to 19 games, the longest active streak in the nation.

2023-24 RECAPS AND BOX SCORES

Lamont Butler chipped in 13 points and three steals and Elijah Saunders added 12 for the Aztecs (20-6, 9-4 Mountain West). Eight of Saunders' 12 points came on an individual 8-2 run for him to help SDSU pull away late in the second half. Jay Pal grabbed seven rebounds to lead San Diego State while taking three steals of his own, a season-high. Sophomore Miles Byrd had a career-high four blocks and matched a career-high with six assists, becoming the first Aztec to accomplish the feat since at least 1996-97.

When asked about Saunders' stretch, Head Coach Brian Dutcher said: "Elijah Saunders hit critical threes for us in that stretch, and unafraid, he stepped up. He was open, he let it go. Those were important baskets he made."

Jaelen House had 22 points to lead the way for New Mexico (20-6, 8-5). JT Toppin (18 points, ten rebounds) and Mustapha Amzil (10 points, 11 rebounds) logged double-doubles and Donovan Dent scored 11 for the Lobos.

San Diego State shot 61.5% in the first half to take a 39-28 lead into the break. The Aztecs' defense held New Mexico to just 35.5% from the field and 22.7% from deep in the game while SDSU shot 56.9% and 41.2% from beyond the arc. New Mexico was better from the free throw line (91.3%-69.6).

SDSU's bench played a big role in the victory, outscoring New Mexico's reserves 25-15 while San Diego State's defense blocked six shots to the Lobos' O. Each team was sloppy with the ball as the Aztecs turned it over 20 times and New Mexico did so 19 times. SDSU spread the ball around, with every player who saw the court making at least one basket and the team totaling 20 assists on 29 made baskets.

San Diego State hits the road next week, playing at Utah State at 7 p.m. MT (6 p.m. PT) on Tuesday. The game will be televised on CBS Sports Network and can be heard on San Diego Sports 760.

# GAME 27 Utah State 68 No. 19 San Diego State 63

Feb. 20, 2024 | Logan Utah Dee Glenn Smith Spectrum | Att.: 9,233

LOGAN, Utah – Darius Brown II scored a season-high 25 points as Utah State survived a late run by No. 19 San Diego State to win 68-63 on Tuesday night.

Jaedon LeDee led the Aztecs (20-7, 9-5) with 23 points and tied for the team lead with six rebounds. Reese Waters added 11 points and three assists while Miles Byrd scored 10 points including a pair of dunks.

Great Osobor matched his career high with seven assists while adding 17 points and seven rebounds for the Aggies (22-5, 10-4). Mason Falslev chipped in 10 points to reach doubles figures for Utah State.

San Diego State trailed 31-26 at halftime and Utah State pushed its lead to 58-49 with 7:52 remaining. The Aztecs responded with a 9-1 run including seven points from LeDee to make it a one-point game with 4:47 left.

The Aggies pulled away from there with SDSU not making another field goal until it cut the lead to five with three seconds remaining.

"We haven't made enough timely plays down the stretch. That's usually what the difference is," said Head Coach Brian Dutcher after the game. "You've got to make a timely play or two and I've watched them blow teams out in here. We fought. We held them to a pretty decent point total, 68 points when they're averaging close to 80 in here."

Utah State outshot the Aztecs from the field (49.0%-42.9%) and from the beyond the arc (31.8%-15.8%) while San Diego State was better from the free throw line (80.0%-73.3%).

San Diego State outscored Utah State off turnovers (20-7) and in bench points (28-6) but the Aggies scored more in the paint (36-26).

San Diego State will play at Fresno State on Saturday in SDSU's final weekend game of the regular season. With a 7 p.m. PT tip time, the game will be broadcast on CBS Sports Network and San Diego Sports 760.

Colorado S	tate	FG	3FG	FT	R	F	TP	A	TO	S	B	MP
Scott	*	1-3	0-0	2-2	6	5	4	1	1	1	0	17
Cartier	*	4-5	0-0	4-5	1	2	12	2	1	1	0	22
Strong	*	5-12	3-7	1-2	3	2	14	2	0	0	0	29
Stevens	*	4-13	3-6	0-0	4	1	11	5	2	1	1	35
Clifford	*	4-11	1-5	1-2	4	3	10	0	5	1	2	34
Mbemba		0-0	0-0	1-2	0	5	1	0	1	0	0	11
Palmer		0-2	0-2	0-0	2	3	0	1	0	2	0	23
Lake		1-5	1-4	0-0	2	0	3	0	3	2	0	22
Evans		0-0	0-0	0-0	0	1	0	1	0	1	0	5
Jackson		0-0	0-0	0-0	0	0	0	0	0	0	0	1
Payne		0-1	0-0	0-0	0	0	0	0	0	0	0	1
Johnson		0-1	0-1	0-0	0	0	0	0	0	0	0	1
TEAM					2				0			
Totals		19-53	8-25	9-13	24	23	55	12	13	9	3	200
<u>San Diego</u> Parrish	Stc *		3FG 0.2	FT	<u>R</u>	<u>F</u>	<u></u> 5	A 3	<u>10</u>	<u>s</u>	<u>B</u>	<u>MP</u> 25
Parrish	_	2-8	0-2	1-2	5	3	5	3	1	1	1	25
LeDee	*	10-14	0-0	7-11	6	2	27	0	1	1	1	26
Butler			0-1	5-6	10	0	11	1	1	3	0	34
		3-7								-	-	
Trammell	*	4-11	3-6	0-0	3	2	11	5	4	1	0	33
Trammell Waters	*	4-11 1-6	3-6 0-3	0-0 2-2	6	1	11	2	4	1	0	33 22
Trammell Waters Pal		4-11 1-6 1-1	3-6 0-3 0-0	0-0 2-2 1-2	6	1	11 4 3	2	4 3 2	1 1 0	0 0 3	33 22 21
Trammell Waters Pal Byrd		4-11 1-6 1-1 1-2	3-6 0-3 0-0 1-2	0-0 2-2 1-2 2-2	6 7 1	1 2 0	11 4 3 5	2 2 0	4 3 2 1	1 1 0 1	0 0 3 0	33 22 21 10
Trammell Waters Pal Byrd Saunders		4-11 1-6 1-1 1-2 2-5	3-6 0-3 0-0 1-2 1-3	0-0 2-2 1-2 2-2 0-0	6 7 1 2	1 2 0 3	11 4 3 5 5	2 2 0 1	4 3 2 1 0	1 1 0 1 0	0 0 3 0 0	33 22 21 10 12
Trammell Waters Pal Byrd Saunders Heide		4-11 1-6 1-1 1-2 2-5 0-0	3-6 0-3 0-0 1-2 1-3 0-0	0-0 2-2 1-2 2-2 0-0 0-0	6 7 1 2 1	1 2 0 3 2	11 4 3 5 5 0	2 2 0 1 0	4 3 2 1 0 1	1 1 0 1 0 0	0 0 3 0 0 0 0	33 22 21 10 12 10
Trammell Waters Pal Byrd Saunders Heide Johnson Jr.		4-11 1-6 1-1 1-2 2-5 0-0 0-0	3-6 0-3 0-0 1-2 1-3 0-0 0-0	0-0 2-2 1-2 2-2 0-0 0-0 0-0 0-0	6 7 1 2 1 0	1 2 0 3 2 2 2	11 4 3 5 5 0 0	2 2 0 1 0 0	4 3 2 1 0 1 0	1 1 0 1 0 0 0	0 0 3 0 0 0 0 0	33 22 21 10 12 10 3
Trammell Waters Pal Byrd Saunders Heide Johnson Jr. Alger		4-11 1-6 1-1 1-2 2-5 0-0 0-0 0-0	3-6 0-3 0-0 1-2 1-3 0-0 0-0 0-0	0-0 2-2 1-2 2-2 0-0 0-0 0-0 0-0 0-0	6 7 1 2 1 0	1 2 0 3 2 2 2 0	11 4 3 5 5 0 0 0	2 2 0 1 0 0 0	4 3 2 1 0 1 0 0	1 0 1 0 0 0 0	0 0 3 0 0 0 0 0 0	33 22 21 10 12 10 3 3
Trammell Waters Pal Byrd Saunders Heide Johnson Jr. Alger Lawin		4-11 1-6 1-1 1-2 2-5 0-0 0-0 0-0 0-0 0-0	3-6 0-3 0-0 1-2 1-3 0-0 0-0 0-0 0-0 0-0	0-0 2-2 1-2 2-2 0-0 0-0 0-0 0-0 0-0 0-0 0-0	6 7 1 2 1 0 1 0	1 2 0 3 2 2 2 0 0	11 4 3 5 5 0 0 0 0 0	2 2 0 1 0 0 0 0	4 3 2 1 0 1 0 0 0 0	1 0 1 0 0 0 0 0	0 0 3 0 0 0 0 0 0 0 0	33 22 21 10 12 10 3 1 1
Trammell Waters Pal Byrd Saunders Heide Johnson Jr. Alger Lawin Davis		4-11 1-6 1-1 1-2 2-5 0-0 0-0 0-0 0-0 0-0 0-0 0-0	3-6 0-3 0-0 1-2 1-3 0-0 0-0 0-0 0-0 0-0 0-0 0-0	0-0 2-2 1-2 2-2 0-0 0-0 0-0 0-0 0-0 0-0 0-0 0-0	6 7 1 2 1 0 1 0 1 0	1 2 0 3 2 2 2 0 0 0 0	11 4 3 5 5 0 0 0 0 0 0 0 0	2 2 0 1 0 0 0 0 0 0	4 3 2 1 0 1 0 0 0 0 1	1 0 1 0 0 0 0 0 0 0	0 0 3 0 0 0 0 0 0 0 0 0 0	33 22 21 10 12 10 3 1 1 1 1
Trammell Waters Pal Saunders Saunders Heide Johnson Jr. Alger Lawin Davis Lopez		4-11 1-6 1-1 1-2 2-5 0-0 0-0 0-0 0-0 0-0	3-6 0-3 0-0 1-2 1-3 0-0 0-0 0-0 0-0 0-0	0-0 2-2 1-2 2-2 0-0 0-0 0-0 0-0 0-0 0-0 0-0	6 7 1 2 1 0 1 0 1 0	1 2 0 3 2 2 2 0 0	11 4 3 5 5 0 0 0 0 0	2 2 0 1 0 0 0 0	4 3 2 1 0 1 0 0 0 0 1 0	1 0 1 0 0 0 0 0	0 0 3 0 0 0 0 0 0 0 0	33 22 21 10 12 10 3 1 1
Trammell Waters Pal Byrd Saunders Heide Johnson Jr. Alger Lawin Davis		4-11 1-6 1-1 1-2 2-5 0-0 0-0 0-0 0-0 0-0 0-0 0-0	3-6 0-3 0-0 1-2 1-3 0-0 0-0 0-0 0-0 0-0 0-0 0-0	0-0 2-2 1-2 2-2 0-0 0-0 0-0 0-0 0-0 0-0 0-0 0-0	6 7 1 2 1 0 1 0 1 0	1 2 0 3 2 2 2 0 0 0 0	11 4 3 5 5 0 0 0 0 0 0 0 0	2 2 0 1 0 0 0 0 0 0	4 3 2 1 0 1 0 0 0 0 1	1 0 1 0 0 0 0 0 0 0	0 0 3 0 0 0 0 0 0 0 0 0 0	33 22 21 10 12 10 3 1 1 1 1

Halftime: Colorado State 44, San Diego State 30. FG%: San Diego State 44.4, Colorado State 35.8. 3FG%: Colorado State 32.0, San Diego State 29.4. FT%: San Diego State 72.0, Colorado State 69.2. Officials: DJ Carstensen, Randy Richardson, Bill Vinovich. Technicals: Colorado State Cach (2nd, 5:42).

New Mexico	FG	3FG	FT	R	F	TP	A	TO	s	В	MP
Toppin	* 7-10	0-0	4-4	10	4	18	0	1	1	0	30
	* 1-4	0-0	0-0	2	4	2	0	1	0	0	14
Dent	* 3-10	0-0	5-5	2	3	11	2	6	3	0	32
Mashburn, Jr.	* 1-10	0-6	0-0	2	0	2	1	2	0	0	24
House	* 6-13	3-7	7-9	3	0	22	2	5	4	0	34
Amzil	2-5	1-2	5-5	11	3	10	0	2	1	0	30
Baker Jr.	1-6	1-5	0-0	0	1	3	0	1	0	0	18
Washington	1-4	0-2	0-0	0	2	2	0	0	0	0	13
Forsling	0-0	0-0	0-0	0	0	0	0	0	0	0	2
Mushila	0-0	0-0	0-0	1	0	0	1	0	2	0	4
TEAM				2				1			
Totals	22-62	5-22	21-23	22	10	70		10		•	
IUIUIS	22-02	3-77	21-23	33	18	70	6	19	11	0	200
San Diego S		3FG	21-23 FT	33 R	18 F	70 TP	6 A	19 TO	s	U B	200 MP
<u>San Diego S</u>							-			-	
<u>San Diego S</u> Parrish	tate FG	3FG	FT	R	F	TP	A	то	s	B	MP
<u>San Diego S</u> Parrish Pal	<b>tate FG</b> * 3-6	3FG 1-3	<b>FT</b> 0-0	<b>R</b> 3	<b>F</b>	<b>TP</b> 7	<b>A</b> 4	<b>TO</b> 0	<b>S</b>	<b>B</b>	<u>MP</u> 29
<mark>San Diego S</mark> Parrish Pal LeDee	tate FG * 3-6 * 2-6	3FG 1-3 0-1	FT 0-0 2-6	<b>R</b> 3 7	<b>F</b> 3	<b>TP</b> 7	<b>A</b> 4 2	<b>TO</b> 0 4	<b>S</b> 0 3	<b>B</b> 0	<u>MP</u> 29 21
San Diego S Parrish Pal LeDee Butler	tate FG * 3-6 * 2-6 * 7-10	3FG 1-3 0-1 1-2	FT 0-0 2-6 8-11	<b>R</b> 3 7 3	F 3 4 2	TP 7 6 23	<b>A</b> 4 2 2	<b>TO</b> 0 4 2	<b>S</b> 0 3 4	B 0 0 0	<u>MP</u> 29 21 35
San Diego S Parrish Pal LeDee Butler	tate FG * 3-6 * 2-6 * 7-10 * 5-9	3FG 1-3 0-1 1-2 1-3	FT 0-0 2-6 8-11 2-2	R 3 7 3 2	F 3 4 2 3	TP 7 6 23 13	<b>A</b> 4 2 2 1	<b>TO</b> 0 4 2 3	<b>S</b> 0 3 4 3	<b>B</b> 0 0 0 0	<u>MP</u> 29 21 35 28
San Diego S Parrish Pal LeDee Butler Trammell	tate FG * 3-6 * 2-6 * 7-10 * 5-9 * 2-5	3FG 1-3 0-1 1-2 1-3 1-3	FT 0-0 2-6 8-11 2-2 2-2	<b>R</b> 3 7 3 2 4	F 3 4 2 3 5	TP 7 6 23 13 7	A 4 2 2 1 4	<b>TO</b> 0 4 2 3 2	S 0 3 4 3 0	B 0 0 0 0 0	MP 29 21 35 28 21
San Diego S Parrish Pal LeDee Butler Trammell Waters	itate         FG           *         3-6           *         2-6           *         7-10           *         5-9           *         2-5           3-4	3FG 1-3 0-1 1-2 1-3 1-3 0-0	FT 0-0 2-6 8-11 2-2 2-2 2-2 2-2	<b>R</b> 3 7 3 2 4 1	F 3 4 2 3 5 1	<b>TP</b> 7 6 23 13 7 8	A 4 2 2 1 4 1	<b>TO</b> 0 4 2 3 2 3	<b>S</b> 0 3 4 3 0 0	B 0 0 0 0 0 0 0	MP 29 21 35 28 21 25
San Diego S Parrish Pal LeDee Butler Trammell Waters Byrd	itate         FG           *         3-6           *         2-6           *         7-10           *         5-9           *         2-5           3-4         1-2	<b>3FG</b> 1-3 0-1 1-2 1-3 1-3 1-3 0-0 1-1	FT 0-0 2-6 8-11 2-2 2-2 2-2 2-2 0-0	R 3 7 3 2 4 1 2	F 3 4 2 3 5 1 1	TP 7 6 23 13 7 8 3	A 4 2 2 1 4 1 6	<b>TO</b> 0 4 2 3 2 3 3 3	<b>S</b> 0 3 4 3 0 0 0	B 0 0 0 0 0 0 0 0 4	MP 29 21 35 28 21 25 17
San Diego S Parrish Pal LeDee Butler Trammell Waters Byrd Saunders	itate         FG           *         3-6           *         2-6           *         7-10           *         5-9           *         2-5           3-4         1-2           5-8         5-8	<b>3FG</b> 1-3 0-1 1-2 1-3 1-3 0-0 1-1 2-4	FT 0-0 2-6 8-11 2-2 2-2 2-2 2-2 0-0 0-0	R 3 7 3 2 4 1 2 3	F 3 4 2 3 5 1 1 3	TP 7 6 23 13 7 8 3 12	A 4 2 2 1 4 1 6 0	TO 0 4 2 3 3 2 3 3 3 3	S 0 3 4 3 0 0 1 0	B 0 0 0 0 0 0 0 4 0	MP 29 21 35 28 21 25 17 19

Halftime: San Diego State 39, New Mexico 28. FG%: San Diego State 56.9, New Mexico 35.5. 3FG%: San Diego State 1.2, New Mexico 22.7. FT%: New Mexico 91.3, San Diego State 69.6. Officials: Michael Irving, Michael Reed, Eric Curry. Technicals: Parrish, San Diego State (14:21, 2nd), Washington, New Mexico (14:21, 2nd), New Mexico Coath (2nd, 11:17).

San Diego	Stat	e FG	3FG	FT	R	F	TP	Α	TO	S	B	MP
Parrish	*	1-7	0-2	0-0	3	2	2	2	0	0	1	25
Pal	*	1-3	0-2	2-2	6	3	4	1	0	0	0	17
LeDee	*	8-13	0-0	7-9	6	3	23	0	1	0	0	33
Butler	*	0-5	0-3	0-0	2	3	0	0	3	2	0	23
Trammell	*	3-5	0-1	0-0	0	1	6	3	2	2	0	26
Waters		4-8	1-4	2-2	3	2	11	3	1	0	0	26
Saunders		2-6	1-4	0-0	5	2	5	0	0	0	0	19
Heide		1-2	0-0	0-0	3	1	2	0	1	0	0	11
Byrd		4-7	1-3	1-2	3	2	10	2	1	2	0	20
TÉAM					3				0			
Totals		24-56	3-19	12-15	34	19	63	11	9	6	1	200
Utah Stat	te	FG	3FG	FT	R	F	TP	A	TO	s	B	MP
Osobor	*	7-10	0-1	3-5	7	2	17	7	2	2	2	38
Johnson	*	3-4	0-1	0-0	4	2	6	1	0	0	0	25
Martinez	*	2-11	0-4	0-0	6	3	4	3	2	1	0	34
Brown II	*	8-13	5-9	4-4	4	0	25	2	2	0	0	39
Falslev	*	3-9	1-5	3-4	3	2	10	2	4	0	0	31
Sakho		1-1	0-0	0-0	2	4	2	0	0	0	1	16
Uduje		1-3	1-2	1-2	3	1	4	1	0	0	0	16
TEAM					2				0			
Totals		25-51	7-22	11-15	31	14	68	16	10	3	3	200

Halftime: Utah State 31, San Diego State 26. FG%: Utah State 49.0, San Diego State 42.9. 3FG%: Utah State 31.8, San Diego State 15.8. FT%: San Diego State 80.0, Utah State 73.3 Officials: Greg Nixon, Verne Harris, Chance Moore. Technicals: Sakho, Utah State (14:28, 2nd), Waters, San Diego State (10:16, 2nd).



# GAME 28 No. 19 San Diego State 73 Fresno State 41

Feb. 24, 2023 | Fresno, Calif. Save Mart Center | Att.: 6,452

**FRESNO, Calif.** – No. 19-ranked San Diego State scored the first 12 points of the game and did not look back from there as it dismantled Fresno State 73-41 at Save Mart Center in Fresno, Calif., on Saturday night.

San Diego State (21-7, 10-5 Mountain West Conference) has won three of its last four.

Jaedon LeDee finished with 22 points on 8-of 11 shooting including 15 points in the first half and grabbed 11 rebounds for his 10th double-double of the season. He is the first Aztecs player to accomplish the feat since Jalen McDaniels in 2018-19. LeDee also had a season-high three blocks.

Jay Pal added 14 points for the Aztecs highlighted by a pair of dunks, Reese Waters had 12 and Micah Parrish 10.

It was the second straight double-digit loss for Fresno State (11-16, 4-10), which had a 27-point loss to the Aztecs on Jan. 3.

Isaiah Hill led the Bulldogs with 12 points. Xavier DuSell added 10.

San Diego State opened on a 29-5 run and led 42-16 at the break. LeDee was 5 of 7 from the floor, made all four of his free throws and grabbed eight rebounds in the first half. Fresno State shot 24% (6 of 25) and missed 11 of 13 3-point attempts before the break. The Bulldogs' 16 points in the first half was the second lowest total in a half allowed by SDSU on the season. The Aztecs also grabbed 25 rebounds and had eight assists to go with five blocks in the opening period.

The Aztecs outscored Fresno State 28-12 in the paint, 14-8 on second chance points, 17-0 on the fast break and 18-2 off the bench. SDSU also finished ahead of the Bulldogs in rebounds (52-34), assists (13-3) and blocks (9-4). San Diego State shot better in all three facets of the game: from the floor (41.8%-24.6%), from deep (29.6%-18.5%) and from the line (81.8%-66.7%).

San Diego State hosts San Jose State on Tuesday night on Steve Fisher Court at Viejas Arena. The Aztecs' Black History Month Celebration game will be broadcast on CBS Sports Network and San Diego Sports 760.

San Diego S	State	e FG	3FG	FT	R	F	TP	A	TO	S	B	MP
Parrish	*	3-10	2-5	2-2	7	2	10	1	1	1	1	24
Pal	*	6-9	0-1	2-3	5	1	14	0	0	0	0	23
LeDee	*	8-11	1-1	5-6	11	1	22	2	0	0	3	26
Butler	*	1-6	0-2	0-0	5	2	2	3	1	1	1	19
Trammell	*	3-7	1-4	0-0	2	1	7	6	0	1	0	33
Waters		5-11	2-6	0-0	3	1	12	0	1	0	0	24
Saunders		1-5	1-4	0-0	3	2	3	1	0	0	0	13
Byrd		1-3	1-2	0-0	3	0	3	0	1	0	1	12
Heide		0-2	0-0	0-0	5	1	0	0	0	0	2	12
Davis		0-1	0-1	0-0	0	2	0	0	0	0	0	5
Johnson Jr.		0-1	0-0	0-0	1	0	0	0	0	0	1	4
Alger		0-0	0-0	0-0	0	0	0	0	0	0	0	2
Lawin		0-0	0-0	0-0	0	0	0	0	0	0	0	2
Schwarz		0-1	0-1	0-0	1	0	0	0	0	0	0	2
TEAM					6				1			
Totals		28-67	8-27	9-11	52	13	73	13	5	3	9	200
Fresno Sta	ite	FG	3FG	FT	R	F	TP	A	то	s	В	MP
Hill	*	5-14	1-6	1-2	3	1	12	1	0	2	0	35
Weaver	*	1-6	0-2	1-2	3	0	3	2	0	0	2	28
Pope	*	2-11	2-6	3-4	5	3	9	0	1	2	0	31
Colimerio	*	2-4	0-1	1-2	8	3	5	0	1	0	0	31
<u>Colimerio</u> DuSell	*		0-1 2-10	1-2 0-0	8	3 1	5 10	0	1	0 0	0	<u>31</u> 38
		2-4										
DuSell		2-4 4-13	2-10	0-0	3	1	10	0	2	0	1	38
DuSell Taveras		2-4 4-13 0-4	2-10 0-0	0-0	3	1	10 0	0	2 2 2	0	1	<u>38</u> 10
DuSell Taveras Geneste Jr.		2-4 4-13 0-4 0-1	2-10 0-0 0-0	0-0 0-0 2-2	3 2 1	1 0 1	10 0 2	0 0 0	2 2 0	0 0 0	1 1 0	<u>38</u> 10 8
DuSell Taveras Geneste Jr. Vasquez Jr.		2-4 4-13 0-4 0-1 0-2	2-10 0-0 0-0 0-2	0-0 0-0 2-2 0-0	3 2 1 2	1 0 1 0	10 0 2 0	0 0 0 0	2 2 0 0	0 0 0 0	1 1 0 0	38 10 8 7

Halftime: San Diego State 42, Fresno State 16. FG%: San Diego State 41.8, Fresno State 24.6. 3FG%: San Diego State 29.6, Fresno State 18.5. FT%: San Diego State 81.8, Fresno State 66.7 Officials: Bill Vinovich, Kristyne Esparza, Michael Mojica. Technicals: None.



## GAME 29 No. 20 San Diego State 72 San Jose State 64

Feb. 27, 2024 | San Diego, Calif. Viejas Arena | Att.: 12,414

**SAN DIEGO** — Jaedon LeDee had 27 points - 21 in the second half - and 11 rebounds for No. 20 San Diego State, which held off last-place San Jose State 72-64 on Tuesday night to keep pace in the tight Mountain West Conference race.

The defending regular-season and MWC Tournament champion Aztecs (22-7, 11-5) beat the Spartans for the 13th straight time to remain just behind conference co-leaders Utah State and Boise State. The Aztecs get six days off before playing at UNLV next Tuesday night and then finishing the regular season at home against Boise State on March 8.

LeDee helped the Aztecs to a 52-35 lead midway through the second half before the Spartans clawed back to 57-52. He rebounded Micah Parrish's missed 3-pointer and then had a steal and slam dunk as part of a three-point play to give SDSU a 62-54 advantage. LeDee finished with his 11th double-double of the season.

"He's a dangerous player and to his credit, everybody knows it, and he still ends up with another double-double," Aztecs coach Brian Dutcher said. "That's a first-team All-American to me."

Dutcher called it "a quiet 27" for LeDee.

"He did it however he could. He rebounded the ball and got some putbacks, he ran the floor, got some baskets, and he scored a lot of different ways, which good players do. It's not just one-dimensional scoring," the coach said.

A 3-pointer by Alvaro Cardenas and a putback by Latrell Davis pulled the Spartans to 64-60 with 2:20 to go.

Elijah Saunders had 10 points for SDSU, including a huge dunk with 50 seconds left following a San Jose State turnover to give the Aztecs a 66-60 lead. They made six free throws in the final 31 seconds.

Myron Amey Jr. scored 17 points for San Jose State (9-20, 2-14), and Trey Anderson had 14.

LeDee, continually pounded inside by double teams, made a turnaround jumper and a bank shot in the opening minute of the second half, giving the Aztecs a 33-22 lead. He then scored five points during a 15-2 run that pushed it to 52-35.

The Aztecs remained in The Associated Press Top 25 for a second straight week, dropping just one spot after a week in which they lost 68-63 at Utah State and won 73-41 at Fresno State.

San Jose St	ate	FG	3FG	FT	R	F	TP	A	T0	S	B	MP
Gorener	*	3-7	0-3	0-0	3	3	6	1	2	0	0	33
T. Anderson	*	7-15	0-4	0-0	6	3	14	2	1	0	2	36
Seixas	*	1-1	1-1	0-0	3	4	3	0	0	0	1	12
Amey Jr.	*	6-14	5-9	0-0	10	3	17	4	4	1	0	33
Cardenas	*	4-12	3-8	0-0	1	3	11	2	1	1	0	36
Davis		6-11	0-3	1-2	3	1	13	0	0	1	0	26
Humer		0-0	0-0	0-0	2	2	0	0	0	0	2	11
Mitchell Jr.		0-1	0-1	0-0	2	1	0	1	1	0	0	14
TEAM					1				1			
Totals		27-61	9-29	1-2	31	20	64	10	10	3	5	200
IUIUIS		27-01	1-21	14	51	20				Ŭ	-	
San Diego		te FG	3FG	FT	R	F	TP	A	TO	s	B	MP
<b>San Diego</b> Parrish	Sta	te FG 3-6	<b>3FG</b>	<b>FT</b> 2-2	<b>R</b>	<b>F</b>	<b>TP</b> 9	<b>A</b>	<b>TO</b> 0	<b>S</b> 0	<b>B</b>	<u>MP</u> 29
<mark>San Diego</mark> Parrish Pal	Sta *	te FG 3-6 1-4	<b>3FG</b> 1-4 0-1	FT 2-2 1-3	R	F	<b>TP</b> 9 3	A	TO	s	B	<u>MP</u> 29 15
<b>San Diego</b> Parrish	Sta *	te FG 3-6	<b>3FG</b>	<b>FT</b> 2-2	R 0 3	<b>F</b> 2	<b>TP</b> 9	<b>A</b> 1	<b>TO</b> 0	<b>S</b> 0	<b>B</b> 1	<u>MP</u> 29
<mark>San Diego</mark> Parrish Pal LeDee	<u>Sta</u> * *	te FG 3-6 1-4 9-16	<b>3FG</b> 1-4 0-1 0-0	FT 2-2 1-3 9-11	<b>R</b> 0 3	<b>F</b> 2 1	<b>TP</b> 9 3 27	<b>A</b> 1 1 0	<b>TO</b> 0	<b>S</b> 0 0 2	<b>B</b> 1	<u>MP</u> 29 15 35
San Diego Parrish Pal LeDee Butler	<u>Sta</u> * *	te FG 3-6 1-4 9-16 3-10	<b>3FG</b> 1-4 0-1 0-0 1-5	FT 2-2 1-3 9-11 0-0	<b>R</b> 0 3 11 3	<b>F</b> 2 1 1	<b>TP</b> 9 3 27 7	A 1 1 0 3	<b>TO</b> 0 1 3	<b>S</b> 0 0 2 1	B 1 0 0	<u>MP</u> 29 15 35 27
San Diego Parrish Pal LeDee Butler Trammell	<u>Sta</u> * *	te FG 3-6 1-4 9-16 3-10 0-3	3FG 1-4 0-1 0-0 1-5 0-3	FT 2-2 1-3 9-11 0-0 0-0	<b>R</b> 0 3 11 3 4	<b>F</b> 2 1 1 1 0	<b>TP</b> 9 3 27 7 0	A 1 1 0 3 8	<b>TO</b> 0 1 3 1 3	<b>S</b> 0 2 1 0	B 1 0 0 1 0	<u>MP</u> 29 15 35 27 32
San Diego Parrish Pal LeDee Butler Trammell Waters	<u>Sta</u> * *	te FG 3-6 1-4 9-16 3-10 0-3 1-6	3FG 1-4 0-1 0-0 1-5 0-3 1-2	FT 2-2 1-3 9-11 0-0 0-0 2-2	R 0 3 11 3 4 6	F 2 1 1 1 0 0	<b>TP</b> 9 3 27 7 0 5	A 1 1 0 3 8 3	<b>TO</b> 0 1 3 1 3 0	S 0 2 1 0 0	B 1 0 0 1 0 0	<u>MP</u> 29 15 35 27 32 19
San Diego Parrish Pal LeDee Butler Trammell Waters Saunders	<u>Sta</u> * *	te FG 3-6 1-4 9-16 3-10 0-3 1-6 4-7	<b>3FG</b> 1-4 0-1 0-0 1-5 0-3 1-2 2-4	FT 2-2 1-3 9-11 0-0 0-0 2-2 0-0	R 0 3 11 3 4 6 2	F 2 1 1 1 0 0	<b>TP</b> 9 3 27 7 0 5 10	A 1 0 3 8 3 0	<b>TO</b> 0 1 3 1 3 0 0	S 0 2 1 0 0 0	B 1 0 1 0 1 0 0 0 0	<u>MP</u> 29 15 35 27 32 19 22
San Diego Parrish Pal LeDee Butler Trammell Waters Saunders Byrd	<u>Sta</u> * *	te FG 3-6 1-4 9-16 3-10 0-3 1-6 4-7 2-4	<b>3FG</b> 1-4 0-1 0-0 1-5 0-3 1-2 2-4 0-1	FT 2-2 1-3 9-11 0-0 0-0 2-2 0-0 2-2	R 0 3 11 3 4 6 2 4	F 2 1 1 0 0 0 0	<b>TP</b> 9 3 27 7 0 5 10 6	A 1 0 3 8 3 0 2	<b>TO</b> 0 1 3 1 3 0 0	S 0 2 1 0 0 0 0 2	B 1 0 1 0 1 0 0 0 0	<u>MP</u> 29 15 35 27 32 19 22 16

Halftime: San Diego State 29, San Jose State 22. FG%: San Jose State 44.3, San Diego State 43.1. 3FG%: San Jose State 31.0, San Diego State 25.0. FT%: San Diego State 77.3, San Jose State 50.0. Officials: Mike Littlewood, Deron White, Scott Brown. Technicals: None.



March 5, 2024 | Las Vegas, Nev. Thomas & Mack Center | Att.: 7,911

LAS VEGAS — Lamont Butler scored five points over the final 1:06 to tie a game that No. 21-ranked San Diego State once trailed by 17, but it was not enough as the Aztecs fell to UNLV 62-58 at the Thomas & Mack Center in Las Vegas on Tuesday night.

Elijah Saunders led San Diego State (22-8, 11-6 Mountain West) with 14 points, one of four Aztecs to score in double figures. Saunders' four three-pointers were a career-high. Jaedon LeDee added 12 points and seven rebounds while Micah Parrish scored 11 points and Butler put up ten and four steals. Jay Pal also had seven rebounds for SDSU and Darrion Trammell tallied seven assists and four swipes for the Scarlet and Black.

"It felt good," said Saunders on his shooting. "My shots have been feeling really good lately. I was in rhythm."

It was the fourth win against a ranked team for the surging Rebels (19-10, 12-5), who have won 10 of 11 overall. Keylan Boone had 16 points and 11 rebounds. Dedan Thomas led UNLV with 19 points.

San Diego State has dominated this rivalry in recent years, beating the Rebels in 37 of the previous 48 meetings including 13 of 14 at the Thomas & Mack Center.

UNLV took an early 27-10 lead to begin the game but the Aztecs got back into contention, going on a 13-1 run to close the gap to five points.

The Rebels held onto the lead until Lamont Butler made a 3 and then stole the ball and put in a layup to tie it at 58 with 44.6 seconds left.

Thomas then answered with a jumper with 18 seconds remaining to put UNLV back in front, and Kalib Boone blocked Micah Parrish's 3-point attempt. Thomas' two free throws with 6.5 seconds remaining sealed the victory.

SDSU was dominant on the offensive glass, matching a season-high by grabbing 20 offensive rebounds. The Aztecs spread the ball around, earning 14 assists on 18 made baskets. San Diego State also had ten steals defensively to UNLV's seven.

The Rebels shot better from the field (40.0%-28.1%) and from beyond the arc (44.4%-33.3%) while the Aztecs were better from the free throw line (73.3%-66.7%).

San Diego State wraps up its regular season with one last game at Viejas Arena on Friday night against Boise State. The game is scheduled for 7 p.m. PT and will be televised on FS1 and San Diego Sports 760. The Aztecs will be honoring their seniors prior to tipoff.

San Diego	State	e FG	3FG	FT	R	F	TP	A	TO	S	B	MP
Parrish	*	4-12	3-9	0-0	5	3	11	2	0	1	0	30
Pal	*	0-5	0-0	0-0	7	3	0	0	0	0	1	13
LeDee	*	2-12	0-2	8-12	7	3	12	0	1	0	0	35
Butler	*	4-10	2-3	0-0	2	4	10	4	3	4	0	27
Trammell	*	1-8	0-4	3-3	2	2	5	7	1	4	0	33
Waters		1-4	1-4	0-0	1	2	3	0	1	0	0	15
Saunders		5-10	4-9	0-0	6	1	14	0	2	1	2	27
Byrd		1-3	1-2	0-0	2	1	3	1	0	0	1	17
Heide		0-0	0-0	0-0	0	0	0	0	0	0	0	5
TEAM					4				0			
Totals		18-64	11-33	11-15	36	20	58	14	8	10	4	200
UNLV		FG	3FG	FT	R	F	TP	A	TO	S	B	MP
Whaley Jr.	*	2-3	0-0	0-0	0	3	4	1	2	0	1	37
Ka. Boone	*	1.4		4 5	6	3		1	0	2		
		1-4	0-0	4-5			6			3	3	30
Ke. Boone	*	6-14	4-11	0-0	11	2	16	4	1	2	4	40
<u>Ke. Boone</u> Thomas Jr.	*											
		6-14	4-11	0-0	11	2	16	4	1	2	4	40
Thomas Jr.	*	6-14 6-15	4-11 2-4	0-0 5-9	11 3	2 1	16 10	4	1	2 0	4 0	40 37
<u>Thomas Jr.</u> Rodriguez	*	6-14 6-15 2-8	4-11 2-4 1-2	0-0 5-9 3-4	11 3 8	2 1 2	16 10 8	4 3 2	1 5 2	2 0 1	4 0 0	40 37 30 11 8
Thomas Jr. <u>Rodriguez</u> Jones	*	6-14 6-15 2-8 2-2	4-11 2-4 1-2 0-0	0-0 5-9 3-4 1-2	11 3 8 6	2 1 2 0	16 10 8 5	4 3 2 0	1 5 2 0	2 0 1 0	4 0 0 2	40 37 30 11 8
<u>Thomas Jr.</u> <u>Rodriguez</u> Jones Webster	*	6-14 6-15 2-8 2-2 1-3	4-11 2-4 1-2 0-0 1-1	0-0 5-9 3-4 1-2 1-1	11 3 8 6 0	2 1 2 0 0	16 10 8 5 4	4 3 2 0 0	1 5 2 0 1	2 0 1 0 1	4 0 0 2 0	40 37 30 11
<u>Thomas Jr.</u> <u>Rodriguez</u> Jones Webster Hicks	*	6-14 6-15 2-8 2-2 1-3 0-0	4-11 2-4 1-2 0-0 1-1 0-0	0-0 5-9 3-4 1-2 1-1 0-0	11 3 8 6 0 1	2 1 2 0 0 1	16 10 8 5 4 0	4 3 2 0 0 0	1 5 2 0 1 0	2 0 1 0 1 0	4 0 2 0 0	40 37 30 11 8 2
Thomas Jr. Rodriguez Jones Webster Hicks Johnson III	*	6-14 6-15 2-8 2-2 1-3 0-0 0-1	4-11 2-4 1-2 0-0 1-1 0-0 0-0	0-0 5-9 3-4 1-2 1-1 0-0 0-0	11 3 8 6 0 1 1	2 1 2 0 0 1 0	16 10 8 5 4 0 0	4 3 2 0 0 0 0 0	1 5 2 0 1 0 1	2 0 1 0 1 0 0	4 0 2 0 0 0	40 37 30 11 8 2 3

Halftime: UNLV 33, San Diego State 28. FG%: UNLV 40.0, San Diego State 28.1. 3FG%: UNLV 44.4, San Diego State 33.3. FT%: San Diego State 73.3, UNLV 66.7 Officials: Mike Reed, Randy Richardson, Mike Littlewood. Technicals: San Diego State Coach (15:30, 2nd).



# GAME 31 Boise State 79 No. 21 San Diego State 77

March 8, 2024 | San Diego, Calif. Viejas Arena | Att.: 12,414

**SAN DIEGO** – San Diego State suffered their first and only home loss of the season on Friday night, falling to Boise State, 79-77, in overtime.

The defeat snaps the Aztecs' 21-game home winning streak, which was the second-longest such streak in the country entering play, and denies them of their first perfect home season since 1966-67, finishing 14-1 on Steve Fisher Court at Viejas Arena.

SDSU twice had 10-point leads in regulation before the Broncos rallied. Lamont Butler made a layup for a 70-67 lead with 1:10 to go in regulation before a corner 3-pointer tied it with 52 seconds left. Butler made both ends of a one-and-one but then missed the front end with 31.1 seconds left and BSU's Roddie Anderson III hit a short jumper to send it to overtime.

In OT, Boise State's Max Rice heaved in a long 3-pointer as the shot clock expired to give BSU a 77-72 lead with 1:58 to go.

The Aztecs tied it with a shot off a rebound by Micah Parrish and a 3-pointer by Darrion Trammell. However, the Broncos' made a pair of free throws with just 1.7 seconds left and blocked the Aztecs' final shot at the buzzer to end the game.

Jaedon LeDee scored a game-high 21 points for the Aztecs while Butler scored 13, Micah Parrish 12 and Trammell 11. LeDee and Butler also pulled down six rebounds.

San Diego State will find out after Saturday's final league games what seed they will be for next week's conference tournament in Las Vegas.



## <u>GAME 32</u> [5] San Diego State 74 [4] UNLV 71

March 14, 2024 | Las Vegas, Nev. Thomas & Mack Center | Att.: 8,968

LAS VEGAS — Jaedon LeDee knocked down a jumper with 14 seconds left in overtime to give San Diego State the lead and added two free throws to set the final margin as the Aztecs topped UNLV 74-71 in the Quarterfinals of the Mountain West Conference tournament on Thursday.

San Diego State advances to Friday's Semifinals, where it will face Utah State, which needed overtime to get past Fresno State 87-75.

LeDee scored 34 points, a school record for a Mountain West tournament game, including seven in overtime, and added 16 rebounds for the Aztecs (23-9). Lamont Butler scored 12 points, finishing 5 of 8 from the floor. Darrion Trammell shot 4 for 9, including 3 for 4 from beyond the arc to finish with 11 points to go with a season-high five steals.

The Rebels (19-12) were led in scoring by Dedan Thomas Jr., who finished with 29 points and five assists. UNLV also got 17 points, eight rebounds and four blocks from Keylan Boone. Justin Webster finished with 14 points. The loss snapped the Rebels' fivegame winning streak.

LeDee scored nine points in the first half as San Diego State went into halftime trailing 27-22. For the sixth time this season, Trammell made a field goal in the final three seconds of the first half as he closed the Aztecs' deficit to five points at the break. LeDee's 18-point second half helped San Diego State finish off the three-point victory.

San Diego State was dominant on the glass, outrebounding UNLV 50-31 and outscoring the Rebels 20-8 on second chance points. The Aztecs were better in the paint by a 32-20 scoring margin. SDSU also excelled in transition, with nine steals to UNLV's four and 11 points to the Rebels' four on fast breaks.

UNLV was the better shooting team in the game, with a higher percentage than SDSU from the field (40.0%-36.6%), from beyond the arc (36.8%-26.1%) and from the free throw line (75.9%-61.5%).

San Diego State's Semifinals matchup with Utah State is slated for 6:30 p.m. on Friday. The game will be broadcast on CBS Sports Network and San Diego Sports 760.

Boise State		FG	3FG	FT	R	F	TP	A	TO	S	B	MP
<u>Stanley</u>	*	4-7	1-1	1-4	1	5	10	2	1	2	1	29
<u>Degenhart</u>	*	4-9	3-5	3-5	11	4	14	1	1	0	0	38
Anderson III	*	7-17	2-7	0-0	6	2	16	3	2	2	0	41
Agbo	*	4-13	2-6	0-0	5	2	10	0	0	1	0	29
Rice	*	3-7	2-6	2-2	1	2	10	2	3	0	0	34
Meadow		1-4	1-1	0-0	6	1	3	1	0	0	1	19
Whiting		2-3	0-0	2-2	2	0	6	2	0	0	0	12
Martin		3-4	0-1	4-6	4	4	10	2	2	0	0	22
Young		0-0	0-0	0-0	0	0	0	0	0	0	0	1
TEAM					1				2			
Totals		28-64	11-27	12-19	37	20	79	13	11	5	2	220
San Diego S	Sta	ite FG	3FG	FT	R	F	TP	A	TO	s	В	MP
<u>San Diego (</u> Parrish	Sto *	<u>ate FG</u> 5-14	<b>3FG</b> 2-8	<b>FT</b> 0-0	<b>R</b> 1	<b>F</b>	<b>TP</b> 12	<b>A</b> 2	<b>TO</b> 0	<b>S</b> 0	<b>B</b> 0	<u>MP</u> 25
Parrish	*	5-14	2-8	0-0	1	4	12	2	0	0	0	25
Parrish Pal	*	5-14 1-2	2-8 0-0	0-0 2-2	1	4	12	2 2	0 2	0	0	25 27
Parrish Pal LeDee	* * *	5-14 1-2 9-15	2-8 0-0 0-0	0-0 2-2 3-7	1 6 6	4 2 5	12 4 21	2 2 1	0 2 4	0 1 0	0 3 1	25 27 40
Parrish Pal LeDee Butler	* * *	5-14 1-2 9-15 5-10	2-8 0-0 0-0 0-3	0-0 2-2 3-7 3-4	1 6 6 6	4 2 5 4	12 4 21 13	2 2 1 2	0 2 4	0 1 0 1	0 3 1 0	25 27 40 34
Parrish Pal LeDee Butler Trammell Waters	* * *	5-14 1-2 9-15 5-10 4-9	2-8 0-0 0-0 0-3 1-4	0-0 2-2 3-7 3-4 2-2	1 6 6 6 3	4 2 5 4 0	12 4 21 13 11	2 2 1 2 5	0 2 4	0 1 0 1 2	0 3 1 0 0	25 27 40 34 35
Parrish Pal LeDee Butler Trammell	* * *	5-14 1-2 9-15 5-10 4-9 1-6	2-8 0-0 0-0 0-3 1-4 0-3	0-0 2-2 3-7 3-4 2-2 1-2	1 6 6 3 6	4 2 5 4 0	12 4 21 13 11 3	2 2 1 2 5 2	0 2 4	0 1 0 1 2 0	0 3 1 0 0 0	25 27 40 34 35 24
Parrish Pal LeDee Butler Trammell Waters Byrd	* * *	5-14 1-2 9-15 5-10 4-9 1-6 1-5	2-8 0-0 0-3 1-4 0-3 0-3	0-0 2-2 3-7 3-4 2-2 1-2 0-0	1 6 6 3 6 5	4 2 5 4 0 1 0	12 4 21 13 11 3 2	2 2 1 2 5 2 2 2	0 2 4 2 1 1 1	0 1 0 1 2 0 1	0 3 1 0 0 0 0	25 27 40 34 35 24 17
Parrish Pal LeDee Butler Trammell Waters Byrd Saunders	* * *	5-14 1-2 9-15 5-10 4-9 1-6 1-5 3-5	2-8 0-0 0-3 1-4 0-3 0-3 3-4	0-0 2-2 3-7 3-4 2-2 1-2 0-0 0-0	1 6 6 3 6 5 2	4 2 5 4 0 1 0	12 4 21 13 11 3 2 9	2 2 1 2 5 2 2 2 0	0 2 4 2 1 1 1 0	0 1 0 1 2 0 1 0	0 3 1 0 0 0 0 0	25 27 40 34 35 24 17 18

Halftime: Boise State 33, San Diego State 31. FG%: San Diego State 44.8, Boise State 43.8. 3FG%: Boise State 40.7, San Diego State 24.0. FT%: San Diego State 64.7, Boise State 63.2. Officials: Randy McCall, Michael Irving, Deldre Carr. Technicals: Parrish, San Diego State (16:54, 1st).

San Diego	Stat	e FG	3FG	FT	R	F	TP	A	TO	S	В	MP
Parrish 🖁	*	0-8	0-6	2-4	5	3	2	1	1	1	0	31
Pal	*	4-10	1-4	1-2	9	4	10	1	2	0	0	28
LeDee	*	11-21	1-1	11-18	16	2	34	1	2	2	1	39
Butler	*	5-8	0-1	2-2	3	1	12	3	2	0	1	40
Trammell	*	4-9	3-4	0-0	3	1	11	5	3	5	0	36
Waters		1-7	0-1	0-0	0	4	2	0	1	0	0	15
Saunders		0-5	0-4	0-0	2	0	0	0	0	1	0	17
Byrd		1-3	1-2	0-0	0	2	3	1	0	0	2	14
Heide		0-0	0-0	0-0	3	3	0	0	0	0	0	6
TEAM					9				2			
Totals		26-71	6-23	16-26	50	20	74	12	13	9	4	220
UNLV		FG	3FG	FT	R	F	TP	A	TO	s	В	MP
Whaley Jr.	*	2-7	0-0	2-4	4	4	6	1	2	0	1	37
Ke. Boone	*	5-13	3-8	4-5	8	3	17	1	1	0	4	45
Nowall	*	0.2	0.1	0.0	5	5	0	1	1	1	0	27

Totals		21-52	7-19	22-29	31	23	71	9	13	4	7	220
TEAM					5				2			
Johnson III		0-0	0-0	0-0	0	1	0	0	0	0	0	1
Webster		3-5	3-4	5-6	2	2	14	1	1	1	0	18
Hicks		0-0	0-0	0-0	0	1	0	0	1	0	0	4
Jones		1-1	0-0	1-2	1	2	3	0	0	0	0	8
Ka. Boone		0-0	0-0	0-0	0	0	0	0	0	0	0	1
Rodriguez	*	0-3	0-1	2-2	6	5	2	0	3	1	2	41
Thomas Jr.	*	10-21	1-5	8-10	0	0	29	5	2	1	0	43
Nowell	*	0-2	0-1	0-0	5	5	0	1	1	1	0	27

Halftime: UNLV 27, San Diego State 22. FG%: UNLV 40.4, San Diego State 36.6. 3FG%: UNLV 36.8, San Diego State 26.1. FT%: UNLV 75.9, San Diego State 61.5 Officials: Randy McCall, Randy Kichardson. Justin Shamion. Technicals: None.



# GAME 33 [5] San Diego State 86 [1] No. 18 Utah State 70

March 15, 2024 | Las Vegas, Nev. Thomas & Mack Center | Att.: 13,213

LAS VEGAS — Jaedon LeDee scored 22 points and San Diego State beat No. 18 Utah State 86-70 on Friday night to reach the final of the Mountain West Conference Tournament.

Lamont Butler added 16 points and Micah Parrish had 15 points for the Aztecs (24-9).

Great Osobor led the top-seeded Aggies (27-6) with 19 points and 10 rebounds while Ian Martinez scored 16 points and Isaac Johnson added 11.

San Diego State, the No. 5 seed, trailed by 17 in the first half but built a 69-56 lead with 8:12 left in the game led by LeDee, who scored 13 of his points during that span.

Both LeDee and Osobor were in foul trouble midway through the second half. Osobor picked up his third foul with 13:21 and sat out almost three minutes. LeDee picked up a third foul with 8:51, but stayed in game.

Osobor made one of two free throws to cut the Aztecs' lead to seven, but LeDee made two free throws and Butler added another to build the lead back to 10.

LeDee fouled out with 2:03 but the Aggies never got closer than eight points.

For the second straight game in the tournament, Darrion Trammell hit a 3-pointer as the half ended to cut the Aggies' lead to 39-36 at halftime.

Utah State led 34-17 when Osobor left the game with 6:22 left in the half. At that time, the MWC Player of the Year had 11 points. San Diego State immediately went on a seven-point run, sparked by a dunk by LeDee.

LeDee, who scored 34 points on Thursday against UNLV, played only eight minutes in the first half and scored five points.

SAN DIEGO STATE: The Aztecs had only five points off their bench on Thursday against UNLV, but had five in the first half against Utah State. Reese Waters scored 11 points off the bench against Utah State.

UTAH STATE: The Aggies, under first-year coach Danny Sprinkle, finished as regular-season champions and will wait until Sunday to find out their their NCAA Tournament fate.

San Diego State will play the winner of New Mexico and Colorado State in the championship game on Saturday.

San Diego Sta	te FG	3FG	FT	R	F	TP	A	TO	s	B	MP
Parrish *	6-12	2 1-4	2-2	7	2	15	2	0	2	1	29
<u>Pal</u> *	2-4	0-0	2-3	6	3	6	2	0	0	2	26
LeDee *	8-14	1-1	5-6	8	5	22	2	1	1	0	25
Butler *	4-8	3-5	5-8	5	3	16	3	1	1	0	27
<u>Trammell</u> *	2-5	i 2-4	4-5	0	3	10	5	1	1	0	31
Waters	5-11	0-3	1-2	5	3	11	0	1	0	1	25
Saunders	1-5	i 1-5	0-0	2	2	3	0	0	0	1	17
Heide	1-2	2 0-0	1-2	3	2	3	0	0	1	1	12
Byrd	0-1	0-1	0-0	2	0	0	0	1	0	0	8
Johnson Jr.	0-0	) 0-0	0-2	0	0	0	0	0	0	0	1
TEAM				5				0			
Totals	29-62	8-23	20-30	43	23	86	14	5	6	6	200
Utah State	FG	3FG	FT	R	F	TP	A	то	s	В	MP
Osobor *	7-10	0-0	5-10	5	3	19	1	3	0	3	31
Johnson *	3-5	i 1-1	4-4	5	2	11	0	0	0	0	28
Martinez *	3-7	3-6	7-7	5	5	16	2	1	0	0	34
Brown II *	3-11	0-4	2-2	5	1	8	5	1	1	1	37
Falslev *	3-8	0-3	0-1	2	3	6	0	1	0	0	20
Sakho	]-]	0-0	2-2	2	0	4	0	2	1	0	8
Uduje	0-4	0-3	0-2	1	3	0	0	0	0	0	15
Templin	0-1	0-0	1-2	4	3	1	1	0	1	0	9
Jackson	2-8	1-3	0-0	1	2	5	1	0	0	0	17
Grant	0-0	) 0-0	0-0	0	0	0	0	0	0	0	0
Brenchley	0-0	) 0-0	0-2	0	0	0	0	0	0	0	1
Burris	0-0	0-0	0-0	0	0	0	0	0	0	0	1
TEAM				5				0			
Totals	22-55	5-20	21-32	35	22	70	10	8	3	4	200

Halftime: Utah State 39, San Diego State 36. FG%: San Diego State 46.8, Utah State 40.0. 3FG%: San Diego State 34.8, Utah State 25.0. FT%: San Diego State 66.7, Utah State 65.6. Officials: Randy McCall, Deron White, Eric Curry. Technicals: None.



# <u>GAME 34</u> [7] New Mexico 68 [5] San Diego State 61

March 16, 2024 | San Diego, Calif. Viejas Arena | Att.: 11,112

LAS VEGAS (AP) Jaelen House had 28 points, Jamal Mashburn Jr. scored 21 and JT Toppin posted a double-double to propel sixth-seeded New Mexico to a 68-61 victory over No. 5 seed San Diego State in the championship game of the Mountain West Conference Tournament on Saturday at the Thomas & Mack Center, earning the Lobos an automatic berth in the NCAA Tournament.

New Mexico (26-9) had already made history by becoming the first team in the conference to win three games to reach the final. The Lobos won all three games by double digits and trailed for a total of 42 seconds. They were on the short end for just 6:38 against the Aztecs.

House had 15 points and Mashburn scored 13 to lead New Mexico to a 36-30 advantage at halftime. The Lobos led by as many as 14 and never trailed before intermission. Jaedon Ledee had a three-point play and scored five to spark a 10-2 run to close out the half for San Diego State (24-10).

New Mexico stayed in front in the second half until Reese Waters followed a three-point play with a 3-pointer to give the Aztecs a 44-43 lead with 12:12 remaining. The lead changed hands six times until Ledee made four straight free throws to put the Lobos up 54-51 with eight minutes left.

San Diego State took a 59-57 lead on two Ledee foul shots before House hit a pair to tie it. Toppin had a rebound basket for the lead and a layup and House added a three-point play in a victory-clinching 8-0 spurt and New Mexico led 67-59 with 36 seconds left.

House made 10 of 22 shots with three 3-pointers for the Lobos, adding five rebounds and three steals. Mashburn hit 6 of 16 shots with three 3-pointers. Toppin totaled 13 points and 11 rebounds.

Ledee finished with 25 points - going 11 for 11 at the free-throw line - for the Aztecs. Ledee sank 7 of 12 shots, while his teammates made just 13 of 44.

New Mexico won the tournament for the first time since it made its last NCAA Tournament appearance in 2014. It will be the school's 16th appearance in the event.

San Diego State, last season's national runners-up to UConn, upset top-seeded and 18th-ranked Utah State to reach the final.

New Mexi	0	FG	3FG	FT	R	F	TP	A	TO	S	B	MP
Toppin	*	6-8	0-0	1-2	11	3	13	1	0	1	0	35
Joseph	*	2-7	0-0	1-4	7	4	5	2	0	0	2	24
Dent	*	0-2	0-0	0-0	0	1	0	4	1	0	0	13
Mashburn, .	lr.*	6-16	3-8	6-7	4	1	21	0	0	2	0	35
House	*	10-22	3-7	5-5	5	2	28	1	1	3	0	37
Baker Jr.		0-3	0-2	0-0	4	1	0	0	1	0	2	21
Amzil		0-2	0-1	1-2	2	2	1	0	0	1	1	15
Washington		0-4	0-2	0-0	2	0	0	3	0	0	0	15
Mushila		0-0	0-0	0-0	0	2	0	0	0	0	0	4
Forsling		0-0	0-0	0-0	0	1	0	0	0	0	0	2
TEAM					7				1			
Totals		24-64	6-20	14-20	42	17	68	11	4	7	5	200
						••	••					
									-	•	-	
<u>San Diego</u>			3FG	FT	R	F	TP	A	то	s	B	MP
Parrish	*	3-6	1-3	0-0	3	<b>F</b>	7	<b>A</b>	<b>TO</b>	1	<b>B</b>	<u>MP</u> 28
						<b>F</b> 1 2		<b>A</b> 0	то	-	B	<u>MP</u> 28 23
Parrish	* *	3-6	1-3	0-0 2-3 11-11	3 3 6	F 1 2 3	7	A 0 1 2	<b>TO</b>	1	<b>B</b>	MP 28 23 37
Parrish Pal LeDee Butler	* * *	3-6 3-6 7-12 2-13	1-3 0-1 0-1 2-6	0-0 2-3 11-11 1-2	3 3 6 0	F 1 2 3 0	7 8 25 7	A 0 1 2 3	<b>TO</b> 0	1 0 1 0	<b>B</b> 1 3	MP 28 23 37 31
Parrish Pal LeDee	* *	3-6 3-6 7-12	1-3 0-1 0-1	0-0 2-3 11-11	3 3 6	F 1 2 3 0 4	7 8 25 7 3	A 0 1 2 3 4	<b>TO</b> 0 1 4	1 0 1	B 1 3 0	MP 28 23 37
Parrish Pal LeDee Butler	* * *	3-6 3-6 7-12 2-13	1-3 0-1 0-1 2-6	0-0 2-3 11-11 1-2	3 3 6 0	F 1 2 3 0	7 8 25 7	A 0 1 2 3	<b>TO</b> 0 1 4	1 0 1 0	B 1 3 0 0	MP 28 23 37 31
Parrish Pal LeDee Butler Trammell	* * *	3-6 3-6 7-12 2-13 1-5	1-3 0-1 0-1 2-6 1-3	0-0 2-3 11-11 1-2 0-0	3 3 6 0 7	F 1 2 3 0 4	7 8 25 7 3	A 0 1 2 3 4	<b>TO</b> 0 1 4 1	1 0 1 0	B 1 3 0 0 0	MP 28 23 37 31 32
Parrish Pal LeDee Butler Trammell Waters	* * *	3-6 3-6 7-12 2-13 1-5 2-7	1-3 0-1 0-1 2-6 1-3 0-3	0-0 2-3 11-11 1-2 0-0 3-3	3 3 6 0 7 5	F 1 2 3 0 4 3	7 8 25 7 3 7	A 0 1 2 3 4 0	<b>TO</b> 0 1 4 1 1 2	1 0 1 0 1 0	B 1 3 0 0 0	MP 28 23 37 31 31 32 17
Parrish Pal LeDee Butler Trammell Waters Byrd	* * *	3-6 3-6 7-12 2-13 1-5 2-7 0-2	1-3 0-1 0-1 2-6 1-3 0-3 0-1	0-0 2-3 11-11 1-2 0-0 3-3 0-0	3 3 6 0 7 5 6	F 1 2 3 0 4 3 2	7 8 25 7 3 7 0	A 0 1 2 3 4 0 1	<b>TO</b> 0 1 4 1 1 2 1	1 0 1 0 1 0 0 0	B 1 3 0 0 0 0 1 3	<u>MP</u> 28 23 37 31 32 17 13
Parrish Pal LeDee Butler Trammell Waters Byrd Saunders	* * *	3-6 3-6 7-12 2-13 1-5 2-7 0-2 2-5	1-3 0-1 2-6 1-3 0-3 0-1 0-2	0-0 2-3 11-11 1-2 0-0 3-3 0-0 0-0	3 3 6 0 7 5 6 3	F 1 2 3 0 4 3 2 1	7 8 25 7 3 7 0 4	A 0 1 2 3 4 0 1 2	<b>TO</b> 0 1 4 1 1 2 1 0	1 0 1 0 1 0 0 0 0	B 1 3 0 0 0 1 3 0	MP 28 23 37 31 32 17 13 17

Halftime: New Mexico 36, San Diego State 30. FG%: New Mexico 37.5, San Diego State 35.7. 3FG%: New Mexico 30.0, San Diego State 20.0. FT%: San Diego State 89.5, New Mexico 70.0. Officials: Verne Harris, Michael Irving, Greg Nixon. Technicals: House, New Mexico (14:41, 2nd).

# National Postseason Tournaments

## 15 Division I NCAA Tournament Appearances (11-15)

				ites (11-13)	SDSU	Opp.	Opp.			
Year	Date	Region	Round	Site	Seed	Seed	NR	Opponent	Result	Score
1975	March 14	West	First	Tempe, Ariz. (Univ. Activity Center)			17	UNLV	L	80-90
1976	March 13	West	First	Eugene, Ore. (McArthur Court)			6	UCLA	L	64-74
1985	March 14	West	First	Salt Lake City, Utah (Special Events Center)		4	9	UNLV	L	80-85
2002	March 15	Midwest	First	Chicago, Ill. (United Center)	13	4	13	Illinois	L	64-93
2006	March 16	Oakland	First	Salt Lake City, Utah (Huntsman Center)	11	6		Indiana	L	83-87
2010	March 18	Midwest	First	Providence, R.I. (Dunkin' Donuts Center)	11	6	15/14	Tennessee	L	59-62
2011	March 17	West	Second	Tucson, Ariz. (McKale Center)	2	15		No. Colorado	W	68-50
	March 19	West	Third	Tucson, Ariz. (McKale Center)	2	7		Temple	2ot-W	71-64
	March 24	West	Sweet 16	Anaheim, Calif. (Honda Center)	2	3	9/8	Connecticut	L	67-74
2012	March 16	Midwest	Second	Columbus, Ohio (Nationwide Arena)	6	11		N.C. State	L	65-79
2013	March 22	South	Second	Philadelphia, Pa. (Wells Fargo Center)	7	10		Oklahoma	W	70-55
	March 24	South	Third	Philadelphia, Pa. (Wells Fargo Center)	7	15		Fla. Gulf Coast	L	71-81
2014	March 20	West	Second	Spokane, Wash. (Spokane Veterans Memorial Arena)	4	13		N.M. State	ot-W	73-69
	March 22	West	Third	Spokane, Wash. (Spokane Veterans Memorial Arena)	4	12		N.D. State	W	63-44
	March 27	West	Sweet 16	Anaheim, Calif. (Honda Center)	4	1	4/5	Arizona	L	64-70
2015	March 20	South	Second	Charlotte, N.C. (Time Warner Cable Arena)	8	9		St. John's	W	76-64
	March 22	South	Third	Charlotte, N.C. (Time Warner Cable Arena)	8	1	4/5	Duke	L	49-68
2018	March 15	West	First	Wichita, Kan. (INTRUST Bank Arena)	11	6	21/19	Houston	L	65-67
2021	March 19	Midwest	First	Indianapolis, Ind. (Hinkle Fieldhouse)	6	11		Syracuse	L	62-78
2022	March 17	Midwest	First	Fort Worth, Texas (Dickies Arena)	8	9		Creighton	ot-L	69-72
2023	March 16	South	First	Orlando, Fla. (Amway Center)	5	12		Charleston	W	63-57
	March 18	South	Second	Orlando, Fla. (Amway Center)	5	13		Furman	W	75-52
	March 24	South	Sweet 16	Louisville, Ky. (KFC Yum! Center)	5	1	1/2	Alabama	W	71-64
	March 26	South	Elite 8	Louisville, Ky. (KFC Yum! Center)	5	6	rv/22	Creighton	W	57-56
	April 1	Final Four	National Semifinal	Houston, Texas (NRG Stadium)	5	9	25/25	Florida Atlantic	W	72-71
	April 3	Final Four	National Championship	Houston, Texas (NRG Stadium)	5	4	10/12	Connecticut	L	59-76

## Six Division | Postseason NIT Appearances (8-6)

Year D	Date	Round	Site	Opponent	Result	Score
1982 N	March 12	First	San Diego, Calif. (Sports Arena)	UC Irvine	L	69-70
2003 N	March 19	First	San Diego, Calif. (Cox Arena)	UC Santa Barbara	ot-W	67-62
Ν	March 21	Second	Lubbock, Texas (United Spirit Arena)	at Texas Tech	L	48-57
2007 N	March 14	First	Springfield, Mo. (Hammons Student Center)	at Missouri State	W	74-70
Ν	March 19	Second	Syracuse, N.Y. (Carrier Dome)	at Syracuse	L	64-80
2008 N	March 19	First	Gainesville, Fla. (O'Connell Center)	at Florida	L	49-73
2009 N	March 17	First	San Diego, Calif. (Cox Arena)	Weber State	W	65-49
Ν	March 20	Second	San Diego, Calif. (Jenny Craig Pavilion)	Kansas State	W	70-52
N	March 25	Quarterfinals	San Diego, Calif. (Cox Arena)	Saint Mary's	W	70-66
N	March 31	Semifinals	New York, N.Y. (Madison Square Garden)	vs. Baylor	L	62-76
2016 N	March 16	First	San Diego, Calif. (Viejas Arena)	IPFW	W	79-55
N	March 21	Second	San Diego, Calif. (Viejas Arena)	Washington	W	93-78
Ν	March 23	Quarterfinals	San Diego, Calif. (Viejas Arena)	Georgia Tech	W	72-56
N	March 29	Semifinals	New York, N.Y. (Madison Square Garden)	George Washington	L	46-65
			· · · ·		L	

## Three Division II NCAA Appearances (5-3) | Two Quarterfinal Appearances (1957, 1967)

Year	Date	Round	Site	Opponent	Result	Score
1957	March 2	First	San Diego, Calif.	Chapman	W	75-56
	March 9	Second	Denver, Colo.	at Regis (Colo.)	W	81-78
	March 13	Quarterfinals	Evansville, Ind.	vs. Cal State Los Angeles	L	55-57
1967	March 10	Sub-Regional	San Diego, Calif.	Portland State	W	101-73
	March 11	Region Champ.	San Diego, Calif.	Regis (Colo.)	W	81-78
	March 15	Quarterfinals	Evansville, Indiana	vs. Illinois State	3ot-L	76-77
1968	March 8	Sub-Regional	San Diego, Calif.	UC Irvine	L	69-78
	March 9	Regional Cons.	San Diego, Calif.	UC Davis	W	<u>79-7</u> 2

### Six NAIA Appearances (15-5) | 1941 National Champions | Three Title Game Appearances

Year	Date	Round	Site	Opponent	Result	Score
1939	March 14	First	Kansas City, Mo.	Northern State (S.D.)	W	49-25
	March 15	Second	Kansas City, Mo.	East Texas State	W	41-36
	March 16	Quarterfinals	Kansas City, Mo.	Manchester	W	49-41
	March 17	Semifinals	Kansas City, Mo.	Peru State (Neb.)	W	49-29
	March 18	Finals	Kansas City, Mo.	Southwest College (Kan.)	L	31-32
1940	March 12	First	Kansas City, Mo.	East Central State (Okla.)	W	36-35
	March 13	Second	Kansas City, Mo.	Appalachian State (N.C.)	W	48-46
	March 14	Quarterfinals	Kansas City, Mo.	Pittsburg State (Kan.)	W	32-30
	March 15	Semifinals	Kansas City, Mo.	Delta State (Miss.)	W	30-28
	March 16	Finals	Kansas City, Mo.	Tarkio College (Mo.)	L	42-52
1941	March 11	First	Kansas City, Mo.	Montana State	W	46-29
	March 12	Second	Kansas City, Mo.	Culver Stockton (Mo.)	ot-W	46-41
	March 13	Quarterfinals	Kansas City, Mo.	Texas Wesleyan	W	44-42
	March 14	Semifinals	Kansas City, Mo.	West Texas State	W	43-40
	March 15	Finals	Kansas City, Mo.	Murray State	W	36-34
1942	March 10	First	Kansas City, Mo.	Chadron State (Neb.)	W	39-36
	March 11	Second	Kansas City, Mo.	Bemidji State	L	32-41
1954	March 1	First	Pasadena, Calif.	Pasadena Nazarene	L	87-90
1956	March 13	First	Kansas City, Mo.	Alderson-Broaddus	W	77-64
	March 14	Second	Kansas City, Mo.	Gustavus Adolpus	L	60-69

# National Postseason Tournaments 1975 NCAA Tournament

(First Round)

### No. 17 UNLV 90, San Diego State 80 March 15, 1975 • Tempe, Ariz. University Activity Center • Att.: NA

TEMPE, Ariz. -- SDSU's first postseason game at the Division I level nearly produced an upset, but UNLV hung on for a 90-80 victory in the first round of the NCAA tournament.

The Aztecs received a game-high 25 points from Will Connelly and a double-double from Ray Leary, who added 10 points and a game-high 11 assists. San Diego State also tallied a double-double from Steve Copp, who pulled down a game-high 17 rebounds to go along with 16 points.

Eddie Öwens and Ricky Sobers led UNLV with 21 points each and Lewis Brown posted 18 points and 12 rebounds.

UNLV forced 22 turnovers and SDSU struggled from the free-throw line, converting just 10-of-25 attempts, allowing the Rebels to advance to the next round.

SDSU	FG	FT	REB	PF	TP	A	TO	В	ST	MP
Сорр	5-10	6-11	17	4	16	2	4	0	0	35
Kovach	5-11	0-2	5	3	10	1	2	0	1	33
Connelly	12-22	1-4	12	2	25	0	3	2	0	39
Bunting	2-9	0-0	5	4	4	2	5	0	0	30
Leary	5-9	0-0	1	5	10	11	5	0	0	31
Delsman	2-3	2-5	2	0	6	2	2	0	0	10
Green	3-4	1-2	3	1	7	0	1	0	3	5
Earle	0-2	0-0	2	4	0	0	0	0	0	13
Contreras	1-1	0-0	0	0	2	1	0	0	0	2
Welshans	0-0	0-1	2	1	0	0	0	0	0	2
Team			4							
Totals	35-71	10-25	53	24	80	19	22	2	4	200
	49.3	40.0								

UNLV	FG	FT	REB	PF	TP	Α	TO	B	ST	MP
Robinson	4-11	1-3	8	2	9	2	3	2	1	34
Gondrezick	4-11	0-0	4	5	8	1	0	0	0	18
Brown	9-14	0-1	12	4	18	0	1	3	2	30
Owens	10-15	1-4	8	2	21	0	4	0	4	31
Sobers	7-16	7-8	2	4	21	4	2	0	3	37
Batts	2-4	2-3	2	5	6	1	0	0	1	19
Smith	3-6	1-2	1	1	7	1	0	0	0	24
Milke	0-1	0-0	1	0	0	0	1	0	1	4
Porter	0-1	0-1	1	0	0	0	0	0	0	2
Freeman	0-0	0-0	1	1	0	0	1	0	0	1
Team			3							
Totals	39-79	12-22	43	24	90	9	12	5	12	200
	49.4	54.5								
Score By Peri	ods	1	2		Tota	I				
San Diego State		43	37		- 80	)				
UNLV		48	42		- 90	)				
Officials: Brown	and Crowell									

## **1976 NCAA Tournament**

(First Round)

No. 6 UCLA 74, San Diego State 64 March 13, 1976 • Eugene, Ore. McArthur Court • Att.: 9,100

EUGENE, Ore. -- Richard Washington, a 1976 second-team All-American, and Marques Johnson, the 1977 player of the year, combined for 44 points as UCLA defeated SDSU, 74-64, in the first round of the NCAA tournament.

The Aztecs gave the Bruins a game, trailing by just three points at intermission and using a 12-4 run to close to within eight with just under four minutes left.

SDSU's Academic All-American Steve Copp led the Aztecs with 20 points and 11 rebounds. Bob Kovach (11), Will Connelly (11) and Allen Bunting (10) also scored in double figures for the Aztecs. Washington led all scorers with 25 points for UCLA.

The Bruins used a stifling defense to hold SDSU to 34.2 percent shooting, but the Aztecs converted 14 of 19 free-throw opportunities. SDSU forced 19 UCLA turnovers, while limiting their own to only 11.

SDSU	FG	FT	REB	PF	TP	Α	TO	B	ST	MP
Leary	3-7	0-0	1	1	6	4	3	0	0	25
Earle	0-2	0-0	1	1	0	0	1	0	0	4
Delsman	2-4	0-0	2	3	4	2	1	0	1	18
Brown	0-0	0-0	1	0	0	0	0	0	0	1
Сорр	8-19	4-5	11	3	20	0	1	1	1	38
Dodd	0-0	0-0	0	0	0	0	0	0	0	1
Kovach	3-11	5-8	6	3	11	1	1	0	1	34
Connelly	5-14	1-2	9	3	11	0	0	0	0	38
Kramer	1-3	0-0	0	0	2	0	0	0	0	5
Bunting	3-13	4-4	5	3	10	2	4	1	0	36
Team			4							
Totals	25-73	14-19	40	17	64	9	11	2	3	200
	34.2	73.7								

UCLA	FG	FT	REB	PF	TP	Α	TO	B	ST	MP
Townsend	3-6	0-0	0	2	6	2	1	0	2	33
Washington	10-15	5-5	8	3	25	4	5	1	0	36
Vroman	0-0	0-0	2	2	0	0	1	0	0	4
Greenwood	1-3	2-2	3	4	4	1	3	0	1	22
Drollinger	2-4	0-0	7	4	4	1	1	0	0	14
Spillane	1-2	0-0	1	2	2	1	1	0	0	10
McCarter	4-9	2-5	5	0	10	2	1	1	2	38
Olinde	0-0	0-0	0	0	0	0	1	0	0	1
Johnson	7-9	5-6	9	4	19	2	4	4	1	35
Smith	2-7	0-0	1	1	4	1	1	0	0	7
Team			8							
Totals	30-55	14-18	44	22	74	14	19	6	6	200
	54.5	77.7								
Score By Period	ls	1	2		Toto	al				
San Diego State		32	32		- 6	4				
UCLA		35	39	)	- 7	4				
Officials: Fouty, D	reith.									

## 1982 NIT (First Round)

### UC Irvine 70, San Diego State 69 March 12, 1982 • San Diego, Calif. San Diego Sports Arena • Att.: 8,114

SAN DIEGO -- San Diego State's rally from an 11-point second-half deficit fell short as UC Irvine claimed a 70-69 victory in the first round of the NIT.

The Aztecs, who never led after the opening five minutes of the game, trailed 63-55 with eight minutes remaining before an 11-4 run cut the deficit to 67-66 with 2:49 remaining. SDSU trailed 70-69 and had an opportunity to win, but Don Plummer was unable to convert on a 21-foot jumper at the buzzer.

Plummer led the Aztecs with 19 points and added seven rebounds. Keith Smith had eight points while dishing out 13 assists for San Diego State.

The Anteaters shot 60.9 percent from the field while holding SDSU to only 43.7 percent shooting. However, the Aztecs countered with an aggressive defense that led to 13 steals and 19 UCI turnovers. SDSU also outrebounded the Anteaters 36-30, but only managed to shoot 7 of 13 from the line.

UCI	FG	FT	REB	PF	TP	Α	TO	В	ST	MP
Rainer	1-4	5-6	4	1	7	2	4	0	0	31
McDonald	2-8	2-2	7	3	6	2	2	0	0	29
Magee	9-12	2-4	5	0	20	0	4	0	1	23
Fuller	5-7	4-6	3	4	14	7	5	0	2	40
Whieldon	9-10	0-1	3	2	18	5	2	1	1	39
Thornton	2-3	1-2	6	4	5	0	1	0	0	20
Crossley	0-2	0-0	0	2	0	2	1	0	0	18
Team			2							
Totals	28-46	14-21	30	16	70	18	19	1	4	200
	60.9	66.7								
SDSU	FG	FT	REB	PF	TP	A	TO	B	ST	MP
Morris	3-10	3-4	2	3	9	1	1	0	2	21
Cage	5-10	0-0	9	2	10	0	1	1	1	40
Allen	1-1	0-0	2	0	2	0	0	0	0	7
Smith	3-12	2-4	0	4	8	13	5	0	3	38
Jones	6-16	1-3	5	3	13	2	1	1	1	36
Gordon	4-4	0-1	6	1	8	1	1	0	5	22
Caldwell	0-1	0-0	0	1	0	0	0	0	0	2
Plummer	9-16	1-1	7	3	19	1	3	0	0	27
Garwood	0-1	0-0	0	1	0	0	2	0	1	4
Holden	0-0	0-0	1	1	0	0	0	0	0	3
Team			4							
Totals	31-71	7-13	36	19	69	18	14	2	13	200
	43.7	53.8								
Score By Perio	ds	1	2		Tote	al				
UC Irvine		46	24		- 7	0				
San Diego State		40	29		- 6	•				

# 1985 NCAA Tournament

(First Round)

### No. 9 UNLV 85, San Diego State 80 March 14, 1985 • Salt Lake City, Utah Special Events Center • Att.: 7,351

SALT LAKE CITY -- SDSU made a late run at No. 9 UNLV but did not have enough firepower to overcome a 10-point halftime deficit as the Rebels earned an 85-80 victory in the first round of the NCAA tournament.

The Aztecs trailed by as many as 13 in the first half, but tied the game at 56 with under 10 minutes remaining. UNLV rebuilt the lead but SDSU did not give in to the more athletic Rebels as it cut the deficit to three, when Anthony Watson hit a jumper with 1:02 left. The Aztecs were forced to foul down the stretch and UNLV knocked down the free throws to secure the victory.

Leonard Allen poured in a game-high 23 points for SDSU and Anthony Watson scored 19. Forwards Michael Kennedy and John Martens also cracked double-figures as they added 11 points apiece. The Rebels were led by Armon Gilliam, who posted 21 points and 10 rebounds. Ritchie Adams, the Rebels' leading scorer on the season, was saddled with foul trouble from the start of the game and finished with 10 points in only 23 minutes of action.

SDSU	FG	FT	REB	PF	TP	A	TO	B	ST	MP
Kennedy	5-8	1-3	8	3	11	0	1	1	0	29
Martens	4-8	3-4	2	4	11	0	4	0	0	28
Allen	8-10	7-10	9	4	23	0	0	4	3	36
Watson	9-15	1-4	3	5	19	6	4	0	2	33
Dorsey	0-3	2-4	6	3	2	8	4	0	0	31
Konek	1-5	3-4	3	4	5	7	3	0	0	20
Owens	2-3	0-0	0	0	4	0	1	0	1	8
Ross	2-4	1-1	3	1	5	0	1	1	0	8
Murray	0-0	0-0	0	1	0	0	0	0	0	7
Team			5							
Totals	31-56	18-30	39	25	80	21	18	6	6	200
	55.4	60.0								
UNLV	FG	FT	REB	PF	TP	A	TO	B	ST	MP
James	3-8	4-4	2	3	10	4	3	0	1	27
Gilliam	7-12	7-12	10	2	21	2	2	1	2	31
Adams	4-11	2-2	4	4	10	0	0	0	2	23
Jones	9-13	0-1	4	3	18	4	2	1	1	34
Banks	2-7	4-5	5	1	8	8	4	0	3	31
Robinson	3-7	0-0	2	5	6	0	1	1	0	20
Catchings	2-4	4-4	3	2	8	1	1	0	0	15
Graham	1-3	0-0	0	2	2	3	0	0	0	13
Hudson	1-2	0-0	1	2	2	1	0	0	0	6
Team			5							
Totals	32-67 47.8	21-28 75.0	34	24	85	23	13	3	9	200
Carro Da Da ta	I	1	2		Toto					
Score By Period	15		47		- 8					
San Diego State		33			-	-				
UNLV Officials: Leonard		43	42		- 8	С				

### 2002 NCAA Tournament (First Round)

## No. 13 Illinois 93, San Diego State 64 March 15, 2002 • Chicago, Ill.

United Center • Att.: 20,850

CHICAGO -- In its first NCAA tournament appearance since 1985, San Diego State was defeated by a balanced Illinois attack, falling to the Fighting Illini, 93-64.

Senior forward Randy Holcomb, SDSU's leading scorer during the year, was held to under 10 points for only the third time that season. He was limited to nine points in 29 minutes of play in his last game as an Aztec.

Al Faux, also playing in his last game, was the game's leading scorer with 27. Eighteen of his 27 came off of a 6-of-9 shooting performance from beyond the arc.

The Aztecs were down by 15 points at the half and never came closer than 13 the rest of the game. They were down by as many as 37 with 9:03 remaining.

(13) SDSU	MP	FG	3FG	FT	R	F	A	TO	B	S	TP
Holcomb	29	4-10	0-1	1-2	3	0	2	4	0	0	9
Bland	35	6-15	1-2	5-7	4	2	2	1	0	1	18
Mackell	25	4-7	0-0	2-2	6	3	1	1	0	0	10
Moore	28	0-3	0-2	0-1	0	1	0	1	0	1	0
Faux	37	9-16	6-9	3-4	3	0	2	3	0	2	27
Smith	3	0-0	0-0	0-0	0	1	1	1	0	1	0
Walton	12	0-0	0-0	0-0	1	5	1	1	0	0	0
Kovacic	5	0-4	0-4	0-0	0	0	0	1	0	0	0
Wardrop	1	0-0	0-0	0-0	0	0	0	0	0	0	0
Epps	12	0-1	0-0	0-0	0	2	1	4	0	0	0
Sanders	13	0-3	0-0	0-0	7	2	0	1	1	3	0
Team					2						
Totals	200	23-59	7-18	11-16	26	16	10	18	1	8	64
(4) Illinois	MP	FG	3FG	FT	R	F	A	TO	B	s	TP
Cook	28	5-8	1-3	1.1	8	2	0	2	1	1	12
Cook Bradford	28 30	5-8 5-10	1-3 3-7	1-1 0-0	8	2	0 1	2 2	1	1 2	12 13
Cook Bradford Archibald	28 30 22	5-8 5-10 0-2	1-3 3-7 0-0	1-1 0-0 3-4	8 2 8	2 3 2	0 1 1	2 2 0	1 1 2	1 2 2	12 13 3
Cook Bradford Archibald Head	28 30 22 21	5-8 5-10 0-2 8-11	1-3 3-7 0-0 3-6	1-1 0-0 3-4 0-0	8 2 8 0	2 3 2 1	0 1 1 4	2 2 0 4	1 1 2 0	1 2 2 3	12 13 3 19
Cook Bradford Archibald Head Williams	28 30 22 21 26	5-8 5-10 0-2 8-11 9-13	1-3 3-7 0-0 3-6 5-6	1-1 0-0 3-4 0-0 2-4	8 2 8 0 3	2 3 2 1 0	0 1 1 4 8	2 2 0 4 1	1 1 2 0 0	1 2 2 3 2	12 13 3 19 25
Cook Bradford Archibald Head	28 30 22 21 26 11	5-8 5-10 0-2 8-11 9-13 1-1	1-3 3-7 0-0 3-6 5-6 1-1	1-1 0-0 3-4 0-0 2-4 2-2	8 2 8 0 3 2	2 3 2 1 0 1	0 1 1 4 8 2	2 2 0 4 1 1	1 1 2 0 0 0	1 2 3 2 0	12 13 3 19 25 5
Cook Bradford Archibald Head Williams Johnson Ferguson	28 30 22 21 26 11 6	5-8 5-10 0-2 8-11 9-13 1-1 1-2	1-3 3-7 0-0 3-6 5-6 1-1 0-0	1-1 0-0 3-4 0-0 2-4 2-2 0-0	8 2 8 0 3 2 1	2 3 2 1 0 1 1	0 1 4 8 2 1	2 2 0 4 1 1 2	1 1 2 0 0 0 0 0	1 2 2 3 2 0 0	12 13 3 19 25 5 2
Cook Bradford Archibald Head Williams Johnson	28 30 22 21 26 11 6 19	5-8 5-10 0-2 8-11 9-13 1-1	1-3 3-7 0-0 3-6 5-6 1-1	1-1 0-0 3-4 0-0 2-4 2-2	8 2 8 0 3 2 1 2	2 3 2 1 0 1	0 1 4 8 2 1 3	2 2 0 4 1 1	1 1 2 0 0 0	1 2 3 2 0	12 13 3 19 25 5 2 0
Cook Bradford Archibald Head Williams Johnson Ferguson Harrington Howard	28 30 22 21 26 11 6 19 9	5-8 5-10 0-2 8-11 9-13 1-1 1-2	1-3 3-7 0-0 3-6 5-6 1-1 0-0	1-1 0-0 3-4 0-0 2-4 2-2 0-0	8 2 8 0 3 2 1	2 3 2 1 0 1 1	0 1 4 8 2 1 3 2	2 2 0 4 1 1 2	1 1 2 0 0 0 0 0	1 2 2 3 2 0 0	12 13 3 19 25 5 2 0 4
Cook Bradford Archibald Head Williams Johnson Ferguson Harrington Howard Krupalija	28 30 22 21 26 11 6 19	5-8 5-10 0-2 8-11 9-13 1-1 1-2 0-1	1-3 3-7 0-0 3-6 5-6 1-1 0-0 0-1	1-1 0-0 3-4 0-0 2-4 2-2 0-0 0-0	8 2 8 0 3 2 1 2	2 3 2 1 0 1 1 4	0 1 4 8 2 1 3	2 2 0 4 1 1 2 2	1 1 2 0 0 0 0 0 0	1 2 3 2 0 0	12 13 3 19 25 5 2 0
Cook Bradford Archibald Head Williams Johnson Ferguson Harrington Howard Krupalija Powell	28 30 22 21 26 11 6 19 9	5-8 5-10 0-2 8-11 9-13 1-1 1-2 0-1 2-3 1-4 1-2	1-3 3-7 0-0 3-6 5-6 1-1 0-0 0-1 0-0	1-1 0-0 3-4 0-0 2-4 2-2 0-0 0-0 0-0 0-0 1-2 2-2	8 2 8 0 3 2 1 2 2 6 4	2 3 2 1 0 1 1 4 1	0 1 4 8 2 1 3 2 2 0	2 2 0 4 1 1 2 2 1 1 0	1 1 2 0 0 0 0 0 0 0 0 0 0	1 2 3 2 0 0 1 0 0 0	12 13 3 19 25 5 2 0 4 3 4
Cook Bradford Archibald Head Williams Johnson Ferguson Harrington Howard Krupalija	28 30 22 21 26 11 6 19 9 15	5-8 5-10 0-2 8-11 9-13 1-1 1-2 0-1 2-3 1-4	1-3 3-7 0-0 3-6 5-6 1-1 0-0 0-1 0-0 0-1	1-1 0-0 3-4 0-0 2-4 2-2 0-0 0-0 0-0 0-0 1-2	8 2 8 0 3 2 1 2 2 6	2 3 2 1 0 1 1 4 1 1	0 1 4 8 2 1 3 2 2	2 2 0 4 1 1 2 2 1 1	1 1 2 0 0 0 0 0 0 0 0 0	1 2 3 2 0 0 1 0 0	12 13 3 19 25 5 2 0 4 3

 Totals
 200
 35-58
 13-25
 12-19
 41
 17
 24
 18
 6
 11
 93

 Halffinne:
 Bina
 S8.6
 SDSU 39.0
 S76%: Illinois 52.0
 SDSU 39.0
 S76%: Illinois 52.0
 SDSU 39.0
 S76%: Illinois 52.0
 SDSU 38.9
 S76%: Illinois 53.2
 SDSU 39.0
 S76%: Illinois 52.0
 SDSU 38.9
 S76%: Illinois 53.2
 SDSU 38.9
 S76%: Illinois 53.2
 SDSU 38.9
 S76%: Illinois 53.2
 S050
 S

## POSTSEASON HISTORY

# National Postseason Tournaments 2003 NIT

#### (First Round)

San Diego State 67, UC Santa Barbara 62 (ot) March 19, 2003 • San Diego, Calif. Cox Arena at Aztec Bowl • Att.: 5,390

SAN DIEGO -- SDSU needed overtime to win its first Division I postseason game, claiming a 67-62 NIT first-round victory over UC Santa Barbara.

Tony Bland, who became the third Aztec player to reach 1,000 points in just two seasons, sent the game into extra time by going the length of the floor to hit a bank shot with 1.9 seconds left. Then with 1:15 left in overtime, Tommy Johnson put SDSU ahead for good at 63-60 with a 3-pointer as the Aztecs closed the game with a 13-2 run.

In its sixth postseason appearance in 33 years at the Division I level, the Aztecs overcame their largest halftime deficit of the season (32-22) snapping a three-game losing streak, limiting UCSB to just 62 points and 42.6 percent shooting.

After a dunk by Evan Burns with 5:58 left in the first half, UCSB closed out the opening period with a 14-1 run to take a 10-point lead into the half. The Gauchos scored the first basket of the second half before Bland jump started the Aztecs with a free throw and layup to start a 10-0 run.

The game was tied at 50 with five minutes left and both teams buckled down defensively.

The Gauchos scored the first six points of overtime before SDSU's game-ending run, which included six straight Mike Mackell points to tie the game at 60 and set up Johnson's heroics.

UCSB	MP	FG	3FG	FT	R	F	Α	TO	B	S	TP
Hull	39	10-19	5-9	3-3	5	3	3	2	0	3	28
Cook	23	2-4	0-0	0-0	3	2	1	1	0	2	4
Jones	35	6-13	0-3	0-0	4	3	1	3	0	1	12
Atako	32	0-4	0-1	0-0	2	1	6	2	0	0	0
Fullove	23	2-7	1-3	0-0	3	3	1	5	0	1	5
Brown	24	3-7	0-0	0-0	3	0	0	1	0	0	6
Davis	14	0-2	0-1	1-2	3	0	1	0	0	1	1
Ward	13	1-1	0-0	0-0	2	2	3	0	0	1	2
Whitehead	22	2-4	0-0	0-0	3	3	0	1	0	1	4
Team					3						
Totals	225	26-61	6-17	4-5	31	17	16	15	0	10	62
SDSU	MP	FG	3FG	FT	R	F	A	TO	B	s	TP
Burns	34	4-7	0-1	4-4	9	1	3	5	2	2	12
Sanders	27	2-4	0-0	0-0	4	4	1	0	0	0	4
Mackell	38	3-9	0-0	3-5	3	0	2	4	0	1	9
Moore	36	1-5	0-3	2-2	9	3	2	1	0	0	4
Bland	35	7-16	0-4	3-6	3	0	2	1	2	1	17
Johnson	25	3-4	1-2	3-4	4	3	1	2	2	2	10
Sir	19	2-6	2-6	0-0	1	1	1	3	0	0	6
Sharper	7	1-2	1-2	0-0	1	0	1	0	0	0	3
Manker	4	1-1	0-0	0-0	2	0	0	0	0	0	2
Team											
Totals	225	24-54	4-18	15-21	36	12	13	16	6	6	67

Halftime: UCSB 32, SDSU 22. FG %: SDSU 44.4, UCSB 42.6. 3FG%: SDSU 35.3, UCSB 22.2. FT%: SDSU 80.0, UCSB 71.4. Officials: Tom Wood, Don McAllister, Mike Reed. Technicals: None.

## 2003 NIT

(Second Round)

### Texas Tech 57, San Diego State 48 March 21, 2003 • Lubbock, Texas United Spirit Arena • Att.: 7,848

LUBBOCK, Texas -- Robert Tomaszek scored 14 points as Texas Tech beat SDSU, 57-48, in the second round of NIT.

Texas Tech led by 14 points in the first half but SDSU trailed by just one, 46-45, with 6:41 remaining. The Aztecs had a chance to take the lead but Tony Bland missed a layup with 6:14 left after he stole the ball from Kasib Powell and took it the length of the court.

San Diego then went scoreless for nearly five minutes before Evan Burns hit a 3-pointer from the right corner with 1:47 remaining in the game.

Powell scored 12 points, and Will Chavis and Andre Emmett - the Big 12's leading scorer - added nine each.

Deandre Moore scored 11 points and Mike Mackell added 10 to lead the Aztecs.

SDSU	MP	FG	3FG	FT	R	F	A	TO	В	S	TP
Burns	32	2-8	1-4	0-0	6	0	1	2	1	2	5
Sanders	25	1-3	0-0	0-0	5	3	0	1	0	0	2
Mackell	29	3-6	0-0	4-8	6	5	0	3	0	0	10
Moore	34	4-9	3-5	0-0	6	3	8	2	0	0	11
Bland	33	3-15	0-2	3-4	3	2	2	5	0	1	9
Johnson	22	3-7	3-6	0-1	4	4	0	4	0	1	9
Sir	7	0-2	0-2	0-0	1	0	0	1	0	0	0
Sharper	7	0-2	0-2	0-0	1	1	0	1	0	1	0

Davis	8	1-2	0-0	0-0	3	3	0	2	0	0	2
Manker	2	0-0	0-0	0-0	0	0	0	0	0	0	0
Wardrop	1	0-0	0-0	0-0	0	0	0	0	0	0	0
Team					4						
Totals	200	17-54	7-21	7-13	39	21	11	21	1	5	48
Texas Tech	MP	FG	3FG	FT	R	F	A	TO	B	s	TP
Emmett	40	2-10	0-1	5-8	15	1	3	2	0	2	9
Powell	38	3-8	0-0	6-9	6	2	3	3	0	0	12
Tomaszek	37	5-10	0-0	4-9	8	3	2	0	0	0	14
Doudney	18	2-4	1-2	0-0	4	2	1	2	0	1	5
Marshall	9	1-1	0-0	0-0	0	0	2	0	0	0	2
Chavis	27	4-9	0-2	1-2	1	1	0	4	0	1	9
Ross	29	3-6	0-0	0-0	2	3	5	1	1	6	6
Washington Team	2	0-1	0-1	0-0	0	1	0	0	0	0	0
Totals	200	20-49	1-6	16-28	36	13	16	12	1	10	57

Halftime: Texas Tech 33, SDSU 21. FG %: Texas Tech 40.8, SDSU 31.5. 3FG%: SDSU 33.3, Texas Tech 16.7. FT%: Texas Tech 57.1, SDSU 53.8. Officials: Kelly Self, Larry Spaulding, Shawn Lehigh. Technicals: None.

# 2006 NCAA Tournament

#### Indiana 87, San Diego State 83 March 16, 2006 • Salt Lake City, Utah Huntsman Center • Att.: 15,122

SALT LAKE CITY -- Making its third postseason appearance in five years, 11th-seeded San Diego State fell 87-83 to sixth-seeded Indiana in a nail-biter in the first round of the NCAA tournament.

The Hoosiers led by as many as nine points with just over six minutes remaining in the first half until Brandon Heath hit a three-pointer with 55 seconds left to give SDSU a one-point lead. As the half came to a close, Mohamed Abukar made a layup, giving the Aztecs a three-point cushion heading into halftime, despite hitting 62.1 percent of their field goals.

As the second half began, San Diego State started to pull away as it built a pair of 10-point leads, the last coming with 11:44 left in the contest.

Indiana chipped away at the Aztecs' lead and eventually tied the game at 76 with just under four minutes remaining. But just as it had all evening, SDSU pulled ahead until Heath lost the ball near midcourt with 55 seconds left, forcing a jump ball situation that the Hoosiers wound up winning.

After an Indiana timeout, the ensuing play saw Robert Vaden, who had 18 points, hit a three-point field goal giving the Hoosiers a two-point advantage with the clock showing five seconds.

On the inbounds play, Abukar sailed a pass out of bounds and the Aztecs fouled on the next possession sending IU to the line where they connected on both free-throw attempts to end the game.

Abukar led all scorers with 24 points and also had nine rebounds. Heath scored 15 with Marcus Slaughter contributing 13 points and 10 rebounds.

(11) SDSU	MP	FG	3FG	FT	R	F	Α	TO	B	S	TP
Spain	18	3-4	0-0	2-2	2	4	0	2	0	0	8
Abukar	31	8-13	2-2	6-6	9	2	0	4	2	1	24
Slaughter	38	5-8	0-0	3-5	10	4	1	2	0	1	13
Heath	38	6-17	3-9	0-0	2	2	5	2	0	1	15
Williams	39	5-6	2-3	0-0	6	4	8	5	0	4	12
Sharper	24	4-6	3-4	0-0	0	1	0	1	0	0	11
Davis	9	0-0	0-0	0-0	3	1	1	0	0	0	0
Thomas	1	0-0	0-0	0-0	0	0	0	0	0	0	0
Camara	2	0-1	0-0	0-2	0	1	0	0	0	0	0
Team					4						
Totals	200	31-55	10-18	11-15	36	19	15	16	2	7	83
(6) Indiana	MP	FG	3FG	FT	R	F	A	TO	В	s	TP
Ratliff	20	2-7	1-4	0-0	3	0	1	1	0	1	5
Vaden	36	5-12	5-11	3-3	3	3	3	2	0	1	18
Killingsworth	25	8-13	0-0	2-5	4	4	2	3	0	1	18
Strickland	32	4-9	1-4	0-0	0	4	2	1	0	1	9
Calloway	28	8-9	1-1	1-1	4	1	3	1	0	6	18
Wilmont	23	4-13	0-5	3-6	6	2	0	0	0	1	11
Suhr	4	0-0	0-0	0-0	0	0	0	0	0	0	0
Allen	17	1-2	0-1	0-0	2	1	1	0	0	0	2
wh-											
Kline	6	0-1	0-0	0-0	0	0	1	0	0	0	0
Kline Monroe	6 19	0-1 3-5	0-0 0-0	0-0 0-1	0 3	0 1	1 1	0 1	0 0	0 0	0 6

Totals 200 35-71 8-26 9-16 31 16 14 9 0 11 87

Halftime: SDSU 44, Indiana 41. FG%: SDSU 56.4, Indiana 49.3. 3FG%: SDSU 55.6, Indiana 30.8. FT%: SDSU 73.3, Indiana 56.3. Officials: Tom Lopes, Michael Stuart, George Washington. Technicals: None.

#### 2007 NIT (First Round)

### San Diego State 74, Missouri State 70 March 14, 2007 • Springfield, Mo. Hammons Student Center • Att.: 4,234

Springfield, Mo. -- SDSU captured just its second Division I postseason victory as it defeated Missouri State on the road, 74-70, in the first round of the NIT.

SDSU and MSU struggled early to keep the game close. The Aztecs were particularly sloppy as they committed eight turnovers in the first eight minutes. However, the Bears did not make their run until the 10-minute mark, outscoring the Aztecs, 14-4, to go up by eight with 7:49 left.

San Diego State responded with 11 unanswered points and closed out the half on an 18-5 run to head into the locker room with a 34-29 lead.

The Aztecs maintained its lead and watched it balloon to eight on a Brandon Heath jumper with 15:14 on the clock.

With the game tied at 49, MSU caught fire and enjoyed a six-point advantage with 7:26 left. But as it did before, SDSU used a 15-4 run, giving it a 69-64 cushion going into the final minutes.

The Bears fought back, eventually tying it at 70 with 41 seconds remaining. After an Aztec timeout, Heath connected on a three with one second left on the shot clock and seven seconds on the game clock.

With an opportunity to trim the Aztecs' lead, Nathan Bilyeu missed two free throws and Jer'Vaughn Johnson made one of two from the line to put the game out of reach.

(6) SDSU	MP	FG	3FG	FT	R	F	A	TO	В	S	TP
Habel	*36	4-7	0-0	3-6	10	5	1	4	2	2	11
Wade	*28	2-6	1-4	2-2	4	2	4	3	0	1	7
Abukar	*32	6-9	0-0	3-4	6	5	0	4	1	1	15
Heath	*38	11-21	4-11	0-0	4	3	2	6	0	2	26
Williams	*34	2-5	0-2	2-2	6	2	5	4	0	4	6
Johnson	3	0-0	0-0	3-4	1	1	0	0	0	0	3
Pastorek	8	1-2	0-0	0-0	2	2	1	0	0	0	2
Spain	21	1-2	1-2	1-2	1	0	0	2	1	2	4
Team					2						
Totals	200	27-52	6-19	14-20	36	20	13	23	4	12	74
(3) MSU	MP	FG	3FG	FT	R	F	A	TO	B	S	TP
Ard	*24	3-12	0-3	0-2	10	4	2	3	0	0	6
Chaney	*28	2-7	1-5	0-0	4	3	6	1	1	3	5
Richards	*29	5-9	0-0	5-7	8	3	1	2	0	1	15
Thomas, K.	*22	2-4	2-2	0-0	0	1	1	2	0	2	6
Ahearn	*32	5-14	3-9	2-3	0	1	3	4	0	0	15
Horton	2	0-0	0-0	0-0	0	0	0	0	0	0	0
Lamberth	20	1-5	0-2	0-0	3	2	0	0	0	0	2
Mitchell	27	2-4	0-0	12-14	5	4	2	2	0	3	16
Carter	0+	0-0	0-0	0-0	0	0	0	0	0	0	0
Thomas, D.	16	2-3	1-2	0-0	0	0	2	3	0	2	5
Team					1						
Totals	200	22-58	7-23	19-26	31	18	17	17	1	11	70

Halftime: SDSU 34, Missouri St. 29. FG%: SDSU 51.9, Missouri St. 37.9. 3FG%: SDSU 31.6, Missouri St. 30.4. FT%: Missouri St. 73.1, SDSU 70.0. Officials: James Breeding, Bo Boroski, Archibald Whaley. Technicals: None.

## 2007 NIT

(Second Round)

### Syracuse 80, San Diego State 64 March 19, 2007 • Syracuse, N.Y. Carrier Dome • Att.: 26,752

Syracuse, N.Y. -- SDSU had its season end in the second round of the NIT as Syracuse downed the Aztecs, 80-64, before a record crowd at the Carrier Dome. The second-round game between two teams led by national championship coaches in Steve Fisher and Jim Boeheim, attracted an NIT-record 26,752 fans and many went home happy as the home team connected on nine three-pointers

and shut down SDSU in the second half. The Aztecs held their own in the opening period as they trailed by only five points, 38-33, going into the locker room. However, the second half was a different story as the Orange jumped on San Diego State with a 19-7 run to open play and finished it with an 11-0 spurt to take a commanding lead.

At that point, Syracuse was up 59-40 with 13:41 remaining in the game. Unfortunately for the Aztecs, they never got closer than 13 points the rest of the way as the Orange had an answer for every Aztec basket.

Lorrenzo Wade led SDSU with 16 points and eight boards. Playing in their final game as Aztes, Brandon Heath finished with 15 points and a game-high seven assists, while Mohamed Abukar contributed 14 points.

(6) SDSU	MP	FG	3FG	FT	R	F	A	TO	B	s	TP
Habel	*29	3-9	0-0	1-2	3	0	0	2	0	0	7
Wade	*32	6-13	0-3	4-4	8	2	1	2	3	1	16
Abukar	*35	6-15	1-1	1-3	5	5	3	1	0	1	14
Heath	*35	5-17	3-12	2-4	0	0	7	2	0	2	15
Williams	*35	1-6	1-4	0-1	8	2	2	1	0	3	3

### POSTSEASON HISTORY

# National Postseason Tournaments

Johnson	4	0-1	0-0	0-0	0	0	0	0	0	0	0
Pastorek	4	0-0	0-0	1-2	0	1	0	0	0	0	1
Spain	26	2-3	1-1	3-6	6	1	1	0	2	1	8
Team					3						
Totals	200	23-64	6-21	12-22	33	11	14	8	5	8	64
(2) Florida	MP	FG	3FG	FT	R	F	A	TO	B	s	TP
Roberts	*29	4-4	0-0	0-0	8	3	0	2	0	1	8
Nichols	*31	7-18	3-11	3-4	5	0	2	3	0	0	20
Watkins	*25	2-3	0-0	0-0	8	4	1	0	6	1	4
Rautins	*28	5-10	5-9	0-0	6	1	5	2	0	1	15
Devendorf	*33	4-11	0-4	0-1	2	4	7	2	2	2	8
Thomas	2	0-2	0-0	0-0	0	0	0	0	0	0	0
Harris	23	5-10	0-0	2-5	7	0	3	3	1	0	12
Burach	1	1-1	0-0	0-0	2	0	0	0	0	0	2
Gorman	10	2-3	0-0	0-0	2	2	2	0	0	0	4
Wright	16	2-3	1-1	2-2	4	1	1	2	0	1	7
Presutti	1	0-1	0-0	0-0	0	0	0	0	0	0	0
DiLiegro	1	0-0	0-0	0-0	0	1	0	0	0	0	0
Team					5						
Totals	200	32-66	9-25	7-12	49	16	21	15	9	6	80

Halftime: Syracuse 38, SDSU 33. FG%: Syracuse 48.5, SDSU 35.9. 3FG%: Syracuse 36.0, SDSU 28.6. FT%: Syracuse 58.3, SDSU 54.5. Officials: Gary Maxwell, Gary Prager, Curtis Blair. Technicals: Eric Devendorf, Syracuse.

## <u>2008 NIT</u>

(First Round)

### Florida 73, San Diego State 49 March 19, 2008 • Gainesville, Fla. O'Connell Center • Att.: 5,188

GAINESVILLE, Fla. -- In its third consecutive postseason appearance and its second straight in the NIT, San Diego State was dropped by Florida, 73-49, in a firstround matchup at the O'Connell Center.

The second-seeded Gators never trailed in the game and opened the game on a 7-2 run, before the seventh-seeded Aztecs tied the score at nine with 14:12 remaining in the first half. SDSU, however, would never get closer than three points the rest of the way and Florida went into the half with a 35-23 cushion.

In the second half, the Gators' lead ballooned to 21 points with less than 10 minutes gone. San Diego State managed to cut the lead to 17 points with 5:42 left in the game, but Florida kept the Aztecs at bay as they cruised to the 24-point victory.

For the game, the Gators shot 53.4 percent from the field, including an amazing 63.0 percent in the second half. All five starters shot above 50 percent and Florida's two leading scorers, Marresse Speights (18 points) and Nick Calathes (16 points), combined to shoot 15-for-25.

SDSU, meanwhile, was led by Ryan Amoroso's game-high numbers of 19 points and seven rebounds.

(7) SDSU	MP	FG	3FG	FT	R	F	Α	TO	B	S	TP
White	*33	0-0	0-0	0-2	1	1	0	3	0	1	0
Amoroso	*33	8-16	1-3	2-2	7	3	0	1	0	0	19
Williams	*29	4-8	1-3	0-0	4	4	1	3	0	0	9
Thomas	*19	0-2	0-0	0-0	3	1	1	1	0	1	0
Gay	*30	2-5	1-3	0-0	2	1	1	1	0	0	5
Johnson	1	0-0	0-0	0-0	0	0	0	0	0	0	0
Pastorek	1	0-0	0-0	0-0	0	0	0	0	0	0	0
Lamb	9	0-1	0-0	0-0	1	0	1	0	1	0	0
Wade	30	5-13	0-0	1-5	2	1	7	3	0	0	11
Davis	15	2-4	1-3	0-0	0	0	0	2	0	1	5
Team					2						
Totals	200	21-49	4-12	3-9	22	11	11	14	1	3	49
(2) Florida	MP	FG	3FG	FT	R	F	A	TO	B	s	TP
Werner	*28	<b>FG</b> 4-5	1-2	<b>FT</b> 0-0	5	<b>F</b>	1	0	2	<b>S</b> 2	9
	*28 *29					0		0 4			9 16
Werner	*28	4-5	1-2	0-0	5	0	1	0	2	2	9
Werner Calathes	*28 *29	4-5 7-11	1-2 2-3	0-0 0-0	5 5	0	1 5	0 4	2 0	2 1	9 16
Werner Calathes Speights	*28 *29 *28	4-5 7-11 8-14	1-2 2-3 0-0	0-0 0-0 2-2	5 5 6	0 1 3	1 5 1	0 4 2	2 0 0	2 1 0	9 16 18
Werner Calathes Speights Lucas	*28 *29 *28 *29	4-5 7-11 8-14 3-6	1-2 2-3 0-0 1-3	0-0 0-0 2-2 1-2	5 5 6 0	0 1 3 2	1 5 1 4	0 4 2 1	2 0 0 0	2 1 0 2	9 16 18 8
Werner Calathes Speights Lucas Hodge	*28 *29 *28 *29 *29	4-5 7-11 8-14 3-6 3-5	1-2 2-3 0-0 1-3 1-2	0-0 0-0 2-2 1-2 0-0	5 5 6 0 2	0 1 3 2 2	1 5 1 4 2	0 4 2 1 0	2 0 0 0 0	2 1 0 2 3	9 16 18 8 7
Werner Calathes Speights Lucas Hodge Mitchell	*28 *29 *28 *29 *20 10	4-5 7-11 8-14 3-6 3-5 1-2	1-2 2-3 0-0 1-3 1-2 1-2	0-0 0-0 2-2 1-2 0-0 0-0	5 5 6 0 2 1	0 1 3 2 2 1	1 5 1 4 2 0	0 4 2 1 0 2	2 0 0 0 0 0	2 1 0 2 3 0	9 16 18 8 7 3
Werner Calathes Speights Lucas Hodge Mitchell Allen	*28 *29 *28 *29 *20 10 15	4-5 7-11 8-14 3-6 3-5 1-2 1-4	1-2 2-3 0-0 1-3 1-2 1-2 1-2	0-0 0-0 2-2 1-2 0-0 0-0 0-0	5 6 0 2 1 2	0 1 3 2 2 1 1	1 5 1 4 2 0 1	0 4 2 1 0 2 1	2 0 0 0 0 0 0	2 1 2 3 0 0	9 16 18 8 7 3 3
Werner Calathes Speights Lucas Hodge Mitchell Allen Tyus	*28 *29 *28 *29 *20 10 15 18	4-5 7-11 8-14 3-6 3-5 1-2 1-4 2-5	1-2 2-3 0-0 1-3 1-2 1-2 1-2 0-0	0-0 0-0 2-2 1-2 0-0 0-0 0-0 0-0	5 6 0 2 1 2 6	0 1 3 2 2 1 1 1	1 5 1 4 2 0 1 1	0 4 2 1 0 2 1 0	2 0 0 0 0 0 0 3	2 1 2 3 0 0 0	9 16 18 8 7 3 3 4
Werner Calathes Speights Lucas Hodge Mitchell Allen Tyus Parsons	*28 *29 *28 *29 *20 10 15 18 22	4-5 7-11 8-14 3-6 3-5 1-2 1-4 2-5 2-6	1-2 2-3 0-0 1-3 1-2 1-2 1-2 0-0 0-2	0-0 0-0 2-2 1-2 0-0 0-0 0-0 0-0 0-0 1-2	5 6 0 2 1 2 6 6	0 1 3 2 2 1 1 1 2	1 5 1 4 2 0 1 1 1	0 4 2 1 0 2 1 0 0	2 0 0 0 0 0 0 3 0	2 1 2 3 0 0 0 1	9 16 18 7 3 3 4 5

Halftime: Florida 35, San Diego State 23. FG%: Florida 53.4, San Diego State 42.9. 3FG%: Florida 43.8, San Diego State 33.3. FT%: Florida 66.7, San Diego State 33.3. Officials: Jim Burr, Steve Welmer, Brent Barnaky. Technicals: None.

### 2009 NIT (First Round)

San Diego State 65, Weber State 49 March 17, 2009 • San Diego, Calif. Cox Arena • Att.: 4,314

SAN DIEGO -- Top-seeded San Diego State won its third-ever Division I postseason tournament game with its 65-49 first round National Invitation Tournament decision over eighth-seeded Weber State at Cox Arena.

San Diego State, which trailed for only 28 seconds in the entire game, was never threatened after Richie Williams nailed a three-pointer with 13:29 left in the first half giving the Aztecs a 12-8 lead. San Diego State subsequently unleashed a 22-4 run over the final 7:38 of the period to up, 39-17, at halftime. Following the intermission, SDSU kept the pressure on Weber State as the

Aztes enjoyed a double-digit lead the rest of the way en route to victory. Lorrenzo Wade continued his stellar play with 20 points and 10 rebounds,

his third 20-point game and second double-double in his last four outings. Senior teammate Kyle Spain chipped in with 11 points.

Leading the way for Weber State was Kellen McCoy, who ended his night with 14 points.

(8) WSU	MP	FG	3FG	FT	R	F	A	TO	B	S	TP
Bulligner	*25	1-4	1-4	2-2	2	3	1	2	0	0	5
Lillard	*33	4-12	0-4	2-2	7	1	1	5	0	1	10
Hansen	*27	0-6	0-5	0-0	1	0	2	1	0	1	0
McCoy	*33	5-10	2-6	2-2	3	1	0	3	0	1	14
Panos	*18	2-5	0-0	0-0	3	1	0	1	0	0	4
Cottle	1	0-2	0-1	0-0	0	0	0	0	0	0	0
Benson	2	0-0	0-0	0-0	2	0	1	0	0	0	0
Ramos	2	1-1	0-0	0-0	3	0	0	0	0	0	2
Davis	24	2-4	0-1	0-0	3	4	2	4	1	2	4
Mahoney	13	2-2	0-0	0-4	3	0	1	0	2	0	4
Morris	22	3-4	0-0	0-0	1	0	0	0	1	0	6
Team					5						
Totals	200	20-50	3-21	6-10	33	10	8	16	4	5	49
(1) SDSU	MP	FG	3FG	FT	R	F	A	TO	B	s	TP
Spain	*32	4-14	2-8	1-2	3	0	1	3	0	2	11
Wade	*32	9-14	0-2	2-2	10	2	3	2	1	1	20
White	*20	4-7	0-0	2-3	5	2	2	1	0	0	10
Amoroso	*23	3-5	1-1	0-0	3	3	1	1	1	1	7
Gav	*94	1.3	0.2	0.0	2	0	5	1	٥	1	2

Gay	*24	1-3	0-2	0-0	2	0	5	1	0	1	2
Island	1	0-1	0-1	0-0	0	0	0	0	0	0	0
Williams	24	3-7	2-4	0-0	2	1	1	1	0	0	8
Horton	1	0-1	0-0	0-0	0	0	0	0	0	0	0
Deutchman	2	0-0	0-0	0-0	1	0	0	0	0	0	0
Thomas	8	0-0	0-0	0-0	1	1	1	0	0	0	0
Shelton	15	1-4	0-1	2-2	5	0	1	0	0	1	4
Smith	2	0-1	0-1	0-0	0	0	0	0	0	0	0
Cheriet	16	1-5	0-1	1-2	2	2	0	1	1	0	3
Team					3						

Halftime: San Diego State 39, Weber State 17. FG %: San Diego State 41.9, Weber State 40.0. 3FG%: San Diego State 23.8, Weber State 14.3. FT%: San Diego State 72.7, Weber State 60.0. Officials: Ruben Ramos, Bruce Hicks, Shawn Lehigh. Technicals: None.

200 26-62 5-21 8-11 37 11 15 10 3 6 65

### 2009 NIT (Second Round)

Totals

#### San Diego State 70, Kansas State 52 March 20, 2009 • San Diego, Calif. Jenny Craig Pavilion • Att.: 5,100

SAN DIEGO -- Due to the first and second rounds of the NCAA Women's Basketball Tournament at Cox Arena, top-seeded San Diego State moved its game with fourth-seeded Kansas State to the University of San Diego's Jenny Craig Pavilion and dismissed the Wildcats in the second round of the NIT, 70-52, in front of a capacity crowd of 5,100.

SDSU led for the entire game and was spearheaded by the efforts of Kyle Spain, Richie Williams and Billy White. Spain finished with a game-high 16 points and seven rebounds, while Williams added 14 points and a game-high four steals. White, meanwhile, went 6-for-6 from the field and ended with 15 points.

SDSU led by as many as eight points nearly nine minutes into the game, but allowed K-State to creep back into it after the visitors scored the final five points of the first half to get within two, 27-25, at halftime.

The Wildcats scored the first bucket of the second half to knot the score at 27, but a layup by White gave the Aztecs a lead it would not relinquish. SDSU expanded its lead to 22 on a layup by Ryan Amoroso with 7:53 to go and the rout was on as the Aztecs cruised into the quarterfinals of the NIT.

(4) KSU	MP	FG	3FG	FT	R	F	A	TO	B	S	TP
Sutton	*18	2-5	0-0	0-0	6	3	0	1	0	1	4
Kent	*22	3-10	0-1	2-2	6	1	2	0	0	0	8
Colon	*15	1-3	0-0	0-0	3	2	0	2	0	0	2

										_	_
Pullen	*18	0-4	0-3	3-4	2	2	1	2	0	0	3
Clemente	*34	5-15	1-5	1-1	1	3	3	5	0	1	12
Brown	26	2-4	0-2	2-3	1	1	0	3	0	1	6
Werner	2	0-2	0-2	0-0	0	0	0	0	0	0	0
Awaji	20	3-5	1-2	0-0	3	1	1	0	0	1	7
Samuels	22	1-6	0-2	1-2	1	4	1	3	2	2	3
Ojeleye	2	0-1	0-0	0-0	3	0	0	0	0	0	0
Anderson	21	2-5	0-0	3-4	6	1	0	1	1	1	7
Team					3			1			
Totals	200	19-60	2-17	12-16	35	18	8	18	3	7	52
(1) SDSU	MP	FG	3FG	FT	R	F	Α	TO	B	S	TP
Spain	*31	5-13	0-2	6-7	7	2	2	2	0	2	16
Wade	*31	3-11	0-1	2-2	4	2	4	3	0	2	8
White	*24	6-6	0-0	3-4	4	3	1	0	3	1	15
Amoroso	*25	3-5	0-2	1-2	3	2	3	3	0	0	7
Williams	*32	4-5	2-2	4-4	3	2	1	4	0	4	14
Island	1	0-0	0-0	0-0	0	0	0	0	0	0	0
Horton	1	0-0	0-0	0-0	0	0	0	0	0	0	0
Deutchman	1	0-0	0-0	0-0	1	0	0	0	0	0	0
Thomas	6	0-0	0-0	0-1	0	0	1	0	0	1	0
Gay	16	1-1	0-0	0-0	0	1	0	1	0	0	2
Shelton	18	3-5	0-1	0-0	1	3	2	1	0	1	6
Smith	1	0-0	0-0	0-0	0	0	0	0	0	0	0
Cheriet	13	1-3	0-1	0-0	2	2	0	0	0	0	2
Team					7			1			
Totals	200	26-49	2-9	16-20	32	17	14	15	3	11	70

Halftime: San Diego State 27, Kansas State 25. FG %: San Diego State 53.1, Kansas State 31.7. 3FG%: San Diego State 22.2, Kansas State 11.8. FT%: San Diego State 80.0, Kansas State 75.0. Officials: Michael Irving, Martin Cota, Bobby McRoy. Technicals: None.

## 2009 NIT

(Quarterfinal)

### San Diego State 70, Saint Mary's 66 March 25, 2009 • San Diego, Calif. Cox Arena • Att.: 12,414

SAN DIEGO -- San Diego State held its last game of the 2008-09 season at Cox Arena in front of a sold-out crowd of 12,414 for the NIT Quarterfinals against second-seeded Saint Mary's.

The Aztecs got out to an early 16-point lead, holding the Gaels scoreless with 11:07 to play in the first half.

SDSU maintained its lead throughout the game with Saint Mary's tying the score only once during the contest. San Diego State's Richie Williams was able to contain the Gaels' sophomare star, Patrick Mills, to 7-of-24 shooting for the game. Aztec Billy White proved to be a dominating presence in the paint by going 8-for-12 and had a team high of 17 points.

San Diego State went into halftime with an 11-point lead. When the two teams got back into action, the Azters continued to roll, scoring 42 of their 70 points in the paint. SDSU benefited from Saint Mary's mistakes by tallying 12 points off turnovers.

The Gaels would only tie the score once and were never able to take the lead away from SDSU despite outscoring the Aztecs 38-31 in the second half. In the end, it was San Diego State's speed and Saint Mary's mistakes that would decide the game.

With the win, the Aztecs headed to New York to play at Madison Square Garden. The 26th San Diego State win extended its school record and the marked farthest any SDSU team had advanced in the postseason.

(2) SMC	MP	FG	3FG	FT	R	F	Α	TO	В	s	TP
Simpson	*36	3-7	0-0	5-11	14	2	0	1	0	2	11
Samhan	*32	4-11	0-0	2-2	12	4	2	1	5	1	10
Mills	*40	7-24	4-13	0-1	1	5	5	5	0	1	18
Hunter	*32	4-10	1-5	0-0	6	3	0	1	1	2	9
McConnell	*4	0-0	0-0	0-0	0	0	0	1	0	0	0
Hughes	23	5-8	1-4	0-0	1	2	2	1	0	0	11
O'Leary	21	2-2	1-1	0-0	3	1	0	0	0	0	5
Smith	10	1-5	0-2	0-0	3	2	0	1	0	0	2
Walker	0+	0-0	0-0	0-0	0	0	0	0	0	0	0
Allen	2	0-0	0-0	0-0	0	0	1	0	0	0	0
Team					2						
Totals	200	26-67	7-25	7-14	43	19	10	11	6	6	66
(1) SDSU	MP	FG	3FG	FT	R	F			_		тв
<u>U 2020</u>											
C							<u>A</u>	TO	B	<u>s</u>	TP
Spain	*28	5-11	1-3	0-0	6	4	2	1	0	1	11
Wade	*28 *36	5-11 5-13	1-3 0-1	0-0 0-0	6 4	4 1	2 1	1 3	0 0	1 2	11 10
Wade White	*28 *36 *24	5-11 5-13 8-12	1-3 0-1 0-0	0-0 0-0 1-1	6 4 4	4 1 2	2 1 0	1 3 0	0 0 0	1 2 0	11 10 17
Wade White Amoroso	*28 *36 *24 *31	5-11 5-13 8-12 4-9	1-3 0-1 0-0 2-3	0-0 0-0 1-1 2-2	6 4 4 6	4 1 2 4	2 1 0 2	1 3 0 3	0 0 0 1	1 2 0 0	11 10 17 12
Wade White Amoroso Williams	*28 *36 *24 *31 *29	5-11 5-13 8-12 4-9 2-5	1-3 0-1 0-0 2-3 0-1	0-0 0-0 1-1 2-2 4-6	6 4 4 6 4	4 1 2 4 2	2 1 0 2 5	1 3 0 3 2	0 0 0 1 0	1 2 0 0 2	11 10 17 12 8
White Amoroso Williams Thomas	*28 *36 *24 *31 *29 7	5-11 5-13 8-12 4-9 2-5 0-1	1-3 0-1 0-0 2-3 0-1 0-0	0-0 0-0 1-1 2-2 4-6 0-0	6 4 6 4 1	4 1 2 4 2 0	2 1 0 2 5 1	1 3 0 3 2 0	0 0 1 0 0	1 2 0 0 2 0	11 10 17 12 8 0
Wade White Amoroso Williams Thomas Gay	*28 *36 *24 *31 *29 7 19	5-11 5-13 8-12 4-9 2-5 0-1 0-2	1-3 0-1 0-0 2-3 0-1 0-0 0-1	0-0 0-0 1-1 2-2 4-6 0-0 0-0	6 4 6 4 1 2	4 1 2 4 2 0 0	2 1 0 2 5 1 1	1 3 0 3 2 0 0	0 0 1 0 0 1	1 2 0 0 2 0 1	11 10 17 12 8 0 0
White Amoroso Williams Thomas	*28 *36 *24 *31 *29 7	5-11 5-13 8-12 4-9 2-5 0-1	1-3 0-1 0-0 2-3 0-1 0-0	0-0 0-0 1-1 2-2 4-6 0-0	6 4 6 4 1	4 1 2 4 2 0 0 2	2 1 0 2 5 1	1 3 0 3 2 0	0 0 1 0 0	1 2 0 0 2 0	11 10 17 12 8 0 0 5
Wade White Amoroso Williams Thomas Gay	*28 *36 *24 *31 *29 7 19	5-11 5-13 8-12 4-9 2-5 0-1 0-2	1-3 0-1 0-0 2-3 0-1 0-0 0-1	0-0 0-0 1-1 2-2 4-6 0-0 0-0	6 4 6 4 1 2	4 1 2 4 2 0 0	2 1 0 2 5 1 1	1 3 0 3 2 0 0	0 0 1 0 0 1	1 2 0 0 2 0 1	11 10 17 12 8 0 0
Wade White Amoroso Williams Thomas Gay Shelton	*28 *36 *24 *31 *29 7 19 20	5-11 5-13 8-12 4-9 2-5 0-1 0-2 1-6	1-3 0-1 0-0 2-3 0-1 0-0 0-1 0-0	0-0 0-0 1-1 2-2 4-6 0-0 0-0 3-7	6 4 6 4 1 2 6	4 1 2 4 2 0 0 2	2 1 0 2 5 1 1 2	1 3 0 3 2 0 0 0	0 0 1 0 1 1 1	1 2 0 2 0 1 1	11 10 17 12 8 0 0 5

Halftime: San Diego State 39, Saint Mary's 28. FG %: San Diego State 44.3, Saint Mary's 38.8. 3FG%: San Diego State 40.0, Saint Mary's 28.0. FT%: San Diego State 66.7, Saint Mary's 50.0. Officials: Mike Scyphers, Kevin Brill, Rick Batsell. Technicals: None.

# National Postseason Tournaments 2009 NIT

(Semifinal)

#### Baylor 76, San Diego State 62 March 31, 2009 • New York, N.Y. Madison Square Garden • Att.: 11,352

NEW YORK -- SDSU was eliminated in the semifinal round in Madison Square

Garden, ending its run for its first NIT Championship in a 76-62 loss to Baylor. The Aztecs' chances at victory were deflated behind the perimeter as Baylor successfully relied on the 3-point shot, shooting 11-22 from the arc to pull away

with a convincing win. The Bears were anchored by Curtis Jerrells in the first half where he dropped 19 of his 24 points. The Aztecs were able to manage a close game in the opening

11:45 as a basket by Ryan Amoroso gave San Diego State the lead, 21-20. In the ensuing possession, Baylor's Jerrells hit a three-pointer that ignited a 10-0 run. But SDSU managed to fight back as they closed out the period trailing

by one point, 34-35. Baylor's hot shooting performance proved to be too much in the second half. A layup by Amoroso to start the period was the last lead SDSU enjoyed. Baylor was anchored by another key player, this time by LaceDarius Dunn who scored 14 of his 23 points in the second half and was a vital part of the Bears' 17-4 run.

(3) Baylor	MP	FG	3FG	FT	R	F	A	TO	B	S	TP
Rogers	*37	6-9	0-0	2-2	7	0	1	2	0	0	14
Lomers	*24	2-4	0-0	2-2	5	1	0	1	2	0	6
Jerrells	*35	8-11	3-5	6-11	4	2	4	1	0	3	25
Dunn	*35	7-12	6-9	3-4	6	1	2	3	0	1	23
Carter	*33	3-8	2-4	0-0	2	2	3	0	0	2	8
Ellis	1	0-0	0-0	0-0	0	1	0	0	0	0	0
Acy	1	0-0	0-0	0-0	0	0	0	1	1	0	0
Dugat	17	0-5	0-3	0-0	1	2	0	2	0	1	0
Diene	14	0-0	0-0	0-0	2	1	1	1	0	0	0
Jones	3	0-1	0-1	0-0	1	0	0	0	0	0	0
Team					0						
Totals	200	26-50	11-22	13-19	28	10	11	11	3	7	76
(1) SDSU	MP	FG	3FG	FT	R	F	A	TO	В	s	TP
Wade	*35	4-10	2-4	0-1	3	4	2	5	0	1	10
White	*29	4-5	0-0	2-2	4	4	0	0	0	1	20
Amoroso	*21	3-7	1-2	2-2	5	0	2	2	1	1	6
Williams	*34	0-7	0-5	0-0	5	4	4	1	0	3	10
Spain	*26	5-9	3-5	2-2	2	1	3	4	0	1	8
İsland	0+	0-0	0-0	0-0	0	0	0	0	0	0	5
Horton	0+	0-0	0-0	0-0	0	0	0	0	0	0	2
Deutchman	0+	0-0	0-0	0-0	0	0	0	0	0	0	10
Thomas	0+	0-0	0-0	0-0	1	0	0	0	0	0	10
Gay	26	2-9	2-6	0-0	2	0	3	0	0	1	10
Shelton	18	4-6	1-1	1-1	7	4	1	1	1	0	10
Smith	0+	0-0	0-0	0-0	0	0	0	0	0	0	10
Cheriet	11	1-2	0-0	0-2	1	0	0	2	0	0	10
Team					4						
Totals	200	23-55	9-23	7-10	34	17	15	15	2	8	62

Halftime: San Diego State 34, Baylor 35. FG %: Baylor 52.0, San Diego State 41.8. 3FG%: Baylor 50.0, San Diego State 39.1. FT%: San Diego State 70.0, Baylor 68.4. Officials: Jim Burr, Bob Donato, Earl Walton. Technicals: None.

## **2010 NCAA Tournament**

(First Round)

No. 15/14 Tennessee 62, San Diego State 59 March 18, 2010 • Providence, R.I. Dunkin' Donuts Center • Att.: 10,788

PROVIDENCE, R.I. -- San Diego State had its second-half rally fall short as the 11th-seeded Aztecs dropped a 62-59 decision to sixth-seeded and No. 15/14 Tennessee in the first round of the NCAA tournament.

SDSU found itself down 34-26 at halftime after shooting 32.1 percent from the field, including a 2-for-12 effort from three-point range. Despite the poor shooting, the Aztecs were in the game until a 12-7 Volunteer run to end the half propelled the SEC school to its advantage at intermission.

Coming out of the break, San Diego State methodically chipped away at its deficit and put together a 19-10 scoring run to give the Aztecs a 45-44 lead with 9:20 to go in regulation. The lead was short-lived after Tennessee scored six unanswered points and took a five-point lead.

Over the course of the final 5:13, SDSU stayed within striking distance and cut the Volunteer lead to one point on three different occasions, the last of which saw D.J. Gay connect on three free throws with nine seconds left after Melvin Goins fouled the Aztec guard on a three-point attempt.

Down by one with nine seconds to go, SDSU fouled Wayne Chism, who knocked down both attempts, and gave the Vols a three-point lead. After the successful attempts, San Diego State raced the ball down the court and Kawhi Leonard's three-point attempt was off the mark giving UT the win.

(11) SDSU	MP	FG	3FG	FT	R	F	A	то	В	s	TP
Leonard	*33	5-15	0-4	2-2	10	3	2	2	3	2	12

White	*29	3-7	0-0	1-2	1	1	1	2	0	0	7
Thomas	*38	2-6	0-0	4-6	4	2	4	3	2	1	8
Gay	*40	4-8	2-6	6-6	3	2	1	1	0	0	16
Davis	*28	4-6	1-3	2-3	3	3	0	1	0	0	11
Shelley	3	0-3	0-1	0-0	1	1	1	0	0	0	0
Carlwell	13	1-3	0-1	1-2	6	0	0	0	0	0	3
Tapley	16	1-4	0-3	0-0	2	4	1	1	1	0	2
Team					3						
Totals	200	20-52	3-18	16-21	33	16	10	10	6	3	59
(6) UT	MP	FG	3FG	FT	R	F	A	TO	B	s	TP
Chism	*35	4-12	1-3	2-2	5	3	0	2	1	1	11
Williams	*22	0-3	0-0	2-2	8	4	1	1	0	0	2
Maze	*23	3-7	1-2	4-4	0	2	2	0	0	0	11
Prince	*32	5-9	0-1	5-8	6	2	2	2	1	1	15
Hopson	*26	3-9	2-5	0-0	3	2	3	3	0	1	8
McBee	5	0-2	0-1	0-0	1	1	0	0	0	0	0
Hall	8	0-1	0-0	0-0	2	1	1	0	0	0	0
Goins	19	5-7	4-5	1-2	1	1	0	0	0	0	15
Pearl	15	0-1	0-0	0-0	2	2	1	0	0	0	0
Tatum	15	0-1	0-0	0-0	1	1	0	2	1	0	0
Team					3			1			
Totals	200	20-52	8-17	14-18	32	19	10	11	3	3	62

Halftime: Tennessee 34, San Diego State 26. FG %: San Diego State 38.5, Tennessee 38.5. 3FG%: Tennessee 47.1, San Diego State 16.7. FT%: Tennessee 77.8, San Diego State 76.2. Officials: Paul H. Janssen, Gerry D. Pollard, Sean Casady. Technicals: None.

### 2011 NCAA Tournament (First Round)

No. 6/5 San Diego State 68, Northern Colorado 50 March 17, 2011 • Tucson, Ariz. McKale Center • Att.: 10,101

TUCSON, Ariz. - No. 6/5 San Diego State, the No. 2 seed in the West Region, picked up its first-ever Division I NCAA tournament victory with a 68-50 win over 15th-seeded Northern Colorado.

The Aztecs, who were making their seventh NCAA Tournament appearance, snapped a six-game losing streak in the Division I tournament.

San Diego State struggled in the first half as they made just 32.4 percent of its shots, many of which were at the rim. Kawhi Leonard, Billy White and Chase Tapley, however, were effective as they combined for 26 of SDSU's 30 first-half points. Despite getting production from the aforementioned trio, the Aztecs had trouble stopping the Bears, but still led, 30-24, at halftime.

Early in the second half, NC's Devon Beitzel cut the SDSU lead to three with one of his six three-pointers, but the Aztecs had an answer. San Diego State received back-to-back threes from D.J. Gay and James Rahon, a jumper from Rahon, another three from Rahon and a jumper from White to turn in a 13-0 run, which gave SDSU a 16-point lead.

The Bears cut their deficit to 12 after consecutive buckets, but would get no closer as the Aztecs secured a spot in the third round against Temple.

(15) NC	MP	FG	3FG	FT	R	F	A	TO	B	s	TP
Kaba	*38	4-14	1-6	1-3	6	0	2	1	0	1	10
Kingman	*19	0-5	0-3	0-0	1	3	2	2	0	0	0
Montgomery	*33	1-6	0-1	0-0	12	0	1	1	0	0	2
Lloyd	*36	4-7	1-1	0-0	2	1	3	2	0	0	9
Beitzel	*37	8-17	6-10	3-3	3	2	0	1	0	1	25
Addo	9	1-2	0-0	0-2	0	0	0	0	0	0	2
Garnica	4	0-1	0-1	0-0	0	0	0	1	0	0	0
Unruh	5	0-0	0-0	0-0	1	0	0	0	0	0	0
Proctor	19	1-4	0-0	0-0	6	1	0	0	0	0	2
Team					2			1			
Totals	200	19-56	8-22	4-8	33	7	8	9	0	2	50
(2) SDSU	MP	FG	3FG	FT	R	F	A	TO	B	s	TP
Thomas	*26	2-6	0-0	0-1	4	1	1	0	1	0	4
Leonard	*36	9-14	3-5	0-0	10	2	2	1	1	0	21
White	*34	5-13	1-2	1-2	13	2	2	1	0	3	12
Tapley	*27	5-11	2-6	2-3	4	2	3	1	1	1	14
Gay	*34	2-11	1-5	0-0	4	0	3	0	1	0	5
Carlwell	10	0-2	0-0	0-0	4	1	0	0	1	0	0
Shelton	10	0-2	0-1	0-0	2	0	0	0	0	0	0
Rahon	21	4-7	2-3	2-2	1	0	0	0	0	1	12
Franklin, J.	2	0-0	0-0	0-0	0	0	0	0	0	0	0
<b>-</b> '					3			1			
Team					3						

Halftime: San Diego State 30, Northern Colorado 24. FG%: San Diego State 40.9, Northern Colorado 33.9. 3FG%: San Diego State 40.9, Northern Colorado 36.4. FT%: San Diego State 62.5, Northern Colorado 50.0. Officials: Ted Valentine, Greg Nixon, Terry M. Moore. Technicals: None.

# 2011 NCAA Tournament

No. 6/5 San Diego State 71, Temple 64 (2ot) March 19, 2011 • Tucson, Ariz. McKale Center • Att.: 11,127

TUCSON, Ariz. - No. 6/5 San Diego State needed two overtime sessions to hold off Temple, 71-64, in the third round of the NCAA tournament.

The Aztecs, who went 15,713 days between NCAA tournament victories and entered the tourney having never won a Division I NCAA tournament game, found themselves with two wins in nearly 50 hours and a spot in the Sweet 16.

Getting to the regional semifinals looked like a lock in the first half as SDSU was rolling and enjoying an 11-point lead with 3:13 left before halftime. Temple, however, closed the gap in a hurry, rattling off six straight points to trail, 36-31, at the break.

In the second half, things still looked promising for the Aztecs as they led, 52-45, with 7:16 remaining in regulation. But as the clock ticked, San Diego State had a hard time finding the bottom of the net and defending the Owls. After Billy White's jumper with 7:16 left, Temple went on a 9-2 run to tie the game at 54. SDSU's Chase Tapley had a chance to win the game in the final seconds, but his driving layup was contested and off the mark.

In the first OT, Juan Fernandez immediately hit a three and scored the Owls' first five points, but Kawhi Leonard answered with four straight points and was followed by a three-point play from Malcolm Thomas. Again, the Aztecs had a chance to win the game in the final moments, but Thomas' baby jumper missed.

In what proved to be the final five minutes, SDSU buckled down defensively and continued to go to the hoop, which resulted in it outscoring Temple, 10-3, to secure the victory.

(7) TU	MP	FG	3FG	FT	R	F	A	TO	B	S	TP
Allen	*50	5-16	0-1	2-2	11	1	3	0	1	0	12
Jefferson	*50	2-8	0-0	1-3	12	2	2	0	0	0	5
Fernandez	*38	5-16	4-6	0-0	1	3	0	1	0	0	14
Brown	*9	1-3	0-1	0-0	0	0	1	1	0	0	2
Moore	*49	7-12	1-2	2-2	4	4	2	4	0	0	17
Wyatt	41	5-11	1-4	3-4	2	3	4	3	0	2	14
DiLeo	12	0-0	0-0	0-0	0	1	1	1	0	1	0
Randall	1	0-0	0-0	0-0	0	0	0	1	0	0	0
Team					5						
Totals	250	25-66	6-14	8-11	35	15	13	11	1	3	64
(2) SDSU	MP	FG	3FG	FT	R	F	A	TO	В	S	TP
<u>(2) SDSU</u> Thomas	<b>MP</b> *45	<b>FG</b> 6-12	3FG 0-0	<b>FT</b>	<b>R</b> 9	<b>F</b> 3	<b>A</b> 3	<b>TO</b> 3	<b>B</b> 4	<b>S</b> 1	<b>TP</b> 13
										-	
Thomas	*45	6-12	0-0	1-1	9	3	3	3	4	1	13
Thomas Leonard	*45 *46	6-12 5-14	0-0 0-1	1-1 6-6	9 9	3	3 3	3 4	4 0	1	13 16
Thomas Leonard White	*45 *46 *43	6-12 5-14 8-15	0-0 0-1 0-0	1-1 6-6 0-0	9 9 13	3 3 3	3 3 1	3 4 2	4 0 1	1 2 1	13 16 16
Thomas Leonard White Tapley	*45 *46 *43 *39	6-12 5-14 8-15 4-6	0-0 0-1 0-0 4-5	1-1 6-6 0-0 0-0	9 9 13 1	3 3 3 2	3 3 1 0	3 4 2 1	4 0 1 0	1 2 1 2	13 16 16 12
Thomas Leonard White Tapley Gay	*45 *46 *43 *39 *50	6-12 5-14 8-15 4-6 3-13	0-0 0-1 0-0 4-5 1-4	1-1 6-6 0-0 0-0 2-2	9 9 13 1 6	3 3 3 2 0	3 3 1 0 5	3 4 2 1 1	4 0 1 0 0	1 2 1 2 0	13 16 16 12 9
Thomas Leonard White Tapley Gay Carlwell	*45 *46 *43 *39 *50 8	6-12 5-14 8-15 4-6 3-13 1-2	0-0 0-1 0-0 4-5 1-4 0-0	1-1 6-6 0-0 0-0 2-2 0-0	9 9 13 1 6 1	3 3 3 2 0 1	3 3 1 0 5 1	3 4 2 1 1 1	4 0 1 0 0 1	1 2 1 2 0 0	13 16 16 12 9 2
Thomas Leonard White Tapley Gay Carlwell Shelton	*45 *46 *43 *39 *50 8 4	6-12 5-14 8-15 4-6 3-13 1-2 0-0	0-0 0-1 0-0 4-5 1-4 0-0 0-0	1-1 6-6 0-0 0-0 2-2 0-0 0-0	9 13 1 6 1 0	3 3 3 2 0 1 1	3 3 1 0 5 1 0	3 4 1 1 1 1	4 0 1 0 0 1 0	1 2 1 2 0 0 0	13 16 16 12 9 2 0
Thomas Leonard White Tapley Gay Carlwell Shelton Rahon	*45 *46 *43 *39 *50 8 4	6-12 5-14 8-15 4-6 3-13 1-2 0-0	0-0 0-1 0-0 4-5 1-4 0-0 0-0	1-1 6-6 0-0 0-0 2-2 0-0 0-0	9 9 13 1 6 1 0 1	3 3 3 2 0 1 1	3 3 1 0 5 1 0	3 4 1 1 1 1	4 0 1 0 0 1 0	1 2 1 2 0 0 0	13 16 16 12 9 2 0

Halftime: San Diego State 36, Temple 31. End of Regulation: San Diego State 54, Temple 54. End of Overtime: San Diego State 61, Temple 61. F6%: San Diego State 43.1, Temple 37.9. 3FG%: San Diego State 54.5, Temple 42.9. FT%: San Diego State 100.0, Temple 72.7. Officials: Ted Valentine, Michael Stephens, Greg Nixon. Technicals: None.

# 2011 NCAA Tournament

### No. 9/8 UConn 74, No. 6/5 San Diego State 67 March 24, 2011 • Anaheim, Calif. Honda Center • Att.: 17,890

ANAHEIM, Calif. - No. 6/5 San Diego State was unable to keep its magical NCAA tournament run going as the second-seeded Aztecs dropped a 74-67 decision to No. 3 seed and No. 9/8 Connecticut in the West Regional semifinal at the Honda Center.

SDSU found itself trailing UConn, 36-27, at halftime after shooting 38.7 percent from the field. The Aztecs kept the game close until the Huskies went on a 6-0 run to close out the first half.

San Diego State came out of the break and chipped away at its deficit by putting together a 16-6 scoring run to take a 43-42 lead with 13:05 left in the second half. UConn quickly took the lead back, but SDSU kept within striking distance.

After three ties, the Aztecs appeared to have gained the upper-hand after taking a 53-49 lead with 9:25 remaining in regulation. A technical foul, however, resulted in two momentum-killing free throws. The Huskies slowly regained the lead from there and attempted to put the game out of reach with a 11-2 run.

SDSU, however, clawed its way back to cut the margin to 65-64 on a three-pointer by D.J. Gay. UConn responded once again and finished the game

## National Postseason Tournaments on an 9-3 run to spoil the Aztecs' comeback and clinch the victory.

(3) UCONN	MP	FG	3FG	FT	R	F	A	TO	B	S	TP
Olander	*5	1-2	0-0	0-0	1	0	0	0	0	0	2
Smith	*32	2-4	1-2	0-0	8	3	1	1	2	1	5
Oriakhi	*35	2-7	0-0	1-2	9	3	2	2	1	0	5
Lamb	*30	9-11	3-3	3-4	2	3	1	1	0	1	24
Walker	*40	12-25	4-8	8-10	3	1	3	4	0	2	36
Beverly	3	0-0	0-0	0-0	0	2	0	0	0	0	0
Coombs-McDaniel	24	0-3	0-1	0-0	4	1	0	0	0	0	0
Giffey	1	0-0	0-0	0-0	0	1	0	0	0	0	0
Napier	21	1-5	0-2	0-0	3	2	6	1	0	1	2
0kwandu	9	0-0	0-0	0-0	0	0	0	0	0	0	0
Team					5						
Totals	200	27-57	8-16	12-16	35	16	13	9	3	5	74
(2) SDSU	MP	FG	3FG	FT	R	F	A	TO	B	s	TP
Thomas	*33	6-11	0-0	1-4	8	2	3	0	0	0	13
Leonard	*29	5-12	1-4	1-2	9	4	4	2	0	0	12
White	*39	6-8	0-0	2-4	4	2	2	1	0	1	14
Tapley	*32	2-10	1-7	0-0	3	3	2	2	1	0	5
Gay	*35	5-15	4-9	2-3	4	1	0	3	0	2	16
Carlwell	7	1-3	0-0	0-0	1	0	0	0	0	0	2
Shelton	1	0-0	0-0	0-0	0	0	0	0	0	0	0
Rahon	18	1-4	1-2	0-0	1	0	2	0	0	0	3
Franklin, J.	6	1-1	0-0	0-0	2	2	1	1	0	1	2
Team					5						
Totals	200	27-64	7-22	6-13	37	14	14	9	1	4	67

Halftime: Connecticut 36, San Diego State 27. FG%: Connecticut 47.4, San Diego State 42.2. 3FG%: Connecticut 50.0, San Diego State 31.8. FT%: Connecticut 75.0, San Diego State 46.2. Officials: Tom 0'Neill, Steve Olson, Patrick Adams. Technicals: San Diego State - Kawhi Leonard, Jamadi Franklin.

## 2012 NCAA Tournament

(First Round)

### North Carolina State 79, No. 22/23 San Diego State 65 March 16, 2012 • Columbus, Ohio Nationwide Arena • Att.: 17,030

COLUMBUS, Ohio – No. 22/23 San Diego State was unable to advance past the second round of the NCAA tournament, dropping a 79-65 decision to No. 11 seed North Carolina State at Nationwide Arena.

SDSU found itself down by just four, 33-29, at the half despite shooting 37.9 percent from the field. The Aztecs, however, shot 40 percent from three-point range compared to the 16.7 percent by the Wolfpack. NC State's 51.9 shooting percentage and 20-13 rebound advantage made up for the lack of three-point shots.

Coming out of the break, San Diego State managed to cut the deficit to one on a three-pointer by Chase Tapley. That would be short lived as North Carolina State used an 8-2 run to extend its lead to 43-36.

The Aztecs kept it close despite being down by as many as nine points and managed to pull within three after scoring on five consecutive possessions. Wolfpack head coach Mark Gottfried then called a timeout that sparked a 9-4 run and extended NC State's lead to 10 with 5:37 remaining.

From there, the Wolfpack never looked back and eventually won by a 14-point marain.

(11) NCSU	MP	FG	3FG	FT	R	F	Α	TO	В	S	TP
Howell	*28	10-12	0-0	2-4	2	4	2	1	1	1	22
Leslie	*32	5-10	0-1	5-9	5	3	1	1	0	0	15
Wood	*32	4-8	1-4	1-1	3	2	0	1	1	0	10
Brown	*40	5-9	2-2	5-6	9	1	8	5	1	2	17
Williams	*34	3-7	0-0	0-0	7	1	2	0	0	0	6
Painter	19	4-5	0-0	1-1	2	2	0	1	0	0	9
Johnson	15	0-2	0-2	0-0	3	0	0	1	0	0	0
Team					7						
Totals	200	31-53	3-9	14-21	38	13	13	10	3	3	79
(6) SDSU	MP	FG	3FG	FT	R	F	Α	TO	B	S	TP
(6) SDSU Shelton	<u>MP</u> *13	FG 0-2	3FG 0-0	<u>FT</u> 0-0	<u>R</u> 2	<b>F</b> 4	A 1	<b>TO</b> 0	<b>B</b> 0	<b>S</b> 0	<u>TP</u> 0
										-	
Shelton	*13	0-2	0-0	0-0	2	4	1	0	0	0	0
Shelton Thames	*13 *36	0-2 2-8	0-0 0-2	0-0 1-2	2 3	4 2	1 1	0 2	0	0	0 5
Shelton Thames Rahon	*13 *36 *34	0-2 2-8 5-11	0-0 0-2 1-5	0-0 1-2 0-0	2 3 3	4 2 1	1 1 0	0 2 1	0 0 0	0	0 5 11
Shelton Thames Rahon Franklin, J.	*13 *36 *34 *37	0-2 2-8 5-11 6-15	0-0 0-2 1-5 4-9	0-0 1-2 0-0 7-7	2 3 3 8	4 2 1 4	1 1 0 2	0 2 1 3	0 0 0 1	0 1 0 1	0 5 11 23
Shelton Thames Rahon Franklin, J. Tapley	*13 *36 *34 *37 *36	0-2 2-8 5-11 6-15 7-18	0-0 0-2 1-5 4-9 3-7	0-0 1-2 0-0 7-7 2-3	2 3 3 8 6	4 2 1 4 2	1 1 0 2	0 2 1 3 2	0 0 0 1 0	0 1 0 1 1	0 5 11 23 19
Shelton Thames Rahon Franklin, J. Tapley Franklin, L.	*13 *36 *34 *37 *36 4	0-2 2-8 5-11 6-15 7-18 0-1	0-0 0-2 1-5 4-9 3-7 0-0	0-0 1-2 0-0 7-7 2-3 0-0	2 3 3 8 6 0	4 2 1 4 2 0	1 1 0 2 4 1	0 2 1 3 2 0	0 0 0 1 0 0	0 1 0 1 1 0	0 5 11 23 19 0
Shelton Thames Rahon Franklin, J. Tapley Franklin, L. Green	*13 *36 *34 *37 *36 4 22	0-2 2-8 5-11 6-15 7-18 0-1 1-4	0-0 0-2 1-5 4-9 3-7 0-0 0-0	0-0 1-2 0-0 7-7 2-3 0-0 0-0	2 3 3 6 0 1	4 2 1 4 2 0 1	1 1 0 2 4 1 0	0 2 1 3 2 0 0	0 0 1 0 0 1	0 1 0 1 1 0 0	0 5 11 23 19 0 2

Halftime: North Carolina State 33, San Diego State 29. FG%: North Carolina State 58.5, San Diego State 37.7. 3FG%: San Diego State 34.8, North Carolina State 33.3. FT%: San Diego State 76, North Carolina State 66.7. Officials: Doug Shows, Mike Nance, Bert Smith. Technicals: None.

# 2013 NCAA Tournament

#### San Diego State 70, Oklahoma 55 March 22, 2013 • Philadelphia, Pa. Wells Fargo Center • Att.: 20,125

PHILADELPHIA - Seventh-seeded San Diego State rallied from a nine-point firsthalf deficit to beat 10th-seeded Oklahoma, 70-55, in the second round of the NCAA Tournament at Wells Fargo Center.

The win marked the third in program history and the third in the last three seasons for SDSU, which was 0-6 in the NCAA tournament prior to the 2011 campaign.

Jamaal Franklin led the way for the Aztecs with 21 points, eight rebounds, five assists and two steals. James Rahon added 17 points in 19 minutes off the bench and DeShawn Stephens collected a career-high 11 boards.

The Sooners broke the game open midway through the first half as a 12-0 surge propelled them to a 23-14 lead with 9:40 to go in the first half. The Aztecs, however, closed on a 17-10 run to trail, 33-31, at halftime.

In the final 20 minutes, SDSU took control of the boards, aided by five offensive and defensive rebounds by Stephens, and subsequently took control of the game.

Oklahoma led 36-35 with 18:03 left in regulation and it marked the final time the Sooners would have the lead. After OU tied the game at 48-48, SDSU went on an 8-0 run and never looked back. Romero Osby temporarily stopped the Aztec surge with a three-pointer, but San Diego State responded with seven unanswered points to move ahead by 12 with 2:11 to play and eventually sealed the 15-point victory.

SDSU finished with a 40-29 rebounding advantage after being minus-2 in the category at halftime. The Aztecs also held the Sooners to 37.0-percent shooting in the second half, while shooting 46.2 percent in the final 20 minutes themselves. SDSU also set a season-high for free-throw accuracy, finishing at 94.1 percent.

(10) OU	MP	FG	3FG	FT	R	F	A	TO	B	S	TF
M'Baye	*24	4-10	0-3	0-0	4	3	1	1	0	0	8
Osby	*37	9-15	2-3	2-3	8	3	2	1	0	1	22
Grooms	*18	1-3	1-2	0-0	0	1	3	2	0	0	3
Pledger	*22	1-8	1-6	0-0	2	4	0	0	0	0	3
Hornbeak	*24	2-5	0-2	1-2	2	4	1	0	0	1	-
Hield	25	2-5	0-3	0-0	4	3	1	2	0	1	4
Fitzgerald	3	0-0	0-0	0-0	0	0	0	0	0	0	(
Cousins	22	2-6	1-1	1-3	5	2	2	2	0	1	6
Neal	9	0-1	0-1	0-0	2	0	0	0	0	0	- (
Clark	16	2-5	0-0	0-0	1	0	0	1	2	2	
Team					1						
Totals	200	23-58	5-21	4-8	29	20	10	9	2	6	55
(7) SDSU	MP	FG	3FG	FT	R	F	A	TO	B	s	T
O'Brien	*28	2-3	0-0	2-2	4	2	3	2	1	0	- (
Stephens	*26	3-6	0-0	1-2	11	2	1	2	1	0	1
Thames	*34	2-9	1-4	0-0	6	0	4	3	0	1	1
Franklin, J.	*37	6-13	2-3	7-7	8	3	5	2	0	2	2
Tapley	*28	3-10	1-4	3-3	3	2	2	1	0	1	10
Spencer	14	1-2	0-0	0-0	0	0	0	0	1	0	1
Rahon	19	6-11	2-4	3-3	2	1	0	0	0	1	17
Shepard	14	1-2	0-0	0-0	2	1	0	1	0	0	1
Team					4						
Totals	200	24-56	6-15	16-17	40	11	15	11	3	5	7(

Halftime: Oklahoma 33, San Diego State 31. FG%: San Diego State 42.9, Oklahoma 39.7. 3FG%: San Diego State 40.0, Oklahoma 23.8. FT%: San Diego State 94.1, Oklahoma 50.0. Officials: Ed Corbett, Lamar Simpson, Ron Groover. Technicals: None.

# 2013 NCAA Tournament

### Florida Gulf Coast 81, San Diego State 71 March 24, 2013 • Philadelphia, Pa. Wells Fargo Center • Att.: 20,125

PHILADELPHIA - Looking to advance to the Sweet 16 for the second time in three seasons, seventh-seeded SDSU's bid fell short as it fell to 15th-seeded Florida Gulf Coast, 81-71, in the third round of NCAAs.

With the win, the Eagles became the first 15-seed in NCAA history to reach the Sweet 16. For the Aztecs, the loss ended their season with a 23-11 record.

SDSU received 20 points and 11 rebounds from Jamaal Franklin and Chase Tapley poured in 17 points. James Rahon and DeShawn Stephens, meanwhile, added 12 and 10 points, respectively.

The first half was a fairly close affair. Florida Gulf Coast jumped out to an early 7-2 lead, but San Diego State answered with a 12-0 run to take a five-point lead of its own. No team led by more than four points the rest of the half until a 7-3 SDSU spurt propelled the Aztecs to a 35-29 lead with 2:20 to go. The Eagles, however, closed the first half with five straight points and San Diego State led, 35-34, at halftime.

The game remained tight over the course of the first eight minutes of the

second half. An Xavier Thames jumper in the paint brought the Aztecs to within, 54-52, with 11:33 to play. FGCU, however, caught fire from the field and forced San Diego State into quick shots, which turned into a 17-0 Eagles run.

During the deciding the surge, SDSU went scoreless for 7:14 before Thames made a layup with four minutes left in regulation. At this juncture, the Aztecs trailed by 17 and their hole was too deep.

(15) FGCU	MP	FG	3FG	FT	R	F	A	TO	В	s	TP
McKnight	*26	4-7	0-0	1-2	4	2	0	2	4	2	9
Fieler	*33	5-7	0-1	1-1	3	1	1	1	1	1	11
Comer	*31	5-14	0-2	0-0	2	4	14	3	0	1	10
Thompson	*34	9-15	2-6	3-4	4	0	2	1	0	5	23
Brown	*26	6-8	2-3	3-4	8	3	2	1	0	2	17
Varidel	24	4-7	3-5	0-1	2	0	1	3	0	1	11
Cvjeticanin	4	0-1	0-1	0-0	0	2	0	1	0	0	0
Murray	16	0-0	0-0	0-0	2	0	0	0	0	1	0
Graf	6	0-0	0-0	0-0	2	1	1	1	0	0	0
Team					4						
Totals	200	33-59	7-18	8-12	31	13	21	13	5	13	81
(7) SDSU	MP	FG	3FG	FT	R	F	A	TO	B	s	TP
O'Brien	*21	1-1	0-0	0-0	1	1	0	1	1	0	2
Stephens	*23	4-4	0-0	2-2	5	3	0	0	2	0	10
Thames	*37	3-8	1-3	1-2	3	1	6	2	1	2	8
Franklin, J.	*36	8-13	2-6	2-2	11	1	4	5	0	4	20
Tapley	*32	7-18	3-8	0-0	3	1	2	3	1	2	17
Spencer	11	0-3	0-0	0-0	4	0	0	2	1	0	0
Rahon	24	4-12	2-6	2-3	3	3	1	3	0	2	12
Shepard	16	0-2	0-0	2-4	3	1	3	1	0	0	2
Team		-			1						
Totals	200	27-61	8-23	9-13	34	11	16	17	6	10	71

Halftime: San Diego State 35, Florida Gulf Coast 34. FG%: Florida Gulf Coast 55.9, San Diego State 44.3. 3FG%: Florida Gulf Coast 38.9, San Diego State 34.8. FT%: San Diego State 69.2, Florida Gulf Coast 66.7. Officials: Jamie Luckie, Lamar Simpson, Gergory Nixon. Technicals: None.

## 2014 NCAA Tournament

## (First Round)

#### No. 13/11 San Diego State 73, New Mexico State 69 March 20, 2014 • Spokane, Wash. Spokane Veterans Memorial Arena • Att.: 10,862

SPOKANE, Wash. - San Diego State finally put away a pesky New Mexico State team, outscoring the Aggies, 13-9, in overtime for a 73-69 victory in the second round of the NCAA tournament.

The fourth-seeded Aztecs led by as many as 14 points in the first half, 12 at the break and seven with just 1:01 left in the second half, but 13th-seeded NMSU found a way to comeback and tie the game at 60-60 on a three-pointer by Kevin Aronis with six seconds left.

Xavier Thames had a chance to win it in regulation, but his shot rimmed out as time expired forcing OT.

SDSU, however, took control in the extra session as Thames and Dwayne Polee II scored five points apiece to move San Diego State into the third round against 12th-seeded North Dakota State.

The Aztecs, who never trailed in the game, made 7 of 10 free-throws in overtime to seal the win. SDSU won its eighth straight overtime game and improved to 17-1 over its last 18 overtime contests.

It was the defense that came through once again for San Diego State. The Aztecs had nine blocks, their most ever in an NCAA tournament, eight steals, forced 13 turnovers and held New Mexico State to a season-low 20 points in the first half.

Thames had game-highs of 23 points and five assists, to go along with three steals and two blocks in the win. Polee II had 15 points and six rebounds in 29 minutes off the bench. while Josh Davis recorded 10 points and 14 rebounds.

Skylar Spencer added a career-high four steals and four blocks. His first block of the night gave him the single-season school record.

(13) NMSU	MP	FG	3FG	FT	R	F	Α	TO	B	S	TP
Nephawe	*42	5-16	0-0	2-4	8	2	0	3	1	1	12
Bhullar	*29	6-9	0-0	2-5	7	5	0	0	2	0	14
Eldridge	*20	0-5	0-1	0-0	2	0	3	2	0	0	0
Aronis	*42	4-11	4-11	0-0	5	2	2	0	0	0	12
Mullings	*43	6-13	0-1	6-7	5	4	4	7	0	1	18
Baker	31	1-6	0-2	1-2	3	4	2	0	0	2	3
Βυονας	0+	0-0	0-0	0-0	0	0	0	0	0	0	0
Dixon	18	4-5	1-1	1-2	7	5	2	0	1	0	10
Team					4						
Totals	225	26-65	5-6	12-20	41	22	13	13	4	4	69
(4) SDSU	MP	FG	3FG	FT	R	F	A	TO	B	s	TP
Spencer	*36	0-0	0-0	3-4	6	4	1	2	4	4	3
Shepard	*27	3-11	1-2	0-0	0	1	2	3	0	0	7
O'Brien	*23	3-6	1-2	0-0	4	4	0	0	1	0	7
Davis	*41	5-10	0-0	0-0	14	2	1	3	0	1	10
Thames	*43	6-17	1-7	10-12	2	4	5	1	2	3	23

## POSTSEASON HISTORY

# National Postseason Tournaments

Totals	225	23-59	6-17	21-27	40	18	9	11	9	8	73
Team					5						
Shrigley	16	2-5	2-2	0-0	2	0	0	1	1	0	6
Johnson	1	0-0	0-0	0-0	0	1	0	0	0	0	0
Quinn	9	0-2	0-1	2-2	1	1	0	0	0	0	2
Polee II	29	4-8	1-3	6-9	6	1	0	1	1	0	15

Halftime: San Diego State 32, New Mexico State 20. FG%: New Mexico State 40.0, San Diego State 38.5. 3FG%: New Mexico State 31.3, San Diego State 33.3. FT%: New Mexico State 60.0, San Diego State 77.8. Officials: Doug Shows, James Breeding, Lee Cassell. Technicals: None.

## **2014 NCAA Tournament**

(Second Round)

No. 13/11 San Diego State 63, North Dakota State, 44 March 22, 2014 • Spokane, Wash. Spokane Veterans Memorial Arena • Att.: 11,623

SPOKANE, Wash. - Xavier Thames scored 30 points to lead fourth-seeded San Diego State past 12th-seeded North Dakota State, 63-44, and into a spot in the Sweet 16 for the second time in program history.

It was the second career 30-point game for Thames and the most points ever in the postseason (NCAA or NIT) by an Aztec player.

Thames was 9 for 19 from the field, including 4 for 9 from the 3-point arc and 8 of 9 from the free-throw line, with five assists. His 30 points were one off a career high of 31, set earlier in the year.

The win was the 31st for SDSU and propelled the team into the Sweet 16 in Anaheim.

San Diego State's defense proved to be too much for the Bison, which came into the game with the top field-goal percentage (51.0) in the country. Additionally, SDSU held NDSU to 31.9 percent shooting and two 3-pointers.

(12) NDSU	MP	FG	3FG	FT	R	F	A	TO	В	S	TP
Wright	*20	2-4	0-1	0-0	5	4	0	1	0	0	4
Bjorklund	*31	3-7	0-0	2-3	1	2	1	3	0	0	8
Alexander	*38	1-8	1-5	0-0	3	3	2	0	0	0	3
Brown	*38	4-7	1-1	4-4	4	3	1	0	2	1	13
Braun	*37	2-14	0-3	3-4	5	3	1	1	0	0	7
Newell	1	0-0	0-0	0-0	0	0	0	0	0	0	0
Felt	2	0-0	0-0	0-1	0	1	0	0	0	0	0
Chackal	1	0-0	0-0	0-0	0	0	0	0	0	0	0
Dupree	4	1-1	0-0	0-1	1	0	0	0	0	0	2
Kading	20	1-4	0-1	2-2	3	1	0	0	0	0	4
Werner	1	0-0	0-0	1-2	0	0	0	0	0	0	1
Aaberg	7	1-2	0-0	0-0	2	0	0	1	0	0	1
Team					3						
Totals	200	15-47	2-11	12-17	27	17	5	6	2	1	44
(4) SDSU	MP	FG	3FG	FT	R	F	A	то	В	s	TP
(4) SDSU Spencer	<u>MP</u> *27	<b>FG</b> 0-1	<b>3FG</b> 0-0	<b>FT</b> 0-0	<b>R</b> 4	<b>F</b>	<b>A</b> 0	<b>TO</b>	<b>B</b> 1	<b>s</b> 0	<u>TP</u> 0
Spencer											
	*27	0-1	0-0	0-0	4	4	0	0	1	0	0
Spencer Shepard	*27 *15	0-1 1-6	0-0 0-1	0-0 1-2	4	4	0 1	0	1 0	0 0	0 3
Spencer Shepard O'Brien	*27 *15 *30	0-1 1-6 2-4	0-0 0-1 0-0	0-0 1-2 2-5	4 1 5	4 1 1	0 1 0	0 1 1	1 0 0	0 0 0	0 3 4
Spencer Shepard O'Brien Davis	*27 *15 *30 *34	0-1 1-6 2-4 2-4	0-0 0-1 0-0 0-0	0-0 1-2 2-5 2-5	4 1 5 13	4 1 1 3	0 1 0 2	0 1 1 1	1 0 0 1	0 0 0 2	0 3 4 6
Spencer Shepard O'Brien Davis Thames	*27 *15 *30 *34 *35	0-1 1-6 2-4 2-4 9-19	0-0 0-1 0-0 0-0 4-9	0-0 1-2 2-5 2-5 8-9	4 1 5 13 1	4 1 1 3 1	0 1 0 2 5	0 1 1 1 3	1 0 0 1 0	0 0 0 2 1	0 3 4 6 30
Spencer Shepard O'Brien Davis Thames Allen	*27 *15 *30 *34 *35 1	0-1 1-6 2-4 2-4 9-19 0-0	0-0 0-1 0-0 0-0 4-9 0-0	0-0 1-2 2-5 2-5 8-9 0-0	4 1 5 13 1 0	4 1 3 1 1	0 1 0 2 5 0	0 1 1 1 3 0	1 0 0 1 0 0	0 0 2 1 0	0 3 4 6 30 0
Spencer Shepard O'Brien Davis Thames Allen Polee II	*27 *15 *30 *34 *35 1 30	0-1 1-6 2-4 2-4 9-19 0-0 4-8	0-0 0-1 0-0 0-0 4-9 0-0 2-4	0-0 1-2 2-5 2-5 8-9 0-0 5-6	4 1 5 13 1 0 6	4 1 3 1 1 2	0 1 0 2 5 0 0	0 1 1 3 0 0	1 0 1 0 0 0 0	0 0 2 1 0 0	0 3 4 6 30 0 15
Spencer Shepard O'Brien Davis Thames Allen Polee II Quinn	*27 *15 *30 *34 *35 1 30 12	0-1 1-6 2-4 2-4 9-19 0-0 4-8 2-3	0-0 0-1 0-0 0-0 4-9 0-0 2-4 1-1	0-0 1-2 2-5 2-5 8-9 0-0 5-6 0-0	4 1 5 13 1 0 6 2	4 1 3 1 1 2 3	0 1 0 2 5 0 0 0	0 1 1 3 0 0 0	1 0 1 0 0 0 0 0	0 0 2 1 0 0 1	0 3 4 30 0 15 5
Spencer Shepard O'Brien Davis Thames Allen Polee II Quinn Williams Johnson	*27 *15 *30 *34 *35 1 30 12 1	0-1 1-6 2-4 2-4 9-19 0-0 4-8 2-3 0-0	0-0 0-1 0-0 0-0 4-9 0-0 2-4 1-1 0-0	0-0 1-2 2-5 2-5 8-9 0-0 5-6 0-0 0-0	4 1 5 13 1 0 6 2 0	4 1 3 1 1 2 3 0	0 1 0 2 5 0 0 0 0 0	0 1 1 3 0 0 0 0	1 0 1 0 0 0 0 0 0	0 0 2 1 0 1 0	0 3 4 30 0 15 5 0
Spencer Shepard O'Brien Davis Thames Allen Polee II Quinn Williams	*27 *15 *30 *34 *35 1 30 12 1 1	0-1 1-6 2-4 2-4 9-19 0-0 4-8 2-3 0-0 0-0	0-0 0-1 0-0 0-0 4-9 0-0 2-4 1-1 0-0 0-0	0-0 1-2 2-5 2-5 8-9 0-0 5-6 0-0 0-0 0-0 0-0	4 1 5 13 1 0 6 2 0 0	4 1 3 1 1 2 3 0 0	0 1 0 2 5 0 0 0 0 0 0 0	0 1 1 3 0 0 0 0 0	1 0 1 0 0 0 0 0 0 0	0 0 2 1 0 1 0 0	0 3 4 30 0 15 5 0 0

Halftime: San Diego State 30, North Dakota State 23. FG%: North Dakota State 31.9, San Diego State 43.2. 3FG%: North Dakota State 18.2, San Diego State 43.8. FT%: North Dakota State 70.6, San Diego State 75.0. Officials: Pat Adams, James Breeding, Ray Natili. Technicals: None.

# 2014 NCAA Tournament

(Sweet 16)

No. 4/5 Arizona 70, No. 13/11 San Diego State 64 March 27, 2014 • Anaheim, Calif. Honda Center • Att.: 17,773

ANAHEIM, Calif. - Fourth-seeded San Diego State led top-seeded Arizona with under eight minutes to play, was tied with seven minutes left and trailed by one with 3:30 remaining in regulation, but could not pull the upset as the Wildcats came from behind to win, 70-64. The victory sent Arizona to the Elite Eight.

The rematch from the second game of the season was a see-saw affair until SDSU turned a 22-20 deficit into a 29-22 lead. After a Rondae Hollis-Jefferson lay-up to break the 9-0 run, Dwayne Polee II canned a three-pointer to put San Diego State ahead by eight, 32-24.

The Aztecs had an opportunity to put the Wildcats away right before halftime,

but missed their final three shots and committed two turnovers. Arizona, meanwhile, scored four points the rest of the way to trail San Diego State by just four at halftime.

Despite the missed chance to pull away, the Aztecs stuck to the game plan in the second half and eventually got their lead back up to eight points with 16:41 left in the second half thanks to six points from Xavier Thames.

In just over two minutes, however, Arizona was back within two. A Thames jumper temporarily halted the Wildcats' momentum, but the teams traded baskets over the next few minutes with Arizona taking its first lead, 50-49 (7:19), since 7:47 left in the first half.

Nick Johnson, the Pac-12 Player of the Year, missed his first nine shots, but with SDSU trailing by three points, Winston Shepard lost control of the ball near midcourt and Johnson was wide open for a lay-up to put Arizona up, 56-51, with 2:44 left. Johnson scored 13 consecutive points for UA and 15 of the team's final 16.

(4) SDSU	MP	FG	3FG	FT	R	F	A	TO	B	S	TP
Spencer	*22	1-1	0-0	3-4	7	4	0	1	2	0	5
Shepard	*28	3-8	0-1	3-5	3	3	1	4	0	0	9
O'Brien	*34	1-5	0-0	4-6	4	2	0	1	0	0	6
Davis	*39	2-5	0-0	2-2	14	4	2	1	0	0	6
Thames	*35	9-22	1-6	6-6	1	3	1	1	0	0	25
Polee II	27	5-9	3-5	0-0	3	2	0	0	0	2	13
Quinn	5	0-0	0-0	0-0	1	0	0	0	0	0	0
Shrigley	10	0-4	0-2	0-0	0	2	0	0	0	0	0
Team					4			2			
Totals	200	21-54	4-14	18-23	37	20	4	10	2	2	64

(1) UA	MP	FG	3FG	FT	R	F	A	TO	B	s	TP
Gordon	*39	7-9	1-1	0-3	6	4	2	1	2	0	15
Tarczewski	*20	3-3	0-0	1-2	1	4	1	2	2	0	7
York	*27	1-6	1-4	1-2	2	2	4	0	0	0	4
McConnell	*35	5-9	1-1	0-0	4	0	3	2	0	1	11
Johnson	*39	2-12	1-5	10-10	8	1	3	1	0	1	15
Mayes	7	0-0	0-0	0-0	0	0	1	0	0	0	0
Hollis-Jefferson	29	4-8	0-0	7-8	6	5	0	1	0	0	15
Pitts	4	1-1	1-1	0-0	0	0	0	0	0	0	3
Team					2						

 Totals
 200
 23-48
 5-12
 19-25
 29
 16
 14
 7
 4
 2
 70

 Halfime:
 San Diego State
 32, Arizona
 28.
 F0%: Arizona 47.9, San Diego State
 38.9

 3FG%:
 Arizona 41.7, San Diego State
 28.6.
 FT%: San Diego State
 38.4.
 376.0

 Officials:
 Jamie Luckie, Michael Stephens, DI Carstensen.
 Technicals: None.
 None.
 None.

#### 2015 NCAA Tournament (First Round)

#### San Diego State 76, St. John's 64 March 20, 2015 • Charlotte, N.C. Time Warner Cable Arena • Att.: 16,945

CHARLOTTE, N.C. - Eighth-seeded San Diego State used a balanced attack to defeat ninth-seeded St. John's, 76-64, in the second round of the NCAA tournament.

SDSU shot 47.2 percent from the floor, including 40.9 percent from threepoint range, and outrebounded the Red Storm, 40-32, and enjoyed a 13-7 advantage in offensive rebounds to earn a spot in the third round.

The Aztecs were buoyed by an impressive shooting display from deep in the first half. Dwayne Polee II was 4-for-6 and Matt Shrigley was 3-for-3 from behind the arc to help San Diego State take a 40-33 lead at halftime.

In the second half, SDSU opened with another three-pointer from Polee II to bump its lead to double figures, a margin the Aztecs would enjoy for most of the period. The Red Storm twice cut its deficit to seven points, the last of which occurred with 6:57 left in regulation. San Diego State, however, answered with six straight points to take a 66-53 lead with 3:22 to ao.

St. John's responded by going on a 7-2 spurt to get its hole down to eight points with two minutes left, but SDSU made its next seven free-throws to put the game away.

(9) SJU	FG	3FG	FT	R	F	TP	A	TO	В	S	MP
Pointer*	9-16	0-2	3-4	10	4	21	2	4	2	2	39
Branch*	3-6	0-1	0-0	3	4	6	0	1	0	0	39
Greene IV*	4-11	1-4	0-0	4	3	9	1	1	0	1	39
Harrison*	7-16	1-6	3-4	9	5	18	2	2	0	1	39
Jordan*	4-7	1-2	1-3	3	3	10	1	2	0	3	21
Jones	0-1	0-0	0-0	0	0	0	0	0	0	0	10
Lipscomb	0-0	0-0	0-0	1	0	0	0	0	0	0	1
Balamou	0-0	0-0	0-0	0	0	0	0	0	0	0	1
Alibegovic	0-2	0-2	0-0	1	2	0	0	0	0	0	6
De La Rosa	0-0	0-0	0-0	0	0	0	0	0	0	0	4
Ndiaye	0-0	0-0	0-0	0	0	0	0	0	0	0	1
Team				1							
Totals	27-59	3-17	7-11	32	21	64	6	10	2	7	200
(8) SDSU	FG	3FG	FT	R	F	TP	A	TO	B	s	MP
Spencer*	4-6	0-0	2-4	7	1	10	0	0	2	1	22
Polee II*	5-7	5-7	0-1	3	1	15	0	1	0	3	19
Shepard*	1-8	0-3	5-6	5	4	7	1	4	0	1	26
O'Brien*	8-12	0-0	2-2	4	1	18	2	4	0	0	34
Quinn*	1-6	0-3	0-1	2	2	2	5	1	0	0	19
Chol	0-1	0-0	0-0	5	1	0	1	0	0	0	9

Allen	0-0	0-0	0-0	0	0	0	0	0	0	0	0+
Kell	0-4	0-3	6-12	3	2	6	1	1	0	0	21
Pope	2-4	0-1	2-4	7	0	6	1	1	1	0	24
Shrigley	4-5	4-5	0-0	2	0	12	1	0	0	0	26
Team				2				1			
Totals	25-53	9-22	17-30	40	12	76	12	13	3	5	200

Halftime: San Diego State 40, St. John's 33. FG%: San Diego State 47.2, St. John's 45.8. 3FG%: San Diego State 40.9, St. John's 17.6. FT%: St. John's 63.6, San Diego State 56.7. Officials: Bryan Kersey, Lamont Simpson, Thomas O'Neill. Technicals: None.

# 2015 NCAA Tournament

### No. 4/5 Duke 68, San Diego State 49 March 22, 2015 • Charlotte, N.C. Time Warner Cable Arena • Att.: 18,482

CHARLOTTE, N.C. - Eighth-seeded San Diego State could not solve top-seeded Duke's front line and fell, 68-49, in the third round of the NCAA tournament.

The Blue Devils' front court of Jahlil Okafor and Justise Winslow put up dominating performances. Okafor finished with a game-high 26 points, while adding six rebounds and three blocked shots. Winslow, meanwhile, had 13 points, game highs of 12 rebounds, five assists and four steals, and three blocked shots.

Duke asserted itself early by scoring the first eight points and led, 15-4, after consecutive buckets from Quinn Cook, which forced SDSU to call timeout.

The Blue Devils took a 28-13 lead with 5:15 left in the first half on an Okafor layup. The freshman's basket gave him 14 points, which was one more than SDSU had as a team. San Diego State closed the half on a 7-2 run to make the score 37-24 entering the locker room.

The Aztecs made a run early in the second half, spurred by a pair of Malik Pope three-pointers. After an Okafor jumper to open the period, SDSU embarked on a 13-5 run to cut its deficit to 44-37 with 12:42 left in the game. Cook answered with a three, which was followed by a Winslow dunk and Duke was on its way to a 11-0 run to put the Blue Devils out in front by 18.

Ageel Quinn made two free-throws to put an end to the spurt, but Duke scored 11 of the game's next 13 points to put the contest away.

(8) SDSU	FG	3FG	FT	R	F	TP	A	TO	B	S	MP
Spencer*	1-3	0-0	0-0	4	3	2	0	0	4	1	27
Polee II*	2-6	0-2	0-0	4	0	4	0	0	0	0	20
Shepard*	5-11	0-1	3-4	5	2	13	0	3	0	1	32
O'Brien*	2-10	0-1	4-5	7	0	8	1	3	0	2	37
Quinn*	2-7	0-0	2-2	2	1	6	0	4	0	0	24
Chol	2-3	0-0	0-0	2	0	4	0	0	0	0	7
Kell	0-6	0-1	0-0	4	0	0	4	0	0	0	16
Pope	2-4	2-3	0-0	2	0	6	0	1	0	0	17
Shrigley	3-8	0-5	0-0	0	2	6	0	0	1	2	20
Team				3							
Totals	19-58	2-13	9-11	33	8	49	5	11	5	6	200
(1) DU	FG	3FG	FT	R	F	TP	Α	TO	B	S	MP
(1) DU Winslow*	FG 6-10	3FG 1-2	FT 0-0	<u>R</u> 12	F 2	TP 13	A 5	<u>10</u> 2	<b>B</b> 3	<b>S</b>	<u>MP</u> 34
									_	-	
Winslow*	6-10	1-2	0-0	12	2	13	5	2	3	4	34
Winslow* Okafor*	6-10 12-16	1-2 0-0	0-0 2-2	12 6	2	13 26	5 2	2 2	3	4	34 33
Winslow* Okafor* Cook*	6-10 12-16 6-13	1-2 0-0 3-8	0-0 2-2 0-0	12 6 5	2 1 0	13 26 15	5 2 2	2 2 1	3 3 0	4 1 0	34 33 38
Winslow* Okafor* Cook* Jones, T.*	6-10 12-16 6-13 3-9	1-2 0-0 3-8 0-1	0-0 2-2 0-0 0-0	12 6 5 3	2 1 0 0	13 26 15 6	5 2 2 6	2 2 1 2	3 3 0 0	4 1 0 2	34 33 38 36
Winslow* Okafor* Cook* Jones, T.* Jones, M.*	6-10 12-16 6-13 3-9 1-5	1-2 0-0 3-8 0-1 1-2	0-0 2-2 0-0 0-0 0-0	12 6 5 3 4	2 1 0 0 3	13 26 15 6 3	5 2 2 6 0	2 2 1 2 1	3 3 0 0 0	4 1 0 2 0	34 33 38 36 34
Winslow* Okafor* Cook* Jones, T.* Jones, M.* Allen	6-10 12-16 6-13 3-9 1-5 2-2	1-2 0-0 3-8 0-1 1-2 1-1	0-0 2-2 0-0 0-0 0-0 0-0	12 6 5 3 4 1	2 1 0 0 3 4	13 26 15 6 3 5	5 2 2 6 0 0	2 2 1 2 1 0	3 3 0 0 0 0 0	4 1 0 2 0 0	34 33 38 36 34 9
Winslow* Okafor* Cook* Jones, T.* Jones, M.* Allen Jefferson	6-10 12-16 6-13 3-9 1-5 2-2 0-0	1-2 0-0 3-8 0-1 1-2 1-1 0-0	0-0 2-2 0-0 0-0 0-0 0-0 0-0 0-0	12 6 5 3 4 1 0	2 1 0 3 4 1	13 26 15 6 3 5 0	5 2 2 6 0 0 0	2 2 1 2 1 0 0	3 3 0 0 0 0 0 0	4 1 2 0 0 0	34 33 38 36 34 9 9
Winslow* Okafor* Cook* Jones, T.* Jones, M.* Allen Jefferson Plumlee	6-10 12-16 6-13 3-9 1-5 2-2 0-0 0-0	1-2 0-0 3-8 0-1 1-2 1-1 0-0 0-0	0-0 2-2 0-0 0-0 0-0 0-0 0-0 0-0 0-0	12 6 5 3 4 1 0 0	2 1 0 3 4 1	13 26 15 6 3 5 0 0	5 2 2 6 0 0 0 1	2 2 1 2 1 0 0 0	3 3 0 0 0 0 0 0 0	4 1 2 0 0 0 0 0	34 33 38 36 34 9 9 7
Winslow* Okafor* Cook* Jones, T.* Jones, M.* Allen Jefferson Plumlee Kelly	6-10 12-16 6-13 3-9 1-5 2-2 0-0 0-0 0-0 0-0	1-2 0-0 3-8 0-1 1-2 1-1 0-0 0-0 0-0 0-0	0-0 2-2 0-0 0-0 0-0 0-0 0-0 0-0 0-0 0-0	12 6 5 3 4 1 0 0 0	2 1 0 3 4 1 1 0	13 26 15 6 3 5 0 0 0	5 2 6 0 0 0 1 0	2 2 1 2 1 0 0 0 0	3 3 0 0 0 0 0 0 0 0 0	4 1 0 2 0 0 0 0 0 0 0	34 33 38 36 34 9 9 7 0+

Halftime: Duke, 37, San Diego State 24. FG%: Duke 54.5, San Diego State 32.8. 3FG%: Duke 42.9, San Diego State 15.4. FT%: Duke 100.0, San Diego State 81.8. Officials: Mike Stephens, James Breeding, Keith Kimble. Technicals: None.

### 2016 NIT (First Round)

### San Diego State 79, IPFW 55 March 15, 2016 • San Diego, Calif. Viejas Arena • Att.: 8,324

SAN DIEGO - Second-seeded SDSU received a triple-double from Winston Shepard to help defeat seventh-seeded IPFW, 79-55, in the first round of the NIT.

Shepard had a career-high eight assists in the first half en route to a gamehigh 12, and then finished with 10 points and 10 rebounds to post SDSU's first triple-double in school history.

The forward was responsible for eight of the Aztecs' 10 first-half assists, which helped San Diego State jump out to a 40-22 lead at halftime. In the first half alone, SDSU made 53.3 percent of its attempts from the field, while holding the Mastadons to 27.6-percent shooting.

In the second half, San Diego State matched its first-half shooting effort, making an identical 16-of-30 shots from the field. Defensively, IPFW made a few

# National Postseason Tournaments

more shots than it did in the first, but it was not enough as the Aztecs enjoyed a lead no smaller than 19 points in the final 20 minutes.

Joining Shepard in double figures in scoring was Malik Pope, who had 15 points and eight rebounds, and Dakarai Allen, who finished with 10 points.

(7) IPFW	FG	3FG	FT	R	F	TP	Α	TO	В	s	MP
Reed*	5-13	0-4	7-7	5	2	17	0	5	0	1	33
Calhoun*	1-5	0-0	0-0	1	2	2	1	2	4	0	18
Konchar*	4-9	0-2	2-2	18	1	10	4	1	0	6	40
Landis*	5-15	4-9	0-0	3	4	14	1	6	0	1	38
Calder*	0-10	0-5	0-0	2	2	0	2	1	0	0	32
Stewart	2-4	1-2	0-0	1	4	5	0	0	0	1	24
Ruise Jr.	1-3	1-1	1-2	1	1	4	1	1	0	0	8
Harrell	1-1	1-1	0-0	0	0	3	0	0	0	0	1
Talla	0-1	0-1	0-0	0	0	0	0	0	0	0	5
Poulter	0-0	0-0	0-0	0	0	0	0	0	0	0	1
Team				1							
Totals	19-61	7-25	10-11	32	16	55	9	16	4	9	200
(2) SDSU	FG 0-1	3FG 0-0	FT 0-0	<u>R</u> 3	<u>F</u>	<u>TP</u>	A 0	<u>10</u>	<u>B</u> 2	<u>s</u>	<u>MP</u> 15
	50	350	ET	D	E	TD	٨	то	P	c	MD
Spencer*				-	-		•		-		
Shepard*	4-10	0-2	2-2	10	0	10	12	6	0	2	36
Pope*	6-10	3-4	0-0	8	0	15	0	0	2	0	25
Allen*	5-9	0-1	0-0	2	1	10	1	1	1	0	19
Kell*	3-7	2-5	0-1	3	1	8	0	0	0	0	20
Chol	3-3	0-0	1-2	2	2	7	0	0	0	0	14
Williams	0-0	0-0	0-0	0	2	0	0	0	0	0	9
Cheatham	4-5	0-0	1-2	4	3	9	1	5	1	0	16
Perez	1-2	0-1	0-0	0	0	2	0	0	0	2	5
Shrigley	2-5	2-4	0-1	2	1	6	2	0	1	0	18
U'u	0-1	0-0	0-0	0	2	0	1	1	0	0	3
Federico	1-1	1-1	0-0	0	0	3	0	0	0	0	3
Hemsley	3-6	1-4	2-2	2	2	9	1	0	0	1	17
Team				1							
Totals	32-60	9-22	6-10	37	14	79	18	14	7	6	200

Halftime: San Diego State 40, IPFW 22. FG%: San Diego State 53.3, IPFW 31.1. 3FG%: San Diego State 40.9, IPFW 28.0. FT%: IPFW 90.9, San Diego State 60.0. Officials: Mike Scyphers, D.G. Nelson, Deron White. Technicals: None.

### 2016 NIT (Second Round)

#### San Diego State 93, Washington 78 March 21, 2016 • San Diego, Calif. Viejas Arena • Att.: 12,414

SAN DIEGO - San Diego State ended the first half on an 18-5 run, turning a three-point SDSU lead into a 16-point cushion and then fended off a second-half Washington run to defeat the visiting Huskies, 93-78, in front of a sold-out Viejas Arena crowd.

The Aztecs led by 11 points midway through the first half only to have Washington embark on a 12-4 run to trail, 27-24, with 5:19 left. SDSU, however, answered with a three-pointer from Malik Pope and a dunk from Skylar Spencer to jump start the aforementioned 18-5 run, which was punctuated by a Matt Shrigley trey with five seconds left to give the Aztecs a 45-29 lead at halftime.

San Diego State kept its double-digit lead intact for more than the first 10 minutes of the second half. It was when the clock dipped under 12 minutes to play, however, when the Huskies made their run at the Aztecs.

After Angelo Chol made two free throws, Marguese Chriss threw down a dunk to pull Washington to within 16 points. Eight combined misses from both teams highlighted the next minute and a half before Dejounte Murray made a layup to end the drought for both teams.

Washington's four unanswered points turned into an 11-0 run that made it a 69-64 game with 7:21 left in the second half. The Aztecs weathered the storm and had an answer for each Huskies basket and eventually built an 11-point lead with 3:28 to ao before winning by 15.

(3) UW	FG	3FG	FT	R	F	TP	Α	TO	B	S	MP
Chriss*	6-14	1-2	6-7	4	5	19	0	0	2	2	21
Thybulle*	2-3	0-1	0-0	2	4	4	1	0	1	0	20
Dime*	1-1	0-0	0-0	1	4	2	0	0	1	0	10
Murray*	8-23	0-3	4-6	9	3	20	5	2	0	3	36
Andrews*	4-13	1-3	8-11	2	1	17	6	4	0	1	37
Crisp	0-3	0-2	0-0	3	1	0	1	1	0	1	15
Green	2-4	2-2	3-6	3	4	9	0	0	1	0	28
Duruisseau	3-6	0-1	1-1	8	3	7	0	0	1	0	30
Dorsey	0-1	0-1	0-0	1	1	0	0	0	0	0	3
Team				5							
Totals	26-68	4-15	22-31	38	26	78	13	7	6	7	200
(2) SDSU	FG	3FG	FT	R	F	TP	A	TO	B	s	MP
Spencer*	3-3	0-0	0-3	5	3	6	2	0	4	0	26
Shepard*	7-12	0-0	6-6	10	3	20	4	4	0	1	34
Pope*	3-8	1-2	3-6	12	2	10	0	1	1	0	32
Allen*	3-8	0-1	4-5	4	2	10	0	0	0	0	21
Kell*	5-12	2-3	4-4	0	3	16	0	3	0	0	21
Chol	0-2	0-0	2-2	3	0	2	0	1	0	0	7
Cheatham	1-2	0-0	2-2	4	1	4	0	2	0	0	14

Totals	30-67	7-12	26-36	48	21	93	11	11	6	2	200
Team	4-13	0-2	J-0	0	J	13	J	U			20
Hemsley	4-15	0-2	5-8	1	5	13	5	0	1	1	26
Shrigley	4-5	4-4	0-0	0	2	12	0	0	0	0	19

Halftime: San Diego State 45, Washington 29. FG%: San Diego State 44.8, Washington 38.2. 3FG%: San Diego State 58.3, Washington 26.7. FT%: San Diego State 72.2, Washington 71.0. Officials: Michael Irving, David Hall, Deldre Carr. Technicals: Team - Washington.

### 2016 NIT (Quarterfinal)

#### San Diego State 72, Georgia Tech 56 March 23, 2016 • San Diego, Calif. Viejas Arena • Att.: 12,414

SAN DIEGO - Second-seeded San Diego State went on a 12-4 run that took five minutes off the clock midway through the second half, which opened a 13-point lead, to defeat fourth-seeded Georgia Tech, 72-56, in the guarterfinal round of the NIT inside a sold-out Viejas Arena.

The Aztecs led the Yellow Jackets, 50-45, with 9:57 to go in the game and the score held for the next 1:31 until Dakarai Allen made one free throw. The point was the beginning of the previously mentioned 12-4 run, which helped create the separation SDSU needed to earn a trip to Madison Square Garden.

The Allen free throw led to a jumper from Jeremy Hemsley and a three-pointer from Trey Kell to push the lead to 11. The end of the run culminated in a pair of Allen free throws, which put San Diego State up, 62-49, with 3:30 to play. The Aztecs led by double digits the rest of the way in winning their 28th game of the 2015-16 season

(4) GT	FG	3FG	FT	R	F	TP	A	TO	B	S	MF
Mitchell*	5-8	0-0	2-4	12	5	12	0	2	0	0	30
Stephens*	0-2	0-2	0-0	4	4	0	1	1	0	0	20
Jacobs*	4-9	0-0	0-0	3	2	8	0	3	2	0	28
Smith*	3-11	0-4	0-0	0	1	6	2	0	1	0	32
Georges-Hunt*	6-14	2-4	4-4	6	1	18	3	2	1	1	38
Jackson	2-2	0-0	2-2	0	0	6	0	0	0	1	-13
Heath	1-1	0-0	1-2	0	1	3	2	0	0	1	20
White	0-1	0-0	0-0	2	3	0	0	0	0	0	10
Lammers	1-2	0-0	1-2	1	0	3	0	1	1	0	9
Team				2				4			
Totals	22-50	2-10	10-14	30	17	56	8	13	5	3	20
(2) SDSU	FG	3FG	FT	R	F	TP	A	TO	B	s	M
Spencer*	4-4	0-0	0-3	2	2	8	0	0	3	1	2
Shepard*	4-10	0-0	4-6	5	0	12	2	0	0	0	3
Pope*	4-14	1-5	1-2	10	1	10	0	0	0	1	2
Allen*	0-2	0-0	3-4	4	0	3	3	1	0	4	3
Kell*	7-12	4-5	0-0	2	2	18	0	3	0	0	3
Chol	3-6	0-0	0-0	2	2	6	2	0	0	0	15
Cheatham	2-3	0-0	2-2	2	2	6	1	2	1	0	1
Shrigley	0-2	0-2	0-0	1	0	0	0	0	0	0	
Hemsley	4-9	1-2	0-0	0	0	9	0	0	0	0	18
Team				4	-						
			10-17	32	9	72	8	6	4		20

Halftime: San Diego State 31, Georgia Tech 31. FG%: San Diego State 45.2, Georgia Tech 44.0. 3FG%: San Diego State 42.9, Georgia Tech 20.0. FT%: Georgia Tech 71.4, San Diego State 58.8. Officials: Kevin Brill, Tommy Nunez, Larry Spaulding. Technicals: None.

### 2016 NIT (Semifinal)

#### George Washington 65, San Diego State 46 March 29, 2016 • New York, N.Y. Madison Square Garden • Att.: 8,298

NEW YORK - Second-seeded SDSU saw its season come to an end as it fell to fourth-seeded George Washington, 65-46, in the NIT semifinals

The Aztecs struggled shooting, which denied them a trip to the championship game for the second straight time in the NIT (2009).

SDSU's woes from the outside put them in a tough position at halftime as it trailed the Colonels, 35-20. In the first 20 minutes, the Aztecs connected on just 6-of-25 from the floor, including a 1-for-9 effort from three-point distance. On the other end of the floor, San Diego State did an admirable job, holding GW to 38.9 percent from the field.

The second half was just a tad bit better offensively for SDSU, but a lot better for George Washington. In the final 20 minutes, the Aztecs shot 32.4 percent from the field, but allowed the Colonels to knock down 12 of their 25 attempts or 48.0 percent.

San Diego State was only outscored by four points in the second half, but its first-half deficit was too much to overcome.

(4) GW	FG	3FG	FT	R	F	TP	A	TO	В	s	MP
Larsen*	3-8	0-2	1-2	4	3	7	1	2	1	0	29
Cavanaugh*	7-15	2-5	4-4	11	1	20	2	1	1	1	36
Watanabe*	3-8	2-4	0-0	8	2	8	2	0	1	1	33

Garino*	6-12	1-4	0-0	5	2	13	1	1	1	0	29
McDonald*	4-7	0-0	1-3	4	2	9	6	1	0	2	31
Mitola	2-4	2-2	0-0	3	1	6	3	1	0	0	14
Jorgensen	1-5	0-2	0-0	1	1	2	1	0	0	0	11
Swan	0-0	0-0	0-0	0	1	0	0	0	0	0	3
Roland	0-0	0-0	0-0	0	0	0	0	0	0	0	3
Hart	0-2	0-0	0-0	2	2	0	1	0	0	0	10
Goss	0-0	0-0	0-0	0	0	0	0	0	0	0	1
Team				3							
Totals	26-61	7-19	6-9	41	15	65	17	6	4	4	200
(2) SDSU	FG	3FG	FT	R	F	TP	Α	TO	B	S	MP
Shepard*	3-13	0-4	1-2	3	0	7	3	1	0	0	35
Pope*	1-5	0-2	0-0	5	2	2	2	3	1	1	28
Spencer*	1-3	0-0	0-1	6	2	2	0	0	3	0	23
Allen*	3-10	1-3	6-6	4	2	13	1	0	1	0	20
Kell*	3-8	1-5	0-0	1	1	7	1	2	0	1	29
Chol	1-2	0-0	0-0	3	2	2	0	2	0	0	10
Williams	0-0	0-0	0-0	0	0	0	0	0	0	0	1
Cheatham	3-7	0-0	1-1	10	1	7	1	1	0	1	16
Perez	0-0	0-0	0-0	0	0	0	0	0	0	0	1
Shrigley	1-4	1-4	0-0	1	2	3	0	0	0	1	15
U'u	0-0	0-0	0-0	0	0	0	0	0	0	0	1
Federico	0-1	0-1	0-0	0	0	0	0	0	0	0	1
Hemsley	1-6	0-3	1-2	1	2	3	0	1	1	0	20
Team				6				1			
Totals	17-59	3-22	9-12	40	14	46	8	11	6	4	200

Halftime: George Washington 35, San Diego State 20. FG%: George Washington 42.6, San Diego State 28.8. 3FG%: George Washington 36.8, San Diego State 13.6. FT%: San Diego State 75.0, George Washington 66.7. Officials: Earl Hess, James Breeding, Bo Boroski. Technicals: None

### 2018 NCAA Tournament (First Round)

### No. 21/19 Houston 67, San Diego State 65 March 15, 2018 • Wichita, Kan. INTRUST Bank Arena • Att.: 14,019

WICHITA, Kan. - No. 11-seed San Diego State had a three-point attempt with 1.2 seconds left to win the game, but Trey Kell's shot was off the mark as the Aztecs' rally fell short in a 67-65 loss to sixth-seeded Houston in the first round of the NCAA tournament.

SDSU trailed, 39-29, at halftime and by as many as 13 points in the second half before it made its furious comeback.

The Aztecs were betrayed by their poor free-throw shooting in a first half that saw them make just 7 of 13 from the charity stripe. San Diego State was not much better in the second, but the quantity made up for its slightly improved success rate (14-22).

After facing its largest deficit of the night, Jeremy Hemsley knifed through the paint for a bucket and Houston responded with a Rob Gray free throw. SDSU then began its free-throw exhibition, scoring its next 10 points from the line, while missing just two over the ensuing 2:55 to make it a five-point Cougar lead.

During that stretch and beyond, Gray was Houston's only offense as he scored 11 consecutive points. By the time someone other than Gray scored for the Cougars, SDSU closed to within four points with 4:08 to play.

San Diego State finally tied the game with 1:06 remaining on a Devin Watson trey, but Gray answered with a three of his own. As the pace picked up after the Gray triple, Watson made another three-pointer, this time with 31 seconds left, tying the score at 65.

Houston held for the last shot, which ended with Gray twisting in the paint for a lay-up with 1.2 seconds left. SDSU called for time and Matt Mitchell threw a length-of-the-court pass to the top of the three-point line where Kell grabbed the ball, turned and shot, but the attempt was not on target.

Gray, who scored 19 of UH's final 20 points, finished with a career-high 39. Jalen McDaniels led SDSU with 18 points and nine boards, while Malik Pope had 11 points and 11 rebounds.

(11) SDSU	FG	3FG	FT	R	F	TP	Α	TO	B	S	MP
McDaniels*	4-11	1-2	9-12	9	4	18	1	2	1	0	28
Mitchell*	1-2	0-1	1-2	2	3	3	1	0	0	0	19
Pope*	4-8	0-1	3-8	11	4	11	2	4	3	0	34
Watson*	3-10	2-4	1-4	3	1	9	2	1	0	1	30
Kell*	4-14	0-3	4-5	8	2	12	4	2	0	0	38
Montana	2-4	1-3	0-0	2	1	5	0	2	0	1	14
Schakel	0-0	0-0	2-2	1	1	2	1	0	0	0	9
Hemsley	2-5	0-2	0-0	2	3	4	0	1	1	2	19
Rooks	0-0	0-0	1-2	1	0	1	0	0	0	0	9
Team				5							
Totals	20-54	4-16	21-35	44	19	65	11	12	5	4	200
				_	_				_		
(6) UH	FG	3FG	FT	R	F	TP	A	TO	B	S	MP
Davis*	4-14	0-0	1-2	9	5	9	0	0	0	0	27
Brady*	0-0	0-0	0-0	2	1	0	0	0	0	0	11
Davis Jr.*	2-10	0-5	5-5	4	2	9	2	1	0	1	38

2 0

0 0 24

0 36

1-1 0-0 2 8 4 5 2 39

4-6 11-15

2-3

1.1

12-25

Robinson Jr.

Gray

Harris Jr.

## POSTSEASON HISTORY

# National Postseason Tournaments

Totals	22-59	5-13	18-24	39	25	67	5	7	1	3	200
Team				3							
White Jr.	1-1	0-0	0-0	2	5	2	0	1	0	0	11
Grant	0-0	0-0	0-0	0	0	0	0	0	0	0	1
Zanna	0-1	0-0	1-2	1	3	1	1	0	0	1	27
Brooks	0-4	0-1	0-0	7	2	0	0	0	1	0	22

Halftime: Houston 39, San Diego State 29. FG%: Houston 37.3, San Diego State 37.0. 3FG%: Houston 38.5, San Diego State 25.0. FT%: Houston 75.0, San Diego State 60.0. Officials: Anthony Jordan, Kelly Pfeifer, Larry Spaulding. Technicals: None.

## 2021 NCAA Tournament

(First Round)

#### Syracuse 78, No. 16/18 San Diego State 62 March 19, 2021 • Indianapolis, Ind. Hinkle Fieldhouse • Att.: 0

INDIANAPOLIS - The decades-old zone defense of Syracuse coach Jim Boeheim claimed another frustrated victim Friday night.

The No. 11 seed Orange held 6-seeded San Diego State without a field goal for nearly a quarter of the game, Buddy Boeheim hit seven 3-pointers and finished with 30 points, and Syracuse cruised to a 78-62 victory.

Boeheim finished 7-of-10 from beyond the arc and 11-of-15 from the field, and Marek Dolezaj added 11 points, as Syracuse advanced to play third-seeded West Virginia or No. 14 seed Morehead State for a spot in the Sweet 16.

The Orange were trailing 18-14 midway through the first half when they clamped down on defense, holding San Diego State without a field goal the rest of the half. And when the Aztecs threatened to trim their deficit to less than 10 early in the second half, the son of the Syracuse coach was there to provide an answer.

Boeheim hit three quick threes to put the game out of reach.

Jordan Schakel had 17 points, but the nation's third-best 3-point shooter was just 5-of-13 from distance. Matt Mitchell also had 17 points on 8-of-19 shooting.

SDSU made it clear from the moment it put up three treys on its first couple of possessions that the plan was to break Syracuse's zone by shooting over the top.

Problem was the Aztecs didn't make many.

Beginning with Boeheim's own 3-pointer with 9:17 left, the Aztecs never scored again in the first half. They missed their final 10 attempts from beyond the arc, finished 3 of 20 from the 3-point line in the first half, and even missed the front end of a one-and-one with a few seconds left before the break.

"Buddy Buckets" nearly outscored San Diego State by himself. Boeheim had 16 points as Syracuse built a 32-18 halftime lead; it was the fewest points Dutcher's high-scoring, perimeter-oriented team had scored in a half all season.

Schakel got a 3-pointer to go right out of halftime, giving the San Diego State fans a long-awaited reason to cheer. But the Aztecs promptly went into another long slump, and the Orange' built a 56-30 lead before coasting to the finish.

(11) Syrac	USE	FG	3FG	FT	R	F	TP	A	TO	S	B	MP
Guerrier	*	1-4	0-1	1-2	4	2	3	0	2	0	0	28
Dolezaj	*	3-4	0-0	5-5	4	3	11	5	2	0	2	34
Griffin	*	0-2	0-1	0-0	1	1	0	1	1	0	1	15
Girard III	*	3-10	3-8	3-3	6	2	12	7	4	0	0	28
Boeheim	*	11-15	7-10	1-1	4	2	30	0	1	0	0	35
Braswell		3-5	2-4	1-2	2	1	9	0	0	0	2	25
Richmond		3-5	2-2	0-0	2	2	8	1	2	0	2	16
Edwards		1-1	0-0	0-0	5	2	2	0	0	0	1	16
Ajak		0-0	0-0	0-0	0	0	0	0	0	0	0	0+
Newton		1-1	1-1	0-0	0	0	3	0	0	0	0	0+
Owens		0-0	0-0	0-0	0	0	0	0	0	0	0	0+
Team					6							
Totals		26-47	15-27	11-13	34	15	78	14	12	0	8	200
					-	_					_	
(6) SDSU	*	FG		FT	R	F	TP	<u>A</u>	TO	<u>s</u>	B	MP
Mitchell	*	8-19	1-9	0-1	8	3	17	4	1	0	0	36
Mensah	:	2-3	0-0	1-3	5	4	5	0	0	1	1	23
Gomez	*	1-7	1-7	0-0	1	1	3	0	1	0	0	22
Pulliam		3-7	2-3	0-0	4	4	8	6	1	3	0	26
Schakel	*	6-16	5-13	0-0	5	0	17	1	0	0	0	37
Seiko		0-3	0-3	0-0	1	1	0	1	0	0	0	16
Tomaic		1-2	0-0	0-0	1	0	2	1	0	0	0	15
Johnson		1-3	0-0	1-1	3	1	3	0	1	1	0	11
Butler		0-5	0-3	1-2	2	0	1	2	0	0	0	11
Dinwiddie		1-1	1-1	0-0	0	0	3	0	0	0	0	0+
Evans		1-1	1-1	0-0	0	0	3	0	0	0	0	0+
Alger		0-0	0-0	0-0	0	0	0	0	0	0	0	0+
Barnett		0-0	0-0	0-0	0	0	0	0	0	0	0	0+
Team					3				1			
Totals		24-67	11-40	3-7	33	14	62	16	5	6	1	200

Halftime: Syracuse 32, San Diego State 18. FG%: Syracuse 55.3, San Diego State 35.8. 3FG%: Syracuse 55.6, San Diego State27.5. FT%: Syracuse 84.6, San Diego State 42.9. Officials: Chris Rastatter, Kelly Pfeifer, Clarence Armstong. Technicals: none.

### 2022 NCAA Tournament (First Round)

#### Creighton 72, San Diego State 69 March 17, 2022 • Fort Worth, Texas Dickies Arena • Att.: 10,560

FORT WORTH, Texas - Trey Alexander converted a go-ahead, three-point play late in overtime, and Creighton rallied for a 72-69 victory over San Diego State in an NCAA Tournament opener Thursday night.

The Bluejays hadn't led since the first five minutes of the game when Alexander, who also had the tying bucket late in regulation, drove right and was fouled on the layup. The free throw put Creighton ahead 71-69 with 1:08 remaining.

Down by two, the Aztecs had the ball with 4.3 second left when Matt Bradley inbounded to Aguek Arop, then ran around him for the handoff. Bradley lost control of the ball before getting a shot off, and Creighton secured it with 0.8 to to go.

Alexander scored 18 points, and Ryan Kalkbrenner had 16 points and 10 rebounds before leaving with an apparent left leg injury in overtime.

The ninth-seeded Bluejays (23-11) will play Saturday against the winner between Kansas, the top seed in the Midwest Region, and Texas Southern. Creighton reached the Sweet 16 last year.

Chad Baker-Mazara scored 15 of his 17 points in the first half for the Aztecs (23-9), who were in position for their first tournament win since 2015. Gus Bradley added 15.

Bradley had a chance to give San Diego State the lead on free throws with 6.4 seconds left in regulation when Alex O'Connell fouled him on a drive. Bradley missed the front end of a one-and-one, and Arthur Kaluma dribbled the length of the court before lofting an air ball from the baseline as time expired.

The Aztecs had led by at least five points since the middle of the first half when O'Connell hit just the second 3-pointer of the game for Creighton to get the Bluejays within four just inside the two-minute mark.

After a steal led to a layup from Kalkbrenner, Creighton forced another turnover before getting two shots blocked at the other end. The Bluejays thought they had the tying basket on another steal after the second block, but an official ruled San Diego State called timeout.

That ruling was reversed on replay, and Alexander hit the tying layup with 11 seconds to go.

Kalkbrenner went down and grimaced after a posting up Arop as they made contact with each other early in overtime. The 7-foot-1 sophomore got up, tried to take a couple of steps and went back down, holding his left knee. After several minutes, Kalkbrenner was helped off the floor without putting weight on his left lea.

Baker-Mazara had a bucket and a three-point play during a 7-2 run that gave the Aztecs their first double-digit lead in the first half, then converted a four-point play to get the margin back to double digits at 27-15.

(9) Creightor	FG	3FG	FT	R	F	TP	Α	TO	S	B	MP
Kaluma *	3-10	1-6	5-6	6	4	12	1	5	1	0	44
Hawkins *	4-11	0-3	2-3	8	2	10	1	6	3	0	45
Kalkbrenner *	5-8	0-0	6-6	10	1	16	3	0	1	0	40
O'Connell *	6-11	1-3	2-2	8	5	15	2	3	1	0	41
Alexander *	7-15	0-2	4-5	4	4	18	5	4	2	0	29
Andronikashvil	i 0-1	0-0	0-0	3	1	0	1	2	0	0	20
Feazell	0-0	0-0	1-2	0	0	1	1	0	1	0	6
Team				2				0			
Totals	25-56	2-14	20-24	41	17	72	14	20	9	0	225
(8) SDSU	FG	3FG	FT	R	F	TP	Α	T0	S	B	MP
Johnson *	3-5	0-2	0-0	2	1	6	2	1	1	1	26
Mensah *	0-1	0-0	0-0	2	5	0	0	0	0	2	13
Bradley *	6-19	0-5	4-7	8	4	16	3	4	0	1	36
Pulliam *	6-14	2-2	0-2	3	1	14	3	5	2	0	37
Butler *	1-2	1-2	0-0	6	4	3	2	2	0	0	17
Seiko	2-5	1-4	0-0	2	0	5	0	2	1	0	29
Arop	3-7	0-1	0-1	2	1	6	2	0	3	1	31
Diabate	1-2	0-0	0-0	1	2	2	1	0	0	1	11
Baker-Mazara	5-8	1-2	6-7	3	1	17	1	1	0	0	17
Tomaic	0-1	0-1	0-0	1	1	0	0	0	0	0	10
Team				2				1			
Totals	27-64	5-19	10-17	32	20	69	14	16	7	6	225

Halftime: San Diego State 37, Creighton 30. FG%: Creighton 44.6, San Diego State 42.2. 3FG%: San Diego State 26.3, Creighton 14.3. FT%: Creighton 83.3, San Diego State 58.8. Officials: Brian Dorsey, Brent Hampton, Vlad Voyard-Tadal. Technicals: None.

# 2023 NCAA Tournament

## No. 18/18 San Diego State 63, Charleston 57 March 16, 2023 • Orlando, Fla.

Amway Center • Att.: 16,650

ORLANDO, Fla. -- Matt Bradley scored 17 points, including two free throws in the final minute, and No. 5 seed San Diego State held on to beat 12th-seeded College of Charleston 63-57 in the first round of the NCAA Tournament on Thursday. The victory was a measure of redemption for Bradley, whose turnover in the waning seconds of overtime last year cost the Aztecs in a three-point loss to Creigton.

The senior provided pivotal plays down the stretch in this one, helping the Aztecs (28-6) win their first game in the Big Dance since 2015. They ended a four-game losing streak in the tournament and snapped an 11-game skid for the Mountain West Conference.

"Everybody makes us aware of (the losing streak)," San Diego State coach Brian Dutcher said. "The thing that you can't lose sight of is every team and every season is different. You know, there is no history.

"This team is creating its own history right now," Dutcher continued. "So there are some returning players off our last year's team that experienced some things that were disappointing, but you learn from that. And so we're not worried about past failures or successes. We're only focused on the moment, and that's how you win agmes."

The Cougars (31-4) lost for the first time in six weeks and have not won an NCAA tournament game since 1997.

San Diego State advanced to face 13th-seeded Furman in the South Region at the Amway Center on Saturday. The Paladins used a late steal and 3-pointer to stun No. 4 seed Virginia four years to the day since the Cavaliers became the first and only No. 1 seed to lose in the opening round.

Charleston looked to provide another upset in Orlando, but coach Pat Kelsey's scrappy team simpley couldn't do enough down the stretch.

San Diego State did.

Bradley scored on a driving layup coming out of a timeout with 2:37 to play, breaking a tie and ending a nearly 3-minute scoring drought for the Aztecs. Micah Parrish followed with a huge 3-pointer, giving them a little breathing room in the final minutes.

Charleston looked like it might be able to rally, but Jaylon Scott was called for a foul as Bradley shot a 3. He hit two of three from the charity stripe to essentially seal it.

Ante Brzovic led Charleston with 12 points and eight rebounds. Ryan Larson added 11 points, and seventh-year senior Dalton Bolon finished his college career with 10 points.

Bradley, one of four senior starters for San Diego State, chipped in seven rebounds and four assists.

#### **BIG PICTURE**

<u>Charleston:</u> The Cougars had three graduate-senior starters who carried them to the tournament, and coach Pat Kelsey will probably turn to the transfer portal to find replacements. The one glaring weakness against San Diego State was a post presence as the team got outscored by 12 points in the paint.

San Diego State: The Aztecs salvaged what looked to be another rough start for the Mountain West. Nevada lost in a play-in game Wednesday night to extend the league's losing skid to double digits, and Utah State made it 11 straight with a loss to Missouri early Thursday. But the conference champs stepped up and got the league back in the win column.

[12] Chu	ırle	ston	FG	3FG	FT	R	F	TP	Α	TO	S	B
MP												
Brzovic	*	5-13	0-4	2-2	8	2	12	1	2	2	1	30
Smith	*	1-7	1-6	4-4	0	1	7	0	0	1	0	25
Bolon	*	3-11	2-5	2-2	4	2	10	1	2	0	0	20
Larson	*	4-12	1-6	2-2	3	3	11	1	1	1	0	29
Scott	*	3-6	0-1	3-5	7	3	9	4	0	1	0	31
Robinson	III	0-4	0-1	0-0	0	0	0	1	1	1	0	14
Burnham		0-1	0-0	3-4	4	3	3	0	2	1	0	18
Faye		1-1	0-0	0-0	2	3	2	1	1	0	1	10
Horton		1-1	1-1	0-0	3	1	3	0	1	2	0	22
TEAM					3				0			
Totals	1	8-56	5-24	16-19	34	18	57	9	10	9	2	200
[5] SDSI	J	FG	3FG	FT	R	F	TP	A	TO	s	В	MP
[ <b>5] SDSI</b> Johnson	*	<b>FG</b> 3-7	<b>3FG</b> 0-1	<b>FT</b> 2-2	<b>R</b> 2	<b>F</b>	8	<b>A</b> 0	<b>TO</b>	<b>S</b> 0	<b>B</b> 1	<u>MP</u> 19
Johnson Mensah	*		0-1 0-0		2 4	1	8 2	0 0	1	0		
Johnson Mensah Butler	*	3-7	0-1	2-2	2	1 3 4	8 2 7	0	1 1 3	0	1	19
Johnson Mensah	*	3-7 1-2	0-1 0-0	<u>2-2</u> 0-2	2 4	1	8 2	0 0	1	0	1	19 14
Johnson Mensah Butler	* * *	3-7 1-2 3-5	0-1 0-0 1-3	2-2 0-2 0-0	2 4 2	1 3 4	8 2 7	0 0 5	1 1 3	0	1 2 0	19 14 30
Johnson Mensah Butler Trammell	* * *	3-7 1-2 3-5 1-7	0-1 0-0 1-3 1-6	2-2 0-2 0-0 2-5	2 4 2 4	1 3 4 3	8 2 7 5	0 0 5 1	1 1 3 3	0 0 0 0	1 2 0 0	19 14 30 23
Johnson Mensah Butler Trammell Bradley	* * *	3-7 1-2 3-5 1-7 7-15	0-1 0-0 1-3 1-6 1-4	2-2 0-2 0-0 2-5 2-3	2 4 2 4 7	1 3 4 3 1	8 2 7 5 17	0 0 5 1 4	1 3 3 1	0 0 0 0 0	1 2 0 0 1	19 14 30 23 28
Johnson Mensah Butler Trammell Bradley Seiko	* * *	3-7 1-2 3-5 1-7 7-15 0-1	0-1 0-0 1-3 1-6 1-4 0-0	2-2 0-2 0-0 2-5 2-3 1-2	2 4 2 4 7 0	1 3 4 3 1	8 2 7 5 17 1	0 0 5 1 4 1	1 3 3 1 0	0 0 0 0 0 0	1 2 0 0 1 0	19 14 30 23 28 15
Johnson Mensah Butler Trammell Bradley Seiko Parrish	* * *	3-7 1-2 3-5 1-7 7-15 0-1 2-5	0-1 0-0 1-3 1-6 1-4 0-0 1-2	2-2 0-2 0-0 2-5 2-3 1-2 2-2	2 4 2 4 7 0 5	1 3 4 3 1 1 1	8 2 7 5 17 1 7	0 0 5 1 4 1 0	1 3 3 1 0 1	0 0 0 0 0 0 0 1	1 2 0 0 1 0 1	19 14 30 23 28 15 24
Johnson Mensah Butler Trammell Bradley Seiko Parrish LeDee	* * *	3-7 1-2 3-5 1-7 7-15 0-1 2-5 3-6	0-1 0-0 1-3 1-6 1-4 0-0 1-2 0-0	2-2 0-2 0-0 2-5 2-3 1-2 2-2 2-2	2 4 2 4 7 0 5 10	1 3 4 3 1 1 1 1	8 2 7 5 17 1 7 8	0 5 1 4 1 0 1	1 3 3 1 0 1	0 0 0 0 0 0 1 1	1 2 0 0 1 0 1 2	19 14 30 23 28 15 24 25

Halftime: San Diego State 32, Charleston 29. FG%: San Diego State 42.9, Charleston 32.1. 3FG%: San Diego State 25.0, Charleston 20.8. FT%: Charleston 84.2, San Diego State 61.1. Officials: Kipp Kessinger, AJ Desai, Todd Austin. Technicals: none.

## National Postseason Tournaments 2023 NCAA Tournament (Second Round)

### No. 18/18 San Diego State 75, Furman 52 March 18, 2023 • Orlando, Fla. Amway Center • Att.: 17,298

**ORLANDO, Fla.** -- San Diego State had little trouble ending the run of March Madness darling Furman, getting 16 points from Micah Parrish to pace a balanced scoring attack and pulling away for a 75-52 win on Saturday in the second round of the NCAA Tournament.

Darrion Trammell had 13 points, Lamont Butler added 12 and leading scorer Matt Bradley finished with 10 for San Diego State (29-6), which is heading to its first Sweet 16 since 2004.

The fifth-seeded Aztecs have won 11 of their past 13 games and will play top overall seed Alabama next week in the South Region semifinals in Louisville, Kentucky.

"You should play your best at the end of the season, and we're playing our best basketball as the end of the season," coach Brian Dutcher said.

"Obviously we hang our hat on defense. That's the one thing that we do every game," Dutcher added. "Then when we get the opportunity, we start making shots and play good offensively, then we're very good."

San Diego State is the first Mountain West Conference team to reach the Sweet 16 since Nevada in 2018. It'll be the third regional semifinal appearance for the Aztecs and the seventh for the Mountain West overall.

Two days after shrugging off cold shooting and overcoming a 12-point, second-half deficit to shock No. 4 seed Virginia 68-67 on JP Pegues' bracket-busting 3-pointer, Furman was outmuscled and gradually worn down by the much more physical Aztecs.

San Diego State led 39-25 at the half, getting 14 points off the bench from Parrish and limiting Furman to one field goal over the final 11 minutes leading into the break.

The Aztecs took control during a 15-0 run that turned a two-point deficit into a 30-17 lead. Furman missed seven straight shots and turned the ball over four times during a 9:56 field goal drought that dumped the Paladins into the big halftime hole.

Southern Conference player and the year Jalen Slawson picked up his fourth foul with 16:27 remaining and fouled out shortly after returning midway through the second half. The super senior stamped the floor in frustration, drawing a technical foul that gave San Diego State a pair of free throws that put the Aztecs up 60-37.

Mike Bothwell led the 13th-seeded Paladins (28-8) with 15 points. Alex Williams had 11 and Pegues finished with 11 as Furman shot 32%, including 6 of 26 from 3-point range.

Like Slawson, Bothwell is a super senior who returned to Furman for a fifth season after the Paladins were denied the Southern Conference's automatic NCAA Tournament berth by a buzzer-beater in their league championship game.

[13] Furn	ıan FG	3FG	FT	R	F	TP	A	TO	S	В	MP
Hien	* 1-4	0-1	1-2	3	1	3	1	1	1	0	23
Slawson	2-5	1-2	3-3	2	6	8	1	4	0	1	20
Pegues	* <b>3</b> -15	2-8	2-2	0	0	10	0	2	0	0	34
Bothwell	* 4-9	1-4	6-9	2	0	15	0	1	1	0	38
Foster	* 1-6	1-6	2-2	4	3	5	4	0	0	1	30
Williams	5-7	1-2	0-0	1	1	11	0	1	1	0	20
Hughey	0-1	0-1	0-0	2	2	0	0	0	0	0	12
VanderWal	0-1	0-0	0-0	2	3	0	0	0	0	0	16
Whitt	0-2	0-2	0-0	1	1	0	1	0	0	0	7
Lister	0-0	0-0	0-0	0	0	0	0	0	0	0	0+
TEAM				7				0			
Totals	16-50	6-26	14-18	24	17	52	7	9	3	3	200

[5] SDSU	FG	3FG	FT	R	F	TP	A	TO	S	В	MP
Johnson	* 3-3	0-0	1-3	3	2	7	2	1	0	0	17
Mensah	* 3-3	0-0	0-0	9	2	6	1	0	0	2	23
Butler	* 5-10	0-3	2-2	6	3	12	6	2	2	0	26
Trammell	* 4-9	3-6	2-2	2	3	13	2	1	1	0	25
Bradley	* 3-10	0-3	4-5	3	2	10	2	1	1	1	28
Seiko	1-3	0-2	0-0	1	0	2	0	0	0	0	16
Parrish	6-11	2-5	2-2	6	3	16	0	4	0	1	21
LeDee	1-4	0-0	0-0	4	2	2	2	0	1	0	17
Arop	2-4	0-0	0-0	3	1	4	2	0	0	2	20
Barnett	1-1	1-1	0-0	0	0	3	0	0	0	0	2
Johnson Jr.	0-0	0-0	0-0	0	0	0	0	0	0	0	2
Alger	0-0	0-0	0-0	0	0	0	0	0	0	0	2
Saunders	0-0	0-0	0-0	0	0	0	0	1	0	0	2
TEAM				4				0			
Totals	29-58	6-20	11-14	41	18	75	17	10	5	6	200

Halftime: San Diego State 39, Furman 25. FG%: San Diego State 50.0, Furman 32.0. 3FG%: San Diego State 30.0, Furman 23.1. FT%: San Diego State 78.6, Furman 77.8. Officials: Patrick Adams, Michael Reed, Anthony Chiazza. Technicals: Slawson (Furman)

# 2023 NCAA Tournament

No. 18/18 San Diego State 71 No. 1/2 Alabama 64 March 24, 2023 • Louisville, Ky. KFC Yum! Center • Att.:

LOUISVILLE, Ky. (AP) San Diego State coach Brian Dutcher has insisted throughout the NCAA Tournament that if his team plays to its strengths, it doesn't matter what the opposition does.

The Aztecs certainly played the way they wanted to against the top overall seed in March Madness.

Darrion Trammell and San Diego State used a dominant defensive performance to knock Alabama out of the tournament, bottling up All-America freshman Brandon Miller in a 71-64 victory in the Sweet 16.

Trammell scored 21 points while Miller, whose outstanding season was marred by off-the-court complications, was held to nine points on 3-of-19 shooting and had six turnovers.

The fifth-seeded Aztecs (30-6) will face either Creighton or Princeton on Sunday in the West Region final as they seek their first Final Four in program history. Roughly 30 minutes later, the tournament's final remaining No. 1 seed, Houston, lost 89-75 to Miami, leaving March Madness without a single top seed among its final eight teams for the first time since seeding began in 1979. The other top seeds, Purdue and Kansas, lost during the tournament's opening weekend.

"It's just parity," Dutcher said. "That's what it is. There's not a lot of difference between the best team in the country and the worst team in the country. You're seeing that on this stage."

San Diego State trailed 48-39 midway through the second half before going on a 12-0 run and controlling the game from there. The Aztecs finished with eight blocked shots - five by Nathan Mensah - and forced 14 turnovers.

Trammell scored the first eight points of SDSU's big run. He made a 3-pointer, stole the ball from Miller and converted a layup, and then buried another 3.

"We're going to go on our run," Trammell said, "and I just took the opportunities they gave me. I took my shot, and I just made a play on defense. From there, our team was in it. That's when the momentum changed."

So did the Crimson Tide's season.

The March Madness run of Alabama (31-6) was clouded by its response to the Jan. 15 fatal shooting of a 23-year-old woman in Tuscaloosa, which led to capital murder charges against a then-Crimson Tide player, Darius Miles.

Miller was at the scene of the shooting and has not been charged, but police have said in court documents that Miles texted Miller to bring him his gun. Authorities have said Miller is a cooperating witness, and he did not miss any playing time. Miller received armed security protection during the tournament.

Mark Sears had 16 points and Jahvon Quinerly and Charles Bediako scored 10 each for Alabama, which shot 32% overall and a miserable 3 of 27 (11.1%) from 3-point range. The Crimson Tide fell short of the second Elite Eight berth in school history.

"We came to this game prepared as much as we could possibly," Miller said. "I think our shot-making could have been better. Our shot choices could have been better, but it's just that San Diego's a good group of guys. They're vets, so they have a lot of experience. I feel like they came out and played hard."

San Diego State's players knew they had to impose their will on Alabama's deep and gifted roster.

"Alabama's a great team. They have a lot of talented players and individuals," Trammell said. "We knew it was going to be hard. It was a dogfight. Very physical."

Sears' layup got Alabama within 66-64 with 46 seconds remaining, but Matt Bradley made two free throws and Micah Parrish followed by making three of four attempts, including two with 17 seconds left.

After the final buzzer sounded, Aztecs players and coaches rushed the court and hugged each other in a joyous celebration.

Jaedon LeDee finished with 12 points for the Aztecs.

San Diego State shot just 38% overall and was outrebounded 52-48, but made clutch shots to rally when Alabama seemed in control behind a faster pace after halftime. A technical foul on Dutcher also seemed to spark his seasoned team, which maintained its physical play and thwarted every attempt by the Tide to rally.

#### BLOCK PÁRTY

Mensah and Johnson had emphatic rejections with San Diego State ahead 53-50.

Both blocks came on layup attempts by Quinerly. Mensah swatted the first and Johnson rejected a subsequent attempt seconds later. Trammell followed with a step-back jumper for a five-point cushion.

#### **BIG PICTURE**

<u>San Diego State:</u> The Aztecs never seemed fazed by Alabama or Miller. More impressive was their resilience when the game seemed to be slipping away.

<u>Alabama</u>: Other than the second-half run that put them ahead briefly, the Crimson Tide seemed out of sorts in multiple ways. The team's reliance on 3-pointers showed its desperation.

[5] SDSU FG	3FG	FT	R	F	TP	Α	TO	S	B	MP
<u>Johnson * 3-11</u>	0-0	2-2	6	0	8	0	2	1	1	26
<u>Mensah * 1-3</u>	0-0	2-6	8	1	4	1	1	1	5	22
Butler * 1-7	0-2	2-4	4	4	4	4	0	3	1	22
Trammell * 9-16	3-5	0-0	5	1	21	0	1	2	0	30
Bradley * 2-9	0-2	2-2	1	4	6	0	1	1	0	19
Seiko 3-4	1-2	0-0	1	0	7	1	2	0	0	21
Parrish 2-8	2-6	3-4	8	3	9	3	1	0	0	28
LeDee 5-9	0-0	2-4	6	0	12	0	1	0	1	18
Arop 0-2	0-0	0-0	3	5	0	1	2	1	0	14
TEAM			6				1			
Totals 26-69	6-17	13-22	48	19	71	10	12	9	8	200
[1] Alabama FG	3FG	FT	R	F	TP	Α	TO	S	B	MP
[1] Alabama FG Clowney * 1-6	<b>3FG</b> 0-3	<b>FT</b> 1-1	<b>R</b> 8	<b>F</b> 5	<b>TP</b> 3	<b>A</b> 0	<b>TO</b> 0	<b>S</b> 2	<b>B</b> 0	<u>MP</u> 28
								-		
Clowney * 1-6	0-3	1-1	8	5	3	0	0	2	0	28
Clowney * 1-6 Miller * 3-19	0-3 1-10	1-1 2-2	8	5	3 9	0 3	0	2	0	28 31
<u>Clowney * 1-6</u> <u>Miller * 3-19</u> <u>Bediako * 5-7</u>	0-3 1-10 0-0	1-1 2-2 0-0	8 11 7	5 2 1	3 9 10	0 3 0	0 6 1	2 1 0	0 1 0	28 31 25
Clowney         *         1-6           Miller         *         3-19           Bediako         *         5-7           Sears         *         4-11	0-3 1-10 0-0 0-5	1-1 2-2 0-0 8-9	8 11 7 10	5 2 1 3	3 9 10 16	0 3 0 2	0 6 1 2	2 1 0 1	0 1 0 0	28 31 25 32
Clowney         1-6           Miller         * 3-19           Bediako         * 5-7           Sears         * 4-11           Quinerly         * 4-13	0-3 1-10 0-0 0-5 1-3	1-1 2-2 0-0 8-9 1-3	8 11 7 10 3	5 2 1 3 2	3 9 10 16 10	0 3 0 2 3	0 6 1 2 3	2 1 0 1 0	0 1 0 0 0	28 31 25 32 33
Clowney         1-6           Miller         *         3-19           Bediako         *         5-7           Sears         *         4-11           Quinerly         *         4-13           Gurley         3-3	0-3 1-10 0-0 0-5 1-3 0-0	1-1 2-2 0-0 8-9 1-3 0-0	8 11 7 10 3 2	5 2 1 3 2 1	3 9 10 16 10 6	0 3 0 2 3 1	0 6 1 2 3 1	2 1 0 1 0 0	0 1 0 0 0 3	28 31 25 32 33 16
Clowney         *         1-6           Miller         *         3-19           Bediako         *         5-7           Sears         *         4-11           Quinerly         *         4-13           Gurley         3-3         Burnett	0-3 1-10 0-0 0-5 1-3 0-0 0-1	1-1 2-2 0-0 8-9 1-3 0-0 0-0	8 11 7 10 3 2 2 2	5 2 1 3 2 1 1	3 9 10 16 10 6 0	0 3 0 2 3 1 0	0 6 1 2 3 1 0	2 1 0 1 0 0 1	0 1 0 0 0 3 0	28 31 25 32 33 16 7

Halftime: San Diego State 28, Alabama 23. FG%: San Diego State 37.7, Alabama 32.4. 3FG%: San Diego State 35.3, Alabama 11.1. FT%: Alabama 75.0, San Diego State 59.1. Officials: Tony Padilla, Dan Daily, Marques Pettigrew. Technicals: Bench (San Diego State).

52 22 64 10

14 5 5 200

## 2023 NCAA Tournament

23-71 3-27 15-20

TEAM

(Elite 8)

No. 18/18 San Diego State 57 No. rv/22 Creighton 56 March 26, 2023 • Louisville, Ky. KFC Yum! Center • Att.:

LOUISVILLE, Ky. - Darrion Trammell converted a go-ahead free throw after he was fouled on a floater with 1.2 seconds left, and San Diego State muscled its way into its first Final Four, grinding out a 57-56 victory over Creighton on Sunday in the NCAA Tournament's South Region final.

Lamont Butler scored 18 points and Trammell had 12 for the fifth-seeded Aztecs (31-6), who slowed down the high-scoring, sixth-seeded Bluejays (24-13) and became the first Mountain West Conference team to reach the national semifinals.

The experienced Aztecs, in their sixth season under coach Brian Dutcher, will play the surprising East Region champion, ninth-seeded Florida Atlantic, on Saturday in Houston for a spot in the national title game.

With the game tied at 56-all on San Diego State's final possession, Trammell drove toward the free-throw line, elevated for the shot and was fouled by Creighton's Ryan Nembhard. Trammell missed the first free throw but converted the second.

"I've been dreaming this my whole life, grateful to be here and thankful to everyone who believed in me," Trammell said.

Creighton's Baylor Scheierman threw the ensuing inbound pass the length of the floor. San Diego State's Aguek Arop and Creighton's Arthur Kaluma both jumped for it and the ball deflected out of bounds. Officials reviewed the play and determined that time had expired, and the celebration was on for the Artecs.

"I wasn't given an explanation other than there was no time on the clock," Creighton coach Greg McDermott said. "They made no call on the floor but officiating is part of the game and we're not gonna go there."

Scheierman had tied the game at 56-all when he stole an inbounds pass and converted a layup with 34 seconds remaining.

Ryan Kalkbrenner scored 17 points and Scheierman and Kaluma had 12 apiece for the Bluejays, who went 2 of 17 from 3-point range.

The Aztecs, who got this far thanks to defense and physical play, held the Bluejays to 23 second-half points on 28% shooting as they won for the 14th time in 15 games. Creighton shot 40% overall.

San Diego State shot 38% but got clutch baskets from Nathan Mensah, whose jumper gave the Aztecs a 56-54 lead with 1:37 left, and Arop, who made two straight shots for a 54-50 advantage with 3:03 remaining.

Creighton, which beat San Diego State in overtime in the first round of last year's NCAA Tournament, fell just short of joining Big East rival UConn in the Final Four.

The teams didn't appear to share any hard feelings from last year's meeting. They shared a round-trip flight to Hawaii last fall for the Maui Invitational, and there were no dustups during a tight, physical game in which no team led by more than eight points.

#### DIVIDED LOYALTIES

Kaluma played against his brother, San Diego State's Adam Seiko. Their parents sat a few rows up at midcourt, sitting quietly before joining Seiko to celebrate.

### POSTSEASON HISTORY

# National Postseason Tournaments

**BIG PICTURE** 

Creighton's offense started well enough as the Bluejays built a 33-28 halftime lead and extended their advantage to seven in the second half. But Creighton didn't make a single 3-pointer after halftime.

San Diego State proved again that defense matters, especially since the Aztecs also scutfiled for points. Their experience as depth showed as Mensah and Arop, who averaged just 6.1 and 4.5 points per game respectively, converted the last three baskets.

[6] Creig	nton FG	3FG	FT	R	F	TP	A	TO	s	В	MP
Kaluma	* 4-8	1-3	3-4	5	2	12	1	2	1	0	37
Kalkbrenner	* 8-17	0-1	1-1	6	2	17	0	2	0	2	37
Nembhard	* 3-8	0-3	1-1	4	3	7	1	3	1	0	35
Alexander	* 4-11	0-5	0-0	5	4	8	2	1	0	0	37
Scheierman	* 3-10	1-4	5-5	9	0	12	4	1	1	0	38
King	0-0	0-0	0-0	2	0	0	0	0	0	0	3
Farabello	0-0	0-0	0-0	1	0	0	1	0	0	0	6
Miller	0-1	0-1	0-0	0	0	0	0	0	0	0	4
Mitchell	0-0	0-0	0-0	0	0	0	0	0	0	0	7
TEAM				5				1			
Totals	22-52	2-17	10-11	37	11	56	9	10	3	2	200

[5] SDSU	FG	3FG	FT	R	F	TP	Α	TO	S	В	MP
Johnson *	2-4	0-1	1.1	5	1	5	1	0	0	0	27
Mensah *	3-8	0-0	2-2	6	0	8	0	0	0	3	19
Butler *	8-11	2-2	0-0	2	2	18	0	1	0	0	30
<u>Trammell</u> *	5-14	1-4	1-2	5	0	12	1	1	0	0	31
Bradley *	1-8	0-1	0-0	4	0	2	2	1	0	0	20
Seiko	0-1	0-0	0-0	1	0	0	2	1	0	0	23
LeDee	3-9	0-0	0-1	6	2	6	0	2	1	0	20
Arop	3-5	0-0	0-0	3	2	6	0	1	0	0	14
Parrish	0-6	0-5	0-0	3	4	0	0	0	0	0	16
TEAM				2				0			
Totals 2	25-66	3-13	4-6	37	11	57	6	7	1	3	200

Halftime: Creighton 33, San Diego State 28. FG%: Creighton 40.0, San Diego State 37.9. 3FG%: San Diego State 23.1, Creighton 11.8. FT%: Creighton 90.9, San Diego State 66.7. Officials: Lee Cassell, Joe Lindsay, Michael Irving. Technicals: None.

## **2023 NCAA Tournament**

(National Semifinal)

No. 18/18 San Diego State 72 No. 25/25 Florida Atlantic 71 April 1, 2023 • Houston, Texas NRG Stadium • Att.:

HOUSTON - Lamont Butler made a jumper at the buzzer, sending San Diego State to its first national championship game with a 72-71 win over fellow mid-major Florida Atlantic in the Final Four on Saturday night.

"It's unbelievable," Butler said. "This is what I came here to do. I'm glad the shot went in. I'm just happy for my team right now."

The Aztecs (32-6) appeared to be in trouble as the free-flowing Owls (35-4) picked them apart while building a 14-point lead.

San Diego State got back in it, as it always does, with defense.

The Aztecs shut down FAU and pulled within one when Jaedon LeDee hit a short jumper with 36 seconds left. After FAU's Johnell Davis missed a contested layup, the Aztecs didn't call timeout and got the ball to Butler.

The clock ticking down, Butler dribbled to the baseline, found that cut off and circled back. He stepped back to create a little room and hit a jumper that sent the Aztecs racing out onto the floor - and into Monday's championship game against UConn or Miami.

"The plan was just to get downhill," Butler said. "They cut me off a little bit. I looked up, there was two seconds left, so I got to a shot that I'm comfortable with. And I hit it."

San Diego State's defense has played a key role in its run to the final. It clamped down on four straight opponents to open the NCAA Tournament.

The Aztecs had no answer for the swaggy Owls in the first half, allowing them to hit 5 of 11 from 3-point range to build a 40-33 halftime lead.

FAU stretched the lead to 14 midway through the second half. Then the Aztecs got gritty.

Contesting nearly every shot and pass while pulling down a string of offensive rebounds, San Diego State rallied into a tie at 65. Matt Bradley led the offense in the second half and finished with 21 points after struggling with his shot in the previous three games.

Alijah Martin kept FAU in it, scoring 19 of his 26 points in the second half, seeming to have an answer for every Aztecs move.

He didn't get a chance for a final one.

[9] FAU		FG	3FG	FT	R	F	TP	A	TO	S	B	MP
Goldin	*	2-4	0-0	1-5	4	4	5	0	1	0	0	22
Davis	*	2-9	0-3	4-4	3	2	8	1	2	2	0	30
Boyd	*	4-8	4-7	0-0	3	2	12	0	1	0	0	28
Greenlee	*	2-6	1-2	0-0	7	0	5	1	0	0	0	27
Martin	*	7-13	3-7	9-10	7	4	26	0	3	1	0	31
Rosado		4-4	0-0	0-0	1	2	8	3	1	1	2	18
Forrest		1-3	0-1	0-0	1	0	2	1	0	0	0	12

·											
Gaffney	1-2	1-1	0-0	3	0	3	0	1	2	0	15
Weatherspo	on 0-3	0-1	2-2	2	3	2	0	0	0	0	16
TEAM				3				1			
Totals	23-52	9-22	16-21	34	17	71	6	10	6	2	200
[5] SDSU	FG	3FG	FT	R	F	TP	A	TO	S	В	MP
Johnson	* 1-2	1-1	0-0	5	2	3	2	1	1	0	21
Mensah	* 3-6	0-0	1-1	6	4	7	0	2	0	1	22
Butler	* 3-6	1-1	2-2	2	1	9	3	3	1	0	29
Trammell	* 2-8	1-4	0-0	3	1	5	0	1	1	0	28
Bradley	* 5-12	4-8	7-9	6	2	21	2	1	0	0	32
Seiko	0-0	0-0	0-0	0	0	0	1	0	0	0	12
Parrish	2-6	2-4	0-2	5	2	6	0	0	0	0	21
LeDee	5-12	0-0	2-6	6	3	12	0	0	0	0	14
Arop	4-5	0-0	1-2	2	2	9	0	0	0	1	22
TEAM				0				0			
Totals	25-57	9-18	13-22	35	17	72	8	8	3	2	200

Halftime: Florida Atlantic 40, San Diego State 33. FG%: Florida Atlantic 44.2, San Diego State 43.9. SFG%: San Diego State 50.0, Florida Atlantic 40.9. FT%: Florida Atlantic 76.2, San Diego State 59.1. Officials: John Higgins, Kip Kissinger, Bert Smith. Technicals: Parrish (San Diego State).

# 2023 NCAA Tournament

No. 10/12 Connecticut 76 No. 18/18 San Diego State 59 April 3, 2023 • Houston, Texas NRG Stadium • Att.: 72,423

HOUSTON - After six games and 240 minutes of pure dominance that ran through March, then part of April, it finally became clear there was only one thing that could stop the UConn Huskies.

The final buzzer.

The team from Storrs, Connecticut, topped off one of the most impressive March Madness runs in history Monday night, clamping down early, then breaking things open late to bring home its fifth national title with a 76-59 victory over San Diego State.

"We knew we were the best team in the tournament going in, and we just had to play to our level," said Dan Hurley, who joined Jim Calhoun and Kevin Ollie as the third coach to lead UConn to a title.

UConn's lanky star forward, Adama Sanogo, won Most Outstanding Player honors, finishing with 17 points and 10 rebounds in the final. Tristen Newton also had a double-double with 19 points and 10 boards.

The Huskies (31-8) became the fifth team since the bracket expanded in 1985 to win all six NCAA Tournament games by double-digits on the way to a championship. They won those six games by an average of an even 20 points, only a fraction less than what North Carolina did in sweeping to the title in 2009.

UConn built a 16-point lead late in the first half, only to see the Aztecs (32-7) trim it to five with 5:19 left. But Jardan Hawkins (16 points), - whose cousin, Angel Reese, won MOP honors the night before to help LSU take the women's title - answered with a 3 to trigger a 9-0 run.

"It's absolutely amazing that we both get this opportunity," Hawkins said. "The family reunion is going to be crazy."

Keshad Johnson scored 14 points for San Diego State, which came up one win shy in this, its first trip to the Final Four. Darrion Trammell and Lamont Butler, he of buzzer-beater fame in the semifinal against Florida Atlantic, had 13 apiece.

San Diego State coach Brian Dutcher was an assistant with Michigan back in the Fab Five days, when the Wolverines lost in the final two years in a row. One of the Fab Five, current Wolverines coach Juwan Howard, was there to console his former coach.

"We had to be at our best. We weren't at our best," Dutcher said. "A lot had to do with UConn."

UConn, the favorite and best-seeded team at No. 4 for this Final Four full of underdogs, set the stage for this win over an 11:07 stretch in the first half during which the Aztecs didn't make a basket. Unable to shoot over or go around this tall, long UConn team, they missed 14 straight shots from the floor.

They went from leading by four to trailing by 11, and when they weren't getting shots blocked (Alex Karaban had three and Sanogo had one) or altered on the inside, they were coming up short - a telltale sign of a team that was out of hops after that 72-71 buzzer-beater win two nights earlier.

UConn fan Bill Murray, whose son is an assistant for the Huskies, was one of the few celebrities on hand to watch them make it five for five in title games. This one marked the last that Jim Nantz would call after 37 years behind the mic.

"The one thing I learned through all of this is, everybody has a dream and everybody has a story to tell. Just try to find that story. Be kind," Nantz said as part of his final sign-off from the Final Four.

He's had a lot of UConn stories to tell over the years, though this certainly wasn't the most dramatic.

Even with that brief bout of uncertainty midway through the second half, UConn never truly let the fifth-seeded Aztecs, who overcame a 14-point deficit in the semifinal, start thinking about any more last-second dramatics.

They didn't even think much about 3-point shooting at the start - didn't make one until more than 13 minutes into the game - instead skip passing into Sanogo on the post and wearing down SDSU while building the early lead two points at a time.

The Azters were too good a team to cave, and an over-pursuing defense is what triggered the late run to within five. But a team built on defense finished the game only shooting 32% from the floor.

"We cut it to five. I think there were people in the stands that thought, 'Hey, they're capable of doing it again,' and we were," Dutcher said. "But we ran into too good of a team."

[5] SDSU	FG	3FG	FT	R	F	TP	A	TO	S	B	MP
Johnson *	3-5	1.1	7-9	4	1	14	1	0	0	0	22
Mensah *	· 0-4	0-0	1-2	6	3	1	0	1	2	1	23
Butler *	5-11	3-7	0-0	4	1	13	2	4	1	1	32
Trammell *	5-11	1-3	2-2	3	3	13	1	2	3	0	29
Bradley *	2-9	0-4	4-5	3	2	8	1	1	1	0	27
Arop	0-3	0-0	0-0	4	1	0	1	1	0	0	15
Seiko	1-4	1-3	0-0	2	3	3	0	1	0	0	14
Parrish	0-5	0-4	0-0	3	4	0	0	0	0	0	17
LeDee	3-6	0-0	1-2	4	2	7	1	2	0	0	18
Barnett	0-0	0-0	0-0	0	0	0	0	0	0	0	1
Johnson Jr.	0-0	0-0	0-0	0	0	0	0	0	0	0	1
Alger	0-1	0-1	0-0	0	0	0	0	0	0	0	1
Saunders	0-0	0-0	0-0	0	0	0	0	0	0	0	1
TEAM				1				0			
Totals	19-59	6-23	15-20	34	20	59	7	12	7	2	200

[4] UConi	1 FG	3FG	FT	R	F	TP	Α	TO	S	B	MP
Karaban <sup>1</sup>	1-5	1-3	2-3	5	2	5	0	2	0	3	30
Sanogo	* 5-9	0-0	7-8	10	2	17	1	0	0	1	30
Newton	5-11	1-3	8-8	10	2	19	4	5	2	0	33
Hawkins <sup>3</sup>	* 5-9	2-4	4-4	4	2	16	0	1	1	1	29
Jackson Jr.	* 1-3	0-1	1-2	3	3	3	6	2	2	0	35
Alleyne	2-7	0-3	2-2	3	1	6	0	0	0	0	19
Clingan	2-3	0-0	0-0	3	3	4	1	1	2	1	10
Calcaterra	2-6	2-3	0-0	1	0	6	1	2	1	0	13
Diarra	0-0	0-0	0-0	0	0	0	0	0	0	0	71
Springs	0-0	0-0	0-0	0	0	0	0	0	0	0	1
Hurley	0-0	0-0	0-0	1	0	0	0	0	0	0	1
Roumoglou	0-0	0-0	0-0	0	0	0	0	0	0	0	1
Johnson	0-0	0-0	0-0	0	0	0	0	0	0	0	1
TEAM				0				0			
Totals	23-53	6-17	24-27	40	15	76	13	13	8	6	200

Halftime: Connecticut 36, San Diego State 24. FG%: Connecticut 43.4, San Diego State 32.2. 3FG%: Connecticut 35.3, San Diego State 26.1. FT%: Connecticut 88.9, San Diego State 75.0. Officials: Ron Groover, Keith Kimble, Terry Oglesby. Technicals: None.

# National Postseason Tournaments SDSU Composite NCAA Tournament Statistics - Division I

Player	GP	GS	Min	Ava	TOT/ FG-FGA	AL Pet	3-  3FG-FGA	PTS Pct	FT-FTA	Pct	Off	REBOL Def	UNDS Tot	Avq	PF-FO	Α	то	Blk	Stl	Pts	Avg
Abukar, Mohamed	1	1	31	31.0	8-13	.615	2-2	1.000	6-6	1.000	3	6	9	9.0	2-0	0	4	2	1	24	24.0
Alger, Cade	3	0	3	1.0	0-1	.000	0-1	.000	0-0	.000	0	0	0	0.0	0-0	0	0	0	0	0	0.0
<u>Allen, Dakarai</u> Allen, Leonard	2	0	<u>1</u> 36	0.5	<u>0-0</u> 8-10	<u>.000.</u> .800	0-0	.000	<u>0-0</u> 7-10	<u>.000</u> .700	0	0	0	<u>0.0</u> 9.0	<u>1-0</u> 4-0	0	0	<u>0</u> 4	0	<u>0</u> 23	<u>0.0</u> 23.0
Arop. Aquek	7	0	136	19.4	16-34	.471	0-1	.000	1-3	.333	9	11	20	2.9	16-1	7	7	4	6	33	4.7
Baker-Mazara, Chad	1	0	17	17.0	5-8	.625	1-2	.500	6-7	.857	0	3	3	3.0	1-0	1	1	0	0	17	17.0
Barnett, Jared	3	0	3	1.0	-	1.000	1-1	1.000	0-0	.000	0	0	0	0.0	0-0	1	0	0	0	3	1.0
<u>Bland, Tony</u> Bradley, Matt	7	7	<u>35</u> 190	<u>35.0</u> 27.1	<u>6-15</u> 26-82	<u>.400</u> .317	<u>1-2</u> 5-27	<u>.500</u> .185	<u>5-7</u> 23-31	<u>.714</u> .742	<u>2</u> 13	<u>2</u> 19	<u>4</u> 32	<u>4.0</u> 4.6	<u>2-0</u> 15-0	<u>2</u> 14	10	0	3	<u>18</u> 80	<u>18.0</u> 11.4
Brown, Jerry	í	Ó	1	1.0	0-0	.000	<i>J LI</i>	.105	0-0	.000	10		1	1.0	0-0	0	0	Ő	Ő	Ő	0.0
Bunting, Allen	2	2	66	33.0	5-22	.227			4-4	1.000			10	5.0	7-0	4	9	1	0	14	7.0
Butler, Lamont Camara, Mohamed	8	<u>7</u>	<u>196</u> 2	24.5 2.0	<b>26-57</b> 0-1	.456 .000	8-23 0-0	<u>.348</u> .000	7-10 0-2	.700 .000	<u>7</u>	<u>21</u> 0	<u>28</u> 0	<u>3.5</u> 0.0	<u>19-0</u> 1-0	<u>24</u> 0	<u>15</u> 0	<u>2</u> 0	<u>8</u> 0	<u>67</u> 0	8.4 0.0
Carlwell, Brian	4	0	38	9.5	3-10	.333	0-0	.000	1-2	.500	8	4	12	3.0	2-0	1	1	2	0	7	1.75
Chol, Angelo	2	0	16	8.0	2-4	.500	0-0	.000	0-0	.000	3	4	7	3.5	1-0	1	0	0	0	4	2.0
Contreras, Raul	2	0	2	2.0	]-]	1.000			0-0	.000			<u>0</u> 21	<u>0</u> 10.5	0-0	1	0	0	0	2	2.0
Connelly, Will Copp, Steve	2	2	77	<u>38.5</u> 36.5	<u>17-36</u> 13-29	<u>.472</u> .448			<u>2-6</u> 10-16	<u>.333</u> .625			21	10.5	<u>5-0</u> 7-0	0	3	1	0	<u>36</u> 36	<u>18.0</u> 18.0
Davis, Josh	3	3	114	38.0	9-19	.474	0-0	.000	4-7	.571	13	28	41	13.7	9-0	5	5	i	3	22	7.3
Davis, Kelvin	1	1	28	28.0	4-6	.667	1-3	.333	2-3	.667	0	3	3	3.0	3-0	0	1	0	0	11	11.0
Davis, Trimaine	2	0	<u>9</u> 28	<u>9.0</u> 14.0	0-0	.000	0-0	.000	<u>0-0</u> 2-5	<u>.000</u> .400	0	3	3	<u>3.0</u> 2.0	<u>1-0</u> 3-0	4	0	0	0	<u>0</u> 10	<u>0.0</u> 5.0
<u>Delsman, Mark</u> Diabate, Tahirou	1	0	<u></u> 11	11.0	<u>4-7</u> 1-2	<u>.571</u> .500	0-0	.000	0-0	.000	0	1	4	1.0	<u> </u>	1	0	1	0	2	2.0
Dinwiddie Jr., Keith	1	0	1	1.0	]-]	1.000	1-1	1.000	0-0	.000	Ő	0	0	0.0	0-0	0	Ő	O	0	3	3.0
Dodd, Mike	1	0	1	1.0	0-0	.000			0-0	.000			0	0.0	0-0	0	0	0	0	0	0.0
Dorsey, Creon Earle, Gary	1	1	31	<u>31.0</u> 8.5	0-3	<u>.000.</u> .000.			<u>2-4</u> 0-0	<u>.500</u> .000			<u>6</u> 3	<u>6.0</u> 1.5	<u>3-0</u> 5-0	8	4	0	0	<u>2</u> 0	<u>2.0</u> 0.0
Edrie, Gary Epps, Myron	1	0	12	12.0	0-4	.000	0-0	.000	0-0	.000	0	0	<u> </u>	0.0	<u>5-0</u> 2-0	1	4	0	0	0	0.0
Evans, Che	1	0	1	1.0	1-1	1.000	1-1	1.000	0-0	.000	Û	0	Ő	0.0	0-0	Ó	0	Û	0	3	3.0
Faux, Al	1	1	37	37.0	9-16	.562	6-9	.666	3-4	.750	1	2	3	3.0	0-0	2	3	0	2	27	27.0
<u>Franklin, LaBradford</u> Franklin, Jamaal	5	0	<u>4</u> 118	<u>4.0</u> 23.6	<u>0-1</u> 21-42	<u>.000</u> .500	<u>0-0</u> 8-18	<u>.000</u> .444	<u>0-0</u> 16-16	<u>.000</u> 1.000	04	<u>0</u> 25	<u>0</u> 29	<u>0.0</u> 5.8	<u> </u>	12	<u> </u>	0	0	<u>0</u> 66	<u>0.0</u> 13.2
Gay, D.J.	4	4	159	39.8	14-47	.298	8-24	.333	10-11	.909	2	15	17	4.3	3-0	9	5	i	2	46	11.5
Gomez, Terrell	1	1	22	22.0	1-7	.143	1-7	.143	0-0	.000	0	1	1	1.0	1-0	0	1	0	0	3	3.0
Green, Bob		0	5	5.0	3-4	.750	0.0	000	1-2	.500	1		3	3.0	1-0	0	1	0	3		7.0
<u>Green, Garrett</u> Heath, Brandon	1	0	<u>22</u> 38	<u>22.0</u> 38.0	<u>1-4</u> 6-17	<u>.250</u> .353	<u>0-0</u> 3-9	<u>.000</u> .333	<u>0-0</u> 0-0	<u>.000.</u> .000.	1	0	2	<u>1.0</u> 2.0	<u>1-0</u> 2-0	0	0	0	0	<u>2</u> 15	<u>2.0</u> 15.0
Hemsley, Jeremy	i	0	19	19.0	2-5	.400	0-2	.000	0-0	.000	0	2	2	2.0	3-0	0	1	1	2	4	4.0
Holcomb, Randy	1	1	29	29.0	4-10	.400	0-1	.000	1-2	.500	1	2	3	3.0	0-0	2	4	0	0	9	9.0
Johnson Jr., Demarshay Johnson, James	2	0	2	<u>1.0</u> 1.0	<u>0-0</u> 0-0	<u>.000.</u> .000.	<b>0-0</b> 0-0	<u>.000.</u> .000	<u>0-0</u> 0-0	<u>.000.</u> .000.	0	<b>0</b> 0	<u>     0    </u> 0	<u>0.0</u> 0.0	<u>0-0</u> 1-0	0	0	0	0	<b>0</b> 0	<u>0.0</u> 0.0
Johnson, Keshad	8	7	169	21.1	19-40	.475	2-6	.333	14-18	.778	12	18	30	3.8	9-0	8	7	3	4	54	6.8
Kell, Trey	3	i	75	25.0	4-24	.167	0-7	.000	10-17	.588	Ĩ	14	15	5.0	4-0	9	3	Ő	0	18	6.0
Kennedy, Michael	1	1	29	29.0	5-8	.625			1-3	.333			8	8.0	3-0	0	1	1	0	<u> </u>	11.0
<u>Konek, Jeff</u> Kovach, Bob	2	0	<u>20</u> 67	<u>20.0</u> 33.5	<u>1-5</u> 8-22	<u>.200</u> .364			<u>3-4</u> 5-10	<u>.750</u> .500			3	<u>3.0</u> 5.5	<u>4-0</u> 6-0	<u>7</u> 2	3	0	0	5 21	<u>5.0</u> 10.5
Kovacic, Karlo	1	0	5	5.0	0-22	.000	0-4	.000	0-0	.000	0	0	0	0.0	0-0	0	1	0	0	0	0.0
Kramer, Joel	1	0	5	5.0	1-3	.333			0-0	.000			0	0.0	0-0	0	0	0	0	2	2.0
Leary, Ray	2	2	56	28.0	8-16	.500	0.0	000	0-0	.000	10	04	2	1.0	6-1	15	8	0	0	16	8.0
LeDee, Jaedon Leonard, Kawhi	<u>6</u> 4	<u> </u>	<u>112</u> 144	18.7 36.0	20-46 24-55	.435 .436	<u>0-0</u> 4-14	<u>.000</u> .286	<u>7-15</u> 9-10	<u>.467</u> .900	<u>12</u> 6	24 32	<u>36</u> 38	<u>6.0</u> 9.5	<u>10-0</u> 12-0	4	<u>6</u> 9	<u> </u>	<u>3</u> 4	<u>47</u> 61	7.8 15.3
Mackell, Mike	1	i	25	25.0	4-7	.571	0-0	.000	2-2	1.000	5	1	6	6.0	3-0	ï	í	0	0	10	10.0
Martens, John	1	1	28	28.0	4-8	.500			3-4	.750			2	2.0	4-0	0	4	0	0	11	11.0
<u>McDaniels, Jalen</u> Mensah, Nathan	8	8	<u>28</u> 159	<u>28.0</u> 19.9	<u>4-11</u> 13-30	<u>.364</u> .433	<u>1-2</u> 0-0	<u>.500</u> .000	<u>9-12</u> 7-16	<u>.750</u> .438	<u>2</u> 15	<u>7</u> 31	<u>9</u> 46	<u>9.0</u> 5.8	<u>4-0</u> 22-1	1	<u>2</u> 5	1	<u>0</u> 4	18 33	<u>18.0</u> 4.1
Montana, Max	1	0	137	14.0	2-4	.433	1-3	.333	0-0	.000	0	2	2	2.0	1-0	0	2	0	1	5	5.0
Moore, Deandre	1	1	28	28.0	0-3	.000	0-2	.000	0-1	.000	Û	0	0	0.0	1-0	0	1	0	1	0	0.0
Mitchell, Matt	2	2	55	27.5	9-21	.429	1-10	.100	1-3	.333	4	6	10	5.0	6-0	5	1	0	0	20	10.0
Murray, Gerald O'Brien, JJ	1	0	<u>7</u> 207	<u>7.0</u> 29.6	<u>0-0</u> 18-39	<u>.000</u> .462	1-3	.333	<u>0-0</u> 14-17	<u>.000</u> .824	14	15	<u>0</u> 29	<u>0.0</u> 4.1	<u>1-0</u> 11-0	0	<u>0</u> 12	0	0	<u>0</u> 51	<u>0.0</u> 7.3
Owens, Bobby	1	1	207	<u>29.0</u> 8.0	2-3	.402	1-0	.000	0-0	.024	11		<u> </u>	4.1	0-0	0	12	0	1	4	4.0
Parrish, Micah	6	0	127	21.2	12-41	.293	7-26	.269	7-10	.700	6	24	30	5.0	17-0	3	6	2	1	38	6.3
Polee II, Dwayne	5	2	125	25.0	20-38	.526	11-21	.524	11-16	.688	3	19	22	4.4	6-0	0	2	1	5	62	12.4
<u>Pope, Malik</u> Pulliam, Trey	3	1	<u>75</u> 63	<u>25.0</u> 31.5	<u>8-16</u> 9-21	<u>.500</u> .429	<u>2-5</u> 4-5	<u>.400</u> .800	<u>5-12</u> 0-2	<u>.417</u> .000	4	<u>16</u> 4	<u>20</u> 7	<u>6.7</u> 3.5	<u>4-0</u> 5-0	3	<u>6</u>	40	0	<u>23</u> 22	<u>7.7</u> 11.0
Quinn, Aqeel	5	2	69	13.8	5-18	.427	1-5	.200	4-5	.800	1	7	8	1.6	7-0	5	5	0	1	15	3.0
Rahon, James	6	1	131	21.8	21-48	.438	9-21	.429	7-8	.875	3	8	11	1.8	6-0	3	4	0	4	58	9.7
Rooks, Kameron		0	9	9.0	0-0	.000	0-0	.000	1-2	.500	1	0	1	1.0	0-0	0	0	0	0	1	1.0
Ross, Andre Sanders, Aerick	1	0	<u>8</u> 13	8.0 13.0	<u>2-4</u> 0-3	<u>.500</u> .000	0-0	.000	<u>1-1</u> 0-0	<u>1.000</u> .000	2	5	3	<u>3.0</u> 7.0	<u>1-0</u> 2-0	0	1	1	0	<u>5</u>	<u>5.0</u> 0.0
Saunders, Elijah	2	Ő	2	1.0	0-0	.000	0-0	.000	0-0	.000	Ő	Ő	Ó	0.0	0-0	0	1	0	0	Ő	0.0
Schakel, Jordan	2	1	46	23.0	6-16	.375	5-13	.385	2-2	1.000	3	3	6	3.0	1-0	2	0	0	0	19	9.5
<u>Seiko, Adam</u> Sharper, John	8	0	<u>145</u> 24	<u>18.1</u> 24.0	<u>7-21</u> 4-6	<u>.333</u> .667	<u>3-14</u> 3-4	<u>.214</u> .750	<u>1-2</u> 0-0	.500	0	<u>          8                          </u>	<u>8</u> 0	<u>1.0</u> 0.0	<u>5-0</u> 1-0	<u> </u>	<u>6</u> 1	0	<u> </u>	<u>18</u> 11	<u>2.3</u> 11.0
Shelley, Tyrone	1	0	24	<u>24.0</u> 3.0	<u> </u>	.000	<u> </u>	.000	0-0	.000	1	0	<u> </u>	1.0	0-0	1	0	0	0	0	0.0
Shelton, Tim	4	1	28	7.0	0-4	.000	0-1	.000	0-0	.000	3	1	4	1.0	5-0	1	1	0	0	0	0.0
Shepard, Winston	7	5	158	22.6	14-48	.292	1-8	.125	14-21	.667	9	10	19	2.7	13-0	8	17	0	2	43	6.1
Shrigley, Matt Slaughter, Marcus	5	0	<u>86</u> 38	<u>17.2</u> 38.0	<u>9-23</u> 5-8	<u>.391</u> .625	<u>6-15</u> 0-0	<u>.400</u> .000	<u>0-0</u> 3-5	<u>.000.</u> .600	1	<u>6</u>	<u>7</u> 10	<u>1.4</u> 10.0	<u>4-0</u> 4-0	1	1	<u>2</u> 0	2	<u>24</u> 13	<u>4.8</u> 13.0
Smith, Brandon	1	0	38	<u>38.0</u> 3.0	<u>5-8</u> 0-0	.000	0-0	.000	<u> </u>	.000	4	0	0	0.0	<u>4-0</u> 1-0	1	1	0	0	0	<u>13.0</u> 0.0
Spain, Kyle	1	1	18	18.0	3-4	.750	0-0	.000	2-2	1.000	1	1	2	2.0	4-0	0	2	0	0	8	8.0
Spencer, Skylar	7	5	159	22.7	7-16	.438	0-0	.000	8-12	.667	13	19	32	4.6	18-0	1	5	15	6	22	3.1
Stephens, DeShawn	3	2	67	22.3	9-12	.750	0-0	.000	4-6	.667	9	9	18	6.0	8-0	1	2	3	0	22	7.3

## **POSTSEASON HISTORY**

# National Postseason Tournaments

					TOTA	L	3-	PTS				REBO	UNDS								
Player	GP	GS	Min	Avg	FG-FGA	Pct	3FG-FGA	Pct	FT-FTA	Pct	Off	Def	Tot	Avg	PF-FO	Α	TO	Blk	Stl	Pts	Avg
Tapley, Chase	7	6	210	30.Ŏ	29-77	.377	14-40	.350	7-9	.778	3	19	22	3.Ĭ	16-0	14	11	4	7	79	11.3
Thames, Xavier	6	6	220	36.7	31-83	.373	8-31	.258	26-31	.839	2	14	16	2.7	11-0	22	12	3	8	96	16.0
Thomas, Malcolm	4	4	142	35.	16-35	.457	0-0	.000	6-12	.500	9	16	25	6.3	8-0	11	6	7	2	38	9.5
Thomas, Matt	1	0	1	1.0	0-0	.000	0-0	.000	0-0	.000	0	0	0	0.0	0-0	0	0	0	0	0	0.0
Tomaic, Joshua	2	0	25	12.5	1-3	.333	0-1	.000	0-0	.000	1	1	2	1.0	1-0	1	0	0	0	2	1.0
Trammell, Darrion	6	6	166	27.7	26-65	.400	10-28	.357	7-11	.636	3	19	22	3.7	11-0	5	9	0	7	69	11.5
Walton, Chris	1	0	12	12.0	0-0	.000	0-0	.000	0-0	.000	1	0	1	1.0	5-1	1	1	0	0	0	0.0
Wardrop, Ben	1	0	1	1.0	0-0	.000	0-0	.000	0-0	.000	0	0	0	0.0	0-0	0	0	0	0	0	0.0
Watson, Anthony	1	1	33	33.0	9-15	.600			1-4	.250			3	3.0	5-1	6	4	0	2	19	19.0
Watson, Devin	1	1	30	30.0	3-10	.300	2-4	.500	1-4	.250	1	2	3	3.0	1-0	2	1	0	1	9	9.0
Welshans, Jeff	1	0	2	2.0	0-0	.000			0-1	.000			2	2.0	1-0	0	0	0	0	0	0.0
White, Billy	4	4	145	36.3	22-43	.512	1-2	.500	4-8	.500	15	16	31	7.8	8-0	6	6	1	5	49	12.3
Williams, D'Erryl	1	0	1	1.0	0-0	.000	0-0	.000	0-0	.000	0	0	0	0.0	0-0	0	0	0	0	0	0.0
Williams, Richie	1	1	39	39.0	5-6	.833	2-3	.667	0-0	.000	1	5	6	6.0	4-0	8	5	0	4	12	12.0
Team													79	3.0			8				
SDSU Totals	26			6	47-1,557	.416	146-434	.336	320-476	.672			1,002	38.5	421-5	302	307	95	140	1,760	67.7
Opponents	26			6	68-1,504	.444	140-415	.337	328-449	.731			923	35.5	451-12	299	295	102	152	1,820	70.0

### NCAA Tournament Individual Game Records - Division I

#### Individual

Points Scored 30, Xavier Thames vs. North Dakota St., 3-22-14

Field Goals 12, Will Connelly vs. UNLV, 3-15-75

Field Goals Attempted 22, Xavier Thames vs. Arizona, 3-27-14, Will Connelly vs. UNLV, 3-15-75

Highest FG Percentage (min. 5 made) .833 (5-6), Richie Williams vs. Indiana, 3-16-06

Three-Point Field Goals 6, Al Faux vs. Illinois, 3-15-02

Three-Point Field Goals Attempted 13, Jordan Schakel vs. Syracuse, 3-19-21

Three-Point Field Goal Pct. (min. 4 made) .800 (4-5), Matt Shrigley vs. St. John's, 3-20-15, Chase Tapley vs. Temple, 3-19-11

## NCAA Tournament Team Game Records - Division I

Most Points 83, vs. Indiana, March 16, 2006

Most Field Goals 35, vs. UNLV, March 14, 1975

Most Field Goals Attempted 73, vs. UCLA, March 13, 1976

Highest FG Percentage 56.4, vs. Indiana, March 16, 2006 Free Throws 10, Xavier Thames vs. New Mexico St., 3-20-14 Free Throws Attempted 12, Jalen McDaniels vs. Houston, 3-15-18, Trey Kell vs. St. John's, 3-20-15, Xavier Thames vs. New Mexico St., 3-20-14

Free-Throw Percentage (min. 7 made) 1.000 (7-7), Jamaal Franklin vs. Oklahoma, 3-22-13, Jamaal Franklin vs. North Carolina St., 3-16-12

\*Offensive Rebounds 7, Billy White vs. Northern Colorado, 3-17-11

\*Defensive Rebounds 10, Josh Davis vs. North Dakota St., 3-22-14, Josh Davis vs. New Mexico St., 3-20-14

Total Rebounds 17, Steve Copp vs. UNLV, 3-15-75

Assists 8, Richie Williams vs. Indiana, 3-16-06

Most Three-Point FG 11, vs. Syracuse, March 19, 2021

Most Three-Point FGA 40, vs. Syracuse, March 19, 2021 Highest Three-Point FG Pct. 55.6, vs. Indiana, March 16, 2006

Most Free Throws 21, vs. Houston, March 15, 2018; vs. New Mexico State, March 20, 2014 Blocked Shots 5, Nathan Mensah vs. Alabama, 3-24-23 Steals 4, Skylar Spencer vs. New Mexico St., 3-20-14, Jamaal Franklin vs. Florida Gulf Coast, 3-24-13, Richie Williams vs. Indiana. 3-16-06

Minutes Played 50, D.J. Gay vs. Temple, 3-19-11

Opponent Individual Points Scored 39, Rob Gray, Houston, 3-15-18

Highest FG Percentage (min. 5 made) .833 (5-6), Frank Williams, Illinois, 3-15-02

Three-Point Field Goals 7, Buddy Boeheim, Syracuse, 3-19-21

Three-Point Field Goal Pct. (min. 4 made) .833 (5-6), Frank Williams, Illinois, 3-12-03

Most Free Throws Att. 35, vs. Houston, March 15, 2018

Highest Free-Throw Pct. 100.0, vs. Temple, March 19, 2011

Total Rebounds 53, vs. UNLV, March 14, 1975

Assists 21, vs. UNLV, March 14, 1985 Rebounds

12, Justise Winslow, Duke, 3-22-15, Rahlir Jefferson, Temple, 3-19-11, Taylor Montgomery, Northern Colorado, 3-17-11

Assists 14, Brett Comer, Florida Gulf Coast, 3-24-13

Blocked Shots 4, Eric McKnight, Florida Gulf Coast, 3-24-13

**Steals** 6, Earl Calloway, Indiana, 3-16-06

\* - Not recorded before 1985

Blocked Shots 9, vs. New Mexico State, March 20, 2014

## POSTSEASON HISTORY

# National Postseason Tournaments SDSU Career NCAA Postseason Statistics

## **CADE ALGER**

	UER																						
<b>Opponent</b>	Rd.	Yr.	GP	GS	Min	Avg	FG-FGA		3FG-FGA	Pct	FT-FTA	Pct	Off	Def	Tot	Avg	PF-FO	Α	TO	Blk	Stl	Pts	Avg
Syracuse	1R	22	1	0	1		0-0	.000	0-0	.000	0-0	.000	0	0	0		0-0	0	0	0	0	0	
Furman	2R	23	1	0	1		0-0	.000	0-0	.000	0-0	.000	0	0	0		0-0	0	0	0	0	0	
Connecticut	NC	23	3	0	0+	0.7	0-1	.000	0-1	.000	0-0	.000	0	0	0	0.0	<u>0-0</u>	0	0	0	0	0	0.0
			3	0	2	0.7	0-1	.000	0-1	.000	0-0	.000	0	0	U	0.0	0-0	U	0	0	0	0	0.0
LAMONT	<b>BUT</b>	LER																					
Onnonont	Rd.	Yr.	GP	GS	Min	Ava	FG-FGA	Det	3FG-FGA	Pct	FT-FTA	Pct	Off	Def	Tot	Avg	PF-FO	Α	TO	Blk	Stl	Pts	Avg
Opponent Syracuse	1R	21	1	0	11	AVY	0-5	.000	0-3	.000	1-2	.500	1	1	2	AVY	0-0	2	0	0	1	1	Avy
Creighton	1R	22	i	ĩ	17		1-2	.500	1-2	.500	0-0	.000	i	5	6		4-0	2	2 2	Ő	0	3	
Charleston	1R	23	i	i	30		3-5	.600	1-3	.333	0-0	.000	0 0	2	2		4-0	ī	3	Ő	Ő	5	
Furman	2R	23	1	1	26		5-10	.500	0-3	.000	2-2	1.000	2	4	6		3-0	6	2	0	2	12	
Alabama	S16	23	1	1	22		1-7	.143	0-2	.000	2-4	.500	1	3	4		4-0	4	0	1	3	4	
Creighton	E8	23	1	1	29		8-11	.727	2-2	1.000	0-0	.000	1	1	2		2-0	0	1	0	0	19	
Fla. Atlantic	FF	23	1	1	29		3-6	.500	1-1	1.000	2-2	1.000	0	2	2		1-0	3	3	0	1	9	
<u>Connecticut</u>	NC	23	8	7	<u>32</u> 196	24.5	<u>5-11</u> 26-57	<u>.455</u> . <b>456</b>	<u>3-7</u> 8-23	<u>.429</u> .347	<u>0-0</u> 7-10	<u>.000</u> .700	7	<u>3</u> 21	<u>4</u> 28	3.5	<u>1-0</u> 19-0	<u>2</u> 24	<u>4</u> 14	2	8	<u>13</u> 67	8.4
			0	'	170	24.J	20-37	.430	0-23	.347	7-10	.700	/	21	20	3.5	17-0	24	14	2	0	07	0.4
DEMARS	HAY	JOHN	ISON J	<u>R.</u>																			
<b>Opponent</b>	Rd.	Yr.	GP	GS	Min	Avg	FG-FGA	Pct	3FG-FGA	Pct	FT-FTA	Pct	Off	Def	Tot	Avg	PF-FO	Α	TO	Blk	Stl	Pts	Avg
Furman	2R	23	1	0	1	•	0-0	.000	0-0	.000	0-0	.000	0	0	0	•	0-0	0	0	0	0	0	•
Connecticut	NC	23	1	0	0+		0-0	.000	0-0	.000	0-0	.000	0	0	0		0-0	0	0	0	0	0	
			2	0	1	0.5	0-0	.000	0-0	.000	0-0	.000	0	0	0	0.0	0-0	0	0	0	0	0	0.0
<b>JAEDON</b>	LEDE	E																					
-	Rd.	= Yr.	GP	GS	Min	A	FG-FGA	D,4	3FG-FGA	Pct	FT-FTA	Pct	Off	Def	Tot	Avg	PF-FO	Α	TO	Blk	Stl	Pts	Ave
<u>Opponent</u> Charleston	1R	24	1	0	25	Avg	<u></u>	.500	<u>0-0</u>	.000	2-2	1.000	3	7	10	Avg	1-0	1	10	2	1	8	Avg
Furman	2R	23	i	ŏ	17		1-4	.250	0-0	.000	0-0	.000	ĩ	3	4		2-0	2	Ö	Ó	i	4	
Alabama	S16	23	i	Ő	18		5-9	.556	0-0	.000	2-4	.500	i	5	6		0-0	0	i	i	0	12	
Creighton	E8	23	i	Ō	20		3-9	.333	0-0	.000	0-1	.000	3	3	6		2-0	Ō	2	Ó	i	6	
Fla. Atlantic	FF	23	1	0	14		5-12	.417	0-0	.000	2-6	.333	4	2	6		3-0	0	0	0	0	12	
Connecticut	NC	23	1	0	18		3-6	.500	0-0	.000	1-2	.500	0	4	4		2-0	1	2	0	0	7	
			6	0	112	18.7	20-46	.435	0-0	.000	7-15	.467	12	24	36	6.0	10-0	4	6	3	3	47	7.8
JAY PAL																							
	ъJ	v.,	CD			A	FC FC4	р.,	250 504	<b>D</b> .4	<b>FT FTA</b>	D.1	011	<b>D</b> .(	<b>T</b>	A			70	DII.	64	D	A
Opponent	Rd.	Yr.	GP	GS	Min	Avg	FG-FGA	P dt	3FG-FGA	Pct	FT-FTA	Pct	Off	Def	Tot	Avg	PF-FO	A	T0	Blk	Stl	Pts	Avg
Surgenco	D1	22	1	0	Q		0.0		0.0		0.0		0	0	0		10	0	0	0	0	0	
Syracuse	R1	22	1	0	8	8.0	0-0	000	0-0	000	0-0	000	0	0	0	0.0	<u>1-0</u>	0	0	0	0	0	0.0
-			1	0	<u>8</u>	8.0	<u>0-0</u> <mark>0-0</mark>	.000	<u>0-0</u> 0-0	.000	<u>0-0</u> 0-0	.000	0	0	0	0.0	<u>1-0</u> 1-0	0	0	0	0	0	0.0
<u>Syracuse</u> MICAH P			1			8.0		.000		.000		.000				0.0				-			0.0
-		<mark>ISH</mark> Yr.	l l GP							.000 Pct		.000 Pct				0.0 Avg				-			Avg
MICAH P Opponent Charleston	PARRI Rd.	<b>SH</b> <u>Yr.</u> 24	1 1 GP	0 GS 0	8 <u>Min</u> 24		0-0 FG-FGA 2-5	Pct .400	0-0 <b>3FG-FGA</b> 1-2	Pct .500	0-0 FT-FTA 2-2	<b>Pct</b>	0 0ff 0	0 Def 5	0		1-0 <b>PF-FO</b> 1-0	0 	0	0 Blk 1	0 Stl 1	0 Pts 7	
MICAH P Opponent Charleston Furman	PARRI Rd. 1R 2R	<b>SH</b> <u>Yr.</u> 24 23	1 1 GP 1 1	0 GS 0 0	8 <u>Min</u> 24 21		0-0 FG-FGA 2-5 6-11	Pct .400 .545	0-0 <b>3FG-FGA</b> 1-2 2-5	Pct .500 .400	0-0 FT-FTA 2-2 2-2	<b>Pct</b> 1.000 1.000	0 Off 0 1	0 Def 5 5	0 Tot 5 6		1-0 PF-FO 1-0 3-0	0 A 0 0	0	0 Blk 1 1	0 Stl 1 0	0 Pts 7 16	Avg
MICAH P Opponent Charleston Furman Alabama	PARRI Rd. 1R 2R S16	<b>SH</b> <u>Yr.</u> 24 23 23	1 1 GP 1 1	0 GS 0 0	8 <u>Min</u> 24 21 28		0-0 FG-FGA 2-5 6-11 2-8	Pct .400 .545 .250	0-0 <b>3FG-FGA</b> 1-2 2-5 2-6	<b>Pct</b> .500 .400 .333	0-0 FT-FTA 2-2 2-2 3-7	Pct 1.000 1.000 .750	0 0ff 0	0 Def 5 5 6	0 <u>Tot</u> 5 6 8		1-0 PF-FO 1-0 3-0 3-0	0 A 0 0 3	0 TO 1 4 1	0 Blk 1 1 0	0 Stl 1 0 0	0 Pts 7 16 9	Avg
MICAH P Opponent Charleston Furman Alabama Creighton	PARRI Rd. 1R 2R S16 E8	<b>SH</b> <u>Yr.</u> 24 23 23 23	1 1 6P 1 1 1 1	0 GS 0 0 0	8 Min 24 21 28 16		0-0 FG-FGA 2-5 6-11 2-8 0-6	Pct .400 .545 .250 .000	0-0 <b>3FG-FGA</b> 1-2 2-5 2-6 0-5	Pct .500 .400 .333 .000	0-0 FT-FTA 2-2 2-2 3-7 0-0	Pct 1.000 1.000 .750 .000	0 Off 0 1	0 Def 5 5 6 2	0 <b>Tot</b> 5 6 8 3		1-0 PF-FO 1-0 3-0 3-0 4-0	0 A 0 0 3 0	0 TO 1 4 1 0	0 Blk 1 1 0 0	0 Stl 1 0 0 0	0 Pts 7 16 9 0	Avg
MICAH P Opponent Charleston Furman Alabama Creighton Fla. Atlantic	PARRI Rd. 1R 2R 516 E8 FF	Yr. 24 23 23 23 23 23	1 1 1 1 1 1 1 1	0 GS 0 0 0 0 0	8 Min 24 21 28 16 21		0-0 FG-FGA 2-5 6-11 2-8 0-6 2-6	Pct .400 .545 .250 .000 .333	0-0 <b>3FG-FGA</b> 1-2 2-5 2-6 0-5 2-4	Pct .500 .400 .333 .000 .500	0-0 FT-FTA 2-2 2-2 3-7 0-0 0-2	Pct 1.000 1.000 .750 .000 .000	0 Off 0 1	0 Def 5 5 6	0 <b>Tot</b> 5 6 8 3 5		1-0 PF-FO 1-0 3-0 3-0 4-0 2-0	0 A 0 0 3 0 0 0	0 <b>TO</b> 1 4 1 0 0	0 Bik 1 1 0 0 0	0 Stl 1 0 0 0 0	0 Pts 7 16 9 0 6	Avg
MICAH P Opponent Charleston Furman Alabama Creighton	PARRI Rd. 1R 2R S16 E8	<b>SH</b> <u>Yr.</u> 24 23 23 23	1 <b>GP</b> 1 1 1 1 1 1 6	0 GS 0 0 0	8 Min 24 21 28 16 21 17	<u>Avg</u>	0-0 FG-FGA 2-5 6-11 2-8 0-6 2-6 0-5	Pct .400 .545 .250 .000 .333 .000	0-0 <b>3FG-FGA</b> 1-2 2-5 2-6 0-5 2-4 0-4	Pct .500 .400 .333 .000 .500 .000	0-0 FT-FTA 2-2 2-2 3-7 0-0 0-2 0-0	Pct 1.000 1.000 .750 .000 .000 .000	0 Off 0 1 2 1 1	0 Def 5 5 6 2 4 2	0 <b>Tot</b> 5 6 8 3	<u>Avg</u>	1-0 PF-FO 1-0 3-0 3-0 4-0	0 A 0 0 3 0	0 TO 1 4 1 0	0 Bik 1 1 0 0 0 0	0 Stl 1 0 0 0	0 Pts 7 16 9 0 6 0	<u>Avg</u> 7.0
MICAH F Opponent Charleston Furman Alabama Creighton Fla. Atlantic Connecticut	PARRI Rd. 1R 2R S16 E8 FF NC	Yr. 24 23 23 23 23 23 23	1 1 1 1 1	0 GS 0 0 0 0 0 0 0	8 Min 24 21 28 16 21		0-0 FG-FGA 2-5 6-11 2-8 0-6 2-6	Pct .400 .545 .250 .000 .333	0-0 <b>3FG-FGA</b> 1-2 2-5 2-6 0-5 2-4	Pct .500 .400 .333 .000 .500	0-0 FT-FTA 2-2 2-2 3-7 0-0 0-2	Pct 1.000 1.000 .750 .000 .000	0 0ff 0 1 2 1 1 1 1	0 Def 5 5 6 2 4	0 <b>Tot</b> 5 6 8 3 5 3 3		1-0 PF-FO 1-0 3-0 3-0 4-0 2-0 4-0	0 A 0 0 3 0 0 0 0	0 TO 1 4 1 0 0 0	0 Bik 1 1 0 0 0	0 Stl 1 0 0 0 0	0 Pts 7 16 9 0 6	Avg
MICAH P Opponent Charleston Furman Alabama Creighton Fla. Atlantic	PARRI Rd. 1R 2R S16 E8 FF NC	Yr. 24 23 23 23 23 23 23	1 1 1 1 1	0 GS 0 0 0 0 0 0 0	8 Min 24 21 28 16 21 17	<u>Avg</u>	0-0 FG-FGA 2-5 6-11 2-8 0-6 2-6 0-5	Pct .400 .545 .250 .000 .333 .000	0-0 <b>3FG-FGA</b> 1-2 2-5 2-6 0-5 2-4 0-4	Pct .500 .400 .333 .000 .500 .000	0-0 FT-FTA 2-2 2-2 3-7 0-0 0-2 0-0	Pct 1.000 1.000 .750 .000 .000 .000	0 0ff 0 1 2 1 1 1 1	0 Def 5 5 6 2 4 2	0 <b>Tot</b> 5 6 8 3 5 3 3	<u>Avg</u>	1-0 PF-FO 1-0 3-0 3-0 4-0 2-0 4-0	0 A 0 0 3 0 0 0 0	0 TO 1 4 1 0 0 0	0 Bik 1 1 0 0 0 0	0 Stl 1 0 0 0 0	0 Pts 7 16 9 0 6 0	<u>Avg</u> 7.0
MICAH P Opponent Charleston Furman Alabama Creighton Fla. Atlantic Connecticut ELIJAH S Opponent	PARRI Rd. 1R 2R S16 E8 FF NC SAUNI Rd.	Yr.           24           23           23           23           23           23           23           23           Yr.	1 1 1 1 1	0 GS 0 0 0 0 0 0 0 0 0 0 0 0 0 0 0 0 0 0	8 Min 24 21 28 16 21 17	Avg 21.2	0-0 FG-FGA 2-5 6-11 2-8 0-6 0-5 12-41 FG-FGA	Pct .400 .545 .250 .000 .333 .000 .293 Pct	0-0 <b>3FG-FGA</b> 1-2 2-5 2-6 0-5 2-6 0-5 -5 -2-6 0-5 -5 -2-7 -26 0-5 3FG-FGA <b>3FG-FGA</b>	Pct .500 .400 .333 .000 .500 .000 .269 Pct	0-0 FT-FTA 2-2 2-2 3-7 0-0 0-0 0-0 7-10 FT-FTA	Pct 1.000 1.000 .750 .000 .000 .000 .700 Pct	0 0ff 1 2 1 1 1 6 0ff	0 <b>Def</b> 5 5 6 2 4 2 24 <b>Def</b>	0 <b>Tot</b> 5 6 8 3 5 3 30 <b>Tot</b>	<u>Avg</u>	1-0 PF-FO 1-0 3-0 3-0 4-0 2-0 4-0 17-0 PF-FO	0 A 0 0 3 0 0 0 3 A	0 TO 1 4 1 0 0 0 6 TO	0 Blk 1 0 0 0 0 2 Blk	0 Stil 1 0 0 0 0 0 1 Stil	0 Pts 7 16 9 0 6 0 38 Pts	<u>Avg</u> 7.0
MICAH P Opponent Charleston Furman Alabama Creighton Fla. Atlantic Connecticut ELIJAH S Opponent Furman	PARRI Rd. 1R 2R S16 E8 FF NC SAUNI Rd. 2R	Yr.           24           23           23           23           23           23           23           23           23           23           23           23           23           23           23	1 1 1 1 1 6	0 GS 0 0 0 0 0 0 0 0 0 0 0 0 0 0 0 0 0 0	8 Min 24 21 28 16 21 17 127 127 Min 1	Avg 21.2	0-0 FG-FGA 2-5 6-11 2-8 0-6 2-6 0-5 12-41 FG-FGA 0-0	Pct .400 .545 .250 .000 .333 .000 .293 Pct .000	0-0 3FG-FGA 1-2 2-5 2-6 0-5 2-4 0-4 7-26 3FG-FGA 0-0	Pct .500 .400 .333 .000 .500 .000 .269 Pct .000	0-0 FT-FTA 2-2 2-2 3-7 0-0 0-0 0-0 7-10 FT-FTA 0-0	Pct 1.000 1.000 .750 .000 .000 .000 .700 Pct .000	0 0ff 0 1 2 1 1 1 6 6 0ff	0 Def 5 5 6 2 4 2 4 2 24 Def 0	0 <b>Tot</b> 5 6 8 3 5 3 30 <b>Tot</b> 0	Avg 5.0	1-0 PF-FO 1-0 3-0 4-0 2-0 4-0 17-0 PF-FO 0-0	0 A 0 0 3 0 0 0 3 A 0	0 <b>TO</b> 1 4 1 0 0 0 6	0 Bik 1 1 0 0 0 0 2	0 <b>Stl</b> 1 0 0 0 0 0 1	0 Pts 7 16 9 0 6 0 38 Pts 0	<u>Avg</u> 7.0
MICAH P Opponent Charleston Furman Alabama Creighton Fla. Atlantic Connecticut ELIJAH S Opponent	PARRI Rd. 1R 2R S16 E8 FF NC SAUNI Rd.	Yr.           24           23           23           23           23           23           23           23           Yr.	1 1 1 1 1 6	0 GS 0 0 0 0 0 0 0 0 0 0 0 0 0 0 0 0	8 Min 24 21 28 16 21 17 127	Avg 21.2 Avg	0-0 FG-FGA 2-5 6-11 2-8 0-6 2-6 0-5 12-41 FG-FGA 0-0 0-0	Pct .400 .545 .250 .000 .333 .000 .293 Pct .000 .000	0-0 <b>3FG-FGA</b> 1-2 2-5 2-6 0-5 2-4 0-4 7-26 <b>3FG-FGA</b> 0-0 0-0	Pct .500 .400 .333 .000 .500 .000 .269 Pct .000 .000	0-0 FT-FTA 2-2 2-2 2-2 0-0 0-2 0-0 7-10 FT-FTA 0-0 0-0 0-0	Pct 1.000 1.000 .750 .000 .000 .700 Pct .000 .000	0 0 1 2 1 1 1 6 0 0 0 0	0 Def 5 5 6 2 4 2 24 Def 0 0	0 <b>Tot</b> 5 6 8 3 5 3 30 <b>Tot</b> 0 0	Avg 5.0 Avg	1-0 PF-FO 1-0 3-0 4-0 2-0 4-0 17-0 PF-FO 0-0 0-0	0 A 0 0 3 0 0 0 3 3 A 0 0 0 0 0 0	0 TO 1 4 1 0 0 0 6 TO	0 Bik 1 0 0 0 0 2 2 Bik 0 0	0 Stil 1 0 0 0 0 0 1 Stil 0 0 0	0 Pts 7 16 9 0 6 0 38 Pts 0 0 0	<u>Avg</u> 7.0 6.3 <u>Avg</u>
MICAH P Opponent Charleston Furman Alabama Creighton Fla. Atlantic Connecticut ELIJAH S Opponent Furman Connecticut	PARRI Rd. 1R 2R S16 E8 FF NC AUNI AUNI Rd. 2R NC	Yr.           24           23           23           23           23           23           23           23           23           23           23           23           23           23           23           23           23           23           23	1 1 1 1 1 6 6 <b>GP</b> 1 0 2	0 GS 0 0 0 0 0 0 0 0 0 0 0 0 0 0 0 0 0 0	8 Min 24 21 28 16 21 17 127 127 Min 1	Avg 21.2	0-0 FG-FGA 2-5 6-11 2-8 0-6 2-6 0-5 12-41 FG-FGA 0-0	Pct .400 .545 .250 .000 .333 .000 .293 Pct .000	0-0 3FG-FGA 1-2 2-5 2-6 0-5 2-4 0-4 7-26 3FG-FGA 0-0	Pct .500 .400 .333 .000 .500 .000 .269 Pct .000	0-0 FT-FTA 2-2 2-2 3-7 0-0 0-0 0-0 7-10 FT-FTA 0-0	Pct 1.000 1.000 .750 .000 .000 .000 .700 Pct .000	0 0ff 0 1 2 1 1 1 6 6 0ff	0 Def 5 5 6 2 4 2 4 2 24 Def 0	0 <b>Tot</b> 5 6 8 3 5 3 30 <b>Tot</b> 0	Avg 5.0	1-0 PF-FO 1-0 3-0 4-0 2-0 4-0 17-0 PF-FO 0-0	0 A 0 0 3 0 0 0 3 A 0	0 TO 1 4 1 0 0 0 6 TO	0 Blk 1 0 0 0 0 2 Blk	0 Stil 1 0 0 0 0 0 1 Stil	0 Pts 7 16 9 0 6 0 38 Pts 0	<u>Avg</u> 7.0
MICAH P Opponent Charleston Furman Alabama Creighton Fla. Atlantic Connecticut ELIJAH S Opponent Furman	PARRI Rd. 1R 2R S16 E8 FF NC AUNI AUNI Rd. 2R NC	Yr.           24           23           23           23           23           23           23           23           23           23           23           23           23           23           23           23           23           23           23	1 1 1 1 1 6 6 <b>GP</b> 1 0 2	0 GS 0 0 0 0 0 0 0 0 0 0 0 0 0 0 0 0	8 Min 24 21 28 16 21 17 127 127 Min 1	Avg 21.2 Avg	0-0 FG-FGA 2-5 6-11 2-8 0-6 2-6 0-5 12-41 FG-FGA 0-0 0-0	Pct .400 .545 .250 .000 .333 .000 .293 Pct .000 .000	0-0 <b>3FG-FGA</b> 1-2 2-5 2-6 0-5 2-4 0-4 7-26 <b>3FG-FGA</b> 0-0 0-0	Pct .500 .400 .333 .000 .500 .000 .269 Pct .000 .000	0-0 FT-FTA 2-2 2-2 2-2 0-0 0-2 0-0 7-10 FT-FTA 0-0 0-0 0-0	Pct 1.000 1.000 .750 .000 .000 .700 Pct .000 .000	0 0 1 2 1 1 1 6 0 0 0 0	0 Def 5 5 6 2 4 2 24 Def 0 0	0 <b>Tot</b> 5 6 8 3 5 3 30 <b>Tot</b> 0 0	Avg 5.0 Avg	1-0 PF-FO 1-0 3-0 4-0 2-0 4-0 17-0 PF-FO 0-0 0-0	0 A 0 0 3 0 0 0 3 3 A 0 0 0 0 0 0	0 TO 1 4 1 0 0 0 6 TO	0 Bik 1 0 0 0 0 2 2 Bik 0 0	0 Stil 1 0 0 0 0 0 1 Stil 0 0 0	0 Pts 7 16 9 0 6 0 38 Pts 0 0 0	<u>Avg</u> 7.0 6.3 <u>Avg</u>
MICAH F Opponent Charleston Furman Alabama Creighton Fla. Atlantic Connecticut ELIJAH S Opponent Furman Connecticut DARRIO	PARRI Rd. 1R 2R S16 E8 FF NC AUNI Rd. 2R NC	Yr.           24           23           23           23           23           23           23           23           23           23           24           23           23           24           23           23           23           23           23           23           23           23           23	1 1 1 1 1 6 6 <b>GP</b> 1 0 2	0 GS 0 0 0 0 0 0 0 0 0 0 0 0 0 0 0 0	8 Min 24 21 28 16 21 17 127 Min 1 0+ 1	Avg 21.2 Avg 0.5	0-0 FG-FGA 2-5 6-11 2-8 0-6 2-6 0-5 12-41 FG-FGA 0-0 0-0 0-0 0-0	Pct 400 545 .250 .000 .333 .000 .293 Pct .000 .000	0-0 <b>3FG-FGA</b> 1-2 2-5 2-6 0-5 2-4 0-4 7-26 <b>3FG-FGA</b> 0-0 0-0	Pct .500 .400 .333 .000 .500 .000 .269 Pct .000 .000	0-0 FT-FTA 2-2 2-2 2-2 0-0 7-10 FT-FTA 0-0 0-0 0-0 0-0	Pct 1.000 1.000 .750 .000 .000 .700 Pct .000 .000	0 0 1 2 1 1 1 6 0 0 0 0	0 Def 5 5 6 2 4 2 24 Def 0 0	0 <b>Tot</b> 5 6 8 3 5 3 30 <b>Tot</b> 0 0	Avg 5.0 Avg 0.0	1-0 PF-FO 1-0 3-0 4-0 2-0 4-0 17-0 PF-FO 0-0 0-0	0 A 0 0 3 0 0 0 3 3 A 0 0 0 0 0 0	0 TO 1 4 1 0 0 0 6 TO	0 Bik 1 0 0 0 2 Bik 0 0 0	0 Stil 1 0 0 0 0 0 1 Stil 0 0 0	0 Pts 7 16 9 9 0 6 0 38 Pts 0 0 0 0	Avg 7.0 6.3 Avg 0.0
MICAH P Opponent Charleston Furman Alabama Creighton Fla. Atlantic Connecticut ELIJAH S Opponent Furman Connecticut	PARRI Rd. 1R 2R S16 E8 FF NC AUNI AUNI Rd. 2R NC	Yr.           24           23           23           23           23           23           23           23           23           23           23           23           23           23           23           23           23           23           23	1 1 1 1 1 6 <b>GP</b> 1 0 2 <b>ELL</b>	0 GS 0 0 0 0 0 0 0 0 0 0 0 0 0 0	8 Min 24 21 28 16 21 17 127 127 Min 1	Avg 21.2 Avg 0.5	0-0 FG-FGA 2-5 6-11 2-8 0-6 2-6 0-5 12-41 FG-FGA 0-0 0-0	Pct 400 545 .250 .000 .333 .000 .293 Pct .000 .000	0-0 3FG-FGA 1-2 2-5 2-6 0-5 2-4 0-5 2-4 7-26 3FG-FGA 0-0 0-0 0-0	Pct .500 .400 .333 .000 .000 .000 .000 .000	0-0 FT-FTA 2-2 2-2 2-2 0-0 0-2 0-0 7-10 FT-FTA 0-0 0-0 0-0	Pct 1.000 1.000 .750 .000 .000 .700 Pct .000 .000	0 0 1 2 1 1 1 6 0 0 0 0	0 <b>Def</b> 5 5 6 2 4 2 4 2 24 <b>Def</b> 0 0 0 0	0 <b>Tot</b> 5 6 8 3 30 <b>Tot</b> 0 0 0	Avg 5.0 Avg 0.0	1-0 PF-FO 1-0 3-0 3-0 4-0 2-0 4-0 2-0 17-0 <b>PF-FO</b> 0-0 0-0 0-0 0-0	0 A 0 0 0 0 0 0 3 A 0 0 0 0 0 0 0 0 0 0 0 0 0	0 TO 1 4 1 0 0 0 6 TO 1 0 1	0 Bik 1 0 0 0 0 2 2 Bik 0 0	0 Sti 1 0 0 0 0 0 1 Sti 0 0 0 0	0 Pts 7 16 9 0 6 0 38 Pts 0 0 0	<u>Avg</u> 7.0 6.3 <u>Avg</u>
MICAH P Opponent Charleston Furman Alabama Creighton Fla. Atlantic Connecticut ELIJAH S Opponent Furman Connecticut DARRIOI Opponent Charleston Furman	PARRI Rd. 1R 2R S16 E8 FF NC AUNI Rd. Rd.	Yr.           24           23           23           23           23           23           23           23           23           23           23           23           23           23           23           23           Yr.           23           23           Yr.           23           23           Yr.           23           XMMM	1 1 1 1 1 6 6 <b>GP</b> 2 <b>ELL</b> <b>GP</b>	0 GS 0 0 0 0 0 0 0 0 0 0 0 0 0 0 0 0 0 0	8 Min 24 21 28 16 21 17 127 Min 1 0+ 1 Min	Avg 21.2 Avg 0.5	0-0 FG-FGA 2-5 6-11 2-8 0-6 2-6 0-5 12-41 FG-FGA 0-0 0-0 0-0 FG-FGA	Pct .400 .545 .250 .000 .333 .000 .293 Pct .000 .000 .000	0-0 3FG-FGA 1-2 2-5 2-6 0-5 2-4 0-4 7-26 3FG-FGA 0-0 0-0 0-0 3FG-FGA	Pct .500 .400 .333 .000 .500 .000 .269 Pct .000 .000 .000 .000	0-0 FT-FTA 2-2 2-2 3-7 0-0 0-2 0-0 7-10 FT-FTA 0-0 0-0 0-0 FT-FTA	Pct 1.000 1.000 .000 .000 .000 .000 .000 .000 .000 .000 .000 .000	0 Off 0 1 2 1 1 1 6 0 0 0 0 0 0 0 0 0 0 0 0 0	0 Def 5 6 6 2 4 2 4 2 4 2 4 2 4 0 0 0 0 0 0 Def 4 2	0 Tot 5 6 8 3 3 3 0 0 0 0 0 Tot Tot	Avg 5.0 Avg 0.0	1-0 1-0 3-0 3-0 4-0 2-0 4-0 17-0 PF-FO 0-0 0-0 0-0 PF-FO	0 A 0 0 3 0 0 0 3 A 0 0 0 0 0 A A	0 1 4 1 0 0 6 1 1 0 1 1 TO	0 Bik 1 0 0 0 2 Bik 0 0 0 Bik	0 Sti 0 0 0 0 1 Sti 0 0 0 Sti	0 Pts 7 16 9 0 6 0 38 Pts 0 0 0 Pts	<u>Avg</u> 7.0 6.3 <u>Avg</u> 0.0
MICAH F Opponent Charleston Furman Alabama Creighton Fla. Atlantic Connecticut ELIJAH S Opponent Furman Connecticut DARRIOI Opponent Charleston Furman Alabama	PARR Rd. 1R 2R S16 E8 FF NC AUNI Rd. 2R NC NC NC NC NC NC NC NC NC NC	Yr.         Yr.           23         23           23         23           23         23           DERS         Yr.           23         23           Yr.         23           23         23           Yr.         23           23         23           Yr.         23           23         23	1 1 1 1 1 1 6 <b>GP</b> 2 <b>ELL</b> <b>GP</b> 1 1 1	0 GS 0 0 0 0 0 0 0 0 0 0 0 0 0	8 Min 24 21 28 16 21 17 127 Min 1 0+ 1 Min 23 25 30	Avg 21.2 Avg 0.5	0-0 FG-FGA 2-5 6-11 2-8 0-6 2-6 0-5 12-41 FG-FGA 0-0 0-0 0-0 0-0 FG-FGA 1-7 4-9 9-16	Pct 400 545 250 000 .333 .000 .293 Pct 000 .000 .000 .000 .000 Pct 143 .444 .563	0-0 3FG-FGA 1-2 2-5 2-6 0-5 2-4 0-5 2-4 0-5 3FG-FGA 0-0 0-0 0-0 0-0 3FG-FGA 1-6 3-6 3-5	Pct .500 .400 .333 .000 .500 .269 Pct .000 .000 .000 .000 .000 .000 .000 .000 .000	0-0 FT-FTA 2-2 2-2 2-2 0-0 7-10 7-10 FT-FTA 0-0 0-0 0-0 0-0 0-0 0-0 FT-FTA 2-5 2-2 0-0 0-0 0-0 0-0 0-0 0-0 0-0	Pct 1.000 1.000 .750 .000 .000 .700 Pct .000 .000 .000 .000 .000 .000	0 0 1 2 1 1 6 0 0 0 0 0 0 0 0 0 0 0 0 0	0 Def 5 5 6 2 4 2 24 Def 0 0 0 0 Def 4 2 5 5 5 5 6 2 2 4 2 5 5 6 2 2 4 2 5 5 5 5 6 2 2 4 2 4 5 5 5 5 5 5 5 5 5 5 5 5 5	0 Tot 5 6 8 3 3 3 0 0 0 0 0 0 0 0 0 0 0 0 0	Avg 5.0 Avg 0.0	1-0 1-0 3-0 3-0 4-0 2-0 17-0 <b>PF-FO</b> 0-0 0-0 0-0 <b>PF-FO</b> 3-0 3-0 3-0 1-0	0 A 0 3 0 0 0 3 A 0 0 0 0 0 A 1 2 0	0 TO 1 4 1 0 0 0 6 TO 1 0 1 1 1 1 1 1 1 1 1 1 1 1 1	0 Bik 1 0 0 0 2 Bik 0 0 0 0 0 0 0 0 0 0 0 0 0	0 Stil 1 0 0 0 0 1 Stil 0 0 0 Stil 1 2	0 Pts 7 16 9 0 6 0 38 Pts 0 0 0 Pts 13 21	<u>Avg</u> 7.0 6.3 <u>Avg</u> 0.0
MICAH P Opponent Charleston Furman Alabama Creighton Fla. Atlantic Connecticut ELLIJAH S Opponent Furman Connecticut DARRIO Opponent Charleston Furman Alabama Creighton	PARRI Rd. 1R 2R S16 E8 FF NC CAUNI Rd. 2R NC N TR/ Rd. 1R 2R S16 E8 S16 E8 S16 E8 E8 E8 E8 E8 E8 E8 E8 E8 E8	Yr.           24           23           23           23           23           23           23           23           23           23           23           23           23           Yr.           23	1 1 1 1 6 <b>GP</b> 2 <b>ELL</b> 1 1 1 1 1	0 GS 0 0 0 0 0 0 0 0 0 0 0 0 0	8 Min 24 21 28 16 21 17 127 Min 1 0+ 1 Min 23 25 30 31	Avg 21.2 Avg 0.5	0-0 FG-FGA 2-5 6-11 2-8 0-6 2-6 0-5 12-41 FG-FGA 0-0 0-0 0-0 0-0 FG-FGA 1-7 4-9 9-16 5-14	Pct 400 .545 .250 .000 .333 .000 .293 Pct .000 .000 .000 .000 .000 .000 .000 .0	0-0 3FG-FGA 1-2 2-5 2-6 0-5 2-4 0-4 7-26 3FG-FGA 0-0 0-0 0-0 3FG-FGA 1-6 3-6 3-5 1-4	Pct .500 .400 .333 .000 .500 .000 .269 Pct .000 .000 .000 .000 .000 .000 .000 .000 .000 .000 .000 .000 .000 .000 .000 .269	0-0 FT-FTA 2-2 2-2 2-2 3-7 0-0 0-2 0-0 7-10 FT-FTA 0-0 0-0 0-0 0-0 0-0 FT-FTA 2-5 2-2 0-0 0-0 1-2	Pct 1.000 1.000 .000 .000 .700 .000 .000 .000 .000 .000 .000 .000 .000 .000 .000 .000 .000	0 0 1 2 1 1 6 0 0 0 0 0 0 0 0 0 0 0 1 1 0 0 0 0 0 0 0 0 0 0 0 0 0	0 Def 5 6 2 4 2 24 Def 0 0 0 0 0 Def 4 2 5 4 2 5 5 6 6 6 6 6 6 6 6 6 6 6 6 6	0 <b>Tot</b> 5 6 8 3 3 30 <b>Tot</b> 0 0 0 0 0 <b>Tot</b> 4 2 5 5 5	Avg 5.0 Avg 0.0	1-0 PF-FO 1-0 3-0 3-0 4-0 2-0 4-0 17-0 PF-FO 0-0 0-0 0-0 0-0 PF-FO 3-0 3-0 3-0 3-0 1-0 0-0 0-0 0-0 0-0 0-0 0-0 0	0 A 0 0 3 0 0 0 3 A 0 0 0 0 0 0 0 0 1 1	0 TO 1 4 1 0 0 6 TO 1 0 1 TO 2 1 1 1 1	0 Bik 1 0 0 0 2 Bik 0 0 0 Bik 0 0 0 0 0 0 0 0 0 0 0 0 0	0 Sti 0 0 0 0 0 1 Sti 0 0 0 Sti 1 2 0	0 Pts 7 16 9 0 6 0 38 Pts 0 0 0 0 Pts 5 13 21 12	<u>Avg</u> 7.0 6.3 <u>Avg</u> 0.0
MICAH P Opponent Charleston Furman Alabama Creighton Fla. Atlantic Connecticut ELIJAH S Opponent Furman Connecticut DARRIOI Opponent Charleston Furman Alabama Creighton Fla. Atlantic	PARRI Rd. 1R 2R S16 E8 FF NC C AUNI Rd. 2R NC N TR/ Rd. 1R 2R S16 E8 FF E8 FF	Yr.           24           23           23           23           23           23           23           Yr.           23           23           Yr.           23	1 1 1 1 1 1 6 <b>GP</b> 2 <b>ELL</b> <b>GP</b> 1 1 1	0 GS 0 0 0 0 0 0 0 0 0 0 0 0 0	8 Min 24 21 28 16 21 17 127 Min 1 0+ 1 0+ 23 25 30 31 28	Avg 21.2 Avg 0.5	0-0 FG-FGA 2-5 6-11 2-8 0-6 2-6 0-5 12-41 FG-FGA 0-0 0-0 0-0 0-0 FG-FGA 1-7 4-9 9-16 5-14 2-8	Pct 400 545 250 000 333 293 Pct 000 000 000 000 000 000 000 000 000 0	0-0 3FG-FGA 1-2 2-5 2-6 0-5 2-4 0-4 7-26 3FG-FGA 0-0 0-0 0-0 0-0 3FG-FGA 1-6 3-5 1-4 1-4	Pct .500 .400 .333 .000 .500 .000 .269 Pct .000 .000 .000 .000 .000 .000 .000 .000 .000 .000 .000 .000 .000 .000 .269	0-0 FT-FTA 2-2 2-2 3-7 0-0 0-2 0-0 7-10 FT-FTA 0-0 0-0 0-0 0-0 0-0 FT-FTA 2-5 2-2 0-0 0-0 1-2 0-0 1-2 0-0 1-2 0-0 1-2 0-0 1-2 0-0 1-2 0-0 1-2 0-0 1-2 0-0 1-2 1-2 1-2 1-2 1-2 1-2 1-2 1-2	Pct 1.000 1.000 .750 .000 .000 .700 .000 .000 .000 .000 .000 .000 .000 .000 .500 .000	0 0 1 2 1 1 6 0 0 0 0 0 0 0 0 0 0 0 0 0	0 Def 5 6 2 4 2 24 Def 0 0 0 0 Def 4 2 5 4 2 4 2 4 2 4 2 4 2 4 2 4 2 4 2 4 2 4 2 4 2 4 2 4 2 4 2 4 2 4 2 4 2 4 2 4 2 2 4 2 4 2 4 2 4 2 2 4 2 2 4 2 2 4 2 2 4 2 2 4 2 2 4 2 2 4 2 2 4 2 2 4 2 2 4 2 2 4 2 2 4 2 2 4 2 2 4 2 4 2 2 2 4 2 2 2 4 2 2 2 2 2 2 2 2 2 2 2 2 2	0 Tot 5 6 8 3 3 3 0 0 0 0 0 0 0 0 0 1 0 0 0 0 0 0 0 0 0 0 0 0 0	Avg 5.0 Avg 0.0	1-0 PF-FO 3-0 4-0 2-0 4-0 17-0 PF-FO 0-0 0-0 0-0 0-0 PF-FO 3-0 3-0 3-0 3-0 1-0 0-0 0-0 1-0	0 A 0 3 0 0 0 3 A 0 0 0 0 0 A 1 2 0	0 TO 1 4 1 0 0 6 TO 1 1 1 TO 2 1 1 1 1 1 1	0 Bik 1 0 0 0 2 Bik 0 0 0 Bik 0 0 0 0 0 0 0 0 0 0 0 0 0	0 Sti 0 0 0 0 0 1 Sti 0 0 0 0 1 2 0 1 2 0 1 2 0 1 2 0 1 2 0 1 2 1 1 1 1 1 1 1 1 1 1 1 1 1	0 Pts 7 16 9 0 6 0 38 Pts 0 0 0 0 Pts 5 13 21 12 5	<u>Avg</u> 7.0 6.3 <u>Avg</u> 0.0
MICAH P Opponent Charleston Furman Alabama Creighton Fla. Atlantic Connecticut ELLIJAH S Opponent Furman Connecticut DARRIO Opponent Charleston Furman Alabama Creighton	PARRI Rd. 1R 2R S16 E8 FF NC CAUNI Rd. 2R NC N TR/ Rd. 1R 2R S16 E8 S16 E8 S16 E8 E8 E8 E8 E8 E8 E8 E8 E8 E8	Yr.           24           23           23           23           23           23           23           23           23           23           23           23           23           Yr.           23	1 1 1 1 6 <b>GP</b> 2 <b>ELL</b> 1 1 1 1 1 1	0 GS 0 0 0 0 0 0 0 0 0 0 0 0 0	8 Min 24 21 28 16 21 17 127 Min 1 0+ 1 0+ 1 0+ 23 25 30 31 28 29	Avg 21.2 Avg 0.5 Avg	0-0 FG-FGA 2-5 6-11 2-8 0-6 2-6 0-5 12-41 FG-FGA 0-0 0-0 0-0 0-0 FG-FGA 1-7 4-9 9-16 5-14 2-8 5-11	Pct 400 545 250 000 333 000 293 Pct 000 000 000 000 000 000 000 000 000 0	0-0 3FG-FGA 1-2 2-5 2-4 0-4 7-26 3FG-FGA 0-0 0-0 0-0 3FG-FGA 1-6 3-6 3-5 1-4 1-4 1-4 1-3	Pct .500 .400 .333 .000 .500 .000 .269 Pct .000 .000 .000 .000 .000 .000 .000 .000 .000 .000 .000 .000 .000 .000 .000 .000 .500 .000 .500 .500 .500 .500 .500 .500 .500 .500 .500 .500 .500 .500 .500 .500 .000 .500 .500 .000 .500 .000 .500 .000 .500 .000 .500 .000 .250 .333	0-0 FT-FTA 2-2 2-2 2-2 2-2 0-0 7-10 FT-FTA 0-0 0-0 0-0 0-0 0-0 FT-FTA 2-5 2-2 0-0 1-2 0-0 0-2 0-0 2-2 0-0 0-2 0-0 2-2 0-0 0-2 0-0 0-2 0-0 0-2 0-0 0-2 0-0 0-2 0-0 0-2 0-0 0-2 0-0 0-2 0-0 0-2 0-0 0-2 0-0 0-0	Pct 1.000 1.000 .750 .000 .000 .700 Pct .400 1.000 .000	0 Off 0 1 2 1 1 1 6 0 0 0 0 0 0 0 0 0 0 0 0 1 1 1 1 1 1 1 1 1 1 1 1 1	0 Def 5 5 6 2 4 2 2 4 2 2 4 0 0 0 0 0 0 0 0 0 0 0 0 0	0 Tot 5 6 8 3 3 3 0 0 0 0 0 0 0 0 0 0 0 0 0	Avg 5.0 0.0 Avg	1-0 1-0 3-0 4-0 2-0 4-0 17-0 <b>PF-FO</b> 0-0 0-0 0-0 <b>PF-FO</b> 3-0 3-0 3-0 1-0 0-0 0-1-0 3-0 3-0	0 A 0 0 3 0 0 0 0 0 0 0 0 0 0 0 0 0	0 TO 1 4 1 0 0 0 0 6 TO 1 0 1 0 1 1 0 1 1 0 1 1 0 1 1 1 2 1 1 2 1 1 2 1 1 2 1 1 2 1 1 1 1 1 1 1 1 1 1 1 1 1	0 Bik 1 1 0 0 0 2 Bik 0 0 0 0 0 0 0 0 0 0 0 0 0	0 Sti 1 0 0 0 0 1 Sti 0 0 0 Sti 0 0 1 2 0 1 2 0 1 3	0 Pts 7 16 9 0 6 0 38 Pts 0 0 0 0 Pts 5 13 21 12 5 13	Avg 7.0 6.3 Avg 0.0
MICAH P Opponent Charleston Furman Alabama Creighton Fla. Atlantic Connecticut ELIJAH S Opponent Furman Connecticut DARRIO Opponent Charleston Furman Alabama Creighton Fla. Atlantic Connecticut	PARRI Rd. IR 2R S16 E8 FF NC AUNI Rd. 2R NC N TR/ Rd. 1R 2R S16 E8 FF NC	SH           24           23           23           23           23           23           23           23           Yr.           23           Yr.           23           23           Yr.           23           23           Yr.           23	1 1 1 1 6 <b>GP</b> 2 <b>ELL</b> 1 1 1 1 1	0 GS 0 0 0 0 0 0 0 0 0 0 0 0 0	8 Min 24 21 28 16 21 17 127 Min 1 0+ 1 0+ 23 25 30 31 28	Avg 21.2 Avg 0.5	0-0 FG-FGA 2-5 6-11 2-8 0-6 2-6 0-5 12-41 FG-FGA 0-0 0-0 0-0 0-0 FG-FGA 1-7 4-9 9-16 5-14 2-8	Pct 400 545 250 000 333 293 Pct 000 000 000 000 000 000 000 000 000 0	0-0 3FG-FGA 1-2 2-5 2-6 0-5 2-4 0-4 7-26 3FG-FGA 0-0 0-0 0-0 0-0 3FG-FGA 1-6 3-5 1-4 1-4	Pct .500 .400 .333 .000 .500 .000 .269 Pct .000 .000 .000 .000 .000 .000 .000 .000 .000 .000 .000 .000 .000 .000 .269	0-0 FT-FTA 2-2 2-2 3-7 0-0 0-2 0-0 7-10 FT-FTA 0-0 0-0 0-0 0-0 0-0 FT-FTA 2-5 2-2 0-0 0-0 1-2 0-0 1-2 0-0 1-2 0-0 1-2 0-0 1-2 0-0 1-2 0-0 1-2 0-0 1-2 0-0 1-2 1-2 1-2 1-2 1-2 1-2 1-2 1-2	Pct 1.000 1.000 .750 .000 .000 .700 .000 .000 .000 .000 .000 .000 .000 .000 .500 .000	0 0 1 2 1 1 6 0 0 0 0 0 0 0 0 0 0 0 1 1 0 0 0 0 0 0 0 0 0 0 0 0 0	0 Def 5 6 2 4 2 24 Def 0 0 0 0 Def 4 2 5 4 2 4 2 4 2 4 2 4 2 4 2 4 2 4 2 4 2 4 2 4 2 4 2 4 2 4 2 4 2 4 2 4 2 4 2 4 2 2 4 2 4 2 4 2 4 2 2 2 4 2 2 4 2 2 4 2 2 4 2 2 4 2 2 4 2 2 4 2 2 4 2 2 2 4 2 2 2 4 2 2 2 4 2 2 2 2 2 2 2 2 2 2 2 2 2	0 Tot 5 6 8 3 3 3 0 0 0 0 0 0 0 0 0 1 0 0 0 0 0 0 0 0 0 0 0 0 0	Avg 5.0 Avg 0.0	1-0 PF-FO 3-0 4-0 2-0 4-0 17-0 PF-FO 0-0 0-0 0-0 0-0 PF-FO 3-0 3-0 3-0 3-0 1-0 0-0 0-0 1-0	0 A 0 0 3 0 0 0 3 A 0 0 0 0 0 0 0 0 1 1	0 TO 1 4 1 0 0 6 TO 1 1 1 TO 2 1 1 1 1 1 1	0 Bik 1 0 0 0 2 Bik 0 0 0 Bik 0 0 0 0 0 0 0 0 0 0 0 0 0	0 Sti 0 0 0 0 0 1 Sti 0 0 0 0 1 2 0 1 2 0 1 2 0 1 2 0 1 2 0 1 2 1 1 1 1 1 1 1 1 1 1 1 1 1	0 Pts 7 16 9 0 6 0 38 Pts 0 0 0 0 Pts 5 13 21 12 5	<u>Avg</u> 7.0 6.3 <u>Avg</u> 0.0
MICAH P Opponent Charleston Furman Alabama Creighton Fla. Atlantic Connecticut ELIJAH S Opponent Furman Connecticut DARRIOI Opponent Charleston Furman Alabama Creighton Fla. Atlantic	PARRI Rd. IR 2R S16 E8 FF NC AUNI Rd. 2R NC N TR/ Rd. 1R 2R S16 E8 FF NC	SH           24           23           23           23           23           23           23           23           Yr.           23           Yr.           23           23           Yr.           23           23           Yr.           23	1 1 1 1 6 <b>GP</b> 2 <b>ELL</b> <b>GP</b> 1 1 1 1 1 1	0 GS 0 0 0 0 0 0 0 0 0 0 0 0 0	8 Min 24 21 28 16 21 17 127 Min 1 0+ 1 0+ 1 0+ 23 25 30 31 28 29	Avg 21.2 Avg 0.5 Avg	0-0 FG-FGA 2-5 6-11 2-8 0-6 2-6 0-5 12-41 FG-FGA 0-0 0-0 0-0 0-0 FG-FGA 1-7 4-9 9-16 5-14 2-8 5-11	Pct 400 545 250 000 333 000 293 Pct 000 000 000 000 000 000 000 000 000 0	0-0 3FG-FGA 1-2 2-5 2-4 0-4 7-26 3FG-FGA 0-0 0-0 0-0 3FG-FGA 1-6 3-6 3-5 1-4 1-4 1-4 1-3	Pct .500 .400 .333 .000 .500 .000 .269 Pct .000 .000 .000 .000 .000 .000 .000 .000 .000 .000 .000 .000 .000 .000 .000 .000 .500 .000 .500 .500 .500 .500 .500 .500 .500 .500 .500 .500 .500 .500 .500 .500 .000 .500 .500 .000 .500 .000 .500 .000 .500 .000 .500 .000 .250 .333	0-0 FT-FTA 2-2 2-2 2-2 2-2 0-0 7-10 FT-FTA 0-0 0-0 0-0 0-0 0-0 FT-FTA 2-5 2-2 0-0 1-2 0-0 0-2 0-0 2-2 0-0 0-2 0-0 2-2 0-0 0-2 0-0 0-2 0-0 0-2 0-0 0-2 0-0 0-2 0-0 0-2 0-0 0-2 0-0 0-2 0-0 0-2 0-0 0-2 0-0 0-0	Pct 1.000 1.000 .750 .000 .000 .700 Pct .400 1.000 .000	0 Off 0 1 2 1 1 1 6 0 0 0 0 0 0 0 0 0 0 0 0 1 1 1 1 1 1 1 1 1 1 1 1 1	0 Def 5 5 6 2 4 2 2 4 2 2 4 0 0 0 0 0 0 0 0 0 0 0 0 0	0 Tot 5 6 8 3 3 3 0 0 0 0 0 0 0 0 0 0 0 0 0	Avg 5.0 0.0 Avg	1-0 1-0 3-0 4-0 2-0 4-0 17-0 <b>PF-FO</b> 0-0 0-0 0-0 <b>PF-FO</b> 3-0 3-0 3-0 1-0 0-0 0-1-0 3-0 3-0	0 A 0 0 3 0 0 0 0 0 0 0 0 0 0 0 0 0	0 TO 1 4 1 0 0 0 0 6 TO 1 0 1 0 1 1 0 1 1 0 1 1 0 1 1 1 2 1 1 2 1 1 2 1 1 2 1 1 2 1 1 1 1 1 1 1 1 1 1 1 1 1	0 Bik 1 1 0 0 0 2 Bik 0 0 0 0 0 0 0 0 0 0 0 0 0	0 Sti 1 0 0 0 0 1 Sti 0 0 0 Sti 0 0 1 2 0 1 2 0 1 3	0 Pts 7 16 9 0 6 0 38 Pts 0 0 0 0 Pts 5 13 21 12 5 13	Avg 7.0 6.3 Avg 0.0
MICAH P Opponent Charleston Furman Alabama Creighton Fla. Atlantic Connecticut ELIJAH S Opponent Furman Connecticut DARRIO Opponent Charleston Furman Alabama Creighton Fla. Atlantic Connecticut	PARRI Rd. IR 2R S16 E8 FF NC AUNI Rd. 2R NC N TR/ Rd. 1R 2R S16 E8 FF NC	SH           24           23           23           23           23           23           23           23           Yr.           23           Yr.           23           23           Yr.           23           23           Yr.           23	1 1 1 1 6 <b>GP</b> 2 <b>ELL</b> <b>GP</b> 1 1 1 1 1 1	0 GS 0 0 0 0 0 0 0 0 0 0 0 0 0	8 Min 24 21 28 16 21 17 127 Min 1 0+ 1 0+ 1 0+ 23 25 30 31 28 29	21.2 	0-0 FG-FGA 2-5 6-11 2-8 0-6 2-6 0-5 12-41 FG-FGA 0-0 0-0 0-0 0-0 FG-FGA 1-7 4-9 9-16 5-14 2-8 5-11	Pct 400 545 250 000 333 000 293 Pct 000 000 000 000 000 000 000 000 000 0	0-0 3FG-FGA 1-2 2-5 2-4 0-4 7-26 3FG-FGA 0-0 0-0 0-0 3FG-FGA 1-6 3-6 3-5 1-4 1-4 1-4 1-3	Pct .500 .400 .333 .000 .500 .000 .269 Pct .000 .000 .000 .000 .000 .000 .000 .000 .000 .000 .000 .000 .000 .000 .000 .000 .500 .000 .500 .500 .500 .500 .500 .500 .500 .500 .500 .500 .500 .500 .500 .500 .000 .500 .500 .000 .500 .000 .500 .000 .500 .000 .500 .000 .250 .333	0-0 FT-FTA 2-2 2-2 2-2 2-2 0-0 7-10 FT-FTA 0-0 0-0 0-0 0-0 0-0 FT-FTA 2-5 2-2 0-0 1-2 0-0 0-2 0-0 2-2 0-0 0-2 0-0 2-2 0-0 0-2 0-0 0-2 0-0 0-2 0-0 0-2 0-0 0-2 0-0 0-2 0-0 0-2 0-0 0-2 0-0 0-2 0-0 0-2 0-0 0-0	Pct 1.000 1.000 .750 .000 .000 .700 Pct .400 1.000 .000	0 Off 0 1 2 1 1 1 6 0 0 0 0 0 0 0 0 0 0 0 0 1 1 1 1 1 1 1 1 1 1 1 1 1	0 Def 5 5 6 2 4 2 2 4 2 2 4 0 0 0 0 0 0 0 0 0 0 0 0 0	0 Tot 5 6 8 3 3 3 0 0 0 0 0 0 0 0 0 0 0 0 0		1-0 1-0 3-0 4-0 2-0 4-0 17-0 <b>PF-FO</b> 0-0 0-0 0-0 <b>PF-FO</b> 3-0 3-0 3-0 1-0 0-0 0-1-0 3-0 3-0	0 A 0 0 3 0 0 0 0 0 0 0 0 0 0 0 0 0	0 TO 1 4 1 0 0 0 0 6 TO 1 0 1 0 1 1 0 1 1 0 1 1 0 1 1 1 2 1 1 2 1 1 2 1 1 2 1 1 2 1 1 1 1 1 1 1 1 1 1 1 1 1	0 Bik 1 1 0 0 0 2 Bik 0 0 0 0 0 0 0 0 0 0 0 0 0	0 Sti 1 0 0 0 0 1 Sti 0 0 0 Sti 0 0 1 2 0 1 2 0 1 3	0 Pts 7 16 9 0 6 0 38 Pts 0 0 0 0 Pts 5 13 21 12 5 13	Avg 7.0 6.3 Avg 0.0
MICAH F Opponent Charleston Furman Alabama Creighton Fla. Atlantic Connecticut ELIJAH S Opponent Furman Connecticut DARRIOI Opponent Charleston Furman Alabama Creighton Fla. Atlantic Connecticut	2ARRI Rd. IR 2R S16 E8 FF NC AUNI Rd. 2R NC N TR/ Rd. 1R 2R S16 E8 FF NC XTR/ Rd. 1R 2R NC XTR/ Rd. 1R 2R XC XC XC XC XC XC XC XC XC XC	SH           Yr.           24           23           23           23           23           Pr.           23           Yr.           23           Yr.           23           23           Yr.           23	1 1 1 1 1 6 <b>GP</b> 2 <b>ELL</b> 1 1 1 1 1 1 1 6	0 GS 0 0 0 0 0 0 0 0 0 0 0 0 0	8 Min 24 21 28 16 21 17 127 Min 1 0+ 1 Min 23 30 31 28 29 166	21.2 	0-0 FG-FGA 2-5 6-11 2-8 0-6 2-6 0-5 12-41 FG-FGA 0-0 0-0 0-0 0-0 0-0 0-0 FG-FGA 1-7 4-9 9-16 5-14 2-8 5-11 26-65	Pct 400 545 250 000 333 000 293 Pct 000 000 000 000 000 000 000 000 000 0	0-0 3FG-FGA 1-2 2-5 2-6 0-5 2-4 0-4 7-26 3FG-FGA 0-0 0-0 0-0 3FG-FGA 1-6 3-6 3-5 1-4 1-3 10-28 3FG-FGA 0-0 0-0 0-0 0-0 0-0 0-0 0-0 0-	Pct .500 .400 .333 .000 .500 .000 .269 Pct .000 .000 .000 .000 .000 .000 .000 .000 .000 .000 .000 .000 .000 .000 .000 .000 .000 .500 .000 .500 .000 .500 .000 .500 .000 .500 .000 .500 .000 .500 .000 .500 .000 .000 .500 .055 .0555 .055 .0555 .0555 .0555 .0555 .0555 .0555 .0555 .0555	0-0 FT-FTA 2-2 2-2 3-7 0-0 0-2 0-0 7-10 FT-FTA 0-0 0-0 0-0 FT-FTA 2-5 2-2 0-0 0-0 1-2 0-0 1-2 0-0 1-2 0-0 1-2 0-0 1-2 0-0 1-2 1-2 1-2 1-2 1-2 1-2 1-2 1-2	Pct 1.000 1.000 .750 .000	0 0 1 2 1 1 6 0 0 0 0 0 0 0 0 0 0 1 1 3 3	0 Def 5 5 6 2 4 2 24 Def 0 0 0 0 0 Def 4 2 5 4 2 2 19	0 Tot 5 6 8 3 3 3 0 0 0 0 0 0 0 0 0 0 0 0 0		1-0 1-0 3-0 3-0 4-0 2-0 17-0 <b>PF-FO</b> 0-0 0-0 0-0 <b>PF-FO</b> 3-0 3-0 3-0 3-0 1-0 0-0 1-0 1-0 1-0 1-0	0 A 0 3 0 0 0 3 A 0 0 0 0 A 1 2 0 1 5	0 TO 1 4 1 0 0 6 TO 1 0 1 1 1 1 2 9	0 Bik 1 1 0 0 2 Bik 0 0 0 0 0 0 0 0 0 0 0 0 0	0 Sti 1 0 0 0 0 1 Sti 0 0 0 0 Sti 1 2 0 1 2 0 1 3 7	0 Pts 7 16 9 0 6 0 0 0 0 0 0 0 0 0 0 0 0 0	Avg 7.0 6.3 Avg 0.0 Avg
MICAH P Opponent Charleston Furman Alabama Creighton Fla. Atlantic Connecticut ELIJAH S Opponent Furman Connecticut DARRIO Opponent Charleston Furman Alabama Creighton Fla. Atlantic Connecticut REESE W Opponent Drake Kansas	PARRI Rd. 1R 2R S16 E8 FF NC AUNI Rd. 2R NC NTR/ Rd. 1R 2R S16 E8 FF NC ATER Rd. 1R 2R 1R 2R 1R 2R 1R 2R 18 18 18 18 18 18 18 18 18 18	SH           Yr.           24           23           23           23           23           23           Yr.           23           Yr.           23           Yr.           23           Yr.           23           23           Yr.           23	1 1 1 1 1 6 <b>GP</b> 1 1 1 1 1 1 1 1 1 1 1 1 1 1 1 1 1 1 1	0 GS 0 0 0 0 0 0 0 0 0 0 0 0 0	8 Min 24 21 28 16 21 17 127 Min 1 0+ 1 0+ 1 0+ 23 25 30 31 28 29 166 Min 1 4	21.2 	0-0 FG-FGA 2-5 6-11 2-8 0-6 2-6 0-5 12-41 FG-FGA 0-0 0-0 0-0 0-0 0-0 FG-FGA 5-11 26-65 FG-FGA 0-1 0-0	Pct 400 545 250 000 333 000 293 Pct 000 000 000 000 000 000 000 000 000 0	0-0 3FG-FGA 1-2 2-5 2-6 0-5 2-4 0-4 7-26 3FG-FGA 0-0 0-0 0-0 0-0 3FG-FGA 1-6 3-6 3-5 1-6 3-5 3-5 1-4 1-2 3-5 3-5 3-5 3-5 3-5 3-5 3-5 3-5	Pct .500 .400 .333 .000 .500 .000 .269 Pct .000 .000 .000 .000 .000 .000 .000 .000 .000 .000 .000 .000 .000 .000 .000 .000 .000 .500 .000 .500 .000 .500 .000 .500 .000 .500 .000 .500 .000 .500 .000 .500 .000 .000 .500 .055 .0555 .055 .0555 .0555 .0555 .0555 .0555 .0555 .0555 .0555	0-0 FT-FTA 2-2 2-2 3-7 0-0 0-2 0-0 7-10 FT-FTA 0-0 0-0 0-0 0-0 FT-FTA 2-5 2-2 0-0 0-0 2-2 7-11 FT-FTA FT-FTA 0-0 0-0 0-0 0-0 0-0 0-0 0-0 0-	Pct 1.000 1.000 .750 .000	0 Off 0 1 2 1 1 1 6 0 0 0 0 0 0 0 0 0 0 0 0 0	0 Def 5 5 6 2 4 2 4 2 2 4 0 0 0 0 0 0 0 0 0 0 0 0 0	0 Tot 5 6 8 3 3 3 0 Tot 0 0 0 0 0 0 0 0 0 0 0 0 0		1-0 1-0 3-0 4-0 2-0 4-0 17-0 <b>PF-FO</b> 0-0 0-0 0-0 <b>PF-FO</b> 3-0 3-0 3-0 1-0 0-0 0-0 0-0 <b>PF-FO</b> 9-0 1-0 3-0 1-0 1-0 3-0 1-0 3-0 1-0 3-0 1-0 3-0 1-0 3-0 1-0 3-0 1-0 3-0 1-0 3-0 1-0 3-0 1-0 3-0 1-0 3-0 1-0 3-0 1-0 3-0 1-0 3-0 1-0 3-0 1-0 3-0 1-0 1-0 1-0 1-0 1-0 1-0 1-0 1	0 A 0 0 3 0 0 0 0 0 0 A 1 2 0 0 1 5 A 0 0 0 0 0 0 0 0 0 0 0 0 0	0 TO 1 4 1 0 0 0 0 0 1 1 0 1 1 1 2 1 1 2 9 TO 0 0 0 0 0 0 0 0 0 0 0 0 0	0 Bik 1 1 0 0 0 2 Bik 0 0 0 0 0 0 0 0 0 0 0 0 0	0 Sti 1 0 0 0 0 0 1 Sti 0 0 1 2 0 1 3 7 Sti 0 0 0 0 0 0 0 0 0 0 0 0 0	0 Pts 7 16 9 0 6 0 38 Pts 0 0 0 0 Pts 5 13 21 12 5 13 21 12 5 13 69 Pts 0 0 0 0 0 0 0 0 0 0 0 0 0	Avg 7.0 6.3 Avg 0.0 Avg
MICAH F Opponent Charleston Furman Alabama Creighton Fla. Atlantic Connecticut ELIJAH S Opponent Furman Connecticut DARRIO Opponent Charleston Furman Alabama Creighton Fla. Atlantic Connecticut MEESE W Opponent Drake Kansas Oregon	PARRI Rd. IR 2R S16 E8 FF NC AUNI Rd. 2R NC N TR/ Rd. 1R 2R S16 E8 FF NC N TR/ Rd. 1R 2R S16 (ATER Rd. 2R S16 S16 S16 S16 S16 S16 S16 S16	SH           Yr.           24           23           24	1 1 1 1 1 6 <b>GP</b> 1 1 1 1 1 1 1 1 1 1 1 1 1 1 1 1 1 1 1	0 GS 0 0 0 0 0 0 0 0 0 0 0 0 0	8 Min 24 21 28 16 21 17 127 Min 1 0+ 1 0+ 1 0+ 1 0+ 1 0+ 1 6 30 31 28 29 166 Min 1 4 1 4 1 4 1 4 1 4 1 1 1 1 1 1 1 1 1 1 1 1 1	21.2 	0-0 FG-FGA 2-5 6-11 2-8 0-6 2-6 0-5 12-41 FG-FGA 0-0 0-0 0-0 0-0 0-0 FG-FGA 1-7 4-9 9-16 5-14 2-8 5-11 26-65 FG-FGA 0-1 0-0 0-0 0-0 0-0 0-0 0-0 0-0	Pct 400 545 250 000 333 000 293 Pct 000 000 000 000 000 000 000 000 000 0	0-0 3FG-FGA 1-2 2-5 2-6 0-5 2-4 0-4 7-26 3FG-FGA 0-0 0-0 0-0 0-0 3FG-FGA 1-6 3-6 3-5 1-4 1-3 10-28 3FG-FGA 0-0 0-0 0-0 0-0 0-0 0-0 0-0 0-	Pct .500 .400 .333 .000 .500 .000 .269 Pct .000 .000 .000 .000 .000 .000 .000 .000 .000 .000 .000 .000 .000 .000 .000 .000 .000 .500 .000 .500 .000 .500 .000 .500 .000 .500 .000 .500 .000 .500 .000 .500 .000 .000 .500 .055 .0555 .055 .0555 .0555 .0555 .0555 .0555 .0555 .0555 .0555	0-0 FT-FTA 2-2 3-7 0-0 0-2 0-0 7-10 FT-FTA 0-0 0-0 0-0 0-0 FT-FTA 2-5 2-2 0-0 0-0 0-0 1-2 0-0 0-0 1-2 2-5 2-2 2-2 2-2 0-0 0-0 0-0 0-0 0-0	Pct 1.000 1.000 .750 .000	0 0 1 2 1 1 6 0 0 0 0 0 0 0 0 0 0 0 0 0	0 Def 5 5 6 2 4 2 24 Def 0 0 0 0 0 0 0 0 0 0 0 0 0	0 Tot 5 6 8 3 3 3 0 0 0 0 0 0 0 0 0 0 0 0 0		1-0 1-0 1-0 3-0 3-0 4-0 2-0 17-0 <b>PF-FO</b> 0-0 0-0 <b>PF-FO</b> 3-0 1-0 0-0 1-0 0-0 1-0 0-0 1-0 0-0 1-0 0-0 1-0 0-0 1-0 0-0 1-0 0-0 0	0 A 0 0 3 0 0 0 0 0 0 0 0 0 0 0 0 0	0 TO 1 4 1 0 0 6 TO 1 1 1 1 2 1 1 1 2 9 9 TO 0 0 0 0 0 0 0 0 0 0 0 0 0	0 Blk 1 1 0 0 0 2 Blk 0 0 0 0 0 0 0 0 0 0 0 0 0	0 Stil 1 0 0 0 0 0 1 Stil 0 0 0 Stil 1 2 0 1 2 0 1 3 7 Stil 0 0 0 0 0 0 0 0 0 0 0 0 0	0 Pts 7 16 9 0 6 0 38 Pts 0 0 0 0 Pts 13 21 12 5 13 21 12 5 13 69 Pts 0 0 0 0 0 0 0 0 0 0 0 0 0	Avg 7.0 6.3 Avg 0.0 Avg
MICAH F Opponent Charleston Furman Alabama Creighton Fla. Atlantic Connecticut ELIJAH S Opponent Furman Connecticut DARRIOI Opponent Charleston Furman Connecticut Mathema Creighton Fla. Atlantic Connecticut REESE W Opponent Drake Kansas Oregon Miami	PARRI Rd. IR 2R S16 E8 FF NC AUNI Rd. 2R NC N TR/ Rd. 2R S16 E8 FF NC N TR/ Rd. 1R 2R S16 E8 S16 E8 FF NC NC N C S16 E8 FF NC NC S16 E8 FF NC NC S16 E8 FF S16 E8 FF S16 E8 FF S16 E8 FF S16 E8 FF S16 E8 FF S16 E8 FF S16 E8 FF S16 E8 FF S16 E8 FF S16 E8 S16 S16 S16 S16 S16 S16 S16 S16	SH           Yr.           24           23           24           25	1 1 1 1 1 6 <b>GP</b> 1 1 1 1 1 1 1 1 1 1 1 1 1 1 1 1 1 1 1	0 GS 0 0 0 0 0 0 0 0 0 0 0 0 0	8 Min 24 21 28 16 21 17 127 Min 1 0+ 1 0+ 1 23 25 30 31 28 29 166 Min 1 4 1 28 29 166 21 21 28 29 166 21 28 29 29 29 20 20 20 20 20 20 20 20 20 20	21.2 	0-0 FG-FGA 2-5 6-11 2-8 0-6 2-6 0-5 12-41 FG-FGA 0-0 0-0 0-0 0-0 0-0 0-0 0-0 0-	Pct 400 545 250 000 333 000 293 Pct 000 000 000 000 000 000 000 000 000 0	0-0 3FG-FGA 1-2 2-5 2-6 0-5 2-4 0-4 7-26 3FG-FGA 0-0 0-0 0-0 3FG-FGA 1-6 3-6 3-5 1-4 1-4 1-3 10-28 3FG-FGA 0-0 0-0 0-0 2-2	Pct .500 .400 .333 .000 .500 .000 .269 Pct .000 .000 .000 .000 .000 .000 .000 .000 .000 .000 .000 .000 .000 .000 .000 .000 .000 .500 .000 .500 .000 .500 .000 .500 .000 .500 .000 .500 .000 .500 .000 .500 .000 .000 .500 .055 .0555 .055 .0555 .0555 .0555 .0555 .0555 .0555 .0555 .0555	0-0 FT-FTA 2-2 2-2 3-7 0-0 0-2 0-0 7-10 FT-FTA 0-0 0-0 0-0 FT-FTA 2-5 2-2 0-0 0-0 1-2 0-0 1-2 0-0 1-2 0-0 1-2 0-0 1-2 0-0 0-0 1-2 1-2 1-2 1-2 1-2 1-2 1-2 1-2	Pct 1.000 1.000 .750 .000	0 Off 0 1 2 1 1 1 6 0 0 0 0 0 0 0 0 0 0 0 0 0	0 Def 5 5 6 2 4 2 24 Def 0 0 0 0 0 0 0 0 0 0 0 0 0	0 Tot 5 6 8 3 3 3 0 0 0 0 0 0 0 0 0 0 0 0 0		1-0 PF-FO 1-0 3-0 3-0 4-0 2-0 4-0 2-0 4-0 0-0 0-0 0-0 0-0 0-0 0-0 0	0 A 0 0 3 0 0 0 0 0 0 A 1 2 0 1 5 A 0 0 0 1 5 A	0 TO 1 4 1 0 0 6 TO 1 1 1 1 1 2 9 TO 0 0 0 0 2 1 1 1 2 9 TO 0 0 0 0 2 1 1 1 1 1 1 1 1 1 1 1 1 1	0 Bik 1 1 0 0 0 2 Bik 0 0 0 0 0 0 0 0 0 0 0 0 0	0 Sti 0 0 0 0 0 1 Sti 0 0 0 0 Sti 2 0 1 2 0 1 2 0 1 2 0 1 2 0 0 0 0 0 0 0 0 0 0 0 0 0	0 Pts 7 16 9 0 38 Pts 0 0 0 0 Pts 5 13 21 12 5 13 21 12 5 13 69 Pts 0 0 0 16 16 16 16 16 16 16 16 16 16	Avg 7.0 6.3 Avg 0.0 Avg
MICAH F Opponent Charleston Furman Alabama Creighton Fla. Atlantic Connecticut ELIJAH S Opponent Furman Connecticut DARRIO Opponent Charleston Furman Alabama Creighton Fla. Atlantic Connecticut MEESE W Opponent Drake Kansas Oregon	PARRI Rd. IR 2R S16 E8 FF NC AUNI Rd. 2R NC N TR/ Rd. 2R S16 E8 FF NC N TR/ Rd. 1R 2R S16 E8 S16 E8 FF NC NC N C S16 E8 FF NC NC S16 E8 FF NC NC S16 E8 FF S16 E8 FF S16 E8 FF S16 E8 FF S16 E8 FF S16 E8 FF S16 E8 FF S16 E8 FF S16 E8 FF S16 E8 FF S16 E8 S16 S16 S16 S16 S16 S16 S16 S16	SH           Yr.           24           23           24	1 1 1 1 1 6 <b>GP</b> 1 1 1 1 1 1 1 1 1 1 1 1 1 1 1 1 1 1 1	0 GS 0 0 0 0 0 0 0 0 0 0 0 0 0	8 Min 24 21 28 16 21 17 127 Min 1 0+ 1 0+ 1 0+ 1 0+ 1 0+ 1 6 30 31 28 29 166 Min 1 4 1 4 1 4 1 4 1 4 1 1 1 1 1 1 1 1 1 1 1 1 1	21.2 	0-0 FG-FGA 2-5 6-11 2-8 0-6 2-6 0-5 12-41 FG-FGA 0-0 0-0 0-0 0-0 0-0 FG-FGA 1-7 4-9 9-16 5-14 2-8 5-11 26-65 FG-FGA 0-1 0-0 0-0 0-0 0-0 0-0 0-0 0-0	Pct 400 545 250 000 333 000 293 Pct 000 000 000 000 000 000 000 000 000 0	0-0 3FG-FGA 1-2 2-5 2-6 0-5 2-4 0-5 2-4 0-5 2-4 0-5 3FG-FGA 0-0 0-0 0-0 0-0 0-0 0-0 0-0 0-	Pct .500 .400 .333 .000 .500 .000 .269 Pct .000 .000 .000 .000 .000 .000 .000 .000 .000 .000 .000 .000 .000 .000 .000 .000 .000 .500 .000 .500 .000 .500 .000 .500 .000 .500 .000 .500 .000 .500 .000 .500 .000 .000 .500 .055 .0555 .055 .0555 .0555 .0555 .0555 .0555 .0555 .0555 .0555	0-0 FT-FTA 2-2 3-7 0-0 0-2 0-0 7-10 FT-FTA 0-0 0-0 0-0 0-0 FT-FTA 2-5 2-2 0-0 0-0 0-0 1-2 0-0 0-0 1-2 2-5 2-2 2-2 2-2 0-0 0-0 0-0 0-0 0-0	Pct 1.000 1.000 .750 .000	0 0 1 2 1 1 6 0 0 0 0 0 0 0 0 0 0 0 0 0	0 Def 5 5 6 2 4 2 24 Def 0 0 0 0 0 0 0 0 0 0 0 0 0	0 Tot 5 6 8 3 3 3 0 0 0 0 0 0 0 0 0 0 0 0 0		1-0 1-0 1-0 3-0 3-0 4-0 2-0 17-0 <b>PF-FO</b> 0-0 0-0 <b>PF-FO</b> 3-0 1-0 0-0 1-0 0-0 1-0 0-0 1-0 0-0 1-0 0-0 1-0 0-0 1-0 0-0 1-0 0-0 0	0 A 0 0 3 0 0 0 0 0 0 0 0 0 0 0 0 0	0 TO 1 4 1 0 0 6 TO 1 1 1 1 2 1 1 1 2 9 9 TO 0 0 0 0 0 0 0 0 0 0 0 0 0	0 Blk 1 1 0 0 0 2 Blk 0 0 0 0 0 0 0 0 0 0 0 0 0	0 Stil 1 0 0 0 0 0 1 Stil 0 0 0 Stil 1 2 0 1 2 0 1 3 7 Stil 0 0 0 0 0 0 0 0 0 0 0 0 0	0 Pts 7 16 9 0 6 0 38 Pts 0 0 0 0 Pts 13 21 12 5 13 21 12 5 13 69 Pts 0 0 0 0 0 0 0 0 0 0 0 0 0	Avg 7.0 6.3 Avg 0.0 Avg

Manutation		T
Mountain	west	<u>Tournament</u>

<u>Mounta</u>	in W	<u>est lourname</u>	<u>ent</u>		
<b>2000   Seed:</b> # Quarters	# <b>8</b> M.9	Las Vegas, Nev. (TM)	(#1) UNLV	L	72-77
<b>2001   Seed:</b> # Quarters	# <b>7</b> M.8	Las Vegas, Nev. (TM)	(#3) Wyoming	L	58-73
		ntain West Champion			
Quarters	M.7 M.8	Las Vegas, Nev. (TM)	(#4) BYU (#1) Weaming	W	62-51
Semis Champ	M.8 M.9	Las Vegas, Nev. (TM) Las Vegas, Nev. (TM)	(#1) Wyoming (#3) UNLV	W	70-69 78-75
chump		Lus rogus, non (im)			
2003   Seed: # Quarters	# <b>5</b> M.13	Las Vegas, Nev. (TM)	(#4) UNLV	L	67-83
2004   Seed: #					
Quarters	M.11	Denver, Colo. (PC)	(#3) Utah	L	69-75
2005   Seed: #	#6				
Quarters	M.10	Denver, Colo. (PC)	(#3) Air Force	W	73-68
Semis	M.11	Denver, Colo. (PC)	(#2) New Mexico	L	67-77
2006   Carded	41   AA	ntain West Champion			
Quarters	M.9	Denver, Colo. (PC)	(#8) Colorado State	W	64-52
Semis	M.10	Denver, Colo. (PC)	(#4) UNLV	Ŵ	63-60
Champ	M.11	Denver, Colo. (PC)	(#7) Wyoming	ot-W	69-64
2007   Carded	u o				
2007   Seed: # Quarters	<b>₹3</b> Μ.8	Las Vegas, Nev. (TM)	(#6) Colorado State	L	64-69
QUUITITS	m.o	Lus vogus, nov. (im)			04-07
2008   Seed: #					
Quarters	M.13	Las Vegas, Nev. (TM)	(#5) Air Force	W	53-49
Semis	M.14	Las Vegas, Nev. (TM)	(#1)(24/23) BYU	L	54-63
2009   Seed: #	<b>#4</b>				
Quarters	M.12	Las Vegas, Nev. (TM)	(#5) UNLV	W	71-57
Semis	M.13	Las Vegas, Nev. (TM)	(#1)(25/-) BYU	W	64-62
Champ	M.14	Las Vegas, Nev. (TM)	(#2) Utah	L	50-52
2010   Seed: #	#4   Mour	ntain West Champion			
Quarters	M.11	Las Vegas, Nev. (TM)	(#5) Colorado State	W	72-71
Semis	M.12	Las Vegas, Nev. (TM)	(#1)(8/8) New Mexico	W	72-69
Champ	M.13	Las Vegas, Nev. (TM)	(#3) UNLV	W	55-45
2011   Seed: #	#2   Mour	ntain West Champion			
Quarters	M.10	Las Vegas, Nev. (TM)	(#7) Utah	W	64-50
Semis	M.11	Las Vegas, Nev. (TM)	(#3) UNLV	W	74-72
Champ	M.12	Las Vegas, Nev. (TM)	(#1)(8/8) BYU	W	72-54
2012   Seed: #	#1				
Quarters	M.8	Las Vegas, Nev. (TM)	(#8) Boise State	W	65-62
Semis	M.9	Las Vegas, Nev. (TM)	(#4) Colorado State	W	79-69
Champ	M.10	Las Vegas, Nev. (TM)	(#2) New Mexico	L	59-68
2013   Seed: #	<b>#4</b>				
Quarters	M.13	Las Vegas, Nev. (TM)	(#5) Boise State	W	73-67
Semis	M.14	Las Vegas, Nev. (TM)	(#1)(15/14) New Mexico	L	50-60
2014   Seed: #	¥1				
Quarters	M.13	Las Vegas, Nev. (TM)	(#8) Utah State	W	73-39
Semis	M.14	Las Vegas, Nev. (TM)	(#4) UNLV	W	59-51
Champ	M.15	Las Vegas, Nev. (TM)	(#2) (20/20) New Mexico	L	58-64
2015   Seed: #	±9				
Quarters	M.12	Las Vegas, Nev. (TM)	(#7) UNLV	W	67-64
Semis	M.13	Las Vegas, Nev. (TM)	(#3) Colorado State	W	56-43
Champ	M.14	Las Vegas, Nev. (TM)	(#4) Wyoming	L	43-45
2016   Seed: #	¥1				
Quarters	M.10	Las Vegas, Nev. (TM)	(#9) Utah State	W	71-65
Semis	M.11	Las Vegas, Nev. (TM)	(#5) Nevada	Ŵ	67-55
Champ	M.12	Las Vegas, Nev. (TM)	(#2) Fresno State	L	63-68
2017   Seed: #	#6				
Opening	ғ <b>о</b> М.8	Las Vegas, Nev. (TM)	(#11) UNLV	ot-W	62-52
Quarters	M.9	Las Vegas, Nev. (TM)	(#3) Boise State	W	87-68
Semis	M.10	Las Vegas, Nev. (TM)	(#2) Colorado State	L	63-71

2018   Seed: #5   Mountain West Champion										
Quarters	M.8	Las Vegas, Nev. (TM)	(#4) Fresno State	W	64-52					
Semis	M.9	Las Vegas, Nev. (TM)	(#1) (22/22) Nevada	W	90-73					
Champ	M.10	Las Vegas, Nev. (TM)	(#3) New Mexico	W	82-75					
·		<b>G</b> / <b>F</b> · ·								
2019   Seed: #	ŧ <b>4</b>									
Quarters	M.14	Las Vegas, Nev. (TM)	(#5) UNLV	W	63-55					
Semis	M.15	Las Vegas, Nev. (TM)	(#1) (14/17) Nevada	W	65-56					
Champ	M.16	Las Vegas, Nev. (TM)	(#2) (rv/rv) Utah State	L	57-64					
2020   Seed: #	ŧ1									
Quarters	M.4	Las Vegas, Nev. (TM)	(#9) Air Force	W	73-60					
Semis	M.5	Las Vegas, Nev. (TM)	(#5) Boise State	Ŵ	81-68					
Champ	M.6	Las Vegas, Nev. (TM)	(#2) Utah State	ï	56-59					
		<b>J</b> , <b>, , ,</b>	• • • • • • •							
2021   Seed: #	‡1   Mour	ntain West Champion								
Quarters	M.11	Las Vegas, Nev. (TM)	(#8) Wyoming	W	69-66					
Semis	M.12	Las Vegas, Nev. (TM)	(#5) Nevada	W	77-70					
Champ	M.13	Las Vegas, Nev. (TM)	(#2) Utah State	W	68-57					
2022   Seed: #	13									
Quarters	M.10	Las Vegas, Nev. (TM)	(#6) Fresno State	W	53-46					
Semis	M.11	Las Vegas, Nev. (TM)	(#2) (23/24) Colorado State		63-58					
Champ	M.12	Las Vegas, Nev. (TM)	(#1) Boise State	Ľ	52-53					
				-						
2023   Seed: #	†1   Mour	ntain West Champion								
Quarters	M.9	Las Vegas, Nev. (TM)	(#8) Colorado State	W	64-61					
Semis	M.10	Las Vegas, Nev. (TM)	(#5) San Jose State	W	64-49					
Champ	M.11	Las Vegas, Nev. (TM)	(#3) Utah State	W	62-57					
2024   Seed: #	ŧ5									
Quarters	M.14	Las Vegas, Nev. (TM)	(#4) UNLV	W-ot	74-71					
Semis	M.15	Las Vegas, Nev. (TM)	(#1) (18/18) Utah State	W	86-70					
Champ	M.16	Las Vegas, Nev. (TM)	(#6) (rv/rv) New Mexico	L	61-68					
•		•								

**RECORD BOOK** 

AA - Arena-Auditorium (Laramie, Wyo.); DC - Delta Center (Salt Lake City, Utah); HA - Don Haskins Center (El Paso, Texas); HC - Huntsman Center (Salt Lake City, Utah); MC - Marriott Center (Provo, Utah); PC - Pep-si Center (Denver, Colo.); PI - The Pit (Albuquerque, N.M.); TM - Thomas & Mack Center (Las Vegas, Nev.).

MW Tournament Co	mposit	e						
School	W	L	Pct.	OR	QF	SF	CH	SD vs.
San Diego State	44	18	.710	1-0	20-5	16-4	7-9	-
Utah State	17	9	.654	5-0	6-5	4-2	2-2	4-3
UNLV	29	21	.580	5-1	13-10	8-5	3-5	7-5
New Mexico	24	20	.545	3-4	9-12	7-2	5-2	2-5
Boise State	9	11	.450	2-0	5-9	1-4	1-0	5-1
Fresno State	9	11	.450	4-2	3-7	1-2	1-0	2-1
Colorado State	19	24	.442	5-5	11-9	2-9	1-1	5-3
Nevada	8	11	.421	1-3	5-4	1-4	1-0	4-0
Wyoming	16	24	.400	5-8	9-8	2-7	1-1	4-1
Air Force	6	25	.194	6-7	0-17	0-0	0-0	2-0
San Jose State	1	10	.091	0-9	1-0	0-1	0-0	1-0

SDSU	SDSU Record By MW Seed													
SDSU	SDSU Opponent Seed													
Seed	Yrs.	W-L	СН	1	2	3	4	5	6	7	8	9	10	11
No. 1	7	17-4	3	-	1-4	1-0	3-0	4-0		1-0	5-0	2-0		
No. 2	2	5-1	1	1-0	-	2-0	0-1			2-0				
No. 3	2	2-2		0-1	1-0	-			]-]					
No. 4	5	9-4	1	3-2	0-2	1-0	-	5-0						
No. 5	4	8-2	2	3-0		2-0	3-1	-	0-1					
No. 6	3	3-3			0-2	2-1			-					1-0
No. 7	1	0-1				0-1				-				
No. 8	1	0-1		0-1							-			
Totals	25	44-18	7	7-4	2-8	8-2	6-2	9-0	1-2	3-0	5-0	2-0	0-0	1-0

# Mountain West Tournament Game Records/Superlatives

Individual

**Points Scored** 34, Jaedon LeDee at UNLV, 3-14-24

**Field Goals** 11, Jaedon LeDee at UNLV, 3-14-24 Billy White vs. New Mexico, 3-12-10

**Field Goals Attempted** 27, Brandon Heath vs. Wyoming, 3-11-06

Highest Field Goal Percentage (min. 5 made) .875 (7-8), Max Hoetzel vs. Boise State, 3-9-17 Jerome Habel vs. Colorado State, 3-8-07

**3-Point Field Goals** 5, Ageel Quinn at UNLV, 3-12-15 Chase Tapley vs. New Mexico, 3-10-12 Brandon Heath vs. Colorado State, 3-8-07

**3-Point Field Goals Attempted** 10, Brandon Heath vs. Colorado State, 3-8-07

3-Point Field Goal Percentage (min. 3 made) 1.000 (3-3), Lamont Butler vs. Boise State, 3-12-22

**Free Throws** 11, Jaedon LeDee vs. New Mexico, 3-16-24 Jaedon LeDee at UNLV, 3-14-24 Lorrenzo Wade vs. Brigham Young, 3-13-09

Free Throws Attempted 18, Jaedon LeDee at UNLV, 3-14-24

Free-Throw Percentage (min. 5 made) 1.000 (11-11), Jaedon LeDee vs. New Mexico,

- 3-17-24 (11-11), Lorrenzo Wade vs. BYU, 3-13-09 (10-10), Brandon Heath vs. Air Force, 3-10-05 (7-7), Billy White vs. BYU, 3-12-11 (6-6), Matt Mitchell vs. Utah State, 3-13-21, Matt Mitchell vs. Wyoming, 3-11-21, JJ O'Brien at UNLV, 3-12-15
- Mike Mackell vs. UNLV, 3-7-02 (5-5), Devin Watson vs. Nevada, 3-9-18 Xavier Thames at UNLV, 3-14-14 Billy White vs. New Mexico, 3-12-10

**Offensive Rebounds** 8, Marcus Slaughter vs. Colorado State, 3-9-06

**Defensive Rebounds** 14, Kawhi Leonard at UNLV, 3-13-10

**Total Rebounds** 21, Kawhi Leonard at UNLV, 3-13-10

Assists 9. Lorrenzo Wade vs. Colorado State, 3-8-07

**Blocked Shots** 5 Nathan Mensah vs. Fresno State, 3-10-22 Valentine Izundu at UNLV, 3-8-17

**Steals** 6. Josh Davis vs. Utah State, 3-13-14

**Minutes Played** 41, Brandon Heath vs. Wyoming, 3-11-06

Team **Points Scored** 90, vs. Nevada, 3-9-18

**Fewest Points** 43, vs. Wyoming, 3-14-15

**Fewest Points in Win** 55. at UNLV. 3-13-10

Winning Margin 34, vs. Ūtah State, 3-13-14

Losing Margin 16, at UNLV, 3-13-03

**Field Goals** 33. at UNLV. 3-9-02

**Field Goals Attempted** 71, at UNLV, 3-14-24

**Highest Field Goal Percentage** .547 (29-53), vs. Boise State, 3-9-17

Three-Point Field Goals 10. vs. New Mexico, 3-12-10

# Mountain West Tournament Career Records

Assists

SDSU Composite Mountain West Tournament Statistics

Points 152 by Malik Pope, 2015-18 (12 games)

**Scoring Average** 20.4 by Brandon Heath, 2004-07 (7 games)

Rebounds 73 by Marcus Slaughter, 2004-06 (6 games)

**Rebound Average** 12.2 by Marcus Slaughter, 2004-06 (6 games) 31 by Richie Williams, 2006-09 (9 games)

4.3 by Lorrenzo Wade, 2007-09 (6 games)

350, Matt Mitchell, 2018-21 (12 gms.)

**Average Minutes Played** 36.6 by Brandon Heath, 2004-07 (7 games)

Three-Point Field Goals Attempted 24, vs. Colorado State, 3-8-07

**Three-Point Field Goal Percentage** .643 (9-14), vs. Boise State, 3-9-17

Free Throws 28, vs. Wyoming, 3-11-06

**Free Throws Attempted** 37, vs. Wyoming, 3-11-06

Free-Throw Percentage (min. 5 made) .923 (12-13), vs. Wyoming, 3-11-21

**Offensive Rebounds** 25, at UNLV, 3-14-24

**Defensive Rebounds** 32. at UNLV. 3-8-17 vs. Boise State, 3-13-13

**Total Rebounds** 51, vs. Wyoming, 3-11-06

Assists 20, vs. Colorado St., 3-8-07

**Blocked Shots** 10, at UNLV, 3-8-17

Steals 11, vs. Nevada, 3-11-16 vs. New Mexico, 3-15-14 vs. Utah State, 3-13-14

Turnovers 19, vs. Boise State, 3-13-13 vs. UNLV. 3-9-02

**Fewest Turnovers** 4. vs. Wvoming, 3-14-15 vs. New Mexico, 3-15-15

**Opponent Individual Points Scored** 31, Marcus Bailey, Wyoming, 3-8-02

**Field Goals** 57 by Malik Pope, 2015-18 (12 games)

Free Throws 42, Matt Mitchell, 2018-21 (12 gms.)

**Three-Point Field Goals** 22 by Chase Tapley, 2010-13 (11 games)

**Blocked Shots** 22 by Skylar Spencer, 2013-16 (11 games) Highest Field Goal Percentage (min. 5 made) .778 (7-9), Stuart Creason, Colorado State, 3-8-07

**Three-Point Field Goals** 7, Nick Jacobson, Utah, 3-11-04

Three-Point Field Goal Percentage (min. 4 made) 1.000 (4-4), Marcus Bailey, Wyoming, 3-8-02

Rebounds 17, Kaspars Kambala, UNLV, 3-9-00

Assists 9, Mark Dickel, UNLV, 3-9-00

**Blocked Shots** 6, Justin Williams, Wyoming, 3-11-06 Michael Harrison, Colorado State, 3-9-06

Steals 7, Tim Anderson, Air Force, 3-13-08

**Opponent Team Points Scored** 83, UNLV, 3-13-03

**Highest Field Goal Percentage** .558 (29-52), UNLV, 3-13-03

**Three-Point Field Goals** 13. Air Force, 3-10-05

**Three-Point Field Goal Percentage** .533 (8-15), Colorado State, 3-11-10

Rebounds 45, Brigham Young, 3-7-02

Assists 20, UNLV, 3-9-00

Blocked Shots 10, Colorado State, 3-9-06, Wyoming, 3-8-01

**Steals** 11, Fresno State, 3-12-1

Steals 19 by Chase Tapley, 2010-13 (11 games)

REBOUNDS TOTAL 3-PTS Player Abramowitz, David Abukar, Mohamed Pct 3FG-FGA FG-FGA PF-FO 61 30. 10-22 .455 3-1 .273 0-0 .000 34.0 15-48 0-12 .000 10-14 12-0 10.0 <u>Alger, Čade</u> Allen, Dakarai 0.0 5.2 12.6 .481 .727 .750 210 23.3 16-4 2-12 16 13-27 18-1 390 28.2 15.7 13.7 23-45 22-50 5-16 16-22 Amoroso, Ryan 14 1-4 .250 <u>14-0</u> 23-0 Arop, Aguek Baker-Mazara, Chad 250 440 <u>3.6</u> 4.3 500 1.000 <u>.313</u> 2-2 6-0 Barnett, Jared

Assist Average

**Minutes Played** 

# SDSU Composite Mountain West Tournament Statistics

Player	GP	GS	Min	Avq	TOT/ FG-FGA	AL 3- Pct 3FG-FGA	PTS Pct FT-FTA	Pct	Off	REBO Def	OUNDS Tot	Avg I	PF-FO	A	TO	Blk	Stl	Pts	Ave
Berokoff, Jeffrey	1	1	27	27.0	2-5	.400 1-3	.333 0-1	.000	1	3	4	4.0	3-0	4	1	0	2	5	5.0
<u>Bland, Tony</u> Bradley, Matt	4	4	<u>133</u> 162	<u>33.3</u> 27.0	<u>14-38</u> 23-63	<u>.368 0-3</u> .365 8-19	<u>.000 13-17</u> .421 12-15	<u>.765</u> .800	5	20	<u>25</u> 28	<u>6.3</u> 4.7	<u>8-0</u> 12-0	<u>12</u> 10	<u>12</u> 14	1 0	3	41 66	<u>10.3</u> 11.0
Burns, Évan	1	ĩ	28	28.0	3-11	.273 0-4	.000 1-3	.333	3	4	7	7.0	4-0	1	3	0	1	7	7.0
Butler, Lamont Burd, Miles	12	9	296	24.7	35-85	.412 14-35	<u>.400 27-36</u>	.750	6	19	25	2.1	21-0	28	16	1	7	111	9.3
Byrd, Miles Camara, Mohamed	<u>5</u>	0	<u>32</u> 31	<u>10.7</u> 6.2	<u>1-6</u> 0-1	<u>.167 1-4</u> .000 0-0	.000 0-0	<u>.000.</u> .000.	1	4	5	<u>2.7</u> 1.0	4-0 3-0	2	2	0	2	<u>3</u> 0	1.0 0.0
Carlwell, Brian	6	0	62	10.3	3-9	.333 0-0	.000 7-10	.700	2	9	11	1.8	7-0	2	8	1	0	13	2.1
<u>Cheatham, Zylan</u> Cheriet, Mehdi	<u>6</u> 2	0	<u>117</u> 31	<u>19.5</u> 15.5	<u>15-29</u> 0-2	<u>.517 0-1</u> .000 0-1	<u>.000 15-22</u> .000 0-0	<u>.682</u> .000	<u>10</u> 3	12	<u>22</u> 7	<u>3.7</u> 3.5	<u>12-0</u> 6-0	3	<u>13</u> 0	5	2	45	7.5
Chol, Angelo	6	Ő	72	12.0	6-16	.375 0-0	.000 9-11	.818	6	6	12	2.0	9-0	0	3	0	2	21	3.
Correa, Marcelo	2	2	57 94	28.5 31.3	<u>7-16</u> 7-17	<u>.438 0-0</u> .412 0-0	<u>.000 4-4</u> .000 0-0	<u>1.000</u> .000	6	11 20	17 25	<u>8.5</u> 8.3	7-0 7-0	2	6	4	1	18 14	9.0
Davis, Josh Davis, Kelvin	5	3	107	21.4	7-17	.304 4-15	.267 1-4	.250	l	<u>20</u> 4	5	1.0	11-0	4	5	0	7	14	4.7
Davis, Trimaine	5	0	62	12.4	5-11	.455 0-0	.000 3-4	.750	4	9	13	2.6	7-0	0	2	3	2	13	2.0
Diabate, Tahirou Epps, Myron	2	2	<u>6</u> 95	<u>2.0</u> 19.0	0-2	<u>.000 0-0</u> .412 0-0	<u>.000 0-0</u> .000 7-12	<u>.000</u> .583	0	1	1	0.5	<u>0-0</u> 9-0	0	<u>0</u> 10	0	0	21	<u>0.0</u> 4.1
Faux, Al	4	4	141	35.3	24-61	.393 6-20	.300 8-11	.727	2	14	16	4.0	7-0	11	9	0	2	62	15.
Feagin, KJ Them Malashi	3	3	105	35.0	13-31	.419 8-20	.400 3-3	1.000	3	12	15	5.0	3-0	6	1 8	0	1	37	12.3
<u>Flynn, Malachi</u> Franklin, LaBradford	3	0	<u>107</u> 32	<u>35.7</u> 10.7	<u>17-43</u> 2-5	<u>.395 8-21</u> .400 1-3	<u>.381 12-14</u> .333 0-0	<u>.857</u> .000	1	13	2	<u>5.0</u> 0.7	<u>8-0</u> 2-0	15	3	0	0	<u>54</u> 5	<u>18.0</u> 1.7
Franklin, Jamaal	8	5	195	24.4	29-67	.433 14-28	.500 25-33	.758	12	31	43	5.4	20-0	17	18	1	5	97	12.
Gay, D.J. Gill-Caesar, Montaque	11	8	347	<u>31.5</u> 7.0	<u>18-72</u> 0-2	<u>.250 11-40</u> .000 0-0	<u>.275 10-14</u> .000 0-0	.714	0	15	16	1.4	<u>11-0</u> 0-0	18	<u>17</u>	2	5	<u>57</u>	5.5
Gomez, Terrell	3	3	82	27.3	15-28	.536 3-12	.250 5-5		Ő	5	5	1.7	2-0	5	3	0	4	38	12.7
Green, Garrett	3	0	58	19.3	6-8	.750 1-1	1.000 5-7	.714	3	10	13	4.3	5-0	1	2	3	0	18	6.0
<u>Habel, Jerome</u> Heath, Brandon	7	7	<u>36</u> 256	36.0 36.6	<u>7-8</u> 49-122	<u>.875 0-0</u> .402 18-50	<u>.000 0-2</u> .360 27-34	<u>.000</u> .794	9	<u>3</u> 23	32	7.0 4.6	<u>3-0</u> 7-0	<u>0</u> 20	0 17	0	11	14 143	14.0 20.4
Heide, Miles	3	0	20	6.8	1-2	.500 0-0	.000 1-2	.500	3	4	7	2.3	6-0	0	0	1	1	3	1.0
<u>Hemsley, Jeremy</u> Hoetzel (Montana), Max	12	6	<u>297</u> 86	24.8 14.3	<u>30-85</u> 11-26	<u>.353 8-29</u> .423 8-20	<u>.276 10-20</u> .400 7-10	<u>.500</u> .700	5	<u>26</u> 7	31	2.6	<u>32-2</u> 5-0	21	<u>24</u> 4	3	6	<u>78</u> 37	6.
Holcomb, Randy	4	4	141	35.3	27-53	.509 2-5	.400 17-26	.654	11	19	30	7.5	10-0	8	13	4	i	73	18.3
Izundu, Valentine	3	3	61 33	20.3	5-8	.625 0-0	<u>.000 2-3</u> .333 1-2	.667	5	2	7	2.3	<u>6-0</u> 4-0	0	2	10	0	12	4.0
Jackson, Bradley Johnson Jr., Demarshay	2	0	<u></u> ]	33.0 0.5	<u>2-6</u> 0-0	<u>.333 1-3</u> .000 0-0	<u>.333 1-2</u> .000 0-2	.500 .000	0	0	<u> </u>	<u>3.0</u> 0.0	4-0 0-0	0	4	0	0	<u> </u>	6.0 0.0
Johnson, James	2	0	8	4.0	]-]	1.000 0-0	.000 0-0	.000	Ō	1	1	0.5	0-0	0	Ö	1	0	2	1.0
Johnson, Jer'Yaughn Johnson, Keshad	9	0	<u>3</u> 160	<u>3.0</u> 17.8	0-0 16-35	<u>.000 0-0</u> .457 0-6	<u>.000 0-0</u> .000 8-13	<u>.000</u> .615	0	23	<u>0</u> 30	0.0 3.3	<u>1-0</u> 7-0	<u> </u>	0	<u> </u>	03	<u>0</u> 40	0.0
Johnson, Tommy	3	Ő	35	11.3	5-9	.556 3-5	.600 0-1	.000	0	2	2	0.7	4-0	5	ī	Ő	Ö	13	4.3
Kell, Trey Kovaria Karlo	12	9	337	28.1 2.0	43-120 0-0	<u>.358 10-39</u> .000 0-0	<u>.256 40-52</u> .000 0-0	.769 .000	8	39	47	3.9	14-0	<u>29</u> 0	18	5	13	136 0	11.3
<u>Kovacic, Karlo</u> Lamb, Chris	2	0	6	3.0	1-1	<u>.000 0-0</u> 1.000 0-0	<u>.000 0-0</u> .000 0-0	.000	0	0	0	0.0	<u>0-0</u> 3-0	0	0	0	0	2	<u>0.0</u> 1.0
LeDee, Jaedon	6	3	154	25.6	34-63	.540 2-3	.667 36-48	.750	24	24	48	8.0	14-1	10	13	4	5	106	17.3
<u>Leonard, Kawhi</u> Mackell, Mike	<u>6</u> 4	<u>6</u> 4	<u>192</u> 99	<u>32.0</u> 24.8	<u>37-79</u> 17-35	<u>.468 6-14</u> .486 0-0	<u>.429 14-15</u> .000 9-11	<u>.933</u> .818	23	<u>44</u> 10	<u>67</u> 15	<u>11.2</u> 3.8	<u>16-1</u> 15-1	11	<u>16</u> 5	3	<u>10</u> 0	<u>94</u> 43	15.7 10.8
Manker, Chris	3	0	31	10.3	4-7	.571 1-3	.333 3-5	.600	3	4	7	2.3	4-0	0	Ő	0	ĺ	12	4.0
Mann, Joe Marion, Michael	1	0	13	13.0	0-2	.000 0-0	.000 2-2	1.000	2	1	<u>3</u> 0	3.0	2-0	1	0	0	0	2	<u>2.0</u> 0.0
Marion, Michael McDaniels, Jalen	6	6	164	1.0 27.3	<u>0-0</u> 29-60	<u>.000 0-0</u> .483 3-8	<u>.000 0-0</u> .375 16-21	<u>.000</u> .762	12	41	53	<u>0.0</u> 8.8	<u>0-0</u> 23-2	10	9	5	6	77	12.8
Mensah, Nathan	12	12	263	21.9	55-54	.407 0-0	.000 10-23	.435	33	41	74	6.2	32-2	11	9	20	5	54	4.
<u>Mitchell, Matt</u> Moore, Deandre	<u>12</u> 5	<u>12</u> 5	350 134	<u>29.2</u> 26.8	<u>36-89</u> 11-28	<u>.404 14-47</u> .393 4-15	<u>.299 42-53</u> .267 6-8	<u>.792</u> .750	2	<u>46</u> 5	<u>54</u> 7	4.5	<u>28-0</u> 11-0	18 13	28	4	10	1 <u>28</u> 32	10.7 6.4
Narain, Nolan	4	0	33	8.3	3-5	.600 0-0	.000 0-1	.000	2	3	5	1.3	5-0	0	i	0	1	6	1.
O'Brien, JJ Okotie, Vincent	8	8	232 13	<u>29.0</u> 13.0	<u>21-53</u> 2-5	<u>.396 1-6</u> .400 1-2	<u>.167 15-20</u> .500 3-5	<u>.750</u> .600	9	13	<u>22</u> 0	2.8	<u>17-1</u> 4-0	<u>12</u> 0	7	0	7	<u>58</u> 8	7.3 8.0
Pal, Jay	3	3	75	25.0	9-20	.450 1-5	.200 5-8	.600	9	9	16	<u> </u>	<u>4-0</u> 9-0	4	3	5	0	24	8.0
Parrish, Micah	6	3	153	25.5	14-52	.269 4-28	.143 12-16	.750	9	21	30	5.0	12-0	5	2	3	5	44	7.3
Pastorek, Jon Polee II, Dwayne	2	0	<u>3</u> 126	1.5 18.0	0-0 18-40	<u>.000 0-0</u> .450 9-17	<u>.000 0-0</u> .529 13-15	.000 .867	0	<u>0</u> 15	<u>0</u> 20	0.0	<u>0-0</u> 11-0	0	0	0	<u> </u>	<u>0</u> 58	0.0
Pope, Malik	12	9	288	24.0	57-110	.518 14-23	.609 24-32	.750	21	41	62	5.2	23-0	12	6	6	4	152	12.7
Pulliam, Trey	9	6	229 121	25.4 20.2	34-68 16-34	<u>.500 2-12</u> .471 9-18	<u>.167</u> 3-7 .500 4-6	.429 .667	2	15	17	1.9 1.5	19-0 12-0	27	11	1	13	73 45	8. 7.
Quinn, Aqeel Rahon, James	8	3	121	22.8	15-50	.300 5-25	<u>.500 4-6</u> .200 0-0	.000	2	9	11	1.5	12-0	8	2	0	3	45 35	4.4
Rooks, Kameron	3	0	45	15.0	3-5	.600 0-0	.000 7-10	.700	7	8	15	5.0	8-0	1	3	2	0	13	4.3
Roban, Jim Sanders, Aerick	5	2	<u>12</u> 98	<u>12.0</u> 19.6	<u>0-2</u> 18-35	<u>.000 0-1</u> .514 0-0	<u>.000 0-0</u> .000 1-3	<u>.000</u> .333	<u> </u>	1	21	1.0	<u>2-0</u> 16-1	4	0	0	4	<u>0</u> 37	0.0
Saunders, Elijah	4	Ō	51	12.8	3-15	.200 1-11	.091 0-0	.000	1	6	7	1.8	3-0	2	Ö	ĩ	1	7	1.8
<u>Schakel, Jordan</u> Seiko, Adam	<u>12</u> 15	6	272	22.7	<u>24-61</u> 13-39	<u>.393 15-44</u> .333 9-32	<u>.341 13-16</u> .281 16-20	.813 .800	8	<u>27</u> 12	<u>35</u> 15	<u>2.9</u> 1.0	<u>26-0</u> 19-0	<u>5</u> 14	2	1	5	<u>76</u> 51	<u>6.3</u> 3.4
Sharper, John	7	2	153	15.2 21.9	10-27	<u>.370</u> 7-23	.304 8-8		1	4	5	0.7	11-0	5	6	0	4	35	5.0
Shelley, Tyrone	3	0	23	7.7	3-4	.750 0-0	.000 2-2	1.000	0	1	1	0.3	5-0	2	2	0	1	8	2.7
<u>Shelton, Tim</u> Shepard, Winston	<u> </u>	<u>3</u> 9	120 308	13.3 28.0	<u>17-33</u> 38-105	<u>.515 3-6</u> .362 1-9	<u>.500 3-7</u> .111 38-61	.429 .623	<u>10</u> 23	<u>9</u> 46	<u>19</u> 69	<u>2.1</u> 6.3	<u>19-1</u> 15-1	22	19	7	9	40	4.4
Shrigley, Matt	ij	2	177	16.1	9-34	.265 6-25	.240 3-4	.750	4	14	18	1.6	16-0	4	6	1	6	27	2
<u>Sir, Števe</u> Slaughter, Marcus	6	0	10 203	10.0 33.8	<u>2-4</u> 32-64	<u>.500 1-2</u> .500 0-1	<u>.500 0-0</u> .000 40-53	<u>.000</u> .755	28	45	73	0.0	<u>1-0</u> 22-1	1	1	0	12	<u>5</u> 104	5.0
Smith, Tyler	2	0	16	8.0	0-1	.000 0-1	.000 40-33	.000	0	1	1	0.5	0-0	1	1	0	0	0	0.0
Sohikish, Michael	1	0	1	1.0	0-0	.000 0-0	.000 0-0	.000	0	Ó	0	0.0	0-0	0	0	0	0	0	0.0
<u>Stokes, Wesley</u> Smith, Brandon	3	0	35 20	<u>35.0</u> 6.7	<u>3-13</u> 1-2	<u>.231 0-5</u> .500 1-1	<u>.000 0-0</u> 1.000 0-0	<u>.000.</u> .000.	2	0	<u>0</u> 4	0.0	<u>1-0</u> 5-0	70	3	0	0	<u>6</u> 3	<u>6.0</u> 1.0
Spain, Kyle	7	6	187	26.7 23.0	18-58	.310 5-18	.278 15-24	.625	17	21	38	5.4	13-0	9	10	4	9	56	8.0
Spencer, Skylar Stephens, DeShawn	<u>11</u> 5	9	<u>253</u> 96	23.0 19.2	12-25 6-13	<u>.480 0-0</u> .462 0-0	.000 1-4	.250	23	<u>23</u> 20	<u>46</u> 27	4.2	<u>30-1</u> 14-0	2	8	22	10	<u>25</u> 14	2.3
Tapley, Chase	<u> </u>	8	302	27.5	55-110	<u>.462 0-0</u> .500 22-45	.489 8-11	.400	3	31	34	5.4 3.1	14-0	26	13	4	19	14	12.7
Thames, Xavier	8	8	260	32.5	33-80	.413 10-29	.345 28-33	.848	5	25	30	3.8	19-1	30	17	1	12	104	13.0
<u>Thomas, Malcolm</u> Thomas, Matt	<u>6</u> 10	<u>6</u> 4	<u>208</u> 186	<u>34.7</u> 18.6	<u>24-48</u> 7-35	<u>.500 0-0</u> .200 2-7	<u>.000 16-28</u> .286 2-6	<u>.571</u> .333	15	<u>29</u> 17	44	7.3	<u>13-0</u> 18-0	<u>25</u> 11	<u>10</u> 7	<u>10</u>	5	<u>64</u> 18	10.7
Tomaic, Joshua	6	0 0	76	12.7	6-15	.400 3-5	.600 0-2	.000	5	6	11	1.8	13-0	1	5	0	3	15	1.0
Trammell, Darrion	6	6	164 203	27.3 33.8	13-38 27-67	<u>.342 8-20</u> 403 5-16	<u>.400 9-12</u> .313 25-26	.750 .962	2	<u>16</u> 26	18 32	<u>3.0</u> 5.3	13-0 19-1	<u>18</u> 26	6 15	1	<u>9</u> 12	<u>43</u> 84	7.1 14.0
<u>Wade, Lorrenzo</u> Walton, Chris	<u>6</u> 7	<u>6</u> 3	133	<u>33.8</u> 19.0	<u>27-67</u> 12-37	<u>.403 5-16</u> .324 5-16	<u>.313 25-26</u> .313 3-5	.600	<u>6</u> 5	<u>26</u> 19	<u>32</u> 24	<u>5.3</u> 3.4	<u>19-1</u> 17-0	<u>26</u> 13	3	2	3	32	14.0
Wardrop, Ben	2	0	2	1.0	0-0	.000 0-0	.000 0-0	.000	0	0	0	0.0	0-0	0	Ő	Ő	0	0	0.0
Watson, Devin Waters, Reese	6	6	202 56	33.7 18.7	25-64 8-25	<u>.391 16-40</u> .320 0-7	<u>.400 29-35</u> .000 4-5	.829 .800	3	<u>19</u> 7	<u>22</u> 10	3.7 3.3	<u>9-0</u> 10-0	<u>20</u>	<u>7</u> 4	0	3	95 20	15.8 6.1
Wetzell, Yanni	3	3	84	28.0	14-26	.538 0-1	.000 6-8	.750	8	14	22	7.3	10-0	3	5	2	4	34	11.3
White, Billy	11	9	318	28.9	47-84	.559 1-5	.200 27-35	.771	24	30	54	4.9	22-0	14	18	7	13	122	11.1
<u>Williams, D'Erryl</u> <u>Williams, Richie</u>	<u>5</u> 9	<u> </u>	47 268	<u>9.4</u> 29.8	<u>4-9</u> 23-54	<u>.444 0-1</u> .426 10-26	<u>.000 4-5</u> .385 9-14	.800 .643	12	<u>3</u> 19	4 31	0.8	<u>4-0</u> 31-2	<u>5</u> 31	2	0	15	<u>12</u> 65	2.4
Wilson, Donte	í	í	200	20.0	5-7	.714 3-4	.750 1-2	.500	1	1	2	2.0	4-0	1	1	0	0	14	14.0
Team San Diego State Totals	62				1449-9470	.416 348-1059	.329 864-1208	.715	72 679	80 1469	152 2178	2.7 35.1 108	33-20	737	16 674	231	336	4096	66.
Opponents	62					.404 342-1120	.305 815-1132	.715	603	1469	2069	33.4	155	673	771	218	387	3836	61.9

# Individual Season Records

# Points

Rk	DI	Name	Pts.	Yr.
1.	1.	Jaedon LeDee (Sr.)	696	24
2.	2.	Michael Cage (Sr.)	686	84
3.	3.	Brandon Heath (Sr.)	637	07
4.	5.	Xavier Thames (Sr.)	633	14
5.	5.	Anthony Watson (Sr.)	630	86
6.	6.	Brandon Heath (Jr.)	607	06
7.	-	Bob Brady (Jr.)	585	53
8.	7.	Malachi Flynn (Jr.)	564	20
9.	8.	Jamaal Franklin (Jr.)	560	13
10.	9.	Randy Holcomb (Sr.)	558	02
11.	10.	Jamaal Franklin (So.)	557	12
		Kawhi Leonard (So.)	557	11
13.	12.	Michael Cage (Jr.)	547	83
14.	13.	Anthony Watson (Jr.)	544	85
15.	14.	Devin Watson (Sr.)	543	19
16.	15.	Matt Bradley (Sr.)	542	22
17.	16.	Jalen McDaniels (So.)	541	19
18.	17.	Chase Tapley (Jr.)	537	12
19.	18.	Brandon Heath (So.)	532	05
		Kim Goetz (Sr.)	532	79
21.		Tony Pinkins (Sr.)	529	57
22.	-	Bernie Finlay (Sr.)	522	60
		Tony Pinkins (Jr.)	522	56
24.	20.	Shawn Jamison (Jr.)	520	90
	-	Steve Copp (Sr.)	520	76

## **Scoring Average**

		· · · · J			
	Rk	DŬ	Name (Class)	PPG	Yr.
	1.	1.	Michael Cage (Sr.)	24.5	84
	2.	2.	Anthony Watson (Sr.)	22.5	86
	3.	3.	Jaedon LeDee (Sr.)	21.1	24
	4.	-	Bob Brady (Jr.)	20.9	53
	5.	4.	Kim Goetz (Sr.)	20.5	79
	6.	-	Bernie Finlay (Sr.)	20.1	60
	7.	-	Tony Pinkins (Sr.)	19.6	57
	8.	5.	Michael Cage (Jr.)	19.5	83
	9.	6.	Brandon Heath (Sr.)	19.3	07
_	10.	-	Bob Brady (Sr.)	18.7	54
	11.	7.	Brandon Heath (Jr.)	18.4	06
		-	Von Jacobsen (So.)	18.4	69
	13.	8.	Brandon Heath (So.)	18.34	05
	14.	9.	Carlus Groves (Sr.)	18.27	94
	15.	-	Tony Pinkins (Jr.)	18.0	56
	16.	10.	Steve Copp (Sr.)	17.9	76
	17.	11.	Marcus Slaughter (So.)	17.8	05
	18.	12.	Will Connelly (So.)	17.7	75
	19.	13.	Malachi Flynn (Jr.)	17.63	20
	20.	14.	Jason Richey (Jr.)	17.6	97
	21.	15.	Xavier Thames (Sr.)	17.58	14
	22.	16.	Anthony Watson (Jr.)	17.5	85
	23.	17.	Steve Malovic (Sr.)	17.44	79
	24.	18.	Jamaal Franklin (So.)	17.41	12
	25.	19.	Jason Richey (Sr.)	17.36	98
	26.	20.	Zach Jones (Jr.)	17.1	81
	27.	21.	Al Faux (Sr.)	17.0	02
	28.		Marty Dow (Sr.)	17.0	91
	29.	23.	Jamaal Franklin (Jr.)	16.97	13
	30.	24.	Matt Bradley (Sr.)	16.94	22

# Rebounds

Rk	DI	Name (Class)	Rebs.	Yr.
1.	-	Al Skalecky (Jr.)	394	67
2.	1.	Kawhi Leonard (So.)	380	11
3.	-	Al Skalecky (So.)	356	66
4.	2.	Michael Cage (Fr.)	355	81
5.	3.	Michael Cage (Jr.)	354	83
6.	4.	Michael Cage (Sr.)	352	84
7.	5.	Chris McMurray (Jr.)	350	72
8.	-	Tony Pinkins (Jr.)	346	56
9.	6.	Josh Davis (Sr.)	342	14
10.	-	Al Skalecky (Sr.)	340	68
11.	7.	Kawhi Leonard (Fr.)	336	10
12.	8.	Marcus Slaughter (Jr.)	329	06
13.	9.	Jamaal Franklin (Jr.)	312	13
14.	10.	Malcolm Thomas (Sr.)	301	11
15.	11.	Randy Holcomb (Sr.)	296	02
16.	12.	Aerick Sanders (Sr.)	295	04

17.	13.	Jalen McDaniels (So.)	281	19
18.	-	Eric Martensen (Jr.)	278	69
19.	14.	Jaedon LeDee (Sr.)	277	24
	-	Larry Meek (So.)	277	63
21.	15.	Marty Dow (Sr.)	274	91
22.	16.	Steve Malovic (Sr.)	265	79
23.	17.	Malcolm Thomas (Jr.)	260	10
24.	18.	Will Connelly (Jr.)	258	76
25.	19.	Joel Kramer (Jr.)	257	77
26.	20.	Michael Cage (So.)	256	82
		-		

# **Rebound Average**

Rk	DI	Name (Class)	RPG	Yr.
_1.	-	Al Skalecky (So.)	13.7	66
2.	-	Al Skalecky (Jr.)	13.6	67
3.	1.	Michael Cage (Fr.)	13.1	81
4.	2.	Michael Cage (Jr.)	12.64	83
5.	-	Al Skalecky (Sr.)	12.59	68
6.	3.	Michael Cage (Sr.)	12.57	84
7.	4.	Chris McMurray (Jr.)	12.50	72
8.	-	Tony Pinkins (Jr.)	11.9	56
9.	5.	Marcus Slaughter (Jr.)	11.0	06
10.	-	Larry Meek (Sr.)	10.68	65
_11.	-	Larry Meek (So.)	10.654	63
12.	6.	Kawhi Leonard (So.)	10.56	11
13.	7.	Chris McMurray (Sr.)	10.1	73
14.	8.	Josh Davis (Sr.)	10.06	14
15.	9.	Kawhi Leonard (Fr.)	9.9	10
16.	10.	Aerick Sanders (Sr.)	9.83	04
17.	11.	Steve Malovic (Sr.)	9.81	79
18.	12.	Jamaal Franklin (Jr.)	9.45	13
19.	13.	Marty Dow (Sr.)	9.4	91
20.	14.	Will Connelly (So.)	9.19	75
21.	15.	Joel Kramer (Jr.)	9.18	77
22.	16.	Steve Copp (Jr.)	9.15	75
23.	17.	Joel Kramer (Sr.)	9.11	78
24.	18.	Randy Holcomb (Sr.)	8.97	02
25.	19.	Marcus Slaughter (So.)	8.96	05

## Assists

Rk         Name (Class)         Assts.         Yr.           1.         Tony Gwynn (Jr.)         221         80           2.         Keith Smith (Jr.)         212         82           3.         Dean Decker (Sr.)         176         78           4.         Wesley Stokes (Jr.)         175         04           5.         Greon Dorsey (Jr.)         171         85           6.         Tony Gwynn (Sr.)         164         81           7.         Molachi Flynn (Jr.)         163         70           9.         Tony Gwynn (So)         153         79           10.         Richie Williams (So.)         151         07           11.         Raymond King (Fr.)         150         96           12.         Bryan Williams (Jr.)         148         88           13.         Devin Watson (Sr.)         142         19           14.         Arthur Massey (Sr.)         137         83           16.         Jeff Konek (Jr.)         132         84           17.         Dean Decker (Jr.)         131         77           18.         Xavier Thames (So.)         128         12           19.         Richie Williams (Sr.)	MODI	2	in existence since 1972-73	
1.         Tony Gwynn (Jr.)         221         80           2.         Keith Smith (Jr.)         212         82           3.         Dean Decker (Sr.)         176         78           4.         Wesley Stokes (Jr.)         175         04           5.         Crean Dorsey (Jr.)         171         85           6.         Tony Gwynn (Sr.)         164         81           7.         Malachi Flynn (Jr.)         163         20           Ray Leary (Sr.)         163         76           9.         Tony Gwynn (So.)         153         79           10.         Richie Williams (So.)         151         07           11.         Raymond King (Fr.)         150         96           12.         Bryan Williams (Jr.)         148         88           13.         Devin Watson (Sr.)         142         19           14.         Arthur Massey (Sr.)         139         91           15.         Keith Smith (Sr.)         137         83           16.         Jeff Konek (Jr.)         132         84           17.         Dean Decker (Jr.)         131         77           18.         Xavier Thames (So.)         128	Rk	Name (Class)		
2.         Keith Smith (Jr.)         212         82           3.         Dean Decker (Sr.)         176         78           4.         Wesley Stokes (Jr.)         175         04           5.         Greon Dorsey (Jr.)         171         85           6.         Tony Gwynn (Sr.)         164         81           7.         Melachi Flynn (Jr.)         163         76           9.         Tony Gwynn (So.)         153         79           10.         Richie Williams (So.)         151         07           11.         Raymond King (Fr.)         150         96           12.         Bryan Williams (Jr.)         148         88           13.         Devin Watson (Sr.)         147         19           14.         Arthur Massey (Sr.)         139         91           15.         Keith Smith (Sr.)         137         83           16.         Jeff Konek (Jr.)         132         84           17.         Dean Decker (Jr.)         131         77           18.         Xavier Thomes (So.)         128         12           19.         Richie Williams (Sr.)         126         23           20.         Lamont Butler (Jr.				
3.         Dean Decker (Sr.)         176         78           4.         Wesley Stokes (Jr.)         175         04           5.         Creon Dorsey (Jr.)         171         85           6.         Tony Gwynn (Sr.)         164         81           7.         Malachi Flynn (Jr.)         163         20           Ray Leary (Sr.)         163         76           9.         Tony Gwynn (So)         153         79           10.         Richie Williams (So.)         151         07           11.         Ray mond King (Fr.)         150         96           12.         Bryan Williams (Jr.)         148         88           13.         Devin Watson (Sr.)         137         83           16.         Jeff Konek (Jr.)         132         84           17.         Dean Decker (Jr.)         131         77           18.         Xavier Thames (So.)         128         12           19.         Richie Williams (Fr.)         126         23           20.         Lamont Butler (Jr.)         126         23           21.         Michael Best (Sr.)         125         90           22.         Michael Best (Sr.)         124				
4.         Wesley Stokes (Jr.)         175         04           5.         Creon Dorsey (Jr.)         171         85           6.         Tony Gwynn (Sr.)         164         81           7.         Malachi Flynn (Jr.)         163         20           Ray Leary (Sr.)         163         20           9.         Tony Gwynn (So)         153         79           10.         Richie Williams (So.)         151         07           11.         Raymond King (Fr.)         150         96           12.         Bryan Williams (Jr.)         148         88           13.         Devin Wassey (Sr.)         139         91           15.         Keith Smith (Sr.)         137         83           16.         Jeff Konek (Jr.)         132         84           17.         Dean Decker (Jr.)         131         77           18.         Xavier Thames (So.)         128         12           19.         Richie Williams (Fr.)         127         06           20.         Lamont Burler (Jr.)         126         09           21.         Michael Best (Sr.)         125         90           22.         Michael Best (Sr.)         124				
5.         Greon Dorsey (Jr.)         171         85           6.         Tony Gwynn (Sr.)         164         81           7.         Malachi Flynn (Jr.)         163         20           Ray Leary (Sr.)         163         76           9.         Tony Gwynn (So.)         153         79           10.         Richie Williams (So.)         151         07           11.         Raymond King (Fr.)         150         96           12.         Bryan Williams (Jr.)         148         88           13.         Devin Watson (Sr.)         142         19           14.         Arthur Mossey (Sr.)         139         91           15.         Keith Smith (Sr.)         137         83           16.         Jeff Konek (Jr.)         131         77           18.         Xavier Thames (So.)         128         12           19.         Richie Williams (Fr.)         127         166           20.         Lamont Butler (Jr.)         126         23           21.         Micheel Best (Sr.)         125         90           22.         Micheel Best (Sr.)         125         90           23.         Devin Watson (Jr.) <td< td=""><td></td><td></td><td></td><td></td></td<>				
6.         Tony Gwynn (Sr.)         164         81           7.         Malachi Flynn (Jr.)         163         20           Ray Leary (Sr.)         163         76           9.         Tony Gwynn (So)         153         79           10.         Richie Williams (So.)         151         07           11.         Raymond King (Fr.)         148         88           13.         Devin Watson (Sr.)         142         19           14.         Arthur Mossey (Sr.)         139         91           15.         Keith Smith (Sr.)         137         83           16.         Jeff Konek (Jr.)         132         84           17.         Dean Decker (Jr.)         128         12           19.         Richie Williams (Fr.)         127         06           20.         Lamont Butler (Jr.)         126         23           Richie Williams (Sr.)         126         09         22.         Michael Best (Sr.)         125         90           23.         Devin Watson (Jr.)         124         18         Deander Moore (So.)         124         03           25.         Deandre Moore (Sr.)         122         01         20         122         <	5.			
7.         Malachi Flynn (Jr.)         163         20           Ray Leary (Sr.)         163         76           9.         Tony Gwynn (So)         153         79           10.         Richie Williams (So.)         151         07           11.         Raymond King (Fr.)         150         96           12.         Bryan Williams (Jr.)         148         88           13.         Devin Watson (Sr.)         142         19           14.         Arthur Massey (Sr.)         139         91           15.         Keith Smith (Sr.)         137         83           16.         Jeff Konek (Jr.)         132         84           17.         Dean Decker (Jr.)         131         77           18.         Xavier Thames (So.)         128         12           19.         Richie Williams (Fr.)         126         23           Richie Williams (Sr.)         126         23         23           22.         Michael Best (Sr.)         125         90           23.         Devin Watson (Jr.)         124         18           Deander Moore (So.)         124         03           25.         Deandre Moore (Sr.)         122	6.		164	81
Ray Leary (Sr.)         163         76           9.         Tony Gwynn (So)         153         79           10.         Richie Williams (So.)         151         07           11.         Raymond King (Fr.)         150         96           12.         Bryan Williams (Jr.)         148         88           13.         Devin Watson (Sr.)         142         19           14.         Arthur Massey (Sr.)         139         91           15.         Keith Smith (Sr.)         137         83           16.         Jeff Konek (Jr.)         132         84           17.         Dean Decker (Jr.)         131         77           18.         Xavier Thames (So.)         128         122           19.         Richie Williams (Fr.)         127         06           20.         Lamont Butler (Jr.)         126         23           Richie Williams (Sr.)         126         09         22.           22.         Michael Best (Sr.)         125         90           23.         Devin Watson (Jr.)         124         18           Deandre Moore (So.)         124         03         25.         Deandre Moore (Sr.)         122         01	7.		163	
Image: Second String Second Scing Scing Scing Second String Scing Second String Scing Second String Scing Scing Scing Second String Scing Sci			163	
10.         Richie Williams (So.)         151         07           11.         Raymond King (Fr.)         150         96           12.         Bryan Williams (Jr.)         148         88           13.         Devin Watson (Sr.)         142         19           14.         Arthur Massey (Sr.)         139         91           15.         Keith Smith (Sr.)         137         83           16.         Jeff Konek (Jr.)         131         77           18.         Xavier Thames (So.)         128         12           19.         Richie Williams (Fr.)         127         06           20.         Lamont Butler (Jr.)         126         23           Richie Williams (Sr.)         126         09           22.         Micheel Best (Sr.)         125         90           23.         Devin Watson (Jr.)         124         18           Deandre Moore (So.)         124         03         25.         Deandre Moore (Sr.)         122         01	9.	Tony Gwynn (So)	153	79
12.         Bryan Williams (Jr.)         148         88           13.         Devin Watson (Sr.)         142         19           14.         Arthur Massey (Sr.)         139         91           15.         Keith Smith (Sr.)         137         83           16.         Jeff Konek (Jr.)         132         84           17.         Dean Decker (Jr.)         131         77           18.         Xavier Thames (So.)         128         12           19.         Richie Williams (Fr.)         127         06           20.         Lamont Butler (Jr.)         126         03           21.         Michael Best (Sr.)         125         09           22.         Michael Best (Sr.)         125         90           23.         Devin Watson (Jr.)         124         18           Deandre Moore (So.)         124         03           25.         Deandre Moore (Sr.)         122         01	10.		151	07
13.         Devin Watson (Sr.)         142         19           14.         Arthur Massey (Sr.)         139         91           15.         Keith Smith (Sr.)         137         83           16.         Jeff Konek (Jr.)         132         84           17.         Dean Decker (Jr.)         131         77           18.         Xavier Thames (So.)         128         12           19.         Richie Williams (Fr.)         127         06           20.         Lamont Butler (Jr.)         126         23           Richie Williams (Sr.)         126         09           22.         Michael Best (Sr.)         125         90           23.         Devin Watson (Jr.)         124         18           Deandre Moore (So.)         124         03           25.         Deandre Moore (Sr.)         122         01	11.	Raymond King (Fr.)	150	96
14.         Arthur Massey (Sr.)         139         91           15.         Keith Smith (Sr.)         137         83           16.         Jeff Konek (Jr.)         132         84           17.         Dean Decker (Jr.)         131         77           18.         Xavier Thames (So.)         128         12           19.         Richie Williams (Fr.)         127         06           20.         Lamont Butler (Jr.)         126         23           Richie Williams (Sr.)         126         09           22.         Michael Best (Sr.)         125         90           23.         Devin Watson (Jr.)         124         18           Deandre Moore (So.)         124         03           25.         Deandre Moore (Sr.)         122         01	12.	Bryan Williams (Jr.)	148	88
15.         Keith Smith (Sr.)         137         83           16.         Jeff Konek (Jr.)         132         84           17.         Dean Decker (Jr.)         131         77           18.         Xavier Thames (So.)         128         12           19.         Richie Williams (Fr.)         127         06           20.         Lamont Butler (Jr.)         126         23           Richie Williams (Sr.)         126         09           22.         Micheel Best (Sr.)         125         90           23.         Deundre Moore (So.)         124         18           Deandre Moore (So.)         124         03           25.         Deandre Moore (Sr.)         122         01	13.	Devin Watson (Sr.)	142	19
16.         Jeff Konek (Jr.)         132         84           17.         Dean Decker (Jr.)         131         77           18.         Xavier Thames (So.)         128         12           19.         Richie Williams (Fr.)         127         06           20.         Lamont Butler (Jr.)         126         23           Richie Williams (Sr.)         126         09           22.         Michael Best (Sr.)         125         90           23.         Devin Watson (Jr.)         124         18           Deandre Moore (So.)         124         03           25.         Deandre Moore (Sr.)         122         01	14.	Arthur Massey (Sr.)	139	91
17.         Dean Decker (Jr.)         131         77           18.         Xavier Thames (So.)         128         12           19.         Richie Williams (Fr.)         127         06           20.         Lamont Butler (Jr.)         126         23           Richie Williams (Sr.)         126         09           22.         Michael Best (Sr.)         125         90           23.         Devin Watson (Jr.)         124         18           Deandre Moore (So.)         124         03           25.         Deandre Moore (Sr.)         122         01	15.	Keith Smith (Sr.)	137	83
18.         Xavier Thames (So.)         128         12           19.         Richie Williams (Fr.)         127         06           20.         Lamont Butler (Jr.)         126         23           Richie Williams (Sr.)         126         09           22.         Michael Best (Sr.)         125         90           23.         Devin Watson (Jr.)         124         18           Deandre Moore (So.)         124         03           25.         Deandre Moore (Sr.)         122         01	16.	Jeff Konek (Jr.)	132	84
19.         Richie Williams (Fr.)         127         06           20.         Lamont Butler (Jr.)         126         23           Richie Williams (Sr.)         126         09           22.         Michael Best (Sr.)         125         90           23.         Devin Watson (Jr.)         124         18           Deandre Moore (So.)         124         03           25.         Deandre Moore (Sr.)         122         01	17.	Dean Decker (Jr.)	131	77
20.         Lamont Butler (Jr.)         126         23           Richie Williams (Sr.)         126         09           22.         Micheel Best (Sr.)         125         90           23.         Devin Watson (Jr.)         124         18           Deandre Moore (So.)         124         03           25.         Deandre Moore (Sr.)         122         01	18.	Xavier Thames (So.)	128	12
Richie Williams (Sr.)         126         09           22.         Michael Best (Sr.)         125         90           23.         Devin Watson (Jr.)         124         18           Deandre Moore (So.)         124         03           25.         Deandre Moore (Sr.)         122         01	19.	Richie Williams (Fr.)	127	06
22.         Michael Best (Sr.)         125         90           23.         Devin Watson (Jr.)         124         18           Deandre Moore (So.)         124         03           25.         Deandre Moore (Sr.)         122         01	20.	Lamont Butler (Jr.)	126	23
23.         Devin Watson (Jr.)         124         18           Deandre Moore (So.)         124         03           25.         Deandre Moore (Sr.)         122         01		Richie Williams (Sr.)	126	09
Deandre Moore (So.)         124         03           25.         Deandre Moore (Sr.)         122         01	22.	Michael Best (Sr.)	125	90
25. Deandre Moore (Sr.) 122 01	23.	Devin Watson (Jr.)	124	18
		Deandre Moore (So.)	124	03
Chad Nelson (Jr.) 122 96	25.	Deandre Moore (Sr.)	122	01
		Chad Nelson (Jr.)	122	96

## Assist Average

		in existence since 1972-73 s	eason
Rk	Name (Class)	APG	Yr.
_1.	Tony Gwynn (Jr.)	8.2	80
2.	Keith Smith (Jr.)	7.3	82
3.	Tony Gwynn (Sr.)	6.31	81
4.	Dean Decker (Sr.)	6.28	78
5.	Wesley Stokes (Jr.)	5.8	04
6.	Bryan Williams (Jr.)	5.8	88
7.	Keith Smith (Sr.)	5.71	83

8.	Tony Gwynn (So.)	5.67	79
9.	Ray Leary (Sr.)	5.6	76
10.	Creon Dorsey (Jr.)	5.5	85

## Field Goals

rie	la G	oais		
Rk	DI	Name (Class)	FG	Yr.
1.	1.	Michael Cage (Sr.)	250	84
2.	2.	Anthony Watson (Sr.)	246	86
3.	3.	Jaedon LeDee (Sr.)	235	24
4.	4.	Kim Goetz (Sr.)	229	79
5.	5.	Brandon Heath (Sr.)	225	07
6.	6.	Anthony Watson (Jr.)	222	85
7.	7.	Randy Holcomb (Sr.)	220	02
8.	8.	Jalen McDaniels (So.)	212	19
9.	9.	Kawhi Leonard (So.)	211	11
10.	10.	Marty Dow (Sr.)	207	91
		Steve Copp (Sr.)	207	76
12.	12.	Kim Goetz (Jr.)	206	78
13.	13.	Brandon Heath (Jr.)	204	06
14.	14.	Shawn Jamison (Jr.)	203	90
15.	15.	Chase Tapley (Jr.)	200	12
		Aerick Sanders (Sr.)	200	04
17.	17.	Will Connelly (So.)	196	75
18.	18.	Steve Malovic (Sr.)	192	79
19.	19.	Michael Cage (Jr.)	191	83
20.	20.	Xavier Thames (Sr.)	188	14
21.	21.	Will Connelly (Jr.)	187	76
22.	22.	Matt Bradley (Sr.)	186	22
23.	23.	Mohamed Abukar (Sr.)	185	07
24.	24.	Tony Bland (Jr.)	185	02
25.	25.	Malachi Flynn (Jr.)	184	20

# **Field Goal Attempts**

1.         Brandon Heath (Sr.)         534         07           2.         Anthony Watson (Sr.)         520         86           3.         Brandon Heath (Jr.)         481         06           4.         Kawhi Leonard (So.)         475         11           Anthony Watson (Jr.)         475         18           6.         Xavier Thames (Sr.)         457         14           7.         Jalen McDaniels (So.)         455         19           8.         Kim Goetz (Sr.)         451         79           9.         Michael Cage (Sr.)         444         84           10.         Chase Tapley (Jr.)         440         12           11.         Brandon Heath (So.)         432         05           12.         Matt Bradley (Sr.)         428         72           14.         Randy Holcomb (Sr.)         426         02           15.         Matt Bradley (Sr.)         425         22           16.         Jaedon LeDee         422         24           17.         Devin Watson (Sr.)         421         19           18.         Malachi Flynn (Jr.)         417         20           Steve Copp (Sr.)         417         76<	DI	Name (Class)	FGA	Yr.
3.         Brandon Heath (Jr.)         481         06           4.         Kawhi Leonard (So.)         475         11           Anthony Watson (Jr.)         475         85           6.         Xavier Thames (Sr.)         457         14           7.         Jalen McDoniels (So.)         455         19           8.         Kim Goetz (Sr.)         451         79           9.         Michael Cage (Sr.)         445         84           10.         Chose Tapley (Jr.)         440         12           11.         Brandon Heath (So.)         432         05           12.         Matt Bradley (Sr.)         430         23           13.         Chris McMurrey (Jr.)         428         72           14.         Randy Holcomb (Sr.)         426         02           15.         Matt Bradley (Sr.)         425         22           16.         Jaedon LeDee         422         24           17.         Devin Watson (Sr.)         417         70           Steve Copp (Sr.)         417         76         20.         Tony Bland (Jr.)         417         20           21.         Jimmy Harris (Sr.)         413         72         22.<	1.	Brandon Heath (Sr.)	534	07
4.         Kawhi Leonard (So.)         475         11           Anthony Watson (Jr.)         475         85           6.         Xavier Thames (Sr.)         457         14           7.         Jalen McDaniels (So.)         455         19           8.         Kim Goetz (Sr.)         451         14           9.         Michael Cage (Sr.)         451         79           9.         Michael Cage (Sr.)         445         84           10.         Chose Tapley (Jr.)         440         12           11.         Brandon Heath (So.)         432         05           12.         Matt Bradley (Sr.)         426         02           13.         Chris McMurray (Jr.)         426         02           14.         Randy Holcomb (Sr.)         426         02           15.         Matt Bradley (Sr.)         421         19           18.         Malachi Hynn (Jr.)         417         20           Steve Copp (Sr.)         417         76         20.           20.         Tony Bland (Jr.)         416         02           21.         Jimmy Harris (Sr.)         413         72           22.         Will Connelly (So.) <td< td=""><td>2.</td><td>Anthony Watson (Sr.)</td><td>520</td><td>86</td></td<>	2.	Anthony Watson (Sr.)	520	86
4.         Kawhi Leonard (So.)         475         11           Anthony Watson (Jr.)         475         85           6.         Xavier Thames (Sr.)         457         14           7.         Jalen McDaniels (So.)         455         19           8.         Kim Goetz (Sr.)         451         14           9.         Michael Cage (Sr.)         451         79           9.         Michael Cage (Sr.)         445         84           10.         Chose Tapley (Jr.)         440         12           11.         Brandon Heath (So.)         432         05           12.         Matt Bradley (Sr.)         426         02           13.         Chris McMurray (Jr.)         426         02           14.         Randy Holcomb (Sr.)         426         02           15.         Matt Bradley (Sr.)         421         19           18.         Malachi Hynn (Jr.)         417         20           Steve Copp (Sr.)         417         76         20.           20.         Tony Bland (Jr.)         416         02           21.         Jimmy Harris (Sr.)         413         72           22.         Will Connelly (So.) <td< td=""><td>3.</td><td>Brandon Heath (Jr.)</td><td>481</td><td>06</td></td<>	3.	Brandon Heath (Jr.)	481	06
6.         Xavier Thames (Sr.)         457         14           7.         Jalen McDaniels (So.)         455         19           8.         Kim Goetz (Sr.)         451         79           9.         Michael Cage (Sr.)         445         84           10.         Chase Tapley (Ir.)         440         12           11.         Brandon Heath (So.)         432         05           12.         Matt Bradley (sr.)         430         23           13.         Chris McMurray (Ir.)         428         72           14.         Randy Holcomb (Sr.)         426         02           15.         Matt Bradley (Sr.)         425         22           16.         Jaedon LeDee         422         24           17.         Devin Watson (Sr.)         421         19           18.         Malachi Flynn (Jr.)         417         76           20.         Tony Bland (Jr.)         416         02           21.         Jimmy Harris (Sr.)         413         72           22.         Will Connelly (So.)         410         75           23.         Jamaal Franklin (Jr.)         409         13           24.         Kim Goetz (Jr.)	4.		475	11
7.         Jalen McDaniels (So.)         455         19           8.         Kim Goetz (Sr.)         451         79           9.         Michael Cage (Sr.)         445         84           10.         Chase Tapley (Jr.)         440         12           11.         Brandon Heath (So.)         432         05           12.         Matt Bradley (sr.)         430         23           13.         Chris McMurray (Jr.)         428         72           14.         Randy Holcomb (Sr.)         426         02           15.         Matt Bradley (Sr.)         425         22           16.         Jaedon LeDee         422         24           17.         Devin Watson (Sr.)         417         20           Steve Copp (Sr.)         417         76         20.         Tory Bland (Jr.)         416         02           21.         Jimmy Harris (Sr.)         413         72         22.         Will Connelly (So.)         410         75           23.         Jamaal Franklin (Jr.)         409         13         24.         Kim Goetz (Jr.)         401         78		Anthony Watson (Jr.)	475	85
8.         Kim Goetz (Sr.)         451         79           9.         Michael Cage (Sr.)         445         84           10.         Chase Tapley (Jr.)         440         12           11.         Brandon Heath (So.)         432         05           12.         Matt Bradley (sr.)         430         23           13.         Chris McMurray (Jr.)         428         72           14.         Randy Holcomb (Sr.)         426         02           15.         Matt Bradley (Sr.)         425         22           16.         Jaedon LeDee         422         24           17.         Devin Watson (Sr.)         417         20           Steve Copp (Sr.)         417         76         20.         Tony Bland (Jr.)         416         02           21.         Jimmy Harris (Sr.)         413         72         22.         Will Connelly (So.)         410         75           23.         Jamaal Franklin (Jr.)         409         13         24.         Kim Goetz (Jr.)         401         78	6.	Xavier Thames (Sr.)	457	14
9. Michael Cage (Sr.)         445         84           10. Chose Tapley (Jr.)         440         12           11. Brandon Heath (So.)         432         05           12. Matt Bradley (Sr.)         430         23           13. Chris McMurray (Jr.)         428         72           14. Randy Holcomb (Sr.)         426         02           15. Matt Bradley (Sr.)         426         02           16. Jaedon LeDee         422         24           17. Devin Watson (Sr.)         417         20           Steve Copp (Sr.)         417         76           20. Tony Bland (Jr.)         416         02           21. Jimmy Harris (Sr.)         413         72           22. Will Connelly (So.)         410         75           23. Jamaal Franklin (Jr.)         409         13           24. Kim Goetz (Jr.)         401         78	7.	Jalen McDaniels (So.)	455	19
10.         Chase Tapley (Jr.)         440         12           11.         Brandon Heath (So.)         432         05           12.         Matt Bradley (sr.)         430         23           13.         Chris McMurrey (Jr.)         428         72           14.         Randy Holcomb (Sr.)         426         02           15.         Matt Bradley (sr.)         425         24           16.         Jaedon LeDee         422         24           17.         Devin Watson (Sr.)         421         19           18.         Malachi Flynn (Jr.)         417         20           Steve Copp (Sr.)         417         76           20.         Tony Bland (Jr.)         416         02           21.         Jimmy Harris (Sr.)         413         72           22.         Will Connelly (So.)         410         75           23.         Jamaal Franklin (Jr.)         409         13           24.         Kim Goetz (Jr.)         401         78	8.	Kim Goetz (Sr.)	451	79
11.         Brandon Heath (So.)         432         05           12.         Matt Bradley (sr.)         430         23           13.         Chris McMurray (Jr.)         428         72           14.         Randy Holcomb (Sr.)         426         02           15.         Matt Bradley (sr.)         425         22           16.         Jaedon LeDee         422         24           17.         Devin Watson (Sr.)         421         19           18.         Malachi Flynn (Jr.)         417         20           Steve Copp (Sr.)         417         76         20.           21.         Jimmy Harris (Sr.)         413         72           22.         Will Connelly (So.)         410         75           23.         Jamaal Franklin (Jr.)         409         13           24.         Kim Goetz (Jr.)         401         78	9.	Michael Cage (Sr.)	445	84
12.         Matt Bradley (sr.)         430         23           13.         Chris McMurray (Jr.)         428         72           14.         Randy Holcomb (Sr.)         426         02           15.         Matt Bradley (Sr.)         425         22           16.         Jaedon LeDee         422         24           17.         Devin Watson (Sr.)         421         19           18.         Malachi Flynn (Jr.)         417         20           Steve Copp (Sr.)         417         76           20.         Tony Bland (Jr.)         416         02           21.         Jimmy Harris (Sr.)         413         72           22.         Will Connelly (So.)         410         75           23.         Jamaal Franklin (Jr.)         409         13           24.         Kim Goetz (Jr.)         401         78	10.	Chase Tapley (Jr.)	440	12
13.         Chris McMurray (Jr.)         428         72           14.         Randy Holcomb (Sr.)         426         02           15.         Matt Bradley (Sr.)         425         22           16.         Jaedon LeDee         422         24           17.         Devin Watson (Sr.)         421         19           18.         Malachi Flynn (Jr.)         417         20           Steve Copp (Sr.)         417         76           20.         Tony Bland (Jr.)         416         02           21.         Jimmy Harris (Sr.)         413         72           22.         Will Connelly (So.)         410         75           23.         Jamaal Franklin (Jr.)         409         13           24.         Kim Goetz (Jr.)         401         78	11.	Brandon Heath (So.)	432	05
14.         Randy Holcomb (Sr.)         426         02           15.         Matt Bradley (Sr.)         425         22           16.         Jaedon LeDee         422         24           17.         Devin Watson (Sr.)         421         19           18.         Malachi Hynn (Jr.)         417         20           Steve Copp (Sr.)         417         76           20.         Tony Bland (Jr.)         416         02           21.         Jimmy Harris (Sr.)         413         72           22.         Will Connelly (So.)         410         75           23.         Jamaal Franklin (Jr.)         409         13           24.         Kim Goetz (Jr.)         401         78	12.	Matt Bradley (sr.)	430	23
15.         Matt Bradley (Sr.)         425         22           16.         Jaedon LeDee         422         24           17.         Devin Watson (Sr.)         421         19           18.         Malachi Flynn (Jr.)         417         20           Steve Copp (Sr.)         417         76           20.         Tony Bland (Jr.)         416         02           21.         Jimmy Harris (Sr.)         413         72           22.         Will Connelly (So.)         410         75           23.         Jamaal Franklin (Jr.)         409         13           24.         Kim Goetz (Jr.)         401         78	13.	Chris McMurray (Jr.)	428	72
16.         Jaedon LeDee         422         24           17.         Devin Watson (Sr.)         421         19           18.         Malachi Flynn (Jr.)         417         20           Steve Copp (Sr.)         417         76           20.         Tony Bland (Jr.)         416         02           21.         Jimmy Harris (Sr.)         413         72           22.         Will Connelly (So.)         410         75           23.         Jamaal Franklin (Jr.)         409         13           24.         Kim Goetz (Jr.)         401         78	14.	Randy Holcomb (Sr.)	426	02
17. Devin Watson (Sr.)         421         19           18. Malachi Flynn (Jr.)         417         20           Steve Copp (Sr.)         417         76           20. Tony Bland (Jr.)         416         02           21. Jimmy Harris (Sr.)         413         72           22. Will Connelly (So.)         410         75           23. Jamaal Franklin (Jr.)         409         13           24. Kim Goetz (Jr.)         401         78	15.	Matt Bradley (Sr.)	425	22
18.         Malachi Flynn (Jr.)         417         20           Steve Copp (Sr.)         417         76           20.         Tony Bland (Jr.)         416         02           21.         Jimmy Harris (Sr.)         413         72           22.         Will Connelly (So.)         410         75           23.         Jamaal Franklin (Jr.)         409         13           24.         Kim Goetz (Jr.)         401         78	16.	Jaedon LeDee	422	24
Steve Copp (Sr.)         417         76           20.         Tony Bland (Jr.)         416         02           21.         Jimmy Harris (Sr.)         413         72           22.         Will Connelly (So.)         410         75           23.         Jamaal Franklin (Jr.)         409         13           24.         Kim Goetz (Jr.)         401         78	17.	Devin Watson (Sr.)	421	19
20.         Tony Bland (Jr.)         416         02           21.         Jimmy Harris (Sr.)         413         72           22.         Will Connelly (So.)         410         75           23.         Jamaal Franklin (Jr.)         409         13           24.         Kim Goetz (Jr.)         401         78	18.	Malachi Flynn (Jr.)	417	20
21.         Jimmy Harris (Sr.)         413         72           22.         Will Connelly (So.)         410         75           23.         Jamaal Franklin (Jr.)         409         13           24.         Kim Goetz (Jr.)         401         78		Steve Copp (Sr.)	417	76
22.         Will Connelly (So.)         410         75           23.         Jamaal Franklin (Jr.)         409         13           24.         Kim Goetz (Jr.)         401         78	20.	Tony Bland (Jr.)	416	02
23.         Jamaal Franklin (Jr.)         409         13           24.         Kim Goetz (Jr.)         401         78	21.	Jimmy Harris (Sr.)	413	72
24. Kim Goetz (Jr.) 401 78	22.	Will Connelly (So.)	410	75
	23.	Jamaal Franklin (Jr.)	409	13
25 Jamaal Franklin (So.) 400 12	24.	Kim Goetz (Jr.)	401	78
	25.	Jamaal Franklin (So.)	400	12

# Field Goal Percentage

IIC		ourrentennuge		
		· ·	min. 5 FGA per	game
Rk	DI	Name (Class)	Pct.	Ýr.
1.	-	Danny Newport (Fr.)	79.9	54
2.	1.	Billy White (So.)	66.3	09
3.	2.	Billy White (Fr.)	61.5	08
4.	3.	Leon Carter (Sr.)	60.5	96
5.	4.	Leonard Allen (Sr.)	60.1	85
6.	5.	Kevin Betts (Sr.)	59.8	98
7.	6.	Jerome Habel (Jr.)	59.6	07
8.	7.	Yanni Wetzell (Sr.)	59.2	20
9.	8.	Jalen McDaniels (Fr.)	58.6	18
10.	9.	Billy White (Jr.)	58.3	10
11.	10.	Mitch McMullen (Sr.)	58.0	89
12.	11.	Joe McNaull (So.)	57.9	92
13.	12.	Nathan Mensah (Jr.)	57.8	21
14.	13.	Von Jacobsen (Sr.)	57.3	71
15.	14.	Marty Dow (Sr.)	57.2	91
16.	15.	Michael Cage (Jr.)	57.0	83

# Individual Season Records

17.	16.	Kevin Betts (Jr.)	56.9	97
18.	17.	Shawn Jamison (Jr.)	56.23	90
19.	18.	Leonard Allen (So.)	56.20	83
20.	19.	Billy White (Sr.)	56.18	11
		Michael Cage (Sr.)	56.18	84
22.	21.	Steve Malovic (Jr.)	56.0	78
23.	22.	Michael Kennedy (Sr.)	55.93	85
24.	23.	Leonard Allen (Jr.)	55.88	84
25.	24.	Roy Kruiswyk (Sr.)	55.84	98
26.	25.	Michael Cage (Fr.)	55.83	81
		Jaedon LeDee (Sr.)	55.7	24

## Three-Point Field Goals

Three	e-Point Field Go	oals	
	i	n existence since 1986-87	season
Rk	Name (Class)	3FGs	Yr.
1.	Tony Ross (Fr.)	104	87
2.	Tony Ross (So.)	100	88
3.	Brandon Heath (Jr.)	98	06
4.	Devin Watson (Sr.)	89	19
5.	Brandon Heath (Sr.)	87	07
6.	Jordan Schakel (Sr.)	83	21
7.	John Sharper (Sr.)	79	06
8.	Chase Tapley (Jr.)	77	12
9.	Malachi Flynn (Jr.)	76	20
10.	D.J. Gay (Sr.)	73	11
11.	Jason Richey (Sr.)	72	98
12.	Jordan Schakel (Jr.)	71	20
	Trey Kell (So.)	71	16
14.	Chase Tapley (Sr.)	70	13
15.	Kyle Spain (Sr.)	67	09
16.	Al Faux (Sr.)	66	02
	Tony Ross (Jr.)	66	89
18.	Jason Richey (Jr.)	64	97
19.	Xavier Thames (Sr.)	61	14
	D.J. Gay (Jr.)	61	10
21.	Matt Bradley (Sr.)	57	23
	Matt Bradley (Sr.)	57	22
23.	Jeremy Hemsley (So.)	56	17
	Michael Best (Sr.)	56	90
25.	Josko Visnjic (Jr.)	55	98

# Three-Point Field Goal Atts.

		in existence since 198	6-87 season
Rk	Name (Class)	3FG	A Yr.
1.	Brandon Heath (Sr.)	2	47 07
2.	Brandon Heath (Jr.)	2	40 06
3.	Devin Watson (Sr.)	2	33 19
4.	Tony Ross (Fr.)	2	23 87
5.	Tony Ross (So.)	2	13 88
6.	Malachi Flynn (Jr.)	2	04 <u>20</u>
	D.J. Gay (Sr.)	2	04 11
8.	Jason Richey (Sr.)	2	0 <u>2</u> 98
9.	John Sharper (Sr.)	1	88 06
10.	Chase Tapley (Sr.)	]	<u>86 13</u>
11.	Trey Kell (So.)	1	85 16
12.	Jordan Schakel (Sr.)	1	<u>80 21</u>
13.	Josko Visnjic (Jr.)	1	<u>79 98</u>
	Jason Richey (Jr.)	12	<u>79 97</u>
15.	Chase Tapley (Jr.)	12	78 12
16.	Michael Best (Sr.)	1	<u>73 90</u>
17.	Kyle Spain (Sr.)	12	71 09
18.	Xavier Thames (Sr.)	]	64 14
19.	Jordan Schakel (Jr.)	1	<u>63 20</u>
20.	Al Faux (Sr.)	]	61 02
21.	Matt Bradley (Sr.)	]	60 23
	D.J. Gay (Jr.)	1	60 10
	Brandon Heath (Fr.)	]	<u>60 04</u>
24.	Darrion Trammell (Si	.) 1	59 23
25.	Jamaal Franklin (So.	) 1	57 12

## **Three-Point FG Percentage**

	min. 20 3FGs; in existence since 1986-87 season			
Rk	Name (Class)	Pct.	Yr.	
1.	Jason Hamilton (Fr.)	50.0	93	
2.	Tony Ross (So.)	46.9	88	
3.	Chad Nelson (Fr.)	46.7	94	
4.	Tony Ross (Fr.)	46.6	87	
5.	Jordan Schakel (Sr.)	46.1	21	

6.	Richie Williams (So.)	45.8	07
7.	Adam Seiko (Sr.)	45.7	23
8.	Jordan Schakel (Jr.)	43.6	20
9.	James Rahon (So.)	43.4	11
10.	Chase Tapley (Jr.)	43.3	12
11.	Tony Ross (Jr.)	43.1	89
12.	Michael Best (Jr.)	42.9	89
13.	Al Faux (Jr.)	42.1	01
14.	John Sharper (Sr.)	42.0	06
15.	Jordan Schakel (So.)	41.5	19
16.	Al Faux (Sr.)	41.0	02
17.	Brady Trenkle (So.)	40.84	97
18.	Brandon Heath (Jr.)	40.83	06
19.	Adam Seiko (Sr.)	40.43	22
20.	Steve Sir (Fr.)	40.4	03
21.	Terrell Gomez (Sr.)	40.2	21
22.	Matt Bradley (Sr.)	40.1	22
23.	John Sharper (So.)	40.0	04
24.	Matt Mitchell (Jr.)	39.3	20
25.	Chad Baker-Mazara (So.)	39.28	22

## Free Throws

	• •			
Rk	DI	Name (Class)	FT	Yr.
1.	-	Bob Brady (Jr.)	213	53
2.	1.	Jaedon LeDee (Sr.)	210	24
3.	2.	Xavier Thames (Sr.)	196	14
4.	3.	Marcus Slaughter (Jr.)	192	06
5.	4.	Michael Cage (Sr.)	186	84
	-	Bernie Finlay (Sr.)	186	60
7.	5.	Jamaal Franklin (Jr.)	180	13
8.	-	Tony Pinkins (So.)	170	55
9.	6.	Michael Cage (Jr.)	165	83
	-	Tony Pinkins (Sr.)	165	57
11.	7.	Jamaal Franklin (So.)	160	12
12.	-	Tony Pinkins (Jr.)	150	56
13.	-	Bob Brady (Sr.)	145	54
14.	8.	Chad Nelson (Sr.)	142	97
15.	9.	Marcus Slaughter (So.)	141	05
16.	10.	Anthony Watson (Sr.)	138	86
17.	9.	Winston Shepard (Sr.)	137	16
		Kyle Spain (Sr.)	137	09
		Leonard Allen (Sr.)	137	85
20.	12.	Brandon Heath (So.)	132	05
21.	13.	John Martens (Sr.)	130	86
22.	14.	Matt Mitchell (Sr.)	123	21
23.	15.	Jason Richey (Jr.)	122	97
		Chad Nelson (So.)	122	95
25.	17.	Malachi Flynn (Jr.)	120	20
		Tony Bland (Jr.)	120	02
		Devin Watson (Sr.)	118	19

# Free Throw Attempts

DI	Name (Class)	FTA	<u>Yr.</u>
<u> </u>	Jaedon LeDee (Sr.)	286	24
2.	Marcus Slaughter (Jr.)	252	06
3.	Michael Cage (Sr.)	251	84
4.	Xavier Thames (Sr.)	235	14
5.	Shawn Jamison (Jr.)	232	90
6.	Jamaal Franklin (Jr.)	229	13
. 7.	Michael Cage (Jr.)	221	83
8.	Leonard Allen (Sr.)	204	85
9.	Winston Shepard (So.)	202	14
	Marcus Slaughter (So.)	202	05
11.	Jamaal Franklin (So.)	200	12
12.	Winston Shepard (Sr.)	194	16
13.	John Martens (Sr.)	183	86
14.	Anthony Watson (Sr.)	182	86
15.	Mitch McMullen (Jr.)	181	88
16.	Mitch McMullen (Sr.)	175	89
17.	Lorrenzo Wade (Jr.)	173	08
18.	Myron Epps (So.)	172	00
19.	Tony Bland (Sr.)	171	03
20.	Tony Bland (Jr.)	169	04
21.	Malcolm Thomas (Jr.)	167	10
	Randy Holcomb (Sr.)	167	02
23.	Chad Nelson (Sr.)	166	97
24.	Kyle Spain (Sr.)	164	09
25.	Mike Mackell (Sr.)	164	03
		101	

# Free Throw Percentage

			min. 3 FTA pei	r game
Rk	DI	Name (Class)	Pct.	Ŷr.
_1.	1.	Kim Goetz (Sr.)	90.2	79
2.	2.	Matt Mitchell (Jr.)	87.3	20
3.	3.	Jason Richey (Sr.)	85.7	98
4.	4.	Malachi Flynn (Jr.)	85.7	20
5.	5.	Chad Nelson (Sr.)	85.5	97
6.	6.	Gary Schneider (Sr.)	85.2	71
7	7.	Brandon Heath (Jr.)	84.9	06
8.	8.	Steve Malovic (Sr.)	83.7	79
9.	9.	Kyle Spain (Sr.)	83.5	09
10.	10.	Xavier Thames (Sr.)	83.4	14
11.	-	Mike Spilger (Sr.)	83.3	70
	-	Bob Brady (Sr.)	83.3	54
13.	11.	Mohamed Abukar (Sr.)	82.9	07
14.	12.	Xavier Thames (So.)	82.8	12
15.	-	Bernie Finlay (So.)	82.6	59
16.	13.	Brandon Heath (So.)	82.0	05
17.	14.	Courtie Miller (Jr.)	81.7	93
18.	15.	Mark Delsman (Sr.)	81.3	77
19.	16.	Courtie Miller (Sr.)	81.1	94
		Steve Malovic (Jr.)	81.1	78
21.	18.	Matt Mitchell (Sr.)	80.9	21
22.	19.	Jamaal Franklin (So.)	80.0	12
		Kyle Spain (Jr.)	80.0	08
24.	21.	Chad Nelson (Jr.)	79.8	96
25.	22.	Tony Gwynn (Jr.)	79.0	80

# Blocks

	in existence since 1978-79 sease		
Rk	Name (Class)	Blks.	Yr.
1.	Skylar Spencer (Jr.)	91	15
2.	Skylar Spencer (So.)	89	14
3.	Leonard Allen (Sr.)	82	85
4.	Malcolm Thomas (Sr.)	75	11
5.	Skylar Spencer (Sr.)	72	16
6.	Nathan Mensah (Sr.)	71	22
7.	Nathan Mensah (Sr.)	64	23
8.	Valentine Izundu (Sr.)	53	17
8.	Malcolm Thomas (Jr.)	52	10
10.	Skylar Spencer (Fr.)	51	13

## **Steals**

		in existence since	1978-79	season
Rk	Name (Class)		Stls.	Yr.
1.	Richie Williams (Sr.)		77	09
2.	Anthony Watson (Jr.)		74	85
3.	Richie Williams (So.)		69	07
4.	Matt Watts (Sr.)		65	99
	Michael Best (Sr.)		65	90
6.	Brandon Heath (Sr.)		64	07
7.	Brandon Heath (So.)		63	05
	Raymond King (Fr.)		63	96
	Creon Dorsey (Jr.)		63	85
10.	Lorrenzo Wade (So.)		62	07

# **Minutes Played**

IVIINU	tes Playea		
		since 1978-79	season
Rk	Name (Class)	Min.	Yr.
1.	D.J. Gay (Sr.)	1,302	11
2.	Brandon Heath (Sr.)	1,217	07
3.	JJ O'Brien (Sr.)	1,183	15
4.	D.J. Gay (Jr.)	1,175	10
5.	Kawhi Leonard (So.)	1,172	11
6.	Brandon Heath (Jr.)	1,164	06
7.	Chase Tapley (Jr.)	1,157	12
8.	Devin Watson (Sr.)	1,155	19
9.	Tony Bland (Jr.)	1,140	02
10.	Malcolm Thomas (Sr.)	1,126	11
11.	Xavier Thames (Sr.)	1,126	14
12.	Richie Williams (So.)	1,123	07
13.	Jamaal Franklin (Jr.)	1,091	13
14.	Richie Williams (Sr.)	1,090	09
15.	Michael Cage (Sr.)	1,085	84
16.	Trey Kell (So.)	1,084	16
17.	Shawn Jamison (Jr.)	1,082	90
18.	Jaedon LeDee (Sr.)	1,080	24

# Individual Season Records

19.	Michael Cage (So.)	1,076	82
20.	Malachi Flynn (Jr.)	1,072	20
21.	Michael Cage (Jr.)	1,070	83
22.	Winston Shepard (Sr.)	1,067	16
	Randy Holcomb (Sr.)	1,067	02
24.	Kawhi Leonard (Fr.)	1,064	10
25.	Malcolm Thomas (Jr.)	1,063	10

# **Efficiency Points**

Rk         Name (Class)           1.         Michael Cage (Sr.)           2.         Jaedon LeDee (Sr.)           3.         Kawhi Leonard (So.)           4.         Michael Cage (Jr.)	since 1978-79 Pts. 820 735 725 717 659 643	Yr. 84 24 11 83 13
1.     Michael Cage (Sr.)       2.     Jaedon LeDee (Sr.)       3.     Kawhi Leonard (So.)       4.     Michael Cage (Jr.)	820 735 725 717 659	84 24 11 83 13
2.         Jaedon LeDee (Sr.)           3.         Kawhi Leonard (So.)           4.         Michael Cage (Jr.)	735 725 717 659	24 11 83 13
3.         Kawhi Leonard (So.)           4.         Michael Cage (Jr.)	725 717 659	11 83 13
4. Michael Cage (Jr.)	717 659	83 13
	659	13
5. Jamaal Franklin (Jr.)	643	
6. Marcus Slaughter (Jr.)		06
7. Aerick Sanders (Sr.)	634	04
8. Malcolm Thomas (Sr.)	628	11
9. Steve Malovic (Sr.)	620	79
10. Malachi Flynn (Sr.)	619	20
11. Kawhi Leonard (Fr.)	597	10
12. Jalen McDaniels (So.)	589	19
Marty Dow (Sr.)	589	91
14. Randy Holcomb (Sr.)	584	02
15. Leonard Allen (Sr.)	584	85
16. Xavier Thames (Sr.)	558	14
17. Jamaal Franklin (So.)	545	12
18. Michael Cage (Fr.)	537	81
19. Anthony Watson (Sr.)	527	86
20. Malcolm Thomas (Jr.)	525	10
21. Jalen McDaniels (Fr.)	519	18
22. Chase Tapley (Jr.)	517	12
23. Leon Carter (Sr.)	504	96
24. Brandon Heath (Sr.)	503	07
25. Rodney Hawkins (Sr.)	503	98

# Efficiency Average

Efficiency Average		since 1978-79 se	
Rk	Name (Class)	EPG	Yr.
1.	Michael Cage (Sr.)	29.29	84
2.	Michael Cage (Jr.)	25.61	83
3.	Steve Malovic (Sr.)	22.96	79
4.	Jaedon LeDee (Sr.)	22.27	24
5.	Marcus Slaughter (Jr.)	21.43	06
6.	Aerick Sanders (Sr.)	21.13	04
7.	Nathan Mensah (Sr.)	21.06	23
8.	Marty Dow (Sr.)	20.31	91
9.	Kawhi Leonard (So.)	20.14	11
10.	Jamaal Franklin (Jr.)	19.97	13
11.	Michael Cage (Fr.)	19.89	81
12.	Malachi Flynn (Jr.)	19.34	20
13.	Leonard Allen (Sr.)	18.84	85
14.	Anthony Watson (Sr.)	18.82	86
15.	Kim Goetz (Sr.)	18.23	79
16.	Marcus Slaughter (So.)	18.22	05
17.	Keshad Johnson (Sr.)	17.99	23
18.	Randy Holcomb (Sr.)	17.70	02
19.	Kawhi Leonard (Fr.)	17.55	10
20.	Leon Carter (Sr.)	17.38	96
21.	Rodney Hawkins (Sr.)	17.34	88
22.	Jalen McDaniels (So.)	17.32	19
23.	Lamont Butler (Jr.)	17.28	23
24.	Aguek Arop (Sr.)	17.05	23
25.	Jamaal Franklin (So.)	17.03	12

# Pts.-Rebs.-Assists (PRA)

		since 1972-73	since 1972-73 season	
Rk	Name (Class)	PRA	Yr.	
1.	Michael Cage (Sr.)	1,050	84	
2.	Kawhi Leonard (So.)	1,028	11	
3.	Jaedon LeDee (Sr.)	1,018	24	
4.	Jamaal Franklin (Jr.)	981	13	
5.	Michael Cage (Jr.)	932	83	
6.	Randy Holcomb (Sr.)	911	02	
7.	Jalen McDaniels (So.)	894	19	
8.	Brandon Heath (Sr.)	884	07	
9.	Marcus Slaughter (Jr.)	879	06	

10.	Malachi Flynn (Jr.)	870	20
11.	Anthony Watson (Sr.)	868	86
12.	Jamaal Franklin (So.)	856	12
13.	Xavier Thames (Sr.)	853	14
14.	Kawhi Leonard (Fr.)	834	10
15.	Brandon Heath (Jr.)	832	06
	Steve Copp (Sr.)	832	76
17.	Aerick Sanders (Sr.)	808	04
18.	Malcolm Thomas (Sr.)	807	11
19.	Matt Bradley (Sr.)	801	22
20.	Steve Malovic (Sr.)	793	79
21.	Devin Watson (Sr.)	791	19
22.	Marty Dow (Sr.)	786	91
23.	Will Connelly (Jr.)	771	76
24.	Winston Shepard (Sr.)	768	16
25.	Tony Bland (Jr.)	762	02

	Zylan Cheatham (Fr.)	28	16
	Trey Kell (So.)	28	16
	Malik Pope (So.)	28	16
	Skylar Spencer (Sr.)	28	16
	Tim Shelton (Jr.)	28	11
29.	Adam Seiko (So.)	27	20
	Jeremy Hemsley (Fr.)	27	16
	Winston Shepard (Sr.)	27	16
	JJ O'Brien (Sr.)	27	16
	Winston Shepard (Jr.)	27	16
	Skylar Spencer (Jr.)	27	16

## **PRA Average**

Rk         Name (Class)           1.         Michael Cage (Sr.)           2.         Michael Cage (Jr.)           3.         Anthony Watson (Sr.)           4.         Jaedon LeDee (Sr.)           5.         Jamaal Franklin (Jr.)	since 1972-73 sea	
2.         Michael Cage (Jr.)           3.         Anthony Watson (Sr.)           4.         Jaedon LeDee (Sr.)	PRA/G	Yr.
2.         Michael Cage (Jr.)           3.         Anthony Watson (Sr.)           4.         Jaedon LeDee (Sr.)	37.50	84
4. Jaedon LeDee (Sr.)	33.29	83
	31.00	86
5. Jamaal Franklin (Jr.)	30.85	24
	29.73	13
6. Steve Malovic (Sr.)	29.37	79
7. Marcus Slaughter (Jr.)	29.30	06
8. Steve Copp (Sr.)	28.69	76
9. Chris McMurray (Jr.)	28.64	72
10. Kawhi Leonard (So.)	28.56	11
11. Marcus Slaughter (So.)	28.04	05
12. Randy Holcomb (Sr.)	27.61	02
13. Will Connelly (So.)	27.52	75
14. Malachi Flynn (Jr.)	27.19	20
15. Marty Dow (Sr.)	27.10	91
16. Aerick Sanders (Sr.)	26.93	04
17. Brandon Heath (Sr.)	26.78	07
18. Kim Goetz (Sr.)	26.77	79
19. Jamaal Franklin (So.)	26.75	12
20. Will Connelly (Jr.)	26.59	76
21. Jalen McDaniels	26.29	19
22. Carlus Groves (Sr.)	25.95	94
23. Brandon Heath (So.)	25.52	05
24. Jason Richey (Jr.)	25.48	97
25. Brandon Heath (Jr.)	25.21	06

## Victories

VICIUII	62		
DI	Name (Class)	Wins	Yr.
1.	Brian Carlwell (Sr.)	34	11
	D.J. Gay (Sr.)	34	11
	James Rahon (So.)	34	11
	Malcolm Thomas (Sr.)	34	11
5.	Kawhi Leonard (So.)	33	11
	Billy White (Sr.)	33	11
7.	Matt Bradley (Sr.)	32	23
	Lamont Butler (Sr.)	32	23
	Keshad Johnson (Sr.)	32	23
	Jaedon LeDee (Sr.)	32	23
	Nathan Mensah (Sr.)	32	23
	Micah Parrish (Jr.)	32	23
7.	Aquek Arop (Sr.)	31	23
	Darrion Trammell (Sr.)	31	23
	Matt Shrigley (Fr.)	31	14
	Skylar Spencer (So.)	31	14
	Xavier Thames (Sr.)	31	14
	Chase Tapley (So.)	31	11
11.	Adam Seiko (Sr.)	30	23
	KJ Feagin (Sr.)	30	20
	Malachi Flynn (Jr.)	30	20
	Matt Mitchell (Jr.)	30	20
	Trey Pulliam (Jr.)	30	20
	Jordan Schakel (Jr.)	30	20
	Yanni Wetzell (Sr.)	30	20
	Josh Davis (Sr.)	30	14
	JJ O'Brien (So.)	30	14
	Winston Shepard (So.)	30	14
20.	Dwayne Polee II (Jr.)	29	14
	Ageel Quinn (Jr.)	29	14
22.	Dakarai Allen (Jr.)	28	16
	Angelo Chol (Sr.)	28	16
	•		

# Individual Career Records

# Points

	III S				
Rk	DI	Name	Years	GP	<b>Points</b>
_1.	1.	Brandon Heath	04-05-06-07	125	2,189
2.	2.	Michael Cage	81-82-83-84	112	1,846
3.	3.	Anthony Watson	83-84-85-86	110	1,735
4.	4.	Chase Tapley	10-11-12-13	134	1,526
5.	-	Tony Pinkins	55-56-57	82	1,475
6.	5.	Matt Mitchell	18-19-20-21	124	1,471
7.	6.	Trey Kell	15-16-17-18	134	1,403
8.	7.	Winston Shepard	13-14-15-16	139	1,401
9.	8.	Jeremy Hemsley	16-17-18-19	134	1,392
10.	-	Bob Brady	52-53-54	74	1,389
11.	9.	Steve Copp	73-74-75-76	93	1,307
12.	10.	Billy White	08-09-10-11	134	1,294
13.		Al Śkalecky	66-67-68	82	1,271
14.	11.	Tony Ross	87-88-89	85	1,259
15.	12.	Xavier Thames	12-13-14	97	1,232
16.	13.	Kyle Spain	06-07-08-09	115	1,230
17.	14.	Chad Nelson	94-95-96-97	112	1,225
18.	15.	Marcus Slaughter	04-05-06	87	1,211
19.	16.	Lorrenzo Wade	07-08-09	92	1,200
20.	17.	Will Connelly	75-76-77	82	1,188
		Von Jacobsen	69-70-71	78	1,188
22.	18.	Jamaal Franklin	11-12-13	87	1,181
23.	19.	D.J. Gay	08-09-10-11	140	1,178
24.	20.	Malik Pope	15-16-17-18	125	1,111
25.	-	Bernie Finlay	58-59-60	73	1,110
26.	21.	Myron Epps	99-00-01-02	113	1,090
27.	22.	Eddie Morris	80-81-82-83	105	1,089
28.		Danny Newport	54-55-56	76	1,048
29.	-	Milton Phelps	39-40-41	97	1,043
30.	23.	Jordan Schakel	18-19-20-21	121	1,034
	-	Dave Miller	66-67-68	82	1,034
31.	24.	Matt Bradley	22-23	71	1,033
32.	25.	Leonard Allen	82-83-84-85	116	1,019
33.	26.	Tony Bland	02-03	63	1,012
34.	27.	Jaedon LeDee	23-24	72	1,005
		Kim Goetz	78-79	54	1,005
36.	29.	Randy Holcomb	01-02	61	1,002
37.	30.	Kawhi Leonard	10-11	70	990
	nr	Lamont Butler	21-22-23-24	128	971

Scoring	Vorano	

20	Scoring Average					
		• •	min. 600 points			
Rk	DI	Name	Years	GP	PPG	
1.	-	Bob Brady	52-53-54	74	18.8	
2.	1.	Kim Goetz	78-79	54	18.6	
3.	-	Tony Pinkins	55-56-57	83	18.1	
4.	2.	Brandon Heath	04-05-06-07	125	17.51	
5.	3.	Jason Richey	97-98	52	17.46	
6.	4.	Michael Cage	81-82-83-84	112	16.5	
7.	5.	Randy Holcomb	01-02	61	16.4	
8.	6.	Tony Bland	02-03	63	16.1	
9.	7.	Anthony Watson	83-84-85-86	110	15.8	
10.	-	Al Skalecky	66-67-68	82	15.5	
11.	-	Von Jacobsen	69-70-71	77	15.4	
12.	8.	Chris McMurray	72-73	42	15.238	
13.	9.	Steve Malovic	78-79	55	15.236	
14.	-	Bernie Finlay	58-59-60	73	15.205	
15.	10.	Mohamed Abukar	06-07	54	15.167	
16.	-	Dick Maureau	61-62	49	15.1	
17.	11.	Marty Dow	90-91	52	14.9	
18.	12.	Jimmy Harris	71-72	54	14.814	
19.	13.	Tony Ross	87-88-89	85	14.812	
20.	14.	Zack Jones	81-82	54	14.7	
21.	15.	Matt Bradley	22-23	71	14.54	
22.	16.	Will Connelly	75-76-77	82	14.48	
23.	-	Bob Lundgren	67-68	45	14.3	
24.	17.	Devin Watson	18-19	67	14.18	
25.	18.	Kawhi Leonard	10-11	70	14.14	

## Rebounds

Rk	DI	Name	Years	GP	Rebs.
1.	1.	Michael Cage	81-82-83-84	112	1,317
2.	-	Al Skalecky	66-67-68	82	1,090
3.	2.	Nathan Mensah	19-20-21-22-23	146	899
4.	3.	Marcus Slaughter	04-05-06	87	775
5.	-	Larry Meek	63-64-65	75	764

6.	4.	Steve Copp	73-74-75-76	93	737
7.	5.	Leonard Allen	82-83-84-85	116	724
8.	6.	Kawhi Leonard	10-11	70	716
9.	7.	Joel Kramer	74-76-77-79	99	711
10.	8.	Winston Shepard	13-14-15-16	139	708
11.	9.	Aerick Sanders	01-02-03-04	109	686
12.	10.	Skylar Spencer	13-14-15-16	144	652
13.	-	Noel Mickelsen	54-55-56	79	642
14.	11.	Will Connelly	75-76-77	82	641
15.	12.	Malik Pope	15-16-17-18	125	636
16.	13.	Eddy Gordon	80-81-82-83	107	631
17.	14.	Billy White	08-09-10-11	134	614
18.	15.	Jamaal Franklin	11-12-13	87	605
19.		Tony Pinkins	55-56-57	82	604
20.	16.	Kyle Spain	06-07-08-09	115	596

## **Rebound Average**

1.         -         Al Skalecky         66-67-68         82         13.           2.         1.         Michael Cage         81-82-83-84         112         11.           3.         2.         Kawhi Leonard         10-11         70         10.           4.         3.         Marcus Slaughter         04-05-06         87         8           5.         4.         Steve Malovic         78-79         55         8           6.         5.         Marty Dow         90-91         52         7.92           7.         6.         Steve Copp         73-74-75-76         93         7.924           8.         7.         Larry Jones         72-73         53         7.924           9.         8.         Malcolm Thomas         10-11         71         7.9	G
3.         2.         Kawhi Leonard         10-11         70         10.           4.         3.         Marcus Slaughter         04-05-06         87         8           5.         4.         Steve Malovic         78-79         55         8           6.         5.         Marty Dow         90-91         52         7.9           7.         6.         Steve Copp         73-74-75-76         93         7.924           8.         7.         Larry Jones         72-73         53         7.924	3
4.         3.         Marcus Slaughter         04-05-06         87         8           5.         4.         Steve Malovic         78-79         55         8           6.         5.         Marty Dow         90-91         52         7.9           7.         6.         Steve Copp         73-74-75-76         93         7.924           8.         7.         Larry Jones         72-73         53         7.924	8
5.         4.         Steve Malovic         78-79         55         8           6.         5.         Marty Dow         90-91         52         7.9           7.         6.         Steve Copp         73-74-75-76         93         7.924           8.         7.         Larry Jones         72-73         53         7.924	2
6.         5.         Marty Dow         90-91         52         7.9           7.         6.         Steve Copp         73-74-75-76         93         7.924           8.         7.         Larry Jones         72-73         53         7.924	9
7.         6.         Steve Copp         73-74-75-76         93         7.924           8.         7.         Larry Jones         72-73         53         7.924	8
8. 7. Larry Jones 72-73 53 7.924	8
	7
0 8 Malcolm Thomas 10 11 71 70	5
<u>7. 0. Multulli Illullus</u> <u>10-11</u> /1 /.7	0
10. 9. Jalen McDaniels 18-19 67 7.89	6
11. 10. Randy Holcomb 01-02 61 7.8	9
<u>12. 11. Will Connelly 75-76-77 82 7.8</u>	2
13. 12. Joel Kramer 74-76-77-78 99 7.	2
14. 13. Mitch McMullen 88-89 58 7.0	3
15. 14. Jamaal Franklin 11-12-13 87 6.9	5
16. 15. Leon Carter 95-96 57 6.9	3
<u>17. 16. John Anderson</u> 73-74 52 6.	8
18. 17. Jaedon LeDee 23-24 72 6.	1
17. Joe McNaull 91-92-93 86 6.	7
20. 19. Aerick Sanders 01-02-03-04 109 6.29	4
21. 20. Roy Kruiswyk 97-98 55 6.29	0

## Assists

		since 1	972-73	season
Rk	Name	Years	GP /	<u>Assists</u>
1.	Tony Gwynn	78-79-80-81	107	<u>590</u>
2.	Richie Williams	06-07-08-09	127	479
3.	Chad Nelson	94-95-96-97	112	412
4.	Brandon Heath	04-05-06-07	125	394
5.	Mark Delsman	74-75-76-77	109	376
6.	Anthony Watson	83-84-85-86	110	356
7.	Keith Smith	82-83	53	349
8.	D.J. Gay	08-09-10-11	140	344
9.	Deandre Moore	01-02-03	88	339
10.	Lamont Butler	21-22-23-24	128	325
11.	Trey Kell	15-16-17-18	134	320
12.	Xavier Thames	12-13-14	97	316
13.	Winston Shepard	13-14-15-16	139	315
14.	Dean Decker	77-78	56	307
15.	Chase Tapley	10-11-12-13	134	303
16.	Jeremy Hemsley	16-17-18-19	134	286
17.	Ray Leary	74-75-76	76	279
18.	Lorrenzo Wade	07-08-09	92	275
19.	Mike Dodd	76-77-78-79	91	271
20.	Devin Watson	18-19	67	266

## Assist Average

	•	min. 50 games: since	1972-73	season
Rk	Name	Years	GP	APG
1.	Keith Smith	82-83	53	6.6
2.	Tony Gwynn	78-79-80-81	107	5.51
3.	Dean Decker	77-78	56	5.48
4.	Creon Dorsey	85-86	59	4.5
5.	Michael Best	89-90	56	4.3
6.	Devin Watson	18-19	67	3.97
7.	Deandre Moore	01-02-03	88	3.85
8.	Richie Williams	06-07-08-09	127	3.77
9.	Jeff Konek	85	57	3.702
10.	Chad Nelson	94-95-96-97	112	3.679

# **Field Goals**

Rk	DI	Name	Years	GP	FG
1.	1.	Brandon Heath	04-05-06-07	125	749
2.	2.	Anthony Watson	83-84-85-86	110	702
3.	3.	Michael Cage	81-82-83-84	112	679
4.	4.	Chase Tapley	10-11-12-13	134	573
5.	5.	Billy White	08-09-10-11	134	529
6.	6.	Steve Copp	73-74-75-76	93	507
7.	-	Tony Pinkins	55-56-57	82	495
8.	7.	Jeremy Hemsley	16-17-18-19	134	483
		Eddie Morris	80-81-82-83	105	483
10.	-	Al Skalecky	66-67-68	82	481
11.	9.	Will Connelly	75-76-77	82	477
12.	10.	Matt Mitchell	18-19-20-21	124	472
13.	11.	Winston Shepard	13-14-15-16	139	466
14.	12.	Trey Kell	15-16-17-18	134	461
	-	Bob Brady	52-53-54	74	461
15.	13.	Von Jacobsen	69-70-71	78	457
16.	14.	Lorrenzo Wade	07-08-09	92	448
17.	15.	Kim Goetz	78-79	54	435
18.	16.	Malik Pope	15-16-17-18	125	421
19.	17.	Tony Ross	87-88-89	85	413
20.	18.	Myron Epps	99-00-01-02	113	407

# **Field Goal Attempts**

Rk	Name	Years	GP	FGA
1.	Brandon Heath	04-05-06-07	125	1,815
2.	Anthony Watson	83-84-85-86	110	1,576
3.	Chase Tapley	10-11-12-13	134	1,247
4.	Michael Cage	81-82-83-84	112	1,238
5.	Trey Kell	15-16-17-18	134	1,212
6.	Winston Shepard	13-14-15-16	139	1,164
7.	Jeremy Hemsley	16-17-18-19	134	1,135
8.	Steve Copp	73-74-75-76	93	1,126
9.	Eddie Morris	80-81-82-83	105	1,098
10.	Matt Mitchell	18-19-20-21	124	1,075
11.	D.J. Gay	08-09-10-11	140	1,046
12.	Will Connelly	75-76-77	82	1,020
13.	Lorrenzo Wade	07-08-09	92	977
14.	Xavier Thames	12-13-14	97	949
15.	Tony Ross	87-88-89	85	933
16.	Kyle Spain	06-07-08-09	115	912
17.	Malik Pope	15-16-17-18	125	910
18.	Billy White	08-09-10-11	134	881
19.	Lamont Butler	21-22-23-24	128	866
20.	Jamaal Franklin	11-12-13	87	857

## Field Goal Percentage

гіе	iu v	Juli reiteli	luye		
			min. 5	500 career at	tempts
Rk	DI	Name	Years	FG/FGA	FG%
_1.	1.	Billy White	08-09-10-11	529/881	60.0
2.	2.	Leonard Allen	82-83-84-85	396/692	57.2
3.	3.	Mitch McMullen	88-89	296/527	56.2
4.	4.	Marty Dow	90-91	309/557	55.5
5.	5.	Steve Malovic	78-79	337/609	55.3
6.	-	Danny Newport	54-55-56	379/686	55.2
7.	6.	Michael Cage	81-82-83-84	679/1,238	54.8
8.	7.	Aerick Sanders	01-02-03-04	334/619	54.0
9.	8.	Malcolm Thomas	10-11	298/553	53.88
10.	9.	Mike Mackell	02-03	291/543	53.6
11.	10.	Nathan Mensah	19-20-21-22-23	376/703	53.48
12.	11.	Jaedon LeDee	23-24	344/645	53.33
13.	12.	Joe McNaull	91-92-93	333/627	53.11
14.	13.	Joel Kramer	74-76-77-78	406/779	52.1
15.	14.	Mike Dodd	76-77-78-79	392/758	51.7
16.	15.	Kim Goetz	78-79	435/852	51.1
17.	16.	Myron Epps	99-00-01-02	407/803	50.7
18.	17.	Jalen McDaniels	18-19	338/670	50.4
19.	18.	Marcelo Correa	97-98-99-00-01	273/546	50.0
20.	19.	Jimmy Wilkins	71-72	253/517	48.9

# **Three-Point Field Goals**

		in existence since l	986-87	season
Rk	Name	Years	GP	3FG
1.	Brandon Heath	04-05-06-07	125	281
2.	Tony Ross	87-88-89	85	270
3.	Jordan Schakel	18-19-20-21	121	225
4.	Chase Tapley	10-11-12-13	134	223
5.	D.J. Gay	08-09-10-11	140	219

# Individual Career Records

6.	Matt Mitchell	18-19-20-21	124	166
7.	John Sharper	03-04-05-06	119	166
8.	Adam Seiko	19-20-21-22-23	154	153
	Jeremy Hemsley	16-17-18-19	134	153
10.	Trey Kell	15-16-17-18	134	150
11.	Devin Watson	18-19	67	138
	Matt Shrigley	14-15-16-17	113	138
13.	Jason Richey	97-98	52	136
14.	Kyle Spain	06-07-08-09	115	130
15.	James Rahon	11-12-13	100	129
16.	Chad Nelson	94-95-96-97	112	122
17.	Matt Bradley	22-23	71	114
	Xavier Thames	12-13-14	97	114
19.	<b>Richie Williams</b>	06-07-08-09	127	112
20.	Michael Best	89-90	56	107
	Lamont Butler	21-22-23-24	128	102
	Micah Parrish	23-24	73	94

# Three-Point Field Goal Attempts

		in existence since	1986-87	season
Rk	Name	Years	GP	3FGA
1.	Brandon Heath	04-05-06-07	125	798
2.	D.J. Gay	08-09-10-11	140	607
3.	Tony Ross	87-88-89	85	589
4.	Chase Tapley	10-11-12-13	134	565
5.	Jordan Schakel	18-19-20-21	121	527
6.	Trey Kell	15-16-17-18	134	485
7.	Matt Mitchell	18-19-20-21	124	469
8.	Jeremy Hemsley	16-17-18-19	134	443
9.	Matt Shrigley	14-15-16-17	113	420
10.	John Sharper	03-04-05-06	119	412
11.	Adam Seiko	19-20-21-22-23	154	381
	Jason Richey	97-98	52	381
13.	James Rahon	11-12-13	100	368
14.	Devin Watson	18-19	67	359
15.	Chad Nelson	94-95-96-97	112	337
16.	Kyle Spain	06-07-08-09	115	332
17.	Jamaal Franklin	11-12-13	87	328
18.	Xavier Thames	12-13-14	97	320
19.	Lamont Butler	21-22-23-24	128	317
20.	Richie Williams	06-07-08-09	127	303

## Three-Point Field Goal Percentage

		min. 100 career three-point field goals		
Rk	Name	Years	3FG/3FGA	3FG%
1.	Tony Ross	87-88-89	270/589	45.84
2.	Jordan Schakel	18-19-20-21	225/527	42.69
3.	Al Faux	01-02	106/256	41.41
4.	John Sharper	03-04-05-06	166/412	40.29
5.	Adam Seiko	19-20-21-22-23	153/381	40.15
6.	Chase Tapley	10-11-12-13	223/565	39.47
7.	Kyle Spain	06-07-08-09	130/332	39.16
8.	Devin Watson	18-19	138/359	38.44
9.	Matt Bradley	22-23	114/302	37.74
10.	<b>Richie Williams</b>	06-07-08-09	112/303	36.96
11.	Michael Best	89-90	107/292	36.64
12.	Chad Nelson	94-95-96-97	122/337	36.20
13.	D.J. Gay	08-09-10-11	219/607	36.08
14.	Jason Richey	97-98	136/381	35.69
15.	Xavier Thames	12-13-14	114/320	35.62
16.	Matt Mitchell	18-19-20-21	166/469	35.39
17.	Brandon Heath	04-05-06-07	281/798	35.21
18.	James Rahon	11-12-13	129/368	35.05
19.	Jeremy Hemsley	16-17-18-19	153/443	34.53
20.	Matt Shrigley	14-15-16-17	138/420	32.85

# Free Throws

Rk	DI	Name	Years	GP	FT
1.	1.	Michael Cage	81-82-83-84	112	488
2.	-	Tony Pinkins	55-56-57	82	485
3.	-	Bob Brady	52-53-54	74	467
4.	2.	Winston Shepard	13-14-15-16	139	428
		Chad Nelson	94-95-96-97	112	415
6.	4.	Brandon Heath	04-05-06-07	125	410
7.	5.	Marcus Slaughter	04-05-06	87	388
8.	6.	Xavier Thames	12-13-14	97	372
9.	7.	Matt Mitchell	18-19-20-21	124	361

10.	-	Bernie Finlay	58-59-60	73	352
11.	8.	Jamaal Franklin	11-12-13	87	349
12.	9.	Kyle Spain	06-07-08-09	115	336
13.	10.	Trey Kell	15-16-17-18	134	331
		Anthony Watson	83-84-85-86	110	331
15.	-	Al Skalecky	66-67-68	82	309
16.	12.	Courtie Miller	90-91-92-93-94	101	302
17.	13.	Jaedon LeDee	23-24	72	301
18.	14.	Steve Copp	73-74-75-76	93	293
19.		Danny Newport	54-55-56	76	290
20.	15.	Myron Epps	99-00-01-02	113	274
21.	16.	Jeremy Hemsley	16-17-18-19	134	273
22.	17.	Tony Gwynn	78-79-80-81	107	245
23.	18.	Lorrenzo Wade	07-08-09	92	240
24.	19.	Will Connelly	75-76-77	82	234
25.	20.	Tony Bland	02-03	63	233

## **Free Throw Attempts**

DI	Name	Years	GP	FTA
1.	Michael Cage	81-82-83-84	112	667
2.	Winston Shepard	13-14-15-16	139	653
3.	Marcus Slaughter	04-05-06	87	530
4.	Brandon Heath	04-05-06-07	125	524
5.	Chad Nelson	94-95-96-97	112	519
6.	Trey Kell	15-16-17-18	134	468
7.	Myron Epps	99-00-01-02	113	466
8.	Matt Mitchell	18-19-20-21	124	449
9.	Jamaal Franklin	11-12-12	87	446
	Anthony Watson	83-84-85-86	110	446
11.	Xavier Thames	12-13-14	97	443
12.	Steve Copp	73-74-75-76	93	439
13.	Kyle Spain	06-07-08-09	115	434
14.	Jaedon LeDee	23-24	72	411
15.	Jeremy Hemsley	16-17-18-19	134	406
16.	Courtie Miller	90-91-92-93-94	101	398
17.	Will Connelly	75-76-77	82	376
18.	Leonard Allen	82-83-84-85	116	369
19.	Mitch McMullen	88-89	58	356
20.	Nathan Mensah	19-20-21-22-23	146	341
	Lorrenzo Wade	07-08-09	92	341

## Free Throw Percentage

		•	min. 100 career free	throws
Rk	DI	Name	Years FT/FTA	FT%
1.	1.	Jordan Schakel	18-19-20-21 147/169	86.98
2.	2.	Malachi Flynn	20120/140	85.71
3.	3.	Kim Goetz	78-79135/158	85.44
4.	-	Mike Spigler	69-70112/134	83.58
5.	4.	Xavier Thames	12-13-14 372/449	82.85
6.	5.	Steve Malovic	78-79164/199	82.41
	6.	Mohamed Abukar	06-07 186/226	82.30
8.	7.	Jason Richey	97-98 218/271	80.44
9.	8.	Matt Mitchell	18-19-20-21 361/449	80.40
10.	9.	Tony Ross	87-88-89 163/203	80.30
11.	10.	Chad Nelson	94-95-96-97 415/519	79.96
12.	11.	Matt Bradley	22-23 205/260	78.84
13.	12.	Jamaal Franklin	11-12-13 349/446	78.25
14.	13.	Brandon Heath	04-05-06-07 410/524	78.24
15.	14.	Matt Bradley	22113/145	77.93
16.	15.	Mike Dodd	76-77-78-79144/185	77.84
17.	-	Bernie Finlay	58-59-60 352/453	77.70
18.	16.	Kyle Spain	06-07-08-09 336/434	77.42
19.	17.	Chris McMurray	72-73 130/169	76.92
20.	18.	Chase Tapley	10-11-12-13 157/206	76.21

## Blocks

		since 1	978-79	season
Rk	Name	Years	GP	Blk.
1.	Skylar Spencer	13-14-15-16	144	303
2.	Nathan Mensah	19-20-21-22-23	146	236
3.	Leonard Allen	82-83-84-85	116	214
4.	Malcolm Thomas	10-11	71	127
5.	Michael Cage	81-82-83-84	112	118
6.	Joe McNaull	91-92-93	86	114
7.	Malik Pope	15-16-17-18	125	113
8.	Aerick Sanders	01-02-03-04	109	105
9.	Billy White	08-09-10-11	134	102
10.	Marcelo Correa	97-98-99-00-01	112	100
11.	Marcus Slaughter	04-05-06	87	78

12.	Lorrenzo Wade	07-08-09	92	72
13.	Eddy Gordon	80-81-82-83	107	71
14.	Marty Dow	90-91	52	68
	Rodney Hawkins	86-87-88	70	68
16.	Dakarai Allen	14-15-16-17	133	66
17.	Leon Carter	95-96	57	58
18.	Marc Carter	94-95	56	55
19.	Chase Tapley	10-11-12-13	134	54
20.	Valentine Izundu	17	30	53

## **Steals**

		since	1978-79	season
Rk	Name	Years	GP	Steals
1.	Richie Williams	06-07-08-09	127	246
2.	Brandon Heath	04-05-06	125	217
3.	Anthony Watson	83-84-85-86	110	192
4.	Chase Tapley	10-11-12-13	134	187
5.	Lamont Butler	21-22-23-24	128	177
6.	Chad Nelson	94-95-96-97	112	175
7.	Billy White	08-09-10-11	134	149
8.	Tony Gwynn	78-79-80-81	107	141
9.	Kyle Spain	06-07-08-09	115	137
10.	Eddie Morris	80-81-82-83	105	131
11.	Matt Mitchell	18-19-20-21	124	129
12.	Lamont Butler	21-22-23	94	127
13.	Trey Kell	15-16-17-18	134	126
	D.J. Gay	08-09-10-11	140	126
	Matt Watts	98-99	53	126
	Michael Best	89-90	56	126
	Michael Cage	81-82-83-84	112	126
18.	Lorrenzo Wade	07-08-09	92	125
19.	Dakarai Allen	14-15-16-17	133	121
20.	Xavier Thames	12-13-14	97	120

# **Games Played**

Rk	DI	Name	Years	GP
1.	1.	Adam Seiko	19-20-21-22-23	154
2.	2.	Nathan Mensah	19-20-21-22-23	146
3.	3.	Skylar Spencer	13-14-15-16	144
4.	4.	D.J. Gay	08-09-10-11	140
5.	5.	Winston Shepard	13-14-15-16	139
6.	6.	Aguek Arop	19-20-21-22-23	135
	7.	Jeremy Hemsley	16-17-18-19	134
		Trey Kell	15-16-17-18	134
		Chase Tapley	10-11-12-13	134
		Billy White	08-09-10-11	134
11.	11.	Dakarai Allen	14-15-16-17	133
12.	12.	Lamont Butler	21-22-23-24	128
13.	13R	ichie Williams	06-07-08-09	127
14.	14.	Malik Pope	15-16-17-18	125
		Brandon Heath	04-05-06-07	125
16.	16.	Matt Mitchell	18-19-20-21	124
17.	17.	Matt Thomas	05-06-07-08-09	124
18.	18.	Jordan Schakel	18-19-20-21	121
19.	19.	John Sharper	03-04-05-06	119
20.	20.	Leonard Allen	82-83-84-85	116

# **Games Started**

			since 19	78-79
Rk	Name	Years	GP	GS
1.	Nathan Mensah	19-20-21-22	146	130
2.	Billy White	08-09-10-11	134	124
3.	D.J. Gay	08-09-10-11	140	120
	Brandon Heath	04-05-06-07	125	120
5.	Chase Tapley	10-11-12-13	134	114
6.	Trey Kell	15-16-17-18	134	112
	Michael Cage	81-82-83-84	112	112
8.	Leonard Allen	82-83-84-85	116	110
9.	Richie Williams	06-07-08-09	127	109
10.	Matt Mitchell	18-19-20-21	124	108
11.	JJ O'Brien	13-14-15	105	104
12.	Chad Nelson	94-95-96-97	112	103
13.	Skylar Spencer	13-14-15	144	102
14.	Winston Shepard	13-14-15	139	101
15.	Lamont Butler	21-22-23-24	128	99
16.	Jeremy Hemsley	16-17-18-19	134	95
	Kyle Spain	06-07-08-09	115	95
18.	Anthony Watson	83-84-85-86	110	93
19.	Xavier Thames	12-13-14	97	91

# Individual Career Records

```
Marcelo Correa 97-98-99-00-01 112 91
```

# **Consecutive Games Started**

		since 1	980-81	season
Rk	Name	Years	GP	CGS
1.	Michael Cage	81-82-83-84	112	112
2.	Chad Nelson	94-95-96-97	112	103
3.	Brandon Heath	04-05-06-07	125	85
4.	Skylar Spencer	13-14-15-16	144	76
5.	Matt Bradley	22-23	71	71
	Keshad Johnson	20-21-22-23	113	71
	D.J. Gay	08-09-10-11	140	71
8.	Leonard Allen	82-83-84-85	116	70
9.	Malcolm Thomas	10-11	71	68
10.	Devin Watson	2018-19	67	67
11.	Nathan Mensah	19-20-21-22	146	66
	Trey Kell	15-16-17	106	66
13.	Kawhi Leonard	10-11	70	64
14.	Winston Shepard	13-14-15-16	139	62
	JJ O'Brien	13-14-15	105	62
16.	Randy Holcomb	01-02	61	61
17.	Matt Mitchell	18-19-20-21	124	60
	Aerick Sanders	01-02-03-04	109	60
19.	Trey Pulliam	20-21-22	91	59
20.	Myron Epps	99-00-01-02	113	58

# **Minutes Played**

	'	since	1978-79	season
Rk	Name	Years	GP	Min.
1.	Brandon Heath	04-05-06-07	125	4,275
2.	Michael Cage	81-82-83-84	112	4,262
3.	D.J. Gay	08-09-10-11	140	4,222
4.	Chase Tapley	10-11-12-13	134	3,813
5.	Richie Williams	06-07-08-09	127	3,780
6.	Chad Nelson	94-95-96-97	103	3,692
7.	Trey Kell	15-16-17-18	134	3,640
8.	Jeremy Hemsley	16-17-18-19	134	3,632
9.	Winston Shepard	13-14-15-16	139	3,583
10.	Billy White	08-09-10-11	134	3,532
11.	Matt Mitchell	18-19-20-21	124	3,340
12.	Anthony Watson	83-84-85-86	110	3,330
13.	Leonard Allen	82-83-84-85	116	3,191
14.	Nathan Mensah	19-20-21-22-23	146	3,107
15.	Skylar Spencer	13-14-15-16	144	3,100
16.	JJ O'Brien	13-14-15	105	3,077
17.	Xavier Thames	12-13-14	97	3,035
18.	Lamont Butler	21-22-23-24	128	2,978
19.	Myron Epps	99-00-01-02	113	2,971
20.	Kyle Spain	06-07-08-09	115	2,948

	ency Average	nin. 50 games; since	1978-79	season
Rk	Name	Years	GP	EPG
1.	Michael Cage	81-82-83-84	112	22.63
2.	Nathan Mensah	19-20-21-22-23	146	21.46
3.	Steve Malovic	78-79	55	20.67
4.	Kawhi Leonard	10-11	70	18.89
5.	Matt Bradley	22-23	71	17.80
6.	Marty Dow	90-91	52	17.52
7.	Marcus Slaughter	04-05-06	87	17.18
8.	Keshad Johnson	20-21-22-23	113	17.11
9.	Jalen McDaniels	18-19	67	16.54
10.	Malcolm Thomas	10-11	71	16.24
11.	Kim Goetz	78-79	54	16.09
12.	Jaedon LeDee	23-24	71	15.72
13.	Steve Copp	73-74-75-76	93	15.59
14.	Randy Holcomb	01-02	61	15.34
15.	Will Connelly	75-76-77	82	14.83
16.	Jamaal Franklin	11-12-13	87	14.74
17.	Jason Richey	97-98	52	14.40
18.	Joel Kramer	74-76-77-78	99	14.21
19.	Mohamed Abukar	06-07	54	14.20
20.	Leon Carter	95-96	57	13.82

# Myron Epps 99-00-01-02 113 58 Points-Rebounds-Assists

Points-Rebounds-Assists				
		since 19	72-73	season
Rk	Name	Years	GP	PRA
_1.	Michael Cage	81-82-83-84	112	3,261
2.	Brandon Heath	04-05-06-07	125	3,002
3.	Anthony Watson	83-84-85-86	110	2,453
4.	Winston Shepard	13-14-15-16	139	2,424
5.	Matt Mitchell	18-19-20-21	124	2,259
6.	Trey Kell	15-16-17-18	134	2,241
7.	Chase Tapley	10-11-12-13	134	2,238
8.	Steve Copp	73-74-75-76	93	2,215
9.	Marcus Slaughter	04-05-06	87	2,099
10.	Billy White	08-09-10-11	134	2,069
11.	Chad Nelson	94-95-96-97	112	2,007
12.	Jeremy Hemsley	16-17-18-19	134	2,000
13.	Kyle Spain	06-07-08-09	115	1,959
14.	Jamaal Franklin	11-12-13	87	1,952
15.	Nathan Mensah	19-20-21-22-23	146	1,947
16.	Lorrenzo Wade	07-08-09	92	1,918
17.	Will Connelly	75-76-77	82	1,901
18.	Malik Pope	15-16-17-18	124	1,869
19.	Kawhi Leonard	10-11	70	1,862
20.	Xavier Thames	12-13-14	97	1,833

# **Efficiency Points**

,		since 1978-79 season		
Rk	Name	Years	GP Eff. Pts.	
1.	Michael Cage	81-82-83-84	112 2,534	
2.	Nathan Mensah	19-20-21-22-23	146 1,667	
3.	Brandon Heath	04-05-06-07	125 1,652	
4.	Billy White	08-09-10-11	134 1,635	
5.	Chase Tapley	10-11-12-13	134 1,574	
6.	Marcus Slaughter	04-05-06	87 1,495	
7.	Matt Mitchell	18-19-20-21	124 1,485	
8.	Steve Copp	73-74-75-76	93 1,450	
9.	Joel Kramer	74-76-77-78	99 1,407	
10.	Leonard Allen	82-83-84-85	116 1,395	
13.	Chad Nelson	94-95-96-97	112 1,351	
14.	Winston Shepard	13-14-15-16	139 1,343	
15.	Anthony Watson	83-84-85-86	110 1,337	
16.	Kawhi Leonard	10-11	70 1,322	
17.	Malik Pope	15-16-17-18	125 1,311	
18.	Kyle Spain	06-07-08	115 1,308	
19.	Trey Kell	15-16-17-18	134 1,302	
20.	Aerick Sanders	01-02-03-04	109 1,276	

## Victories

			since 1975-76	
Rk	Name	Years	GP	Wins
1.	Adam Seiko	19-20-21-22-23	154	120
2.	Nathan Mensah	19-20-21-22-23	146	112
3.	Skylar Spencer	13-14-15-16	144	109
4.	D.J. Gay	08-09-10-11	140	105
5.	Winston Shepard	13-14-15-16	139	104
6.	Chase Tapley	10-11-12-13	134	103
7.	Aquek Arop	19-20-21-22-23	135	102
8.	Billy White	08-09-10-11	134	101
9.	Dakarai Allen	14-15-16-17	133	99
10.	Lamont Butler	21-22-23-24	128	98
11.	Matt Mitchell	18-19-20-21	124	96
12.	Trey Kell	15-16-17-18	134	92
13.	Jordan Schakel	18-19-20-21	121	90
14.	Jeremy Hemsley	16-17-18-19	134	87
15.	Malik Pope	15-16-17-18	125	86
16.	Matt Shrigley	14-15-16-17	113	85
	Tim Shelton	08-09-10-11-12	109	85
	Richie Williams	06-07-08-09	127	85
19.	JJ O'Brien	13-14-15	105	80
_	Kyle Spain	06-07-08-09	115	80

# Conference Victories

		since 1975-76		
Rk	Name	Years	CGP	Wins
1.	Adam Seiko	19-20-21-22-23	83	65
2.	Nathan Mensah	19-20-21-22-23	72	55
3.	Winston Shepard	13-14-15-16	70	55

	Skylar Spencer	13-14-15-16	70	55
5.	Aguek Arop	19-20-21-22-23	70	54
6.	Lamont Butler	21-22-23-24	67	52
7.	Dakarai Allen	14-15-16-17	68	51
8.	Matt Mitchell	18-19-20-21	66	50
9.	Matt Shrigley	14-15-16-17	64	49
10.	Trey Kell	15-16-17-18	68	48
	Malik Pope	15-16-17-18	67	48
12.	Jordan Schakel	18-19-20-21	63	47
13.	Jeremy Hemsley	16-17-18-19	69	45
	D.J. Gay	08-09-10-11	64	45
15.	Trey Pulliam	20-21-22	51	43
	Billy White	08-09-10-11	56	43
17.	Chase Tapley	10-11-12-13	59	41
18.	JJ O'Brien	13-14-15	51	39
	Richie Williams	06-07-08-09	60	39
20.	Kyle Spain	06-07-08-09	51	36
	Leonard Allen	82-83-84-85	64	36

# **Division 1 Freshman Season Records**

### **Points**

Rk	Name	Points	Year	
_1.	Tony Ross	455	1987	
2.	Jeremy Hemsley	443	2016	
3.	Kawhi Leonard	433	2010	
4.	Brandon Heath	413	2004	
5.	Matt Mitchell	346	2018	
6.	Jalen McDaniels	345	2018	
	Eddy Gordon	345	1980	
8.	Presnell Gilbert	338	1977	
9.	Anthony Watson	319	1983	
9.	Eddie Morris	319	1980	

## **Scoring Average**

Rk	Name	PPG	Yea	
1.	Tony Ross	16.3	1987	
2.	Presnell Gilbert	15.4	1977	
3.	Brandon Heath	13.8	2004	
4.	Eddie Morris	13.3	1980	
5.	Eddy Gordon	12.8	1980	
6.	Kawhi Leonard	12.7	2010	
7.	Jeremy Hemsley	12.0	2016	
8.	Myron Epps	11.8	1999	
9.	Anthony Watson	11.4	1983	
10.	Michael Cage	10.9	1981	

### Rebounds

Rk	Name	Rebounds	Year
1.	Michael Cage	355	1981
2.	Kawhi Leonard	336	2010
3.	Jalen McDaniels	248	2018
4.	Eddy Gordon	239	1980
5.	Zylan Cheatham	205	2016
6.	Marcus Slaughter	204	2004
7.	Billy White	195	2008
8.	Nathan Mensah	187	2019
9.	Steve Copp	173	1973
10.	Tim Shelton	161	2009

### **Rebound Average**

Rk	Name	RPG	Year
1.	Michael Cage	13.1	1981
2.	Kawhi Leonard	9.9	2010
3.	Eddy Gordon	8.9	1980
4.	Jalen McDaniels	7.5	2018
5.	Marcus Slaughter	6.8	2004
6.	Steve Copp	6.7	1973
7.	Presnell Gilbert	6.5	1977
8.	Billy White	5.9	2008
9.	Kyle Spain	5.6	2006
	Myron Epps	5.6	1999

### Assists

Rk	Name	Assists	Year
1.	Raymond King	150	1996
2.	Richie Williams	127	2006
3.	Mark Delsman	120	1974
4.	Bradley Jackson	101	2000
5.	Jason Hamilton	97	1993
6.	Chad Nelson	90	1994
7.	Anthony Watson	85	1983
8.	Tracy Dildy	73	1986
9.	Chase Tapley	72	2010
10	leremy Hemsley	68	2016

### **Assist Average**

Rk	Name	APG	Year
_1.	Raymond King	5.2	1996
2.	Mark Delsman	4.6	1974
3.	Richie Williams	3.8	2006
4.	Jason Hamilton	3.7	1993
5.	Bradley Jackson	3.6	2000
6.	Chad Nelson	3.2	1994
7.	Anthony Watson	3.0	1983
8.	Tracy Dildy	2.5	1986
9.	David Abramowitz	2.3	1999
10.	Chase Tapley	2.2	2010

# Rlacks

DIOC	DIOCKS					
Rk	Name	Blocks	Year			
1.	Skylar Spencer	51	2013			
2.	Leonard Allen	45	1982			
3.	Eddy Gordon	43	1980			
4.	Nathan Mensah	39	2019			
5.	Joe McNaull	32	1991			
6.	Zylan Cheatham	26	2016			
7.	Billy White	25	2008			
	Evan Burns	25	2003			
9.	Malik Pope	24	2015			
10.	Kawhi Leonard	24	2010			

## Charle

Steals					
Rk	Name	Steals	Year		
1.	Raymond King	63	1996		
2.	Richie Williams	58	2006		
3.	Jason Hamilton	55	1993		
4.	Kawhi Leonard	47	2010		
	Billy White	47	2008		
6.	Brandon Heath	41	2004		
7.	Tracy Dildy	40	1986		
8.	Bradley Jackson	38	2000		
9.	Chase Tapley	37	2010		
10.	Matt Mitchell	36	2018		
	Chad Nelson	36	1994		

## **Field Goals**

Rk	Name	FG	Year
1.	Kawhi Leonard	166	2010
2.	Tony Ross	152	1987
3.	Eddy Gordon	149	1980
4.	Presnell Gilbert	148	1977
5.	Jeremy Hemsley	147	2016
6.	Brandon Heath	144	2004
	Eddie Morris	144	1980
8.	Anthony Watson	132	1983
9.	Jalen McDaniels	126	2018
10.	Billy White	118	2008
	-		

## **Field Goal Attempts**

Rk	Name	FGA	Year
1.	Brandon Heath	368	2004
2.	Kawhi Leonard	365	2010
3.	Tony Ross	364	1987
4.	Jeremy Hemsley	342	2016
5.	Eddie Morris	326	1980
6.	Presnell Gilbert	321	1977
7.	Anthony Watson	320	1983
8.	Eddy Gordon	312	1980
9.	Matt Mitchell	258	2018
10.	Myron Epps	241	1999
	,		

#### **Field Goal Percentage** min. 5 FGA per aame

р

	 -	•	 P **	J
k Name				Pct

KK	Name	ra.	Tear
1.	Billy White	61.5	2008
2.	Jalen McDaniels	58.6	2018
3.	Michael Cage	55.8	1981
4.	Zylan Cheatham	52.8	2016
5.	Tim Shelton	50.2	2009
6.	Chase Tapley	50.0	2010
7.	Kyle Spain	49.5	2006
8.	Evan Burns	49.2	2003
9.	Myron Epps	48.1	1999
10.	Eddy Gordon	47.8	1980

#### **Three-Point Field Goals** in existence since 1986-87

	in existence since	1900-07 season
Rk	Name	3FGs

Rk	Name	3FGs	Year
1.	Tony Ross	104	1987
2.	Matt Mitchell	49	2018
3.	Brandon Heath	48	2004
4.	Steve Sir	46	2003
5.	D.J. Gay	45	2008
6.	Jeremy Hemsley	42	2016
7.	Matt Shrigley	40	2014
8.	Chase Tapley	35	2010
9.	David Abramowitz	29	1999

10. Jason Hamilton

Three-Point Field Goal Attempts in existence since 1986-87 season

Rk	Name	3FGA	Year
1.	Tony Ross	223	1987
2.	Brandon Heath	160	2004
3.	Matt Mitchell	137	2018
4.	D.J. Gay	121	2008
5.	Jeremy Hemsley	118	2016
6.	Steve Sir	114	2003
7.	Matt Shrigley	113	2014
8.	Chase Tapley	93	2010
9.	David Abramowitz	87	1999
10.	Robert Ringo	84	1992

# Three-Point Field Goal Pct.

min. 1	20 3FGs; in existend	e since 1986-8.	/ season
Rk	Name	Pct.	Year
1.	Jason Hamilton	50.0	1993
2.	Chad Nelson	46.7	1994
3.	Tony Ross	46.6	1987
4.	Steve Sir	40.4	2003
5.	Chase Tapley	37.6	2010
6.	D.J. Gay	37.2	2008
7.	Matt Mitchell	35.8	2018
8.	Jeremy Hemsley	35.6	2016
9.	Matt Shrigley	35.4	2014
10.	Jordan Schakel	34.6	2018

## **Free Throws**

Rk	Name	FT	Year
1.	Zylan Cheatham	111	2016
2.	Jeremy Hemsley	107	2016
3.	Jalen McDaniels	89	2018
4.	Kawhi Leonard	85	2010
5.	Brandon Heath	77	2004
6.	Myron Epps	76	1999
7.	Steve Copp	76	1973
8.	Matt Mitchell	65	2018
	Matt Thomas	65	2005
	Michael Cage	65	1981

## Free Throw Attempts

Rk	Name	FTA	Year
1.	Zylan Cheatham	155	2016
2.	Myron Epps	147	1999
3.	Jeremy Hemsley	141	2016
4.	Kawhi Leonard	117	2010
5.	Jalen McDaniels	113	2018
	Steve Copp	113	1973
7.	Brandon Heath	110	2004
8.	Vincent Okotie	96	1999
9.	Matt Thomas	95	2005
10.	Kyle Spain	92	2006

## **Free Throw Percentage**

V-----

Name	Pct.	Year					
Jalen McDaniels	78.8	2018					
Matt Mitchell	76.5	2018					
Jeremy Hemsley	75.9	2016					
Michael Cage	75.6	1981					
Bradley Jackson	74.0	2000					
Chad Nelson	73.2	1994					
Kawhi Leonard	72.6	2010					
Marcus Slaughter	72.4	2004					
Zylan Cheatham	71.6	2016					
Richie Williams	71.6	2006					
	Name Jalen McDaniels Matt Mitchell Jeremy Hemsley Michael Cage Bradley Jackson Chad Nelson Kawhi Leonard Marcus Slaughter Zylan Cheatham	Jalen McDaniels     78.8       Matt Mitchell     76.5       Jeremy Hemsley     75.9       Michael Cage     75.6       Bradley Jackson     74.0       Chad Nelson     73.2       Kawhi Leonard     72.6       Marcus Slaughter     72.4       Zylan Cheatham     71.6					

## **Minutes Played**

	since 1978	79 season	
Rk	Name	Min.	Year
1.	Kawhi Leonard	1,064	2010
2.	Michael Cage	1,031	1981
3.	Raymond King	1,016	1996
4.	Jeremy Hemsley	1,014	2016
5.	Billy White	946	2008
6.	Richie Williams	935	2006

7.	Brandon Heath	897	2004
8.	Matt Mitchell	874	2018
	Jason Hamilton	874	1993
10.	Bradley Jackson	830	2000

## **Efficiency Points**

1993

28

since 1978-79 season							
Rk	Name	Points	Year				
1.	Kawhi Leonard	597	2010				
2.	Michael Cage	537	1981				
3.	Jalen McDaniels	519	2018				
4.	Eddy Gordon	453	1980				
5.	Billy White	429	2008				
6.	Zylan Cheatham	390	2016				
7.	Marcus Slaughter	360	2004				
8.	Matt Mitchell	350	2018				
9.	Nathan Mensah	343	2019				
10.	Jeremy Hemsley	339	2016				

## **Efficiency Average**

	since 1978-2	79 season	
Rk	Name	EPG	Year
1.	Michael Cage	19.89	1981
2.	Kawhi Leonard	17.55	2010
3.	Eddy Gordon	16.78	1980
4.	Jalen McDaniels	15.73	2018
5.	Billy White	13.00	2008
6.	Marcus Slaughter	12.00	2004
7.	Evan Burns	11.69	2003
8.	Kyle Spain	11.43	2006
9.	Matt Mitchell	10.61	2018
10	lason Hamilton	10 42	1993

## Points-Rebs.-Assists (PRA)

	since 1	972-73	season

Rk	Name	PRA	Year
1.	Kawhi Leonard	834	2010
2.	Michael Cage	661	1981
3.	Eddy Gordon	630	1980
4.	Jalen McDaniels	622	2018
5.	Jeremy Hemsley	600	2016
6.	Tony Ross	551	1987
7.	Brandon Heath	546	2004
8.	Zylan Cheatham	541	2016
9.	Matt Mitchell	534	2018
10.	Presnell Gilbert	516	1977

# PRA Average

v

since 1972-73 season						
Rk	Name	PRAPG	Year			
1.	Kawhi Leonard	24.53	2010			
2.	Michael Cage	24.48	1981			
3.	Presnell Gilbert	23.45	1977			
4.	Eddy Gordon	23.33	1980			
5.	Tony Ross	19.68	1987			
6.	Jalen McDaniels	18.85	2018			
7.	Steve Copp	18.31	1973			
8.	Brandon Heath	18.20	2004			
9.	Eddie Morris	18.08	1980			
10.	Myron Epps	17.96	1999			

# SAN DIEGO STATE SCHEDULE/RESULTS

Record: 24-10 (Home: 14-1, Away: 6-8, Neutral: 4-1) Mountain West: 11-7 (Home: 8-1, Away: 3-6)

Data	SDSU								San Diego State High		
Date	NR	Opponent		Result	W-L	Record	MW	Scorer	Rebounder	Assists	Attendance
	17/15	CAL STATE FULLERTON	W	83-57	W1	1-0		LeDee - 27	LeDee - 10	Butler - 7	12,414
Nov. 10	17/15	at Brigham Young	L	65-74	L1	1-1		LeDee - 21	LeDee - 7	Butler - 3	15,689
Nov. 14	rv/rv	LONG BEACH STATE	W	88-76	W1	2-1		LeDee - 27	LeDee - 11	Trammell - 6	12,414
Nov. 17	rv/rv	#vs. Saint Mary's	W	79-54	W2	3-1		LeDee - 25	LeDee - 8	Byrd, Parish, Trammell - 4	2,307
Nov. 19	rv/rv	#vs. Washington	ot-W	100-97	W3	4-1		LeDee - 34	LeDee - 17	Butler, Trammell - 4	2,064
Nov. 25	rv/rv	^vs. California	ot-W	76-67	W4	5-1		Waters - 27	LeDee, Waters - 7	LeDee, Saunders - 2	2,293
Nov. 27	rv/rv	POINT LOMA NAZARENE	W	71-51	W5	6-1		LeDee - 15	LeDee - 13	Trammell - 5	12,240
Dec. 1	rv/rv	at UC San Diego	W	63-62	W6	7-1		Parrish - 15	LeDee, Parrish - 10	Butler, Trammell - 5	4,000
Dec. 5	25/rv	at Grand Canyon	L	73-79	L1	7-2		LeDee - 24	LeDee - 10	Butler - 6	7,282
Dec. 9	25/rv	UC IRVINE	W	63-62	W1	8-2		Pal - 15	Waters- 12	Parrish - 3	12,414
Dec. 19	rv/rv	SAINT KATHERINE	W	91-57	W2	9-2		LeDee - 17	Heide - 9	Butler, Saunders - 3	11,932
Dec. 21	rv/rv	STANFORD	W	74-60	W3	10-2		Butler - 18	Heide- 7	Butler - 4	12,414
Dec. 29	rv/rv	at (13/16) Gonzaga	W	84-74	W4	11-2		Waters - 24	LeDee - 7	LeDee - 3	6,000
Jan. 3	rv/rv	*FRESNO STATE	W	74-47	W5	12-2	1-0	LeDee - 21	Parrish - 7	Butler - 4	12,414
Jan. 6	rv/rv	*UNLV	W	72-61	W6	13-2	2-0	LeDee - 20	LeDee - 11	Butler - 3	12,414
Jan. 9	19/19	*at San Jose State	W	81-78	W7	14-2	3-0	LeDee - 31	LeDee - 10	Parrish - 3	4,299
Jan. 13	19/19	*at New Mexico	L	88-70	L1	14-3	3-1	LeDee - 15	Waters - 9	Butler - 5	15,437
Jan. 17	rv/24	*NEVADA	W	71-59	W1	15-3	4-1	LeDee - 22	LeDee - 12	Butler - 3	12,414
Jan. 20	rv/24	*at Boise State	L	66-67	L1	15-4	4-2	LeDee - 13	LeDee - 8	Butler, Trammell - 2	11,705
Jan. 23	rv/rv	*WYOMING	W	81-65	W1	16-4	5-2	Butler - 23	LeDee - 7	Butler - 4	12,414
Jan. 30	rv/rv	*at Colorado State	L	71-79	L1	16-5	5-3	Waters - 17	LeDee - 7	Butler, Trammell - 4	8,093
Feb. 3	rv/rv	*(17/17) UTAH STATE	W	81-67	W1	17-5	6-3	LeDee, Pal - 16	LeDee - 9	Butler - 4	12,414
Feb. 6	24/24	*at Air Force	W	77-64	W2	18-5	7-3	Waters - 15	LeDee - 9	Trammell - 4	1,556
Feb. 9	24/24	*at Nevada	ot-L	66-70	L1	18-6	7-4	LeDee - 20	Parrish - 10	Parrish, Trammell - 4	11,394
Feb. 13	rv/rv	*COLORADO STATE	W	71-55	W1	19-6	8-4	LeDee - 27	Butler - 10	Trammell - 5	12,414
Feb. 16	rv/rv	*NEW MEXICO	W	81-70	W2	20-6	9-4	LeDee - 23	Pal - 7	Byrd - 6	12,414
Feb. 20	19/19	*at Utah State	L	63-68	L1	20-7	9-5	LeDee - 23	LeDee, Pal - 6	Trammell, Waters - 3	9,233
Feb. 24	19/19	*at Fresno State	W	73-41	W1	21-7	10-5	LeDee - 22	LeDee - 11	Trammell - 6	6,452
Feb. 27	19/19	*SAN JOSE STATE	W	72-64	W2	22-7	11-5	LeDee - 27	LeDee - 11	Trammell - 8	12,414
March 5	21/19	*at UNLV	L	58-62	L1	22-8	11-6	Saunders - 14	LeDee, Pal - 7	Trammell - 7	7,911
	21/19	*BOISE STATE	ot-L	77-79	L2	22-9	11-7	LeDee - 21	LeDee, Pal,	Trammell - 5	12,414
									Butler, Waters - 6		,
March 14		+at [4] UNLV (Quarterfinal)	ot-W	74-71	W1	23-9		LeDee - 34	LeDee - 16	Trammell - 5	8,968
March 15	rv/rv	+vs. (18/18) [1] Utah State (Semifinal)	W	86-70	W2	24-9		LeDee - 22	LeDee - 8	Trammell - 5	13,213
	rv/rv	+vs. [6] New Mexico (Championship)		61-68	1	24-10		LeDee - 25	Trammell - 7	Trammell - 4	11,112

Caps denotes home game. # - Continental Tires Main Event (Las Vegas, Maui). ^ - SoCal Showcase (San Juan Capistrano, Calif.). \* – Mountain West Game. + - Mountain West Men's Basketball Championship (Thomas & Mack Center; Las Vegas, Nevada). SDSU NR - San Diego State national ranking (Associated Press and USA Today coaches polls at game time). Time to the right of opponent name indicates time remaining on a game-winning shot. D - Indicates game played during the afternoon.

## **Record/Attendance Summary**

	G	W-L	Total	Average	High
Home	15	14-1	185,554	12,370	12,414 - 13 times; last: vs. Boise State (March 8)
Mountain West	9	8-1	111,726	12,414	12,414 - 9 times, last vs. Boise State (March 8)
Away	14	6-8	118,019	8,429	15,689 at Brigham Young (Nov. 10)
Mountain West	9	3-6	76,080	8,453	15,437 at New Mexico (Jan. 13)
Neutral	5	4-1	30,989	6,197	13,213 vs. Utah State (March 15)
Total	33	24-9	322,895	9,785	15,689 at Brigham Young (Nov. 10)
Mountain West	18	11-7	187,461	10,415	15,437 at New Mexico (Jan. 13)

## Win/Loss Margin

•••••	LOJJ	INU	ı yını																										
	1	2	3	4	5	6	7	8	9	10	11	12	13	14	15	16	17	18	19	20	21	25	26	27	32	34	=<3	=<5	=<10
Win	2		3					1	1	1	2	2	1	2		3				1		1	1	1	1	1	5	5	8
Loss	1	1		2	1	1	1	1	1									1									2	5	9

## 2023-24 STATISTICS

# **SEASON STATISTICS**

Record: 24-10 (Home: 14-1, Away: 6-8, Neutral: 4-1)

							TOTAL			3-PTS						REBO	UNDS									
No.	Player	GP	GS	Min	Avg	FG	FGA	Pct	3FG	FGA	Pct	FT	FTA	Pct	Off	Def	Tot	Avg	PF	FO	A	TO	Blk	Stl	Pts	Avg
13	LEDEE, Jaedon	33	33	1080	32.7	235	422	.557	16	39	.410	210	286	.734	109	168	277	8.4	78	2	45	77	18	39	696	21.1
14	WATERS, Reese	34	23	893	26.3	118	284	.415	45	122	.369	64	70	.914	15	112	127	3.7	52	0	41	35	8	19	345	10.1
03	PARRISH, Micah	34	33	943	27.7	113	287	.394	45	151	.298	55	75	.733	33	105	138	4.1	98	3	62	27	16	38	326	9.6
05	BUTLER, Lamont	34	34	937	27.6	118	282	.418	30	99	.303	48	84	.571	19	71	90	2.6	77	2	99	51	7	50	314	9.2
12	TRAMMELL, Darrion	32	15	879	27.5	83	218	.381	33	107	.308	49	60	.817	15	61	76	2.4	49	1	106	42	2	38	248	7.8
25	SAUNDERS, Elijah	34	21	680	20.0	77	185	.416	36	112	.321	23	24	.958	38	88	126	3.7	62	0	29	27	10	17	213	6.3
04	PAL, Jay	34	10	587	17.3	58	125	.464	10	33	.303	54	77	.701	49	94	143	4.2	69	0	28	41	34	10	180	5.3
21	BYRD, Miles	31	0	433	14.0	41	111	.369	19	68	.279	22	26	.846	12	68	80	2.6	40	0	29	27	19	25	123	4.0
40	HEIDE, Miles	34	1	300	8.8	31	48	.646	0	3	.000	7	19	.368	40	38	78	2.3	46	0	3	15	18	7	69	2.0
08	LAWIN, Cam	7	0	18	2.6	2	6	.333	1	4	.250	1	2	.500	0	1	1	0.1	0	0	1	0	0	0	6	0.9
10	DAVIS, BJ	10	0	62	6.2	1	13	.077	1	11	.091	5	7	.714	0	5	5	0.5	12	0	1	4	1	2	8	0.8
11	JOHNSON, Demarshay	14	0	72	5.1	3	7	.429	0	0	.000	0	5	.000	5	9	14	1.0	12	0	1	3	4	3	6	0.4
02	ALGER, Cade	7	0	17	2.4	0	5	.000	0	2	.000	2	2	1.000	1	2	3	0.4	1	0	1	2	0	0	2	0.3
24	SCHWARZ, Ryan	5	0	16	3.2	0	5	.000	0	4	.000	0	0	.000	0	3	3	0.6	0	0	0	3	0	0	0	0.0
32	LOPEZ, Desai	3	0	8	2.7	0	1	.000	0	0	.000	0	0	.000	0	1	1	0.3	0	0	0	1	0	0	0	0.0
	TEAM														63	70	133	3.9	0			21			0	
SAN	DIEGO STATE	34				880	1999	.440	236	755	.313	540	737	.733	399	896	1295	38.1	596	8	446	376	137	248	2536	74.6
OPP	ONENTS	34				787	1945	.405	245	802	.305	444	627	.708	337	800	1137	33.4	640	20	386	423	109	202	2263	66.6
	RE BY PERIODS:		1		0		OT	Tatal																		
	DIEGO STATE		<u>1 st</u> 1196		<u>2nd</u> 1292		<u>01</u> 48	<u>Total</u> -2536																		
UPPU	NENTS		1075		1149		39	-2263																		

# Mountain West: 11-7 (Home: 8-1, Away: 3-6)

							TOTAL			3-PTS						REBO	UNDS									
No.	Player	GP	GS	Min	Avg	FG	FGA	Pct	3FG	FGA	Pct	FT	FTA	Pct	Off	Def	Tot	Avg	PF	FO	A	TO	Blk	Stl	Pts	Avg
13	LEDEE, Jaedon	18	18	598	33.2	121	218	.555	5	15	.333	110	155	.710	52	85	137	7.6	43	1	22	47	9	22	357	19.8
05	BUTLER, Lamont	18	18	500	27.8	66	147	.449	14	50	.280	30	44	.682	12	44	56	3.1	40	1	45	29	2	32	176	9.8
03	PARRISH, Micah	18	17	476	26.4	59	155	.381	23	86	.267	29	33	.879	18	48	66	3.7	55	2	31	12	10	12	170	9.4
14	WATERS, Reese	18	11	442	24.6	50	129	.388	22	64	.344	17	21	.810	10	54	64	3.6	25	0	20	19	2	6	139	7.7
12	TRAMMELL, Darrion	17	11	494	29.1	48	119	.403	14	52	.269	21	24	.875	11	33	44	2.6	30	1	62	23	1	20	131	7.7
25	SAUNDERS, Elijah	18	8	327	18.2	41	94	.436	24	65	.369	8	8	1.000	20	38	58	3.2	28	0	12	15	4	7	114	6.3
04	PAL, Jay	18	7	340	18.9	28	66	.424	5	19	.263	36	52	.692	29	65	94	5.2	38	0	14	28	22	9	97	5.4
21	BYRD, Miles	18	0	269	14.9	27	67	.403	13	38	.342	14	16	.875	8	38	46	2.6	19	0	19	16	12	15	81	4.5
40	HEIDE, Miles	18	0	144	8.0	16	21	.762	0	1	.000	5	13	.385	16	17	33	1.8	25	0	0	7	10	2	37	2.1
11	JOHNSON, Demarshay	7	0	23	3.3	1	3	.333	0	0	.000	0	0	.000	0	1	1	0.1	3	0	0	0	2	0	2	0.3
10	DAVIS, BJ	4	0	19	4.8	0	3	.000	0	2	.000	1	3	.333	0	3	3	0.8	5	0	0	1	1	0	1	0.3
32	LOPEZ, Desai	1	0	1	1.0	0	0	.000	0	0	.000	0	0	.000	0	0	0	0.0	0	0	0	0	0	0	0	0.0
24	SCHWARZ, Ryan	3	0	5	1.7	0	2	.000	0	2	.000	0	0	.000	0	2	2	0.7	0	0	0	0	0	0	0	0.0
08	LAWIN, Cam	3	0	7	2.3	0	1	.000	0	1	.000	0	0	.000	0	1	1	0.3	0	0	0	0	0	0	0	0.0
02	ALGER, Cade	4	0	5	1.3	0	0	.000	0	0	.000	0	0	.000	0	1	1	0.3	0	0	0	1	0	0	0	0.0
	TEAM														28	35	63	3.5	0			9			0	
SAN	DIEGO STATE	18				457	1025	.446	120	395	.304	271	369	.734	204	465	669	37.2	311	5	225	207	75	125	1305	72.5
OPP	ONENTS	18				416	1008	.413	131	415	.316	221	324	.682	174	402	576	32.0	330	11	200	223	60	113	1184	65.8
_	RE BY PERIODS:		<u>1 st</u>		2nd		<u>0T</u>	<u>Total</u>																		
	DIEGO STATE		624		670		11	-1305																		
OPPC	INENTS		552		615		17	-1184																		

Home: 14-1

# HOME/AWAY STATISTICS

							TOTAL			3-PTS						REBO	UNDS									
No.	Player	GP	GS	Min	Avg	FG	FGA	Pct	3FG	FGA	Pct	FT	FTA	Pct	Off	Def	Tot	Avg	PF	FO	A	TO	Blk	Stl	Pts	Avg
13	LEDEE, Jaedon	14	14	436	31.1	104	167	.623	7	17	.412	81	116	.698	34	76	110	7.9	30	1	13	35	8	25	296	21.1
05	BUTLER, Lamont	15	15	432	28.8	60	131	.458	11	48	.229	27	42	.643	5	39	44	2.9	28	0	47	18	4	25	158	10.5
03	PARRISH, Micah	15	14	406	27.1	57	129	.442	21	67	.313	20	29	.690	13	41	54	3.6	42	0	32	9	8	18	155	10.3
14	WATERS, Reese	15	11	370	24.7	43	117	.368	16	49	.327	27	30	.900	9	49	58	3.9	16	0	24	18	0	7	129	8.6
12	TRAMMELL, Darrion	13	6	345	26.5	35	85	.412	13	40	.325	27	32	.844	9	24	33	2.5	21	1	41	21	0	15	110	8.5
25	SAUNDERS, Elijah	15	10	289	19.3	38	87	.437	18	52	.346	10	10	1.000	16	34	50	3.3	24	0	14	11	1	5	104	6.9
04	PAL, Jay	15	4	268	17.9	29	53	.547	8	18	.444	29	43	.674	21	47	68	4.5	30	0	17	30	16	6	95	6.3
21	BYRD, Miles	14	0	190	13.6	16	43	.372	8	27	.296	13	14	.929	6	32	38	2.7	12	0	17	18	10	12	53	3.8
40	HEIDE, Miles	15	1	131	8.7	12	21	.571	0	2	.000	4	10	.400	24	22	46	3.1	22	0	2	8	12	5	28	1.9
10	DAVIS, BJ	6	0	49	8.2	1	12	.083	1	10	.100	5	6	.833	0	5	5	0.8	9	0	1	4	1	2	8	1.3
08	LAWIN, Cam	5	0	15	3.0	2	6	.333	1	4	.250	1	2	.500	0	1	1	0.2	0	0	1	0	0	0	6	1.2
<u>11</u>	JOHNSON, Demarshay	9	0	60	6.7	3	4	.750	0	0	.000	0	3	.000	4	7	11	1.2	12	0	1	3	3	3	6	0.7
02	ALGER, Cade	4	0	13	3.3	0	5	.000	0	2	.000	2	2	1.000	1	2	3	0.8	1	0	1	1	0	0	2	0.5
24	SCHWARZ, Ryan	3	0	13	4.3	0	3	.000	0	2	.000	0	0	.000	0	1	1	0.3	0	0	0	3	0	0	0	0.0
32	LOPEZ, Desai	3	0	8	2.7	0	1	.000	0	0	.000	0	0	.000	0	1	1	0.3	0	0	0	1	0	0	0	0.0
	TEAM														28	31	59	3.9	0			10			0	
SAN	DIEGO STATE	15				400	864	.463	104	338	.308	246	339	.726	170	412	582	38.8	247	2	211	190	63	123	1150	76.7
OPP	ONENTS	15				335	859	.390	107	362	.296	153	215	.712	133	330	463	30.9	296	10	152	214	36	94	930	62.0
			_				_																			
-	RE BY PERIODS:		<u>1st</u>		<u>2nd</u>	0		<u>Total</u>																		
	DIEGO STATE		561		584		5	-1150																		
OPPO	NENTS		448		475		7	-930																		

# Away/Neutral: 10-9 (Away: 6-8, Neutral: 4-1)

							TOTAL			3-PTS						REBO	UNDS									
No.	Player	GP	GS	Min	Avg	FG	FGA	Pct	3FG	FGA	Pct	FT	FTA	Pct	Off	Def	Tot	Avg	PF	FO	A	TO	Blk	Stl	Pts	Avg
13	LEDEE, Jaedon	19	19	644	33.9	131	255	.514	9	22	.409	129	170	.759	75	92	167	8.8	48	1	32	42	10	14	400	21.1
14	WATERS, Reese	19	12	523	27.5	75	167	.449	29	73	.397	37	40	.925	6	63	69	3.6	36	0	17	17	8	12	216	11.4
03	PARRISH, Micah	19	19	537	28.3	56	158	.354	24	84	.286	35	46	.761	20	64	84	4.4	56	3	30	18	8	20	171	9.0
05	BUTLER, Lamont	19	19	505	26.6	58	151	.384	19	51	.373	21	42	.500	14	32	46	2.4	49	2	52	33	3	25	156	8.2
12	TRAMMELL, Darrion	19	9	534	28.1	48	133	.361	20	67	.299	22	28	.786	6	37	43	2.3	28	0	65	21	2	23	138	7.3
25	SAUNDERS, Elijah	19	11	391	20.6	39	98	.398	18	60	.300	13	14	.929	22	54	76	4.0	38	0	15	16	9	12	109	5.7
04	PAL, Jay	19	6	319	16.8	29	72	.403	2	15	.133	25	34	.735	28	47	75	3.9	39	0	11	11	18	4	85	4.5
21	BYRD, Miles	17	0	243	14.3	25	68	.368	11	41	.268	9	12	.750	6	36	42	2.5	28	0	12	9	9	13	70	4.1
40	HEIDE, Miles	19	0	169	8.9	19	27	.704	0	1	.000	3	9	.333	16	16	32	1.7	24	0	1	7	6	2	41	2.2
08	LAWIN, Cam	2	0	3	1.5	0	0	.000	0	0	.000	0	0	.000	0	0	0	0.0	0	0	0	0	0	0	0	0.0
<u>11</u>	JOHNSON, Demarshay	5	0	12	2.4	0	3	.000	0	0	.000	0	2	.000	1	2	3	0.6	0	0	0	0	1	0	0	0.0
02	ALGER, Cade	3	0	4	1.3	0	0	.000	0	0	.000	0	0	.000	0	0	0	0.0	0	0	0	1	0	0	0	0.0
24	SCHWARZ, Ryan	2	0	3	1.5	0	2	.000	0	2	.000	0	0	.000	0	2	2	1.0	0	0	0	0	0	0	0	0.0
10	DAVIS, BJ	4	0	13	3.3	0	1	.000	0	1	.000	0	1	.000	0	0	0	0.0	3	0	0	0	0	0	0	0.0
	TEAM														35	39	74	3.9	0			11			0	
SAN	DIEGO STATE	19				480	1135	.423	132	417	.317	294	398	.739	229	484	713	37.5	349	6	235	186	74	125	1386	72.9
OPP	ONENTS	19				452	1086	.416	138	440	.314	291	412	.706	204	470	674	35.5	344	10	234	209	73	108	1333	70.2
			• •																							
	RE BY PERIODS:		<u>1st</u>		2nd		<u>OT</u>	Total																		
	DIEGO STATE		635		708		43	-1386																		
OPPC	DNENTS		627		674		32	-1333																		

# WIN/LOSS STATISTICS

Wins: 24

							TOTAL			3-PTS						REBO	UNDS									
No.	Player	GP	GS	Min	Avg	FG	FGA	Pct	3FG	FGA	Pct	FT	FTA	Pct	Off	Def	Tot	Avg	PF	FO	A	TO	Blk	Stl	Pts	Avg
13	LEDEE, Jaedon	23	23	727	31.6	171	295	.580	14	29	.483	153	211	.725	77	130	207	9.0	52	1	33	44	15	33	509	22.1
14	WATERS, Reese	24	17	634	26.4	87	205	.424	33	86	.384	48	52	.923	12	73	85	3.5	31	0	31	25	4	13	255	10.6
03	PARRISH, Micah	24	23	674	28.1	86	201	.428	31	97	.320	45	61	.738	24	70	94	3.9	63	0	49	19	13	31	248	10.3
05	BUTLER, Lamont	24	24	653	27.2	88	196	.449	19	66	.288	37	63	.587	13	57	70	2.9	47	0	70	31	7	35	232	9.7
12	TRAMMELL, Darrion	22	10	595	27.0	54	144	.375	26	73	.356	36	45	.800	10	39	49	2.2	35	1	73	27	2	24	170	7.7
25	SAUNDERS, Elijah	24	16	479	20.0	54	132	.409	25	80	.313	21	22	.955	26	64	90	3.8	44	0	22	20	8	10	154	6.4
04	PAL, Jay	24	6	417	17.4	48	96	.500	10	26	.385	39	59	.661	38	70	108	4.5	46	0	21	33	22	6	145	6.0
21	BYRD, Miles	22	0	289	13.1	25	69	.362	13	46	.283	17	19	.895	5	48	53	2.4	23	0	21	21	14	15	80	3.6
40	HEIDE, Miles	24	1	222	9.3	23	38	.605	0	3	.000	5	13	.385	33	31	64	2.7	33	0	3	10	16	6	51	2.1
10	DAVIS, BJ	9	0	58	6.4	1	13	.077	1	11	.091	5	7	.714	0	5	5	0.6	12	0	1	4	1	2	8	0.9
08	LAWIN, Cam	7	0	18	2.6	2	6	.333	1	4	.250	1	2	.500	0	1	1	0.1	0	0	1	0	0	0	6	0.9
11	JOHNSON, Demarshay	12	0	68	5.7	3	6	.500	0	0	.000	0	5	.000	4	8	12	1.0	12	0	1	3	4	3	6	0.5
02	ALGER, Cade	7	0	17	2.4	0	5	.000	0	2	.000	2	2	1.000	1	2	3	0.4	1	0	1	2	0	0	2	0.3
24	SCHWARZ, Ryan	5	0	16	3.2	0	5	.000	0	4	.000	0	0	.000	0	3	3	0.6	0	0	0	3	0	0	0	0.0
32	LOPEZ, Desai	3	0	8	2.7	0	1	.000	0	0	.000	0	0	.000	0	1	1	0.3	0	0	0	1	0	0	0	0.0
	TEAM														52	52	104	4.3	0			19			0	
SAN	DIEGO STATE	24				642	1412	.455	173	527	.328	409	561	.729	295	654	949	39.5	399	2	327	262	106	178	1866	77.8
OPF	ONENTS	24				536	1377	.389	169	581	.291	288	400	.720	227	535	762	31.8	466	17	254	309	63	135	1529	63.7
500	RE BY PERIODS:		1 st		2nd		OT	Total																		
	DIEGO STATE		<u>1 st</u> 901		<u>2na</u> 928		37	-1866																		
							•••																			
UPP	DNENTS		733		774		22	-1529																		

## Losses: 10

							TOTAL			3-PTS						REBO	UNDS									
No.	Player	GP	GS	Min	Avg	FG	FGA	Pct	3FG	FGA	Pct	FT	FTA	Pct	Off	Def	Tot	Avg	PF	FO	A	TO	Blk	Stl	Pts	Avg
13	LEDEE, Jaedon	10	10	353	35.3	64	127	.504	2	10	.200	57	75	.760	32	38	70	7.0	26	1	12	33	3	6	187	18.7
14	WATERS, Reese	10	6	259	25.9	31	79	.392	12	36	.333	16	18	.889	3	39	42	4.2	21	0	10	10	4	6	90	9.0
05	BUTLER, Lamont	10	10	284	28.4	30	86	.349	11	33	.333	11	21	.524	6	14	20	2.0	30	2	29	20	0	15	82	8.2
12	TRAMMELL, Darrion	10	5	284	28.4	29	74	.392	7	34	.206	13	15	.867	5	22	27	2.7	14	0	33	15	0	14	78	7.8
03	PARRISH, Micah	10	10	269	26.9	27	86	.314	14	54	.259	10	14	.714	9	35	44	4.4	35	3	13	8	3	7	78	7.8
25	SAUNDERS, Elijah	10	5	201	20.1	23	53	.434	11	32	.344	2	2	1.000	12	24	36	3.6	18	0	7	7	2	7	59	5.9
21	BYRD, Miles	9	0	144	16.0	16	42	.381	6	22	.273	5	7	.714	7	20	27	3.0	17	0	8	6	5	10	43	4.8
04	PAL, Jay	10	4	170	17.0	10	29	.345	0	7	.000	15	18	.833	11	24	35	3.5	23	0	7	8	12	4	35	3.5
40	HEIDE, Miles	10	0	78	7.8	8	10	.800	0	0	.000	2	6	.333	7	7	14	1.4	13	0	0	5	2	1	18	1.8
11	JOHNSON, Demarshay	2	0	4	2.0	0	1	.000	0	0	.000	0	0	.000	1	1	2	1.0	0	0	0	0	0	0	0	0.0
10	DAVIS, BJ	1	0	4	4.0	0	0	.000	0	0	.000	0	0	.000	0	0	0	0.0	0	0	0	0	0	0	0	0.0
	TEAM														11	18	29	2.9	0			2			0	
SAN	DIEGO STATE	10				238	587	.405	63	228	.276	131	176	.744	104	242	346	34.6	197	6	119	114	31	70	670	67.0
OPP	ONENTS	10				251	568	.442	76	221	.344	156	227	.687	110	265	375	37.5	174	3	132	114	46	67	734	73.4
-	<b>re by periods:</b> Diego state		<u>1 st</u> 295		<u>2nd</u> 364		<b>OT</b> 11	<u>Total</u> -670																		
	INENTS		342		375		17	-734																		

## 2023-24 STATISTICS

# **2023 CONTINENTAL TIRE MAIN EVENT**

							TOTAL			3-PTS						REBO	UNDS									
No.	Player	GP	GS	Min	Avg	FG	FGA	Pct	3FG	FGA	Pct	FT	FTA	Pct	Off	Def	Tot	Avg	PF	FO	A	TO	Blk	Stl	Pts	Avg
13	LEDEE, Jaedon	2	2	77	38.5	20	37	.541	1	3	.333	18	23	.783	12	13	25	12.5	5	0	5	3	1	3	59	29.5
14	WATERS, Reese	2	2	70	35.0	10	20	.500	4	9	.444	8	8	1.000	0	4	4	2.0	4	0	4	1	1	1	32	16.0
03	PARRISH, Micah	2	2	68	34.0	6	14	.429	3	7	.429	11	12	.917	0	6	6	3.0	4	0	7	3	1	3	26	13.0
25	SAUNDERS, Elijah	2	2	59	29.5	6	11	.545	3	4	.750	5	6	.833	5	8	13	6.5	5	0	1	3	5	1	20	10.0
05	BUTLER, Lamont	2	2	54	27.0	6	15	.400	1	3	.333	2	8	.250	3	3	6	3.0	5	0	7	2	1	5	15	7.5
04	PAL, Jay	2	0	12	6.0	3	8	.375	0	0	.000	1	2	.500	2	1	3	1.5	1	0	1	0	0	0	7	3.5
21	BYRD, Miles	2	0	21	10.5	3	6	.500	1	4	.250	0	1	.000	1	3	4	2.0	4	0	5	0	1	2	7	3.5
12	TRAMMELL, Darrion	2	0	39	19.5	2	9	.222	2	6	.333	1	3	.333	0	5	5	2.5	2	0	8	1	0	0	7	3.5
40	HEIDE, Miles	2	0	21	10.5	3	5	.600	0	0	.000	0	1	.000	4	2	6	3.0	3	0	0	0	1	0	6	3.0
10	DAVIS, BJ	1	0	1	1.0	0	0	.000	0	0	.000	0	0	.000	0	0	0	0.0	0	0	0	0	0	0	0	0.0
08	LAWIN, Cam	1	0	1	1.0	0	0	.000	0	0	.000	0	0	.000	0	0	0	0.0	0	0	0	0	0	0	0	0.0
02	ALGER, Cade	1	0	2	2.0	0	0	.000	0	0	.000	0	0	.000	0	0	0	0.0	0	0	0	1	0	0	0	0.0
	TEAM														3	7	10	5.0	0			3			0	
SAN	DIEGO STATE	2				59	125	.472	15	36	.417	46	64	.719	30	52	82	41.0	33	0	38	17	11	15	179	89.5
OPP	ONENTS	2				57	129	.442	13	47	.277	24	35	.686	24	44	68	34.0	44	2	37	23	5	10	151	75.5
			_																							
-	RE BY PERIODS:		<u>1 st</u>		<u>2nd</u>		<u>0T</u>	<u>Total</u>																		
SAN I	DIEGO STATE		77		87		15	-179																		
OPPO	NENTS		73		66		12	-151																		

# Record: 2-0 (Neutral: 2-0)

# 2023 SOCAL SHOWCASE

# Record: 1-0 (Neutral: 1-0)

							TOTAL			3-PTS						REBO	UNDS									
No.	Player	GP	GS	Min	Avg	FG	FGA	Pct	3FG	FGA	Pct	FT	FTA	Pct	Off	Def	Tot	Avg	PF	FO	A	TO	Blk	Stl	Pts	Avg
14	WATERS, Reese	1	1	40	40.0	6	11	.545	2	3	.667	10	10	1.000	0	7	7	7.0	0	0	0	1	0	2	24	24.0
13	L <u>E</u> DEE, Jaedon	1	1	42	42.0	6	13	.462	0	2	.000	7	10	.700	2	5	7	7.0	3	0	2	0	1	1	19	19.0
12	TRAMMELL, Darrion	1	0	30	30.0	2	7	.286	1	5	.200	4	4	1.000	0	3	3	3.0	0	0	1	1	0	2	9	9.0
<u>03</u>	PARRISH, Micah	1	1	34	34.0	3	9	.333	1	1	1.000	1	3	.333	0	3	3	3.0	3	0	1	0	0	2	8	8.0
25	SAUNDERS, Elijah	1	1	30	30.0	2	6	.333	1	3	.333	2	2	1.000	1	4	5	5.0	4	0	2	0	0	0	7	7.0
<u>21</u>	BYRD, Miles	1	0	13	13.0	0	4	.000	0	4	.000	4	4	1.000	0	3	3	3.0	1	0	0	1	0	0	4	4.0
04	PAL, Jay	1	0	11	11.0	0	1	.000	0	0	.000	2	2	1.000	3	0	3	3.0	1	0	0	2	0	0	2	2.0
40	HEIDE, Miles	1	0	7	7.0	1	1	1.000	0	0	.000	0	0	.000	0	0	0	0.0	0	0	0	0	0	0	2	2.0
05	BUTLER, Lamont	1	1	18	18.0	0	5	.000	0	1	.000	1	2	.500	1	3	4	4.0	3	0	1	0	0	1	1	1.0
	TEAM														0	3	3	3.0	0			0			0	
SAN	DIEGO STATE	1				20	57	.351	5	19	.263	31	37	.838	7	31	38	38.0	15	0	7	5	1	8	76	76.0
<u>OPP</u>	ONENTS	1				23	72	.319	9	38	.237	12	18	.667	21	31	52	52.0	25	1	7	14	1	3	67	<u>67.0</u>
SCO	RE BY PERIODS:		l st		2nd		OT	Tota	ıl																	
SAN	DIEGO STATE		39		24		13	-7	6																	
OPPC	DNENTS		34		29		4	-6	7																	

## 2023-24 STATISTICS

# QUADRANT 1 & 2 GAMES

Record: 10-10 (Home: 4-1, Away: 3-8, Neutral: 3-1)

							TOTAL			3-PTS						REBO	UNDS									
No.	Player	GP	GS	Min	Avg	FG	FGA	Pct	3FG	FGA	Pct	FT	FTA	Pct	Off	Def	Tot	Avg	PF	FO	Α	TO	Blk	Sti	Pts	Avg
13	L <u>E</u> DEE, Jaedon	20	20	689	34.5	144	269	.535	9	21	.429	126	172	.733	67	99	166	8.3	52	2	29	56	9	22	423	21.2
14	WATERS, Reese	20	12	528	26.4	66	163	.405	22	69	.319	40	46	.870	14	62	76	3.8	38	0	21	20	7	11	194	9.7
05	BUTLER, Lamont	20	20	575	28.8	65	164	.396	18	54	.333	32	57	.561	13	43	56	2.8	52	2	57	35	2	32	180	9.0
03	PARRISH, Micah	20	19	551	27.6	58	171	.339	24	94	.255	32	41	.780	25	61	86	4.3	61	3	34	16	9	19	172	8.6
12	TRAMMELL, Darrion	19	11	538	28.3	54	142	.380	22	70	.314	27	34	.794	8	40	48	2.5	32	1	69	29	1	22	157	8.3
25	SAUNDERS, Elijah	20	10	407	20.4	48	108	.444	23	65	.354	7	8	.875	22	49	71	3.6	38	0	11	16	8	10	126	6.3
04	PAL, Jay	20	8	359	18.0	32	73	.438	4	17	.235	27	41	.659	35	55	90	4.5	43	0	15	21	21	8	95	4.8
21	BYRD, Miles	18	0	269	14.9	28	72	.389	12	40	.300	9	12	.750	10	37	47	2.6	27	0	20	16	15	16	77	4.3
40	HEIDE, Miles	20	0	164	8.2	16	22	.727	0	1	.000	4	13	.308	19	18	37	1.9	25	0	1	7	6	3	36	1.8
08	LAWIN, Cam	2	0	2	1.0	0	0	.000	0	0	.000	0	0	.000	0	0	0	0.0	0	0	0	0	0	0	0	0.0
<u>11</u>	JOHNSON, Demarshay	4	0	8	2.0	0	1	.000	0	0	.000	0	2	.000	1	1	2	0.5	2	0	0	0	0	0	0	0.0
02	ALGER, Cade	2	0	3	1.5	0	0	.000	0	0	.000	0	0	.000	0	1	1	0.5	0	0	0	1	0	0	0	0.0
32	LOPEZ, Desai	1	0	1	1.0	0	0	.000	0	0	.000	0	0	.000	0	0	0	0.0	0	0	0	0	0	0	0	0.0
10	DAVIS, BJ	3	0	6	2.0	0	0	.000	0	0	.000	0	0	.000	0	1	1	0.3	0	0	0	1	0	0	0	0.0
	TEAM														34	43	77	3.9	0			11			0	
	DIEGO STATE	20				511	1185	.431	134	431	.311	304	426	.714	248	510		37.9	370	-	257	229	78	143	1460	73.0
OPP	ONENTS	20				488	1148	.425	141	448	.315	296	421	.703	205	479	684	34.2	371	12	258	233	78	132	1413	70.7
sco	RE BY PERIODS:		1 st		2nd		от	Tot	al																	
	DIEGO STATE		647		778		35	-14																		
	DIEUU SIATE		681		697		35	-14																		
UFFU	JINLINIS		001		07/		33	-14	IJ																	

# **MOUNTAIN WEST TOURNAMENT**

Record: 2-1 (Away: 1-0; Neutral: 1-1)

							TOTAL			3-PTS						REBO	UNDS									
No.	Player	GP	GS	Min	Avg	FG	FGA	Pct	3FG	FGA	Pct	FT	FTA	Pct	Off	Def	Tot	Avg	PF	FO	A	TO	Blk	Stl	Pts	Avg
13	L <u>E</u> DEE, Jaedon	3	3	101	33.7	26	47	.553	2	3	.667	27	35	.771	14	16	30	10.0	10	1	5	7	1	4	81	27.0
05	BUTLER, Lamont	3	3	97	32.3	11	29	.379	5	12	.417	8	12	.667	2	6	8	2.7	4	0	9	4	1	1	35	11.7
12	TRAMMELL, Darrion	3	3	97	32.3	7	19	.368	6	11	.545	4	5	.800	1	9	10	3.3	8	0	14	5	0	7	24	8.0
04	PAL, Jay	3	3	77	25.7	9	20	.450	1	5	.200	5	8	.625	9	9	18	6.0	9	0	4	3	5	0	24	8.0
03	PARRISH, Micah	3	3	88	29.3	9	26	.346	2	13	.154	4	6	.667	5	10	15	5.0	6	0	3	1	2	4	24	8.0
14	WATERS, Reese	3	0	58	19.3	8	25	.320	0	7	.000	4	5	.800	3	7	10	3.3	10	0	0	4	2	0	20	6.7
25	SAUNDERS, Elijah	3	0	51	17.0	3	15	.200	1	11	.091	0	0	.000	1	6	7	2.3	3	0	2	0	1	1	7	2.3
40	HEIDE, Miles	3	0	21	7.0	1	2	.500	0	0	.000	1	2	.500	3	4	7	2.3	6	0	0	0	1	1	3	1.0
21	BYRD, Miles	3	0	34	11.3	1	6	.167	1	4	.250	0	0	.000	1	7	8	2.7	4	0	2	2	5	0	3	1.0
11	JOHNSON, Demarshay	1	0	1	1.0	0	0	.000	0	0	.000	0	2	.000	0	0	0	0.0	0	0	0	0	0	0	0	0.0
	TEAM														10	8	18	6.0	0			2			0	
SAN	DIEGO STATE	3				75	189	.397	18	66	.273	53	75	.707	49	82	131	43.7	60	1	39	28	18	18	221	73.7
OPP	ONENTS	3				67	171	.392	18	59	.305	57	81	.704	34	74	108	36.0	62	3	30	25	16	14	209	69.7

SCORE BY PERIODS:	l st	2nd	OT	Total
SAN DIEGO STATE	88	124	9	-221
OPPONENTS	102	101	6	-209

# TEAM GAME-BY-GAME

Opponent	Site/Date	FG-FGA	Pct	3P-3PA	Pct	FT-FTA	Pct	Off-Def	Tot	PF	AT	TO	ST	BS	1st-2nd	Pts
at (17/15) SDSU	H	28-62	.452	9-31	.290	18-28	.643	11-31	42	21	19	14	12	5	37-46	83
Cal State Fullerton	11/6	20-61	.328	5-24	.208	12-18	.667	13-29	42	22	9	18	7	2	35-22	57
(17/15) SDSU	A	28-56	.448	5-18	.278	8-13	.615	7-25	32	18	10	13	11	3	28-37	65
at Brigham Young	11/10	26-61	.426	10-27	.370	12-16	.750	12-30	42	19	13	14	6	2	33-41	74
at (rv/rv) SDSU	H	28-58	.483	9-24	.375	23-30	.767	12-22	34	19	20	18	11	3	47-41	88
Long Beach State	11/14	27-54	.500	7-17	.412	15-20	.750	3-21	24	25	10	18	12	4	39-37	76
(rv/rv) SDSU	N	29-56	.518	6-14	.429	15-23	.652	13-27	40	14	19	9	5	7	34-45	79
vs. (rv/rv) Saint Mary's	11/17	21-61	.344	6-24	.250	6-14	.429	16-17	33	17	10	10	3	3	33-21	54
(rv/rv) SDSU	N	30-69	.435	9-22	.409	31-41	.756	17-25	42	19	19	8	10	4	43-42-15	100
vs. Washington	11/19	36-68	.529	7-23	.304	18-21	.857	8-27	35	27	27	13	7	2	40-45-12	97
(rv/rv) SDSU	N	20-57	.351	5-19	.263	31-37	.838	7-31	38	15	7	5	8	1	39-24-13	76
vs. California	11/25	23-72	.319	9-38	.237	12-18	.667	21-31	52	26	7	14	3	1	34-29-4	67
at (rv/rv) SDSU	H	26-57	.456	8-25	.320	11-16	.688	12-33	45	15	17	14	8	3	41-30	71
Point Loma Nazarene	11/27	17-58	.293	9-33	.273	8-9	.889	9-22	31	17	11	12	6	3	26-25	51
(rv/rv) SDSU	A	26-63	.413	8-21	.381	3-4	.750	14-29	43	11	15	10	2	4	30-33	63
at UC San Diego	12/1	23-58	.397	10-29	.345	6-7	.857	5-23	28	10	12	4	5	4	31-31	62
(25/rv) SDSU	A	25-62	.403	8-25	.320	15-24	.625	13-19	32	22	10	6	10	1	28-45	73
at Grand Canyon	12/5	24-50	.480	8-25	.320	23-31	.742	10-30	40	21	13	13	6	5	35-44	79
at (25/rv) SDSU	H	18-47	.383	8-20	.400	19-22	.864	5-26	31	20	11	13	6	3	33-30	63
UC Irvine	12/9	23-57	.404	7-21	.333	9-15	.600	10-24	34	19	9	12	6	1	24-38	62
at (rv/rv) SDSU	H	33-72	.458	7-23	.304	18-20	.900	19-31	50	14	12	13	8	4	52-39	91
Saint Katherine	12/19	19-58	.328	10-28	.357	9-9	1.000	5-20	25	16	10	18	4	2	22-35	57
at (rv/rv) SDSU	H	27-60	.450	8-27	.296	12-19	.632	8-25	33	20	14	7	9	3	34-40	74
Stanford	12/21	20-49	.408	3-20	.150	17-19	.895	6-26	32	17	11	16	3	2	32-24	60
(rv/rv) SDSU	A	32-64	.500	8-25	.320	12-16	.750	8-25	33	17	9	11	5	3	38-46	84
at (13/16) Gonzaga	12/29	25-59	.424	5-19	.263	19-25	.760	11-24	35	13	14	13	7	2	37-37	74
at (rv/rv) SDSU	H	30-57	.526	5-22	.227	9-12	.750	8-31	39	13	13	12	4	6	39-35	74
Fresno State	1/3	19-55	.345	4-15	.267	5-15	.333	9-19	28	17	7	12	4	1	26-21	47
at (rv/rv) SDSU	H	22-48	.458	5-16	.313	23-30	.767	11-27	38	17	8	17	9	3	35-37	72
UNLV	1/6	23-58	.397	8-30	.267	7-12	.583	11-17	28	24	10	14	7	3	25-36	61
(19/19) SDSU	A	27-57	.474	6-18	.333	21-29	.724	13-24	37	19	10	8	4	4	42-39	81
at San Jose State	1/9	23-54	.426	9-27	.333	23-25	.920	8-20	28	23	13	10	3	0	41-37	78
(19/19) SDSU	A	26-64	.406	7-22	.318	11-20	.550	8-29	37	22	15	13	6	1	37-33	70
at (rv/rv) New Mexico	1/13	30-68	.441	7-24	.292	21-31	.677	14-33	47	18	12	10	8	14	40-48	88
at (rv/24) SDSU	H	22-53	.415	5-21	.238	22-34	.647	20-24	44	17	6	12	8	3	38-33	71
(rv/rv) Nevada	1/17	23-51	.451	6-23	.261	7-17	.412	7-18	25	25	11	14	8	3	24-35	59
(rv/24) SDSU	A	22-51	.431	6-24	.250	16-19	.842	8-26	34	19	6	13	4	4	31-35	66
at (rv/) Boise State	1/20	22-56	.393	9-24	.375	14-20	.700	10-22	32	17	11	12	6	1	34-33	67
at (rv/rv) SDSU	H	32-65	.492	8-30	.267	9-13	.692	6-23	29	15	13	2	10	6	34-47	81
Wyoming	1/23	23-57	.404	9-25	.360	10-11	.909	10-29	39	14	8	15	1	1	32-33	65
(rv/rv) SDSU	A	27-60	.450	10-23	.435	7-7	1.000	12-19	31	16	14	15	8	2	29-42	71
at (rv/rv) Colorado State	1/30	28-52	.538	7-21	.333	16-22	.727	7-21	28	11	18	10	11	3	37-42	79

# TEAM GAME-BY-GAME

Opponent	Site/Date	FG-FGA	Pct	3P-3PA	Pct	FT-FTA	Pct	Off-Def	Tot	PF	AT	TO	ST	BS	1st-2nd	Pts
at (rv/rv) SDSU	H	26-55	.473	9-20	.450	20-28	.714	12-27	39	13	10	11	8	5	42-39	81
(17/17) Utah State	2/3	25-61	.410	6-23	.261	11-13	.846	10-20	30	21	15	12	8	4	36-31	67
(24/24) SDSU	A	25-49	.510	11-22	.500	16-22	.727	9-20	29	19	14	9	8	5	45-32	77
at Air Force	2/6	21-46	.457	10-20	.500	12-21	.571	8-17	25	19	10	14	7	2	20-44	64
(24/24) SDSU	A	20-49	.408	3-19	.158	23-27	.852	6-26	32	27	10	16	7	3	27-33-6	66
at Nevada	2/9	24-52	.462	3-13	.231	19-32	.594	11-23	34	25	14	16	8	1	30-30-10	70
at (rv/rv) SDSU	H	24-54	.444	5-17	.294	18-25	.720	14-32	46	17	14	16	8	5	30-41	71
(rv/25) Colorado State	2/13	19-53	.358	8-25	.320	9-13	.692	4-20	24	23	12	13	9	3	44-11	55
at (rv/rv) SDSU	H	29-51	.569	7-17	.412	16-23	.696	7-25	32	22	20	20	12	6	39-42	81
(rv/rv) New Mexico	2/16	22-62	.355	5-29	.227	21-23	.913	15-18	33	18	6	19	11	0	28-42	70
(19/19) SDSU	A	24-56	.429	3-19	.158	12-15	.800	8-26	34	19	11	9	6	1	26-37	63
at (rv/rv) Utah State	2/20	25-51	.490	7-22	.318	11-15	.733	4-27	31	14	16	10	3	3	31-37	68
(19/19) SDSU	A	28-67	.418	8-27	.296	9-11	.818	17-35	52	13	13	5	3	9	42-31	73
at Fresno State	2/24	14-57	.246	5-27	.185	8-12	.667	11-23	34	11	3	7	4	4	16-25	41
at (20/19) SDSU	H	25-58	.431	5-20	.250	17-22	.773	13-27	40	6	18	10	5	4	29-43	72
San Jose State	2/27	27-61	.443	9-29	.310	1-2	.500	8-23	31	20	10	10	3	5	22-42	64
(21/19) SDSU	A	18-64	.281	11-33	.333	11-15	.733	20-16	36	20	14	8	10	4	28-30	58
at UNLV	3/5	20-50	.400	8-18	.444	14-21	.667	14-28	42	12	11	14	7	10	33-29	62
at (21/19) SDSU	H	30-67	.448	6-25	.240	11-17	.647	12-28	40	18	16	11	5	4	31-41-5	77
(rv/rv) Boise State	3/9	28-64	.438	11-27	.407	12-19	.632	13-24	37	20	13	11	5	2	33-39-7	79
(rv/rv) [5] SDSU	A	26-71	.366	6-23	.261	16-26	.615	25-25	50	20	12	13	9	4	22-43-9	74
at [4] UNLV	3/14	21-52	.404	7-19	.368	22-29	.759	9-22	31	23	9	13	4	7	27-38-6	71
(rv/rv) [5] SDSU	N	29-62	.468	8-23	.348	20-30	.667	14-29	43	23	14	5	6	6	36-50	86
vs. (18/18) [1] Utah State	3/15	22-55	.400	5-20	.250	21-32	.656	10-25	35	22	10	8	3	4	39-31	70
(rv/rv) [5] SDSU	N	20-56	.357	4-20	.200	17-19	.895	10-28	38	17	13	10	3	8	30-31	61
vs. (rv/rv) [6] New Mexico		24-64	.375	6-20	.300	14-20	.600	15-27	42	17	11	4	7	5	32-31	63

## 2023-24 STATISTICS

# **INDIVIDUAL GAME-BY-GAME** (POINTS/REBOUNDS/ASSISTS)

	0 Magoon	2 Cade	3 Micah	4 Jay	5 Lamont	8 Cam	10 Bj	11 Demarshay	12 Darrion	13 Jaedon	14 Reese	21 Miles	24 Ryan	25 Elijah	32 Desai	40 Miles	42 Ryan
Opponent	Gwath	Alger	Parrish	Pal	Butler	Lawin	Davis	Johnson Jr.	Trammell	LeDee	Waters	Byrd	Schwarz	Saunders	Lopez	Heide	Radd
CAL STATE FULLERTON	INJ	INJ	17/6/3	3/1/1	8/4/7	0/0/1	0/0/0	0/2/0	INJ	27/10/1	15/3/3	1/3/2	0/0/0	9/5/1	DNP	3/5/0	DNP
at Brigham Young	DNT	DNT	5/6/1	2/2/1	9/0/3	DNP	0/0/0	INJ	7/1/0	21/7/1	15/4/2	INJ	DNP	6/4/2	DNT	0/1/0	DNT
LONG BEACH STATE	INJ	INJ	13/5/2	2/2/3	14/2/4	DNP	0/0/0	INJ	4/2/6	27/11/2	15/2/1	INJ	INJ	11/6/0	DNP	2/2/2	DNP
#vs. Saint Mary's	DNT	0/0/0	11/5/4	2/2/0	8/3/3	0/0/0	0/0/0	INJ	4/2/4	25/8/2	19/4/2	2/2/4	DNT	4/5/0	DNT	4/4/0	DNT
#vs. Washington	DNT	DNP	15/1/3	5/1/1	7/3/4	DNP	DNP	INJ	3/3/4	34/17/3	13/0/2	5/2/1	DNT	16/8/1	DNT	2/2/0	DNT
^vs. California	INJ	DNP	8/3/1	2/3/0	1/4/1	DNP	DNP	DNP	9/3/1	19/7/2	24/7/0	4/3/0	INJ	7/5/2	DNT	2/0/0	DNT
POINT LOMA NAZARENE	INJ	0/0/0	5/5/4	6/3/1	10/3/3	0/0/0	2/0/0	0/1/0	8/3/5	15/13/0	14/4/2	3/1/0	INJ	4/4/2	0/0/0	4/1/0	DNP
at UC San Diego	INJ	DNP	15/10/1	0/2/0	10/2/5	DNP	DNP	DNP	4/3/5	13/10/2	4/4/0	INJ	DNP	13/5/1	DNP	4/1/1	DNP
at Grand Canyon	INJ	DNT	10/3/1	2/2/1	6/1/6	DNP	DNP	0/2/0	11/1/1	24/10/0	11/4/1	2/3/0	DNP	5/2/0	DNT	2/1/0	DNT
UC IRVINE	INJ	INJ	14/5/3	15/4/2	2/1/2	DNP	DNP	2/0/1	10/2/1	INJ	11/12/1	2/0/0	DNP	7/4/2	DNP	0/3/0	DNP
SAINT KATHERINE	INJ	2/2/1	7/2/1	10/3/0	6/1/3	6/0/0	5/2/1	2/8/0	10/0/0	17/6/0	15/1/2	3/6/1	0/1/0	4/3/3	0/1/0	4/9/0	DNP
STANFORD	INJ	DNP	10/5/3	6/2/0	18/0/4	DNP	DNP	0/0/0	6/1/2	16/4/2	8/3/3	8/2/0	DNP	2/5/0	DNP	0/7/0	DNP
at Gonzaga	INJ	DNP	2/1/1	4/4/0	4/2/1	DNP	DNP	DNP	17/1/1	20/7/3	22/5/2	9/4/0	DNP	4/5/1	DNT	2/2/0	DNT
*FRESNO STATE	INJ	0/0/0	11/7/2	6/6/2	11/1/4	0/1/0	1/2/0	0/0/0	9/4/0	21/1/2	0/2/0	3/2/2	0/0/0	7/4/1	DNP	5/4/0	DNP
*UNLV	DND	DNP	14/2/0	7/6/0	5/0/3	DND	DNP	0/0/0	10/2/1	20/11/0	4/3/2	7/4/0	DNP	5/2/2	DNP	0/2/0	DNP
*at San Jose State	DND	DNP	13/1/3	10/9/0	16/2/1	DNT	DNP	DNP	0/0/2	31/10/2	7/1/1	0/3/0	DNP	2/5/1	DND	2/1/0	DNT
*at New Mexico	DND	DNP	6/5/1	4/4/0	7/0/5	DNT	DNP	DNP	12/2/3	15/6/4	6/9/0	13/3/0	DNT	5/4/2	DNT	2/2/0	DNT
*NEVADA	DND	DNP	8/3/2	8/10/0	10/4/3	DNP	DNP	DNP	DND	22/12/0	14/7/1	7/3/0	DNP	2/2/0	DNP	0/0/0	DNP
*at Boise State	DND	DNP	7/5/0	6/3/0	9/4/2	DNT	DNP	0/0/0	9/6/2	13/8/1	10/3/1	4/1/0	DNP	3/4/0	DNT	5/0/0	DNT
*WYOMING	DND	DNP	9/3/2	0/1/1	23/5/4	DNP	DNP	2/0/0	12/3/1	17/7/1	6/0/0	3/1/2	DNP	9/5/2	DNP	0/1/0	DND
*at Colorado State	DND	DNT	9/3/0	2/0/1	16/5/4	DNP	DNP	DNP	3/3/4	13/7/2	17/4/0	9/2/2	DNP	2/3/1	DNT	0/1/0	DNT
*UTAH STATE	DND	DNP	14/2/0	16/7/0	7/2/4	DNP	DNP	DNP	12/2/3	16/9/2	7/2/1	0/4/0	DNP	8/1/0	DNP	1/4/0	DND
*at Air Force	DND	DNP	14/1/2	1/5/2	11/3/1	DNT	0/0/0	0/0/0	6/2/4	17/9/2	15/4/2	3/1/0	0/1/0	7/2/1	DNT	6/0/0	DNT
*at Nevada	DNT	DNP	9/10/4	3/2/0	5/0/0	DNT	DNP	DNP	11/2/4	20/7/1	7/3/1	0/2/0	DNT	6/3/0	DNT	5/2/0	DNT
*COLORADO STATE	DND	0/1/0	5/5/3	3/7/2	11/10/1	0/0/0	0/1/0	0/0/0	11/3/5	27/6/0	4/6/2	5/1/0	DNP	5/2/1	0/0/0	0/1/0	DND
*NEW MEXICO	DND	DNP	7/3/4	6/7/2	13/2/1	DNP	DNP	DNP	7/4/4	23/3/2	8/1/1	3/2/6	DNP	12/3/0	DNP	2/3/0	DND
*at Utah State	DND	DNP	2/3/2	4/6/1	0/2/0	DNP	DNP	DNP	6/0/3	23/6/0	11/3/3	10/3/2	DNP	5/5/0	DNT	2/3/0	DNT
*at Fresno State	DNT	0/0/0	10/7/1	14/5/0	2/5/3	0/0/0	0/0/0	0/1/0	7/2/6	22/11/2	12/3/0	3/3/0	0/1/0	3/3/1	DNT	0/5/0	DNT
*SAN JOSE STATE	DND	DNP	9/0/1	3/3/1	7/3/3	DNP	DNP	DNP	0/4/8	27/11/0	5/6/3	6/4/2	DNP	10/2/0	DNP	5/1/0	DND
*at UNLV	DND	DNP	11/5/2	0/7/0	10/2/4	DNP	DNP	DNP	5/2/7	12/7/0	3/1/0	3/2/1	DNP	14/6/0	DNT	0/0/0	DNT
*BOISE STATE	DND	DNP	12/1/2	4/6/2	13/6/2	DNP	DNP	DNP	11/3/5	21/6/1	3/6/2	2/5/2	DNP	9/2/0	DNP	2/3/0	DND
+at [4] UNLV (MWC-QF)	DND	DNP	2/5/1	10/9/1	12/3/3	DNP	DNP	DNP	11/3/5	34/16/1	2/0/0	3/0/1	DNP	0/2/0	DNP	0/3/0	DND
+vs. [1] Utah State (MWC-SF)	DND	DNP	15/7/2	6/6/2	16/5/3	DNP	DNP	0/0/0	10/0/5	22/8/2	11/5/0	0/2/0	DNP	3/2/0	DNP	3/3/0	DND
+vs. [6] New Mexico (MWC-CH)	DND	DNP	7/3/0	8/3/1	7/0/3	DNP	DNP	DNP	3/7/4	25/6/2	7/5/0	0/6/1	DNP	4/3/2	DNP	0/1/0	DND

Red indicates players started. DNP – Did Not Play-Coach's Decision. DND - Did Not Dress. DNT - Did Not Travel. INJ – Did Not Play-Injured. SUSP - Suspension. Caps denotes home game. # - Continental Tires Main Event (T-Mobile Arena; Las Vegas, Nev.). ^ - SoCal Showcase (The Pavillion; San Juan Capistrano, Calif.). \* - Mountain West Game. + - Mountain West Men's Basketball Championship (Thomas & Mack Center; Las Vegas, Nevada).

# **STARTING LINEUPS**

F	F	G	G	G	W-L	Record As SDSU Starter	Season	Career*
LeDee	Saunders	Waters	Parrish	Butler	13-5	Lamont Butler	24-10	75-24
LeDee	Pal	Trammell	Parrish	Butler	5-4	Miles Heide	1-0	1-0
LeDee	Parrish	Waters	Trammell	Butler	2-1	Jaedon LeDee	23-10	24-10
LeDee	Saunders	Trammell	Parrish	Butler	2-0		6-4	6-4
Heide	Saunders	Waters	Parrish	Butler	1-0	Jay Pal		
LeDee	Pal	Waters	Trammell	Butler	1-0	Micah Parrish	23-10	24-10
LODGO		Halois	nunnun	Donol	1-0	Elijah Saunders	16-5	16-5

\* - Aztec career

**Reese Waters** 

Darrion Trammell

8-5

17-6

40-13

17-6

# **INDIVIDUAL SUPERLATIVES**

Category	San Diego State	Opponent
Points Scored	34 - 2x; last: Jaedon LeDee at UNLV (3-14-24)	29, Dedan Thomas Jr., UNLV (3-14-24)
Field Goals	11, Jaedon LeDee at UNLV (3-14-24)	10 - 2x; last: Jaelen House, New Mexico (3-16-24)
Field Goals Attempted	21, Jaedon LeDee at UNLV (3-14-24)	22, Jaelen House, New Mexico (3-16-24)
Highest FG Percentage (min. 5 made)	1.000 (5-of-5), Jay Pal vs. *Utah State (2-3-24)	.833 (5-of-6), Beau Becker, *Air Force (2-6-24)
Highest FG Percentage (min. 10 made)	.714 (10-14) - 2x; last: Jaedon LeDee vs. *Colorado State (2-13-24)	.476 (10-21), Dedan Thomas Jr., UNLV (3-14-24)
3-Point Field Goals Made	5 - 2x; last: Reese Waters at *Air Force (2-6-24)	5 -5x; last: Myron Amey Jr., *San Jose State (2-27-24)
3-Point Field Goals Attempted	8 - 4x; last: Micah Parrish vs. *Boise State (3-8-24)	11 - 2x; last: Keylan Boone, *UNLV (3-5-24)
3-Point Field Goal Percentage (min. 4 made)	.833 (5-of-6), Micah Parrish vs. Cal State Fullerton (11-6-23)	1.000 (4-of-4), Beau Becker, *Air Force (2-6-24)
3-Point Field Goal Percentage (min. 5 made)	.833 (5-of-6), Micah Parrish vs. Cal State Fullerton (11-6-23)	.714 (5-of-7), Luke Smith, Point Loma Nazarene (11-27-23)
Free Throws	14 - 2x; last: Jaedon LeDee at *San Jose State (1-9-24)	9, Ray Harrison, Grand Canyon (12-5-23)
Free Throws Attempted	19, Jaedon LeDee at San Jose State (1-9-24)	12, Kenan Blackshear, *Nevada (2-9-24)
Free Throw Percentage (min. 7 made)	1.000 (11-of-11) - 3x; last: Jaedon LeDee vs. New Mexico (3-16-24)	1.000 (7-of-7) - 3x; last: Ian Martinez, *Utah State (3-15-24)
Free Throw Percentage (min. 10 made)	1.000 (11-of-11) - 3x; last: Jaedon LeDee vs. New Mexico (3-16-24)	
Offensive Rebounds	9, Jaedon LeDee vs. Washington (11-19-23)	9, JT Toppin, *New Mexico (1-13-24)
Defensive Rebounds	12, Reese Waters vs. UC Irvine (12-9-23)	10, Fardaws Aimaq, California (11-25-23)
Total Rebounds	17, Jaedon LeDee vs. Washington (11-19-23)	18, Fardaws Aimaq, California (11-25-23)
Assists	8, Darrion Trammell vs. *San Jose State (2-27-24)	13, Paul Mulcahy, Washington (11-19-23)
Blocked Shots	4 - 2x; last: Miles Byrd vs. *New Mexico (2-16-24)	5 - 2x; last: JT Toppin, Nelly Joseph, *New Mexico (1-13-24)
Steals	5 - 2x; last: Darrion Trammell at UNLV (3-14-24)	4 - 5x; last: Jalen House, *New Mexico (2-16-24)
Minutes Played	42:22, Jaedon LeDee vs. California (11-25-23)	45:00, Keylan Boone, UNLV (3-14-24)

# TEAM SUPERLATIVES

SDSU High	SDSU Low	Category	Opponent High	Opponent Low
100, vs. Washington (11-19-23)	58, at *UNLV (3-5-24)	Points Scored	97, Washington (11-19-23)	41, *Fresno State (1-24-24)
33, vs. Saint Katherine (12-19-23)	18 - 2x; last: at *UNLV (3-5-24)	Field Goals	36, Washington (11-19-23)	14, *Fresno State (1-24-24)
72, vs. Saint Katherine (12-19-23)	47, vs. UC Irvine (12-9-23)	Field Goals Attempted	72, California (11-25-23)	46, *Air Force (2-6-24)
.569, vs. *New Mexico (2-16-24)	.281, at *UNLV (3-5-24)	FG Percentage	.538, *Colorado State (1-30-24)	.246, *Fresno State (1-24-24)
11 - 2x; last: at *UNLV (3-5-24)	3 - 2x; last: at *Utah State (2-20-24)	3-Point Field Goals Made	11, *Boise State (3-8-24)	3 - 2x; last: *Nevada (2-9-24)
33, at *UNLV (3-5-24)	14, vs. Saint Mary's (11-17-23)	3-Point Field Goals Attempted	38, California (11-25-23)	13, *Nevada (2-9-24)
.500, at *Air Force (2-6-24)	.158 - 2x; last: at *Utah State (2-20-24)	3-Point Field Goal Percentage	.500, *Air Force (2-6-24)	.150, Stanford (12-21-23)
31 - 2x; last: vs. California (11-25-23)	3, at UC San Diego (12-1-23)	Free Throws Made	23- 2x; last: *San Jose State (1-9-24)	1, *San Jose State (2-27-24)
41, vs. Washington (11-19-23)	4, at UC San Diego (12-1-23)	Free Throws Attempted	32, 2x; last: Utah State (3-15-24)	2, *San Jose State (2-27-24)
1.000, at *Colorado State (1-30-24)	.550, at *New Mexico (1-13-24)	Free Throw Percentage	1.000, Saint Katherine (12-19-23)	.333, *Fresno State (1-3-24)
<u>25, at UNLV (3-14-24)</u>	5, vs. UC Irvine (12-9-23)	Offensive Rebounds	21, California (11-25-23)	3, Long Beach State (11-14-23)
35, at *Fresno State (2-24-24)	16, at *UNLV (3-5-24)	Defensive Rebounds	33, *New Mexico (1-13-24)	17 - 3x; last: *Air Force (2-6-24)
52, at *Fresno State (2-24-24)	29 - 2x; last: at *Air Force (2-6-24)	Total Rebounds	52, California (11-25-23)	24 - 2x,; last: *Colorado State (2-13-24)
27, at *Nevada (2-9-24)	6, vs. *San Jose State (2-27-24)	Fouls	27, Washington (11-19-23)	10, UC San Diego (12-1-23)
<u>1 - 8x; last vs. Utah State (3-15-24)</u>	0 - 24x; last: at *UNLV (3-5-24)	Fouled Out	2 - 4x; last: vs. *Colorado State (2-13-24)	0 - 17x; last: *ÜNLV (3-5-24)
20 - 2x; last: vs. *New Mexico (2-16-24)	6 - 2x; last: at *Boise State (1-20-24)	Assists	27, Washington (11-19-23)	3, *Fresno State (1-24-24)
20, vs. *New Mexico (2-16-24)	2, vs. *Wyoming (1-23-24)	Turnovers	19, *New Mexico (2-16-24)	4 - 2x; last: New Mexico (3-16-24)
9, at *Fresno State (2-24-24)	1 - 4x; last: at *Utah State (2-20-24)	Blocked Shots	14, *New Mexico (1-13-24)	0 - 2x; last: *New Mexico (2-16-24)
12 - 2x; last: *New Mexico (2-16-24)	2, at UC San Diego (12-1-23)	Steals	12, Long Beach State (11-14-23)	3 - 6x; last: *San Jose State (2-27-24)
	-		-	
52 (1st), vs. Saint Katherine (12-19-23)	22 (1st), at UNLV (3-14-24)	Points/Half	48 (2nd), *New Mexico (1-13-24)	11 (2nd), *Colorado State (2-13-24)
.700 (1st), at *Air Force (2-6-24)	.222 (2nd), vs. California (11-25-23)	FG Percentage/Half	.600 (2nd), Grand Canyon (12-5-23)	.120 (2nd), *Colorado State (2-13-24)
5 - 2x; last: vs. Utah State (3-15-24)	2 - 5x; last: vs. *San Jose State (2-27-24)	Double-Figure Scorers	6, *Boise State (3-8-24)	1, *Fresno State (1-3-24)
+25, vs. Saint Katherine (12-19-23)	-14, vs. California (11-25-23)	Rebound Margin	+14, California (11-25-23)	-25, Saint Katherine (12-19-23)
+30, vs. Saint Katherine (12-19-23)	-14, vs. *Colorado State (2-13-24)	Halftime Scoring Margin	+14, *Colorado State (2-13-24)	-30, Saint Katherine (12-19-23)

## 2023-24 STATISTICS

# **BIGGEST LEADS/TIME IN LEAD/SPECIALTY STATISTICS**

Date         Opgenent         SDSU Result         Lead         Tites         LC         Lead         Tited         Tited         SD         Opp         SD					SDSU Big	Opp Big			SDSU in	Opp in		Pa	int	Off	TOs	2nd	Ch.	Be	nch
Nov. 10       of Brighem Young       L       6574       7       11       6       9       16.49       20.07       3.04       22       26       10       11       8       6       9         Nov. 14       UNG BEACH SIATE       W       8876       16       0       1       10       13819       000       141       38       34       19       20       13       5       8         Nov. 74       Mex Sunt Mary's       W       0754       28       6       5       53.53       238       1401       3.21       44       30       17       12       15         Nov. 75       Vex Giffornia       of-W       76-67       12       5       7       5       35.33       3.36       124       36       14       14       4       4       5       32         Dec. 1       of UCM MALAZEME       W       73.79       3       13       7       10       4.17       72.82       18       300       10       13       2       9       2       24         Dec. 1       OffMere       W       91.57       37       7       1       1       34.15       4.34       111       46 <t< th=""><th>Date</th><th>Opponent</th><th>SDS</th><th>SU Result</th><th>-</th><th>Lead</th><th>Ties</th><th>LC</th><th>Lead</th><th></th><th>Tied</th><th>SD</th><th>Орр</th><th>SD</th><th>Орр</th><th>SD</th><th>Орр</th><th>SD</th><th>Орр</th></t<>	Date	Opponent	SDS	SU Result	-	Lead	Ties	LC	Lead		Tied	SD	Орр	SD	Орр	SD	Орр	SD	Орр
Nov. 14       LONG BEACH STATE       W       88-76       16       0       1       0       138:19       0:00       1:41       38       34       19       20       13       5       8         Nov. 17       #x       Sint Mary's       W       79:54       28       6       6       8       22:38       1:40       3:21       44       30       11       11       12       12       15         Nov. 25       ^xs, Sint Mary's       W       76:47       12       5       7       5       35:34       2:58       6:28       14       26       15       8       7       8       17         Nov. 27       POINT COMA MAZARENE       W       71:51       26       4       0       1       13:30       3:6       1:24       36       14       14       4       4       5       23       23       25       15       6       10       13       13       0       8       16       1241       12       36       14       14       4       4       5       23       2       16       16       10       13       36       124       30       16       10       13       13	Nov. 6	CAL STATE FULLERTON	W	83-57	27	0	1	0	<mark>!</mark> 39:18	0:00	0:42	36	30	22	16	7	12	7	17
Nov. 17       #xs. Saint Mary's       W       79-54       28       6       6       8       22:38       14:01       3:21       44       30       11       11       12       11       12       11       12       11       12       11       12       11       12       11       12       15       Nov. 19       #xs. Saint Mary's       W       70-57       5       35:34       2:58       6:6       28       14       14       4       4       4       5       233         Nov. 29       %x. Gifforini       or-W       76-47       12       5       7       5       35:34       2:88       6:4       14       14       4       4       5       233         Dec. 1       of Gifforini       or-W       76-47       14       6       3       0:28       35:33       3:44       20       11       11       13       10       13       9       20       29       29       29       20       29       20       29       20       29       20       29       20       29       20       29       20       29       20       29       20       29       20       29       20       29	Nov. 10	at Brigham Young	L	65-74	7	11	6	9	16:49	20:07	3:04	22	26	10	11	8	6	9	42
Nov. 19       #xs. Wushington       ot-W       100-97       12       7       11       13       22.45       15.46       6.29       28       46       22       13       17       12       15         Nov. 25       ^vsc. Gilfornia       ot-W       76.67       12       5       7       5       35.30       30.60       124       36       14       4       4       5       23         Nov. 27       POINT LOMA MAZARNE       W       71.51       26       4       0       1       135.30       30.61       124       36       14       4       4       5       23         Dec. 1       of UC Son Diago       W       63.62       16       6       4       5       24.05       13.10       2.45       18       30       10       13       30       9       20       29       24         Dec. 1       SIMI KATHERINE       W       74.40       15       5       9       10       22.52       11.16       5.52       32       28       13       19       0       11       32         Jan. 4       URIV       W       74.41       15       88       6       12.41       31.38 <td< td=""><td>Nov. 14</td><td>LONG BEACH STATE</td><td>W</td><td>88-76</td><td>16</td><td>0</td><td>1</td><td>0</td><td><mark>!</mark> 38:19</td><td>0:00</td><td>1:41</td><td>38</td><td>34</td><td>19</td><td>20</td><td>13</td><td>5</td><td>8</td><td>27</td></td<>	Nov. 14	LONG BEACH STATE	W	88-76	16	0	1	0	<mark>!</mark> 38:19	0:00	1:41	38	34	19	20	13	5	8	27
Nov. 25       Ys. California       ot.W       76.67       12       5       35.34       2:58       6:28       14       26       15       8       7       8       17         Nov. 27       POINT LOMA MAZARER       W       71.51       26       4       0       1       135.30       30.6       1:4       36       1:4       14       4       4       5       233         Dec. 1       of cand Canyon       L       73.79       3       13       7       10       4:17       3258       2:45       20       26       11       5       9       16       17         Dec. 1       of cand Canyon       L       73.79       37       7       1       1       3:415       13.10       2:45       2:8       16       6       4       2       15       9       10       1:1       16       10       1       3:10       1:1       14       4       4       6       10       4       4       4       4       4       5       23         Dec. 19       SAINT KATHERINE       W       91.57       37       7       1       1       3:43       10       0       3       3       13	Nov. 17	#vs. Saint Mary's	W	79-54	28	6	6	8	22:38	14:01	3:21	44	30	11	11	12	11	12	11
Nov. 27       POINT LOMA NAZABENE       W       71-51       26       4       0       1       135:30       3.06       1.24       36       14       14       4       4       5       23         Dec. 1       at UC San Diego       W       63-62       2       14       6       3       0.28       3:53       3:54       32       18       10       13       13       0       8         Dec. 1       at Grand Garyon       L       73:79       3       13       7       10       4:17       32:58       2:45       20       26       11       5       9       16       17         Dec. 9       ULINWL       W       63-62       16       6       4       5       24:05       13:10       2:45       20       26       11       16       10       42       10       14       44       4       4       29       29       16       17       11       13:415       4:34       11:1       4:40       12       33       21       19       10       11       32       Jan. 3       16       12       15       31       13:40       20       11:16       20       13:5       13:11 <t< td=""><td>Nov. 19</td><td>#vs. Washington</td><td>ot-W</td><td>100-97</td><td>12</td><td>7</td><td>11</td><td>13</td><td>22:45</td><td>15:46</td><td>6:29</td><td>28</td><td>46</td><td>22</td><td>13</td><td>17</td><td>12</td><td>15</td><td>17</td></t<>	Nov. 19	#vs. Washington	ot-W	100-97	12	7	11	13	22:45	15:46	6:29	28	46	22	13	17	12	15	17
Dec.1       at UC San Diego       W       63-62       2       14       6       3       0.28       35.38       3.54       32       18       10       13       13       0       8         Dec.5       at Grand Caryon       L       73.79       3       13       7       10       44.17       32.58       2.45       20       26       11       5       9       16       17         Dec.9       MUR KMHER       W       63-62       16       6       4       5       24.05       18       30       10       13       2       19       2       24         Dec.19       SIMK KMHER       W       91-57       37       7       1       34.15       43.41       14       16       13       2       9       2       24         Dec.29       at KMKHER       W       84-74       15       8       6       124.11       12.49       30       40       36       28       13       19       10       11       32         Jan.6       'UNV       W       7.64       16       0       0       139.11       10.00       49       28       28       13       19       10 <td>Nov. 25</td> <td>^vs. California</td> <td>ot-W</td> <td>76-67</td> <td>12</td> <td>5</td> <td>7</td> <td>5</td> <td>35:34</td> <td>2:58</td> <td>6:28</td> <td>14</td> <td>26</td> <td>15</td> <td>8</td> <td>7</td> <td>8</td> <td>17</td> <td>11</td>	Nov. 25	^vs. California	ot-W	76-67	12	5	7	5	35:34	2:58	6:28	14	26	15	8	7	8	17	11
Dec. 5       of Grand Caryon       L       73.79       3       13       7       10       4:17       32:58       2:45       20       26       11       5       9       16       17         Dec. 9       UCIRVINE       W       63:62       16       6       4       5       24:05       13:10       2:45       18       30       10       13       9       20       29       29         Dec. 19       SAINT KATHERINE       W       91:57       37       7       1       1       3:415       4:34       1:11       46       12       33       2       10       23       22       21       51:46       50       9       10       22:52       11:16       5:52       32       28       13       19       10       11       32:1         Jan. 3       *FRESNO STATE       W       74:47       31       2       0       3       13:8:3       0:30       0:48       38       30       18       12       9       9       24         Jan. 4       *Tésno Sos Stote       W       77:41       31       52:10       11:44       32       38       11       16       12       15       31	Nov. 27	POINT LOMA NAZARENE	W	71-51	26	4	0	1	<mark>!</mark> 35:30	3:06	1:24	36	14	14	4	4	5	23	8
Dec. 9       UC IRVINE       W       63-62       16       6       4       5       24.05       13:10       2.45       18       30       10       13       9       20       29         Dec. 19       SANT KATHERINE       W       91-57       37       7       1       1       34:15       4:34       1:11       46       12       33       2       19       2       420         Dec. 29       Grazaga       W       84:74       15       5       9       10       2:252       11:16       5:52       32       28       13       19       10       11       320         Jan. 3       "FRESNO STATE       W       74-47       31       2       0       3       138:33       0.39       0:48       38       30       18       12       9       9       24         Jan. 4       "INV       W       72-61       16       0       0       139:11       0:00       0:49       28       28       13       19       10       11       18       30       14       15       33       14       16       12       15       31       34:14       21:1       30       28       19 <td>Dec. 1</td> <td>at UC San Diego</td> <td>W</td> <td>63-62</td> <td>2</td> <td>14</td> <td>6</td> <td>3</td> <td>0:28</td> <td>35:38</td> <td>3:54</td> <td>32</td> <td>18</td> <td>10</td> <td>13</td> <td>13</td> <td>0</td> <td>8</td> <td>10</td>	Dec. 1	at UC San Diego	W	63-62	2	14	6	3	0:28	35:38	3:54	32	18	10	13	13	0	8	10
Dec. 19       SAINT KATHERINE       W       91-57       37       7       1       1       34:15       4:34       1:11       46       12       33       2       19       2       422         Dec. 21       STANFORD       W       74-60       15       5       9       10       22:52       11:16       5:52       32       28       15       6       10       4       20         Dec. 29       at Sanza       merce       with an and an and and and and and and and a	Dec. 5	at Grand Canyon	L	73-79	3	13	7	10	4:17	32:58	2:45	20	26	11	5	9	16	17	3
Dec. 21       STANFORD       W       74-60       15       5       9       10       22:52       11:16       5:52       32       28       15       6       10       4       20         Dec. 29       at Gonzaga       W       84-74       15       8       8       6       !24:11       12:49       3:00       40       36       21       19       10       11       32         Jan. 3       "FRSNO STATE       W       74-47       31       2       0       3       !38:33       0:39       0:48       38       30       18       12       9       9       24         Jan. 4       "of San Jos State       W       81-78       8       3       14       15       23:08       8:42       8:10       38       24       14       6       18       9       12       31       31:16       25:00       11:44       32       38       11       16       12       15       31         Jan. 17       "NEVADA       W       71-58       16       2       2       15       14       30       28       19       12       18       15       15       31         Jan. 3 <t< td=""><td>Dec. 9</td><td>UC IRVINE</td><td>W</td><td>63-62</td><td>16</td><td>6</td><td>4</td><td>5</td><td>24:05</td><td>13:10</td><td>2:45</td><td>18</td><td>30</td><td>10</td><td>13</td><td>9</td><td>20</td><td>29</td><td>26</td></t<>	Dec. 9	UC IRVINE	W	63-62	16	6	4	5	24:05	13:10	2:45	18	30	10	13	9	20	29	26
Dec. 29       at Gonzagu       W       84-74       15       8       8       6       ! 24:11       12:49       3:00       40       36       21       19       10       11       32         Jan. 3       *FRESNO STATE       W       74-47       31       2       0       3       ! 38:33       0:39       0:48       38       30       18       12       9       9       24         Jan. 6       *UNLV       W       72-61       16       0       0       ! 39:11       0:00       0:49       28       28       13       19       10       11       18         Jan. 3       *at San Jose State       W       81-78       8       3       14       15       23:00       11:44       32       38       11       16       12       15       15         Jan. 3       *at Boise State       L       66-67       3       10       4       10       3:01       34:47       2:12       24       22       12       18       15       15         Jan. 20       *at Boise State       L       71-58       16       2       2       16       3:00       3:44       72:12       24       22 </td <td>Dec. 19</td> <td>SAINT KATHERINE</td> <td>W</td> <td>91-57</td> <td>37</td> <td>7</td> <td>1</td> <td>1</td> <td>34:15</td> <td>4:34</td> <td>1:11</td> <td>46</td> <td>12</td> <td>33</td> <td>2</td> <td>19</td> <td>2</td> <td>42</td> <td>4</td>	Dec. 19	SAINT KATHERINE	W	91-57	37	7	1	1	34:15	4:34	1:11	46	12	33	2	19	2	42	4
Jan. 3       *FRESNO STATE       W       74-47       31       2       0       3       !38:33       0:39       0:48       38       30       18       12       9       9       24         Jan. 6       *UNLV       W       72-61       16       0       0       !39:11       0:00       0:49       28       28       13       19       10       11       18         Jan. 9       *of San Jose State       W       81.78       8       3       14       15       23:08       8:42       8:10       38       24       14       6       18       9       12         Jan. 17       *tNew Mexico       L       70:68       12       22       1       3       13:16       25:00       11:41       30       28       19       12       18       15       15         Jan. 20       *tNEADA       W       71-58       16       2       2       1:57       1:41       30       28       19       12       18       8       24         Jan. 3       *tal Colorado State       L       71-79       1       14       0       2       0:16       39:00       0:44       22       30	Dec. 21	STANFORD	W	74-60	15	5	9	10	22:52	11:16	5:52	32	28	15	6	10	4	20	10
Jan. 6       "UNLV       W       72-61       16       0       0       139:11       0.00       0.49       28       28       13       19       10       11       18         Jan. 9       "at San Jase State       W       81-78       8       3       14       15       23:08       8:42       8:10       38       24       14       6       18       9       12         Jan. 1       "at New Mexico       L       70-88       12       22       1       3       13:16       25:00       11:44       32       38       11       16       12       15       31         Jan. 20       "at New Mexico       L       70-88       16       2       2       1       13:62       16:7       14       30       28       19       12       18       15       15       31       31       34:47       21:2       24       22       12       11       18       8       24       15       7       14       15       7       14       25:47       34       32       21:2       13       14       13       10       14       14       14       15       7       14       42:6:10       11:02 </td <td>Dec. 29</td> <td>at Gonzaga</td> <td>W</td> <td>84-74</td> <td>15</td> <td>8</td> <td>8</td> <td>6</td> <td>24:11</td> <td>12:49</td> <td>3:00</td> <td>40</td> <td>36</td> <td>21</td> <td>19</td> <td>10</td> <td>11</td> <td>32</td> <td>11</td>	Dec. 29	at Gonzaga	W	84-74	15	8	8	6	24:11	12:49	3:00	40	36	21	19	10	11	32	11
Jan. 9       "tf San Jose State       W       81-78       8       3       14       15       23:08       8:42       8:10       38       24       14       6       18       9       12         Jan. 13       "at New Mexico       L       70-88       12       22       1       3       13:16       25:00       11:44       32       38       11       16       12       15       31         Jan. 17       "NEVADA       W       71-58       16       2       2       1       !36:22       1:57       1:41       30       28       19       12       18       15       15         Jan. 20       "at Boise State       L       66-67       3       10       4       10       3:01       3:4:47       2:12       24       22       12       11       8       8       24         Jan. 30       "at Colorado State       L       71-79       1       14       0       2:0:16       39:00       0:44       22       30       13       14       13       10       14       13       10       14       14       14       14       14       14       14       14       14       14 <td< td=""><td>Jan. 3</td><td>*FRESNO STATE</td><td>W</td><td>74-47</td><td>31</td><td>2</td><td>0</td><td>3</td><td><mark>!</mark> 38:33</td><td>0:39</td><td>0:48</td><td>38</td><td>30</td><td>18</td><td>12</td><td>9</td><td>9</td><td>24</td><td>15</td></td<>	Jan. 3	*FRESNO STATE	W	74-47	31	2	0	3	<mark>!</mark> 38:33	0:39	0:48	38	30	18	12	9	9	24	15
Jan.13       *at New Mexico       L       70-88       12       22       1       3       13:16       25:00       11:44       32       38       11       16       12       15       31         Jan.17       *NEVADA       W       71-58       16       2       2       1       !36:22       1:57       1:41       30       28       19       12       18       15       15         Jan.20       *at Boise State       L       66-67       3       10       4       10       3:01       34:47       2:12       24       22       12       11       8       8       24         Jan.23       *WOMING       W       81-65       18       5       7       14       25:47       8:31       5:42       34       22       19       0       3       9       17         Jan.30       *at Colorado State       L       71-79       1       14       0       2       0:16       39:00       0:44       22       30       13       14       13       10       14       24       16       11:02       23       31       14:3:3       2:48       2:39       26       22       18       6	Jan. 6	*UNLV	W	72-61	16	0	0	0	<b>9</b> :11	0:00	0:49	28	28	13	19	10	11	18	12
Jan. 17*NEVADAW71-5816221! 36:221:571:4130281912181515Jan. 20*at Boise StateL66-673104103:0134:472:12242212118824Jan. 23"WYOMINGW81-6518571425:478:315:4234221903917Jan. 30*at Colorado StateL71-79114020:1639:000:4422301314131014Feb. 3"UTAH STAFEW81-6715744!26:1011:022:382232151113823Feb. 6"at Air ForceW77-6425331!34:332:482:3926221868817Feb. 7*at Newdaot-L66-7047824:5035:144:562230111261514Feb. 13*COLORADO STATEW71-551614249:4329:390:38342014611613Feb. 16*NEW MEXICOW81-7013311!3:3095:281:2334322626121025<	Jan. 9	*at San Jose State	W	81-78	8	3	14	15	23:08	8:42	8:10	38	24	14	6	18	9	12	9
Jan. 20       *nt Boise State       L       66-67       3       10       4       10       3:01       34:47       2:12       24       22       11       8       8       24         Jan. 23       *WYOMING       W       81-65       18       5       7       14       25:47       8:31       5:42       34       22       19       0       3       9       17         Jan. 30       *at Colorado State       L       71-79       1       14       0       2       0:16       39:00       0:44       22       30       13       14       13       10       14         Feb. 3       *UTAH STATE       W       81-67       15       7       4       4       126:10       11:02       2:38       22       32       15       11       13       8       23         Feb. 6       *at Nevada       ot-L       66-70       4       7       8       2       4:50       35:14       4:56       22       30       11       12       6       15       14         Feb. 13       *COLORADO STATE       W       71-55       16       14       2       4       9:43       29:39       0:38	Jan.13	*at New Mexico	L	70-88	12	22	1	3	13:16	25:00	11:44	32	38	11	16	12	15	31	18
Jan. 23       "WYOMING       W       81-65       18       5       7       14       25:47       8:31       5:42       34       22       19       0       3       9       17         Jan. 30       "at Colorado State       L       71.79       1       14       0       2       0:16       39:00       0:44       22       30       13       14       13       10       14         Feb. 3       "UTAH STATE       W       81-67       15       7       4       4       !26:10       11:02       2:38       22       32       15       11       13       8       23         Feb. 6       "at Air Force       W       77-64       25       3       3       1       !34:33       2:48       2:39       26       22       18       6       8       8       17         Feb. 6       "at Nevada       ot-L       66-70       4       7       8       2       4:50       35:14       4:56       22       30       11       12       6       15       14         Feb. 13       "COLORADO STATE       W       71-55       16       14       2       4       9:43       223 <td< td=""><td>Jan. 17</td><td>*NEVADA</td><td>W</td><td>71-58</td><td>16</td><td>2</td><td>2</td><td>1</td><td>36:22</td><td>1:57</td><td>1:41</td><td>30</td><td>28</td><td>19</td><td>12</td><td>18</td><td>15</td><td>15</td><td>10</td></td<>	Jan. 17	*NEVADA	W	71-58	16	2	2	1	36:22	1:57	1:41	30	28	19	12	18	15	15	10
Jan. 30*at Colorado StateL71-79114020:1639:000:4422301314131014Feb. 3*UTAH STATEW81-6715744!26:1011:022:382232151113823Feb. 6*at Air ForceW77-6425331!34:332:482:3926221868817Feb. 9*at Nevadaot-L66-7047824:5035:144:562230111261514Feb. 13*COLORADO STATEW71-551614249:4329:390:38342014611613Feb. 16*NEW MEXICOW81-7013311!33:095:281:2334322526121025Feb. 20*at Utah StateL63-68310562:3432:344:52263620710928Feb. 27*SAN JOSE STATEW72-641753525:5610:323:324030191811823March 14at [4]+UNLV (QF)ot-L77-7971051217:5122:085:014434131215 </td <td>Jan. 20</td> <td>*at Boise State</td> <td>L</td> <td>66-67</td> <td>3</td> <td>10</td> <td>4</td> <td>10</td> <td>3:01</td> <td>34:47</td> <td>2:12</td> <td>24</td> <td>22</td> <td>12</td> <td>11</td> <td>8</td> <td>8</td> <td>24</td> <td>10</td>	Jan. 20	*at Boise State	L	66-67	3	10	4	10	3:01	34:47	2:12	24	22	12	11	8	8	24	10
Feb. 3       *UTAH STATE       W       81-67       15       7       4       4       ! 26:10       11:02       2:38       22       32       15       11       13       8       23         Feb. 6       *at Air Force       W       77-64       25       3       3       1       ! 34:33       2:48       2:39       26       22       18       6       8       8       17         Feb. 9       *at Nevada       ot-L       66-70       4       7       8       2       4:50       35:14       4:56       22       30       11       12       6       15       14         Feb. 13       *COLORADO STATE       W       71-55       16       14       2       4       9:43       29:39       0:38       34       20       14       6       11       6       13         Feb. 16       *NEW MEXICO       W       81-70       13       3       1       1       !33:09       5:28       1:23       34       32       25       26       12       10       29       28         Feb. 20       *at Urab State       L       63:68       3       10       5       6       2:34 <t< td=""><td>Jan. 23</td><td>*WYOMING</td><td>W</td><td>81-65</td><td>18</td><td>5</td><td>7</td><td>14</td><td>25:47</td><td>8:31</td><td>5:42</td><td>34</td><td>22</td><td>19</td><td>0</td><td>3</td><td>9</td><td>17</td><td>2</td></t<>	Jan. 23	*WYOMING	W	81-65	18	5	7	14	25:47	8:31	5:42	34	22	19	0	3	9	17	2
Feb. 6       *at Air Force       W       77-64       25       3       3       1       ! 34:33       2:48       2:39       26       22       18       6       8       8       17         Feb. 9       *at Nevada       ot-L       66-70       4       7       8       2       4:50       35:14       4:56       22       30       11       12       6       15       14         Feb. 13       *COLORADO STATE       W       71-55       16       14       2       4       9:43       29:39       0:38       34       20       14       6       11       6       13         Feb. 16       *NEW MEXICO       W       81-70       13       3       1       1       !33:09       5:28       1:23       34       32       25       26       12       10       25         Feb. 20       *at Uth State       L       63-68       3       10       5       6       2:34       32:34       4:52       26       36       20       7       10       9       28         Feb. 20       *at Uth State       W       73-41       32       0       0       11       28       23       3	Jan. 30	*at Colorado State	L	71-79	1	14	0	2	0:16	39:00	0:44	22	30	13	14	13	10	14	8
Feb. 9*at Nevadaot-L66-7047824:5035:144:562230111261514Feb. 13*COLORADO STATEW71-551614249:4329:390:38342014611613Feb. 16*NEW MEXICOW81-7013311! 33:095:281:2334322526121025Feb. 20*at Wate MEXICOW81-7013311! 33:095:281:2334322526121025Feb. 24*at Fresno StateL63-68310562:3432:344:52263620710928Feb. 27*SAN JOSE STATEW73-413200188:430:001:1728128314818Feb. 27*SAN JOSE STATEW72-641753525:5610:323:324030191811823March 5*at UNLVL58-62017100:0036:593:011222168161120March 4*BOISE STATEot-L77.7971051217:5122:085:014434131215 <t< td=""><td>Feb. 3</td><td>*UTAH STATE</td><td>W</td><td>81-67</td><td>15</td><td>7</td><td>4</td><td>4</td><td>26:10</td><td>11:02</td><td>2:38</td><td>22</td><td>32</td><td>15</td><td>11</td><td>13</td><td>8</td><td>23</td><td>6</td></t<>	Feb. 3	*UTAH STATE	W	81-67	15	7	4	4	26:10	11:02	2:38	22	32	15	11	13	8	23	6
Feb. 13       *COLORADO STATE       W       71-55       16       14       2       4       9:43       29:39       0:38       34       20       14       6       11       6       13         Feb. 16       *NEW MEXICO       W       81-70       13       3       1       1       ! 33:09       5:28       1:23       34       32       25       26       12       10       25         Feb. 20       *at Utab State       L       63-68       3       10       5       6       2:34       32:34       4:52       26       36       20       7       10       9       28         Feb. 24       *at Fresno State       W       73-41       32       0       0       9       38:43       0:00       1:17       28       12       8       3       14       8       18         Feb. 27       *SAN JOSE STATE       W       72-64       17       5       3       5       25:56       10:32       3:32       40       30       19       18       11       8       23         March 5       *at UNLV       L       58-62       0       17       1       0       0:00       36:59	Feb. 6	*at Air Force	W	77-64	25	3	3	1	<mark>!</mark> 34:33	2:48	2:39	26	22	18	6	8	8	17	15
Feb. 16*NEW MEXICOW81-7013311! 33:095:281:2334322526121025Feb. 20*at Utah StateL63-68310562:3432:344:52263620710928Feb. 24*at Fresno StateW73-413200188:430:001:1728128314818Feb. 27*SAN JOSE STATEW72-641753525:5610:323:324030191811823March 5*at UNLVL58-62017100:0036:593:011222168161120March 4*BOISE STATEot-L77.7971051217:5122:085:0144341312151616March 14at [4] +UNLY (QF)ot-W74-7110106518:2623:083:26322016132085March 15vs. [1] +Utah State (SF)W86-7016177719:0117:423:172626132201517	Feb. 9	*at Nevada	ot-L	66-70	4	7	8	2	4:50	35:14	4:56	22	30	11	12	6	15	14	10
Feb. 20       *at Utah State       L       63-68       3       10       5       6       2:34       32:34       4:52       26       36       20       7       10       9       28         Feb. 24       *at Fresno State       W       73-41       32       0       0       I       38:43       0:00       1:17       28       12       8       3       14       8       18         Feb. 27       *SAN JOSE STATE       W       72-64       17       5       3       5       25:56       10:32       3:32       40       30       19       18       11       8       23         March 5       *at UNLV       L       58-62       0       17       1       0       0:00       36:59       3:01       12       22       16       8       16       11       20         March 8       *BOISE STATE       ot-L       77.79       7       10       5       12       17:51       22:08       5:01       44       34       13       12       15       16       16         March 14       at [4] +UNLY (QF)       ot-W       74-71       10       10       6       5       18:26       23	Feb. 13	*COLORADO STATE	W	71-55	16	14	2	4	9:43	29:39	0:38	34	20	14	6	11	6	13	4
Feb. 24*at Fresno StateW73-4132000! 38:430:001:1728128314818Feb. 27*SAN JOSE STATEW72-641753525:5610:323:324030191811823March 5*at UNLVL58-62017100:0036:593:011222168161120March 8*BOISE STATEot-L77-7971051217:5122:085:0144341312151616March 14at [4] +UNLV (QF)ot-W74-7110106518:2623:083:26322016132085March 15vs. [1] +Utah State (SF)W86-7016177719:0117:423:172626132201517	Feb. 16	*NEW MEXICO	W	81-70	13	3	1	1	<u> </u> 33:09	5:28	1:23	34	32	25	26	12	10	25	15
Feb. 27       *SAN JOSE STATE       W       72-64       17       5       3       5       25:56       10:32       3:32       40       30       19       18       11       8       23         March 5       *at UNLV       L       58-62       0       17       1       0       0:00       36:59       3:01       12       22       16       8       16       11       20         March 5       *at UNLV       L       58-62       0       17       1       0       0:00       36:59       3:01       12       22       16       8       16       11       20         March 8       *BOISE STATE       ot-L       77-79       7       10       5       12       17:51       22:08       5:01       44       34       13       12       15       16       16         March 14       at [4] +UNLY (QF)       ot-W       74-71       10       10       6       5       18:26       23:08       3:26       32       20       16       13       20       8       5         March 15       vs. [1] +Utah State (SF)       W       86-70       16       17       7       7       19:01	Feb. 20	*at Utah State	L	63-68	3	10	5	6	2:34	32:34	4:52	26	36	20	7	10	9	28	6
March 5       *at UNLV       L       58-62       0       17       1       0       0:00       36:59       3:01       12       22       16       8       16       11       20         March 8       *BOISE STATE       ot-L       77-79       7       10       5       12       17:51       22:08       5:01       44       34       13       12       15       16       16         March 14       at [4] + UNLV (QF)       ot-W       74-71       10       10       6       5       18:26       23:08       3:26       32       20       16       13       20       8       5         March 15       vs. [1] + Utah State (SF)       W       86-70       16       17       7       7       19:01       17:42       3:17       26       26       13       2       20       15       17	Feb. 24	*at Fresno State	W	73-41	32	0	0	0	<mark>!</mark> 38:43	0:00	1:17	28	12	8	3	14	8	18	2
March 8       *BOISE STATE       ot-L       77-79       7       10       5       12       17:51       22:08       5:01       44       34       13       12       15       16       16         March 14       at [4] + UNLV (QF)       ot-W       74-71       10       10       6       5       18:26       23:08       3:26       32       20       16       13       20       8       5         March 15       vs. [1] + Utah State (SF)       W       86-70       16       17       7       7       19:01       17:42       3:17       26       26       13       2       20       15       17	Feb. 27	*SAN JOSE STATE	W	72-64	17	5	3	5	25:56	10:32	3:32	40	30	19	18	11	8	23	13
March 14         at [4] + UNLV (QF)         ot-W         74-71         10         10         6         5         18:26         23:08         3:26         32         20         16         13         20         8         5           March 15         vs. [1] + Utah State (SF)         W         86-70         16         17         7         7         19:01         17:42         3:17         26         26         13         2         20         15         17	March 5	*at UNLV	L	58-62	0	17	1	0	0:00	36:59	3:01	12	22	16	8	16	11	20	9
March 14         at [4] + UNLV (QF)         ot-W         74-71         10         10         6         5         18:26         23:08         3:26         32         20         16         13         20         8         5           March 15         vs. [1] + Utah State (SF)         W         86-70         16         17         7         7         19:01         17:42         3:17         26         26         13         2         20         15         17	March 8	*BOISE STATE	ot-L	77-79	7	10	5	12	17:51	22:08	5:01	44	34	13	12	15	16	16	19
March 15 vs. [1] + Utah State (SF) W 86-70 16 17 7 7 19:01 17:42 3:17 26 26 13 2 20 15 17	March 14		ot-W	74-71	10	10	6	5	18:26	23:08	3:26	32	20	16	13	20	8	5	17
	March 15	vs. [1] +Utah State (SF)	W	86-70	16	17	7	7	19:01	17:42	3:17	26	26	13	2	20	15	17	10
March 16 vs. [6] + New Mexico (CH) L 61-68 4 14 7 8 6:38 30:24 2:58 20 28 0 14 6 18 11			L	61-68	4	14	7	8	6:38	30:24	2:58	20	28	0	14	6	18	11	1

Caps denotes home game. !- Game in which San Diego State never trailed in the second half. D - Game what was played during the day (tip prior to 5 p.m. local time). # - Continental Tire Main Event (T-Mobile Arena; Las Vegas, Nev.).

# LARGEST LEADS/DEFICITS

LEADS AND DEFICITS	SEASON	MOUNTAIN WEST GAME
SDSU Biggest Halftime Lead	30, vs. Saint Katherine (12-19-23)	26, at Fresno State (1-24-24)
SDSU Biggest Halftime Lead Lost	9, vs. UC Irvine (12-9-23)	14, vs. Nevada (1-17-24)
SDSU Biggest Halftime Lead Lost in a Loss		
SDSU Biggest Halftime Deficit	14, vs. Colorado State (2-13-24)	14, vs. Colorado State (2-13-24)
SDSU Biggest Halftime Deficit Overcome	14, vs. Colorado State (2-13-24)	14, vs. Colorado State (2-13-24)
SDSU Biggest Halftime Deficit Overcome for Victory	14, vs. Colorado State (2-13-24)	14, vs. Colorado State (2-13-24)
SDSU Biggest Lead	37, vs. Saint Katherine (12-19-23)	32, at Fresno State (1-24-24)
SDSU Biggest Lead Lost	16, vs. UC Irvine (12-9-23)	14, vs. Nevada (1-17-24)
SDSU Biggest Lead Lost in a Loss	12, at New Mexico (1-13-24)	12, at New Mexico (1-13-24)
SDSU Biggest Deficit	17, vs. Utah State (3-15-24)	22, at New Mexico (1-13-24)
SDSU Biggest Deficit Overcome	17, vs. Utah State (3-15-24)	14, vs. Colorado State (2-13-24), at Colorado State (1-30-24)
SDSU Biggest Deficit Overcome in a Victory	17, vs. Utah State (3-15-24)	14, vs. Colorado State (2-13-24)

## 2023-24 STATISTICS

# LARGEST SAN DIEGO STATE RUNS (runs of at least 10-0)

					SDSU First	Opponent	SDSU	SDSU	SDSU	Opp.	Opp.	Opp.	San Diego State
Date	Opponent	Run	H Tin	ne Elapsed	Scored	Scored	FGM-A	3FG-A	FTM-A	FGM-A	3FG-A	FTM-A	Points By:
Nov. 6	CAL STATE FULLERTON	14-0	1 st	4:42	19:18	14:36	5-8	2-4	2-3	0-9	0-5	0-0	LeDee 6, Saunders, 5, Waters 3
Nov 14	LONG BEACH STATE	10-0	1 st	1:56	12:14	10:18	4-4	2-2	0-1	0-2	0-0	0-0	Butler 5, Parrish 3, Pal 2
Nov. 17	#vs. Saint Mary's	11-0	2nd	3:28	16:38	13:10	4-5	1-1	2-2	0-4	0-3	0-1	LeDee 8, Waters 3
		14-0	2nd	3:47	6:49	3:02	5-5	1-1	0-0	0-7	0-4	0-0	LeDee 5, Trammell 3, Butler 2,
													Saunders 2, Waters 2
Nov. 27	POINT LOMA NAZARENE	14-0	1 st	3:59	17:35	13:36	6-7	4-4	0-0	0-6	0-5	0-0	Waters 8, LeDee 5, Butler 3
		10-0	2nd	6:22	11:29	5:07	4-11	4-7	0-0	0-10	0-5	0-0	Trammell 5, Waters 3, Butler 2
Dec. 1	at UC San Diego	13-0	2nd	5:13	6:57	1:46	5-7	2-3	1-1	0-8	0-4	0-0	Butler 8, Parrish 3, LeDee 2
Dec. 9	UC IRVINE	11-0	1st/2nd	4:26	1:27/1st	17:01/2nd	3-6	1-2	2-2	0-8	0-5	0-0	Saunders 7, Johnson Jr. 2, Trammell 2
Dec. 19	SAINT KATHERINE	20-0	1 st	6:54	11:22	4:28	9-18	2-6	0-0	0-9	0-6	0-0	Waters 8, Heide 4, Pal 4, LeDee 2,
													Saunders 2
		12-0	1st/2nd	5:01	3:10/1st	18:09/2nd	3-6	0-1	6-7	0-5	0-1	0-0	Waters 4, Butler 2, Pal 2, Saunders 2,
													Trammell 2
Dec. 21	STANFORD	11-0	2nd	4:16	18:37	14:21	5-8	0-2	1-2	0-5	0-3	0-0	LeDee 5, Waters 4, Butler 2
Dec. 29	at Gonzaga	10-0	1 st	2:17	13:22	11:05	3-4	2-2	2-2	0-2	0-1	0-0	Trammell 6, LeDee 2, Parrish 2
		11-0	1st/2nd	2:55	1:25/1st	18:30/2nd	5-7	1-3	0-0	0-4	0-2	0-0	Butler 4, Trammell 3, Saunders 2,
													Waters 2
Jan. 3	*FRESNO STATE	12-0	2nd	3:50	18:08	14:18	5-5	1-1	1-1	0-6	0-2	0-0	Butler 7, LeDee 5
Jan. 6	*UNLV	10-0	1 st	4:01	16:36	12:35	3-5	1-2	3-3	0-7	0-4	0-0	LeDee 4, Butler 3, Byrd 3
Jan. 17	*NEVADA	10-0	1 st	5:17	19:06	13:49	4-7	1-1	1-2	0-6	0-6	0-0	Parrish 6, Butler 2, LeDee 2
Jan. 30	*at Colorado State	10-0	1 st	1:31	9:29	7:58	4-4	2-2	0-0	0-2	0-1	0-0	Waters 5, Trammell 3, Byrd 2
Feb. 6	*at Air Force	10-0	1 st	2:22	14:54	12:32	3-4	1-1	3-3	0-1	0-0	0-0	Parrish 3, Trammell 3, Heide 2,
													Saunders 2
		13-0	1 st	4:58	10:07	5:09	5-6	1-2	2-3	0-6	0-1	0-0	LeDee 6, Butler 4, Waters 3
Feb. 13	*COLORADO STATE	14-0	2nd	5:30	9:03	4:33	4-6	1-3	5-6	0-4	0-2	0-0	Parrish 5, LeDee 4, Trammell 3, Butler 2
Feb. 24	*at Fresno State	12-0	1 st	3:31	18:43	15:12	5-8	2-2	0-0	0-5	0-5	0-0	LeDee 5, Parrish 5, Pal 2
		12-0	1 st	5:05	14:24	9:19	4-5	2-3	2-2	0-6	0-3	0-1	LeDee 6, Byrd 3, Saunders 3
March 5	*at UNLV	10-0	1 st	1:26	5:57	4:31	3-3	2-2	2-2	0-0	0-0	0-0	Butler 5, Saunders 3, LeDee 2
March 8	*BOISE STATE	11-0	2nd	3:07	16:52	13:45	4-4	0-0	1-1	0-3	0-1	0-0	LeDee 6, Trammell 3, Parrish 2
March 14	at +UNLV	12-0	2nd	2:57	17:15	13:18	5-7	2-3	0-0	0-4	0-0	0-0	Trammell 6, LeDee 4, Pal 2
		-					-	-					

Caps denotes home game. D - Game what was played during the day. # - Continental Tires Main Event (T-Mobile Arena; Las Vegas, Nev.). ^ - SoCal Showcase (The Pavillion; San Juan Capistrano, Calif.). \* – Mountain West Game. + - Mountain West Men's Basketball Championship (Thomas & Mack Center; Las Vegas, Nevada).

# **MISCELLANEOUS STATISTICS**

	SDSU Team	Leader		Games With					Double-Doubles-	
SEASON	Points	Rebounds	Assists	10+ Pts	20+Pts	30+Pts	10+Rebs	10+Ast	Point/Reb.	Point/Ast
ALGER, Cade										
BUTLER, Lamont	2	2	15	17	1		1		1	
BYRD, Miles			2	2						
DAVIS, BJ										
GWATH, Magoon										
HEIDE, Miles		2								
JOHNSON JR., Demarshay										
LAWIN, Cam										
LEDEE, Jaedon	25	25	2	33	21	3	12		12	
PAL, Jay	2	4		6			1			
PARRISH, Micah	1	3	4	16			2		1	
RAAD, Ryan										
SAUNDERS, Elijah	1		2	6						
SCHWARZ, Ryan										
TRAMMELL, Darrion		1	17	13						
WATERS, Reese	4	4	1	18	2		1		1	

	SDSU/Team	Leader		Games With					Double-Doubles-	
CAREER	Points	Rebounds	Assists	10+ Pts	20+Pts	30+Pts	10+Rebs	10+Ast	Point/Reb.	Point/Ast.
ALGER, Cade										
BUTLER, Lamont	8	2	40	42	2		1		1	
BYRD, Miles			2	2						
DAVIS, BJ										
GWATH, Magoon										
HEIDE, Miles		2								
JOHNSON JR., Demarshay										
LAWIN, Cam										
LEDEE, Jaedon	31	44	3	52	24	3	16		14	
PAL, Jay	11	26	3	33	3		9		7	
PARRISH, Micah	7	17	8	59	3		7		5	
RAAD, Ryan										
SAUNDERS, Elijah	1	1	2	6						
SCHWARZ, Ryan										
TRAMMELL, Darrion	32	7	84	80	26	5		1		1
WATERS, Reese	8	4	2	34	3		1		1	

# **SEASON BESTS**

Jay Pal       19       3         Jaedon LeDee       17       2         Elijah Saunders.       9       2         Lamont Butler       5       2         Miles Heide       5       2         Miles Heide       5       2         Miles Heide       5       2         Miles Byrd       4       2         Reese Waters.       2       1         Demarshay Johnson Jr.       2       1         TOTAL       67       4         TOP SCORING PERFORMANCES       34         Jaedon LeDee at UNLV (3-14-24)       34         Jaedon LeDee at * Sun Jose State (1-9-24)       31         Jaedon LeDee vs. Washington (11-19-23)       34         Jaedon LeDee vs. Son Jose State (2-27-24)       27         Jaedon LeDee vs. Son Jose State (1-9-24)       31         Jaedon LeDee vs. Colg State Fullerton (11-6-23)       27         Jaedon LeDee vs. Long Beach State (11-14-23)       27         Jaedon LeDee vs. Cal State Fullerton (11-6-23)       27         Jaedon LeDee vs. Saint Mary's (11-17-23)       25         Jaedon LeDee vs. California (11-25-23)       24         Reeese Waters vs. California (11-25-23)       24         Jaedon LeDee vs. *
Jaedon LeDee       17       2         Elijah Saunders.       9       2         Lamont Butler       5       2         Miles Heide       5       2         Miles Heide       5       2         Miles Heide       5       2         Miles Heide       4       2         Micah Parrish       4       2         Reese Waters.       2       1         Demarshay Johnson Jr.       2       1         TOTAL       67       4         TOP SCORING PERFORMANCES       34         Jaedon LeDee at UNLV (3-14-24).       34         Jaedon LeDee vs. Washington (11-19-23)       34         Jaedon LeDee vs. Washington (11-19-24)       31         Jaedon LeDee vs. San Jose State (1-9-24)       31         Jaedon LeDee vs. Colorado State (2-13-24)       27         Jaedon LeDee vs. Cal State Fullerton (11-6-23)       27         Jaedon LeDee vs. Cal State Fullerton (11-6-23)       27         Jaedon LeDee vs. Saint Mary's (11-17-23)       25         Jaedon LeDee vs. Saint Mary's (11-17-23)       25         Jaedon LeDee vs. California (11-25-23)       24         Reeese Waters vs. California (11-25-23)       24         Reeese Waters vs. Ca
Elijah Saunders
Reese Waters         2         1           Demarshay Johnson Jr.         2         1           TOTAL         67         4           TOP SCORING PERFORMANCES         34         34           Jaedon LeDee at UNLV (3-14-24)         34         34           Jaedon LeDee vs. Washington (11-19-23)         34         34           Jaedon LeDee vs. "San Jose State (1-9-24)         31         34           Jaedon LeDee vs. "San Jose State (2-27-24)         27         32           Jaedon LeDee vs. "San Jose State (2-13-24)         27         34           Jaedon LeDee vs. "Colorado State (2-13-24)         27         32           Jaedon LeDee vs. Cal State Fullerton (11-6-23)         27         32           Jaedon LeDee vs. Cal State Fullerton (11-6-23)         27         32           Jaedon LeDee vs. Cal State Fullerton (11-7-24)         25         32           Jaedon LeDee vs. Saint Mary's (11-17-23)         25         32           Jaedon LeDee vs. Saint Mary's (11-17-23)         25         32           Jaedon LeDee at Grand Canyon (12-5-23)         24         32           Reeese Waters vs. California (11-25-23)         24         32           Jaedon LeDee at "Utah State (2-20-240)         23         33           Jaedon LeDee
Reese Waters         2         1           Demarshay Johnson Jr.         2         1           TOTAL         67         4           TOP SCORING PERFORMANCES         34         34           Jaedon LeDee at UNLV (3-14-24)         34         34           Jaedon LeDee vs. Washington (11-19-23)         34         34           Jaedon LeDee vs. "San Jose State (1-9-24)         31         34           Jaedon LeDee vs. "San Jose State (2-27-24)         27         32           Jaedon LeDee vs. "San Jose State (2-13-24)         27         34           Jaedon LeDee vs. "Colorado State (2-13-24)         27         32           Jaedon LeDee vs. Cal State Fullerton (11-6-23)         27         32           Jaedon LeDee vs. Cal State Fullerton (11-6-23)         27         32           Jaedon LeDee vs. Cal State Fullerton (11-7-24)         25         32           Jaedon LeDee vs. Saint Mary's (11-17-23)         25         32           Jaedon LeDee vs. Saint Mary's (11-17-23)         25         32           Jaedon LeDee at Grand Canyon (12-5-23)         24         32           Reeese Waters vs. California (11-25-23)         24         32           Jaedon LeDee at "Utah State (2-20-240)         23         33           Jaedon LeDee
Reese Waters         2         1           Demarshay Johnson Jr.         2         1           TOTAL         67         4           TOP SCORING PERFORMANCES         34         34           Jaedon LeDee at UNLV (3-14-24)         34         34           Jaedon LeDee vs. Washington (11-19-23)         34         34           Jaedon LeDee vs. "San Jose State (1-9-24)         31         34           Jaedon LeDee vs. "San Jose State (2-27-24)         27         32           Jaedon LeDee vs. "San Jose State (2-13-24)         27         34           Jaedon LeDee vs. "Colorado State (2-13-24)         27         32           Jaedon LeDee vs. Cal State Fullerton (11-6-23)         27         32           Jaedon LeDee vs. Cal State Fullerton (11-6-23)         27         32           Jaedon LeDee vs. Cal State Fullerton (11-7-24)         25         32           Jaedon LeDee vs. Saint Mary's (11-17-23)         25         32           Jaedon LeDee vs. Saint Mary's (11-17-23)         25         32           Jaedon LeDee at Grand Canyon (12-5-23)         24         32           Reeese Waters vs. California (11-25-23)         24         32           Jaedon LeDee at "Utah State (2-20-240)         23         33           Jaedon LeDee
Reese Waters         2         1           Demarshay Johnson Jr.         2         1           TOTAL         67         4           TOP SCORING PERFORMANCES         34         34           Jaedon LeDee at UNLV (3-14-24)         34         34           Jaedon LeDee vs. Washington (11-19-23)         34         34           Jaedon LeDee vs. "San Jose State (1-9-24)         31         34           Jaedon LeDee vs. "San Jose State (2-27-24)         27         32           Jaedon LeDee vs. "San Jose State (2-13-24)         27         34           Jaedon LeDee vs. "Colorado State (2-13-24)         27         32           Jaedon LeDee vs. Cal State Fullerton (11-6-23)         27         32           Jaedon LeDee vs. Cal State Fullerton (11-6-23)         27         32           Jaedon LeDee vs. Cal State Fullerton (11-7-24)         25         32           Jaedon LeDee vs. Saint Mary's (11-17-23)         25         32           Jaedon LeDee vs. Saint Mary's (11-17-23)         25         32           Jaedon LeDee at Grand Canyon (12-5-23)         24         32           Reeese Waters vs. California (11-25-23)         24         32           Jaedon LeDee at "Utah State (2-20-240)         23         33           Jaedon LeDee
Reese Waters         2         1           Demarshay Johnson Jr.         2         1           TOTAL         67         4           TOP SCORING PERFORMANCES         34         34           Jaedon LeDee at UNLV (3-14-24)         34         34           Jaedon LeDee vs. Washington (11-19-23)         34         34           Jaedon LeDee vs. "San Jose State (1-9-24)         31         34           Jaedon LeDee vs. "San Jose State (2-27-24)         27         32           Jaedon LeDee vs. "San Jose State (2-13-24)         27         34           Jaedon LeDee vs. "Colorado State (2-13-24)         27         32           Jaedon LeDee vs. Cal State Fullerton (11-6-23)         27         32           Jaedon LeDee vs. Cal State Fullerton (11-6-23)         27         32           Jaedon LeDee vs. Cal State Fullerton (11-7-24)         25         32           Jaedon LeDee vs. Saint Mary's (11-17-23)         25         32           Jaedon LeDee vs. Saint Mary's (11-17-23)         25         32           Jaedon LeDee at Grand Canyon (12-5-23)         24         32           Reeese Waters vs. California (11-25-23)         24         32           Jaedon LeDee at "Utah State (2-20-240)         23         33           Jaedon LeDee
Demarshay Johnson Jr.         2         1           TOTAL         67         4           TOP SCORING PERFORMANCES         34           Jaedon LeDee at UNLV (3-14-24).         34           Jaedon LeDee at San Jose State (1-9-24).         31           Jaedon LeDee at San Jose State (1-9-24).         31           Jaedon LeDee vs. "Sol Jose State (2-13-24).         27           Jaedon LeDee vs. "Colorado State (2-13-24).         27           Jaedon LeDee vs. Cal State Fullerton (11-6-23).         27           Jaedon LeDee vs. Cal State Fullerton (11-6-23).         27           Jaedon LeDee vs. Saint Mary's (11-17-23).         25           Jaedon LeDee vs. Saint Mary's (11-17-23).         25           Jaedon LeDee vs. California (11-25-23).         24           Reeese Waters vs. California (11-25-23).         24           Reeese Waters vs. California (11-25-23).         24           Jaedon LeDee vs. New Mexico (2-16-24).         23           Jaedon LeDee vs. New Mexico (2-20-240.         23           Jaedon LeDee vs. New Mexico (2-24).         23
TOTAL         67         4           TOP SCORING PERFORMANCES         Jaedon LeDee at UNLV (3-14-24)
TOP SCORING PERFORMANCES           Jaedon LeDee at UNLV (3-14-24)
Jaedon LeDee at UNLV (3-14-24)
Jaedon LeDee at UNLV (3-14-24)
Jaedon LeDee at *San Jose State (1-9-24)
Jaedon LeDee at *San Jose State (1-9-24)
Jaedon LeDee vs. *San Jose State (2-27-24)       27         Jaedon LeDee vs. *Colorado State (2-13-24)       27         Jaedon LeDee vs. Long Beach State (11-14-23)       27         Jaedon LeDee vs. Cal State Fullerton (11-6-23)       27         Jaedon LeDee vs. Cal State Fullerton (11-6-23)       27         Jaedon LeDee vs. New Mexico (3-17-24)       25         Jaedon LeDee vs. Saint Mary's (11-17-23)       25         Jaedon LeDee us. Saint Mary's (11-17-23)       25         Jaedon LeDee us. California (11-25-23)       24         Reese Waters vs. California (11-25-23)       24         Jaedon LeDee us *Utah State (2-20-240)       23         Jaedon LeDee s. *New Mexico (2-16-24)       23         Jaedon LeDee vs. *Wyoming (1-23-24)       23
Jaedon LeDee vs. *Colorado State (2-13-24)       27         Jaedon LeDee vs. Long Beach State (11-14-23)       27         Jaedon LeDee vs. Cal State Fullerton (11-6-23)       27         Jaedon LeDee vs. Cal State Fullerton (11-6-23)       27         Jaedon LeDee vs. New Mexico (3-17-24)       25         Jaedon LeDee vs. Saint Mary's (11-17-23)       25         Jaedon LeDee vs. Saint Mary's (11-17-23)       25         Jaedon LeDee at Grand Canyon (12-5-23)       24         Reeese Waters vs. California (11-25-23)       24         Jaedon LeDee at *Utah State (2-20-240)       23         Jaedon LeDee vs. *New Mexico (2-16-24)       23         Jaedon LeDee vs. *Woming (1-23-24)       23
Jaedon LeDee vs. New Mexico (3-17-24)
Jaedon LeDee vs. New Mexico (3-17-24)
Jaedon LeDee vs. New Mexico (3-17-24)
Jaedon LeDee vs. Saint Mary's (11-17-23)         25           Jaedon LeDee at Grand Canyon (12-5-23)         24           Reeese Waters vs. California (11-25-23)         24           Jaedon LeDee at *Utah State (2-20-240)         23           Jaedon LeDee vs. *New Mexico (2-16-24)         23           Lamont Burtler vs. *Wyoming (1-23-24)         23
Reeese Waters vs. Calitornia (11-25-23)         24           Jaedon LeDee at *Utah State (2-20-240
Reeese Waters vs. Calitornia (11-25-23)         24           Jaedon LeDee at *Utah State (2-20-240
Jaedon LeDee at *Utah State (2-20-240
Jaedon LeDee vs. *New Mexico (2-16-24)
Lamont Burtler vs. *Wyoming (1-23-24)
Jaedon LeDee vs. Utah STate (3-15-24)
Jaedon LeDee at *Fresno State (2-24-24)
Jaedon LeDee vs. *Nevada (1-17-23)
Reese Waters at Gonzaga (12-29-23) 22
Jaedon LeDee vs.*Boise State (3-8-24)
Jaedon LeDee vs. *Fresno State (1-3-24)
Jaedon LeDee at Brigham Young (11-10-23)
Jaedon LeDee at *Nevada (2-9-24)
Jaedon LeDee vs. *UNLV (1-6-24)

Jaedon LeDee at Gonzaga (12-29-23)20
TOP REPOINDING PERFORMANCES
TOP REBOUNDING PERFORMANCES Jaedon LeDee vs. Washington (11-19-23)
Jaedon LeDee at UNLV (3-14-23)
Jaedon LeDee vs. Point Loma Nazarene (11-27-23)
Jaedon LeDee vs. *Nevada (1-17-24)
Reese Wateres vs. UC Irvine (12-9-23)12
Jaedon LeDee vs. *San Jose State (2-27-24)
Jaedon LeDee vs. San Jose Siale $(2-21-24)$
Jaedon LeDee vs. *UNLV (1-6-24)
Jaedon LeDee vs. Long Beach State (11-14-23)
LaeDon LeDee at *Fresno State (2-24-24)
Lamont Butler vs. *Colorado State (2-13-24)10
Micah Parrish at *Nevada (2-9-24)10
Jay Pal vs. *Nevada (1-17-24)
Jaedon LeDee at *San Jose State (1-9-24)10
Jaedon LeDee at Grand Canyon (12-5-23)10
Jaedon LeDee at UC San Diego (12-1-23)10
Micah Parrish at UC San Diego (12-1-23)
Jaedon LeDee vs. Cal State Fullerton (11-6-23)10
TOP ASSISTS PERFORMANCES Darrion Trammell vs. *San Jose State (2-27-24)
Darrion Trammell at *UNLV (3-5-24)7 Lamont Butler vs. Cal State Fullerton (11-6-23)7
Darrion Trammell at *Fresno State (2-24-24)6
Miles Byrd vs. *New Mexico (2-16-24)
Lamont Butler at Grand Canyon (12-5-23)6
Darrion Trammell vs. Long Beach State (11-14-23)6
TOP 3-POINT FG PERFORMANCES Reese Waters at *Air Force (2-6-24)
Keese Waters at *Air Force (Z-6-Z4)
Mirah Parrish vs. Cal State Fullerton (11-6-23) 5

IOP 3-POINT FG PERFORMANCES	
Reese Waters at *Air Force (2-6-24)	5
Micah Parrish vs. Cal State Fullerton (11-6-23)	5
Elijah Saunders at *UNLV (3-5-24)	4
Lamont Butler vs. Utah State (3-15-24)	3
Darrion Trammell at UNLV (3-14-24)	3

Elijah Saunders vs. *Boise State (3-8-24) Darrion Trammell vs. *Colorado State (2-13-24) Lamont Butler at *Colorado State (1-30-24) Reese Waters at *Colorado State (1-30-24) Elijah Saunders vs. *Wyoming (1-23-24) Miles Byrd at *New Mexico (1-13-24) Reese Waters at Gonzaga (12-29-23) Darrion Trammell at Gonzaga (12-29-23) Lamont Butler vs. Stanford (12-21-23) Elijah Saunders vs. Washington (11-19-23) Elijah Saunders vs. Point Loma Nazarene (11-27-23)	3 3 3 3 3 3 3 3 3 3
Elijah Saunders vs. Washington (11-19-23) Reese Waters vs. Point Loma Nazarene (11-27-23)	3 3
Reese Waters vs. Saint Mary's (11-17-23) Reese Waters vs. Long Beach State (11-14-23)	

## **TOP STEALS PERFORMANCES**

Darrion Trammell at UNLV (3-14-24)	
Lamont Butler vs. Washington (11-19-23)	5
Lamont Butler at *UNLV (3-5-24)	4
Darrion Trammell at *UNLV (3-5-24)	
Jaedon LeDee vs. *New Mexico (2-16-24)	
Lamont Butler at *Colorado State (1-30-24)	4
Lamont Butler vs. Stanford (12-21-23)	4
Micah Parrish at Grand Canyon (12-5-23)	4
Micah Parrish vs. Cal State Fullerton (11-6-23)	
Elijah Saunders at Brigham Young (11-10-23)	

## **GAMES MISSED**

VAMES MISSED	
Ryan Schwarz	.8
Cade Alger Demarshay Johnson Jr.	.6
Demarshav Johnson Jr.	.4
Miles Ryrd	3
Darrion Trammell	2
	•••

\* - conference game. ^ - conference tournament game. red - career high

# **SEASON/CAREER HIGHS**

## #2 • CADE ALGER

	Season	Career
Points	2 vs. Saint Katherine, 12-19-23	6 vs. Wyoming*, 1-30-21
Rebounds	2 vs. Saint Katherine, 12-19-23	2 - 3x; last: vs. Saint Katherine, 12-19-23
Assists	1 vs. Saint Katherine, 12-19-23	1 vs. Saint Katherine, 12-19-23
Steals		1 - 2x; last: vs. Long Beach State, 11-30-21
Blocked Shots		1 vs. UNLV*, 1-24-22
Minutes	7:50 vs. Saint Katherine, 12-19-23	7:50 vs. Saint Katherine, 12-19-23
10+ Scoring Games		

### #3 • MICAH PARRISH (+ - at Oakland)

	Season	Career
Points	17 vs. Cal State Fullerton, 11-6-23	20 - 3x; last +Wright State, 3-3-22
Rebounds	10 - 2x; last: at *Nevada, 2-9-24	12 - 3x; last: at +West Virginia, 11-9-21
Assists	4 - 4x; last: vs. *New Mexico, 2-16-24	4 - 9x; last: vs. *New Mexico, 2-16-24
Steals	4 - 2x; last: at Grand Canyon, 12-5-23	4 - 9x; last: at Grand Canyon, 12-5-23
Blocked Shots	2 - 3x; last: vs. *Utah State, 2-3-24	2 - 10x; last: vs. *Utah State, 2-3-24
Minutes	37:52 at *Nevada, 2-9-24	48:09 at +Milwaukee, 2-20-21
20+ Scoring Games		3 times (1-2)
10+ Scoring Games	17 times (14-3)	59 times (38-21)
10+ Rebounding Games	2 times (1-1)	7 times (1-6)
Double Doubles	1 time (1-0)	5 times (1-4)

## **#4 • JAY PAL** (+- at Campbell. ^ - at Jacksonville State)

	Season	Career
Points	16 vs. *Utah State, 2-3-24	26 vs. +UNC Ashville, 3-5-23
Rebounds	10 vs. *Nevada, 1-17-24	12 at +Radford, 2-25-23
Assists	3 vs. Long Beach State, 11-14-23	5 vs. ^Tennessee State, 1-14-21
Steals	3 vs. *New Mexico, 2-16-24	4 vs. +Jacksonville, 11-23-22
Blocked Shots	3 - 4x; last vs. New Mexico, 3-17-24	4 - 2x: last: vs. +Jacksonville, 11-23-22
Minutes	27:51 at UNLV (3-14-24)	41 vs. +Charleston Southern, 1-21-23
20+ Scoring Games		3 times (2-1)
10+ Scoring Games	6 times (6-0)	33 times (20-13)
10+ Rebounding Games	1 time (1-0)	9 times (5-4)
Double Doubles		7 times (3-4)

## **#5 • LAMONT BUTLER**

	Season	Career
Points	23 vs. *Wyoming, 1-23-24	23 - 2x; last: vs. *Wyoming, 1-23-24
Rebounds	10 vs. *Colorado State, 2-13-24	10 vs. *Colorado State, 2-13-24
Assists	7 vs. Cal State Fullerton, 11-6-23	7 - 2x; last: vs. Cal State Fullerton, 11-6-23
Steals	5 vs. Washington, 11-19-23	6 vs. Brigham Young, 11-11-22
Blocked Shots	1 - 7x; last: at UNLV (3-14-24)	1 - 15x; last: at UNLV (3-14-24)
Minutes	40:07 at UNLV (3-14-24)	40:07 at UNLV (3-14-24)
20+ Scoring Games		1 time (1-0)
10+ Scoring Games	16 times (13-3)	42 times (34-8)
20+ Scoring Games	1 time (1-0)	2 times (2-0)
10+ Rebounding Games	1 time (1-0)	1 time (1-0)
Double Doubles	1 time (1-0)	1 time (1-0)

## #8 • CAM LAWIN

	Season	Career
Points	6 vs. Saint Katherine, 12-19-23	6 vs. Saint Katherine, 12-19-23
Rebounds	1 vs. *Fresno State, 1-3-24	1 vs. *Fresno State, 1-3-24
Assists	1 vs. Cal State Fullerton, 11-6-23	1 vs. Cal State Fullerton, 11-6-23
Steals		
Blocked Shots		
Minutes	6:29 vs. Saint Katherine, 12-19-23	6:29 vs. Saint Katherine, 12-19-23
10+ Scoring Games		· · · ·

## #10 • BJ DAVIS

	Season	Career
Points	5 vs. Saint Katherine, 12-19-23	5 vs. Saint Katherine, 12-19-23
Rebounds	2 - 2x; last: vs. *Fresno State, 1-3-24	2 - 2x; last: vs. *Fresno State, 1-3-24
Assists	1 vs. Saint Katherine, 12-19-23	1 vs. Saint Katherine, 12-19-23
Steals	2 vs. Point Loma Nazarene, 11-27-23	2 vs. Point Loma Nazarene, 11-27-23
Blocked Shots	1 vs. *Fresno State, 1-3-24	1 vs. *Fresno State, 1-3-24
Minutes	13:38 vs. Cal State Fullerton, 11-6-23	13:38 vs. Cal State Fullerton, 11-6-23
10+ Scoring Games		

## **#11 • DEMARSHAY JOHNSON JR.**

	Season	Career
Points	2 - 3x; last: vs. *Wyoming, 1-23-24	8 vs. Occidental, 12-2-22
Rebounds	8 vs. Saint Katherine, 12-19-23	8 vs. Saint Katherine, 12-19-23
Assists	1 vs. UC Irvine, 12-9-23	1 - 2x; last: vs. UC Irvine, 12-9-23
Steals	2 vs. Saint Katherine, 12-19-23	2 vs. Saint Katherine, 12-19-23
Blocked Shots	2 vs. Saint Katherine, 12-19-23	2 vs. Saint Katherine, 12-19-23
Minutes	16:39 vs. UC Irvine, 12-9-23	16:39 vs. UC Irvine, 12-9-23
10+ Scoring Games		

## #12 • DARRION TRAMMELL (+ - at Seattle U)

	Season	Career
Points	17 at Gonzaga, 12-29-23	39 vs. +Abilene Christian, 3-11-22
Rebounds	7 vs. New Mexico, 3-17-24	8 vs. +Utah Valley, 1-12-22
Assists	8 vs. *San Jose State, 2-27-24	13 vs. +Portland, 12-30-20
Steals	5 at UNLV, 3-14-24	6 - 2x; last: vs. +UC San Diego, 12-12-21
Blocked Shots	1 - 2x; last: at *Air Force, 2-6-24	2 - 2x; last: vs. *UNLV, 2-11-23
Minutes	40:50 at *Nevada, 2-9-24	41 at +Cal Baptist, 1-17-22
30+ Scoring Games		5 times (2-3)
20+ Scoring Games		26 times (15-11)
10+ Scoring Games	13 times (9-4)	80 times (55-25)
10+ Assist Games		1 time (1-0)
Double Doubles		1 time (1-0)

## #13 • JAEDON LeDEE (+- at Ohio State)

	Season	Career
Points	34 - 2x; last at UNLV, 3-14-24	34 - 2x; last at UNLV, 3-14-24
Rebounds	17 vs. Washington, 11-19-23	17 vs. Washington, 11-19-23
Assists	4 at *New Mexico, 1-13-24	4, at *New Mexico, 1-13-24
Steals	4 vs. *New Mexico, 2-16-24	4 vs. *New Mexico, 2-16-24
Blocked Shots	3 at *Fresno State, 2-24-24	4 vs. +Purdue Fort Wayne, 11-11-18
Minutes	42:22 vs. California, 11-25-23	40:56 vs. Washington, 11-19-23
30+ Scoring Games	3 times (3-0)	3 times (3-0)
20+ Scoring Games	21 times (15-6)	24 times (17-7)
10+ Scoring Games	33 times (23-10)	52 times (38-14)
10+ Rebounding Games	12 times (11-1)	16 times (15-1)
Double Doubles	12 times (11-1)	14 times (13-1)

## **#14 • REESE WATERS** (+- at Southern California)

	Season	Career	
Points	24 vs. California, 11-25-23	24 vs. California, 11-25-23	
Rebounds	12 vs. UC Irvine, 12-9-23	12 vs. UC Irvine, 12-9-23	
Assists	3 - 4x; last: vs. *San Jose State, 2-27-24	4 - 2x; last: vs. +Utah, 1-14-23	
Steals	2 - 5x; last: at *Nevada, 2-9-24	3 - 2x; last: at +Washington State, 12-4-21	
Blocked Shots	2 at Brigham Young, 11-10-23	2 - 5x; last: at Brigham Young, 11-10-23	
Minutes	39:55 vs. California, 11-25-23	40 vs. +Tennessee, 11-24-22	
20+ Scoring Games	2 time (2-0)	3 times (3-0)	
10+ Scoring Games	18 times (13-5)	34 times (24-10)	
10+ Rebounding Games	1 time (1-0)	1 time (1-0)	
Double Doubles	1 time (1-0) 1 time (1-0)		

## #21 • MILES BYRD

	Season	Career
Points	13 at *New Mexico, 1-13-24	13 at *New Mexico, 1-13-24
Rebounds	6 - 2x; last: vs. New Mexico, 3-17-24	6 - 2x; last: vs. New Mexico, 3-17-24
Assists	6 vs. *New Mexico, 2-16-24	6 - 2x; las: vs. *New Mexico, 2-16-24
Steals	2 - 6x; last: vs. *San Jose State, 2-27-24	2 - 5x; last: at *Utah State, 2-20-24
Blocked Shots	4 vs. *New Mexico, 2-16-24	4 vs. *New Mexico, 2-16-24
Minutes	22:57 at Gonzaga, 12-29-23	22:57 at Gonzaga, 12-29-23
10+ Scoring Games	2 times (0-2)	2 times (0-2)

## #24 • RYAN SCHWARZ

	Season	Career	
Points			
Rebounds	1 - 3x; last: at *Fresno State, 2-24-24	1 - 3x; last: at *Fresno State, 2-24-24	
Assists			
Steals			
Blocked Shots			
Minutes	8:59 vs. Saint Katherine, 12-19-23	8:59 vs. Saint Katherine, 12-19-23	
10+ Scoring Games			

\* - Mountain West game; ^ - Mountain West Tournament game.

# **SEASON/CAREER HIGHS**

## **#25 • ELIJAH SAUNDERS**

	Season	Career		
Points	16 vs. Washington, 11-19-23	16 vs. Washington, 11-19-23		
Rebounds	8 vs. Washington, 11-19-23 8 - 2x; last: vs. Washington, 11-19-23			
Assists	3 vs. Saint Katherine, 12-19-23	3 - 3x; last: vs. Saint Katherine, 12-19-23		
Steals	4 at Brigham Young, 11-10-23	4 at Brigham Young, 11-10-23		
Blocked Shots	4 vs. Saint Mary's, 11-17-23	4 vs. Saint Mary's, 11-17-23		
Minutes	35:23 vs. Washington, 11-19-23	35:23 vs. Washington, 11-19-23		
10+ Scoring Games	6 times (5-1)	6 times (5-1)		

## #40 • MILES HEIDE

	Season	Career	
Points	6 at *Air Force, 2-6-24	6 at *Air Force, 2-6-24	
Rebounds	9 vs. Saint Katherine, 12-19-23	9 vs. Saint Katherine, 12-19-23	
Assists	2 vs. Long Beach State, 11-14-23	2 vs. Long Beach State, 11-14-23	
Steals	3 vs. Long Beach State, 11-14-23	3 vs. Long Beach State, 11-14-23	
Blocked Shots	3 vs. UC Irvine, 12-9-23	3 vs. UC Irvine, 12-9-23	
Minutes	16:44 at *Colorado State, 1-30-24	16:44 at *Colorado State, 1-30-24	
10+ Scoring Games			

\* - Mountain West game; ^ - Mountain West Tournament game.

# **MISCELLANEOUS STATISTICS**

### San Diego State's Record When...

Store         Betr         Betr         Betr         Betr         Store         Betr         Store         Betr         Store         Stor		023-24	Dutcher	SDSU	
Any64637002013 2/17 in the Strong man of 1900 2014 and pure starting exp 3/1 in the 114 and pure starting	- · · ·				
Intel         41         32.3         Late.         Autonor was defined from 2 genes at most in the 202, 1 parms with streemed for the intel (2) 222, Was is at line 12 methy and 2 lip 23 base.           Storing Inff         144         64.3         Late.         550 has 10.1         Storing 1 methy at line 12 methy and 2 lip 23 base.           Storing Inff         24         15.4         66.0         571 has 10.1         Storing 2 methy at line 12 methy at line 12 methy at line 12 methy at line 11 methy at line 12					
Starting for the second seco					
Biguest Gener         144         0.33         Lett         S92 - 89 - 11 and 12 an					
Instage and Image and Image and Hu         100         151.6         We are the fully in a fu					SDSU is 232-58 in its last 290 games in which it has scored first. Last loss: at New Mexico, 1-13-24
Instign full         4.0         25.3         Use 1         9000 is 30 of the SD into SD in					
Inder Biel         1.3         Lot         1.00         201 <th< td=""><td></td><td></td><td></td><td></td><td></td></th<>					
stand         221         133.1         tate         134.1         Use of 1 after 27, 164 gene with stand sugged vs. Bate [12,73,0]; tate bat bates 147,00         134.0		4-10			
Inding AS Oluf         44         14         Let         200 (0) 8.0 B (0) 16 (0) 16 (0) 22 (0) set (0) 5 (0) 16 (0) 12 (0) 15 (0) 16 (0) 10 (0) 12 (0) 16 (0) 10 (0) 1			1-3	LUSI I	100 - 20 - 20 - 20 - 20 - 20 - 20 - 20 -
Inding AS Oluf         44         14         Let         200 (0) 8.0 B (0) 16 (0) 16 (0) 22 (0) set (0) 5 (0) 16 (0) 12 (0) 15 (0) 16 (0) 10 (0) 12 (0) 16 (0) 10 (0) 1	Leadina with 5:00 Left	22-2	158-12	Lost 1	Won 411 of last 427: 164-aame win streak snapped vs. Boise (2-27-16): Last loss before 164-aame win streak: at WYO (1-9-10): 37-aame streak snapped vs. Creichton (3-17-22)
In Duration         3.2         6.4         Wall         State () 250 () 250 () 300 () is by () 25 () 250 () 300 () is by () 25 () 250 () 300 () is by () 250 () 250 () 300 () is by () 250 () 250 () 300 () is by () 250 () 250 () 300 () is by () 250 () 250 () 300 () is by () 250 (					
Start 6Bit 4128-16Wei 2Start 6Start 6Start 7File 19 game also entroped of 24-21 in bot 31 gameStart 6All 100000000000000000000000000000000000			4-4	Won 1	
5591 0. Database         44         9.4         Lot 2         5592 0. 25910	In Overtime	3-2	6-4	Won 1	SDSU is 27-5 in its last 32 in 0T; Last loss: vs. Boise State (3-8-24); 9-1 in last 10 overtime home games
5591 0. Database         44         9.4         Lot 2         5592 0. 25910		10.4	100.1/		
Difference         11-44         129-33         Wan 1         SEG1 (1 - 11) is in bot 10% shown comming from transmess. Intel War 2014 (2 - 21)           Seg (2 mmin) feer 10;         4.4         4.2         120 (1 - 11)         11/4         Wan 37         SEG1 16 (2 - 11) for 10 (1 - 10) for more shown comming mean transmess, Intel War 2014 (2 - 21)           SEG (2 mmin) feer 10;         4.4         120 (1 - 11)         11/4         Wan 37         SEG1 16 (2 - 11)         Wan 11         Wa					
Open Community         4.4         4.4         4.9         2.00         2.000 at 12 A start and a community more increase, lar wire, New March 12-22           Open Community         6.4         1.14         Word 3.000 at 8.8 b in the 5.000 at 5.3 b in the 2.000 at 5.2 b in t					
S020 Mass F Atmanysh.         15-9         1174         Won 27         S020 B a los hub 27 and 25 S J and b a los hub 27 and 25 S S J and 15 S 2-9           S020 Mass F Atmanysh.         4-9         S020 B a los hub 27 and 16 grants in the controps at twist, run 16 share and run 15 S - 24           S020 Mass F Atmanysh.         4-9         S020 B a los hub 26 share 36 hub 26 J los hub 26 hub 26 hub 26 hub 26 hub 27 hub					
Sp., Non FT, Hamping         6-9         3-8-2         Lon 1         S001 64 years in the diagram (1 4 gramme in the stranger, gramme, multiple right can brace with the stranger stranger in the stranger stranger					
Upp. Stock Start         54         94-4         beta 94 min for a transform         Stop 15, 56-5, 56-5, 54-5, 74-	Opp. More FT Attempts				
Upp. Stock Start         54         94-4         beta 94 min for a transform         Stop 15, 56-5, 56-5, 54-5, 74-					
SQU Stock Norm & Bernel         Sou         Sou         Norm & A         Totagen with stock compand in Christian (12-11), How we with Stock Compand in Christian (12-11), How we should be 21 and how should how should how should be 21 and how should how should how sh					
SDSI Stands MD:         Le4         84.41         Wen 1         Stands MD: Marked S, 2010, SDD Star 18.44 yourd and ME 12 at home.           SDSI Stands MD:         SDSI Star MD: SDD Star 124.42 since field. 22, 2012, at home, when showing at heat 38.9 p.d.           SDSI Start SD:         SDSI SD:					
SQU Seek 40% or Len         2.2         2.2.5         Len 1         SQU List 6.5.27 when shooing 38 g put or buffer (sins 2m. 3), 2015; SQU is 124-9 sins 16b, 22, 2012, or binom, when shooing at least 38.9 g put.           SQU Seek Server 40%         6.4         Les         1.4         Les View, SW is Nither         2.1         SU List 65.72 when shooing 38.9 put or buffer (sins 2m. 3), 2015; SQU is 124-9 sins 16b sing 14b sing 11-19 23.           SQU Seek Server 40%         Les View, SW is Nither 42, 21         Les View, SW is Nither 44b sing 14b sing					
Open Subst SY, w Better         21         5.14         Lot Vin vs. Weshington (11-19-22)           Open Subst SY, w Detter         101-1         Lot Vin vs. Weshington (11-19-22)         Lot Vin vs. Weshington (11-19-22)           Open Subst SY, w Less         7.0         5.74         Won 13         Statust SY w Less         10.10         Lot Vin SY w Less           SSD Subst SY, w Less         7.0         5.74         Won 13         Statust SY w Less         10.12         Lot Vin SY w Less         Lot Vin SY w L					
Open Shorten 40-50%         10-6         61-31         Wing         Last foc. %. Box 504 50%         State 44.55%         Control 10-11         State 44.55%         State 44.55%         State 45.5%         State 45.5%<	5050 500015 40% of Less	<i>L-L</i>	32-23	LOSI I	3030 IS 103-32 when shooling 30.7 pct. or benef (since Jun: 31, 2013), 3030 IS 124-7 since reb. 22, 2012, or home, when shooling an least 36.7 pct.
Open Shorten 40-50%         10-6         61-31         Wing         Last foc. %. Box 504 50%         State 44.55%         Control 10-11         State 44.55%         State 44.55%         State 45.5%         State 45.5%<	Opp. Shoots 50% or Better	2-1	5-14	lost 1	Inst win: vs. Washington (11-19-23)
Digs. Stores. Size (mathematical structure)         123         111-12         Lota 1         SSI2 is 8-9 in large 52, 314-22 in large 32 in large 52, 305 in large 42,					
Ope, Skots 335 or Less         7.0         54.2         Wen 18         Hed von 35 straight unit n. Bois State (12 222); Prior ball bas in the category are of USU (22-5-17); SSPU 45-1 in biol 44 gams. at Weips doing book to 12-18-15 (EGU)           DSU Bech Obscrees Ope,         18.4         119-30         Lot 1         SDU 10-72 31 in biol 24 25 51 in this category size the basigning of the Photon-11 sensor, Actus: are 213-51 in biol 244 gams.         Mone SU 10-72 31 in biol 244 gams.           DSU Sores Less Than 40         -1         4.18         Lot 2         SDU 10-72 in the 10 or 11 sensor.         Lot 2         SDU 10-72 in the 10 or 11 sensor.         Lot 21 in biol 244 gams.         Lot 21 in biol 244 gams.         Lot 22 in the 24 in biol 24 sens than 50 or 12 gams.         Lot 22 in the 24 gams.         Lot 2					
Open. Bach Outcome SDSU         5.2         5.2.4         Wan 1         SDSU is loss 7 in this category since the beginning of the 2016-11 secon           SDSU Secons Listes 06 is lass Thom 2         SDSU is 27-46 in its loss 7 games when scring lass then 00 gb; tata views. Category 10:14-25 201, us, freeno 5.1 (2/15/201), us, fre		7-0	54-2	Won 18	
Open. Bach Outcome SDSU         5.2         5.2.4         Wan 1         SDSU is loss 7 in this category since the beginning of the 2016-11 secon           SDSU Secons Listes 06 is lass Thom 2         SDSU is 27-46 in its loss 7 games when scring lass then 00 gb; tata views. Category 10:14-25 201, us, freeno 5.1 (2/15/201), us, fre					
Starts         Lost 2         SSDI is 27-6 in its lost 72 games when soring loss than 60 gt; Lot wire; vs. Creighton (3-26-23), or frems 51: [2/15/23), vs. frems 51: [2/15/23], vs.					
SDB1 Secret Aluent 00. 4 Less: Then 70 / 7         2.5         dt 42         SDB1 is 100.48 in high 148 games, Land Loss: vs. New Mexici Car 72.9: 11.9 - 41.06 min.         Lines 2011           SDB1 Secret Behaves 00.99         1.0         4.6         Lines 10.9 / 10.1 min.         Lines 2011	Opp. Bench Outscores SDSU	5-2	52-26	Won I	SDSU is 108-59 in this category since the beginning of the 2010-11 season
SDB1 Secret Aluent 00. 4 Less: Then 70 / 7         2.5         dt 42         SDB1 is 100.48 in high 148 games, Land Loss: vs. New Mexici Car 72.9: 11.9 - 41.06 min.         Lines 2011           SDB1 Secret Behaves 00.99         1.0         4.6         Lines 10.9 / 10.1 min.         Lines 2011	SDSII Scoroc Loss Than 60	0.1	/ 18	Loct 2	SDSU is 27.46 in its last 72 annex when scaring loss than 60 attr. Last wins: yr. Grainhtan (2.36.23) at Eronn St. (2./15./23) yr. Eronn St. (2.10.23) - annend Q am loring strady
SQRI Scores Between 70-79         124         66-11         Won 1         SQRI Us 70-11 in the R1, 157-19 in this tes 175-9 in this tes 173-9 main simulation of the second 70-79 mints           SQRI Scores Between 90-99         1-0         1-50         Won 25         The Actives New won 30 stripping pames when a scole pames when a bas scored 100+ pamits since the 1999-2000 second           SQRI Scores Less Than 60         7-0         90-7         Won 25         Stores 11 in the 24, 275-10 in the 24, 267-10 in store 24, 267-					
SQR1 Scores Between 80-89         8-0         4/2.3         Won 28         SDR1 is 6.5 in in loss 16 genes when scoring 10-points           SQR1 Scores Between 90-99         1-0         1-0         Won 28         The Acters how von 20 straight games are score 32-since 1999-2000 when scoring 90-points           SQR1 Scores Between 90-99         1-0         Yea         Won 28         The Acters how von 20 straight games when reaching triple digits. SDR1 is 5-0 in games where it has scored 100+ points since the 1999-2000 sesson           Opp. Scores Less Than 60         7-0         90-7         Won 28         The Acters how von 20 straight hame games when holding the oppoints or less (lact less: vs. Botes State, 1-22-22)           Opp. Scores Between 90-99         6-0         67.5         Won 19         SDR1 is 63.6 in loss 07 genes and 015-30 in loss 10 straignery (laces vs. Botes Barter, 12-22)           Opp. Scores Between 64-9         8-4         S3.14         Lot 2         SDR1 is 63.6 in loss 07 genes and 015-30 in loss 10 straignery of have 100-114 176-72 in the Dutcher/Fisher era.           Opp. Scores Between 64-9         8-4         S3.14         Lot 2         SDR1 is 63.6 in loss 07 genes and 16-30 in the category since the straig of 2010-114 176-72 in the Dutcher/Fisher era.           Opp. Scores Between 64-9         8-4         S3.14         Lot 2         SDR1 is 64.9 in loss 01 straiged in loss on the category since they points           Opp. Scores Between 64-9         1-13					
SQB1 Sores Between 90-99         1-0         15-0         Won 28         The Actes have won 29 straight games and are 35-2 since 1992 now have a cosing 90-points.           SQB1 Sores Ison 50         3-0         19-1         Won 28         The Actes have won 29 straight games when reachings triple digits. SQB1 is 5-0 in games where it has sored 100+ points since the 1992-9000 secon.           Opp. Sores Ison 50         3-0         19-1         Won 28         The Actes have won 29 straight games in the category. Lest Sus 5. So in SSB 15-0 in games where it has sored 100+ points or less (lost loss: v., Baice Sute, 1-22-22)           Opp. Sores Between 60-59         6-0         6-7.5         Won 1         SSD1 is 7.4 in his of 4 games; 104-30 in his category size it has 102-72 in the Datcher/Tesher era.           Opp. Sores Between 60-59         6-0         6-7.5         Won 1         SSD1 is 7.4 in his of 4 games; 104-30 in his category size it has 102 games in the category.           Opp. Sores Between 60-59         6-0         6-7.5         Won 1         SSD1 is 7.4 in his of 4 games; 104-30 in his category size it has 102 games in the category.           Opp. Sores Between 60-59         6-1         1-1.3         Lost 1         SSD1 is 7.9 in his category size it has 102 games in the category size it has 102 games in thas categ					
Opp. Scores Less Than 50         3-0         19-1         Won 8         SDSU is 22-1 in last 24; 67-5 in last 92 in this ontegory (losses of UW, 12-7-14; vs. Wyo, 3-14-15; Lintle Rock, 11-21-15; vs. Boke 1-22-22)           Opp. Scores Less Than 60         7-0         90-7         Won 72         SDSU is 73-1 in last 92 in this ontegory; Lost 92 vs. Boke State (3-12-22)           Opp. Scores Between 60-69         6-0         67-5         Won 19         SDSU is 74-1 in last 92 games and 165-18 in last 128 games in the category is another 10-19 onto its category and provide home games when holding the opponent to 60 points or less (lost loss; vs. Boke State, 1-22-22)           Opp. Scores Between 60-69         8-4         53-14         Loss 200 is 3-48 in last 49 games; Jone 10-33 in this category           Opp. Scores Between 00-69         0-1         1-3         Loss 6         SDSU is 4-74 in list 16 89 games when loss frage in link category           Opp. Scores Between 00-89         0-1         1-3         Loss 6         SDSU is 90-20 of 24-74 in list on tegory science the 199-90 sesson.           Wearing Black         6-8         54-37         Won 2         SDSU is 60-20 in last 60 and 97-68 in list 16 15 in lis black uniforms; Lost worn at home: vs. Air Force (2-12-22)           Wearing Black         6-8         54-37         Won 2         SDSU is 60-20 in last 60 and 97-68 in list 16 15 in list black worn with list 30-11-12 in last worn wi	SDSU Scores Between 90-99	1-0	15-0	Won 28	The Aztecs have won 30 straight games and are 35-2 since 1999-2000 when scoring 90+ points
Opp. Scores Berwen 50:59         6-0         67-5         Won 19         SDSU is 77-76 the Ist 18.6 km vm 00 3 tright home games when holding the opponent to 60 points or less (less loss: vs. Boies State, 1-22-22)           Opp. Scores Betwen 60:69         6-1         5-5         Won 19         SDSU is 77-76 the Ist 18.8 km vm 00 3 tright home games when holding the opponent to 60 points or less (less loss: vs. Boies State, 1-22-22)           Opp. Scores Betwen 60:69         8-4         35-14         List 2         SDSU is 74-76 the Ist 82 games sin the category: 108-36 in the category 70 points           Opp. Scores Betwen 80:89         0-1         1-13         List 6         SDSU is 74-72 in the Ist 82 games sin the category. 20 points           Opp. Scores Betwen 90:99         1-0         1-3         Won 1         SDSU is 74-20 in this category wince the 1999-00 senson.           Wearing Block         6-8         54-37         Won 2         SDSU is 40-20 in lost 60 and 97-68 in its last 155 in the block uniforms; Last worn at home: vs. Air Force (2-12-22)           Wearing Block         6-8         54-37         Won 2         SDSU is 40-20 in lost 50 and 97-68 in its last 155 in the block uniforms; Last worn at home: vs. Air Force (2-12-22)           Wearing Block         6-8         54-37         Won 2         SDSU is 40-20 in lost 50 and 97-68 in its last 155 in the block uniforms; Last worn at home: vs. Air Force (2-12-22)           Wearing Block         6-8         54-37	SDSU Scores 100+	1-0	2-0	Won 28	The Aztecs have won 28 straight games when reaching triple digits. SDSU is 5-0 in games where it has scored 100+ points since the 1999-2000 season
Opp. Scores Berwen 50:59         6-0         67-5         Won 19         SDSU is 77-76 the Ist 18.6 km vm 00 3 tright home games when holding the opponent to 60 points or less (less loss: vs. Boies State, 1-22-22)           Opp. Scores Betwen 60:69         6-1         5-5         Won 19         SDSU is 77-76 the Ist 18.8 km vm 00 3 tright home games when holding the opponent to 60 points or less (less loss: vs. Boies State, 1-22-22)           Opp. Scores Betwen 60:69         8-4         35-14         List 2         SDSU is 74-76 the Ist 82 games sin the category: 108-36 in the category 70 points           Opp. Scores Betwen 80:89         0-1         1-13         List 6         SDSU is 74-72 in the Ist 82 games sin the category. 20 points           Opp. Scores Betwen 90:99         1-0         1-3         Won 1         SDSU is 74-20 in this category wince the 1999-00 senson.           Wearing Block         6-8         54-37         Won 2         SDSU is 40-20 in lost 60 and 97-68 in its last 155 in the block uniforms; Last worn at home: vs. Air Force (2-12-22)           Wearing Block         6-8         54-37         Won 2         SDSU is 40-20 in lost 50 and 97-68 in its last 155 in the block uniforms; Last worn at home: vs. Air Force (2-12-22)           Wearing Block         6-8         54-37         Won 2         SDSU is 40-20 in lost 50 and 97-68 in its last 155 in the block uniforms; Last worn at home: vs. Air Force (2-12-22)           Wearing Block         6-8         54-37			10.1		
SDU is 177-7 the last 184 k has wan 20 straight home spannes when holding the opponent to 0 points or less (last loss vs. Baies State, 1-22-22)           Opp. Scores Between 50-59         6-0         6-75         Won 19         SDU is 844 in its 6hd 92 guns on and 16-51 lin the 183 guns when allowing between 70-79 exists           Opp. Scores Between 70-79         6-5         30-20         Won 2         SDU is 6-72 in its los 89 guns on the 2016-11 secons in this category           Opp. Scores Between 70-79         6-5         30-20         Won 2         SDU is 6-72 in its los 89 guns on the 2016-11 secons in this category.           Opp. Scores Between 70-79         6-5         30-20         Won 1         SDU is 6-17 since he beginning of the 2016-11 secons in this category.           Opp. Scores Between 70-79         1-1         1.1         Los 1         Won 1         SDU is 6-02 in last 60 and 77-64 in its los 189 guns on tate and the 2014-11 secons in this category.           Opp. Scores Between 70-79         1-0         1-3         Won 1         SDU is 40-20 in last 60 and 77-64 in its los 14 50 and 77-54 in its los 14 50 and 77-54 in its los 14 50 and 77-54 in its los 14 50 and 77-64 in its los 14 50 and 77-64 in its los 14 50 and 77-54 in its los 14 50 and 77-64 in its los 14 50 and 77-64 in its los 14 50 and 77-54 in its los 14 50 and 15 in the los 27 20 in los 14 50 and 72-54 in its los 14 50 a					
Opp. Scores Between 50-59         6-0         67-5         Won 19         SDDI is 64 in its list 52 games and 165-18 in the role group           Opp. Scores Between 60-69         8-4         53-14         Lost 2         SDDI is 54 in list 64 games list 63 in the colegory: soores between 70-79 points           Opp. Scores Between 70-79         6-5         30-20         Won 2         SDDI is 54 in list 64 games lists 64 in the colegory is soon in this category.           Opp. Scores Between 70-79         6-5         30-20         Won 2         SDDI is 54 in list 64 games soon in this category.           Opp. Scores Between 70-79         6-5         30-20         Won 2         SDDI is 540 and 24-game listing stands in the category between 70-79 points.           Opp. Scores Between 70-79         6-1         1.0         1.0         1.0         Won 70           Opp. Scores Between 70-79         6-5         30-20         Won 7         SDDI is 40-20 in list 60 and 97-66 in its list 152 of 22.0           Wearing Maternate Black (Me Writing)         1-6         Lost 1         Won 7 for first time of secone of Coloned S1 (1-18-22). Lost worn at home: vs. Air Force (2-12-22).           Wearing Maternate Black (Me Writing)         1-6         Lost 1         Artes care 82-9 in list 71; List worn on the road d in the list 22.0 How res. Vs. David (1-18-20).           Wearing Maternate Black (Mitting)         1-7         It was res. SDD oris list N	opp. Scores Less mult bo	7-0	70-7	WUII 24	3D3 IS 77-0 In Its IUST ID3 guines in the Cutegory, LUST ID3S, VS. DOLES JULE (3-12-22) STSLI Is 172.7 the last 18.4.8 July runs 0.0 terringht home angree when holding the appagent to 60 points or last (last loss; ve. Roise State 1-22-22) STSLI Is 172.7 the last 18.4.8 July runs 0.0 terringht home angree when holding the appagent to 60 points or last (last loss; ve. Roise State 1-22-22)
Opp. Scores Between 60-69         8-4         53-14         Lost 2         SDUIs 32-6 in first 44 games; 108-36 in floct 4200-11 & 17.6-72 in the Dutcher/Fisher ero.           Opp. Scores Between 70-79         6-5         30-20         Won 2         SDUIs 63-6 in floct 48 games; 108-36 in floct 4200-11 & action floct start provide start floct start floct start start start floct start star	Opp. Scores Between 50-59	6-0	67-5	Won 19	
Opp. Scores Between 70-79         6-5         30-20         Won 2         SDS Us 4.742 in its ds 9 games when dlowing between 70-79 points           Opp. Scores Between 80-89         0-1         1-13         Lost 6         SDS Us 3.71 since the beginning of the 2010-11 season in this category.           Opp. Scores Between 90-99         1-0         1-3         Won 1         SDS Us apped a 24-game losing streak in the category winning at ICU (3-3-12); Last win: vs. Washington (11-19-23)           Opp. Scores Between 90-99         1-0         1-3         Won 1         SDS Us apped a 24-game losing streak in the category winning at ICU (3-3-12); Last win: vs. Washington (11-19-23)           Opp. Scores Between 90-99         1-0         1-4         Won 1         SDS Us 40-20 in last 60 and 97-68 in its lost 165 in the black winforms; Last warn at home: vs. Air Force (2-12-22)           Wearing Ref         4-8         54-37         Won 2         SDS Us 40-20 in last 60 and 97-68 in its lost 11-18-23; Last warn on the stort 62010-11; Last warn: vs. Newdol (1-18-20)           Wearing Ref         White         17-2         112-18         Last 2         Attes are 82-9 linet 91; Last warn on the stort 62010-11; Last warn site New Mexica (3-17-24)           Wearing Ref         White         17-2         112-18         Last 9         Won 2         SDS U ast 0-97 ysrcase (11-17-11); Last warn site Abard vs. SD Christion (11-18-13); Ks warnan bast, Ki Force (2-13, Vs. SA warna gainst UNIV (11-61-3), FS (2-9-13), BS					
Opp. Scores Between 90-99         1-0         1-3         Won 1         SDSU snapped a 24 game losing streak in the cregory by winning at TCU (3-3-12); Last win: vs. Washington (11-19-23)           Opp. Scores 100+         Lost 9         The Artes are 0-31 in this category since the 1999-00 season.           Wearing Ref         Constraints         Status are 0-31 in this category since the 1999-00 season.           Wearing Ref         2-0         Won 3         Artes are 1.75 in their lost 40 and 97-68 in its lost 165 in the block uniforms; Last worn at home: vs. Air Force (2-12-22)           Wearing Ref         2-0         Won 3         Artes are 1.75 in their lost 20 and 61 (1-19-23)           Wearing Ref         2-0         Won 3         Artes are 1.75 in their lost 20 (3-11, 1-19-23)         Last worn or the root of Freeso State (2-24-24); Last worn: ws. Newdo (1-18-20)           Wearing Ref         7-0         Won 7         Debuted vs. Colornod State (1-24-32); Kost worn or bine of 21-17; Vs. Searce in add California, USU, CSU in 2017-18           Wearing Ref White Shorts         7-0         Won 7         Debuted vs. Colornod State (1-24-11)           Wearing Ref White Shorts         7-0         Won 1         SubsU lost to No. 9/9 synapse (1-12-11); Also worn ogainst UNIV (1-16-13), IS (2-9-13), SU (3-13-13)           Wearing Ref White Shorts         1-0         7-1         Won 1         Made its debut vs. USO (1-21-12); Also worn ogainst UNIV (1-16-13), IS (2-3-13), SU (1-12-17),		6-5			
Opp. Scores 100+         Lost 9         The Aztecs are 0-3 in this category since the 1999-00 season.           Wearing Black         6-8         54-37         Won 2         SDSU is 40-20 in last 60 and 97-68 in its lost 165 in the black uniforms; Lost worn at home: vs. Air Force (2-12-22)           Wearing Mine         19-6         Lost 1         Worn for first time of season at Coloredo St. (1-18-23, List loss vs. Connecticut (4-3-23)           Wearing Ref         2-0         Won 3         Aztecs are 17-5 in their last 22 when wearing ref since the start of 2010-11; Last worn: vs. Nevada (1-18-20)           Wearing Ref         11-21         Lost 2         Aztecs are 82-9 in List 91; List worn on the rood of Freso Stafe (2-24-24); Lost end unif-vs. See orgin and California, USU, CSU in 2017-18           Wearing Ref         White         3-1         Won 2         Wore vs. USD and vs. No. 2/3 Konssei 2015-16; vs. Alabama State, Wyoming, Air Force in 2016-17; vs. Georgin and California, USU, CSU in 2017-18           Wearing Ref         Wearing Chancultage         Lost 1         SDSU lost to No. 9/9 Syncase (11-11-12)           Wearing Turquoise         1-0         7-1         Won 2         Uniforms mode its debut vs. USO (12-15-12); Also warn against UNU (1-16-13), ES (2-9-13), BSU (3-13-13)           Wearing Turquoise         1-0         7-1         Won 2         Uniforms mode its debut vs. USO (12-12-21); xs. UC Irvine (11-27-22), vs. McHeese (11-17-17), vs. Jackson 5t. (11-27-18), vs. UC Irvine (11-29-22), vs. Saint Ma	Opp. Scores Between 80-89			Lost 6	
Wearing Black         6-8         54-37         Won 2         SDSU is 40-20 in lost 60 and 97-68 in its lost 165 in the black uniforms; Last worn at home: vs. Air Force (2-12-22)           Wearing Red         2-0         Won 3         Aztess ore 17-5 in their lost 22 where wearing red since the start of 2010-11; Lost worn: vs. Nereado (1-18-20)           Wearing Ret         17-2         112-18         Lost 1         Worn for first time of season at Colorado St. (1-18-23; Lost lost vorn: vs. Nereado (1-18-20)           Wearing Retro White         3-1         Won 2         Aztess ore 82-9 in lost 91; Lost worn on the road at Fresso State (2-24-24); Lost neutral: vs. New Mexico (3-17-24)           Wearing Retro White         3-1         Won 2         Lost 1         Spyraces (11-11-12)           Wearing Retro White Shorts         7-0         Won 7         Debuted vs. Colorado State (1-4-11)           Wearing Gmed/Deg         Lost 1         Spyraces (11-11-12)           Wearing Gmed/Deg         Uniforms made its debut vs. USD (12-15-12); Also worn against UNLY (1-16-13), FS (2-9-13), BSU (3-13-13)           Wearing Grav         Won 1         Mode its debut vs. Extersfield (1-25-10); vs. UCrivine (11-20-21), vs. UCrivine (11-20-21), vs. Ucrivine (11-20-22), vs. Samm Mary S(12-10-22), vs. Lang Beach State (11-12-18), vs. Tennessee State (12-21-04); Also vs. SD (Diristion (11-18-15), Vs. Wickleese (11-17-17), vs. Jackson 5t. (11-27-18), vs. Tennessee State (11-25-19), vs. UCrivine (11-20-21), vs. UCrivine (11-20-22), vs. Saint Mary S(12-10-22), vs. Lang Beach Sta		1-0	1-3		
Wearing Alternate Black (Red Writing)         19-6         Lost 1         Worn for first time of season at Colorado St. (1-18-23; Lost Joss vs. Connecticut (4-3-23)           Wearing Red         2-0         Won 3         Aztecs ore 17-5 in their lost 22 whow wearing red since the start of 2010-11; Lost vorn: vs. Nevada (1-18-20)           Wearing Mitite         17-2         112-18         Lost 1         Aztecs ore 27-9 in their lost 22 whow on the mood 1F reaso State (2-24-24); Lost neutral: vs. Nevada (1-18-20)           Wearing Retro White         3-1         Won 2         Wore vs. USD and vs. No. 2/3 Kansas in 2015-16; vs. Alabama State, Wyoming, Air Force in 2016-17; vs. Georgia and Colifornia, USU, (SU in 2017-18           Wearing Retro White         3-1         Won 2         Uniforms mode its debut vs. USD (12-15-12); Also worn against UNLV (1-16-13), F5 (2-9-13), BSU (3-13-13)           Wearing Puter Gray         Won 2         Uniforms mode its debut vs. USD (12-15-12); Also worn against UNLV (1-16-13), F5 (2-9-13), BSU (3-13-13)           Wearing Turquoise         1-0         7-1         Won 1         Mode its debut vs. USD (12-15-12); Also worn against UNLV (1-16-13), F5 (2-9-13), BSU (3-13-13)           Wearing Muter Gray         Won 2         Uniforms mode its debut vs. USD (12-15-19), vs. UC Irvine (11-29-21), vs. Seconanh 5. (11-27-18), vs. Seconanh 5. (11-29-22), vs. Saint Marry's (12-10-22), vs. Long Beach State (11-14	Opp. Scores 100+			Lost 9	The Aztecs are 0-3 in this category since the 1999-00 season.
Wearing Alternate Black (Red Writing)         19-6         Lost 1         Worn for first time of season at Colorado St. (1-18-23; Lost Joss vs. Connecticut (4-3-23)           Wearing Red         2-0         Won 3         Aztecs ore 17-5 in their lost 22 whow wearing red since the start of 2010-11; Lost vorn: vs. Nevada (1-18-20)           Wearing Mitite         17-2         112-18         Lost 1         Aztecs ore 27-9 in their lost 22 whow on the mood 1F reaso State (2-24-24); Lost neutral: vs. Nevada (1-18-20)           Wearing Retro White         3-1         Won 2         Wore vs. USD and vs. No. 2/3 Kansas in 2015-16; vs. Alabama State, Wyoming, Air Force in 2016-17; vs. Georgia and Colifornia, USU, (SU in 2017-18           Wearing Retro White         3-1         Won 2         Uniforms mode its debut vs. USD (12-15-12); Also worn against UNLV (1-16-13), F5 (2-9-13), BSU (3-13-13)           Wearing Puter Gray         Won 2         Uniforms mode its debut vs. USD (12-15-12); Also worn against UNLV (1-16-13), F5 (2-9-13), BSU (3-13-13)           Wearing Turquoise         1-0         7-1         Won 1         Mode its debut vs. USD (12-15-12); Also worn against UNLV (1-16-13), F5 (2-9-13), BSU (3-13-13)           Wearing Muter Gray         Won 2         Uniforms mode its debut vs. USD (12-15-19), vs. UC Irvine (11-29-21), vs. Seconanh 5. (11-27-18), vs. Seconanh 5. (11-29-22), vs. Saint Marry's (12-10-22), vs. Long Beach State (11-14	Wearing Plack	٤ ٥	54 97	Won 2	SDSU is 40.90 is last 40 and 07.49 is its last 145 is the black uniformer last wave at homes we Air Earce (9.12.92)
Wearing Red       2-0       Won 3       Aztecs are 17-5 in their last 22 when wearing red since the start of 2010-11; Last worn: vs. Nevada (1-18-20)         Wearing White       17-2       112-18       Lost 2       Aztecs are 82-9 in last 91; Last worn on the road at fresno State (2-42-42); Last neutral: vs. New Mexico (3-17-24)         Wearing Retro White       3-1       Won 7       Debuted vs. Colorado State (1-4-21)         Wearing Retro White Shorts       7-0       Won 7       Debuted vs. Colorado State (1-4-21)         Wearing Retro White Shorts       7-0       Won 7       Debuted vs. Colorado State (1-4-21)         Wearing Retro Group       Won 2       Luifforms mode in scheut vs. USD (12-512); Also worn ogainst UNUV (1-16-13), FS (2-9-13), BSU (3-13-13)         Wearing Petre Groy       Won 2       Unifforms mode in scheut vs. Sub (3-12-12); Also worn ogainst UNUV (1-16-13), FS (2-9-13), BSU (3-13-13)         Wearing Petre Groy       Won 1       Mode its debut vs. Bokarsfield (11-20-14); Also vs. SD Christian (11-18-15), vs. Savannah St. (11-22-10), vs. Uc Irvine (11-27-20), vs. Uc Irvine (11-27-20), vs. Uc Irvine (11-27-22), vs. Saint Mary's (12-10-22), vs. Long Beach State (11-4-23)         On Monday       2-0       12-2       Won 2       Aztecs are 24-4 on Monday since the beginning of 2010-11. Last loss: vs. Connecticut (4-3-23) which snapped a 10-game win streak on the day         On Tuesday       7-4       31-13       Lost 1       DSSU is 63-20 in its lost 83 games played on					
Wearing White       17-2       112-18       Lost 2       Aztecs are 82-9 in last 91; Last worn on the road at Fresno State (2-24-24); Last neutral: vs. New Mexico (3-17-24)         Wearing Retro White       3-1       Won 2       Worr vs. USD and vs. No. 2/74 Kanoss in 2015-16; vs. Alabama State, Wyoming, Air Force in 2016-17; vs. Georgia and California, USU, CSU in 2017-18         Wearing Comod/loge       Lost 1       SDSU lost to No. 9/9 Syrouse (11-11-12)         Wearing Turquoise       1-0       7-1       Won 1       Made its debut vs. Sol 2-01; Also worn against UNLV (1-16-13), F5 (2-9-13), SU (3-13-13)         Wearing Turquoise       1-0       7-1       Won 1       Made its debut vs. Sol 2-01; Also worn against UNLV (1-16-13), F5 (2-9-13), SU (3-13-13)         Wearing Turquoise       1-0       7-1       Won 1       Made its debut vs. Sol 2-01; Also wors. SD Christian (11-18-15), vs. Surannah 51. (11-29-22), vs. Long Beach State (11-14-23)         On Monday       2-0       12-2       Won 2       Aztecs are 24-4 on Monday since the beginning of 2010-11. Lost loss: vs. Connecticut (4-3-23) which snapped a 10-game win streak on the day         On Tuesday       7-4       31-13       Lost 1       SDS U is 32 to mis Is 818 3games played on Tuesday. Lost Iss: at UNU (3-5-24)         On Mednesday       2-0       28-7       Won 2       SDS U is 43-11 in lost 54 and 73-19 in its lost 92 games layeed on Wednesday         On Tursday       2-3       2		<i>,</i>			
Wearing Retro White         3-1         Won 2         Wore vs. USD and vs. No. 2/3 Kansas in 2015-16; vs. Alabama State, Wyoming, Air Force in 2016-17; vs. Georgia and California, USU, CSU in 2017-18           Wearing Retro White Shorts         7-0         Won 7         Debuted vs. Colorado State (1-4-21)           Wearing Retro White Shorts         7-0         Won 7         Debuted vs. Colorado State (1-4-21)           Wearing Retro Write Shorts         7-0         Won 2         Uniforms made its debut vs. USO (1-21-51-21); Also worn against UNLV (1-16-13), F5 (2-9-13), BSU (3-13-13)           Wearing Petre Gray         Won 1         Made its debut vs. Bok (1-12-51-21); Also worn against UNLV (1-16-13), F5 (2-9-13), BSU (3-13-13)           Wearing Netro Gray         1-0         7-1         Won 1         Made its debut vs. USO (1-12-51-21); Also vs. SD Christian (11-18-15), vs. Savannah 5t. (11-28-16), vs. McNeese (11-17-17), vs. Jackson 5t. (11-27-18), vs. Tennessee State (11-25-19), vs. UC Irvine (11-20-21), vs. UC Irvine (11-29-22), vs. Saint Mary's (12-10-22), vs. Long Beach State (11-14-23)           On Monday         2-0         12-2         Won 2         Aztecs are 24-4 on Monday since the beginning of 2010-11. Last loss: vs. Connecticut (4-3-23) which snapped a 10-game win streak on the day           On Tuesday         7-4         31-13         Lost 1         SDSU is 63-20 in its last 83 games played on Tuesday. Last loss: at UNLY (3-5-24)           On Huesday         2-0         28-7         Won 7         SDSU	Wearing White	17-2			
Wearing Camouflage       Lost 1       SDSU lost to No. 9/9 Syracuse (11-11-12)         Wearing Pewter Gray       Won 2       Uniforms mode its debut vs. USD (12-15-12); Also worn against UNLY (1-16-13), FS (2-9-13), BSU (3-13-13)         Wearing Turquoise       1-0       7-1       Won 1       Made its debut vs. Bakersfield (11-20-14); Also vs. SD Christian (11-18-15), vs. Savannah St. (11-28-16), vs. McNeese (11-17-17), vs. Jackson St. (11-27-18), vs. Tennessee State (11-25-19), vs. UC Irvine (11-27-20), vs. UC Irvine (11-29-22), vs. Saint Mary's (12-10-22), vs. Long Beach State (11-14-23)         On Monday       2-0       12-2       Won 2       Aztecs are 24-4 on Monday since the beginning of 2010-11. Last loss: vs. Connecticut (4-3-23) which snapped a 10-game win streak on the day         On Tuesday       7-4       31-13       Lost 1       SDSU is 63-20 in its lost 83 games played on Tuesday. Last loss: vs. Connecticut (4-3-23) which snapped a 10-game win streak on the day         On Tuesday       2-0       28-7       Won 7       SDSU is 43-11 in lost 54 and 73-19 in its losts 92 games played on Wednesday         On Friday       5-3       24-8       Won 1       SDSU is 46-13 in its last 59 games played on 5 sturday         On Saturday       1-0       9-1       Won 9       The Aztecs have played only 2 use splayed on 5 sturday         On Sunday       1-0       9-1       Won 9       The Aztecs nore 73-18 in their lost 91 games splayed on fithe 2010-111 campaign <td< td=""><td></td><td></td><td>3-1</td><td>Won 2</td><td>Wore vs. USD and vs. No. 2/3 Kansas in 2015-16; vs. Alabama State, Wyoming, Air Force in 2016-17; vs. Georgia and California, USU, CSU in 2017-18</td></td<>			3-1	Won 2	Wore vs. USD and vs. No. 2/3 Kansas in 2015-16; vs. Alabama State, Wyoming, Air Force in 2016-17; vs. Georgia and California, USU, CSU in 2017-18
Wearing Pewter Gray         Won 2         Uniforms made its debut vs. USD (12-15-12); Also worn against UNLY (1-16-13), FS (2-9-13), BSU (3-13-13)           Wearing Turquoise         1-0         7-1         Won 1         Made its debut vs. Bakersfield (11-20-14); Also vs. SD Christian (11-18-15), vs. Savannah St. (11-28-16), vs. McNeese (11-17-17), vs. Jackson St. (11-27-18), vs. Tennessee State (11-25-19), vs. UC Irvine (11-27-20), vs. UC Irvine (11-29-22), vs. Saimt Mary's (12-10-22), vs. Long Beach State (11-14-23)           On Monday         2-0         12-2         Won 2         Aztecs are 24-4 on Monday since the beginning of 2010-11. Last loss: vs. Connecticut (4-3-23) which snapped a 10-game win streak on the day           On Monday         2-0         12-2         Won 7         SDSU is 63-20 in its last 83 games played on Tuesday. Last loss: vs. Connecticut (4-3-23) which snapped a 10-game win streak on the day           On Tuesday         7-4         31-13         Lost 1         SDSU is 63-20 in its last 83 games played on Tuesday. Last loss: at UNLY (3-5-24)           On Wednesday         2-0         28-7         Won 7         SDSU is 43-11 in last 54 and 73-19 in its last 92 games played on Wednesday           On Friday         5-3         24-8         Won 1         SDSU is 40-13 in its last 59 games played on Sturday           On Sunday         1-0         9-1         Won 9         The Aztecs played only 32 Sunday games since the beginning of the 2010-11 campaign           In November         6-1 </td <td></td> <td></td> <td>7-0</td> <td></td> <td></td>			7-0		
Wearing Turquoise       1-0       7-1       Won 1       Made its debut vs. Bakersfield (11-20-14); Also vs. SD Christian (11-18-15), vs. Savannah St. (11-28-16), vs. McNeese (11-17-17), vs. Jackson St. (11-27-18), vs. Tennessee State (11-25-19), vs. UC Irvine (11-27-20), vs. UC Irvine (11-29-21), vs. UC Irvine (11-29-22), vs. Saint Mary's (12-10-22), vs. Long Beach State (11-14-23)         On Monday       2-0       12-2       Won 2       Aztecs are 24-4 on Monday since the beginning of 2010-11. Last loss: vs. Connecticut (4-3-23) which snapped a 10-game win streak on the day         On Tuesday       7-4       31-13       Lost 1       SDSU is 63-20 in its last 83 games played on Tuesday. Last loss: vs. Connecticut (4-3-23) which snapped a 10-game win streak on the day         On Wednesday       2-0       28-7       Won 7       SDSU is 63-20 in its last 39 games played on Tuesday. Last loss: at UNLV (3-5-24)         On Friday       2-0       21-3       Won 4       Aztecs played just 46 Thursday games since the stort of the 2010-11 season and only once this regular season (12-21-23 vs. Stanford)         On Friday       5-3       24-8       Won 1       SDSU is 43-11 in its 159 games played on Tuesday         On Sunday       5-3       49-23       Lost 1       SDSU is 103-47 in its last 150 games played on Sturday         On Sunday       5-3       49-23       Lost 1       SDSU is 70-18 in November since the beginning of the 2010-11 campaign         In November       6-1       36-9 </td <td>U</td> <td></td> <td></td> <td></td> <td></td>	U				
vs. Tennessee State (11-25-19), vs. UC Irvine (11-27-20), vs. UC Irvine (11-29-21), vs. Saint Mary's (12-10-22), vs. Long Beach State (11-14-23) On Monday 2-0 12-2 Won 2 Aztecs are 24-4 on Monday since the beginning of 2010-11. Last loss: vs. Connecticut (4-3-23) which snapped a 10-game win streak on the day On Tuesday 7-4 31-13 Lost 1 SDSU is 63-20 in is last 83 games played on Tuesday. Last loss: vs. Connecticut (4-3-23) which snapped a 10-game win streak on the day On Wednesday 2-0 28-7 Won 7 SDSU is 43-11 in last 54 and 73-19 in its last 92 games played on Wednesday On Thursday 2-0 21-3 Won 4 Aztecs played just 46 Thursday games since the stort of the 2010-11 season and only once this regular season (12-21-23 vs. Stanford) On Friday 5-3 49-23 Lost 1 SDSU is 40-13 in its last 59 games played on the day On Saturday 0-3 49-23 Lost 1 SDSU is 70-18 in November since the beginning of the 2010-11 campaign In November 6-1 36-9 Won 5 SDSU is 70-18 in November since the beginning of the 2010-11 campaign In January 5-3 39-17 Lost 1 SDSU is 67-24 in lost 91 games played in December. Last loss: at Grand Canyon (12-5-23) In February 6-2 43-10 Won 2 SDSU is 70-23 in its last 93 games played in December. Last loss: at Grand Canyon (12-5-23) In March 2-3 27-11 Lost 1 The Aztecs are 73-28 in their last 91 games played in December 1-23 27-11 Lost 1 The Aztecs are 73-28 in their last 91 games played in the month In March 2-3 27-11 Lost 1 The Aztecs are 73-28 in their last 91 March games		1.0	7 1		Uniforms mode its debut vs. USD (12-15-12); Also worn against UNLV (1-16-13); FS (2-9-13); ESU (3-13-13) HL. St. HL. St. H. (1-10-14); Also worn against UNLV (1-16-13); FS (2-9-13); ESU (3-13-13); HL. St. HL. St. H. (1-10-14); Also worn against UNLV (1-16-13); FS (2-9-13); ESU (3-13-13); HL. St. HL. St. H. (1-10-14); Also worn against UNLV (1-16-13); FS (2-9-13); ESU (3-13-13); HL. St. HL. St. H. (1-10-14); Also worn against UNLV (1-16-13); FS (2-9-13); ESU (3-13-13); HL. St. H. (1-10-14); Also worn against UNLV (1-16-13); FS (2-9-14); Also worn against UNLV (1-16-13); FS (2-9-14); FS (
On Monday       2-0       12-2       Won 2       Aztecs are 24.4 on Monday since the beginning of 2010-11. Last loss: vs. Connecticut (4-3-23) which snapped a 10-game win streak on the day         On Tuesday       7.4       31-13       Lost 1       SDSU is 63-20 in its lost 83 games played on Tuesday. Last loss: et UNLV (3-5-24)         On Wednesday       2.0       28-7       Won 7       SDSU is 61-20 in its lost 83 games played on Wednesday         On Friday       2-0       21-3       Won 4       Aztecs played just 46 Thursday games since the start of the 2010-11 season and only once this regular season (12-21-23 vs. Stanford)         On Friday       5-3       24-8       Won 1       SDSU is 46-13 in its lost 59 games played on Startday         On Saturday       1-0       9-1       Won 9       The Aztecs have played only 32 Sunday games since the beginning of the 2010-11 campaign         In November       6-1       36-9       Won 5       SDSU is 70-18 in November since the beginning of the 2010-11 campaign         In December       5-1       29-9       Won 4       The Aztecs are 73-18 in their last 91 games played in December. Last loss: at Grand Canyon (12-5-23)         In January       5-3       39-17       Lost 1       SDSU is 67-24 in lost 91 and 83-28 in last 111 January games         In Pebruary       6-2       43-10       Won 2       SDSU is 67-24 in lost 91 and 83-28 in last 111 January gam	wearing forquoise	1-0	7-1	WON I	
On Tuesday       7.4       31-13       Lost 1       SDSU is 63-20 in its last 82 games played on Tuesday. Last loss: at UNLV (3-5-24)         On Wednesday       2-0       28-7       Won 7       SDSU is 43-11 in last 54 and 73-19 in its last 92 games played on Wednesday         On Thursday       2-0       21-3       Won 4       Aztecs played just 46 Thursday games since the start of the 2010-11 season and only once this regular season (12-21-23 vs. Stanford)         On Friday       5-3       24-8       Won 1       SDSU is 46-13 in its last 59 games played on the day         On Saturday       5-3       49-23       Lost 1       SDSU is 103-47 in its last 150 games played on the day         On Sunday       1-0       9-1       Won 9       The Aztecs have played only 32 Sunday games since the beginning of the 2010-11 campaign (22-8)         In November       6-1       36-9       Won 5       SDSU is 70-18 in November since the beginning of the 2010-11 campaign         In December       5-1       29-9       Won 4       The Aztecs are 73-18 in their last 91 games played in Incernber. Last loss: at Grand Canyon (12-5-23)         In January       5-3       39-17       Lost 1       SDSU is 67-24 in last 91 games played in Incernber. Last loss: at Grand Canyon (12-5-23)         In February       6-2       43-10       Won 2       SDSU is 70-23 in its last 92 games played in games played in Incernber. Last loss:					vs. temiessee stude [11-23-17], vs. oc nvine [11-27-20], vs. of Anniguni [11-20-21], vs. oc nvine [11-27-22], vs. sunn muty s [12-10-22], vs. tong beautistude [11-14-23]
On Tuesday       7.4       31-13       Lost 1       SDSU is 63-20 in its last 82 games played on Tuesday. Last loss: at UNLV (3-5-24)         On Wednesday       2-0       28-7       Won 7       SDSU is 43-11 in last 54 and 73-19 in its last 92 games played on Wednesday         On Thursday       2-0       21-3       Won 4       Aztecs played just 46 Thursday games since the start of the 2010-11 season and only once this regular season (12-21-23 vs. Stanford)         On Friday       5-3       24-8       Won 1       SDSU is 46-13 in its last 59 games played on the day         On Saturday       5-3       49-23       Lost 1       SDSU is 103-47 in its last 150 games played on the day         On Sunday       1-0       9-1       Won 9       The Aztecs have played only 32 Sunday games since the beginning of the 2010-11 campaign (22-8)         In November       6-1       36-9       Won 5       SDSU is 70-18 in November since the beginning of the 2010-11 campaign         In December       5-1       29-9       Won 4       The Aztecs are 73-18 in their last 91 games played in Incernber. Last loss: at Grand Canyon (12-5-23)         In January       5-3       39-17       Lost 1       SDSU is 67-24 in last 91 games played in Incernber. Last loss: at Grand Canyon (12-5-23)         In February       6-2       43-10       Won 2       SDSU is 70-23 in its last 92 games played in games played in Incernber. Last loss:	On Monday	2-0	12-2	Won 2	Aztecs are 24-4 on Monday since the beginning of 2010-11. Last loss: vs. Connecticut (4-3-23) which snapped a 10-aame win streak on the dav
On Wednesday       2-0       28-7       Won 7       SDSU is 43-11 in last 54 and 73-19 in its last 92 games played on Wednesday         On Thursday       2-0       21-3       Won 4       Aztecs played just 46 Thursday games since the start of the 2010-11 season and only once this regular season (12-21-23 vs. Stanford)         On Friday       5-3       24-8       Won 1       SDSU is 46-13 in its last 59 games played on the day         On Saturday       5-3       49-23       Lost 1       SDSU is 103-47 in its last 150 games played on Saturday         On Sunday       1-0       9-1       Won 9       The Aztecs have played only 32 Sunday games since the beginning of the 2010-11 campaign (22-8)         In November       6-1       36-9       Won 5       SDSU is 70-18 in November since the beginning of the 2010-11 campaign         In December       5-1       29-9       Won 4       The Aztecs are 73-18 in their last 91 games played in December. Last loss: at Grand Canyon (12-5-23)         In January       5-3       39-17       Lost 1       SDSU is 67-24 in last 91 and 83-28 in last 111 January games         In March       2-3       27-11       Lost 1       The Aztecs are 73-28 in their last 93 games played during the month	On Tuesday				
On Friday       5-3       24-8       Won 1       SDSU is 46-13 in its last 59 games played on the day         On Saturday       5-3       49-23       Lost 1       SDSU is 103-47 in its last 150 games played on Saturday         On Sunday       1-0       9-1       Won 9       The Azters have played only 32 Sunday games since the beginning of the 2010-11 campaign (22-8)         In November       6-1       36-9       Won 5       SDSU is 70-18 in November since the beginning of the 2010-11 campaign         In December       5-1       29-9       Won 4       The Azters are 73-18 in their last 91 games played in December. Last loss: at Grand Canyon (12-5-23)         In January       5-3       39-17       Lost 1       SDSU is 70-23 in its last 93 games played during the month         In February       6-2       43-10       Won 2       SDSU is 70-23 in its last 93 games played during the month         In March       2-3       27-11       Lost 1       The Azters are 73-28 in their last 101 March games	On Wednesday	2-0	28-7	Won 7	SDSU is 43-11 in last 54 and 73-19 in its last 92 games played on Wednesday
On Saturday       5-3       49-23       Lost 1       SDSU is 103-47 in its last 150 games played on Saturday         On Sunday       1-0       9-1       Won 9       The Aztecs have played only 32 Sunday games since the beginning of the 2010-11 campaign (22-8)         In November       6-1       36-9       Won 5       SDSU is 70-18 in November since the beginning of the 2010-11 campaign         In December       5-1       29-9       Won 4       The Aztecs are 73-18 in their last 91 games played in December. Last loss: at Grand Canyon (12-5-23)         In January       5-3       39-17       Lost 1       SDSU is 67-24 in last 91 and 83-28 in last 111 January games         In February       6-2       43-10       Won 2       SDSU is 70-23 in its last 93 games played during the month         In March       2-3       27-11       Lost 1       The Aztecs are 73-28 in their last 101 March games					
On Sunday     1-0     9-1     Won 9     The Azters have played only 32 Sunday games since the beginning of the 2010-11 campaign (22-8)       In November     6-1     36-9     Won 5     SDSU is 70-18 in November since the beginning of the 2010-11 campaign       In December     5-1     29-9     Won 4     The Azters are 73-18 in their last 91 games played in December. Last loss: at Grand Canyon (12-5-23)       In January     5-3     39-17     Lost 1     SDSU is 67-24 in last 91 and 83-28 in last 111 January games       In February     6-2     43-10     Won 2     SDSU is 70-23 in its last 93 games played during the month       In March     2-3     27-11     Lost 1     The Azters are 73-28 in their last 101 March games	On Friday				
In November         6-1         36-9         Won 5         SDSU is 70-18 in November since the beginning of the 2010-11 campaign           In December         5-1         29-9         Won 4         The Azters are 73-18 in their last 91 games played in December. Last loss: at Grand Canyon (12-5-23)           In January         5-3         39-17         Lost 1         SDSU is 67-24 in last 91 and 83-28 in last 111 January games           In February         6-2         43-10         Won 2         SDSU is 70-23 in its last 93 games played during the month           In March         2-3         27-11         Lost 1         The Azters are 73-28 in their last 101 March games					SUSU is 103-47 in its last 150 games played on Saturday The Anton have alwayd who 29 Sunday arms size the basication of the 2010 11 arms itse (20.0)
In December         5-1         29-9         Won 4         The Azters are 73-18 in their last 91 games played in December. Last loss: at Grand Canyon (12-5-23)           In January         5-3         39-17         Lost 1         SDSU is 67-24 in last 91 and 83-28 in last 111 January games           In February         6-2         43-10         Won 2         SDSU is 70-23 in its last 93 games played during the month           In March         2-3         27-11         Lost 1         The Azters are 73-28 in their last 101 March games	un sunday	1-0	9-1	Won 9	ine azrecs nave prayea only 32 Sunday games since the beginning of the 2010-11 campaign (22-8)
In December         5-1         29-9         Won 4         The Azters are 73-18 in their last 91 games played in December. Last loss: at Grand Canyon (12-5-23)           In January         5-3         39-17         Lost 1         SDSU is 67-24 in last 91 and 83-28 in last 111 January games           In February         6-2         43-10         Won 2         SDSU is 70-23 in its last 93 games played during the month           In March         2-3         27-11         Lost 1         The Azters are 73-28 in their last 101 March games	In November	6.1	36.9	Won 5	SDSII is 70-18 in November since the beginning of the 2010-11 company
In January         5-3         39-17         Lost 1         SDSU is 67-24 in last 91 and 83-28 in last 111 January games           In February         6-2         43-10         Won 2         SDSU is 70-23 in its last 93 games played during the month           In March         2-3         27-11         Lost 1         The Azters are 73-28 in their last 101 March games					
In February         6-2         43-10         Won 2         SDSU is 70-23 in its last 93 games played during the month           In March         2-3         27-11         Lost 1         The Azters are 73-28 in their last 101 March games					
In March 2-3 27-11 Lost 1 The Azters are 73-28 in their last 101 March games					
In April 1-1 Lost 1 SDSU beat Florida Atlantic (4-1-23) in first-ever April game, but lost to Connecticut (4-3-23) in the national championship game		2-3			
	In April		]-]	Lost 1	SDSU beat Florida Atlantic (4-1-23) in first-ever April game, but lost to Connecticut (4-3-23) in the national championship game