

NCAA TOURNAMENT INFORMATION

SAN DIEGO STATE NCAA DIVISION I CHAMPIONSHIP HISTORY

15th NCAA Appearance; Record: 9-14; Best Finish: Regional Semifinal / Sweet 16 in 2011 & 2014

Year	Seed	Region-Round	Site	[Seed] Opponent	Result	Score
1975		West-First	Tempe, Ariz. (University Activity Center)	UNLV	L	80-90
1976		West-First	Eugene, Ore. (McArthur Court)	UCLA	L	64-74
1985		West-First	Salt Lake City, Utah (Special Events Center)	[4] UNLV	L	80-85
2002	13	Midwest-First	Chicago, Ill. (United Center)	[4] Illinois	L	64-93
2006	11	Oakland-First	Salt Lake City, Utah (Huntsman Center)	[6] Indiana	L	83-87
2010	11	Midwest-First	Providence, R.I. (Dunkin' Donuts Center)	[6] Tennessee	L	59-62
2011	2	West-Second	Tucson, Ariz. (McKale Center)	[15] No. Colorado	W	68-50
	2	West-Third	Tucson, Ariz. (McKale Center)	[7] Temple	2ot-W	71-64
	2	West-Sweet 16	Anaheim, Calif. (Honda Center)	[3] Connecticut	L	67-74
2012	6	Midwest-Second	Columbus, Ohio (Nationwide Arena)	[11] N.C. State	L	65-79
2013	7	South-Second	Philadelphia, Pa. (Wells Fargo Center)	[10] Oklahoma	W	70-55
	7	South-Third	Philadelphia, Pa. (Wells Fargo Center)	[15] Fla. Gulf Coast	L	71-81
2014	4	West-Second	Spokane, Wash. (Spokane Veterans Memorial Arena)	[13] N.M. State	ot-W	73-69
	4	West-Third	Spokane, Wash. (Spokane Veterans Memorial Arena)	[12] N.D. State	W	63-44
	4	West-Sweet 16	Anaheim, Calif. (Honda Center)	[1] Arizona	L	64-70
2015	8	South-Second	Charlotte, N.C. (Time Warner Cable Arena)	[9] St. John's	W	76-64
	8	South-Third	Charlotte, N.C. (Time Warner Cable Arena)	[1] Duke	L	49-68
2018	11	West-First	Wichita, Kan. (INTRUST Bank Arena)	[6] Houston	L	65-67
2021	6	Midwest-First	Indianapolis, Ind. (Hinkle Fieldhouse)	[11] Syracuse	L	62-78
2022	8	Midwest-First	Fort Worth, Texas (Dickies Arena)	[9] Creighton	ot-L	69-72
2023	5	South-First	Orlando, Fla. (Amway Center)	[12] Charleston	W	63-57
	5	South-Second	Orlando, Fla. (Amway Center)	[13] Furman	W	75-52
	5	South-Sweet 16	Louisville, Ky. (KFC Yum! Center)	[1] Alabama	W	71-64

SAN DIEGO STATE NCAA TOURNAMENT NOTES

- San Diego State has advanced to the NCAA tournament for the 15th time in program history.
- San Diego State opened the tournament as the higher seed for the eighth time.
- San Diego State is 8-5 in games in which it is the higher seed.
- San Diego State is a single-digit seed for the eighth time.
- San Diego State is competing in the South Region for the third time.
- San Diego State has averaged 70.0 point per game in its nine victories.
- San Diego State advances to the Elite 8 for the first time in program history.
- Brian Dutcher guides his team to the NCAA tournament for the fourth time in the last five years that a national champion has been crowned.
- Brian Dutcher has been part of 19 previous NCAA tournaments; 16 as an assistant coach and three as head coach.
- Brian Dutcher has coached in three Final Fours and won the National Championship in 1989

SAN DIEGO STATE NCAA TOURNAMENT MEDIA INFORMATION

TEAM HOTEL

Hilton Garden Inn 350 West Chestnut Street Louisville, Kentucky 40202

TEAM AVAILABILITY (Thursday)

Brian Dutcher News Conference	11:55 a.m 12:10 p.m. E
Student-Athlete News Conference	:e 12:10 p.m 12:25 p.m. E
Onen Portion of Practice	10 am - 10·15 am F

TEAM AVAILABILITY (Saturday)

Closed Practice	2 p.m 3:30 p.m. ET
Brian Dutcher News Conference	3:40 p.m 4:20 p.m. ET
Student-Athlete News Conference	3:40 p.m 4 p.m. ET
Student-Athletes in Breakout Rooms	

VIDEO

San Diego State will provide news conference video and interviews to media outlets through the athletics department file server and through the NCAA Digital Media Hub (ncaa.veritone.com/). Please contact a San Diego State representative for more information.

Director of Video Services: Jason Bott

Email: jbott@sdsu.edu Cell: (619) 253-4921

MEDIA RELATIONS

Assistant Athletic Director Richard Stern, Senior Associate Athletics Director Jamie McConeghy and Media Relations Coordinator Jenna Meyer are with the team in Louisville, Ky. Please direct any questions toward them.

Assistant Athletic Director: Richard Stern

Cell Phone: 408-318-8111.....E-mail: rstern@sdsu.edu

Senior Associate Athletic Director: Jamie McConeghy

Cell Phone: 607-435-5577..... E-mail: jmcconeg@sdsu.edu

Media Relations Coordinator: Jenna Meyer

Cell Phone: 425-563-8210.....E-mail: jameyer@sdsu.edu

San Diego State Social Media

Website: www.GoAztecs.com
Twitter: @GoAztecs / @Aztec_MBB
Facebook: facebook.com/goaztecs / @AztecMBB
Instagram: @goaztecs / @aztec_mbb
YouTube: youtube.com/goaztecscom

THIRD ROUND - March 24

KFC Yum! Center - Louisville, Kentucky Tipoff: 6:30 p.m. ET Broadcast: TBS Ian Eagle (play-by-play), Jim Spanarkel (analyst), Evan Washburn (sideline), Craig Silver (producer)

5-seed San Diego State vs. 1-seed Alabama

QUICK FACTS

General Information

Location	San Diego, Calif., 92182
Founded	1897
Enrollment	33,870
Nickname	Aztecs
Colors	Scarlet and Black
PMS Color	185
Arena	Viejas Arena at Aztec Bowl
Opened	1997
Capacity	
Affiliation	NCAA Division I
Conference	Mountain West
President	Adela de la Torre
Athletics Director	John David Wicker
Alma Mater (Year)	

History

пізіогу	
Seasons of Basketball	102nd
First Season of Basketball	1921-22
All-Time Record	1,591 - 1,147 - 1
NCAA Tournament Appearances	15
Seasons of Division I Basketball	53rd
First Season of Division I Basketball	1970-71
All-Time Division I Record	903-702
NCAA Division I Tournament Appearances	14
Last NCAA Appearance	2022
NIT Appearances	6
Last NIT Appearance	2016

Team Information

	Total	Home	Away	Nev.
2022-23 Record	30-6	15-1	8-2	6-3
2022-23 MW Record	15-3	8-1	7-2	
Mountain West Finish				1st
MW Tournament			Champio	n (3-0)
Starters Returning/Lost				4/1
Letterwinners Returning/Lost				6/5

Basketball Staff

Dusitorban Stati	
Head Coach	Brian Dutcher
Alma Mater (Year)	Minnesota (1982)
Record at SDSU (Years)	148-46 (6th)
Record Overall (Years)	148-46 (6th)
Assistant Coach	Dave Velasquez
Alma Mater (Year)	San Diego State (2007)
Assistant Coach	Chris Acker
Alma Mater (Year)	University of Phoenix (2010)
Assistant Coach	JayDee Luster
Alma Mater (Year)	Wyoming (2011)
Assistant to the Head Coach	Mark Fisher
Alma Mater (Year)	Michigan (2001)
Director of Basketball Operations	Matt Soria
Alma Mater (Year)	San Diego State (2002)
Director of Player Development	
Alma Mater (Year)	Kennesaw State (2009)
Basketball Athletic Trainer	Sergio Ibarra
Alma Mater (Year)	Alfred University (2006)
Graduate Student Manager	Ali Tavakol
Alma Mater (Year)	

DIEGO STATE BASKETBA

15 NCAA Tournament Appearances (10 times in last 14 years) • Record 16-Time Mountain West Conference Champion

Contacts: Richard Stern, Assistant Athletic Director - Media Relations (e-mail: rstern@sdsu.edu) • Jenna Meyer, Media Relations Coordinator (e-mail: jameyer@sdsu.edu)

LIVE COVERAGE

TV/Stream: CBS

Ian Eagle (play-by-play), Jim Spanarkel (analyst) Evan Washburn (sideline), Craig Silver (producer)



Aztec Radio Network: San Diego Sports 760

(pregame starts at 10:20 a.m. PT)

Ted Leitner (play-by-play), Jon Schaeffer (pre-half-post)

National Radio: Westwood One

Tom McCarthy (play-by-play), Jordan Cornette (analyst)

Live Stats: GoAztecs.com

SCHEDULE / RESULTS

Record: 30-6 | Home: 15-1, Away: 8-2, Neutral: 7-3 MW Record: 15-3 | Home: 8-1 Away: 7-2

<u>MW 1</u>	(ecord:	15-3	Home: 8-1, Away: /-2	
<u>Date</u>	SDSU	Орр.		me/Results
<u>N.7</u>	19/20		CAL STATE FULLERTON (YurView)	W, 80-57
N.11	19/20		BRIGHAM YOUNG (YurView)	W, 82-75
N.15	17/19		at Stanford (Pac-12 Network)	W, 74-62
N.21	17/19		^vs. Ohio State (ESPN2)	W, 88-77
N.22	17/19	14/12	^vs. Arizona (ESPN)	L, 70-87
N.23	17/19	9/9	vs. Arkansas (ESPN2)	ot-L, 74-78
N.29	24/24		UC IRVINE (YurView)	W, 72-69
D.2	24/24		OCCIDENTAL (YurView)	W, 95-57
D.5	22/22		TROY (YurView)	W, 60-55
D.10	22/22		#vs. Saint Mary's (ESPN+)	L, 61-68
D.12	rv/rv		KENNESAW STATE (YurView)	W, 88-54
D.20	rv/rv		UC SAN DIEGO (FS1)	W, 62-46
D.28	rv/rv		*AIR FORCE (FS1)	W, 71-55
D.31	rv/rv		*at UNLV (CBS)	W, 76-67
<u>J.7</u>	rv/rv		*at Wyoming (CBS)	W, 80-75
<u>J.10</u>	23/25	rv/rv	*NEVADA (CBSSN)	W, 74-65
<u>J.14</u>	23/25	rv/rv	*NEW MEXICO (CBSSN)	L, 67-76
<u>J.18</u>	rv/rv		*at Colorado State (FS1) a	ot-W, 82-76
J.21	rv/rv		*at Air Force (CBSSN)	W, 70-60
<u>J.25</u>	rv/rv		*UTAH STATE (CBSSN)	W, 85-75
J.28	rv/rv		*SAN JOSE STATE (FS1)	W, 72-51
<u>J.31</u>	22/rv	rv/	*at Nevada (CBSSN)	L, 66-75
<u>F.3</u>	22/rv	rv/	*BOISE STATE (FS1)	W, 72-52
<u>F.8</u>	25/23	rv/rv	*at Utah State (CBSSN)	W, 63-61
<u>F.11</u>	25/23		*UNLV (FOX)	W, 82-71
<u>F.15</u>	21/20		*at Fresno State (CBSSN)	W, 45-43
<u>F.21</u>	22/20		*COLORADO STATE (CBSSN)	W, 77-58
<u>F.25</u>	22/20		*at New Mexico (CBSSN)	W, 73-71
F.28	18/19	rv/rv	*at Boise State (CBSSN)	L, 60-66
M.4	18/19		*WYOMING (CBSSN)	W, 67-50
M.9	20/20		+vs. [8] Colorado State (QF) (CBSSN)	W, 64-61
M.10	20/20		+vs. [5] San Jose State (SF) (CBSSN)	W, 64-49
M.11	20/20	rv/rv	+vs. [3] Utah State (CH) (CBS)	W, 62-57
M.16	18/18	rv/rv	@vs. [12] Col. of Charleston (truTV)	W, 63-57
M.18	18/18		@vs. [13] Furman (CBS)	W, 75-52
M.24	20/20	1/2	@vs. [1] Alabama (TBS)	W, 71-64
M.26		rv/22		:20 p.m. ET
∧ Maui	lim Maui In	vitational	(Lahaina Maui) · # Jorry Colangolo Classic (Phoonix	Ariz 1

GAME 37 - NCAA TOURNAMENT - SOUTH REGIONAL FINAL

No. 18/18 [5-Seed] SAN DIEGO STATE AZTECS (30-6) vs. rv/22 [6-Seed] CREIGHTON BLUEJAYS (24-12) Sunday, March 26 • 2:20 p.m. ET (11:20 a.m. PT) • KFC Yum! Center • Louisville, Ky.



SAN DIEGO STATE

Head Coach: Brian Dutcher DI Career Record: 149-46 (6th Season) Record at San Diego State: Same Record vs. Creighton: 1-1



CREIGHTON

Head Coach: Grea McDermott DI Career Record: 463-291 (23rd season) Record at CU: 300-149 (13th season) Record vs. San Diego State: 2-2

OFF THE BOUNCE (through games of Friday, March 24)

- After defeating Alabama, the top-seeded team in the tournament, 71-64 in the Sweet 16, fifth-seeded San Diego State will face sixth-seeded Creighton in the South Regional final at the KFC Yum! Center in Louisville, Ky., on Sunday, March 26 at 2:20 p.m. ET, with a trip to the Final Four awaiting the winner.
- Friday's victory was historic on several levels. San Diego State won its first Sweet 16 game in three tries (also: 2011 & 2014). SDSU also defeated a No. 1 seed in the tournament in its second attempt (also: 2015) and finally, the Aztecs beat the No. 1-ranked team in the nation for the first time in five tries (also: 1980, 2001,
- Series: San Diego State trails, 3-5 / CU 1 gm win streak Home (Viejas Arena)..... Away (CHI Health Center Omaha).... 0-3 (0-0) Neutral . . 2-1 SDSU as Top 25 Team... . 0-0 vs. Top 25 Creighton Team 1-0 (N: 1-0) MW Era .tied, 2-2 Dutcher vs. Creighton. 1-1 (N: 1-1)

SERIES INFORMATION: CREIGHTON

- San Diego State has played in the South Regional on three occasions (2013, 2015 & 2023), has advanced to the round of 32 in each of those appearances (see the box on page 4), and earned the first regional semifinal win in program history in its 71-64 downing of top-seeded Alabama on Friday night.
- The Aztecs are making their 15th appearance in the Division I event, owning a 9-14 all-time record. Head coach Brian Dutcher has been on the Aztec sidelines for 20 of the program's 23 all-time tournament games and all nine of the program's victories, including his first as the program's head coach in the team's first round game against Charleston on March 16.
- This is the fourth NCAA appearance for Brian Dutcher as head coach. The two-time Mountain West Conference Coach of the Year, in his sixth season leadinng the program had a likely appearance in the 2019-20 event (San Diego State was 30-2 and projected as a No. 1 or No. 2 seed), which was canceled because of the COVID pandemic.
- The Aztecs appearance in the regional final game is its first and the first for a Mountain West program since the inception of the league
- This is the program's 10th tournament appearance in the last 13 seasons in which a champion has been crowned. That total does not include the 2019-20 season when SDSU was 30-2 and ranked sixth in the AP poll when the season ended prior to the tournament.
- San Diego State owns the third-best record in the nation, 106-22 (82.8 percent), since the start of the 2019-20 campaign. It trails only Gonzaga's 121-12 (91.0 percent), and Houston's 116-22 (84.1 percent), and is ahead of Baylor's 104-24 (81.3 percent) and Kansas' 111-26 (81.0 percent) records in that time frame.
- SDSU comes into its Elite 8 game having won 13 of its last 14 (13-1) and 17 of its last 19 (17-2), with its two losses coming on the road at Nevada (14-2 at home) and at Boise State (14-1 at home), both which earned NCAA Tournament bids.
- San Diego State owns the fifth-best record in the nation since the start of the 2009-10 campaign, 362-115 (.759), and is 163-90 (.644) in road and neutral site contests in that time frame which is the seventh best in the nation.
- San Diego State will play Creighton in its regional final contest. The Bluejays are the No. 6-seed and a team SDSU has a 2-1 record against in its last three meetings.
- SDSU, after four unsuccessful attempts to defeat the No. 1 ranked team in the nation, broke through with its Sweet 16 win over No. 1/2
- San Diego State played in its sixth consecutive Mountain West Tournament title game, defeating Utah State, 62-57. Matt Bradley, who

ROAD/NEUTRAL WARRIORS

Below is a look at the best road and neutral records in the nation since the start of the 2009-10 campaign. (through the games of March 24)

Rk.	Team	W	L	Pct
1.	Gonzaga	218	54	.80
2.	Kansas	193	79	.710
3.	Duke	187	82	.69
4.	Villanova	184	93	.664
5.	Wichita State	158	83	.656
6.	Kentucky	167	92	.64
	San Diego State	163	90	.644
8.	Saint Mary's	142	82	.634
9.	Arizona	156	91	.632
10.	Virginia	148	87	.630

INSIDE THE MATCHUP

Below is a look at the season averages of both San Diego State and Creighton during the 2022-23 season.

Statistic	SDSU	CRI
Scoring	71.9	69.2
Scoring Defense	63.1	66.4
Field Goal Percentage	44.3	44.8
Field Goal Percentage Defense	40.8	42.3
3-Point FG Percentage	34.9	30.8
3-Point FG Percentage Defense	28.2	33.8
Rebounds	36.4	38.1
Assists per Game	13.4	13.3
Steals per Game	6.3	6.8
Turnovers per Game	11.8	14.1

BEST FB & MBB RECORDS

Below is a look at the best combined football & basketball records in the nation since the start of the 2009-10 campaign.

Rk.	Team	W	L	Pct.
1.	San Diego State	450	160	.738
2.	Ohio State	450	167	.729
3.	Oregon	446	180	.712
4.	Duke	438	184	.704
5.	Wisconsin	432	187	.698
6.	Michigan State	431	187	.697
7.	Cincinnati	418	182	.697
8.	Alabama	429	193	.690
9.	Kentucky	431	193	.691
10.	Arizona	416	192	.684

^{^ -} Maui Jim Maui Invitational (Lahaina, Maui) ; # - Jerry Colangelo Classic (Phoenix, Ariz.) * - Mountain West Game; + - MW Tournament (Las Vegas Nev.); @ - NCAA Tournament

San Diego State Aztecs:

16-Time MW Champions, 14 Postseason Berths in Last 16 Years

SDSU has won at least 19 games in 17 straight seasons SDSU has advanced to the postseason in 15 of the last 17 seasons in which a champion was crowned (2006 NCAA, 2007 09 NIT, 2010-15 NCAA, 2016 NIT, 2018, 2021-2023 NCAA).

SDSU has won 59 of last 64 gms. when leading at the half.

SDSU has won its last 96-of-102 when having a higher FG pct. SDSU is 5th nationally in winning percentage (.759) since the

FG

.461 .781

.402 .754 beginning of the 2009-10 season.

Since its founding in 1999, no men's basketball program has won more Mountain West championships (regular-season and tournament) than San Diego State's 16.

Since 2006, SDSU's 14 appearances in its conference champi onship game are tied for second most in Division I.

SDSU's 17 MW wins in 2019-20 are the most in MW history.

Keshad Johnson Forward, 6-7, 225, Sr.-3L Oakland, Calif. (San Leandro HS)

(KEY-shawd)

2022-23

Career

PPG 3FG RPG APG FG 2022-23 5.0 0.6 .532 231 5.8 4.0 0.7 .514 .234 Career Career Highs: Pts: 16, vs. San Jose State (1-28-23) | Rebs: 13,

RPG

1.4 0.7 .465

4.2 1.5 8.0 .419

PPG

in his first 52 gms.)... 7.7 pts (42.9 FG%), 3.7 rebs in 2023 NCAA Tourney... Shot .500+ .630

FT

FG pct. in 62 career games (53-9 record), including 24 times in 2022-23 (18-6)... SDSU is 21-3 when he scores 10+... Last 9 gms: 29-of-59 FG (49.2 percent)... Has played vs. San Jose State (2-8-21) | Asts: 4, vs. UC San Diego (12-22-21)

in 85 straight Aztec games (2nd most among active players)... 90-20 career record. CH 7 3s vs. Utah State (1/25) matches prgm record for player off the bench... 37 career gms. w/multiple treys (31-6)... 3.3 pts (50.0 FG%) in 2023 NCAA Tourney... 10 straight 3s from CSF (12-8-21) to UCSD (12-22-21)... 77.6 pct. of career FGs are threes (152-of-196)... 65 conf. wins, SDSU & MW record... SDSU/MW record 118 career wins... Competed for Ugandan NT in AfroBasket 2021... Know for "3 & D"

Scored in double figures in 21 of his last 58 games, incl. 8 of the last 20 (did it 4 time

Adam Seiko

(SAY-coe) Guard, 6-3, 210 Sr.-4L Boston, Mass. (Sierra Canyon HS (Calif.))

Detroit, Mich. (River Rouge HS/Oakland Univ.)

Micah Parrish

(MIKE-uh)

UNLV (1-1-22) | Asts: 5, 2x, last: vs. San Jose State (2-8-21) PPG RPG FT APG FG 3FG 2022-23 0.7 397 79 36 373 786

Career Highs: Pts: 25, vs. Utah State (1-25-23) | Rebs: 7, at

9.5 5.0 1.1 .454 .361 .769 Career Highs: Pts: 20, 3x, last: at Wright St. (3-3-22) Rebs: 12, 3x, last: at W. Virginia (11-9-21) | Asts: 4, 5x, last: vs. N. Kentucky (3-8-21)

<mark>2021-22 Horizon League All-Def. Team</mark>... Hit game-winning 3 w/ 2.4 secs. to play vs. UC Irivne... 10.7 pts, 6.3 rebs in 2023 NCAA Tourney... Multiple steals in 37 games (97 total - 2.6/g)... 5+ rebs 48 times in 95 career games, incl. 5 games in double digits.. 13-2 at SDSU w/ 2+ 3PFGM... One t/o or less in 58-of-95 career games... Shot .400+ from field in 56-of-95 games... Went 5-of-5 FG (3-of-3 3PFG) at CSU, 7-of-7 FT at AFA.

Forward, 6-6, 200, Jr.-TR

Guard. 6-2. 195. Jr.-2L Moreno Valley, Calif. (Riverside Poly HS)

Richmond, Calif. (Salesian College Prep)

RPG APG FG PPG 2022-23 85 27 34 406 318 723 6.8 2.2 2.4 .399 .317 .720 Career Career Highs: Pts: 23, at Wyoming (1-7-23) | Rebs: 6, 4x, last: vs. Furman (3-18-23) | Asts: 7, vs. UNLV (2-11-23)

2021-22 & 2022-23 MW All-Def. Team...23 pts (CH), 8-15 FG, 5-11 3FG at WYO (1-7-23)... 7.7 pts, 4.0 rebs, 5.0 assts in 2023 NCAA Tourney... SDSU is 20-4 when he has 10+ pts... 1st Aztec in last 26 yrs w/ a perfect shooting game (6-of-6 FG & 3-of-3 3FG vs. Georgetown, 11-25-21) w/ those minimums... 2nd Aztec w/ 6:1 a-to-t/o ratio & 4 stls in a game vs. CSF (11-7-22) since 1999-00... Hit GW 3-ptr at New Mexico (2-25)

Demarshay Johnson Jr. Forward, 6-9, 225, R-Fr.-HS

2022-23 1.0 0.6 0.1 3/5 3/5 Career 1.0 0.6 0.1 2/2 Career Highs: Pts: 8, vs. Occidental (12-2-22) | Rebs:

Occidental (12-2-22) | Asts: 1, vs. Occidental (12-2-22)

FG

FG

Set CHs in points (8), rebounds (3) assists & blocks (1) vs Occidental... 3-star recruit out of HS & ranked the No. 27 center in the nation by 247Sports.com... Was 101-12 in his HS career, including a 37-0 record in Tri-County Athletic League contests... Was back-to-back (Fr. & So. yr) CIF North Coast Section Division III champion... In first three HS yrs, Salesian HS finished ranked No. 16, No. 14 & No. 31 nationally, respectively.

Marin City, Calif. (Saint Ignatius HS/Seattle U) HM All-MV

(DAIRY-on TRAH-mel) Guard, 5-10, 175, Sr.-TR

2022-23 .362 .318 .740 9.8 2.3 3.1 .336 .818 Career 15.2 3.2 4.4 .394 Career Highs: Pts: 39, vs. Abilene Christian (3-11-22) | Rebs: 8, vs. Utah Valley (1-12-22) | Asts: 13, vs. Portland (12-30-20)

13.0 pts (43.8 FG%), 3.7 rebs in 2023 NCAA Tourney... MW Player of the Week (11/14)... 2021-22 1st team NABC District 6, 1st team All-WAC, WAC All-Def. Team... Ranked 5th most productive pick & roll scorer in the nation in 2021-22 (6.9 ppg) according to Synergy Sports... In 89 career gms: 10+ point gms: 65; 20+ point gms: 26... 3+ assists in 65 of 87 gms (46-19 record)... SDSU assist leader in 19-of-36

Jaedon LeDee

(JAY-din) Forward, 6-9, 240, Sr.-TR Houston, Texas (The Kinkaid School/Ohio State/TCU)

RPG 2022-23 7.9 5.3 1.0 .500 0/9 .759 .497 0/16 .735 Career 5.0 3.6 0.4 Career Highs: Pts: 23, vs. BYU (11-11-21) | Rebs: 12, vs. UC San Diego (12-20-22) | Asts: 3, 4x, last: vs. Colorado St. (7/9/23)

7.3 pts (47.4 FG%), 6.7 rebs in 2023 NCAA Tourney... Nine 10+pts games at SDSI (36 gms)/8 in 79 games at OSU & TCU... MW All-Tourney Team... Hit .500+ FG in 52 career games... 23 pts (career high), 6 rebs vs. BYU (11/11)... One turnover or less in 97-of-115 games... In first Aztec start, vs. UCSD, grabbed a career-high 12 rebounds.. 18-2 at SDSU when he grabs 5+ rebs... Double figure scoring in 3 of last 7 games

Guard. 6-4. 220. Sr.-1L San Bernardino, Calif. (Wasatch Academy/Cal)

.361 2022-23 12.8 3.8 2.1 .406 .429 .393 .815 4.5 2.0 15.0 Career Career Highs: Pts: 30, at Wyoming (2-28-22) | Rebs: 10, 5x, last: vs. Nevada (1-10-23) | Asts: 8, vs. Occidental (12-2-22)

RPG APG

PPG

PPG

0.9 1.1 0.5 5/18

PPG

2022-23

1st-team All-MW - MWT MVP... Jerry West Award Watch List... 11.0 pts, 3.7 rebs, 2.0 assts in 2023 NCAA Tourney.. A trey in 46 of last 58 gms (102 total)... Multiple treys in 22 of last 50 gms (71 total)... 4+ rebs in 100 career games (5.7/gm)... Multiple assists in 85 career gms (271 total)... 152 career gms: 10+ points: 122 times; 20+ points: 38 times... No. 11 NCAA active scorer w/2,291 pts.

Miles Byrd

Guard, 6-7, 175, Fr.-HS Stockton, Calif. (Lincoln HS) 2022-23 7/13 2/7 4.3 0.5 1.5 Career 4.3 0.5 1.5 7/13 2/7 1/2 Career Highs: Pts: 8, vs. Occidental (12-2-22) | Rebs: 1, 2x, last vs. UC San Diego (12-20-22) | Asts: 6, vs. Occidental (12-2-22)

FG 3FG

FG

3FG

2/11 2/6

FT

Set CHs in pts (8) & assts (6) vs Occidental.. 6 assts equals 2nd most for Frosh in the Dutcher/Fisher era (Chase Tapley 9 on 12/31/09)... 53.8 FG% this year... 4-star prospect rated No. 89 nationally, No. 20 shooting guard & No. 10 overall in Calif.... Sr. yr. avg 17.2 pts, 5.2 rebs, 3.3 assists, 2.8 steals and 1.2 blocks... 1st tm All-Nor Cal, first-team all-state CalHiSports, SacHiSports PoY & Tri-City AL MVP & PoY.

Elijah Saunders

Forward, 6-8, 240, Fr.-HS (ee-LIE-zha SAWN-ders) Phoenix, Ariz. (Sunnyslope HS)

Career 1.1 0.5 5/18 2/11 2/6 Career Highs: Pts: 6, vs. Kennesaw St. (12-12-22) | Rebs: 8, vs. Occidental (12-2-22) | Asts: 3, 2x, last: vs. Kennesaw St. (12-12-22)

RPG ΔPG

Set career highs in rebs (8) assts (3) vs Occidental & pts (6) vs. Kennesaw St.... 4-sta prospect, 1,000-pt scorer & McDonald's All-American nominee... As a Jr. & Sr., earned back-to-back Conference 6A Player of the Year, 6A Southwest Section Player of the Year, and Arizona Republic All-Arizona Team honors... In his final 2 seasons, was 46-4 and 14-0 in Conference 6A play & won a state championship.

Nathan Mensah

Forward, 6-10, 230, Sr.-4L (MEN-suh) Labadi, Accra, Ghana (Findlay Prep (Nev.))

(coaches

PPG RPG APG FG 3FG FT 2022-23 6.1 5.9 0.6 .544 1/2 .640 Career 6.6 6.2 0.6 .540 2/9 Career Highs: Pts: 19, vs. UC San Diego (12-22-21) | Rebs: 15, at Arizona State (12-10-20) | Asts: 4, vs. San Jose State (3-12-19)

2021-22 & 2022-23 MW Def. Poy... No. 2 on SDSU career blocks list (231) & No. 10 nationally... Had a 4-block, 5-steal gm. vs. UNM (1-31-22), the 1st Aztec to do that in the Dutcher/Fisher era... Set an SDSU NCAA Tourney record w/ 5 blks vs. Alabama.. When he shoots at least 40.0 pct., SDSU is 80-22... 4.0 pts, 7.0 rebs, 3.0 blocks in 2023 NCAA Tourney... Dbl. Dbl vs. UNLV (11pts/11rebs)... 2+ blocks & SDSU is 54-14.

Aguek Arop

Forward, 6-7, 225, Sr.-4L (ah-GW-ook ah-ROPE) Omaha, Neb. (Omaha South HS)

RPG FT 1/4 2022-23 4.5 29 09 584 679 3.7 2.7 0.7 .501 .191 .561 Career Highs: Pts: 14, at Air Force (11-22-21) | Rebs: 8, 5x, last: vs. Utah State (3-11-23) | Asts: 4, vs. Saint Mary's (12-10-22)

APG

FG 3FG

4.0 pts, 3.0 rebs, 1.0 steals in 2023 NCAA Tourney... 6-of-7 FGs at UNLV & season-best 12 pts... 134-of-276 rebs since 2019-20 are on off. glass... Multiple offensive rebounds in 26 of the last 68 games he has played... Avg. 4.2 off. rebounds per 40 mins. last season... When he grabs at least 2 off. boards, SDSU is 37-9... Has a 7-foot wingspan... Good mid-range game... Does all the little things to win games.

6th year Head Coach / 149-46 • 24th season at SDSU / 34th seasons overall

- The only first year coach in the country to guide his team to the NCAA tournament in 2017-18 season.
- At least 21 victories in each of his first 6 seasons as HC. A member of all of SDSU's record 16 MW championships. Helped Michigan to 3 NCAA national championship game
- appearances, incl. the program's first national title in 1989 His teams are 124-9 when owning a higher FG pct.
- His teams are 96-10 when the opponent shoots 40 pct. or less from the floor.
- His teams are 83-10 at home & 56-5 in its last 61 hm gms.

SCHI	SCHEDULE/RESULTS				
Date	Opponent (Television/Stre	am)	Note		
N.1	SAN DIEGO CHRISTIAN (exhibition)	W, 102-52	» The Aztecs are 10-0 vs. San Diego Christian; SDSU has outscored SDCC 864-to-500 in the series, an average of 86.4-to-50.0 points per game.		
<u>N.7</u>	CAL STATE FULLERTON (YurView)	W, 80-57	» San Diego State is 23-10 all-time against the Titans including wins in each of the last four; On its home floor SDSU is 14-4 against the Titans.		
<u>N.11</u>	BRIGHAM YOUNG (YurView)	W, 82-75	» The Aztecs improve to 8-9 against the Cougars in Viejas Arena & have wins in five of the last seven games against Brigham Young.		
<u>N.15</u>	at Stanford (Pac-12 Network)	W, 74-62	» In its first game against Stanford since the 1997-98 season, SDSU (1-4) wins its first game in the series.		
N.21	^vs. Ohio State (ESPN2)	W, 88-77	» San Diego State is 3-1 vs. the Buckeyes, including back-to-back wins in the quarterfinal round of the Maui Jim Maui Invitational.		
N.22	^vs. Arizona (ESPN)	L, 70-87	» Arizona has won 25-of-32 all-time, including the last two matchups, both in the Maui Invitational.		
N.23	^vs. Arkansas (ESPN)	ot-L, 74-78	» The Aztecs are 0-3 vs. Arkansas and the last matchup prior to this year's Maui Invitational coming on 12/3/85.		
N.29	UC IRVINE (YurView)	W, 72-69	» SDSU has won 12 of the 19 games in the series, including the last four straight, the longest win streak in the series.		
D.2	OCCIDENTAL (YurView)	W, 95-57	» Overall SDSU is 26-8 in a series which began in 1927, incl. wins in the last 11 straight.		
D.5	TROY (YurView)	W, 60-55	» SDSU ties series w/victory (1-1); 6 FGs allowed in the 2nd half are the 3rd fewest in a half since the start of 1999-00 (5 FG - 11 times, 3 FG - 2 times).		
D.10	#vs. Saint Mary's (ESPN+)	L, 61-68	» The Aztecs & Gaels are 7-7 all-time & SDSU is 2-3 on a neutral court		
D.12	KENNESAW STATE (YurView)	W, 88-54	» SDSU is 1-0 in the all-time series and its 34-point margin of victory is the worst the Owls have suffered since a 35-point loss to No. 9 Creighton (12/4/20).		
D.20	UC SAN DIEGO (FS1)	W, 62-46	» Aztecs are 13-0 vs. UC San Diego. SDSU has held the Tritons to its two lowest scoring games (40 & 46 pts) since 11/21/04.		
D.28	*AIR FORCE (FS1)	W, 71-55	» SDSU is 35-6 vs. Air Force in games played in San Diego; Aztecs are 16-0 in Viejas against the Falcons since the 2005 season.		
D.31	*at UNLV (CBS)	W, 76-67	» Aztecs 20-2 in last 22 vs. UNLV (any location); SDSU 13-1 in its last 14 games vs. UNLV at Thomas & Mack Center.		
<u>J.7</u>	*at Wyoming (CBS)	W, 80-75	» SDSU is 11-1 in last 12 games vs. Cowboys regardless of location; The Aztecs were the only visitor to win in the Arena-Auditorium last year.		
<u>J.10</u>	*NEVADA (CBSSN)	W, 75-64	» SDSU is 11-0 vs. Nevada at home in the MW era and is 13-1 all-time at home vs. the Wolf Pack.		
<u>J.14</u>	*NEW MEXICO (CBSSN)	L, 67-76	» The Aztecs 16-game home win streak snapped on Jan. 1, SDSU is 7-2 in last nine vs. UNM at home.		
<u>J.18</u>	*at Colorado State (FS1)	ot-W, 82-76	» SDSU is 12-5 in its last 17 at CSU. Two of the last four times CSU lost by double digits in Moby Arena, it has been at the hands of the Aztecs.		
<u>J.21</u>	*at Air Force (CBSSN)	W, 70-60	» The Aztecs are 24-17 all-time in games played at USAFA; Aztecs are 7-2 in last nine visits to the Academy, including wins in its last four in a row.		
J.25	*UTAH STATE (CBSSN)	W, 85-75	» SDSU is 9-0 vs. Utah State at home since Aggies joined the league in '13-14 & eight of those nine wins are by double digits.		
J.28	*SAN JOSE STATE (FS1)	W, 72-51	» The Aztecs are 32-8 all-time vs. SJSU at home and 14-1 in their last 15, including 10 in a row.		
<u>J.31</u>	*at Nevada (CBSSN)	L, 66-75	» SDSU 9-game win streak, regardless of location, snapped; The Aztecs are 6-5 in games played at Lawlor Events Center.		
F.3	*BOISE STATE (FS1)	W, 72-52	» San Diego State is 10-3 all-time at home against the Broncos; 20-point loss is the second-worst MW loss for BSU since joined the league in 2011-12.		
F.8	*at Utah State (CBSSN)	W, 63-61	» SDSU is 5-4 at USU in the MW era & snapped a three game losing steak in Logan, its longest losing streak on the Aggies home floor.		
E11	*UNLV (FOX)	W, 82-71	» SDSU had gone 342 days without a loss & had a 26-game win streak snapped the last time UNLV was in Viejas (2-22-20). SDSU is 8-1 in the last 9 in VA.		
F.15	*at Fresno State (CBSSN)	W, 45-43	» Dating back to 1941, SDSU is 26-33 in Fresno, but in the 14 games since the Save Mart Center opened the Aztecs are 10-4.		
<u>F.21</u>	*COLORADO STATE (CBSSN)	W, 77-58	» SDSU has won 10 of the last 12 meetings regardless of location; 20-4 vs. Colorado State all-time in Viejas Arena.		
F.25	*at New Mexico (CBSSN)	W, 73-71	» San Diego State is 7-3 in the 10 regular-season games between the teams when the Aztecs have been nationally ranked, all since the 2010-11 season.		
<u>F.28</u>	*at Boise State (CBSSN)	L, 60-66	» SDSU is 4-7 all-time in Boise and have only come away with a win at ExtraMile Arena once in its last six visits.		
M.4	*WYOMING (CBSSN)	W, 67-50	» San Diego State closed the regular season against Wyoming for the first time in the MW era & is 31-11 vs. the Cowboys in San Diego.		
Mounta	iin West Championship (Thom				
M.9	[8] Colorado State (QF) (CBSSN)	W, 64-61	» San Diego State has won 16 straight conference tournament openers, which is the fourth-longest streak in the nation.		
M.10	[5] San Jose State (SF) (CBSSN)	W, 64-49	» SDSU is 41-17 all-time at the MW Championship, representing the best overall record in the event in league history.		
M.11	[3] Utah State (CH) (CBS)	W, 62-57	» San Diego State earned its MW-record 7th tournament championship having won tourney titles in 2002, 2006, 2010, 2011, 2018, 2021 and 2023.		
NCAA T	ournament - First and Second				
M.16	[12] College of Charlesron (truTV)	W, 63-57	» San Diego State has played College of Charleston twice on a neutral site, and won both 72-52 in the 2013 Wooden Legacy and in the NCAA Tournament		
<u>M.18</u>	[13] Furman (CBS)	W, 75-52	» San Diego State is 1-0 against Furman, a member of the Southern Conference, and is 3-0 all-time against opponents from the league.		
	ournament - Regional Semifin				
M.24	[1] Alabama (TBS)	W, 71-64	» San Diego State, in defeating Alabama, advances to its first Elite 8 and wins its first game (1-4) against the No. 1-ranked team in the nation.		
M.26	[6] Creighton (CBS)	2:20 p.m. ET	» SDSU is 2-1 vs. the Bluejays on a neutral court, but lost its last matchup, 69-72, in the 1st round of the 2022 NCAA Tourney in Fort Worth.		

^ - Maui Jim Maui Invitational, Lahaina Civic Center, Lahaina, Maui; # - Jerry Colangelo Classic, Footprint Center, Phoenix, Ariz.; * - Mountain West game. All times local to the site.

averaged 12.3 points and 3.0 rebounds, was named the tournament MVP. Jaedon LeDee, who reached double figure-scoring in two of three games and averaged 6.0 rebounds earned inclusion on the all-tournament team. The Aztecs and Aggies have played each other in four of the last five championship games and have a 2-2 split in those contests. Boise State was the interloper in last year's title matchup against San Diego State. Amazingly, SDSU has made the tournament title game in nine of the last 10 years and in 13 of the last 15 seasons (2009, 2010, 2011, 2012, 2014, 2015, 2016, 2018, 2019, 2020, 2021, 2022 & 2023).

- Of the programs to have advanced to the Elite 8, San Diego State has traveled 4,482.7 miles (First & Second Round and the Sweet 16 &
 Elite 8), which is more than 1,500 miles further than any other program to reach this point in the event (Miami is second at 2,892.6 miles).
 Creighton will have traveled the shortest distance going 1,231.9 miles to its first and second round games in Denver, Colo. and now to its two games Louisville, Ky.
- Since the start of the 2010-11 season, no program in the state of California has more 30-win seasons than San Diego State's four (2010-11, 2013-14, 2019-20 & 2022-23). UCLA has done it twice (2016-17 & 2022-23) and Saint Mary's once (2016-17).
- San Diego State continues to boast an impressive NCAA metric profile. The Aztecs are 14th in the NET, 14th in KenPom, 15th in BPI, 15th in Sagarin Rating, sixth in KPI and 10th in T-Rank.
- Senior guard Matt Bradley became just the fifth player since at least the start of the 1996-97 season to score 1,000 points for two college
 programs. He scored 1,289 in three years at California and has totaled 1,002 in two seasons at San Diego State.
- SDSU head coach Brian Dutcher is in his sixth season as San Diego State's head coach and his 24th season on the Aztec sidelines. In his
 five-plus seasons as head coach, he has led the Aztecs to five conference titles, a 149-46 (76.4 percent) overall record and has already been
 named the national coach of the year and twice named Mountain West Conference Coach of the Year. Among first time head coaches who
 started in the 2017-18 season, Dutcher's 149 wins are the most in the nation.

MEDIA RELATIONS

MEDIA RELATIONS OFFICE

Fowler Athletics Center 5302 55th Street, Suite 3014 San Diego, CA 92182 Office: 619.594.5547 Fax: 619.582.6541

RICHARD STERN

Assistant Athletic Director - Media Relations

Coaching Staff & Student-Athlete Interviews E-Mail: rstern@sdsu.edu Office: 619.594.5548 Cell: 408.318.8111

JENNA MEYER Media Relations Coordinator

E-Mail: jameyer@sdsu.edu Office: 619.594.5547

SERIES VS. CREIGHTON

Series: Creighton leads, 5-3

Home: 1-1, Away: 0-3, Neutral: 2-1

nome: 1-1, Away: 0-3, Neutral: 2-1							
Home (Viejas Arena)1-1 (0-1)							
ha)0-3 (0-0)							
2-1							
0-0							
1-0							
tied, 2-2							
<u>1-1</u>							
Score							
L 33-47							
L 33-4/ L 68-73							
L 68-73							
L 68-73 (PG) W 73-68							
L 68-73 (PG) W 73-68 L 61-79							
L 68-73 (PG) W 73-68 L 61-79 (VA) L 83-85							

d - day; PG - Peterson Gym, VA - Viejas Arena; SF - Semifinal; 1R - First Round; WL - Wooden Legacy; LV - Continental Tire Las Vegas Invitational; + - NCAA Tournament; AP/USA Today Polls - National rankina at aame time.

SERIES HISTORY VS. BIG EAST

vs. CURRENT MEMBERSHIP

vs. Big East Conference: 6-16 (H: 1-6, A: 0-8, N: 5-2) Streak: L1 (last: M.17.22 vs. Creighton)

	W	L
Butler		
Creighton	3	5
DePaul	0	2
Georgetown	1	1
Marquette	1	3
Providence	0	2
Seton Hall		
St. John's		
Villanova	0	3
Xavier	1	0
TOTAL	6	16

AZTECS IN THE SOUTH REGION

Below is a look at the seven previous games San Diego State has played in the South Region.

SDSU vs. Opponent

Date	and Seeds	Location	Result
M.22.13	7 vs. 10 Oklahoma	Philadelphia, Pa.	W, 70-55
M.24.13	7 vs. 15 FGCU	Philadelphia, Pa.	L, 71-81
M.20.15	8 vs. 9 St. John's	Charlotte, N.C.	W, 76-64
M.22.15	8 vs. 1 Duke	Charlotte, N.C.	L, 49-68
M.16.23	5 vs. 12 Charleston	Orlando, Fla.	W, 63-57
M.18.23	5 vs. 13 Furman	Orlando, Fla.	W, 75-52
M.24.23	5 vs. 1 Alabama	Louisville, Ky.	W, 71-64

BROTHER VS. BROTHER

When the Aztecs take the floor against Creighton, SDSU senior guard Adam Seiko will be playing in a game against his younger brother Blueiay sophomore forward Arthur Kaluma.

The last time the brothers were on the same court was in the first round of the 2022 NCAA Tournament at Dickies Arena in Fort Worth, Texas. Creighton overcame an eight-point deficit in the final 2:28 to send the game to overtime, and then won it 72-69 in the extra period.

The previous summer the pair teamed up and competed on the Ugandan National Team in AfroBasket 2021. In 5 games, all as a starter, Seiko averaged 13.0 points (.488 FG%, .469 3FG% & 1.000 FT%), 3.4 rebounds, 2.5 assists & 1.2 steals. Kaluma, who also started all five games in the event, averaged 13.2 points per game.

QUICK HITS - 2023 NCAA TOURNAMENT

- This is the first time San Diego State has been a No. 5-seed, and is the third highest seed the program has achieved in school history (No. 2 in 2011 and No. 4 in 2014).
- This is the third consecutive year the Aztecs have started the tournament as a higher seed than its opposition.
- San Diego State has played a No. 1-seed three times (vs. Arizona in the Sweet 16 in Anaheim, Calif., on March 27, 2014, vs. Duke in
 the third round at Charlotte, N.C. on March 22, 2015 and vs. Alabama in the Sweet 16 in Louisville, Ky, on March 24, 2023).
- Against Alabama, SDSU earned its first Sweet 16 win, its first win over a No. 1-seed and its first victory against the No. 1-ranked team
 in the country.
- San Diego State held its first two opponents to each program's season-low in scoring.
- The Aziecs shot 43.2 percent (79-of-183) in its first three contests and held its opponents to 32.2 percent (57-of-177) from the field.
 SDSU limited Charleston, Furman and Alabama to a combined 18.2 percent (14-of-77) from the bonus distance.
- San Diego State's bench outscored its opponent's bench 79-to-35. (+44 points)
- San Diego State outscored its opponents 48-to-31 in second chance points. (+17 points)
- SDSU outscored its opponents 106-to-82 in the paint. (+24 points)
- San Diego State has 40 assists on 79 made baskets.
- The Aztecs outrebounded its first three opponents 129-to-110. (+19 rebounds)

FROM SWEET TO ELITE

With its 71-64 victory over No. 1-ranked and No. 1-seeded Alabama, San Diego State crossed off two firsts for the program.

- The Aztecs advanced to the Elite 8 for the first time in program history after losses in the Sweet 16 in its two previous appearances: vs. No. 3-seed Connecticut (67-74 in Anaheim, Calif. in 2011) and vs. No. 1-seed Arizona (64-70 in Anaheim, Calif., in 2014).
- SDSU has defeated the No. 1-ranked team in the nation for the first time in program history. San Diego State entered the game with an 0-4 record against top-ranked teams. Its most recent game came vs. No.1 Duke (64-90) at the 2018 Maui Invitational.

THE SOUTH REGION & THE CITY OF LOUISVILLE

San Diego State is competing in the South Region for the third time in program history and the first time since the 2015 tournament. The region has delivered positive results for the Scarlet and Black with a 5-2 mark.

San Diego State first played in the South Region in 2013 as a 7-seed against 10-seed Oklahoma at the Wells Fargo Center in Philadelphia, Pa., and defeated the Sooners 70-55 in its opening game. In its second game, The Aztecs were upset by 15-seed Florida Gulf Coast 71-81.

SDSU returned to the region two years later, in 2015, as an 8-seed at Charlotte, N.C.'s Time Warner Cable Arena and beat 9-seed St. John's, 76-64 for the right to face 1-seed Duke in the next round. The Aztecs fell to that year's eventual national champions 49-68.

Last weekend, San Diego State defeated the College of Charleston 63-57 to climb above the .500 mark all-time in the region and followed that up with a 75-52 dismantling of Furman in the second round to advance to the Sweet 16 for the first time since 2014.

This weekend is the Aztecs' first foray to the city of Louisville for a regular season or NCAA tournament game and so far the results are VERY positive.

MATT BRADLEY IN ELITE COMPANY IN TWO RECORD BOOKS

With senior guard Matt Bradley's six points vs. Alabama, he became one of two players who competed in the 2022-23 season to have scored 1,000-plus points at two different institutions.

- Bradley reached the 1,000-point milestone as an Aztec and became the second active player, and only one still competing, to have scored 1,000 points with two different programs.
- Bradley totaled 1,289 points in three years at California (2018-19, 2019-20 & 2020-21).
- Bradley has scored 1,002 points in the past two seasons at San Diego State (2021-22 & 2022-23).
- He joined Penn State's Jalen Pickett (1,139 points at Siena & 1,078 at Penn State) as the only players who competed in 2022-23 to have reached four digits in points at two schools.
- Since at least the start of the 1996-97 campaign, only five players in Division I have scored at least 1,000 points with two programs: Gary Neal (1,041 at La Salle 2002-03 to 2003-04 and 1,254 at Towson 2005-06 to 2006-07), Juan'ya Green (1,131 at Niagara 2011-12 to 2012-13 and 1,186 at Hofstra 2014-15 to 2015-16), Andrew Rowsey (1,244 at UNC Asheville 2013-14 to 2014-15 and 1,087 at Marquette 2016-17 to 2017-18) and the aforementioned Jalen Pickett and now Bradley.

LOGGING THE MILES

The road to the Final Four is long, but the Aztecs road to the Elite 8 is longer than any other program still in the event. Below are the teams, where they have and will play and the total miles traveled to get there.

•	San Diego State (Amway Center - Orlando, Fla. and KFC Yum! Center - Louisville, Ky.)	4,482./ mi.
•	Miami (MVP Arena - Albany, N.Y. and T-Mobile Center - Kansas City, Mo.)	2,892.6 mi.
•	Connecticut (MVP Arena - Albany, N.Y. and T-Mobile Arena - Las Vegas, Nev.)	2,782.5 mi.
•	Kansas State (Greensboro Coliseum - Greensboro, N.C. and Madison Square Garden - New York, NY)	2,427.7 mi.
•	Florida Atlantic (Nationwide Arena - Columbus, Ohio and Madison Square Garden - New York, NY)	2,350.5 mi.
•	Gonzaga (Ball Arena - Denver, Colo. and T-Mobile Arena - Las Vegas, Nev.)	2,134.3 mi.
•	Texas (Wells Fargo Arena - Des Moines, Iowa and T-Mobile Center - Kansas City, Mo.)	1,659.3 mi.
•	Creighton (Ball Arena - Denver, Colo. and KFC Yum! Center - Louisville, Ky.)	1,231.9 mi.

IT STARTS WITH DEFENSE

The Aztecs' calling card is defense. Entering its Elite 8 game vs. Creighton...

- San Diego State is No. 4 in adjusted defensive efficiency according to KenPom.
- San Diego State is No. 3 in 3-point percentage defense according to KenPom and held Alabama to 11.1 percent (3-of-27).
- San Diego State is No. 20 in effective field goal percentage defense according to KenPom.
- San Diego State is No. 39 in block percentage according to KenPom.
- San Diego State is No. 77 in steal percentage according to KenPom.
- San Diego State's .408 field goal percentage defense is No. 36 in the nation and it has held each of its last seven opponents to under 40.0 percent shooting from the floor.
- San Diego State has held its opponents to 60 or fewer points 15 times this season.
- San Diego State ranks 39th according to KenPom in blocked shot percentage and has had at least four blocks in 21 games.
- San Diego State's 144 total blocked shots are 65th in the nation.

SERIES HISTORY VS. CREIGHTON

- This is the ninth meeting between San Diego State and Creighton with the Bluejays owning a 5-3 advantage in the series.
- The Aztecs have won two of the last three meetings in the series, each played on neutral courts. SDSU defeated then No. 20 Creighton, 86-80, in the semifinals of the Wooden Legacy on Nov. 29, 2013 and, 83-52, in the semifinals of the Continental Tire Las Vegas Invitational on Nov. 28, 2019, but dropped the most recent encounter, 72-69 in overtime on March 17, 2022 at Dickies Arena in the first round of the 2022 NCAA Tournament.
- The first meeting, a 47-33 Creighton win in Omaha, came on Dec. 16, 1948. The teams didn't play again until 22 years later in 1970 (Dec. 23), which began a stretch of three games in just over three years with two going to the Bluejays (73-68 on Dec. 23, 1970 and 79-61 on Jan. 3, 1974 both in Omaha) and one going to the Aztecs (Jan. 18, 1973 in San Diego) in Peterson Gym.
- Brian Dutcher has been on the Aztec sideline for the last four meetings where SDSU and Creighton have split, 2-2.
- Five of the eight meetings have been decided by six or less points.
- All-time series meetings against Creighton can be found in the column on page four.
- Career stats of current San Diego State student-athletes against the Bluejays are below.

<u>Player</u>	Record	GP	GS	MinAvg.	FG-A	Pct.	3FG-A	Pct.	FT-A	Pct.	OR	DR	TR	RPG	Ast.	T0	Blk.	Stl.	Pts.	PPG
Matt Bradley	0-1	1	1	36-36.0	6-19	.316	0-5	.000	4-7	.571	4	4	8	8.0	3	4	1	0	16	16.0
Aguek Arop	1-1	2	0	43-21.5	6-12	.500	0-2	.000	1-2	.500	4	3	7	3.5	3	2	1	4	13	6.5
Adam Seiko	1-1	2	0	41-20.5	3-7	.429	2-5	.400	0-0	.000	0	4	4	2.0	0	2	0	1	8	4.0
Jaedon LeDee	1-0	1	0	5-5.0	2-2	1.000	0-0	.000	0-0	.000	2	1	3	3.0	0	2	0	0	4	4.0
Keshad Johnsor	ı 1-1	2	1	30-15.0	3-6	.500	0-2	.000	0-0	.000	3	2	5	2.5	3	2	1	1	6	3.0
Lamont Butler	0-1	1	1	17-17.0	1-2	.500	1-2	.500	0-0	.000	1	5	6	6.0	2	2	0	0	3	3.0
Nathan Mensah	1-1	2	2	31-15.5	1-3	.333	0-0	.000	1-2	.500	1	7	8	4.0	0	3	4	2	3	1.5

LAST TIME VS. CREIGHTON

[9] Creighton 72, [8] San Diego State 69

March 17, 2022 | NCAA Tournament First Round | Dickies Arena | Fort Worth, Texas | Attn: 10,560

FORT WORTH, Texas - Trey Alexander converted a go-ahead, three-point play late in overtime, and Creighton rallied for a 72-69 victory over San Diego State in an NCAA Tournament opener Thursday night.

The Blueiays hadn't led since the first five minutes of the game when Alexander, who also had the tying bucket late in regulation, drove right and was fouled on the layup. The free throw put Creighton ahead 71-69 with 1:08 remaining.

Down by two, the Aztecs had the ball with 4.3 second left when Matt Bradley inbounded to Aguek Arop, then ran around him for the hand off. Bradley lost control of the ball before getting a shot off, and Creighton secured it with 0.8 to go.

Alexander scored 18 points, and Ryan Kalkbrenner had 16 points and 10 rebounds before leaving with an apparent left leg injury in overtime.

The ninth-seeded Bluejays (23-11) will play Saturday against the winner between Kansas, the top seed in the Midwest Region, and Texas Southern. Creighton reached the Sweet 16 last year.

Chad Baker-Mazara scored 15 of his 17 points in the first half for the Aztecs (23-9), who were in position for their first tournament win since 2015. Gus Bradley added 15.

Bradley had a chance to give San Diego State the lead on free throws with 6.4 seconds left in regulation when Alex O'Connell fouled him on a drive. Bradley missed the front end of a one-and-one, and Arthur Kaluma dribbled the length of the court before lofting an air ball from the baseline as time expired.

The Aztecs had led by at least five points since the middle of the first half when O'Connell hit just the second 3-pointer of the game for Creighton to get the Bluejays within four just inside the two-minute mark.

After a steal led to a layup from Kalkbrenner, Creighton forced another turnover before getting two shots blocked at the other end. The Bluejays thought they had the tying basket on another steal after the second block, but an official ruled San Diego State called timeout. That ruling was reversed on replay, and Alexander hit the tying layup with 11 seconds to go.

Kalkbrenner went down and grimaced after posting up Arop as they made contact with each other early in overtime. The 7-foot-1 sophomore got up, tried to take a couple of steps and went back down, holding his left knee. After several minutes, Kalkbrenner was helped off the floor without putting weight on his left leg.

Baker-Mazara had a bucket and a three-point play during a 7-2 run that gave the Aztecs their first double-digit lead in the first half, then converted a four-point play to get the margin back to double digits at 27-15.

BIG PICTURI

<u>Creighton:</u> The Blue Jays missed their first 10 3-point tries before Arthur Kaluma hit one to get them within five with 4:33 remaining. Creighton finished 2 of 14 from deep after coming in ranked 313th out of 350 teams beyond the arc. But O'Connell, who had 15 points, hit a big one late in regulation.

<u>San Diego State</u>: Nathan Mensah, the defensive player of the year in the Mountain West Conference, wasn't much of a factor because of foul trouble. He picked up his fourth early in the second half, then his fifth.

BEST OF THE BEST...OF THE BEST

Below is a look at the best records since the start of the 2009-10 campaign. (through the games of March 24)

Rk.	Team	W	L	Pct.
_1.	Gonzaga	425	68	.862
2.	Kansas	415	92	.819
3.	Duke	396	103	.794
4.	Kentucky	387	113	.774
5.	San Diego State	362	115	.759
6.	Saint Mary's	355	113	.759
_7.	Arizona	363	120	.752
8.	Wichita State	351	118	.748
9.	Belmont	342	117	.745
10.	Villanova	359	123	.745

BEST HOME RECORDS

Below is a look at the best home records in the nation since the start of the 2009-10 campaign. (through the end of the regular season)

Rk.	Team	W	L	Pct.
1.	Kansas	222	13	.945
2.	Gonzaga	207	14	.937
_ 3.	Kentucky	220	21	.913
4.	Belmont	172	17	.910
5.	Duke	209	21	.909
6.	South Dakota State	170	19	.899
7.	San Diego State	199	25	.888
8.	Arizona	207	29	.877
9.	Murray State	182	26	.875
10.	Stephen F. Austin	186	27	.873

BEST ROAD RECORDS

Below is a look at the best road records in the nation since the start of the 2009-10 campaign. (through the end of the regular season)

Rk.	Team	W	L	Pct.
1.	Gonzaga	112	25	.818
2.	Wichita State	108	46	.701
3.	Saint Mary's	97	44	.688
4.	Kansas	98	50	.662
5.	San Diego State	101	59	.631
6.	Vermont	136	80	.630
_7.	Villanova	106	63	.627
8.	Belmont	135	81	.625
9.	VCU	100	61	.621
10.	Arizona	91	59	.607

BEST ROAD & NEUTRAL RECORDS

Below is a look at the best road and neutral records in the nation since the start of the 2009-10 campaign. (through the games of March 24)

Rk.	Team	W	L	Pct.
1.	Gonzaga	218	54	.801
2.	Kansas	193	79	.710
3.	Duke	187	82	.695
4.	Villanova	184	93	.664
5.	Wichita State	158	83	.656
6.	Kentucky	167	92	.645
7.	San Diego State	163	90	.644
8.	Saint Mary's	142	82	.634
9.	Arizona	156	91	.632
10.	Virginia	148	87	.630

STAY CONNECTED

- Athletics Website: goaztecs.com
- Twitter:@GoAztecs / @Aztec MBB
- Facebook: facebook.com/goaztecs / AztecMBB
- Instagram: @goaztecs / aztec mbb
- YouTube: voutube.com/gogztecscom

AZTECS VS. MOUNTAIN WEST

vs. CURRENT MEMBERSHIP

Record: 429-312 (H: 248-91, A: 142-200, N: 39-21)

Streak: W4 (last: M.11.23 vs. Utah State)

,	Overall	Home	Away	Neu.	Strk
	W-L	W-L	W-L	W-L	
Air Force	64-24	35-6	24-17	5-1	W8
Boise State	18-11	10-3	4-7	4-1	<u>L1</u>
Colorado State	51-43	30-14	15-27	6-2	W4
Fresno State	70-56	41-20	26-33	3-3	W8
Nevada	25-7	13-1	7-6	5-0	Ll
New Mexico	44-49	28-14	13-30	3-5	W1
San Jose State	47-35	32-8	13-26	2-1	W11
UNLV	42-37	19-13	22-22	1-2	W5
Utah State	18-9	9-1	5-5	4-3	W4
Wyoming	50-41	31-11	13-27	6-3	W10
TÓTAL	429-312	248-91	142-200	39-21	

2022-23 MW STANDINGS (through March 24)

	Co	nferen	ice	Overall			
	W	L	Pct.	W	L	Pct	
San Diego St. (18/18)	15	3	.833	30	6	.833	
Boise State	13	5	.722	24	10	.706	
Utah State (rv/rv)	13	5	.722	26	9	.743	
Nevada	12	6	.667	22	- 11	.667	
San Jose State	10	8	.556	21	14	.600	
New Mexico	8	10	.444	22	12	.647	
UNLV	7	11	.389	19	13	.594	
Colorado State	6	12	.333	15	18	.455	
Fresno State	6	12	.333	11	20	.355	
Air Force	5	13	.278	14	18	.438	
Wyoming	4	14	.222	9	22	.209	

2022-23 MW PLAYERS OF THE WEEK

Date	Player
Nov. 14	Darrion Trammell, Sr., G, San Diego State
	(Freshman) Darrion Williams, F, Nevada
Nov. 21	Ed Harkless, Sr., G, UNLV
	(Freshman) Darrion Williams, F, Nevada
Nov. 28	Maurice Udeze, Sr., F, New Mexico
	(Freshman) Corbin Green, F, Air Force
Dec. 5	Max Rice, Sr., G, Boise State
-	(Freshman) Donavan Dent, G, New Mexico
Dec. 12	Noah Reynolds, So., G, Wyoming
	(Freshman) Rytis Petraitis, F, Air Force
Dec. 19	Isiah Stevens, Sr., G, Colorado State
	(Freshman) Rytis Petraitis, F, Air Force
Dec. 26	Will Baker, Jr., C, Nevada
	(Freshman) Rytis Petraitis, F, Air Force
Jan. 2	Matt Bradley, Sr., G, San Diego State
	(Freshman) Rytis Petraitis, F, Air Force
Jan. 9	Ed Harkless, Sr., G, UNLV
	(Freshman) Nick Davidson, F, Nevada
Jan. 16	Jaelen House, Sr., G, New Mexico
	(Freshman) Marcell McCreary, F, Air Force
Jan. 23	Jamal Mashburn Jr., Jr., G, New Mexico
	(Freshman) Rytis Petraitis, F, Air Force
Jan. 30	Ed Harkless, Sr., G, UNLV
	(Freshman) Darrion Williams, F, Nevada
Feb. 6	Jarod Lucas, Sr., G, Nevada
	(Freshman) Nate Barnhart, F, Wyoming
Feb. 13	Matt Bradley, Sr., G, San Diego State
	(Freshman) Darrion Williams, F, Nevada
Feb. 20	Max Shulga, Jr., G, Utah State
	(Freshman) Rytis Petraitis, F, Air Force Feb. 20
Feb. 27	Omari Moore, Sr., G, San Jose State
	(Freshman) Darrion Williams, F, Nevada
March 5	Steven Ashworth, Jr., G, Utah State
	(Freshman) Darrion Williams, F, Nevada

THE AWARDS

- Senior guard Matt Bradley earned first-team all-conference honors in voting by the league's coaches and media that regularly cover
 the Mountain West. Bradley averaged 13.0 points, 3.9 rebounds and 2.2 assists per game for the season and led the Aztecs in the regular
 season in points (390), points per game (13.0), field goal (138), field goal attempts (335), and 3-point field goal attempts (129). He was
 second in 3-point field goals (48). free throws (66) and free throw attempts (83), as well as third in assists (66) and fourth in steals (22).
- Senior forward Nathan Mensah earned his second straight Mountain West Conference Defensive Player of the Year honor from the
 coaches. In addition, he was named an all-defensive team member in both the coaches and media polls and was a third-team and honorable mention all-league designee from the coaches and media, respectively. Mensah finished the regular season the No. 2 shot blocker, No.
 6 shot blocker and No. 10 rebounder in the league. He has 221 blocks in his career, second in program history and is the No. 10-ranked
 active shot blocker in Division I.
- Junior guard Lamont Butler earned inclusion on the All-Defensive Team and was a third-team all-league honors as voted on by the conference's coaches. He finished the regular season fourth, 11th and 12th in the league in steals, averaging 1.63 per game, assists-to-turnover ratio at 1.61:1, and 3.27 assists, respectively.
- Senior guard Darrion Trammell and senior forward Aguek Arop, garnered honorable mention all-league honors from the media. Trammell, in his first season as an Aztec, paced the team in assists (63) in conference games, was second in steals (19), and tied for third on the team in scoring (7.8 ppg). In Mountain West Conference games, he ranked No. 4 in assist-to-turnover ratio and No. 10 in assists. Arop was the team's top field goal percentage shooter in Mountain West games (.605), No. 2 in blocks (13), and shot 80.0 percent from the line. What doesn't show up for Arop in any box score or stat sheet is all the little things he does that help the Aztecs win game...diving on the floor for loose balls, keeping plays alive on the glass, and being one of the team's most physical defenders.

MOUNTAIN WEST TOURNAMENT TITLE AND THE ACCOMPANYING HARDWARE

- San Diego State won its seventh Mountain West tournament title in school history, extending its own Mountain West record. New Mexico
 has the second-most tournament titles with four.
- The Aztecs are now 7-8 all-time in the championship game of the Mountain West tournament and a record 42-17 overall in the tournament.
- San Diego State and Utah State have met in the championship in four of the last five years, with both teams claiming two titles.
- San Diego State's defense held Utah State to a season-low 57 points and 4-of-24 from 3-point range. In the tournament, SDSU held its
 opponents to 55.7 points per game.
- San Diego State fulfilled the expectations that were put on it when it was picked to win the league in the coaches and media preseason poll.
 The Aztecs won the regular season title by two games, its record extending ninth regular season crown, entered the 2023 Mountain West Tournament as the No. 1 seed and swept its way to its record seventh tournament title.
- Senior Matt Bradley, by a vote of the media who regularly cover the league, was named tournament MVP and earned inclusion on the
 all-tournament team after averaging a team-high 12.3 points on 40.6 percent shooting (13-of-32) from the field, including 44.4 percent
 (4-of-9) from the bonus distance and knocked down 7-of-8 attempts (87.5 percent) from the charity stripe. In addition, the San Bernardino, Calif., native added nine rebounds, three assists and a steal.
- Senior Jaedon LeDee earned all-tournament team designation. The Houston native averaged 8.3 points on 8-of-16 shooting (.500) from the field, averaged 6.0 rebounds (10 of his 18 total rebounds were on the offensive glass) and he added five assists, three blocks and a steal.

HOW WE WIN

- Once again this season, San Diego State is trending as one of the nation's best in defense. After the games of March 24, according to KenPom, the Aztecs are No. 3 in 3-point percentage defense (28.1), No. 20 in effective field goal percentage (46.4), and No. 4 in adjusted defensive efficiency (90.2).
- San Diego State is 75-4 (.949) since March 15, 2019 when it scores at least 60 but less than 70 points.
- San Diego State has won 41 consecutive games when shooting 50 percent or better from the field.
- San Diego State is 90-7 (.928) in its last 97 games & has won 15 straight when it limits its opponent to 60 points or less.
- San Diego State is 306-39 (.887) in its last 345 when it holds the opposition to 40 percent or less shooting.
- San Diego State is 77-4 (.951) the last 81 times it has outrebounded its opponent.
- San Diego State has won 20 straight games when it attempts more free throws than its opponent.
- San Diego State is 10-2 this season and 31-6 in his career when Adam Seiko hits multiple 3-pointers in a game.
- San Diego State is 21-3 in Keshad Johnson's career when he scores 10 or more points.
- San Diego State is 16-2 in Nathan Mensah's career when he reaches double figures in rebounds.

SAN DIEGO STATE'S RESUME

Below is a look at some highlights from San Diego State's NCAA tournament resume (through the games of March 24).

- The Aztecs have impressive metrics, including 14th in the NET, 14th in KenPom, 10th in T-Rank, 15th in Sagarin Rating, and sixth in KPI.
- San Diego State, at the end of the regular season, had played the 11th toughest schedule in the nation based on its opponent's NET ranking.
- San Diego State is playing its best basketball of the season. The Aztecs are 17-2 in their last 19 games with just six-point and nine-point road losses at NET No. 29 Boise State and at NET No. 37 Nevada, respectively.
- In its last three of four games, San Diego State has held its opponents to their season low in points.
- San Diego State has an 14-6 record in Quad 1 and Quad 2 games this year and has won five of its last six Quad I games.
- San Diego State has quality wins, including a 7-point win over No. 2 Alabama (71-64) in the Sweet 16, a 20-point win over No. 29 Boise State (72-52), a 9-point win over No. 37 Nevada (74-65), a 10-point home win over No. 18 Utah State (85-75), a 63-61 win at Utah State and a 62-57 win over the Aggies at the Mountain West championship game, a two-point win at No. 54 New Mexico (73-71), an 11-point neutral court win over No. 52 Ohio State (88-77), a pair of wins over No. 91 UNLY 9-points (76-67 in Las Vegas and an 11-point (82-71) in San Diego, a 7-point win over No. 85 Brigham Young (82-75) and a 6-point victory over No. 51 Charleston in round one of the NCAA tournament
- San Diego State enters the Elite 8 with a 23-1 record against Quad 2 (8-1), Quad 3 (13-0) and Quad 4 (2-0) games.
- San Diego State tied Arkansas for having played the fewest number of regular-season Quad 4 games, two, in the nation.
- Overall, the Aztecs are 6-5 in Q1 games, but it is worth noting that only two of those 11 games were played at home.
- San Diego State has lost only two true road games (NET No. 29 Boise State & No. 37 Nevada) and one home loss (No. 54 New Mexico).
- San Diego State has suffered three losses on a neutral floor (vs. NET No.10 Arizona, NET No. 11 Saint Mary's & NET No. 21 Arkansas).
- All of SDSU's losses have come against teams that are still or were playing in the postseason; five of the Aztecs six losses came against teams that were part of the 68-team field of the NCAA Tournament and one competed in the NIT.

OFF THE BENCH

San Diego State's bench is pacing at an elite level both nationally and among past Aztec teams.

- San Diego State's bench scoring (26.6 ppg.) ranks No. 19 in the nation through the games of March 24.
- The Aztecs bench is averaging 26.6 points per game, 3.7 more than the 22.9 of the 2020-21 team's bench, the highest since the start of the 1999-00 senson.
- SDSU's 13.4 rebounds from the bench are 1.8 more than the average of the 2015-16 reserves, the best in the Dutcher/Fisher era.
- In addition, the 2022-23 bench's, 9.3 defensive rebounds, 9.2 field goals, 4.1 offensive rebounds, 75.1 free throw percentage, and 5.4 free
 throws are all currently single-season bests for the program, since the inception of the Mountain West (1999-00).
- Its 2.9 three-pointers rank second and 2.3 steals rank third for the bench since the start of the Dutcher/Fisher era.
- The Aztec bench has outscored its opponents bench 925-to-569 (26.6-to-15.8 points per game).
- San Diego State's bench has matched or outscored its opponents bench in 31 of the team's 36 games and in those 31 games, SDSU has
 come away with 26 wins (26-5).

WHAT HAPPENS IN LAS VEGAS...IS USUALLY GOOD FOR SAN DIEGO STATE

- Since the start of the 2008-09 campaign, San Diego State has 45 victories at Thomas & Mack Center. That is the most victories by any
 school in the nation in any venue in which they have not played a home game during that span. In second place is Villanova in Madison
 Square Garden with 37 victories.
- San Diego State is 13-1 in its last 14 games at UNLV (games played at Thomas & Mack Center).

ROAD (AND NEUTRAL) WARRIORS

With San Diego State playing its 21st road/neutral contest of the season in its Elite 8 games against Creighton, here are some road and neutral site facts about SDSU:

- Since the start of the 2009-10 season, San Diego State is 101-59 (.631) record in road games is the fifth best in the nation.
- Since the start of the 2009-10 season, San Diego State is 163-90 (.644) record in road/neutral games is the seventh best in the nation.
- Since the start of the 2009-10 season, San Diego State is 73-45 (.617) in road games against the Mountain West, which leads the conference.

KEYS TO VICTORY

- San Diego State is 24-3 this season when leading at the half. (SDSU is 191-24 (.888) in the last 215)
- San Diego State is 26-2 this season when leading with five minutes to play. (SDSU is 389-15 (.963) in the last 404)
- San Diego State 20-2 this season when scoring first. (SDSU is 220-56 (.797) in the last 276)
- San Diego State is 24-2 this season when it outrebounds its opponent. (SDSU is 250-38 (.868) in the last 288)
- San Diego State is 22-1 this season when it attempts more free throws than its opponent. (SDSU is 235-33 (.877) in the last 268)
- San Diego State is 23-1 this season when it shoots a higher field goal percentage. (SDSU is 286-18 (.941) in the last 304)
- San Diego State is 17-1 this season when its opponent shoots 40% or lower. (SDSU is 305-39 (.887) in the last 344)
- San Diego State is 14-0 this season when it holds its opponent to under 60 points. (SDSU is 90-7 (.928) in the last 97)
- San Diego State is 20-3 this season when it commits fewer turnovers than its opponent. (SDSU is 147-26 (.850) in the last 173)

STREAKS ON THE LINE FOR THE AZTECS ON SUNDAY

When the Aztecs play its Elite 8 game on Sunday here are some of the streaks that are on the line for SDSU:

- 41-game win streak when shooting 50.0 percent or better.
- 26-game win streak in games in which it scores between 80-89 points.
- 20-game win streak when attempting more free throws than its opponent.
- 20-game win streak when it shoots a higher percentage than its opponent.
- 16-aame win streak when holding its opponent to shooting 40.0 percent or less.
- 12-game win streak wearing white uniforms.
- 11-game win streak when scoring first.
- 10-game win streak in games in which SDSU holds its opponent to between 50 and 59 points.
- 7-game win streak in games played on Sunday.
- 7-game win streak in games played in the month of March.
- 6-game win streak on a neutral court.

106 WINS IN LESS THAN FOUR YEARS...AND MORE

Since the start of the 2019-20 season, San Diego State, through the games of March 24, has a 106-22 record.

- The 106 victories are the eighth most in four seasons in program history and its 82.8 percent winning percentage is the best for any Aztec team over a four-year period since the start of its Division I era (1970-71).
- In the five-plus seasons Brian Dutcher has been at the helm of the program, his 149 triumphs are the fourth most in program history and
 his 76.4-win percentage (149-46), is the best of any head coach in the 102 years of San Diego State basketball and the eighth best in the
 nation in that time frame.

DUTCHER KEEPS THE BALL BOUNCING ALONG...AND BOUNCING ALONG

Brian Dutcher is on The Mesa in now his 24th season, 18 of them as the top man on San Diego State Hall of Fame Head Coach Steve Fisher's bench. In that time, he's experienced 535 victories, 16 Mountain West titles and helped the Aztecs to 16 postseason tournaments, including 10 NCAA appearances and a pair of Sweet 16 berths (2011, 2014 & 2023) and now a date in the Elite 8.

- Since his ascension to the top job, prior to the 2017-18 season, he has captured six Mountain West crowns and guided his team to the championship game in the league tournament each of his six years.
- In his inaugural campaign, in 2017-18, he was the only first-year Division I head coach to guide his team to the NCAA Tournament.
- He is the only head coach in program history to win at least 21 games in each of his first six seasons.
- His 119 wins in his first five seasons are a program record for victories in a coach's first five campaigns.
- His 149 wins to date are the most of any head coach who started at his current institution at the start of the 2017-18 season.

2022-23 PLAYER HONORS

Matt Bradley

Mountain West Tournament MVP
Mountain West All-Tournament Team

First-Team All-Mountain West

Mountain West Player of the Week (Jan. 2 & Feb. 13)

Preseason All-Mountain West

Jerry West Award Preseason Watch List

Mountain West Player of the Year

First-Team All-Mountain West

- Blue Ribbon College Yearbook

Mountain West Player of the Year

First-Team All-Mountain West

Ranked the No. 28 Best Player in the Nation

- Lindy's Sports

Darrion Trammell

Mountain West Player of the Week (Nov. 14)
Mountain West Newcomer of the Year

Third-Team All-Mountain West National All-Defensive Team

- Lindy's Sports

Nathan Mensah

Mountain West Defensive Player of the Year Mountain West All-Defensive Team Third-Team All-Mountain West

Second-Team All Mountain West

- Lindy's Sports

Jaedon LeDee

Mountain West All-Tournament Team

Mountain West Newcomer of the Year

- Blue Ribbon College Yearbook

Lamont Butler

Mountain West All-Defensive Team

Third-Team All-Mountain West

Mountain West Newcomer of the Year

- Blue Ribbon College Yearbook

Purple - denotes Mountain West postseason honors

Red - denotes in-season honors

Black - denoted preseason honors

AZTEC HISTORY ACHIEVED

Senior Nathan Mensah entered the 2022-23 season on the precipice of Aztec history and at Colorado State (1-18-23) he achieved it.

With two blocked shots he became the second player in program history to amass at least 800 points, 700 rebounds and 200 blocked shots in the course of a career.

At the start of this season, Mensah had 732 points, added 161 more in the first 23 games to surpass the 800 point plateau, and currently sits at 940 career points.

The Accra, Ghana native, has grabbed 197 rebounds during the course of the season and has eclipsed the 700-rebound milestone. He surpassed 700 boards vs. No. 14 Arizona in the Maui Invitational, and currently sits at 864 (No. 3 in program history).

At Colorado State, he swatted three shots to move past 200 blocks as an Aztec and currently sits at 224 for his career (No. 2 in program history).

Mensah joined Leonard Allen (1982-85) as the only Aztec to compile those combined numbers in their careers. Allen ranks No. 32 in points (1,019), and No. 8 in rebounds (716) and No. 2 in blocks (214).

2022-23 MW PREDICTED ORDER OF FINISH

Place	Team	Points (1st place votes)
1.	San Diego State	216 (16)
2.	Wyoming	204 (4)
3.	Boise State	166
4.	Colorado State	156
5.	New Mexico	136
6.	UNLV	110
7.	Fresno State	101
8.	Utah State	96
9.	Nevada	73
10.	San Jose State	35
11.	Air Force	27

2022-23 MW PRESEASON AWARDS

Preseason All-Conference Team

Matt Bradley, Sr., G, San Diego State

Isaiah Stevens, Sr., G, Colorado State Jamal Mashburn Jr., Jr., G, New Mexico Graham Ike, Jr., F, Wyoming Hunter Maldonado, Sr., G, Wyoming

Preseason Player of the Year

Graham Ike, Jr., F, Wyoming

Preseason Newcomer of the Year

Darrion Trammell, Sr., G, San Diego State

Preseason Freshman of the Year

Joseph Hunter, G, Fresno State

2022-23 ALL-MOUNTAIN WEST AWARDS

First Team

Tyson Degenhart, So., F, Boise State Isaiah Stevens, Sr., G, Colorado State Jamal Mashburn Jr., Jr., G, New Mexico Matt Bradley, Sr., G, San Diego State Omari Moore, Sr., G, San José State Steven Ashworth, Jr., G, Utah State

Second Team

Max Rice, Sr., G, Boise State Kenan Blackshear, Sr., G, Nevada Jarod Lucas, Sr., G, Nevada Jaelen House, Sr., G, New Mexico EJ Harkless, Sr., G, UNLV Hunter Maldonado, Sr., G, Wyoming

Third Team

Jake Heidbreder, So., G, Air Force Marcus Shaver Jr., Sr., G, Boise State Will Baker, Jr., C, Nevada Morris Udeze, Gr., F, New Mexico Lamont Butler, Jr., G, San Diego State Nathan Mensah, Sr., F, San Diego State

Defensive Team

Kenan Blackshear, Sr., G, Nevada Tré Coleman, Jr., F, Nevada Jaelen House, Sr., G, New Mexico Lamont Butler, Jr., G, San Diego State Nathan Mensah, Sr., F, San Diego State

Player of the Year: Omari Moore, Sr., G, San José State
Defensive Player of the Year: Nathan Mensah, Sr., F, San Diego State
Newcomer of the Year: Jarod Lucas, Sr., G, Nevada
Sixth Man of the Year: Dan Akin, Gr., F, Utah State
Freshman of the Year: Darrion Williams, F, Nevada
Steve Fisher Coach of the Year: Tim Miles, San José State

A LOOK BACK ON THE LAST 17 GAMES

In its last 15 games beginning against Utah State (1/25) and running through its NCAA Tournament Sweet 16 game against Alabama, the Aztecs, known for stifling defense, have shown some offensive fire.

- During the 17 games (15-2), San Diego State has won eight contests by 10 points or more.
- San Diego State has shot 43.0 percent from the field.
- San Diego State has outscored its opponents 1,161-to-1,013 (+148 points), outrebounded then 631-to-555 (+76 rebounds), had more
 assists 224-to-170 (+54 assists) and more second-chance points 217-to-164 (+53 second-chance points).
- San Diego State never trailed in eight of its last 15 victories and was never behind in the second half in 10 of those 15 wins.

SAN DIEGO STATE VS. THE MOUNTAIN WEST CONFERENCE

- San Diego State is 429-312 vs. current members of the Mountain West Conference.
- The Aztecs are 98-95 away from home against members of the Mountain West since the start of the 1999-00 season. Of those 98 victories, 50 have come by 10 or more points.
- On its home floor, the SDSU has a 152-44 (77.6 percent) record against the Mountain West in league games, has won 19 of its last 21 league games and has outscored its opponents by 13.6 points per game in those contests.
- Overall San Diego State has won 57.9 percent (429-312) of its games against the current MW teams (H: 248-91, A: 142-200, N: 39-21).

HOME COURT ADVANTAGE

San Diego State has advanced to the NCAA tournament 10 of the last 12 seasons in which a national championship has been crowned, and has an NIT national semifinalist appearance during that span as well. One reason for the success is that Viejas Arena is a very tough place for opponents. Since the start of the 2009-10 campaign, San Diego State has the seven-highest winning percentage in the country, amassing a 199-25 home record, winning 88.8 percent of its home games during that span.

In the midst of the 2022-23 season, here are a few of the categories to keep an eye on.

- In its last 235 home games, San Diego State has compiled a 209-26 mark (88.9 percent), including a 108-12 record (90.0 percent) in its last 120 home games against non-conference competition.
- Since the start of the 2002-03 season, San Diego State has a 145-30 (82.9 percent) home record against conference opponents.
- Since the start of the 2012-13 campaign, the Aztecs are 154-21 (88.0 percent) at home, including a 67-9 (88.2 percent) record in non-conference home contests during that stretch and 64-7 (90.1 percent) against non-top 25 non-conference foes.
- The Aztecs are 77-11 (87.5 percent) in their last 88 conference home games and 71-9 (88.8 percent) in their last 80 non-conference home games.

MORE HOME COOKING

- In the last 59 home games, San Diego State is 54-5, with an average scoring margin of +14.4 points in those victories. In 46 of those 59 home wins, the game was decided in the Aztecs' favor by at least nine points.
- The Aztecs current 13-game non-conference home court win streak, started on November 11, 2021, against UC Riverside, equals the sixth-longest in school history; a win streak that began on December 16, 2000 and ran to November 23, 2002.
- San Diego State is 65-6 in its last 71 home games dating back to January 1, 2019.
- The Aztecs are 47-5 in their 50 Mountain West Conference home games since January 24, 2018.
- San Diego State has never had an undefeated home season as a Division I program. The last time the Aztecs made it through the home
 portion of the schedule unscathed was 1966-67. That season, San Diego State went 16-0 at home en route to a 24-5 record. In the Division
 I era, SDSU has ended the home portion of its schedule with a single loss on nine occasions (1977-78, 2009-10, 2010-11, 2012-13, 201314, 2014-15, 2019-20, 2021-22 and 2022-23).

SWEET HOME CALIFORNIA

For the 2022-23 regular season, the Aztecs won 17-of-18 contests in the state of California. Here is how important that is:

- Since the start of the 2010-11 season, San Diego State is 217-36 (.858) in games played in the state of California.
- Since the start of the 2010-11 season, San Diego State is 185-24 (.885) in games played in Viejas Arena.
- Since the inception of the Mountain West, San Diego State is 152-44 (.774) in league games played in Viejas Arena, which includes a
 4-14 record in its first 18 league home games.

SEIKO KNOCKS DOWN SEVEN STRAIGHT THREES

Senior Adam Seiko missed the team's game at Air Force on January 21, but came to Viejas ready to go from the moment he stepped on the floor for the Aztecs game against Utah State on January 25.

- He checked into the game with 15:01 on the clock, took 1:06 to get acclimated and then erupted on the Aggies.
- He hit six straight 3-pointers in the first half (6-of-6) and then when he initially entered the game in the second half, knocked down his
 first attempt. That's a 7-of-7 start from the bonus distance.
- His seven threes equal the program record for a player coming off the bench (also: David Abramowitz, Feb. 10, 2000 vs. Utah) and was
 one off the program record for a game which has been achieved four times, most recently by Jordan Schakel dropped eight on Colorado
 State on January 4, 2021.

SEIKO THE ALL-TIME WINNER AT SAN DIEGO STATE AND IN THE MOUNTAIN WEST

Senior guard Adam Seiko has placed himself in a class of his own when it comes to winning. The Boston, Mass., native, at the end of the 2022-23 regular season, owns the Mountain West Conference record for wins in league games, with 65.

- Seiko won his 56th Mountain West game at Colorado State on January 18, which established a new career high for both San Diego State
 and the Mountain West, and finished his Mountain West career with 65 victories, which are 10 more than any other player in league and
 program history.
- San Diego State has seven of the top-10 players on the all-time league games won list.
- Current SDSU players Nathan Mensah (55 wins), Aguek Arop (54 wins) and Keshad Johnson (48 wins) are ranked T-No. 2, No. 5 and T-No.
 12 on the league's all-time win list, respectively.
- With the Aztecs' victory in its regular season finale against Wyoming, Seiko matched Jimmer Fredette for the most wins for any player who
 has competed in the Mountain West at 112 and sits at 118 following the Aztecs three victories on the way to its record seventh Mountain
 West Tournament crown and its wins over Charleston, Furman and Alabama in its games of the 2023 NCAA Tournament.

MENSAH SWATS HIS WAY TO HISTORY

Senior forward Nathan Mensah, the two-time reigning Mountain West Defensive Player of the Year, cemented his place in Aztec history in SDSU's 82-76 overtime victory on Jan. 18, 2023, at Colorado State.

- The Accra, Ghana native reached 200 blocked shots for his career, achieving the final milestone of a three-part record. He became the
 second Aztec in the 102 years of the program to score at least 800 points, grab at least 700 rebounds and block at least 200 shots. He
 joined Leonard Allen, who accomplished the triumvirate during his career from 1982-1985, as the only two SDSU players to reach all
 three milestones.
- Mensah enters the Aztecs regional final game with 950 career points, 881 rebounds (No. 3 on the program's career list) and 231 blocked shots (No. 2 on the program's career list).

ALL SCHEDULES AND RECORDS ARE NOT THE SAME

At the conclusion of the regular season, San Diego State, 26-6 in games against Division I opponents, had played the 10th most difficult schedule in the nation, based on its opponent's NET rank.

- Of the 363 schools that are competing at the Division I level, the Aztecs had played just two games (2-0) against Quad 4 opponents. That is
 tied with Arkansas for the fewest of any team in the nation. SDSU played 5.8 percent of its regular season schedule against Quad 4 teams.
- Of the 13 teams ahead of the Aztecs in the NET, through the games of March 12, there were two that were close to the Aztecs' two (2) Quad
 4 games: No. 2 Alabama and No. 9 Kansas which had played three (3-0).
- Houston (31-3), which was No. 1 in the NET, had feasted on Quad 4 teams with a gaudy 9-0 record. Those 9 wins accounted for 26.4
 percent of the team's Division I games (34). Florida Atlantic (29-3), No. 13 in the NET and one spot ahead of the Aztecs, tested itself in
 more than a third of its DI schedule (12-of-32), against Quad 4 teams.

So all schedules and records are not the same.

MORE ON BRADLEY

Senior Matt Bradley finished the team's game against Air Force (12/28) with a season-high 27 points on 9-of-12 shooting, including 6-of-7 from beyond the arc, 3-of-5 from the charity stripe and added three rebounds, an assist, a steal and did not turn the ball over in 31 minutes of action. He is the eighth Aztec, since at least the start of the 1996-97 season, to enjoy a game of at least 25 points without a turnover and is the first to do is since Jeremey Hemsley (2016-19) scored 30 points in 33 minutes at Nevada without a turnover on January 4, 2017. The other Aztecs to accomplish those minimums are:

- Xavier Thames (January 25, 2014, at Utah State) 31 points, zero turnovers in 39 minutes.
- Xavier Thames (January 15, 2014, vs. Fresno State) 28 points, zero turnovers in 34 minutes.
- Chase Tapley (December 22, 2012, vs. San Francisco) 33 points, zero turnovers in 35 minutes.
- Brandon Heath (January 24, 2004, vs. Colorado State) 26 points, zero turnovers in 43 minutes.
- Aerick Sanders (December 31, 2003, vs. Portland) 34 points, zero turnovers in 40 minutes.
- Evan Burns (February 24, 2003, vs. New Mexico) 31 points, zero turnovers in 34 minutes.
- Jason Richey (December 2, 1997, vs. Oregon) 25 points, zero turnovers in 38 minutes.

TO 2,000 POINTS...AND BEYOND

Senior Matt Bradley emerged from the UNLV game (12/31) the eighth active player in Division I to score 2,000 career points.

- The product of San Bernardino, Calif., enters the team's Elite 8 game with 2,291 points, No. 11 among active players, and is one of 16 current players who have reached the 2,200-point milestone.
- Among the group of 16, there are 11 players who stand 6-4 or shorter, Bradley among them. Within that group he reached the milestone
 in the second fewest field goal attempts (1,716) and overall has grabbed the most rebounds (682).
- San Diego State will play a minimum of one more game this season, if he scores at his career average (15.0 points per game) he would
 complete his college career with 2,306 points.

CALIFORNIA DREAMIN' FOR SDSU...CALIFORNIA NIGHTMARE FOR IN-STATE OPPONENTS

- Since the start of the Coach Dutcher/Fisher era (1999-2000), the Aztecs are 133-35 (.792) against 24 of the other 25 current Division I schools in California (SDSU has not played Cal Baptist), and have a winning record against all but four of those 24 opponents.
- In the last 96 home games against those same 24 opponents, and starting in 1999-2000, San Diego State is 87-11 (.888).
- In program history against the 24 schools, the Aztecs are 467-325 (.590) overall.

San Diego State opened the 2022-23 season hosting an in-state foe in Cal State Fullerton and improved to 23-10 against the Titans in the all-time series. The Aztecs won at Stanford, 74-62, to capture its first win against the Cardinal in five tries and downed UC Irvine 72-69. SDSU fell 61-68 to Saint Mary's in the Jerry Colangelo Classic at Phoenix, won 62-46 over UC San Diego, and 72-51 against San Jose State. SDSU won (45-43) at in-state Division I opponents Fresno State on February 15 at the Save Mart Center and dispatched San Jose State again, 64-49, in the Mountain West Tournament semifinal.

PLAYER TIDBITS

Senior Guard Matt Bradley

2022-23: 12.8 points, 3.8 rebounds, 2.1 assists, 40.6 FG%, 36.1 FG%, 80.2 FT%

Career: 15.0 points, 4.5 rebounds, 2.0 assists, 42.9 FG%, 39.3 3FG%, 81.5 FT%

2022-23 - Mountain West Tournament MVP, Mountain West All-Tournament Team, 1st-team Mountain West, Mountain West Player of the Week (Jan. 2 & Feb. 13)

2021-22 - 2nd-team NABC All District 17, MW Newcomer of the Year, 1st-team All-Mountain West

- No. 11 active scorer in the nation (2,291 career points).
- Averaged 12.3 points and 3.0 rebounds at the Mountain West Tournament en route to being named the tourney MVP.
- In 35 career MW games averages 17.0 points on 45.0 percent shooting, including 45.6 percent from distance w/ 4.6 rebs, & 2.6 assists.
- Is one of three active players, who began their career in 2018-19, with 2,275 career points, 680 rebounds and 300 assists (also: Taevion Kinsey of Marshall and Drew Timme of Gonzaga).
- Is utilizing the extra year of eligibility offered by the NCAA due to the COVID-19 pandemic.
- The only active player in Division I, whose first collegiate season was in 2018-19, who has at least 2,275 points, 675 rebounds and has
 shot at least .425 from both the field and at least .390 from 3-point range.
- As an Aztec, when he shoots at least .400 from the floor, overall SDSU is 32-5 and when he did it at home, SDSU was 20-0.
- In the last 28 games, he is averaging 13.2 points on 131-of-313 FG (41.9 percent), including 43-of-115 3PFG (37.4 percent), with 3.6

AZTEC COACHING STAFF

HEAD COACH

BRIAN DUTCHER

- Sixth season as head coach (149-46 record, 81-22 MW)
- 24th year at San Diego State
- 1989 NCAA Champion
- 3 NCAA title game appearances
- 19 NCAA tournament appearances
- 14-time Mountain West champion
- 2020 USA Today National Coach of the Year
- 2020 &2021 MW Coach of the Year (coaches & media)
- 2020 & 2021 NABC District 17 Coach of the Year
- 2020 USBWA District IX Coach of the Year

ASSISTANT COACH

DAVE VELASQUEZ

- 10th season as assistant coach (254-84 record, 136-42 MW)
- 21st season at San Diego State / 10th as AC
- Started as a student manager in 2002-03, then head manager, walk-on, scholarship athlete, director of player development and now AC

ASSISTANT COACH

CHRIS ACKER

- 4th season with San Diego State (106-22 record, 59-11 MW)
- 8th year as a Division I AC
- Was 92-9 in six years as HC at Citrus College in Los Angeles
- Won a state title w/Citrus College in 2008
- Played professionally both internationally and domestically

ASSISTANT COACH

JAYDEE LUSTER

- 2nd season with San Diego State (53-15 record, 28-7 MW)
- 7th as a Division I AC

ELITE LEADERS

Through his first five-plus seasons, head coach Brian Dutcher has led the Aztecs to 149 wins, the most by any SDSU coach, in that time frame, in the 101-plus seasons of basketball on The Mesa.

Since the start of the 2017-18, the first time head coaches who were hired that year that have the most victories are:

1. Brian Dutcher, San Diego State (149)

2. Bob Richey, Furman (139)

(through the games of March 24)

AP APPEARANCES (since 2010-11)

 California schools ranked by total number of appearances.

 Rk.
 Team
 No.

 1.
 San Diego State
 101

 2.
 UCLA
 86

 3.
 Saint Mary's
 52

 4.
 USC
 35

 5.
 California
 11

AZTECS IN THE TOP-100 NATIONALLY (through March 24)

TEAM RANKINGS	
Three-Point Percentage Defense (No. 3)	
Winning Percentage (No. 8)	833
Bench Points per Game (No. 19)	26.61
Blocks per Game (No. 65)	4.0
Scoring Defense (No. 24)	
Scoring Margin (No. 32)	+8.8/g
Rebound Margin (No. 37)	+4.6/g
Field Goal Percentage Defense (No. 36)	
Rebounds per Game (No. 81)	
Turnover Margin (No. 98)	1.2/q
• •	

PLAYER RANKINGS

Steals (No. 95)	<u>Lamont Butler (Guard)</u>	55
	Nathan Mensah (Forward)	
pl I au oa		//

AZTECS IN THE MOUNTAIN WEST (through March 11)

<u>IEAM KANKINGS</u>	
Scoring Offense (No. 7)	72.06/g
Scoring Defense (No. 1)	63.61/g
Scoring Margin (No. 2)	+8.45/g
Field Goal Percentage (No. 6)	444
Field Goal Percentage Defense (No. 2)	416
Three-Point Field Goals Made (No. 8)	7.18/g
Three-Point Field Goal Percentage (No. 6)	
Three-Point Field Goal Percentage Defense (No. 1)	
Free Throw Percentage (No. 7)	732
Rebounding Offense (No. 3)	35.79/g
Rebounding Defense (No. 2)	31.33/g
Rebounding Margin (No. 2)	
Offensive Rebounds per Game (No. 2)	10.73
Defensive Rebounds per Game (No. 6)	25.06
Assists (No. 6)	13.42/g
Assist-to-Turnover Ratio (No. 6)	1.14:1
Turnover Margin (No. 3)	+1.45/g
Turnover Margin (No. 3)	7.06/q
Blocked Shots (No. 5)	

PLAYER RANKINGS Matt Bradley (Guard)

	mun bruncy (Coura)	12.94/g
	Lamont Butler (Guard)	
Steals (No. 7)		1.52/g
Assist-to-Turnover Rat	tio (No. 10)	1.61:1
Assists (No. 13)		3.21/g
	Keshad Johnson (Forward)	

Rebounding (No. 19)	5.12/g
Jaedon LeDee (Forward)	
Offensive Rebounds (No. 7)	2.06/g
Free Throw Percentage (No. 12)	
Rebounding (No. 19)	
Nathan Mensah (Forward)	

Nulliuli Melisuli (roi wulu)	
Blocked Shots (No. 2)	1.55/g
Offensive Rebounds (No. 6)	2.15/a
Rebounding (No. 11)	
Adam Seiko (Guard)	
3-Point Field Goals (No. 15)	1 68/n

Darrion Trammell (Gua	<u>rd)</u>
Assist-to-Turnover Ratio (No. 3)	2.06:1
Steals (No. 10)	1.34/q
Assists (No. 12)	3.34/g

rebounds and 2.1 assists vs. 36.4 percent (32-of-88), including 31.3 percent from distance (10-of-32) in the season's first eight contests,

- With 27 points & zero turnovers against Air Force, he is the eighth Aziec since at least the start of the 1996-97 season to total at least 25
 points without suffering a turnover in a game.
- In 2021-22, was one of nine players in the nation and the second Aztec since the start of the 1996-97 season, to shoot at least 43.8 percent from the field (minimum 425 shots attempts), 40.1 percent from the bonus distance (minimum 142 shot attempts).
- One of three Aztecs to start all 32 games and played at least 30 minutes in 23 contests last year.
- One of six players in the nation to average 16.9 points and 5.4 rebounds, while shooting 43.8 percent from the floor, 40.1 percent from the bonus distance, 77.9 percent from the line in 2021-22.
- Last season was one of two players in the nation, who in a minimum of 15 home games, averaged 18.2 points while shooting at least 48.2
 percent from the floor (with a minimum of 195 shot attempts) and 46.4 percent (on a minimum of 69 3-point attempts)... and is the only
 Division I player returning in 2022-23 with those stats.
- In 2020-21 at Cal, was one of just five players in Division I to average 18.0 points per game, while shooting at least .455 from the field,
 .364 from the bonus distance, a minimum of .821 from the line, and grabbing 4.6 rebounds per game.

Senior Guard Darrion Trammell

2022-23: 9.8 points, 2.3 rebs, 3.1 assists, 36.2 FG%, 31.8 3FG%, 74.0 FT%

Career: 15.2 points, 3.2 rebounds, 4.4 assists, 39.1 FG%, 33.6 3FG%, 81.8 FT%

2022-23 - Presegson Mountain West Newcomer of the Year, MW Player of the Week (Nov. 14)

2021-22 - 1st-team NABC All District 6, 1st-team All-WAC, WAC All-Defensive Team, WAC All-Tournament Team

- Can play both point and shooting guard, score from all three levels & in 86 career games, has 64 in which he has scored at least 10 points
 and his team is 44-20 in those contests.
- Scored 19 points (6.3 avg.) with 8 rebounds (2.7 avg.) in the Mountain West Tournament (3 games).
- Versus Cal State Fullerton (11/7) became the first Aztec to shoot at least .857 (6-of-7 FG), with a minimum six made field goals, in an SDSU debut since the start of the 1996-97 season.
- Seven (7) assists vs. Boise State (2/3) is a season high.
- The only player in the MW with at least 110 assists, at least 44 steals this year, and no more than 57 turnovers.
- One of six active players in Division I, since the start of the 2020-21 campaign, who has shot at least 81.8 percent from the line with a
 minimum of 445 attempts.
- One of eight active players in the nation to score at least 1,350 points, while shooting at least 39 percent, and dishing out at least 390
 assists since the start of 2020-21.
- Tallied 44 points (14.7 ppg.) over three games at the Maui Jim Maui Invitational.
- Only active player under 5' 11" in the nation, who since the start of the 2020-21 season has at least 390 assists, 170 steals and 14 blocked shots.
- In two games in week one, averaged 19.5 pts, 2.5 rebs, 2.5 assists, 2.0 steals vs. Cal State Fullerton & Brigham Young & earned MW Player of the Week.
- One of four players in Division I who totaled at least 539 points, dished out at least 157 assists and had a 1.73:1 assist-to-turnover ratio
 and if you add his 5-10 height to the mix, he is the only player to accomplish those statistics in 2021-22.
- Left Seattle U ranked No. 2 in free throw percentage (.840), No. 2 in steals average (2.3/g), No. 3 in assists average (5.1), No. 9 in steals (123) and No. 10 in scoring average (18.7 ppg) on its career lists.
- Ranked as the 5th most productive pick and roll scorer in the nation (6.9 ppg) according to Synergy Sports.
- In the 21 games in 2021-22 in which he made a minimum of four field goals, his team was 15-6, and in the 16 games in which he shot at least 40.0 percent from the floor, the Redhawks were 11-5.
- Reached double figure scoring in 28-of-31 games averaging 17.3 ppg (No. 5 in the WAC) in his final season at Seattle U.
- Led the WAC in steals (78), assists (155) and assists per game.

Senior Forward Nathan Mensah

2022-23: 6.1 points, 5.9 rebounds, 1.6 blocks, 54.4 FG%, 50.0 3FG%, 64.0 FT%

Career: 6.6 points, 6.2 rebounds, 1.6 blocks, 54.0 FG%, 22.2 3FG%, 61.9 FT%

2022-23 - Mountain West Defensive Player of the Year, Mountain West All-Defensive Team, Third-Team All-MW 2021-22 - Mountain West Defensive Player of the Year, Mountain West All-Defensive Team, Third-Team All-MW

- Is utilizing the extra year of eligibility offered by the NCAA due to the COVID-19 pandemic.
- Has totaled 13 points, 20 rebounds and 7 blocked shots in four NCAA tournament games (all starts).
- Is the second player in program history to achieve 800 points, 700 rebounds and 200 blocked shots (also: Leonard Allen 1982-85).
- No. 10 active shot blocker in Division I (231 career blocks) & No. 2 in SDSU history.
- Only Aztec, since the start of the 1996-97 season, to shoot 100 percent with a minimum 3 FGA and grab 7 rebounds in a game. Has
 done it three times, including vs. Arizona (11/21).
- One of three active Division I players who are 6-10 or taller who have amassed at least 950 points, 880 rebounds, 230 blocks and hit
 two 3-pointers.
- Ranks No. 2 on the program's list for career blocked shots (231) trailing only Skylar Spencer who swatted 303 shots in his Aztec career (2013-16).
- Last season, he was one of five players nationally who are 6-10 or taller to block at least 71 shots and make at least one 3-pointer.
- In his last 45 games has totaled 81 blocked shots (1.8 per game).
- Has shot at least 50.0 percent in 24-of-35 games this season & for his career, when he shoots at least 40.0 percent, SDSU is 80-22.
- Has at least one block in 68 of his last 79 games, including two or more in 43 of those outings.
- In the 68 career games in which he has at least two blocks, SDSU is 54-14 and when he rejects three or more, the Aztecs are 25-4.
- Among seven double-digit scoring games in 2021-22, he established a career-high vs. UC San Diego (12/22) with 19 points.
- In eight career double doubles, averages 13.6 points on 64.6percent shooting (42-of-65) and 11.7 boards, and the Aztecs are 7-1 in those contests.
- Equaled a career-high with seven offensive boards vs. Boise State (3/12/22) in the championship game of the Mountain West tournament.
- He became the first Aztec player in at least 25 seasons to produce a game with at least 18 points, 13 rebounds and six blocked shots (vs.
 Saint Mary's on 12/22/20). He was one of just two players to do it in Division I basketball that season (also: Charles Bassey, Western Kentucky).

Junior Guard Lamont Butler

2022-23: 8.5 points, 2.7 rebounds, 3.4 assists, 1.5 steals, 40.6 FG%, 31.8 FG%, 72.3 FT%

Career: 6.8 points, 2.2 rebounds, 2.4 assists, 1.4 steals, 39.9 FG%, 31.7 3FG%, 72.0 FT%

2022-23 - Mountain West All-Defensive Team, 3rd-team All-Mountain West

2021-22 - Mountain West All-Defensive Team, Paycom Wooden Legacy All-Tournament Team

- In five career NCAA tournament games, has 30 points (6.0 ppg), 20 rebounds (4.0 rpg) and 19 assists (3.8 apg).
- A physical guard who can score from all three levels and is an elite defender.
- In his first two seasons, 55 total games, had 12 double figure scoring games, versus 12 in 36 games this season.
- Recorded career-highs in rebounds (7) and assists (7) vs. UNLV (Feb. 11, 2023)
- The team is 72-19 in games in which he has played and is 50-13 in his starts.
- His 10 assists in the first two games of 2022-23, and again in games two & three equals the best two game total in his collegiate career.
- In MW games this year, he averaged 8.6 pts. on 56-of-142 (39.4 percent) from the field, 20-of-59 (33.9 percent) from beyond the arc and 23-of-28 (82.1 percent) from the line.
- With 23 points without a turnover at Wyoming (1/7), became the sixth Aztec, since the inception of the Mountain West, to score at least 23 points without turning the ball over.
- Since the start of the Dutcher/Fisher era (1999-00) he is just the second Aztec to have four steals and a 6:1 assist-to-turnover ratio in a game (also Deandre Moore vs. Wyoming on March 1, 2001). He did it in the season opener vs. Cal State Fullerton (11/7).
- Dished out six assists without a turnover at Stanford (11/15).
- In games in which he has one or fewer turnovers San Diego State has a 38-7 record & in games in which he has started and recorded one
 or fewer turnovers. SDSU is 20-5.
- Has 14 games of three or more steals and in those contests San Diego State has an 13-1 record.
- SDSU is undefeated in the 13 games this season (13-0) in which he has shot at least 50.0 percent and for his career the Aztecs are 29-4
 when he makes at least half of his field goal attempts.
- Was the only Aztec true freshman (2020-21) to start back-to-back games since Nathan Mensah on March 15 & 16, 2019 and is just the
 third freshman in the last five seasons to start a game for SDSU (Matt Mitchell & Nathan Mensah).
- Led the team and was second in the Mountain West in steals (46) in his sophomore campaign.
- Scored a then-best 16 points (6-of-6 FG & 3-of-3 3FG) vs. Georgetown in the semifinal of the Paycom Wooden Legacy (the first SDSU
 player in 26 seasons to post a perfect night shooting from the field with at least six field goal attempts and at least three 3-point field
 goal attempts).

Junior Guard Micah Parrish

2022-23: 7.9 points, 3.6 rebounds, 0.7 assists, 39.7 FG%, 37.3 3FG%, 78.6 FT%

Career: 9.5 points, 5.0 rebounds, 1.1 assists, 1.4 steals, 45.4 FG%, 36.1 3FG%, 76.9 FT%

2021-22 - Horizon League All-Defensive Team

- Is averaging 10.7 points and 6.3 rebounds per game in the NCAA Tournament this season in 73 minutes off the bench with shooting splits
 of 41.7 pct. FG (10-of-24), 38.5 pct. 3PFG (5-of-13) and 87.5 pct. FT (7-of-8).
- A wing who can score from all three levels, plays Aztec-level defense and is an accomplished rebounder.
- Hit the game-winner against UC Irvine (11/29) when he drained a 3-pointer from the corner with 2.4 seconds left, putting the Aztecs up 71-69 to seal a 72-69 victory.
- In his last 13 games, is averaging 8.8 points, while shooting .385 from distance (19-of-52), with 4.5 rebounds.
- In 15 games as an Aztec in which he's hit multiple 3-pointers, the team is 13-2 and he is averaging 11.5 points & shooting 49.6 percent from the floor (60-of-121) and .507 (36-of-71) from beyond the arc.
- Streak of 57 consecutive starts halted vs. Cal State Fullerion (11/7) and failed to grab at least one rebound for just the second time in his collegiate career (70 games).
- Versus Troy (12/5) failed to score a point for just the third time in his college career (70 games) and the first time as an Aztec.
- In 20 games this season in which he has grabbed at least four rebounds, the Aztecs are 18-2.
- In 10 true road games this year, is averaging 8.2 pts on 44.8 percent shooting (26-of-58), including 50.0 percent from the bonus
 distance (14-of-28).
- A starter in his last 57 appearances at Oakland, including all 30 last season.
- In 2021-22, reached double figure scoring in 19 games, including three times reaching a career high 20 points at Northern Kentucky (2/4). Cleveland State (2/26) and at Wright State (3/3).
- Recorded two double doubles 10 points and 12 rebounds at West Virginia (11/9) and 15 points and 11 rebounds at Bowling Green (12/7) last season.
- Shot at least 40.0 percent in 17 contests and 50.0 percent or better in 12 games as a sophomore.
- Would have been the fourth player in the MW in 2021-22 to have scored 363 points, dished out 43 assists, and totaled 51 steals. Add in
 his 179 rebounds and he is one of two and the only one who will compete in the Mountain West in 2022-23.

Senior Forward Jaedon LeDee

2022-23: 7.9 points, 5.3 rebounds, 1.0 assists, 50.0 FG%, 75.9 FT%

Career: 5.0 points, 3.6 rebounds, 0.4 assists, 49.7 FG%, 73.5 FT%

2022-23 - Mountain West All-Tournament Team

- In three NCAA Tournament games this season, is averaging 7.3 points and 6.7 rebounds per game.
- Averaged 8.3 points, 6.0 rebounds. 1.7 assists and 1.0 block per game at the Mountain West Tournament (March 9-11), including 10 points and 8 rebounds against Colorado State in the guarterfinal game (3/9) and 13 points and 10 rebounds in the championship (3/11).
- Sat out the 2021-22 season due to NCAA transfer rules.
- Reached double figure scoring in three consecutive games (Cal State Fullerton to Stanford) for the first time in his career.
- A career 3.5 rebound per game player, in his last 26 contests is averaging 5.8 boards and set a career-high with 12 vs. UC San Diego (12/20)
- Set a career-best with 12 rebounds vs. UC San Diego (12/20) and is the second Aztec two grab at least 12 boards and score two or fewer
 points in a game since the start of the 1996-97 season (also: Josh Davis vs. Fresno State January 15, 2014, 13 rebounds, 0 points).
- In 16 home games this year is averaging 9.0 points (53.3 FG%), 5.1 rebs, 1.3 assists and SDSU is 15-1, compared to 3.0 points (45.5 FG%), 2.5 rebs & 0.3 assists & his team was 28-17 in combined home games at both Ohio State and TCU.
- One of 11 Aztecs, since the start of the Dutcher/Fisher era (1999-00), to have a game with at least 11 free throw attempts in which he shot at least .900 from the line.

SDSU AS A	A NATIO	NALLY-R	ANKED	TEAM		
Date*	AP	Pts.	CO	Rcrd.	٧	/ks.
2010-11 season	- 19 weeks		nk: 4 Find	al Rank: 6		
Oct. 28, 2010	25	158		0-0	PS	1
Nov. 15, 2010	25	162		1-0		2
Nov. 22, 2010	18	567	22	4-0		3
Nov. 29, 2010	17	594	19	6-0		4
Dec. 6, 2010	14	759	15	8-0		5
Dec. 13, 2010	11	914	10	10-0		6
Dec. 20, 2010	7	1,134	7	12-0		7
Dec. 27, 2010	7	1,157	7	14-0		8
Jan. 3, 2011	6	1,198	6	15-0		9
Jan. 10, 2011	6	1,249	6	17-0		10
Jan. 17, 2011	6 4	1,294	6 4	19-0		11
Jan. 24, 2011 Jan. 31, 2011	7	1,386 1,218	7	20-0 21-1		12 13
Feb. 7, 2011	6	1,210	6	23-1		14
Feb. 14, 2011	6	1,256	6	25-1		15
Feb. 21, 2011	6	1,327	4	27-1		16
Feb. 28, 2011	9	1,151	9	27-2		17
Mar. 7, 2011	7	1,197	6	29-2		18
Mar. 14, 2011	6	1,322	5	32-2	F	19
	-	-,	_		-	
2011-12 season	- 12 weeks	Highest Ra	nk: 13 Fii	nal Rank: 2	22	
Dec. 26, 2011	25	119		11-2		1
Jan. 2, 2012	24	196	25	12-2		2
Jan. 9, 2012	22	313	22	13-2		3
Jan. 16, 2012	16	621	16	15-2		4
Jan. 23, 2012	13	832	12	17-2		5
Jan. 30, 2012	17	566	17	18-3		6
Feb. 6, 2012	13	728	14	20-3		7
Feb. 13, 2012	13	688	15	20-4		8
Feb. 20, 2012	24	176	25	20-6		9
Feb. 27, 2012	21	304	23	22-6		10
Mar. 5, 2012	18	441	21	24-6	_	11
Mar. 12, 2012	22	223	23	26-7	F	12
2012 12	10 mades I	Uinhaa Da	ul., 1E			
2012-13 season		•		0.0	DC	12
Oct. 26, 2012 Nov. 12, 2012	20 25	463 128	20 23	0-0 0-1	PS	13 14
Nov. 12, 2012 Nov. 19, 2012	25	98	25 25	2-1		15
Nov. 17, 2012 Nov. 26, 2012	23	182	21	4-1		16
Dec. 3, 2012	17	410	15	5-1		17
Dec. 10, 2012	18	491	15	7-1		18
Dec. 17, 2012	18	493	15	8-1		19
Dec. 24, 2012	17	557	16	11-1		20
Dec. 31, 2012	19	437	17	11-2		21
Jan. 7, 2013	16	591	15	12-2		22
Jan. 14, 2013	15	704	14	14-2		23
Jan. 28, 2013	22	302	20	16-4		1
2013-14 season	- 16 weeks	Highest Ra	nk: 5 Find		3	
Dec. 2, 2013	24	150		5-1		1
Dec. 9, 2013	25	159	24	7-1		2
Dec. 16, 2013	24	176	23	7-1		3
Dec. 23, 2013	20	378	20	9-1		4
Dec. 30, 2013	21	371	19	10-1		5
Jan. 6, 2014	13	823	15	12-1		6
Jan. 13, 2014	10	1,020	11	14-1		7
Jan, 20, 2014	7	1,211	7	16-1 18-1		8 9
Jan. 27, 2014 Feb. 3, 2014	5 5	1,337 1,370	5 5	10-1 19-1		10
Feb. 10, 2014	5	1,370	5	21-1		11
Feb. 17, 2014	6	1,232	, 7	22-2		12
Feb. 24, 2014	13	886	13	23-3		13
Mar. 3, 2014	10	995	10	25-3		14
Mar. 10, 2014	8	1,143	7	27-3		15
Mar. 17, 2014	13	890	11	29-4	F	16
,	-					

^{* -} indicates date of poll. PS - preseason ranking. F - final ranking. Continued in the column on the next page.

SDSU AS A	NATION	IALLY R	ANKED	TEAM	(continu	ied)
Date*	AP	Pts.	(0	Rcrd.	V	/ks.
2014-15 season -	7 weeks H	lighest Rank	: 13			
Oct. 31, 2014	16	560	17	0-0	PS	17
Nov. 17, 2014	16	564	16	1-0		18
Nov. 24, 2014	15	736	15	3-0		19
Dec. 1, 2014	13	784	14	5-1		20
Dec. 8, 2014	18	390	16	6-2		21
Dec. 15, 2014	19	424	17	7-2		22
Feb. 23, 2015	24	117	22	22-6		1
2019-20 season -	15 weeks	Highest Rar	k: 4 Fin	al Rank: 6		
Dec. 9, 2019	25	197	24	10-0		1
Dec. 16, 2019	20	431	20	10-0		2
Dec. 23, 2019	15	763	14	12-0		3
Dec. 30, 2019	13	780	12	13-0		4
Jan. 6, 2020	7	1,130	7	15-0		5
Jan. 13, 2020	7	1,266	6	17-0		6
Jan. 20, 2020	4	1,422	4	19-0		7
Jan. 27, 2020	4	1,408	4	21-0		8
Feb. 3, 2020	4	1,447	4	23-0		9
Feb. 10, 2020	4	1,422	4	24-0		10
Feb. 17, 2020	4	1,404	4	26-0		11
Feb. 24, 2020	5	1,287	5	26-1		12
March 2, 2020	5	1,375	5	28-1		13
March 9, 2020	6	1,261	6	30-2		14
March 18, 2020	6	1,279	6	30-2	F	15
				00 2	•	.,
2020-21 season -	7 weeks H	lighest Rank	: 16			
Dec. 7, 2020	24	123		4-0		1
Dec. 14, 2020	18	455	20	5-0		2
Dec. 28, 2020			23	6-1		1
Feb. 15, 2021	25	75		15-4		1
Feb. 22, 2021	22	222	25	17-4		2
March 1, 2021	19	406	21	19-4		3
March 8, 2021	19	462	19	20-4		4
March 15, 2021	16	521	18	23-4	F	5
2022-23 season -	13 weeks	Highest Rar	k: 17			
Oct. 17, 2022	19	394	20	0-0	PS	1
Nov. 14, 2022	17	524	19	2-0		2
Nov. 21, 2022	17	601	19	4-0		3
Nov. 28, 2022	24	189	24	4-2		4
Dec. 5, 2022	22	265	22	6-2		5
Jan. 9, 2023	23	222	25	12-3		1
Jan. 30, 2023	22	170		17-4		1
Feb. 6, 2023	25	96	23	18-5		2
Feb. 13, 2023	21	271	20	20-5		3
Feb. 20, 2023	22	336	20	21-5		4
Feb. 27, 2023	18	552	19	23-5		5
March 6, 2023	20	370	20	24-6		6
March 13, 2023	18	550	18	27-6	F	7
•						

^{* -} indicates date of poll. PS - preseason ranking. F - final ranking.

- At Stanford, shot 75.0 percent (6-of-8 FG) and scored 14 points. It was the first time in his career he shot at least 75 percent on a minimum of 8 FGAs.
- In 37 career games in which he grabs at least 5 rebounds, his team has a 28-9 record and he is 17-2 as an Aztec when he does it.
- Nine of his 17 career double digit scoring games have come in 33 games as an Aztec, incl. a career-high 23 vs. Brigham Young.
- Set career-highs in points, points per game, assists, rebounds, minutes, field goals, field goal attempts and field goal percentage in 2020-21, his last season at TCU.
- Totaled five double figure scoring contests in 53 games at TCU & three in 26 games at Ohio State. Has nine in his 33 SDSU contests.
- As a junior, ranked No. 5 on the Horned Frogs in points per game (5.8) despite playing fewer minutes than any of the top-9 regular players.
- Twice, at lowa (2/9/21) & at Vest Virginia (3/4/21) equaled a career-best with 8 rebounds, among 10 games of 5+ rebounds.
- His 3.9 rebounds per game ranked No. 3 on the team & his 40 offensive boards were the second most among the Horned Frogs in 2020-21.

Senior Forward Keshad Johnson

2022-23: 7.7 points, 5.0 rebounds, 0.6 assists, 53.2 FG%, 23.1 FG%, 63.0 FT%

Career: 5.8 points, 4.0 rebounds, 0.7 assists, 51.4 FG%, 23.4 3FG%, 60.0 FT%

2021-22 - Mountain West Player of the Week (Jan. 3)

- In five career NCAA Tournament games, is averaging 6.4 points and 3.2 rebounds, shooting 44.8 percent (13-for-29) from the floor.
- The prototypical Aztec wing with strength, speed and the ability to play above and finish at the rim.
- His 85 consecutive games played for SDSU rank No. 2 on the team among active players (No. 1 Nathan Mensah, 96 games).
- In his career, when he grabs at least four (4) rebounds in a game the Aztecs are 47-10.
- Shot 50.0 percent or better from the floor in 13 of the final 14 regular season games of the 2021-22 season and in 39 of his last 54 overall (42-12).
- Finished with double figure points in eight of the last 21 games (8.3 ppg., .538 FG, .250 3FG, 5.8 rebs.).
- Has one or fewer turnovers in 89 career games and in those games San Diego State has a 72-17 record.
- In the 36 career games in which he has grabbed multiple offensive boards, SDSU is 29-7.
- Averaged 7.2 points, 4.5 rebounds & 1.0 assists in 23.8 minutes per game last year.
- Shot a career-best 88-of-159 (55.3 percent) from the field, including 6-of-33 (18.2 percent) from beyond the arc, but was 5-of-11 (54.6 percent) in the final 10 games of the 2021-22 season.
- In his junior campaign, established career-best in nearly every statistical category, including field goal percentage.
- Reached double figure scoring 10 times last season after achieving the mark twice in his first two seasons.
- Recorded his first double double (10 points & 11 rebounds) vs. UNLV (1/1/22) and collected his first MW Player of the Week honor.

Senior Guard Adam Seiko

2022-23: 6.2 points, 1.4 rebounds, 0.7 assists, 46.5 FG%, 46.1 3FG%, 78.1 FT%

Career: 4.2 points, 1.5 rebounds, 0.8 assists, 41.9 FG%, 40.2 3FG%, 75.4 FT%

- Utilizing the extra year of eligibility offered by the NCAA due to the COVID-19 pandemic.
- 65 career conference wins are the most in Mountain West history.
- 118 career wins are a program record and is the MW record...and is one of seven players in program history to earn 100-career victories.
- Has 15 points in five NCAA Tournament games (3.0 ppg), with seven coming last time out vs. No. 1/2 [1] Alabama in the Sweet 16.
- His calling card is "3 and D"... 3-pointers and defense.
- Seven 3-ptrs vs. Utah State (1/25) matches the program record for makes for a player coming off the bench.
- 151-of-196 career buckets (77.6 percent) have been from distance and 378-of-468 shots (80.8 percent) have come from beyond the
 three-point line & is one of 10 active players in Division 1 to have made at least 78.2 percent of his buckets from the bonus distance
 (minimum 150 3-pointers).
- Competed for the Ugandan National Team in AfroBasket 2021 & in 5 games, averaged 13.0 points (.488 FG%, .469 3FG% & 1.000 FT%), 3.4 rebounds. 2.5 assists & 1.2 steals.
- Made 10 consecutive 3-pointers over the course of three games (from Cal State Fullerton (12/22/21) to UC San Diego (12/28/21). In
 available information, was the only player to reach double-digit consecutive made 3-pointers in 2021-22 and the first to do it since Kyle
 Guy (Virginia) made 11 in a row in the 2018-19 season.
- Has 37 career games with multiple 3-pointers & the Aztecs are 31-6 in those games and have won 24 of the last 27.
- His 4-of-4 shooting from beyond the arc vs. Saint Mary's (12/17/22) marked the ninth time in the Dutcher/Fisher era that an SDSU player has been perfect from three-point range, minimum four attempts, in a game.
- San Diego State is 67-16 (.807) in games in which Seiko has at least one 3-pointer and is 61-14 (.813) when he shoots at least 40.0
 percent from the field
- One of four Aztecs, since 1999-00, to record multiple seasons of shooting at least 41.0 percent from both the field and beyond the 3-point line with a minimum of 25 3-point attempts (also: Al Faux, John Sharper & Jordan Schakel).
- Has at least one 3-pointer in 23-of-34 appearances this season and multiple threes in 13 of those 23 games, including a career-high 7 vs.
 Utah State (1/25).

Senior Forward Aguek Arop

2022-23: 4.5 points, 2.9 rebounds, 0.9 assists, 58.4 FG%, 25.0 3FG%, 67.9 FT%

Career: 3.7 points, 2.7 rebounds, 0.7 assists, 50.1 FG%, 19.1 3FG%, 56.1 FT%

- Is utilizing the extra year of eligibility offered by the NCAA due to the COVID-19 pandemic.
- Generally, does not practice, to limit wear and tear on his body.
- When he grabs at least one offensive rebound, the Aztecs are 69-22, and when he has two or more offensive boards, SDSU has a 37-9 record.
- Has shot .500 or better in 24-of-34 appearances this season and in 68 career games is 55-13 when he shoots at least .500 from the field.
- For his career, per 40 minutes played, averages 10.5 points, 7.7 rebounds, 2.0 assists, 1.9 steals and 1.2 blocks.
- In 73-of-131 career games, his defensive boards are fewer than or equal to his offensive rebounds.
- When he totals more offensive than defensive boards in a game (40 times), SDSU is 33-7 and in games where his offensive rebounds are
 greater than or equal his defensive numbers (73 times) SDSU is 60-13.
- Grabbed 95 offensive rebounds in 869 minutes in the last three seasons, an average of 4.4 offensive boards per 40 minutes played.
- 167 of his 358 career rebounds (46.6 percent) have come on the offensive glass.
- Does all the little things that don't end up in the box score but are needed to win games.
- Pound-for-pound the strongest player on the team who can play from the three to the five and can guard any position.
- 6-7 tall with a 7-1 wingspan.

2022	-23 SAN DIEGO	STATE .	ALPHAB	ETICAL R	OSTER					
Most R	ecent Division I Sec	ison			•		•	•		
No.	Name	Pos.	Ht.	Wt.	Yr.	Exp.	PPG	RPG	APG	Hometown (High School/Previous School)
14	Cade Alger	F	6-9	195	Jr.	SQ	0.6	0.3	0.0	Oakdale, Calif. (Ripon Christian High/Seattle U)
33	Aguek Arop	F	6-7	225	*Sr.	4L	3.5	3.3	0.5	Omaha, Neb. (Omaha South High)
4	Jared Barnett	G	6-1	155	Sr.	1L	0.5	0.3	0.1	Los Angeles, Calif. (Westchester High)
20	Matt Bradley	G	6-4	220	*Sr.	1L	16.9	5.4	2.6	San Bernardino, Calif. (Wasatch Academy (Utah)/California)
42	Triston Broughton	G	6-4	190	Jr.	SQ	0.0	0.3	0.3	Ladera Ranch, Calif. (Tesoro High)
24	Tyler Broughton	G	6-4	190	Jr.	SQ	0.0	0.8	0.2	Ladera Ranch, Calif. (Tesoro High)
5	Lamont Butler	G	6-2	195	Jr.	2L	7.3	2.1	2.1	Moreno Valley, Calif. (Riverside Poly High)
21	Miles Byrd	G	6-7	175	Fr.	HS				Stockton, Calif. (Lincoln High)
11	Demarshay Johnson	Jr. F	6-10	235	R-Fr.	HS				Oakland, Calif. (Salesian College Prep)
0	Keshad Johnson	F	6-7	225	Sr.	3L	7.2	4.5	1.0	Oakland, Calif. (San Leandro High)
10	Cam Lawin	G	6-3	175	Fr.	HS				Chicago, Ill. (Orr Academy)
13	Jaedon LeDee^	F	6-9	240	Sr.	TR	5.8	3.9	0.3	Houston, Texas (The Kincaid School/Ohio State/TCU)
31	Nathan Mensah	F	6-10	230	*Sr.	4L	7.0	6.9	0.6	Labadi, Accra, Ghana (Findlay Prep (Nev.))
3	Micah Parrish^	G/F	6-6	200	Jr.	TR	12.1	6.0	1.4	Detroit, Mich. (River Rouge High/Oakland University)
25	Elijah Saunders	F	6-8	240	Fr.	HS				Phoenix, Ariz. (Sunnyslope High)
2	Adam Seiko	G	6-3	210	*Sr.	4L	5.3	2.0	0.9	Boston, Mass. (Sierra Canyon High (Calif.))
12	Darrion Trammell	^ G	5-10	175	Sr.	TR	17.4	3.8	5.1	Marin City, Calif. (St. Ignatius High/City College of San Francisco/Seattle U)

^{^ -} Stats from the final full season at his previous Division I institution. * - utilizing the extra year of eligibility offered by the NCAA due to COVID-19. + - Will sit out the 2021-22 season due to NCAA transfer rules

2021	-22 SAN DIEGO	STATE	NUMERI	CAL ROS	TER					
Most R	ecent Division I Se	ason								
No.	Name	Pos.	Ht.	Wt.	Yr.	Exp.	PPG	RPG	APG	Hometown (High School/Previous School)
0	Keshad Johnson	F	6-7	225	Sr.	3L	7.2	4.5	1.0	Oakland, Calif. (San Leandro High)
2	Adam Seiko	G	6-3	210	*Sr.	4L	5.3	2.0	0.9	Boston, Mass. (Sierra Canyon High (Calif.))
3	Micah Parrish	G/F	6-6	200	Jr.	TR	12.1	6.0	1.4	Detroit, Mich. (River Rouge High/Oakland University)
4	Jared Barnett	G	6-1	155	Sr.	1L	0.5	0.3	0.1	Los Angeles, Calif. (Westchester High)
5	Lamont Butler	G	6-2	195	Jr.	2L	7.3	2.1	2.1	Moreno Valley, Calif. (Riverside Poly High)
10	Cam Lawin	G	6-3	175	Fr.	HS				Chicago, Ill. (Orr Academy)
11	Demarshay Johnson	Jr. F	6-10	235	R-Fr.	HS				Oakland, Calif. (Salesian College Prep)
12	Darrion Trammell	G	5-10	175	Sr.	TR	17.4	3.8	5.1	Marin City, Calif. (St. Ignatius High/City College of San Francisco/Seattle U)
13	Jaedon LeDee	F	6-9	240	Sr.	TR	5.8	3.9	0.3	Houston, Texas (The Kincaid School/Ohio State/TCU)
14	Cade Alger	F	6-9	195	Jr.	SQ	0.6	0.3	0.0	Oakdale, Calif. (Ripon Christian High/Seattle U)
20	Matt Bradley	G	6-4	220	Sr.	11	16.9	5.4	2.6	San Bernardino, Calif. (Wasatch Academy (Utah)/California)
21	Miles Byrd	G	6-7	175	Fr.	HS				Stockton, Calif. (Lincoln High)
24	Tyler Broughton	G	6-4	190	Jr.	SQ	0.0	0.8	0.2	Ladera Ranch, Calif. (Tesoro High)
25	Elijah Saunders	F	6-8	240	Fr.	HS				Phoenix, Ariz. (Sunnyslope High)
31	Nathan Mensah	F	6-10	230	*Sr.	4L	7.0	6.9	0.6	Labadi, Accra, Ghana (Findlay Prep (Nev.))
33	Aguek Arop	F	6-7	225	*Sr.	4L	3.5	3.3	0.5	Omaha, Neb. (Omaha South High)
42	Triston Broughton	G	6-4	190	Jr.	SQ	0.0	0.3	0.3	Ladera Ranch, Calif. (Tesoro High)

^{^ -} Stats from the final full season of competition at previous Division I institution

Head Coach:
Assistant Coaches:

Brian Dutcher (Minnesota, 1982), Sixth Season (24th Season Overall at SDSU)

David Velasquez (San Diego State, 2007), 10th Season (21st Season Overall at SDSU) Chris Acker (Chaminade, 2004), Fourth Season (Fourth Season Overall at SDSU) JayDee Luster (Wyoming, 2011) Second Season (Second Season Overall at SDSU) Mark Fisher (Michigan, 2001), 10th Season (21st Season Overall at SDSU) Matt Soria (San Diego State, 2002), 16th Season (23rd Season Overall at SDSU) JD Pollock (Kennesaw State, 2009), Sixth Season (Sixth Season Overall at SDSU)

Ali Tavakol (San Diego State, 2022) First Season (First Season Overall at SDSU)

Assistant to the Head Coach: Assistant A.D. - Director of Operations: Director of Player Development: Graduate Assistant:

PRONUNCIATIONS

Micah Parrish Cade Alger Triston & Tyler Broughton Jaedon LeDee Jaedon LeDee Adam **Seiko** AL-jer (like Alger Hiss) BROUGHT-in JAY-den JAY-den MIKE-uh SAY-ko **Aguek Arop** Keshad Johnson Nathan Mensah **Elijah Saunders Darrion Trammell** Nathan Mensah uh-GW-ooK uh-ROPE KEY-shawd MEN-suh MEN-suh ee-LIE-zhah SAWN-ders DAIRY-on truh-MEL

^{* -} Utilizing extra year of eligibility offered by the NCAA due to COVID-19

SDSU BROADCAST ROSTER

[5] San Diego State vs. [6] Creighton | NCAA Elite 8 | KFC Yum! Center | Louisville, Ky. | March 26, 2023



0 <u>Keshad Johnson</u>

Forward 6-7, 225, Senior - 3L Oakland, Calif. San Leandro High

PPG: **7.7** RPG: **5.0** APG: **0.6** FG%: **53.2** 3FG: **23.1** FT%: **63.0**



2 Adam Seiko

Guard 6-3, 210, Senior - 4L Boston, Mass. Sierra Canyon High (Calif.)

PPG: **6.2** RPG: **1.4** APG: **0.7** FG%: **46.5** 3FG%: **46.1** FT%: **78.1**



3 Micah Parrish

Guard 6-6, 200, Junior - TR Detroit, Mich. River Rogue High/Oakland

PPG: **7.9** RPG: **3.6** APG: **0.7** FG%: **39.7** 3FG%: **37.3** FT%: **78.6**



4 <u>Jared Barnett</u>

Guard 6-1, 155, Senior - SQ Los Angeles, Calif. Westchester High

PPG: **0.7** RPG: **0.3** APG: **0.3** FG%: **25.0** 3FG%: **50.0** FT%: -



5 Lamont Butler

Guard 6-2, 195, Junior - 2L Moreno Valley, Calif. Riverside Poly High

PPG: **8.5** RPG: **2.7** APG: **3.4** FG%: **40.6** 3FG%: **31.8** FT%: **72.3**



11 Demarshay Johnson Jr.

Forward 6-10, 235, Redshirt Freshman - HS Oakland, Calif. Salesian College Prep

PPG: **1.0** RPG: **0.6** APG: **0.1** FG%: **60.0** 3FG%: - FT%:**100.0**



12 Darrion Trammell

Guard 5-10, 175, Senior - TR Marin City, Calif. Saint Ignatius High/Seattle U

PPG: **9.8** RPG: **2.3** APG: **3.1** FG%: **36.2** 3FG%: **31.8** FT%: **74.0**



13 Jaedon LeDee

Forward 6-9, 240, Senior - TR Houston, Texas The Kinkaid School/Ohio State/TCU

PPG: **7.9** RPG: **5.3** APG: **1.0** FG%: **50.0** 3FG%: **0.0** FT%: **75.9**



14 Cade Alaer

Forward 6-9, 195, Junior - SQ Ripon, Calif. Ripon Christian High/Seattle U

PPG: **0.8** RPG: **0.3** APG: **0.0** FG%: **50.0** 3FG%: **50.0** FT%: -



20 <u>Matt Bradley</u>

Guard 6-4, 220, Senior - 1L San Bernardino, Calif. Wasatch Academy/California

PPG: **12.8** RPG: **3.8** APG: **2.1** FG%: **40.6** 3FG%: **36.1** FT%: **80.2**



21 Miles Byrd

Guard 6-7,175, Freshman - HS Stockton, Calif. Lincoln High

PPG: **4.3** RPG: **0.5** APG: **1.5** FG%: **53.8** 3FG%: **28.6** FT%: **50.0**



25 Elijah Saunders

Forward 6-8, 240, Freshman - HS Phoenix, Ariz. Sunnyslope High

PPG: **0.9** RPG: **1.1** APG: **0.5** FG%: **27.8** 3FG%: **18.2** FT%: **33.3**



31 Nathan Mensah

Forward 6-10, 230, Senior - 4L Labadi, Accra, Ghana Findley Prep (Nev.)


PPG: **6.1** RPG: **5.9** BPG: **1.6** FG%: **54.4** 3FG%: **50.0** FT%: **64.0**



33 Aquek Arop

Forward 6-6, 220, Senior - 4L Omaha, Neb. Omaha South High

PPG: **4.5** RPG: **2.6** APG: **0.9** FG%: **58.4** 3FG%: **25.0** FT%: **67.9**



Head Coach

Brian Dutcher

6th season (149-46, 81-25 MW)
Honors
USA Today National Coach of the Year
2x NABC Division I District 17 Coach of the Year
USBWA District IX Coach of the Year
2x MW Coach of the Year
Naismith Coach of the Year Finalist



Assistant Coach

Dave Velasquez
10th season (254-84, 136-42 MW)

Defensive emphasis
21st season overall at SDSU

In 2002-03 was a student manager, then head manager, walk-on, scholarship athlete, director of player development and now AC



Assistant Coach

Chris Acker
4th season (106-22, 59-11 MW)
Offensive emphasis

8th season as a Division 1 AC
In 6 seasons as HC at Citrus College (929), and led Citrus to a California state title



Assistant Coach

JayDee Luster
2nd season (53-15, 28-7 MW)
Recruiting emphasis
7th season as a Division I AC



BRIAN DUTCHER

Head Coach
Sixth Season ● 24th Season Overall at SDSU ● Minnesota, 1982

Brian Dutcher enters his sixth season as San Diego State head men's basketball coach, building on the previous five years in which he led the Aztecs to five title games in Mountain West tournament, its conference-record 11th, 12th, 13th & 14th Mountain West crowns, and to a bid to the NCAA tournament three times. He is the only coach in the 101-year history of San Diego State men's basketball to win at least 20 games in each of his first five seasons. His 119 victories in five seasons (119-40) are the most for any Division I head coach whose first year guiding his current program was 2017-18 and the accompanying win percentage, 74.8 percent, is the highest for any head basketball coach in San Diego State history.

Dutcher has been recognized twice, following the 2019-20 and 2020-21 seasons, with Mountain West Coach of the Year honors and was the National Association of Basketball Coaches (NABC) Division I District 17 Coach of the Year in both those years as well. In addition, Dutcher earned USA Today National Coach of the Year and United States Basketball Writers Association (USBWA) District IX Coach of the Year distinction following the 2019-20 campaign and was one of five finalists for the 2020 Werner Ladder Naismith Men's College Coach of the Year Award.

His teams have faced top-25 ranked opponents on 15 occasions and posted a 9-6 record (60.0 percent) and includes wins over Gonzaga, UCLA and Arizona State as well as Nevada (four times) and Colorado State (twice). Since the start of the 2018-19 season, his Aztecs are 4-2 against Pac-12 opponents and 8-4 in multi-team events in season. Since the start of the 2017-18 season, SDSU has the 14th best home win percentage in the nation (88.3 percent), and in the last three years, San Diego State has posted a 91.1-win percentage (41-4) in Viejas Arena, the ninth best in the nation.

The team's success on the court is reflected in the honors his players have earned under his tutelage. In 2020 Malachi Flynn was a consensus All-American, the third Aztecs to earn that honor and the following season Matt Mitchell was recognized by the Associated Press with the All-American moniker.

San Diego State put a player on the USBWA's All-District IX first team in 2020 (Flynn) and 2021 (Mitchell). The NABC has bestowed its All-District 17 honors seven times to an Aztec in the last five years. In 2019, Jalen McDaniels earned first team designation. Flynn, Yanni Wetzell were first team and Mitchell was second team in 2020. In 2021, Mitchell and Jordan Schakel earned first team and second team honors, respectively and in 2022 Matt Bradley was a second team performer.

Within the Mountain West, Flynn was named the 2020 Mountain West Male Athlete of the Year, Player of the Year, Defensive Player of the Year, Newcomer of the Year and a member of the All-Defensive Team. In the same season, KJ Feagin was named to the all-defensive team and one year prior, Jeremy Hemsley was included on the league's all-defensive team. In 2021, Mitchell earned Mountain West Player of the Year, first team All-Mountain West and inclusion on the all-defensive team along with Nathan Mensah. In 2022, Mensah was the Mountain West Defensive Player of the Year and a member of the all-defensive team. Bradley was the Newcomer of the Year. Chad Baker-Mazara was named the Sixth Man of the Year and Lamont Butler garnered all-defensive team honors.

His players have earned 14 all-Mountain West designations and 15 player of the week honors. Two Aztecs, Trey Kell in 2018 and Mitchell in 2021, were named Mountain West tournament MVP among 10 SDSU players who have been included on the league's all-tournament team. In his five seasons, his charges have garnered 14 league all-academic team distinctions with Flynn being named to the 2020 NABC Honors Court.

The 2021-22 campaign featured a 23-9 record and SDSU's second straight appearance in the NCAA tournament and its second consecutive single-digit seed, No. 8. Six of its nine losses were by 6 points or less and after Dec. 8, 2021, five of the team's six defeats were by six points or less. Twice during that stretch, the Aztecs defeated nationally ranked Colorado State.

The team's No. 2 ranking in KenPom's adjusted defensive efficiency was the best for a Dutcher coached team and matched the program's best rating since the start of the 2006-07 season (the team was No. 2 following the 2010-11 campaign). Among its national rankings, SDSU was No. 2 in scoring defense, No. 4 in field goal percentage defense, No. 25 in 3-point field goal percentage defense and No. 32 in blocks per game.

The defensive success was in part due to Mountain West Defensive Player of the Year Nathan Mensah. The Acrra, Ghana native averaged 2.2 blocks per game to lead the Mountain West, totaled a career-high 71 blocks for the season, and was No. 5 in offensive rebounds, No. 7 in total rebounds and No. 13 in defensive boards.

Offensively, the team was led by first year player Matt Bradley, who transfered into the program in the summer of 2021. The Mountain West Newcomer of the Year and first-team all-league designee, led the team in virtually every offensive statistical category, including points (542), field goals (186), 3-pointers (57) and free throws (113).

In 2020-21, he guided San Diego State to the Mountain West regular-season and tournament crowns and earned a No. 6-seed in the NCAA tournament. The Aztecs went 23-5 and finished the regular season ranked No. 7 in field goal percentage defense (.387), No. 8 in scoring defense (60.6), No. 12 in scoring margin (+13.5), No. 14 in total steals (233), and No. 16 in turnover margin (+3.9) nationally. Among the Mountain West teams, San Diego State led the league in turnovers forced (15.15), steals per game (8.19), assist-to-turnover ratio (1.25:1), three-point field goal percentage (.381), field goal percentage defense, scoring defense, scoring margin, turnover margin and total steals. The team posted a 14-game win streak, which is the fourth longest in school history and is the third of at least nine games under Dutcher.

The 2019-20 squad ripped off a program-record 26-straight wins to open the season and peaked, for eight weeks, at a No. 4 ranking in both national polls, before finishing the regular season at No. 6. The Aztecs went 30-2, including 17-1 in Mountain West play.

In program history, his team's 30 wins in 2019-20 are the third most in a season and its two defeats are the fewest. SDSU's 17 wins in conference play are the most in program history, and its one loss is the fewest in the Aztecs' Division I era and equals the fewest since 1926-27, when it moved from junior college competition to the National Association of Intercollegiate Athletics (NAIA). San Diego State opened the 2019-20 league slate with a 15-game

winning streak, which set a new Mountain West record.

Led by junior guard and consensus second-team All-American Malachi Flynn, the team won the Continental Tires Las Vegas Invitational with a blowout victory over Creighton and a 16-point comeback win against lowa in the championship game. A month later, three days after Utah defeated then No. 6 Kentucky, the Aztecs handed the Utes a 28-point drubbing in the Basketball Hall of Fame Classic.

With the expected return for the postseason of forward Nathan Mensah, who had been sidelined for the final 19 games of the year, San Diego State was poised for a deep run in the NCAA Tournament. The Aztecs were projected to be either a No. 1 or No. 2 seed and some felt were a Final Four team, but the corona virus pandemic put an end to the postseason and fans were left to wonder what could have been.

In 2017-18, his first season as head coach, he was the only Division I coach to guide his team to the NCAA Tournament after going 22-10 in the regular season, including winning the 2018 Mountain West Tournament championship.

Over the course of his 23 years at San Diego State, Dutcher has helped the Aztecs reach the postseason 16 times, including 11 trips to the NCAA tournament, win a conference-best 14 Mountain West titles and record 17 seasons of at least 20 victories.

Since 2008-09, SDSU has twice advanced to the NCAA Sweet 16 (2011, 2014) and NIT semifinal (2009, 2016), won at least 25 games eight times and captured 11 MW championships (seven regular season, four tournament).

In his first year on The Mesa (1999-00) the Aztecs won only five games, but improved upon their win total from the season before. After that, San Diego State posted a 14-14 record in 2000-01, before winning the 2002 MW Championship, earning an NCAA tournament bid, and finishing with a 21-12 record. The 2002-03 campaign saw SDSU receive an NIT invitation, which culminated in the program's first Division I postseason victory.

After helping attract the program's first McDonald's All-American to the 2002-03 squad, Dutcher assisted in securing the signatures of future starters and all-league performers Brandon Heath and Marcus Slaughter. The duo started their first two seasons on The Mesa, leading to the 2005-06 campaign that produced the school's first MW regular-season and tournament title sweep. The Aztecs advanced to the NCAA tournament and ultimately won a then-school-record 24 games. That appearance led to a string of 10 consecutive postseason berths.

Brian Dutcher Year-By-Year (Division I Only)

33+-Season Career Totals

768-353

.685

360-206

.636

20 NCAAs, 27 Postseason Appearances

		Overall Conferen		erence					
Year	School (Position)	W-L	Pct.	W-L	Pct.	Postseason/Championships			
10 Seasons	at Michigan (AC)	233-98	.704	111-67	.624	8 NCAAs, 10 Postseason Appearances, NCAA Champion (1989), NCAA Runner Up (1992, 93)			

	Overall Conference		erence			
Year	School (Position)) W-L	Pct.	W-L	Pct.	Postseason/Championships
1999-00	SDSU (Asst. HC)	5-23	.179	0-14	.000	• • •
2000-01	SDSU (Asst. HC)	14-14	.500	4-10	.286	
2001-02	SDSU (Asst. HC)	21-12	.636	7-7	.500	NCAA 1st round; MW Tournament
2002-03	SDSU (Asst. HC)	16-14	.533	6-8	.429	NIT second round
2003-04	SDSU (Asst. HC)	14-16	.467	5-9	.357	
2004-05	SDSU (Asst. HC)	11-18	.379	4-10	.286	
2005-06	SDSU (Asst. HC)	24-9	.727	13-3	.813	NCAA 1st Round; MW RS, Tournament
2006-07	SDSU (Asst. HC)	22-11	.667	10-6	.625	NIT 2nd Round
2007-08	SDSU (Asst. HC)	20-13	.606	9-7	.563	NIT 1st Round
2008-09	SDSU (Asst. HC)	26-10	.722	11-5	.688	NIT Semifinals
2009-10	SDSU (Asst. HC)	25-9	.735	11-5	.688	NCAA 1st Round; MW Tournament
2010-11	SDSU (Asst. HC)	34-3	.919	14-2	.875	NCAA Sweet 16; MW RS, Tournament
2011-12	SDSU (HCIW)	26-8	.765	10-4	.714	NCAA 2nd Round; MW RS
2012-13	SDSU (HCIW)	23-11	.676	9-7	.563	NCAA 3rd Round
2013-14	SDSU (HCIW)	31-5	.861	16-2	.889	NCAA Sweet 16; MW RS
2014-15	SDSU (HCIW)	27-9	.750	14-4	.778	NCAA 3rd Round; MW Co-RS
2015-16	SDSU (HCIW)	28-10	.737	16-2	.889	NIT Semifinals; MW RS
<u>2016-17</u>	SDSU (HCIW)	19-14	.576	9-9	.500	
18 Seasons	as Asst. Coach	386-209	.648	168-114	.596	8 NCAAs, 13 Postseason Appearances
2017-18	SDSU (HC)	22-11	.667	11-7	.611	NCAA 1st Round; MW Tournament
2018-19	SDSU (HC)	21-13	.617	11-7	.611	
2019-20	SDSU (HC)	30-2	.966	17-1	.944	MW Regular Season (postseason canceled)
2020-21	SDSU (HC)	23-5	.821	14-3	.824	NCAA 1st Round, MW RS & Tournament
2021-22	SDSU (HC)	23-9	.719	13-4	.765	NCAA 1st Round
2022-23	SDSU (HC)	30-6	.833	15-3	.833	NCAA 2nd Round, MW RS & Tournament
5+ Season (as SDSU HC	149-46	.764	81-25	.764	4 NCAA, 6 MW Titles
23+ Season	s at SDSU	535-255	.677	249-139	.642	12 NCAAs, 17 Postseason Appearances
		Ove	Overall Conference		erence	
		W-L	Pct.	W-L	Pct.	Postseason

Points

Season 16 vs. San Jose State (1/28/23)
Career 16 vs. San Jose State (1/28/23)

Rebounds

Season 10 at New Mexico (2/25/23) 10 at Fresno State (2/15/23) 10 vs. Utah State (1/25/23) 10 at Air Force (1/21/23) Career 13 vs. San Jose State (2/8/21)

Assists

eason 2 vs. Furman (2/18/23) 2 vs. UNLV (2/11/23) 2 vs. Nevada (1/10/23) 2 vs. Kennesaw State (12/12/22) 2 vs. UC Irvine (11/29/22)

> 2 vs. Ohio State (11/21/22) 2 vs. Cal State Fullerton (11/7/22) 4 vs. UC San Diego (12/22/21)

Field Goals

Season 7 vs. San Jose State (1/28/23) Career 7 vs. San Jose State (1/28/23)

Field Goals Attempted

eason 11 vs. Alabama (3/24/23) areer 12 vs. Texas Southern (11/5/19)

1 at New Mexico (2/25/23)

Three-Point Field Goals

1 at Fresno State (2/15/23)
1 vs. UNLV (2/11/23)
1 at Air Force (1/21/23)
1 vs. Nevada (1/10/23)
1 at Wyoming (1/7/23)
1 vs. Saint Mary's (12/10/22)
1 vs. UC Irvine (11/29/22)
1 at Stanford (11/15/22)
Career 3 vs. UC Irvine (11/27/20)

Three-Point FG Attempted

Season 3 at Utah State (2/8/23) 3 vs. Nevada (1/10/23) 3 vs. UC Irvine (11/29/22) 3 at Stanford (11/15/22) Career 7 vs. Texas Southern (11/5/19)

Free Throws

Season 6 at Air Force (1/21/23) Career 6 at Air Force (1/21/23) 6 vs. San Jose State (2/25/22)

Free Throws Attempted

Season 7 at Air Force (1/21/23) Career 7 at Air Force (1/21/23)

Steals

Season 3 vs. Nevada (1/10/23)
Career 3 vs. Nevada (1/10/23)
3 at Colorado State (2/4/22)
3 vs. Texas Southern (11/5/19)

Blocked Shots

Season 2 vs. San Jose State (3/10/23) 2 at New Mexico (2/25/23) Career 3 at Nevada (3/5/22) 3 vs. UC San Diego (12/22/21)

Minutes Played

Season 35:16 vs. Arkansas (11/23/22) Career 42:06 vs. Fresno State (3/3/22)

•

• KESHAD JOHNSON (KEY-shawd)

FORWARD ● 6-7 ● 225 ● SENIOR - 3L OAKLAND, CALIF. (SAN LEANDRO HIGH)

SDSU Record: 90-20 (.818) MW Record: 48-10 (.828) 2021-22 Mountain West Player of the Week (Jan. 3)

Quick Hits

- The prototypical Aztec wing with strength, speed and the ability to play above and finish at the
 rim.
- In the 36 career games in which he has grabbed multiple offensive boards, SDSU is 29-7.
- In five career NCAA Tournament games, is averaging 6.4 points and 3.2 rebounds, shooting 44.8 percent (13-for-29) from the floor.
- Leads the Aztecs with 38 dunks, 16 more then the second player on the team (Nathan Mensah, 22).

As a Senior (2022-23 Season)

MW Rankings: No. 13 in rebounds

- Recorded his first double-digit scoring game of the season and 13th of his career, 11 points, at Stanford (11/15).
- Totaled 10 points vs. Arkansas in a season-high 35 minutes and has shot .500+ F6% in the last five games.
- Tallied 10 points vs. UC Irvine, his second consecutive game with 10 points.
- Season-high 12 points vs. SMC (12/10), where he knocked down a season-best 5 FGs.
- Scored in double figures in back-to-back games (vs. Nevada and New Mexico) for the seventh time in his career.
- Back-to-back double-doubles (at AFA & vs. USU) for the first time in his career.

As a Junior (2021-22 Season)

- A starter in all 32 games after coming off the bench in the first 42 of his career.
- Averaged 7.2 points, 4.5 rebounds & 1.0 assists in 23.8 minutes per game.
- Reached double figure scoring 10 times after achieving the mark twice in his first two seasons.
- Recorded his first double double (10 points & 11 rebounds) vs. UNLV (1/1) and in doing so collected
 his first MW Player of the Week honor.
- Second double double (14 points, 10 rebounds) came against New Mexico (1/31).
- Scored a career-high 16 points vs. San Jose State (1/28).

As a Sophomore (2020-21 Season)

- Appeared in 24 games, all off the bench, averaging 4.0 points and 3.6 rebounds.
- Shot 33-of-73 (45.2 percent) from the floor, including 7-of-21 (33.3 percent) from three-point range, and 22-of-40 (55.0 percent) from the line.
- Played double digit minutes in 18-of-24 contests, with a career-high 22 vs. Wyoming (1/30).
- Appeared in the last 17 games of the season, the longest streak of consecutive games played in his career to that point.
- In his first 22 career games, went 22-0, at the time the third longest streak in the nation, snapped
 in a loss to BYU (12/18).

As a Freshman (2019-20 Season)

- Appeared in 18 games, all off the bench, averaging 1.9 points and 1.7 rebounds.
- Made his collegiate debut against Texas Southern on Nov. 5, 2019, recording season-highs of seven points and 10 rebounds.
- Played at least 12 minutes in a contest three times, with a season-high 21 vs. San Diego Christian (12/18).
- Appeared in the first five games of the season, the longest streak of the year for him.
- Launched a season-high 12 shots, including seven three pointers against Texas Southern.
- Committed more than one turnover in only 1-of-18 games in which he played.

Trending (entering the NCAA Elite Eight)

- Recorded back-to-back double doubles (at Air Force & vs. Utah State), the only Aztec on the roster
 to have accomplished it in consecutive games.
- Shot 50.0 percent or better from the floor in 13 of the final 14 regular season games of the 2021-22 season and in 39 of his last 55 overall (43-12).
- Finished with double figure points in eight of the last 21 games (8.3 ppg., .538 FG, .250 3FG, 5.8 rebs.).
- Has one or fewer turnovers in 89 career games and in those games San Diego State has a 72-17 record.
- In his career, when he grabs at least four (4) rebounds in a game the Aztecs are 47-10.
- His 85 consecutive games played for SDSU rank No. 2 on the team among active players (No. 1 Nathan Mensah, 96 games).
- As starter in the last 68 games (53-15) after coming off the bench in his first 42 as an Aztec.
- In Mountain West contests this seasons, he averaged 7.8 points on 53.4 percent shooting (55-of-103) from the floor, is grabbing 5.7 boards and SDSU was 15-3.
- Averaged 9.0 points and 5.0 rebounds per game at the Mountain West Tournament, while shooting 54.5 pct. (12-for-22) from the floor.
- Is averaging 7.7 points and 3.7 rebounds per game in the NCAA Tournament this season, while shooting 42.9 pct. (9-for-21) from the floor.

JOHNSON CAREER STATISTICS

Year	G-GS	MinAvg.	FG-FGA	Pct.	3P-3PA	Pct.	FT-FTA	Pct.	OR	DR	Reb	Avg.	PF-D	ΑT	TO	BS	ST	Pts	Avg.
19-20	18-0	107-5.9	12-34	.353	4-18	.222	6-16	.375	12	18	30	1.7	12-0	4	8	1	5	34	1.9
20-21	24-0	321-13.4	33-73	.452	7-21	.333	22-40	.550	25	61	86	3.6	26-1	16	12	13	6	95	4.0
21-22	32-32	762-23.8	88-159	.553	6-33	.182	47-73	.644	43	101	144	4.5	39-0	32	37	20	21	229	7.2
22-23	36-36	796-22.1	109-205	.532	9-39	.231	51-81	.630	55	125	180	5.0	52-1	22	32	17	17	278	7.7
TOTAL	110-68	1,986-18.1	242-471	.514	26-111	.234	126-210	.600	135	305	440	4.0	129-2	74	89	51	49	636	5.8

	2022	2-23	GAM	F-RJ-	GAN	IF 2141	1711	rz				
Opponent	GS	MP	FG	3FG	FT	O-D-R	PF	TP	Α	TO	s	В
CAL STATE FULLERTON	*	17	1-4	0-1	2-4	0-3-3	1	4	2	1	0	0
BRIGHAM YOUNG	*	7	2-3	0-0	0-0	1-1-2	2	4	0	0	0	0
at Stanford	*	24	5-8	1-3	0-1	0-2-2	0	11	0	1	1	0
vs. Ohio State	*	22	2-4	0-1	2-3	1-4-5	1	6	2	0	0	0
vs. Arizona	*	16	3-6	0-0	2-3	4-1-5	2	8	0	1	0	0
vs. Arkansas	*	35	4-6	0-1	2-3	1-6-7	5	10	1	1	0	_1
UC IRVINE	*	26	3-5	1-3	3-6	1-3-4	3	10	1	2	1	_1
OCCIDENTAL	*	15	3-3	0-0	0-0	4-1-5	1	6	1	1	0	1
TROY	*	14	0-3	0-2	0-0	0-2-2	0	0	0	2	0	0
vs. Saint Mary's	*	20	5-6	1-2	1-1	1-3-4	0	12	0	0	1	0
KENNESAW STATE	*	20	2-2	0-0	3-4	3-3-6	_1_	7	2	0	0	0
UC SAN DIEGO	*	20	3-9	0-2	3-4	3-2-5	2	9	0	1	1	_1
AIR FORCE	*	24	3-6	0-1	3-5	2-3-5	2	9	1	1	1	_1
at UNLV	*	12	0-2	0-1	0-0	0-1-1	3	0	0	4	0	0
at Wyoming	*	17	3-8	1-2	0-0	0-2-2	2	7	0	0	0	0
NEVADA	*	26	4-8	1-3	2-2	0-3-3	_1_	-11	2	0	3	_1
NEW MEXICO	*	28	5-6	0-0	0-4	1-6-7	2	10	1	0	2	0
at Colorado State	*	16	2-4	0-0	1-1	4-3-7	0	5	0	0	0	_1
at Air Force	*	28	3-5	1-2	6-7	4-6-10	2	13	0	0	0	_1
UTAH STATE	*	29	4-9	0-1	3-3	6-4-10	0	11	1	1	0	_1
SAN JOSE STATE	*	26	7-10	0-1	2-5	2-6-8	0	16	0	1	0	_1
at Nevada	*	20	1-1	0-0	2-2	0-4-4	2	4	0	0	0	0
BOISE STATE	*	23	5-5	0-0	0-1	2-3-5	_1_	10	0	1	0	0
at Utah State	*	25	2-6	0-3	2-4	1-3-4	1	6	1	1	0	0
UNLV	*	22	6-9	1-2	1-2	1-3-4	3	14	2	0	1	_1
at Fresno State	*	29	2-4	1-1	2-3	1-9-10	2	7	0	2	1_	0
COLORADO STATE	*	24	0-4	0-2	1-2	1-5-6	1	1	1	0	0	0
at New Mexico	*	29	4-7	1-1	0-0	2-8-10	_1_	9	0	1	1	2
at Boise State	*	17	2-3	0-1	0-0	0-2-2	3	4	0	0	1	_1
WYOMING	*	26	2-6	0-1	0-0	1-5-6	2	4	0	1	0	0
vs. Colorado State	*	23	4-8	0-1	0-0	1-7-8	2	8	1	2	1	0
vs. San Jose State	*	27	6-7	0-0	3-4	1-3-4	1	15	1	2	0	2
vs. Utah State	*	26	2-7	0-0	0-0	1-2-3	0	4	0	1	1	0

2022 22 CAME BY CAME CTATISTICS

MISCELLANEOUS STATS/SAN DIEGO STATE RECORD

19

17

2022-2	a season		Career	
Category	Games	SDSU W/L	Games	SDSU W/L
Oouble-Figure Scoring	12	9-3	24	21-3
5-Point Games	2	2-0	3	3-0
Oouble-Figure Rebounding	4	4-0	7	7-0
Oobuble Doubles	2	2-0	4	4-0
ed SDSU in Scoring	3	3-0	4	4-0
ed SDSU in Rebounding	11	9-2	21	17-4
ed SDSU in Assists	0	0-0	2	2-0
Aultiple Steals	2	1-1	10	8-2
One Turnover or Less	29	23-6	89	72-17

3-7 0-1 2-2

3-3 0-0 1-3

0-2-2

0-3-3

Consecutive Games	Current	Long
Consecutive Games Played	85	85*
Scoring A Point	22	22*
Scoring in Double Digits	0	3
One Turnover or Less	7	27

^{* -} Denotes an active streak

vs. Charleston

vs. Furman

Points

Season 25 vs. Utah State (1/25/23) Career 25 vs. Utah State (1/25/23)

Rebounds

Season 5 vs. Ohio State (11/21/22) Career 7 at UNLV (1/1/22)

Assists

Season 3 at Wyoming (1/7/23) Career 5 vs. San Jose State (2/8/21) 5 at Air Force (1/22/21)

Field Goals

Season 7 vs. Utah State (1/25/23) 7 vs. Occidental (12/2/22) Career 7 vs. Utah State (1/25/23) 7 vs. Occidental (12/2/22)

Field Goals Attempted

Season 11 vs. UNLV (2/11/23) 11 vs. Occidental (12/2/22) Career 11 vs. UNLV (2/11/23) 11 vs. Occidental (12/2/22)

Three-Point Field Goals

Season 7 vs. Utah State (1/25/23) Career 7 vs. Utah State (1/25/23)

Three-Point FG Attempted

Season 10 vs. UNLV (2/11/23)) Career 10 vs. UNLV (2/11/23)

Free Throws

Season 4 vs. Utah State (3/11/23) 4 vs. Utah State (1/25/23) Career 6 vs. Pepperdine (12/6/20)

Free Throws Attempted

Season 4 vs. Utah State (3/11/23) 4 vs. Utah State (1/25/23) 4 at UNLV (12/31/22)

Career 8 - 2x; last: vs. Colorado St. (3/11/22)

<u>Steals</u>

Season 2 vs. Wyoming (3/4/23) 2 vs. Troy (12/5/22) Career 3 vs. Jackson State (11/27/18)

Blocked Shots

Season 1 vs. Colorado State (3/9/23) Career 1 vs. Colorado State (3/9/23) 1 at New Mexico (2/5/19)

Minutes Played

Season 28:52 at Wyoming (1/7/23) Career 38:06 at UNLV (1/1/22)

IN THE SDSU RECORD BOOK

CAREER

Conference Victories

No. 1 - 65 (MW record)

Victories

No. 1 - 118 (MW record)
Games

No. 1 - 151

3-Point Field Goal Percentage No. 5 - .402

3-Point Field Goals

No 9 - 152

3-Point Field Goal Attempts

No. 12 - 378

2 • ADAM SEIKO (SAY-ko)

GUARD ● 6-3 ● 210 ● SENIOR - 4L BOSTON, MASS. (SIERRA CANYON HIGH (CALIF.))

SDSU Record: 118-33 (.781) MW Record: 65-18 (.783)

Quick Hits

- Utilizing the extra year of eligibility offered by the NCAA due to the COVID-19 pandemic.
- His calling card is "3 and D"... 3-pointers and defense.
- Made 10 consecutive 3-pointers over the course of three games (from Cal State Fullerton (12/22/21) to UC San Diego (12/28/21). Was the only player to reach double-digit consecutive made 3-pointers in 2021-22 and the first to do it since Kyle Guy (Virginia) made 11 in a row in the 2018-19 season.
- 152-of-196 career buckets (77.6 percent) have been from distance and 378-of-468 shots (80.8 percent) have come from beyond the three-point line.
- Competed for the Ugandan National Team in AfroBasket 2021 & in 5 games, averaged 13.0 points (.488 FG%, .469 3FG% & 1.000 FT%), 3.4 rebounds, 2.5 assists & 1.2 steals.
- SDSU & MW career wins leader (118).
- Has been part of more wins (65) in MW games than any player in team and conference history.
- Has 15 points in five NCAA Tournament games (3.0 ppg), with seven coming last time out vs. No. 1/2 [1] Alabama in the Sweet 16.

As a Senior in 2022-23

MW Rankings: No. 16 in 3-point field goals

- Totaled a then season-best 8 points, including his first game of the year with multiple triples, at Stanford (11/15).
- Equaled a then career-high with 14 points vs. Ohio State (11/21).
- Shot 66.7 percent (6-of-9) from the floor, 40.0 percent (2-of-5) from distance, w/8 rebs at 2022 Maui Invitational.
- Scored a career-high 20 points and shot 66.7 percent (6-of-9) from bonus distance in just 18 minutes of action vs. Occidental (12/2).
- Reached double figures for the third time in the season w/ 13 vs. New Mexico (1/14).
- Started the Utah State game (1/25) 7-of-7 from the bonus distance and finished w/ a career-high 25 points.

As a Senior in 2021-22

- Made seven starts in 29 total appearances, playing a career-high 23.5 minutes per game.
- Reached double-digit scoring six times and the Aztecs were 6-0 in those games, tripling his career total of double digit games (from 3 to 9).
- One of two players in the Mountain West to have at least 76 percent of his total field goals coming from beyond the arc (minimum: 50 field goals).

As a Junior in 2020-21

- Appeared in 27 games and earned the first start of his career vs. Colorado State (1/2).
- Set career-highs with 14 pts and five assists at Air Force (1/22).

As a Sophomore in 2019-20

- Appeared in 29 games off the bench, including a career-high 23 straight from Nov. 22-to-Feb. 22.
- A team high 71.4 percent of his field goals were from the bonus distance (20-of-28).

As a Redshirt Freshman in 2018-19

- Made his collegiate debut vs. Arkansas-Pine Bluff on Nov. 6, 2018, scoring two points in 11 minutes.
- Scored 13 points off the bench in the 3 games (most points off the bench for SDSU) at the Maui Jim Maui Invitational (MJMI), including going 3-for-5 (.600) from three-point range.

	ZUZZ	2-23	GAM	F-RI-	GAN	IE SIAI	1711	r?				
Opponent	GS	MP	FG	3FG	FT	O-D-R	PF	TP	Α	TO	s	В
CAL STATE FULLERTON		16	1-1	1-1	3-3	0-1-1	2	6	1	0	0	0
BRIGHAM YOUNG		16	0-1	0-1	0-0	1-1-2	3	0	1	0	0	0
at Stanford		22	2-3	2-3	2-2	1-2-3	1	8	1	- 1	0	0
vs. Ohio State		22	5-6	2-3	2-2	0-5-5	1	14	0	1	0	0
vs. Arizona		21	1-2	0-1	0-0	0-1-1	0	2	0	0	1	0
vs. Arkansas		16	0-1	0-1	2-2	0-2-2	_1_	2	1	3	1	0
UC IRVINE		17	2-4	1-3	1-2	0-0-0	0	6	1	0	1	0
OCCIDENTAL		18	7-11	6-9	0-0	1-0-1	0	20	1	0	0	0
TROY		19	1-6	1-5	0-0	1-1-2	0	3	0	0	2	0
vs. Saint Mary's		16	0-2	0-2	0-1	0-1-1	2	0	0	1	0	0
KENNESAW STATE		INJ										
UC SAN DIEGO		17	2-6	2-5	0-0	0-2-2	1	6	0	0	0	0
AIR FORCE		25	3-7	3-5	0-0	1-3-4	1	9	0	1	1	0
at UNLV		20	1-2	1-2	1-4	0-0-0	0	4	0	0	0	0
at Wyoming		29	2-3	2-3	0-0	0-2-2	3	6	3	2	1	0
NEVADA		20	1-1	1-1	2-2	0-1-1	0	5	_1	2	0	0
NEW MEXICO		21	4-6	3-5	2-2	1-2-3	1	13	_1_	1	1	0
at Colorado State		23	1-4	1-3	0-0	0-0-0	3	3	0	0	0	0
at Air Force		DNT										
UTAH STATE		27	7-10	7-9	4-4	1-2-3	_1_	25	1	2	0	0
SAN JOSE STATE		25	1-5	1-4	0-0	0-0-0	0	3	0	0	0	0
at Nevada		25	2-4	2-4	0-0	0-1-1	2	6	_1_	1	1	0
BOISE STATE		19	3-7	3-7	0-0	0-0-0	0	9	1	1	0	0
at Utah State		17	0-3	0-2	0-0	0-0-0	4	0	_1_	0	0	0
UNLV		25	6-11	6-10	0-0	0-2-2	2	18	1	_1_	0	0
at Fresno State		19	0-1	0-1	0-0	0-0-0	0	0	1	0	0	0
COLORADO STATE		20	0-3	0-2	0-0	0-2-2	1	0	0	_1_	0	0
at New Mexico		19	1-4	0-2	0-0	1-1-2	1	2	1	1	0	0
at Boise State		18	1-1	1-1	0-0	0-1-1	0	3	0	0	0	0
WYOMING	*	21	5-7	4-5	0-0	0-1-1	1	14	2	0	2	0
vs. Colorado State		26	3-6	1-4	0-0	0-1-1	1	7	1	_1_	0	_1
vs. San Jose State		20	0-3	0-3	1-2	0-0-0	1	1	2	0	0	0
vs. Utah State		19	1-5	1-4	4-4	0-2-2	1	7	0	1	0	0
vs. Charleston		15	0-1	0-0	1-2	0-0-0	1	1	_1_	0	0	0
vs. Furman		16	1-3	0-2	0-0	0-1-1	0	2	0	0	0	0
vs. Alabama		21	3-4	1-2	0-0	0-1-1	0	7	1	2	0	0

2022 22 CAME DV CAME CTATISTICS

MISCELLANEOUS STATS/SAN DIEGO STATE RECORD 2022-23 Season Caree SDSII W /L Double-Figure Scoring 5-1 15 13-2 15-Point Games 3-0 3-0 Led SDSU in Scoring 4-0 Led SDSU in Rebounding 1-0 2-0 Led SDSU in Assists 1-0 3-1 Multiple Steals 2-0 10-1 Multiple 3-Pointers 10-2 31-6 102-27

Consecutive Games	Current	Long
Consecutive Games Played	17	36
Scoring A Point	9	26
One Turnover or Less	0	22
At Least One Three-Pointer	1	11

^{* -} Denotes an active streak

Trending (entering the NCAA Elite Eight)

- Has 37 career games with multiple 3-pointers & the Aztecs are 31-6 in those games and have won 24 of the last 27.
- San Diego State is 67-16 (.807) in games in which Seiko has at least one 3-pointer and is 61-14 (.813) when he shoots at least 40.0 percent from the field.
- One of four Aztecs since 1999-00 to record multiple seasons of shooting at least 41.0 percent from both the field and beyond the 3-point line with a minimum of 25 3-point attempts.
 - His 118 career wins are the program record and is one of eight players in program history to earn 100 career victories.
- Has at least one 3-pointer in 23-of-34 appearances this season and multiple threes in 12 of those games, including a career-high 7 vs. Utah State (1/25).
- Seven 3-ptrs vs. Utah State (1/25) matches the program record for a player coming off the bench.
- Averaged 5.0 points per game at the Mountain West Tournament with two 3-pointers (2-for-11).

SEIKO CARFER STATISTICS

2FIII	O CHILI	LEN JIAIIS	,,,,																
Year	G-GS	MinAvg.	FG-FGA	Pct.	3P-3PA	Pct.	FT-FTA	Pct.	OR	DR	Reb	Avg.	PF-D	AT	TO	BS	ST	Pts	Avg.
18-19	32-0	389-12.2	17-40	.425	14-33	.424	21-28	.750	3	28	31	1.0	27-0	20	19	1	9	69	2.2
19-20	29-0	359-12.4	28-65	.431	20-54	.370	7-9	.778	4	26	30	1.0	27-0	16	10	0	10	83	2.9
20-21	27-7	542-20.1	34-98	.347	27-82	.329	18-23	.783	6	48	54	2.0	39-0	37	19	0	15	113	4.2
21-22	29-7	681-23.5	50-121	.413	38-94	.404	15-22	.682	7	50	57	2.0	29-0	27	24	0	15	153	5.3
22-23	34-1	689-20.3	67-144	.465	53-115	.461	25-32	.781	8	39	47	1.4	34-0	25	23	1	11	212	6.2
TOTAL	151-15	2,660-17.6	196-468	.419	152-378	.402	86-114	.754	28	191	219	1.5	156-0	125	95	2	60	630	4.2

19 vs. Kennesaw State (12/12/22) Season 20 at Wright State (3/3/22)* Career 20 vs. Cleveland State (2/26/22)* 20 at Northern Kentucky (2/4/22)*

Rebounds

8 vs. Alabama (3/24/23) Career 12 at West Virginia (11/9/21)* 12 at Milwaukee (2/20/21)* 12 vs. Cleveland State (2/5/21)*

<u>Assists</u>

3 vs. Alabama (3/24/23) Season 4 at Robert Morris (2/11/22)* 4 vs. Michigan Dearborn (1/24/22)*

4 vs. Ohio Christian (1/7/22)*

4 vs. Cleveland State (3/9/21)* 4 vs. Northern Kentucky (3/8/21)*

Field Goals

8 vs. Kennesaw State (12/12/22) Season 8 vs. Kennesaw State (12/12/22) Career

Field Goals Attempted

13 vs. Kennesaw State (12/12/22) Season Career 14 vs. Purdue Fort Wayne (2/24/22)* 14 at Northern Kentucky (2/4/22)*

Three-Point Field Goals

4 vs. Occidental (12/2/22) Season 5 vs. Wright State (2/18/22)* Career

Three-Point FG Attempted

9 vs. Occidental (12/2/22) Season Career 10 vs. IUPUI (3/1/22)*

Free Throws

7 at Air Force (1/21/23) 7 vs. Brigham Young (11/11/22) 11 at Robert Morris (2/13/21)* Career

Free Throws Attempted

8 vs. Brigham Young (11/11/22) 15 at Robert Morris (2/13/21)*

Steals

3 at Colorado State (1/18/23) Season 3 vs. Brigham Young (11/11/22)

Career 4 vs. IUPUI (3/1/22)* 4 vs. Purdue Fort Wayne (2/24/22)*

4 vs. Northern Kentucky (2/20/22)*

4 vs. Michigan Dearborn (1/24/22)*

4 vs. Youngstown State (3/2/21)*

4 at Robert Morris (2/13/21)*

4 vs. Detroit (2/23/21)*

Blocked Shots

2 vs. Colorado State (3/9/23) 2 vs. Wyoming (3/4/23)

2 vs. UC San Diego (12/20/22) 2 vs. Colorado State (3/9/23)

2 vs. Wyoming (3/4/23)

2 vs. UC San Diego (12/20/22)

2 vs. Cleveland State (3/9/21)*

2 at Milwaukee (2/20/21)*

2 vs. Youngstown State (1/16/21)*

2 vs. Wright State (1/2/21)*

Minutes Played

29:45 at Colorado State (1/18/23) Censon Career 48 at Milwaukee (2/20/21)*

* - at Oakland



MICAH PARRISH (MIKE-uh)

GUARD/FORWARD • 6-6 • 200 • JUNIOR - TR ROCHESTER, MICH. (RIVER ROUGE HIGH/OAKLAND UNIVERSITY)

SDSU Record: 30-6 (.833) MW Record: 15-3 (.833)

2021-22 Horizon League All-Defensive Team

2020-21

Horizon League All-Freshman Team, Three-Time Horizon League Freshman of the Week

2022 22 CAME DV CAME STATISTICS

Quick Hits

- First name pronounced MIKE-uh.
- A wing who can score from all three levels, plays Aztec-level defense and is an accomplished re-
- A starter in his last 57 appearances at Oakland.

As a Junior (2022-23 Season)

- Debuted as an Aztec vs. Cal State Fullerton (11/7) and finished with 5 points, two assists and a steal in just shy of 21 minutes.
- Scored 9 points at Stanford (11/15), where he knocked down multiple threes for the first time as an Aztec, and for the 19th time in his collegiate career.
- Hit the game-winner against UC Irvine (11/29) when he drained a 3-pointer from the corner with 2 seconds left, putting the Aztecs up 71-69 to seal the win.
- In his first start as an Aztec, reached double figure scoring, 14 pts vs. Occidental (12/2), for the third time in the last five games.
- Set season-best in points (19), field goals (8) and matched a season-high with 13 field goal attempts (13) vs. Kennesaw State (12/12).
- Is the second Aztec (also: Winston Shepard) since at least 1999-00 to ao scoreless from the floor. but be successful on at least 7 free throws without a miss (at Air Force, 1/21).
- Matched season-best w/ 6 rebs & added 12 points at Utah State (2/8).
- Scored 16 points (6-for-11 FG, 2-for-5 3PFG) with 6 rebounds off the bench vs. Furman in the NCAA Second Round, including 14 in the first half.

As a Sophomore at Oakland (2021-22 Season)

Horizon League Rankings: No. 6 in steals per game, No. 7 in free-throw percentage, No. 8 in steals, No. 8 in minutes per game, No. 9 in free throws, No. 15 in minutes

NCAA Rankings: No. 105 in steals per game, No. 115 in steals, No. 122 in minutes per game, No. 154 in free-throw percentage, No. 285 in free throws, No. 314 in minutes

- A starter in each of his 30 appearances.
- Reached double figure scoring in 19 games, including three times reaching a career high 20 points at Northern Kentucky (2/4), Cleveland State (2/26) and at Wright State (3/3).
- Recorded two double doubles 10 points and 12 rebounds at West Virginia (11/9) and 15 points and 11 rebounds at Bowling Green (12/7).
- Shot at least 40.0 percent in 17 contests and 50.0 percent or better in 12 games.
- His 179 rebounds were the second most on the squad.
- Totaled double digit rebounds in three contests: matching his career-high with 12 at West Virginia (11/9) and 11 each at Bowling Green (12/7) and at Wright State (2/5).
- Grabbed at least five boards in 20 games and the Golden Grizzlies were 14-6 in those contests.
- No. 3 among Golden Grizzlies in steals (51) and assists (43).
- Among 13 games with multiple assists, Oakland was 11-2 in those contests.
- His 1.15:1 steal to turnover ratio, would have ranked No. 2 on the 2021-22 Aztecs.
- Would have been the fourth player in the MW in 2021-22 to have scored 363 points, dished out 43 assists, and totaled 51 steals. Add in his 179 rebounds and he is one of two and the only one who will compete in the Mountain West in 2022-23.
- In games in which he had multiple steals, Oakland was 12-5, and he averaged 2.6 thefts per

As a Freshman at Oakland (2020-21 Season)

<u>Horizon League Rankings:</u> No. 1 in steals, No. 3 in steals per game, No. 9 in minutes, No. 10 in offensive rebounds, No. 11 in rebounds, No. 14 in double doubles

NCAA Rankings: No. 34 in steals, No. 82 in steals per game, No. 137 in offensive rebounds, No. 186 in rebounds, No. 212 in minutes, No. 333 in double doubles

- Made his college debut at Xavier (11/25) grabbing eight rebounds, dishing out an assist and having three steals with two points. Among 29 appearances, earned a starting assignment in each of the last 27 games.
- Shot over 40.0 percent in 21 games, over 50.0 percent in 19, over 60.0 percent in 15 and 70.0 percent or higher in nine.

- In his last 13 games, is averaging 8.8 points, while shooting .385 from distance (19-of-52), with 4.5 rebounds.
- In 15 games as an Aztec in which he's hit multiple 3-pointers, the team is 13-2 and he is averaging 11.5 points & shooting 49.6 percent from the floor (60-of-121) and .507 (36-of-71) from beyond the arc.
- In 20 games this season in which he has grabbed at least four rebounds, the Aztecs are 18-2.
- In MW games this season, he averaged 7.4 points, 3.6 rebounds and 0.8 assists & 48.8 percent of his buckets are from the bonus distance (21-of-43).
- Scored 20 points (6.7 PPG) in the Mountain West Tournament with 15 rebounds (5.0 RPG).
- Is averaging 10.7 points and 6.3 rebounds per game in the NCAA Tournament this season in 73 minutes off the bench with shooting splits of 41.7 pct. FG (10-of-24), 38.5 pct.

	2022	2-23	GAM	F-RJ-	GAN	IF 2141	1711	r?				
Opponent	GS	MP	FG	3FG	FT	O-D-R	PF	TP	Α	TO	S	В
CAL STATE FULLERTON		21	1-3	1-1	2-2	0-0-0	0	5	2	1	1	0
BRIGHAM YOUNG		19	0-3	0-2	7-8	0-2-2	0	7	2	1	3	0
at Stanford		18	3-7	2-5	1-1	0-2-2	4	9	0	0	0	0
vs. Ohio State		23	6-8	3-5	0-1	0-5-5	1	15	1	0	0	0
vs. Arizona		25	4-7	2-5	0-0	0-4-4	2	10	0	2	1	0
vs. Arkansas		28	0-4	0-4	2-2	0-1-1	2	2	1	2	1	0
UC IRVINE		21	3-7	2-3	1-2	2-3-5	_1_	9	0	2	1	0
OCCIDENTAL	*	25	5-11	4-9	0-1	0-2-2	0	14	0	2	1	0
TROY		14	0-4	0-2	0-0	0-2-2	1	0	0	2	1	0
vs. Saint Mary's		18	1-4	1-2	1-2	0-1-1	1	4	0	1	0	0
KENNESAW STATE		26	8-13	3-7	0-1	0-2-2	4	19	0	0	2	0
UC SAN DIEGO		21	2-6	1-3	0-0	2-4-6	2	5	0	- 1	1	2
AIR FORCE		12	1-3	1-3	3-3	0-1-1	2	6	0	2	0	0
at UNLV		18	2-5	0-2	0-0	2-3-5	-1	4	-1	2	2	_1
at Wyoming		24	2-4	1-3	0-0	0-4-4	4	5	1	2	1	
NEVADA		15	1-6	0-2	1-2	1-3-4	2	3	1	2	0	1
NEW MEXICO		20	3-8	0-4	3-4	2-2-4	1	9	0	- 1	0	0
at Colorado State		30	5-5	3-3	2-3	3-2-5	2	15	0	2	3	0
at Air Force		24	0-4	0-1	7-7	0-2-2	3	7	2	0	0	0
UTAH STATE		21	2-6	2-4	3-4	1-1-2	0	9	1	0	1	0
SAN JOSE STATE		20	1-2	0-0	0-0	1-2-4	2	2	1	1	1	0
at Nevada		24	1-4	1-3	3-4	1-2-3	4	6	0	0	0	0
BOISE STATE		23	2-4	0-1	0-0	1-4-5	3	4	0	1	0	0
at Utah State		21	5-10	2-4	0-0	3-3-6	5	12	0	1	1	0
UNLV		24	4-8	1-4	0-0	1-3-4	3	9	1	1	1	0
at Fresno State		19	2-8	2-3	0-0	0-3-3	1	6	0	1	0	0
COLORADO STATE		19	4-8	3-5	1-2	1-1-2	1	12	1	0	2	0
at New Mexico		20	3-5	1-1	0-0	0-1-1	1	7	2	1	0	0
at Boise State		24	3-6	2-3	3-3	0-3-3	3	11	1	1	0	1
WYOMING		25	2-6	2-4	0-0	2-4-6	2	6	2	1	1	2
vs. Colorado State		24	1-5	1-4	3-4	0-4-4	1	6	1	0	1	2
vs. San Jose State		20	3-12	1-4	2-2	3-4-7	3	9	0	0	0	0
vs. Utah State		23	1-9	0-7	3-4	1-3-4	2	5	1	1	0	0
vs. Charleston		24	2-5	1-2	2-2	0-5-5	1	7	0	1	1	_ <u>i</u>
vs. Furman		21	6-11	2-5	2-2	1-5-6	3	16	0	4	0	i
vs. Alabama		28	2-8	2-6	3-4	2-6-8	3	9	3	i	0	Ö
					- 1							

MISCELLANEOUS STATS/SAN DIEGO STATE & OAKLAND RECORD

2022-	23 Season		Career	
Category	Games	W/L	Games	SDSU/OAK W/L
Double-Figure Scoring	9	7-2	42	24-18
15-Point Games	4	4-0	20	11-9
10-Rebound Games	0	0-0	5	0-5
Double Doubles	0	0-0	4	0-4
Led TEAM in Scoring	2	2-0	6	5-1
Led TEAM in Rebounding	2	2-0	14	4-10
Led TEAM in Assists	1	1-0	4	3-1
Multiple Three-Pointers	15	13-2	33	22-11
One Turnover or Less	24	20-4	57	35-22

Consecutive Games	Current	Long
Consecutive Games Played	55	55*
Scoring A Point	27	58
One Turnover or Less	1	18

Trending (entering the NCAA Elite Eight)

3PFG (5-of-13) and 87.5 pct. FT (7-of-8). DADDICH CADEED CTATICTICS

PAKI	(12H C	<u>AKEEK SIA</u>	<u> 41121172</u>														* - at	<u>Oakland</u>	
Year	G-GS	MinAvg.	FG-FGA	Pct.	3P-3PA	Pct.	FT-FTA	Pct.	OR	DR	Reb	Avg.	PF-D	AT	TO	BS	ST	Pts	Avg.
20-21*	29-27	842-29.0	93-169	.550	15-43	.349	53-75	.707	69	98	167	5.8	79-3	33	32	15	50	254	8.8
21-22*	30-30	1,030-34.3	114-259	.440	47-133	.353	88-110	.800	50	129	179	6.0	74-3	43	56	7	51	363	12.1
22-23	36-1	787-21.9	91-229	.397	47-126	.373	55-70	.786	30	100	130	3.6	71-1	25	40	12	27	284	7.9
TOTAL	95-58	2,649-27.9	298-657	.454	109-302	.361	196-255	.769	149	327	476	5.0	224-7	101	128	34	128	901	9.5

Points

Season 3 vs. Furman (3/18/23) Career 3 vs. Furman (3/18/23) 3 vs. Occidental (12/2/22)

5 13. Occidental (12/2/2/

Rebounds

Season 2 vs. Occidental (12/2/22) Career 2 vs. Occidental (12/2/22)

Assists

Season 2 vs. Kennesaw State (12/12/22)
Career 2 vs. Kennesaw State (12/12/22)

Field Goals

Season 1 vs. Furman (3/18/23)

1 vs. Occidental (12/2/22) Career 1 vs. Furman (3/18/2)

1 vs. Occidental (12/2/22)

1 vs. New Mexico (1/31/22)

1 vs. UNLV (1/24/22) 1 vs. San Jose State (2/8/21)

1 vs. Wyoming (1/28/21)

1 vs. Texas Southern (11/5/19)

Field Goals Attempted

Season 4 vs. Occidental (12/2/22)
Career 4 vs. Occidental (12/2/22)

Three-Point Field Goals

Season 1 vs. Furman (3/18/23) 1 vs. Occidental (12/2/22) Career 1 vs. Furman (3/18/23) 1 vs. Occidental (12/2/22)

Three-Point FG Attempted

Season 2 vs. Occidental (12/2/22) Career 2 vs. Occidental (12/2/22)

Free Throws

Season

Career 1 vs. Cal Poly (12/28/19)

Free Throws Attempted

Season Career

er 2 vs. Cal Poly (12/28/19)

Steals

Season 1 vs. Occidental (12/2/22) Career 1 vs. Occidental (12/2/22) 1 vs. UNLV (1/24/22)

1 vs. San Jose State (2/8/21) 1 vs. Wyoming (1/30/21)

1 at Air Force (1/22/21)

1 vs. Texas Southern (11/5/19)

Blocked Shots

Season Career

Minutes Played

Season 11:13 vs. Occidental (12/2/22)
Career 11:13 vs. Occidental (12/2/22)



4 • JARED BARNETT

GUARD ● 6-1 ● 155 ● SENIOR - SQ PLAYA VISTA, CALIF. (WESTCHESTER HIGH)

SDSU Record: 34-1 (.971) MW Record: 18-0 (1.000)

2020-21
Mountain West Scholar-Athlete, Academic All-Mountain West

Quick Hits

A non-scholarship player who has appeared in 35 games in his four seasons as an Aztec.

As A Senior (2022-23 Season)

- Had a rebound and an assist, both matching a career-high, vs. Cal State Fullerton (11/7).
- Sank a 3-pointer and grabbed two rebounds in a career-high 11 minutes vs. Occidental (12/2).
- Dished out a career-high two assists vs. Kennesaw State (12/12).
- Had a 3-pointer late off the bench against Furman (3/18) in the second round of the NCAA Tournament

As A Junior (2021-22 Season)

- Made eight appearances all off the bench, with his season debut coming vs. Georgetown (11/25).
- Saw a career-high 18 minutes of action, including a season-high 3:13 vs. New Mexico (1/31).
- Scored buckets against UNLV (1/24) and New Mexico (1/31) matching a career high.
- Snatched his first offensive board vs. UNLV (1/24) and had a defensive rebound vs. Colorado State (1/8).
- Lone assists came vs. New Mexico (1/31) and had a steal vs. UNLV (1/34).

As A Sophomore (2020-21 Season)

- Made his season debut vs. UC Irvine (11/27) and grabbed his first collegiate rebound.
- In a season-high 3:44 of action vs. St. Katherine (12/2) picked up his first assist and attempted his first shot of the season.
- Grabbed his first steal of the year at Air Force (1/22).
- Sank his first bucket of the season vs. Wyoming (1/28).
- Had an assist & a steal vs. Wyoming (1/30).
- Scored his second bucket of the year vs. San Jose State (2/8) and added a steal and rebound in the game.
- Totaled one assist vs. Syracuse in the NCAA Tournament (3/19).

As A Freshman (2019-20 Season)

- Made his collegiate debut vs. Texas Southern (11/5).
- Averaged 0.3 points, 0.2 assists, 0.1 steals in 1.6 minutes per game.
- Went 1-of-6 from the floor (16.7 percent) and 1-of-2 from the free throw line (50.0 percent).
- Bucket came vs. Texas Southern where he also picked up his steal.
- Free throw was hit against Cal Poly (12/28), where he also recorded his first collegiate assist.
- Second assist came versus New Mexico (2/11).
- Saw a season-high four minutes of floor time against San Diego Christian (12/18).
- Appeared in a season-high three consecutive games, from 12/18 (vs. San Diego Christian) to 12/28 (vs. Cal Poly).

High School

- A 2019 graduate of Westchester High School in Los Angeles, Calif.
- Earned second-team All-Western League honors as a senior after averaging 13.0 points, 6.0 assists and 3.0 rebounds per game.
- Helped guide the Comets to a 24-5 record and a berth in the Los Angeles City Section finals in 2018-19
- Was named to the academic honor roll in each of his four years.
- Also competed in track and field.

	2022-23	GAM	E-BY-	GAN	IE STAT	ISTI	CS				
Opponent	GS MP	FG	3FG	FT	O-D-R	PF	TP	Α	TO	S	В
CAL STATE FULLERTON	4	0-0	0-0	0-0	0-1-1	0	0	1	2	0	0
BRIGHAM YOUNG	DNP										
at Stanford	DNP										
vs. Ohio State	DNP										
vs. Arizona	DNP										
vs. Arkansas	DNP										
UC IRVINE	DNP										
OCCIDENTAL	11	1-4	1-2	0-0	1-1-2	1	3	0	1	1	0
TROY	DNP										
vs. Saint Mary's	DNP										
KENNESAW STATE	5	0-1	0-0	0-0	0-0-0	1	0	2	1	0	0
UC SAN DIEGO	DNP										_
AIR FORCE	DNP										_
at UNLV	INJ										
at Wyoming	INJ										
NEVADA	INJ										
NEW MEXICO	INJ										_
at Colorado State	DNP										
at Air Force	DNP										_
UTAH STATE	DNP										
SAN JOSE STATE	1	0-0	0-0	0-0	0-0-0	0	0	0	0	0	0
at Nevada	DNP										
BOISE STATE	1	0-0	0-0	0-0	0-0-0	0	0	0	0	0	0
at Utah State	DNP										
UNLV	DNP										
at Fresno State	DNP										
COLORADO STATE	2	0-1	0-1	0-0	0-0-0	0	0	0	0	0	0
at New Mexico	DNP										_
at Boise State	DNP										
WYOMING	1	0-1	0-0	0-0	0-0-0	0	0	0	0	0	0
vs. Colorado State	DNP										
vs. San Jose State	1_	0-0	0-0	0-0	0-0-0	0	0	0	0	0	0
vs. Utah State	DNP										
vs. Charleston	DNP										
vs. Furman	2	1-1	1-1	0-0	0-0-0	0	3	0	0	0	0
vs. Alabama	DNP										

MISCELLANEOUS STATS/SAN DIEGO STATE RECORD											
2022-	23 Season		Career								
Category	Games	SDSU W/L	Games	SDSU W/L							
Double-Figure Scoring	0	0-0	0	0-0							
15-Point Games	0	0-0	0	0-0							
Led SDSU in Scoring	0	0-0	0	0-0							
Led SDSU in Rebounding	0	0-0	0	0-0							
Led SDSU in Assists	0	0-0	0	0-0							
Multiple Three-Pointers	0	0-0	0	0-0							
One Turnover or Less	7	7-0	33	32-1							

Consecutive Games	Current	Long
Consecutive Games Played	1	
Without Fouling Out	35	35°
Scoring A Point	1	7
At Least One Three-Pointer	1	1'
One Turnover or Less	8	27

⁻ Denotes an active streak

BARNETT CAREER STATISTICS

Year	G-GS	MinAvg.	FG-FGA	Pct.	3P-3PA	Pct.	FT-FTA	Pct.	OR	DR	Reb	Avg.	PF-D	AT	TO	BS	ST	Pts	Avg.
19-20	10-0	16-1.6	1-6	.167	0-1	.000	1-2	.500	0	0	0	0.0	5-0	2	2	0	1	3	0.3
20-21	8-0	17-2.1	2-3	.667	0-0	.000	0-0	.000	0	2	2	0.3	1-0	4	3	0	3	4	0.5
21-22	8-0	18-2.3	2-4	.500	0-0	.000	0-0	.000	1	1	2	0.3	0-0	1	1	0	1	4	0.5
22-23	9-0	28-3.1	2-8	.250	2-4	.500	0-0	.000	1	2	3	0.3	2-0	3	4	0	1	6	0.7
TOTAL	35-0	79-2.3	7-21	.333	2-5	.400	1-2	.500	2	5	7	0.2	8-0	10	10	0	6	17	0.5

23 at Wyoming (1/7/23) Season Career 23 at Wyoming (1/7/23)

Rebounds

7 vs. UNLV (2/11/23) Season 7 vs. UNLV (2/11/23) Career

Assists

7 vs. UNLV (2/11/23) Season Career 7 vs. UNLV (2/11/23)

Field Goals

8 at Wyoming (1/7/23) Season Career 8 at Wyoming (1/7/23)

Field Goals Attempted

15 at Wyoming (1/7/23) Senson 1 15 at Wyoming (1/7/23)

Three-Point Field Goals

5 at Wyoming (1/7/23) Season 5 at Wyoming (1/7/23) (nreer

Three-Point FG Attempted

11 at Wyoming (1/7/23) Career 11 at Wyoming (1/7/23)

Free Throws

5 vs. Colorado State (2/21/23) 5 vs. Saint Mary's (12/10/22)

5 vs. Colorado State (2/21/23)

5 vs. Saint Mary's (12/10/22) 5 vs. UC Riverside (11/9/21)

5 vs. Nevada (3/12/21)

Free Throws Attempted
Season 8 vs. Saint Mary's (12/10/22) Career 8 vs. Saint Mary's (12/10/22)

<u>Steals</u>

Career

Season 6 vs. Brigham Young (11/11/22) Career 6 vs. Brigham Young (11/11/22)

Blocked Shots

1 vs. Alabama (3/24/23) 1 vs. IIC Irvine (11/29/22)

1 at Stanford (11/15/22)

1 vs. Alabama (3/24/23) 1 vs. UC Irvine (11/29/22)

1 at Stanford (11/15/22)

1 at Utah State (1/26/22)

1 vs. Boise State (1/22/22)

1 vs. Colorado State (1/8/22)

1 vs. Long Beach State (11/30/21)

1 vs. Pepperdine (12/6/20)

Minutes Played

36:12 at Utah State (2/8/23) Season 35:12 at Utah State (2/8/23)



LAMONT BUTLER

GUARD • 6-2 • 195 • JUNIOR - 2L MORENO VALLEY, CALIF. (RIVERSIDE POLY HIGH)

SDSU Record: 72-19 (.791) MW Record: 41-10 (.804)

2022-23 Mountain West All-Defensive Team, Third Team All-Mountain West

2021-22 Mountain West All-Defensive Team Paycom Wooden Legacy All-Tournament Team

2020-21 Mountain West Scholar-Athlete, Academic All-Mountain West

Quick Hits

- A physical guard who can score from all three levels and is an elite defender.
- Was the only Aztec true freshman (2020-21) to start back-to-back games since Nathan Mensah on March 15 & 16, 2019 and is just the third freshman in the last five seasons to start a game for SDSU (Matt Mitchell & Nathan Mensah).
- Was the 25th Aztec since the start of the 1999-00 season to finish a game with a 6:1 assists-to-turnover ratio (vs. Cal State Fullerton - 11/7/22) and if you include his 4 steals, he is one of two SDSU players, and the first since Deandre Moore vs. Wyoming on 3/1/01.
- Since the start of the Dutcher/Fisher era (1999-00) is just the second Aztec to have four steals & <u>a 6:1 assist-to-turnover ratio in a game (also Deandre Moore vs. Wyoming on March 1, 2001). He</u> did it in the season opener vs. Cal State Fullerton (11/7).
- In five career NCAA tournament games, has 30 points (6.0 ppg), 20 rebounds (4.0 rpg) and 19 assists (3.8 apg) in 106 minutes (20.1 mpg).

As a Junior (2022-23 Season)

MW Rankinas: No. 2 in steals. No. 7 in assists. No. 10 in assists-to-turnover ratio

- Scored 11 pts vs. Cal State Fullerton (11/7) with three boards and a game-high 6 assists & 1 turnover and four steals. Since the start of the Dutcher/Fisher era (1999-00) he is just the second Aztec to have four steals and a 6:1 assist-to-turnover ratio in a game (also Deandre Moore vs. Wyoming on March 1, 2001).
- Back-to-back double digit scoring games for the first time this season, at Stanford (11/15) & vs. Ohio State (11/21), incl. a season-best 15 pts. vs. Ohio State, where he matched a career-high
- Set a career-high with 23 points at Wyoming (1/7) with a career-best five 3-pointers and overall eight made field goals.
- Scored in double figures for the first time eight games w/ 11 vs. CSU (2/21), his longest stretch
- Hit the game-winning three at New Mexico (2/25) to secure at least a share of the MW RS title.
- Became the second Aztec to record at least 12 points, 6 rebounds and 6 assists in an NCAA Tournament game against Furman (3/18), joining Richie Williams vs. Indiana on March 16, 2006.

As a Sophomore (2021-22 Season)

MW Rankings: No. 2 in steals

NCAA Rankings: No. 104 in steals per game, No. 191 in steals

- In the first seven games, averaged 9.7 points on 45.8 percent shooting (22-of-48), 47.1 percent from distance (8-of-17) and 72.7 percent from the line (16-of-22), 2.1 rebounds and 2.0 assists, before a wrist injury sidelined him for 40 days.
- Led the team and was second in the Mountain West in steals (46).
- Scored a career-best 16 points (6-of-6 FG & 3-of-3 3FG) vs. Georgetown in the semifinal of the Paycom Wooden Legacy (the first SDSU player in 26 seasons to post a perfect night shooting from the field with at least six field goal attempts and at least three 3-point field goal attempts).

As A Freshman (2020-21 Season)

- Is the only player, regardless of class, to compile at least 13 points & five steals off the bench (at Utah State on 1/16/21) for SDSU in the last 26 years.
- Combine his 13 pts & 5 steals at Utah State & he is just the third San Diego State true freshman
- to have at least that many points and steals in a game since the start of the 1996-97 season (Kyle Spain & Richie Williams in 2005-06).
- His 13 pts at Utah State (1/16) are the most by a San Diego State true freshman since Matt Mitchell scored 17 points at Air Force on Feb. 21, 2018.

Trending (entering the NCAA Elite Eight)

- The team is 72-19 in games in which he has played, and is 49-13 in his starts.
- In MW games this year, he averaged 8.6 pts. on 56-of-142 (39.4 percent) from the field, 20-of-59 (33.9 percent) from beyond the arc and 23-of-28 (82.1 percent) from the line.
- In games in which he has one or fewer turnovers San Diego State has a 38-7 record & in games in which he has started and recorded one or fewer turnovers, SDSU is 20-5.
- Has 14 games of three or more steals and in those contests San Diego State has an 13-1 record.
- In his first two seasons, 55 total games, had 12 double figure scoring games, versus 12 in 36 games this season.
- Averaged 9.0 points, 4.0 rebounds and 2.7 assists per game in the Mountain West Tournament (3 games).
- Is averaging 7.7 points, 4.0 rebounds and 5.0 assists in three NCAA Tournament games.

BUTLER CAREER STATISTICS

Year	G-GS	MinAvg.	FG-FGA	Pct.	3P-3PA	Pct.	FT-FTA	Pct.	OR	DR	Reb	Avg.	PF-D	AT	TO	BS	ST	Pts	Avg.
20-21	28-2	349-12.4	40-101	.396	9-31	.290	32-48	.667	5	43	48	1.7	49-1	43	35	1	24	121	4.3
21-22	27-25	685-25.4	70-179	.391	23-70	.329	34-44	.773	11	46	57	2.1	67-1	57	53	4	46	197	7.3
22-23	36-35	921-25.6	112-276	.406	34-107	.318	47-65	.723	15	82	97	2.7	102-1	121	71	3	55	305	8.5
TOTAL	91-62	1,954-21.5	222-556	.399	66-208	.317	113-157	.720	31	171	202	2.2	218-3	221	159	8	125	623	6.8

	2022	-23	GAM	E-BY-	GAM	ie stat	ISTI	CS				
Opponent	GS	MP	FG	3FG	FT	O-D-R	PF	TP	Α	TO	s	В
CAL STATE FULLERTON	*	23	5-10	1-4	0-0	0-3-3	3	-11	6	1	4	0
BRIGHAM YOUNG	*	23	2-4	1-2	0-0	0-2-2	4	5	4	4	6	0
at Stanford	*	28	3-5	2-3	3-4	0-0-0	1	-11	6	0	1	_1
vs. Ohio State	*	31	6-12	1-3	2-2	0-2-2	2	15	3	0	1	0
vs. Arizona	*	25	2-8	0-2	0-0	0-0-0	4	4	1	5	1	0
vs. Arkansas	*	22	3-9	0-1	3-5	0-2-2	2	9	0	3	1	0
UC IRVINE	*	30	3-7	0-3	0-0	0-4-4	4	6	4	_1_	3	_1
OCCIDENTAL	*	17	3-5	2-3	1-2	1-3-4	0	9	3	_1_	0	0
TROY	*	22	0-6	1-4	0-0	0-2-2	3	5	3	2	2	0
vs. Saint Mary's	*	30	3-7	0-1	5-8	0-3-3	2	11	2	0	1	0
KENNESAW STATE	*	23	4-7	1-2	0-2	0-1-1	4	9	3	2	4	0
UC SAN DIEGO	*	24	2-8	1-3	0-0	0-3-3	3	5	3	2	1	0
AIR FORCE	*	21	3-6	0-2	0-0	0-2-2	2	6	2	4	2	0
at UNLV	*	15	4-5	1-1	0-0	0-0-0	4	9	0	2	0	0
at Wyoming	*	28	5-15	5-11	2-2	1-1-2	2	23	2	0	1	0
NEVADA	*	31	5-9	2-5	3-4	0-2-2	4	15	4	4	2	0
NEW MEXICO	*	26	3-9	1-5	2-2	0-1-1	3	9	4	3	2	0
at Colorado State	*	34	7-14	2-4	3-4	0-2-2	2	19	2	- 1	2	0
at Air Force	*	32	3-11	1-4	4-4	1-2-3	3	-11	0	2	0	0
UTAH STATE	*	24	2-5	2-2	2-2	0-2-2	3	8	4	3	2	0
SAN JOSE STATE	*	27	3-7	1-3	1-3	0-3-3	4	8	5	0	1	0
at Nevada	*	21	1-6	1-3	0-0	0-2-2	5	3	5	2	0	0
BOISE STATE	*	24	3-7	0-1	1-2	0-3-3	4	7	5	- 1	1	0
at Utah State	*	36	2-12	0-3	0-0	0-2-2	2	4	5	3	1	0
UNLV	*	26	3-8	1-5	0-0	3-4-7	4	7	7	5	1	0
at Fresno State	*	29	1-6	0-2	0-0	0-2-2	1	2	1	1	2	0
COLORADO STATE	*	24	3-4	0-1	5-5	1-2-3	1	11	5	2	3	0
at New Mexico	*	20	4-11	2-4	0-0	2-2-4	2	10	2	3	1	0
at Boise State	*	20	1-4	1-1	0-0	1-3-4	3	3	-1	2	1	0
WYOMING		22	0-3	0-2	0-0	0-3-3	3	0	6	2	2	0
vs. Colorado State	*	33	5-14	2-6	4-5	2-3-5	1	16	1	1	0	0
vs. San Jose State	*	24	2-7	1-2	2-3	0-3-3	2	7	4	2	0	0
vs. Utah State	*	29	2-3	0-1	0-0	0-4-4	4	4	3	2	1	0
vs. Charleston	*	30	3-5	1-3	0-0	0-2-2	4	7	5	3	0	0
vs. Furman	*	26	5-10	0-3	2-2	2-4-6	3	12	6	2	2	0
vs. Alabama	*	22	1-7	0-2	2-4	1-3-4	4	4	4	0	3	_1

MISCELLANEOUS STATS/SAN DIEGO STATE RECORD

2022-	23 Season		Career					
Category	Games	SDSU W/L	Games	SDSU W/L				
Double-Figure Scoring	12	11-1	24	20-4				
15-Point Games	5	5-0	7	6-1				
Led SDSU in Scoring	3	3-0	5	4-1				
Led SDSU in Rebounding	0	0-0	0	0-0				
Led SDSU in Assists	15	14-1	23	21-2				
Multiple Three-Pointers	8	8-0	15	12-3				
Multiple Steals	15	14-1	35	31-4				
One Turnover or Less	13	12-1	45	38-7				

Consecutive Games	Current	Long
Consecutive Games Played	56	56*
Scoring A Point	6	34
One Turnover or Less	1	5

^{* -} Denotes an active streak

Points

Season 8 vs. Occidental (12/2/22)

Rebounds

Season 3 vs. Occidental (12/2/22)

Assists

Season 1 vs. Occidental (12/2/22)

Field Goals

Season 3 vs. Occidental (12/2/22)

Field Goals Attempted

son 5 vs. Occidental (12/2/22)

Three-Point Field Goals

Inree-Point Field God

Three-Point FG Attempted

Season

Free Throws

Season 2 vs. Occidental (12/2/22)

Free Throws Attempted

ason 2 vs. Occidental (12/2/22)

Steals

Season

Blocked Shots

Season 1 vs. Occidental (12/2/22)

Minutes Played

Season 13:54 vs. Occidental (12/2/22)



11 • DEMARSHAY JOHNSON JR.

FORWARD ● 6-10 ● 235 ● REDSHIRT FRESHMAN - HS OAKLAND, CALIF. (SALESIAN COLLEGE PREP)

SDSU Record: 8-0 (1.000) MW Record: 3-0 (1.000)

Quick Hits

 In four high school seasons, led his team to a 101-12 record, including a 37-0 mark in Tri-County Athletic League (TCAL) play.

As A Sophomore (2022-23 Season)

- Appeared in his first game as an Aztec playing 4 minutes vs. Cal State Fullerton (11/7).
- Scored a season-high eight points in the win over Occidental (12/2), also added 3 rebs, a block

As A Freshman (2021-22 Season)

Utilized his redshirt season.

High School

- A 2021 graduate of Salesian College Prep in Richmond, California.
- A three-star recruit according to Rivals and 247Sports, who also had him rated as the No. 27
 center in the nation.
- The program won three TCAL championships and back-to-back (2017-18 & 2018-19) CIF North Coast Section Division III titles.
- As a sophomore earned honorable mention All-TCAL distinction as Salesian went 31-1, including 10-0 in league play.
- As a junior (2019-20) Salesian posted a 25-7 record, were TCAL champions with a 10-0 mark, and reached the semifinals of the CIF North Coast Section Open Division playoffs.
- In each of his first three years, Salesian finished the season nationally ranked No. 16 (2017-18),
 No. 14 (2018-19) and No. 31 (2019-20) according to maxpreps.com.
- Selected San Diego State among offers from UNLY, Pepperdine, and Cal Poly among others.

	2022-23	GAM	E-BY-	GAN	IE STAT	ISTI	CS				
Opponent	GS MP	FG	3FG	FT	O-D-R	PF	TP	Α	TO	s	В
CAL STATE FULLERTON	4	0-0	0-0	0-0	0-0-0	1	0	0	0	0	0
BRIGHAM YOUNG	DNP										
at Stanford	DNP										
vs. Ohio State	DNP										
vs. Arizona	DNP										
vs. Arkansas	DNP										
UC IRVINE	DNP										
OCCIDENTAL	14	3-5	0-0	2-2	1-2-3	0	8	1	1	0	_1
TROY	DNP										
vs. Saint Mary's	DNP										
KENNESAW STATE	6	0-0	0-0	0-0	0-1-1	0	0	0	2	0	0
UC SAN DIEGO	DNP										
AIR FORCE	DNP										_
at UNLV	DNP										
at Wyoming	DND										
NEVADA	DNP										
NEW MEXICO	DNP										
at Colorado State	DNP										
at Air Force	DNP										
UTAH STATE	DNP										
SAN JOSE STATE	DNP										
at Nevada	DNP										
BOISE STATE	1	0-0	0-0	0-0	0-1-1	0	0	0	0	0	0
at Utah State	DNP										
UNLV	DNP										
at Fresno State	DNP										
COLORADO STATE	2	0-0	0-0	0-0	0-0-0	0	0	0	0	0	0
at New Mexico	DNP										
at Boise State	DNP										
WYOMING	1	0-0	0-0	0-0	0-0-0	0	0	0	0	0	0
vs. Colorado State	DNP										
vs. San Jose State	1	0-0	0-0	0-0	0-0-0	0	0	0	- 1	0	0
vs. Utah State	DNP										
vs. Charleston	DNP										_
vs. Furman	2	0-0	0-0	0-0	0-0-0	0	0	0	0	0	0
vs. Alabama	DNP										_

2022-	23 Season		Career	
Category	Games	SDSU W/L	Games	SDSU W/I
Double-Figure Scoring	0	0-0	0	0-0
15-Point Games	0	0-0	0	0-0
Double Figure Rebounds	0	0-0	0	0-0
Led SDSU in Scoring	0	0-0	0	0-0
Led SDSU in Rebounding	0	0-0	0	0-0
Led SDSU in Assists	0	0-0	0	0-0
Multiple Blocked Shots	0	0-0	0	0-0
One Turnover or Less	6	6-0	6	6-0
Consecutive Games	Current	Long		
Consecutive Games Played	1	1*		
Without Fouling Out	8	8*		
Scoring A Point	-	<u> </u>		
One Turnover or Less	5	5*		

JOHNSON JR. CAREER STATISTICS

Year	G-GS	MinAvg.	FG-FGA	Pct.	3P-3PA	Pct.	FT-FTA	Pct.	OR	DR	Reb	Avg.	PF-D	AT	TO	BS	ST	Pts	Avg.
22-23	8-0	31-3.9	3-5	.600	0-0	.000	2-2	1.000	1	4	5	0.6	1-0	1	4	1	0	8	1.0

21 vs. Alabama (3/24/23) Season 21 at UNLV (12/31/22) 21 vs. Arizona (11/22/22) 21 vs. Brigham Young (11/11/22) Career 39 vs. Abilene Christian (3/11/22)*

Rebounds

6 at UNLV (12/31/22) Season 8 vs. Utah Valley (1/12/22)* Career

Assists

7 vs. Boise State (2/3/23) Season Career 13 vs. Portland (12/30/20)*

Field Goals

9 vs. Alabama (3/24/23) Season 12 vs. UC San Diego (12/12/21)* Career

Field Goals Attempted

16 vs. Alabama (3/24/23) Season 16 vs. Arizona (11/22/22) Caree 24 at Long Beach State (12/6/20)*

Three-Point Field Goals

4 at New Mexico (2/25/23) 4 at UNLV (12/31/22) 4 vs. UC San Diego (12/20/22) 4 vs. Cal State Fullerton (11/7/22)

5 at California Baptist (3/5/21)* Career 5 at Dixie State (2/6/21)* 5 at Long Beach State (12/6/20)*

Three-Point FG Attempted

9 at New Mexico (2/25/23) Season 12 at California Baptist (3/5/21) * Career

Free Throws

9 at UNLV (12/31/22) 17 vs. Abilene Christian (3/11/22)*

Free Throws Attempted

11 at UNLV (12/31/22) Season Career 20 vs. Abilene Christian (3/11/22)*

Steals

4 at Stanford (11/15/22) Season 6 vs. UC San Diego (12/12/21)* Career 6 vs. McNeese (12/1/21)*

Blocked Shots

2 vs. UNLV (2/11/23) Season 2 vs. UNLV (2/11/23) Career 2 vs. CSUN (11/30/20)*

Minutes Played

35:46 vs. Troy (12/5/22) Season 42 at California Baptist (1/17/22) *

* - at Seattle U



12 • DARRION TRAMMELL (DAIRY-on trah-MEL)

GUARD • 5-10 • 175 • SENIOR - TR

MARIN CITY, CALIF. (ST. IGNATIUS HIGH/CITY COLLEGE OF SAN FRANCISCO/SEATTLE U)

2021-22 NABC First Team All-District 6, First Team All-WAC, All-Defensive Team & All-Tournament Team

SDSU Record: 29-6 (.828) MW Record: 15-3 (.833)

2020-21 NABC First Team All-District 6, First-Team All-WAC, All-Newcomer Team & All-Tournament Team

Quick Hits

Can play both point and shooting guard & score from all three levels.

One of four players in Division I who totaled at least 539 points, dished out at least 157 assists and had a 1.73:1 assist-to-turnover ratio in 2021-22 and if you add his 5-10 height to the mix, he is the only player to accomplish those statistics in 2021-22.

Left Seattle U ranked on its career lists, No. 2 in free throw percentage (.840), No. 2 in steals average (2.3/g), No. 3 in assists average (5.1), No. 9 in steals (123) and No. 10 in scoring average (18.7 ppg).

Mountain West Player of the Week (Nov. 14)

As a Senior (2022-23 Season)

MW Rankings: No. 5 in assist-to-turnover ratio, No. 7 in steals, No. 11 in assists

- Made his Aztec debut vs. Cal State Fullerton (11/7) & totaled a team-high 18 pts on 6-of-7 shooting, incl. 4-of-5 from behind the arc.
- Became the first Aztec to shoot at least .857 (6-of-7 FG) with a minimum 6 made field goals in his <u>SDSU debut since at least the start of the 1996-97 seaso</u>
- Led the team with six assists and four steals at Stanford (11/15).
- Matched a season-best w/ 21 pts. vs. Arizona (11/22).
- Tallied 44 points (14.7 ppg.) over three games at the Maui Jim Maui Invitational. Set a season-best w/ 6 rebs. at UNLV (12/31)
- Scored 21 points with five rebounds on 9-of-16 shooting (3-of-5 3PFG) against top-seeded Alabama in the Sweet 16.

As a Junior at Seattle U (2021-22 Season)

WAC Rankings: No. 1 in assists, No. 1 in assists per game, No. 1 in steals, No. 1 in steals per game, No. 2 in free throws, No. 3 in free throw attempts, No. 5 in points, No. 5 in free-throw percentage, No. 5 in points per game, No. 6 in field goal attempts, No. 6 in minutes per game, No. 7 in field goals, No. 7 in field-goal percentage, No. 8 in assist-to-turnover ratio, No. 8 in minutes, No. 9 in 3-point field goal attempts

NCAA Rankings: No. 5 in steals, No. 5 in steals per game, No. 19 in free throws, No. 33 in free throw attempts, No. 39 in assists per game, No. 45 in assists, No. 96 in points per game, No. 110 in points, No. 116 in free-throw percentage, No. 143 in field goal attempts, No. 177 in assist-to-turnover ratio

- Ranked as the 5th most productive pick and roll scorer in the nation (6.9 ppg) according to Synergy In the 21 games in which he made a minimum of four field goals, the team was 15-6, and in the 16
- games in which he shot at least 40.0 percent from the floor, the Redhawks were 11-5. Reached double figure scoring in 28-of-31 games averaging 17.3 ppg (No. 5 in the WAC).
- Led the WAC in steals (78), assists (155) and assists per game.

As a Sophomore at Seattle U (2020-21 Season)

WAC Rankings: No. 1 in points, No. 1 in points per game, No. 1 in field goal attempts, No. 1 in field goals, No. 1 in steals, No. 1 in steals per game, No. 1 in 3-point field goals, No. 1 in 3-point field goal attempts, No. 1 in free throw attempts, No. 1 in free throws, No. 1 in free-throw percentage, No. 1 in minutes, No. 2 in assists, No. 2 in assists per game, No. 2 in 3-point field goals per game, No. 2 in minutes per game, No. 3 in assist-to-turnover ratio, No. 6 in field goal percentage

NCAA Rankings: No. 17 in free throws, No. 19 in points per game, No. 33 in assists per game, No. 34 in free throw attempts, No. 36 in free-throw percentage, No. 38 in steals per game, No. 43 in points, No. 47 in assists, No. 47 in minutes per game, No. 51 in steals, No. 56 in field goal attempts, No. 115

- Led the WAC (No. 19 nationally) in scoring at 20.5 ppg, reaching double figure scoring 21 times, including 11 games of 20 or more and three games of 30 or more points.
- Made at least three buckets in every contest, led by a single-game best 11 field goals at Dixie State (2/6) and also knocked down 10 baskets at Long Beach State (12/6) and at Dixie State (2/5). The two Dixie State games marked the sixth time since the start of the 2008-09 season that a Redhawk made 10 or more buckets in back-to-back games
- Ranked No. 33 nationally and No. 3 in the WAC in assists (5.3/g).
- Led the conference and was No. 36 nationally with a 86.6 percent shooting mark from the line.

Trending (entering the NCAA Elite Eight)

- In 89 career games, has 65 in which he has scored at least 10 points and his team is 45-20 in those contests.
- One of eight active players in the nation to score at least 1,350 points, while shooting at least 39 percent, and dishing out at least 390 assists since the start of 2020-21.
 One of six active players in Division I, since the start of the 2020-21 campaign, who has shot at least 81.8 percent from the line with a minimum of 445 attempts.
- The only player in the MW with at least 110 assists, at least 45 steals this year, and no more than 57 turnovers.
- For his career, he has a 1.72:1 assist-to-turnover ratio on 390 dimes in 89 career games (4.4 per game).
- Only active player under 5' 11" in the nation, who since the start of the 2020-21 season has at least 390 assists, 170 steals and 14 blocked shots. Scored 19 points (6.3 avg.) with 8 rebounds (2.7 avg.) in the Mountain West Tournament (3 games).
- In two NCAA Tournament games this season, is averaging 13.0 points, 3.7 rebounds and 1.0 assists per game.

	2022	2-23	GAM	E-BY-	GAM	e stat	ISTI	CS				
Opponent	GS	MP	FG	3FG	FT	O-D-R	PF	TP	Α	TO	s	В
CAL STATE FULLERTON	*	24	6-7	4-5	2-2	0-2-2	1	18	1	2	3	(
BRIGHAM YOUNG	*	35	6-13	3-5	6-8	1-2-3	- 1	21	4	1	1	(
at Stanford	*	29	0-5	0-2	6-7	0-3-3	3	6	6	1	4	(
vs. Ohio State	*	23	1-8	0-3	4-6	0-2-2	1	6	4	1	1	(
vs. Arizona	*	30	6-16	1-7	8-9	0-2-2	4	21	2	1	3	(
vs. Arkansas	*	34	5-13	1-4	2-2	0-2-2	0	13	2	2	2	(
UC IRVINE	*	31	3-8	1-3	0-0	0-1-1	3	7	5	3	1	(
OCCIDENTAL		INJ										
TROY	*	36	4-13	1-6	5-5	0-4-4	4	14	4	2	2	(
vs. Saint Mary's	*	27	3-11	1-4	0-1	0-2-2	3	7	4	2	0	(
KENNESAW STATE	*	24	5-13	2-7	2-2	2-2-4	2	14	4	0	2	(
UC SAN DIEGO	*	28	6-11	4-6	2-2	0-5-5	0	18	4	1	3	(
AIR FORCE	*	31	2-8	1-5	1-2	0-0-0	- 1	6	5	2	1	1
at UNLV	*	34	4-8	4-5	9-11	2-4-6	0	21	5	3	1	(
at Wyoming	*	26	1-5	1-2	1-2	0-0-0	2	4	3	2	2	(
NEVADA	*	28	2-3	2-3	0-0	0-1-1	3	6	4	2	0	(
NEW MEXICO	*	26	1-8	0-5	2-6	0-1-1	- 1	4	0	0	0	(
at Colorado State	*	32	4-11	0-5	3-4	0-3-3	0	11	6	5	3	(
at Air Force	*	30	5-11	1-4	1-1	0-2-2	-1	12	2	2	1	(
UTAH STATE	*	29	2-7	1-3	2-2	0-3-3	0	7	4	-1	1	(
SAN JOSE STATE	*	23	2-7	2-5	1-1	1-2-3	3	7	2	0	1	(
at Nevada	*	22	4-10	0-5	2-2	0-1-1	2	10	4	2	2	(
BOISE STATE	*	26	2-7	0-2	0-0	0-2-2	2	4	7	3	1	(
at Utah State	*	10	2-5	1-2	0-1	0-1-1	2	5	-1	0	0	(
UNLV	*	23	0-4	0-2	0-0	1-0-1	-1	0	6	6	0	2
at Fresno State	*	26	2-6	0-1	0-0	0-1-1	0	4	2	0	3	(
COLORADO STATE	*	29	4-8	1-3	2-3	0-2-2	0	11	5	1	0	(
at New Mexico	*	32	6-15	4-9	2-4	0-2-2	1	18	3	2	2	(
at Boise State	*	29	2-9	1-6	2-3	0-0-0	-1	7	2	2	1	(
WYOMING		21	1-6	1-3	0-0	0-2-2	2	3	2	2	0	(
vs. Colorado State	*	20	0-5	0-3	0-1	1-4-5	0	0	2	1	1	1
vs. San Jose State	*	28	4-7	2-3	5-6	0-2-2	- 1	15	1	0	1	(
vs. Utah State	*	20	2-7	0-3	0-0	0-1-1	4	4	1	0	0	(
vs. Charleston	*	23	1-7	1-6	2-5	0-4-4	3	5	1	3	0	(
vs. Furman	*	25	4-9	3-6	2-2	0-2-2	3	13	2	1	1	(
vs. Alabama	*	30	9-16	3-5	0-0	0-5-5	1	21	0	1	2	(

MISCELLANEOUS STATS/SAN DIEGO STATE & SEATTLE U RECORD

2022-	23 Season		Career	
Category	Games	SDSU W/L	Games	SDSU/SU W/L
Double-Figure Scoring	16	13-3	65	45-20
15-Point Games	8	7-1	45	30-15
Double-Figure Assists	0	0-0	1	1-0
Double Doubles	0	0-0	1	1-0
Led TEAM in Scoring	6	5-1	32	20-12
Led TEAM in Rebounding	0	0-0	6	3-3
Led TEAM in Assists	19	15-4	67	45-22
Multiple Steals	13	10-3	46	29-17
One Turnover or Less	17	15-2	25	22-3

	Consecutive Games	Current	Lon
,	Consecutive Games Played	28	28
	Scoring A Point	5	7
	One Turneyer or Less	2	

TRAMMELL CAREER STATISTICS *-at:														at Seattle	<u> </u>				
Year	G-GS	MinAvg.	FG-FGA	Pct.	3P-3PA	Pct.	FT-FTA	Pct.	OR	DR	Reb	Avg.	PF-D	ΑT	TO	BS	ST	Pts	Avg.
20-21*	23-18	820-35.7	148-359	.412	46-132	.348	129-149	.866	14	73	87	3.8	57-2	123	79	6	45	471	20.5
21-22*	31-31	1036-33.5	162-403	.402	54-158	.342	161-196	.821	15	102	117	3.8	70-1	157	91	4	80	539	17.4
22-23	35-34	944-27.0	111-307	.362	47-148	.318	74-100	.740	8	72	80	2.3	56-0	110	57	4	46	343	9.8
TOTAL	89-83	2,799-31.4	421-1,069	.394	147-438	.336	364-445	.818	37	242	279	3.2	183-3	390	227	14	171	1,353	15.2

Points

23 vs. Brigham Young (11/11/22) Season 23 vs. Brigham Young (11/11/22)

Rebounds

12 vs. UC San Diego (12/20/22) Season 12 vs. UC San Diego (12/20/22) Career

Assists

	3 vs. UC Irvine (11/29/22)
	3 vs. Cal State Fullerton (11/7/22)
Career	3 vs. Colorado State (3/9/23)
	3 vs. UC San Diego (12/20/22)
	3 vs. UC Irvine (11/29/22)
	3 vs. Cal State Fullerton (11/7/22)

3 vs. Colorado State (3/9/23)

3 vs. UC San Diego (12/20/22)

Field Goals

Season	8 vs. Wyoming (3/4/23)
	8 vs. Brigham Young (11/11/22)
C	0 W

3 vs. Wyoming (3/4/23) 8 vs. Brigham Young (11/11/22)

Field Goals Attempted

16 vs. Brigham Young (11/11/22) Season Career 16 vs. Brigham Young (11/11/22)

Three-Point Field Goals

Season Career

Three-Point FG Attempted

2 vs. Brigham Young (11/11/22) Career 2 vs. Brigham Young (11/11/22) 2 vs. Northwestern State (12/2/20)*

Free Throws

10 vs. Kennesaw State (12/12/22) Season Career 12 vs. Purdue Ft. Wayne (11/11/18)+

Free Throws Attempted

11 vs. Kennesaw State (12/12/22) Season 11 vs. Brigham Young (11/11/22) 14 vs. Purdue Ft. Wayne (11/11/18)+ Career

Steals

3 vs. Arizona (11/22/22) Season Career 3 vs. Arizona (11/22/22) 3 vs. UC Irvine (11/21/19)*

Blocked Shots

3 vs. Colorado State (3/9/23) Season 4 vs. Purdue Ft. Wayne (11/11/18)+

Minutes Played

28:35 vs. Brigham Young (11/11/22) Season 28:35 vs. Brigham Young (11/11/22) Career

I-DEE CADEED CTATICTICS

* - at TCU

+ - at Ohio State



13 • JAEDON LEDEE (JAY-den)

FORWARD • 6-9 • 240 • SENIOR - TR HOUSTON, TEXAS (THE KINKAID SCHOOL/OHIO STATE/TCU)

SDSU Record: 30-6 (.833) MW Record: 15-3 (.833)

2022-23 Mountain West All-Tournament Team

Quick Hits

- First name is pronounced JAY-den.
- Sat out the 2021-22 season due to NCAA transfer rules.

As a Senior (2022-23 Season)

MW Rankings: No. 7 in offensive rebounds, No. 11 in rebounding

- Scored 11 points and dished out a career-best 3 assists vs. Cal State Fullerton (11/7), in his first career name as an Aztec
- Totaled 23 points vs. Brigham Young, a career-high, on 8-of-16 FGs, both also career-bests.
- Was an efficient 6-of-8 (.750) from the floor in a 14-point effort at Stanford (11/15), his third straight double digit scoring effort to start his Aztec career.
- Grabbed a then career-high matching and season-best 8 rebounds vs. Saint Mary's (12/10).
- In his first start as an Aztec, pulled down a career-high 12 rebounds, equaling a career-best w/ 5 offensive boards and three assists.
- Led the team in rebounds with 5 at Nevada (1/31).
- Recorded his first double double as an Aztec (14 pts, 10 rebs) at Utah State (2/8) and the second of his college career.
- Totaled 13 points and 10 rebounds against Utah State (3/11) in the Mountain West Championship
- Averaged 8.3 points, 6.0 rebounds. 1.7 assists and 1.0 block per game at the Mountain West Tournament (March 9-11), earning all-tourney honors

As a Senior (2021-22 Season)

Utilized his redshirt season

As a Junior at TCU (2020-21 Season)

- Played in 23 of the team's 26 games, including his first start for the Horned Frogs vs. Providence (12/9).
- Set career-highs in points, points per game, assists, rebounds, minutes, field goals, field goal attempts and field goal percentage.
- Totaled three double figure scoring games including a career-high 20 points at West Virginia (3/4).
- Ranked No. 5 on the team in points per game (5.8) despite playing fewer minutes than any of the top-9 regular players.
- Twice, at lowa (2/9) & at Vest Virginia (3/4) equaled a career-best with 8 rebounds, among nine MISCELLANEOUS STATS/OHIO STATE-TCU RECORD names of 5+ rehounds
- 3.9 rebounds per game ranked No. 3 on the team & his 40 offensive boards were the second most among the Horned Frogs.

As a Sophomore at TCU (2019-20 Season)

- Played in all 30 games for the Horned Frogs.
- Made his TCU debut vs. Air Force (11/18) after transferring from Ohio State.
- His .523 field goal percentage (23-of-44) ranked No. 2 on the squad.
- Twice scored a season-high 11 points vs. Winthrop (12/11) & at Oklahoma (1/18).

As a Freshman at Ohio State (2018-19 Season)

- Made his collegiate debut vs. Purdue Fort Wayne (11/11) and played in 26 games.
- Reached double-figure scoring three times, including season-highs of 16 points vs. Purdue Fort Wayne (11/11) and at Purdue (3/2).

Trending (entering the NCAA Elite Eight)

- Is in the midst of his finest season in his college career.
- Reached double figure scoring in three consecutive games (Cal State Fullerton to Stanford) for the
- In 38 career games in which he grabs at least 5 rebounds, his team has a 29-9 record and he is 18-2 as an Aztec when he does it.
- In the last 10 games is averaging 9.4 points on 34-of-62 FG (54.8 percent) with 5.4 rebounds.
- A career 3.5 rebound per game player, in his last 26 contests is averaging 5.8 boards and set a career-high with 12 vs. UC San Diego (12/20).
- One of 11 Aztecs since the start of the Dutcher/Fisher era (1999-00), to have a game with at least 11 free throw attempts in which he shot at least .900 from the line (vs. Kennesaw State - 12/12).
- Against Mountain West teams he averaged 7.8 points (55.6 percent 50-of-90) and grabbing 5.1 rebounds and dishing out 0.7 assists.
- in the quarterfinal game (3/9) and 13 points and 10 rebounds in the championship (3/11).
- In three NCAA Tournament games this season, is averaging 7.3 points and 6.7 rebounds per game.

	2022	2-23	GAM	E-BY	-GAN	NE STAT	ISTI	CS				
Opponent	GS	MP	FG	3FG	FT	O-D-R	PF	TP	Α	TO	S	В
CAL STATE FULLERTON		18	4-9	0-1	3-6	1-3-4	1	11	3	1	1	0
BRIGHAM YOUNG		29	8-16	0-2	7-11	3-3-6	3	23	0	3	1	1
at Stanford		22	6-8	0-0	2-2	0-4-4	2	14	0	1	0	0
vs. Ohio State		21	2-6	0-0	2-2	1-4-5	2	6	1	1	0	_1
vs. Arizona		15	1-7	0-0	3-4	1-2-3	2	5	1	1	3	0
vs. Arkansas		15	2-4	0-0	2-2	0-1-1	3	6	0	0	0	0
UC IRVINE		13	0-2	0-1	0-0	1-2-3	0	0	3	0	0	0
OCCIDENTAL		17	2-4	0-0	3-4	3-2-5	1	7	2	0	0	0
TROY		- 11	1-1	0-0	2-2	1-1-2	2	4	0	2	0	0
vs. Saint Mary's		18	2-4	0-0	0-0	3-5-8	2	4	1	2	0	0
KENNESAW STATE		17	2-3	0-0	10-11	2-5-7	3	14	2	-1	2	0
UC SAN DIEGO	*	23	1-7	0-0	0-0	5-7-12	3	2	3	2	1	0
AIR FORCE		22	2-3	0-0	2-3	3-3-6	2	6	0	2	1	1
at UNLV		13	0-3	0-0	0-0	2-2-4	2	0	0	0	1	0
at Wyoming		18	2-2	0-0	4-4	4-5-9	2	8	0	1	1	0
NEVADA		16	4-5	0-1	1-1	1-5-6	1	9	1	0	0	0
NEW MEXICO		23	0-2	0-0	0-0	1-2-3	3	0	2	2	0	-1
at Colorado State		13	2-3	0-0	0-3	2-4-6	3	4	2	0	1	0
at Air Force		19	2-5	0-0	2-2	3-4-7	2	6	1	1	0	0
UTAH STATE		17	4-4	0-0	1-1	1-2-3	2	9	2	0	0	0
SAN JOSE STATE		17	4-7	0-0	1-3	4-0-4	2	9	0	0	0	0
at Nevada		20	3-4	0-0	2-2	0-5-5	3	8	1	-1	0	0
BOISE STATE		16	2-5	0-1	5-6	0-4-4	2	9	0	0	0	0
at Utah State		21	5-9	0-1	4-4	4-6-10	- 1	14	1	0	0	0
UNLV		20	2-5	0-0	2-3	1-2-3	3	6	1	2	1	1
at Fresno State		12	1-6	0-0	4-6	3-2-5	2	6	0	1	0	0
COLORADO STATE		21	4-8	0-1	6-6	2-4-6	1	14	0	1	0	0
at New Mexico		9	2-3	0-1	0-0	0-0-0	5	4	0	0	0	1
at Boise State		18	3-7	0-0	2-3	2-0-2	3	8	0	2	2	0
WYOMING		24	8-9	0-0	5-6	4-4-8	1	21	1	0	0	2
vs. Colorado State		19	3-5	0-0	4-6	5-3-8	2	10	3	5	0	3
vs. San Jose State		16	1-3	0-0	0-0	0-0-0	2	2	1	0	1	0
vs. Utah State		19	4-8	0-0	5-7	5-5-10	0	13	1	1	0	0
vs. Charleston		25	3-6	0-0	2-2	3-7-10	1	8	1	1	1	2
vs. Furman		17	1-4	0-0	0-0	1-3-4	2	2	2	0	1	0
vs. Alabama		18	5-9	0-0	2-4	1-5-6	0	12	0	1	0	1

2022-	23 Season		Career	SDSU/TCU/OSU
Category	Games	SDSU W/L	Games	W/L
Double-Figure Scoring	10	10-0	18	14-4
15-Point Games	2	2-0	5	3-2
Led TEAM in Scoring	4	4-0	8	6-2
Led TEAM in Rebounding	11	9-2	17	11-6
Led TEAM in Assists	1	1-0	1_	1-0
Multiple Blocked Shots	3	3-0	7	7-0
Multiple Steals	3	1-2	7	5-2
One Turnover or Less	27	24-3	96	58-38

	Consecutive Games	Current	Lon
t	Consecutive Games Played	59	59
	Without Fouling Out	8	6
	Scoring A Point	19	2
	One Turnover or Less	5	2

Averaged 8.3 points, 6.0 rebounds. 1.7 assists and 1.0 block per game at the Mountain West Tournament (March 9-11), including 10 points and 8 rebounds against Colorado State

LEVE	CAKE	CILAIC NO	1172														+ - at 0	hio State	*- at ICU
Year	G-GS	MinAvg.	FG-FGA	Pct.	3P-3PA	Pct.	FT-FTA	Pct.	OR	DR	Reb	Avg.	PF-D	AT	TO	BS	ST	Pts	Avg.
18-19+	26-2	171-6.6	18-47	.383	0-3	.000	41-55	.745	18	27	45	1.7	27-0	6	12	6	3	77	3.0
19-20*	30-0	350-11.6	23-44	.523	0-0	.000	36-51	.706	45	41	86	2.9	75-2	3	14	12	13	82	2.7
20-21*	23-1	349-15.2	49-91	.538	0-4	.000	35-50	.700	40	50	90	3.9	48-0	6	12	3	7	133	5.8
22-23	36-1	653-18.1	98-196	.500	0-9	.000	88-116	.759	73	116	189	5.3	68-1	36	35	14	18	284	7.9
TOTAL	115-4	1.519-13.2	188-378	.497	0-16	.000	200-272	.735	176	234	410	3.6	218-3	51	73	35	41	576	5.0

Points

Season 3 vs. Occidental (12/2/22) 3 vs. Cal State Fullerton (11/7/22)

Career 6 vs. Wyoming (1/30/21)

Rebounds

Season 2 vs. Occidental (12/2/22)
Career 2 vs. Occidental (12/2/22)
2 at Air Force (1/24/21)

Assists

Season Career

Field Goals

Season 1 vs. Occidental (12/2/22) 1 vs. Cal State Fullerton (11/7/22) Career 2 vs. Wyoming (1/30/21)

2 at Air Force (1/24/21)

Field Goals Attempted

Season 2 vs. Occidental (12/2/22) Career 3 vs. Long Beach State (11/30/21) 3 at Air Force (1/24/21)

Three-Point Field Goals

Season 1 vs. Occidental (12/2/22) 1 vs. Cal State Fullerton (11/7/22)

Career 1 vs. Occidental (12/2/22) 1 vs. Cal State Fullerton (11/7/22)

Three-Point FG Attempted

Season 2 vs. Occidental (12/2/22) Career 2 vs. Occidental (12/2/22) 2 vs. Long Beach State (11/30/21)

Free Throws

Season

Career 2 vs. Wyoming (1/30/21)

Free Throws Attempted

Season

Career 2 vs. Wyoming (1/30/21) 2 at Air Force (1/24/21)

Steals

Season

Career 1 vs. Long Beach State (11/30/21) 1 vs. Georgetown (11/25/21)

Blocked Shots

Season

Career 1 vs. UNLV (1/24/22)

Minutes Played

Season 5:08 vs. Occidental (12/2/22) Career 5:08 vs. Occidental (12/2/22)



14 • CADE ALGER (AL-jer)

FORWARD • 6-9 • 195 • JUNIOR - SQ OAKDALE, CALIF. (RIPON CHRISTIAN HIGH/SEATTLE U)

SDSU Record: 22-1 (.956) MW Record: 12-0 (1.000)

2020-21 Academic All-Mountain West

Quick Hits

- A non-scholarship player who has appeared in 22 games in his three seasons as an Aztec.
- His .833 field goal percentage (5-of-6), without minimums applied, was the highest on the squad
 in 2020-21.

As a Junior (2022-23 Season)

- Knocked down his first career 3-pointer vs. Cal State Fullerton (11/7).
- Scored his second career 3-pointer vs. Occidental, and hauled in 2 rebounds vs. Occidental (12/2).

As a Sophomore (2021-22 Season)

- Appeared in seven games and played a total of 15 minutes, all of the bench.
- Sank 2-of-8 field goal attempts.
- Set single-season bests with a block vs. UNLV (1/24) and two steals, one each vs. Georgetown (11/25) and Long Beach State (11/30).
- Attempted the first three 3-pointers of his career, including a single-game high two vs. Long Beach State

As a Redshirt Freshman (2020-21 Season)

- Made his collegiate debut vs. UC Irvine (11/27).
- Saw a season-high 3:44 of action vs. St. Katherine (12/2).
- Recorded his first collegiate points at Air Force (1/22).
- Scored four points and grabbed the first two rebounds of his career at Air Force (1/24).
- Went 2-of-2 from the floor & the line against Wyoming (1/30) to set a career-high w/ 6 pts.
- Scored in back-to-back games (at Air Force 1/22 & 1/24) for the first time in his college career.
- Five consecutive appearances (Jan. 22 at Air Force-to-Feb. 8 vs. San Jose State) are a career-high.

As a Freshman at Seattle U (2019-20 Season)

Utilized his redshirt season.

High School

- A graduate of Ripon (Calif.) Christian High School.
- As a senior averaged 18.0 points, 13.2 rebounds and 3.0 assists (according to MaxPreps.com) and finished his career with more than 1,000 points.
- Led his team to a 20-11 record, 10-2 in Trans Valley League (TVL) play, and a berth in the CIF state tournament in 2018-19 and a two-time first-team All-TVL selection.
- In his senior year (2018-19) was named a first-team Front Row Preps All-Region and CalHiSports.
 com All-State performer as well as D5 Scholar Athlete of the Year.
- As a junior, led team to the CIF Sac-Joaquin Division 6 Section championship, was named Modesto Bee All-District Team and earned the CIF Sac-Joaquin Sportsmanship Award.
- Named team MVP as a sophomore and senior.

ZUZZ-ZJ GAMIL-DI-GAMIL STATISTICS													
Opponent	GS MP	FG	3FG	FT	O-D-R	PF	TP	Α	TO	S	В		
CAL STATE FULLERTON	2	1-1	1-1	0-0	0-0-0	0	3	0	0	0	0		
BRIGHAM YOUNG	DNP												
at Stanford	DNP												
vs. Ohio State	INJ												
vs. Arizona	INJ												
vs. Arkansas	INJ												
UC IRVINE	INJ										_		
OCCIDENTAL	5	1-2	1-2	0-0	0-2-2	_1_	3	0	0	0	0		
TROY	DNP										_		
vs. Saint Mary's	DNP												
KENNESAW STATE	4	0-1	0-1	0-0	0-0-0	0	0	0	0	0	0		
UC SAN DIEGO	DNP										_		
AIR FORCE	DNP										_		
at UNLV	DNP										_		
at Wyoming	DNT												
NEVADA	DNP												
NEW MEXICO	DNP										_		
at Colorado State	DNP										_		
at Air Force	DNP										_		
UTAH STATE	DNP												
SAN JOSE STATE	1	0-0	0-0	0-0	0-0-0	0	0	0	0	0	0		
at Nevada	DNP										_		
BOISE STATE	1	0-0	0-0	0-0	0-0-0	0	0	0	0	0	0		
at Utah State	DNP										_		
UNLV	DNP										_		
at Fresno State	DNP										_		
COLORADO STATE	DNP										_		
at New Mexico	DNP										_		
at Boise State	DNP										_		
WYOMING	1	0-0	0-0	0-0	0-0-0	0	0	0	0	0	0		
vs. Colorado State	DNP										_		
vs. San Jose State	1	0-0	0-0	0-0	0-0-0	1	0	0	0	0	0		
vs. Utah State	DNP										_		
vs. Charleston	DNP										_		
vs. Furham	2	0-0	0-0	0-0	0-0-0	0	0	0	0	0	0		
vs. Alabama	DNP										_		

2022-23 GAME-RY-GAME STATISTICS

MISCELLANEOUS STATS/SAN DIEGO STATE RECORD											
2022- Category	23 Season Games	SDSU W/L	Career Games	SDSU W/L							
Double-Figure Scoring	0	0-0	0	0-0							
15-Point Games	0	0-0	0	0-0							
Led SDSU in Scoring	0	0-0	0	0-0							
Led SDSU in Rebounding	0	0-0	0	0-0							
Led SDSU in Assists	0	0-0	0	0-0							
Multiple Three-Pointers	0	0-0	0	0-0							
One Turnover or Less	7	7-0	22	21-1							

Consecutive Games	Current	Long
Consecutive Games Played	1	5
Without Fouling Out	23	23*
Scoring A Point	-	3
At Least One Three-Pointer	-	2
One Turnover or Less	23	23*

^{* -} Denotes an active streak

ALGER CAREER STATISTICS

ALVE	<u> </u>	LLIN JIAII	<u> </u>																
Year	G-GS	MinAvg.	FG-FGA	Pct.	3P-3PA	Pct.	FT-FTA	Pct.	OR	DR	Reb	Avg.	PF-D	AT	TO	BS	ST	Pts	Avg.
20-21	8-0	17-2.1	5-6	.833	0-0	.000	3-5	.600	2	0	2	0.3	1-0	0	1	0	0	13	1.6
21-22	7-0	15-2.1	2-8	.250	0-3	.000	0-0	.000	0	2	2	0.3	1-0	0	1	1	2	4	0.6
22-23	8-0	17-2.1	2-4	.500	2-4	.500	0-0	.000	0	2	2	0.3	2-0	0	0	0	0	6	0.8
TOTAL	23-0	49-2.1	9-18	.500	2-7	.286	3-5	.600	2	4	6	0.3	4-0	0	2	1	2	23	1.0

Points

27 vs. Air Force (12/28/22) Season Career 30 at Wyoming (2/28/22)

Rebounds

10 vs. Nevada (1/10/23) 10 - 5x; last: vs. Nevada (1/10/23) Career

Assists

8 vs. Occidental (12/2/22) Season 8 vs. Occidental (12/2/22) Career

Field Goals

9 vs. Air Force (12/28/22) 9 vs. Arkansas (11/23/22)

Caree 10 - 4x; last: at Wyoming (2/28/22)

Field Goals Attempted

20 vs. Arkansas (11/23/22) Season 21 vs. Arizona State (12/3/20)*

Three-Point Field Goals

6 vs. Air Force (12/28/22) Career 6 vs. Air Force (12/28/22)

Three-Point FG Attempted

10 at UNIV (12/31/22) Career 10 at UNLV (12/31/22)

Free Throws

6 at UNLV (12/31/22 2) Season Career 11 - 2x; last: at Nevada (3/5/22)

Free Throws Attempted

8 at UNLV (12/31/22 Season 12 at Nevada (3/5/22) Career

Steals

3 - 4x: last at Fresno State Career 4 vs. Colorado (3/13/19)*

Blocked Shots

2 vs. UC San Diego (12/20/22) Season Career 2 - 3x; last: vs. UC San Diego (12/20/22)

Minutes Played

35:29 - 2x; last: at UNLV (12/31/22) 42 vs. Washington (2/27/20)*

*-at California

IN THE SDSU RECORD BOOK

CAREER

Three-Point Percentage

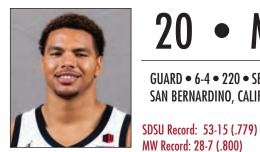
No. 9 - 383

Free Throw Percentage

No. 12 - .787

Three-Point Field Goals

No. 19 - 110



O • MATT BRADLEY

GUARD • 6-4 • 220 • SENIOR - 1L SAN BERNARDINO, CALIF. (WASATCH ACADEMY (UTAH)/CALIFORNIA)

First-Team All-Mountain West
Mountain West Tournament NP
Mountain West All-Tournament Team
2021-22
Second-Team NABC All-District 17 Second-Team NABC All-Distri

2022-23

Mountain West Newcomer of the Year, First-Team All-MW
Second-Team All-MW (media), MW All-Tournament Team, Two-Time MW Player of the Week
ESPN National Player of the Week (March 7), NCAA March Madness Player of the Week (March 7)

2022-23 GAME-RY-GAME STATISTICS

Quick Hits

Is utilizing the extra year of eligibility offered by the NCAA due to the COVID-19 pandemic.

No. 11 active scorer in the nation (2,294 career points).
In 2021-22, was one of nine in the nation and the second Aztec, since the start of the 1996-97 season, to shoot at least 43.8 percent from the field (minimum 425 shots attempts), 40.1 percent from the bonus distance (minimum 142 shot attempts).

In 2020-21, was one of just five players in Division I to average 18.0 points per game, while shooting at least .455 from the field, .364 from the bonus distance, a minimum of .821 from the line, and grabbing 4.6 rebounds per game.

Two-time Mountain West Player of the Week (Jan. 2 & Feb. 13) this season.

Averaged 12.3 points and 3.0 rebounds at the Mountain West Tournament en route to being named the tourney MVP.

As a Senior (2022-23 Season)

MW Rankings: No. 18 in scoring

- Was 4-of-4 FTs vs. Cal State Fullerton (11/7), the 23rd time in his career he was perfect from the line with a minimum of four attempts.
- Totaled a season-best 27 points vs. Air Force (12/28) & became 1-of-8 Aztecs to have a game w/ at least 25 points without a turnover since at least 1996-97.
- Has reached double digit points in 20 of the last 23 games.

As a Senior (2021-22 Season)

MW Rankings: No. 6 in free throw percentage, No. 8 in 3-point field goals, No. 9 in scoring, No. 11 in field goal percentage, No. 12 in defensive rebounding, No. 14 in rebounding

NCAA Rankings (top-150): No. 104 in points per game, No. 105 in field goal attempts, No. 107 in points, No. 124 in free throws, No. 129 in field goals, No. 132 in free throw attempts

- One of three Aztecs to start all 32 games and played at least 30 minutes in 23 contests.
- Became the 37th Aztec to score at least 30 points in a game when he totaled 30 at Wyoming
- Led the team in scoring 18 times (14-4), in assists 13 times (8-5) & rebounds nine times (7-2).
- One of six players in the nation to average 16.9 points and 5.4 rebounds, while shooting 43.8 percent from the floor, 40.1 percent from the bonus distance, 77.9 percent from the line.
- One of two players in the nation, who in a minimum of 15 home games, averaged 18.2 points while shooting at least 48.2 percent from the floor (with a minimum of 195 shot attempts) and 46.4 percent (on a minimum of 69 3-point attempts)... and is the only Division I player returning in 2022-23 with those stats.

As a Junior at California (2020-21 Season)

Pac-12 Rankings: No. 3 in scoring, No. 8 in free throw percentage, No. 9 in 3-point field goals, No. 24 in 3-point field goal percentage

NCAA Rankings (top-100): No. 66 in points per game, No. 78 in free throws

As a Sophomore at California (2019-20 Season)

<u>Pac-12 Rankings:</u> No. 2 in free throw percentage, No. 5 in scoring, No. 7 in 3-point field goals, No. 8 in minutes, No. 10 in 3-point field goal percentage

NCAA Rankings (top-100): No. 81 in points, No. 84 in free throws, No. 98 in points per game

As a Freshman at California (2018-19 Season)

Pac-12 Rankings: No. 1 in 3-point field goal percentage, No. 10 in free throw percentage

Trending (entering the NCAA Sweet 16)

- The only active player in Division I, whose first collegiate season was in 2018-19, who has at least 2,275 points, 675 rebounds and has shot at least .425 from both the field and at least .390 from 3-point range
- As an Aztec, when he shoots at least .400 from the floor, overall SDSU is 32-5 and when he did it at home, SDSU was 20-0.
- His 81 points in three games from Feb. 4-9, 2022 are the most in a three-game stretch for an Aztec since Jamaal Franklin scored 84 from Feb. 25-to-March 3, 2012.
- Is one of three active players, who began their career in 2018-19, with 2,275 career points, 680 rebounds and 300 assists (also: Taevion Kinsey of Marshall and Drew Timme o Gonzaga).
- In 35 career MW games averages 17.0 points on 45.0 percent shooting, including 45.6 percent from distance w/ 4.6 rebs, & 2.6 assists. In 44 games as an Aztec in which he has dished out multiple assists, SDSU is 34-10 & in MW games when he does it, SDSU is 17-5.
- Averaged 12.3 points and 3.0 rebounds at the Mountain West Tournament en route to being named the tourney MVP.
- In three games this NCAA Tournament, is averaging 11.0 points, 3.7 rebounds, 2.0 assists and 0.7 blocks.

	ZUZZ	<u>/-</u>	GAM	F-R1-	GAN	IE SIAI	1711	r?				
Opponent	GS	MP	FG	3FG	FT	O-D-R	PF	TP	Α	TO	S	В
CAL STATE FULLERTON	*	23	2-7	0-2	4-4	2-2-4	2	8	2	1	1	(
BRIGHAM YOUNG	*	29	3-16	0-1	0-0	1-3-4	2	6	2	0	0	(
at Stanford	*	22	3-10	1-5	0-0	0-5-5	4	7	0	2	0	_1
vs. Ohio State	*	18	6-11	4-6	2-2	1-0-1	5	18	1	2	0	(
vs. Arizona	*	22	1-8	0-2	3-4	0-3-3	2	5	0	2	0	(
vs. Arkansas	*	35	9-20	1-7	4-5	0-7-7	_1_	23	1	1	3	(
UC IRVINE	*	24	5-12	1-3	3-4	2-4-6	_1_	14	2	4	1_	(
OCCIDENTAL	*	24	3-4	3-4	0-0	0-4-4	0	9	8	1	1	(
TROY	*	30	7-10	1-3	4-4	1-3-4	_1_	19	2	2	0	(
vs. Saint Mary's	*	30	4-13	0-4	5-5	1-4-5	2	13	0	3	0	(
KENNESAW STATE	*	22	2-7	0-3	0-0	0-2-2	_1_	4	4	3	1	(
UC SAN DIEGO	*	23	2-4	1-3	0-0	0-6-6	0	5	1	2	1	- 2
AIR FORCE	*	31	9-12	6-7	3-5	1-2-3	_1_	27	1	0	1	(
at UNLV	*	35	6-14	5-10	6-8	0-4-4	2	23	1	4	3	(
at Wyoming	*	31	7-13	2-4	2-3	1-1-2	0	18	3	1	0	(
NEVADA	*	27	5-14	2-6	5-7	2-8-10	2	17	2	1	0	_1
NEW MEXICO	*	31	5-16	2-5	2-3	1-3-4	4	14	5	3	0	(
at Colorado State	*	30	4-14	1-4	5-6	2-2-4	2	14	7	1_	0	(
at Air Force	*	30	5-11	1-4	2-2	1-6-7	0	13	1	1	0	(
UTAH STATE	*	21	2-10	0-3	0-0	0-1-1	2	4	3	0	1	(
SAN JOSE STATE	*	22	5-13	1-2	3-3	0-0-0	_1_	14	2	0	0	(
at Nevada	*	27	6-14	3-8	1-1	1-2-3	1	16	2	0	0	(
BOISE STATE	*	25	1-6	0-4	1-2	0-0-0	2	3	0	1_	0	(
at Utah State	*	26	7-10	2-2	2-4	1-5-6	2	18	1	2	3	(
UNLV	*	25	6-8	3-5	2-2	0-4-4	3	17	2	1	1	1
at Fresno State	*	29	4-12	2-3	0-1	1-2-3	_1_	10	3	2	3	_1
COLORADO STATE	*	24	5-9	2-5	1-1	1-1-2	0	13	1	1_	0	_1
at New Mexico	*	30	5-15	1-4	0-0	0-5-5	0	11	7	1	0	(
at Boise State	*	30	6-15	2-6	2-2	1-5-6	0	16	1	2	2	(
WYOMING	*	25	3-7	1-2	4-5	0-1-1	1	11	1	1	0	_1
vs. Colorado State	*	22	4-8	1-1	4-4	0-2-2	1	13	2	0	0	(
vs. San Jose State	*	26	3-10	2-4	0-0	0-5-5	_1_	8	1	1	0	(
vs. Utah State	*	26	6-14	1-4	3-4	2-0-2	0	16	0	1_	1_	(
vs. Charleston	*	28	7-15	1-4	2-3	1-6-7	_1_	17	4	1	0	_1
vs. Furman	*	28	3-10	0-3	4-5	1-2-3	2	10	2	1	1	1
vs. Alabama	*	19	2-9	0-2	2-2	0-1-1	4	6	0	1	1	(

MISCELLANEOUS STATS/CAL & SAN DIEGO STATE RECORD

2022-	23 Season		Career	
Category	Games	SDSU W/L	Games	SDSU/Cal W/L
Double-Figure Scoring	25	20-5	122	65-57
15-Point Games	13	10-3	75	42-33
Double-Figure Rebounds	1	1-0	5	3-2
Double Doubles	1	1-0	5	3-2
Led TEAM in Scoring	15	10-5	77	39-38
Led TEAM in Rebounding	4	2-2	24	13-11
Led TEAM in Assists	7	6-1	37	23-14
Multiple Three-Pointers	14	11-3	79	42-37
Multiple Assists	19	17-2	85	51-34
Multiple Steals	5	3-2	22	12-10
One Turnover or Less	23	21-2	61	36-25

Consecutive Games	Current	Long
Consecutive Games Played	80	80 ³
Without Fouling Out	32	35
Scoring A Point	134	134*
At Least One Three-Pointer	0	20
•		

BRADLEY CAREER STATISTICS													* - at California						
Year	G-GS	MinAvg.	FG-FGA	Pct.	3P-3PA	Pct.	FT-FTA	Pct.	OR	DR	Reb	Avg.	PF-D	ΑT	TO	BS	ST	Pts	Avg.
18-19*	31-19	879-28.0	109-264	.412	50-106	.472	69-87	.763	28	84	112	3.4	84-3	63	58	11	27	337	10.4
19-20*	32-30	1,062-33.2	181-414	.437	66-172	.384	131-151	.868	22	136	158	4.9	89-3	49	75	7	15	559	17.5
20-21*	22-19	665-30.2	130-286	.455	40-110	.364	96-117	.821	23	79	102	4.6	59-2	37	61	4	8	396	18.0
21-22	32-32	1,007-31.5	186-425	.438	57-142	.401	113-145	.779	28	146	174	5.4	74-0	84	85	7	33	542	16.9
22-23	36-36	951-26.4	163-401	.406	53-147	.361	81-101	.802	25	111	136	3.8	54-1	75	50	10	25	460	12.8
<u>Total</u>	153-136	4,568-29.9	768-1,789	.429	266-677	.393	489-600	.815	126	556	682	4.5	360-9	309	329	39	108	2,291	15.0

SEASON HIGHS

Points

8 vs. Occidental (12/2/22) Season

Rebounds

1 vs. UC San Diego (12/20/22) Season 1 vs. Occidental (12/2/22)

Assists

6 vs. Occidental (12/2/22)

Field Goals

3 vs. Kennesaw State (12/12/22) Season 3 vs. Occidental (12/2/22)

Field Goals Attempted 9 vs. Occidental (12/2/22) Season

Three-Point Field Goals

2 vs. Occidental (12/2/22)

Three-Point FG Attempted

7 vs. Occidental (12/2/22)

Free Throws

1 vs. Kennesaw State (12/12/22) Season

Free Throws Attempted

2 vs. Kennesaw State (12/12/22)

Steals

Season

1 vs. Kennesaw State (12/12/22) Season

1 vs. Occidental (12/2/22)

Blocked Shots

Minutes Played

19:35 vs. Occidental (12/2/22) Season



21 • MILES BYRD

GUARD • 6-7 • 175 • FRESHMAN - HS STOCKTON, CALIF. (LINCOLN HIGH)

SDSU Record: 4-0 (1.000)

MW Record: 0-0

Quick Hits

 A four-star prospect according to 247Sports.com who was rated, at the time of his signing, the No. 89 recruit nationally, the No. 20 shooting guard and No. 10 overall in California.

As a Freshman (2022-23)

- Collegiate debut came vs Cal State Fullerton (11/7) where he knocked down his first FG attempt.
- Scored a season-high eight points, incl. a season-best two 3-pointers, and dished out a season-high six assists vs. Occidental (12/2).
- Was 3-of-3 vs. Kennesaw State (12/12), the second game, out of three appearances, where he is perfect from the floor (also: vs. Cal State Fullerton).
- Appeared in back-to-back games (vs. Kennesaw State & UC San Diego) for the first time in his college career.

High School

- A 2022 graduate of Lincoln High School in Stockton, California.
- A four-star prospect according to 247Sports.com who was rated, at the time of his signing, the No. 89 recruit nationally, the No. 20 shooting guard and No. 10 overall in California.
- In his senior campaign he averaged 17.2 points, 5.2 rebounds, 3.3 assists, 2.8 steals and 1.2 blocks according to MaxPreps.
- As a senior was a McDonald's All-American nominee, named first team All-Northern California by MaxPreps, first-team all-state by CalHiSports and the SacHiSports Winter Player of the Year, TCAL co-Most Valuable Player of the Year.
- In three varsity seasons, according to MaxPreps, his teams went 58-11, including 26-4 in Tri-City Athletic League (TCAL) action and, as a senior, won the TCAL title for the first time since 2018 and its first playoff game since 2013.
- He led the program to the state playoffs for the first time since 1982.
- In the classroom, earned inclusion on the West team of the All-Academic All-America Game as a senior and was an honor roll designee in six of his eight high school semesters
- In a shortened junior campaign, due to COVID, he averaged 16.8 points, 6.8 rebounds 3.5 assists, 3.5 steals and 2.2 blocks
- Chose San Diego State over the likes of Villanova, Washington, Minnesota, Saint Mary's, and Colorado State amona others.

• In his last three appearances, is averaging 12.3 minutes, 5.0 points on 6-of-12 shooting (50.0 percent) and is dishing out 2.0 assists.

	2022	-ZJ	UAIN	-וטי	UAIV	IE SIAI	יווכו	C)				
Opponent	GS	MP	FG	3FG	FT	O-D-R	PF	TP	Α	TO	S	В
CAL STATE FULLERTON		3	1-1	0-0	0-0	0-0-0	0	2	0	0	0	0
BRIGHAM YOUNG		DNP										_
at Stanford		DNP										_
vs. Ohio State		INJ										
vs. Arizona		INJ										
vs. Arkansas		INJ										
UC IRVINE		INJ										
OCCIDENTAL		20	3-9	2-7	0-0	0-1-1	0	8	6	3	1	0
TROY		DNP										
vs. Saint Mary's		DNP										_
KENNESAW STATE		-11	3-3	0-0	1-2	0-0-0	2	7	0	0	1	0
UC SAN DIEGO		6	0-0	0-0	0-0	0-1-1	_1_	0	0	_1_	0	0
AIR FORCE		INJ										_
at UNLV		DNP										_
at Wyoming		DNP										_
NEVADA		DNP										_
NEW MEXICO		DNP										_
at Colorado State		DNP										_
at Air Force		INJ										_
UTAH STATE		DNP										_
SAN JOSE STATE		DNP										
at Nevada		DNP										_
BOISE STATE		DNP										_
at Utah State		DNP										
UNLV		DNP										
at Fresno State		DNP										
COLORADO STATE		DNP										
at New Mexico		DNP										
at Boise State		DNP										
WYOMING		DNP										
vs. Colorado State		DNP										
vs. San Jose State		DNP										
vs. Utah State		DNP										
vs. Charleston		DNP										
vs. Furman		DNP										_
vs. Alabama		DNP										_
												_

2022-23 GAME-RY-GAME STATISTICS

MISCELLANEOUS STATS/SAN DIEGO STATE RECORD

	2022-	23 Season		Career	
(Category	Games	SDSU W/L	Games	SDSU W/L
0	Double-Figure Scoring	0	0-0	0	0-0
1	15-Point Games	0	0-0	0	0-0
L	ed SDSU in Scoring	0	0-0	0	0-0
Ī	ed SDSU in Rebounding	0	0-0	0	0-0
Ī	ed SDSU in Assists	0	0-0	0	0-0
Λ	Multiple Three-Pointers	1	1-0	1	1-0
0	One Turnover or Less	3	3-0	3	3-0

Consecutive Games	Current	Long
Consecutive Games Played	-	2*
Without Fouling Out	4	4*
Scoring A Point	-	3
At Least One Three-Pointer	-	1
One Turners or Less	2	9:

One Turnover or Less - Denotes an active streat

RVDD CADEED CTATICTICS

DINE	CAIL	LIN JIMIIJ	1103																
Year	G-GS	MinAvg.	FG-FGA	Pct.	3P-3PA	Pct.	FT-FTA	Pct.	OR	DR	Reb	Avg.	PF-D	ΑT	TO	BS	ST	Pts	Avg.
22-23	4-0	40-10.0	7-13	.538	2-7	.286	1-2	.500	0	2	2	0.5	3-0	6	4	0	2	17	4.3

SEASON HIGHS

Points

Season 6 vs. Kennesaw State (12/12/22)

Rebounds

Season 8 vs. Occidental (12/2/22)

<u>Assists</u>

Season 3 vs. Kennesaw State (12/12/22)

3 vs. Occidental (12/2/22)

Field Goals

Season 2 vs. Kennesaw State (12/12/22)

2 vs. Occidental (12/2/22)

Field Goals Attempted

eason 5 vs. Kennesaw State (12/12/22)

5 vs. Occidental (12/2/22)

Three-Point Field Goals

eason 2 vs. Kennesaw State (12/12/22)

Three-Point FG Attempted

Season 4 vs. Kennesaw State (12/12/22)

Free Throws

Season 2 vs. UC San Diego (12/20/22)

Free Throws Attempted

ason 2 vs. UC San Diego (12/20/22) 2 vs. Occidental (12/2/22)

Steals

Season 1 vs. Colorado State (2/21/23)

Blocked Shots

Season 1 vs. Occidental (12/2/22)

Minutes Played

Season 24:58 vs. Occidental (12/2/22)



25 • ELIJAH SAUNDERS

FORWARD ● 6-8 ● 240 ● FRESHMAN - HS PHOENIX, ARIZ. (SUNNYSLOPE HIGH)

SDSU Record: 13-2 (.866) MW Record: 6-1 (.857)

Quick Hits

 A four-star prospect by 247Sports.com who was ranked No. 115 at his position nationally and No. 23 at power forward and No. 8 in Arizona.

<u>As a Freshman (2022-23)</u>

- Made his collegiate debut vs. Cal State Fullerton (11/7) playing nine minutes.
- Scored his first collegiate points vs. Occidental (12/2), also hauled in a game-best eight rebounds and recorded three assists.
- In hitting his first two 3-ptrs of the year, set a season-best w/ 6 points vs. Kennesaw State (12/12).

High School

- A 2022 graduate of Sunnyslope High School in Phoenix, Arizona.
- As a senior, averaged 22.3 points, 8.4 rebounds, and 2.4 assists per game according to MaxPreps and had 11 double doubles.
- Physically is ready to play immediately and can score from all three levels.
- In three seasons at Sunnyslope, according to MaxPreps, his teams went 69-10, including 23-3 in league play & never finished worse than second place and won the 2021 6A state championship and 2021-22 6A Southwest title finishing ranked No. 6 in the state.
- The Arizona Republic honored him with inclusion on its All-Arizona team following both his junior and senior compaigns.
- Chose San Diego State over the likes of Miami, Notre Dame, South Carolina, St. John's and Virginia, and multiple teams in the Mountain West.

Trending

- Appeared four consecutive games, from Kennesaw State to at UNLV, the longest such streak of his corner
- In the games against Kennesaw State & UC San Diego, averaged 4.0 points on 33.3 percent shooting (2-of-6) from the floor, 40.0 percent (2-of-5) from the bonus distance, with 1.5 rebounds and 2.0 assists.

	2022-23	GAM	E-BY-	GAN	ie stat	ISTI	CS				
Opponent	GS MP	FG	3FG	FT	O-D-R	PF	TP	Α	TO	S	В
CAL STATE FULLERTON	9	0-2	0-2	0-0	0-0-0	1	0	0	1	0	0
BRIGHAM YOUNG	DNP										
at Stanford	DNP										
vs. Ohio State	DNP										
vs. Arizona	4	0-2	0-1	0-0	0-0-0	1	0	0	0	0	0
vs. Arkansas	DNP										_
UC IRVINE	DNP										_
OCCIDENTAL	25	2-5	0-1	0-2	3-5-8	0	4	3	2	0	_1
TROY	3	0-0	0-0	0-0	0-1-1	0	0	0	1	0	0
vs. Saint Mary's	DNP										
KENNESAW STATE	15	2-5	2-4	0-1	1-2-3	0	6	3	1	0	0
UC SAN DIEGO	10	0-1	0-1	2-2	0-0-0	0	2	1	1	0	0
AIR FORCE	6	0-0	0-0	0-0	0-1-1	0	0	0	0	0	0
at UNLV	3	0-0	0-0	0-0	0-0-0	0	0	0	1	0	0
at Wyoming	DNP										
NEVADA	DNP										
NEW MEXICO	4	0-0	0-0	0-0	0-2-2	0	0	1	0	0	0
at Colorado State	DNP										_
at Air Force	DNP										_
UTAH STATE	DNP										
SAN JOSE STATE	2	0-1	0-1	0-1	0-0-0	0	0	0	0	0	0
at Nevada	DNP										
BOISE STATE	2	1-2	0-1	0-0	0-1-1	1	2	0	0	0	0
at Utah State	DNP										_
UNLV	3	0-0	0-0	0-0	0-0-0	0	0	0	0	0	0
at Fresno State	DNP										_
COLORADO STATE	2	0-0	0-0	0-0	1-0-1	0	0	0	0	1_	0
at New Mexico	DNP										_
at Boise State	DNP										_
WYOMING	DNP										_
vs. Colorado State	DNP										_
vs. San Jose State	2	0-0	0-0	0-0	0-0-0	0	0	0	0	0	0
vs. Utah State	DNP										_
vs. Charleston	DNP										_
vs. Furham	2	0-0	0-0	0-0	0-0-0	0	0	0	1	0	0
vs. Alabama	DNP										

MISCELLANEOUS S	STATS/SAN	DIEGO STATE I	RECORD	
2022- Category	23 Season Games	SDSU W/L	Career Games	SDSU W/L
Double-Figure Scoring	0	0-0	0	0-0
15-Point Games	0	0-0	0	0-0
Led SDSU in Scoring Led SDSU in Rebounding	0	0-0 1-0	0	0-0 1-0
Led SDSU in Assists	0	0-0	0	0-0
Multiple Three-Pointers One Turnover or Less	1 14	1-0 12-2	1 14	1-0 12-2

Consecutive Games	Current	Lon
Consecutive Games Played	1	
Without Fouling Out	15	15
Scoring A Point	-	
At Least One Three-Pointer	-	
One Turnover or Less	12	12

^{* -} Denotes an active streak

SAUNDERS CAREER STATISTICS

JAUI	IPLINS	CAILLIN	IAIIJIIC																
Year	G-GS	MinAvg.	FG-FGA	Pct.	3P-3PA	Pct.	FT-FTA	Pct.	OR	DR	Reb	Avg.	PF-D	ΑT	TO	BS	ST	Pts	Avg.
22-23	15-0	92-6.1	5-18	.278	2-11	.182	2-6	.333	5	12	17	1.1	3-0	8	8	1	1	14	0.9

18 vs. UC Irvine (11/29/22) Season 19 vs. UC San Diego (12/22/21) Career

Rebounds

11 vs. UNLV (2/11/23) Season 11 at UNLV (12/31/22 15 at Arizona State (12/10/20) Caree

<u>Assists</u>

2 - 6x: last: vs. SJ State (3/10/23) Season Career 4 vs. San José State (3/2/19)

Field Goals

7 vs. UC Irvine (11/29/22) Season 9 vs. UC San Diego (12/22/21) Career

Field Goals Attempted

11 vs. UC Irvine (11/29/22) Season 14 at UNLV (1/1/22) Career

<u>Three-Point Field Goals</u>

1 vs. UC San Diego (12/20/22) Career 1 - 2x, last: vs. UC San Diego (12/20/22)

Three-Point FG Attempted

1 - 2x: last: at Boise State (2/28/23) Season Career 2 at Arizona State (12/10/20)

Free Throws

9 vs. Boise State (2/3/23) Season 9 vs. Boise State (2/3/23) Career

Free Throws Attempted

12 vs. Boise State (2/3/23) Season Career 12 vs. Boise State (2/3/23) 12 at Brigham Young (11/12/21)

Steals

4 vs. Brigham Young (11/11/22) Season Career 5 vs. New Mexico (1/31/22)

Blocked Shots

5 vs. Alabama (3/24/23) Season 6 vs. Saint Mary's (12/22/20) Career

Minutes Played

30:38 vs. Troy (12/5/22) Season Career 34:12 vs. Utah State (2/15/22)

IN THE SDSU RECORD BOOK

<u>Starts</u> No. 1 - 126 **Blocked Shots**

CAREER

No 2 - 226

Victories

No. 2 - 109

Conference Victories

No. 2 - 55

Rebounds No. 3 - 873

<u>Games</u>

No. 3 - 142 **Efficiency Points**

No. 4 - 1,630

Field Goal Percentage

No. 8 - 541

Minutes No. 17 - 3,021

Points/Rebounds/Assists

No. 17 - 1,900



NATHAN MENSAH

Opponent CAL STATE FULLERTON

FORWARD • 6-10 • 230 • SENIOR - 4L

Mountain West Defensive Player of the Year, All-Defensive Team, Third-Team All-MW LABADI, ACCRA, GHANA (FINDLEY PREP (NEV.))

2021-22

Mountain West Defensive Player of the Year, All-Defensive Team, Third-Team All-MW 2020-21

2022-23 GAME-BY-GAME STATISTICS

5-6 0-0 0-0 1-5-6

FG 3FG FT O-D-R PF TP A TO S

2022-23

SDSU Record: 110-33 (.769) MW Record: 55-17 (.764)

HM All-Mountain West, MW All-Defensive Team, Dr. Jim Malik Academic Achievement Award Aztec Scholar-Athlete

23

Quick Hits

- Utilizing the extra year of eligibility offered by the NCAA due to the COVID-19 pandemic.
- At Colorado State (1/18/23) became the second player in program history to achieve 800 points, 700 rebounds and 200 blocked shots (also: Leonard Allen - 1982-85) in his career.
- One of three active Division I players who are 6-10 or taller who have amassed at least 950 points, 880 rebounds, 230 blocks and hit two 3-pointers.
- No. 10 active shot blocker in Division I (231 career blocks) & No. 2 in SDSU history.
- Has totaled 17 points, 28 rebounds and 12 blocked shots in five NCAA tournament games (all starts).

As a Senior (2022-23 Season)

MW Rankings: No. 1 in blocks, No. 4 in offensive rebounds, No. 5 in rebounds NCAA Rankings: No. 36 in blocks, No. 49 in blocks per game

- Totaled 10 points, on 5-of-6 from the floor, and grabbed 6 rebounds vs. Cal State Fullerton (11/7).
- 14-point, 10 rebound double double vs. Brigham Young (11/11) is his first of the campaign and seventh of his career.
- Posted a season-high 18 points off of 7-11 (63.6%) shooting from the floor in the win over UC Irvine (11/29).
- Knocked down his first 3-point attempts on the year, vs. UC San Diego (12/20).
- Recorded his second double double of the year w/ 11 pts. & 11 rebs. vs. UNLV (2/11)
- SDSU NCAA Tournament-record five blocks vs. No. 1/2 [1] Alabama (3/24).

As a Senior (2021-22 Season)

MW Rankings: No. 1 in blocks, No. 5 in offensive rebs, No. 7 in rebounds, No. 11 in defensive rebounds, No. 15

NCAA Rankings: No. 26 in blocks, No. 30 in blocks per game, No. 146 in offensive rebounds per game, No. 166 in rebounds, No. 168 in rebounds per game, No. 304 in defensive rebounds per game

- Was one of five players nationally who are 6-10 or taller to block at least 71 shots and make at least one
- Against Long Beach State (11/30) grabbed 11 rebounds without scoring a point and became the only Aztec to grab double digit boards without appearing in the scoring column, since the start of the 1996-97 season.
- Recorded a block in 30-of-32 appearances & had at least two blocks in 22 contests.

As a Junior (2020-21 Season)

MW Rankings: 3rd in blocks, 9th in offensive rebounds, 9th in rebounds, 14th in defensive rebounds NCAA Rankings: 64th in blocks, 97th in blocks per game, 170th in rebounds, 251st in offensive rebounds per gai 314th in rebounds per game, 333rd in double doubles

- Led the team in field goal percentage, offensive, defensive and overall rebounds, and blocks.
- Recorded his fifth and sixth career double doubles.
- Was one of three players in Div. I, to record at least 18 points, 13 rebounds and 6 blocks in a game and had the best shooting .889 (8-of-9 FGs) & free throw percentage 1.000 (2-of-2).
- Had nine games with multiple blocks including a career-high six vs. Saint Mary's (12/22).

As A Sophomore (2019-20 Season)

Despite the limited number of games his 22 blocks would have still ranked ninth in the MW and extrapolated out to 32 games, he would have led the league with 54.

As a Freshman (2018-19 Season)

MW Rankings: 5th in blocks, 10th in offensive rebounds, 16th in rebounds.

- 187 rebounds and a team-leading 39 blocks rank eighth and fourth, respectively, in SDSU's Division I freshman record book.
- Shot a team-high .541 (72-of-133) from the floor; the only player to shoot over .500 with a minimum of 100 shot attempts.
- Scored a season-high 16 points on 7-of-7 shooting against New Mexico, equaling a Mountain West & Viejas Arena *- Denotes an active streak single-game field goal percentage record.

CAL STATE FULLERIUN	-	23	5-6	0-0	U-U	1-5-6	3	10	U	U		
BRIGHAM YOUNG	*	28	4-6	0-0	6-8	4-6-10	2	14	1	1	4	3
at Stanford	*	22	1-2	0-0	0-1	1-5-6	2	2	0	3	0	0
vs. Ohio State	*	23	1-3	0-0	0-0	2-3-5	2	2	0	1	0	4
vs. Arizona	*	24	3-3	0-0	3-4	3-4-7	2	9	0	0	2	1
vs. Arkansas	*	11	1-2	0-0	0-0	1-3-4	5	2	1	2	1	0
UC IRVINE	*	26	7-11	0-0	4-6	1-5-6	2	18	0	2	1	2
OCCIDENTAL	*	9	2-4	0-0	0-0	1-1-2	0	4	1	0	1	1
TROY	*	31	3-5	0-0	1-2	4-5-9	0	7	2	1	1	1
vs. Saint Mary's	*	18	2-4	0-0	0-0	2-2-4	5	4	0	2	0	1
KENNESAW STATE	*	19	2-4	0-0	2-2	1-8-9	1	6	0	0	0	3
UC SAN DIEGO		17	2-7	1-1	1-2	0-3-3	1	6	0	4	1	2
AIR FORCE	*	18	1-4	0-0	0-0	2-5-7	1	2	0	1	0	2
at UNLV	*	26	0-5	0-0	3-4	4-7-11	1	3	1	1	1	3
at Wyoming	*	18	3-6	0-0	1-1	2-1-3	2	7	2	0	1	1
NEVADA	*	29	3-4	0-0	2-2	2-3-5	0	8	2	0	1	0
NEW MEXICO	*	21	4-4	0-0	0-0	1-4-5	5	8	0	2	1	2
at Colorado State	*	25	2-6	0-0	2-3	2-4-6	3	6	0	0	1	3
at Air Force	*	14	2-6	0-0	0-0	4-2-6	3	4	0	1	0	2
UTAH STATE	*	20	4-6	0-0	2-4	2-2-4	1	10	0	0	1	0
SAN JOSE STATE	*	17	3-5	0-0	2-2	2-6-8	3	8	0	1	0	0
at Nevada	*	20	1-3	0-0	2-2	3-1-4	3	4	0	3	0	0
BOISE STATE	*	25	4-4	0-0	9-12	1-5-6	1	17	0	1	0	2
at Utah State	*	20	0-1	0-0	0-0	1-2-3	1	0	1	0	0	3
UNLV	*	24	4-7	0-0	3-5	7-4-11	2	11	0	1	0	0
at Fresno State	*	24	3-5	0-0	2-6	2-6-8	1	8	2	1	0	4
COLORADO STATE	*	16	3-4	0-0	0-0	1-2-3	3	6	0	1	2	_1
at New Mexico	*	23	3-3	0-0	0-0	3-3-6	4	6	1	1	2	_1
at Boise State	*	24	1-3	0-1	0-0	2-1-3	2	2	2	1	0	2
WYOMING	*	20	0-2	0-0	4-4	2-1-3	1	4	1	2	0	1
vs. Colorado State	*	16	1-2	0-0	2-4	2-2-4	3	4	0	2	1	1
vs. San Jose State	*	21	1-2	0-0	1-2	3-5-8	0	3	2	0	0	2
vs. Utah State	*	16	0-2	0-0	0-0	1-2-3	0	4	0	1	1	0
vs. Charleston	*	14	1-2	0-0	0-2	1-3-4	3	2	0	1	0	2
vs. Furman	*	23	3-3	0-0	0-0	3-6-9	2	6	1	0	0	2
vs. Alabama	*	22	1-3	0-0	2-6	3-5-8	1	4	1	1	1	5

MISCELLANEOUS STATS/SAN DIEGO STATE RECORD

2022-	23 Season		Career	
Category	Games	SDSU W/L	Games	SDSU W/L
Double-Figure Scoring	6	6-0	33	28-5
15-Point Games	2	2-0	9	8-1
10-Rebound Games	3	3-0	18	16-2
Double-Doubles	2	2-0	8	7-1
Led SDSU in Scoring	2	2-0	10	6-4
Led SDSU in Rebounding	16	15-1	57	46-11
Led SDSU in Assists	1	0-1	2	1-1
One Turnover or Less	27	25-2	107	82-25
Multiple Blocked Shots	18	16-2	68	54-14

	Consecutive Games	Current	Lond
	Double-Figure Scoring	-	1
1	Double-Figure Rebounding	-	- 1
	Consecutive Games Played	96	96
	Without Fouling Out	19	24
)	Scoring A Point	12	33
	One Turnover or Less	13	1:

Trending (entering the NCAA Elite Eight))

- Only Aztec since at least 1996-97 to shoot 100 percent with a minimum 3 FGA and grab 7 rebounds in a game. Has done it three times, including vs. Arizona (11/21).
- Has at least one block in 68 of his last 79 games, including two or more in 43 of those outings.
- Has shot at least 50.0 percent in 24-of-36 games this season & for his career, when he shoots at least 40.0 percent, SDSU is 80-22.
- After a medical issue in 2019-20 that cost him 19 games of the season, has played in 94 straight, the most among active Aztecs who have only played for SDSU in their career.
- His 1.62 blocks per game rank fourth in program history, ahead of the likes of SDSU HoF player Michael Cage (1.053/game).
- Had 20 rebounds (6.7 rpg) and 5 blocked shots (1.7 bpg) at the Mountain West Tournament (March 9-11).

MENSAH CAREER STATISTICS

	41																		
Year	G-GS	MinAvg.	FG-FGA	Pct.	3P-3PA	Pct.	FT-FTA	Pct.	OR	DR	Reb	Avg.	PF-D	AT	TO	BS	ST	Pts	Avg.
18-19	34-20	642-18.9	72-133	.541	0-0	.000	46-65	.708	80	107	187	5.5	94-4	20	22	39	9	190	5.6
19-20	13-13	263-20.2	37-60	.617	0-0	.000	16-25	.640	27	62	89	6.8	30-0	4	14	22	10	90	6.9
20-21	28-27	600-21.4	88-152	.579	0-3	.000	51-85	.600	56	114	170	6.1	75-2	16	32	39	16	227	8.1
21-22	32-32	791-24.7	92-191	.482	1-4	.250	40-75	.533	76	145	221	6.9	89-4	20	40	71	27	225	7.0
22-23	36-35	746-20.7	81-149	.544	1-2	.500	55-86	.640	78	136	214	5.9	73-3	22	37	60	24	218	6.1
ΤΟΤΔΙ	143-127	3.043-21.3	370-685	.540	2-9	.222	208-336	.619	317	564	881	6.2	361-13	82	145	231	86	950	6.6



GAME 1

No. 19 San Diego State 80 Cal State Fullerton 57

Nov. 7, 2022 | San Diego, Calif. Steve Fisher Court at Viejas Arena | Att: 11,923

SAN DIEGO - Darrion Trammell hit three 3-pointers during a 29-10 run to open the second half and finished with 18 points for No. 19 San Diego State, which beat Cal State Fullerton 80-57 Monday night to begin one of the most eagerly anticipated seasons in school history.

Fellow newcomer Jaedon LeDee and Lamont Butler scored 11 points apiece and Nathan Mensah had 10 for the Aztecs, who won their 10th straight opener and their 17th in 18 seasons.

Vincent Lee scored 11 and Jalen Harris 10 for the Titans, the defending Big West Conference champions.

SDSU was the preseason pick to win the Mountain West Conference and Trammell was selected preseason newcomer of the year.

"I just play basketball," Trammell said. "All the accolades are nice but I came here to win. I have bigger things on my mind, tournament dreams. I'm all about the team."

Trammell made a 3-pointer to open the game. The Titans stayed close throughout the first half and the Aztecs made only two shots in the last five minutes to lead 32-25 at halftime.

But SDSU came to life in the opening minutes of the second half. Trammell hit a 3 and Keshad Johnson and Matt Bradley had slam dunks for a 44-29 lead that prompted the Titans to call a timeout. SDSU continued to pour it on with two more 3-pointers from Trammell and 3s from Butler and Micah Parrish. The Aztecs pushed the lead to 61-35 with 11:25 to go.

"We can wear teams down," Trammell said. "We've got a very deep team. Everyone has their own thing that they do. That's definitely going to carry us deep all year."

San Diego State coach Brian Dutcher said the Aztecs had too many turnovers in the first half so he called more set plays in the second half to get them into a pattern.

"I don't want to do that. I want to run, I want to play free and I want them to make better decisions on the break," Dutcher said. "I think that will come as the season goes on.

Cal State Ful	lertonFG	3FG	FT	R	F	TP	Α	TO	S	В	MP
Lee *	3-5	0-0	5-6	5	3	11	2	1	0	1	27
Harris *	5-11	0-2	0-1	0	3	10	1	4	_1_	0	26
Jones *	2-8	2-5	3-3	2	3	9	0	4	0	0	31
Wrightsell Jr. *		0-6	2-2	3	2	8	_1_	5	0	0	28
San Antonio *	1-2	0-0	0-0	3	5	2	1	1	0	0	27
Eaton	2-4	0-1	0-0	3	_1_	4	1_	1_	_1_	0	14
<u>Wade</u>	1-4	0-2	1-1	7	_1_	3	0	1_	0	2	22
Bastian	1-1	0-0	1-2	1	1	3	0	0	2	0	9
Doumbia	0-0	0-0	1-2	_1_	_1_	1	0	1_	1	0	4
Carper	2-6	2-6	0-0	_1_	0	6	0	0	_1_	0	9
Blackmore	0-0	0-0	0-0	0	0	0	0	0	0	0	3
TEAM				5				0			
Totals	20-51	4-22	13-17	31	20	57	6	18	6	3	200
San Diego St	ate FG	3FG	FT	R	F	TP	Α	TO	s	В	MP
Johnson *	1-4	0-1	2-4	3	<u>-</u>	4		10	0	0	INIF
Mensah *		0-0	0-0	6	3	10	0	0	1	1	23
Butler *		1-4	0-0	3	3	11	6	1	4	0	23
Trammell *		4-5	2-2	2	1	18	1	2	3	0	24
Bradlev *		0-2	4-4	4	2	8	2	1	1	0	23
LeDee	4-9	0-1	3-6	4	ī	11	3		i	0	18
Seiko	1-1	1-1	3-3	i	i	6	1	0	0	0	16
Parrish	1-3	1-1	2-2	0	0	5	2	1	1	0	21
Arop	1-1	0-0	0-2	1	2	2	0	1	1	0	10
Saunders	0-2	0-2	0-0	0	1	0	0	1	0	0	9
Byrd	1-1	0-0	0-0	0	0	2	0	0	0	0	3
Barnett	0-0	0-0	0-0	1	0	0	1	2	0	0	4
Johnson Jr.	0-0	0-0	0-0	0	- 1	0	0	0	0	0	4
Alger	1-1	1-1	0-0	0	0	3	0	0	0	0	2
Ty. Broughton	0-0	0-0	0-0	0	0	0	0	1	0	0	2
Tr. Broughton	0-0	0-0	0-0	0	0	0	0	0	0	0	2
TEAM				5				0			
Totals	28-52	8-18	16-23	30	16	80	18	12	12	1	200

Halftime: San Diego State 32, Cal State Fullerton 25. FG%: San Diego State 42.3, Cal State Fullerton 40.7. 3FG%: San Diego State 25.0, Cal State Fullerton 0.0. FT%: Cal State Fullerton 100, San Diego State 66.7. Officials: John Higgins, Mike Reed, Tommy Johnson. Technicals: none.



GAME 2

No. 19 San Diego State 82 Brigham Young 75

Nov. 11, 2022 | San Diego, Calif. Steve Fisher Court at Viejas Arena | Att.: 12,414

SAN DIEGO - Jaedon LaDee scored 26 points and Darrion Trammell added 21 to help No. 19 San Diego State beat rival BYU 82-75 on Friday night.

San Diego State led by two with 2 minutes left when Trammell hit a 3-pointer with the shot clock winding down to almost zero. BYU then respond to get back within two with 83 seconds left.

LaDee sealed the game with a layup that gave the Aztecs a fivepoint lead.

Spencer Johnson scored 17 points and Rudi Williams added 15 for BYU.

After a lackluster opening half, the Aztecs turned up their offense in the back-and-forth second half, but were unable to solve BYU's aggressive defense until the final minutes.

"I don't know if it was poetry, but it was hard-fought basketball," said Aztecs coach Brian Dutcher. "We've worn teams down in the first couple of games. We continue to play hard, even though we don't play great all the time. We just made enough plays to get a win today."

For BYU, San Diego State proved to be "a different animal" than Idaho State, the Cougars' season-opening opponent last Monday, reflecting Pope's post-game warning to his team after that tight five-point win.

Last Monday, when San Diego State opened its season with a convincing 80-57 win at home over Cal State Fullerton, 14 of its roster players saw action. That wasn't the case against BYU, as Dutcher went with his core starting lineup, with only four subs coming off the heach

The Aztecs more than lived up to their preseason billing as a Top 20 team, which gave their raucous 2,500-strong student cheering section known as "The Show" plenty to cheer and jeer about.

Despite the loss, the Cougars retain a 50-26 overall advantage against SDSU. A year from now, the two teams are scheduled to meet in a non-conference game after BYU's move to the Big 12, ending 11 seasons in the WCC.

Friday night's first half ended with BYU holding a 4-point lead, 40-36 lead.

BIG PICTURE

San Diego State: The Aztecs are widely favored to win the league title again under sixth-year coach Brian Dutcher.

Brigham	Young	FG	3FG	FT	R	F	TP	Α	TO	S	В	MP
George	*	4-7	2-3	1-1	6	4	11	2	2	1	0	30
Traore	*	5-6	0-0	4-4	4	4	14	- 1	2	0	-1	24
Robinson	*	2-10	1-7	0-0	3	5	5	0	1	0	1	20
Williams	*	6-12	1-5	2-4	4	1	15	3	8	3	0	29
Johnson	*	7-11	3-5	0-0	7	2	17	1	2	0	0	33
Waterman		0-1	0-0	1-2	1	3	- 1	0	0	0	0	10
Ally Atiki		1-5	0-0	1-3	4	2	3	0	0	0	2	16
Stewart		1-6	1-5	1-2	1	3	4	1	1	1	0	12
Hall		1-2	0-0	0-0	1	2	2	2	4	0	0	15
Saunders		1-1	1-1	0-0	3	0	3	0	0	0	0	11
TEAM					3				0			
Totals	2	8-61	9-26	10-16	37	26	75	10	20	5	4	200
San Diea	o State	e FG	3FG	FT	R	F	TP	Α	TO	S	В	MP
San Dieg Johnson	o State	e FG 2-3	3FG 0-0	FT 0-0	R 2	F 2	<u>TP</u>	A	TO	S	B	<u>MP</u> 7
Johnson	*	2-3	0-0	0-0	2	2	4	0	0	0	0	7
Johnson Mensah	*	2-3 4-6	0-0 0-0	0-0 6-8	10	2	4 14	0 1	0	0	0	
Johnson Mensah Butler	*	2-3 4-6 2-4	0-0 0-0 1-2	0-0 6-8 0-0	10	2	4 14 5	0 1 4	0	0 4 6	0 3 0	7 28 23
Johnson Mensah Butler Trammell	* * * * *	2-3 4-6 2-4 6-13	0-0 0-0 1-2 3-5	0-0 6-8 0-0 6-8	2 10 2 3	2 2 4	4 14 5 21	0 1 4 4	0 1 4	0 4 6	0 3 0 0	7 28 23 35
Johnson Mensah Butler Trammell Bradley	* * * * *	2-3 4-6 2-4 6-13 3-16	0-0 0-0 1-2 3-5 0-1	0-0 6-8 0-0 6-8 0-0	2 10 2 3 4	2 2 4 1 2	4 14 5 21 6	0 1 4 4 2	0 1 4 1 0	0 4 6 1 0	0 3 0 0	7 28 23 35 29
Johnson Mensah Butler Trammell Bradley Seiko	* * * * *	2-3 4-6 2-4 6-13 3-16 0-1	0-0 0-0 1-2 3-5 0-1 0-1	0-0 6-8 0-0 6-8 0-0 0-0	2 10 2 3 4 2	2 2 4 1 2 3	4 14 5 21 6 0	0 1 4 4 2 1	0 1 4 1 0	0 4 6 1 0	0 3 0 0 0	7 28 23 35 29 16
Johnson Mensah Butler Trammell Bradley Seiko LeDee	* * * * *	2-3 4-6 2-4 6-13 3-16 0-1 8-16	0-0 0-0 1-2 3-5 0-1 0-1 0-2	0-0 6-8 0-0 6-8 0-0 0-0 7-11	2 10 2 3 4 2 6	2 2 4 1 2 3 3	4 14 5 21 6 0 23	0 1 4 4 2 1 0	0 1 4 1 0 0 3	0 4 6 1 0 0	0 3 0 0 0 0	7 28 23 35 29 16 29
Johnson Mensah Butler Trammell Bradley Seiko LeDee Parrish	* * * * *	2-3 4-6 2-4 6-13 3-16 0-1 8-16 0-3	0-0 0-0 1-2 3-5 0-1 0-1 0-2 0-2	0-0 6-8 0-0 6-8 0-0 0-0 7-11 7-8	2 10 2 3 4 2 6 2	2 2 4 1 2 3 3	4 14 5 21 6 0 23 7	0 1 4 4 2 1 0	0 1 4 1 0 0 3	0 4 6 1 0 0	0 3 0 0 0 0	7 28 23 35 29 16 29

Halftime: Brigham Young 40, San Diego State 36. FG%: Brigham Young 45.9, San Diego State 40.0. 3FG%: Brigham Young 34.6, San Diego State 28.6. FT%: San Diego State 70.3, Brigham Young 62.5. Officials: David Hall, Randy McCall, Verne Harris. Technicals: none.



GAME 3 No. 17 San Diego State 74 Stanford 62

Nov. 15, 2022 | Stanford, Calif. Maples Pavilion | Att.: 3.945

STANFORD, Calif. — Jaedon LeDee scored 10 of his 14 points in the first half and No. 17 San Diego State beat Stanford for the first time. 74-62 on Tuesday night.

The Aztecs (3-0) never trailed to improve to 1-4 in the series. "We play pretty hard against anybody we play," San Diego State coach Brian Dutcher said. "I told them that we're on a really hard five-game stretch — BYU at home, Stanford at home and then three in Maui. Let's see how we do, if we're ready for that kind of challenge."

Lamont Butler had 11 points and six assists and Keshad Johnson added 11 points for the Aztecs.

Spencer Jones led Stanford (1-2) with 15 points, six rebounds and three blocks. Harrison Ingram had 11 points.

"We knew coming in it would be a battle and we'd have to play our A game to be able to get there," Stanford coach Jerod Haase said. "I don't think we played our A game but I also think that they certainly deserve a lot of credit for playing really well."

San Diego State had a 10-0 run early to open a 17-5 advantage and led by 17 in the first half.

Stanford closed the half on a 6-0 spurt to cut it to 41-30. The Cardinal later had a 10-2 run to get within six with 10:10 remaining, but the Aztecs answered with a 16-6 surge to put it out of reach.

"We kind of jumped on them in that first half a little bit and then they kind of fought back, as I thought," LeDee said. "We knew that they were going to fight back. They're at home. They're talented. It's just a little adversity for us. But we just kept wearing them down."

San Diego State scored 21 points off 17 Stanford turnovers. The Aztecs shot 51% from the field, making 8 of 21 3-point attempts. "I was most pleased that our point guards had 12 assists and one turnover," Dutcher said. "That kind of play from the point guard position will get you wins."

BIG PICTURE

The Aztecs were victorious in their first road game of the season, fighting off every Stanford run in the second half. San Diego State displayed its depth and balance offensively, along with its usual tenacious defense. The Aztecs showed why they were picked first in the preseason Mountain West poll.

San Diego	Sta	te FG	3FG	FT	R	F	TP	Α	TO	S	В	MP
Johnson	*	5-8	1-3	0-1	2	- 1	-11	0	- 1	-1	0	24
Mensah	*	1-2	0-0	0-1	6	2	2	0	3	0	0	22
Butler	*	3-5	2-3	3-4	0	3	-11	6	0	1	1	28
Trammell	*	0-5	0-2	6-7	3	6	6	6	1	4	0	29
Bradley	*	3-10	1-5	0-0	5	4	7	0	2	0	1	22
Seiko		2-3	2-3	2-2	3	_1_	8	_1_	1	0	0	22
<u>Parrish</u>		3-7	2-5	1-1	2	4	9	0	0	0	0	18
<u>LeDee</u>		6-8	0-0	2-2	4	2	14	0	1	0	0	22
Arop		3-3	0-0	0-0	0	4	6	2	1_	3	0	12
TEAM					2				_1_			
Totals		26-51	8-21	14-18	27	21	74	15	11	9	2	200
					_	_		_		_	_	
Stanford		FG	3FG	FT	R	F	TP	Α	TO	S	В	MP
Keefe	*	3-5	0-0	3-5	4	2	9	0	2	0	0	24
	*											
Keefe		3-5	0-0	3-5	4	2	9	0	2	0	0	24
Keefe Angel	*	3-5 3-5	0-0 0-2	3-5 3-4	4	2	9 9	0	2	0	0	24 28
Keefe Angel Ingram	*	3-5 3-5 4-9	0-0 0-2 1-3	3-5 3-4 2-2	4 4	2 2 5	9 9 11	0 1 2	3 3	0	0 0	24 28 32
Keefe Angel Ingram O'Connell	*	3-5 3-5 4-9 0-2	0-0 0-2 1-3 0-2	3-5 3-4 2-2 1-2	4 4 4 2	2 2 5 4	9 9 11 1	0 1 2 1	2 3 3 2	0	0 0 1 0	24 28 32 22
Keefe Angel Ingram O'Connell Jones	*	3-5 3-5 4-9 0-2 0-4	0-0 0-2 1-3 0-2 0-1	3-5 3-4 2-2 1-2 0-1	4 4 2 3	2 2 5 4 3	9 9 11 1 0	0 1 2 1 3	2 3 3 2 2	0 0 0 1	0 0 1 0	24 28 32 22 27
Keefe Angel Ingram O'Connell Jones Silva	*	3-5 3-5 4-9 0-2 0-4 2-5	0-0 0-2 1-3 0-2 0-1 0-1	3-5 3-4 2-2 1-2 0-1 1-1	4 4 4 2 3 0	2 2 5 4 3	9 9 11 1 0 5	0 1 2 1 3 2	2 3 3 2 2 2	0 0 0 1 1	0 0 1 0 0	24 28 32 22 27 16
Keefe Angel Ingram O'Connell Jones Silva Jones	*	3-5 3-5 4-9 0-2 0-4 2-5 4-15	0-0 0-2 1-3 0-2 0-1 0-1 2-7	3-5 3-4 2-2 1-2 0-1 1-1 5-7	4 4 4 2 3 0 6	2 2 5 4 3	9 9 11 1 0 5 15	0 1 2 1 3 2	2 3 3 2 2 2 2	0 0 0 1 1 0	0 0 1 0 0 0	24 28 32 22 27 16 26
Keefe Angel Ingram O'Connell Jones Silva Jones Raynaud	*	3-5 3-5 4-9 0-2 0-4 2-5 4-15 3-5	0-0 0-2 1-3 0-2 0-1 0-1 2-7	3-5 3-4 2-2 1-2 0-1 1-1 5-7	4 4 4 2 3 0 6 3	2 2 5 4 3 3	9 9 11 1 0 5 15 7	0 1 2 1 3 2 1	2 3 3 2 2 2 2 0	0 0 0 1 1 0	0 0 1 0 0 0 0 3	24 28 32 22 27 16 26

Halftime: San Diego State 41, Stanford 30. FG%: San Diego State 59.3, Stanford 40.7. 3FG%: San Diego State 40.0, Stanford 22.2. FT%: San Diego State 100.0, Stanford 85.7. Officials: Tony Padilla. Mike Reed. Greaory Nixon. Technicals: none.



GAME 4

No. 17 San Diego State 88 Ohio State 77

Nov. 21, 2022 | Lahaina, Maui Lahaina Civic Center| Att.: 2,400

LAHAINA, Maui — Matt Bradley scored 18 points before fouling out in the final minutes and helped No. 17 San Diego State rally from a slow start to beat Ohio State 88-77 Monday night in the first round of the Maui Invitational.

Lamont Butler and Micah Parrish had 15 points apiece and Adam Seiko added 14 for the Aztecs (4-0).

Sean McNeil scored 20 of his 22 points in the second half for Ohio State (3-1), which was playing away from Columbus for the first time this season. Brice Sensabuagh scored 17 and Bruce Thornton 13.

Ohio State threatened to turn the momentum three times in the final minutes but the Aztecs answered each time.

Tanner Holden made a dunk and was fouled by Bradley, which was determined to be flagrant. He made both free throws to pull the Buckeyes to 80-72. Sensabaugh made one of two free throws for the Buckeyes before Parrish drained a 3 to give the Aztecs a double-digit lead.

Bradley fouled out with 2:53 left and Thornton made both free throws to pull the Buckeyes to 83-75.

Darrion Trammell of SDSU then made two free throws with 1:49 left.

In a crazy sequence with more than 13 minutes left, the Buckeyes closed within four points but then saw SDSU extend the lead back to double digits. Sensabaugh made a 3-pointer and there was a foul away from the play allowing the Buckeyes to keep the ball, and McNeil made a jumper to pull OSU to 51-47.

But the Aztecs came back to score eight points in less than a minute to jump ahead 59-47. Parrish had consecutive 3s and Butler had a steal and fed Aguek Arop for a layup. The Aztecs extended the run to 17-5 on a 3-pointer by Seiko.

Bradley made 4 of 6 3-pointers, including one to start the second half for a 40-26 lead. He scored 10 points in the first half, when the Aztecs missed their first eight shots and fell behind 5-0 before Seiko made a jumper about five minutes in to get SDSU on the board. Bradley began to heat up, including hitting two 3-pointers.

Seiko and Lamont Butler also hit big 3s to help the Aztecs to a 37-26 halftime lead.

GAME 5



No. 14 Arizona 87 No. 17 San Diego State 70

Nov. 22, 2022 | Lahaina, Maui Lahaina Civic Center| Att.: 2,400

LAHAINA, Maui — Courtney Ramey and Kerr Kriisa scored 21 points apiece and No. 14 Arizona pulled away in the second half to beat 17th-ranked San Diego State 87-70 on Tuesday night in the semifinals of the Maui Invitational.

Arizona (5-0) will play No. 10 Creighton in Wednesday's championship game. San Diego State will take on No. 9 Arkansas in the consolution finals

Azuola Tubelis had all 14 of his points in the first half and Ramey scored 12 for Arizona. A twisting layup by Tubelis on an alley-oop pass gave the Wildccats a 31-15 lead at 5:06 before intermission. Darrion Trammell hit a 3-pointer for San Diego State and turned two steals into layups to help the Aztecs close out the half on an 18-6 run to get within 37-33.

Keshad Johnson had two rebound baskets and a three-point play dunk and San Diego State used a 9-3 spurt to grab a 42-40 lead just 2:40 into the second half. It was the Aztecs first and only lead of the game.

Pelle Larsson sank a 3-pointer, Trammell missed a 3 and Oumar Ballo followed with a three-point play to put Arizona up 46-42. The Wildcats upped their lead to 10 on a Ballo free throw with 11:43 remaining and pushed it to 71-56 on a Cedric Henderson jumper with 6:58 left to play.

Ramey, a graduate transfer from the University of Texas, hit all five of his 3-point shots in his second game with Arizona. Kerr added five assists. Ballo finished with 12 points and nine rebounds before fouling out. Henderson scored 10.

Trammell topped San Diego State with 21 points. Micah Parrish scored 10.

Arizona, which came in leading the nation shooting 62.9% from the floor, shot 58.6% against the Aztecs and made 9 of 20 from beyond the arc. SDSU shot 38% overall and made only 3 of 19 from distance.



GAME 6

No. 9 Arkansas 78 No. 17 San Diego State 74

Nov. 23, 2022 | Lahaina, Maui Lahaina Civic Center| Att.: 2,400

LAHAINA, Maui - Trevon Brazile had 20 points and nine rebounds off the bench, Ricky Council scored 19 points, and No. 9 Arkansas defeated No. 17 San Diego State 78-74 in overtime on Wednesday night to take third place at the Maui Invitational.

Kamani Johnson's two-handed follow of a missed layup tied the game as time ran out in regulation. In overtime, a 3-pointer by Darrion Trammell gave the Aztecs a 70-69 lead with 3:56 left but Council countered with a jumper that gave the Razorbacks a lead they would not surrender. In the final seconds, the Aztecs' Matt Bradley missed a potential tying layup with 3 seconds left and Johnson made a pair of free throws to seal the win.

San Diego State had a couple of chances to wrap up a win in the final minute or so of regulation. Bradley's reverse layup gave the Aztecs a 65-63 lead with 1:02 remaining and Adam Seiko added two free throws for a 67-63 lead with 17 seconds left. But the Aztecs' Lamont Butler fouled Anthony Black, who made both free throws, then the Razorbacks trapped the inbounds pass and Brazile came up with a steal. A few seconds later, Johnson followed a miss by Black and the game went to overtime.

Bradley scored 23 points, making 9 of 20 shots and grabbing seven rebounds for the Aztecs (4-2). Trammell scored 13 points and Keshad Johnson added 10 points with seven rebounds.

Black finished with 15 points for Arkansas (5-1).

The teams combined to miss their first 17 3-point attempts before Brazile hit one for Arkansas with 19:41 left in the game. Arkansas finished 3 for 17 from distance and San Diego State made 2 of 18.

Despite the rough 3-point shooting, Arkansas managed to shoot 40% from the field and San Diego State finished at 43.5%.

Ohio State	9	FG	3FG	FT	R	F	TP	Α	TO	S	В	MP
Sueing	*	3-11	0-1	0-0	6	2	6	1	1	1	1	23
Key	*	3-8	0-0	1-1	3	4	7	1	0	0	1	21
Thorton	*	4-8	2-5	3-3	3	5	13	3	- 1	2	0	25
McNeil	*	9-14	3-7	1-1	2	3	22	1	- 1	0	0	31
Likekele	*	0-5	0-1	2-2	5	_1_	2	_1_	3	0	0	29
Sensabaugh		5-10	2-4	5-6	5	1	17	0	1	0	1	24
Holden		1-3	0-1	2-2	3	1	4	1	0	0	0	23
Gayle Jr.		1-5	0-3	0-0	0	1	1_	2	1	1	0	11
Okpara		2-2	0-0	0-0	2	0	4	0	_1_	0	_1_	12
TEAM					5				0			
Totals		28-66	7-22	14-15	34	20	77	9	8	4	4	200
San Diego	Sto	ite FG	3FG	FT	R	F	TP	Α	TO	S	В	MP
San Diego Johnson	Sto	ite FG 2-4	3FG 0-1	FT 2-3	R 5	F	TP 6	A 2	TO	S	B	MP 21
	Sto											
Johnson Mensah Butler	*	2-4	0-1	2-3	5	1	6	2	0	0	0	21
Johnson Mensah	*	2-4 1-3	0-1 0-0	2-3 0-0	5 5	1 2	6	2	0	0	0	21 23
Johnson Mensah Butler Trammell Bradley	*	2-4 1-3 6-12	0-1 0-0 1-3	2-3 0-0 2-2	5 5 2 2 1	2 2	6 2 15	2 0 3	0 1 0	0 0 1 1 0	0 4 0 0	21 23 31 23 18
Johnson Mensah Butler Trammell	* * *	2-4 1-3 6-12 1-8	0-1 0-0 1-3 0-3	2-3 0-0 2-2 4-6	5 5 2 2	1 2 2	6 2 15 6	2 0 3 4	0 1 0	0 0 1 1	0 4 0 0	21 23 31 23
Johnson Mensah Butler Trammell Bradley	* * *	2-4 1-3 6-12 1-8 6-11	0-1 0-0 1-3 0-3 4-6	2-3 0-0 2-2 4-6 2-2	5 5 2 2 1	1 2 2 1 5	6 2 15 6 18	2 0 3 4 1	0 1 0 1 2	0 0 1 1 0	0 4 0 0	21 23 31 23 18
Johnson Mensah Butler Trammell Bradley Seiko	* * *	2-4 1-3 6-12 1-8 6-11 5-6	0-1 0-0 1-3 0-3 4-6 2-3	2-3 0-0 2-2 4-6 2-2 2-2	5 5 2 2 1 5	1 2 2 1 5	6 2 15 6 18 14	2 0 3 4 1 0	0 1 0 1 2	0 0 1 1 0 0	0 4 0 0 0	21 23 31 23 18 21
Johnson Mensah Butler Trammell Bradley Seiko Parrish	* * *	2-4 1-3 6-12 1-8 6-11 5-6 6-8	0-1 0-0 1-3 0-3 4-6 2-3 3-5	2-3 0-0 2-2 4-6 2-2 2-2 0-1	5 5 2 2 1 5 5 5	1 2 2 1 5	6 2 15 6 18 14 15	2 0 3 4 1 0	0 1 0 1 2 1 0	0 0 1 1 0 0	0 4 0 0 0	21 23 31 23 18 21 22
Johnson Mensah Butler Trammell Bradley Seiko Parrish LeDee	* * *	2-4 1-3 6-12 1-8 6-11 5-6 6-8 2-6	0-1 0-0 1-3 0-3 4-6 2-3 3-5 0-0	2-3 0-0 2-2 4-6 2-2 2-2 0-1 2-2	5 5 2 2 1 5 5 5	1 2 2 1 5 1 1 2	6 2 15 6 18 14 15 6	2 0 3 4 1 0	0 1 0 1 2 1 0	0 0 1 1 0 0 0	0 4 0 0 0 0 0	21 23 31 23 18 21 22 20

Halftime: San Diego State 37, Ohio State 26. FG%: San Diego State 50.8, Ohio State 42.4. 3FG%: San Diego State 47.6, Ohio State 42.4. FT%: Ohio State 93.3, San Diego State 80.0. Officials: Jeff Clark, Lee Cassell, Tommy Morissey. Technicals: none.

San Diego	Sta1	e FG	3FG	FT	R	F_	TP	Α_	TO	S	В	MP.
Johnson	*	3-6	0-0	2-3	5	2	8	0	1	0	0	16
Mensah	*	3-3	0-0	3-4	7	2	9	0	0	2	- 1	24
Butler	*	2-8	0-2	0-0	0	4	4	1	5	1	0	25
Trammell	*	6-16	1-7	8-9	2	4	21	2	1	3	0	30
Bradley	*	1-8	0-2	3-4	3	2	5	0	2	0	0	22
Seiko		1-2	0-1	0-0	1	0	2	0	0	1	0	21
Parrish		4-7	2-5	0-0	4	2	10	0	2	1	0	24
LeDee		1-7	0-0	3-4	3	2	5	1	1	3	0	14
Arop		3-4	0-1	0-0	3	1	6	0	1	0	0	18
Saunders		0-2	0-1	0-0	0	1	0	0	0	0	0	4
TEAM					3				0			
Totals	:	24-63	3-19	19-24	30	20	22	70	4	11	1	200

Arizona		FG	3FG	FT	R	F	TP	Α	TO	S	В	MP
Tuebelus	*	6-8	0-0	2-2	7	4	14	1	4	0	2	27
Ballo	*	5-6	0-0	2-5	9	5	12	2	2	2	1	29
Ramey	*	8-12	5-5	0-0	6	4	21	- 1	- 1	-1	0	27
Larrson	*	3-6	1-3	0-0	5	3	7	3	3	0	0	31
Krissa	*	6-14	3-10	6-6	4	0	21	5	5	1	0	32
Henderson		5-9	0-2	0-1	2	2	10	2	1	0	0	27
Bal		0-1	0-0	0-0	3	2	0	2	2	1	1	14
Veesaar		1-2	0-0	0-0	- 1	- 1	2	0	0	-1	0	10
Boswell		0-0	0-0	0-0	0	1	0	1	0	0	0	3
TEAM					4				0			
Totals		34-58	9-20	10-14	41	22	87	16	19	6	4	200

Halftime: Arizona 37, San Diego State 33. FG%: Arizona 58.6, San Diego State 38.1. 3FG%: Arizona 45.0, San Diego State 15.8. FT%: San Diego State 79.2, Arizona 71.4. Officials: Jeff Clark. Rob Rilev. Jeb Hartness. Technicals: none.

San Diego	Sta	ite FG	3FG	FT	R	F	TP	Α	TO.	S	В	MP
Johnson	*	4-6	0-1	2-3	7	5	10	- 1	1	0	- 1	35
Mensah	*	1-2	0-0	0-0	4	5	2	- 1	2	- 1	0	- 11
Butler	*	3-9	0-1	3-5	2	2	9	0	3	- 1	0	21
Trammell	*	5-13	1-4	2-2	2	0	13	2	2	2	0	33
Bradley	*	9-20	1-7	4-5	7	1	23	1	1	3	0	35
LeDee		2-4	0-0	2-2	- 1	3	6	0	0	0	0	15
Seiko		0-1	0-1	2-2	2	- 1	2	1	3	- 1	0	16
Parrish		0-4	0-4	2-2	_1_	2	2	1_	2	1	0	28
Arop		3-3	0-0	1-2	3	4	7	1	0	0	1	28
TEAM					4				1			
Totals		27-62	2-18	18-23	34	23	74	8	15	9	2	225

Arkansas		FG	3FG	FT	R	F	TP	Α	TO	S	В	MP
Walsh	*	3-7	0-2	1-2	5	4	7	2	1	0	1	33
Mitchell	*	0-0	0-0	2-2	3	- 1	2	0	0	1	0	- 11
Black	*	3-11	0-2	9-10	5	2	15	- 1	4	1	0	39
Council IV	*	6-19	0-3	7-11	3	3	19	4	3	2	0	41
Davis	*	1-4	0-2	0-0	2	0	2	1	1	0	0	17
Brazile		6-14	3-8	5-8	9	3	20	0	1	2	0	40
Mitchell		3-3	0-0	0-0	3	3	6	0	1	0	2	14
Graham		0-0	0-0	0-0	0	0	0	0	0	0	0	2
Dunning Jr.		0-0	0-0	0-0	0	- 1	0	0	- 1	1	0	8
Johnson		2-2	0-0	3-5	7	3	7	0	1	2	0	19
TEAM					3				3			
Totals		24-60	3-17	27-38	40	20	78	8	16	9	3	225

Halftime: San Diego State 35, Arkansas 26. FG%: San Diego State 43.5, Arkansas 40.0.
3FG%: Arkansas 17.6, San Diego State 11.1. FT%: San Diego State 78.3, Arkansas 71.1.
Officials: Terry Oglesby, Byron Jarrett, Jeb Hartness. Technicals: Matt Bradley (San Diego State)



GAME 7

No. 24 San Diego State 72 UC Irvine 69

Nov. 29, 2022 | San Diego, Calif. Steve Fisher Court at Viejas Arena | Att.: 12,414

SAN DIEGO — Micah Parrish hit a 3-pointer from the left corner with 2.4 seconds left to give host No. 24 San Diego State a come-from-behind 72-69 win over UC Irvine on Tuesday night.

"I knew it was good," Parrish said of his winning shot. "As soon as it left my hand, I looked away. I looked back and I saw it was in."

Nathan Mensah scored 18 points to lead the Aztecs (5-2), who came into the game looking to rebound after consecutive defeats to Arizona and Arkansas at the Maui Invitational last week.

"Players are just tired from the flight. It is a long trip," Mensah said of the journey back from Hawaii and having to face a tough Anteaters squad. "It was not just a hangover from Maui but also we played good competition in UC Irvine."

DJ Davis scored 28 points to lead the Anteaters (6-2), who had a three-game winning streak snapped.

"UC Irvine's guards are dynamic," San Diego State coach Brian Dutcher said. "You go out there to take away the three away, you can't give him (Davis) the three."

Davis was 4-for-6 on threes despite the attempt by the Aztecs defense to limit his perimeter shots.

"He shot so far away I couldn't believe it," Dutcher said of Davis.
"So you are going to give him angles. You are guarding him 30 feet from the hoop and he is going to get by you."

It was a tight game throughout, especially in the second half when the lead see-sawed between the teams. San Diego State maintained a small advantage throughout the first half and lead 32-30 at the break.

"The first game after Hawaii is always tough. I have been around long enough to know that. It's super tough when you schedule a team that is 6-1 and playing really good basketball," Dutcher said. "We made a lot of mistakes in the first half. Offensively too careless with the ball."

Matt Bradley had 14 points for the Aztecs and had the crucial assist to Parrish for the game-winner.

"Matt is one of the best passers on the team. I know last year he led the team in assists and he doesn't get enough credit for that," Parrish said. "He is a brilliant passer when he doesn't have a shot." San Diego State shot 6-for-21 for three-point shooting but hit several huge threes in the final minutes, which clinched the win.

UC Irvine		_FG	3FG	FT	R	F	TP	Α	TO	S	В	MP
Tillis	*	3-6	1-2	0-0	8	1	7	1	2	3	0	21
Leuchten	*	0-2	0-1	0-0	5	3	0	0	1	0	0	20
Baker	*	6-11	2-4	0-0	- 1	4	14	0	2	1	0	23
Crockrell II	*	2-5	0-0	0-0	1	1	4	2	1	0	0	23
Davis	*	9-17	4-6	6-7	2	2	28	2	4	2	0	31
Keeler		3-4	0-0	2-2	2	2	8	0	0	0	1	16
McBirney-Grif	fin	0-0	0-0	0-0	0	0	0	- 1	0	0	0	5
Butler		0-2	0-1	0-0	- 1	0	0	- 1	0	0	0	12
Hohn		0-4	0-1	4-5	5	- 1	4	4	3	1	0	17
Hutchison		1-1	0-0	0-0	2	2	0	0	0	0	0	7
Henry		1-3	0-1	0-0	1	1	2	2	1	0	0	14
Ujadughele		0-1	0-1	0-0	0	2	0	0	0	0	0	12
TEAM					3				2			
Totals	2	5-56	7-17	12-14	31	19	69	13	16	7	1	200
San Diego S			3FG	FT	R	F	TP	Α	TO	S	В	MP
Journson	*	3-5	1-3	3-6	4	3	10	1_	2	_1_	_1_	26
mensan	*	7-11	0-0	4-6	6	2	18	0	2	1_	_1_	26
Duller	*	3-7	0-3	0-0	4	4	6	4	1	3	1	30
irammeii	*	3-8	1-3	0-0	_1_	3	7	5	3	1	0	31
braaley	*	5-12	1-5	3-4	6	_1_	14	2	4	1_	0	24
Parrish		3-7	2-3	1-2	5	_1_	9	0	2	_1_	0	21
LeDee		0-2	0-1	0-0	3	0	0	3	0	0	0	13
Arop		1-2	0-0	0-0	3	1	2	0	0	0	0	12
<u>Seiko</u>		2-4	1-3	1-2	0	0	6	1	0	1	0	17
TEAM					2				0			
Totals	2	7-58	6-21	12-20	10	15	72	16	14	9	3	200

Halftime: San Diego State 32, UC Irvine 30. FG%: UC Irvine 43.5, San Diego State 38.7. 3FG%: UC Irvine 50.0, San Diego State 21.4. FT%: UC Irvine 75.0, San Diego State 55.6. Officials: Gerry Pollard, Keith Kimble, Larry Spaulding. Technicals: DJ Davis, Pierre Cockrell II (UC Irvine)



GAME 8

No. 24 San Diego State 95 Occidental 57

Dec. 2, 2022 | San Diego, Calif. Steve Fisher Court at Viejas Arena | Att.: 12,115

SAN DIEGO - Adam Seiko scored 20 points, including six 3s, to lead No. 24 San Diego State over Division III Occidental 95-57 on Friday night.

The Aztecs (6-2) hit 19 of 37 shots from 3-point range. They won their second in a row after consecutive defeats to Arizona and Arkansas at the Maui Invitational.

"We found our mission, we were moving the ball around. It was good to see it go in for everybody," Seiko said. "We put that (Maui Invitational losses) behind us. ...We want to just get better from here on out."

San Diego State did not use regulars Aguek Arup (knee) and Darrion Trammell (hamstring).

"We sat them intentionally, they could have both played if we needed them," coach Brian Dutcher said. "We tried to get them extra rest leading into Monday because Monday will be a difficult game (hosting Troy)."

Occidental (2-3) trailed 30-18 with 7:40 left in the first half. The Aztecs then broke loose and led 59-29 at the break.

"It was the first zone we have seen all year," Dutcher said.
"So that is good because Troy plays some zone and they will zone
us on Monday."

Seven players for the Aztecs hit 3s, including four for Micah Parrish. Dutcher said his team needs to hit seven 3s a game in the Mountain West Conference on average.

Against Occidental, the Aztecs were hitting 3s in bunches, including 13 for 22 in the first half.

"It's fun to see the basketball go in and to make 19 3s, I think it was an arena record ... 26 assists, everybody that played scored a basket," Dutcher said. "I thought Matt Bradley was absolutely sensational."

Bradley had nine points and dished out eight assists.

"Matt moved it freely, he got everybody sharing the ball," Dutcher said. "He is by far our best playmaker so when he is playing like that everybody gets involved."

Aiden Williams scored 14 points for the overmatched Tigers.

<u>Occidental</u>		FG	3FG	<u> </u>	R	<u> </u>	<u>IP</u>	A_	10	<u> </u>	B	MP
Hollerich	*	6-10	0-2	0-0	5	1	12	3	4	0	1	27
Hakl	*	2-4	0-0	0-0	2	2	4	1	3	3	0	22
Cassidy	*	1-2	0-0	0-0	1	0	2	2	1	1	1	16
Shipp	*	5-11	1-3	0-0	2	2	-11	6	2	1	0	34
Waldman	*	3-9	1-3	0-0	5	1	7	1	1	0	0	28
Williams		5-11	4-8	0-0	5	2	14	1	3	1	0	26
Nolet		0-2	0-1	0-0	1	1	0	0	_1_	0	0	9
Koretz		0-2	0-1	0-0	0	2	0	_1_	1_	_1_	0	15
Clotfelter		2-3	1-2	2-2	0	2	7	0	0	0	0	9
Ellis		0-0	0-0	0-0	1	0	0	0	0	0	0	3
Wilson		0-1	0-0	0-0	1	1	0	0	0	0	0	3
Miller		0-2	0-0	0-0	2	0	0	0	0	0	0	3 3 3
Cheung		0-0	0-0	0-0	0	0	0	0	0	0	0	3
Preston		0-0	0-0	0-0	0	0	0	0	0	0	0	1
Amsler		0-0	0-0	0-0	0	0	0	0	0	0	0	1
TEAM					1				1			
Totals		24-57	7-21	2-2	26	14	57	15	17	7	2	200
San Diego	Sta	te FG	3FG	FT	R	F	TP	Α	TO	s	В	MP
Johnson	*							1			1	15
		3-3	0-0	0-0	5	- 1	6		- 1	0		
Parrish	*	3-3 5-11	0-0 4-9	0-0 0-1	<u>5</u>	<u>1</u> 0	14			<u>0</u> 1		
Parrish Mensah	*	3-3 5-11 2-4	4-9	0-1	5 2 2	0	14 4	0	2	1 1	0	25
Mensah		5-11 2-4	4-9 0-0		2	0	14	0	2	ì	0	25 9
Mensah Butler	*	5-11	4-9	0-1 0-0	2	0	14	0	2	1	0	25 9 17
Mensah Butler Bradley	*	5-11 2-4 3-5	4-9 0-0 2-3	0-1 0-0 1-2	2 2 4	0 0	14 4 9	0 1 3	2 0 1	1 0	0 1 0	25 9 17 24
Mensah Butler	*	5-11 2-4 3-5 3-4	4-9 0-0 2-3 3-4	0-1 0-0 1-2 0-0	2 2 4 4	0 0 0	14 4 9	0 1 3 8	0 1	1 1 0	0 1 0	25 9 17
Mensah Butler Bradley Seiko	*	5-11 2-4 3-5 3-4 7-11	4-9 0-0 2-3 3-4 6-9	0-1 0-0 1-2 0-0 0-0	2 2 4 4	0 0 0 0	14 4 9 9	0 1 3 8	2 0 1 1	1 0 1 0	0 1 0 0	25 9 17 24 18 17
Mensah Butler Bradley Seiko LeDee	*	5-11 2-4 3-5 3-4 7-11 2-4	4-9 0-0 2-3 3-4 6-9 0-0	0-1 0-0 1-2 0-0 0-0 3-4	2 2 4 4 1 5	0 0 0 0 0	14 4 9 9 20 7	0 1 3 8 1 2	2 0 1 1 0	1 0 1 0 0	0 1 0 0 0	25 9 17 24 18
Mensah Butler Bradley Seiko LeDee Saunders	*	5-11 2-4 3-5 3-4 7-11 2-4 2-5	4-9 0-0 2-3 3-4 6-9 0-0	0-1 0-0 1-2 0-0 0-0 3-4 0-2	2 2 4 4 1 5 8	0 0 0 0 0	14 4 9 9 20 7 4	0 1 3 8 1 2	2 0 1 1 0 0	1 1 0 1 0 0	0 1 0 0 0	25 9 17 24 18 17 25
Mensah Butler Bradley Seiko LeDee Saunders Byrd	*	5-11 2-4 3-5 3-4 7-11 2-4 2-5 3-9	4-9 0-0 2-3 3-4 6-9 0-0 0-1 2-4	0-1 0-0 1-2 0-0 0-0 3-4 0-2 0-0	2 2 4 4 1 5 8	0 0 0 0 0 0	14 4 9 9 20 7 4 8	0 1 3 8 1 2 3 6	2 0 1 1 0 0 2	1 1 0 1 0 0 0	0 1 0 0 0 0	25 9 17 24 18 17 25 20
Mensah Butler Bradley Seiko LeDee Saunders Byrd Johnson Jr. Barnett	*	5-11 2-4 3-5 3-4 7-11 2-4 2-5 3-9	4-9 0-0 2-3 3-4 6-9 0-0 0-1 2-4 0-0	0-1 0-0 1-2 0-0 0-0 3-4 0-2 0-0 2-2	2 2 4 4 1 5 8 1	0 0 0 0 0 0 1	14 4 9 9 20 7 4 8	0 1 3 8 1 2 3 6	2 0 1 1 0 0 2 3	1 1 0 1 0 0 0	0 1 0 0 0 0 0	25 9 17 24 18 17 25 20
Mensah Butler Bradley Seiko LeDee Saunders Byrd Johnson Jr.	*	5-11 2-4 3-5 3-4 7-11 2-4 2-5 3-9 3-5 1-4	4-9 0-0 2-3 3-4 6-9 0-0 0-1 2-4 0-0	0-1 0-0 1-2 0-0 0-0 3-4 0-2 0-0 2-2 0-0	2 2 4 4 1 5 8 1 3	0 0 0 0 0 0 1	14 4 9 9 20 7 4 8 8	0 1 3 8 1 2 3 6	2 0 1 1 0 0 2 3 1	1 0 1 0 0 0 0 1 0	0 1 0 0 0 0 1 0	25 9 17 24 18 17 25 20 14

Halftime: San Diego State 59, Occidental 29. FG%: San Diego State 52.2, Occidental 42.1.
3FG%: San Diego State 51.4, Occidental 33.3. FT%: Occidental 100.0, San Diego State 54.5.
Officials: John Higgins, Paul Szelc, Ryan Holmes. Technicals: none.



GAME 9

No. 22 San Diego State 60 Troy 55

Dec. 5, 2022 | San Diego, Calif. Steve Fisher Court at Viejas Arena | Att.: 12,038

SAN DIEGO - Matt Bradley scored 19 points and No. 22 San Diego State beat Troy 60-55 on Monday night.

Darrion Trammell made a layup in traffic, converted two free throws and forced a key steal in the final three minutes to seal the win for the Aztecs (7-2).

"Another hard-fought game," San Diego State coach Brian Dutcher said. "The schedule has been tough on us, there is no question about that. We knew Troy was good, they had our full attention."

Aamer Muhammad scored 21 points for the Trojans (6-4).

"Muhammad was dynamic," Dutcher said. "He created space and shoots it. Whether we had a guard or a big on him, you weren't doing anything about that."

Both teams had been averaging about 80 points per game. Troy relied on a pesky defense to limit the Aztecs to 4-for-22 shooting on 3-pointers.

"Troy took away all of our entries, they do a great job denying," Dutcher said. "We were 12 of 13 from the line, that is really good free throw shooting in a close game so that was part of the win."

San Diego State's defense limited the Trojans to 32.8% shooting for the game. The Aztecs shot 41.5% from the floor.

"The key to the game is Troy hit seven 3s in the first half and if they would have made seven in the second half they would have won, but they only made two," Dutcher said. "We guarded like crazy tonight. . . . Our defense won the game."

Troy played without guard Duke Miles and forward Nate Tshimanga, who were both in concussion protocol. Additionally, forward Lydell Geffrard left the game with an apparent right knee injury after playing only two minutes in the first half.

"We are grinding games out -- we have had a hard schedule.
We have played a lot of great teams," Trammell said. "But we are
a tough group of guys, so it is going to pay off."

The Aztecs won points in the paint versus Troy, 30-16, allowing them to get just enough offense to win.

"We our pulling out a lot of tough games," Bradley said. "It's been tough but I'm happy with our record and where we sit right now."

Troy		FG	3FG	FT	R	F	TP	Α	TO	S	В	MP
Williams	*	3-9	0-1	2-2	6	4	8	1	3	1	1	30
Turner	*	1-4	0-0	1-3	4	2	3	- 1	2	2	0	31
Punter	*	1-7	1-5	0-0	7	1	3	0	1	1	0	27
McNeill	*	0-1	0-0	0-0	1	1	0	1	2	0	1	17
Phillips	*	3-9	1-6	0-0	5	2	7	2	2	0	0	26
Muhammad		6-17	4-10	5-6	_1_	3	21	2	0	2	0	26
Eugene		4-8	2-4	0-0	_1_	2	10	3	4	1_	0	29
Fields		1-3	1-2	0-0	1	1	3	0	1	0	0	12
Geffrard		0-0	0-0	0-0	0	0	0	0	1	0	0	2
TEAM					6				_1_			
Totals		19-58	9-28	8-11	32	16	55	10	17	1	2	200
San Diego	Sta		3FG	FT	R	F	TP	Α	TO	S	В	MP
<u>Johnson</u>	*	0-3	0-2	0-0	2	0	0	0	2	0	0	14
Mensah	*	3-5	0-0	1-2	9	0	7	2	1	1_	1	31
Butler	*	2-6	1-4	0-0	2	3	5	3	2	2	0	22
Trammell	*	4-13	1-6	5-5	4	4	14	4	2	2	0	36
Bradley	*	7-10	1-3	4-4	4	1	19	2	2	0	0	30
Arop		4-5	0-0	0-0	5	2	8	1	1	1	0	20
Parrish		0-4	0-2	0-0	2	_1_	0	0	2	1	0	14
Seiko		1-6	1-5	0-0	2	0	3	0	0	2	0	19
LeDee		1-1	0-0	2-2	2	2	4	0	2	0	0	11
Saunders		0-0	0-0	0-0	1	0	0	0	1	0	0	3
TEAM					4				2			
Totals		22-53	4-22	12-13	37	13	60	12	17	9	1	200

Halftime: Troy 33, San Diego State 29. FG%: San Diego State 41.5, Troy 32.8. 3FG%: Troy, 32.1, San Diego State 18.2. FT%: San Diego State 92.3, Troy 72.7. Officials: Verne Harris, May Bonner, Marcus Hicks. Technicals: Parrish (San Diego State), Williams (Troy).



GAME 10 Saint Mary's 68 No. 22 San Diego State 61

Dec. 10, 2022 | Phoenix, Ariz. Footprint Center | Att.: 4,781

PHOENIX — Aidan Mahaney scored 20 points, Alex Ducas added 17 and Saint Mary's knocked off No. 22 San Diego State 68-61 in the Jerry Colangelo Classic on Saturday.

Two of the nation's best defensive teams got offensive early at the home of the NBA's Phoenix Suns before the Gaels (8-3) tightened up to take a nine-point second-half lead.

The Aztecs (7-3) took their turn clamping down to pull within 59-56, but Saint Mary's quickly pushed the lead back to seven. Saint Mary's hit 7 of 8 free throws down the stretch to knock off the Aztecs a week after playing a close game again top-ranked Houston.

Matt Bradley had 13 points and Keshad Johnson added 12 to lead San Diego State, which shot 3 of 15 from the 3-point arc.

Saint Mary's arrived in the desert No. 8 in defensive efficiency according to KenPom.com, and San Diego State was No. 18.

So, of course, the game turned into an offensive showdown.

Ducas scored in a variety of ways, putting up 10 points in the first 7 1/2 minutes and 14 by halftime. Johnson took his turn next, scoring eight quick points, and the Gaels shot 13 of 24 in the first half.

San Diego State made 13 of 26 shots in the first half, the last Micah Parrish's 3-point half-court heave at the buzzer to tie the game at 35-all.

Saint Mary's started clamping down defensively in the second half, holding San Diego State scoreless for more than five minutes to build a five-point lead. The Aztecs finally hit a shot, but went on another scoreless drought of nearly four minutes, falling behind 59-50 on a 3-pointer by Ducas.

San Diego State tried to fight back, but the Gaels pushed them away to pull out a key nonconference win.

Saint Mar	y's	FG	3FG	FT	R	F	TP	Α	TO	S	В	MP
Bowen	*	1-4	1-3	0-0	5	5	3	0	0	0	0	33
Saxen	*	3-6	0-0	0-0	9	4	6	3	0	2	3	31
<u>Johnson</u>	*	6-12	0-3	3-5	6	4	15	2	2	4	0	34
Mahaney	*	6-9	2-3	6-6	_1_	4	20	1_	4	0	0	33
Ducas	*	6-13	2-5	3-3	4	4	17	0	_1_	2	0	38
Wessels		1-1	0-0	1-2	3	1	3	1	0	0	0	9
<u>Marciulionis</u>		1-3	1-3	0-1	0	2	3	1	0	0	0	12
<u>Jefferson</u>		0-1	0-1	0-0	0	0	0	0	0	0	0	5
Howell		0-0	0-0	1-2	_1_	0	1_	0	1_	_1_	0	6
TEAM					3				3			
Totals		24-49	6-18	14-20	32	24	68	8	11	9	3	200
San Diego	Sta	te FG	3FG	FT	R	F	TP	Α	TO	S	В	MP
Johnson	*	5-6	1-2	1-1	4	0	12	0	0	_1_	0	20
Mensah	*	2-4	0-0	0-0	4	5	4	0	2	0	_1_	18
Butler	*	3-7	0-1	5-8	3	2	- 11	2	0	1	0	30
Trammell	*	3-11	1-4	0-1	2	3	7	4	2	0	0	27
D II									•			20
Bradley	*	4-13	0-4	5-5	5	2	13	0	3	0	0	30
<u>Seiko</u>	*	4-13 0-2	0-4 0-2	5-5 0-1	5 1	2	13 0	0	1	0	0	16
	*											
Seiko	*	0-2	0-2	0-1	ĺ	2	0	0	1	0	0	16
Seiko LeDee	*	0-2 2-4	0-2 0-0	0-1 0-0	1 8	2	0	0	1 2	0	0	16 18
Seiko LeDee Parrish	*	0-2 2-4 1-4	0-2 0-0 1-2	0-1 0-0 1-2	1 8 1	2 2	0 4 4	0 1 0	1 2 1	0 0	0 0	16 18 18

Halftime: San Diego State 25, Saint Mary's 35. FG%: Saint Mary's 49.0, San Diego State 41.1.
3FG%: Saint Mary's 33.3, San Diego State 20.0. FT%: Saint Mary's 70.0, San Diego State 66.7.
Officials: Nate Harris, Justin Sharrian Tom Nunez Technicals: none



GAME 11

San Diego State 88 Kennesaw State 54

Dec. 12, 2022 | San Diego, Calif. Steve Fisher Court at Viejas Arena | Att.: 11,532

SAN DIEGO — San Diego State's men's basketball team, led by a game-high 19 points off the bench from Micah Parrish, defeated Kennesaw State 88-54 on Monday night at Steve Fisher Court at Vieias Arena.

"Well, it felt great to be back in Viejas, we had a great crowd," Aztec head coach Brian Dutcher said. "They brought the energy and that's what I put on the board: we have to bring energy. It feels like we're playing every other night, but we've had a pretty good schedule. It's balanced out. Sometimes it just feels like you're playing every other night and so I was concerned about this game. I knew Kennesaw had a week off before us. We played a tough game against Saint Mary's in Phoenix, [had a] one day prep, but we did a really good job on that one day."

The 34-point loss was the Owls worst since a 35-point loss to No. 9-ranked Creighton in the 2020-21 season.

Parrish's 19 points are a season-high and one off his career-high, 20 points, which he achieved three times at Oakland.

Leading 39-25 at the intermission, SDSU shot 65.2 percent in the second half (15-of-23), finished the game at 50.8 percent (31-of-61) and had 21 assists on their 31 made buckets.

Joining Parrish in double-digits were Darrion Trammell and Jaedon LeDee, who each finished with 14 points. LeDee was 10-for-11 from the free throw line and pulled down seven rebounds.

Up 18-14 with 11:03 to play in the first half, SDSU went on an 11-0 run over the succeeding 3:30 to take its first double digit lead, 29-14 and had at 14-point advantage going into the half.

The Aztecs put together another double-digit scoring run in the second half, 10-0, led by eight points from LeDee. San Diego State pushed its lead to 40 points with 5:11 to play before earning the 34-point win.

SDSU used a size advantage to outscore the Owls 40-to-16 in the paint and 14-2 in second chance points

SDSU outrebounded the Owls 39-28 with Nathan Mensah pulling down a game-high nine boards and added three blocked shots.

Kennesaw State was led by Kasen Jennings' 17 points.

Kennesaw St	ate FG	3FG	FT	R	F	TP	Α	TO	S	В	MP
Robinson *	1-5	0-0	1-2	2	1	3	2	1	1	0	18
Burden *	2-8	0-2	2-2	2	2	6	3	2	_1_	0	24
Youngblood *	2-3	2-2	0-0	_1_	3	6	_1_	5	0	0	20
Stroud *	0-7	0-4	0-0	5	1	0	0	_1_	1	0	22
Jennings *	4-9	4-8	5-6	2	2	17	2	1	3	0	28
Peterson	2-2	0-0	1-2	1	4	5	1	1	0	0	7
Rodgers	2-4	1-2	0-0	4	_1_	5	_1_	2	2	0	25
Ademokoya	1-2	1-2	1-3	2	3	4	_1_	_1_	0	0	18
Cottle	3-6	0-2	2-3	1	4	8	0	4	1	1	19
LaRue	0-2	0-1	0-0	2	4	0	1	2	0	1	2
Nkomba	0-1	0-0	0-2	1	0	0	0	0	0	0	4
<u>Harris</u>	0-0	0-0	0-0	0	0	0	0	0	0	0	4
TEAM				5				_1_			
Totals	17-49	8-23	12-20	28	25	54	12	21	9	2	200
San Diego St		3FG	FT	R	F	TP	Α_	TO	S	В	MP
Johnson *	2-2	0-0	3-4	6	1	7	2	0	0	0	20
Mensah *	2-4	0-0	2-2	9	1	6	0	0	0	3	19
Butler *	4-7	1-2	0-2	1	4	9	3	2	4	0	23
<u>Trammell</u> *	5-13	2-7	2-2	4	2	14	4	0	2	0	24
Bradley *	2-7	0-3	0-0	2	1	4	4	3	1	0	22
<u>Parrish</u>	8-13	3-7	0-1	2	4	19	0	0	2	0	26
LeDee	2-3	0-0	10-11	7	3	14	2	1	2	0	17
Arop	1-2	0-0	0-0	0	2	2	1	_1_	0	0	5
Saunders	2-5	2-4	0-1	3	0	6	3	1	0	0	15
Byrd	3-3	0-0	1-2	0	2	7	0	0	1	0	11
Johnson Jr.	0-0	0-0	0-0	_1_	0	0	0	2	0	0	6
Barnett	0-1	0-0	0-0	0	1	0	2	1	0	0	5
<u>Alger</u>	0-1	0-1	0-0	0	0	0	0	0	0	0	4
Broughton, Ty.	0-0	0-0	0-0	1	0	0	0	1	1	0	3
TEAM				3				0			
Totals	31-61	8-24	18-25	39	21	88	21	12	13	3	200

Halftime: San Diego State 39, Kennesaw State 25. FG%: San Diego State 50.8, Kennesaw State 34.7. 3FG%: Kennesaw State 34.8, San Diego State 33.3. FT%: San Diego State 72.0, Kennesaw State 60.0. Officials: David Hall. Kelly Pfeifer. Chad Shepherd. Technicals: none.



GAME 12

San Diego State 62 UC San Diego 46

Dec. 20, 2022 | San Diego, Calif. Steve Fisher Court at Viejas Arena | Att.: 12,414

SAN DIEGO — San Diego State wrapped up non-conference play Tuesday with a 62-46 triumph over UC San Diego at Viejas Arena.

With the victory, the Aztecs remain unbeaten in 13 all-time meetings against the Tritons.

Darrion Trammell was the lone player to reach double figures for SDSU (9-3), finishing with 18 points on 6-of-11 from the floor, including a 4-of-6 from beyond the arc, while Jaedon LeDee grabbed a career-high 12 rebounds.

However, both teams witnessed their share of offensive struggles, with the Aztecs shooting 36.1 percent from the floor (22-61) compared to the Tritons' 31.6 percent pace (18-57).

SDSU connected on 10-of-24 tries from three-point range (41.7 percent), while UCSD (5-7) was just 5-for-28 (17.9 percent) on its long-range attempts.

In addition, the Scarlet and Black maintained a sizeable 47-31 advantage in rebounds and a 17-10 edge in points off turnovers to help fuel their win.

The Aztecs never trailed, opening a 11-0 lead through the first five-plus minutes, capped by a Keshad Johnson dunk.

SDSU limited the Tritons to 22.2 percent shooting (6-27) in the first half, including draining just 2-of-15 from three-point range (13.3 percent).

Conversely, Trammell shouldered much of the Aztecs' offensive burden, nailing triples on three consecutive possessions late in the half to give the hosts a commanding 35-16 lead by intermission.

SDSU missed its first nine shots of the second period; however, UCSD could draw no closer than 13 points after Justin DeGraaf's layup cut the margin to 35-22 with 15 minutes remaining.

Unfazed, the Aztecs responded with a 16-3 blitz to quash any Triton comeback hopes. Nathan Mensah scored all six of his points during the run, including his first trey of the season at the 10:05 mark to give SDSU its largest lead of the night at 51-26.

In addition to Trammell's production, which included four assists, the Aztecs received nine points from Johnson, while Matt Bradley and Micah Parrish pulled down six rebounds apiece, with the latter notching a collegiate best.

After a slow start, UCSD's Bryce Pope scored 16 of his game-high 20 points on 7-of-11 shooting in the second half, while Francis Nwaokorie totaled nine points and seven boards for the Tritons in the loss.

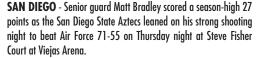
UC San Diego	FG	3FG	FT	R	F	TP	Α	TO	S	В	MP
Nwaokorie *	3-11	0-3	3-5	7	3	9	1	2	0	1	36
Tshimanga *	1-4	0-0	2-2	6	4	4	0	3	0	0	20
Anderson III *	1-6	0-3	0-0	2	3	2	0	4	- 1	- 1	20
Pope *	9-17	2-8	0-1	4	0	20	0	1	5	0	34
Roquemore *	1-5	1-2	0-0	5	0	3	0	2	5	0	34
Kosakowski	1-7	1-6	0-0	1	0	3	1	0	0	0	17
DeGraff	1-1	0-0	0-0	1	2	2	0	2	0	0	- 11
Patterson	0-3	0-3	0-0	0	_1_	0	_1_	0	0	0	14
Vulikic	1-3	1-3	0-0	1	1	3	1	1	1	0	14
TEAM				4				1			
Totals	18-57	5-28	5-8	31	14	46	4	16	12	2	200
San Diego St	ate FG	3FG	FT	R	F	TP	Α	TO.	S	В	MP
Johnson *	3-9	0-2	3-4	5	2	9	0	1_	1	_1_	20
LeDee *	1-7	0-0	0-0	12	3	2	3	2	_1_	0	23
Butler *	2-8	1-3	0-0	3	3	5	3	2	1	0	24
<u>Trammell</u> *	6-11	4-6	2-2	5	0	18	4	1	3	0	28
Bradley *	2-4	1-3	0-0	6	0	5	_1_	2	1	2	23
Seiko	2-6	2-5	0-0	2	_1_	6	0	0	0	0	17
<u>Parrish</u>	2-6	1-3	0-0	6	4	5	0	1_	_1_	2	21
Mensah	2-7	1-1	1-2	3	1	6	0	4	1	2	17
Arop	2-2	0-0	0-0	1	0	4	0	0	0	0	10
Saunders	0-1	0-1	2-2	0	0	2	1	1	0	0	10
Byrd	0-0	0-0	0-0	1	1	0	0	1	0	0	6
TEAM				3				0			
Totals	22-61	10-24	8-10	47	13	62	12	15	9	7	200

Halftime: San Diego State 35, UC San Diego 16. FG%: San Diego State 36.1, UC San Diego 31.6.
3FG%: San Diego State 41.7, UC San Diego 17.9. FT%: San Diego State 80.0, UC San Diego
62.5. Officials: Tony Padilla. Keith Kimble. Rick Batsell. Technicals: none.



GAME 13 San Diego State 71 Air Force 55

Dec. 28, 2022 | San Diego, Calif. Viejas Arena | Att.: 12,414



The win was SDSU's 15th straight at Steve Fisher Court, the eighth longest streak in program history, and improved to 31-1 in its last 31 games played at home. In addition, the Aztecs have defeated Air Force for the 16th consecutive time In Viejas Arena and overall is 20-3 in the venue against the Falcons.

Bradley finished the game 9-of-12 from the field, including 6-of-7 from the bonus distance and 3-of-5 from the line. He added three rebounds and an assist and a steal without turning the ball over. He the eighth Aztec, since at least the 1996-97 season, to score at least 25 points without committing a turnover. Of those eight, he played the fewest minutes (31).

The Aztecs (10-3, 1-0 Mountain West) started the game knocking down five of its first six shots to take a 12-2 lead capped off by a Bradley first of a career-high six 3-pointers. With just over 12 minutes left in the half, Bradley continued his hot start when he drove into the lane, beat the first defender, and then acrobatically put the ball in the basket to extend the Aztecs lead to 21-9.

Air Force (9-5, 0-1 Mountain West) would respond with an 11-4 run of its own to cut its defecit to five points with six minutes to go before the half. Bradley would again respond with another triple, his third of the half, to push the Aztecs' advantage to 28-20. After a Jaedon LeDee bucket on the next possession the lead back to double digits, 30-20. Adam Seiko would hit the Aztecs fifth triple of the half, and SDSU took a 36-23 advantage into the break.

Both teams would find buckets hard to come by to begin the second half, but Bradley put the Aztecs offense into high gear again. He sank a 3-pointer on back-to-back possessions to push the lead to a game-high 19 points, 44-25, with 15:13 left in the game.

The teams would trade buckets over the next few minutes, and each time Air Force would close the gap, SDSU would respond with a triple. First it was Micah Parrish nailing a corner three, before Seiko re-established the 19-point advantage on his second trey of the night to put the Aztecs up 59-40 with 7:58 remaining.

Bradley would sink his sixth and final three with just over four minutes to play, putting SDSU out front 66-47 and from there the Aztecs finished the game with a 71-55 victory.

Air Force		FG	3FG	FT	R	F	TP	Α	TO	S	В	MP
Green	*	1-5	0-0	0-0	3	2	2	1	0	0	0	22
<u>Heidbreder</u>	*	2-9	2-7	0-0	4	0	6	0	3	0	0	26
Taylor	*	3-6	3-5	0-0	2	3	9	_1_	2	_1_	0	24
Mills	*	4-6	2-3	0-0	0	2	10	2	2	2	0	27
Vander Zwaa	q*	1-4	0-2	0-0	0	0	2	1	0	0	0	15
Murphy		2-5	1-3	2-2	1	2	7	2	1	1	0	19
Petraitis		2-7	0-1	2-2	4	2	6	5	3	2	- 1	25
McCreary		3-4	0-1	0-0	3	- 1	6	3	3	1	0	22
Becker		3-3	0-0	1-1	0	4	7	0	0	0	- 1	18
Murphy		0-0	0-0	0-0	0	0	0	0	0	0	0	2
TEAM					3				1			
Totals		21-49	8-22	5-5	20	16	55	15	15	7	2	200
San Diego	Stm	te FG	3FG	FT	R	F	TP	Α	TO	S	В	MP
Johnson	*	3-6	0-1	3-5	5	2	9	î	1	1	1	24
Johnson	*	3-6	0-1	3-5	5	2	9	1	1	1	1	24
Johnson Mensah Butler	*	3-6 1-4	0-1 0-0	3-5 0-0	5 7	2	9	1	1 1	0	1 2	24 18
Johnson Mensah	*	3-6 1-4 3-6	0-1 0-0 0-2	3-5 0-0 0-0	5 7 2	1 2	9 2 6	1 0 2	1 1 4	0 2	1 2 0	24 18 21
Johnson Mensah Butler Trammell	* * *	3-6 1-4 3-6 2-8	0-1 0-0 0-2 1-5	3-5 0-0 0-0 1-2	5 7 2 0	2 1 2	9 2 6 6	1 0 2 5	1 1 4 2	1 0 2	1 2 0	24 18 21 31
Johnson Mensah Butler Trammell Bradley	* * *	3-6 1-4 3-6 2-8 9-12	0-1 0-0 0-2 1-5 6-7	3-5 0-0 0-0 1-2 3-5	5 7 2 0 3	2 1 2 1	9 2 6 6 27	1 0 2 5	1 1 4 2 0	1 0 2 1	1 2 0 1	24 18 21 31 31 22
Johnson Mensah Butler Trammell Bradley LeDee	* * *	3-6 1-4 3-6 2-8 9-12 2-3	0-1 0-0 0-2 1-5 6-7 0-0	3-5 0-0 0-0 1-2 3-5 2-3	5 7 2 0 3 6	2 1 2 1 1 2	9 2 6 6 27 6	1 0 2 5 1 0	1 1 4 2 0 2	1 0 2 1 1	1 2 0 1 0	24 18 21 31 31
Johnson Mensah Butler Trammell Bradley LeDee Parrish Seiko	* * *	3-6 1-4 3-6 2-8 9-12 2-3 1-3	0-1 0-0 0-2 1-5 6-7 0-0 1-3	3-5 0-0 0-0 1-2 3-5 2-3 3-3	5 7 2 0 3 6	2 1 2 1 1 2 2	9 2 6 6 27 6	1 0 2 5 1 0	1 1 4 2 0 2 2	1 0 2 1 1 1 0	1 2 0 1 0	24 18 21 31 31 22 12 25
Johnson Mensah Butler Trammell Bradley LeDee Parrish Seiko Saunders	* * *	3-6 1-4 3-6 2-8 9-12 2-3 1-3 3-7	0-1 0-0 0-2 1-5 6-7 0-0 1-3 3-5	3-5 0-0 0-0 1-2 3-5 2-3 3-3 0-0	5 7 2 0 3 6 1	2 1 2 1 1 2 2	9 2 6 6 27 6 6 6 9	1 0 2 5 1 0	1 1 4 2 0 2 2 2	1 0 2 1 1 1 0	1 2 0 1 0 1 0	24 18 21 31 31 22 12
Johnson Mensah Butler Trammell Bradley LeDee Parrish Seiko	* * *	3-6 1-4 3-6 2-8 9-12 2-3 1-3 3-7 0-0	0-1 0-0 0-2 1-5 6-7 0-0 1-3 3-5	3-5 0-0 0-0 1-2 3-5 2-3 3-3 0-0	5 7 2 0 3 6 1 4	2 1 2 1 1 2 2 2 1	9 2 6 6 27 6 6 9	1 0 2 5 1 0 0	1 4 2 0 2 2 2 1	1 0 2 1 1 1 0 1	1 2 0 1 0 1 0 0	24 18 21 31 31 22 12 25 6

Halftime: San Diego State 36, Air Force 23. FG%: San Diego State 49.0, Air Force 42.9. 3FG%: San Diego State 47.8, Air Force 36.4. FT%: Air Force 100.0, San Diego State 66.7. Officials: Greeory Nixon. Randy Richardson. Deron White. Technicals: none.



GAME 14

San Diego State 76 UNLV 67

Dec. 31, 2022 | Las Vegas, Nev. Thomas & Mack Center | Att.: 7,249

LAS VEGAS — Matt Bradley surpassed 2,000 career points and the Aztecs had another strong offensive performance on Saturday afternoon, en-route to a 76-67 win over UNLV at the Thomas and Mack Center.

The Aztecs (11-3, 2-0 MW) and Rebels (11-3, 0-2 MW) traded buckets early on, with Bradley and Lamont Butler scoring five early points each, before UNLV used an 8-0 run to take a 17-10 lead with just over 12 minutes to play in the first half.

Aguek Arop ended the Rebels run with a dunk off a nice feed from Darrion Trammell to make it a 17-12 game. Trammell would get on the scoresheet himself a few minutes later, connecting on a tough three pointer, making it a two point UNLV lead, 19-17, with 10 minutes to go in the half.

Arop would tie the game at 21-21 and then give the Aztecs the lead 23-21 when he scored on two straight possessions before Trammell made another three to give the Aztecs a 26-23 lead with 7:02 left in the first half. Bradley then sank his second triple of the game to give the Aztecs a 31-23 lead, which capped a 14-2 San Diego State run to retake control of the game. That three gave Bradley 2,000 career points for his career, making him the eighth active player to reach that milestone.

San Diego State would end the half on a 34-16 run over the final 12 minutes to take a 44-33 lead at the halftime break. Bradley finished the half with 14 points, while Arop was a perfect 5-5 from the field for 10 points.

Both teams would find scoring hard to come by to begin the second half, with only the Rebels able to sink a basket in the opening four minutes of the half. Arop then came through again, for his sixth bucket of the game, this one a monster slam to get the Aztecs on the board in the half. and still lead 48-36.

UNLV would then go on a 7-0 run to make it a 48-43 game with 12:30 left, before Bradley and Trammell would answer with a run of their own, sinking back-to-back threes, extending the Aztecs lead to 57-43.

The Rebels would go on another run to make it a five point game, 59-54, with 4:08 left before Bradley made two free throws to bring the SDSU lead back to seven, 61-54. Trammell would then ice the game with another three with 1:40 to go to make it a 66-57 game. UNLV would result to fouling for the remainder of the game, but the Aztecs made their free throws to secure the 76-67 win.

San Diego	Sto	ate FG	3FG	FT	R	F	TP	Α	TO	S	В	MP
Johnson	*	0-2	0-1	0-0	1	3	0	0	4	0	0	12
Mensah	*	0-5	0-0	3-4	11	3	3	1	1	1	3	26
Butler	*	4-5	1-1	0-0	0	4	9	0	2	0	0	15
Trammell	*	4-8	4-5	9-11	6	0	21	5	3	1	0	34
Bradley	*	6-14	5-10	6-8	4	2	23	1	4	3	0	35
Seiko		1-2	1-2	1-4	0	0	4	0	0	0	0	20
<u>Le Dee</u>		0-3	0-0	0-0	4	2	0	0	0	1	0	13
Arop		6-7	0-0	0-0	5	3	12	0	3	0	0	23
Parrish		2-5	0-2	0-0	5	_1_	4	_1_	2	2	_1_	18
Saunders		0-0	0-0	0-0	0	0	0	0	_1_	0	0	3
TEAM					3				2			
Totals		23-51	11-21	19-27	39	16	76	8	22	8	4	200
UNLV		FG	3FG	FT	R	F	TP	Α	то	s	В	MP
UNLV Muoka	*	FG 3-5	3FG 0-0	FT 0-0	R 5	F	TP 6	A	TO	S	<u>В</u>	<u>MP</u>
	*											
Muoka	_	3-5	0-0	0-0	5	3	6	0	1	0	1	18
Muoka Webster	*	3-5 3-9	0-0 3-9	0-0 1-1	5 0	3	6	0	1	0	1 0	18 36
Muoka Webster Gilbert	*	3-5 3-9 0-4	0-0 3-9 0-3	0-0 1-1 1-3	5 0 2	3 2 3	6 10 1	0 0 3	1 1 6	0 1 2	0	18 36 28
Muoka Webster Gilbert Rodriguez	*	3-5 3-9 0-4 8-14	0-0 3-9 0-3 4-8	0-0 1-1 1-3 4-4	5 0 2 6	3 2 3 5	10 1 24	0 0 3 1	1 1 6 0	0 1 2 2	1 0 0	18 36 28 36
Muoka Webster Gilbert Rodriguez Harkless	*	3-5 3-9 0-4 8-14 6-19	0-0 3-9 0-3 4-8 2-10	0-0 1-1 1-3 4-4 4-4	5 0 2 6 3	3 2 3 5 4	6 10 1 24 18	0 0 3 1 8	1 1 6 0 4	0 1 2 2 2	1 0 0 1	18 36 28 36 37
Muoka Webster Gilbert Rodriguez Harkless Iwuakor	*	3-5 3-9 0-4 8-14 6-19 1-2	0-0 3-9 0-3 4-8 2-10 0-0	0-0 1-1 1-3 4-4 4-4 2-2	5 0 2 6 3 6	3 2 3 5 4 3	6 10 1 24 18 4	0 0 3 1 8 0	1 6 0 4 2	0 1 2 2 2 2	1 0 0 1 0	18 36 28 36 37 22
Muoka Webster Gilbert Rodriguez Harkless Iwuakor McCabe	*	3-5 3-9 0-4 8-14 6-19 1-2	0-0 3-9 0-3 4-8 2-10 0-0	0-0 1-1 1-3 4-4 4-4 2-2 1-1	5 0 2 6 3 6 3	3 2 3 5 4 3 5	6 10 1 24 18 4 4	0 0 3 1 8 0 3	1 6 0 4 2	0 1 2 2 2 2 0	1 0 0 1 0	18 36 28 36 37 22 20

Halftime: San Diego State 44, UNLY 33. FG%: San Diego State 45.1, UNLY 36.7. 3FG%: San Diego State 52.4, UNLY 27.8. FT%: UNLY 86.7, San Diego State 70.4. Officials: Tony Padilla, Larry Scirotto, Rick O'Neil. Technicals: Bradley, Parrish (San Diego State).



GAME 15

San Diego State 80 Wyoming 75

Jan. 7, 2023 | Laramie, Wyo. Arena-Auditorium | Att.: 4,346

LARAMIE, Wyo. — Lamont Butler scored a career-high 23 points, and the Aztecs played tough at altitude to earn an 80-75 win at Wyomina on Saturday afternoon.

The Aztecs (12-3, 3-0 MW) and Cowboys (5-10, 0-3 MW) traded buckets early on, with Butler scoring nine early points and was 3-3 from the three-point line as SDSU took a 14-11 lead early.

Wyoming would respond with a 7-2 run to take a 18-16 lead before Darrion Trammell hit another three for the Aztecs, who took a 19-18 lead with 12:36 left in the first half. San Diego State started the game 5-6 from beyond the arc.

SDSU would stretch the lead to seven, 31-24 with 9:40 remaining in the half when Adam Seiko sank another three. The teams would continue their hot shooting for the rest of the first half, and the Aztecs took a 43-42 lead into the halftime break. In total the Aztecs finished the half 17-29 (58.6%) from the field and 8-14 (57%) from behind the arc.

Wyoming would take an early second half lead, 48-47, with 17 minutes to go before Nathan Mensah made a contested basket at the rim to give SDSU a 49-48 lead. A few possessions later, Seiko picked off a pass and fed Micah Parrish who drilled the triple, giving the Aztecs a 54-50 lead with 15 minutes left in the game.

The Cowboys would respond with a 7-0 run of their own to take a 57-54 lead before Butler sank back-to-back triples, making it a 60-59 Aztecs advantage. Wyoming then took a 69-68 lead with 5:31 remaining before the Aztecs forced their 13th turnover of the game and followed that up with a Jaedon LeDee bucket down low to edge in front, 70-69. On the next possession, Matt Bradley drove to the basket and scored, giving SDSU a 72-69 lead with 3:54 remaining

Bradley would come up clutch on the next possession to put the game out of reach for the Aztecs when he drained a three to give SDSU a 75-70 lead, and the Aztecs left Laramie with a 80-75 win.

Bradley and Butler finished with a combined 41 points in the win, and the Aztecs made 12 threes on Saturday afternoon.

San Diego St	ate FG	3FG	FT	R	F	TP	Α	TO	S	В	MP
Johnson *	3-8	1-2	0-0	2	2	7	0	0	0	0	17
Mensah *	3-6	0-0	1-1	3	2	7	2	0	1	1	18
Butler *	8-15	5-11	2-2	2	2	23	2	0	1	0	28
Trammell *	1-5	1-2	1-2	0	2	4	3	2	2	0	26
Bradley *	7-13	2-4	2-3	2	0	18	3	_1_	0	0	31
LeDee	2-2	0-0	4-4	9	2	8	0	1	1	0	18
Arop	1-2	0-1	0-0	1	3	2	0	1	1	0	9
Seiko	2-3	2-3	0-0	2	3	6	3	2	1	0	29
Parrish	2-4	1-3	0-0	4	4	5	1	2	1	1	24
TEAM				4				1			
Totals	29-58	12-26	10-12	29	20	80	14	10	8	2	200
Wyoming	FG	3FG	FT	R	F	TP	A	TO	s	В	MP
Wyoming Agbonkpolo *		3FG 0-3	FT 0-0	R	F 2	TP 0	A 2	TO 2	S	B	MP 28
	0-4										
Agbonkpolo *	0-4 6-9	0-3	0-0	3	2	0	2	2	2	2	28
Agbonkpolo * Oden *	0-4 6-9 5-5	0-3 1-4	0-0 2-2	3	2	0 15	2	2	2	2	28 39
Agbonkpolo * Oden * Wenzel *	0-4 6-9 5-5 3-6	0-3 1-4 4-4	0-0 2-2 0-0	3 7	3	0 15 14	2 2 0	2 2 0	2 1 0	0	28 39 23
Agbonkpolo * Oden * Wenzel * Anderson *	0-4 6-9 5-5 3-6	0-3 1-4 4-4 0-1	0-0 2-2 0-0 3-3	3 7 1 5	2 3 1 0	0 15 14 9	2 2 0 3	2 2 0 3	2 1 0	2 0 0	28 39 23 36
Agbonkpolo * Oden * Wenzel * Anderson * Maldonado *	0-4 6-9 5-5 3-6 7-12	0-3 1-4 4-4 0-1 1-2	0-0 2-2 0-0 3-3 5-8	3 7 1 5 4	2 3 1 0 2	0 15 14 9 20	2 2 0 3 3	2 2 0 3 4	2 1 0 0 2	2 0 0 0	28 39 23 36 40
Agbonkpolo * Oden * Wenzel * Anderson * Maldonado * DuSell	0-4 6-9 5-5 3-6 7-12 4-5	0-3 1-4 4-4 0-1 1-2 4-5	0-0 2-2 0-0 3-3 5-8 3-3	3 7 1 5 4	2 3 1 0 2 3	0 15 14 9 20 15	2 2 0 3 3	2 2 0 3 4 0	2 1 0 0 2	2 0 0 0 0	28 39 23 36 40
Agbonkpolo * Oden * Wenzel * Anderson * Maldonado * DuSell Powell	0-4 6-9 5-5 3-6 7-12 4-5 0-0	0-3 1-4 4-4 0-1 1-2 4-5 0-0	0-0 2-2 0-0 3-3 5-8 3-3 0-0	3 7 1 5 4	2 3 1 0 2 3	0 15 14 9 20 15	2 2 0 3 3 1	2 0 3 4 0	2 1 0 0 2 1	2 0 0 0 0	28 39 23 36 40 23

Halftime: San Diego State 43, Wyoming 42. FG%: Wyoming 57.8, San Diego State 50.0. 3FG%: San Diego State 46.2, Wyoming 45.5. FT%: San Diego State 83.3, Wyoming 81.3. Officials: Randy McCall, Mike Reed, Mike 0'Neill. Technicals: none.



GAME 16 VADA No. 23 San Diego State 74 Nevada 65

Jan. 10. 2023 | San Diego, Calif. Steve Fisher Court at Viejas Arena | Att.: 12,183

SAN DIEGO — Matt Bradley had 17 points and 10 rebounds and Lamont Butler added 15 points for No. 23 San Diego State, which beat Nevada 74-65 Tuesday night to take sole possession of first place in the Mountain West Conference.

"We've got to hold onto it," Bradley said. "We have a big target on our back now."

The Aztecs (13-3, 4-0 MWC) dominated on both ends of Steve Fisher Court in a showdown between the last two undefeated teams in the conference to extend their winning streak to six games. Keshad Johnson added 11 points for SDSU, which has beaten Nevada nine straight times.

Nick Davidson had 17, Kenan Blackshear 12 and Jarod Lucas 11 or Nevada (14-4, 4-1), whose six-game winning streak was snapped.

SDSU led 65-43 with 9:10 left before Nevada began pressing in the closing minutes, forcing the Aztecs into turnovers and bad shots and allowing the close to single digits. SDSU didn't make a field goal in the final 5:09.

"That was a great performance," coach Brian Dutcher said. "I thanked them after the game for the last three minutes. I said if they'd have played 40 minutes like they did the whole game, then they wouldn't need any coaching. I thanked them because now I get to coach them a little bit again. We'll work on the press offense.

The Aztecs marked their return to The AP Top 25 by dominating from the opening minute. Keshad Johnson had a steal and scored on an alley-oop slam dunk on a pass from Lamont Butler, Johnson and Butler hit consecutive 3-pointers to give the Aztecs a 10-0 lead and force Wolf Pack coach Steve Alford to take a timeout.

Johnson had a steal and slam dunk for a 42-23 lead late in the first half. It was 44-27 at halftime.

SDSU shot 50% while holding Nevada to 39.7%. The Aztecs outrebounded Nevada 33-29 and made 8 of 21 3-pointers.

BIG PICTURE

Nevada: The Wolf Pack committed three early turnovers in falling behind 10-0 and never recovered. They had six turnovers total in the first half and, although they enjoyed a height advantage, were outrebounded 19-13.

San Diego State: The Aztecs improved to 11-0 at home against Nevada in the MWC era and to 13-1 all-time at home against the Wolf Pack.

Nevada		FG	3FG	FT	R	F	TP	Α	TO	S	В	MP
Williams	*	4-8	2-5	0-0	6	3	10	1	2	4	0	32
Coleman	*	0-2	0-2	1-2	1	1	1	2	0	1	0	29
Baker	*	2-7	1-3	2-2	3	2	7	0	1	0	0	20
Lucas	*	3-10	1-4	4-6	1	2	-11	0	1	0	0	33
Blackshear	*	6-18	0-6	0-0	5	2	12	5	4	1	1	36
Davidson		5-10	1-5	6-6	7	4	17	0	0	_1_	0	20
Foster		0-0	0-0	0-0	0	1	0	0	0	1	0	10
Powell		0-0	0-0	0-0	2	1	0	0	0	0	0	7
Pettigrew		3-3	0-0	1-2	3	2	7	1	0	1	0	13
TEAM					_1_				0			
Totals		23-58	5-25	14-18	29	18	65	9	8	9	- 1	200
San Diego	Sta	te FG	3FG	FT	R	F	TP	A	TO	s	В	MP
Johnson	*	4-8	1-3	2-2	3	i	11	2	0	3	1	MP 26
Johnson Mensah	*	4-8 3-4	1-3 0-0	2-2 2-2	3	1 0	11 8	2	0	3	1 0	MP 26 29
Johnson Mensah Butler	*	4-8	1-3	2-2	3	1 0 4	11	2	0 0 4	3	1	MP 26
Johnson Mensah Butler Trammell	*	4-8 3-4	1-3 0-0	2-2 2-2	3	1 0 4 3	11 8	2 2 4 4	0	3	1 0	MP 26 29 31 28
Johnson Mensah Butler Trammell Bradley	*	4-8 3-4 5-9	1-3 0-0 2-5	2-2 2-2 3-4	3 5 2	1 0 4	11 8 15 6 17	2 2 4	0 0 4 2	3 1 2	1 0 0	MP 26 29 31 28 27
Johnson Mensah Butler Trammell	* * *	4-8 3-4 5-9 2-3	1-3 0-0 2-5 2-3	2-2 2-2 3-4 0-0	3 5 2	1 0 4 3	11 8 15 6	2 2 4 4	0 0 4 2	3 1 2 0	1 0 0	MP 26 29 31 28
Johnson Mensah Butler Trammell Bradley	* * *	4-8 3-4 5-9 2-3 5-14	1-3 0-0 2-5 2-3 2-6	2-2 2-2 3-4 0-0 5-7	3 5 2 1	1 0 4 3 2	11 8 15 6 17	2 2 4 4 2	0 0 4 2	3 1 2 0	0 0 0 1	MP 26 29 31 28 27
Johnson Mensah Butler Trammell Bradley Seiko	* * *	4-8 3-4 5-9 2-3 5-14 1-1	1-3 0-0 2-5 2-3 2-6 1-1	2-2 2-2 3-4 0-0 5-7 2-2	3 5 2 1 10	1 0 4 3 2	11 8 15 6 17 5	2 2 4 4 2 1	0 0 4 2 1 2	3 1 2 0 0	0 0 0 1	MP 26 29 31 28 27 20
Johnson Mensah Butler Trammell Bradley Seiko Parrish	* * *	4-8 3-4 5-9 2-3 5-14 1-1	1-3 0-0 2-5 2-3 2-6 1-1 0-2	2-2 2-2 3-4 0-0 5-7 2-2 1-2	3 5 2 1 10 1 4	1 0 4 3 2 0 2	11 8 15 6 17 5	2 2 4 4 2 1	0 0 4 2 1 2 2	3 1 2 0 0 0	1 0 0 0 1	MP 26 29 31 28 27 20
Johnson Mensah Butler Trammell Bradley Seiko Parrish LeDee	* * *	4-8 3-4 5-9 2-3 5-14 1-1 1-6 4-5	1-3 0-0 2-5 2-3 2-6 1-1 0-2 0-1	2-2 2-2 3-4 0-0 5-7 2-2 1-2	3 5 2 1 10 1 4 6	1 0 4 3 2 0 2	11 8 15 6 17 5 3	2 2 4 4 2 1 1	0 0 4 2 1 2 2	3 1 2 0 0 0 0	1 0 0 0 1 0	MP 26 29 31 28 27 20 15

Halftime: San Diego State 47, Nevada, 27, FG%: San Diego State 50.0, Nevada 39.7, 3FG%: San Diego State 38.1, Nevada 20.0. FT%: San Diego State 80.0, Nevada 77.8. Officials: Tony Padilla, John Higgins, Eric Curry. Technicals: Trammell (San Diego State)



GAME 17

New Mexico 76 No. 23 San Diego State 67

Jan. 14, 2023 | San Diego, Calif Viejas Arena | Att.: 12,414

SAN DIEGO — Jaelen House scored 29 points, including three clutch 3-pointers down the stretch, and Jamal Mashburn Jr. had 22 for New Mexico, which used a 12-0 run to take control in beating No. 23 San Diego State 76-67 on Saturday night.

House had 10 points during the 12-0 run that gave the Lobos a 60-49 lead, and 13 points in a span of about three minutes. He scored 21 in the second half.

Morris Udeze had 10 points and 15 rebounds, and Javonte Johnson had 10 points for the Lobos (16-2, 3-2 Mountain West). The Lobos fell out of The Associated Press Top 25 after two losses last week while the Aztecs jumped back into the poll.

The Lobos "were ready to go," coach Richard Pitino said. "They were juiced up for this game."

Matt Bradley scored 14, Adam Seiko 13 and Keshad Johnson 10 for the Aztecs (13-4, 4-1), who had their six-game winning streak

Mashburn made a jumper and House made a 3-pointer and another jumper for a 60-49 lead with 6:01 to go. SDSU's Micah Parrish made one of two free throws to end New Mexico's run before House made another 3-pointer for a 63-50 lead.

Mensah fouling out changed the tone of the second half.

"I'd say that was a big part because he's a big body down there and he's affecting shots," House said. "They don't really have a backup that's doing the same things he's doing."


The Aztecs scored five straight points after House was called for a technical but it wasn't nearly enough.

"We've both got learning experiences in our locker room, Celebrate after the game," Pitino said. "House was terrific, but sometimes you've just got to like stun gun him a little bit and slow him down. But he was so good. Those refs, when you celebrate like that, they're going to get you."

The Aztecs pulled within four points before Udeze scored inside. Mashburn hit a jumper and two free throws in the final 1:20.

Mashburn and Udeze led the Lobos to a 38-28 halftime lead before the Aztecs tightened their defense and caught up seven minutes into the second half. Keshad Johnson scored six points for the Aztecs early in the second half and Parrish's putback tied it at 45.

The Lobos twice led by 11 points in the first half.



Halftime: New Mexico 38, San Diego State 28. FG%: New Mexico 46.6, San Diego State 42.4. 3FG%: New Mexico 33.3, San Diego State 25.0. FT%: New Mexico 72.7, San Diego State 52.4. Officials: Gerry Pollard, Tommy Nunez, Olandis Poole. Technicals: Mashburn Jr., House (New Mexico), Mensah (San Diego State).



GAME 18

San Diego State 82 Colorado State 76

Jan. 18, 2023 | Fort Collins, Colo. Moby Arena | Att.: 6,008

FORT COLLINS, Colo. — Lamont Butler scored a team-high 19 points and Micah Parrish was perfect from the field as the Aztecs earned an 82-76 overtime win at Colorado State.

SDSU (14-4, 5-1 MW) would set the tone early in overtime when Matt Bradley sank two foul shots and then the Aztecs made backto-back threes. Parrish nailed his third of the game and Butler sank his second to give San Diego State a 75-70 lead with two minutes to play. Then with 39 seconds left Bradley iced the game with another from the bonus distance to give the Aztecs an 80-73 lead and eventually their fifth conference win of the year.

Earlier on it was Colorado State (10-10, 2-5 MW) who jumped out to a 9-2 lead, before the Aztecs settled into the game courtesy of a Butler triple. Later in the half Jaedon Ledee threw down a monster dunk courtesy of a pass from Darrion Trammell, before Parrish picked off a pass and went the other way with it for another dunk, making it 19-17 Colorado State with 11:23 left in the first.

The Aztecs would take the lead with just over four minutes to go in the half when LeDee scooped up a loose ball in the paint and dunked to give SDSU a 26-25 lead with 4:22 left. However, it was the Rams who would close strong and take a 34-28 lead into the halftime break.

Both teams opened the second half with multiple defensive stops, and then the Aztecs ratched up its defense. On back-to-back possessions the Aztecs picked off passes leading to an Adam Seiko triple and another Parish dunk to cut the deficit to three, 40-37 with 13:59 left in the game.

A few minutes later Parrish drilled a three to give the Aztecs their second lead of the game, 44-43. The teams would trade buckets for the next few minutes as the Rams took a 54-53 lead with six minutes to ao.

Parrish would make his basket of the game a few minutes later, this one a triple and the foul to tie the game at 56-56. He then made the following free-throw to give the Aztecs a 57-56 advantage with 4:59 remaining. Matt Bradley scored on a tough drive to the hoop with 2:59 to go to make it a 59-56 lead for SDSU.

The squads would trade baskets down the stretch and the Rams tied the game with five seconds left to force the game to overtime with the score tied at 65-65. The Aztecs then ran out 82-76 winners in overtime.

San Diego	Stat	e FG	3FG	FT	R	F	TP	Α	TO	S	В	MP
Johnson	*	2-4	0-0	1-1	7	0	5	0	0	0	- 1	16
Mensah	*	2-6	0-0	2-3	6	3	6	0	0	1	3	25
Butler	*	7-14	2-4	3-4	2	2	19	2	1	2	0	34
Trammell	*	4-11	0-5	3-4	3	0	11	6	5	3	0	32
Bradley	*	4-14	1-4	5-6	4	2	14	7	1_	0	0	30
Seiko		1-4	1-3	0-0	0	3	3	0	0	0	0	23
Parrish		5-5	3-3	2-3	5	2	15	0	2	3	0	30
Arop		2-3	0-0	1-1	3	2	5	0	1	0	0	23
<u>LeDee</u>		2-3	0-0	0-3	6	3	4	2	0	1	0	13
TEAM					2				0			
Totals	:	29-64	7-19	17-25	38	17	82	17	10	10	4	200
Calaunda	C44.	. rc	250	ET	ь		TD		TO		ь	MD
Colorado S	State		3FG	FT	R	F	TP	A	TO 2	S	В	MP
Moors		0-1	0-0	1-2	8	4	1	0	2	0	4	24
Moors Tonje	*	0-1 4-8	0-0 3-7	1-2 2-2	8	4	1 13	0	2	0	4 2	24 22
Moors Tonje Stevens	*	0-1 4-8 6-17	0-0 3-7 1-7	1-2 2-2 3-3	8 3 5	4 4 2	1 13 16	0 0 11	2 1 1	0 0 2	4 2 1	24 22 44
Moors Tonje Stevens Lake	*	0-1 4-8 6-17 6-8	0-0 3-7 1-7 5-7	1-2 2-2 3-3 0-0	8 3 5	4 4 2 4	1 13 16 17	0 0 11 3	2 1 1	0 0 2 1	4 2 1 0	24 22 44 35
Moors Tonje Stevens Lake Rivera	* * *	0-1 4-8 6-17 6-8 5-12	0-0 3-7 1-7 5-7 1-6	1-2 2-2 3-3 0-0 3-4	8 3 5 1	4 4 2 4 1	1 13 16 17 14	0 0 11 3 2	2 1 1 1 3	0 0 2 1 2	4 2 1 0	24 22 44 35 40
Moors Tonje Stevens Lake Rivera Cartier	* * *	0-1 4-8 6-17 6-8 5-12 4-6	0-0 3-7 1-7 5-7 1-6 0-0	1-2 2-2 3-3 0-0 3-4 4-4	8 3 5 1 5	4 4 2 4 1 2	1 13 16 17 14 12	0 0 11 3 2 2	1 1 1 3 0	0 0 2 1 2	4 2 1 0 1	24 22 44 35 40 21
Moors Tonje Stevens Lake Rivera Cartier Jackson	* * *	0-1 4-8 6-17 6-8 5-12 4-6 0-2	0-0 3-7 1-7 5-7 1-6 0-0	1-2 2-2 3-3 0-0 3-4 4-4 0-0	8 3 5 1 5	4 4 2 4 1 2	1 13 16 17 14 12 0	0 0 11 3 2 2	1 1 1 3 0 4	0 0 2 1 2 0	4 2 1 0 1 0	24 22 44 35 40 21
Moors Tonje Stevens Lake Rivera Cartier Jackson Palmer	* * *	0-1 4-8 6-17 6-8 5-12 4-6 0-2 1-3	0-0 3-7 1-7 5-7 1-6 0-0 0-0	1-2 2-2 3-3 0-0 3-4 4-4 0-0	8 3 5 1 5 1 0 6	4 4 2 4 1 2 1 4	1 13 16 17 14 12 0 3	0 0 11 3 2 2 2 1	2 1 1 1 3 0 4	0 0 2 1 2 0 1	4 2 1 0 1 0 0	24 22 44 35 40 21 11 23
Moors Tonje Stevens Lake Rivera Cartier Jackson Palmer Hebb	* * *	0-1 4-8 6-17 6-8 5-12 4-6 0-2	0-0 3-7 1-7 5-7 1-6 0-0	1-2 2-2 3-3 0-0 3-4 4-4 0-0	8 3 5 1 5 1 0 6	4 4 2 4 1 2	1 13 16 17 14 12 0	0 0 11 3 2 2	2 1 1 1 3 0 4 1	0 0 2 1 2 0	4 2 1 0 1 0	24 22 44 35 40 21
Moors Tonje Stevens Lake Rivera Cartier Jackson Palmer	* * *	0-1 4-8 6-17 6-8 5-12 4-6 0-2 1-3	0-0 3-7 1-7 5-7 1-6 0-0 0-0	1-2 2-2 3-3 0-0 3-4 4-4 0-0	8 3 5 1 5 1 0 6	4 4 2 4 1 2 1 4	1 13 16 17 14 12 0 3	0 0 11 3 2 2 2 1	2 1 1 1 3 0 4	0 0 2 1 2 0 1	4 2 1 0 1 0 0	24 22 44 35 40 21 11 23

Halftime: Colorado State 34, San Diego State 28. FG%: Colorado State 45.6, San Diego State 45.3. 3FG%: Colorado State 37.9. San Diego State 36.8. FT%: Colorado State 86.7. San Diego State 68.0. Officials: David McCall, Gergory Nixon, DG Nelson. Technicals: none.



GAME 19 San Diego State 70 Air Force 60

Jan. 21, 2023 | USAF Academy, Colo. Clune Arena | Att.: 1.489

COLORADO SPRINGS, Colo. — Keshad Johnson and Matt Bradley scored 13 points each and four Aztecs scored in double figures, as San Diego State beat Air Force 70-60 on Saturday night. The Aztecs used a 24-7 run late in the first half to take control of the game and earn the win.

"We found a way to do it (win the game)," said head men's basketball coach Brian Dutcher said. "And these games are so different from one another. In the first game at our place, we made 11 threes. I mean, that's a huge number for us. But today we made four and so we had a win at a different way. We had to win it on the glass and win it at the foul line. We were 22-for-23 from the foul line, and we outrebounded them by 20. That's a difference in the game. You got to find ways to win games. They're not always easy and sometimes you've got to figure it out as the games going on. As a team we did a great job at the line, and we did a great job on the glass and that was a difference in the game."

The Aztecs (15-4, 6-1 MW) and the Falcons (12-8, 3-4 MW) traded buckets for the majority of the first half before San Diego State came to life with just over five minutes remaining in the half.

With the Falcons leading 17-15 and 7:16 left in the half, SDSU responded in a big way and went on a 24-7 run to end the half. Over the course of those seven minutes the Aztecs sank two from bonus distance and Jaedon LeDee had two and-one opportunities which he converted into 3-point plays, to help SDSU take a 39-24 lead at the half.

San Diego State shot 12-12 from the free throw line in the first half, while Butler lead the Aztecs with nine points on 3-7 shooting from the field in the opening period.

Air Force put together a run to begin the second period. The Falcons used a 10-0 run to make it a single digit lead for the Aztecs, 48-40 with 11:00 to go. Butler then sank two free throws to stem the tide and re-establish the double-digit lead for the Aztecs, 50-40. The teams would trade blows for the next few minutes as the Falcons continued to push SDSU. Johnson sank a triple to make it 53-43 with 9:26 left in the game.

The teams would trade baskets the rest of the way, and the Aztecs made 9-10 free throws in the second half as SDSU ran out 70-60 winners on Saturday evening. The Aztecs shot 22-23 (95.7%) from the free throw line in the win.

San Diego	Sto	ite FG	3FG	FT	R	F	TP	Α	TO	S	В	MP
Johnson	*	3-5	1-2	6-7	10	2	13	0	0	0	1	28
Mensah	*	2-6	0-0	0-0	6	3	4	0	1	0	2	14
Butler	*	3-11	1-4	4-4	3	3	11	0	2	0	0	32
Trammell	*	5-11	1-4	1-1	2	1	12	2	2	1	0	30
Bradley	*	5-11	1-4	2-2	7	0	13	_1_	_1_	0	0	30
<u>Parrish</u>		0-4	0-1	7-7	2	3	7	2	0	0	0	24
LeDee		2-5	0-0	2-2	7	2	6	1	1	0	0	19
Arop		2-4	0-0	0-0	8	3	4	0	1	0	1	23
TEAM					0				0			
Totals		22-57	4-15	22-23	45	17	70	6	8	1	4	200
Air Force		FG	3FG	FT	R	F	TP	Α	TO	s	В	MP
Air Force Becker	*	FG 2-4	3FG	FT 1-1	R	F	TP 6	A 2	TO	S	B	MP 15
	*											
Becker	_	2-4	1-1	1-1	1	4	6	2	0	0	0	15
Becker Heidbreder	*	2-4 7-15	1-1 3-8	1-1 0-0	1 6	4	6 17	2	0	0	0	15 37
Becker Heidbreder Taylor	*	2-4 7-15 5-10	1-1 3-8 2-6	1-1 0-0 0-0	1 6 1	4 3 1	6 17 12	2 0 3	0 1 2	0 1 4	0 0	15 37 38
Becker Heidbreder Taylor Petraitis	* * *	2-4 7-15 5-10 4-7	1-1 3-8 2-6 1-4	1-1 0-0 0-0 2-6	1 6 1 5	4 3 1 4	6 17 12 11	2 0 3 5	0 1 2 0	0 1 4 0	0 0 0	15 37 38 40
Becker Heidbreder Taylor Petraitis McCreary	* * *	2-4 7-15 5-10 4-7 0-2	1-1 3-8 2-6 1-4 0-1	1-1 0-0 0-0 2-6 0-0	1 6 1 5	4 3 1 4	6 17 12 11 0	2 0 3 5 0	0 1 2 0	0 1 4 0	0 0 0 1	15 37 38 40 14
Becker Heidbreder Taylor Petraitis McCreary Vander Zwa	* * *	2-4 7-15 5-10 4-7 0-2 1-1	1-1 3-8 2-6 1-4 0-1 1-1	1-1 0-0 0-0 2-6 0-0 0-0	1 6 1 5 1	4 3 1 4 1	6 17 12 11 0 3	2 0 3 5 0	0 1 2 0 1 2	0 1 4 0 0	0 0 0 1 0	15 37 38 40 14 18
Becker Heidbreder Taylor Petraitis McCreary Vander Zwa Green	* * *	2-4 7-15 5-10 4-7 0-2 1-1 4-7	1-1 3-8 2-6 1-4 0-1 1-1 0-1	1-1 0-0 0-0 2-6 0-0 0-0 1-3	1 6 1 5 1 2 3	4 3 1 4 1 1 3	6 17 12 11 0 3	2 0 3 5 0 1 2	0 1 2 0 1 2	0 1 4 0 0 1	0 0 0 1 0 0	15 37 38 40 14 18 25
Becker Heidbreder Taylor Petraitis McCreary Vander Zwan Green Murphy	* * *	2-4 7-15 5-10 4-7 0-2 1-1 4-7	1-1 3-8 2-6 1-4 0-1 1-1 0-1	1-1 0-0 0-0 2-6 0-0 0-0 1-3 0-0	1 6 1 5 1 2 3	4 3 1 4 1 1 3	6 17 12 11 0 3 9	2 0 3 5 0 1 2	0 1 2 0 1 2 0	0 1 4 0 0 1 0	0 0 0 1 0 0 3	15 37 38 40 14 18 25

Halftime: San Diego State 39, Air Force 24. FG%: Air Force 46.2, San Diego State 38.6. 3FG%: Air Force 30.8, San Diego State 26.7. FT%: San Diego State 95.7, Air Force 40.0. Officials: David Hall, Jim Schipper, Eric Anderson. Technicals: none.



GAME 20 San Diego State 85 Utah State 75

Jan. 25, 2023 | San Diego, Calif. Viejas Arena | Att.: 12,239

SAN DIEGO — Adam Seiko drained seven three pointers, including six in the first half, and the Aztecs beat Utah State on Wednesday night, 85-75. Seiko finished seven of nine from bonus distance and totaling a career-high 25 points.

Seiko's seven 3-pointers tie David Abramowitz (Feb. 10, 2000 vs. Utah) for the most in a game by an Aztec coming off the bench since at least the 1996-97 season.

In addition to Seiko, it was the Keshad Johnson show early in the game. The junior forward set the tone with a monster block in the opening minute, had five points and three rebounds in the first four minutes, helping the Aztecs (16-4, 7-1 MW) to an early 7-3 lead. He would finish with his second double double in as many games, (11 points & 10 rebounds) and cracked double figure scoring for the fourth time in the last five games.

Up next it was Seiko who took over for the Aztecs. The senior made three straight from bonus distance to give the Aztecs an 18-11 lead with 11:40 remaining in the first half. He then hit his next two to give him five made threes over seven minutes played as the Aztecs lead ballooned to 17, 28-11 with 7:30 left in the opening stanza.

Utah State (16-5, 5-3 MW) would go on a run of their own to close the gap to 12, 39-27 with 1:30 left in the half, before Seiko hit his sixth triple in the first 20 minutes, tying his career-high. He finished the half a perfect 6-6 from deep and the Aztecs took a 42-27 lead into the break.

The Aggies would begin a comeback in the second half, and cut the Aztecs advantage to nine, 64-55 with just under 10 minutes left in the game. Micah Parrish then hit a deep three to give San Diego State a double-digit advantage again, this time 69-55 with 7:28 left in the game.

Utah State would make another run to cut it to six, 72-66, but Darrion Trammell made a basket to put the SDSU back up eight with 3:20 left. A few possessions later, Lamont Butler drilled another three, San Diego State's 12th of the night, putting SDSU up by double digits again, 79-68 with 2:05 remaining.

Down eight with 1:05 left, the Aggies were forced to foul, but the Aztecs knocked down their last six free throw attempts and emerged 85-75 winners.

The victory is the 16th for San Diego State in the last 22 games against the Aggies and in Viejas Arena, SDSU has defeated Utah State in each of its last nine meetings.

Utah State	•	FG	3FG	FT	R	F	TP	Α	TO	S	В	MP
Funk	*	8-13	4-9	2-3	4	0	22	1	0	3	0	33
Dorius	*	1-2	0-0	0-0	3	3	2	0	3	0	2	15
Bairstow	*	7-16	3-6	1-2	5	3	18	4	3	0	0	34
Ashworth	*	3-10	2-7	0-0	2	2	8	7	2	0	0	37
Shugla	*	3-9	2-8	0-0	_1_	3	8	2	0	0	0	22
Akin		6-7	0-0	3-5	10	4	15	1	_1_	2	1	31
Eytle-Rock		0-1	0-1	0-0	0	0	0	1	1	0	0	9
Hamoda		0-2	0-2	0-0	2	1	0	0	0	0	0	15
Zapala		1-1	0-0	0-0	1	1	2	0	0	0	0	5
TEAM					2				0			
Totals		29-61	11-33	6-10	30	17	75	16	10	5	3	200
San Diego	Sta	te FG	3FG	FT	R	F	TP	A	TO	s	В	MP
San Diego Johnson	Sta *	te FG 4-9	3FG 0-1	FT 3-3	R	F 0	<u>TP</u>	A	TO	S	B	<u>MP</u> 29
Johnson	*	4-9	0-1	3-3	10	0	11	1	1	0	1	29
Johnson Mensah	*	4-9 4-6	0-1 0-0	3-3 2-4	10	0	11 10	1 0	1 0	0	1	29 20
Johnson Mensah Butler	*	4-9 4-6 2-5	0-1 0-0 2-2	3-3 2-4 2-2	10 4 2	0 1 3	11 10 8	1 0 4	0 3	0 1 2	0	29 20 24
Johnson Mensah Butler Trammell	* * *	4-9 4-6 2-5 2-7	0-1 0-0 2-2 1-3	3-3 2-4 2-2 2-2	10 4 2 3	0 1 3 0	11 10 8 7	1 0 4 4	1 0 3 1	0 1 2 1	0 0 0	29 20 24 29
Johnson Mensah Butler Trammell Bradley	* * *	4-9 4-6 2-5 2-7 2-10	0-1 0-0 2-2 1-3 0-3	3-3 2-4 2-2 2-2 0-0	10 4 2 3	0 1 3 0 2	11 10 8 7 4	1 0 4 4 3	1 0 3 1 0	0 1 2 1	1 0 0 0	29 20 24 29 21
Johnson Mensah Butler Trammell Bradley LeDee	* * *	4-9 4-6 2-5 2-7 2-10 4-4	0-1 0-0 2-2 1-3 0-3 0-0	3-3 2-4 2-2 2-2 2-2 0-0	10 4 2 3 1	0 1 3 0 2 2	11 10 8 7 4 9	1 0 4 4 3 2	1 0 3 1 0	0 1 2 1 1 0	0 0 0 0	29 20 24 29 21 17
Johnson Mensah Butler Trammell Bradley LeDee Seiko	* * *	4-9 4-6 2-5 2-7 2-10 4-4 7-10	0-1 0-0 2-2 1-3 0-3 0-0 7-9	3-3 2-4 2-2 2-2 0-0 1-1 4-4	10 4 2 3 1 3 3	0 1 3 0 2 2	11 10 8 7 4 9	1 0 4 4 3 2 1	1 0 3 1 0 0	0 1 2 1 1 0	0 0 0 0 0	29 20 24 29 21 17 27
Johnson Mensah Butler Trammell Bradley LeDee Seiko Parrish	* * *	4-9 4-6 2-5 2-7 2-10 4-4 7-10 2-6	0-1 0-0 2-2 1-3 0-3 0-0 7-9 2-4	3-3 2-4 2-2 2-2 0-0 1-1 4-4 3-4	10 4 2 3 1 3 3 2	0 1 3 0 2 2 2	11 10 8 7 4 9 25	1 0 4 4 3 2 1	1 0 3 1 0 0 2	0 1 2 1 1 0 0	0 0 0 0 0 0	29 20 24 29 21 17 27 21

Halftime: San Diego State 42, Utah State 27. FG%: San Diego State 48.3, Utah State 47.5.
3FG%: San Diego State 54.5, Utah State 33.3. FT%: San Diego State 85.0, Utah State 60.0.
Officials: John Higgins, Doug Shows, Deron White. Technicals: none.



GAME 21

San Diego State 72 San Jose State 51

Jan. 28, 2023 | San Diego, Calif. Viejas Arena | Att.: 12,414

SAN DIEGO — Keshad Johnson scored 16 points and had eight rebounds, while Matt Bradley added 14 points, as the Aztecs beat San Jose State 72-51 on Saturday evening.

In the opening 12 minutes the Aztecs (17-1, 8-1 MW) limited the Spartans (13-9, 4-5 MW) to 5-17 from the field and 1-8 from deep.

Aguek Arop got the crowd into it with a nice pass to Jaedon LeDee who slammed it home to spark an Aztec run, and SDSU took a 22-13 lead with 6:20 left in the first half. Johnson then had another slam, putting the Aztecs up double digits, 24-13.

On the defensive end both Johnson and Arop had blocks in the first half. Arop's came with just under 3 minutes to go in the half, keeping the Aztec advantage in the double digits, 27-14. Then with 1:48 left in the first half, Darrion Trammell picked up a loose ball on the defensive end, threw it ahead to Micah Parrish, who threw a perfect lob to Johnson for his second slam of the night.

SDSU held the Spartans to 0-14 from the field in the final 10 minutes of the first half, taking a 33-14 lead into the halftime break. The Aztecs held San Jose State to 5-20 (25%) from the field in the first half and finished the first half on a 25-3 run.

San Diego State would open the second half on another run, outscoring the Spartans 13-5 over the opening 4:14 in the half, taking a 46-19 lead. During that span Matt Bradley scored six points, while Nathan Mensah added another dunk for the Aztecs.

San Jose State would then punch back, and go on a 18-4 run of their own, cutting the deficit to 51-37 with 10:40 left in the game. The Spartans would continue to chip away at the lead, and made it a 13 point game with 5:31 to play, 59-48.

A few minutes later, Adam Seiko, fresh off of his career-high 25 points on Thursday, drilled a three to give the Aztecs a 66-48 lead and they never looked back from there. Lamont Butler followed that up with a three on the next possession and put SDSU up 69-48 with 3:00 to play. Between the 6:45 mark and the 3:00 mark the Aztecs did not give up a point, and went on a 13-0 run to reestablish control of the game.

Anderson *	2-6	2-2	2-2	2	2	8	1	0	0	0	18
Tolbert *	0-3	0-2	2-2	7	4	2	0	1	0	1	28
Diallo *	0-1	0-0	2-3	6	3	2	1	1	0	1	18
Moore *	3-10	2-5	3-4	7	0	11	3	2	0	1	36
Cardenas*	3-12	0-5	3-4	3	4	9	3	3	0	0	31
Gorener	2-6	0-4	0-0	1	3	4	1	2	0	0	20
Vaihola	6-7	0-0	0-0	3	2	12	0	2	0	0	23
Anderson	0-2	0-0	0-1	0	0	0	0	0	1	0	8
Elder	1-1	0-0	0-0	1	0	2	0	1	0	0	7
Torbor	0-0	0-0	1-2	0	- 1	1	0	0	0	0	5
Simeth	0-0	0-0	0-0	1	0	0	0	0	0	0	2
Perry	0-1	0-1	0-0	1	0	0	0	1	0	0	2
King	0-0	0-0	0-0	0	0	0	0	0	0	0	1
TEAM				4				0			
Totals	17-49	4-19	13-18	36	19	51	9	13	1	3	200
San Diego St	ate FG	3FG	FT	R	F	TP	Α	TO	S	В	MP
Johnson *	7 10	0.1	2.5	0	0	14	n	1	n	1	97

San Jose State FG 3FG FT R F TP A TO

Totals	27-58	5-16	13-22	34	17	72	12	3	3	3	200
TEAM				3				0			
Brougton, Tr.	0-0	0-0	0-0	0	1	0	0	0	0	0	1
Broughton, Ty.	0-0	0-0	0-0	0	0	0	0	0	0	0	1
Alger	0-0	0-0	0-0	0	0	0	0	0	0	0	1
Barnett	0-0	0-0	0-0	0	0	0	0	0	0	0	1
Saunders	0-1	0-1	0-1	0	0	0	0	0	0	0	2
Arop	1-1	0-0	3-4	1	1	5	2	0	0	2	17
LeDee	4-7	0-0	1-3	4	2	9	0	0	0	0	17
Parrish	1-2	0-0	0-0	4	2	2	1	1	1	0	20
Seiko .	1-5	1-4	0-0	0	0	3	0	0	0	0	25
Bradley *	5-13	1-2	3-3	0	1	14	2	0	0	0	22
Trammell *	2-7	2-5	1-1	3	3	7	2	0	1	0	23
Butler *	3-7	1-3	1-3	3	4	8	5	0	1	0	27
Mensah *	3-5	0-0	2-2	8	3	8	0	1	0	0	17
Johnson *	7-10	0-1	2-5	8	0	16	0	1	0	1	26

Halftime: San Diego State 33, San Jose State 14. FG%: San Diego State 46.6, San Jose State 34.7. 5FG%: San Diego State 31.3, San Jose State 21.1. FT%: San Jose State 72.2, San Diego State 59.1. Officials: Shawn Lehigh, Randy Richardson, James Ford. Technicals: Perry (San Jose State 59.1)



GAME 22

Nevada 75 No. 22 San Diego State 66

Jan. 31, 2023 | Reno, Nev. Lawlor Events Center | Att.: 9,357

RENO, Nev. — Jarod Lucas scored 26 points and Will Baker had 19 points and eight rebounds as Nevada beat No. 22 San Diego State 75-66 on Tuesday night.

Kenan Blackshear added 18 points and seven assists for the Wolf Pack (17-6, 7-3 MW), who won their second consecutive home game against a ranked opponent for the first time in program history. Nevada defeated then-No. 25 New Mexico 97-94 in double overtime last week

Matt Bradley scored 16 points to lead the Aztecs (17-5, 8-2 MW).

Neither team had more than a three-point lead from the 9:27 mark of the second half until Blackshear made a layup to give Nevada a 67-62 advantage with 1:57 to play.

The Wolf Pack went 6 for 6 from the free throw line in the final 69 seconds to seal it.

Nevada's victory snapped SDSU's nine-game winning streak in the series

Baker scored five points as Nevada opened the second half with a 14-5 spurt to take a 42-35 lead. But then Lamont Butler drained a 3-pointer and Aguek Arop made a layup as SDSU quickly answered and tied it at 42 with 12:52 to play.

SDSU's Darrion Trammell was assessed a technical foul in the opening minutes when Lucas was knocked down after a whistle in front of the Nevada bench. Some jawing ensued and San Diego State coaches had to restrain some Aztecs players from leaving their bench.

Lucas and Bradley each had 11 points at the 7:23 mark of the first half, more than half their team's total in a 20-20 game.

Lucas, a senior who transferred from Oregon State following the 2021-22 season, scored seven points during a 10-1 Nevada run that erased the Aztecs' 11-4 lead. But neither team had more than a four-point edge the rest of the half and SDSU took a 30-28 advantage into the break.

					_	_				_	_	
San Diego			3FG	FT	R	F	TP	A_	TO_	S	В	MP
<u>Johnson</u>	*	1-1	0-0	2-2	4	2	4	0	0	0	0	20
<u>Mensah</u>	*	1-3	0-0	2-2	4	3	4	0	3	0	0	20
Butler	*	1-6	1-3	0-0	2	5	3	5	2	0	0	21
Trammell	*	4-10	0-5	0-0	_1_	2	10	4	2	2	0	22
Bradley	*	6-14	3-8	1-1	3	_1_	16	2	0	0	0	27
Seiko		2-4	2-4	0-0	_1_	2	6	_1_	_1_	_1_	0	25
Parrish		1-4	1-3	3-4	3	4	6	0	0	0	0	24
LeDee		3-4	0-0	2-2	5	3	8	1	1	0	0	20
Arop		2-2	0-0	5-6	2	0	9	0	1	0	1	22
TEAM					3				1			
Totals		21-48	7-23	17-19	28	22	66	13	11	3	1	200
Nevada		FG	3FG	FT	R	F	TP	A	TO	s	В	MP
Nevada Williams	*	FG 0-3	3FG 0-2	FT 0-0	R	F 4	TP 0	A 2	TO	S	B	
	*			0-0								24
Williams Coleman		0-3 3-6	0-2 3-6		4	4	0	2	1	1	0	24 39
Williams	*	0-3	0-2	0-0 2-2	4	4 2	0 11	2	1	1	0	24 39 32
Williams Coleman Baker Lucas	*	0-3 3-6 6-10 9-14	0-2 3-6 0-2 1-4	0-0 2-2 7-7 7-8	4 3 9	4 2	0 11 19 26	2 2 0	1 1 2	1 0	0 3 0	24 39 32 38
Williams Coleman Baker Lucas Blackshear	*	0-3 3-6 6-10	0-2 3-6 0-2 1-4 1-3	0-0 2-2 7-7 7-8 3-4	4 3 9 4	4 2 1	0 11 19	2 2 0 0	1 1 2 1	1 0 1	0 3 0	24 39 32 38 36
Williams Coleman Baker Lucas Blackshear Davidson	*	0-3 3-6 6-10 9-14 7-14 0-1	0-2 3-6 0-2 1-4 1-3 0-0	0-0 2-2 7-7 7-8 3-4 0-0	4 3 9 4	4 2 1 1 2	0 11 19 26 18	2 2 0 0 7	1 1 2 1	1 1 0 1 2	0 3 0 0	24 39 32 38 36 13
Williams Coleman Baker Lucas Blackshear Davidson Foster	*	0-3 3-6 6-10 9-14 7-14 0-1 0-1	0-2 3-6 0-2 1-4 1-3 0-0 0-0	0-0 2-2 7-7 7-8 3-4 0-0 1-2	4 3 9 4 1 2	4 2 1 1 2 5	0 11 19 26 18 0	2 2 0 0 7 1	1 2 1 1 0 0	1 0 1 2 0	0 3 0 0 1	24 39 32 38 36 13
Williams Coleman Baker Lucas Blackshear Davidson Foster Powell	*	0-3 3-6 6-10 9-14 7-14 0-1 0-1	0-2 3-6 0-2 1-4 1-3 0-0 0-0	0-0 2-2 7-7 7-8 3-4 0-0 1-2 0-0	4 3 9 4 1 2 0	4 2 1 1 2 5	0 11 19 26 18 0 1	2 2 0 0 7 1 0	1 2 1 1 0 0	1 0 1 2 0 0	0 3 0 0 1 0 0	24 39 32 38 36 13 11
Williams Coleman Baker Lucas Blackshear Davidson Foster	*	0-3 3-6 6-10 9-14 7-14 0-1 0-1	0-2 3-6 0-2 1-4 1-3 0-0 0-0	0-0 2-2 7-7 7-8 3-4 0-0 1-2	4 3 9 4 1 2	4 2 1 1 2 5 0	0 11 19 26 18 0	2 2 0 0 7 1	1 2 1 1 0 0	1 0 1 2 0	0 3 0 0 1	24 39 32 38 36 13

Halftime: San Diego State 30, Nevada 28. FG%: Nevada 50.0, San Diego State 43.8. 3FG%: San Diego State 30.4, Nevada 29.4. FT%: San Diego State 89.5, Utah State 87.0. Officials: Randy McCall, Eric Curry, DG Nelson. Technicals: Trammell (San Diego State).



GAME 23

No. 22 San Diego State 72 Boise State 52

Feb. 3, 2023 | San Diego, Calif. Viejas Arena | Att.: 12,414

SAN DIEGO — Nathan Mensah scored 17 points as No. 22 San Diego State raced past Boise State 72-52 Friday night in a showdown of the Mountain West Conference's top two teams.

Keshad Johnson added 10 for SDSU (18-5, 9-2), which regained sole possession of first place. Bradley came in leading the Aztecs at 13.2 points per game but didn't score until making a jumper with 9:16 to play, finishing with three points. Trammell came in averaging 11.1 and didn't score until making a shot earlier in the second half, finishing with four.

Max Rice scored 16 for Boise State (18-6, 8-3), which was without its point guard Marcus Shaver Jr., who was out with a high ankle sprain.

The Aztecs raced to a 43-21 halftime lead despite getting zero points from Bradley and Trammell. Mensah led the way with 12 points and Adam Seiko had nine.

Mensah had six points during a 14-0 run that carried the Aztecs to a 29-10 lead with 5:47 left before halftime. Seiko made two 3-pointers, including a 27-footer to cap the run just before a time-out.

The combination of SDSU's defense and the absence of Shaver was too much for the Broncos. BSU shot only 33.3% in the first half and was called for a 10-second violation late in the first half. The Aztecs blocked three shots in the first 20 minutes, two by Aguek Arop and one by Mensah.

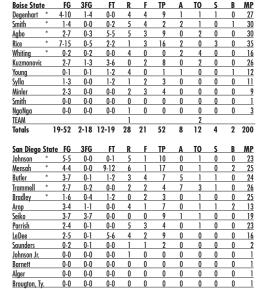
Mensah blocked a shot with three minutes left that set up a slam dunk by Johnson on an alley-oop pass from Seiko for a 70-50 lead.

Mensah drew 10 fouls and made 9 of 12 free throws.

BIG PICTURE

TFΔM

San Diego State: It'll be touch-and-go whether the Aztecs remain in the AP Top 25. After popping back into the poll on Monday, the Aztecs lost 75-66 at Nevada on Tuesday night.



Halftime: San Diego State 43, Boise State 21. FG%: San Diego State 51.0, Boise State 36.5.
3FG%: San Diego State 22.2, Boise State 11.1. FT%: San Diego State 69.6, Boise State 63.2.
Officials: Tony Padilla, Verne Harris, Mike Scyphers. Technicals: bench (San Diego State).

36 18 72

26-51 4-18 16-23



GAME 24

No. 25 San Diego State 63 Utah State 61

Feb. 8, 2023 | Logan, Utah Dee Glen Smith Spectrum | 8,756

LOGAN, Utah - Matt Bradley scored 18 points and No. 25 San Diego State held on to beat Utah State 63-61 on Wednesday night.

Bradley made his first seven shots and went 7 of 10 from the field overall to help keep the Aztecs (19-5, 10-2 Mountain West) atop the conference standings.

Jaedon LeDee had 14 points and 10 rebounds, while Micah Parrish added 12 points for San Diego State. The Aztecs' top three scorers grabbed a combined 22 rebounds.

Utah State trailed by double digits much of the game until Dan Akin made a pair of free throws to cap a 9-0 run that cut San Diego State's lead to 62-61 with a minute left.

Max Shulga missed a potential winning jumper in the final seconds, and Keshad Johnson went 1 of 2 from the line with 1.8 seconds left to seal the victory for San Diego State. The Aztecs didn't score a basket over the final 5 1/2 minutes.

Steven Ashworth had 18 points, six assists and five rebounds for Utah State (19-6, 8-4). Taylor Funk added 11 points and eight rebounds for the Aggies, who lost at home for just the second time this season.

Darrion Trammell and Parrish made back-to-back 3-pointers to spark a 20-4 run that gave San Diego State a 28-17 lead late in the first half. Seven players scored for the Aztecs during that stretch.

Utah State struggled to find a spark on offense before halftime.

After Ashworth hit a 3-pointer to put the Aggies up 13-8, the Aztecs limited Utah State to only three baskets over the final 13 minutes of the first half.

San Diego State increased its lead to 40-25 after Parrish and Johnson combined to score baskets over three straight possessions. Johnson capped the 7-0 sport with a layup off a steal.

Utah State hit nine of its first 12 shots after halftime and cut a double-digit deficit to 56-51 midway through the second half. Sean Bairstow capped an 8-0 run to make it a two-possession game. Bradley and Parrish halted the run with back-to-back jumpers.

The Aggies put together another rally in the final five minutes before falling short. Still, Utah State drew several positives from how they fought their way back into the game.

BIG PICTURE

<u>San Diego State:</u> Stifling defense and efficient offense helped the Aztecs carve out an early double-digit lead and escape with their ninth win in their last 11 road games against Mountain West opponents.

San Diego	Stat	e FG	3FG	H	R	<u> </u>	<u>IP</u>	A_	10		B	MP
Johnson	*	2-6	0-3	2-4	4	_1_	6	_1_	_1_	0	0	25
Mensah	*	0-1	0-0	0-0	3	1	0	1	0	0	3	20
Butler	*	2-12	0-3	0-0	2	2	4	5	3	1	0	36
Trammell	*	2-5	1-2	0-1	1	2	5	1	0	0	0	10
Bradley	*	7-10	2-2	2-4	6	2	18	_1_	2	3	0	26
Seiko		0-3	0-2	0-0	0	4	0	_1_	0	0	0	17
Parish		5-10	2-4	0-0	6	5	12	0	1	1	0	21
LeDee		5-9	0-1	4-4	10	1	14	1	0	0	0	21
Arop		2-7	0-0	0-0	5	3	4	0	2	1	1	23
TEAM					5				4			
Totals		25-63	5-17	8-13	42	21	63	11	13	6	4	200
Utah Stat	е	FG	3FG	FT	R	F	TP	A	TO	S	В	MP
Utah Stat Funk	e *	FG 4-9	3FG 2-4	FT 1-2	R 9	F 2	TP	A	TO	S	B	MP 33
									10 1			
Funk	*	4-9	2-4	1-2	9	2	11	0	1	2	3	33
Funk Dorius	*	4-9 3-4	2-4 0-0	1-2 1-2	9	2	11 7	0	1	2 1	3	33 19
Funk Dorius Bairstow	*	4-9 3-4 4-13	2-4 0-0 1-5	1-2 1-2 0-0	9 3 6	2 1 2	11 7 9	0 0 4	1 1 0	1	3 2 1	33 19 35
Funk Dorius Bairstow Ashworth	* * * *	4-9 3-4 4-13 5-11	2-4 0-0 1-5 2-5	1-2 1-2 0-0 6-6	9 3 6 5	2 1 2 2	11 7 9 18	0 0 4	1 1 0 2	2 1 1 0	3 2 1 0	33 19 35 38
Funk Dorius Bairstow Ashworth Shulga	* * * *	4-9 3-4 4-13 5-11 2-11	2-4 0-0 1-5 2-5 0-3	1-2 1-2 0-0 6-6 3-6	9 3 6 5	2 1 2 2 2	11 7 9 18 7	0 0 4 6	1 1 0 2 3	2 1 1 0 2	3 2 1 0	33 19 35 38 35
Funk Dorius Bairstow Ashworth Shulga Akin	* * * *	4-9 3-4 4-13 5-11 2-11 1-1	2-4 0-0 1-5 2-5 0-3 0-0	1-2 1-2 0-0 6-6 3-6 5-6	9 3 6 5 3	2 1 2 2 2 2 5	11 7 9 18 7 7	0 0 4 6 1	1 1 0 2 3 2	2 1 1 0 2	3 2 1 0 0	33 19 35 38 35 26
Funk Dorius Bairstow Ashworth Shulga Akin Hamoda	* * * *	4-9 3-4 4-13 5-11 2-11 1-1 1-3	2-4 0-0 1-5 2-5 0-3 0-0 0-2	1-2 1-2 0-0 6-6 3-6 5-6 0-0	9 3 6 5 3 3	2 1 2 2 2 2 5	11 7 9 18 7 7	0 0 4 6 1 0	1 0 2 3 2	2 1 0 2 1 0	3 2 1 0 0	33 19 35 38 35 26 8
Funk Dorius Bairstow Ashworth Shulga Akin Hamoda Eytle-Rock	* * * * *	4-9 3-4 4-13 5-11 2-11 1-1 1-3	2-4 0-0 1-5 2-5 0-3 0-0 0-2	1-2 1-2 0-0 6-6 3-6 5-6 0-0	9 3 6 5 3 3 1	2 1 2 2 2 2 5	11 7 9 18 7 7	0 0 4 6 1 0	1 0 2 3 2 1	2 1 0 2 1 0	3 2 1 0 0	33 19 35 38 35 26 8

Halftime: San Diego State 44, Utah State 28. FG%: San Diego State 39.7, Utah State 38.5. 3FG%: San Diego State 29.4, Utah State 26.3. FT%: Utah State 72.7, San Diego State 61.5 Officials: Mike Reed, John Higgins, Nate Harris. Technicals: Seiko, coach (San Diego State); Ashworth, Funk, coach (Utah State).



GAME 25 No. 25 San Diego State 82

Feb. 11, 2023 | San Diego, Calif. Vieias Arena | Att.: 12.414

SAN DIEGO — Adam Seiko scored all 18 points on 3-pointers and Matt Bradley added 17 points for No. 25 San Diego, the Mountain West Conference front-runner that beat UNLV 82-71 Saturday for its third straight win and seventh in eight games.

The Aztecs (20-5, 11-2 MWC) buried the Runnin' Rebels in a blizzard of 3-pointers and slam dunks, including during a 14-0 run midway through the first half, to sweep the season series and top UNLV the fifth straight time. Keshad Johnson scored 11 of his 14 points in the game's first 6 1/2 minutes and Nathan Mensah had 11 points and 11 rebounds.

SDSU has won 20 games in all six seasons under coach Brian Dutcher and for the 18th time since his predecessor and former boss, Steve Fisher, took over what had been a floundering program in 1999-2000.

Elijah Harkless scored 24 for UNLV (16-9, 5-8) before fouling out with 2:05 to go. Keshon Gilbert added 19 for the Runnin' Rebels, who didn't get their first assist until two minutes into the second half.

SDSU led by 23 points with 7:45 to play before the Rebels cut the gap. The Aztecs made 12 of 28 3-pointers overall and 7 of 19 in the first 20 minutes, when they dominated from the opening tip and led 43-23 at halftime.

SDSU opened the game with alley-oop slam dunks by Mensah and Johnson, with Lamont Butler assisting on both, and then began raining 3s on the Runnin' Rebels.

Seiko and Micah Parrish opened the 14-0 run with 3-pointers before the Aztecs showed a strong inside game with three straight slam dunks by Butler, Mensah - who converted a 3-point play - and Bradley to take a 30-11 lead. Butler grabbed a loose ball and swooped in for his dunk and Bradley had a steal to set up his dunk.

Johnson's early points included a 3-pointer and a steal, after which he went coast-to-coast for a layup. Seiko had three 3-pointers in each half.

The Aztecs had 21 turnovers, including 13 in the second half.

BIG PICTURE

San Diego State: The Aztecs should solidify their spot in The Associated Press Top 25 after winning 63-61 at Utah State on Wednesday night and then easily handling UNLY. SDSU held on against Utah State after blowing most of a 16-point halftime lead.

UNLV		FG	3FG	FT	R	F	TP	Α	TO	S	В	MP
lwuakor	*	0-0	0-0	0-0	1	2	0	0	- 1	0	0	20
Parquet	*	1-4	0-1	0-0	_1_	1	2	1	0	2	_1_	21
Gilbert	*	7-12	0-1	5-5	2	4	19	3	4	0	0	27
Rodriguez	*	0-8	0-6	3-4	4	2	3	0	1_	0	0	27
Harkless	*	5-12	3-6	11-13	23	5	24	2	3	2	0	29
McCabe		1-5	0-2	0-0	0	0	2	1	0	0	0	16
Muoka		5-6	0-0	2-4	3	1	12	0	0	2	0	20
Webster		1-3	1-3	0-0	2	0	3	0	0	0	0	17
Nowell		2-4	2-3	0-0	0	2	6	3	0	4	0	23
TEAM					7				1			
Totals		22-54	6-22	21-26	23	17	71	10	10	10	- 1	200
San Diego			3FG	FT	R	F	TP	A	TO	s	В	MP
Johnson	*	6-9	1-2	1-2	4	3	14	2	0	1	1	22
Johnson Mensah	*	6-9 4-7	1-2 0-0	1-2 3-5	4	3	14 11	2	0	1 0	1 0	22 24
Johnson Mensah Butler	*	6-9	1-2 0-0 1-5	1-2	4 11 7	3	14 11 7	2	0	1 0 1	1	22 24 26
Johnson Mensah Butler Trammell	* * *	6-9 4-7	1-2 0-0	1-2 3-5	4 11 7	3 2 4	14 11	2 0 7 6	0	1 0	1 0	22 24 26 23
Johnson Mensah Butler	*	6-9 4-7 3-8 0-4 6-8	1-2 0-0 1-5	1-2 3-5 0-0	4 11 7 1 4	3 2 4 1 3	14 11 7	2 0 7	0 1 5 6	1 0 1	0	22 24 26 23 25
Johnson Mensah Butler Trammell Bradley LeDee	* * *	6-9 4-7 3-8 0-4 6-8 2-5	1-2 0-0 1-5 0-2	1-2 3-5 0-0 0-0	4 11 7 1 4 3	3 2 4 1 3	14 11 7 0	2 0 7 6	0 1 5 6 1 2	1 0 1	1 0 0	22 24 26 23 25 20
Johnson Mensah Butler Trammell Bradley LeDee Seiko	* * *	6-9 4-7 3-8 0-4 6-8	1-2 0-0 1-5 0-2 3-5	1-2 3-5 0-0 0-0 2-2	4 11 7 1 4 3 2	3 2 4 1 3 3 2	14 11 7 0 17	2 0 7 6 2	0 1 5 6 1 2	1 0 1 0	1 0 0 2	22 24 26 23 25 20 25
Johnson Mensah Butler Trammell Bradley LeDee	* * *	6-9 4-7 3-8 0-4 6-8 2-5	1-2 0-0 1-5 0-2 3-5 0-0	1-2 3-5 0-0 0-0 2-2 2-3	4 11 7 1 4 3	3 2 4 1 3	14 11 7 0 17 6	2 0 7 6 2	0 1 5 6 1 2	1 0 1 0	1 0 0 2 1	22 24 26 23 25 20
Johnson Mensah Butler Trammell Bradley LeDee Seiko	* * *	6-9 4-7 3-8 0-4 6-8 2-5 6-11	1-2 0-0 1-5 0-2 3-5 0-0 6-10	1-2 3-5 0-0 0-0 2-2 2-3 0-0	4 11 7 1 4 3 2	3 2 4 1 3 3 2	14 11 7 0 17 6 18	2 0 7 6 2 1	0 1 5 6 1 2	1 0 1 0 1 1	1 0 0 2 1 1	22 24 26 23 25 20 25 24 9
Johnson Mensah Butler Trammell Bradley LeDee Seiko Parrish	* * *	6-9 4-7 3-8 0-4 6-8 2-5 6-11 4-8	1-2 0-0 1-5 0-2 3-5 0-0 6-10	1-2 3-5 0-0 0-0 2-2 2-3 0-0	4 11 7 1 4 3 2 4	3 2 4 1 3 3 2 3	14 11 7 0 17 6 18 9	2 0 7 6 2 1 1	0 1 5 6 1 2 1	1 0 1 0 1 1 0	1 0 0 2 1 1 0	22 24 26 23 25 20 25 24
Johnson Mensah Butler Trammell Bradley LeDee Seiko Parrish Arop	* * *	6-9 4-7 3-8 0-4 6-8 2-5 6-11 4-8 0-0	1-2 0-0 1-5 0-2 3-5 0-0 6-10 1-4	1-2 3-5 0-0 0-0 2-2 2-3 0-0 0-0	4 11 7 1 4 3 2 4	3 2 4 1 3 3 2 3 2	14 11 7 0 17 6 18 9	2 0 7 6 2 1 1 1 3	0 1 5 6 1 2 1 1	1 0 1 0 1 1 0	1 0 0 2 1 1 0 0	22 24 26 23 25 20 25 24 9

Halftime: San Diego State 43, UNLY 23. FG%: San Diego State 51.7, UNLY 40.7. 3FG%: San Diego State 42.9, UNLY 27.3. FT%: UNLY 80.8, San Diego State 66.7. Officials: Verne Harris, Kelly Pfeifer, Glen Mayberry. Technicals: LeDee (San Diego State).

GAME 26



No. 21 San Diego State 45 Fresno State 43

Feb. 15, 2023 | Fresno, Calif. Save Mart Center | Att.: 7.012

FRESNO, Calif. - Matt Bradley scored 10 points and No. 21 San Diego State slipped past Fresno State 45-43 on Wednesday night.

"I told the guys I don't care what anybody says, it was a beautiful win," San Diego State coach Brian Dutcher said. "We find a way to win. That's it."

San Diego State (21-5, 12-2 Mountain West Conference) has won four in a row and eight of nine overall, extending its win streak against the Bulldogs to eight games.

Nathan Mensah had eight points, eight rebounds and four blocks for SDSU, and Keshad Johnson added seven points and eight bourds

Isaiah Hill converted a three-point play and Anthony Holland made a 3-pointer before Jemarl Baker Jr. hit a turnaround jumper to cap an 8-0 run that gave Fresno State a 41-40 lead with 4:51 to play.

Darrion Trammell answered with a layup about a minute later and Jaedon LeDee hit one of two free throws to put SDSU ahead by two.

Hill made a layup that tied it 43-all with 2:42 remaining, but Fresno State went 0 for 6 from the field the rest of the way. LeDee sank one of two free throws with 2:07 left to give the Aztecs a 44-43 lead, and Mensah added a foul shot with six seconds to go. Hill missed a shot for the Bulldogs as time expired.

"I couldn't be more proud of our effort, how we hung together,"
Dutcher said. "Sometimes when things aren't going well, teams will
crumble. They'll separate. They'll get frustrated. And we just stay
singularly focused on trying to win the game."

Hill led Fresno State (9-16, 5-9) with 16 points and Eduardo Andre had 10 points, nine rebounds, two blocks and two steals.

The Bulldogs shot 31% (17 of 55) from the field and went just 2 of 25 from 3-point range.

Hill scored 11 points and Andre added eight points with five rebounds in the first half as Fresno State took a 25-23 lead into the break despite shooting 1 of 10 from 3-point distance and committing 10 turnovers.

Fresno State shot 6 of 28 (21.4%) from the field and scored just 18 points in the second half.

San Diego State is 9-0 this season when holding its opponent under 60 points.

IIP NFXT

San Diego State hosts Colorado State on Tuesday.

San Diego	Sto	ate FG	3FG	<u>FT</u>	R	F_	TP	A	<u>T0</u>	<u> </u>	В	MP
<u>Johnson</u>	*	2-4	1-1	2-3	10	2	7	0	2	1	0	29
Mensah	*	3-5	0-0	2-6	8	1	8	2	1	0	4	24
Butler	*	1-6	0-2	0-0	2	1	2	1	1	2	0	29
Trammell	*	2-6	0-1	0-0	1	0	4	2	0	3	0	26
Bradley	*	4-12	2-3	0-1	3	1	10	3	2	3	1	29
<u>Seiko</u>		0-1	0-1	0-0	0	0	0	1	0	0	0	19
Parrish		2-8	2-3	0-0	3	1	6	0	1	0	0	19
LeDee		1-6	0-0	4-6	5	2	6	0	1	0	0	12
Arop		1-1	0-0	0-0	- 1	4	2	0	2	_1_	- 1	13
TEAM					1				2			
Totals		16-49	5-11	8-16	34	12	45	9	12	10	6	200
Fresno Sto	ıte	FG	3FG	FT	R	F	TP	Α	TO	s	В	MP
Fresno Sto	ite *	FG 5-10	3FG 0-0	FT 0-0	R 9	F 5	TP	A	TO 2	S 2	B	MP 34
Andre	*	5-10	0-0	0-0	9	5	10		2	2	2	34
Andre Baker Jr.	*	5-10 2-14	0-0 0-10	0-0 0-0	9	5	10 4	3 1	2	2	2	34 34
Andre Baker Jr. Hill	*	5-10 2-14 6-16	0-0 0-10 1-9	0-0 0-0 3-3	9 5 6	5 1 3	10 4 16	3 1 3	2 0 5	2 0 0	0	34 34 35
Andre Baker Jr. Hill Colimerio	* * *	5-10 2-14 6-16 0-2	0-0 0-10 1-9 0-0	0-0 0-0 3-3 0-0	9 5 6 4	5 1 3	10 4 16 0	3 1 3 0	2 0 5	2 0 0	2 0 0	34 34 35 31
Andre Baker Jr. Hill Colimerio Holland	* * *	5-10 2-14 6-16 0-2 1-3	0-0 0-10 1-9 0-0 1-2	0-0 0-0 3-3 0-0 0-0	9 5 6 4 9	5 1 3 1 3	10 4 16 0 3	3 1 3 0 1	2 0 5 2	2 0 0 1 2	2 0 0 0	34 34 35 31 34
Andre Baker Jr. Hill Colimerio Holland Yap	* * *	5-10 2-14 6-16 0-2 1-3 1-5	0-0 0-10 1-9 0-0 1-2 0-2	0-0 0-0 3-3 0-0 0-0 4-4	9 5 6 4 9	5 1 3 1 3 0	10 4 16 0 3 6	3 1 3 0 1	2 0 5 2 1	2 0 0 1 2 0	2 0 0 0 0	34 34 35 31 34 15
Andre Baker Jr. Hill Colimerio Holland Yap Campbell	* * *	5-10 2-14 6-16 0-2 1-3 1-5 2-5	0-0 0-10 1-9 0-0 1-2 0-2 0-3	0-0 0-0 3-3 0-0 0-0 4-4 0-0	9 5 6 4 9	5 1 3 1 3 0	10 4 16 0 3 6 4	3 1 3 0 1 0	2 0 5 2 1	2 0 0 1 2 0	2 0 0 0 0	34 34 35 31 34 15

Halftime: Fresno State 25, San Diego State 23. FG%: San Diego State 32.7, Fresno State 30.9.
3FG%: San Diego State 45.5, Fresno State 7.7. FT%: Fresno State 100.0, San Diego State 50.0,
Officials: Gregory Nixon, Larry Spaulding, Tommy Nunez. Technicals: none.



GAME 27

No. 22 San Diego State 77 Colorado State 58

Feb. 21, 2023 | San Diego, Calif. Viejas Arena | Att.: 12,414

SAN DIEGO — Jaedon LeDee scored 14 points and Matt Bradley scored 10 of his 13 in the first four minutes of the second half for No. 22 San Diego State, which overwhelmed Colorado State 77-58 Tuesday night for its fifth straight win.

Bradley, SDSU's leading scorer, appeared to hurt a finger on his left hand and was subbed out during a timeout with 7:47 left and the Aztecs leading 69-48. He returned with 4:55 to go but didn't play the final two minutes.

Micah Parrish added 12 and Lamont Butler and Darrion Trammell had 11 each for SDSU (22-5, 13-2 Mountain West), which solidified its lead in the conference race. The Aztecs have won nine of their last 10 games dating to an 82-76 overtime win at Colorado State on Jan. 18.

John Tonje scored 18 and Isaiah Rivera 15 for the Rams (12-16, 4-11), who have lost seven of nine.

The Aztecs used their trademark tough defense to take a 41-26 lead at halftime, when Bradley had just three points. But the senior guard got hot right away in the second half, hitting a 3-pointer, a jumper, a layup and another 3-pointer that gave the Aztecs a 52-32 lead and forced the Rams to call time out.

Bradley's only points in the first half came in a 3-point play less than four minutes in. Lamont Butler also converted a 3-point play and Darrion Trammell hit a 3-pointer to help the Aztecs start to pull away.

But it was the Aztecs' defense that stood out. They forced a shotclock violation and a 10-second violation early on, and the Rams had 10 turnovers in the first half.

BIG PICTURE

<u>San Diego State:</u> The Aztecs have beaten the Rams 10 times in the last 12 games overall and 10 of the last 12 times at Viejas

Colorado State: The Rams were coming off a thrilling finish at Fresno State, when they outscored the Bulldogs 12-2 in the final 1:30 to win 60-57. The Aztecs scored only 45 points in beating the Bulldogs by two points three nights earlier.

Colorado State FG 3FG FT R F TP

Cartier	*	1-3	0-1	0-0	4	4	2	1	3	0	0	24
Tonje	*	7-12	1-3	3-4	3	2	18	_1_	_1_	1	0	27
Stevens	*	7-13	0-2	1-1	1	1	15	2	3	2	0	38
<u>Hebb</u>	*	0-4	0-1	2-2	2	1	2	1	1	0	0	15
Rivera	*	1-1	0-0	0-0	1	2	2	1	2	0	0	12
Jackson		3-4	0-0	1-2		3	7	0	2	1_	0	25
Moors		2-4	0-1	0-0	2	2	4	0	0	0	0	17
Lake		1-5	1-4	0-0	1	1	3	1	1	1	0	24
Palmer		2-4	1-2	0-0	3	2	5	1	0	0	1	19
Young		0-0	0-0	0-0	0	0	0	1	0	0	0	42
TEAM					2				3			
Totals		24-50	3-14	7-9	26	18	58	9	16	5	1	200
San Diego			3FG	FT	R	F	TP	Α	TO	S	В	MP
<u>Johnson</u>	*	0-4	0-2	1-2	6	1	1	1	0	0	0	24
Mensah	*	3-4	0-0	0-0	3	3	6	0	1	2	1	16
Butler	*	3-4	0-1	5-5	3	_1_	11_	5	2	3	0	24
Trammell	*	4-8	1-3	2-3	2	0	- 11	5	1	0	0	29
Bradley	*	5-9	2-5	1-1	2	0	13	1	1	0	1	24
LeDee		4-8	0-1	6-6	6	1	14	0	1	0	0	21
<u>Seiko</u>		0-3	0-2	0-0	2	1	0	0	1	0	0	20
Parrish		4-8	3-5	1-2	2	_1_	12	1_	0	2	0	19
Arop		3-4	0-0	3-4	2	0	9	0	0	1	1	15
Saunders		0-0	0-0	0-0	1	0	0	0	0	1	0	2
Barnett		0-1	0-1	0-0	0	0	0	0	0	0	0	2
Johnson Jr.		0-0	0-0	0-0	0	0	0	0	0	0	0	2
Broughton,		0-1	0-1	0-0	0	0	0	0	0	0	0	2
Broughton,	Tr.	0-0	0-0	0-0	0	0	0	0	0	0	0	2
TEAM					0				2			
Totals		26-54	6-21	19-23	29	8	77	13	9	9	3	200

Halftime: San Diego State 41, Colorado State 26. FG%: San Diego State 48.1, Colorado State 48.0. 3FG%: San Diego State 28.6, Colorado State 21.4. FT%: San Diego State 82.6, Colorado State 77.8. Officials: Jerry Pollard, Eric Curry, Scott Brown. Technicals: none.



GAME 28

No. 22 San Diego State 73 New Mexico 71

Feb. 25, 2023 | Albuquerque, N.M The Pit | Att.: 15.431

ALBUQUERQUE, N.M. — Lamont Butler's 3-pointer at the buzzer gave No. 22 San Diego State a 73-71 win over New Mexico on Saturday night.

After Jaelen House's steal and end-to-end run for a layup with 5.6 seconds left gave New Mexico a 71-70 lead, Butler unhurriedly brought the ball up court before dropping his shot, giving him 10 points for the Aztecs (23-5, 14-2 Mountain West).

"I got the ball with around 5 seconds to go," Butler said. "I got to half court and I fumbled it a little bit. As soon as I looked up, there were 2 seconds left and I knew I had to let it go. I'm just happy the shot went in."

It appeared Micah Parrish's 3-pointer with 23 seconds left that put San Diego State up 70-66 was going to be enough. But Jamal Mashburn Jr. was fouled on a 3-point attempt with 16.7 seconds remaining and he hit all three free throws - setting the stage for the wild closing sequence.

"I was calm," Butler said. "I knew Dutch (Aztecs coach Brian Dutcher) drew up the play for me, so I knew I had to make a play to win the game. So many hours I put in, I came out today and shot the shot and I'm glad it went in."

Dutcher said the play was actually designed for Butler to take the ball to the basket.

"Obviously, I didn't draw a play up for Lamont to come down and shoot a 3 with 6 seconds," he said. "I said we have six dribbles with 6 seconds. We tried to get him up the sidelines and get him to the rim, try to win it at the rim.

"But he came to the middle, I don't know if they sent him to the middle or he came there, but he had the poise to raise up and knock down a really hard 3-point shot."

Darrion Trammell scored 18 points to lead the Aztecs, while Matt Bradley added 11 as San Diego State won a sixth straight.

Mashburn finished with 20 for New Mexico (20-9, 7-9) and House had 15.

BIG PICTURE

While the Aztecs' vaunted defense was absent for the first 30 minutes of the game, it clamped down by holding New Mexico without a bucket for more than four minutes late in the second half as they climbed back from a 56-47 deficit. Before forcing seven straight misses, San Diego State was allowing the Lobos to score at almost a 55% clip.

				_	_		_		_	_	
San Diego St		3FG	FT	R	F_	TP	A_	<u>T0</u>	<u> </u>	В	MP
Johnson *	4-7	1-1	0-0	10	_1_	9	0	_1_	1	2	29
Mensah *	3-3	0-0	0-0	6	4	6	1	1	2	1	23
Butler *	4-11	2-4	0-0	4	2	10	2	3	1	0	20
Trammell *	6-15	4-9	2-4	2	_1_	18	3	2	2	0	32
Bradley *	5-15	1-4	0-0	5	0	-11	7	_1_	0	0	30
Arop	3-7	0-0	0-0	6	3	6	1	1	0	1	20
Seiko	1-4	0-2	0-0	2	1	2	1	1	0	0	19
Parrish	3-5	1-1	0-0	1	- 1	7	2	- 1	0	0	20
LeDee	2-3	0-1	0-0	0	5	4	0	0	0	1	9
TEAM				5				1			
Totals	31-70	9-22	2-4	41	18	73	17	12	6	5	200
New Mexico	FG	3FG	FT	R	F	TP	Α	TO	S	В	MP
Udeze *	4-8	0-0	3-4	10	- 1	- 11	2	0	0	1	37
Allick *	1-1	0-0	0-0	- 1	5	2	0	- 1	0	0	35
Mashburn Jr. *	2-11	1-3	3-3	2	4	8	0	0	2	0	34
House *	3-12	2-7	4-4	6	4	12	2	2	4	1	30
Johnson *	9-19	3-8	9-12	2	2	30	7	4	1	0	25
Jenkins	1-3	1-1	0-0	3	4	3	0	- 1	0	0	22
Seck	3-7	2-3	3-5	3	- 1	-11	- 1	3	0	0	18
Dent	0-0	0-0	1-2	4	- 1	- 1	0	0	0	0	10
TEAM				3				0			
Totals	24-54	7-15	16-22	30	13	71	13	10	5	1	200

Halftime: New Mexico 37, San Diego State 27. FG%: New Mexico 44.4, San Diego State 44.3. 3FG%: New Mexico 46.7, San Diego State 40.9. FT%: New Mexico 72.7, San Diego State 50.0. Officials: Mike Reed, Gregory Nixon, Glen Mayberry. Technicals: Johnson (San Diego State).

GAME 29

Boise State 66 No. 18 San Diego State 60

Feb. 28, 2023 | Boise, Idaho ExtraMile Arena | Att.: 12.208

BOISE, Idaho - Max Rice scored 26 points and reeled off 12 straight points in a 14-0 run to close out the game and Boise State beat No. 18 San Diego State 66-60 on Tuesday night.

The Broncos (23-7, 13-4 Mountain West Conference) avenged a 20-point loss to San Diego State on Feb. 3 and remained perfect at home in conference play. It was the Broncos' first win over a ranked team this season.

And Boise State coach Leon Rice couldn't have been prouder of his son's sterling performance in the Broncos' biggest win of the season thus far.

San Diego State (23-6, 14-3), which had already claimed a share of the conference crown with its buzzer-beating win over New Mexico on Saturday, failed to hold onto a late nine-point lead.

"We played pretty good for three quarters of the game, but with five minutes to go, Boise stepped their game up," San Diego State coach Brian Dutcher said. "Sometimes in basketball you don't get what you deserve, but tonight we got what we deserved. We didn't execute down the stretch. Part of that's on us, but part of that's on Boise State and its well-coached Leon Rice team that came away with a big win today."

With the Aztecs staked to a comfortable 60-52 lead with 4:48 remaining, Max Rice took over.

Playing in what could be his final home game on senior night, Rice hit a free throw before sinking a trio of 3-pointers to give Boise State a 62-60 lead, its first since the 17:01 mark of the second half.

Then on the Aztecs' next possession, Rice stole a pass at midcourt and drove in for a layup, sending the Boise State crowd into a frenzy.

Marcus Shaver Jr., who missed the first meeting between the two teams with a right ankle injury, hit two free throws to push the lead to six in the final minute.

San Diego State couldn't hit a shot over its final two possessions and the Broncos ran out the clock, resulting in the Boise State fans storming the court.

Tyson Degenhart scored 14 for Boise State, while Naje Smith

Matt Bradley paced San Diego State with 16 points, and Parrish chipped in 11.

San Diego State can still win the regular-season conference title outright with a victory against Mountain West cellar dwellers Wyoming on Saturday.

San Diego	Sta	te FG	3FG	FT	R	F	TP	Α	TO	S	В	MP
Johnson	*	2-3	0-1	0-0	2	3	4	0	0	1	1	17
Mensah	*	1-3	0-1	0-0	3	2	2	2	- 1	0	2	24
Butler	*	1-4	1-1	0-0	4	3	3	1	2	1	0	20
Trammell	*	2-9	1-6	2-3	0	1	7	2	2	1	0	29
Bradley	*	6-15	2-6	2-2	6	0	16	1	2	2	0	30
Seiko		1-1	1-1	0-0	_1_	0	3	0	0	0	0	18
<u>Parrish</u>		3-6	2-3	3-3	3	3	-11	1_	_1_	0	_1_	24
<u>Le Dee</u>		3-7	0-0	2-3	2	0	8	0	2	2	0	18
Arop		3-3	0-0	0-0	1	2	6	1	0	2	0	21
TEAM					2				2			
Totals		22-51	7-19	9-11	24	14	60	8	12	9	4	200
Boise Stat	e	FG	3FG	FT	R	F	TP	Α	TO	s	В	MP
Boise Stat	e	FG 6-9	3FG	FT 1-2	R 3	F	TP	A	TO	S	B	<u>MP</u> 39
Boise Stat Degenhart Smith										S		MP 39 28
Degenhart	*	6-9	1-3	1-2	3	0	14	1	3	1	0	39
Degenhart Smith	*	6-9 3-5	1-3 2-2	1-2 2-2	3	0	14 10	1 1	3	1	0	39 28
Degenhart Smith Milner	*	6-9 3-5 1-2	1-3 2-2 0-0	1-2 2-2 0-0	3 6 3	0 3 4	14 10 2	1 1 0	3 4 2	1 0	0 0 2	39 28 17
Degenhart Smith Milner Shaver Jr.	* * *	6-9 3-5 1-2 2-11	1-3 2-2 0-0 1-6	1-2 2-2 0-0 4-4	3 6 3 7	0 3 4 2	14 10 2 9	1 1 0 2	3 4 2	1 0	0 0 2 0	39 28 17 35
Degenhart Smith Milner Shaver Jr. Rice	* * *	6-9 3-5 1-2 2-11 9-16	1-3 2-2 0-0 1-6 5-8	1-2 2-2 0-0 4-4 3-4	3 6 3 7 3	0 3 4 2 2	14 10 2 9 26	1 1 0 2 0	3 4 2 2	1 1 0 0	0 0 2 0	39 28 17 35 34
Degenhart Smith Milner Shaver Jr. Rice Agbo	* * *	6-9 3-5 1-2 2-11 9-16 2-6	1-3 2-2 0-0 1-6 5-8 0-3	1-2 2-2 0-0 4-4 3-4 1-2	3 6 3 7 3 5	0 3 4 2 2	14 10 2 9 26 5	1 1 0 2 0	3 4 2 2	1 1 0 0 1	0 0 2 0 0	39 28 17 35 34 33
Degenhart Smith Milner Shaver Jr. Rice Agbo Whiting	* * *	6-9 3-5 1-2 2-11 9-16 2-6 0-3	1-3 2-2 0-0 1-6 5-8 0-3 0-0	1-2 2-2 0-0 4-4 3-4 1-2 0-0	3 6 3 7 3 5 4	0 3 4 2 2 1 0	14 10 2 9 26 5	1 0 2 0 0 3	3 4 2 2 1 0	1 1 0 0 1 2	0 0 2 0 0 0	39 28 17 35 34 33 14
Degenhart Smith Milner Shaver Jr. Rice Agbo Whiting Young	* * *	6-9 3-5 1-2 2-11 9-16 2-6 0-3 0-0	1-3 2-2 0-0 1-6 5-8 0-3 0-0	1-2 2-2 0-0 4-4 3-4 1-2 0-0	3 6 3 7 3 5 4 0	0 3 4 2 2 1 0	14 10 2 9 26 5 0	1 0 2 0 0 0 3	3 4 2 2 1 0 1	1 0 0 1 2 1	0 0 2 0 0 0	39 28 17 35 34 33 14 0+

Halftime: San Diego State 30, Boise State 27. FG%: Boise State 44.2, San Diego State 43.1.

3FG%: Boise State 40.9, San Diego State 36.8. FT%: San Diego State 81.8, Fresno State 78.6.

Officials: Tony Padilla, Nate Harris, Kevin Brill. Technicals: none.



GAME 30

No. 18 San Diego State 67 Wyoming 50

March 4, 2023 | San Diego, Calif. Viejas Arena | Att.: 12,414

SAN DIEGO - Jaedon LeDee scored 21 points and Adam Seiko 14 for the No. 18 San Diego State Aztecs, who celebrated the outright regular-season Mountain West Conference title with a 67-50 victory against Wyoming on Saturday night.

Matt Bradley added 11 points for the Aztecs (24-6, 15-3 MWC), who clinched the conference championship at halftime, thanks to Boise State's 86-73 loss at Utah State.

The Aztecs had earned a share of the title a week earlier with a buzzer-beating win at New Mexico, but missed taking it outright when they failed to hold a late nine-point lead and lost 66-60 at Boise State on Tuesday night.

But that gave a sellout crowd of 12,414 at Viejas Arena the chance to celebrate and watch the players cut down the nets on Senior Night. It's the third regular-season title in Brian Dutcher's six seasons as coach.

Dutcher did a "trust fall" from a ladder after cutting the final piece of net, falling backward into the arms of his players before heading to a locker room celebration.

SDSU heads to Las Vegas as the No. 1 seed in pursuit of its seventh MWC tournament title and an automatic berth in the NCAA Tournament.

The Aztecs have won nine regular-season MWC titles, eight of them outright. Both are records. Coupled with six tournament titles, SDSU has won a record 15 league championships overall. The next closest school is New Mexico with eight.

Jeremiah Oden scored 17 and Xavier DuSell had 16 for lastplace Wyoming (9-21, 4-14), which was coming off an impressive win against Nevada but couldn't keep pace with the Aztecs.

SDSU led by one point six minutes into the game before taking control with a 10-0 run. LeDee started it with a slam dunk, Darrion Trammell and Micah Parrish hit 3-pointers and Aguek Arop scored inside for a 19-8 lead.

The Aztecs pushed the lead to 34-15 before Wyoming scored the last seven points of the half.

SDSU had a season-high nine blocked shots, three by Arop. Bradley hit a step-back corner 3 with 1:57 left, his final shot at

home.

Wyoming		FG	3FG	FT	R	F	TP	Α	TO.	S	В	MP
Thompson	*	1-6	0-4	0-0	5	3	2	2	_1_	0	_1_	22
0den	*	7-15	2-5	1-2	2	2	17	1	4	1	1	32
Wenzel	*	2-6	2-5	0-0	4	4	6	2	1	2	0	30
Maldonado	*	1-11	0-2	1-3	5	0	3	2	_1_	1	0	39
DuSell	*	5-9	4-5	2-2	3	0	16	2	_1_	_1_	0	37
Foster		1-3	0-0	0-0	2	_1_	2	3	_1_	0	0	28
Powell		1-23	0-0	2-2	2	4	4	1	0	1	0	11
Barnhart		0-0	0-0	0-0	0	0	0	0	0	0	0	1
Roberson		0-0	0-0	0-0	0	0	0	0	_1_	0	0	1
TEAM					5				0			
Totals		18-53	8-21	6-9	28	14	50	13	10	6	2	200
San Diego	Sto	ıte FG	3FG	FT	R	F	TP	Α	TO	S	В	MP
Johnson	*	2-6	0-1	0-0	6	2	4	0	1	0	0	26
Mensah	*	0-2	0-0	4-4	3	1	4	_1_	2	0	_1_	20
Arop	*	2-7	0-0	0-0	5	0	4	0	0	_1_	3	12
Seiko	*	5-7	4-5	0-0	1	1	14	2	0	2	0	21
Bradley	*	3-7	1-2	4-5	1	1	- 11	1	1	0	1	25
Parrish		2-6	2-4	0-0	6	2	6	2	_1_	1	2	25
Butler		0-3	0-2	0-0	3	3	0	6	2	2	0	22
Trammell		1-6	1-3	0-0	2	2	3	2	2	0	0	21
LeDee		8-9	0-0	5-6	8	_1_	21	1	0	0	2	24
Barnett		0-1	0-0	0-0	0	0	0	0	0	0	0	1
Johnson Jr.		0-0	0-0	0-0	0	0	0	0	0	0	0	1
Alger		0-0	0-0	0-0	0	0	0	0	0	0	0	1
Ty. Broughto	n	0-0	0-0	0-0	0	0	0	0	0	0	0	1
Tr. Broughto	n	0-0	0-0	0-0	0	0	0	0	0	0	0	1
TEAM					5				0			
Totals		23-54	8-17	13-15	40	13	67	15	9	6	9	200

Halftime: San Diego State 34, Wyoming 22. FG%: San Diego State 42.6, Wyoming 34.0. 3FG%: San Diego State 47.1, Wyoming 38.1. FT%: San Diego State 86.7, Wyoming 66.7. Officials: David Hall, Mike Littlewood, Tommy Nunez. Technicals: none.



GAME 31 [1] San Diego State 64 [8] Colorado State 61

March 9, 2023 | Las Vegas, Nev. Thomas & Mack Center | Att.: 8,717

LAS VEGAS - Lamont Butler scored 16 points and No. 20 San Diego State held on to beat Colorado State 64-61 in the Mountain West Conference Tournament avarterfinals on Thursday.

The top-seeded Aztecs (25-6) never led by more than five points in the second half, and Isaiah Stevens' 3-pointer gave the eighth-seeded Rams (15-18) a 59-58 lead with 1:42 left. Jordan LeDee and Matt Bradley each hit two free throws to give San Diego State a 62-59 lead with 16 seconds remaining.

Stevens made a layup to pull Colorado State back within 62-61, but Nathan Mensah sealed the game with a free throw and a block at the basket to send the Aztecs into the semifinals, where they will play fifth-seeded San Jose State on Friday.

San Diego State beat Colorado State for the third time this season. The Aztecs won at Fort Collins 82-76 in overtime and then blew out the Rams 77-58 in San Diego.

Stevens, the Rams' leading scorer at 18 points per game, scored 16 points on 5-of-20 shooting Thursday.

Bradley had 13 points for the Aztecs. LaDee added 10 points and eight rebounds.

John Tonje led Colorado State with 17 points. Patrick Cartier added 12 and Jalen Lake had 10.

Colorado State jumped out to an 8-0 lead and maintained its advantage until Bradley tied it at 20-20 on a 3-pointer with 7:24 left in the first half. It was the first basket of the game for Bradley, a first-team all-conference selection.

San Diego State took its first lead on a three-point-play by Butler that made it 25-24 and the Aztecs edged ahead 27-25 by halftime.

BIG PICTURE

The Aztecs will be going to the NCAA Tournament regardless of their performance the rest of the way in the conference tourney. But another win or two in Las Vegas could help San Diego State earn a higher NCAA seed.

San Diego State FG <u>Johnson</u> 0-1 0-0 Mensah 1-2 0-0 2-4 Butler 0-3 0-1 Bradley 1-1 4-4 1-4 <u>Seiko</u> **Parrish** LeDee 0-0 Arop 21-55 5-19 17-24 42 13 Totals 64 12 FG 3FG Colorado State 4-4 Stevens 2-7 4-4 Lake 0-0 Rivera Moors 0-0 0-0 Jackson 0-0 0-0 **Palmer** 0-0 Young Hebb 0-0 0-0 TEAM 22-57 5-17 12-14 32 18 10 8

Halltime: San Diego State 27, CSU 25. FG%: CSU 38.6, San Diego State 38.2. 3FG%: CSU 29.4, San Diego State 26.3 FT%: CSU 85.7, San Diego State 70.8. Officials: Tommy Nunez Jr., Nate Harris, Deron White. Technicals: none.



GAME 32 [1] San Diego State 64

[5] San Jose State 49

March 10, 2023 | Las Vegas, Nev. Thomas & Mack Center | Att.: 8.804

LAS VEGAS - Keshad Johnson and Darrion Trammell each scored 15 points and No. 20 San Diego State beat San Jose State 64-49 in the Mountain West Conference Tournament semifinals on Friday night.

The top-seeded Aztecs (26-6) advanced to the championship game for the sixth consecutive year. They will face the winner of the late semifinal between Utah State and Boise State.

The Aztecs shot 40.7% from the floor, hitting 22 of 54, including 6 of 16 from 3-point range.

Trammell bounced back after missing all five of his shots in Thursday's quarterfinal win over Colorado State.

"My teammates and my coaches, they've been telling me just keep shooting, just keep going, keep going," Trammell said. "They put the ultimate trust in me, so I appreciate that from them."

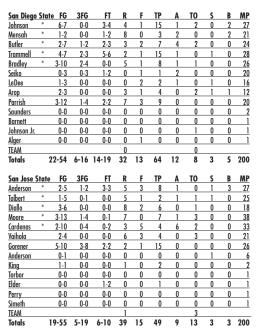
Tibet Gorener scored 15 points for San Jose State (20-13).

The Aztecs held the Spartans to 19 of 55 shooting (34.5%), including 5 of 19 from 3-point range (26.3%). It was San Jose State's fourth-worst shooting performance of the season.

In two meetings this season, San Diego State held the Spartans to an average of 50 points on 34.6% shooting.

"San Diego State is elite defensively," San Jose State coach Tim Miles said. "We just weren't at our best but they're a big reason for that. They're strong all across the board. Then they're together. They really work hard together. They're connected defensively especially."

After briefly falling behind by one early in the game, the Aztecs erupted for an 18-4 run to take a 25-12 lead with 2:59 left in the first half and weren't threatened from there.



Halftime: San Diego State 30, San Jose State 20. FG%: San Diego State 40.7, SJSU 34.5. 3FG%: San Diego State 37.5, SJSU 26.3. FT%: San Diego State 73.7, SJSU 60 Officials: Verne Harris, Mike Reed, Larry Spaulding. Technicals: Johnson (San Diego State).



GAME 33

[1] San Diego State 62 [3] Utah State 57

March 11, 2023 | Las Vegas, Nev. Thomas & Mack Center | Att.: 8,791

LAS VEGAS — Matt Bradley scored 16 points and Jaedon LeDee added 13 to lead No. 20 San Diego State to a 62-57 victory over Utah State in Saturday's Mountain West Tournament championship game.

The Aztecs (27-6) claimed their seventh tournament title, and second in three years. This also was their conference-record 15th appearance in the title game.

San Diego State clinched the conference's bid to the NCAA Tournament, though it was never in doubt the Aztecs would be selected. What kind of seed San Diego State receives remains to be seen.

Utah State (26-8) also figures to be headed to the tournament when the selections are announced Sunday.

This was the fourth time in the last five years the teams have played each other in the Mountain West championship game. Utah State won the 2019 and 2020 title games, and San Diego State went home with the 2021 trophy. Boise State temporarily ended the monopoly last season by beating the Aztecs 53-52.

Neither team shot well Saturday, with San Diego State making 33.3% of its shots compared to 37.1% for the Aggies.

No San Diego State players reached double-figure scoring other than Ledee and Mitchell. For Utah State, Steven Ashworth scored 13 points and Trevin Dorius 12.

The Aggies were hot early, however, going on a 12-2 run in the first half to take a 26-15 lead with 6:57 left, but then went cold. They failed to make another field goal until 1:43 into the second half, but somehow didn't fall behind during that stretch.

But the Aztecs got close, and eventually went back and forth with Utah State in the second half. San Diego State nearly put away the game by going up 53-46 with 3:03 left, but the Aggies got back to within three points with 48 seconds remaining and two points with 30.3 seconds to go.

San Diego State closed out the game at the free throw line by making 9 of 10 free throws in the final 43 seconds.

San Diego	Stat	e FG	3FG	FT	R	F	TP	Α	TO	S	В	MP
Johnson	*	2-7	0-0	0-0	3	0	4	0	- 1	1	0	26
Mensah	*	0-2	0-0	1-2	8	2	1	- 1	0	0	2	16
Butler	*	2-3	0-1	0-0	4	4	4	3	2	1	0	29
Trammell	*	2-7	0-3	0-0	1	4	4	1	0	0	0	20
Bradley	*	6-14	1-4	3-4	2	0	16	0	1	1	0	26
LeDee		4-8	0-0	5-7	10	0	13	1	1	0	0	19
Arop		2-8	0-0	4-5	8	0	8	1	0	1	2	20
Seiko		1-5	1-4	4-4	2	1	7	0	1	0	0	19
Parrish		1-9	0-7	3-4	4	2	5	1	1	0	0	23
TEAM					3				1			
Totals	2	20-63	2-10	20-26	45	13	62	8	8	4	4	200
Utah State		FG	3FG	FT	R	F	TP	Α	TO	S	В	MP
Utah State Funk	*	FG 2-9	3FG	FT 0-0	R 7	F 2	TP 5	A	TO	S	B	MP 39
Funk	*	2-9	1-8	0-0	7	2	5	3	1	0	3	39
Funk Dorius	*	2-9 6-11	1-8 0-1	0-0	7	2	5 12	3	1	0	3	39 20
Funk Dorius Bairstow	* *	2-9 6-11 2-7	1-8 0-1 0-2	0-0 0-0 3-6	7 7 5	2 3 4	5 12 7	3 1 3	1 0 1	0 0	3 1 0	39 20 33
Funk Dorius Bairstow Ashworth	* * *	2-9 6-11 2-7 5-13	1-8 0-1 0-2 2-7	0-0 0-0 3-6 1-1	7 7 5	2 3 4 5	5 12 7 13	3 1 3	1 0 1 2	0 0 0 0	3 1 0	39 20 33 30
Funk Dorius Bairstow Ashworth Shulga	* * *	2-9 6-11 2-7 5-13 2-12	1-8 0-1 0-2 2-7 0-5	0-0 0-0 3-6 1-1 0-0	7 7 5 1 6	2 3 4 5	5 12 7 13 4	3 1 3 1 3	1 0 1 2	0 0 0 2	3 1 0 0	39 20 33 30 36
Funk Dorius Bairstow Ashworth Shulga Akin	* * *	2-9 6-11 2-7 5-13 2-12 3-4	1-8 0-1 0-2 2-7 0-5 0-0	0-0 0-0 3-6 1-1 0-0	7 7 5 1 6	2 3 4 5 0 5	5 12 7 13 4 7	3 1 3 1 3	1 0 1 2 1 2	0 0 0 2 1	3 1 0 0 0	39 20 33 30 36 19
Funk Dorius Bairstow Ashworth Shulga Akin Eytle-Rock	* * *	2-9 6-11 2-7 5-13 2-12 3-4 2-4	1-8 0-1 0-2 2-7 0-5 0-0 0-0	0-0 0-0 3-6 1-1 0-0 1-4 2-3	7 7 5 1 6 8	2 3 4 5 0 5	5 12 7 13 4 7 6	3 1 3 1 3 1	1 0 1 2 1 2	0 0 0 2 1 1	3 1 0 0 0 0	39 20 33 30 36 19 16
Funk Dorius Bairstow Ashworth Shulga Akin Eytle-Rock Hamoda	* * *	2-9 6-11 2-7 5-13 2-12 3-4 2-4 1-2	1-8 0-1 0-2 2-7 0-5 0-0 0-0	0-0 0-0 3-6 1-1 0-0 1-4 2-3 0-0	7 7 5 1 6 8 3	2 3 4 5 0 5 2	5 12 7 13 4 7 6	3 1 3 1 3 1 1	1 0 1 2 1 2 1 0	0 0 0 2 1 1 0	3 1 0 0 0 0 0	39 20 33 30 36 19 16 6

Halftime: Utoh State 29, San Diego 28 FG%: Utoh State 37.1, San Diego State 31.7.
3FG%: Utoh State 16.7, San Diego State 10.5. FT%: San Diego State 76.9, Utoh State 50
Officials: Dave Hall, Michael Irving, Larry Spaulding. Technicals: none.



GAME 34 [5] San Diego State 63 [12] Charleston 57

March 16, 2023 | Orlando, Fla. Amway Center | Att.: 16, 650

ORLANDO, Fla. — Matt Bradley scored 17 points, including two free throws in the final minute, and No. 5 seed San Diego State held on to beat 12th-seeded College of Charleston 63-57 in the first round of the NCAA Tournament on Thursday.

The victory was a measure of redemption for Bradley, whose turnover in the waning seconds of overtime last year cost the Aztecs in a three-point loss to Creigton.

The senior provided pivotal plays down the stretch in this one, helping the Aztecs (28-6) win their first game in the Big Dance since 2015. They ended a four-game losing streak in the tournament and snapped an 11-game skid for the Mountain West Conference.

The Cougars (31-4) lost for the first time in six weeks and have not won an NCAA tournament game since 1997.

San Diego State advanced to face 13th-seeded Furman in the South Region at the Amway Center on Saturday. The Paladins used a late steal and 3-pointer to stun No. 4 seed Virginia four years to the day since the Cavaliers became the first and only No. 1 seed to lose in the opening round.

Charleston looked to provide another upset in Orlando, but coach Pat Kelsey's scrappy team simply couldn't do enough down the stretch.

San Diego State did.

Bradley scored on a driving layup coming out of a timeout with 2:37 to play, breaking a tie and ending a nearly 3-minute scoring drought for the Aztecs. Micah Parrish followed with a huge 3-pointer, giving them a little breathing room in the final minutes.

Charleston looked like it might be able to rally, but Jaylon Scott was called for a foul as Bradley shot a 3. He hit two of three from the charity stripe to essentially seal it.

Ante Brzovic led Charleston with 12 points and eight rebounds. Ryan Larson added 11 points, and seventh-year senior Dalton Bolon finished his college career with 10 points.

Bradley, one of four senior starters for San Diego State, chipped in seven rebounds and four assists.

BIG PICTURE

The Aztecs salvaged what looked to be another rough start for the Mountain West. Nevada lost in a play-in game Wednesday night to extend the league's losing skid to double digits, and Utah State made it 11 straight with a loss to Missouri early Thursday. But the conference champs stepped up and got the league back in the win column.

Charleston		FG	3FG	FT	R	F	TP	Α	TO	s	В	MP
Brzovic	*	5-13	0-4	2-2	8	2	12	1	2	2	1	30
Smith	*	1-7	1-6	4-4	0	1	7	0	0	1	0	25
Bolon	*	3-11	2-5	2-2	4	2	10	1	2	0	0	20
Larson	*	4-12	1-6	2-2	3	3	11	1	1	1	0	29
Scott	*	3-6	0-1	3-5	7	3	9	4	0	1	0	31
Robinson III		0-4	0-1	0-0	0	0	0	1	1	1	0	14
Burnham		0-1	0-0	3-4	4	3	3	0	2	1	0	18
Faye		1-1	0-0	0-0	2	3	2	_1_	_1_	0	_1_	10
Horton		1-1	1-1	0-0	3	_1_	3	0	1	2	0	22
TEAM					3				0			
Totals		18-56	5-24	16-19	34	18	57	9	10	9	2	200
San Diego	Sta	te FG	3FG	FT	R	F	TP	Α	TO	s	В	MP
San Diego Johnson	Sta *	te FG 3-7	3FG 0-1	FT 2-2	R 2	<u>F</u>	<u>TP</u>	A	TO	S	<u>В</u>	<u>MP</u> 19
						_						
Johnson	*	3-7	0-1	2-2	2	1	8	0		0	1	19
Johnson Mensah	*	3-7 1-2	0-1 0-0	2-2 0-2	2 4	1	8 2	0	1	0	1 2	19 14
Johnson Mensah Butler	*	3-7 1-2 3-5	0-1 0-0 1-3	2-2 0-2 0-0	2 4 2	3 4	8 2 7	0 0 5	1 1 3	0 0 0	2	19 14 30
Johnson Mensah Butler Trammell	* * *	3-7 1-2 3-5 1-7	0-1 0-0 1-3 1-6	2-2 0-2 0-0 2-5	2 4 2 4	1 3 4 3	8 2 7 5	0 0 5	1 1 3 3	0 0 0 0	1 2 0 0	19 14 30 23
Johnson Mensah Butler Trammell Bradley	* * *	3-7 1-2 3-5 1-7 7-15	0-1 0-0 1-3 1-6 1-4	2-2 0-2 0-0 2-5 2-3	2 4 2 4 7	1 3 4 3	8 2 7 5 17	0 0 5 1 4	1 1 3 3	0 0 0 0	1 2 0 0	19 14 30 23 28
Johnson Mensah Butler Trammell Bradley Seiko	* * *	3-7 1-2 3-5 1-7 7-15 0-1	0-1 0-0 1-3 1-6 1-4 0-0	2-2 0-2 0-0 2-5 2-3 1-2	2 4 2 4 7 0	1 3 4 3 1	8 2 7 5 17	0 0 5 1 4	1 1 3 3 1 0	0 0 0 0 0	1 2 0 0 1	19 14 30 23 28 15
Johnson Mensah Butler Trammell Bradley Seiko Parrish	* * *	3-7 1-2 3-5 1-7 7-15 0-1 2-5	0-1 0-0 1-3 1-6 1-4 0-0 1-2	2-2 0-2 0-0 2-5 2-3 1-2 2-2	2 4 2 4 7 0 5	1 3 4 3 1 1	8 2 7 5 17 1	0 0 5 1 4 1	1 3 3 1 0	0 0 0 0 0 0	1 2 0 0 1	19 14 30 23 28 15
Johnson Mensah Butler Trammell Bradley Seiko Parrish LeDee	* * *	3-7 1-2 3-5 1-7 7-15 0-1 2-5 3-6	0-1 0-0 1-3 1-6 1-4 0-0 1-2 0-0	2-2 0-2 0-0 2-5 2-3 1-2 2-2	2 4 2 4 7 0 5	1 3 4 3 1 1	8 2 7 5 17 1 7	0 0 5 1 4 1 0	1 1 3 3 1 0	0 0 0 0 0 0	1 2 0 0 1 0 1 2	19 14 30 23 28 15 24 25

Halftime: San Diego State 32, Charleston 29. FG%: San Diego State 42.9, Charleston 32.1. 3FG%: San Diego State 25.0, Charleston 20.8. FT%: Charleston 84.2, San Diego State 61.1. Officials: Kipp Kessinger, AJ Desai, Todd Austin. Technicals: none.



GAME 35

[5] San Diego State 75 [13] Furman 52

March 18, 2023 | Orlando, Fla. Amway Center | Att.: 17,298

ORLANDO, Fla. -- San Diego State had little trouble ending the run of March Madness darling Furman, getting 16 points from Micah Parrish to pace a balanced scoring attack and pulling away for a 75-52 win on Saturday in the second round of the NCAA Tournament

Darrion Trammell had 13 points, Lamont Butler added 12 and leading scorer Matt Bradley finished with 10 for San Diego State (29-6), which is heading to its first Sweet 16 since 2004.

The fifth-seeded Aztecs have won 11 of their past 13 games and will play top overall seed Alabama next week in the South Region semifinals in Louisville, Kentucky.

San Diego State is the first Mountain West Conference team to reach the Sweet 16 since Nevada in 2018. It'll be the third regional semifinal appearance for the Aztecs and the seventh for the Mountain West overall.

Two days after shrugging off cold shooting and overcoming a 12-point, second-half deficit to shock No. 4 seed Virginia 68-67 on JP Pegues' bracket-busting 3-pointer, Furman was outmuscled and gradually worn down by the much more physical Aztecs.

San Diego State led 39-25 at the half, getting 14 points off the bench from Parrish and limiting Furman to one field goal over the final 11 minutes leading into the break.

The Aztecs took control during a 15-0 run that turned a twopoint deficit into a 30-17 lead. Furman missed seven straight shots and turned the ball over four times during a 9:56 field goal drought that dumped the Paladins into the big halftime hole.

Southern Conference player and the year Jalen Slawson picked up his fourth foul with 16:27 remaining and fouled out shortly after returning midway through the second half. The super senior stomped the floor in frustration, drawing a technical foul that gave San Diego State a pair of free throws that put the Aztecs up 60-37.

Mike Bothwell led the 13th-seeded Paladins (28-8) with 15 points. Alex Williams had 11 and Pegues finished with 11 as Furman shot 32%, including 6 of 26 from 3-point range.

BIG PICTURE:

The Aztecs are 0-2 in Sweet 16 games. Dutcher feels this team is capable of going further.

rurman		ru	3ru	FI	K		ır	A	10		D	INIP
Hein	*	1-4	0-1	1-2	3	1	3	1	1	1	0	23
Slawson	*	2-5	1-2	3-3	2	6	8	- 1	4	0	1	20
Pegues	*	3-15	2-8	2-2	0	0	10	0	2	0	0	34
Bothwell	*	4-9	1-4	6-9	2	0	15	0	1	1	0	38
Foster	*	1-6	1-6	2-2	4	3	5	4	0	0	1	30
Williams		5-7	1-2	0-0	1	1	11	0	1	1	0	20
Hughey		0-1	0-1	0-0	2	2	0	0	0	0	0	12
VanderWal		0-1	0-0	0-0	2	3	0	0	0	0	_1_	16
Whitt		0-2	0-2	0-0	1	1	0	1	0	0	0	7
Lister		0-0	0-0	0-0	0	0	0	0	0	0	0	~1
TEAM					7				0			
Totals		16-50	6-26	14-18	24	17	52	7	9	3	3	200
San Diego	Sto	ate FG	3FG	FT	R	F	TP	Α	TO	S	В	MP
Johnson	*	3-3	0-0	1-3	3	2	7	2	1	0	0	17
Mensah	*	3-3	0-0	0-0	9	2	6	1	0	0	2	23
Butler	*	5-10	0-3	2-2	6	3	12	6	2	2	0	26
Trammell	*	4-9	3-6	2-2	2	3	13	2	1	1	0	25
Bradley	*	3-10	0-3	4-5	3	2	10	2	1	1	-1	28
Seiko		1-3	0-2	0-0	1	0	2	0	0	0	0	16
Parrish		6-11	2-5	2-2	6	3	16	0	4	0	1	21
LeDee		1-4	0-0	0-0	4	2	2	2	0	1	0	17
Arop		2-4	0-0	0-0	3	- 1	4	2	0	0	2	20
Barnett		1-1	1-1	0-0	0	0	3	0	0	0	0	2
Johnson Jr.		0-0	0-0	0-0	0	0	0	0	0	0	0	2
Alger		0-0	0-0	0-0	0	0	0	0	0	0	0	2
Saunders		0-0	0-0	0-0	0	0	0	0	1	0	0	2
TEAM					4				0			
Totals		20.58	6-20	11-14	41	12	75	17	10	- 5	6	200

Halftime: San Diego State 39, Furman 25. FG%: San Diego State 50.0, Furman 32.0. 3FG%: San Diego State 30.0, Furman 23.1. FT%: San Diego State 78.6, Furman 77.8. Officials: Patrick Adams, Michael Reed, Anthony Chiazza. Technicals: Slawson (Furman).



GAME 36

[5] San Diego State 71 [1] Alabama 64

March 24, 2023 | Louisville, Ky. KFC Yum! Center | Att.:

LOUISVILLE, Ky. - San Diego State coach Brian Dutcher has insisted throughout the NCAA Tournament that if his team plays to its strengths, it doesn't matter what the opposition does.

The Aztecs certainly played the way they wanted to against the top overall seed in March Madness.

Darrion Trammell and San Diego State used a dominant defensive performance to knock Alabama out of the tournament, bottling up All-America freshman Brandon Miller in a 71-64 victory in the Sweet 16.

Trammell scored 21 points while Miller, whose outstanding season was marred by off-the-court complications, was held to nine points on 3-of-19 shooting and had six turnovers.

The fifth-seeded Aztecs (30-6) will face either Creighton or Princeton on Sunday in the West Region final as they seek their first Final Four in program history. Roughly 30 minutes later, the tournament's final remaining No. 1 seed, Houston, lost 89-75 to Miami, leaving March Madness without a single top seed among its final eight teams for the first time since seeding began in 1979. The other top seeds, Purdue and Kansas, lost during the tournament's opening weekend.

San Diego State trailed 48-39 midway through the second half before going on a 12-0 run and controlling the game from there.

The Aztecs finished with eight blocked shots - five by Nathan Mensah - and forced 14 turnovers.

Trammell scored the first eight points of SDSU's big run. He made a 3-pointer, stole the ball from Miller and converted a layup, and then buried another 3.

Mark Sears had 16 points and Jahvon Quinerly and Charles Bediako scored 10 each for Alabama, which shot 32% overall and a miserable 3 of 27 (11.1%) from 3-point range. The Crimson Tide fell short of the second Elite Eight berth in school history.

San Diego State's players knew they had to impose their will on Alabama's deep and gifted roster.

Sears' layup got Alabama within 66-64 with 46 seconds remaining, but Matt Bradley made two free throws and Micah Parrish followed by making three of four attempts, including two with 17 seconds left.

After the final buzzer sounded, Aztecs players and coaches rushed the court and hugged each other in a joyous celebration.

Jaedon LeDee finished with 12 points for the Aztecs.

San Diego	Ste	ate FG	3FG	FT	R	F	TP	Α	TO	S	В	MP
Johnson	*	3-11	0-0	2-2	6	0	8	0	2	1	1	26
Mensah	*	1-3	0-0	2-6	8	- 1	4	- 1	- 1	1	5	22
Butler	*	1-7	0-2	2-4	4	4	4	4	0	3	1	22
Trammell	*	9-16	3-5	0-0	5	1	21	0	1	2	0	30
Bradley	*	2-9	0-2	2-2	1	4	6	0	1	1	0	19
Seiko		3-4	1-2	0-0	1	0	7	1	2	0	0	21
Parrish		2-8	2-6	3-4	8	3	9	3	- 1	0	0	28
LeDee		5-9	0-0	2-4	6	0	12	0	1	0	1	18
Arop		0-2	0-0	0-0	3	5	0	1	2	1	0	14
TEAM					6				1			
Totals		26-69	6-17	13-22	48	19	71	10	12	9	8	200
Alabama		FG	3FG	FT	R	F	TP	Α	TO	S	В	MP
Clowney	*											
Clowiley	*	1-6	0-3	1-1	8	5	3	0	0	2	0	28
Miller	*	1-6 3-19	0-3 1-10	1-1 2-2	8 11	5 2	3 9	3	0 6	2 1	0 1	28 30
Miller	*	3-19	1-10	2-2	11	2	9	3	6	ī	1	30
Miller Bediako	*	3-19 5-7	1-10 0-0	2-2 0-0	11 7	2	9 10	3	6	1 0	1	30 25
Miller Bediako Sears	*	3-19 5-7 4-11	1-10 0-0 0-5	2-2 0-0 8-9	11 7 10	1 3	9 10 16	3 0 2	6 1 2	0	0	30 25 32
Miller Bediako Sears Quinerly	*	3-19 5-7 4-11 4-13	1-10 0-0 0-5 1-3	2-2 0-0 8-9 1-3	11 7 10 3	2 1 3 2	9 10 16 10	3 0 2 3	6 1 2 3	1 0 1 0	1 0 0	30 25 32 33
Miller Bediako Sears Quinerly Gurley	*	3-19 5-7 4-11 4-13 3-3	1-10 0-0 0-5 1-3 0-0	2-2 0-0 8-9 1-3 0-0	11 7 10 3	2 1 3 2 1	9 10 16 10 6	3 0 2 3	6 1 2 3	1 0 1 0	1 0 0 0 3	30 25 32 33 16
Miller Bediako Sears Quinerly Gurley Burnett	*	3-19 5-7 4-11 4-13 3-3 0-2	1-10 0-0 0-5 1-3 0-0 0-1	2-2 0-0 8-9 1-3 0-0 0-0	11 7 10 3 2 2	2 1 3 2 1	9 10 16 10 6 0	3 0 2 3 1 0	6 1 2 3 1 0	1 0 1 0 0	1 0 0 0 3	30 25 32 33 16 7
Miller Bediako Sears Quinerly Gurley Burnett Griffen	*	3-19 5-7 4-11 4-13 3-3 0-2 1-7	1-10 0-0 0-5 1-3 0-0 0-1 1-5	2-2 0-0 8-9 1-3 0-0 0-0	11 7 10 3 2 2 2	2 1 3 2 1 1 3	9 10 16 10 6 0 3	3 0 2 3 1 0	6 1 2 3 1 0	1 0 1 0 0	1 0 0 0 3 0	30 25 32 33 16 7 14
Miller Bediako Sears Quinerly Gurley Burnett Griffen Pringle	*	3-19 5-7 4-11 4-13 3-3 0-2 1-7 2-2	1-10 0-0 0-5 1-3 0-0 0-1 1-5	2-2 0-0 8-9 1-3 0-0 0-0 0-0	11 7 10 3 2 2 2 3 4	2 1 3 2 1 1 3 3	9 10 16 10 6 0 3	3 0 2 3 1 0 0	6 1 2 3 1 0	1 0 1 0 0 0	1 0 0 0 3 0	30 25 32 33 16 7 14 9
Miller Bediako Sears Quinerly Gurley Burnett Griffen Pringle Bradley	*	3-19 5-7 4-11 4-13 3-3 0-2 1-7 2-2	1-10 0-0 0-5 1-3 0-0 0-1 1-5	2-2 0-0 8-9 1-3 0-0 0-0 0-0 1-3 2-2	11 7 10 3 2 2 2 3 4	2 1 3 2 1 1 3 3	9 10 16 10 6 0 3	3 0 2 3 1 0 0	6 1 2 3 1 0 0	1 0 1 0 0 0	1 0 0 0 3 0	30 25 32 33 16 7 14 9

Halftime: San Diego State 28, Alabama 23. FG%: San Diego State 37.7, Alabama 32.4. 3FG%: San Diego State 35.3, Alabama 11.1. FT%: Alabama 75.0, San Diego State 59.1 Officials: Tony Padilla, Don Daily, Marques Pettigrew. Technicals: Bench (SDSU).

SDSU NCAA Division I Tournament Records

Most Points

83, vs. Indiana, March 16, 2006

Most Field Goals

35, vs. UNLV, March 14, 1975

Most Field Goals Attempted

73, vs. UCLA, March 13, 1976

Highest FG Percentage

56.4, vs. Indiana, March 16, 2006

Most Three-Point FG

11, vs. Syracuse, March 19, 2021

Most Three-Point FGA

40, vs. Syracuse, March 19, 2021

Highest Three-Point FG Pct.

55.6, vs. Indiana, March 16, 2006

Most Free Throws

21, vs. Houston, March 15, 2018; vs. New Mexico State, March 20, 2014

Most Free Throws Att.

35, vs. Houston, March 15, 2018

Highest Free-Throw Pct.

100.0, vs. Temple, March 19, 2011

Total Rebounds

53, vs. UNLV, March 14, 1975

Assists

21, vs. UNLV, March 14, 1985

Blocked Shots

9, vs. New Mexico State, March 20, 2014

15 Division I NCAA Appearances (9-14)

					SDSU	Opp.	Opp.			
Year	Date	Region	Round	Site	Seed	Seed	NR	Opponent	Result	Score
1975	March 14	West	First	Tempe, Ariz. (Univ. Activity Center)			17	UNLV	L	80-90
1976	March 13	West	First	Eugene, Ore. (McArthur Court)			6	UCLA	L	64-74
1985	March 14	West	First	Salt Lake City, Utah (Special Events Center)		4	9	UNLV	L	80-85
2002	March 15	Midwest	First	Chicago, Ill. (United Center)	13	4	13	Illinois	L	64-93
2006	March 16	Oakland	First	Salt Lake City, Utah (Huntsman Center)	11	6		Indiana	L	83-87
2010	March 18	Midwest	First	Providence, R.I. (Dunkin' Donuts Center)	- 11	6	15/14	Tennessee	L	59-62
2011	March 17	West	Second	Tucson, Ariz. (McKale Center)	2	15		No. Colorado	W	68-50
	March 19	West	Third	Tucson, Ariz. (McKale Center)	2	7		Temple	2ot-W	71-64
	March 24	West	Sweet 16	Anaheim, Calif. (Honda Center)	2	3	9/8	Connecticut	L	67-74
2012	March 16	Midwest	Second	Columbus, Ohio (Nationwide Arena)	6	11		N.C. State	L	65-79
2013	March 22	South	Second	Philadelphia, Pa. (Wells Fargo Center)	7	10		Oklahoma	W	70-55
	March 24	South	Third	Philadelphia, Pa. (Wells Fargo Center)	7	15		Fla. Gulf Coast	L	71-81
2014	March 20	West	Second	Spokane, Wash. (Spokane Veterans Memorial Arena)	4	13		N.M. State	ot-W	73-69
	March 22	West	Third	Spokane, Wash. (Spokane Veterans Memorial Arena)	4	12		N.D. State	W	63-44
	March 27	West	Sweet 16	Anaheim, Calif. (Honda Center)	4	1_	4/5	Arizona	L	64-70
2015	March 20	South	Second	Charlotte, N.C. (Time Warner Cable Arena)	8	9		St. John's	W	76-64
	March 22	South	Third	Charlotte, N.C. (Time Warner Cable Arena)	8	1	4/5	Duke	L	49-68
2018	March 15	West	First	Wichita, Kan. (INTRUST Bank Arena)	11	6	21/19	Houston	L	65-67
2021	March 19	Midwest	First	Indianapolis, Ind. (Hinkle Fieldhouse)	6	- 11		Syracuse	L	62-78
2022	March 17	Midwest	First	Fort Worth, Texas (Dickies Arena)	8	9		Creighton	ot-L	69-72
2023	March 16	South	First	Orlando, Fla. (Amway Center)	5	12		Charleston	W	63-57
	March 18	South	Second	Orlando, Fla. (Amway Center)	5	13		Furman	W	75-52
	March 24	South	Sweet 16	Louisville, Ky. (KFC Yum! Center)	5	1_	1/2	Alabama	W	71-64

Six Division I Postseason NIT Appearances (8-6)

Year	Date	Round	Site	Opponent	Result	Score
1982	March 12	First	San Diego, Calif. (Sports Arena)	UC Irvine	L	69-70
2003	March 19	First	San Diego, Calif. (Cox Arena)	UC Santa Barbara	ot-W	67-62
	March 21	Second	Lubbock, Texas (United Spirit Arena)	at Texas Tech	L	48-57
2007	March 14	First	Springfield, Mo. (Hammons Student Center)	at Missouri State	W	74-70
	March 19	Second	Syracuse, N.Y. (Carrier Dome)	at Syracuse	L	64-80
2008	March 19	First	Gainesville, Fla. (O'Connell Center)	at Florida	L	49-73
2009	March 17	First	San Diego, Calif. (Cox Arena)	Weber State	W	65-49
	March 20	Second	San Diego, Calif. (Jenny Craig Pavilion)	Kansas State	W	70-52
	March 25	Quarterfinals	San Diego, Calif. (Cox Arena)	Saint Mary's	W	70-66
	March 31	Semifinals	New York, N.Y. (Madison Square Garden)	vs. Baylor	L	62-76
2016	March 16	First	San Diego, Calif. (Viejas Arena)	IPFW	W	79-55
	March 21	Second	San Diego, Calif. (Viejas Arena)	Washington	W	93-78
	March 23	Quarterfinals	San Diego, Calif. (Viejas Arena)	Georgia Tech	W	72-56
	March 29	Semifinals	New York, N.Y. (Madison Square Garden)	George Washington	Ĺ	46-65

^{*} Recaps and box scores on pages 198-205.

Three Division II NCAA Appearances (5-3) | Two Quarterfinal Appearances (1957, 1967)

	<u>Year</u>	Date	Round	Site	Opponent	Result	Score
	1957	March 2	First	San Diego, Calif.	Chapman	W	75-56
		March 9	Second	Denver, Colo.	at Regis (Colo.)	W	81-78
		March 13	Quarterfinals	Evansville, Ind.	vs. Cal State Los Angeles	L	55-57
	1967	March 10	Sub-Regional	San Diego, Calif.	Portland State	W	101-73
		March 11	Region Champ.	San Diego, Calif.	Regis (Colo.)	W	81-78
		March 15	Quarterfinals	Evansville, Indiana	vs. Illinois State	3ot-L	76-77
	1968	March 8	Sub-Regional	San Diego, Calif.	UC Irvine	L	69-78
		March 9	Regional Cons.	San Diego, Calif.	UC Davis	W	<u>79-7</u> 2
П							

Six NAIA Appearances (15-5) | 1941 National Champions | Three Title Game Appearances

Year	Date	Round	Site	Öpponent	Result	Score
1939	March 14	First	Kansas City, Mo.	Northern State (S.D.)	W	49-25
	March 15	Second	Kansas City, Mo.	East Texas State	W	41-36
	March 16	Quarterfinals	Kansas City, Mo.	Manchester	W	49-41
	March 17	Semifinals	Kansas City, Mo.	Peru State (Neb.)	W	49-29
	March 18	Finals	Kansas City, Mo.	Southwest College (Kan.)	L	31-32
1940	March 12	First	Kansas City, Mo.	East Central State (Okla.)	W	36-35
	March 13	Second	Kansas City, Mo.	Appalachian State (N.C.)	W	48-46
	March 14	Quarterfinals	Kansas City, Mo.	Pittsburg State (Kan.)	W	32-30
	March 15	Semifinals	Kansas City, Mo.	Delta State (Miss.)	W	30-28
	March 16	Finals	Kansas City, Mo.	Tarkio College (Mo.)	L	42-52
1941	March 11	First	Kansas City, Mo.	Montana State	W	46-29
	March 12	Second	Kansas City, Mo.	Culver Stockton (Mo.)	ot-W	46-41
	March 13	Quarterfinals	Kansas City, Mo.	Texas Wesleyan	W	44-42
	March 14	Semifinals	Kansas City, Mo.	West Texas State	W	43-40
	March 15	Finals	Kansas City, Mo.	Murray State	W	36-34
1942	March 10	First	Kansas City, Mo.	Chadron State (Neb.)	W	39-36
	March 11	Second	Kansas City, Mo.	Bemidji State	L	32-41
1954	March 1	First	Pasadena, Calif.	Pasadena Nazarene	L	87-90
1956	March 13	First	Kansas City, Mo.	Alderson-Broaddus	W	77-64
	March 14	Second	Kansas City, Mo.	Gustavus Adolpus	L	60-69

1975 NCAA Tournament

(First Round)

No. 17 UNLV 90, San Diego State 80 March 15, 1975 • Tempe, Ariz. University Activity Center • Att.: NA

TEMPE, Ariz. -- SDSU's first postseason game at the Division I level nearly produced an upset, but UNLV hung on for a 90-80 victory in the first round of the NCAA tournament

The Aztecs received a game-high 25 points from Will Connelly and a double-double from Ray Leary, who added 10 points and a game-high 11 assists. San Diego State also tallied a double-double from Steve Copp, who pulled down a game-high 17 rebounds to go along with 16 points.

Eddie Owens and Ricky Sobers led UNLV with 21 points each and Lewis Brown posted 18 points and 12 rebounds.

UNIV forced 22 turnovers and SDSU struggled from the free-throw line, converting just 10-of-25 attempts, allowing the Rebels to advance to the next round.

CDCII	FG	FT	DED	DF	TP			В		
SDSU	5-10	6-11	REB 17	<u>PF</u> 4	16	<u>A</u> 2	TO 4	0	ST 0	MP 35
Copp Kovach	5-10	0-11	5	3	10	1	2	0	1	33
Connelly	12-22	1-4	12	2	25	0	3	2	0	39
Bunting	2-9	0-0	5	4	4	2	5 5	0	0	39
Leary	5-9	0-0	1	5	10	11	5	0	0	31
Delsman	2-3	2-5	2	0	6	2	2	0	0	10
Green	3-4	1-2	3	1	7	0	1	0	3	5
Earle	0-2	0-0	2	4	0	0	0	0	0	13
Contreras	1-1	0-0	0	0	2	1	0	0	0	2
Welshans	0-0	0-0	2	1	0	0	0	0	0	2
Team	0-0	0-1	4	'	U	U	U	U	U	
Totals	35-71	10-25	53	24	80	19	22	2	4	200
iorais	49.3	40.0	30		•	.,		-		200
	.,,,									
UNLV	FG	FT	REB	PF	TP	Α	TO	В	ST	MP
Robinson	4-11	1-3	8	2	9	2	3	2	-1	34
Gondrezick	4-11	0-0	4	5	8	1	0	0	0	18
Brown	9-14	0-1	12	4	18	0	- 1	3	2	30
Owens	10-15	1-4	8	2	21	0	4	0	4	31
Sobers	7-16	7-8	2	4	21	4	2	0	3	37
Batts	2-4	2-3	2	5	6	1	0	0	1	19
Smith	3-6	1-2	1	- 1	7	1	0	0	0	24
Milke	0-1	0-0	1	0	0	0	1	0	-1	4
Porter	0-1	0-1	- 1	0	0	0	0	0	0	2
Freeman	0-0	0-0	- 1	1	0	0	1	0	0	1
Team			3							
Totals	39-79	12-22	43	24	90	9	12	5	12	200
	49.4	54.5								
Score By Period	s	1	2		Tota	ıl				
San Diego State	-	43	37		- 8					

1976 NCAA Tournament

(First Round)

No. 6 UCLA 74, San Diego State 64
March 13, 1976 • Eugene, Ore.
McArthur Court • Att.: 9,100

EUGENE, Ore. -- Richard Washington, a 1976 second-team All-American, and Marques Johnson, the 1977 player of the year, combined for 44 points as UCLA defeated SDSU, 74-64, in the first round of the NCAA tournament.

The Aztecs gave the Bruins a game, trailing by just three points at intermission and using a 12-4 run to close to within eight with just under four minutes left

SDSU's Academic All-American Steve Copp led the Aztecs with 20 points and 11 rebounds. Bob Kovach (11), Will Connelly (11) and Allen Bunting (10) also scored in double figures for the Aztecs. Washington led all scorers with 25 points for UCLA.

The Bruins used a stifling defense to hold SDSU to 34.2 percent shooting, but the Aztecs converted 14 of 19 free-throw opportunities. SDSU forced 19 UCLA turnovers, while limiting their own to only 11.

SDSU	FG	FI	REB	PF	TP.	Α	10	В	SI	MP
Leary	3-7	0-0	1	1	6	4	3	0	0	25
Earle	0-2	0-0	1	1	0	0	1	0	0	4
Delsman	2-4	0-0	2	3	4	2	1	0	1	18
Brown	0-0	0-0	1	0	0	0	0	0	0	1
Сорр	8-19	4-5	11	3	20	0	1	1	1	38
Dodd	0-0	0-0	0	0	0	0	0	0	0	1
Kovach	3-11	5-8	6	3	11	1	1	0	1	34
Connelly	5-14	1-2	9	3	11	0	0	0	0	38
Kramer	1-3	0-0	0	0	2	0	0	0	0	5
Bunting	3-13	4-4	5	3	10	2	4	1	0	36
Team			4							
Totals	25-73	14-19	40	17	64	9	11	2	3	200
	34.2	73. 7								

UCLA	FG	FT	REB	PF	TP	Α	TO	В	ST	MP
Townsend	3-6	0-0	0	2	6	2	- 1	0	2	33
Washington	10-15	5-5	8	3	25	4	5	1	0	36
Vroman	0-0	0-0	2	2	0	0	1	0	0	4
Greenwood	1-3	2-2	3	4	4	1	3	0	1	22
Drollinger	2-4	0-0	7	4	4	1	1	0	0	14
Spillane	1-2	0-0	1	2	2	1	1	0	0	10
McCarter	4-9	2-5	5	0	10	2	1	1	2	38
Olinde	0-0	0-0	0	0	0	0	1	0	0	1
Johnson	7-9	5-6	9	4	19	2	4	4	1	35
Smith	2-7	0-0	1	1	4	1	- 1	0	0	7
Team			8							
Totals	30-55	14-18	44	22	74	14	19	6	6	200
	54.5	77.7								

 Score By Periods
 1
 2
 Total

 San Diego State
 32
 32
 - 64

 UCLA
 35
 39
 - 74

 Officials: Fouty, Dreith.

1982 NIT

(First Round)

UC Irvine 70, San Diego State 69 March 12, 1982 • San Diego, Calif. San Diego Sports Arena • Att.: 8,114

SAN DIEGO -- San Diego State's rally from an 11-point second-half deficit fell short as UC Irvine claimed a 70-69 victory in the first round of the NIT.

The Aztecs, who never led after the opening five minutes of the game, trailed 63-55 with eight minutes remaining before an 11-4 run cut the deficit to 67-66 with 2:49 remaining. SDSU trailed 70-69 and had an opportunity to win, but Don Plummer was unable to convert on a 21-foot jumper at the buzzer.

Plummer led the Aztecs with 19 points and added seven rebounds. Keith Smith had eight points while dishing out 13 assists for San Diego State.

The Anteaters shot 60.9 percent from the field while holding SDSU to only 43.7 percent shooting. However, the Aztecs countered with an aggressive defense that led to 13 steals and 19 UCI turnovers. SDSU also outrebounded the Anteaters 36-30, but only managed to shoot 7 of 13 from the line.

UCI	FG	FT	REB	PF	TP	Α	TO	В	ST	MP
Rainer	1-4	5-6	4	1	7	2	4	0	0	31
McDonald	2-8	2-2	7	3	6	2	2	0	0	29
Magee	9-12	2-4	5	0	20	0	4	0	1	23
Fuller	5-7	4-6	3	4	14	7	5	0	2	40
Whieldon	9-10	0-1	3	2	18	5	2	1	1	39
Thornton	2-3	1-2	6	4	5	0	- 1	0	0	20
Crossley	0-2	0-0	0	2	0	2	- 1	0	0	18
Team			2							
Totals	28-46	14-21	30	16	70	18	19	1	4	200
	60.9	66.7								
SDSU	FG	FT	REB	PF	TP	Α	TO	В	ST	MP
Morris	3-10	3-4	2	3	9	1	1	0	2	21
Cage	5-10	0-0	9	2	10	0	1	1	1	40
Allen	1-1	0-0	2	0	2	0	0	0	0	7
Smith	3-12	2-4	0	4	8	13	5	0	3	38
Jones	6-16	1-3	5	3	13	2	1	1	1	36
Gordon	4-4	0-1	6	1	8	1	1	0	5	22
Caldwell	0-1	0-0	0	1	0	0	0	0	0	2
Plummer	9-16	1-1	7	3	19	1	3	0	0	27
Garwood	0-1	0-0	0	1	0	0	2	0	1	4
Holden	0-0	0-0	1	1	0	0	0	0	0	3
Team			4							
Totals	31-71	7-13	36	19	69	18	14	2	13	200
	43.7	53.8								
Score By Perior	ds	1	2		Tota					
UC Irvine		46	24		- 7	-				
San Diego State		40	29)	- 6	9				

1985 NCAA Tournament

(First Round

Officials: Bosone, Sitov, White.

No. 9 UNLV 85, San Diego State 80 March 14, 1985 • Salt Lake City, Utah Special Events Center • Att.: 7,351

SALT LAKE CITY -- SDSU made a late run at No. 9 UNLV but did not have enough firepower to overcome a 10-point halftime deficit as the Rebels earned an 85-80 victory in the first round of the NCAA tournament.

The Aztecs trailed by as many as 13 in the first half, but tied the game at 56 with under 10 minutes remaining. UNLV rebuilt the lead but SDSU did not give in to the more athletic Rebels as it cut the deficit to three, when Anthony Watson hit a jumper with 1:02 left. The Aztecs were forced to foul down the stretch and UNLV knocked down the free throws to secure the victory.

Leonard Allen poured in a game-high 23 points for SDSU and Anthony Watson scored 19. Forwards Michael Kennedy and John Martens also cracked double-figures as they added 11 points apiece. The Rebels were led by Armon Gilliam, who posted 21 points and 10 rebounds. Ritchie Adams, the Rebels' leading scorer on the season, was saddled with foul trouble from the start of the game and finished with 10 points in only 23 minutes of action

FG	FT	REB	PF	TP	Α	TO.	В	ST	MP
5-8	1-3	8	3	11	0	1	1	0	29
4-8	3-4	2	4	- 11	0	4	0	0	28
8-10	7-10	9	4	23	0	0	4	3	36
9-15	1-4	3	5	19	6	4	0	2	33
0-3	2-4	6	3	2	8	4	0	0	31
1-5	3-4	3	4	5	7	3	0	0	20
2-3	0-0	0	0	4	0	1	0	1	8
2-4	1-1	3	1	5	0	1	-1	0	8
0-0	0-0	0	1	0	0	0	0	0	7
		5							
31-56	18-30	39	25	80	21	18	6	6	200
55.4	60.0								
FG	FT	REB	PF	TP	Α	TO	В	ST	MP
3-8	4-4	2	3	10	4	3	0	1	27
7-12	7-12	10	2	21	2	2	-1	2	31
4-11	2-2	4	4	10	0	0	0	2	23
9-13	0-1	4	3	18	4	2	1	1	34
2-7	4-5	5	1	8	8	4	0	3	31
3-7	0-0	2	5	6	0	1	-1	0	20
J-/	0-0								
2-4	4-4	3	2	8	ì	1	0	0	15
				-	-	1	0	0	
2-4	4-4	3	2	8	1		-	•	
2-4 1-3	4-4 0-0	3 0	2	8	1	0	0	0	13
2-4 1-3	4-4 0-0	3 0 1	2	8	1	0	0	0	15 13 6
	5-8 4-8 8-10 9-15 0-3 1-5 2-3 2-4 0-0 31-56 55.4 FG 3-8 7-12 4-11 9-13 2-7	5-8 1-3 4-8 3-4 8-10 7-10 9-15 1-4 0-3 2-4 1-5 3-4 2-3 0-0 2-4 1-1 0-0 0-0 31-56 18-30 55.4 60.0 FG FT 3-8 4-4 7-12 7-12 4-11 2-2 9-13 0-1 2-7 4-5	5-8 1-3 8 4-8 3-4 2 8-10 7-10 9 9-15 1-4 3 0-3 2-4 6 1-5 3-4 3 2-3 0-0 0 2-4 1-1 3 0-0 0-0 0 5 31-56 18-30 39 55.4 60.0 FG FT REB 3-8 4-4 2 7-12 7-12 10 4-11 2-2 4 9-13 0-1 4 9-13 0-1 4 9-13 0-1 4	5-8 1-3 8 3 4-8 3-4 2 4 8-10 7-10 9 4 9-15 1-4 3 5 0-3 2-4 6 3 1-5 3-4 3 4 2-3 0-0 0 0 2-4 1-1 3 1 0-0 0-0 0 1 31-56 18-30 39 25 55.4 60.0 FG FT REB PF 3-8 4-4 2 3 7-12 7-12 10 2 4-11 2-2 4 4 9-13 0-1 4 3 2-7 4-5 5 1	5-8 1-3 8 3 11 4-8 3-4 2 4 11 8-10 7-10 9 4 23 9-15 1-4 3 5 19 0-3 2-4 6 3 2 1-5 3-4 3 4 5 2-3 0-0 0 0 0 4 2-4 1-1 3 1 5 0-0 0-0 5 31-56 18-30 39 25 80 55.4 60.0 FG FT REB PF TP 3-8 4-4 2 3 10 7-12 7-12 10 2 21 4-11 2-2 4 4 10 9-13 0-1 4 3 18 2-7 4-5 5 1 8	5-8 1-3 8 3 11 0 4-8 3-4 2 4 11 0 8-10 7-10 9 4 23 0 9-15 1-4 3 5 19 6 0-3 2-4 6 3 2 8 1-5 3-4 3 4 5 7 2-3 0-0 0 0 4 4 5 0-0 0-0 0 1 0 0 2-4 1-1 3 1 5 0 0-0 0-0 0 1 0 0 31-56 18-30 39 25 80 21 55.4 60.0 FG FT REB PF TP A 3-8 4-4 2 3 10 4 7-12 7-12 10 2 21 2 4-11 2-2 4 4 10 0 9-13 0-1 4 3 18 4 2-7 4-5 5 1 8 8	5-8 1-3 8 3 11 0 1 4-8 3-4 2 4 11 0 4 8-10 7-10 9 4 23 0 0 9-15 1-4 3 5 19 6 4 1-5 3-4 6 3 2 8 4 1-5 3-4 3 4 5 7 3 2-3 0-0 0 0 4 0 1 2-4 1-1 3 1 5 0 1 2-4 1-1 3 1 5 0 1 0-0 0-0 0 1 0 0 0 5 31-56 18-30 39 25 80 21 18 55.4 60.0 FG FT REB PF TP A TO 3-8 4-4 2 3 10 4 3 7-12 7-12 10 2 21 2 2 4-11 2-2 4 4 10 0 0 9-13 0-1 4 3 18 4 2 2-7 4-5 5 1 8 8 4	5-8 1-3 8 3 11 0 1 1 1 48 34 2 4 11 0 4 0 8-10 7-10 9 4 23 0 0 0 4 9-15 1-4 3 5 19 6 4 0 0 1-5 3 4 3 1 1 0 0 1 1 1 1 1 1 1 1 1 1 1 1 1 1 1	5-8

 Score By Periods
 1
 2
 Total

 San Diego State
 33
 47
 — 80

 UNILV
 43
 42
 — 85

 Officials: Leonard Westz. Caroll Kite. Charles Tanner.

2002 NCAA Tournament

(First Round)

No. 13 Illinois 93, San Diego State 64 March 15, 2002 • Chicago, Ill. United Center • Att.: 20,850

CHICAGO -- In its first NCAA tournament appearance since 1985, San Diego State was defeated by a balanced Illinois attack, falling to the Fighting Illini, 93-64.

Senior forward Randy Holcomb, SDSU's leading scorer during the year, was held to under 10 points for only the third time that season. He was limited to nine points in 29 minutes of play in his last game as an Aztec.

Al Faux, also playing in his last game, was the game's leading scorer with 27. Eighteen of his 27 came off of a 6-of-9 shooting performance from beyond the

The Aztecs were down by 15 points at the half and never came closer than 13 the rest of the game. They were down by as many as 37 with 9:03 remaining.

					_	_	_		_	_	
(13) SDSU	MP	FG	3FG	FT	R	F	_ <u>A</u>	TO.	В	S	TP
Holcomb	29	4-10	0-1	1-2	3	0	2	4	0	0	9
Bland	35	6-15	1-2	5-7	4	2	2	1	0	1	18
Mackell	25	4-7	0-0	2-2	6	3	1	1	0	0	10
Moore	28	0-3	0-2	0-1	0	1	0	1	0	1	0
Faux	37	9-16	6-9	3-4	3	0	2	3	0	2	27
Smith	3	0-0	0-0	0-0	0	1	1	1	0	1	0
Walton	12	0-0	0-0	0-0	1	5	1	1	0	0	0
Kovacic	5	0-4	0-4	0-0	0	0	0	1	0	0	0
Wardrop	1	0-0	0-0	0-0	0	0	0	0	0	0	0
Epps	12	0-1	0-0	0-0	0	2	- 1	4	0	0	0
Sanders	13	0-3	0-0	0-0	7	2	0	1	- 1	3	0
Team					2						
Totals	200	23-59	7-18	11-16	26	16	10	18	1	8	64
(4) Illinois	MP	FG	3FG	FT	R	F	A	TO	В	S	TP
Cook	28	5-8	1-3	1-1	8	2	0	2	1	1	12
Cook Bradford	28 30	5-8 5-10	1-3 3-7	1-1 0-0	8 2	2	0	2	1	1 2	12 13
Cook Bradford Archibald	28 30 22	5-8 5-10 0-2	1-3 3-7 0-0	1-1 0-0 3-4	8 2 8	2 3 2	0 1 1	2 2 0	1 1 2	1 2 2	12 13 3
Cook Bradford Archibald Head	28 30 22 21	5-8 5-10 0-2 8-11	1-3 3-7 0-0 3-6	1-1 0-0 3-4 0-0	8 2 8 0	2 3 2 1	0 1 1 4	2	1	1 2 2 3	12 13 3 19
Cook Bradford Archibald	28 30 22	5-8 5-10 0-2	1-3 3-7 0-0	1-1 0-0 3-4	8 2 8 0 3	2 3 2	0 1 1 4 8	2 2 0	1 1 2	1 2 2	12 13 3 19 25
Cook Bradford Archibald Head	28 30 22 21	5-8 5-10 0-2 8-11 9-13 1-1	1-3 3-7 0-0 3-6 5-6 1-1	1-1 0-0 3-4 0-0	8 2 8 0	2 3 2 1	0 1 1 4	2 2 0 4 1	1 1 2 0	1 2 2 3	12 13 3 19 25 5
Cook Bradford Archibald Head Williams	28 30 22 21 26	5-8 5-10 0-2 8-11 9-13	1-3 3-7 0-0 3-6 5-6	1-1 0-0 3-4 0-0 2-4	8 2 8 0 3 2 1	2 3 2 1 0 1	0 1 1 4 8 2 1	2 2 0 4 1 1 2	1 1 2 0 0	1 2 2 3 2	12 13 3 19 25 5 2
Cook Bradford Archibald Head Williams Johnson	28 30 22 21 26 11	5-8 5-10 0-2 8-11 9-13 1-1	1-3 3-7 0-0 3-6 5-6 1-1	1-1 0-0 3-4 0-0 2-4 2-2	8 2 8 0 3 2	2 3 2 1 0	0 1 1 4 8 2	2 2 0 4 1	1 1 2 0 0	1 2 2 3 2 0	12 13 3 19 25 5
Cook Bradford Archibald Head Williams Johnson Ferguson	28 30 22 21 26 11 6	5-8 5-10 0-2 8-11 9-13 1-1 1-2	1-3 3-7 0-0 3-6 5-6 1-1 0-0	1-1 0-0 3-4 0-0 2-4 2-2 0-0	8 2 8 0 3 2 1	2 3 2 1 0 1	0 1 1 4 8 2 1	2 2 0 4 1 1 2	1 1 2 0 0 0	1 2 2 3 2 0 0	12 13 3 19 25 5 2
Cook Bradford Archibald Head Williams Johnson Ferguson Harrington	28 30 22 21 26 11 6	5-8 5-10 0-2 8-11 9-13 1-1 1-2 0-1	1-3 3-7 0-0 3-6 5-6 1-1 0-0	1-1 0-0 3-4 0-0 2-4 2-2 0-0 0-0	8 2 8 0 3 2 1 2	2 3 2 1 0 1 1 4	0 1 1 4 8 2 1 3	2 2 0 4 1 1 2 2	1 1 2 0 0 0 0	1 2 2 3 2 0 0	12 13 3 19 25 5 2 0
Cook Bradford Archibald Head Williams Johnson Ferguson Harrington Howard	28 30 22 21 26 11 6 19	5-8 5-10 0-2 8-11 9-13 1-1 1-2 0-1 2-3	1-3 3-7 0-0 3-6 5-6 1-1 0-0 0-1	1-1 0-0 3-4 0-0 2-4 2-2 0-0 0-0	8 2 8 0 3 2 1 2 2	2 3 2 1 0 1 1 4	0 1 1 4 8 2 1 3 2	2 2 0 4 1 1 2 2	1 1 2 0 0 0 0 0	1 2 2 3 2 0 0 1	12 13 3 19 25 5 2 0 4
Cook Bradford Archibald Head Williams Johnson Ferguson Harrington Howard Krupalija	28 30 22 21 26 11 6 19 9	5-8 5-10 0-2 8-11 9-13 1-1 1-2 0-1 2-3 1-4	1-3 3-7 0-0 3-6 5-6 1-1 0-0 0-1	1-1 0-0 3-4 0-0 2-4 2-2 0-0 0-0 0-0	8 2 8 0 3 2 1 2 2	2 3 2 1 0 1 1 4 1	0 1 1 4 8 2 1 3 2 2	2 2 0 4 1 1 2 2 1	1 1 2 0 0 0 0 0	1 2 2 3 2 0 0 0 1 0	12 13 3 19 25 5 2 0 4 3
Cook Bradford Archibald Head Williams Johnson Ferguson Harrington Howard Krupalija Powell Smith Leam	28 30 22 21 26 11 6 19 9 15	5-8 5-10 0-2 8-11 9-13 1-1 1-2 0-1 2-3 1-4	1-3 3-7 0-0 3-6 5-6 1-1 0-0 0-1 0-0	1-1 0-0 3-4 0-0 2-4 2-2 0-0 0-0 0-0 1-2 2-2	8 2 8 0 3 2 1 2 2 6 4 0 3	2 3 2 1 0 1 1 4 1 1	0 1 1 4 8 2 1 3 2 2 0	2 2 0 4 1 1 2 2 1 1 0	1 1 2 0 0 0 0 0 0	1 2 2 3 2 0 0 0 1 0 0	12 13 3 19 25 5 2 0 4 3 4 3
Cook Bradford Archibald Head Williams Johnson Ferguson Harrington Howard Krupalija Powell Smith	28 30 22 21 26 11 6 19 9 15 7 6	5-8 5-10 0-2 8-11 9-13 1-1 1-2 0-1 2-3 1-4 1-2 1-1	1-3 3-7 0-0 3-6 5-6 1-1 0-0 0-1 0-0 0-1 0-0	1-1 0-0 3-4 0-0 2-4 2-2 0-0 0-0 0-0 1-2 2-2 1-4	8 2 8 0 3 2 1 2 2 6 4 0 3	2 3 2 1 0 1 1 4 1 1 0 1	0 1 1 4 8 2 1 3 2 2 0 0	2 0 4 1 1 2 2 1 1 0 2	1 1 2 0 0 0 0 0 0 0 0 0 0 0 2	1 2 2 3 2 0 0 1 0 0 0 0	12 13 3 19 25 5 2 0 4 3 4 3

Totals 200 35-58 13-25 12-19 41 17 24 18 6 11 93 Halftime: Illinois 40, SDSU 25. FG %: Illinois 58.6, SDSU 39.0. 3FG%: Illinois 52.0, SDSU 38.9. FT%: SDSU 68.8, Illinois 63.2. Officials: Edwin Edsall, Melanie Davis, Joe Lindsay. Technicals: None.

2003 NIT

(First Round)

San Diego State 67, UC Santa Barbara 62 (ot)
March 19, 2003 • San Diego, Calif.
Cox Arena at Aztec Bowl • Att.: 5.390

SAN DIEGO -- SDSU needed overtime to win its first Division I postseason game, claiming a 67-62 NIT first-round victory over UC Santa Barbara.

Tony Bland, who became the third Aztec player to reach 1,000 points in just two seasons, sent the game into extra time by going the length of the floor to hit a bank shot with 1.9 seconds left. Then with 1:15 left in overtime, Tommy Johnson put SDSU ahead for good at 63-60 with a 3-pointer as the Aztecs closed the game with a 13-2 run.

In its sixth postseason appearance in 33 years at the Division I level, the Aztecs overcame their largest halftime deficit of the season (32-22) snapping a three-game losing streak, limiting UCSB to just 62 points and 42.6 percent shooting.

After a dunk by Evan Burns with 5:58 left in the first half, UCSB closed out the opening period with a 14-1 run to take a 10-point lead into the half. The Gauchos scored the first basket of the second half before Bland jump started the Aztecs with a free throw and layup to start a 10-0 run.

The game was tied at 50 with five minutes left and both teams buckled down defensively.

The Gauchos scored the first six points of overtime before SDSU's game-ending run, which included six straight Mike Mackell points to tie the game at 60 and set up Johnson's heroics.

UCSB	MP	FG	3FG	FT	R	F	Α	TO	В	S	TP
Hull	39	10-19	5-9	3-3	5	3	3	2	0	3	28
Cook	23	2-4	0-0	0-0	3	2	1	1	0	2	4
Jones	35	6-13	0-3	0-0	4	3	1	3	0	1	12
Atako	32	0-4	0-1	0-0	2	1	6	2	0	0	0
Fullove	23	2-7	1-3	0-0	3	3	1	5	0	1	5
Brown	24	3-7	0-0	0-0	3	0	0	1	0	0	6
Davis	14	0-2	0-1	1-2	3	0	1	0	0	1	1
Ward	13	1-1	0-0	0-0	2	2	3	0	0	1	2
Whitehead	22	2-4	0-0	0-0	3	3	0	1	0	1	4
Team					3						
Totals	225	26-61	6-17	4-5	31	17	16	15	0	10	62
SDSU	MP	FG	3FG	FT	R	F	Α	TO	В	s	TP
SDSU Burns	MP 34	FG 4-7	3FG 0-1	FT 4-4	R 9	<u>F</u>	A	TO	B	<u>\$</u>	<u>TP</u>
									_	_	
Burns	34	4-7	0-1	4-4	9	1	3	5	2	2	12
Burns Sanders	34 27	4-7 2-4	0-1 0-0	4-4 0-0	9 4	1	3	5	2	2	12 4
Burns Sanders Mackell	34 27 38	4-7 2-4 3-9	0-1 0-0 0-0	4-4 0-0 3-5	9 4 3	1 4 0	3 1 2	5 0 4	2 0 0	2 0 1	12 4 9
Burns Sanders Mackell Moore	34 27 38 36	4-7 2-4 3-9 1-5	0-1 0-0 0-0 0-3	4-4 0-0 3-5 2-2	9 4 3 9	1 4 0 3	3 1 2 2	5 0 4 1	2 0 0	2 0 1 0	12 4 9 4
Burns Sanders Mackell Moore Bland	34 27 38 36 35	4-7 2-4 3-9 1-5 7-16	0-1 0-0 0-0 0-3 0-4	4-4 0-0 3-5 2-2 3-6	9 4 3 9 3	1 4 0 3 0	3 1 2 2 2	5 0 4 1	2 0 0 0 2	2 0 1 0	12 4 9 4 17
Burns Sanders Mackell Moore Bland Johnson	34 27 38 36 35 25	4-7 2-4 3-9 1-5 7-16 3-4	0-1 0-0 0-0 0-3 0-4 1-2	4-4 0-0 3-5 2-2 3-6 3-4	9 4 3 9 3 4	1 4 0 3 0 3	3 1 2 2 2 2	5 0 4 1 1 2	2 0 0 0 2 2	2 0 1 0 1 2	12 4 9 4 17 10
Burns Sanders Mackell Moore Bland Johnson Sir	34 27 38 36 35 25	4-7 2-4 3-9 1-5 7-16 3-4 2-6	0-1 0-0 0-0 0-3 0-4 1-2 2-6	4-4 0-0 3-5 2-2 3-6 3-4 0-0	9 4 3 9 3 4 1	1 4 0 3 0 3	3 1 2 2 2 2 1	5 0 4 1 1 2 3	2 0 0 0 2 2 2	2 0 1 0 1 2	12 4 9 4 17 10 6
Burns Sanders Mackell Moore Bland Johnson Sir Sharper	34 27 38 36 35 25 19 7	4-7 2-4 3-9 1-5 7-16 3-4 2-6 1-2	0-1 0-0 0-0 0-3 0-4 1-2 2-6 1-2	4-4 0-0 3-5 2-2 3-6 3-4 0-0 0-0	9 4 3 9 3 4 1	1 4 0 3 0 3 1	3 1 2 2 2 1 1	5 0 4 1 1 2 3 0	2 0 0 0 2 2 2 0	2 0 1 0 1 2 0	12 4 9 4 17 10 6 3

Halftime: UCSB 32, SDSU 22. FG %: SDSU 44.4, UCSB 42.6. 3FG%: SDSU 35.3, UCSB 22.2. FT%: SDSU 80.0, UCSB 71.4. Officials: Tom Wood, Don McAllister, Mike Reed. Technicals.

2003 NIT

(Second Round)

Texas Tech 57, San Diego State 48 March 21, 2003 • Lubbock, Texas United Spirit Arena • Att.: 7,848

LUBBOCK, Texas -- Robert Tomaszek scored 14 points as Texas Tech beat SDSU, 57-48, in the second round of NIT.

Texas Tech led by 14 points in the first half but SDSU trailed by just one, 46-45, with 6:41 remaining. The Aztecs had a chance to take the lead but Tony Bland missed a layup with 6:14 left after he stole the ball from Kasib Powell and took it the lenath of the court.

San Diego then went scoreless for nearly five minutes before Evan Burns hit a 3-pointer from the right corner with 1:47 remaining in the game.

Powell scored 12 points, and Will Chavis and Andre Emmett - the Big 12's leading scorer - added nine each.

Deandre Moore scored 11 points and Mike Mackell added 10 to lead the Aztecs.

SDSU	MP	FG	3FG	FT	R	F	Α	TO	В	S	TP
Burns	32	2-8	1-4	0-0	6	0	-1	2	1	2	5
Sanders	25	1-3	0-0	0-0	5	3	0	1	0	0	2
Mackell	29	3-6	0-0	4-8	6	5	0	3	0	0	10
Moore	34	4-9	3-5	0-0	6	3	8	2	0	0	11
Bland	33	3-15	0-2	3-4	3	2	2	5	0	1	9
Johnson	22	3-7	3-6	0-1	4	4	0	4	0	1	9
Sir	7	0-2	0-2	0-0	1	0	0	1	0	0	0
Sharper	7	0-2	0-2	0-0	- 1	1	0	- 1	0	1	0

Davis	8	1-2	0-0	0-0	3	3	0	2	0	0	2
Manker	2	0-0	0-0	0-0	0	0	0	0	0	0	0
	_				-	-	-	-	-	-	-
Wardrop	1	0-0	0-0	0-0	0	0	0	0	0	0	0
<u>Team</u>					4						
Totals	200	17-54	7-21	7-13	39	21	11	21	1	5	48
Texas Tech	MP	FG	3FG	FT	R	F	Α	TO	В	s	TP
Emmett	40	2-10	0-1	5-8	15	1	3	2	0	2	9
Powell	38	3-8	0-0	6-9	6	2	3	3	0	0	12
Tomaszek	37	5-10	0-0	4-9	8	3	2	0	0	0	14
Doudney	18	2-4	1-2	0-0	4	2	1	2	0	1	5
Marshall	9	1-1	0-0	0-0	0	0	2	0	0	0	2
Chavis	27	4-9	0-2	1-2	1	1	0	4	0	1	9
Ross	29	3-6	0-0	0-0	2	3	5	1	1	6	6
Washington	2	0-1	0-1	0-0	0	1	0	0	0	0	0
Team											
Totals	200	20-49	1-6	16-28	36	13	16	12	1	10	57

Halftime: Texas Tech 33, SDSU 21. FG %: Texas Tech 40.8, SDSU 31.5. 3FG%: SDSU 33.3, Texas Tech 16.7. FT%: Texas Tech 57.1, SDSU 53.8. Officials: Kelly Self, Larry Spaulding, Shawn Lehigh. Technicals: None.

2006 NCAA Tournament

(First Round

Indiana 87, San Diego State 83 March 16, 2006 • Salt Lake City, Utah Huntsman Center • Att.: 15,122

SALT LAKE CITY — Making its third postseason appearance in five years, 11th-seeded San Diego State fell 87-83 to sixth-seeded Indiana in a nail-biter in the first round of the NCAA tournament.

The Hoosiers led by as many as nine points with just over six minutes remaining in the first half until Brandon Heath hit a three-pointer with 55 seconds left to give SDSU a one-point lead. As the half came to a close, Mohamed Abukar made a layup, giving the Aztecs a three-point cushion heading into halftime, despite hitting 62.1 percent of their field goals.

As the second half began, San Diego State started to pull away as it built a pair of 10-point leads, the last coming with 11:44 left in the contest.

Indiana chipped away at the Aztecs' lead and eventually tied the game at 76 with just under four minutes remaining. But just as it had all evening, SDSU pulled ahead until Heath lost the ball near midcourt with 55 seconds left, forcing a jump ball situation that the Hoosiers wound up winning.

After an Indiana timeout, the ensuing play saw Robert Vaden, who had 18 points, hit a three-point field goal giving the Hoosiers a two-point advantage with the clock showing five seconds.

On the inbounds play, Abukar sailed a pass out of bounds and the Aztecs fouled on the next possession sending IU to the line where they connected on both free-throw attempts to end the game.

Abukar led all scorers with 24 points and also had nine rebounds. Heath scored 15 with Marcus Slaughter contributing 13 points and 10 rebounds.

(11) SDSU	MP	FG	3FG	FT	R	F	Α	TO	В	S	TP
Spain	18	3-4	0-0	2-2	2	4	0	2	0	0	8
Abukar	31	8-13	2-2	6-6	9	2	0	4	2	1	24
Slaughter	38	5-8	0-0	3-5	10	4	1	2	0	1	13
Heath	38	6-17	3-9	0-0	2	2	5	2	0	1	15
Williams	39	5-6	2-3	0-0	6	4	8	5	0	4	12
Sharper	24	4-6	3-4	0-0	0	- 1	0	- 1	0	0	11
Davis	9	0-0	0-0	0-0	3	1	1	0	0	0	0
Thomas	1	0-0	0-0	0-0	0	0	0	0	0	0	0
Camara	2	0-1	0-0	0-2	0	1	0	0	0	0	0
<u>Team</u>					4						
Totals	200	31-55	10-18	11-15	36	19	15	16	2	7	83
(6) Indiana	MP	FG	3FG	FT	R	F	Α	TO	В	S	TP
Ratliff	MP 20	FG 2-7	3FG	FT 0-0	3	0	-1	- 1	B	S	TP 5
Ratliff Vaden							1	1 2			
Ratliff	20	2-7	1-4	0-0	3	0	-1	- 1	0	1	5
Ratliff Vaden	20 36	2-7 5-12	1-4 5-11	0-0 3-3	3 3	0	1	1 2	0	1	5 18
Ratliff Vaden Killingsworth	20 36 25	2-7 5-12 8-13	1-4 5-11 0-0	0-0 3-3 2-5	3 3 4	0 3 4	1 3 2	1 2 3	0 0	1 1 1	5 18 18
Ratliff Vaden Killingsworth Strickland	20 36 25 32	2-7 5-12 8-13 4-9	1-4 5-11 0-0 1-4	0-0 3-3 2-5 0-0	3 3 4 0	0 3 4 4	1 3 2 2	1 2 3 1	0 0 0 0	1 1 1	5 18 18 9
Ratliff Vaden Killingsworth Strickland Calloway	20 36 25 32 28	2-7 5-12 8-13 4-9 8-9	1-4 5-11 0-0 1-4 1-1	0-0 3-3 2-5 0-0 1-1	3 3 4 0 4	0 3 4 4 1	1 3 2 2 3	1 2 3 1	0 0 0 0	1 1 1 1 6	5 18 18 9
Ratliff Vaden Killingsworth Strickland Calloway Wilmont	20 36 25 32 28 23	2-7 5-12 8-13 4-9 8-9 4-13	1-4 5-11 0-0 1-4 1-1 0-5	0-0 3-3 2-5 0-0 1-1 3-6	3 3 4 0 4 6	0 3 4 4 1 2	1 3 2 2 3 0	1 2 3 1 1 0	0 0 0 0 0	1 1 1 6	5 18 18 9 18
Ratliff Vaden Killingsworth Strickland Calloway Wilmont Suhr	20 36 25 32 28 23 4	2-7 5-12 8-13 4-9 8-9 4-13 0-0	1-4 5-11 0-0 1-4 1-1 0-5 0-0	0-0 3-3 2-5 0-0 1-1 3-6 0-0	3 3 4 0 4 6 0	0 3 4 4 1 2 0	1 3 2 2 3 0	1 2 3 1 1 0 0	0 0 0 0 0	1 1 1 6 1 0	5 18 18 9 18 11 0
Ratliff Vaden Killingsworth Strickland Calloway Wilmont Suhr Allen	20 36 25 32 28 23 4 17	2-7 5-12 8-13 4-9 8-9 4-13 0-0 1-2	1-4 5-11 0-0 1-4 1-1 0-5 0-0	0-0 3-3 2-5 0-0 1-1 3-6 0-0 0-0	3 3 4 0 4 6 0 2	0 3 4 4 1 2 0	1 3 2 2 3 0 0	1 2 3 1 1 0 0	0 0 0 0 0 0	1 1 1 6 1 0	5 18 18 9 18 11 0 2
Ratliff Vaden Killingsworth Strickland Calloway Wilmont Suhr Allen Kline	20 36 25 32 28 23 4 17 6	2-7 5-12 8-13 4-9 8-9 4-13 0-0 1-2 0-1	1-4 5-11 0-0 1-4 1-1 0-5 0-0 0-1	0-0 3-3 2-5 0-0 1-1 3-6 0-0 0-0	3 3 4 0 4 6 0 2	0 3 4 4 1 2 0 1	1 3 2 2 3 0 0 1 1	1 2 3 1 1 0 0 0	0 0 0 0 0 0 0	1 1 1 6 1 0 0	5 18 18 9 18 11 0 2

Halftime: SDSU 44, Indiana 41. FG%: SDSU 56.4, Indiana 49.3. 3FG%: SDSU 55.6, Indiana 30.8. FT%: SDSU 73.3, Indiana 56.3. Officials: Tom Lopes, Michael Stuart, George Washinaton. Technicals: None.

2007 NIT

(First Round)

San Diego State 74, Missouri State 70 March 14, 2007 • Springfield, Mo. Hammons Student Center • Att.: 4,234

Springfield, Mo. -- SDSU captured just its second Division I postseason victory as it defeated Missouri State on the road, 74-70, in the first round of the NIT.

SDSU and MSU struggled early to keep the game close. The Aztecs were particularly sloppy as they committed eight turnovers in the first eight minutes. However, the Bears did not make their run until the 10-minute mark, outscoring the Aztecs, 14-4, to go up by eight with 7:49 left.

San Diego State responded with 11 unanswered points and closed out the half on an 18-5 run to head into the locker room with a 34-29 lead.

The Aztecs maintained its lead and watched it balloon to eight on a Brandon Heath jumper with 15:14 on the clock.

With the game tied at 49, MSU caught fire and enjoyed a six-point advantage with 7:26 left. But as it did before, SDSU used a 15-4 run, giving it a 69-64 cushion going into the final minutes.

The Bears fought back, eventually tying it at 70 with 41 seconds remaining. After an Aztec timeout, Heath connected on a three with one second left on the shot clock and seven seconds on the game clock.

With an opportunity to trim the Aztecs' lead, Nathan Bilyeu missed two free throws and Jer'Vaughn Johnson made one of two from the line to put the game out of reach

//\ cpcii	440		250						В		-
(6) SDSU	MP	FG	3FG	FT_	R	F_	A_	TO.	_	<u>S</u>	TP
Habel	*36	4-7	0-0	3-6	10	5	- 1	4	2	2	11
Wade	*28	2-6	1-4	2-2	4	2	4	3	0	1	7
Abukar	*32	6-9	0-0	3-4	6	5	0	4	1	1	15
Heath	*38	11-21	4-11	0-0	4	3	2	6	0	2	26
Williams	*34	2-5	0-2	2-2	6	2	5	4	0	4	6
Johnson	3	0-0	0-0	3-4	1	- 1	0	0	0	0	3
Pastorek	8	1-2	0-0	0-0	2	2	1	0	0	0	2
Spain	21	1-2	1-2	1-2	- 1	0	0	2	- 1	2	4
Team					2						
Totals	200	27-52	6-19	14-20	36	20	13	23	4	12	74
(3) MSU	MP	FG	3FG	FT	R	F	Α	TO	В	s	TP
Ard	*24	3-12	0-3	0-2	10	4	2	3	0	0	6
Chaney	*28	2-7	1-5	0-0	4	3	6	1	- 1	3	5
Richards	*29	5-9	0-0	5-7	8	3	1	2	0	1	15
Thomas, K.	*22	2-4	2-2	0-0	0	- 1	1	2	0	2	6
Ahearn	*32	5-14	3-9	2-3	0	i	3	4	0	0	15
Horton	2	0-0	0-0	0-0	0	Ó	0	0	0	0	0
Lamberth	20	1-5	0-2	0-0	3	2	0	0	0	0	2
Mitchell	27	2-4	0-0	12-14	5	4	2	2	0	3	16
Carter	0+	0-0	0-0	0-0	0	0	0	0	0	0	0
Thomas, D.	16	2-3	1-2	0-0	0	0	2	3	0	2	5
Team		2.0		0.0	ĭ	٠	-	٠	۰	-	-
Totals	200	22-58	7-23	19-26	31	18	17	17	1	11	70

Halftime: SDSU 34, Missouri St. 29. FG%: SDSU 51.9, Missouri St. 37.9. 3FG%: SDSU 31.6, Missouri St. 30.4. FT%: Missouri St. 73.1, SDSU 70.0. Officials: James Breeding, Bo Boroski, Archibald Whaley. Technicals: None.

2007 NIT

(Second Round)

Syracuse 80, San Diego State 64
March 19, 2007 • Syracuse, N.Y.
Carrier Dome • Att.: 26.752

Syracuse, N.Y. -- SDSU had its season end in the second round of the NIT as Syracuse downed the Aztecs, 80-64, before a record crowd at the Carrier Dome.

The second-round game between two teams led by national championship coaches in Steve Fisher and Jim Boeheim, attracted an NIT-record 26,752 fans and many went home happy as the home team connected on nine three-pointers and shut down SDSU in the second half.

The Aztecs held their own in the opening period as they trailed by only five points, 38-33, going into the locker room. However, the second half was a different story as the Orange jumped on San Diego State with a 19-7 run to open play and finished it with an 11-0 spurt to take a commanding lead.

At that point, Syracuse was up 59-40 with 13:41 remaining in the game. Unfortunately for the Aztecs, they never got closer than 13 points the rest of the way as the Orange had an answer for every Aztec basket.

Lorrenzo Wade led SDSU with 16 points and eight boards. Playing in their final game as Aztecs, Brandon Heath finished with 15 points and a game-high seven assists, while Mohamed Abukar contributed 14 points.

(6) SDSU	MP	FG	3FG	FT	R	F	Α	TO	В	S	TP
Habel	*29	3-9	0-0	1-2	3	0	0	2	0	0	7
Wade	*32	6-13	0-3	4-4	8	2	1	2	3	1	16
Abukar	*35	6-15	1-1	1-3	5	5	3	1	0	1	14
Heath	*35	5-17	3-12	2-4	0	0	7	2	0	2	15
Williams	*35	1-6	1-4	0-1	8	2	2	- 1	Λ	3	3

Johnson	4	0-1	0-0	0-0	0	0	0	0	0	0	0
Pastorek	4	0-0	0-0	1-2	0	1	0	0	0	0	1
Spain	26	2-3	1-1	3-6	6	1	1	0	2	1	8
<u>Team</u>					3						
Totals	200	23-64	6-21	12-22	33	11	14	8	5	8	64
(2) Florida	MP	FG	3FG	FT	R	F	Α	то	В	s	TP
Roberts	*29	4-4	0-0	0-0	8	3	0	2	0	1	8
Nichols	*31	7-18	3-11	3-4	5	0	2	3	0	0	20
Watkins	*25	2-3	0-0	0-0	8	4	1	0	6	1	4
Rautins	*28	5-10	5-9	0-0	6	1	5	2	0	1	15
Devendorf	*33	4-11	0-4	0-1	2	4	7	2	2	2	8
Thomas	2	0-2	0-0	0-0	0	0	0	0	0	0	0
Harris	23	5-10	0-0	2-5	7	0	3	3	1	0	12
Burach	1	1-1	0-0	0-0	2	0	0	0	0	0	2
Gorman	10	2-3	0-0	0-0	2	2	2	0	0	0	4
Wright	16	2-3	1-1	2-2	4	1	1	2	0	1	7
Presutti	1	0-1	0-0	0-0	0	0	0	0	0	0	0
DiLiegro	1	0-0	0-0	0-0	0	1	0	0	0	0	0
Team					5						
Totals	200	32-66	9-25	7-12	49	16	21	15	9	6	80

Halftime: Syracuse 38, SDSU 33. FG%: Syracuse 48.5, SDSU 35.9. 3FG%: Syracuse 36.0, SDSU 28.6. FT%: Syracuse 58.3, SDSU 54.5. Officials: Gary Maxwell, Gary Prager, Curtis Blair. Technicals: Eric Devendorf, Syracuse.

2008 NIT

(First Round)

Florida 73, San Diego State 49 March 19, 2008 • Gainesville, Fla. O'Connell Center • Att.: 5,188

GAINESVILLE, Fla. -- In its third consecutive postseason appearance and its second straight in the NIT, San Diego State was dropped by Florida, 73-49, in a firstround matchup at the O'Connell Center.

The second-seeded Gators never trailed in the game and opened the game on a 7-2 run, before the seventh-seeded Aztecs tied the score at nine with 14:12 remaining in the first half. SDSU, however, would never get closer than three points the rest of the way and Florida went into the half with a 35-23 cushion.

In the second half, the Gators' lead ballooned to 21 points with less than 10 minutes gone. San Diego State managed to cut the lead to 17 points with 5:42 left in the game, but Florida kept the Aztecs at bay as they cruised to the 24-point

For the game, the Gators shot 53.4 percent from the field, including an amazing 63.0 percent in the second half. All five starters shot above 50 percent and Florida's two leading scorers, Marresse Speights (18 points) and Nick Calathes (16 points), combined to shoot 15-for-25.

SDSU, meanwhile, was led by Ryan Amoroso's game-high numbers of 19 points and seven rebounds.

(7) SDSU	MP	FG	3FG	FT	R	F	Α	TO	В	s	TP
White	*33	0-0	0-0	0-2	1	i	0	3	0	1	0
Amoroso	*33	8-16	1-3	2-2	7	3	Õ	i	0	0	19
Williams	*29	4-8	1-3	0-0	4	4	1	3	0	0	9
Thomas	*19	0-2	0-0	0-0	3	i	i	ī	0	i	0
Gay	*30	2-5	1-3	0-0	2	1	1	1	0	0	5
Johnson	1	0-0	0-0	0-0	0	0	0	0	0	0	0
Pastorek	1	0-0	0-0	0-0	0	0	0	0	0	0	0
Lamb	9	0-1	0-0	0-0	- 1	0	1	0	1	0	0
Wade	30	5-13	0-0	1-5	2	1	7	3	0	0	11
Davis	15	2-4	1-3	0-0	0	0	0	2	0	1	5
Team					2						
Totals	200	21-49	4-12	3-9	22	11	11	14	1	3	49
(0) Fl2 l-			250					τ0			TD
(2) Florida	MP	FG 4-5	3FG	FT_	R	<u>F</u> _	A	<u>TO</u>	В	S	<u>TP</u>
Werner	*28										
Calathes			1-2	0-0	5	0	1	0	2	2	-
	*29	7-11	2-3	0-0	5	1	5	4	0	1	16
Speights	*29 *28	7-11 8-14	2-3 0-0	0-0 2-2	5	1	5	4	0	1	16 18
Speights Lucas	*29 *28 *29	7-11	2-3	0-0 2-2 1-2	5 6 0	1 3 2	5 1 4	4 2 1	0 0	0 2	16 18 8
Speights	*29 *28	7-11 8-14	2-3 0-0	0-0 2-2	5	1	5	4	0	1	16 18
Speights Lucas	*29 *28 *29	7-11 8-14 3-6	2-3 0-0 1-3	0-0 2-2 1-2	5 6 0	1 3 2	5 1 4	4 2 1	0 0	0 2	16 18 8
Speights Lucas Hodge	*29 *28 *29 *20	7-11 8-14 3-6 3-5	2-3 0-0 1-3 1-2	0-0 2-2 1-2 0-0	5 6 0 2	1 3 2 2	5 1 4 2	4 2 1 0	0 0 0	1 0 2 3	16 18 8 7
Speights Lucas Hodge Mitchell	*29 *28 *29 *20 10	7-11 8-14 3-6 3-5 1-2	2-3 0-0 1-3 1-2 1-2	0-0 2-2 1-2 0-0 0-0	5 6 0 2	1 3 2 2 1	5 1 4 2 0	4 2 1 0 2	0 0 0 0	1 0 2 3 0	16 18 8 7 3
Speights Lucas Hodge Mitchell Allen	*29 *28 *29 *20 10	7-11 8-14 3-6 3-5 1-2 1-4	2-3 0-0 1-3 1-2 1-2 1-2	0-0 2-2 1-2 0-0 0-0 0-0	5 6 0 2 1 2	1 3 2 2 1	5 1 4 2 0	4 2 1 0 2	0 0 0 0 0	1 0 2 3 0	16 18 8 7 3 3
Speights Lucas Hodge Mitchell Allen Tyus	*29 *28 *29 *20 10 15	7-11 8-14 3-6 3-5 1-2 1-4 2-5	2-3 0-0 1-3 1-2 1-2 1-2 0-0	0-0 2-2 1-2 0-0 0-0 0-0 0-0	5 6 0 2 1 2 6	1 3 2 2 1 1	5 1 4 2 0 1	4 2 1 0 2 1 0	0 0 0 0 0 0 0	1 0 2 3 0 0	16 18 8 7 3 3
Speights Lucas Hodge Mitchell Allen Tyus Parsons	*29 *28 *29 *20 10 15 18 22	7-11 8-14 3-6 3-5 1-2 1-4 2-5 2-6	2-3 0-0 1-3 1-2 1-2 1-2 0-0 0-2	0-0 2-2 1-2 0-0 0-0 0-0 0-0 1-2	5 6 0 2 1 2 6 6	1 3 2 2 1 1 1 2	5 1 4 2 0 1 1	4 2 1 0 2 1 0 0	0 0 0 0 0 0 0 3	1 0 2 3 0 0 0	16 18 8 7 3 3 4 5

Halftime: Florida 35, San Diego State 23. FG%: Florida 53.4, San Diego State 42.9. 3FG%: Florida 43.8, San Diego State 33.3. FT%: Florida 66.7, San Diego State 33.3. Officials: Jim Burr, Steve Welmer, Brent Barnaky. Technicals: None

2009 NIT

(First Round)

San Diego State 65, Weber State 49 March 17, 2009 • San Diego, Calif. Cox Arena • Att.: 4,314

SAN DIEGO -- Top-seeded San Diego State won its third-ever Division I postseason tournament game with its 65-49 first round National Invitation Tournament decision over eighth-seeded Weber State at Cox Arena.

San Diego State, which trailed for only 28 seconds in the entire game, was never threatened after Richie Williams nailed a three-pointer with 13:29 left in the first half giving the Aztecs a 12-8 lead. San Diego State subsequently unleashed a 22-4 run over the final 7:38 of the period to up, 39-17, at halftime.

Following the intermission, SDSU kept the pressure on Weber State as the Aztecs enjoyed a double-digit lead the rest of the way en route to victory.

Lorrenzo Wade continued his stellar play with 20 points and 10 rebounds, his third 20-point game and second double-double in his last four outings. Senior teammate Kyle Spain chipped in with 11 points.

Leading the way for Weber State was Kellen McCoy, who ended his night with 14 points.

(8) WSU	MP	FG	3FG	FT	R	F	Α	TO	В	s	TP
Bulligner	*25	1-4	1-4	2-2	2	3	1	2	0	0	5
Lillard	*33	4-12	0-4	2-2	7	1	1	5	0	1	10
Hansen	*27	0-6	0-5	0-0	1	0	2	- 1	0	1	0
McCoy	*33	5-10	2-6	2-2	3	1	0	3	0	1	14
Panos	*18	2-5	0-0	0-0	3	1	0	- 1	0	0	4
Cottle	1	0-2	0-1	0-0	0	0	0	0	0	0	0
Benson	2	0-0	0-0	0-0	2	0	1	0	0	0	0
Ramos	2	1-1	0-0	0-0	3	0	0	0	0	0	2
Davis	24	2-4	0-1	0-0	3	4	2	4	1	2	4
Mahoney	13	2-2	0-0	0-4	3	0	1	0	2	0	4
Morris	22	3-4	0-0	0-0	1	0	0	0	1	0	6
Team					5						
Totals	200	20-50	3-21	6-10	33	10	8	16	4	5	49
(1) SDSU	MP	FG	3FG	FT	R	F	A	TO	В	S	TP
Spain	*32	4-14	2-8	1-2	3	0	1	3	0	2	11
Wade	*32	9-14	0-2	2-2	10	2	3	2	1	1	20
White	*20	4-7	0-0	2-3	5	2	2	1	0	0	10
Amoroso	*23	3-5	1-1	0-0	3	3	1	1	1	1	7
Gay	*24	1-3	0-2	0-0	2	0	5	1	0	1	2
Island	1	0-1	0-1	0-0	0	0	0	0	0	0	0
Williams	24	3-7	2-4	0-0	2	1	1	1	0	0	8
Horton	1	0-1	0-0	0-0	0	0	0	0	0	0	0
Deutchman	2	0-0	0-0	0-0	1	0	0	0	0	0	0
Thomas	8	0-0	0-0	0-0	1	1	1	0	0	0	0
Shelton	15	1-4	0-1	2-2	5	0	1	0	0	1	4
Smith	2	0-1	0-1	0-0	0	0	0	0	0	0	0
Cheriet	16	1-5	0-1	1-2	2	2	0	- 1	1	0	3
Team					3						
Totals	200	26-62	5-21	8-11	37	11	15	10	3	6	65

Halftime: San Diego State 39, Weber State 17. FG %: San Diego State 41.9, Weber State 40.0. 3FG%: San Diego State 23.8, Weber State 14.3. FT%: San Diego State 72.7, Weber State 60.0. Officials: Ruben Ramos, Bruce Hicks, Shawn Lehiah, Technicals: None.

2009 NIT

(Second Round)

San Diego State 70, Kansas State 52 March 20, 2009 • San Diego, Calif. Jenny Craig Pavilion • Att.: 5,100

SAN DIEGO -- Due to the first and second rounds of the NCAA Women's Basketball Tournament at Cox Arena, top-seeded San Diego State moved its game with fourth-seeded Kansas State to the University of San Diego's Jenny Craig Pavilion and dismissed the Wildcats in the second round of the NIT, 70-52, in front of a capacity crowd of 5.100.

SDSU led for the entire game and was spearheaded by the efforts of Kyle Spain, Richie Williams and Billy White. Spain finished with a game-high 16 points and seven rebounds, while Williams added 14 points and a game-high four steals. White, meanwhile, went 6-for-6 from the field and ended with 15 points

SDSU led by as many as eight points nearly nine minutes into the game, but allowed K-State to creep back into it after the visitors scored the final five points of the first half to get within two, 27-25, at halftime.

The Wildcats scored the first bucket of the second half to knot the score at 27, but a layup by White gave the Aztecs a lead it would not relinquish. SDSU expanded its lead to 22 on a layup by Ryan Amoroso with 7:53 to go and the rout was on as the Aztecs cruised into the quarterfinals of the NIT.

(4) KSU	MP	FG	3FG	FT	R	F	Α	TO	В	S	TP
Sutton	*18	2-5	0-0	0-0	6	3	0	1	0	1	4
Kent	*22	3-10	0-1	2-2	6	1	2	0	0	0	8
Colon	*15	1-3	0-0	0-0	3	2	0	2	0	0	2

Pullen	*18	0-4	0-3	3-4	2	2	1	2	0	0	3
Clemente	*34	5-15	1-5	1-1	1	3	3	5	0	1	12
Brown	26	2-4	0-2	2-3	1	-1	0	3	0	1	6
Werner	2	0-2	0-2	0-0	0	0	0	0	0	0	0
Awaji	20	3-5	1-2	0-0	3	- 1	1	0	0	1	7
Samuels	22	1-6	0-2	1-2	1	4	1	3	2	2	3
Ojeleye	2	0-1	0-0	0-0	3	0	0	0	0	0	0
Anderson	21	2-5	0-0	3-4	6	- 1	0	1	1	1	7
Team					3			1			
Totals	200	19-60	2-17	12-16	35	18	8	18	3	7	52
(1) SDSU	MP	FG	3FG	FT	R	F	Α	TO	В	s	TP
Spain	*31	5-13	0-2	6-7	7	2	2	2	0	2	16
Wade	*31	3-11	0-1	2-2	4	2	4	3	0	2	8
White	*24	6-6	0-0	3-4	4	3	- 1	0	3	1	15
Amoroso	*25	3-5	0-2	1-2	3	2	3	3	0	0	7
Williams	*32	4-5	2-2	4-4	3	2	- 1	4	0	4	14
Island	1	0-0	0-0	0-0	0	0	0	0	0	0	0
Horton	1	0-0	0-0	0-0	0	0	0	0	0	0	0
Deutchman	1	0-0	0-0	0-0	1	0	0	0	0	0	0
Thomas	6	0-0	0-0	0-1	0	0	- 1	0	0	1	0
Gay	16	1-1	0-0	0-0	0	- 1	0	1	0	0	2
Shelton	18	3-5	0-1	0-0	1	3	2	1	0	1	6
Smith	1	0-0	0-0	0-0	0	0	0	0	0	0	0
Cheriet	13	1-3	0-1	0-0	2	2	0	0	0	0	2
<u>Team</u>					7			_1_			
Totals	200	26-49	2-9	16-20	32	17	14	15	3	11	70

Halftime: San Diego State 27, Kansas State 25. FG %: San Diego State 53.1, Kansas State 31.7. 3FG%: San Diego State 22.2, Kansas State 11.8. FT%: San Diego State 80.0, Kansas State 75.0. Officials: Michael Irving, Martin Cota, Bobby McRoy. Technicals: None.

2009 NIT

(Quarterfinal)

San Diego State 70, Saint Mary's 66 March 25, 2009 • San Diego, Calif. Cox Arena • Att.: 12,414

SAN DIEGO -- San Diego State held its last game of the 2008-09 season at Cox Arena in front of a sold-out crowd of 12,414 for the NIT Quarterfinals against second-seeded Saint Mary's.

The Aztecs got out to an early 16-point lead, holding the Gaels scoreless with 11:07 to play in the first half.

SDSU maintained its lead throughout the game with Saint Mary's tying the score only once during the contest. San Diego State's Richie Williams was able to contain the Gaels' sophomore star, Patrick Mills, to 7-of-24 shooting for the game. Aztec Billy White proved to be a dominating presence in the paint by going 8-for-12 and had a team high of 17 points.

San Diego State went into halftime with an 11-point lead. When the two teams got back into action, the Aztecs continued to roll, scoring 42 of their 70 points in the paint. SDSU benefited from Saint Mary's mistakes by tallying 12 points off turnovers.

The Gaels would only tie the score once and were never able to take the lead away from SDSU despite outscoring the Aztecs 38-31 in the second half. In the end, it was San Diego State's speed and Saint Mary's mistakes that would decide

With the win, the Aztecs headed to New York to play at Madison Square Garden. The 26th San Diego State win extended its school record and the marked farthest any SDSU team had advanced in the postseason.

(2) SMC	MP	FG	3FG	FT	R	F	Α	TO	В	s	TP
Simpson	*36	3-7	0-0	5-11	14	2	0	1	0	2	11
Samhan	*32	4-11	0-0	2-2	12	4	2	1	5	1	10
Mills	*40	7-24	4-13	0-1	1	5	5	5	0	1	18
Hunter	*32	4-10	1-5	0-0	6	3	0	1	1	2	9
McConnell	*4	0-0	0-0	0-0	0	0	0	1	0	0	0
Hughes	23	5-8	1-4	0-0	- 1	2	2	1	0	0	11
O'Leary	21	2-2	1-1	0-0	3	- 1	0	0	0	0	5
Smith	10	1-5	0-2	0-0	3	2	0	1	0	0	2
Walker	0+	0-0	0-0	0-0	0	0	0	0	0	0	0
Allen	2	0-0	0-0	0-0	0	0	1	0	0	0	0
Team					2						
Totals	200	26-67	7-25	7-14	43	19	10	11	6	6	66
(1) SDSU	MP	FG	3FG	FT	R	F	A	TO.	В	s	TP
(1) SDSU Spain	*28	5-11	1-3	0-0	6	4	2	1	B	1	11
(1) SDSU Spain Wade	*28 *36	5-11 5-13	1-3 0-1	0-0 0-0	6 4	4	2 1	1 3			11 10
(1) SDSU Spain	*28 *36 *24	5-11	1-3	0-0	6	4 1 2	2 1 0	1 3 0	0	1	11
(1) SDSU Spain Wade White Amoroso	*28 *36 *24 *31	5-11 5-13	1-3 0-1	0-0 0-0	6 4	4 1 2 4	2 1 0 2	1 3 0 3	0	1 2	11 10
(1) SDSU Spain Wade White	*28 *36 *24	5-11 5-13 8-12	1-3 0-1 0-0	0-0 0-0 1-1	6 4 4	4 1 2	2 1 0	1 3 0	0 0	1 2 0	11 10 17
(1) SDSU Spain Wade White Amoroso	*28 *36 *24 *31	5-11 5-13 8-12 4-9	1-3 0-1 0-0 2-3	0-0 0-0 1-1 2-2	6 4 4 6	4 1 2 4	2 1 0 2	1 3 0 3	0 0 0	1 2 0 0	11 10 17 12
(1) SDSU Spain Wade White Amoroso Williams	*28 *36 *24 *31 *29	5-11 5-13 8-12 4-9 2-5	1-3 0-1 0-0 2-3 0-1	0-0 0-0 1-1 2-2 4-6	6 4 4 6 4	4 1 2 4 2	2 1 0 2 5	1 3 0 3 2	0 0 0 1	1 2 0 0 2	11 10 17 12 8
(1) SDSU Spain Wade White Amoroso Williams Thomas	*28 *36 *24 *31 *29 7	5-11 5-13 8-12 4-9 2-5 0-1	1-3 0-1 0-0 2-3 0-1 0-0	0-0 0-0 1-1 2-2 4-6 0-0	6 4 4 6 4 1	4 1 2 4 2 0	2 1 0 2 5	1 3 0 3 2 0	0 0 0 1 0	1 2 0 0 2 0	11 10 17 12 8 0
(1) SDSU Spain Wade White Amoroso Williams Thomas Gay	*28 *36 *24 *31 *29 7 19	5-11 5-13 8-12 4-9 2-5 0-1 0-2	1-3 0-1 0-0 2-3 0-1 0-0 0-1	0-0 0-0 1-1 2-2 4-6 0-0 0-0	6 4 4 6 4 1 2	4 1 2 4 2 0 0	2 1 0 2 5 1	1 3 0 3 2 0 0	0 0 0 1 0 0	1 2 0 0 2 0 1	11 10 17 12 8 0
C1) SDSU Spain Wade White Amoroso Williams Thomas Gay Shelton	*28 *36 *24 *31 *29 7 19 20	5-11 5-13 8-12 4-9 2-5 0-1 0-2 1-6	1-3 0-1 0-0 2-3 0-1 0-0 0-1	0-0 0-0 1-1 2-2 4-6 0-0 0-0 3-7	6 4 4 6 4 1 2 6	4 1 2 4 2 0 0 2	2 1 0 2 5 1 1 2	1 3 0 3 2 0 0	0 0 0 1 0 0	1 2 0 0 2 0 1	11 10 17 12 8 0 0 5

Halftime: San Diego State 39, Saint Mary's 28. FG %: San Diego State 44.3, Saint Mary's 38.8. 3FG%: San Diego State 40.0, Saint Mary's 28.0. FT%: San Diego State 66.7, Saint Mary's 50.0. Officials: Mike Scyphers, Kevin Brill, Rick Batsell. Technicals: None

2009 NIT

(Semifinal

Baylor 76, San Diego State 62 March 31, 2009 • New York, N.Y. Madison Square Garden • Att.: 11,352

NEW YORK -- SDSU was eliminated in the semifinal round in Madison Square Garden, ending its run for its first NIT Championship in a 76-62 loss to Baylor.

The Aztecs' chances at victory were deflated behind the perimeter as Baylor successfully relied on the 3-point shot, shooting 11-22 from the arc to pull away with a convincing win.

The Bears were anchored by Curtis Jerrells in the first half where he dropped 19 of his 24 points. The Aztecs were able to manage a close game in the opening 11:45 as a basket by Ryan Amoroso gave San Diego State the lead, 21-20.

In the ensuing possession, Baylor's Jerrells hit a three-pointer that ignited a 10-0 run. But SDSU managed to fight back as they closed out the period trailing by one point, 34-35.

Baylor's hot shooting performance proved to be too much in the second half. A layup by Amoroso to start the period was the last lead SDSU enjoyed. Baylor was anchored by another key player, this time by LaceDarius Dunn who scored 14 of his 23 points in the second half and was a vital part of the Bears' 17-4 run.

(3) Baylor	MP	FG	3FG	FT	R	F	Α	TO	В	s	TP
Rogers	*37	6-9	0-0	2-2	7	0	1	2	0	0	14
Lomers	*24	2-4	0-0	2-2	5	1	0	1	2	0	6
Jerrells	*35	8-11	3-5	6-11	4	2	4	1	0	3	25
Dunn	*35	7-12	6-9	3-4	6	1	2	3	0	1	23
Carter	*33	3-8	2-4	0-0	2	2	3	0	0	2	8
Ellis	1	0-0	0-0	0-0	0	1	0	0	0	0	0
Acy	1	0-0	0-0	0-0	0	0	0	1	1	0	0
Dugat	17	0-5	0-3	0-0	1	2	0	2	0	1	0
Diene	14	0-0	0-0	0-0	2	1	1	1	0	0	0
Jones	3	0-1	0-1	0-0	- 1	0	0	0	0	0	0
Team					0						
Totals	200	26-50	11-22	13-19	28	10	11	11	3	7	76
(1) SDSU	MP	FG	3FG	FT	R	F	Α	TO.	В	S	TP
Wade	*35	4-10	2-4	0-1	3	4	2	5	0	1	10
White	*29	4-5	0-0	2-2	4	4	0	0	0	1	20
Amoroso	*21	3-7	1-2	2-2	5	0	2	2	1	1	6
Williams	*34	0-7	0-5	0-0	5	4	4	1	0	3	10
Spain	*26	5-9	3-5	2-2	2	1	3	4	0	1	8
Island	0+	0-0	0-0	0-0	0	0	0	0	0	0	5
Horton	0+	0-0	0-0	0-0	0	0	0	0	0	0	2
Deutchman	0+	0-0	0-0	0-0	0	0	0	0	0	0	10
Thomas	0+	0-0	0-0	0-0	1	0	0	0	0	0	10
Gay	26	2-9	2-6	0-0	2	0	3	0	0	1	10
Shelton	18	4-6	1-1	1-1	7	4	1	1	1	0	10
Smith	0+	0-0	0-0	0-0	0	0	0	0	0	0	10
Cheriet	11	1-2	0-0	0-2	- 1	0	0	2	0	0	10
<u>Team</u>					4						
Totals	200	23-55	9-23	7-10	34	17	15	15	2	8	62

Halftime: San Diego State 34, Baylor 35. FG %: Baylor 52.0, San Diego State 41.8. 3FG%: Baylor 50.0, San Diego State 39.1. FT%: San Diego State 70.0, Baylor 68.4. Officials: Jim Burr, Bob Donato, Earl Walton. Technicals: None.

2010 NCAA Tournament

(First Round)

No. 15/14 Tennessee 62, San Diego State 59
March 18, 2010 • Providence, R.I.
Dunkin' Donuts Center • Att.: 10,788

PROVIDENCE, R.I. -- San Diego State had its second-half rally fall short as the 11th-seeded Aztecs dropped a 62-59 decision to sixth-seeded and No. 15/14 Tennessee in the first round of the NCAA tournament.

SDSU found itself down 34-26 at halftime after shooting 32.1 percent from the field, including a 2-for-12 effort from three-point range. Despite the poor shooting, the Aztecs were in the game until a 12-7 Volunteer run to end the half propelled the SEC school to its advantage at intermission.

Coming out of the break, San Diego State methodically chipped away at its deficit and put together a 19-10 scoring run to give the Aztecs a 45-44 lead with 9:20 to go in regulation. The lead was short-lived after Tennessee scored six unanswered points and took a five-point lead.

Over the course of the final 5:13, SDSU stayed within striking distance and cut the Volunteer lead to one point on three different occasions, the last of which saw D.J. Gay connect on three free throws with nine seconds left after Melvin Goins fouled the Aztec guard on a three-point attempt.

Down by one with nine seconds to go, SDSU fouled Wayne Chism, who knocked down both attempts, and gave the Vols a three-point lead. After the successful attempts, San Diego State raced the ball down the court and Kawhi Leonard's three-point attempt was off the mark giving UT the win.

(11) SDSU	MP	FG	3FG	FT	R	F	Α	TO	В	S	TP
Leonard	*33	5-15	0-4	2-2	10	3	2	2	3	2	12

White	*29	3-7	0-0	1-2	1	1	1	2	0	0	7
Thomas	*38	2-6	0-0	4-6	4	2	4	3	2	1	8
Gay	*40	4-8	2-6	6-6	3	2	1	1	0	0	16
Davis	*28	4-6	1-3	2-3	3	3	0	1	0	0	11
Shelley	3	0-3	0-1	0-0	- 1	1	1	0	0	0	0
Carlwell	13	1-3	0-1	1-2	6	0	0	0	0	0	3
Tapley	16	1-4	0-3	0-0	2	4	1	1	1	0	2
Team					3						
Totals	200	20-52	3-18	16-21	33	16	10	10	6	3	59
(6) UT	MP	FG	3FG	FT	R	F	Α	TO	В	s	TP
Chism	*35	4-12	1-3	2-2	5	3	0	2	1	1	11
Williams	*22	0-3	0-0	2-2	8	4	1	1	0	0	2
Maze	*23	3-7	1-2	4-4	0	2	2	0	0	0	11
Prince	*32	5-9	0-1	5-8	6	2	2	2	1	1	15
Hopson	*26	3-9	2-5	0-0	3	2	3	3	0	1	8
McBee	5	0-2	0-1	0-0	- 1	1	0	0	0	0	0
Hall	8	0-1	0-0	0-0	2	1	1	0	0	0	0
Goins	19	5-7	4-5	1-2	- 1	1	0	0	0	0	15
Pearl	15	0-1	0-0	0-0	2	2	1	0	0	0	0
Tatum	15	0-1	0-0	0-0	1	1	0	2	1	0	0
Team					3			1			
Totals	200	20-52	8-17	14-18	32	19	10	11	3	3	62

Halftime: Tennessee 34, San Diego State 26. FG %: San Diego State 38.5, Tennessee 38.5.

3FG%: Tennessee 47.1, San Diego State 16.7. FT%: Tennessee 77.8, San Diego State 76.2.

Officials: Paul H. Janssen, Gerry D. Pollard, Sean Casady. Technicals: None.

2011 NCAA Tournament

(First Round)

No. 6/5 San Diego State 68, Northern Colorado 50 March 17, 2011 • Tucson, Ariz. McKale Center • Att.: 10,101

TUCSON, Ariz. - No. 6/5 San Diego State, the No. 2 seed in the West Region, picked up its first-ever Division I NCAA tournament victory with a 68-50 win over 15th-seeded Northern Colorado.

The Aztecs, who were making their seventh NCAA Tournament appearance, snapped a six-game losing streak in the Division I tournament.

San Diego State struggled in the first half as they made just 32.4 percent of its shots, many of which were at the rim. Kawhi Leonard, Billy White and Chase Tapley, however, were effective as they combined for 26 of SDSU's 30 first-half points. Despite getting production from the aforementioned trio, the Aztecs had trouble stopping the Bears, but still led, 30-24, at halftime.

Early in the second half, NC's Devon Beitzel cut the SDSU lead to three with one of his six three-pointers, but the Aztecs had an answer. San Diego State received back-to-back threes from D.J. Gay and James Rahon, a jumper from Rahon, another three from Rahon and a jumper from White to turn in a 13-0 run, which gave SDSU a 16-point lead.

The Bears cut their deficit to 12 after consecutive buckets, but would get no closer as the Aztecs secured a spot in the third round against Temple.

(15) NC	MP	FG	3FG	FT	R	F	Α	TO	В	S	TP
Kaba	*38	4-14	1-6	1-3	6	0	2	- 1	0	1	10
Kingman	*19	0-5	0-3	0-0	1	3	2	2	0	0	0
Montgomery	*33	1-6	0-1	0-0	12	0	1	- 1	0	0	2
Lloyd	*36	4-7	1-1	0-0	2	1	3	2	0	0	9
Beitzel	*37	8-17	6-10	3-3	3	2	0	- 1	0	1	25
Addo	9	1-2	0-0	0-2	0	0	0	0	0	0	2
Garnica	4	0-1	0-1	0-0	0	0	0	- 1	0	0	0
Unruh	5	0-0	0-0	0-0	1	0	0	0	0	0	0
Proctor	19	1-4	0-0	0-0	6	1	0	0	0	0	2
<u>Team</u>					2			_1_			
Totals	200	19-56	8-22	4-8	33	7	8	9	0	2	50
(2) SDSU	MP	FG	3FG	FT	R	F	A	TO	В	s	TP
(2) SDSU Thomas	MP *26	FG 2-6	3FG 0-0	FT 0-1	R	F	1	TO	B 1	0	<u>TP</u>
Thomas	*26	2-6	0-0	0-1	4	1	1	0	1	0	4
Thomas Leonard	*26 *36	2-6 9-14	0-0 3-5	0-1 0-0	4 10	1 2	1	0	1	0	4 21
Thomas Leonard White	*26 *36 *34	2-6 9-14 5-13	0-0 3-5 1-2	0-1 0-0 1-2	4 10 13	1 2 2	1 2 2	0 1 1	1 1 0	0 0 3	4 21 12
Thomas Leonard White Tapley	*26 *36 *34 *27	2-6 9-14 5-13 5-11	0-0 3-5 1-2 2-6	0-1 0-0 1-2 2-3	4 10 13 4	1 2 2 2	1 2 2 3	0 1 1	1 1 0 1	0 0 3 1	4 21 12 14
Thomas Leonard White Tapley Gay	*26 *36 *34 *27 *34	2-6 9-14 5-13 5-11 2-11	0-0 3-5 1-2 2-6 1-5	0-1 0-0 1-2 2-3 0-0	4 10 13 4 4	1 2 2 2 0	1 2 2 3 3	0 1 1 1 0	1 1 0 1	0 0 3 1 0	4 21 12 14 5
Thomas Leonard White Tapley Gay Carlwell	*26 *36 *34 *27 *34	2-6 9-14 5-13 5-11 2-11 0-2	0-0 3-5 1-2 2-6 1-5 0-0	0-1 0-0 1-2 2-3 0-0 0-0	4 10 13 4 4 4	1 2 2 2 0 1	1 2 2 3 3 0	0 1 1 1 0 0	1 1 0 1 1	0 0 3 1 0	4 21 12 14 5 0
Thomas Leonard White Tapley Gay Carlwell Shelton	*26 *36 *34 *27 *34 10	2-6 9-14 5-13 5-11 2-11 0-2 0-2	0-0 3-5 1-2 2-6 1-5 0-0 0-1	0-1 0-0 1-2 2-3 0-0 0-0 0-0	4 10 13 4 4 4 2	1 2 2 2 0 1	1 2 2 3 3 0 0	0 1 1 1 0 0	1 0 1 1 1 0	0 0 3 1 0 0	4 21 12 14 5 0
Thomas Leonard White Tapley Gay Carlwell Shelton Rahon	*26 *36 *34 *27 *34 10 10	2-6 9-14 5-13 5-11 2-11 0-2 0-2 4-7	0-0 3-5 1-2 2-6 1-5 0-0 0-1 2-3	0-1 0-0 1-2 2-3 0-0 0-0 0-0 2-2	4 10 13 4 4 4 2 1	1 2 2 2 0 1 0	1 2 2 3 3 0 0	0 1 1 1 0 0 0	1 0 1 1 1 0 0	0 0 3 1 0 0 0	4 21 12 14 5 0 0

Halftime: San Diego State 30, Northern Colorado 24. FG%: San Diego State 40.9, Northern Colorado 33.9. 3FG%: San Diego State 40.9, Northern Colorado 36.4. FT%: San Diego State 62.5, Northern Colorado 50.0. Officials: Ted Valentine, Greg Nixon, Terry M. Moore. Tachnicals: None

2011 NCAA Tournament

(Second Round)

No. 6/5 San Diego State 71, Temple 64 (20t) March 19, 2011 • Tucson, Ariz. McKale Center • Att.: 11,127

TUCSON, Ariz. - No. 6/5 San Diego State needed two overtime sessions to hold off Temple, 71-64, in the third round of the NCAA tournament.

The Aztecs, who went 15,713 days between NCAA tournament victories and entered the tourney having never won a Division I NCAA tournament game, found themselves with two wins in nearly 50 hours and a spot in the Sweet 16.

Getting to the regional semifinals looked like a lock in the first half as SDSU was rolling and enjoying an 11-point lead with 3:13 left before halftime. Temple, however, closed the gap in a hurry, rattling off six straight points to trail, 36-31, at the break.

In the second half, things still looked promising for the Aztecs as they led, 52-45, with 7:16 remaining in regulation. But as the clock ticked, San Diego State had a hard time finding the bottom of the net and defending the Owls. After Billy White's jumper with 7:16 left, Temple went on a 9-2 run to tie the game at 54. SDSU's Chase Tapley had a chance to win the game in the final seconds, but his driving layup was contested and off the mark.

In the first OT, Juan Fernandez immediately hit a three and scored the Owls' first five points, but Kawhi Leonard answered with four straight points and was followed by a three-point play from Malcolm Thomas. Again, the Aztecs had a chance to win the game in the final moments, but Thomas' baby jumper missed.

In what proved to be the final five minutes, SDSU buckled down defensively and continued to go to the hoop, which resulted in it outscoring Temple, 10-3, to secure the victory.

(7) TU	MP	FG	3FG	FT	R	F	Α	TO	В	S	TP
Allen	*50	5-16	0-1	2-2	11	1	3	0	- 1	0	12
Jefferson	*50	2-8	0-0	1-3	12	2	2	0	0	0	5
Fernandez	*38	5-16	4-6	0-0	- 1	3	0	1	0	0	14
Brown	*9	1-3	0-1	0-0	0	0	1	1	0	0	2
Moore	*49	7-12	1-2	2-2	4	4	2	4	0	0	17
Wyatt	41	5-11	1-4	3-4	2	3	4	3	0	2	14
DiLeo	12	0-0	0-0	0-0	0	1	1	1	0	1	0
Randall	1	0-0	0-0	0-0	0	0	0	1	0	0	0
Team					5						
Totals	250	25-66	6-14	8-11	35	15	13	11	-1	3	64
(2) SDSU	MP	FG	3FG	FT	R	F	Α	TO	В	s	TP
(2) SDSU Thomas	MP *45	FG 6-12	3FG 0-0	FT	R 9	3	3	TO	B	S	TP
Thomas	*45	6-12	0-0	1-1	9	3	3	3	4	1	13
Thomas Leonard	*45 *46	6-12 5-14	0-0 0-1	1-1 6-6	9 9	3	3 3	3 4	4	1	13 16
Thomas Leonard White	*45 *46 *43	6-12 5-14 8-15	0-0 0-1 0-0	1-1 6-6 0-0	9 9 13	3 3 3	3 3 1	3 4 2	4 0 1	1 2 1	13 16 16
Thomas Leonard White Tapley	*45 *46 *43 *39	6-12 5-14 8-15 4-6	0-0 0-1 0-0 4-5	1-1 6-6 0-0 0-0	9 9 13 1	3 3 3 2	3 3 1 0	3 4 2	4 0 1 0	1 2 1 2	13 16 16 12
Thomas Leonard White Tapley Gay	*45 *46 *43 *39 *50	6-12 5-14 8-15 4-6 3-13	0-0 0-1 0-0 4-5 1-4	1-1 6-6 0-0 0-0 2-2	9 9 13 1 6	3 3 3 2 0	3 3 1 0 5	3 4 2 1	4 0 1 0	1 2 1 2 0	13 16 16 12 9
Thomas Leonard White Tapley Gay Carlwell	*45 *46 *43 *39 *50 8	6-12 5-14 8-15 4-6 3-13 1-2	0-0 0-1 0-0 4-5 1-4 0-0	1-1 6-6 0-0 0-0 2-2 0-0	9 9 13 1 6	3 3 2 0 1	3 3 1 0 5	3 4 2 1 1	4 0 1 0 0	1 2 1 2 0 0	13 16 16 12 9
Thomas Leonard White Tapley Gay Carlwell Shelton	*45 *46 *43 *39 *50 8 4	6-12 5-14 8-15 4-6 3-13 1-2 0-0	0-0 0-1 0-0 4-5 1-4 0-0 0-0	1-1 6-6 0-0 0-0 2-2 0-0 0-0	9 9 13 1 6 1	3 3 2 0 1	3 3 1 0 5 1	3 4 2 1 1 1	4 0 1 0 0 0	1 2 1 2 0 0	13 16 16 12 9 2 0

Halftime: San Diego State 36, Temple 31. End of Regulation: San Diego State 54, Temple 54. End of Overtime: San Diego State 61, Temple 61. F69%: San Diego State 43.1, Temple 37. 9. 3F6%: San Diego State 54.5, Temple 42.9. FT96: San Diego State 100.0, Temple 72.7. Officials: Ted Valentine, Michael Stephens, Greg Nixon. Technicals: None.

2011 NCAA Tournament

(Sweet 16)

No. 9/8 UConn 74, No. 6/5 San Diego State 67 March 24, 2011 • Anaheim, Calif. Honda Center • Att.: 17,890

ANAHEIM, Calif. - No. 6/5 San Diego State was unable to keep its magical NCAA tournament run going as the second-seeded Aztecs dropped a 74-67 decision to No. 3 seed and No. 9/8 Connecticut in the West Regional semifinal at the Honda Center

SDSU found itself trailing UConn, 36-27, at halftime after shooting 38.7 percent from the field. The Aztecs kept the game close until the Huskies went on a 6-0 run to close out the first half.

San Diego State came out of the break and chipped away at its deficit by putting together a 16-6 scoring run to take a 43-42 lead with 13:05 left in the second half. UConn quickly took the lead back, but SDSU kept within striking distance

After three ties, the Aztecs appeared to have gained the upper-hand after taking a 53-49 lead with 9:25 remaining in regulation. A technical foul, however, resulted in two momentum-killing free throws. The Huskies slowly regained the lead from there and attempted to out the game out of reach with a 11-2 run.

SDSU, however, clawed its way back to cut the margin to 65-64 on a three-pointer by D.J. Gay. UConn responded once again and finished the game

on an 9-3 run to spoil the Aztecs' comeback and clinch the victory.

(3) UCONN	MP	FG	3FG	FT	R	F	Α	TO	В	s	TP
Olander	*5	1-2	0-0	0-0	- 1	0	0	0	0	0	2
Smith	*32	2-4	1-2	0-0	8	3	- 1	1	2	1	5
Oriakhi	*35	2-7	0-0	1-2	9	3	2	2	1	0	5
Lamb	*30	9-11	3-3	3-4	2	3	- 1	- 1	0	1	24
Walker	*40	12-25	4-8	8-10	3	1	3	4	0	2	36
Beverly	3	0-0	0-0	0-0	0	2	0	0	0	0	0
Coombs-McDaniel	24	0-3	0-1	0-0	4	1	0	0	0	0	0
Giffey	1	0-0	0-0	0-0	0	1	0	0	0	0	0
Napier	21	1-5	0-2	0-0	3	2	6	- 1	0	1	2
Okwandu	9	0-0	0-0	0-0	0	0	0	0	0	0	0
Team					5						
Totals	200	27-57	8-16	12-16	35	16	13	9	3	5	74
(2) SDSU	MP	FG	3FG	FT	R	F	Α	TO	В	s	TP
Thomas	*33	6-11	0-0	1-4	8	2	3	0	0	0	13
Leonard	*29	5-12	1-4	1-2	9	4	4	2	0	0	12
White	*39	6-8	0-0	2-4	4	2	2	1	0	1	14
Tapley	*32	2-10	1-7	0-0	3	3	2	2	1	0	5
Gay	*35	5-15	4-9	2-3	4	1	0	3	0	2	16
Carlwell	7	1-3	0-0	0-0	- 1	0	0	0	0	0	2
Shelton	1	0-0	0-0	0-0	0	0	0	0	0	0	0
Rahon	18	1-4	1-2	0-0	- 1	0	2	0	0	0	3
Franklin, J.	6	1-1	0-0	0-0	2	2	- 1	1	0	1	2
Team					5						
Totals	200	27-64	7-22	6-13	37	14	14	9	1	4	67

Halftime: Connecticut 36, San Diego State 27. FG%: Connecticut 47.4, San Diego State 42.2. 3F6%: Connecticut 50.0, San Diego State 31.8. FT%: Connecticut 75.0, San Diego State 42. 46.2. Officials: Tom O'Neill, Steve Olson, Patrick Adams. Technicals: San Diego State - Kawhi Leonard. Jamaal Franklin.

2012 NCAA Tournament

(First Round)

North Carolina State 79, No. 22/23 San Diego State 65 March 16, 2012 • Columbus, Ohio Nationwide Arena • Att.: 17,030

COLUMBUS, Ohio — No. 22/23 San Diego State was unable to advance past the second round of the NCAA tournament, dropping a 79-65 decision to No. 11 seed North Carolina State at Nationwide Arena.

SDSU found itself down by just four, 33-29, at the half despite shooting 37.9 percent from the field. The Aztecs, however, shot 40 percent from three-point range compared to the 16.7 percent by the Wolfpack. NC State's 51.9 shooting percentage and 20-13 rebound advantage made up for the lack of three-point shots.

Coming out of the break, San Diego State managed to cut the deficit to one on a three-pointer by Chase Tapley. That would be short lived as North Carolina State used an 8-2 run to extend its lead to 43-36.

The Aztecs kept it close despite being down by as many as nine points and managed to pull within three after scoring on five consecutive possessions. Wolfpack head coach Mark Gottfried then called a timeout that sparked a 9-4 run and extended NC State's lead to 10 with 5:37 remaining.

From there, the Wolfpack never looked back and eventually won by a 14-point margin.

(11) NCSU	MP	FG	3FG	FT	R	F	Α	TO	В	S	TP
Howell	*28	10-12	0-0	2-4	2	4	2	1	1	1	22
Leslie	*32	5-10	0-1	5-9	5	3	1	1	0	0	15
Wood	*32	4-8	1-4	1-1	3	2	0	1	1	0	10
Brown	*40	5-9	2-2	5-6	9	1	8	5	1	2	17
Williams	*34	3-7	0-0	0-0	7	1	2	0	0	0	6
Painter	19	4-5	0-0	1-1	2	2	0	1	0	0	9
Johnson	15	0-2	0-2	0-0	3	0	0	1	0	0	0
Team					7						
Totals	200	31-53	3-9	14-21	38	13	13	10	3	3	79
(6) SDSU	MP	FG	3FG	FT	R	F	Α	TO	В	S	TP
(6) SDSU Shelton	MP *13	FG 0-2	3FG 0-0	FT 0-0	R 2	F	A	TO	B	S	<u>TP</u>
Shelton	*13	0-2	0-0	0-0	2	4	1	0	0	0	0
Shelton Thames	*13 *36	0-2 2-8	0-0 0-2	0-0 1-2	2	4	1	0 2	0	0	0
Shelton Thames Rahon	*13 *36 *34	0-2 2-8 5-11	0-0 0-2 1-5	0-0 1-2 0-0	2 3 3	4 2 1	1 1 0	0 2 1	0 0	0 1 0	0 5 11
Shelton Thames Rahon Franklin, J.	*13 *36 *34 *37	0-2 2-8 5-11 6-15	0-0 0-2 1-5 4-9	0-0 1-2 0-0 7-7	2 3 3 8	4 2 1 4	1 1 0 2	0 2 1 3	0 0 0	0 1 0	0 5 11 23
Shelton Thames Rahon Franklin, J. Tapley	*13 *36 *34 *37 *36	0-2 2-8 5-11 6-15 7-18	0-0 0-2 1-5 4-9 3-7	0-0 1-2 0-0 7-7 2-3	2 3 3 8 6	4 2 1 4 2	1 1 0 2 4	0 2 1 3 2	0 0 0 1	0 1 0 1	0 5 11 23 19
Shelton Thames Rahon Franklin, J. Tapley Franklin, L.	*13 *36 *34 *37 *36 4	0-2 2-8 5-11 6-15 7-18 0-1	0-0 0-2 1-5 4-9 3-7 0-0	0-0 1-2 0-0 7-7 2-3 0-0	2 3 3 8 6 0	4 2 1 4 2 0	1 1 0 2 4	0 2 1 3 2 0	0 0 0 1 0	0 1 0 1 1	0 5 11 23 19 0
Shelton Thames Rahon Franklin, J. Tapley Franklin, L. Green	*13 *36 *34 *37 *36 4 22	0-2 2-8 5-11 6-15 7-18 0-1 1-4	0-0 0-2 1-5 4-9 3-7 0-0	0-0 1-2 0-0 7-7 2-3 0-0 0-0	2 3 3 8 6 0	4 2 1 4 2 0	1 1 0 2 4 1	0 2 1 3 2 0 0	0 0 0 1 0 0	0 1 0 1 1 0 0	0 5 11 23 19 0 2

Halftime: North Carolina State 33, San Diego State 29. FG%: North Carolina State 58.5, San Diego State 37.7. 3FG%: San Diego State 34.8, North Carolina State 33.3. FT%: San Diego State 78.6, North Carolina State 66.7. Officials: Doug Shows, Mike Nance, Bert Smith. Technicals: None.

2013 NCAA Tournament

(First Round)

San Diego State 70, Oklahoma 55 March 22, 2013 • Philadelphia, Pa. Wells Fargo Center • Att.: 20,125

PHILADELPHIA - Seventh-seeded San Diego State rallied from a nine-point firsthalf deficit to beat 10th-seeded Oklahoma, 70-55, in the second round of the NCAA Tournament at Wells Fargo Center.

The win marked the third in program history and the third in the last three seasons for SDSU, which was 0-6 in the NCAA tournament prior to the 2011 ramagian

Jamaal Franklin led the way for the Aztecs with 21 points, eight rebounds, five assists and two steals. James Rahon added 17 points in 19 minutes off the bench and DeShawn Stephens collected a career-high 11 boards.

The Sooners broke the game open midway through the first half as a 12-0 surge propelled them to a 23-14 lead with 9:40 to go in the first half. The Aztecs, however, closed on a 17-10 run to trail, 33-31, at halftime.

In the final 20 minutes, SDSU took control of the boards, aided by five offensive and defensive rebounds by Stephens, and subsequently took control of the game.

Oklahoma led 36-35 with 18:03 left in regulation and it marked the final time the Sooners would have the lead. After OU tied the game at 48-48, SDSU went on an 8-0 run and never looked back. Romero Osby temporarily stopped the Aztec surge with a three-pointer, but San Diego State responded with seven unanswered points to move ahead by 12 with 2:11 to play and eventually sealed the 15-point victory.

SDSU finished with a 40-29 rebounding advantage after being minus-2 in the category at halftime. The Aztecs also held the Sooners to 37.0-percent shooting in the second half, while shooting 46.2 percent in the final 20 minutes themselves. SDSU also set a season-high for free-throw accuracy, finishing at 94.1 percent.

FT R F A TO R S TP

FG 3FG

(10) 00	INIP	ru	<u> əru</u>	rı		<u> </u>	A	10	D_	<u> </u>	<u>Ir</u>
M'Baye	*24	4-10	0-3	0-0	4	3	1	- 1	0	0	8
0sby	*37	9-15	2-3	2-3	8	3	2	- 1	0	1	22
Grooms	*18	1-3	1-2	0-0	0	1	3	2	0	0	3
Pledger	*22	1-8	1-6	0-0	2	4	0	0	0	0	3
Hornbeak	*24	2-5	0-2	1-2	2	4	1	0	0	1	5
Hield	25	2-5	0-3	0-0	4	3	1	2	0	1	4
Fitzgerald	3	0-0	0-0	0-0	0	0	0	0	0	0	0
Cousins	22	2-6	1-1	1-3	5	2	2	2	0	1	6
Neal	9	0-1	0-1	0-0	2	0	0	0	0	0	0
Clark	16	2-5	0-0	0-0	1	0	0	- 1	2	2	4
Team					_1						
Tarada	200	23-58	5-21	4-8	29	20	10	9	2	6	55
Totals	200	23-30	J-21	4-0	27	20	10	7		0	"
	MP	23-36 FG	3FG	4-0 FT	27 R	20 F	Α	7 TO	В	s	TP
(7) SDSU O'Brien								-	_		
(7) SDSU O'Brien	MP	FG	3FG	FT	R	F	A	TO	В	s	TP
(7) SDSU O'Brien Stephens	MP *28	FG 2-3	3FG 0-0	FT 2-2	R 4	F	A 3	TO	B 1	S	<u>TP</u>
(7) SDSU O'Brien Stephens Thames	MP *28 *26	FG 2-3 3-6	3FG 0-0 0-0	FT 2-2 1-2	R 4	F 2 2	A 3	TO 2 2	1 1	S 0 0	TP 6 7
(7) SDSU O'Brien Stephens Thames Franklin, J.	*28 *26 *34	FG 2-3 3-6 2-9	3FG 0-0 0-0 1-4	2-2 1-2 0-0	4 11 6	2 2 0	3 1 4	TO 2 2 3	1 1 0	S 0 0 1	TP 6 7 5
(7) SDSU O'Brien Stephens Thames	*28 *26 *34 *37	2-3 3-6 2-9 6-13	3FG 0-0 0-0 1-4 2-3	2-2 1-2 0-0 7-7	R 4 11 6 8	2 2 0 3	3 1 4 5	2 2 2 3 2	1 1 0 0	0 0 1 2	TP 6 7 5 21
(7) SDSU O'Brien Stephens Thames Franklin, J. Tapley	*28 *26 *34 *37 *28	2-3 3-6 2-9 6-13 3-10	0-0 0-0 1-4 2-3 1-4	2-2 1-2 0-0 7-7 3-3	R 4 11 6 8 3	2 2 0 3 2	3 1 4 5 2	2 2 3 2 1	1 1 0 0	0 0 1 2	TP 6 7 5 21 10
(7) SDSU O'Brien Stephens Thames Franklin, J. Tapley Spencer Rahon	*28 *26 *34 *37 *28	2-3 3-6 2-9 6-13 3-10 1-2	3FG 0-0 0-0 1-4 2-3 1-4 0-0	2-2 1-2 0-0 7-7 3-3 0-0	R 4 11 6 8 3 0	2 2 0 3 2 0	3 1 4 5 2 0	70 2 2 3 2 1 0	1 1 0 0 0	0 0 1 2 1 0	TP 6 7 5 21 10 2
(7) SDSU O'Brien Stephens Thames Franklin, J. Tapley Spencer	*28 *26 *34 *37 *28 14	2-3 3-6 2-9 6-13 3-10 1-2 6-11	3FG 0-0 0-0 1-4 2-3 1-4 0-0 2-4	2-2 1-2 0-0 7-7 3-3 0-0 3-3	R 4 11 6 8 3 0 2	2 2 0 3 2 0 1	3 1 4 5 2 0 0	70 2 2 3 2 1 0 0	B 1 1 0 0 0 1	S 0 0 1 2 1 0	TP 6 7 5 21 10 2 17

Halftime: Oklahoma 33, San Diego State 31. FG%: San Diego State 42.9, Oklahoma 39.7.
3FG%: San Diego State 40.0, Oklahoma 23.8. FT%: San Diego State 94.1, Oklahoma 50.0.
Officials: Ed Corbett, Lamar Simason. Ron Groover. Technicals: None.

2013 NCAA Tournament

(Second Round)

(10) (11)

Florida Gulf Coast 81, San Diego State 71 March 24, 2013 • Philadelphia, Pa. Wells Fargo Center • Att.: 20,125

PHILADELPHIA - Looking to advance to the Sweet 16 for the second time in three seasons, seventh-seeded SDSU's bid fell short as it fell to 15th-seeded Florida Gulf Const. 81-71 in the third round of NCAAs

With the win, the Eagles became the first 15-seed in NCAA history to reach the Sweet 16. For the Aztecs, the loss ended their season with a 23-11 record.

SDSU received 20 points and 11 rebounds from Jamaal Franklin and Chase Tapley poured in 17 points. James Rahon and DeShawn Stephens, meanwhile, added 12 and 10 points, respectively.

The first half was a fairly close affair. Florida Gulf Coast jumped out to an early 7-2 lead, but San Diego State answered with a 12-0 run to take a five-point lead of its own. No team led by more than four points the rest of the half until a 7-3 SDSU spurt propelled the Aztecs to a 35-29 lead with 2:20 to go. The Eagles, however, closed the first half with five straight points and San Diego State led, 35-34, at halftime.

The game remained tight over the course of the first eight minutes of the

second half. An Xavier Thames jumper in the paint brought the Aztecs to within, 54-52, with 11:33 to play. FGCU, however, caught fire from the field and forced San Diego State into quick shots, which turned into a 17-0 Eagles run.

During the deciding the surge, SDSU went scoreless for 7:14 before Thames made a layup with four minutes left in regulation. At this juncture, the Aztecs trailed by 17 and their hole was too deep.

(15) FGCU	MP	FG	3FG	FT	R	F	Α	TO	В	S	TP
McKnight	*26	4-7	0-0	1-2	4	2	0	2	4	2	9
Fieler	*33	5-7	0-1	1-1	3	- 1	1	1	- 1	1	11
Comer	*31	5-14	0-2	0-0	2	4	14	3	0	1	10
Thompson	*34	9-15	2-6	3-4	4	0	2	1	0	5	23
Brown	*26	6-8	2-3	3-4	8	3	2	1	0	2	17
Varidel	24	4-7	3-5	0-1	2	0	1	3	0	1	11
Cvjeticanin	4	0-1	0-1	0-0	0	2	0	1	0	0	0
Murray	16	0-0	0-0	0-0	2	0	0	0	0	1	0
Graf	6	0-0	0-0	0-0	2	- 1	1	1	0	0	0
Team					4						
Totals	200	33-59	7-18	8-12	31	13	21	13	5	13	81
(7) SDSU	MP	FG	3FG	FT	R	F	Α	TO	В	s	TP
O'Brien	*21	1-1	0-0	0-0	- 1	- 1	0	1	1	0	2
Stephens	*23	4-4	0-0	2-2	5	3	0	0	2	0	10
Thames	*37	3-8	1-3	1-2	3	- 1	6	2	1	2	8
Franklin, J.	*36	8-13	2-6	2-2	11	- 1	4	5	0	4	20
Tapley	*32	7-18	3-8	0-0	3	- 1	2	3	- 1	2	17
Spencer	11	0-3	0-0	0-0	4	0	0	2	- 1	0	0
Rahon	24	4-12	2-6	2-3	3	3	- 1	3	0	2	12
Shepard	16	0-2	0-0	2-4	3	- 1	3	1	0	0	2
Team					- 1						
Totals	200	27-61	8-23	9-13	34	11	16	17	6	10	71

Halftime: San Diego State 35, Florida Gulf Coast 34. F6%: Florida Gulf Coast 55.9, San Diego State 44.3. 3F6%: Florida Gulf Coast 38.9, San Diego State 34.8. F7%: San Diego State 69.2, Florida Gulf Coast 66.7. Officials: Jamie Luckie, Lamar Simpson, Gergory Nixon. Tachericals: No.

2014 NCAA Tournament

(First Round

No. 13/11 San Diego State 73, New Mexico State 69

March 20, 2014 • Spokane, Wash.

Spokane Veterans Memorial Arena • Att.: 10,862

SPOKANE, Wash. - San Diego State finally put away a pesky New Mexico State team, outscoring the Aggies, 13-9, in overtime for a 73-69 victory in the second round of the NCAA tournament.

The fourth-seeded Aztecs led by as many as 14 points in the first half, 12 at the break and seven with just 1:01 left in the second half, but 13th-seeded NMSU found a way to comeback and tie the game at 60-60 on a three-pointer by Kevin Aronis with six seconds left

Xavier Thames had a chance to win it in regulation, but his shot rimmed out as time expired forcing OT.

SDSU, however, Took control in the extra session as Thames and Dwayne Polee II scored five points apiece to move San Diego State into the third round against 17th-seeded North Dakota State

The Aztecs, who never trailed in the game, made 7 of 10 free-throws in overtime to seal the win. SDSU won its eighth straight overtime game and improved to 17-1 over its last 18 overtime contests.

It was the defense that came through once again for San Diego State. The Aztecs had nine blocks, their most ever in an NCAA tournament, eight steals, forced 13 turnovers and held New Mexico State to a season-low 20 points in the first half

Thames had game-highs of 23 points and five assists, to go along with three steals and two blocks in the win. Polee II had 15 points and six rebounds in 29 minutes off the bench, while Josh Davis recorded 10 points and 14 rebounds.

Skylar Spencer added a career-high four steals and four blocks. His first block of the night gave him the single-season school record.

(13) NMSU	MP	FG	3FG	FT	R	F	Α	TO	В	S	TP
Nephawe	*42	5-16	0-0	2-4	8	2	0	3	1	1	12
Bhullar	*29	6-9	0-0	2-5	7	5	0	0	2	0	14
Eldridge	*20	0-5	0-1	0-0	2	0	3	2	0	0	0
Aronis	*42	4-11	4-11	0-0	5	2	2	0	0	0	12
Mullings	*43	6-13	0-1	6-7	5	4	4	7	0	1	18
Baker	31	1-6	0-2	1-2	3	4	2	0	0	2	3
Buovac	0+	0-0	0-0	0-0	0	0	0	0	0	0	0
Dixon	18	4-5	1-1	1-2	7	5	2	0	-1	0	10
Team					4						
Totals	225	26-65	5-6	12-20	41	22	13	13	4	4	69
(4) SDSU	MP	FG	3FG	FT	R	F	A	TO	В	s	TP
Spencer	*36	0-0	0-0	3-4	6	4	1	2	4	4	3
Shepard	*27	3-11	1-2	0-0	0	- 1	2	3	0	0	7
O'Brien	*23	3-6	1-2	0-0	4	4	0	0	-1	0	7
Davis	*41	5-10	0-0	0-0	14	2	- 1	3	0	1	10
Thames	*43	6-17	1-7	10-12	2	4	5	1	2	3	23

Totals	225	23-59	6-17	21-27	40	18	9	11	9	8	73
Team					5						
Shrigley	16	2-5	2-2	0-0	2	0	0	1	1	0	6
Johnson	- 1	0-0	0-0	0-0	0	1	0	0	0	0	0
Quinn	9	0-2	0-1	2-2	1	1	0	0	0	0	2
Polee II	29	4-8	1-3	6-9	6	1	0	1	1	0	15

Halftime: San Diego State 32, New Mexico State 20. FG%: New Mexico State 40.0, San Diego State 38.5. 3FG%: New Mexico State 31.3, San Diego State 35.3. FT%: New Mexco State 60.0, San Diego State 77.8. Officials: Doug Shows, James Breeding, Lee Cassell. Technicals: None.

2014 NCAA Tournament

(Second Round)

No. 13/11 San Diego State 63, North Dakota State, 44 March 22, 2014 • Spokane, Wash.

Spokane Veterans Memorial Arena • Att.: 11,623

SPOKANE, Wash. - Xavier Thames scored 30 points to lead fourth-seeded San Diego State past 12th-seeded North Dakota State, 63-44, and into a spot in the Sweet 16 for the second time in program history.

It was the second career 30-point game for Thames and the most points ever in the postseason (NCAA or NIT) by an Aztec player.

Thames was 9 for 19 from the field, including 4 for 9 from the 3-point arc and 8 of 9 from the free-throw line, with five assists. His 30 points were one off a career high of 31, set earlier in the year.

The win was the 31st for SDSU and propelled the team into the Sweet 16 in Anaheim

San Diego State's defense proved to be too much for the Bison, which came into the game with the top field-goal percentage (51.0) in the country. Additionally, SDSU held NDSU to 31.9 percent shooting and two 3-pointers.

(12) NDSU	MP	FG	3FG	FT	R	F	Α	TO	В	S	TP
Wright	*20	2-4	0-1	0-0	5	4	0	1	0	0	4
Bjorklund	*31	3-7	0-0	2-3	- 1	2	1	3	0	0	8
Alexander	*38	1-8	1-5	0-0	3	3	2	0	0	0	3
Brown	*38	4-7	1-1	4-4	4	3	1	0	2	1	13
Braun	*37	2-14	0-3	3-4	5	3	1	1	0	0	7
Newell	1	0-0	0-0	0-0	0	0	0	0	0	0	0
Felt	2	0-0	0-0	0-1	0	1	0	0	0	0	0
Chackal	1	0-0	0-0	0-0	0	0	0	0	0	0	0
Dupree	4	1-1	0-0	0-1	- 1	0	0	0	0	0	2
Kading	20	1-4	0-1	2-2	3	1	0	0	0	0	4
Werner	1	0-0	0-0	1-2	0	0	0	0	0	0	1
Aaberg	7	1-2	0-0	0-0	2	0	0	1	0	0	1
Team					3						
Totals	200	15-47	2-11	12-17	27	17	5	6	2	1	44
					_				_	_	
(4) SDSU	MP	FG	3FG	FT	R	F	A	TO.	В	S	TP
Spencer	*27	0-1	0-0	0-0	4	4	0	0	1	0	0
Spencer Shepard	*27 *15	0-1 1-6	0-0 0-1	0-0 1-2	4 1	4 1	0 1	0 1	1 0	0	0
Spencer Shepard O'Brien	*27 *15 *30	0-1 1-6 2-4	0-0 0-1 0-0	0-0 1-2 2-5	4 1 5	4 1 1	0 1 0	0 1 1	1 0 0	0 0 0	0 3 4
Spencer Shepard O'Brien Davis	*27 *15 *30 *34	0-1 1-6 2-4 2-4	0-0 0-1 0-0 0-0	0-0 1-2 2-5 2-5	4 1 5 13	4 1 1 3	0 1 0 2	0 1 1	1 0 0	0 0 0 2	0 3 4 6
Spencer Shepard O'Brien Davis Thames	*27 *15 *30 *34 *35	0-1 1-6 2-4 2-4 9-19	0-0 0-1 0-0 0-0 4-9	0-0 1-2 2-5 2-5 8-9	4 1 5 13	4 1 1 3 1	0 1 0 2 5	0 1 1 1 3	1 0 0 1	0 0 0 2 1	0 3 4 6 30
Spencer Shepard O'Brien Davis Thames Allen	*27 *15 *30 *34 *35	0-1 1-6 2-4 2-4 9-19 0-0	0-0 0-1 0-0 0-0 4-9 0-0	0-0 1-2 2-5 2-5 8-9 0-0	4 1 5 13 1 0	4 1 1 3 1	0 1 0 2 5	0 1 1 1 3 0	1 0 0 1 0	0 0 0 2 1 0	0 3 4 6 30 0
Spencer Shepard O'Brien Davis Thames Allen Polee II	*27 *15 *30 *34 *35 1	0-1 1-6 2-4 2-4 9-19 0-0 4-8	0-0 0-1 0-0 0-0 4-9 0-0 2-4	0-0 1-2 2-5 2-5 8-9 0-0 5-6	4 1 5 13 1 0 6	4 1 1 3 1 1 2	0 1 0 2 5 0	0 1 1 1 3 0	1 0 0 1 0 0	0 0 0 2 1 0	0 3 4 6 30 0
Spencer Shepard O'Brien Davis Thames Allen Polee II Quinn	*27 *15 *30 *34 *35 1 30	0-1 1-6 2-4 2-4 9-19 0-0 4-8 2-3	0-0 0-1 0-0 0-0 4-9 0-0 2-4 1-1	0-0 1-2 2-5 2-5 8-9 0-0 5-6 0-0	4 1 5 13 1 0 6 2	4 1 1 3 1 1 2 3	0 1 0 2 5 0 0	0 1 1 3 0 0	1 0 0 1 0 0 0	0 0 0 2 1 0 0	0 3 4 6 30 0 15 5
Spencer Shepard O'Brien Davis Thames Allen Polee II Quinn Williams	*27 *15 *30 *34 *35 1 30 12	0-1 1-6 2-4 2-4 9-19 0-0 4-8 2-3 0-0	0-0 0-1 0-0 0-0 4-9 0-0 2-4 1-1	0-0 1-2 2-5 2-5 8-9 0-0 5-6 0-0 0-0	4 1 5 13 1 0 6 2	4 1 1 3 1 1 2 3 0	0 1 0 2 5 0 0 0	0 1 1 1 3 0 0 0	1 0 0 1 0 0 0	0 0 0 2 1 0 0	0 3 4 6 30 0 15 5
Spencer Shepard O'Brien Davis Thames Allen Polee II Quinn Williams Johnson	*27 *15 *30 *34 *35 1 30 12	0-1 1-6 2-4 2-4 9-19 0-0 4-8 2-3 0-0 0-0	0-0 0-1 0-0 0-0 4-9 0-0 2-4 1-1 0-0	0-0 1-2 2-5 2-5 8-9 0-0 5-6 0-0 0-0	4 1 5 13 1 0 6 2 0	4 1 1 3 1 1 2 3 0	0 1 0 2 5 0 0 0	0 1 1 3 0 0 0	1 0 0 1 0 0 0 0	0 0 0 2 1 0 0 1	0 3 4 6 30 0 15 5 0
Spencer Shepard O'Brien Davis Thames Allen Polee II Quinn Williams Johnson Shrigley	*27 *15 *30 *34 *35 1 30 12	0-1 1-6 2-4 2-4 9-19 0-0 4-8 2-3 0-0	0-0 0-1 0-0 0-0 4-9 0-0 2-4 1-1	0-0 1-2 2-5 2-5 8-9 0-0 5-6 0-0 0-0	4 1 5 13 1 0 6 2 0 0	4 1 1 3 1 1 2 3 0	0 1 0 2 5 0 0 0	0 1 1 1 3 0 0 0	1 0 0 1 0 0 0	0 0 0 2 1 0 0	0 3 4 6 30 0 15 5
Spencer Shepard O'Brien Davis Thames Allen Polee II Quinn Williams Johnson	*27 *15 *30 *34 *35 1 30 12	0-1 1-6 2-4 2-4 9-19 0-0 4-8 2-3 0-0 0-0	0-0 0-1 0-0 0-0 4-9 0-0 2-4 1-1 0-0	0-0 1-2 2-5 2-5 8-9 0-0 5-6 0-0 0-0	4 1 5 13 1 0 6 2 0	4 1 1 3 1 1 2 3 0	0 1 0 2 5 0 0 0	0 1 1 3 0 0 0	1 0 0 1 0 0 0 0	0 0 0 2 1 0 0 1	0 3 4 6 30 0 15 5 0

Halftime: San Diego State 30, North Dakota State 23. FG%: North Dakota State 31.9, San Diego State 43.2. 3FG%: North Dakota State 18.2, San Diego State 43.8. FT%: North Dakota State 70.6, San Diego State 75.0. Officials: Pat Adams, James Breeding, Ray Natili.

2014 NCAA Tournament

(Sweet 16)

No. 4/5 Arizona 70, No. 13/11 San Diego State 64 March 27, 2014 • Anaheim, Calif. Honda Center • Att.: 17,773

ANAHEIM, Calif. - Fourth-seeded San Diego State led top-seeded Arizona with under eight minutes to play, was tied with seven minutes left and trailed by one with 3:30 remaining in regulation, but could not pull the upset as the Wildcats came from behind to win, 70-64. The victory sent Arizona to the Elite Eight.

The rematch from the second game of the season was a see-saw affair until SDSU turned a 22-20 deficit into a 29-22 lead. After a Rondae Hollis-Jefferson lay-up to break the 9-0 run, Dwayne Polee II canned a three-pointer to put San Diego State ahead by eight, 32-24.

The Aztecs had an opportunity to put the Wildcats away right before halftime,

but missed their final three shots and committed two turnovers. Arizona, meanwhile, scored four points the rest of the way to trail San Diego State by just four at halftime

Despite the missed chance to pull away, the Aztecs stuck to the game plan in the second half and eventually got their lead back up to eight points with 16:41 left in the second half thanks to six points from Xavier Thames.

In just over two minutes, however, Arizona was back within two. A Thames jumper temporarily halted the Wildcats' momentum, but the teams traded baskets over the next few minutes with Arizona taking its first lead, 50-49 (7:19), since 7-47 left in the first half

Nick Johnson, the Pac-12 Player of the Year, missed his first nine shots, but with SDSU trailing by three points, Winston Shepard lost control of the ball near midcourt and Johnson was wide open for a lay-up to put Arizona up, 56-51, with 2:44 left. Johnson scored 13 consecutive points for UA and 15 of the team's final 16

FG 3FG FT R F A TO B S TP

Spencer	*22	1-1	0-0	3-4	7	4	0	- 1	2	0	5
Shepard	*28	3-8	0-1	3-5	3	3	1	4	0	0	9
O'Brien	*34	1-5	0-0	4-6	4	2	0	- 1	0	0	6
Davis	*39	2-5	0-0	2-2	14	4	2	- 1	0	0	6
Thames	*35	9-22	1-6	6-6	1	3	1	- 1	0	0	25
Polee II	27	5-9	3-5	0-0	3	2	0	0	0	2	13
Quinn	5	0-0	0-0	0-0	1	0	0	0	0	0	0
Shrigley	10	0-4	0-2	0-0	0	2	0	0	0	0	0
Team					4			2			
Totals	200	21-54	4-14	18-23	37	20	4	10	2	2	64
(1) UA	MP	FG	3FG	FT	R	F	A	TO.	В	S	TP
(1) UA Gordon	*39	FG 7-9	3FG 1-1	0-3	R 6	<u>F</u>	A2	10 1	<u>B</u>	0	<u>TP</u> 15
						_				_	
Gordon	*39	7-9	1-1	0-3	6	4	2	1	2	0	15
Gordon Tarczewski	*39 *20	7-9 3-3	1-1 0-0	0-3 1-2	6 1	4	2	1 2	2	0	15 7
Gordon Tarczewski York	*39 *20 *27	7-9 3-3 1-6	1-1 0-0 1-4	0-3 1-2 1-2	6 1 2	4 4 2	2 1 4	1 2 0	2 2 0	0 0	15 7 4
Gordon Tarczewski York McConnell	*39 *20 *27 *35	7-9 3-3 1-6 5-9	1-1 0-0 1-4 1-1	0-3 1-2 1-2 0-0	6 1 2 4	4 4 2 0	2 1 4 3	1 2 0 2	2 2 0 0	0 0 0 0	15 7 4 11
Gordon Tarczewski York McConnell Johnson	*39 *20 *27 *35 *39	7-9 3-3 1-6 5-9 2-12	1-1 0-0 1-4 1-1 1-5	0-3 1-2 1-2 0-0 10-10	6 1 2 4 8	4 4 2 0	2 1 4 3 3	1 2 0 2 1	2 2 0 0 0	0 0 0 1	15 7 4 11 15
Gordon Tarczewski York McConnell Johnson Mayes	*39 *20 *27 *35 *39 7	7-9 3-3 1-6 5-9 2-12 0-0	1-1 0-0 1-4 1-1 1-5 0-0	0-3 1-2 1-2 0-0 10-10 0-0	6 1 2 4 8 0	4 4 2 0 1	2 1 4 3 3	1 2 0 2 1	2 2 0 0 0	0 0 0 1 1	15 7 4 11 15 0
Gordon Tarczewski York McConnell Johnson Mayes Hollis-Jefferson	*39 *20 *27 *35 *39 7 29	7-9 3-3 1-6 5-9 2-12 0-0 4-8	1-1 0-0 1-4 1-1 1-5 0-0	0-3 1-2 1-2 0-0 10-10 0-0 7-8	6 1 2 4 8 0 6	4 4 2 0 1 0 5	2 1 4 3 3 1 0	1 2 0 2 1 0	2 2 0 0 0 0	0 0 0 1 1 0 0	15 7 4 11 15 0 15

Totals 200 23-48 5-12 19-25 29 16 14 7 4 2 7 70 Halftime: San Diego State 32, Arizona 28. FG%: Arizona 47.9, San Diego State 38.9. 3FG%: Arizona 41.7, San Diego State 78.3, Arizona 76.0. Officials: Jamie Luckie, Michael Stephens, DI Carstensen. Technicals: None.

2015 NCAA Tournament

(First Round)

San Diego State 76, St. John's 64 March 20, 2015 • Charlotte, N.C. Time Warner Cable Arena • Att.: 16,945

CHARLOTTE, N.C. - Eighth-seeded San Diego State used a balanced attack to defeat ninth-seeded St. John's, 76-64, in the second round of the NCAA tournament.

SDSU shot 47.2 percent from the floor, including 40.9 percent from threepoint range, and outrebounded the Red Storm, 40-32, and enjoyed a 13-7 advantage in offensive rebounds to earn a spot in the third round.

The Aztecs were buoyed by an impressive shooting display from deep in the first half. Dwayne Polee II was 4-for-6 and Matt Shrigley was 3-for-3 from behind the arc to help San Diego State take a 40-33 lead at halftime.

In the second half, SDSU opened with another three-pointer from Polee II to bump its lead to double figures, a margin the Aztrecs would enjoy for most of the period. The Red Storm twice ut its deficit to seven points, the last of which occurred with 6:57 left in regulation. San Diego State, however, answered with six straight points to take a 66-53 lead with 3:22 to go.

St. John's responded by going on a 7-2 spurt to get its hole down to eight points with two minutes left, but SDSU made its next seven free-throws to put the game away.

F TP A TO B S MP

Pointer*	9-16	0-2	3-4	10	4	21	2	4	2	2	39
Branch*	3-6	0-1	0-0	3	4	6	0	- 1	0	0	39
Greene IV*	4-11	1-4	0-0	4	3	9	1	- 1	0	1	39
Harrison*	7-16	1-6	3-4	9	5	18	2	2	0	1	39
Jordan*	4-7	1-2	1-3	3	3	10	1	2	0	3	21
Jones	0-1	0-0	0-0	0	0	0	0	0	0	0	10
Lipscomb	0-0	0-0	0-0	1	0	0	0	0	0	0	- 1
Balamou	0-0	0-0	0-0	0	0	0	0	0	0	0	- 1
Alibegovic	0-2	0-2	0-0	1	2	0	0	0	0	0	6
De La Rosa	0-0	0-0	0-0	0	0	0	0	0	0	0	4
Ndiaye	0-0	0-0	0-0	0	0	0	0	0	0	0	- 1
Team				1_							
Totals	27-59	3-17	7-11	32	21	64	6	10	2	7	200
(8) SDSU	FG	3FG	FT	R	F	TP	Α	TO	В	s	MP
Spencer*	4-6	0-0	2-4	7	1	10	0	0	2	1	22
Polee II*	5-7	5-7	0-1	3	- 1	15	0	- 1	0	3	19
Shepard*	1-8	0-3	5-6	5	4	7	1	4	0	1	26
O'Brien*	8-12	0-0	2-2	4	1	18	2	4	0	0	34
Quinn*	1-6	0-3	0-1	2	2	2	5	- 1	0	0	19
Chol	0-1	0-0	0-0	5	1	0	1	0	0	0	9

Allen Kell	0-0 0-4	0-0 0-3	0-0 6-12	0	0	0	0	0	0	0	0+ 21
Pope	2-4	0-3	2-4	7	0	6	i	i	1	0	24
Shrigley	4-5	4-5	0-0	2	0	12	1	0	0	0	26
<u>Team</u>				2				_1_			
Totals	25-53	9-22	17-30	40	12	76	12	13	3	5	200

Halftime: San Diego State 40, St. John's 33. FG%: San Diego State 47.2, St. John's 45.8. 3FG%: San Diego State 40.9, St. John's 17.6. FT%: St. John's 63.6, San Diego State 56.7. Officials: Bryan Kersey, Lamont Simpson, Thomas O'Neill. Technicals: None.

2015 NCAA Tournament

(Second Round

No. 4/5 Duke 68, San Diego State 49 March 22, 2015 • Charlotte, N.C. Time Warner Cable Arena • Att.: 18,482

CHARLOTTE, N.C. - Eighth-seeded San Diego State could not solve top-seeded Duke's front line and fell, 68-49, in the third round of the NCAA tournament.

The Blue Devils' front court of Jahlil Okafor and Justise Winslow put up dominating performances. Okafor finished with a game-high 26 points, while adding six rebounds and three blocked shots. Winslow, meanwhile, had 13 points, game highs of 12 rebounds, five assists and four steals, and three blocked shots.

Duke asserted itself early by scoring the first eight points and led, 15-4, after consecutive buckets from Quinn Cook, which forced SDSU to call timeout.

The Blue Devils took a 28-13 lead with 5:15 left in the first half on an Okafor layup. The freshman's basket gave him 14 points, which was one more than SDSU had as a team. San Diego State closed the half on a 7-2 run to make the score 37-24 entering the locker room.

The Aztecs made a run early in the second half, spurred by a pair of Malik Pope three-pointers. After an Okafor jumper to open the period, SDSU embarked on a 13-5 run to cut its deficit to 44-37 with 12-42 left in the game. Cook answered with a three, which was followed by a Winslow dunk and Duke was on its way to a 11-0 run to put the Blue Devils out in front by 18.

Ageel Quinn made two free-throws to put an end to the spurt, but Duke scored 11 of the game's next 13 points to put the contest away.

(8) SDSU	FG	3FG	FT	R	F	TP	Α	TO	В	s	MP
Spencer*	1-3	0-0	0-0	4	3	2	0	0	4	1	27
Polee II*	2-6	0-2	0-0	4	0	4	0	0	0	0	20
Shepard*	5-11	0-1	3-4	5	2	13	0	3	0	i	32
O'Brien*	2-10	0-1	4-5	7	0	8	1	3	0	2	37
Quinn*	2-7	0-0	2-2	2	i	6	0	4	0	0	24
Chol	2-3	0-0	0-0	2	0	4	0	0	0	0	7
Kell	0-6	0-1	0-0	4	0	0	4	0	0	0	16
Pope	2-4	2-3	0-0	2	0	6	0	1	0	0	17
Shrigley	3-8	0-5	0-0	0	2	6	0	0	1	2	20
Team				3							
Totals	19-58	2-13	9-11	33	8	49	5	11	5	6	200
ioiuis	., 50				-	• •	-				
(1) DU	FG	3FG	FT	R	F	TP	A	TO	В	s	MP
								TO 2	B	<u>s</u>	MP 34
(1) DU	FG	3FG	FT	R	F	TP	A				
(1) DU Winslow*	FG 6-10	3FG	FT 0-0	R 12	F 2	TP	A	2	3	4	34
(1) DU Winslow* Okafor*	FG 6-10 12-16	3FG 1-2 0-0	FT 0-0 2-2	12 6	F 2	TP 13 26	A 5 2	2	3	4	34 33
(1) DU Winslow* Okafor* Cook*	6-10 12-16 6-13	3FG 1-2 0-0 3-8	0-0 2-2 0-0	12 6 5	2 1 0	13 26 15	5 2 2	2 2 1	3 3 0	4 1 0	34 33 38
(1) DU Winslow* Okafor* Cook* Jones, T.*	6-10 12-16 6-13 3-9	3FG 1-2 0-0 3-8 0-1	0-0 2-2 0-0 0-0	12 6 5 3	F 2 1 0 0	13 26 15 6	5 2 2 6	2 2 1 2	3 3 0 0	4 1 0 2	34 33 38 36
(1) DU Winslow* Okafor* Cook* Jones, T.* Jones, M.*	6-10 12-16 6-13 3-9 1-5	3FG 1-2 0-0 3-8 0-1 1-2	0-0 2-2 0-0 0-0 0-0	12 6 5 3 4	2 1 0 0 3	13 26 15 6 3	5 2 2 6 0	2 2 1 2	3 3 0 0	4 1 0 2 0	34 33 38 36 34 9
(1) DU Winslow* Okafor* Cook* Jones, T.* Jones, M.*	6-10 12-16 6-13 3-9 1-5 2-2	3FG 1-2 0-0 3-8 0-1 1-2 1-1	0-0 2-2 0-0 0-0 0-0 0-0	R 12 6 5 3 4	F 2 1 0 0 3 4	13 26 15 6 3 5	5 2 2 6 0	2 2 1 2 1 0	3 3 0 0 0	4 1 0 2 0 0	34 33 38 36 34
(1) DU Winslow* Okafor* Cook* Jones, T.* Jones, M.* Allen Jefferson Plumlee Kelly	6-10 12-16 6-13 3-9 1-5 2-2 0-0	3FG 1-2 0-0 3-8 0-1 1-2 1-1 0-0	FT 0-0 2-2 0-0 0-0 0-0 0-0	12 6 5 3 4 1	F 2 1 0 0 3 4 1	13 26 15 6 3 5	5 2 2 6 0 0	2 2 1 2 1 0	3 3 0 0 0 0	4 1 0 2 0 0	34 33 38 36 34 9
(1) DU Winslow* Okafor* Cook* Jones, T.* Jones, M.* Allen Jefferson Plumlee	6-10 12-16 6-13 3-9 1-5 2-2 0-0 0-0	3FG 1-2 0-0 3-8 0-1 1-2 1-1 0-0	FT 0-0 2-2 0-0 0-0 0-0 0-0 0-0	R 12 6 5 3 4 1 0	F 2 1 0 0 3 4 1	TP 13 26 15 6 3 5 0 0	5 2 2 6 0 0 0	2 2 1 2 1 0 0	3 3 0 0 0 0 0	4 1 0 2 0 0 0	34 33 38 36 34 9
(1) DU Winslow* Okafor* Cook* Jones, T.* Jones, M.* Allen Jefferson Plumlee Kelly	6-10 12-16 6-13 3-9 1-5 2-2 0-0 0-0	3FG 1-2 0-0 3-8 0-1 1-2 1-1 0-0 0-0	FT 0-0 2-2 0-0 0-0 0-0 0-0 0-0 0-0 0-0 0-	R 12 6 5 3 4 1 0 0	F 2 1 0 0 3 4 1 1	TP 13 26 15 6 3 5 0 0	5 2 2 6 0 0 0 1	2 2 1 2 1 0 0 0	3 3 0 0 0 0 0	4 1 0 2 0 0 0 0	34 33 38 36 34 9 7 0+

Halftime: Duke, 37, San Diego State 24. FG%: Duke 54.5, San Diego State 32.8. 3FG%: Duke 42.9, San Diego State 15.4. FT%: Duke 100.0, San Diego State 81.8. Officials: Mike Stephens, James Breeding, Keith Kimble. Technicals: None.

2016 NIT

(First Round)

San Diego State 79, IPFW 55 March 15, 2016 • San Diego, Calif. Viejas Arena • Att.: 8,324

SAN DIEGO - Second-seeded SDSU received a triple-double from Winston Shepard to help defeat seventh-seeded IPFW, 79-55, in the first round of the NIT.

Shepard had a career-high eight assists in the first half en route to a gamehigh 12, and then finished with 10 points and 10 rebounds to post SDSU's first triple-double in school history.

The forward was responsible for eight of the Aztecs' 10 first-half assists, which helped San Diego State jump out to a 40-22 lead at halftime. In the first half alone, SDSU made 53.3 percent of its attempts from the field, while holding the Mastodons to 27.6-percent shooting.

In the second half, San Diego State matched its first-half shooting effort, making an identical 16-of-30 shots from the field. Defensively, IPFW made a few

more shots than it did in the first, but it was not enough as the Aztecs enjoyed a lead no smaller than 19 points in the final 20 minutes.

Joining Shepard in double figures in scoring was Malik Pope, who had 15 points and eight rebounds, and Dakarai Allen, who finished with 10 points.

(7) IPFW	FG	3FG	FT	R	F	TP	Α	TO	В	S	MP
Reed*	5-13	0-4	7-7	5	2	17	0	5	0	1	33
Calhoun*	1-5	0-0	0-0	1	2	2	- 1	2	4	0	18
Konchar*	4-9	0-2	2-2	18	- 1	10	4	1	0	6	40
Landis*	5-15	4-9	0-0	3	4	14	- 1	6	0	1	38
Calder*	0-10	0-5	0-0	2	2	0	2	1	0	0	32
Stewart	2-4	1-2	0-0	1	4	5	0	0	0	1	24
Ruise Jr.	1-3	1-1	1-2	1	- 1	4	- 1	1	0	0	8
Harrell	1-1	1-1	0-0	0	0	3	0	0	0	0	1
Talla	0-1	0-1	0-0	0	0	0	0	0	0	0	5
Poulter	0-0	0-0	0-0	0	0	0	0	0	0	0	1
Team				1							
Totals	19-61	7-25	10-11	32	16	55	9	16	4	9	200

(2) SDSU	FG	3FG	FT	R	F	TP	Α	TO	В	S	MP
Spencer*	0-1	0-0	0-0	3	0	0	0	1	2	1	15
Shepard*	4-10	0-2	2-2	10	0	10	12	6	0	2	36
Pope*	6-10	3-4	0-0	8	0	15	0	0	2	0	25
Allen*	5-9	0-1	0-0	2	- 1	10	- 1	1	1	0	19
Kell*	3-7	2-5	0-1	3	1	8	0	0	0	0	20
Chol	3-3	0-0	1-2	2	2	7	0	0	0	0	14
Williams	0-0	0-0	0-0	0	2	0	0	0	0	0	9
Cheatham	4-5	0-0	1-2	4	3	9	- 1	5	1	0	16
Perez	1-2	0-1	0-0	0	0	2	0	0	0	2	5
Shrigley	2-5	2-4	0-1	2	- 1	6	2	0	1	0	18
U'u	0-1	0-0	0-0	0	2	0	- 1	1	0	0	3
Federico	1-1	1-1	0-0	0	0	3	0	0	0	0	3
Hemsley	3-6	1-4	2-2	2	2	9	- 1	0	0	1	17
Team				1							
Totals	32-60	9-22	6-10	37	14	79	18	14	7	6	200

Halftime: San Diego State 40, IPFW 22. F6%: San Diego State 53.3, IPFW 31.1. 3F6%: San Diego State 40.9, IPFW 28.0. F7%: IPFW 90.9, San Diego State 60.0. Officials: Mike Scyphers, D.G. Nelson, Deron White. Technicals: None.

2016 NIT

(Second Round)

San Diego State 93, Washington 78 March 21, 2016 • San Diego, Calif. Viejas Arena • Att.: 12,414

SAN DIEGO - San Diego State ended the first half on an 18-5 run, turning a three-point SDSU lead into a 16-point cushion and then fended off a second-half Washington run to defeat the visiting Huskies, 93-78, in front of a sold-out Viejas Arena crowd.

The Aztecs led by 11 points midway through the first half only to have Washington embark on a 12-4 run to trail, 27-24, with 5:19 left. SDSU, however, answered with a three-pointer from Malik Pope and a dunk from Skylar Spencer to jump start the aforementioned 18-5 run, which was punctuated by a Matt Shriqley trey with five seconds left to give the Aztecs a 45-29 lead at halftime.

San Diego State kept its double-digit lead intact for more than the first 10 minutes of the second half. It was when the clock dipped under 12 minutes to play, however, when the Huskies made their run at the Aztecs.

After Angelo Chol made two free throws, Marquese Chriss threw down a dunk to pull Washington to within 16 points. Eight combined misses from both teams highlighted the next minute and a half before Dejounte Murray made a layup to end the drought for both teams.

Washington's four unanswered points turned into an 11-0 run that made it a 69-64 game with 7:21 left in the second half. The Aztecs weathered the storm and had an answer for each Huskies basket and eventually built an 11-point lead with 3:28 to go before winning by 15.

(3) UW	FG	3FG	FT	R	F	TP	Α	TO	В	S	MP
Chriss*	6-14	1-2	6-7	4	5	19	0	0	2	2	21
Thybulle*	2-3	0-1	0-0	2	4	4	1	0	1	0	20
Dime*	1-1	0-0	0-0	1	4	2	0	0	1	0	10
Murray*	8-23	0-3	4-6	9	3	20	5	2	0	3	36
Andrews*	4-13	1-3	8-11	2	- 1	17	6	4	0	1	37
Crisp	0-3	0-2	0-0	3	- 1	0	1	1	0	1	15
Green	2-4	2-2	3-6	3	4	9	0	0	1	0	28
Duruisseau	3-6	0-1	1-1	8	3	7	0	0	1	0	30
Dorsey	0-1	0-1	0-0	1	- 1	0	0	0	0	0	3
Team				5							
Totals	26-68	4-15	22-31	38	26	78	13	7	6	7	200
(2) SDSU	FG	3FG	FT	R	F	TP	Α	то	В	s	MP
(2) SDSU Spencer*		3FG 0-0	FT 0-3	R 5	F	<u>TP</u>	A 2	TO	B	S	<u>MP</u> 26
(2) SDSU	FG									_	
(2) SDSU Spencer*	FG 3-3	0-0	0-3	5	3	6	2	0	4	_	26
(2) SDSU Spencer* Shepard* Pope* Allen*	FG 3-3 7-12	0-0 0-0	0-3 6-6	5 10	3	6 20	2 4	0 4	4	0	26 34
(2) SDSU Spencer* Shepard* Pope* Allen* Kell*	FG 3-3 7-12 3-8	0-0 0-0 1-2	0-3 6-6 3-6	5 10 12	3 3 2	6 20 10	2 4 0	0 4 1	4 0 1	0 1 0	26 34 32
(2) SDSU Spencer* Shepard* Pope* Allen*	3-3 7-12 3-8 3-8	0-0 0-0 1-2 0-1	0-3 6-6 3-6 4-5	5 10 12 4	3 3 2 2	6 20 10 10	2 4 0 0	0 4 1 0	4 0 1 0	0 1 0 0	26 34 32 21

Totals	30-67	7-12	26-36	48	21	93	11	11	6	2	200	
Team				9								
Hemsley	4-15	0-2	5-8	1	5	13	5	0	1	1	26	
Shrigley	4-5	4-4	0-0	0	2	12	0	0	0	0	19 26	

Halftime: San Diego State 45, Washington 29. FG%: San Diego State 44.8, Washington 38.2. 3FG%: San Diego State 58.3, Washington 26.7. FT%: San Diego State 72.2, Washington 71.0. Officials: Michael Irving, David Hall, Deldre Carr. Technicals: Team - Washington.

2016 NIT

(Quarterfinal)

San Diego State 72, Georgia Tech 56 March 23, 2016 • San Diego, Calif. Viejas Arena • Att.: 12,414

SAN DIEGO - Second-seeded San Diego State went on a 12-4 run that took five minutes off the clock midway through the second half, which opened a 13-point lead, to defeat fourth-seeded Georgia Tech, 72-56, in the quarter

The Aztecs led the Yellow Jackets, 50-45, with 9:57 to go in the game and the score held for the next 1:31 until Dakarai Allen made one free throw. The point was the beginning of the previously mentioned 12-4 run, which helped create the separation SDSU needed to earn a trip to Madison Square Garden.

The Allen free throw led to a jumper from Jeremy Hemsley and a three-pointer from Trey Kell to push the lead to 11. The end of the run culminated in a pair of Allen free throws, which put San Diego State up, 62-49, with 3:30 to play. The Aztecs led by double digits the rest of the way in winning their 28th game of the 2015-16 senson

(4) GT	FG	3FG	FT_	R	F	TP	A	TO	В	<u>S</u>	MP
Mitchell*	5-8	0-0	2-4	12	5	12	0	2	0	0	30
Stephens*	0-2	0-2	0-0	4	4	0	1	- 1	0	0	20
Jacobs*	4-9	0-0	0-0	3	2	8	0	3	2	0	28
Smith*	3-11	0-4	0-0	0	1	6	2	0	1	0	32
Georges-Hunt*	6-14	2-4	4-4	6	1	18	3	2	1	1	38
Jackson	2-2	0-0	2-2	0	0	6	0	0	0	1	13
Heath	1-1	0-0	1-2	0	1	3	2	0	0	1	20
White	0-1	0-0	0-0	2	3	0	0	0	0	0	10
Lammers	1-2	0-0	1-2	1	0	3	0	- 1	1	0	9
Team				2				4			
Totals	22-50	2-10	10-14	30	17	56	8	13	5	3	200
(2) SDSU	FG	3FG	FT	R	F	TP	Α	TO	В	S	MP
Spencer*	FG 4-4	3FG 0-0	FT 0-3	2	F 2	TP 8	0	TO	B	S	MP 25
										_	
Spencer*	4-4	0-0	0-3	2	2	8	0	0	3	1	25
Spencer* Shepard*	4-4 4-10	0-0 0-0	0-3 4-6	2 5	2	8 12	0	0	3	1	25 31
Spencer* Shepard* Pope*	4-4 4-10 4-14	0-0 0-0 1-5	0-3 4-6 1-2	2 5 10	2 0 1	8 12 10	0 2 0	0 0 0	3 0 0	0	25 31 27
Spencer* Shepard* Pope* Allen*	4-4 4-10 4-14 0-2	0-0 0-0 1-5 0-0	0-3 4-6 1-2 3-4	2 5 10 4	2 0 1 0	8 12 10 3	0 2 0 3	0 0 0 1	3 0 0	1 0 1 4	25 31 27 31
Spencer* Shepard* Pope* Allen* Kell*	4-4 4-10 4-14 0-2 7-12	0-0 0-0 1-5 0-0 4-5	0-3 4-6 1-2 3-4 0-0	2 5 10 4 2	2 0 1 0 2	8 12 10 3 18	0 2 0 3 0	0 0 0 1 3	3 0 0 0	1 0 1 4 0	25 31 27 31 31
Spencer* Shepard* Pope* Allen* Kell* Chol	4-4 4-10 4-14 0-2 7-12 3-6	0-0 0-0 1-5 0-0 4-5 0-0	0-3 4-6 1-2 3-4 0-0 0-0	2 5 10 4 2 2	2 0 1 0 2 2	8 12 10 3 18 6	0 2 0 3 0 2	0 0 0 1 3	3 0 0 0 0	1 0 1 4 0	25 31 27 31 31 15
Spencer* Shepard* Pope* Allen* Kell* Chol	4-4 4-10 4-14 0-2 7-12 3-6 2-3	0-0 0-0 1-5 0-0 4-5 0-0 0-0	0-3 4-6 1-2 3-4 0-0 0-0 2-2	2 5 10 4 2 2 2	2 0 1 0 2 2 2	8 12 10 3 18 6 6	0 2 0 3 0 2	0 0 0 1 3 0 2	3 0 0 0 0 0	1 0 1 4 0 0	25 31 27 31 31 15
Spencer* Shepard* Pope* Allen* Kell* Chol Cheatham Shrigley	4-4 4-10 4-14 0-2 7-12 3-6 2-3 0-2	0-0 0-0 1-5 0-0 4-5 0-0 0-0	0-3 4-6 1-2 3-4 0-0 0-0 2-2 0-0	2 5 10 4 2 2 2 2	2 0 1 0 2 2 2 2	8 12 10 3 18 6 6	0 2 0 3 0 2 1	0 0 0 1 3 0 2	3 0 0 0 0 0 1	1 0 1 4 0 0 0	25 31 27 31 31 15 13
Spencer* Shepard* Pope* Allen* Kell* Chol Cheatham Shrigley Hemsley	4-4 4-10 4-14 0-2 7-12 3-6 2-3 0-2	0-0 0-0 1-5 0-0 4-5 0-0 0-0	0-3 4-6 1-2 3-4 0-0 0-0 2-2 0-0	2 5 10 4 2 2 2 1 0	2 0 1 0 2 2 2 2	8 12 10 3 18 6 6	0 2 0 3 0 2 1	0 0 0 1 3 0 2	3 0 0 0 0 0 1	1 0 1 4 0 0 0 0	25 31 27 31 31 15 13

Halftime: San Diego State 31, Georgia Tech 31. FG%: San Diego State 45.2, Georgia Tech 44.0. 3FG%: San Diego State 42.9, Georgia Tech 20.0. FT%: Georgia Tech 71.4, San Diego State 58.8. Officials: Kevin Brill, Tommy Nunez, Larry Spaulding. Technicals: None.

2016 NIT

(Semifinal)

George Washington 65, San Diego State 46
March 29, 2016 • New York, N.Y.
Madison Square Garden • Att.: 8,298

NEW YORK - Second-seeded SDSU saw its season come to an end as it fell to fourth-seeded George Washington, 65-46, in the NIT semifinals.

The Aztecs struggled shooting, which denied them a trip to the championship game for the second straight time in the NIT (2009).

SDSU's woes from the outside put them in a tough position at halftime as it trailed the Colonels, 35-20. In the first 20 minutes, the Aztecs connected on just 6-of-25 from the floor, including a 1-for-9 effort from three-point distance. On the other end of the floor, San Diego State did an admirable job, holding GW to 38.9 percent from the field.

The second half was just a tad bit better offensively for SDSU, but a lot better for George Washington. In the final 20 minutes, the Aztecs shot 32.4 percent from the field, but allowed the Colonels to knock down 12 of their 25 attempts or 48.0 percent.

San Diego State was only outscored by four points in the second half, but its first-half deficit was too much to overcome.

(4) GW	FG	3FG	FT	R	F	TP	Α	TO	В	S	MP
Larsen*	3-8	0-2	1-2	4	3	7	1	2	1	0	29
Cavanaugh*	7-15	2-5	4-4	11	1	20	2	1	1	1	36
Watanabe*	3-8	2-4	0-0	8	2	8	2	0	- 1	1	33

Garino*	6-12	1-4	0-0	5	2	13	1	1	1	0	29
McDonald*	4-7	0-0	1-3	4	2	9	6	1	0	2	31
Mitola	2-4	2-2	0-0	3	1	6	3	1	0	0	14
Jorgensen	1-5	0-2	0-0	1	1	2	- 1	0	0	0	- 11
Swan	0-0	0-0	0-0	0	- 1	0	0	0	0	0	3
Roland	0-0	0-0	0-0	0	0	0	0	0	0	0	3
Hart	0-2	0-0	0-0	2	2	0	- 1	0	0	0	10
Goss	0-0	0-0	0-0	0	0	0	0	0	0	0	1
<u>Team</u>				3							
Totals	26-61	7-19	6-9	41	15	65	17	6	4	4	200
(2) SDSU	FG	3FG	FT	R	F	TP	Α	TO	В	S	MP
Shepard*	3-13	0-4	1-2	3	0	7	3	1	0	0	35
Pope*	1-5	0-2	0-0	5	2	2	2	3	-1	1	28
Spencer*	1-3	0-0	0-1	6	2	2	0	0	3	0	23
Allen*	3-10	1-3	6-6	4	2	13	1	0	1	0	20
Kell*	3-8	1-5	0-0	1	- 1	7	1	2	0	1	29
Chol	1-2	0-0	0-0	3	2	2	0	2	0	0	10
Williams	0-0	0-0	0-0	0	0	0	0	0	0	0	1
Cheatham	3-7	0-0	1-1	10	1	7	- 1	1	0	1	16
Perez	0-0	0-0	0-0	0	0	0	0	0	0	0	1
Shrigley	1-4	1-4	0-0	1	2	3	0	0	0	1	15
U'u	0-0	0-0	0-0	0	0	0	0	0	0	0	1
Federico	0-1	0-1	0-0	0	0	0	0	0	0	0	1
Hemsley	1-6	0-3	1-2	1	2	3	0	1	1	0	20
Team				6				1			
Totals	17-59	3-22	9-12	40	14	46	8	11	6	4	200

Halftime: George Washington 35, San Diego State 20. FG%: George Washington 42.6, San Diego State 28.8. 3FG%: George Washington 36.8, San Diego State 13.6. FT%: San Diego State 17.5.0, George Washington 66.7. Officials: Earl Hess, James Breeding, Bo Boroski. Technicals: None.

2018 NCAA Tournament

(First Round)

No. 21/19 Houston 67, San Diego State 65 March 15, 2018 • Wichita, Kan. INTRUST Bank Arena • Att.: 14,019

WICHITA, Kan. - No. 11-seed San Diego State had a three-point attempt with 1.2 seconds left to win the game, but Trey Kell's shot was off the mark as the Aztecs' rally fell short in a 67-65 loss to sixth-seeded Houston in the first round of the NCAA tournament.

SDSU trailed, 39-29, at halftime and by as many as 13 points in the second half before it made its furious comeback.

The Aztecs were betrayed by their poor free-throw shooting in a first half that saw them make just 7 of 13 from the charity stripe. San Diego State was not much better in the second, but the quantity made up for its slightly improved success rate (14-22).

After facing its largest deficit of the night, Jeremy Hemsley knifed through the paint for a bucket and Houston responded with a Rob Gray free throw. SDSU then began its free-throw exhibition, scoring its next 10 points from the line, while missing just two over the ensuing 2:55 to make it a five-point Cougar lead.

During that stretch and beyond, Gray was Houston's only offense as he scored 11 consecutive points. By the time someone other than Gray scored for the Cougars, SDSU closed to within four points with 4:08 to play.

San Diego State finally tied the game with 1:06 remaining on a Devin Watson trey, but Gray answered with a three of his own. As the pace picked up after the Gray triple, Watson made another three-pointer, this time with 31 seconds left, tying the score at 65.

Houston held for the last shot, which ended with Gray twisting in the paint for a lay-up with 1.2 seconds left. SDSU called for time and Matt Mitchell threw a length-of-the-court pass to the top of the three-point line where Kell grabbed the ball, turned and shot, but the attempt was not on target.

Gray, who scored 19 of UH's final 20 points, finished with a career-high 39. Jalen McDaniels led SDSU with 18 points and nine boards, while Malik Pope had 11 points and 11 rebounds.

(11) SDSU	FG	3FG	FT	R	F	TP	Α	TO	В	S	MP
McDaniels*	4-11	1-2	9-12	9	4	18	1	2	1	0	28
Mitchell*	1-2	0-1	1-2	2	3	3	1	0	0	0	19
Pope*	4-8	0-1	3-8	11	4	11	2	4	3	0	34
Watson*	3-10	2-4	1-4	3	1	9	2	1	0	1	30
Kell*	4-14	0-3	4-5	8	2	12	4	2	0	0	38
Montana	2-4	1-3	0-0	2	1	5	0	2	0	1	14
Schakel	0-0	0-0	2-2	1	1	2	1	0	0	0	9
Hemsley	2-5	0-2	0-0	2	3	4	0	1	1	2	19
Rooks	0-0	0-0	1-2	1	0	- 1	0	0	0	0	9
Team				5							
Totals	20-54	4-16	21-35	44	19	65	11	12	5	4	200

(6) UH	FG	316	H	K	- 1	I۲	Α	10	B	٥.	M
Davis*	4-14	0-0	1-2	9	5	9	0	0	0	0	27
Brady*	0-0	0-0	0-0	2	- 1	0	0	0	0	0	-11
Davis Jr.*	2-10	0-5	5-5	4	2	9	2	1	0	1	38
Robinson Jr.*	2-3	1-1	0-0	2	4	5	2	1	0	0	24
Gray*	12-25	4-6	11-15	8	2	39	0	4	0	1	36
Harric Ir	1.1	0.0	0.0	1	- 1	2	Λ	Λ	Λ	Λ	

Brooks	0-4	0-1	0-0	7	2	0	0	0	1	0	22
Zanna	0-1	0-0	1-2	1	3	1	-1	0	0	1	27
Grant	0-0	0-0	0-0	0	0	0	0	0	0	0	1
White Jr.	1-1	0-0	0-0	2	5	2	0	1	0	0	11
Team				3							
Totals	22-59	5-13	18-24	39	25	67	5	7	1	3	200

Halftime: Houston 39, San Diego State 29. FG%: Houston 37.3, San Diego State 37.0. 3FG%: Houston 38.5, San Diego State 25.0. FT%: Houston 75.0, San Diego State 60.0. Officials: Anthony Jordan, Kelly Pfeifer, Larry Spaulding. Technicals: None.

2021 NCAA Tournament

(First Round

Syracuse 78, No. 16/18 San Diego State 62 March 19, 2021 • Indianapolis, Ind. Hinkle Fieldhouse • Att.: 0

INDIANAPOLIS - The decades-old zone defense of Syracuse coach Jim Boeheim claimed another frustrated victim Friday night.

The No. 11 seed Orange held 6-seeded San Diego State without a field goal for nearly a quarter of the game, Buddy Boeheim hit seven 3-pointers and finished with 30 points, and Syracuse cruised to a 78-62 victory.

Boeheim finished 7-of-10 from beyond the arc and 11-of-15 from the field, and Marek Dolezaj added 11 points, as Syracuse advanced to play third-seeded West Virginia or No. 14 seed Morehead State for a spot in the Sweet 16.

The Orange were trailing 18-14 midway through the first half when they damped down on defense, holding San Diego State without a field goal the rest of the half. And when the Aztecs threatened to trim their deficit to less than 10 early in the second half, the son of the Syracuse coach was there to provide an answer

Boeheim hit three quick threes to put the game out of reach.

Jordan Schakel had 17 points, but the nation's third-best 3-point shooter was just 5-of-13 from distance. Matt Mitchell also had 17 points on 8-of-19 shooting.

SDSU made it clear from the moment it put up three treys on its first couple of possessions that the plan was to break Syracuse's zone by shooting over the top.

Problem was the Aztecs didn't make many.

Beginning with Boeheim's own 3-pointer with 9:17 left, the Aztecs never scored again in the first half. They missed their final 10 attempts from beyond the arc, finished 3 of 20 from the 3-point line in the first half, and even missed the front end of a one-and-one with a few seconds left before the break.

"Buddy Buckets" nearly outscored San Diego State by himself. Boeheim had 16 points as Syracuse built a 32-18 halftime lead; it was the fewest points Dutcher's high-scoring, perimeter-oriented team had scored in a half all season.

Schakel got a 3-pointer to go right out of halftime, giving the San Diego State fans a long-awaited reason to cheer. But the Aztecs promptly went into another long slump, and the Orange' built a 56-30 lead before coasting to the finish.

(11) Syrac		F FG	3FG	FT	R	F	TP	Α	TO	s	В	MP
Guerrier	*	1-4	0-1	1-2	4	2	3	O	2	0	0	28
Dolezaj	*	3-4	0-0	5-5	4	3	11	5	2	0	2	34
Griffin	*	0-2	0-0	0-0	1	1	0	1	1	0	1	15
Girard III	*	3-10	3-8	3-3	6	2	12	7	4	0	0	28
Boeheim	*	11-15	7-10	1-1	4	2	30	0	1	0	0	35
Braswell		3-5	2-4	1-1	2	1	9	0	0	0	2	35 25
Richmond			2-4	0-0	2	2	8	1	2	0	2	16
Edwards		3-5		0-0	5	2	2	0	0	0	_	
		1-1	0-0					•		•	1	16
Ajak		0-0	0-0	0-0	0	0	0	0	0	0	0	0+
Newton		1-1	1-1	0-0	0	0	3	0	0	0	0	0+
0wens		0-0	0-0	0-0	0	0	0	0	0	0	0	0+
<u>Team</u>	_				6_							
Totals		26-4/	15-2/	11-13	34	15	78	14	12	0	8	200
(6) SDSU		FG	3FG	FT	R	F	TP	Α	TO	s	В	MP
Mitchell	*	8-19	1-9	0-1	<u>K</u> 8	<u>r</u>	<u> 17</u>		10	0	0	36
Mensah	*	2-3	0-0	1-3	5	4	5	0	0	1	1	23
Gomez	*	1-7	1-7	0-0	1	1	3	0	1	0	0	22
Pulliam	*	3-7	2-3	0-0	4	4	ა 8	6	i	3	0	26
Schakel	*						0 17	-	0	-	-	
		6-16	5-13	0-0	5	0		1	•	0	0	37
Seiko _.		0-3	0-3	0-0	1	1	0	1	0	0	0	16
Tomaic		1-2	0-0	0-0	1	0	2	1	0	0	0	15
Johnson		1-3	0-0	1-1	3	1	3	0	1	1	0	11
Butler		0-5	0-3	1-2	2	0	1	2	0	0	0	11
Dinwiddie		1-1	1-1	0-0	0	0	3	0	0	0	0	0+
Evans		1-1	1-1	0-0	0	0	3	0	0	0	0	0+
Alger		0-0	0-0	0-0	0	0	0	0	0	0	0	0+
Barnett		0-0	0-0	0-0	0	0	0	0	0	0	0	0+
Team					3				1_			
Totals		24-67	11-40	3-7	33	14	62	16	5	6	- 1	200

Hulftime: Syracuse 32, San Diego State 18. FG%: Syracuse 55.3, San Diego State 35.8. 3FG%: Syracuse 55.6, San Diego State27.5. FT%: Syracuse 84.6, San Diego State 42.9. Officials: Chris Rastatter, Kelly Pfeifer, Clarence Armstong. Technicals: none.

2022 NCAA Tournament

(First Round)

Creighton 72, San Diego State 69 March 17, 2022 • Fort Worth, Texas Dickies Arena • Att.: 10.560

FORT WORTH, Texas - Trey Alexander converted a go-ahead, three-point play late in overtime, and Creighton rallied for a 72-69 victory over San Diego State in an NCAA Tournament opener Thursday night.

The Bluejays hadn't led since the first five minutes of the game when Alexander, who also had the tying bucket late in regulation, drove right and was fouled on the layup. The free throw put Creighton ahead 71-69 with 1:08 remaining.

Down by two, the Azters had the ball with 4.3 second left when Matt Bradley inbounded to Aguek Arop, then ran around him for the handoff. Bradley lost control of the ball before getting a shot off, and Creighton secured it with 0.8 to to go.

Alexander scored 18 points, and Ryan Kalkbrenner had 16 points and 10 rebounds before leaving with an apparent left leg injury in overtime.

The ninth-seeded Bluejays (23-11) will play Saturday against the winner between Kansas, the top seed in the Midwest Region, and Texas Southern. Creighton reached the Sweet 16 last year.

Chad Baker-Mazara scored 15 of his 17 points in the first half for the Aztecs (23-9), who were in position for their first tournament win since 2015. Gus Bradley added 15.

Bradley had a chance to give San Diego State the lead on free throws with 6.4 seconds left in regulation when Alex O'Connell fouled him on a drive. Bradley missed the front end of a one-and-one, and Arthur Kaluma dribbled the length of the court before lofting an air ball from the baseline as time expired.

The Aztecs had led by at least five points since the middle of the first half when O'Connell hit just the second 3-pointer of the game for Creighton to get the Bluejays within four just inside the two-minute mark.

After a steal led to a layup from Kalkbrenner, Creighton forced another turnover before getting two shots blocked at the other end. The Bluejays thought they had the tying basket on another steal after the second block, but an official ruled San Diego State called timeout.

That ruling was reversed on replay, and Alexander hit the tying layup with 11 seconds to ao.

Kalkbranner went down and grimaced after a posting up Arop as they made contact with each other early in overtime. The 7-foot-1 sophomore got up, tried to take a couple of steps and went back down, holding his left knee. After several minutes, Kalkbrenner was helped off the floor without putting weight on his left

Baker-Mazara had a bucket and a three-point play during a 7-2 run that gave the Aztecs their first double-digit lead in the first half, then converted a four-point play to get the margin back to double digits at 27-15.

(9) Creighton	FG	3FG	FT	R	F	TP	Α	TO	S	В	MP
Kaluma *	3-10	1-6	5-6	6	4	12	1	5	1	0	44
Hawkins *	4-11	0-3	2-3	8	2	10	1	6	3	0	45
Kalkbrenner *	5-8	0-0	6-6	10	- 1	16	3	0	1	0	40
O'Connell *	6-11	1-3	2-2	8	5	15	2	3	1	0	41
Alexander *	7-15	0-2	4-5	4	4	18	5	4	2	0	29
Andronikashvill	i 0-1	0-0	0-0	3	- 1	0	1	2	0	0	20
Feazell	0-0	0-0	1-2	0	0	1	1	0	1	0	6
<u>Team</u>				2				0			
Totals	25-56	2-14	20-24	41	17	72	14	20	9	0	225
(8) SDSU	FG	3FG	FT	R	F	TP	Α	TO	S	В	MP
Johnson *	3-5	0-2	0-0	2	- 1	6	2	1	1	1	26
Mensah *	0-1	0-0	0-0	2	5	0	0	0	0	2	13
Bradley *	6-19	0-5	4-7	8	4	16	3	4	0	- 1	36
Pulliam *	6-14	2-2	0-2	3	- 1	14	3	5	2	0	37
Butler *	1-2	1-2	0-0	6	4	3	2	2	0	0	17
Seiko	2-5	1-4	0-0	2	0	5	0	2	1	0	29
Arop	3-7	0-1	0-1	2	- 1	6	2	0	3	- 1	31
Diabate	1-2	0-0	0-0	1	2	2	1	0	0	- 1	- 11
Baker-Mazara	5-8	1-2	6-7	3	1	17	1	1	0	0	17
Tomaic	0-1	0-1	0-0	1	- 1	0	0	0	0	0	10
Team				2				1			
Totals	27-64	5-19	10-17	32	20	69	14	16	7	6	225

Halftime: San Diego State 37, Creighton 30. FG%: Creighton 44.6, San Diego State 42.2. 3FG%: San Diego State 26.3, Creighton 14.3. FT%: Creighton 83.3, San Diego State 58.8. Officials: Brian Dorsey, Brent Hampton, Vlad Voyard-Tadal. Technicals: None.

2023 NCAA Tournament

(First Round

No. 18/18 San Diego State 63, Charleston 57
March 16, 2023 • Orlando, Fla.
Amway Center • Att.: 16,650

ORLANDO, Fla. -- Matt Bradley scored 17 points, including two free throws in the final minute, and No. 5 seed San Diego State held on to beat 12th-seeded College of Charleston 63-57 in the first round of the NCAA Tournament on Thursday.

The victory was a measure of redemption for Bradley, whose turnover in the waning seconds of overtime last year cost the Aztecs in a three-point loss to Creiaton.

The senior provided pivotal plays down the stretch in this one, helping the Aztecs (28-6) win their first game in the Big Dance since 2015. They ended a four-game losing streak in the tournament and snapped an 11-game skid for the Mountain West Conference.

"Everybody makes us aware of (the losing streak)," San Diego State coach Brian Dutcher said. "The thing that you can't lose sight of is every team and every season is different. You know, there is no history.

"This team is creating its own history right now," Dutcher continued. "So there are some returning players off our last year's team that experienced some things that were disappointing, but you learn from that. And so we're not worried about past failures or successes. We're only focused on the moment, and that's how you win aames."

The Cougars (31-4) lost for the first time in six weeks and have not won an NCAA tournament game since 1997.

San Diego State advanced to face 13th-seeded Furman in the South Region at the Amway Center on Saturday. The Paladins used a late steal and 3-pointer to stun No. 4 seed Virginia four years to the day since the Cavaliers became the first and only No. 1 seed to lose in the opening round.

Charleston looked to provide another upset in Orlando, but coach Pat Kelsey's scrappy team simpley couldn't do enough down the stretch.

San Diego State did.

Bradley scored on a driving layup coming out of a timeout with 2:37 to play, breaking a tie and ending a nearly 3-minute scoring drought for the Aztecs. Micah Parrish followed with a huge 3-pointer, giving them a little breathing room in the final minutes.

Charleston looked like it might be able to rally, but Jaylon Scott was called for a foul as Bradley shot a 3. He hit two of three from the charity stripe to essentially seal it.

Ante Brzovic led Charleston with 12 points and eight rebounds. Ryan Larson added 11 points, and seventh-year senior Dalton Bolon finished his college career with 10 points.

Bradley, one of four senior starters for San Diego State, chipped in seven rebounds and four assists.

BIG PICTURE

Charleston: The Cougars had three graduate-senior starters who carried them to the tournament, and coach Pat Kelsey will probably turn to the transfer portal to find replacements. The one glaring weakness against San Diego State was a post presence as the team got outscored by 12 points in the paint.

San Diego State: The Aztecs salvaged what looked to be another rough start for the Mountain West. Nevada lost in a play-in game Wednesday night to extend the league's losing skid to double digits, and Utah State made it 11 straight with a loss to Missouri early Thursday. But the conference champs stepped up and got the league back in the win column.

[12] Char	leston	FG	3FG	FT	R	F	TP	Α	TO	S	В
MP											
Brzovic *	5-13	0-4	2-2	8	2	12	1	2	2	1	30
Smith *	1-7	1-6	4-4	0	1	7	0	0	1	0	25
Bolon *	3-11	2-5	2-2	4	2	10	- 1	2	0	0	20
Larson *	4-12	1-6	2-2	3	3	11	1	1	1	0	29
Scott *	3-6	0-1	3-5	7	3	9	4	0	1	0	31
Robinson II	0-4	0-1	0-0	0	0	0	1	- 1	1	0	14
Burnham	0-1	0-0	3-4	4	3	3	0	2	1	0	18
Faye	1-1	0-0	0-0	2	3	2	_1_	_1_	0	1	10
Horton	1-1	1-1	0-0	3	1	3	0	1	2	0	22
TEAM				3				0			
Totals	18-56	5-24	16-19	34	18	57	9	10	9	2	200
[5] SDSU	FG	3FG	FT	R	F	TP	Α	TO	S	В	MP
Johnson *	ე-/	0-1	2-2	2	1	8	0	_1_	0	-1	19
Mensah *	1-7	0-0	0-2	4	3	2	0	_1_	0	2	14
Butler *	ე-ე	1-3	0-0	2	4	7	5	3	0	0	30
Trammell *	1-7	1-6	2-5	4	3	5	1	3	0	0	23
Bradley *	7-15	1-4	2-3	7	_1_	17	4	_1_	0	1	28
Seiko	0-1	0-0	1-2	0	1	1	1	0	0	0	15
	0.5	1-2	2-2	5	1	7	0	- 1	1	1	24
Parrish	2-5	1-2	L-L								
Parrish LeDee	3-6	0-0	2-2	10	i	8	1	1	1	2	25
					_	8	1 1	1	1 2	2	25 21
LeDee	3-6	0-0	2-2	10	1		<u> </u>				

Halftime: San Diego State 32, Charleston 29. FG%: San Diego State 42.9, Charleston 32.1.
3FG%: San Diego State 25.0, Charleston 20.8. FT%: Charleston 84.2, San Diego State
61.1. Officials: Kipp Kessinger, AJ Desai, Todd Austin. Technicals: none.

2023 NCAA Tournament

(Second Round

No. 18/18 San Diego State 75, Furman 52 March 18, 2023 • Orlando, Fla. Amway Center • Att.: 17,298

ORLANDO, Fla. -- San Diego State had little trouble ending the run of March Madness darling Furman, getting 16 points from Micah Parrish to pace a balanced scoring attack and pulling away for a 75-52 win on Saturday in the second round of the NCAA Tournament.

Darrion Trammell had 13 points, Lamont Butler added 12 and leading scorer Matt Bradley finished with 10 for San Diego State (29-6), which is heading to its first Sweet 16 since 2004.

The fifth-seeded Aztecs have won 11 of their past 13 games and will play top overall seed Alabama next week in the South Region semifinals in Louisville, Kentucky.

"You should play your best at the end of the season, and we're playing our best basketball as the end of the season," coach Brian Dutcher said.

"Obviously we hang our hat on defense. That's the one thing that we do every game," Dutcher added. "Then when we get the opportunity, we start making shots and play good offensively, then we're very good."

San Diego State is the first Mountain West Conference team to reach the Sweet 16 since Nevada in 2018. It'll be the third regional semifinal appearance for the Aztecs and the seventh for the Mountain West overall.

Two days after shrugging off cold shooting and overcoming a 12-point, second-half deficit to shock No. 4 seed Virginia 68-67 on JP Pegues' bracket-busting 3-pointer, Furman was outmuscled and gradually worn down by the much more physical Aztecs.

San Diego State led 39-25 at the half, getting 14 points off the bench from Parrish and limiting Furman to one field goal over the final 11 minutes leading into the break.

The Aztecs took control during a 15-0 run that turned a two-point deficit into a 30-17 lead. Furman missed seven straight shots and turned the ball over four times during a 9:56 field goal drought that dumped the Paladins into the big halftime hale

Southern Conference player and the year Jalen Slawson picked up his fourth foul with 16:27 remaining and fouled out shortly after returning midway through the second half. The super senior stomped the floor in frustration, drawing a technical foul that gave San Diego State a pair of free throws that put the Aztecs up 60-37.

Mike Bothwell led the 13th-seeded Paladins (28-8) with 15 points. Alex Williams had 11 and Pegues finished with 11 as Furman shot 32%, including 6 of 26 from 3-point range.

Like Slawson, Bothwell is a super senior who returned to Furman for a fifth season after the Paladins were denied the Southern Conference's automatic NCAA Tournament berth by a buzzer-beater in their league championship game.

[13] Furman	FG	3FG	FT	R	F	TP	Α	TO	S	В	MP
Hien *	1-4	0-1	1-2	3	1	3	1	1	1	0	23
Slawson * :	2-5	1-2	3-3	2	6	8	_1_	4	0	_1_	20
Pegues * 3-	-15	2-8	2-2	0	0	10	0	2	0	0	34
Bothwell *	4-9	1-4	6-9	2	0	15	0	1	1	0	38
	1-6	1-6	2-2	4	3	5	4	0	0	1	30
Williams .	5-7	1-2	0-0	_1_	_1_	-11	0	1	1	0	20
	0-1	0-1	0-0	2	2	0	0	0	0	0	12
VanderWal (0-1	0-0	0-0	2	3	0	0	0	0	0	16
Whitt (0-2	0-2	0-0	_1_	1	0	_1_	0	0	0	7
Lister	0-0	0-0	0-0	0	0	0	0	0	0	0	0+
TEAM				7				0			
Totals 16-	-50	6-26	14-18	24	17	52	7	9	3	3	200
[5] SDSU	FG	3FG	FT	R	F	TP	Α	TO	S	В	MP
	3-3	0-0	1-3	3	2	7	2	1	0	0	17
	3-3	0-0	0-0	9	2	6	_1_	0	0	2	23
	-10	0-3	2-2	6	3	12	6	2	2	0	26
	4-9	3-6	2-2	2	3	13	2	1	1	0	25
	-10	0-3	4-5	3	2	10	2	_1_	1	1	28
	1-3	0-2	0-0	1_	0	2	0	0	0	0	16
Parrish 6-	-11	2-5	2-2	6	3	16	0	4	0	1	21
	1-4	0-0	0-0	4	2	2	2	0	1	0	17
Arop	2-4	0-0	0-0	3	_1_	4	2	0	0	2	20
	1-1	1-1	0-0	0	0	3	0	0	0	0	2
Johnson Jr. (0-0	0-0	0-0	0	0	0	0	0	0	0	2
		0-0	U-U								
	0-0	0-0	0-0	0	0	0	0	0	0	0	2
Alger				0		0	0	1	0	0	
Alger	0-0	0-0	0-0	0	0						2

Halftime: San Diego State 39, Furman 25. FG%: San Diego State 50.0, Furman 32.0. 3FG%: San Diego State 30.0, Furman 23.1. FT%: San Diego State 78.6, Furman 77.8. Officials: Patrick Adams, Michael Reed, Anthony Chiazza. Technicals: Slawson (Furman)

2023 NCAA Tournament

(Sweet 16)

No. 18/18 San Diego State 71 No. 1/2 Alabama 64 March 24, 2023 • Louisville, Ky. KFC Yum! Center • Att.:

LOUISVILLE, Ky. (AP) San Diego State coach Brian Dutcher has insisted throughout the NCAA Tournament that if his team plays to its strengths, it doesn't matter what the opposition does.

The Aztecs certainly played the way they wanted to against the top overall seed in March Madness.

Darrion Trammell and San Diego State used a dominant defensive performance to knock Alabama out of the tournament, bottling up All-America freshman Brandon Miller in a 71-64 victory in the Sweet 16.

Trammell scored 21 points while Miller, whose outstanding season was marred by off-the-court complications, was held to nine points on 3-of-19 shooting and had six turnovers.

The fifth-seeded Aztecs (30-6) will face either Creighton or Princeton on Sunday in the West Region final as they seek their first Final Four in program history. Roughly 30 minutes later, the tournament's final remaining No. 1 seed, Houston, lost 89-75 to Miami, leaving March Madness without a single top seed among its final eight teams for the first time since seeding began in 1979. The other top seeds, Purdue and Kansas, lost during the tournament's opening

"It's just parity," Dutcher said. "That's what it is. There's not a lot of difference between the best team in the country and the worst team in the country. You're seeing that on this stage."

San Diego State trailed 48-39 midway through the second half before going on a 12-0 run and controlling the game from there. The Aztecs finished with eight blocked shots - five by Nathan Mensah - and forced 14 turnovers.

Trammell scored the first eight points of SDSU's big run. He made a 3-pointer, stole the ball from Miller and converted a layup, and then buried another 3.

"We're going to go on our run," Trammell said, "and I just took the opportunities they gave me. I took my shot, and I just made a play on defense. From there, our team was in it. That's when the momentum changed."

So did the Crimson Tide's season.

The March Madness run of Alabama (31-6) was clouded by its response to the Jan. 15 fatal shooting of a 23-year-old woman in Tuscaloosa, which led to capital murder charges against a then-Crimson Tide player, Darius Miles.

Miller was at the scene of the shooting and has not been charged, but police have said in court documents that Miles texted Miller to bring him his gun. Authorities have said Miller is a cooperating witness, and he did not miss any playing time. Miller received armed security protection during the tournament.

Mark Sears had 16 points and Jahvon Quinerly and Charles Bediako scored 10 each for Alabama, which shot 32% overall and a miserable 3 of 27 (11.1%) from 3-point range. The Crimson Tide fell short of the second Elite Eight berth in school history.

"We came to this game prepared as much as we could possibly," Miller said.
"I think our shot-making could have been better. Our shot choices could have been better, but it's just that San Diego's a good group of guys. They're vets, so they have a lot of experience. I feel like they came out and played hard."

San Diego State's players knew they had to impose their will on Alabama's deep and gifted roster.

"Alabama's a great team. They have a lot of talented players and individuals," Trammell said. "We knew it was going to be hard. It was a dogfight. Very physical."

Sears' layup got Alabama within 66-64 with 46 seconds remaining, but Matt Bradley made two free throws and Micah Parrish followed by making three of four attempts, including two with 17 seconds left.

After the final buzzer sounded, Aztecs players and coaches rushed the court and hugged each other in a joyous celebration.

Jaedon LeDee finished with 12 points for the Aztecs.

San Diego State shot just 38% overall and was outrebounded 52-48, but made dutch shots to rally when Alabama seemed in control behind a faster pace after halftime. A technical foul on Dutcher also seemed to spark his seasoned team, which maintained its physical play and thwarted every attempt by the Tide to rally.

BLOCK PARTY

Mensah and Johnson had emphatic rejections with San Diego State ahead 53-50.

Both blocks came on layup attempts by Quinerly. Mensah swatted the first and Johnson rejected a subsequent attempt seconds later. Trammell followed with a step-back jumper for a five-point cushion.

MILL OICTION

<u>San Diego State:</u> The Aztecs never seemed fazed by Alabama or Miller. More impressive was their resilience when the game seemed to be slipping

Alabama: Other than the second-half run that put them ahead briefly, the Crimson Tide seemed out of sorts in multiple ways. The team's reliance on 3-pointers showed its desperation.

[5] SDSU	FG	3FG	FT	R	F	TP	Α	TO	s	В	MP
Johnson	* 3-11	0-0	2-2	6	0	8	0	2	1	1	26
Mensah	* 1-3	0-0	2-6	8	1	4	1	1	1	5	22
DUITEI	* 1-7	0-2	2-4	4	4	4	4	0	3	1	22
Trammell	* 9-16	3-5	0-0	5	1	21	0	1	2	0	30
Bradley	* 2-9	0-2	2-2	1	4	6	0	1	1	0	19
Seiko	3-4	1-2	0-0	1	0	7	1	2	0	0	21
Parrish	2-8	2-6	3-4	8	3	9	3	1	0	0	28
<u>LeDee</u>	5-9	0-0	2-4	6	0	12	0	_1_	0	1	18
Arop	0-2	0-0	0-0	3	5	0	1	2	1_	0	14
TEAM				6				1			
Totals	26-69	6-17	13-22	48	19	71	10	12	9	8	200
				_	_		_		_	_	
[1] Alaba		3FG	FT	R	F	TP	A	TO	S	В	MP
Clowney	* 1-6	0-3	1-1	8	5	3	0	0	2	0	28
Clowney Miller				8 11							
Clowney Miller	* 1-6	0-3	1-1	8	5 2 1	3	0 3 0	0 6 1	2 1 0	0	28
Clowney Miller Bediako	* 1-6 * 3-19	0-3 1-10	1-1 2-2	8 11	5	3 9	0 3	0 6	2 1	0	28 31
Clowney Miller Bediako Sears	* 1-6 * 3-19 * 5-7	0-3 1-10 0-0	1-1 2-2 0-0	8 11 7	5 2 1	3 9 10	0 3 0	0 6 1	2 1 0	0 1 0	28 31 25
Clowney Miller Bediako Sears	* 1-6 * 3-19 * 5-7 * 4-11	0-3 1-10 0-0 0-5	1-1 2-2 0-0 8-9	8 11 7 10	5 2 1 3	3 9 10 16	0 3 0 2	0 6 1 2	2 1 0	0 1 0	28 31 25 32
Clowney Miller Bediako Sears Quinerly	* 1-6 * 3-19 * 5-7 * 4-11 * 4-13	0-3 1-10 0-0 0-5 1-3	1-1 2-2 0-0 8-9 1-3	8 11 7 10 3	5 2 1 3 2	3 9 10 16 10	0 3 0 2 3	0 6 1 2 3	2 1 0 1	0 1 0 0	28 31 25 32 33
Clowney Miller Bediako Sears Quinerly Gurley	* 1-6 * 3-19 * 5-7 * 4-11 * 4-13 3-3	0-3 1-10 0-0 0-5 1-3 0-0	1-1 2-2 0-0 8-9 1-3 0-0	8 11 7 10 3 2	5 2 1 3 2	3 9 10 16 10 6	0 3 0 2 3	0 6 1 2 3	2 1 0 1 0	0 1 0 0 0	28 31 25 32 33 16
Clowney Miller Bediako Sears Quinerly Gurley Burnett	* 1-6 * 3-19 * 5-7 * 4-11 * 4-13 3-3 0-2	0-3 1-10 0-0 0-5 1-3 0-0 0-1	1-1 2-2 0-0 8-9 1-3 0-0	8 11 7 10 3 2 2	5 2 1 3 2 1	3 9 10 16 10 6 0	0 3 0 2 3 1	0 6 1 2 3 1 0	2 1 0 1 0 0	0 1 0 0 0 0 3	28 31 25 32 33 16 7
Clowney Miller Bediako Sears Quinerly Gurley Burnett Griffen	* 1-6 * 3-19 * 5-7 * 4-11 * 4-13 3-3 0-2 1-7	0-3 1-10 0-0 0-5 1-3 0-0 0-1 1-5	1-1 2-2 0-0 8-9 1-3 0-0 0-0	8 11 7 10 3 2 2 2	5 2 1 3 2 1 1	3 9 10 16 10 6 0	0 3 0 2 3 1 0	0 6 1 2 3 1 0	2 1 0 1 0 0	0 1 0 0 0 3 0	28 31 25 32 33 16 7
Clowney Miller Bediako Sears Quinerly Gurley Burnett Griffen Pringle	* 1-6 * 3-19 * 5-7 * 4-11 * 4-13 3-3 0-2 1-7 2-2	0-3 1-10 0-0 0-5 1-3 0-0 0-1 1-5	1-1 2-2 0-0 8-9 1-3 0-0 0-0 0-0	8 11 7 10 3 2 2 2 3 4	5 2 1 3 2 1 1 1 3 3	3 9 10 16 10 6 0 3 5	0 3 0 2 3 1 0 0	0 6 1 2 3 1 0 0	2 1 0 1 0 0 1 0	0 1 0 0 0 3 0	28 31 25 32 33 16 7 14 9

Halftime: San Diego State 28, Alabama 23. FG%: San Diego State 37.7, Alabama 32.4.
3FG%: San Diego State 35.3, Alabama 11.1. FT%: Alabama 75.0, San Diego State 59.1.
Officials: Tony Padilla. Don Daily. Maraues Pettiarew. Technicals: Bench (San Diego State).

POSTSEASON HISTORY

National Postseason Tournaments SDSU Composite NCAA Tournament Statistics - Division I

Player	GP	GS	Min	Ava	TOT FG-FGA		3- 3FG-FGA	PTS Pct	FT-FTA	Pct	Off	REBOU Def	INDS Tot	Avq	PF-FO	Δ	то	Blk	Stl	Pts	Ave
Abukar, Mohamed	<u> </u>	1	31	31.0	8-13	.615		1.000	6-6	1.000	3	6	9	9.0	2-0	0 0	4	2 DIK	<u> </u>	24	Avg 24.0
Alger, Cade	2	Ö	3	1.5	0-0	.000		.000	0-0	.000	0	0	Ó	0.0	0-0	0	0	0	Ö	0	0.0
Allen, Dakarai	2	0	1	0.5	0-0	.000		.000	0-0	.000	0	0	0	0.0	1-0	0	0	0	0	0	0.0
Allen, Leonard	1	1	36	36.0	8-10	.800			7-10	.700			9	9.0	4-0	0	0	4	3	23	23.0
Arop, Aguek	4	0	94	23.5	9-21	.429	0-1	.000	0-1	.000	4	7	- 11	2.8	9-1	6	8	4	6	18	4.5
Baker-Mazara, Chad	1	0	17	17.0	5-8	.625	1-2	.500	6-7	.857	0	3	3	3.0	1-0	1	1	0	0	17	17.0
Barnett, Jared	2	0	3	1.5	1-1	1.000		1.000	0-0	.000	0	0	0	0.0	0-0	1	0	0	0	3	1.5
Bland, Tony	1	1_	35	35.0	6-15	.400		.500	5-7	.714	2	2	4	4.0	2-0	2	1_	0	1_	18	18.0
Bradley, Matt	4	4	111	27.8	18-53	.340		.071	12-17	.706	6	13	19	4.8	11-0	9	8	2	2	49	12.3
Brown, Jerry	l_	0		1.0	0-0	.000			0-0	.000				1.0	0-0	0	0	0	0	0_	0.0
Bunting, Allen	2	2	66	33.0	5-22	.227			4-4	1.000			10	5.0	7-0	4	9		0	14	7.0
Butler, Lamont	5	4	106	21.2	10-29	.345		.154	5-8	.625	5	15	20	5.0	15-0	15	7	1	6	25	5.0
Camara, Mohamed		0	2	2.0	0-1	.000		.000	0-2	.000	0	0	0	0.0	1-0	0	0	0	0	0	0.0
Carlwell, Brian	<u>4</u>	0	38	9.5	3-10	.333		.000	1-2	.500	8	4	12	3.0	2-0		0	2		7	1.75
Chol, Angelo Contreras. Raul	<u>Z</u>	0	16 2	8.0 2.0	2-4 1-1	.500 1.000		.000	0-0 0-0	.000 .000	3	4		3.5 0	1-0 0-0	<u> </u>	0	0	0	<u>4</u>	2.0 2.0
Connelly, Will	2	2	77	38.5	17-36	.472			2-6	.333			21	10.5	5-0	0	3	2	0	36	18.0
Copp, Steve	2	2	73	36.5	13-29	.448			10-16	.625			28	10.5	7-0	2	5	1	1	36	18.0
Davis, Josh	3	3	114	38.0	9-19	.474		.000	4-7	.571	13	28	41	13.7	9-0	5	5	1	3	22	7.3
Davis, Kelvin	1	1	28	28.0	4-6	.667		.333	2-3	.667	0	3	3	3.0	3-0	0	1	0	0	11	11.0
Davis, Trimaine	i	0	9	9.0	0-0	.000		.000	0-0	.000	0	3	3	3.0	1-0	1	0	0	0	0	0.0
Delsman, Mark	2	0	28	14.0	4-7	.571	0.0	.000	2-5	.400			4	2.0	3-0	4	3	0	1	10	5.0
Diabate, Tahirou	ī	0	11	11.0	1-2	.500	0-0	.000	0-0	.000	0	1	1	1.0	2-0	i	0	1	0	2	2.0
Dinwiddie Jr., Keith	i	0	i	1.0	1-1	1.000		1.000	0-0	.000	0	0	Ö	0.0	0-0	0	0	0	0	3	3.0
Dodd, Mike	i	0	i	1.0	0-0	.000			0-0	.000			Ö	0.0	0-0	0	Ö	0	0	0	0.0
Dorsey, Creon	1	i	31	31.0	0-3	.000			2-4	.500			6	6.0	3-0	8	4	0	0	2	2.0
Earle, Gary	2	0	17	8.5	0-4	.000			0-0	.000			3	1.5	5-0	0	1	0	0	0	0.0
Epps, Myron	1	0	12	12.0	0-1	.000	0-0	.000	0-0	.000	0	0	0	0.0	2-0	1	4	0	0	0	0.0
Evans, Che	1	0	1	1.0	1-1	1.000		1.000	0-0	.000	0	0	0	0.0	0-0	0	0	0	0	3	3.0
Faux, Al	1	1	37	37.0	9-16	.562		.666	3-4	.750	1	2	3	3.0	0-0	2	3	0	2	27	27.0
Franklin, LaBradford	1_	0	4	4.0	0-1	.000		.000	0-0	.000	0	0	0	0.0	0-0	1	0	0	0	0	0.0
Franklin, Jamaal	5	3	118	23.6	21-42	.500		.444	16-16	1.000	4	25	29	5.8	10-0	12	11	1	9	66	13.2
Gay, D.J.	4	4	159	39.8	14-47	.298		.333	10-11	.909	2	15	17	4.3	3-0	9	5		2	46	11.5
Gomez, Terrell	!_	1	22	22.0	1-7	.143		.143	0-0	.000	0	1	<u> </u>	1.0	1-0	0		0	0	3_	3.0
Green, Bob		0	5_	5.0	3-4	.750			1-2	.500			3	3.0	1-0	0		0	3	7	7.0
Green, Garrett	!_	0	22	22.0	1-4	.250		.000	0-0	.000		0		1.0	1-0	0	00		0	2	2.0
Heath, Brandon	_		38	38.0	6-17	.353		.333	0-0	.000	1	1	2	2.0	2-0	5	2	0		15	15.0
Hemsley, Jeremy		0	19	19.0	2-5	.400		.000	0-0	.000	0	2	2	2.0	3-0	0			2	<u>4</u>	4.0
Holcomb, Randy	2	0	29 2	29.0	4-10 0-0	.400 .000		.000	1-2 0-0	.500	0	<u>2</u> 0	<u>3</u> 0	3.0 0.0	0-0 1-0	<u>2</u> 0	<u>4</u> 0	0	<u> </u>	0	9.0 0.0
Johnson, James Johnson, Keshad	5	4	98	1.0 19.6	13-29	.448		.000 .000	6-8	.000 .750	8	8	16	3.2	5-0	4	6	3		32	6.4
Johnson, Kesnaa Johnson Jr. Demarshay	1	0	2	2.0	0-0	.000		.000	0-0	.000	0	0	0	0.0	0-0	0	0	0	0	0	0.0
Kell, Trey	3	1	75	25.0	4-24	.167		.000	10-17	.588	1	14	15	5.0	4-0	9	3	0	0	18	6.0
Kennedy, Michael	1	i	29	29.0	5-8	.625		.000	1-3	.333			8	8.0	3-0	0	1	1	0	11	11.0
Konek, Jeff	i	0	20	20.0	1-5	.200			3-4	.750			3	3.0	4-0	7	3	0	0	- 5	5.0
Kovach, Bob	2	2	67	33.5	8-22	.364			5-10	.500			11	5.5	6-0	2	3	0	2	21	10.5
Kovacic, Karlo	1	0	5	5.0	0-4	.000		.000	0-0	.000	0	0	0	0.0	0-0	0	1	0	0	0	0.0
Kramer, Joel	1	0	5	5.0	1-3	.333			0-0	.000			0	0.0	0-0	0	0	0	0	2	2.0
Leary, Ray	2	2	56	28.0	8-16	.500			0-0	.000			2	1.0	6-1	15	8	0	0	16	8.0
LeDee, Jaedon	3	0	60	20.0	9-19	.474	0-0	.000	4-6	.667	5	15	20	6.7	3-0	3	2	3	2	22	7.3
Leonard, Kawhi	4	4	144	36.0	24-55	.436	4-14	.286	9-10	.900	6	32	38	9.5	12-0	11	9	4	4	61	15.3
Mackell, Mike	1	1	25	25.0	4-7	.571	0-0	.000	2-2	1.000	5	1	6	6.0	3-0	1	1	0	0	10	10.0
Martens, John	1	1	28	28.0	4-8	.500			3-4	.750			2	2.0	4-0	0	4	0	0	11	11.0
McDaniels, Jalen			28	28.0	4-11	.364		.500	9-12	.750	2	7	9	9.0	4-0		2	1	0	18	18.0
Mensah, Nathan	5	5_	95	19.0	7-12	.583		.000	4-11	.364	10	18	28	5.6	15-1	2	2	12	2	18	3.6
Montana, Max		0	14	14.0	2-4	.500		.333	0-0	.000	0	2	2	2.0	1-0	0	2	0		5	5.0
Moore, Deandre Mitchell, Matt	<u> </u>	2	28	28.0	0-3	.000		.000	0-1	.000	<u>0</u> 4	0	10	0.0	1-0	0	1	0	l n	20	0.0
Mitchell, Matt Murray, Gerald	<u>Z</u>	0	55 7	27.5 7.0	9-21 0-0	.429 .000		.100	1-3 0-0	.333	4	6	10 0	5.0 0.0	6-0 1-0	<u>5</u> 0	0	0	0 0	<u>20</u> 0	10.0 0.0
Murray, Geraia O'Brien, JJ	7	U	207	29.6	18-39	.462		.333	14-17	.824	14	15	29	4.1	11-0	6	12	3	2	<u>U</u> 51	7.3
Owens, Bobby	1	1	8	8.0	2-3	.667		.333	0-0	.000	14	1.7	0	0.0	0-0	0	12	0	1	4	4.0
Parrish, Micah	3	0	73	24.3	10-24	.417		.385	7-8	.875	3	16	19	6.3	7-0	3	6	2	i	32	10.6
Polee II. Dwavne	5	2	125	25.0	20-38	.526		.524	11-16	.688	3	19	22	4.4	6-0	0	2	1	5	62	12.4
Pope, Malik	3	î	75	25.0	8-16	.500		.400	5-12	.417	4	16	20	6.7	4-0	3	6	4	0	23	7.7
Pulliam, Trey	2	2	63	31.5	9-21	.429		.800	0-2	.000	3	4	7	3.5	5-0	9	6	0		22	11.0
Quinn, Ageel	5	2	69	13.8	5-18	.278		.200	4-5	.800	1	7	8	1.6	7-0	5	5	0	1	15	3.0
Rahon, James	6	ī	131	21.8	21-48	.438		.429	7-8	.875	3	8	11	1.8	6-0	3	4	0	4	58	9.7
Rooks, Kameron	1	0	9	9.0	0-0	.000	0-0	.000	1-2	.500	1	0	1	1.0	0-0	0	0	0	0	1	1.0
Ross, Andre	1	0	8	8.0	2-4	.500			1-1	1.000			3	3.0	1-0	0	1	1	0	5	5.0
Sanders, Aerick	1_	0	13	13.0	0-3	.000	0-0	.000	0-0	.000	2	5	7	7.0	2-0	0	1_	1	3	0	0.0
Saunders, Elijah	1	0	2	2.0	0-0	.000		.000	0-0	.000	0	0	0	0.0	0-0	0	0	0		0	0.0
Schakel, Jordan	2	1	46	23.0	6-16	.375		.385	2-2	1.000	3	3	6	3.0	1-0	2	0	0	0	19	9.5
Seiko, Adam	5		96	19.2	6-16	.375		.182	1-2	.500	0	5	5	1.0	2-0	3	4	0		15	3.0
Sharper, John	11	0	24	24.0	4-6	.667		.750	0-0	.000	0	0	0	0.0	1-0	0		0		11	11.0
Shelley, Tyrone	1	0	3	3.0	0-3	.000		.000	0-0	.000		0	_ 1_	1.0	0-0	1_	0	0	0	0	0.0
Shelton, Tim	4		28	7.0	0-4	.000		.000	0-0	.000	3		4	1.0	5-0	1	1	0	0	00	0.0
Shepard, Winston	7	5	158	22.6	14-48	.292		.125	14-21	.667	9	10	19	2.7	13-0	8	17	0		43	6.1
Shrigley, Matt	5	0	86	17.2	9-23	.391		.400	0-0	.000	!_	6		1.4	4-0		1	2	2	24	4.8
Slaughter, Marcus	<u> </u>	1	38	38.0	5-8	.625		.000	3-5	.600	4	6	10	10.0	4-0		2	0	1	13	13.0
Smith, Brandon	<u> </u>	0	3	3.0	0-0	.000		.000	0-0	.000	0	0	0_	0.0	1-0	1		0		0	0.0
Spain, Kyle		<u>i</u> _	18	18.0	3-4	.750		.000	2-2	1.000		10	2	2.0	4-0	0 1	2	0	0	8	8.0
Spencer, Skylar	7	5	159	22.7	7-16	.438		.000	8-12	.667	13	19	32	4.6	18-0	I	5	15		22	3.1
Stephens, DeShawn	3	2	67	22.3	9-12	.750	0-0	.000	4-6	.667	9	9	18	6.0	8-0	1	2	3	0	22	7.3

POSTSEASON HISTORY

National Postseason Tournaments

					TOTA	L	3-1	PTS				REBO	UNDS								
Player	GP	GS	Min	Avg	FG-FGA	Pct	3FG-FGA	Pct	FT-FTA	Pct	Off	Def	Tot	Avg	PF-FO	Α	TO	Blk	Stl	Pts	Avg
Tapley, Chase	7	6	210	30.0	29-77	.377	14-40	.350	7-9	.778	3	19	22	3.1	16-0	14	- 11	4	7	79	11.3
Thames, Xavier	6	6	220	36.7	31-83	.373	8-31	.258	26-31	.839	2	14	16	2.7	11-0	22	12	3	8	96	16.0
Thomas, Malcolm	4	4	142	35.	16-35	.457	0-0	.000	6-12	.500	9	16	25	6.3	8-0	- 11	6	7	2	38	9.5
Thomas, Matt	1	0	1	1.0	0-0	.000	0-0	.000	0-0	.000	0	0	0	0.0	0-0	0	0	0	0	0	0.0
Tomaic, Joshua	2	0	25	12.5	1-3	.333	0-1	.000	0-0	.000	1	1	2	1.0	1-0	1	0	0	0	2	1.0
Trammell, Darrion	3	3	78	26.0	14-32	.438	7-17	.412	4-7	.571	0	11	11	3.6	7-0	3	4	0	3	39	13.0
Walton, Chris	1	0	12	12.0	0-0	.000	0-0	.000	0-0	.000	1	0	1	1.0	5-1	1	1	0	0	0	0.0
Wardrop, Ben	1	0	1	1.0	0-0	.000	0-0	.000	0-0	.000	0	0	0	0.0	0-0	0	0	0	0	0	0.0
Watson, Anthony	1	1	33	33.0	9-15	.600			1-4	.250			3	3.0	5-1	6	4	0	2	19	19.0
Watson, Devin	1	1_	30	30.0	3-10	.300	2-4	.500	1-4	.250	1	2	3	3.0	1-0	2	1	0	1_	9	9.0
Welshans, Jeff	1	0	2	2.0	0-0	.000			0-1	.000			2	2.0	1-0	0	0	0	0	0	0.0
White, Billy	4	4	145	36.3	22-43	.512	1-2	.500	4-8	.500	15	16	31	7.8	8-0	6	6	1	5	49	12.3
Williams, D'Erryl	1	0	1	1.0	0-0	.000	0-0	.000	0-0	.000	0	0	0	0.0	0-0	0	0	0	0	0	0.0
Williams, Richie	1	1	39	39.0	5-6	.833	2-3	.667	0-0	.000	1	5	6	6.0	4-0	8	5	0	4	12	12.0
Team													67	3.0			6				
SDSU Totals	22			5	52-1,306	.423	122-363	.336	275-406	.667			832	37.8	355-4	271	266	88	115	1,501	68.2

NCAA Tournament Individual Game Records - Division I

Individual

Points Scored

30, Xavier Thames vs. North Dakota St., 3-22-14

Field Goals

12, Will Connelly vs. UNLV, 3-15-75

Field Goals Attempted

22, Xavier Thames vs. Arizona, 3-27-14, Will Connelly vs. UNLV, 3-15-75

Highest FG Percentage (min. 5 made) .833 (5-6), Richie Williams vs. Indiana, 3-16-06

Three-Point Field Goals

6, Al Faux vs. Illinois, 3-15-02

Three-Point Field Goals Attempted 13, Jordan Schakel vs. Syracuse, 3-19-21

Three-Point Field Goal Pct. (min. 4 made) .800 (4-5), Matt Shrigley vs. St. John's, 3-20-15, Chase Tapley vs. Temple, 3-19-11

Free Throws

10, Xavier Thames vs. New Mexico St., 3-20-14

Free Throws Attempted

12, Jalen McDaniels vs. Houston, 3-15-18, Trey Kell vs. St. John's, 3-20-15, Xavier Thames vs. New Mexico St., 3-20-14

Free-Throw Percentage (min. 7 made)

1.000 (7-7), Jamaal Franklin vs. Oklahoma, 3-22-13, Jamaal Franklin vs. North Carolina St., 3-16-12

*Offensive Rebounds

7, Billy White vs. Northern Colorado, 3-17-11

*Defensive Rebounds

10, Josh Davis vs. North Dakota St., 3-22-14, Josh Davis vs. New Mexico St., 3-20-14

Total Rehounds

17, Steve Copp vs. UNLV, 3-15-75

Assists

8, Richie Williams vs. Indiana, 3-16-06

Blocked Shots

5, Nathan Mensah vs. Alabama, 3-24-23

Stanls

4, Skylar Spencer vs. New Mexico St., 3-20-14, Jamaal Franklin vs. Florida Gulf Coast, 3-24-13, Richie Williams vs. Indiana, 3-16-06

Minutes Played

50, D.J. Gay vs. Temple, 3-19-11

Opponent Individual

Points Scored

39, Rob Gray, Houston, 3-15-18

Highest FG Percentage (min. 5 made) .833 (5-6), Frank Williams, Illinois, 3-15-02

Three-Point Field Goals

7, Buddy Boeheim, Syracuse, 3-19-21

Three-Point Field Goal Pct. (min. 4 made) .833 (5-6), Frank Williams, Illinois, 3-12-03

Rebounds

12, Justise Winslow, Duke, 3-22-15, Rahlir Jefferson, Temple, 3-19-11, Taylor Montgomery, Northern Colorado, 3-17-11

Assists

14, Brett Comer, Florida Gulf Coast, 3-24-13

Blocked Shots

4, Eric McKnight, Florida Gulf Coast, 3-24-13

Stonle

6, Earl Calloway, Indiana, 3-16-06

* - Not recorded before 1985

-	~ ~					
n	ΛС		Kera I		IST0	DW.
2		NE		ΝН		IK Y

							<u>unien</u>																
SDSU C	<u>areer</u>	NCA	A Po	stseasc	on Stat	tistics	(players	who h	ave scored	d in the	NCAA To	<u>urname</u>	nt)										
AGUEK A	AROP																						
Opponent	Rd.	Yr.	GP	GS	Min	Avg	FG-FGA		3FG-FGA	Pct	FT-FTA	Pct	Off	Def	Tot	Avg	PF-FO	Α	TO	Blk	Stl	Pts	Avg
Creighton	1R	21	1	0	30		3-7	.429	0-1	.000	0-1	.000	2	0	2		1-0	2	3 3	2	3	6	
Charleston Furman	1 R 2 R	23 23	1	0	21 20		4-8 2-4	.500 .500	0-0 0-0	.000 .000	0-0 0-0	.000 .000	1 0	2 3	3 3		3-0 1-0	1 2	3 0	0 2	2 0	8 4	
Alabama	S16	23	<u>1</u>	Ö	23		0-2	.000	0-0	.000	0-0	.000	1	2	3		5-1	ī	2	0	<u>1</u>	0	
			4	0	94	23.5	9-21	.429	0-1	.000	0-1	.000	4	7	11	2.8	9-1	6	8	4	6	18	4.5
JARED B	ARNE	Ш																					
Opponent Syracuse	Rd. 1R	<u>Yr.</u> 21	<u>GP</u>	GS 0	Min 1	Avg	FG-FGA 0-0	.000	3FG-FGA 0-0	.000	FT-FTA 0-0	.000	Off 0	Def 0	<u>Tot</u> 0	Avg	PF-FO 0-0	A1	0	<u>Blk</u> 0	<u>Stl</u> 0	<u>Pts</u> 0	Avg
Furman	2R	23	<u>i</u>	0	2		1-1	1.000	1-1	1.000	0-0	.000	0	0	0		0-0	Ö	0	0	0	3	
			2	0	3	1.5	1-1	1.000	1-1	1.000	0-0	.000	0	0	0	0.0	0-0	1	0	0	0	3	1.5
MATT BE	RADLI	Y																					
Opponent Creighton	Rd. 1R	Yr. 22	GP 1	GS	Min 36	Avg	FG-FGA 6-19	.316	3FG-FGA 0-5	.000	FT-FTA 4-7	<u>Pct</u> .571	Off 4	Def 4	Tot 8	Avg	PF-FO 4-0	A		Blk 1	Stl 0	Pts 16	Avg
Charleston	1R	23	i	i	28		7-15	.467	1-4	.250	2-3	.667	1	6	7		1-0	4	1	i	0	17	
Furman	2R	23	1	1	28		3-10	.300	0-3	.000	4-5	.800	1	2	3		2-0	2	1	1	1	10	
Alabama	S16	23	<u> </u>	<u> </u>	19 111	27.8	2-9 18-53	.222 .340	0-2 1-14	.000 .071	2-2 12-17	1.000 .706	<u>0</u>	13	19	4.8	4-0 11-0	0 9	<u> </u>	0 2	2	<u>6</u> 49	12.3
LAMONT	BUT	LER																					
Opponent	Rd.	Yr.	GP	GS	Min	Ava	FG-FGA	Pct	3FG-FGA	Pct	FT-FTA	Pct	Off	Def	Tot	Avq	PF-FO	Α	TO	Blk	Stl	Pts	Avg
Syracuse	1R	21	1	0	11	3	0-5	.000	0-3	.000	1-2	.500	1	1	2		0-0	2	0	0	1	1	3
Creighton Charleston	1R 1R	22 23	1	1	17 30		1-2 3-5	.500 .600	1-2 1-3	.500 .333	0-0 0-0	.000 .000	1 0	5 2	6 2		4-0 4-0	2 1	2	0 0	0	3 5	
Furman	2R	23	i	i	26		5-10	.500	0-3	.000	2-2	1.000	2	4	6		3-0	6	2	0	2	12	
Alabama	S16	23	1 5	1 4	22 106	21.2	1-7 10-29	.143	0-2 2-13	.000	2-4 5-8	.500 .625	<u>1</u> 5	3 15	20	5.0	4-0 15-0	4 15	7	1	3 6	<u>4</u> 25	5.0
)	4	100	21.2	10-29	.343	2-13	.154	3-8	.023)	13	20	5.0	15-0	15	/	ı	0	25	5.0
KESHAD	JOHI	<u>NSON</u>																					
Opponent Surgers	Rd.	Yr. 21	<u>GP</u>	GS 0	Min 10	Avg	FG-FGA 1-3	.333	3FG-FGA 0-0	.000	FT-FTA 1-1	Pct 1.000	Off	<u>Def</u> 2	<u>Tot</u> 3	Avg	PF-FO 1-0	A 0	<u>TO</u>	Blk 0	Stl 1	Pts 3	Avg
Syracuse Creighton	1R 1R	22	i	1	26		1-3 3-5	.600	0-0 0-2	.000	0-0	.000	2	0	3 2		1-0 1-0	2	i	1	i	5 6	
Charleston	1R	23	1	1	19		3-7	.429	0-1	.000	2-2	1.000	0	2	2		1-0	0	1	1	0	8	
Furman Alabama	2R S16	23 23	1	1	17 26		3-3 3-11	1.000	0-0 0-0	.000 .000	1-3 2-2	.333 1.000	0 5	3 1	3 6		2-0 0-0	2 0	1 2	0	0	7 8	
riubumu	310		5	4	98	19.6	13-29	.448	0-3	.000	6-8	.750	8	8	16	3.2	5-0	4	6	3	3	32	6.4
<u>JAEDON</u>	LEDE	E																					
Opponent	Rd.	Yr.	GP	GS	Min	Avg	FG-FGA		3FG-FGA	Pct	FT-FTA	Pct	Off	Def	Tot	Avg	PF-FO	Ą	TO	Blk	Stl	Pts	Avg
Charleston Furman	1 R 2 R	24 23	1	0 0	25 17		3-6 1-4	.500 .250	0-0 0-0	.000 .000	2-2 0-0	1.000 .000	3 1	7 3	10 4		1-0 2-0	1 2	0	2 0	1 1	8 4	
Alabama	S16	23	3	0	18 60	20.0	5-9 9-19	.556 .474	0-0 0-0	.000	2-4 4-6	.500 .667	<u>1</u> 5	5 15	6 20	6.7	0-0 3-0	0 3	1 2	3	2	12 22	7.3
			3	U	00	20.0	7-17	.4/4	0-0	.000	4-0	.007	J	13	20	0.7	3-0	J	2	J	Z	22	7.3
NATHAN								_							_							_	
Opponent Syracuse	Rd. 1R	<u>Yr.</u> 21	<u>GP</u>	<u>GS</u>	Min 23	Avg	FG-FGA 2-3	<u>Pct</u> .667	3FG-FGA 0-0	.000	FT-FTA 1-3	.333	Off 3	<u>Def</u> 2	<u>Tot</u> 5	Avg	PF-FO 4-0	A 0	0	Blk 1	Stl 1	<u>Pts</u> 5	Avg
Creighton	1R	22	i	i	13		0-1	.000	0-0	.000	0-0	.000	0	2	2		5-1	0	Ö	2	0	Õ	
Charleston Furman	1 R 2 R	23 23	1 1]]	14 23		1-2 3-3	.500 1.000	0-0 0-0	.000 .000	1-2 0-0	.500 .000	1 3	3	4 9		3-0 2-0	0 1	1 0	2 2	0	2 6	
<u>Alabama</u>	S16	23	i	i	22		3-3 1-3	.333	0-0	.000	2-6	.333	3	6 5	8		1-0	i	1	5	1	4	
			5	5	95	19.0	7-12	.583	0-0	.000	4-11	.364	10	18	28	5.6	15-1	2	2	12	2	18	3.6
MICAH F	PARR	<u>ISH</u>																					
Opponent Charleston	Rd.	Yr.	GP 1	GS	Min	Avg	FG-FGA		3FG-FGA	Pct	FT-FTA	Pct	Off	Def	Tot	Avg	PF-F0	A 0	TO 1	Blk	Stl	Pts 7	Avg
Charleston Furman	1 R 2 R	24 23	1	0 0	24 21		2-5 6-11	.400 .545	1-2 2-5	.500 .400	2-2 2-2	1.000 1.000	0 1	5 5	5 6		1-0 3-0	0 0	1 4	1	1 0	7 16	7.0
Alabama	S16	23	1 3	0	28 73	04.0	2-8	.250 .417	2-6	.333	3-7 7-8	.750 .875	<u>2</u> 3	6 16	8 19	6.3	3-0 7-0	3	<u>1</u>	0 2	0	9 32	10.6
ADAM C	EIVO		3	U	/3	24.3	10-24	.417	5-13	.303	7-0	.0/3	3	10	17	0.3	7-0	3	0	2		32	10.0
ADAM S Opponent	Rd.	Yr.	GP	GS	Min	Aum	FG-FGA	Der	3FG-FGA	Pct	FT-FTA	Pct	Off	Def	Tot	Avg	PF-FO	A	TO	Blk	Stl	Pts	Avg
Syracuse	1R	21	1	0	16	n4y	0-3	.000	0-3	.000	0-0	.000	0	<u>Dei</u>	1	vañ	1-0	1	0	0	0	0	Avy
Creighton	1R	22	1	0	28		2-5	.400	1-4	.250	0-0	.000	0	2	2		0-0	0	2	0	1	5	
Charleston Furman	1 R 2 R	23 23	1 1	1 0	15 16		0-1 1-3	.000	0-0 0-2	.000 .000	1-2 0-0	.500 .000	0	0 1	0 1		1-0 0-0	1 0	0	0 0	0	1 2	
Alabama	\$16	23	1	0	21	100	3-7	.750	1-2	.500	0.0	.000	0	1	1	1.0	0-0	1	2	0	0	7	
DADDIO	M TD	, ,,,,, ,,,,	5	I	96	19.2	6-16	.375	2-11	.182	1-2	.500	0	5	5	1.0	2-0	3	4	0	ı	15	3.0
DARRIO Opponent	N IK/ Rd.	AMMI Yr.	<u>:LL</u> GP	GS	Min	Δva	FG-FGA	Pet	3FG-FGA	Pct	FT-FTA	Pct	Off	Def	Tot	Avg	PF-FO	A	TO	Blk	Stl	Pts	Avg
Charleston	1R	23	1	1	23	ATY	1-7	.143	1-6	.167	2-5	.400	0	4	4	- AVY	3-0	1	2	0	0	5	
Furman Alabama	2R S16	23	1	1	25 30		4-9 9-16	.444	3-6	.500	2-2 0-0	1.000	0	2 5	2		3-0	2	1	0	1	13	
AIUDUIIIU	210	23	3	3	78	26.0	14-32	.563 .438	3-5 7-17	.600 .412	4-7	.000 .571	0	<u></u>	11	3.6	1-0 7-0	3	4	0	3	21 39	13.0

Individual Season Records

ī	•					
1	۳	n	П	n	1	·c

Rk	DI	Name	Pts.	Yr.
_1.	1.	Michael Cage (Sr.)	686	84
2.	2.	Brandon Heath (Sr.)	637	07
3	3.	Xavier Thames (Sr.)	633	14
4.	4.	Anthony Watson (Sr.)	630	86
5.	5.	Brandon Heath (Jr.)	607	06
6.	-	Bob Brady (Jr.)	585	53
7.	6.	Malachi Flynn (Jr.)	564	20
8.	7.	Jamaal Franklin (Jr.)	560	13
9.	8.	Randy Holcomb (Sr.)	558	02
10.	9.	Jamaal Franklin (So.)	557	12
		Kawhi Leonard (So.)	557	11
12.	11.	Michael Cage (Jr.)	547	83
13.	12.	Anthony Watson (Jr.)	544	85
14.	13.	Devin Watson (Sr.)	543	19
15.	14.	Matt Bradley (Sr.)	542	22
16.	15.	Jalen McDaniels (So.)	541	19
17.	16.	Chase Tapley (Jr.)	537	12
18.	17.	Brandon Heath (So.)	532	05
		Kim Goetz (Sr.)	532	79
20.	-	Tony Pinkins (Sr.)	529	57
21.	-	Bernie Finlay (Sr.)	522	60
	-	Tony Pinkins (Jr.)	522	56
23.	18.	Shawn Jamison (Jr.)	520	90
	-	Steve Copp (Sr.)	520	76
25.	19.	Tony Bland (Jr.)	519	02
26.	20.	Mohamed Abukar (Sr.)	505	07
27.	21.	Kyle Spain (Sr.)	504	09
28.	22.	Marcus Slaughter (Jr.)	494	06
		Al Faux (Sr.)	494	02
		Marty Dow (Sr.)	494	91

Scoring Average

	3			
Rk	DI	Name (Class)	PPG	Yr.
1.	1.	Michael Cage (Sr.)	24.5	84
2.	2.	Anthony Watson (Sr.)	22.5	86
3.	-	Bob Brady (Jr.)	20.9	53
4.	3.	Kim Goetz (Sr.)	20.5	79
5.	-	Bernie Finlay (Sr.)	20.1	60
6.	-	Tony Pinkins (Sr.)	19.6	57
7.	4.	Michael Cage (Jr.)	19.5	83
8.	5.	Brandon Heath (Sr.)	19.3	07
9.	-	Bob Brady (Sr.)	18.7	54
10.	6.	Brandon Heath (Jr.)	18.4	06
	-	Von Jacobsen (So.)	18.4	69
12.	7.	Brandon Heath (So.)	18.34	05
13.	8.	Carlus Groves (Sr.)	18.27	94
14.		Tony Pinkins (Jr.)	18.0	56
15.	9.	Steve Copp (Sr.)	17.9	76
16.	10.	Marcus Slaughter (So.)	17.8	05
17.	11.	Will Connelly (So.)	17.7	75
18.	12.	Malachi Flynn (Jr.)	17.63	20
19.	13.	Jason Richey (Jr.)	17.6	97
20.	14.	Xavier Thames (Sr.)	17.58	14
21.	15.	Anthony Watson (Jr.)	17.5	85
22.	16.	Steve Malovic (Sr.)	17.44	79
23.	17.	Jamaal Franklin (So.)	17.41	12
24.	18.	Jason Richey (Sr.)	17.36	98
25.	19.	Zach Jones (Jr.)	17.1	81
26.	20.	Al Faux (Sr.)	17.0	02
27.		Marty Dow (Sr.)	17.0	91
28.	21.	Jamaal Franklin (Jr.)	16.97	13
29.	22.	Matt Bradley (Sr.)	16.94	22
30.	23.	Randy Holcomb (Sr.)	16.91	02
		•	·	

Rebounds

Rk	DI	Name (Class)	Rebs.	Yr.
1.	-	Al Skalecky (Jr.)	394	67
2.	1.	Kawhi Leonard (So.)	380	11
3.	-	Al Skalecky (So.)	356	66
4.	2.	Michael Cage (Fr.)	355	81
5.	3.	Michael Cage (Jr.)	354	83
6.	4.	Michael Cage (Sr.)	352	84
7.	5.	Chris McMurray (Jr.)	350	72
8.	-	Tony Pinkins (Jr.)	346	56
9.	6.	Josh Davis (Sr.)	342	14
10.	-	Al Skalecky (Sr.)	340	68
11.	7.	Kawhi Leonard (Fr.)	336	10

12.	8.	Marcus Slaughter (Jr.)	329	06
13.	9.	Jamaal Franklin (Jr.)	312	13
14.	10.	Malcolm Thomas (Sr.)	301	11
15.	11.	Randy Holcomb (Sr.)	296	02
16.	12.	Aerick Sanders (Sr.)	295	04
17.	13.	Jalen McDaniels (So.)	281	19
18.	-	Eric Martensen (Jr.)	278	69
19.	-	Larry Meek (So.)	277	63
20.	14.	Marty Dow (Sr.)	274	91
21.	15.	Steve Malovic (Sr.)	265	79
22.	16.	Malcolm Thomas (Jr.)	260	10
23.	17.	Will Connelly (Jr.)	258	76
24.	18.	Joel Kramer (Jr.)	257	77
25.	19.	Michael Cage (So.)	256	82
26.	20.	Joel Kramer (Sr.)	255	78
27.	21.	Jamaal Franklin (So.)	252	12
		Leonard Allen (Sr.)	252	85
29.	23.	Jalen McDaniels (Fr.)	248	18
		Steve Copp (Sr.)	248	76
		Will Connelly (So.)	248	75
		•		

Rebound Average

Name (Class) Al Skalecky (Jr.) Michael Cage (Fr.) Michael Cage (Jr.) Al Skalecky (Sr.) Michael Cage (Sr.) Chris McMurray (Jr.) Tony Pinkins (Jr.) Marcus Slaughter (Jr.) Larry Meek (Sr.) Kawhi Leonard (So.)	RPG 13.7 13.6 13.1 12.64 12.59 12.57 12.50 11.9 11.0 10.68	Yr. 666 67 81 83 68 84 72 56
Al Skalecky (Jr.) Michael Cage (Fr.) Michael Cage (Fr.) Al Skalecky (Sr.) Michael Cage (Sr.) Chris McMurray (Jr.) Tony Pinkins (Jr.) Marcus Slaughter (Jr.) Larry Meek (Sr.) Larry Meek (So.) Kawhi Leonard (So.)	13.6 13.1 12.64 12.59 12.57 12.50 11.9 11.0	67 81 83 68 84 72 56
Al Skalecky (Jr.) Michael Cage (Fr.) Michael Cage (Fr.) Al Skalecky (Sr.) Michael Cage (Sr.) Chris McMurray (Jr.) Tony Pinkins (Jr.) Marcus Slaughter (Jr.) Larry Meek (Sr.) Larry Meek (So.) Kawhi Leonard (So.)	13.1 12.64 12.59 12.57 12.50 11.9 11.0	81 83 68 84 72 56
Michael Cage (Jr.) Al Skalecky (Sr.) Michael Cage (Sr.) Chris McMurray (Jr.) Tony Pinkins (Jr.) Marcus Slaughter (Jr.) Larry Meek (Sr.) Larry Meek (So.) Kawhi Leonard (So.)	12.64 12.59 12.57 12.50 11.9 11.0	83 68 84 72 56
Michael Cage (Jr.) Al Skalecky (Sr.) Michael Cage (Sr.) Chris McMurray (Jr.) Tony Pinkins (Jr.) Marcus Slaughter (Jr.) Larry Meek (Sr.) Larry Meek (So.) Kawhi Leonard (So.)	12.59 12.57 12.50 11.9 11.0 10.68	68 84 72 56 06
Michael Cage (Sr.) Chris McMurray (Jr.) Tony Pinkins (Jr.) Marcus Slaughter (Jr.) Larry Meek (Sr.) Larry Meek (So.) Kawhi Leonard (So.)	12.57 12.50 11.9 11.0 10.68	68 84 72 56 06
Chris McMurray (Jr.) Tony Pinkins (Jr.) Marcus Slaughter (Jr.) Larry Meek (Sr.) Larry Meek (So.) Kawhi Leonard (So.)	12.50 11.9 11.0 10.68	72 56 06
Tony Pinkins (Jr.) Marcus Slaughter (Jr.) Larry Meek (Sr.) Larry Meek (So.) Kawhi Leonard (So.)	11.9 11.0 10.68	56 06
Marcus Slaughter (Jr.) Larry Meek (Sr.) Larry Meek (So.) Kawhi Leonard (So.)	11.0 10.68	06
Larry Meek (Sr.) Larry Meek (So.) Kawhi Leonard (So.)	10.68	
Larry Meek (So.) Kawhi Leonard (So.)		
Kawhi Leonard (So.)	10 654	65
	10.037	63
	10.56	11
Chris McMurray (Sr.)	10.1	73
Josh Davis (Sr.)	10.06	14
Kawhi Leonard (Fr.)	9.9	10
Aerick Sanders (Sr.)	9.83	04
Steve Malovic (Sr.)	9.81	79
Jamaal Franklin (Jr.)	9.45	13
Marty Dow (Sr.)	9.4	91
Will Connelly (So.)	9.19	75
Joel Kramer (Jr.)	9.18	77
Steve Copp (Jr.)	9.15	75
Joel Kramer (Sr.)	9.11	78
Randy Holcomb (Sr.)	8.97	02
Marcus Slaughter (So.)	8.96	05
Will Connelly (Jr.)	8.90	76
Eddy Gordon (Fr.)	8.85	80
Michael Cage (So.)	8.83	82
Gary Schneider (Sr.)	8.80	71
Larry Jones (Jr.)	8.7	72
	8.6	76
	Will Connelly (So.) Joel Kramer (Jr.) Steve Copp (Jr.) Joel Kramer (Sr.) Randy Holcomb (Sr.) Marcus Slaughter (So.) Will Connelly (Jr.) Eddy Gordon (Fr.) Michael Cage (So.) Gary Schneider (Sr.)	Will Connelly (So.) 9.19 Joel Kramer (Jr.) 9.18 Steve Copp (Jr.) 9.15 Joel Kramer (Sr.) 9.11 Randy Holcomb (Sr.) 8.97 Marcus Slaughter (So.) 8.96 Will Connelly (Jr.) 8.90 Eddy Gordon (Fr.) 8.85 Michael Cage (So.) 8.83 Gary Schneider (Sr.) 8.80 Larry Jones (Jr.) 8.7

Assists

		in existence since 1972-	73 season
Rk	Name (Class)	Assts.	Yr.
1.	Tony Gwynn (Jr.)	221	80
2.	Keith Smith (Jr.)	212	82
3.	Dean Decker (Sr.)	176	78
4.	Wesley Stokes (Jr.)	175	04
5.	Creon Dorsey (Jr.)	171	85
6.	Tony Gwynn (Sr.)	164	81
7.	Malachi Flynn (Jr.)	163	20
	Ray Leary (Sr.)	163	76
9.	Tony Gwynn (So)	153	79
10.	Richie Williams (So.)	151	07
11.	Raymond King (Fr.)	150	96
12.	Bryan Williams (Jr.)	148	88
13.	Devin Watson (Sr.)	142	19
14.	Arthur Massey (Sr.)	139	91
15.	Keith Smith (Sr.)	137	83
16.	Jeff Konek (Jr.)	132	84
17.	Dean Decker (Jr.)	131	77
18.	Xavier Thames (So.)	128	12
19.	Richie Williams (Fr.)	127	06
20.	Richie Williams (Sr.)	126	09
21.	Michael Best (Sr.)	125	90
22.	Devin Watson (Jr.)	124	18

	Deandre Moore (So.)	124	03
24.	Deandre Moore (Sr.)	122	01
	Chad Nelson (Jr.)	122	96
nr.	Lamont Butler (Jr.)	121	23

Assist Average

73313	n Average		
	•	in existence since 1972-73	season
Rk	Name (Class)	APG	Yr.
1.	Tony Gwynn (Jr.)	8.2	80
2.	Keith Smith (Jr.)	7.3	82
3.	Tony Gwynn (Sr.)	6.31	81
4.	Dean Decker (Sr.)	6.28	78
5.	Wesley Stokes (Jr.)	5.8	04
6.	Bryan Williams (Jr.)	5.8	88
7.	Keith Smith (Sr.)	5.71	83
8.	Tony Gwynn (So.)	5.67	79
9.	Ray Leary (Sr.)	5.6	76
10.	Creon Dorsev (Jr.)	5.5	85

Field Goals

	iu v	ouis		
Rk	DI	Name (Class)	FG	Yr.
_1.	1.	Michael Cage (Sr.)	250	84
2.	2.	Anthony Watson (Sr.)	246	86
3.	3.	Kim Goetz (Sr.)	229	79
4.	4.	Brandon Heath (Sr.)	225	07
5.	5.	Anthony Watson (Jr.)	222	85
6.	6.	Randy Holcomb (Sr.)	220	02
7.	7.	Jalen McDaniels (So.)	212	19
8.	8.	Kawhi Leonard (So.)	211	11
9.	9.	Marty Dow (Sr.)	207	91
		Steve Copp (Sr.)	207	76
11.	11.	Kim Goetz (Jr.)	206	78
12.	12.	Brandon Heath (Jr.)	204	06
13.	13.	Shawn Jamison (Jr.)	203	90
14.	14.	Chase Tapley (Jr.)	200	12
		Aerick Sanders (Sr.)	200	04
16.	16.	Will Connelly (So.)	196	75
17.	17.	Steve Malovic (Sr.)	192	79
18.	18.	Michael Cage (Jr.)	191	83
19.	19.	Xavier Thames (Sr.)	188	14
20.	20.	Will Connelly (Jr.)	187	76
21.	21.	Matt Bradley (Sr.)	186	22
22.	22.	Mohamed Abukar (Sr.)	185	07
23.	23.	Tony Bland (Jr.)	185	02
24.	24.	Malachi Flynn (Jr.)	184	20
25.	25.	Zach Jones (Jr.)	183	81

Field Goal Attempts

	our trivolipio		
DI	Name (Class)	FGA	Yr
1.	Brandon Heath (Sr.)	534	07
2.	Anthony Watson (Sr.)	520	86
3.	Brandon Heath (Jr.)	481	06
4.	Kawhi Leonard (So.)	475	11
	Anthony Watson (Jr.)	475	8.5
6.	Xavier Thames (Sr.)	457	14
7.	Jalen McDaniels (So.)	455	19
8.	Kim Goetz (Sr.)	451	79
9.	Michael Cage (Sr.)	445	84
10.	Chase Tapley (Jr.)	440	12
11.	Brandon Heath (So.)	432	0.5
12.	Chris McMurray (Jr.)	428	72
13.	Randy Holcomb (Sr.)	426	02
14.	Matt Bradley (Sr.)	425	22
15.	Devin Watson (Sr.)	421	19
16.	Malachi Flynn (Jr.)	417	20
	Steve Copp (Sr.)	417	76
18.	Tony Bland (Jr.)	416	02
19.	Jimmy Harris (Sr.)	413	72
20.	Will Connelly (So.)	410	75
21.	Jamaal Franklin (Jr.)	409	13
22.	Matt Bradley (^Sr.)	401	23
	Kim Goetz (Jr.)	401	78
24.	Jamaal Franklin (So.)	400	12
25.	Will Connelly (Jr.)	397	76

Individual Season Records

Field Goal Percentage

		•	min. 5 FGA per	game
Rk	DI	Name (Class)	Pct.	Yr.
_1	-	Danny Newport (Fr.)	79.9	54
2.	1.	Billy White (So.)	66.3	09
3.	2.	Billy White (Fr.)	61.5	08
4.	3.	Leon Carter (Sr.)	60.5	96
5.	4.	Leonard Allen (Sr.)	60.1	85
6.	5.	Kevin Betts (Sr.)	59.8	98
_7.	6.	Jerome Habel (Jr.)	59.6	07
8.	7.	Yanni Wetzell (Sr.)	59.2	20
9.	8.	Jalen McDaniels (Fr.)	58.6	18
10.	9.	Billy White (Jr.)	58.3	10
11.	10.	Mitch McMullen (Sr.)	58.0	89
12.	11.	Joe McNaull (So.)	57.9	92
13.	12.	Nathan Mensah (Jr.)	57.8	21
14.	13.	Von Jacobsen (Sr.)	57.3	71
15.	14.	Marty Dow (Sr.)	57.2	91
16.	15.	Michael Cage (Jr.)	57.0	83
17.	16.	Kevin Betts (Jr.)	56.9	97
18.	17.	Shawn Jamison (Jr.)	56.23	90
19.	18.	Leonard Allen (So.)	56.20	83
20.	19.	Billy White (Sr.)	56.18	11
		Michael Cage (Sr.)	56.18	84
22.	21.	Steve Malovic (Jr.)	56.0	78
23.	22.	Michael Kennedy (Sr.)	55.93	85
24.	23.	Leonard Allen (Ĵr.)	55.88	84
25.	24.	Roy Kruiswyk (Sr.)	55.84	98
26.	25.	Michael Cage (Fr.)	55.83	81

Three-Point Field Goals

		in existence since	1986-87	season
Rk	Name (Class)		3FGs	Yr.
1.	Tony Ross (Fr.)		104	87
2.	Tony Ross (So.)		100	88
3.	Brandon Heath (Jr.)		98	06
4.	Devin Watson (Sr.)		89	19
5.	Brandon Heath (Sr.)		87	07
6.	Jordan Schakel (Sr.)		83	21
7.	John Sharper (Sr.)		79	06
8.	Chase Tapley (Jr.)		77	12
9.	Malachi Flynn (Jr.)		76	20
10.	D.J. Gay (Sr.)		73	11
11.	Jason Richey (Sr.)		72	98
12.	Jordan Schakel (Jr.)		71	20
	Trey Kell (So.)		71	16
14.	Chase Tapley (Sr.)		70	13
15.	Kyle Spain (Sr.)		67	09
16.	Al Faux (Sr.)		66	02
	Tony Ross (Jr.)		66	89
18.	Jason Richey (Jr.)		64	97
19.	Xavier Thames (Sr.)		61	14
	D.J. Gay (Jr.)		61	10
21.	Matt Bradley (Sr.)		57	22
22.	Jeremy Hemsley (So	.)	56	17
	Michael Best (Sr.)		56	90
24.	Josko Visnjic (Jr.)		55	98
25.	Ageel Quinn (Sr.)		54	15
	Matt Bradley (^Sr.)		53	23
	Adam Seiko (^Sr		53	23

Three-Point Field Goal Atts.

		in existence since 1986-8	7 season
Rk	Name (Class)	3FGA	Yr.
1.	Brandon Heath (Sr.)	247	07
2.	Brandon Heath (Jr.)	240	06
3.	Devin Watson (Sr.)	233	19
4.	Tony Ross (Fr.)	223	87
5.	Tony Ross (So.)	213	88
6.	Malachi Flynn (Jr.)	204	20
	D.J. Gay (Sr.)	204	11
8.	Jason Richey (Sr.)	202	98
9.	John Sharper (Sr.)	188	06
10.	Chase Tapley (Sr.)	186	13
11.	Trey Kell (So.)	185	16
12.	Jordan Schakel (Sr.)	180	21
13.	Josko Visnjic (Jr.)	179	98
	Jason Richey (Jr.)	179	97

_15.	Chase Tapley (Jr.)	178	12
16.	Michael Best (Sr.)	173	90
17.	Kyle Spain (Sr.)	171	09
18.	Xavier Thames (Sr.)	164	14
19.	Jordan Schakel (Jr.)	163	20
20.	Al Faux (Sr.)	161	02
21.	D.J. Gay (Jr.)	160	10
	Brandon Heath (Fr.)	160	04
23.	Jamaal Franklin (So.)	157	12
24.	Tony Ross (Jr.)	153	89
25.	Derric Croft (Jr.)	152	94

Three-Point FG Percentage

	min. 20 3FGs; in existen	ce since 1986-87 :	season
Rk	Name (Class)	Pct.	Yr.
1.	Jason Hamilton (Fr.)	50.0	93
2.	Tony Ross (So.)	46.9	88
3.	Chad Nelson (Fr.)	46.7	94
4.	Tony Ross (Fr.)	46.6	87
5.	Jordan Schakel (Sr.)	46.1	21
6.	Adam Seiko (^Sr.)	46.1	23
7.	Richie Williams (So.)	45.8	07
8.	Jordan Schakel (Jr.)	43.6	20
9.	James Rahon (So.)	43.4	11
10.	Chase Tapley (Jr.)	43.3	12
11.	Tony Ross (Jr.)	43.1	89
12.	Michael Best (Jr.)	42.9	89
13.	Al Faux (Jr.)	42.1	01
14.	John Sharper (Sr.)	42.0	06
15.	Jordan Schakel (So.)	41.5	19
16.	Al Faux (Sr.)	41.0	02
17.	Brady Trenkle (So.)	40.84	97
18.	Brandon Heath (Jr.)	40.83	06
19.	Adam Seiko (Sr.)	40.43	22
20.	Steve Sir (Fr.)	40.4	03
21.	Terrell Gomez (Sr.)	40.16	21
22.	Matt Bradley (Sr.)	40.1	22
23.	John Sharper (So.)	40.0	04
24.	Matt Mitchell (Jr.)	39.3	20
25.	Chad Baker-Mazera (Jr.)	39.28	22

Free Throws

_Rk	DI	Name (Class)	FT	Yr.
_1.	-	Bob Brady (Jr.)	213	53
2.	1.	Xavier Thames (Sr.)	196	14
3	2.	Marcus Slaughter (Jr.)	192	06
4	3.	Michael Cage (Sr.)	186	84
	-	Bernie Finlay (Sr.)	186	60
6	4.	Jamaal Franklin (Jr.)	180	13
7.	-	Tony Pinkins (So.)	170	55
8.	5.	Michael Cage (Jr.)	165	83
	-	Tony Pinkins (Sr.)	165	57
_10.	6.	Jamaal Franklin (So.)	160	12
	-	Tony Pinkins (Jr.)	150	56
12.	-	Bob Brady (Sr.)	145	54
_13.	7.	Chad Nelson (Sr.)	142	97
14.	8.	Marcus Slaughter (So.)	141	05
15.	9.	Anthony Watson (Sr.)	138	86
_16	10.	Winston Shepard (Sr.)	137	16
		Kyle Spain (Sr.)	137	09
		Leonard Allen (Sr.)	137	85
19.	13.	Brandon Heath (So.)	132	05
_20.	14.	John Martens (Sr.)	130	86
21.	15.	Matt Mitchell (Sr.)	123	21
22.	16.	Jason Richey (Jr.)	122	97
		Chad Nelson (So.)	122	95
24.	18.	Malachi Flynn (Jr.)	120	20
		Tony Bland (Jr.)	120	02
		Devin Watson (Sr.)	118	19

Free Throw Attempts

DI	Name (Class)	FTA	Yr.
1.	Marcus Slaughter (Jr.)	252	06
2.	Michael Cage (Sr.)	251	84
3.	Xavier Thames (Sr.)	235	14
4.	Shawn Jamison (Jr.)	232	90
5.	Jamaal Franklin (Jr.)	229	13
6.	Michael Cage (Jr.)	221	83
7.	Leonard Allen (Sr.)	204	85

8.	Winston Shepard (So.)	202	14
	Marcus Slaughter (So.)	202	05
10.	Jamaal Franklin (So.)	200	12
11	Winston Shepard (Sr.)	194	16
12.	John Martens (Sr.)	183	86
13.	Anthony Watson (Sr.)	182	86
14.	Mitch McMullen (Jr.)	181	88
15.	Mitch McMullen (Sr.)	175	89
16.	Lorrenzo Wade (Jr.)	173	08
17.	Myron Epps (So.)	172	00
18.	Tony Bland (Sr.)	171	03
19.	Tony Bland (Jr.)	169	04
20.	Malcolm Thomas (Jr.)	167	10
	Randy Holcomb (Sr.)	167	02
22.	Chad Nelson (Sr.)	166	97
23.	Kyle Spain (Sr.)	164	09
24.	Mike Mackell (Sr.)	164	03
25.	Malcolm Thomas (Sr.)	162	- 11

Free Throw Percentage

		J	min. 3 FTA per	r game
Rk	DI	Name (Class)	Pct.	Ϋ́r
1.	1.	Kim Goetz (Sr.)	90.2	79
2.	2.	Matt Mitchell (Jr.)	87.3	20
3.	3.	Jason Richey (Sr.)	85.7	98
4.	4.	Malachi Flynn (Jr.)	85.7	20
5.	5.	Chad Nelson (Sr.)	85.5	97
6.	6.	Gary Schneider (Sr.)	85.2	71
7.	7.	Brandon Heath (Jr.)	84.9	06
8.	8.	Steve Malovic (Sr.)	83.7	79
9.	9.	Kyle Spain (Sr.)	83.5	09
10.	10.	Xavier Thames (Sr.)	83.4	14
11.	-	Mike Spilger (Sr.)	83.3	70
	-	Bob Brady (Sr.)	83.3	54
13.	11.	Mohamed Abukar (Sr.)	82.9	07
14.	12.	Xavier Thames (So.)	82.8	12
15.	-	Bernie Finlay (So.)	82.6	59
16.	13.	Brandon Heath (So.)	82.0	0.5
17.	14.	Courtie Miller (Jr.)	81.7	93
18.	15.	Mark Delsman (Sr.)	81.3	77
19.	16.	Courtie Miller (Sr.)	81.1	94
		Steve Malovic (Jr.)	81.1	78
21.	18.	Matt Mitchell (Sr.)	80.9	21
22.	19.	Jamaal Franklin (So.)	80.0	12
		Kyle Spain (Jr.)	80.0	08
24.	21.	Chad Nelson (Jr.)	79.8	96
25.	22.	Tony Gwynn (Jr.)	79.0	80

Blocks

		in existence since	1978-79	season
Rk	Name (Class)		Blks.	Yr.
1.	Skylar Spencer (Jr.)		91	15
2.	Skylar Spencer (So.)		89	14
3.	Leonard Allen (Sr.)		82	85
4.	Malcolm Thomas (Sr.)		75	11
5.	Skylar Spencer (Sr.)		72	16
6.	Nathan Mensah (Sr.)		71	22
7.	Nathan Mensah (^Sr.)		60	23
8.	Valentine Izundu (Sr.)		53	17
9.	Malcolm Thomas (Jr.)		52	10
10.	Skylar Spencer (Fr.)		51	13
	•			

Steals

		in existence since	1978-79	season
Rk	Name (Class)		Stls.	Yr.
_1	Richie Williams (Sr.)		77	09
2.	Anthony Watson (Jr.)		74	85
3.	Richie Williams (So.)		69	07
4.	Matt Watts (Sr.)		65	99
	Michael Best (Sr.)		65	90
6.	Brandon Heath (Sr.)		64	07
_7.	Brandon Heath (So.)		63	05
	Raymond King (Fr.)		63	96
	Creon Dorsey (Jr.)		63	85
10.	Lorrenzo Wade (So.)		62	07

Individual Season Records

Minutes Played

	•	since 1978-79 :	season
Rk	Name (Class)	Min.	Yr.
_1.	D.J. Gay (Sr.)	1,302	11
2.	Brandon Heath (Sr.)	1,217	07
3.	JJ O'Brien (Sr.)	1,183	15
4.	D.J. Gay (Jr.)	1,175	10
5.	Kawhi Leonard (So.)	1,172	- 11
6.	Brandon Heath (Jr.)	1,164	06
7.	Chase Tapley (Jr.)	1,157	12
8.	Devin Watson (Sr.)	1,155	19
9.	Tony Bland (Jr.)	1,140	02
10.	Malcolm Thomas (Sr.)	1,126	11
11.	Xavier Thames (Sr.)	1,126	14
12.	Richie Williams (So.)	1,123	07
13.	Jamaal Franklin (Jr.)	1,091	13
14.	Richie Williams (Sr.)	1,090	09
15.	Michael Cage (Sr.)	1,085	84
16.	Trey Kell (So.)	1,084	16
17.	Shawn Jamison (Jr.)	1,082	90
18.	Michael Cage (So.)	1,076	82
19.	Malachi Flynn (Jr.)	1,072	20
20.	Michael Cage (Jr.)	1,070	83
21.	Winston Shepard (Sr.)	1,067	16
	Randy Holcomb (Sr.)	1,067	02
23.	Kawhi Leonard (Fr.)	1,064	10
24.	Malcolm Thomas (Jr.)	1,063	10
25.	Mohamed Abukar (Sr.)	1,061	07

Efficiency Points

		since 1978-79 s	eason
Rk	Name (Class)	Pts.	Yr.
_1.	Michael Cage (Sr.)	820	84
2.	Kawhi Leonard (So.)	725	11
3.	Michael Cage (Jr.)	717	83
4.	Jamaal Franklin (Jr.)	659	13
5.	Marcus Slaughter (Jr.)	643	06
6.	Aerick Sanders (Sr.)	634	04
7.	Malcolm Thomas (Sr.)	628	11
8.	Steve Malovic (Sr.)	620	79
9.	Malachi Flynn (Sr.)	619	20
10.	Kawhi Leonard (Fr.)	597	10
11.	Jalen McDaniels (So.)	589	19
	Marty Dow (Sr.)	589	91
13.	Randy Holcomb (Sr.)	584	02
14.	Leonard Allen (Sr.)	584	85
15.	Xavier Thames (Sr.)	558	14
16.	Jamaal Franklin (So.)	545	12
17.	Michael Cage (Fr.)	537	81
18.	Anthony Watson (Sr.)	527	86
19.	Malcolm Thomas (Jr.)	525	10
20.	Jalen McDaniels (Fr.)	519	18
21.	Chase Tapley (Jr.)	517	12
22.	Leon Carter (Sr.)	504	96
23.	Brandon Heath (Sr.)	503	07
24.	Rodney Hawkins (Sr.)	503	98
25.	Marcus Slaughter (So.)	492	05

Efficiency Average

		since 19/8-/9	season
Rk	Name (Class)	EPG	Yr.
_1	Michael Cage (Sr.)	29.29	84
2.	Michael Cage (Jr.)	25.61	83
3.	Steve Malovic (Sr.)	22.96	79
4.	Marcus Slaughter (Jr.)	21.43	06
5.	Aerick Sanders (Sr.)	21.13	04
6.	Marty Dow (Sr.)	20.31	91
	Kawhi Leonard (So.)	20.14	11
8.	Jamaal Franklin (Jr.)	19.97	13
9.	Michael Cage (Fr.)	19.89	81
10.	Malachi Flynn (Jr.)	19.34	20
_11.	Leonard Allen (Sr.)	18.84	85
12.	Anthony Watson (Sr.)	18.82	86
13.	Kim Goetz (Sr.)	18.23	79
14.	Marcus Slaughter (So.)	18.22	05
15.	Randy Holcomb (Sr.)	17.70	02
16.	Kawhi Leonard (Fr.)	17.55	10
17.	Leon Carter (Sr.)	17.38	96
18.	Rodney Hawkins (Sr.)	17.34	88

19.	Jalen McDaniels (So.)	17.32	19
20.	Jamaal Franklin (So.)	17.03	12
21.	Malcolm Thomas (Sr.)	16.97	- 11
22.	Eddy Gordon (Fr.)	16.78	80
23.	Joe McNaull (So.)	15.93	92
24.	Michael Cage (So.)	15.86	82
25.	Jalen McDaniels (Fr.)	15.73	18

Pts.-Rebs.-Assists (PRA)

		Silice 17/2-/3 S	euson
Rk	Name (Class)	PRA	Yr.
_1	Michael Cage (Sr.)	1,050	84
2.	Kawhi Leonard (So.)	1,028	- 11
3.	Jamaal Franklin (Jr.)	981	13
4.	Michael Cage (Jr.)	932	83
_ 5.	Randy Holcomb (Sr.)	911	02
6.	Jalen McDaniels (So.)	894	19
7.	Brandon Heath (Sr.)	884	07
8.	Marcus Slaughter (Jr.)	879	06
9.	Malachi Flynn (Jr.)	870	20
10.	Anthony Watson (Sr.)	868	86
11.	Jamaal Franklin (So.)	856	12
12.	Xavier Thames (Sr.)	853	14
13.	Kawhi Leonard (Fr.)	834	10
14.	Brandon Heath (Jr.)	832	06
	Steve Copp (Sr.)	832	76
16.	Aerick Sanders (Sr.)	808	04
17.	Malcolm Thomas (Sr.)	807	11
18.	Matt Bradley (Sr.)	801	22
19.	Steve Malovic (Sr.)	793	79
20.	Devin Watson (Sr.)	791	19
21.	Marty Dow (Sr.)	786	91
22.	Will Connelly (Jr.)	771	76
23.	Winston Shepard (Sr.)	768	16
24.	Tony Bland (Jr.)	762	02
25.	Chase Tapley (Jr.)	760	12
	• 7		

PRA Average

	-	since 1972-73	season
Rk	Name (Class)	PRA/G	Yr.
_1	Michael Cage (Sr.)	37.50	84
2.	Michael Cage (Jr.)	33.29	83
3.	Anthony Watson (Sr.)	31.00	86
4.	Jamaal Franklin (Jr.)	29.73	13
5.	Steve Malovic (Sr.)	29.37	79
6.	Marcus Slaughter (Jr.)	29.30	06
7.	Steve Copp (Sr.)	28.69	76
8.	Chris McMurray (Jr.)	28.64	72
9.	Kawhi Leonard (So.)	28.56	11
10.	Marcus Slaughter (So.)	28.04	05
11.	Randy Holcomb (Sr.)	27.61	02
12.	Will Connelly (So.)	27.52	75
13.	Malachi Flynn (Jr.)	27.19	20
14.	Marty Dow (Sr.)	27.10	91
15.	Aerick Sanders (Sr.)	26.93	04
16.	Brandon Heath (Sr.)	26.78	07
17.	Kim Goetz (Sr.)	26.77	79
18.	Jamaal Franklin (So.)	26.75	12
19.	Will Connelly (Jr.)	26.59	76
20.	Jalen McDaniels	26.29	19
21.	Carlus Groves (Sr.)	25.95	94
22.	Brandon Heath (So.)	25.52	05
23.	Jason Richey (Jr.)	25.48	97
24.	Brandon Heath (Jr.)	25.21	06
25.	Steve Copp (Jr.)	25.11	75

Victories DI Name (Class)

U	Name (Class)	Wins	ır.
1.	Brian Carlwell (Sr.)	34	11
	D.J. Gay (Sr.)	34	11
	James Rahon (So.)	34	11
	Malcolm Thomas (Sr.)	34	
5.	Kawhi Leonard (So.)	33	11
	Billy White (Sr.)	33	11
7.	Matt Shrigley (Fr.)	31	14
	Skylar Spencer (So.)	31	14
	Xavier Thames (Sr.)	31	14
	Chase Tapley (So.)	31	11
11.	Matt Bradley (^Sr.)	30	23

Lamont Butler (Jr.)	30	23
Keshad Johnson (Sr.)	30	23
Jaedon LeDee (Sr.)	30	23
Nathan Mensah (^Sr.)	30	23
Micah Parrish (Jr.)	30	23
Josh Davis (Sr.)	30	14
JJ O'Brien (So.)	30	14
Winston Shepard (So.)	30	14
KJ Feagin (Sr.)	30	20
Malachi Flynn (Jr.)	30	20
Matt Mitchell (Jr.)	30	20
Trey Pulliam (Jr.)	30	20
Jordan Schakel (Jr.)	30	20
Yanni Wetzell (Sr.)	30	20

Win Shares

VVIII .	oliul es	since 1995-96	coacon
Rk	Name (Class)	Win Shares	Yr.
1.	Xavier Thames (Sr.)	7.5	14
2.	Malachi Flynn (Jr.)	7.4	20
3.	Kawhi Leonard (So.)	6.8	11
4.	Malcolm Thomas (Sr.)	5.7	11
5.	Aerick Sanders (Sr.)	5.5	04
6.	Chase Tapley (Jr.)	5.4	12
	Billy White (So.)	5.4	09
	Marcus Slauahter (Jr.)	5.4	06
9.	Jamaal Franklin (Jr.)	5.3	13
	Kyle Spain (Sr.)	5.3	09
11.	Jordan Schakel (Sr.)	5.0	21
	JJ O'Brien (Sr.)	5.0	15
	Kawhi Leonard (Fr.)	5.0	10
14.	Matt Bradley (Sr.)	4.8	22
	Jamaal Franklin (So.)	4.8	12
	Billy White (Fr.)	4.8	08
	Leon Carter (Sr.)	4.8	96
18.	Matt Mitchell (Jr.)	4.7	20
	Chase Tapley (Sr.)	4.7	13
20.	D.J. Gay (Sr.)	4.6	11
	Billy White (Sr.)	4.6	11
22.	Randy Holcomb (Sr.)	4.5	02
	Yanni Wetzel (Sr.)	4.5	20
	Jalen McDaniels (Fr.)	4.5	18
	Malcolm Thomas (Jr.)	4.5	10
26.	Brandon Heath (Jr.)	4.4	06
27.	Jordan Schakel (Jr.)	4.2	20
28.	Josh Davis (Sr.)	4.1	14
29.	Jalen McDaniels (So.)	4.0	19
	Winston Shepard (Sr.)	4.0	16
31.	Matt Mitchell (Sr.)	3.9	21
	Trey Kell (So.)	3.9	16
	Lorreno Wade (Jr.)	3.9	08
	Kevin Betts (Sr.)	3.9	98
		0.7	- 10

Individual Career Records

P	oi		5
		-	

ıv	11113				
Rk	DI	Name	Years	GP	Points
_1.	1.	Brandon Heath	04-05-06-07	125	2,189
2.	2.	Michael Cage	81-82-83-84	112	1,846
3.	3.	Anthony Watson	83-84-85-86	110	1,735
4.	4.	Chase Tapley	10-11-12-13	134	1,526
5.	-	Tony Pinkins	55-56-57	82	1,475
_ 6.	5.	Matt Mitchell	18-19-20-21	124	1,471
7.	6.	Trey Kell	15-16-17-18	134	1,403
8.	7.	Winston Shepard	13-14-15-16	139	1,401
9.	8.	Jeremy Hemsley	16-17-18-19	134	1,392
10.	-	Bob Brady	52-53-54	74	1,389
11.	9.	Steve Copp	73-74-75-76	93	1,307
12.	10.	Billy White	08-09-10-11	134	1,294
13.	-	Al Skalecky	66-67-68	82	1,271
14.	11.	Tony Ross	87-88-89	85	1,259
15.	12.	Xavier Thames	12-13-14	97	1,232
16.	13.	Kyle Spain	06-07-08-09	115	1,230
17.	14.	Chad Nelson	94-95-96-97	112	1,225
18.	15.	Marcus Slaughter	04-05-06	87	1,211
19.	16.	Lorrenzo Wade	07-08-09	92	1,200
20.	17.	Will Connelly	75-76-77	82	1,188
	-	Von Jacobsen	69-70-71	78	1,188
22.	18.	Jamaal Franklin	11-12-13	87	1,181
23.	19.	D.J. Gay	08-09-10-11	140	1,178
24.	20.	Malik Pope	15-16-17-18	125	1,111
25.	-	Bernie Finlay	58-59-60	73	1,110
26.	21.	Myron Epps	99-00-01-02	113	1,090
27.	22.	Eddie Morris	80-81-82-83	105	1,089
28.	-	Danny Newport	54-55-56	76	1,048
29.	-	Milton Phelps	39-40-41	97	1,043
30.	23.	Jordan Schakel	18-19-20-21	121	1,034
	-	Dave Miller	66-67-68	82	1,034
32.	24.	Leonard Allen	82-83-84-85	116	1,019
33.	25.	Tony Bland	02-03	63	1,012
34.	26.	Kim Goetz	78-79	54	1,005
35.	27.	Matt Bradley	22-23	68	1,002
		Randy Holcomb	01-02	61	1,002
37.	29.	Kawhi Leonard	10-11	70	990

Scoring Average

		9	min. 600 points		
Rk	DI	Name	Years	GP	PPG
1.	-	Bob Brady	52-53-54	74	18.8
2.	1.	Kim Goetz	78-79	54	18.6
3.	-	Tony Pinkins	55-56-57	83	18.1
4.	2.	Brandon Heath	04-05-06-07	125	17.51
5.	3.	Jason Richey	97-98	52	17.46
6.	4.	Michael Cage	81-82-83-84	112	16.5
7.	5.	Randy Holcomb	01-02	61	16.4
8.	6.	Tony Bland	02-03	63	16.1
9.	7.	Anthony Watson	83-84-85-86	110	15.8
10.	-	Al Skalecky	66-67-68	82	15.5
11.	-	Von Jacobsen	69-70-71	77	15.4
12.	8.	Chris McMurray	72-73	42	15.238
13.	9.	Steve Malovic	78-79	55	15.236
14.	-	Bernie Finlay	58-59-60	73	15.205
15.	10.	Mohamed Abukar	06-07	54	15.167
16.	-	Dick Maureau	61-62	49	15.1
17.	12.	Marty Dow	90-91	52	14.9
18.	13.	Jimmy Harris	71-72	54	14.814
19.	14.	Tony Ross	87-88-89	85	14.812
20.	15.	Matt Bradley	22-23	68	14.7
21.	16.	Zack Jones	81-82	54	14.7
22.	17.	Will Connelly	75-76-77	82	14.5
23.	-	Bob Lundgren	67-68	45	14.3
24.	18.	Devin Watson	18-19	67	14.18
25.	19.	Kawhi Leonard	10-11	70	14.14
26.	20.	Steve Copp	73-74-75-76	93	14.054

Rebounds

J	Rk_	DI	Name	Years	GP	Rebs.
	1.	1.	Michael Cage	81-82-83-84	112	1,317
	2.	-	Al Skalecky	66-67-68	82	1,090
_	3.	2.	Nathan Mensah	19-20-21-22-23	143	881
	4.	3.	Marcus Slaughter	04-05-06	87	775
	5.	-	Larry Meek	63-64-65	75	764
_	6.	4.	Steve Copp	73-74-75-76	93	737
	7.	5.	Leonard Allen	82-83-84-85	116	724

8	6.	Kawhi Leonard	10-11	/0	/16
9.	7.	Joel Kramer	74-76-77-79	99	711
10.	8.	Winston Shepard	13-14-15-16	139	708
11.	9.	Aerick Sanders	01-02-03-04	109	686
12.	10.	Skylar Spencer	13-14-15-16	144	652
13.	-	Noel Mickelsen	54-55-56	79	642
14.	11.	Will Connelly	75-76-77	82	641
15.	12.	Malik Pope	15-16-17-18	125	636
16.	13.	Eddy Gordon	80-81-82-83	107	631
17.	14.	Billy White	08-09-10-11	134	614
18.	15.	Jamaal Franklin	11-12-13	87	605
19.	-	Tony Pinkins	55-56-57	82	604
20.	16.	Kyle Spain	06-07-08-09	115	596
21.	17.	Joe McNaull	91-92-93	86	572
22.	18.	Matt Mitchell	18-19-20-21	124	564
23.	19.	Malcolm Thomas	10-11	71	561
24.	20.	Jalen McDaniels	18-19	67	529
25.	21.	Marcelo Correa	97-98-99-00-01	112	522

Rebound Average

monocina zarorago					
Rk	DI	Name	Years	GP	RPG
_1.	-	Al Skalecky	66-67-68	82	13.3
2.	1.	Michael Cage	81-82-83-84	112	11.8
3.	2.	Kawhi Leonard	10-11	70	10.2
_4.	3.	Marcus Slaughter	04-05-06	87	8.9
5.	4.	Steve Malovic	78-79	55	8.8
_ 6.	5.	Marty Dow	90-91	52	7.98
_7.	6.	Steve Copp	73-74-75-76	93	7.9247
8.	7.	Larry Jones	72-73	53	7.9245
9.	8.	Malcolm Thomas	10-11	71	7.90
10.	9.	Jalen McDaniels	18-19	67	7.896
11.	10.	Randy Holcomb	01-02	61	7.89
12.	11.	Will Connelly	75-76-77	82	7.82
13.	12.	Joel Kramer	74-76-77-78	99	7.2
14.	13.	Mitch McMullen	88-89	58	7.03
15.	14.	Jamaal Franklin	11-12-13	87	6.95
16.	15.	Leon Carter	95-96	57	6.93
17.	16.	John Anderson	73-74	52	6.8
18.	17.	Joe McNaull	91-92-93	86	6.7
19.	18.	Aerick Sanders	01-02-03-04	109	6.294
20.	19.	Roy Kruiswyk	97-98	55	6.290

Assists

		since	1972-73	season :
Rk	Name	Years	GP	Assists
1.	Tony Gwynn	78-79-80-81	107	590
2.	Richie Williams	06-07-08-09	127	479
3.	Chad Nelson	94-95-96-97	112	412
4.	Brandon Heath	04-05-06-07	125	394
_5.	Mark Delsman	74-75-76-77	109	376
6.	Anthony Watson	83-84-85-86	110	356
_7.	Keith Smith	82-83	53	349
8.	D.J. Gay	08-09-10-11	140	344
9.	Deandre Moore	01-02-03	88	339
10.	Trey Kell	15-16-17-18	134	320
11.	Xavier Thames	12-13-14	97	316
12.	Winston Shepard	13-14-15-16	139	315
13.	Dean Decker	77-78	56	307
14.	Chase Tapley	10-11-12-13	134	303
15.	Jeremy Hemsley	16-17-18-19	134	286
16.	Ray Leary	74-75-76	76	279
17.	Lorrenzo Wade	07-08-09	92	275
18.	Mike Dodd	76-77-78-79	91	271
19.	Devin Watson	18-19	67	266
20.	Trey Pulliam	20-21-22	91	265

Assist Average

		min. 30 games: since	17/2-/3	season
Rk	Name	Years	GP	APG
1.	Keith Smith	82-83	53	6.6
2.	Tony Gwynn	78-79-80-81	107	5.51
3.	Dean Decker	77-78	56	5.48
4.	Creon Dorsey	85-86	59	4.5
5.	Michael Best	89-90	56	4.3
6.	Devin Watson	18-19	67	3.97
7.	Deandre Moore	01-02-03	88	3.85
8.	Richie Williams	06-07-08-09	127	3.77
9.	Jeff Konek	85	57	3.702
10.	Chad Nelson	94-95-96-97	112	3.679

Field Goals

DI	Name	Years	GP	FG
1.	Brandon Heath	04-05-06-07	125	749
2.	Anthony Watson	83-84-85-86	110	702
3.	Michael Cage	81-82-83-84	112	679
4.	Chase Tapley	10-11-12-13	134	573
5.	Billy White	08-09-10-11	134	529
6.	Steve Copp	73-74-75-76	93	507
-	Tony Pinkins	55-56-57	82	495
7.	Jeremy Hemsley	16-17-18-19	134	483
	Eddie Morris	80-81-82-83	105	483
-	Al Skalecky	66-67-68	82	481
9.	Will Connelly	75-76-77	82	477
10.	Matt Mitchell	18-19-20-21	124	472
11.	Winston Shepard	13-14-15-16	139	466
12.	Trey Kell	15-16-17-18	134	461
-	Bob Brady	52-53-54	74	461
13.	Von Jacobsen	69-70-71	78	457
14.	Lorrenzo Wade	07-08-09	92	448
15.	Kim Goetz	78-79	54	435
16.	Malik Pope	15-16-17-18	125	421
17.	Tony Ross	87-88-89	85	413
18.	Myron Epps	99-00-01-02	113	407
	1. 2. 3. 4. 5. 6. - 7. 9. 10. 11. 12. - 13. 14. 15. 16.	1. Brandon Heath 2. Anthony Watson 3. Mitcheel Cage 4. Chase Tapley 5. Billy White 6. Steve Copp - Tony Pinkins 7. Jeremy Hemsley Eddie Morris - Al Skalecky 9. Will Connelly 10. Matt Mitchell 11. Winston Shepard 12. Trey Kell - Bob Brady 13. Yon Jacobsen 14. Lorrenzo Wade 15. Kim Goetz 16. Molik Pope 17. Tony Ross	1. Brandon Heath 04-05-06-07 2. Anthony Watson 83-84-85-86 3. Michael Cage 81-82-83-84 4. Chase Tapley 10-11-12-13 5. Billy White 08-09-10-11 6. Steve Copp 73-74-75-76 - Tony Pinkins 55-56-57 7. Jeremy Hemsley 16-17-18-19 Eddie Morris 80-81-82-83 - Al Skalecky 66-67-68 9. Will Connelly 75-76-77 10. Matt Mitchell 18-19-20-21 11. Winston Shepard 13-14-15-16 12. Trey Kell 15-16-17-18 - Bob Brady 52-53-54 13. Yon Jacobsen 69-70-71 14. Lorrenzo Wade 07-08-09 15. Kim Goetz 78-79 16. Molik Pope 15-16-17-18 17. Tony Ross 87-88-89	1. Brandon Heath 04-05-06-07 125 2. Anthony Watson 33-84-85-86 110 3. Mitcheel Cage 81-82-83-84 112 4. Chase Tapley 10-11-12-13 134 5. Billy White 08-09-10-11 134 6. Steve Copp 73-74-75-76 93 - Tony Pinkins 55-56-57 82 7. Jeremy Hemsley 16-17-18-19 134 Eddie Morris 80-81-82-83 105 - Al Skalecky 66-67-68 82 9. Will Connelly 75-76-77 82 10. Matt Mitchell 18-19-20-21 124 11. Winston Shepard 13-14-15-16 139 12. Trey Kell 15-16-17-18 134 - Bob Brady 52-53-54 74 13. Von Jacobsen 69-70-71 78 14. Lorrenzo Wade 07-08-09 92 15. Kim Goetz

Field Goal Attempts

Rk	Name	Years	GP	FGA
1.	Brandon Heath	04-05-06-07	125	1,815
2.	Anthony Watson	83-84-85-86	110	1,576
3.	Chase Tapley	10-11-12-13	134	1,247
4.	Michael Cage	81-82-83-84	112	1,238
5.	Trey Kell	15-16-17-18	134	1,212
6.	Winston Shepard	13-14-15-16	139	1,164
7.	Jeremy Hemsley	16-17-18-19	134	1,135
8.	Steve Copp	73-74-75-76	93	1,126
9.	Eddie Morris	80-81-82-83	105	1,098
10.	Matt Mitchell	18-19-20-21	124	1,075
11.	D.J. Gay	08-09-10-11	140	1,046
12.	Will Connelly	75-76-77	82	1,020
13.	Lorrenzo Wade	07-08-09	92	977
14.	Xavier Thames	12-13-14	97	949
15.	Tony Ross	87-88-89	85	933
16.	Kyle Spain	06-07-08-09	115	912
17.	Malik Pope	15-16-17-18	125	910
18.	Billy White	08-09-10-11	134	881
19.	Jamaal Franklin	11-12-13	87	857
20.	Kim Goetz	78-79	54	852

Field Goal Percentage

			min. 5	500 career ai	tempts
Rk	DI	Name	Years	FG/FGA	FG%
_1.	1.	Billy White	08-09-10-11	529/881	60.0
2.	2.	Leonard Allen	82-83-84-85	396/692	57.2
3.	3.	Mitch McMullen	88-89	296/527	56.2
4.	4.	Marty Dow	90-91	309/557	55.5
5.	5.	Steve Malovic	78-79	337/609	55.3
6.	-	Danny Newport	54-55-56	379/686	55.2
7.	6.	Michael Cage	81-82-83-84	679/1,238	54.8
8.	7.	Nathan Mensah	19-20-21-22-23	370/685	54.02
9.	8.	Aerick Sanders	01-02-03-04	334/619	53.96
10.	9.	Malcolm Thomas	10-11	298/553	53.9
11.	10.	Mike Mackell	02-03	291/543	53.6
12.	11.	Joe McNaull	91-92-93	333/627	53.1
13.	12.	Joel Kramer	74-76-77-78	406/779	52.1
14.	13.	Mike Dodd	76-77-78-79	392/758	51.7
15.	14.	Kim Goetz	78-79	435/852	51.1
16.	15.	Myron Epps	99-00-01-02	407/803	50.7
17.	16.	Jalen McDaniels	18-19	338/670	50.4
18.	17.	Marcelo Correa	97-98-99-00-01	273/546	50.0
19.	18.	Jimmy Wilkins	71-72	253/517	48.9
20.	19.	Zach Jones	81-82	323/668	48.4

Three-Point Field Goals

		in existence since	1986-87	season
Rk	Name	Years	GP	3FG
1.	Brandon Heath	04-05-06-07	125	281
2.	Tony Ross	87-88-89	85	270
3.	Jordan Schakel	18-19-20-21	121	225
4.	Chase Tapley	10-11-12-13	134	223

Individual Career Records

5.	D.J. Gay	08-09-10-11	140	219
6.	Matt Mitchell	18-19-20-21	124	166
7.	John Sharper	03-04-05-06	119	166
8.	Jeremy Hemsley	16-17-18-19	134	153
9.	Adam Seiko	19-20-21-22-23	151	152
10.	Trey Kell	15-16-17-18	134	150
11.	Devin Watson	18-19	67	138
	Matt Shrigley	14-15-16-17	113	138
13.	Jason Richey	97-98	52	136
14.	Kyle Spain	06-07-08-09	115	130
15.	James Rahon	11-12-13	100	129
16.	Chad Nelson	94-95-96-97	112	122
17.	Xavier Thames	12-13-14	97	114
18.	Richie Williams	06-07-08-09	127	112
19.	Matt Bradley	2022-23	68	110
20.	Michael Best	89-90	56	107

Three-Point Field Goal Attempts

		in existence since	1986-87	season
Rk	Name	Years	GP	3FGA
_1.	Brandon Heath	04-05-06-07	125	798
2.	D.J. Gay	08-09-10-11	140	607
3.	Tony Ross	87-88-89	85	589
4.	Chase Tapley	10-11-12-13	134	565
5.	Jordan Schakel	18-19-20-21	121	527
6.	Trey Kell	15-16-17-18	134	485
7.	Matt Mitchell	18-19-20-21	124	469
8.	Jeremy Hemsley	16-17-18-19	134	443
9.	Matt Shrigley	14-15-16-17	113	420
10.	John Sharper	03-04-05-06	119	412
11.	Jason Richey	97-98	52	381
12.	Adam Seiko	19-20-21-22-23	151	378
13.	James Rahon	11-12-13	100	368
14.	Devin Watson	18-19	67	359
15.	Chad Nelson	94-95-96-97	112	337
16.	Kyle Spain	06-07-08-09	115	332
17.	Jamaal Franklin	11-12-13	87	328
18.	Xavier Thames	12-13-14	97	320
19.	Richie Williams	06-07-08-09	127	303
20.	Michael Best	89-90	56	292

Three-Point Field Goal Percentage

		i i ioia ooai i oi toiliago			
		min. 100 career th	ree-point fie	ld goals	
Rk	Name	Years	3FG/3FGA	3FG%	
1.	Tony Ross	87-88-89	270/589	45.84	
2.	Jordan Schakel	18-19-20-21	225/527	42.69	
3.	Al Faux	01-02	106/256	41.41	
4.	John Sharper	03-04-05-06	166/412	40.29	
5.	Adam Seiko	19-20-21-22-23	152/378	40.21	
6.	Chase Tapley	10-11-12-13	223/565	39.47	
7.	Kyle Spain	06-07-08-09	130/332	39.16	
8.	Devin Watson	18-19	138/359	38.44	
9.	Matt Bradley	22-23	110/289	38.06	
10.	Richie Williams	06-07-08-09	112/303	36.96	
11.	Michael Best	89-90	107/292	36.64	
12.	Chad Nelson	94-95-96-97	122/337	36.20	
13.	D.J. Gay	08-09-10-11	219/607	36.08	
14.	Jason Richey	97-98	136/381	35.69	
15.	Xavier Thames	12-13-14	114/320	35.62	
16.	Matt Mitchell	18-19-20-21	166/469	35.39	
17.	Brandon Heath	04-05-06-07	281/798	35.21	
18.	James Rahon	11-12-13	129/368	35.05	
19.	Jeremy Hemsley	16-17-18-19	153/443	34.53	
20.	Matt Shrigley	14-15-16-17	138/420	32.85	

Free Throws

Rk	DI	Name	Years	GP	FT
1.	1.	Michael Cage	81-82-83-84	112	488
2.	-	Tony Pinkins	55-56-57	82	485
3.	-	Bob Brady	52-53-54	74	467
4.	2.	Winston Shepard	13-14-15-16	139	428
		Chad Nelson	94-95-96-97	112	415
6.	4.	Brandon Heath	04-05-06-07	125	410
7.	5.	Marcus Slaughter	04-05-06	87	388
8.	6.	Xavier Thames	12-13-14	97	372
9.	7.	Matt Mitchell	18-19-20-21	124	361
10.	-	Bernie Finlay	58-59-60	73	352
11.	8.	Jamaal Franklin	11-12-13	87	349
12.	9.	Kyle Spain	06-07-08-09	115	336

13.	10.	Trey Kell	15-16-17-18	134	331
		Anthony Watson	83-84-85-86	110	331
15.	-	Al Skalecky	66-67-68	82	309
16.	12.	Courtie Miller	90-91-92-93-94	101	302
17.	13.	Steve Copp	73-74-75-76	93	293
18.	-	Danny Newport	54-55-56	76	290
19.	14.	Myron Epps	99-00-01-02	113	274
20.	15.	Jeremy Hemsley	16-17-18-19	134	273
21.	16.	Tony Gwynn	78-79-80-81	107	245
22.	17.	Lorrenzo Wade	07-08-09	92	240
23.	18.	Will Connelly	75-76-77	82	234
24.	19.	Tony Bland	02-03	63	233
25.	20.	Leonard Allen	82-83-84-85	116	227

Free Throw Attempts

DI	Name	Years	GP	FTA
1.	Michael Cage	81-82-83-84	112	667
2.	Winston Shepard	13-14-15-16	139	653
3.	Marcus Slaughter	04-05-06	87	530
4.	Brandon Heath	04-05-06-07	125	524
5.	Chad Nelson	94-95-96-97	112	519
6.	Trey Kell	15-16-17-18	134	468
7.	Myron Epps	99-00-01-02	113	466
8.	Matt Mitchell	18-19-20-21	124	449
9.	Jamaal Franklin	11-12-12	87	446
	Anthony Watson	83-84-85-86	110	446
11.	Xavier Thames	12-13-14	97	443
12.	Steve Copp	73-74-75-76	93	439
13.	Kyle Spain	06-07-08-09	115	434
14.	Jeremy Hemsley	16-17-18-19	134	406
15.	Courtie Miller	90-91-92-93-94	101	398
16.	Will Connelly	75-76-77	82	376
17.	Leonard Allen	82-83-84-85	116	369
18.	Mitch McMullen	88-89	58	356
19.	Lorrenzo Wade	07-08-09	92	341
20.	Tony Bland	02-03	63	340

Free Throw Percentage

			min. 100	career free	throws
Rk	DI	Name	Years	FT/FTA	FT%
_1.	1.	Jordan Schakel	18-19-20-21	147/169	86.98
2.	2.	Malachi Flynn	20	120/140	85.71
3.	3.	Kim Goetz	78-79	135/158	85.44
_4.	-	Mike Spigler	69-70	112/134	83.58
5	4.	Xavier Thames	12-13-14	372/449	82.85
_ 6.	5.	Steve Malovic	78-79	164/199	82.41
_7.	6.	Mohamed Abukar	06-07	186/226	82.30
_ 8.	7.	Jason Richey	97-98	218/271	80.44
_9.	8.	Matt Mitchell	18-19-20-21	361/449	80.40
10.	9.	Tony Ross	87-88-89	163/203	80.30
11.	10.	Chad Nelson	94-95-96-97	415/519	79.96
12.	11.	Matt Bradley	22-23	194/246	78.86
13.	12.	Jamaal Franklin	11-12-13	349/446	78.25
14.	13.	Brandon Heath	04-05-06-07	410/524	78.24
15.	14.	Matt Bradley	22	113/145	77.93
16.	15.	Mike Dodd	76-77-78-79	144/185	77.84
17.	-	Bernie Finlay	58-59-60	352/453	77.70
18.	16.	Kyle Spain	06-07-08-09	336/434	77.42
19.	17.	Chris McMurray	72-73	130/169	76.92
20.	18.	Chase Tapley	10-11-12-13	157/206	76.21
21.	19.	Jalen McDaniels	18-19	182/240	75.83

Blocks

	since	17/0-/7	season
Name	Years	GP	Blk.
Skylar Spencer	13-14-15-16	144	303
Nathan Mensah	19-20-21-22-23	143	231
Leonard Allen	82-83-84-85	116	214
Malcolm Thomas	10-11	71	127
Michael Cage	81-82-83-84	112	118
Joe McNaull	91-92-93	86	114
Malik Pope	15-16-17-18	125	113
Aerick Sanders	01-02-03-04	109	105
Billy White	08-09-10-11	134	102
Marcelo Correa	97-98-99-00-01	112	100
Marcus Slaughter	04-05-06	87	78
Lorrenzo Wade	07-08-09	92	72
Eddy Gordon	80-81-82-83	107	71
Marty Dow	90-91	52	68
	Skylar Spencer Nathan Mensah Leonard Allen Malcolm Thomas Michael Cage Joe McNaull Malik Pope Aerick Sanders Billy White Marcelo Correa Marcus Slaughter Lorrenzo Wade Eddy Gordon	Name Years Skylar Spencer 13-14-15-16 Nothan Mensah 19-20-21-22-23 Leonard Allen 82-83-84-85 Malcolm Thomas 10-11 Michael Cage 81-82-83-84 Joe McNaull 91-92-93 Malik Pope 15-16-17-18 Aerick Sanders 01-02-03-04 Billy White 08-09-10-11 Marcelo Correa 97-98-99-00-01 Marcus Slaughter 04-05-06 Lorrenzo Wade 07-08-09 Eddy Gordon 80-81-82-83	Skylar Spencer 13-14-15-16 144 Nathan Mensah 19-20-21-22-23 143 Leonard Allen 82-83-84-85 116 Malcolm Thomas 10-11 71 Michael Cage 81-82-83-84 112 Joe McNaull 91-92-93 86 Malik Pope 15-16-17-18 125 Aerick Sanders 01-02-03-04 109 Billy White 08-09-10-11 134 Marcelo Correa 97-89-90-00-01 112 Marcus Slaughter 04-05-06 87 Lorrenzo Wade 07-08-09 92 Eddy Gordon 80-81-82-83 107

	Rodney Hawkins	86-87-88	70	68
16.	Dakarai Allen	14-15-16-17	133	66
17.	Leon Carter	95-96	57	58
18.	Marc Carter	94-95	56	55
19.	Chase Tapley	10-11-12-13	134	54
20.	Valentine Izundu	17	30	53

Steals

		since	1978-79	season
Rk	Name	Years	GP	Steals
1.	Richie Williams	06-07-08-09	127	246
2.	Brandon Heath	04-05-06	125	217
3.	Anthony Watson	83-84-85-86	110	192
4.	Chase Tapley	10-11-12-13	134	187
5.	Chad Nelson	94-95-96-97	112	175
6.	Billy White	08-09-10-11	134	149
7.	Tony Gwynn	78-79-80-81	107	141
8.	Kyle Spain	06-07-08-09	115	137
9.	Eddie Morris	80-81-82-83	105	131
10.	Matt Mitchell	18-19-20-21	124	129
11.	Trey Kell	15-16-17-18	134	126
	D.J. Gay	08-09-10-11	140	126
	Matt Watts	98-99	53	126
	Michael Best	89-90	56	126
	Michael Cage	81-82-83-84	112	126
16.	Lorrenzo Wade	07-08-09	92	125
17.	Dakarai Allen	14-15-16-17	133	121
18.	Xavier Thames	12-13-14	97	120
19.	Deandre Moore	01-02-03	88	114
20.	Eddy Gordon	80-81-82-83	107	111
	<u> </u>			

Games Played

		,		
_Rk	DI	Name	Years	GF
_1.	1.	Adam Seiko	19-20-21-22-23	151
2.	2.	Skylar Spencer	13-14-15-16	144
3.	3.	Nathan Mensah	19-20-21-22-23	143
4.	4.	D.J. Gay	08-09-10-11	140
5.	5.	Winston Shepard	13-14-15-16	139
6.	6.	Jeremy Hemsley	16-17-18-19	134
		Trey Kell	15-16-17-18	134
		Chase Tapley	10-11-12-13	134
		Billy White	08-09-10-11	134
10.	10.	Dakarai Allen	14-15-16-17	133
11.	11.	Aguek Arop	19-20-21-22-23	132
12.	12.	Richie Williams	06-07-08-09	127
13.	13.	Malik Pope	15-16-17-18	125
		Brandon Heath	04-05-06-07	125
15.	15.	Matt Mitchell	18-19-20-21	124
16.	16.	Matt Thomas	05-06-07-08-09	124
17.	17.	Jordan Schakel	18-19-20-21	121
18.	18.	John Sharper	03-04-05-06	119
19.	19.	Leonard Allen	82-83-84-85	116
20.	20.	Kyle Spain	06-07-08-09	115
		, ,		

Games Started

	0		since 19	78-79
Rk	Name	Years	GP	GS
_1.	Nathan Mensah	19-20-21-22-23	143	127
2.	Billy White	08-09-10-11	134	124
3.	D.J. Gay	08-09-10-11	140	120
	Brandon Heath	04-05-06-07	125	120
5.	Chase Tapley	10-11-12-13	134	114
6.	Trey Kell	15-16-17-18	134	112
	Michael Cage	81-82-83-84	112	112
8.	Leonard Allen	82-83-84-85	116	110
9.	Richie Williams	06-07-08-09	127	109
10.	Matt Mitchell	18-19-20-21	124	108
11.	JJ O'Brien	13-14-15	105	104
12.	Chad Nelson	94-95-96-97	112	103
13.	Skylar Spencer	13-14-15	144	102
14.	Winston Shepard	13-14-15	139	101
15.	Jeremy Hemsley	16-17-18-19	134	95
	Kyle Spain	06-07-08-09	115	95
17.	Anthony Watson	83-84-85-86	110	93
18.	Xavier Thames	12-13-14	97	91
	Marcelo Correa	97-98-99-00-01	112	91
20.	Myron Epps	99-00-01-02	113	81

Individual Career Records

Consecutive Games Started

		since	1980-81	season
Rk	Name	Years	GP	CGS
1.	Michael Cage	81-82-83-84	112	112
2.	Chad Nelson	94-95-96-97	112	103
3.	Brandon Heath	04-05-06-07	125	85
4.	Skylar Spencer	13-14-15-16	144	76
5.	D.J. Gay	08-09-10-11	140	71
6.	Leonard Allen	82-83-84-85	116	70
7.	Matt Bradley	22-23	68	68*
	Malcolm Thomas	10-11	71	68
9.	Devin Watson	2018-19	67	67
10.	Nathan Mensah	19-20-21-22-23	138	66
	Trey Kell	15-16-17	106	66
12.	Kawhi Leonard	10-11	70	64
13.	Winston Shepard	13-14-15-16	139	62
	JJ O'Brien	13-14-15	105	62
15.	Randy Holcomb	01-02	61	61
16.	Matt Mitchell	18-19-20-21	124	60
	Aerick Sanders	01-02-03-04	109	60
18.	Trey Pulliam	20-21-22	91	59
19.	Myron Epps	99-00-01-02	113	58
20.	Chris Walters	1993-94	57	57
	Joe McNaull	91-92-93	86	57

* - active streak

Minutes Played

		since 1	since 1978-79 season		
Rk	Name	Years	GP	Min.	
1.	Brandon Heath	04-05-06-07	125	4,275	
2.	Michael Cage	81-82-83-84	112	4,262	
3.	D.J. Gay	08-09-10-11	140	4,222	
4.	Chase Tapley	10-11-12-13	134	3,813	
5.	Richie Williams	06-07-08-09	127	3,780	
6.	Chad Nelson	94-95-96-97	103	3,692	
7.	Trey Kell	15-16-17-18	134	3,640	
8.	Jeremy Hemsley	16-17-18-19	134	3,632	
9.	Winston Shepard	13-14-15-16	139	3,583	
10.	Billy White	08-09-10-11	134	3,532	
11.	Matt Mitchell	18-19-20-21	124	3,340	
12.	Anthony Watson	83-84-85-86	110	3,330	
13.	Leonard Allen	82-83-84-85	116	3,191	
14.	Skylar Spencer	13-14-15-16	144	3,100	
15.	JJ O'Brien	13-14-15	105	3,077	
16.	Nathan Mensah	19-20-21-22-23	143	3,043	
17.	Xavier Thames	12-13-14	97	3,035	
18.	Myron Epps	99-00-01-02	113	2,971	
19.	Kyle Spain	06-07-08-09	115	2,948	
20.	Lorrenzo Wade	07-08-09	92	2,911	
20.	Lorrenzo Wade	07-08-09	92	2,911	

Efficiency Points

•		since 1978-79 season		
Rk	Name	Years	GP E	ff. Pts.
1.	Michael Cage	81-82-83-84	112	2,534
2.	Brandon Heath	04-05-06-07	125	1,652
3.	Nathan Mensah	19-20-21-22-23	143	1,641
4.	Billy White	08-09-10-11	134	1,635
5.	Chase Tapley	10-11-12-13	134	1,574
6.	Marcus Slaughter	04-05-06	87	1,495
7.	Matt Mitchell	18-19-20-21	124	1,485
8.	Steve Copp	73-74-75-76	93	1,450
9.	Joel Kramer	74-76-77-78	99	1,407
10.	Leonard Allen	82-83-84-85	116	1,395
11.	Chad Nelson	94-95-96-97	112	1,351
12.	Winston Shepard	13-14-15-16	139	1,343
13.	Anthony Watson	83-84-85-86	110	1,337
14.	Kawhi Leonard	10-11	70	1,322
15.	Malik Pope	15-16-17-18	125	1,311
16.	Kyle Spain	06-07-08	115	1,308
17.	Trey Kell	15-16-17-18	134	1,302
18.	Aerick Sanders	01-02-03-04	109	1,276
19.	Jamaal Franklin	11-12-13	87	1,282
20.	Skylar Spencer	13-14-15-16	144	1,252

Efficiency Average

	-	min. 50 games; since 19	978-79	season
Rk	Name	Years	GP	EPG
1	Michael Cane	81-82-83-84	112	22 63

2.	Steve Malovic	78-79	55	20.67
3.	Kawhi Leonard	10-11	70	18.89
4.	Marty Dow	90-91	52	17.52
5.	Marcus Slaughter	04-05-06	87	17.18
6.	Jalen McDaniels	18-19	67	16.54
7.	Malcolm Thomas	10-11	71	16.24
8.	Kim Goetz	78-79	54	16.09
9.	Steve Copp	73-74-75-76	93	15.59
10.	Randy Holcomb	01-02	61	15.34
11.	Will Connelly	75-76-77	82	14.83
12.	Jamaal Franklin	11-12-13	87	14.74
13.	Jason Richey	97-98	52	14.40
14.	Joel Kramer	74-76-77-78	99	14.21
15.	Mohamed Abukar	06-07	54	14.20
16.	Leon Carter	95-96	57	13.82
17.	Mitch McMullen	88-89	58	13.78
18.	Lorrenzo Wade	07-08-09	92	13.52
19.	Tony Bland	02-03	63	13.27
20.	Brandon Heath	04-05-06-07	125	13.22

Points-Rebounds-Assists

		since 1	972-73	season
Rk	Name	Years	GP	PRA
_1	Michael Cage	81-82-83-84	112	3,261
2.	Brandon Heath	04-05-06-07	125	3,002
3.	Anthony Watson	83-84-85-86	110	2,453
4.	Winston Shepard	13-14-15-16	139	2,424
5.	Matt Mitchell	18-19-20-21	124	2,259
6.	Trey Kell	15-16-17-18	134	2,241
7.	Chase Tapley	10-11-12-13	134	2,238
8.	Steve Copp	73-74-75-76	93	2,215
9.	Marcus Slaughter	04-05-06	87	2,099
10.	Billy White	08-09-10-11	134	2,069
11.	Chad Nelson	94-95-96-97	112	2,007
12.	Jeremy Hemsley	16-17-18-19	134	2,000
13.	Kyle Spain	06-07-08-09	115	1,959
14.	Jamaal Franklin	11-12-13	87	1,952
15.	Lorrenzo Wade	07-08-09	92	1,918
16.	Nathan Mensah	19-20-21-22-23	143	1,913
17.	Will Connelly	75-76-77	82	1,901
18.	Malik Pope	15-16-17-18	124	1,869
19.	Kawhi Leonard	10-11	70	1,862
20.	Xavier Thames	12-13-14	97	1,833

Victories

			since 19	975-76
Rk	Name	Years	GP	Wins
1.	Adam Seiko	19-20-21-22-23	151	118
2.	Nathan Mensah	19-20-21-22-23	143	110
3.	Skylar Spencer	13-14-15-16	144	109
4.	D.J. Gay	08-09-10-11	140	105
5.	Winston Shepard	13-14-15-16	139	104
6.	Chase Tapley	10-11-12-13	134	103
7.	Aguek Arop	19-20-21-22-23	132	101
	Billy White	08-09-10-11	134	101
9.	Dakarai Allen	14-15-16-17	133	99
10.	Matt Mitchell	18-19-20-21	124	96
11.	Trey Kell	15-16-17-18	134	92
12.	Jordan Schakel	18-19-20-21	121	90
13.	Jeremy Hemsley	16-17-18-19	134	87
14.	Malik Pope	15-16-17-18	125	86
15.	Matt Shrigley	14-15-16-17	113	85
	Tim Shelton	08-09-10-11-12	109	85
	Richie Williams	06-07-08-09	127	85
18.	JJ O'Brien	13-14-15	105	80
	Kyle Spain	06-07-08-09	115	80
20.	James Rahon	11-12-13	100	78
20.	Leonard Allen	82-83-84-85	116	76

Conference Victories

COIII	CICIICO VICIOLICA			
		since 1975-76		
Rk	Name	Years	CGP	Wins
1.	Adam Seiko	19-20-21-22-23	83	65
2.	Nathan Mensah	19-20-21-22-23	72	55
	Winston Shepard	13-14-15-16	70	55
	Skylar Spencer	13-14-15-16	70	55
5.	Aquek Arop	19-20-21-22-23	70	54
6.	Dakarai Allen	14-15-16-17	68	51
7.	Matt Mitchell	18-19-20-21	66	50

8.	Matt Shrigley	14-15-16-17	64	49
9.	Keshad Johnson	20-21-22-23	58	48
	Trey Kell	15-16-17-18	68	48
	Malik Pope	15-16-17-18	67	48
12.	Jordan Schakel	18-19-20-21	63	47
13.	Jeremy Hemsley	16-17-18-19	69	45
	D.J. Gay	08-09-10-11	64	45
15.	Trey Pulliam	20-21-22	51	43
	Billy White	08-09-10-11	56	43
17.	Lamont Butler	2021-22-23	51	41
	Chase Tapley	10-11-12-13	59	41
19.	JJ O'Brien	13-14-15	51	39
	Richie Williams	06-07-08-09	60	39

Win Shares

			since 19	95-96
Rk	Name	Years	CGP	WS
1.	Billy White	08-09-10-11	134	18.4
2.	Chase Tapley	10-11-12-13	134	17.1
3.	Nathan Mensah	19-20-21-22	138	14.0
4.	Matt Mitchell	18-19-20-21	124	13.7
5.	Jordan Schakel	18-19-20-21	121	13.2
6.	Xavier Thames	12-13-14	97	13.1
7.	Brandon Heath	04-05-06-07	125	12.5
8.	Trey Kell	15-16-17-18	134	12.4
9.	Kyle Spain	06-07-08-09	115	12.2
10.	Skyler Spencer	13-14-15-16	144	12.0
11.	Kawhi Leonard	10-11	70	11.8

Division 1 Freshman Season Records

-				_	
ν	n	п	m	٠	C
	v	ı	ш		a

Rk	Name	Points	Year
1.	Tony Ross	455	1987
2.	Jeremy Hemsley	443	2016
3.	Kawhi Leonard	433	2010
4.	Brandon Heath	413	2004
5.	Matt Mitchell	346	2018
6.	Jalen McDaniels	345	2018
	Eddy Gordon	345	1980
8.	Presnell Gilbert	338	1977
9.	Anthony Watson	319	1983
9.	Eddie Morris	319	1980

Scoring Average

Rk	Name	PPG	Year
_1.	Tony Ross	16.3	1987
2.	Presnell Gilbert	15.4	1977
3.	Brandon Heath	13.8	2004
4.	Eddie Morris	13.3	1980
5.	Eddy Gordon	12.8	1980
6.	Kawhi Leonard	12.7	2010
7.	Jeremy Hemsley	12.0	2016
8.	Myron Epps	11.8	1999
9.	Anthony Watson	11.4	1983
10.	Michael Cage	10.9	1981

Rebounds

Name	Rebounds	Year
Michael Cage	355	1981
Kawhi Leonard	336	2010
Jalen McDaniels	248	2018
Eddy Gordon	239	1980
Zylan Cheatham	205	2016
Marcus Slaughter	204	2004
Billy White	195	2008
Nathan Mensah	187	2019
Steve Copp	173	1973
Tim Shelton	161	2009
	Michael Cage Kawhi Leonard Jalen McDaniels Eddy Gordon Zylan Cheatham Marcus Slaughter Billy White Narhan Mensah Steve Copp	Michael Cage 355 Kawhi Leonard 336 Jalen McDaniels 248 Eddy Gordon 239 Zylan Cheatham 205 Marcus Slaughter 204 Billy White 195 Narhan Mensah 187 Steve Copp 173

Rebound Average

KK	Name	KPG	Tear
1.	Michael Cage	13.1	1981
2.	Kawhi Leonard	9.9	2010
3.	Eddy Gordon	8.9	1980
4.	Jalen McDaniels	7.5	2018
5.	Marcus Slaughter	6.8	2004
6.	Steve Copp	6.7	1973
_7.	Presnell Gilbert	6.5	1977
8.	Billy White	5.9	2008
9.	Kyle Spain	5.6	2006
	Myron Epps	5.6	1999

Assists

_KK	Name	ASSISTS	rear
1.	Raymond King	150	1996
2.	Richie Williams	127	2006
3.	Mark Delsman	120	1974
4.	Bradley Jackson	101	2000
5.	Jason Hamilton	97	1993
6.	Chad Nelson	90	1994
7.	Anthony Watson	85	1983
8.	Tracy Dildy	73	1986
9.	Chase Tapley	72	2010
10.	Jeremy Hemsley	68	2016

Assist Average

Rk	Name	APG	Year
_1.	Raymond King	5.2	1996
2.	Mark Delsman	4.6	1974
3.	Richie Williams	3.8	2006
4.	Jason Hamilton	3.7	1993
5.	Bradley Jackson	3.6	2000
6.	Chad Nelson	3.2	1994
7.	Anthony Watson	3.0	1983
8.	Tracy Dildy	2.5	1986
9.	David Abramowitz	2.3	1999
10.	Chase Tapley	2.2	2010

Blocks

Rk	Name	Blocks	Year
_1.	Skylar Spencer	51	2013
2.	Leonard Allen	45	1982
3.	Eddy Gordon	43	1980
4.	Nathan Mensah	39	2019
5.	Joe McNaull	32	1991
6.	Zylan Cheatham	26	2016
7.	Billy White	25	2008
	Evan Burns	25	2003
9.	Malik Pope	24	2015
10.	Kawhi Leonard	24	2010

Steals

Rk	Name	Steals	Yea
1.	Raymond King	63	1996
2.	Richie Williams	58	2006
3.	Jason Hamilton	55	1993
4.	Kawhi Leonard	47	2010
	Billy White	47	2008
6.	Brandon Heath	41	2004
7.	Tracy Dildy	40	1986
8.	Bradley Jackson	38	2000
9.	Chase Tapley	37	2010
10.	Matt Mitchell	36	2018
	Chad Nelson	36	1994

Field Goals

Rk	Name	FG	Year
1.	Kawhi Leonard	166	2010
2.	Tony Ross	152	1987
3.	Eddy Gordon	149	1980
4.	Presnell Gilbert	148	1977
5.	Jeremy Hemsley	147	2016
6.	Brandon Heath	144	2004
	Eddie Morris	144	1980
8.	Anthony Watson	132	1983
9.	Jalen McDaniels	126	2018
10.	Billy White	118	2008

Field Goal Attempts

Rk	Name	FGA	Year
_1.	Brandon Heath	368	2004
2.	Kawhi Leonard	365	2010
3.	Tony Ross	364	1987
4.	Jeremy Hemsley	342	2016
5.	Eddie Morris	326	1980
6.	Presnell Gilbert	321	1977
7.	Anthony Watson	320	1983
8.	Eddy Gordon	312	1980
9.	Matt Mitchell	258	2018
10.	Myron Epps	241	1999

Field Goal Percentage

min. 5 FGA per game

Rk	Name	Pct.	Yea
_1.	Billy White	61.5	2008
2.	Jalen McDaniels	58.6	2018
3.	Michael Cage	55.8	1981
4.	Zylan Cheatham	52.8	2016
5.	Tim Shelton	50.2	2009
6.	Chase Tapley	50.0	2010
_7	Kyle Spain	49.5	2006
8.	Evan Burns	49.2	2003
9.	Myron Epps	48.1	1999
10.	Eddy Gordon	47.8	1980

Three-Point Field Goals

in existence since 1986-87 season

Rk	Name	3FGs	Year
1.	Tony Ross	104	1987
2.	Matt Mitchell	49	2018
3.	Brandon Heath	48	2004
4.	Steve Sir	46	2003
5.	D.J. Gay	45	2008
6.	Jeremy Hemsley	42	2016
7.	Matt Shrigley	40	2014
8.	Chase Tapley	35	2010
9.	David Abramowitz	29	1999

10.	Jason Hamilton	28	1993

Three-Point Field Goal Attempts in existence since 1986-87 season

	III CAISICIICC SIIICC	1 / 00 0/ 3043011	
Rk	Name	3FGA	Year
1.	Tony Ross	223	1987
2.	Brandon Heath	160	2004
3.	Matt Mitchell	137	2018
4.	D.J. Gay	121	2008
5.	Jeremy Hemsley	118	2016
6.	Steve Sir	114	2003
7.	Matt Shrigley	113	2014
8.	Chase Tapley	93	2010
9.	David Abramowitz	87	1999
10.	Robert Ringo	84	1992

Three-Point Field Goal Pct.

min. 20 3FGs; in existence since 1986-87 season				
Rk	Name	Pct.	Year	
1.	Jason Hamilton	50.0	1993	
2.	Chad Nelson	46.7	1994	
3.	Tony Ross	46.6	1987	
4.	Steve Sir	40.4	2003	
5.	Chase Tapley	37.6	2010	
6.	D.J. Gay	37.2	2008	
7.	Matt Mitchell	35.8	2018	
8.	Jeremy Hemsley	35.6	2016	
9.	Matt Shrigley	35.4	2014	
10.	Jordan Schakel	34.6	2018	

Free Throws

1100	11110113		
Rk	Name	FT	Year
1.	Zylan Cheatham	111	2016
2.	Jeremy Hemsley	107	2016
3.	Jalen McDaniels	89	2018
4.	Kawhi Leonard	85	2010
5.	Brandon Heath	77	2004
6.	Myron Epps	76	1999
7.	Steve Copp	76	1973
8.	Matt Mitchell	65	2018
	Matt Thomas	65	2005
	Michael Caae	65	1981

Free Throw Attempts Rk Name

Rk	Name	- FTA	Year
1.	Zylan Cheatham	155	2016
2.	Myron Epps	147	1999
3.	Jeremy Hemsley	141	2016
4.	Kawhi Leonard	117	2010
5.	Jalen McDaniels	113	2018
	Steve Copp	113	1973
7.	Brandon Heath	110	2004
8.	Vincent Okotie	96	1999
9.	Matt Thomas	95	2005
10.	Kyle Spain	92	2006

Free Throw Percentage

min. 2.5 FTA per game

Rk	Name	Pct.	Year
1.	Jalen McDaniels	78.8	2018
2.	Matt Mitchell	76.5	2018
3.	Jeremy Hemsley	75.9	2016
4.	Michael Cage	75.6	1981
5.	Bradley Jackson	74.0	2000
6.	Chad Nelson	73.2	1994
7.	Kawhi Leonard	72.6	2010
8.	Marcus Slaughter	72.4	2004
9.	Zylan Cheatham	71.6	2016
	Richie Williams	71.6	2006

Minutes Played

since 1978-79 season

Rk	Name	Min.	Year
1.	Kawhi Leonard	1,064	2010
2.	Michael Cage	1,031	1981
3.	Raymond King	1,016	1996
4.	Jeremy Hemsley	1,014	2016
5.	Billy White	946	2008
6.	Richie Williams	935	2006

7.	Brandon Heath	897	2004
8.	Matt Mitchell	874	2018
	Jason Hamilton	874	1993
10	Bradlov Jackson	830	2000

Efficiency Points

since 1978-79 season

Rk	Name	Points	Yea
1.	Kawhi Leonard	597	2010
2.	Michael Cage	537	1981
3.	Jalen McDaniels	519	2018
4.	Eddy Gordon	453	1980
5.	Billy White	429	2008
6.	Zylan Cheatham	390	2016
7.	Marcus Slaughter	360	2004
8.	Matt Mitchell	350	2018
9.	Nathan Mensah	343	2019
10.	Jeremy Hemsley	339	2016

Efficiency Average since 1978-79 season

	311110 1770	/ / JCUJUII	
Rk	Name	EPG	Year
1.	Michael Cage	19.89	1981
2.	Kawhi Leonard	17.55	2010
3.	Eddy Gordon	16.78	1980
4.	Jalen McDaniels	15.73	2018
5.	Billy White	13.00	2008
6.	Marcus Slaughter	12.00	2004
7.	Evan Burns	11.69	2003
8.	Kyle Spain	11.43	2006
9.	Matt Mitchell	10.61	2018
10.	Jason Hamilton	10.42	1993

Points-Rebs.-Assists (PRA)

since 1972-73 season

Rk	Name	PRA	Year
_1.	Kawhi Leonard	834	2010
2.	Michael Cage	661	1981
3.	Eddy Gordon	630	1980
4.	Jalen McDaniels	622	2018
5.	Jeremy Hemsley	600	2016
6.	Tony Ross	551	1987
7.	Brandon Heath	546	2004
8.	Zylan Cheatham	541	2016
9.	Matt Mitchell	534	2018
10.	Presnell Gilbert	516	1977

PRA Average

since 1972-73 season

Rk	Name	PRAPG	Year
1.	Kawhi Leonard	24.53	2010
2.	Michael Cage	24.48	1981
3.	Presnell Gilbert	23.45	1977
4.	Eddy Gordon	23.33	1980
5.	Tony Ross	19.68	1987
6.	Jalen McDaniels	18.85	2018
7.	Steve Copp	18.31	1973
8.	Brandon Heath	18.20	2004
9.	Eddie Morris	18.08	1980
10.	Myron Epps	17.96	1999

SAN DIEGO STATE SCHEDULE/RESULTS

Record: 30-6 (Home: 15-1, Away: 8-2, Neutral: 7-3) **Mountain West: 15-3** (Home: 8-1, Away: 7-2)

	SDSU							San	Diego State High		
Date	NR	Opponent	SDSU	Result	W-L	Record	MW	Scorer	Rebounder	Assists	Attendance
Nov. 7	19 /20	CAL STATE FULLERTON	W	80-57	W1	1-0		Trammell - 18	Mensah - 6	Butler - 6	11,934
Nov. 11	19/20	BRIGHAM YOUNG	W	82-75	W2	2-0		LeDee - 23	Mensah - 10	Butler, Trammell - 4	12,414
Nov. 15	17/19	at Stanford	W	74-62	W3	3-0		LeDee - 14	Mensah - 6	Butler, Trammell - 6	3,954
Nov. 21	17/19	#vs. Ohio State (D)	W	88-77	W4	4-0		Bradley - 18	four players - 5	Trammell - 4	2,400
Nov. 22	17/19	#vs. 14/12 Arizona	L	70-87	LI	4-1		Trammell - 21	Mensah - 7	Trammell - 2	2,400
Nov. 23	17/19	#vs. 9/9 Arkansas	ot-L	74-78	L2	4-2		Bradley - 23	Bradley, Johnson - 7	Trammell - 2	2,400
Nov. 29	24/24	UC IRVINE	W	72-69	W1	5-2		Mensah - 18	Bradley, Mensah - 6	Trammell - 5	12,414
Dec. 2	24/24	OCCIDENTAL	W	95-57	W2	6-2		Seiko - 20	Saunders - 8	Bradley - 8	12,115
Dec. 5	22/22	TROY	W	60-55	W3	7-2		Bradley - 19	Mensah - 9	Trammell - 4	12,038
Dec. 10	22/22	^vs. Saint Mary's (D)	L	61-68	LI	7-3		Bradley - 13	LeDee - 8	Arop, Trammell - 4	4,781
Dec. 12	rv/rv	KENNESAW STATE	W	88-54	W1	8-3		Parrish - 19	Mensah - 9	Bradley, Trammell - 4	11,532
Dec. 20	rv/rv	UC SAN DIEGO	W	62-46	W2	9-3		Trammell - 18	LeDee - 12	Trammell - 4	12,414
Dec. 28	rv/rv	*AIR FORCE	W	71-55	W3	10-3	1-0	Bradley - 27	Mensah - 7	Trammell - 5	12,414
Dec. 31	rv/rv	*at UNLY (D)	W	76-67	W4	11-3	2-0	Bradley - 23	Mensah - 11	Trammell - 5	7,249
Jan. 7	rv/rv	*at Wyoming (D)	W	80-75	W5	12-3	3-0	Butler - 23	LeDee - 9	Bradley, Seiko, Trammell - 3	4,346
Jan. 10	23/25	*NEVADA	W	74-65	W6	13-3	4-0	Bradley - 17	Bradley - 10	Butler, Trammell - 4	12,183
Jan. 14	23/25	*NEW MEXICO	L	67-76	LI	13-4	4-1	Bradley - 14	Johnson - 7	Bradley - 5	12,414
Jan. 18	rv/rv	*at Colorado State	ot-W	82-76	W1	14-4	5-1	Butler - 19	Johnson - 7	Bradley - 7	6,008
Jan. 21	rv/rv	*at Air Force	W	70-60	W2	15-4	6-1	Bradley, Johnson - 13	Johnson - 10	Parrish, Trammell - 2	1,489
Jan. 25	rv/rv	*UTAH STATE	W	85-75	W3	16-4	7-1	Seiko - 25	Johnson - 10	Butler, Trammell - 4	12,239
Jan. 28	rv/rv	*SAN JOSE STATE	W	72-51	W4	17-4	8-1	Johnson - 16	Johnson, Mensah - 8	Butler - 5	12,414
Jan. 31	22/rv	*at Nevada	L	66-75	LI	17-5	8-2	Bradley - 16	LeDee - 5	Butler - 5	9,357
Feb. 3	22/rv	*BOISE STATE	W	72-52	W1	18-5	9-2	Mensah - 17	Mensah - 6	Trammell - 7	12,414
Feb. 8	25/23	*at Utah State	W	63-61	W2	19-5	10-2	Bradley - 18	LeDee - 10	Butler - 5	8,765
Feb. 11	25/23	*UNLY	W	82-71	W3	20-5	11-2	Seiko - 18	Mensah - 11	Butler - 7	12,414
Feb. 15	21/20	*at Fresno State	W	45-43	W4	21-5	12-2	Bradley - 10	Johnson - 10	Bradley - 3	7,012
Feb. 21	22/20	*COLORADO STATE	W	77-58	W5	22-5	13-2	LeDee - 14	Johnson, Ledee - 6	Butler, Trammell - 5	12,414
Feb. 25	22/20	*at New Mexico	W	73-71	W6	23-5	14-2	Trammell - 18	Johnson - 10	Bradley - 7	15,431
Feb. 28	18/19	*at Boise State	L	60-66	LI	23-6	14-3	Bradley - 16	Bradley - 6	Mensah, Trammell - 2	12,208
March 4	18/19	*WYOMING	W	67-50	W1	24-6	15-3	LeDee - 21	LeDee - 8	Butler - 6	12,414
March 9	20/20	+vs. [8] Colorado State - MW QF	W	64-61	W2	25-6		Butler - 16	Johnson, Ledee - 8	LeDee - 3	8,717
March 10	20/20	+vs. [5] San Jose State - MW SF	W	64-49	W3	26-6		Johnson, Trammell - 16	Mensah - 8	Butler - 4	8,804
March 11	20/20	+vs. [3] Utah State - MW Champ	W	62-57	W4	27-6		Bradley - 16	LeDee - 10	Butler - 3	8,791
March 16	18/18	&vs. [12] Charleston - NCAA 1st Rd.	W	63-57	W5	28-6		Bradley - 17	LeDee - 10	Butler - 5	16,650
March 18	18/18	&vs. [13] Furman - NCAA 2nd Rd.	W	75-52	W6	29-6		Parrish - 16	Mensah - 9	Butler - 6	17,298
March 24	18/19	Svs. 1/2 [1] Alabama - NCAA Sweet 16	W	71-64	W7	30-6		Trammell - 21	Mensah, Parrish - 8	Butler - 8	

Caps denotes home game. # - Maui Jim Maui Invitational (Lahaina, Maui). ^ - Jerry Colangelo Classic (Phoenix, Ariz.). * — Mountain West Game. + - Mountain West Men's Basketball Championship (Thomas & Mack Center; Las Vegas, Nevada). & - NCAA First & Second Round (Orlando, Fla.). \$ - NCAA Regional (Louisville, Ky.). SDSU NR - San Diego State national ranking (Associated Press and USA Today coaches polls at game time). Time to the right of opponent name indicates time remaining on a game-winning shot. D - Indicates game played during the afternoon.

Record/Attendance Summary

	G	W-L	Total	Average	High
Home	16	15-1	196,181	12,261	12,414 vs. Brigham Young (Nov. 11), UC Irvine (Nov. 29), UC San Diego (Dec. 20), Air Force (Dec. 28), New Mexico (Jan. 14), San
					Jose State (Jan. 28), Boise State (Feb. 3), UNLV (Feb. 11), Colorado State (Feb. 21), Wyoming (March 4)
Mountain West	9	8-1	111,320	12,369	12,414 vs. Air Force (Dec. 28), New Mexico (Jan. 14), San Jose State (Jan. 28), Boise State (Feb. 3), UNLV (Feb. 11), Colorado State
					(Feb. 21), Wyoming (March 4)
Away	10	8-2	75,810	7,581	15,431 at New Mexico (Feb. 25)
Mountain West	9	7-2	71,865	7,985	15,431 at New Mexico (Feb. 25)
Neutral	9	6-3	72,232	8,025	17,298 vs. Furman (March 18)
Total	35	29-6	332,025	9,486	17,298 vs. Furman (March 18)
Mountain West	18	15-3	183 185	10.176	15 431 at New Mexico (Feb. 25)

Win/Loss Margin

,			3																										
	1	2	3	4	5	6	7	8	9	10	-11	12	13	14	15	16	17	18	19	20	21	22	23	25	34	38	=<3	=<5	=<10
Win		3	2		3	2	2		2	2	2	1			1	2	1		1	1	1		2		1	1	5	7	14
Loss				1		1	1		2								1											1	5

OPPONENTS

SEASON STATISTICS

Record: 30-6 (Home: 15-1, Away: 8-2, Neutral: 7-3)

							TOTAL			3-PTS						REBO	UNDS									
No.	Player	GP	GS	Min	Avg	FG	FGA	Pct	3FG	FGA	Pct	FT	FTA	Pct	Off	Def	Tot	Avg	PF	FO	Α	TO	Blk	Stl	Pts	Avg
20	BRADLEY, Matt	36	36	951	26.4	163	401	.406	53	147	.361	81	101	.802	25	111	136	3.8	54	1	75	50	10	25	460	12.8
12	TRAMMELL, Darrion	35	34	944	27.0	111	307	.362	47	148	.318	74	100	.740	8	72	80	2.3	56	0	110	57	4	46	343	9.8
05	BUTLER, Lamont	36	35	921	25.6	112	276	.406	34	107	.318	47	65	.723	15	82	97	2.7	102	1	121	71	3	55	305	8.5
13	LEDEE, Jaedon	36	1	653	18.1	98	196	.500	0	9	.000	88	116	.759	73	116	189	5.3	68	1	36	35	14	18	284	7.9
03	PARRISH, Micah	36	1	787	21.9	91	229	.397	47	126	.373	55	70	.786	30	100	130	3.6	71	1	25	40	12	27	284	7.9
00	JOHNSON, Keshad	36	36	796	22.1	109	205	.532	9	39	.231	51	81	.630	55	125	180	5.0	52	1	22	32	17	17	278	7.7
02	SEIKO, Adam	34	1	689	20.3	67	144	.465	53	115	.461	25	32	.781	8	39	47	1.4	34	0	25	23	1	11	212	6.2
31	MENSAH, Nathan	36	35	746	20.7	81	149	.544	1	2	.500	55	86	.640	78	136	214	5.9	73	3	22	37	60	24	218	6.1
33	AROP, Aguek	34	1	540	15.9	66	113	.584	1	4	.250	19	28	.679	38	59	97	2.9	64	1	29	29	21	23	152	4.5
21	BYRD, Miles	4	0	40	10.0	7	13	.538	2	7	.286	1	2	.500	0	2	2	0.5	3	0	6	4	0	2	17	4.3
11	JOHNSON JR, Demarsha	y 8	0	31	3.9	3	5	.600	0	0	.000	2	2	1.000	1	4	5	0.6	1	0	1	4	1	0	8	1.0
25	SAUNDERS, Elijah	15	0	92	6.1	5	18	.278	2	11	.182	2	6	.333	5	12	17	1.1	3	0	8	8	1	1	14	0.9
14	ALGER, Cade	8	0	17	2.1	2	4	.500	2	4	.500	0	0	.000	0	2	2	0.3	2	0	0	0	0	0	6	8.0
04	BARNETT, Jared	9	0	28	3.1	2	8	.250	2	4	.500	0	0	.000	1	2	3	0.3	2	0	3	4	0	1	6	0.7
42	BROUGHTON, Triston	4	0	6	1.5	0	0	.000	0	0	.000	0	0	.000	0	0	0	0.0	1	0	0	0	0	0	0	0.0
24	BROUGHTON, Tyler	6	0	9	1.5	0	1	.000	0	1	.000	0	0	.000	0	1	1	0.2	0	0	0	2	0	1	0	0.0
	TEAM														52	58	110	3.1	0			29			0	
SAN	DIEGO STATE	36				917	2,069	.443	253	724	.349	500	689	.726	389	921	1,310	36.4	586	9	483	425	144	251	2,587	71.9
OPP	ONENTS	36				810	1,986	.408	226	801	.282	426	574	.742	318	826	1,144	31.8	654	17	385	470	106	226	2,272	63.1
	DE DV DEDIADO				0 1		AT																			
	RE BY PERIODS:		<u>lst</u>		2nd		<u>OT</u>	Total																		
	DIEGO STATE		1,282		,281		24	-2,587																		
OPPC	ONENTS		1,002	- 1	,248		22	-2,272																		

Mountain West: 15-3 (Home: 8-1, Away: 7-2)

							TOTAL			3-PTS						RFRO	UNDS									
No.	Player	GP	GS	Min	Avg	FG	FGA	Pct	3FG	FGA	Pct	FT	FTA	Pct	Off	Def	Tot	Avg	PF	FO	Α	TO	Blk	Stl	Pts	Avg
20	BRADLEY, Matt	18	18	498	27.7	91	213	.427	36	84	.429	41	55	.745	13	52	65	3.6	24	0	43	22	5	14	259	14.4
05	BUTLER, Lamont	18	17	460	25.6	56	142	.394	20	59	.339	23	28	.821	9	38	47	2.6	52	1	60	40	0	24	155	8.6
00	JOHNSON, Keshad	18	18	420	23.3	55	103	.534	6	22	.273	25	41	.610	28	76	104	5.8	28	0	9	13	10	10	141	7.8
13	LEDEE, Jaedon	18	0	321	17.8	50	90	.556	0	5	.000	41	53	.774	37	54	91	5.1	37	1_	12	13	6	7	141	7.8
12	TRAMMELL, Darrion	18	17	476	26.4	46	138	.333	20	70	.286	28	42	.667	4	27	31	1.7	22	0	63	35	3	19	140	7.8
03	PARRISH, Micah	18	0	385	21.4	43	102	.422	21	50	.420	26	32	.813	19	45	64	3.6	40	1	14	19	6	13	133	7.4
02	SEIKO, Adam	17	1	371	21.8	38	79	.481	35	66	.530	9	12	.750	4	18	22	1.3	20	0	14	13	0	6	120	7.1
31	MENSAH, Nathan	18	18	382	21.2	41	78	.526	0	1	.000	32	45	.711	43	59	102	5.7	37	1	12	17	27	10	114	6.3
33	AROP, Aguek	17	1	269	15.8	32	53	.604	1	2	.500	12	15	.800	19	29	48	2.8	31	0	- 11	14	13	9	77	4.5
25	SAUNDERS, Elijah	7	0	22	3.1	1	3	.333	0	2	.000	0	1	.000	1	4	5	0.7	1	0	1	1	0	1	2	0.3
04	BARNETT, Jared	4	0	5	1.3	0	2	.000	0	1	.000	0	0	.000	0	0	0	0.0	0	0	0	0	0	0	0	0.0
24	BROUGHTON, Tyler	4	0	5	1.3	0	1	.000	0	1	.000	0	0	.000	0	0	0	0.0	0	0	0	0	0	0	0	0.0
42	BROUGHTON, Triston	3	0	4	1.3	0	0	.000	0	0	.000	0	0	.000	0	0	0	0.0	1	0	0	0	0	0	0	0.0
11	JOHNSON JR, Demarsha	y 3	0	4	1.3	0	0	.000	0	0	.000	0	0	.000	0	1	1	0.3	0	0	0	0	0	0	0	0.0
14	ALGER, Cade	3	0	3	1.0	0	0	.000	0	0	.000	0	0	.000	0	0	0	0.0	0	0	0	0	0	0	0	0.0
	TEAM														22	30	52	3.1	0			22			0	
SAN	DIEGO STATE	18				453	1004	.451	139	363	.383	237	324	.731	199	433	632	35.1	293	4	239	209	70	113	1,282	71.2
OPP	ONENTS	18				407	961	.424	120	404	.297	213	280	.761	153	375	528	29.3	304	7	205	209	49	110	1,147	63.7
	RE BY PERIODS:		<u>l st</u>		2nd		<u>0T</u>	<u>Total</u>																		
SAN	DIEGO STATE		652		613		17	-1,282																		

11

-1,147

499

637

HOME/AWAY STATISTICS

Home: 15-1

							TOTAL			3-PTS						REBO	UNDS									
No.	Player	GP	GS	Min	Avg	FG	FGA	Pct	3FG	FGA	Pct	FT	FTA	Pct	Off	Def	Tot	Avg	PF	FO	Α	TO	Blk	Stl	Pts	Avg
20	BRADLEY, Matt	16	16	405	25.3	65	155	.419	23	60	.383	32	40	.800	- 11	44	55	3.4	23	0	38	21	6	8	185	11.6
12	TRAMMELL, Darrion	15	14	412	27.5	46	123	.374	23	63	.365	25	33	.758	5	29	34	2.3	24	0	57	26	3	16	140	9.3
02	SEIKO, Adam	15	1	304	20.3	43	86	.500	39	72	.542	12	13	.923	6	18	24	1.6	12	0	11	9	0	7	137	9.1
13	LEDEE, Jaedon	16	1	306	19.1	48	90	.533	0	7	.000	48	63	.762	33	49	82	5.1	30	0	20	16	6	7	144	9.0
31	MENSAH, Nathan	16	15	342	21.4	51	83	.614	1	1	1.000	36	49	.735	32	65	97	6.1	26	1	7	17	21	14	139	8.7
00	JOHNSON, Keshad	16	16	345	21.6	50	92	.543	3	19	.158	23	42	.548	28	53	81	5.1	22	0	14	12	7	9	126	7.9
05	BUTLER, Lamont	16	15	386	24.1	46	105	.438	14	47	.298	15	22	.682	5	40	45	2.8	49	0	68	37	1	36	121	7.6
03	PARRISH, Micah	16	1	331	20.7	39	98	.398	20	54	.370	21	29	.724	14	37	51	3.2	24	0	- 11	18	5	16	119	7.4
21	BYRD, Miles	4	0	40	10.0	7	13	.538	2	7	.286	1	2	.500	0	2	2	0.5	3	0	6	4	0	2	17	4.3
33	AROP, Aguek	14	1	166	11.9	20	32	.625	1	2	.500	6	12	.500	12	18	30	2.1	17	0	12	5	8	7	47	3.4
11	JOHNSON JR, Demarsha	y 6	0	28	4.7	3	5	.600	0	0	.000	2	2	1.000	1	4	5	0.8	1	0	1	3	1	0	8	1.3
25	SAUNDERS, Elijah	11	0	81	7.4	5	16	.313	2	10	.200	2	6	.333	5	12	17	1.5	2	0	8	6	1	1	14	1.3
14	ALGER, Cade	6	0	14	2.3	2	4	.500	2	4	.500	0	0	.000	0	2	2	0.3	1	0	0	0	0	0	6	1.0
04	BARNETT, Jared	7	0	25	3.6	1	7	.143	1	3	.333	0	0	.000	1	2	3	0.4	2	0	3	4	0	1	3	0.4
42	BROUGHTON, Triston	4	0	6	1.5	0	0	.000	0	0	.000	0	0	.000	0	0	0	0.0	1	0	0	0	0	0	0	0.0
24	BROUGHTON, Tyler	6	0	9	1.5	0	1	.000	0	1_	.000	0	0	.000	0	1_	1_	0.2	0	0	0	2	0	1	0	0.0
	TEAM														18	32	50	3.1	0			11			0	
SAN	DIEGO STATE	16				426	910	.468	131	350	.374	223	313	.712	171	408	579	36.2	237	1	256	191	59	125	1,206	75.4
OPP	ONENTS	16				351	873	.402	102	357	.286	162	224	.723	134	338	472	29.5	289	4	164	231	32	108	966	60.4

 SCORE BY PERIODS:
 1st
 2nd
 Total

 SAN DIEGO STATE
 606
 600
 -1,206

 OPPONENTS
 419
 547
 -966

676

583

681

701

24

-1,381

-1,306

SAN DIEGO STATE

OPPONENTS

Away/Neutral: 15-5 (Away: 8-2, Neutral: 7-3)

							TOTAL			3-PTS						REBO	UNDS									
No.	Player	GP	GS	Min	Avg	FG	FGA	Pct	3FG	FGA	Pct	FT	FTA	Pct	Off	Def	Tot	Avg	PF	FO	A	TO	Blk	Stl	Pts	Avg
20	BRADLEY, Matt	20	20	546	27.3	98	246	.398	30	87	.345	49	61	.803	14	67	81	4.1	31	1	37	29	4	17	275	13.8
12	TRAMMELL, Darrion	20	20	532	26.6	65	184	.353	24	85	.282	49	67	.731	3	43	46	2.3	32	0	53	31	1	30	203	10.2
05	BUTLER, Lamont	20	20	535	26.8	66	171	.386	20	60	.333	32	43	.744	10	42	52	2.6	53	1	53	34	2	19	184	9.2
03	PARRISH, Micah	20	0	456	22.8	52	131	.397	27	72	.375	34	41	.829	16	63	79	4.0	47	1	14	22	7	11	165	8.3
00	JOHNSON, Keshad	20	20	451	22.6	59	113	.522	6	20	.300	28	39	.718	27	72	99	5.0	30	1	8	20	10	8	152	7.6
13	LEDEE, Jaedon	20	0	347	17.4	50	106	.472	0	2	.000	40	53	.755	40	67	107	5.4	38	1	16	19	8	11	140	7.0
33	AROP, Aguek	20	0	374	18.7	46	81	.568	0	2	.000	13	16	.813	26	41	67	3.4	47	1_	17	24	13	16	105	5.3
31	MENSAH, Nathan	20	20	404	20.2	30	66	.455	0	1_	.000	19	37	.514	46	71	117	5.9	47	2	15	20	39	10	79	4.0
02	SEIKO, Adam	19	0	385	20.3	24	58	.414	14	43	.326	13	19	.684	2	21	23	1.2	22	0	14	14	1	4	75	3.9
04	BARNETT, Jared	2	0	3	1.5	1	1	1.000	1	1	1.000	0	0	.000	0	0	0	0.0	0	0	0	0	0	0	3	1.5
25	SAUNDERS, Elijah	4	0	- 11	2.8	0	2	.000	0	1	.000	0	0	.000	0	0	0	0.0	1	0	0	2	0	0	0	0.0
14	ALGER, Cade	2	0	3	1.5	0	0	.000	0	0	.000	0	0	.000	0	0	0	0.0	1	0	0	0	0	0	0	0.0
11	JOHNSON JR, Demarsha	y 2	0	3	1.5	0	0	.000	0	0	.000	0	0	.000	0	0	0	0.0	0	0	0	1	0	0	0	0.0
	TEAM														34	26	60	3.2	0			18			0	
SAN	DIEGO STATE	20				491	1,159	.424	122	374	.326	277	376	.737	218	513	731	36.5	349	8	227	234	85	126	1,381	69.1
OPP	ONENTS	20				459	1,113	.412	124	444	.279	264	350	.754	184	488	672	33.6	365	13	221	239	74	118	1,306	65.3
SCO	RE BY PERIODS:		<u>1st</u>		<u>2nd</u>		<u>0T</u>	<u>Total</u>																		

OPPONENTS

191

-450

WIN/LOSS STATISTICS

Wins: 30

							TOTAL			3-PTS						REBO	UNDS									
No.	Player	GP	GS	Min	Avg	FG	FGA	Pct	3FG	FGA	Pct	FT	FTA	Pct	Off	Def	Tot	Avg	PF	FO	Α	TO	Blk	Stl	Pts	Avg
20	BRADLEY, Matt	30	30	776	25.9	132	315	.419	45	115	.391	64	81	.790	21	87	108	3.6	44	1	66	39	10	20	373	12.4
12	TRAMMELL, Darrion	29	28	775	26.7	90	240	.375	43	117	.368	58	77	.753	8	64	72	2.5	45	0	96	48	4	38	281	9.7
05	BUTLER, Lamont	30	29	779	26.0	99	233	.425	31	94	.330	37	50	.740	14	71	85	2.8	83	0	108	56	3	49	266	8.9
13	LEDEE, Jaedon	30	1	544	18.1	87	168	.518	0	9	.000	79	105	.752	66	101	167	5.6	55	1	31	27	13	13	253	8.4
03	PARRISH, Micah	30	1	647	21.6	79	196	.403	41	105	.390	43	55	.782	27	87	114	3.8	58	1	23	33	11	25	242	8.1
00	JOHNSON, Keshad	30	30	659	22.0	89	177	.503	8	35	.229	44	68	.647	48	103	151	5.0	38	0	20	30	15	13	230	7.7
02	SEIKO, Adam	28	1	573	20.5	59	128	.461	47	101	.465	21	27	.778	7	31	38	1.4	28	0	22	17	1_	7	186	6.6
31	MENSAH, Nathan	30	29	627	20.9	69	130	.531	1	1	1.000	50	80	.625	66	121	187	6.2	51	0	19	27	54	20	189	6.3
21	BYRD, Miles	4	0	40	10.0	7	13	.538	2	7	.286	1	2	.500	0	2	2	0.5	3	0	6	4	0	2	17	4.3
33	AROP, Aguek	29	1	430	14.8	52	96	.542	1	3	.333	13	20	.650	33	52	85	2.9	55	1	23	26	18	20	118	4.1
25	SAUNDERS, Elijah	13	0	84	6.5	5	16	.313	2	10	.200	2	6	.333	5	10	15	1.2	2	0	7	8	1_	1	14	1.1
11	JOHNSON JR, Demarsha	8	0	31	3.9	3	5	.600	0	0	.000	2	2	1.000	1	4	5	0.6	1	0	1_	4	1	0	8	1.0
14	ALGER, Cade	8	0	17	2.1	2	4	.500	2	4	.500	0	0	.000	0	2	2	0.3	2	0	0	0	0	0	6	0.8
04	BARNETT, Jared	9	0	28	3.1	2	8	.250	2	4	.500	0	0	.000	1	2	3	0.3	2	0	3	4	0	1	6	0.7
42	BROUGHTON, Triston	4	0	6	1.5	0	0	.000	0	0	.000	0	0	.000	0	0	0	0.0	1	0	0	0	0	0	0	0.0
24	BROUGHTON, Tyler	6	0	9	1.5	0	1	.000	0	1	.000	0	0	.000	0	1	1	0.2	0	0	0	2	0	1	0	0.0
	TEAM														41	48	89	3.1	0			24			0	
SAN	DIEGO STATE	30				775	1,730	.448	225	606	.371	414	573	.723	338	786	1,124	37.5	468	4	425	349	131	210	2,189	73.0
OPP	ONENTS	30				653	1,659	.394	188	689	.273	328	443	.740	269	665	934	31.1	545	13	329	392	89	183	1,822	60.7
660	DE DV DEDIGDS						0.																			
	RE BY PERIODS:		1st		2nd		<u>OT</u>		<u>tal</u>																	
	DIEGO STATE-		1,091		,081		17	,	189																	
OPPO	NENTS		811	1	,000		11	-1,8	822																	

Losses: 6

							TOTAL			3-PTS						REBO	UNDS									
No.	Player	GP	GS	Min	Avg	FG	FGA	Pct	3FG	FGA	Pct	FT	FTA	Pct	Off	Def	Tot	Avg	PF	FO	Α	TO	Blk	Stl	Pts	Avg
20	BRADLEY, Matt	6	6	175	29.2	31	86	.360	8	32	.250	17	20	.850	4	24	28	4.7	10	0	9	11	0	5	87	14.5
12	TRAMMELL, Darrion	6	6	169	28.2	21	67	.313	4	31	.129	16	23	.696	0	8	8	1.3	11	0	14	9	0	8	62	10.3
00	JOHNSON, Keshad	6	6	137	22.8	20	28	.714	1	4	.250	7	13	.538	7	22	29	4.8	14	1	2	2	2	4	48	8.0
03	PARRISH, Micah	6	0	140	23.3	12	33	.364	6	21	.286	12	15	.800	3	13	16	2.7	13	0	2	7	1	2	42	7.0
33	AROP, Aguek	5	0	110	22.0	14	17	.824	0	1	.000	6	8	.750	5	7	12	2.4	9	0	6	3	3	3	34	6.8
05	BUTLER, Lamont	6	6	142	23.7	13	43	.302	3	13	.231	10	15	.667	1	- 11	12	2.0	19	1	13	15	0	6	39	6.5
13	LEDEE, Jaedon	6	0	109	18.2	- 11	28	.393	0	0	.000	9	- 11	.818	7	15	22	3.7	13	0	5	8	1	5	31	5.2
31	MENSAH, Nathan	6	6	119	19.8	12	19	.632	0	1	.000	5	6	.833	12	15	27	4.5	22	3	3	10	6	4	29	4.8
02	SEIKO, Adam	6	0	116	19.3	8	16	.500	6	14	.429	4	5	.800	1	8	9	1.5	6	0	3	6	0	4	26	4.3
25	SAUNDERS, Elijah	2	0	8	4.0	0	2	.000	0	1	.000	0	0	.000	0	2	2	1.0	1	0	1	0	0	0	0	0.0
	TEAM														11	10	21	3.5	0			5			0	
SAN	DIEGO STATE	6				142	339	.419	28	118	.237	86	116	.741	51	135	186	31.0	118	5	58	76	13	41	398	66.3
OPP(ONENTS	6				157	327	.480	38	112	.339	98	131	.748	49	161	210	35.0	109	4	56	78	17	43	450	75.0
<u>SCOF</u>	RE BY PERIODS:		<u>1 st</u>		<u>2nd</u>		<u> </u>		<u>tal</u>																	
SAN D	DIEGO STATE		191		200		7	-(398																	

2022 MAUI JIM MAUI INVITATIONAL TOURNAMENT

Record: 1-2 (Neutral: 1-2)

							TOTAL			3-PTS						REBO	UNDS									
No.	Player	GP	GS	Min	Avg	FG	FGA	Pct	3FG	FGA	Pct	FT	FTA	Pct	Off	Def	Tot	Avg	PF	FO	Α	TO	Blk	Stl	Pts	Avg
20	BRADLEY, Matt	3	3	76	25.3	16	39	.410	5	15	.333	9	11	.818	1	10	- 11	3.7	8	1	2	5	0	3	46	15.3
12	TRAMMELL, Darrion	3	3	87	29.0	12	37	.324	2	14	.143	14	17	.824	0	6	6	2.0	5	0	8	4	0	6	40	13.3
05	BUTLER, Lamont	3	3	77	25.7	- 11	29	.379	1	6	.167	5	7	.714	0	4	4	1.3	8	0	4	8	0	3	28	9.3
03	PARRISH, Micah	3	0	76	25.3	10	19	.526	5	14	.357	2	3	.667	0	10	10	3.3	5	0	2	4	0	2	27	9.0
00	JOHNSON, Keshad	3	3	74	24.7	9	16	.563	0	2	.000	6	9	.667	6	-11	17	5.7	8	1	3	2	1	0	24	8.0
33	AROP, Aguek	3	0	63	21.0	8	10	.800	0	1	.000	3	4	.750	3	7	10	3.3	6	0	3	2	1	1	19	6.3
02	SEIKO, Adam	3	0	59	19.7	6	9	.667	2	5	.400	4	4	1.000	0	8	8	2.7	2	0	1	4	0	2	18	6.0
13	LEDEE, Jaedon	3	0	50	16.7	5	17	.294	0	0	.000	7	8	.875	2	7	9	3.0	7	0	2	2	1	3	17	5.7
31	MENSAH, Nathan	3	3	59	19.7	5	8	.625	0	0	.000	3	4	.750	6	10	16	5.3	9	1	1	3	5	3	13	4.3
25	SAUNDERS, Elijah	1	0	4	4.0	0	2	.000	0	1	.000	0	0	.000	0	0	0	0.0	1	0	0	0	0	0	0	0.0
	TEAM														7	3	10	3.3	0			1			0	
SAN	DIEGO STATE	3				82	186	.441	15	58	.259	53	67	.791	25	76	101	33.7	59	3	26	35	8	23	232	77.3
OPP	ONENTS	3				86	184	.467	19	59	.322	51	67	.761	27	88	115	38.3	62	2	33	43	11	19	242	80.7

 SCORE BY PERIODS:
 1st
 2nd
 OT
 Total

 SAN DIEGO STATE
 105
 120
 7
 -232

 OPPONENTS
 89
 142
 11
 -242

2022 JERRY COLANGELO CLASSIC

Record: 0-1 (Neutral: 0-1)

							TOTAL			3-PTS						REBO	UNDS									
No.	Player	GP	GS	Min	Avg	FG	FGA	Pct	3FG	FGA	Pct	FT	FTA	Pct	Off	Def	Tot	Avg	PF	FO	Α	TO	Blk	Stl	Pts	Avg
20	BRADLEY, Matt	1	1	29	29.0	4	13	.308	0	4	.000	5	5	1.000	1	4	5	5.0	2	0	0	3	0	0	13	13.0
00	JOHNSON, Keshad	1	1	21	21.0	5	6	.833	1	2	.500	1	1	1.000	1	3	4	4.0	0	0	0	0	0	1	12	12.0
05	BUTLER, Lamont	1	1	30	30.0	3	7	.429	0	1	.000	5	8	.625	0	3	3	3.0	2	0	2	0	0	1	11	11.0
12	TRAMMELL, Darrion	1	1	27	27.0	3	- 11	.273	1	4	.250	0	1	.000	0	2	2	2.0	3	0	4	2	0	0	7	7.0
33	AROP, Aguek	1	0	21	21.0	3	5	.600	0	0	.000	0	0	.000	3	0	3	3.0	2	0	4	1	1	1	6	6.0
31	MENSAH, Nathan	1	1	19	19.0	2	4	.500	0	0	.000	0	0	.000	2	2	4	4.0	5	1	0	2	1	0	4	4.0
03	PARRISH, Micah	1	0	19	19.0	1	4	.250	1	2	.500	1	2	.500	0	1	1	1.0	1	0	0	1	0	0	4	4.0
13	LEDEE, Jaedon	1	0	18	18.0	2	4	.500	0	0	.000	0	0	.000	3	5	8	8.0	2	0	1	2	0	0	4	4.0
02	SEIKO, Adam	1	0	16	16.0	0	2	.000	0	2	.000	0	1	.000	0	1	1	1.0	2	0	0	1	0	0	0	0.0
	TEAM														2	2	4	4.0	0			1			0	
SAN	DIEGO STATE	1				23	56	.411	3	15	.200	12	18	.667	12	23	35	35.0	19	1	11	13	2	3	61	61.0
OPP	ONENTS	1				24	49	.490	6	18	.333	14	20	.700	5	27	32	32.0	24	1	8	11	3	9	68	68.0

 SCORE BY PERIODS:
 1st
 2nd
 Total

 SAN DIEGO STATE
 35
 26
 -61

 OPPONENTS
 35
 33
 -68

2023 MOUNTAIN WEST TOURNAMENT

Record: 3-0 (Neutral: 3-0)

							TOTAL			3-PTS						REBO	UNDS									
No.	Player	GP	GS	Min	Avg	FG	FGA	Pct	3FG	FGA	Pct	FT	FTA	Pct	Off	Def	Tot	Avg	PF	FO	Α	TO	Blk	Stl	Pts	Avg
20	BRADLEY, Matt	3	3	75	25.0	13	32	.406	4	9	.444	7	8	.875	2	7	9	3.0	2	0	3	2	0	1	37	12.3
05	BUTLER, Lamont	3	3	87	29.0	9	24	.375	3	9	.333	6	8	.750	2	10	12	4.0	7	0	8	5	0	1	27	9.0
00	JOHNSON, Keshad	3	3	75	25.0	12	22	.545	0	1	.000	3	4	.750	3	12	15	5.0	3	0	2	5	2	2	27	9.0
13	LEDEE, Jaedon	3	0	54	18.0	8	16	.500	0	0	.000	9	13	.692	10	8	18	6.0	4	0	5	6	3	1	25	8.3
03	PARRISH, Micah	3	0	67	22.3	5	26	.192	2	15	.133	8	10	.800	4	-11	15	5.0	6	0	2	1	2	1	20	6.7
12	TRAMMELL, Darrion	3	3	69	23.0	6	19	.316	2	9	.222	5	7	.714	1	7	8	2.7	5	0	4	1	1	2	19	6.3
02	SEIKO, Adam	3	0	66	22.0	4	14	.286	2	- 11	.182	5	6	.833	0	3	3	1.0	3	0	3	2	1	0	15	5.0
33	AROP, Aguek	3	0	49	16.3	4	13	.308	0	0	.000	4	5	.800	5	8	13	4.3	3	0	2	3	4	3	12	4.0
31	MENSAH, Nathan	3	3	53	17.7	2	6	.333	0	0	.000	4	8	.500	7	13	20	6.7	5	0	3	2	5	1	8	2.7
25	SAUNDERS, Elijah	1	0	2	2.0	0	0	.000	0	0	.000	0	0	.000	0	0	0	0.0	0	0	0	0	0	0	0	0.0
04	BARNETT, Jared	1	0	1	1.0	0	0	.000	0	0	.000	0	0	.000	0	0	0	0.0	0	0	0	0	0	0	0	0.0
11	JOHNSON JR, Demarsha	1	0	1	1.0	0	0	.000	0	0	.000	0	0	.000	0	0	0	0.0	0	0	0	1	0	0	0	0.0
14	ALGER, Cade	1	0	1	1.0	0	0	.000	0	0	.000	0	0	.000	0	0	0	0.0	1	0	0	0	0	0	0	0.0
	TEAM														4	2	6	2.0	0			1			0	
SAN	DIEGO STATE	3				63	172	.366	13	54	.241	51	69	.739	38	81	119	39.7	39	0	32	29	18	12	190	63.3
OPP	ONENTS	3				64	174	.368	14	60	.233	25	38	.658	32	79	111	37.0	54	3	33	32	13	15	167	55.7

 SCORE BY PERIODS:
 1st
 2nd
 Total

 SAN DIEGO STATE
 88
 102
 -190

 OPPONENTS
 74
 93
 -167

2023 NCAA TOURNAMENT

Record: 3-0 (Neutral: 3-0)

							TOTAL			3-PTS						REBO	UNDS									
No.	Player	GP	GS	Min	Avg	FG	FGA	Pct	3FG	FGA	Pct	FT	FTA	Pct	Off	Def	Tot	Avg	PF	FO	Α	TO	Blk	Stl	Pts	Avg
12	TRAMMELL, Darrion	3	3	79	26.3	14	32	.438	7	17	.412	4	7	.571	0	-11	11	3.7	7	0	3	5	0	3	39	13.0
20	BRADLEY, Matt	3	3	74	24.7	12	34	.353	1	9	.111	8	10	.800	2	9	- 11	3.7	7	0	6	3	2	2	33	11.0
03	PARRISH, Micah	3	0	73	24.3	10	24	.417	5	13	.385	7	8	.875	3	16	19	6.3	7	0	3	6	2	1	32	10.7
05	BUTLER, Lamont	3	3	78	26.0	9	22	.409	1	8	.125	4	6	.667	3	9	12	4.0	-11	0	15	5	1	5	23	7.7
00	JOHNSON, Keshad	3	3	62	20.7	9	21	.429	0	1	.000	5	7	.714	5	6	- 11	3.7	3	0	2	4	2	1	23	7.7
13	LEDEE, Jaedon	3	0	60	20.0	9	19	.474	0	0	.000	4	6	.667	5	15	20	6.7	3	0	3	2	3	2	22	7.3
33	AROP, Aguek	3	0	55	18.3	6	14	.429	0	0	.000	0	0	.000	2	7	9	3.0	9	1	4	5	2	3	12	4.0
31	MENSAH, Nathan	3	3	59	19.7	5	8	.625	0	0	.000	2	8	.250	7	14	21	7.0	6	0	2	2	9	1	12	4.0
02	SEIKO, Adam	3	0	52	17.3	4	8	.500	1	4	.250	1	2	.500	0	2	2	0.7	1	0	2	2	0	0	10	3.3
04	BARNETT, Jared	1	0	2	2.0	1	1	1.000	1	1	1.000	0	0	.000	0	0	0	0.0	0	0	0	0	0	0	3	3.0
14	ALGER, Cade	1	0	2	2.0	0	0	.000	0	0	.000	0	0	.000	0	0	0	0.0	0	0	0	0	0	0	0	0.0
25	SAUNDERS, Elijah	- 1	0	2	2.0	0	0	.000	0	0	.000	0	0	.000	0	0	0	0.0	0	0	0	1	0	0	0	0.0
11	JOHNSON JR, Demarsha	- 1	0	2	2.0	0	0	.000	0	0	.000	0	0	.000	0	0	0	0.0	0	0	0	0	0	0	0	0.0
	TEAM														8	5	13	4.3	0			1			0	
SAN	DIEGO STATE	3				79	183	.432	16	53	.302	35	54	.648	35	94	129	43.0	54	1	40	36	21	18	209	69.7
OPP	ONENTS	3				57	177	.322	14	77	.182	45	57	.789	34	76	110	36.7	57	2	26	33	10	17	173	57.7

 SCORE BY PERIODS:
 1st
 2nd
 Total

 SAN DIEGO STATE
 99
 110
 -209

 OPPONENTS
 77
 96
 173

TEAM GAME-BY-GAME

Opponent	Site/Date	FG-FGA	Pct	3P-3PA	Pct	FT-FTA	Pct	Off-Def	Tot	PF	AT	TO	ST	BS	1st-2nd	Pts
at (19/20) SDSU	H	28-52	.538	8-18	.444	16-23	.696	5-25	30	16	18	12	12	1	32-48	80
Cal State Fullerton	11/7	20-51	.392	4-22	.182	13-17	.765	8-23	31	20	6	18	6		25-32	57
at (19/20) SDSU	H	26-65	.400	4-14	.286	26-37	.703	14-25	39	19	15	10	16	4	36-46	82
Brigham Young	11/11	28-61	.459	9-26	.346	10-16	.625	10-27	37	26	10	20	5		40-35	75
(17/19) SDSU	A	26-51	.510	8-21	.381	14-18	.778	3-24	27	21	15	11	9	2	41-33	74
at Stanford	11/15	21-52	.404	4-18	.222	16-24	.667	12-20	32	19	10	17		4	30-32	62
(17/19) SDSU	N	31-61	.508	10-21	.476	16-20	.800	7-30	37	16	14	7	3	5	37-51	88
vs. Ohio State	11/21	28-66	.424	7-22	.318	14-15	.933	8-26	34	20	9	8	4	4	26-51	77
(17/19) SDSU	N	24-63	.381	3-19	.158	19-24	.792	11-19	30	20	4	13	11	1	33-37	70
vs. (14/12) Arizona	11/22	34-58	.586	9-20	.450	10-14	.714	9-32	41	22	16	19	6		37-50	87
(17/19) SDSU	N	27-63	.435	2-18	.111	18-23	.783	7-27	34	23	8	15	9	2	35-32-7	74
vs. (9/9) Arkansas	11/23	24-60	.400	3-17	.176	27-38	.711	10-30	40	20	8	16	9		26-41-11	78
at (24/24) SDSU	H	27-58	.466	6-21	.286	12-20	.600	10-24	34	15	16	14	9	3	32-40	72
UC Irvine	11/29	25-56	.446	7-17	.412	12-14	.857	7-24	31	19	13	16	7	1	30-39	69
at (24/24) SDSU	H	35-67	.522	19-37	.514	6-11	.545	15-26	41	4	26	12	5	4	59-36	95
Occidental	12/2	24-57	.421	7-21	.333	2-2	1.000	5-21	26	14	15	17	7	2	29-28	57
at (22/22) SDSU	H	22-53	.415	4-22	.182	12-13	.923	11-26	37	13	12	17	9	1	29-31	60
Troy	12/5	19-58	.328	9-28	.321	8-11	.727	13-19	32	16	10	17	7	2	33-22	55
(22/22) SDSU	N	23-56	.411	3-15	.200	12-18	.667	12-23	35	19	11	13	3	2	35-26	61
vs. Saint Mary's	12/10	24-49	.490	6-18	.333	14-20	.700	5-27	32	24	8	11	9	3	35-33	68
at (rv/rv) SDSU	H	31-61	.508	8-24	.333	18-25	.720	9-30	39	21	21	22	13	3	39-49	88
Kennesaw State	12/12	17-49	.347	8-23	.348	12-20	.600	6-22	28	25	12	21	9	2	25-29	54
at (rv/rv) SDSU	H	22-61	.361	10-24	.417	8-10	.800	13-34	47	13	12	15	9	7	35-27	62
UC San Diego	12/20	18-57	.316	5-28	.179	5-8	.625	6-25	31	14	4	16	12	2	16-30	46
at (rv/rv) SDSU	H	24-49	.490	11-23	.478	12-18	.667	9-21	30	13	10	14	8	5	36-35	71
Air Force	12/28	21-49	.429	8-22	.364	5-5	1.000	6-14	20	16	15	15	7	2	23-32	55
(rv/rv) SDSU	A	23-51	.451	11-21	.524	19-27	.704	14-25	39	16	8	22	8	4	44-32	76
at UNLV	12/31	22-60	.367	10-36	.278	13-15	.867	13-15	28	26	15	15		3	33-34	67
(rv/rv) SDSU at Wyoming	A 1/7	29-58 26-45	.500 .578	12-26 10-22	.462 .455	10-12 13-16	.833 .813	11-18 4-20	29 24	20 12	14 11	10 14	8	2 2	43-37 42-33	80 75
at (23/25) SDSU	H	25-50	.500	8-21	.381	16-20	.800	7-26	33	15	18	12	6	3	44-30	74
(rv/rv) Nevada	1/10	23-58	.397	5-25	.200	14-18	.778	8-21	29	18	9	8	9	1	27-38	65
at (23/25) SDSU	H	25-59	.424	6-24	.250	11-21	.524	8-27	35	20	14	12	6	3	28-39	67
(rv/rv) New Mexico	1/14	27-58	.466	6-18	.333	16-22	.727	7-29	36	15	5	12	8	1	38-38	76
(rv/rv) SDSU	A	29-64	.453	7-19	.368	17-25	.680	14-24	38	17	17	10	10	4	28-37-17	82
at Colorado State	1/18	26-57	.456	11-29	.379	13-15	.867	7-25	32	23	19	14	7	8	34-31-11	76
(rv/rv) SDSU at Air Force	A 1/21	22-57 24-52	.386 .462	4-15 8-26	.267 .308	22-23 4-10	.957 .400	15-30 4-21	45 25	17 19	6 14	8 6	1	4	39-31 24-36	70 60
at (rv/rv) SDSU	H	28-58	.483	12-22	.545	17-20	.850	13-20	33	10	18	9	6	1	42-43	85
Utah State	1/25	29-61	.475	11-33	.333	6-10	.600	12-18	30	17	16	10	5		27-48	75
at (rv/rv) SDSU	H	27-58	.466	5-16	.313	13-22	.591	11-23	34	17	12	3	3	3	33-39	72
San Jose State	1/28	17-49	.347	4-19	.211	13-18	.722	11-25	36	19	9	13	1	3	14-37	51

TEAM GAME-BY-GAME

Opponent	Site/Date	FG-FGA	Pct	3P-3PA	Pct	FT-FTA	Pct	Off-Def	Tot	PF	AT	TO	ST	BS	1st-2nd	Pts
(No. 22/rv) SDSU	A	21-48	.438	7-23	.304	17-19	.895	5-23	28	22	13	11	3	1	30-36	66
at (rv/) Nevada	1/31	25-50	.500	5-17	.294	20-23	.870	4-22	26	16	12	6	5	4	28-47	75
at (No. 22/rv) SDSU	H	26-51	.510	4-18	.222	16-23	.696	5-31	36	18	13	10	3	4	43-29	72
(rv/) Boise State	2/3	19-52	.365	2-18	.111	12-19	.632	7-21	28	21	8	12	4	2	21-31	52
(No. 25/23) SDSU	A	25-63	.397	5-17	.294	8-13	.615	15-27	42	21	11	13	6	4	44-19	63
at (rv/rv) Utah State	2/8	20-52	.385	5-19	.263	16-22	.727	10-24	34	15	12	10	7		28-33	61
at (No. 25/23) SDSU	H	31-60	.517	12-28	.429	8-12	.667	18-24	42	23	23	21	5	5	43-39	82
UNLV	2/11	22-54	.407	6-22	.273	21-26	.808	10-13	23	17	10	10	10	1	23-48	71
(No. 21/20) SDSU	A	16-49	.327	5-11	.455	8-16	.500	9-25	34	12	9	12	10	6	23-22	45
at Fresno State	2/15	17-55	.309	2-25	.080	7-7	1.000	12-26	38	14	8	14	5		25-18	43
at (No. 22/20) SDSU	H	26-54	.481	6-21	.286	19-23	.826	10-19	29	8	13	9	9	3	41-36	77
Colorado State	2/21	24-50	.480	3-14	.214	7-9	.778	8-18	26	18	9	16	5	1	26-32	58
(No. 22/20) SDSU	A	31-70	.443	9-22	.409	2-4	.500	14-27	41	18	17	12	6	5	27-46	73
at New Mexico	2/25	24-54	.444	7-15	.467	16-22	.727	6-24	30	13	13	10	5	1	37-34	71
(No. 18/19) SDSU	A	22-51	.431	7-19	.368	9-11	.818	8-16	24	14	8	12	9	4	30-30	60
at Boise State	2/28	23-52	.442	9-22	.409	11-14	.786	14-21	35	12	7	14	6	2	27-39	66
at (No. 18/19) SDSU	H	23-54	.426	8-17	.471	13-15	.867	13-27	40	13	15	9	6	9	34-33	67
Wyoming	3/4	18-53	.340	8-21	.381	6-9	.667	10-18	28	14	13	10	6		22-28	50
[1] (No. 20/20) SDSU	N	21-55	.382	5-19	.263	17-24	.708	14-28	42	13	12	13	5	9	27-37	64
vs. [8] Colorado State	3/9	22-57	.386	5-17	.294	12-14	.857	8-24	32	18	11	10	8	6	25-36	61
[1] (No. 20/20) SDSU vs. [5] San Jose State	N	22-54	.407	6-16	.375	14-19	.737	9-23	32	13	12	8	3	5	33-31	64
	3/10	19-55	.345	5-19	.263	6-10	.600	13-26	39	15	9	13	3	3	20-29	49
[1] (No. 20/20) SDSU	N	20-63	.317	2-19	.105	20-26	.769	15-30	45	13	8	8	4	4	28-34	62
vs. [3] Utah State	3/11	23-62	.371	4-24	.167	7-14	.500	11-29	40	21	13	9	4	4	29-28	57
[5] (No. 18/18) SDSU	N	24-56	.429	4-16	.250	11-18	.611	8-32	40	18	13	14	4	7	32-31	63
vs. [12] Charleston	3/16	18-56	.321	5-24	.208	16-19	.842	8-26	34	18	9	10	9	2	29-28	57
[5] (No. 18/18) SDSU	N	29-58	.500	6-20	.300	11-14	.786	10-31	41	18	17	10	5	6	39-36	75
vs. [13] Furman	3/18	16-50	.320	6-26	.231	14-18	.778	6-18	24	17	7	9	3	3	25-27	52
[5] (No. 18/18) SDSU	N	26-69	.377	6-17	.353	13-22	.591	17-31	48	19	10	12	9	8	28-43	71
vs. (1/2) [1] Alabama	3/24	23-71	.324	3-27	.111	15-20	.750	20-32	52	22	10	14	5	5	23-41	64

INDIVIDUAL GAME-BY-GAME (POINTS/REBOUNDS/ASSISTS)

	0 Keshad	2 Adam	3 Micah	4 Jared	5 Lamont	11 Demarshay	12 Darrion	13 Jaedon	14 Cade	20 Matt	21 Miles	24 Tyler	25 Elijah	31 Nathan	33 Aguek	42 Triston
Opponent	Johnson	Seiko	Parrish	Barnett	Butler	Johnson Jr.	Trammell	LeDee	Alger	Bradley	Byrd	Broughton		Mensah	Arop	Broughton
CAL STATE FULLERTON	4/3/2	6/1/1	5/0/2	0/1/1	11/3/6	0/0/0	18/2/1	11/4/3	3/0/0	8/4/2	2/0/0	0/0/0	0/0/0	10/6/0	2/1/0	0/0/0
BRIGHAM YOUNG	4/2/0	0/2/1	7/2/2	CD	5/2/4	CD	21/3/4	23/6/0	CD	6/4/2	CD	CD	CD	14/10/1	2/4/1	CD
at Stanford	11/2/0	8/3/1	9/2/0	CD	11/0/6	CD	6/3/6	14/4/0	CD	7/5/0	CD	DNT	CD	2/6/0	6/0/2	DNT
#vs. Ohio State	6/5/2	14/5/0	15/5/1	CD	15/2/3	CD	6/2/4	6/5/1	INJ	18/1/1	INJ	DNT	CD	2/5/0	5/4/2	DNT
#vs. Arizona	8/5/0	2/1/0	10/4/0	CD	4/0/1	CD	21/2/2	5/3/1	INJ	5/3/0	INJ	DNT	0/0/0	9/7/0	6/3/0	DNT
#vs. Arkansas	10/7/1	2/2/1	2/1/1	CD	9/2/0	CD	13/2/2	6/1/0	INJ	23/7/1	INJ	DNT	CD	2/4/1	7/3/1	DNT
UC IRVINE	10/4/1	6/0/1	9/5/0	CD	6/4/4	CD	7/1/5	0/3/0	INJ	14/6/2	INJ	INJ	CD	18/6/0	2/3/0	INJ
OCCIDENTAL	6/5/1	20/1/1	14/2/0	3/2/0	9/4/3	8/3/1	INJ	7/5/2	3/2/0	9/4/8	8/1/6	INJ	4/8/3	4/2/1	INJ	INJ
TROY	0/2/0	3/2/0	0/2/0	CD	5/2/3	CD	14/4/4	4/2/0	CD	19/4/2	CD	CD	0/1/0	7/9/2	8/5/1	CD
^vs. Saint Mary's	12/4/0	0/1/0	4/1/0	CD	11/3/2	CD	7/2/4	4/8/1	CD	13/5/0	CD	DNT	CD	4/4/0	6/3/4	DNT
KENNESAW STATE	7/6/2	INJ	19/2/0	0/0/2	9/1/3	0/1/0	14/4/4	14/7/2	0/0/0	4/2/4	7/0/0	0/1/0	6/3/3	6/9/0	2/0/1	INJ
UC SAN DIEGO	9/5/0	6/2/0	5/6/0	CD	5/3/3	CD	18/5/4	2/12/3	CD	5/6/1	0/1/0	CD	2/0/1	6/3/0	4/1/0	CD
*AIR FORCE	9/5/1	9/4/0	6/1/0	CD	6/2/2	CD	6/0/5	6/6/0	CD	27/3/1	INJ	CD	0/1/0	2/7/0	0/1/1	CD
*at UNLV	0/1/0	4/0/0	4/5/1	CD	9/0/0	CD	21/6/5	0/4/0	CD	23/4/1	CD	DNT	0/0/0	3/11/1	12/5/0	DNT
*at Wyoming	7/2/0	6/2/3	5/4/1	CD	23/2/2	CD	4/0/3	8/9/0	DNT	18/2/3	CD	DNT	Œ	7/3/2	2/1/0	DNT
*NEVADA	11/3/2	5/1/1	3/4/1	INJ	15/2/4	DND	6/1/4	9/6/1	CD	17/10/2	CD	INJ	CD	8/5/2	0/0/1	CD
*NEW MEXICO	10/7/1	13/3/1	9/4/0	INJ	9/1/4	CD	4/1/0	0/3/2	CD	14/4/5	CD	Œ	0/2/1	8/5/0	INJ	CD CD
*at Colorado State	5/7/0	3/0/0	15/5/0	CD	19/2/2	CD	11/3/6	4/6/2	CD	14/4/7	CD	DNT	CD	6/6/0	5/3/0	DNT
*at Air Force	13/10/0	DNT	7/2/2	CD	11/3/0	CD	12/2/2	6/7/1	CD	13/7/1	INJ	DNT	CD	4/6/0	4/8/0	DNT
*UTAH STATE	11/10/0	21/3/1	9/2/1	CD	8/2/4	CD	7/3/4	9/3/2	CD	4/1/3	CD	Œ	Œ	10/4/0	2/2/2	CD
*SAN JOSE STATE	16/8/0	3/0/0	2/4/1	0/0/0	8/3/5	CD	7/3/2	9/4/0	0/0/0	14/0/2	CD	0/0/0	0/0/0	8/8/0	5/1/2	0/0/0
*at Nevada	4/4/0	6/1/1	6/3/0	CD	3/2/5	CD	10/1/4	8/5/1	CD	16/3/2	CD	DNT	CD	4/4/0	9/2/0	DNT
*BOISE STATE	10/5/0	9/0/1	4/5/0	0/0/0	7/3/5	0/1/0	4/2/7	9/4/0	0/0/0	3/0/0	CD	0/0/0	2/1/0	17/6/0	7/4/0	CD CD
*at Utah State	6/4/1	0/0/1	12/6/0	CD	4/2/5	CD	5/1/1	14/10/1	CD	18/6/1	CD	DNT	Œ	0/3/1	4/5/0	DNT
*UNLV	14/4/2	18/2/1	9/4/1	CD	7/7/7	CD	0/1/6	6/3/1	CD	17/4/2	CD	Œ	0/0/0	11/11/0	0/1/3	CD
*at Fresno State	7/10/0	0/0/1	6/3/0	CD	2/2/1	CD	4/1/2	6/5/0	CD	10/3/3	CD	DNT	0/0/0	8/8/2	2/2/0	DNT
*COLORADO STATE	1/6/1	0/2/0	12/2/1	0/0/0	11/3/5	0/0/0	11/2/5	14/6/0	CD	13/2/1	CD	0/0/0	0/1/0	6/3/0	4/2/0	0/0/0
*at New Mexico	9/10/0	2/2/1	7/1/2	CD	10/4/2	CD	18/2/3	4/0/0	CD	11/5/7	CD	DNT	CD	6/6/1	6/6/1	DNT
*at Boise State	4/2/0	3/1/0	11/3/1	CD	3/4/1	CD	7/0/2	8/2/0	CD	16/6/1	CD	DNT	CD	2/3/1	6/1/1	DNT
*WYOMING	4/6/0	14/1/2	6/6/2	0/0/0	0/3/6	0/0/0	3/2/2	21/8/1	0/0/0	11/1/1	CD	0/0/0	CD	4/3/1	4/5/0	0/0/0
+vs. [8] Colorado State (MWC-QF)	8/8/1	7/1/1	6/4/1	CD	16/5/1	CD	0/5/2	10/8/3	CD	13/2/2	CD	DNT	CD	4/4/0	0/2/1	DNT
+vs. [5] San Jose State (MWC-SF)	15/4/1	1/0/2	9/7/0	0/0/0	7/3/4	0/0/0	15/1/2	2/0/1	0/0/0	8/5/1	CD	DNT	0/0/0	3/8/2	4/3/0	DNT
+vs. [3] Utah State (MWC-CH)	4/3/0	7/2/0	5/4/1	CD	4/4/3	CD	4/1/1	13/10/1	CD	16/2/0	CD	DNT	CD	1/8/1	8/8/1	DNT
&vs. [12] Charleston (NCAA-1R)	8/2/0	1/0/1	7/5/0	CD	7/2/5	CD	5/4/1	8/10/1	CD	17/7/4	CD	DNT	CD	2/4/0	8/3/1	DNT
&vs. [13] Furman (NCAA-2R)	7/3/2	2/1/0	16/6/0	3/0/0	12/6/6	0/0/0	13/2/2	2/4/2	0/0/0	10/3/2	CD	DNT	0/0/0	6/9/1	4/3/2	DNT
&vs. [1] Alabama (NCAA-S16)	8/6/0	7/1/1	9/8/3	CD	4/4/4	CD	21/5/0	12/6/0	CD	6/1/0	CD	DNT	CD	4/8/1	0/3/1	DNT

Red indicates players started. CD — Did Not Play-Coach's Decision. DND - Did Not Dress. DNT - Did Not Travel. INJ — Did Not Play-Injured. SUSP - Suspension. Caps denotes home game. # - Lahaina Civic Center (Lahaina, Maui). ^ - Footprint Center, (Phoenix, Ariz.).
* - Mountain West Game. + - Mountain West Men's Basketball Championship (Thomas & Mack Center; Las Vegas, Nevada). & - NCAA First and Second Round (Amway Center; Orlando, Fla.). \$ - NCAA Sweet 16 and Elite Eight (KFC Yum! Center; Louisville, Ky.)

STARTING LINEUPS

F	F	G	G	G	W-L
Johnson	Mensah	Bradley	Butler	Trammell	27-6
Johnson	Mensah	Bradley	Butler	Parrish	1-0
Johnson	LeDee	Bradley	Butler	Trammell	1-0
Johnson	Mensah	Arop	Bradley	Seiko	1-0

Record As SDSU Starter	Season	Career*
Aguek Arop	1-0	6-2
Matt Bradley	30-6	53-15
Lamont Butler	29-6	49-13
Keshad Johnson	30-6	53-15
Jaedon LeDee	1-0	1-0
Nathan Mensah	29-6	100-27
Micah Parrish	1-0	1-0
Adam Seiko	1-0	10-5
Darrion Trammell	28-6	28-6

^{* -} Aztec career

INDIVIDUAL SUPERLATIVES

Category	San Diego State	Opponent
Points Scored	27, Matt Bradley vs. Air Force* (12-28-22)	29, Jaelen House, New Mexico* (1-14-23)
Field Goals	9 - three times, last: Darrion Trammell vs. 1/2 Alabama (3-24-23)	10, Jaelen House, New Mexico* (1-14-23)
Field Goals Attempted	20, Matt Bradley vs. Arkansas (11-23-22)	21, Jaelen House, New Mexico* (1-14-23)
Highest FG Percentage (min. 5 made)	1.000, two times, last: 5-5, Keshad Johnson vs. Boise State* (2-3-23)	.857 (6-7), Dan Akin, Utah State* (1-25-23)
Highest FG Percentage (min. 10 made)		.476 (10-21), Jaelen House, New Mexico* (1-14-23)
3-Point Field Goals Made	7, Adam Seiko vs. Utah State* (1-25-23)	5 - three times, last: Max Rice, Boise State* (2-28-23)
3-Point Field Goals Attempted	11, Lamont Butler at Wyoming* (1-7-23)	10 - three times, last: Elijah Harkless, UNLV*, (12-31-22)
3-Point Field Goal Percentage (min. 4 made)	.857 (6-7), two times, last: Matt Bradley vs. Air Force* (12-28-22)	1.000 (5-5), Courtney Ramey, Arizona (11-22-22)
3-Point Field Goal Percentage (min. 5 made)	.857 (6-7), two times, last: Matt Bradley vs. Air Force* (12-28-22)	1.000 (5-5), Courtney Ramey, Arizona (11-22-22)
Free Throws	10, Jaedon LeDee vs. Kennesaw State (12-12-22)	11, Elijah Harkless, UNLV* (2-11-23)
Free Throws Attempted	12, Nathan Mensah vs. Boise State* (2-3-23)	13, Elijah Harkless, UNLV* (2-11-23)
Free Throw Percentage (min. 7 made)	1.000 (7-7), Micah Parrish at Air Force* (1-21-23)	1.000 (7-7), Will Baker, Nevada* (1-31-23)
Free Throw Percentage (min. 10 made)	.909 (10-11), Jaedon LeDee vs. Kennesaw State (12-12-22)	
Offensive Rebounds	7, Keshad Johnson vs. UNLV* (2-11-23)	6, Mark Sears, 1/2 Alabama (3-24-23)
Defensive Rebounds	9, Keshad Johnson at Fresno State* (2-15-23)	12, Morris Udeze, New Mexico* (1-14-23)
Total Rebounds	12, Jaedon LeDee, vs. UC San Diego (12-20-22)	15, Morris Udeze, New Mexico* (1-14-23)
Assists	8, Matt Bradley vs. Occidental (12-2-22)	11, Isaiah Stevens, Colorado State* (1-18-23)
Blocked Shots	5, Nathan Mensah vs. 1/2 Alabama (3-24-23)	4, James Moors, Colorado State* (1-18-23)
Steals	6, Lamont Butler vs. Brigham Young (11-11-22)	5 - two times, last: Bryce Pope & Jace Roquemore, UC San Diego (12-20-22)
Minutes Played	36:12, Lamont Butler at Utah State* (2-8-23)	44:12, Isaiah Stevens, Colorado State* (1-18-23)

^{* -} Mountain West game

TEAM SUPERLATIVES

SDSU High	SDSU Low	Category	Opponent High	Opponent Low
95, vs. Occidental (12-2-22)	45, at Fresno State* (2-15-23)	Points Scored	87, Arizona (11-22-22)	43, Fresno State* (2-15-23)
35, vs. Occidental (12-2-22)	16, at Fresno State* (2-15-23)	Field Goals	34, Arizona (11-22-22)	16, Furman (3-18-23)
70. at New Mexico* (2-25-23)	48. at Nevada* (1-31-23)	Field Goals Attempted	71. No. 1/2 Alabama (3-24-23)	45, Wyoming* (1-7-23)
.538, vs. Cal State Fullerton (11-7-22)	.317, vs. Utah State (3-11-23)	FG Percentage	.586, Arizona (11-22-22)	.309, Fresno State* (2-15-23)
19, vs. Occidental (12-2-22)	2 - 2x, last: vs. Utah State (3-11-23)	3-Point Field Goals Made	11 - two times, last: Utah State* (1-25-23)	
				2, Fresno State* (2-15-23)
37, vs. Occidental (12-2-22)	7 0 0:	3-Point Field Goals Attempted	36, UNLV* (12-31-22)	15, New Mexico* (2-25-23)
.545, vs. Utah State* (1-25-23)		3-Point Field Goal Percentage	.455, Wyoming* (1-7-23)	.080, Fresno State* (2-15-23)
26, vs. Brigham Young (11-11-22)	2, at New Mexico* (2-25-23)	Free Throws Made	27, Arkansas (11-23-22)	2, Occidental (12-2-22)
37, vs. Brigham Young (11-11-22)	4, at New Mexico* (2-25-23)	Free Throws Attempted	38, Arkansas (11-23-22)	2, Occidental (12-2-22)
.957, at Air Force* (1-21-23)	.500 - two times, last at New Mexico* (2-25-2	·	1.000 - three times, last: Fresno State* (2-15-23)	
18, vs. UNLV* (2-11-23)	3, at Stanford (11-15-22)	Offensive Rebounds	20, No. 1/2 Alabama (3-24-23)	4 - two times, last: Air Force* (1-21-23)
34, vs. UC San Diego (12-20-22)	18, at Wyoming* (1-7-23)	Defensive Rebounds	32 - two times, last: No. 1/2 Alabama (3-24-23)	13, vs. UNLV* (2-11-23)
48, vs. No. 1/2 Alabama (3-24-23)	27, at Stanford (11-15-22)	Total Rebounds	52, No. 1/2 Alabama (3-24-23)	20 - two times, last: Wyoming* (1-7-23)
23 - two times, last: vs. UNLV* (2-11-23)	4, vs. Occidental (12-2-22)	Fouls	26 - two times, last: UNLV* (12-31-22)	12 - two times, last: Boise State* (2-28-23)
2, vs. Arkansas (11-23-22)	0 - 22 times, last: vs. Charleston (3-16-23) Fouled Out	2 - two times, last: vs. Utah State (3-11-23)	0 - 17 times, last: vs. Colorado State* (3-9-23)
26, vs. Occidental (12-2-22)	4, vs. Arizona (11-22-22)	Assists	19, Colorado State* (1-18-23)	4, UC San Diego (12-20-22)
22, at UNLV* (12-31-22)	3, vs. San Jose State* (1-28-23)	Turnovers	21, Kennesaw State (12-12-22)	6 - two times, last: Nevada* (1-31-23)
9, 2 times, last: vs. Colorado State* (3-9-23)	1 - five times, last: at Nevada* (1-31-23)	Blocked Shots	8, Colorado State* (1-18-23)	1 - five times, last: New Mexico* (2-25-23)
16, vs. Brigham Young (11-11-22)	1 at Air Force* (1-21-23)	Steals	12, UC San Diego (12-20-22)	1, vs. San Jose State* (1-28-23)
	•		,	,
59 (1st), vs. Occidental (12-2-22)	22 (2nd), at Fresno State* (2-15-23)	Points/Half	51 (2nd), Ohio State (11-21-22)	14 (1st), San Jose State* (1-28-23)
.654 (2nd), vs. Cal State Fullerton (11-7-22)	.286 (2nd), at UNLV* (12-31-22)	FG Percentage/Half	.677 (2nd), Arizona (11-22-22)	.207 (2nd), Troy (12-5-22)
5 vs. Colorado State* (2-21-23)	1 - four times, last: vs. Charleston (3-16-23)	Double-Figure Scorers	5 - two times, last: Colorado State (1-19-23)	1 - four times, last: Boise State* (2-3-23)
+20, at Air Force* (1-21-23)	-11, vs. Arizona (11-22-22)	Rebound Margin	-11, vs. Arizona (11-22-22)	-20, at Air Force* (1-21-23)
+30, vs. Occidental (12-2-22)	-10 - two times, last: at New Mexico* (2-25-	23)Halftime Scoring Margin	+10 - two times, last: New Mexico* (2-25-23)	-30, Occidental (12-2-22)

^{* -} Mountain West game

BIGGEST LEADS/TIME IN LEAD/SPECIALTY STATISTICS

				SDSU Big	Opp Big			SDSU in	Opp in		Po	int	Off	TOs	2nd	Ch.	Ве	ench
Date	Opponent	SDSU	J Result	Lead	Lead	Ties	LC	Lead	Lead	Tied	SD	Орр	SD	Орр	SD	Орр	SD	Орр
Nov. 7	CAL STATE FULLERTON	W	80-57	28	0	0	0	! 39:47	0:00	0:13	32	24	22	12	7	9	29	17
Nov. 11	BRIGHAM YOUNG	W	82-75	9	10	5	8	5:46	30:54	3:20	36	34	17	9	19	14	32	13
Nov. 15	at Stanford	W	74-62	17	0	0	0	! 39:35	0:00	0:25	26	34	21	7	0	11	37	32
Nov. 21	#vs. Ohio State	W	88-77	16	5	0	1	32:37	5:07	2:16	28	26	9	8	9	9	41	27
Nov. 22	#vs. Arizona	L	70-87	2	21	1	2	0:15	38:59	0:46	28	36	23	14	13	10	23	12
Nov. 23	#vs. Arkansas	ot-L	74-78	13	4	5	10	33:47	8:52	2:21	34	32	16	16	4	11	17	33
Nov. 29	UC IRVINE	W	72-69	9	4	3	8	29:08	8:27	2:25	32	30	9	16	5	8	17	16
Dec. 2	OCCIDENTAL	W	95-57	43	2	1	3	! 36:05	2:22	1:33	30	24	15	10	19	2	53	21
Dec. 5	TROY	W	60-55	8	8	6	4	15:50	18:47	5:23	30	16	14	7	15	5	15	34
Dec. 10	^vs. Saint Mary's	L	61-68	4	9	11	9	7:37	25:04	7:19	36	28	11	14	13	2	14	7
Dec. 12	KENNESAW STATE	W	88-54	40	3	2	6	! 35:03	4:14	0:43	40	16	19	17	14	2	48	22
Dec. 20	UC SAN DIEGO	W	62-46	26	0	0	0	! 38:18	0:00	1:42	18	16	17	10	8	10	23	8
Dec. 28	*AIR FORCE	W	71-55	19	0	1	0	! 38:57	0:00	1:03	20	22	26	8	17	7	21	26
Dec. 31	*at UNLV	W	76-67	14	7	2	5	! 31:10	7:03	1:47	18	20	16	18	12	17	20	8
Jan. 7	*at Wyoming	W	80-75	8	3	17	9	27:35	7:20	5:05	28	28	20	16	6	8	21	17
Jan. 10	*NEVADA	W	74-65	22	0	0	0	! 39:35	0:00	0:25	26	24	14	14	13	17	17	24
Jan. 14	*NEW MEXICO	L	67-76	2	13	5	3	1:26	35:17	3:17	28	34	8	14	8	2	22	5
Jan. 18	*at Colorado State	ot-W	82-76	7	9	6	7	13:27	29:03	2:30	28	28	20	10	6	9	27	15
Jan. 21	*at Air Force	W	70-60	18	5	1	2	! 29:06	9:44	1:10	32	30	10	4	18	0	17	14
Jan. 25	*UTAH STATE	W	85-75	20	1	0	2	! 38:48	1:00	0:12	28	34	14	17	17	12	45	17
Jan. 28	*SAN JOSE STATE	W	72-51	27	2	2	2	! 36:50	1:25	1:45	32	24	16	2	14	8	19	19
Jan. 31	*at Nevada	L	66-75	7	9	12	16	10:04	23:31	6:25	20	26	8	13	6	7	29	1
Feb. 3	*BOISE STATE	W	72-52	25	4	2	2	! 34:32	2:15	3:13	32	32	15	11	11	2	31	16
Feb. 8	*at Utah State	W	63-61	16	5	0	1	! 32:17	6:29	1:14	30	26	13	17	12	11	30	9
Feb. 11	*UNLV	W	82-71	23	0	0	0	! 39:42	0:00	0:18	30	30	10	21	22	11	33	23
Feb. 15	*at Fresno State	W	45-43	7	5	5	12	28:13	7:24	4:23	22	24	8	11	5	8	14	10
Feb. 21	*COLORADO STATE	W	77-58	25	2	1	3	! 37:16	1:11	1:33	30	34	15	11	9	8	35	19
Feb. 25	*at New Mexico	W	73-71	6	13	3	16	13:48	22:59	3:13	22	26	12	9	11	5	19	15
Feb. 28	*at Boise State	L	60-66	9	6	4	6	33:12	4:23	2:25	18	28	14	16	5	17	28	5
March 4	*WYOMING	W	67-50	23	0	0	0	! 39:13	0:00	0:47	26	18	7	8	17	11	30	6
March 9	[8] +vs. Colorado State (MWC-QF) W	64-61	5	8	9	11	15:58	18:30	5:32	30	30	1	14	17	10	23	5
March 10	[5] +vs. San Jose State (MWC-SF)		64-49	20	1	1	4	! 37:23	2:20	0:17	26	28	8	3	9	11	16	22
	[3] +vs. Utah State (MWC-CH.)		62-57	8	11	4	4	17:10	20:08	2:42	28	34	8	12	14	12	33	16
	[12] &vs. Charleston (NCAA-1R)		63-57	9	7	4	4	! 21:30	15:27	3:03	38	26	8	16	12	6	24	8
	[13] &vs. Furman (NCAA-2R)	W	75-52	26	4	3	5	! 32:17	4:52	2:51	40	16	11	5	18	5	27	11
	[1] #vs. Alabama (NCAA-S16)	W	71-64	9	9	8	9	20:11	14:44	5:05	28	40	15	15	18	20	28	16
2	[,	,	-	•								. •		0	

Caps denotes home game. ! - Game in which San Diego State never trailed in the second half. Red - Game in which San Diego State never trailed. D - Game what was played during the day (tip prior to 5 p.m. local time). # - Maui Jim Maui Invitational (Lahaina Civic Center; Lahaina, Maui). ^ - Jerry Colangelo Classic (Footprint Center; Phoenix, Ariz.). * — Mountain West Game. + - Mountain West Men's Basketball Championship (Thomas & Mack Center; Las Vegas, Nevada). & - NCAA First & Second Round (Amway Center; Orlando, Fla.). # - NCAA Sweet 16 & Elite Eight (KFC Yum! Center; Louisville, Ky.).

LARGEST LEADS/DEFICITS

LEADS AND DEFICITS	SEASON	MOUNTAIN WEST GAME	
SDSU Biggest Halftime Lead	30, vs. Occidental (12-2-22)	22, vs. Boise State* (2-3-23)	
SDSU Biggest Halftime Lead Lost	9, vs. Arkansas (11-23-22)	3, at Boise State* (2-28-23)	
SDSU Biggest Halftime Lead Lost in a Loss	9, vs. Arkansas (11-23-22)	3, at Boise State* (2-28-23)	
SDSU Biggest Halftime Deficit	10 - two times, last: at New Mexico* (2-25-23)	10 - two times, last: at New Mexico* (2-25-23)	
SDSU Biggest Halftime Deficit Overcome	10 - two times, last: at New Mexico* (2-25-23)	10 - two times, last: at New Mexico* (2-25-23)	
SDSU Biggest Halftime Deficit Overcome for Victory	10, at New Mexico* (2-25-23)	10, at New Mexico* (2-25-23)	
SDSU Biggest Lead	43, vs. Occidental (12-2-22)	27, vs. San Jose State* (1-28-23)	
SDSU Biggest Lead Lost	13, vs. Arkansas (11-23-22)	9, at Boise State* (2-28-23)	
SDSU Biggest Lead Lost in a Loss	13, vs. Arkansas (11-23-22)	9, at Boise State* (2-28-23)	
SDSU Biggest Deficit	21 vs. Arizona (11-22-22)	13 - two times, last: at New Mexico* (2-25-23)	
SDSU Biggest Deficit Overcome	16 vs. Arizona (11-22-22)	11, vs. New Mexico* (1-14-23)	
SDSU Biggest Deficit Overcome in a Victory	13, at New Mexico* (2-25-23)	13 - two times, last: at New Mexico* (2-25-23)	

MISCELLANEOUS STATISTICS

	SDSU Team L	eader		Games With					- Double-Doubles	
SEASON	Points	Rebounds	Assists	10+ Pts	20+Pts	30+Pts	10+Rebs	10+Ast	Point/Reb.	Point/Ast.
Cade Alger										
Aguek Arop			1							
Jared Barnett										
Matt Bradley	15	4	7	25	3		1		1	
Triston Broughton										
Tyler Broughton										
Lamont Butler	3		16	12	1					
Miles Byrd										
Demarshay Johnson Jr.										
Keshad Johnson	3	11		12			3		2	
Cam Lawin										
Jaedon LeDee	4	11	1	10	2		4		2	
Nathan Mensah	2	16	1	6			3		2	
Micah Parrish	2	2	1	9						
Elijah Saunders		1								
Adam Seiko	3	1	1	6	2					
Darrion Trammell	6		19	16	4					

CAREER	SDSU Team	Leader		Games With					Double-Doubles-	
CAREER	Points	Rebounds	Assists	10+ Pts	20+Pts	30+Pts	10+Rebs	10+Ast	Point/Reb.	Point/Ast.
Cade Alger										
Aguek Arop		4	4	4						
Jared Barnett										
Matt Bradley	34	19	20	122	38	1	5		5	
Triston Broughton										
Tyler Broughton										
Lamont Butler	5		20	24	1					
Miles Byrd										
Demarshay Johnson Jr.										
Keshad Johnson	4	21	3	24			7		4	
Cam Lawin										
Jaedon LeDee	4	11	1	18	3		4		2	
Nathan Mensah	8	52	2	33			18		8	
Micah Parrish	2	2	1	42	3		5		4	
Elijah Saunders		1								
Adam Seiko	4	2	2	15	2					
Darrion Trammell	6		19	65	25	5		1		1

SEASON BESTS

DUNKS	Season	Gm. High
Keshad Johnson	38	3
Nathan Mensah	22	3 3 2 3
Jaedon LeDee	17	2
Aguek Arop	10	3
Lamont Butler		- 1
Micah Parrish	3	2
Elijah Saunders	3	1 2 2 2
Demarshay Johnson Jr	2	2
Miles Byrd	2	1
Matt Bradley	2	į
TOTAL '	103	7
TOP SCORING PERFORMANCES Matt Bradley vs. Air Force* (12-28-22) Adam Seiko vs. Utah State* (1-25-23) Lamont Butler at Wyoming* (1-7-23) Matt Bradley at UNUY* (12-31-22) Joedon LeDee vs. Brigham Young (11-11-22) Darrion Trammel vs. Alabama (3-24-23) Joedon LeDee vs. Wyoming* (3-4-23) Joerion Trammell at UNUY* (12-31-22) Darrion Trammell vs. Airzona (11-22-22) Darrion Trammell vs. Airzona (11-22-22) Darrion Trammell vs. Brigham Young (11-11-22) Adam Seiko vs. Occidental (12-2-22)		23 23 23 23 23 21 21 21 21 21 21
TOP REBOUNDING PERFORMANCES Jaedon LeDee vs. UC San Diego (12-20-22) Nathan Mensah vs. UNLV* (2-11-23) Nathan Mensah at UNLV* (12-31-22) Jaedon Ladee vs. College of Charleston (3-16-23) Jaedon LeDee vs. Utah State (3-11-23) Keshad Johndon at New Mexico* (2-25-23) Keshad Johnson at Fresno State* (2-15-23)		I U

Keshad Johnson vs. Utah State* (1-25-23)
Keshad Johnson at Air Force* (1-21-23)
Matt Bradley vs. Nevada* (1-10-23)
Matt Bradley vs. Nevada* (1-10-23) 10 Nathan Mensah vs. Brigham Young (11-11-22) 10
Haman monsun vs. Drigham roong (11 11 22)
TOP ASSISTS PERFORMANCES
Matt Bradley vs. Occidental (12-2-22)
Matt Bradley at New Mexico* (2-25-23)7
Igmont Butler vs. IINIV* (2-11-23)
Lamont Butler vs. UNLV* (2-11-23) 7 Darrion Trammell vs. Boise State* (2-3-23) 7
Matt Bradley at Colorado State* (1-18-23)
Lamont Butler vs. Furman (3-18-23)
Lamont Butler vs. Wyoming* (3-4-23)
Darrion Trammell vs. UNLV* (2-11-23)
Darrion Trammell at Colorado State* (1-18-23)
Miles Ryrd vs. Occidental (12-2-22)
Miles Byrd vs. Occidental (12-2-22)
Darrion Trammell at Stanford (11-15-22)
Lamont Butler vs. Cal State Fullerton (11-7-22)
Edition Done vs. Cal State Foliciton (11-7-22)
TOP 3-POINT FG PERFORMANCES
Adam Seiko vs. Utah State* (1-25-23)
Adam Seiko vs. UNLV* (2-11-23)
Matt Bradley vs. Air Force* (12-28-22)
Adam Seiko vs. Occidental (12-2-22)
Lamont Butler at Wyoming* (1-7-23)5
Matt Bradley at UNLV* (12-31-22)
Adam Seiko vs. Wyoming* (3-4-23)
Adam Seiko'vs. Wyoming* (3-4-23)
Darrion Trammell at UNLV* (12-31-22)
Darrion Trammell vs. UC San Diego (12-20-22)
Matt Bradley vs. Ohio State (11-21-22)
Darrion Trammell vs. Cal State Fullerton (11-7-22)

.. 10

Jaedon LeDee at Utah State* (2-8-23)

TOP STEALS PERFORMANCES	
Lamont Butler vs. Brigham Young (11-11-22) Lamont Butler vs. Kennesaw State (12-12-22)	6
Lamont Butler vs. Kennesaw State (12-12-22)	4
Darrion Trammell at Stantord (11-15-22)	4
Nathan Mensah vs. Briaham Young (11-11-22)	4
Lamont Rutler vs. Cal State Fullerton (11-7-22)	4
Lamont Butler vs. Colorado State* (2-21-23)	3
Lamont Rutler vs. Alahama (3-24-23)	3
Lamont Butler vs. Alabama (3-24-23) Matt Bradley at Fresno State* (2-15-23)	ว
Darrion Trammel at Freeno State* (2-15-23)	ວັ
Matt Rradley at 11th State* (2-13-23)	ວັ
Darrion Trammel at Fresno State* (2-15-23) Matt Bradley at Utah State* (2-8-23) Micah Parrish at Colorado State* (1-18-23)	ວ
Darrion Trammell at Colorado State* (1-18-23)	ວ
Kachad Johnson vs. Nevada* (1-10-23)	3
Keshad Johnson vs. Nevada* (1-10-23) Darrion Trammell at UNLV* (12-31-22)	ວັ
Darrion Trammell vs. IIC San Diago (12-20-22)	ວ
Darrion Trammell vs. UC San Diego (12-20-22) Lamont Bytler vs. UC Irvine (11-29-22)	ວ
Matt Readley vs. Arkaneas (11-23-22)	ວິ
Matt Bradley vs. Arkansas (11-23-22)	q
Darrion Trammell vs. Arizona (11-22-22)	ວັ
Aquel Aron at Stanford (11-15-22)	ວ
Aguek Arop at Stanford (11-15-22) Micah Parrish vs. Brigham Young (11-11-22)	ວ
Darrion Trammell vs. Cal State Fullerton (11-7-22)	ວ
Duffion fruitifien vs. Car state foliciton (11-7-22)	J
GAMES MISSED	
Miles Byrd	6
Cade Alger	
Tyler Broughton	ر
Jared Barnett	ວ
Triston Broughton	ວ
Aguek Arop	ວ
Adam Seiko	Z
Nemarchay Johnson Ir	<u>/</u>

Demarshay Johnson Jr.
Darrion Trammell* - conference tournament game. red - career high

SEASON/CAREER HIGHS

#0 • KESHAD JOHNSON

	Season	Career
Points	16 vs. San Jose State*, 1-28-23	16 vs. San Jose State*, 1-28-23
Rebounds	10 - 4x; last: at New Mexico*, 2-25-23	13 vs. San Jose State*, 2-8-21
Assists	2 - 6x; last: vs. Furman, 3-18-23	4 vs. UC San Diego, 12-22-21
Steals	3 vs. Nevada*, 1-10-23	3 - 3x; last: vs. Nevada*, 1-10-23
Blocked Shots	2 - 2x; last vs. San Jose State, 3-10-23	3 - 2x; last: at Nevada*, 3-5-22
Minutes	35:16 vs. Arkansas, 11-23-22	42:06 vs. Fresno State*, 3-3-22
10+ Scoring Games	12 times (9-3)	24 times (21-3)
10+ Rebounding Games	3 times (3-0)	7 times (7-0)
Double-Doubles	2 times (2-0)	4 times (4-0)

#2 • ADAM SEIKO

	Season	Career
Points	25 vs. Utah State* (1-26-23)	25 vs. Utah State* (1-26-23)
Rebounds	5 vs. Ohio State, 11-21-22	7 at UNLV*, 1-1-22
Assists	3 at Wyoming* (1-7-23)	5 - 2x; last: vs. San Jose State*, 2-8-21
Steals	2 - 2x; last vs. Wyoming* (3-4-23)	3 vs. Jackson State, 11-27-18
Blocked Shots		1 at New Mexico*, 2-5-19
Minutes	28:52 at Wyoming* (1-7-23)	38:06 at UNLV*, 1-1-22
20+ Scoring Games	2 times (2-0)	2 times (2-0)
10+ Scoring Games	6 times (5-1)	15 times (13-2)

#3 • MICAH PARRISH

	Season	Career
Points	19 vs. Kennesaw State, 12-12-22	20 - 3x; last Wright State#, 3-3-22
Rebounds	8 vs. Alabama, 3-24-23	12 - 3x; last: at West Virginia#, 11-9-21
Assists	3 vs. Alabama, 3-24-23	4 - 5x; last: at Robert Morris#, 2-11-22
Steals	3 - 2x; last: at Colorado State*, 1-18-23	4 - 7x; last: vs. IUPUI#, 3-1-22
Blocked Shots	2 - 3x; last: vs. Colorado State, 3-9-23	2 - 7x; last: vs. Colorado State, 3-9-23
Minutes	29:45 at Colorado State*, 1-18-23	48:09 at Milwaukee#, 2-20-21
20+ Scoring Games		3 times (1-2)
10+ Scoring Games	9 times (7-2)	42 times (24-18)
10+ Rebounding Games		5 times (0-5)
Double-Doubles		4 times (0-4)

#4 • JARED BARNETT

	Season	Career
Points	3 - 2x; last vs. Furman (3-18-23)	3 - 2x; last vs. Furman (3-18-23)
Rebounds	2 vs. Occidental, 12-2-22	2 vs. Occidental, 12-2-22
Assists	2 vs. Kennesaw State, 12-12-22	vs. Kennesaw State, 12-12-22
Steals	1 vs. Occidental, 12-2-22	1 - 6x; last: vs. Occidental, 12-2-22
Blocked Shots	·	
Minutes	11:13 vs. Occidental, 12-2-22	11:13 vs. Occidental, 12-2-22

#5 • LAMONT BUTLER

	Season	Career
Points	23 at Wyoming* (1-7-23)	23 at Wyoming* (1-7-23)
Rebounds	7 vs. UNLV* (2-11-23)	7 vs. UNLV* (2-11-23)
Assists	7 vs. UNLV* (2-11-23)	7 vs. UNLV* (2-11-23)
Steals	6 vs. Brigham Young, 11-11-22	6 vs. Brigham Young, 11-11-22
Blocked Shots	1 - 3x; last: vs. Alabama, 3-24-23	1 - 8x; last: vs. Alabama, 3-24-23
Minutes	36:12 at Utah State* (2-8-23)	36:12 at Utah State* (2-8-23)
20+ Scoring Games	1 time (1-0)	1 time (1-0)
10+ Scoring Games	13 times (12-1)	25 times (21-4)

#11 • DEMARSHAY JOHNSON JR.

	Season	Career
Points	8 vs. Occidental, 12-2-22	8 vs. Occidental, 12-2-22
Rebounds	3 vs. Occidental, 12-2-22	3 vs. Occidental, 12-2-22
Assists	1 vs. Occidental, 12-2-22	1 vs. Occidental, 12-2-22
Steals		
Blocked Shots	1 vs. Occidental, 12-2-22	1 vs. Occidental, 12-2-22
Minutes	13:54 vs. Occidental, 12-2-22	13:54 vs. Occidental, 12-2-22
10+ Scoring Games	· ·	·

#12 • DARRION TRAMMELL

	Season	Career
Points	21 - 4x; last: vs. Alabama, 3-24-23	39 vs. Abilene Christian+, 3-11-22
Rebounds	6 at UNLV*, 12-31-22	8 vs. Utah Valley+, 1-12-22
Assists	7 vs. Boise State*, 2-3-23	13 vs. Portland+, 12-30-20
Steals	4 at Stanford, 11-15-22	6 - 3x; last: at Stanford, 11-15-22
Blocked Shots	2 vs. UNLV* (2-11-23)	2 - 2x; last vs. UNLV* (2-11-23)
Minutes	35:46 vs. Troy (12-5-22)	41 at Cal Baptist+, 1-17-22
20+ Scoring Games	4 times (3-1)	26 times (15-11)
10+ Scoring Games	16 times (13-3)	65 times (45-20)
10+ Assist Games		1 time (1-0)
Double-Doubles		1 time (1-0)

#13 • JAEDON LeDEE

	Season	Career
Points	23 vs. Brigham Young, 11-11-22	23 vs. Brigham Young, 11-11-22
Rebounds	12 vs. UC San Diego, 12-20-22	12 vs. UC San Diego, 12-20-22
Assists	3 - 4x; last: vs. Colorado State, 3-9-23	3 - 4x; last: vs. Colorado State, 3-9-23
Steals	3 vs. Arizona, 11-22-22	3 - 2x; last: vs. Arizona, 11-22-22
Blocked Shots	3 vs. Colorado State, 3-9-23	4 vs. Purdue Fort Wayne@, 11-11-18
Minutes	28:35 vs. Brigham Young, 11-11-22	24 vs. UC Irvine&, 11-21-19
20+ Scoring Games	1 time (1-0)	2 times (1-1)
10+ Scoring Games	10 times (10-0)	18 times (14-4)
10+ Rebounding Games	4 times (4-0)	4 times (4-0)

#14 • CADE ALGER

	Season	Career
Points	3 - 2x; last: vs. Occidental, 12-2-22	6 vs. Wyoming, 1-30-21
Rebounds	2 vs. Occidental, 12-2-22	2 - 2x; last: vs. Occidental, 12-2-22
Assists		
Steals		1 - 2x; last: vs. Long Beach State, 11-30-21
Blocked Shots		1 vs. UNLV, 1-24-22
Minutes	5:08 vs. Occidental, 12-2-22	5:08 vs. Occidental, 12-2-22
10+ Scoring Games	<u>.</u>	

#20 • MATT BRADLEY

	Season	Career
Points	27 vs. Air Force*, 12-28-22	30 at Wyoming*, (2-28-22)
Rebounds	10 vs. Nevada*, 1-10-23	10 - 5x; last: vs. Nevada*, 1-10-23
Assists	8 vs. Occidental, 12-2-22	8 vs. Occidental, 12-2-22
Steals	3 - 4x; last: at Fresno State*, 2-15-23	4 vs. Colorado~, 3-13-19
Blocked Shots	2 vs. UC San Diego, 12-20-22	2 - 3x; last: vs. UC San Diego, 12-20-22
Minutes	35:29 - 2x; last: at UNLV*, 12-31-22	42 vs. Washington~, 1-11-20
20+ Scoring Games	3 times (2-1)	38 times (21-17)
10+ Scoring Games	25 times (20-5)	122 times (65-57)
10+ Rebounding Games	1 time (1-0)	5 times (3-2)
Double-Doubles	1 times (1-0)	5 times (3-2)

#21 • MILES BYRD

	Season	Career
Points	8 vs. Occidental, 12-2-22	8 vs. Occidental, 12-2-22
Rebounds	1 - 2x; last: vs. UC San Diego, 12-20-22	1 - 2x; last: vs. UC San Diego, 12-20-22
Assists	6 vs. Occidental, 12-2-22	6 vs. Occidental, 12-2-22
Steals	1 - 2x; last: vs. Kennesaw St., 12-12-22	1 - 2x; last: vs. Kennesaw St., 12-12-2
Blocked Shots		
Minutes	19:35 vs. Occidental, 12-2-22	19:35 vs. Occidental, 12-2-22
10+ Scoring Games		

#25 • ELIJAH SAUNDERS

	Season	Career
Points	6 vs. Kennesaw State, 12-12-22	6 vs. Kennesaw State, 12-12-22
Rebounds	8 vs. Occidental, 12-2-22	8 vs. Occidental, 12-2-22
Assists	3 - 2x; last: vs. Kennesaw St., 12-12-22	3 - 2x; last: vs. Kennesaw St., 12-12-22
Steals		
Blocked Shots	1 vs. Occidental, 12-2-22	1 vs. Occidental, 12-2-22
Minutes	24:58 vs. Occidental, 12-2-22	24:58 vs. Occidental, 12-2-22
10+ Scoring Games		

^{* -} Mountain West game; ^ - Mountain West Tournament game; ~ - at California; # - at Oakland; @ - at Ohio State; + - at Seattle U; & - at TCU

SEASON/CAREER HIGHS

#31 • NATHAN MENSAH

	Season	Career
Points	18 vs. UC Irvine, 11-29-22	19 vs. UC San Diego, 12-22-21
Rebounds	11 - 2x; last vs. UNLV* (2-11-23)	15 at Arizona State, 12-10-20
Assists	2 - 4x; last: at Fresno State* (2-15-23)	4 vs. San Jose State*, 3-2-19
Steals	4 vs. Brigham Young, 11-11-22	5 vs. New Mexico*, 1-31-22
Blocked Shots	5 vs. Alabama, 3-24-23	6 vs. Saint Mary's, 12-22-20
Minutes	30:38 vs. Troy (12-5-22)	34:12 vs. Utah State*, 2-15-22
10+ Scoring Games	6 times (6-0)	34 times (29-5)
10+ Rebounding Games	3 times (3-0)	18 times (16-2)
Double-Doubles	2 time (2-0)	8 times (7-1)

#33 • AGUEK AROP

	Season	Career
Points	12 at UNLV*, 12-31-22	14, at Air Force*, 1-22-21
Rebounds	8 vs. Utah State, 3-11-23	8 - 4x; last: vs. Utah State, 3-11-23
Assists	4 vs. Saint Mary's, 12-10-22 2	4 vs. Saint Mary's, 12-10-22
Steals	3 at Stanford, 11-15-22	4 - 2x; last:: at UNLV*, 1-1-22
Blocked Shots	3 vs. Wyoming*, 3-4-23	3 - 10x; last: vs. Wyoming*, 3-4-23
Minutes	28:09 vs. Arkansas, 11-23-22	30:34 vs. Creighton, 3-17-22
10+ Scoring Games	1 time (1-0)	6 times (5-1)

^{* -} Mountain West game; ^ - Mountain West Tournament game

LARGEST SAN DIEGO STATE RUNS (runs of at least 10-0)

					SDSU First	Opponent	SDSU	SDSU	SDSU	0	0	0	San Diego State
Date	Opponent	Run	H Ti	me Elapsed	Scored	Scored	FGM-A	3FG-A	FTM-A	Opp. FGM-A	Opp. 3FG-A	Opp. FTM-A	Points By:
Nov. 7	CAL STATE FULLERTON	13-0	2nd	3:43	18:44	15:01	5-8	2-3	1-2	0-3	0-3	0-0	Butler 5, Johnson 3, Trammell 3, Bradley 2
Nov. 11	BRIGHAM YOUNG	12-0	1st	2:46	14:32	11:46	3-6	1-3	5-5	0-2	0-0	0-0	Parrish 5, LeDee 4, Trammell 3
Nov. 15	at Stanford	10-0	1st	1:56	14:22	12:26	3-3	3-3	1-1	0-5	0-0	0-0	Parrish 4, Johnson 3, Butler 3
Nov. 23	#vs. Arkansas	11-0	1st	5:03	9:47	5:44	3-5	0-1	5-7	0-6	0-3	0-0	Bradley 4, LeDee 4, Butler 3
Dec. 2	OCCIDENTAL	13-0	1st/2nd	3:35	0:59/1st	17:19/2nd	5-8	3-3	0-0	0-5	0-1	0-0	Bradley 6, Byrd 3, Johnson 2, Mensah 2
Dec. 5	TROY	11-0	2nd	6:14	10:24	4:10	4-8	2-3	1-1	0-9	0-1	0-0	Butler 3, Seiko 3, Arop 2, Bradley 2,
													Trammell 1
Dec. 12	KENNESAW STATE	11-0	1st	3:30	11:03	7:33	4-9	1-7	2-2	0-5	0-2	0-0	Butler 5, Bradley 2, Johnson 2, Mensah 2
		10-0	2nd	2:36	14:16	11:40	2-2	0-0	6-6	0-4	0-2	0-0	LeDee 8, Trammell 2
Dec. 20	UC SAN DIEGO	11-0	1st	4:23	18:18	13:55	5-7	1-2	0-0	0-4	0-2	0-0	Johnson 4, Buter 3, Bradley 2, Trammell 2
Dec. 28	*AIR FORCE	13-0	1st	4:05	18:23	14:18	5-7	2-4	1-1	0-4	0-1	0-0	Johnson 5, Bradley 3, Trammell 2,
													Mensah 2
Jan. 10	*NEVADA	10-0	1st	3:27	19:35	16:08	4-7	2-4	0-0	0-4	0-2	0-0	Johnson 5, Butler 3, Mensah 2
Jan. 25	*UTAH STATE	18-0	1 st	6:00	12:47	6:47	6-10	4-5	2-2	0-8	0-8	0-0	Seiko 12, Butler 2, LeDee 2, Mensah 2
Jan. 28	*SAN JOSE STATE	11-0	1st/2nd	6:05	4:15/1st	18:10/2nd	5-7	0-2	1-4	0-7	0-0	0-2	Johnson 6, Bradley 2, Mensah 2, Arop 1
		13-0	2nd	4:21	5:06	0:45	3-4	3-3	4-4	0-5	0-3	0-1	Butler 3, LeDee 3, Seiko 3, Arop 2,
													Johnson 2
Feb. 3	*BOISE STATE	14-0	1st	3:39	9:26	5:47	5-7	2-4	2-2	0-4	0-0	0-0	Mensah 6, Seiko 6, Johnson 2
Feb. 8	*at Utah State	12-0	1 st	3:05	12:47	9:42	4-7	2-3	2-2	0-3	0-2	0-0	Parrish 3, Trammell 3, Arop 2, Bradley 2,
													LeDee 2
Feb. 11	*UNLV	14-0	1st	3:22	12:07	8:45	5-5	2-2	2-3	0-3	0-2	0-0	Mensah 3, Parrish 3, Seiko 3, Bradley 2,
													Butler 2, Johnson 1
March 4	*WYOMING	10-0	1st	7:10	13:46	6:36	4-15	3-5	0-0	0-9	0-3	0-0	Parrish 3, Trammell 3, Arop 2, LeDee 2
March 16	&vs. College of Charleston	11-0	1st	3:07	5:39	2:32	4-7	1-1	2-2	0-1	0-0	0-0	LeDee 4, Butler 3, Arop 2, Bradley 2
March 18	&vs. Furman	15-0	1st	5:40	9:27	3:47	7-12	1-2	0-0	0-5	0-3	0-0	Parrish 11, Arop 2, Mensah 2
March 24	Svs. Alabama	12-0	2nd	4:11	11:24	7:13	4-7	3-3	1-2	0-5	0-2	0-0	Trammell 8, Seiko 3, Mensah 1

Caps denotes home game. D - Game what was played during the day. # - Maui Jim Maui Invitational (Lahaina, Maui). @ - Jerry Colangelo Classic (Phoenix, Ariz.). * — Mountain West Game. + - Mountain West Men's Basketball Championship (Thomas & Mack Center; Las Vegas, Nevada). & - NCAA First & Second Round (Amway Center; Orlando, Fla.). S - NCAA Sweet 16 and Elite 18 (KFC Yum! Center; Louisville, Ky.).

MISCELLANEOUS STATISTICS

San Diego State's Record When...

Section 15-1 27-10 Was 1 5050 18-2 in in 17-0 55-5 in in 16-2 if out 6-5 in in lear 17 10 margane; 16-years between 18-2 in 18-2 in 17-2 10 margane; 16-years between 19-2 in 18-2 in 18-2 10 margane; 16-years between 19-2 in 18-2 10 margane; 16-years between 19-2 in 18-2 10 margane; 16-years 10 margane; 19-2	1	022-23	Dutcher	SDSU	
The Renard 73 27 30 No. 6 Acres Leve van 60 februard 19 may 51 mill of 16 and 69 genes or short of 16 and 13 mort genes van no. AP top 25 terms. Renard 73 27 30 No. 6 Acres Leve van 60 februard 19 genes van short of 16 control 19 mort of 16 mill of 16 control 19 mort of 16 mill of 17 mill of 16 mill of 16 mill of 16 mill of 17 mill of 16 mill of 17 mill of 16 mill of 16 mill of 18 m		Season	Era	Streak	Note
Storing Fire 7.2 17.2 Who for \$ Antes, below well of the less \$90 games are neared unite \$16.50 Me. In the 10 games and \$2.50 Storing Fire 7.2 (a) 19.27 Who for \$1.00 Committee \$1.00 Committ					
Second First 12-12 103-22 Wim 11 SSSI is 728-55 in in lest 274 game in which it has some first 1.cml leave vs. Referent [1-14-23]	· .				
Opposed Service First 10-4 46-74 William 2 500 Mar 5 12 m in the Cor and 11-27 m in the 11-27 m in the 12-27 m in	Neonai	7-3	27-13	WUII O	Aziets nave won do or me nos 70 guines un neuriur sires (ou-sof), won nee or nos 10 meenings winn ar rop 25 reunis
LineSing at Helf	Scoring First	21-2	103-22	Won 11	SDSU is 220-56 in its last 276 games in which it has scored first. Last loss: vs. New Mexico (1-14-23)
Tablege 1481 6-2 1927 Word 4 5590 8-24-38 in less 126 Errors broad and 49 67 of are the dust of "10-11 include 1481" 6-1 3 Juni 1 5590 8-8 8 is in list of 2590 8-8 8 is in	Opponent Scores First	10-4	46-24	Won 3	
Intel at Helifa					
Leading with 5:00 Lelf Tailing with 5:00 Lelf Tailing with 5:00 Lelf Tailing with 5:00 Lelf 1					
Table 1995 1997	fied at Half	0-1	1-3	Lost 1	SDSU is 8-6 in last 14 games that have been tied at half
Finding with S00 Left	Loading with 5:00 Loft	26.2	124 10	Won 7	Wan 290 of lot 404: 144 game win stook company v. Raira (2.27.14): last loss hafers 144 game win stook: at WW (1.9.10): 27 game stook company v. Craighten (2.17.2)
The self-should 0.1 3.4 Lot 3 500 to 6.7 in lat 12 contings 1.5 2.5 Wen 2.5					SDSU is 17-75 in its last 92: Last wins: at Colorado State (1-19-23), at Woming (17-23), vs. UC Irvine (11-29-22), vs. Brigham Young (11-122), vs. Fresno State (34-422)
Separate 1-1 3-2 West 559 lis 24-44 in its lead 28 in Cl, Lead loss: xs. Advances (11-22-22); West Intelligent Company of the Compa					, , , , , , , , , , , , , , , , , , ,
SSSUE Combined Server To 19-13 10-11 19-14 19-15					SDSU is 24-4 in its last 28 in OT, Last loss: vs. Arkansas (11-23-22); Won last nine OT home games
SSSUE Contrabusomed 64 34-34 Wes SSSUE 24-19 in its list of 24 and 74-64 in its list of 24 months 24-21 10 months 24-22 24-22 10 months 24-22 24-2	energia di La				
SSSU Service From 19-3 101-19 Wen 3 101-19 Wen 4 101-19 Wen 5 101-19 Wen 5 101-19 Wen 1 We					
Open Committed Fewer 10's 10's 28-23 Wor 7 S05U to 99's 73 in its last 15's games when committing more throwers; called view. 5 fewer 10's 10's 10's 10's 10's 10's 10's 10's					
SSSU Mont 2					
Digs. Marce FT Altempts 8-5 48-33 Won 2 SSSU is 91.44 in its lead 155 games in this category. Leat wice. vs. Furmon (3-18-22)					
SSUS Shorts Setter finan Opp. 23-1 124-8 Won 20 SSUS is 42.2 in local 44; 94-4 in local 100; 126-8 in local 134; 286-18 in local 304 with higher FG pct. Local locars. vs. Arkanoscs (11-23-22)					
Spite Spit	opp. more i i Anempio	0.5	10 00	11011 2	Joseph De 71 Of hints to 175 gaines in this cangery. Los min. 15. Territori (of 10 20)
2595 Shorts StWee Better 10-0 53-1 Won 4 70-game win streek snapped of Californion (12-8-18), How van 95 stroight a thome when 65 pct. >= 50.0 pct. (lost loss: UNIV.1-26-02)	SDSU Shoots Better than Opp.	23-1	124-8	Won 20	
SDUS Johns 150% or Better 10-0 53-1 Wen 41 70-game with streek snapped or Californian (12.8-18). How even 95 stronglar to home when 65 pct. >= 50.0 pct. (lost loss; UNIV. 1-26-02)					
SSSU Shoots 40% or Less					70-game win streak snapped at California (12-8-18). Have won 96 straight at home when FG pct. >= 50.0 pct. (last loss: UNLY, 1-26-02)
Opp. Shoots 50% or Bether 1.2 3.13 Lost of 1 Last win: of Wyoming (1.7-23) Opp. Shoots 50% or Betheren 40-50% 1.23 49.24 Lost of 1 Last biss: of Boins State (2.28-23) Lost win: or flew Macine (2.25-23) Opp. Shoots 55% or Loss 1.7.1 97.9 Won 16 SSDU is 73-6 in last 79; 306-39 in last 345 times the opponent has shad 40 pct, or less; Lost loss: vs. Arkanosc (11-23-22) Opp. Shoots 55% or Loss 1.00 46-2 Won 11 SSDU is 77-15 in its last 92 and 225-47 in this cotepary since the beginning of the 2010-11 season SSDU Bench Dutscores Opp. 25-5 98-23 Won 6 SSDU is 77-15 in its last 92 and 225-47 in this cotepary since the beginning of the 2010-11 season SSDU Scores Less Thom 60 1-0 3-16 Won 1 SSDU is 26-44 in its lost 70 games when scoring less thom 60 points; Lost wins: of freeno State (27.15/23), series of State (27.					
Dip Shoots Edwern 40-50% 12-3 49-24 Lot of 1 Lot lost or Role's Direct (2-28-23) Lot wire or Hew Review (2-28-23)	SDSU Shoots 40% or Less	7-1	27-22	Won 7	SDSU is 165-31 when shooting 38.9 pct. or better (since Jan. 31, 2015); SDSU is 124-8 since Feb. 22, 2012, at home, when shooting at least 38.9 pct.
Dip Shoots Edwern 40-50% 12-3 49-24 Lot of 1 Lot lost or Role's Direct (2-28-23) Lot wire or Hew Review (2-28-23)	0 Cl : F0% B ::	1.0	0.10		1.1.18
Opp. Shoots 40% or Less 17-1 97-9 Won 16 SDSU for 24 sin lest 37-9 30-8 yil lest 37-9 sin lest 34-5 times the opponent has shot 40 μr. or less; Lest loss: xxx Arbansos (11-23-22) Opp. Shoots 35% or Less 10-0 46-2 Won 11 Hod won 55 stroight until vx. Bolies State (1-22-22); Prior lest loss in the category was at CSU (2-25-17); SDSU 39-1 in lest 40 gms. at Viejes dating back to 17 SDSU Bench Dutxcores SDSU 4-1 47-22 Won 6 SDSU is 77-15 in its lest 92 and 225-47 in this category since the beginning of the 2010-11 season SDSU Scores Less Than 60 1-0 3-16 Won 1 SDSU is 26-44 in its lest 70 gomes when scoring less than 60 points; Lest wints: of Fresane State (27.15/23), vx. Fresno State (3-10-22) - snapped 9-game losing SDSU Scores At Least 60 & Less Than 70 8-4 42.20 Won 5 SDSU is 69-43 in its lest 141 games. Least loss, cat Bolies 22-33; 71-4 since Morch 15, 2019 with home SDSU Scores Sea					
Dop. Shoots 35% or Less 10-0 46-2 Won 11 Hod won 35 straight until vs. Boice State (1-22-22); Prior lost loss in the category was at CSU (2-25-17); 505U 39-1 in lost 40 gms. at Viejes duting book to 12 SDSU Bench Outscores ODDU 41 47-22 Won 4 SDSU is 103-56 in this category since the beginning of the 2010-11 season. SDSU Scores Less Than 6 1-1 3-16 Won 1 SDSU is 77-15 in its lost 92 and 225-47 in this category since the beginning of the 2010-11 season. SDSU Scores Less Than 6 1-1 3-16 Won 1 SDSU is 26-44 in its lost 70 gmens when scoring lest than 6 Less Than 70 8-4 42-20 Won 5 SDSU is 69-44 in its lost 70 gmens when scoring lest than 6 Less Than 70 8-4 42-20 Won 5 SDSU is 59-84 in its lost 140 gmens. Lost loss: cat Boice Soft the (2-28-23); 71-4 since Morch 15, 2019 or home SDSU Scores Between 70-79 12-2 55-7 Won 11 SDSU is 57-7 in lost 64, 144-15 in its lost 140 gmens. Lost loss: cat Boice Soft the (2-28-23); 71-4 since Morch 15, 2019 or home SDSU Scores Between 80-89 8-0 34-3 Won 27 SDSU is 55-5 in its lost 50 gmens when scoring between 80-89 points SDSU Scores Between 90-99 1-0 1-10 Won 27 The Artec hove won 27 straight gmens when reaching triple digits. SDSU is 4-0 in games where it has scored 100+ points since the 1999-2000 season. Dop. Scores Between 90-99 1-0 14-0 Won 29 The Artec hove won 27 straight gmens when reaching triple digits. SDSU is 4-0 in games where it has scored 100+ points since the 1999-2000 season. Dop. Scores Between 90-99 1-0 41-5 Won 15 SDSU is 20-1 in lost 21; 66-4 in lost 73 in this category (losses: at UNI 127-14; vs. Wyo., 214-15; Little Rock, 11-21-15; vs. Boice 1-22-22) Dop. Scores Between 90-99 1-0 41-5 Won 10 SDSU is 8-10-in lost 21; 69-4 in lost 73 in this category (losses: at UNI 127-14; vs. Wyo., 214-15; Little Rock, 11-22-22) Dop. Scores Between 90-99 1-0 41-5 Won 10 SDSU is 8-10-in lost 21; 69-4 in lost 73 in this category (losses: at UNI 127-14; vs. Wyo., 214-15; Little Rock, 11-22-22) Dop. Scores Between 90-99 1-0 3 Iss 13 SDSU sore 14 lost 72 gmens when allo					
SDSU Server Duty SDSU Server Subsect S					
Opp. Bench Outscores SDSU	Орр. 3110013 0370 01 2033	100	10 2	WOILLI	Tidd fiol 25 straight of min 15. Sold State (1.2.2.2.), Flori field for significant of the Calcigory flow of 1.30 (2.2.2.17), 500-00 7 1 m field for significant field for 12.10 15 (0.0.0)
Opp. Bench Outscores SDSU	SDSU Bench Outscores Opp.	25-5	98-23	Won 6	SDSU is 77-15 in its last 92 and 225-47 in this cateaory since the beginning of the 2010-11 season: Aztecs are 193-43 in last 236 agmes
SDSU Scores Between 70-79 12-2 55-7 Won 11 SDSU is 98-8.4 in its lost 141 games. Lost loss: or 8 poise Starte (2-28-23); 71-4 since March 15, 2019 at home SDSU Scores Between 80-89 8-0 34-3 Won 27 SDSU is 59-57 in its lost 64, 144-15 in its lost 159 when scoring 70-79, 31-game win streak snapped vs. Arizona (11-22-22); 53-3 at home in lost 56 SDSU is 57-7 in last 64, 144-15 in its lost 159 when scoring 70-79, 31-game win streak snapped vs. Arizona (11-22-22); 53-3 at home in lost 56 SDSU is 52-55 in its lost 64 games when scoring points SDSU Scores Between 90-99 1-0 14-0 Won 29 The Aztecs have won 29 stroight games and are 39-2 since 1999-2000 when scoring 90-points SDSU Scores 100+ 1-0 Won 27 The Aztecs have won 29 stroight games when reaching triple digits. SDSU is 4-0 in games where it has scored 100+ points since the 1999-2000 season.	Opp. Bench Outscores SDSU	4-1	47-22	Won 4	SDSU is 103-56 in this category since the beginning of the 2010-11 season
SDSU Scores Between 70-79 12-2 55-7 Won 11 SDSU is 98-8.4 in its lost 141 games. Lost loss: or 8 poise Starte (2-28-23); 71-4 since March 15, 2019 at home SDSU Scores Between 80-89 8-0 34-3 Won 27 SDSU is 59-57 in its lost 64, 144-15 in its lost 159 when scoring 70-79, 31-game win streak snapped vs. Arizona (11-22-22); 53-3 at home in lost 56 SDSU is 57-7 in last 64, 144-15 in its lost 159 when scoring 70-79, 31-game win streak snapped vs. Arizona (11-22-22); 53-3 at home in lost 56 SDSU is 52-55 in its lost 64 games when scoring points SDSU Scores Between 90-99 1-0 14-0 Won 29 The Aztecs have won 29 stroight games and are 39-2 since 1999-2000 when scoring 90-points SDSU Scores 100+ 1-0 Won 27 The Aztecs have won 29 stroight games when reaching triple digits. SDSU is 4-0 in games where it has scored 100+ points since the 1999-2000 season.					
SDSU Scores Between 70-79 12-2 55.7 Won 11 SDSU is 5.75 in lact 64, 144-15 in its last 159 when scoring 70-79; 31-game win streak snapped vs. Arizona (11-22-22); 53-3 at home in last 56					SDSU is 26-44 in its last 70 games when scoring less than 60 points; Last wins: at Fresno State (2/15/23), vs. Fresno State (3-10-22) - snapped 9-game losing streak
SDSU Scores Between 90-99					
SDSU Scores Between 90-99					
SDSU Scores 100+ 1-0 Won 27 The Aztecs have won 27 straight games when reaching triple digits. SDSU is 4-0 in games where it has scored 100+ points since the 1999-2000 season.					
Opp. Scores Less Than 50 3-0 16-1 Won 5 SDSU is 20-1 in lost 21; 69-4 in lost 73 in this category (losses: at UW, 12-7-14; vs. Wyo., 3-14-15; Little Rock, 11-21-15; vs. Boise 1-22-22) Opp. Scores Less Than 60 15-0 81-7 Won 15 SDSU is 10-4 the lost 144 home games when holding the opponent to 60 points or less (last loss: vs. Boise State, 1-22-22) Opp. Scores Between 50-59 10-0 61-5 Won 10 SDSU is 61-5 in its lost 66 games and 101-13 in lost 114 games in this category Opp. Scores Between 60-69 8-2 44-10 Won 2 SDSU is 39-36 in its lost 75 games when allowing between 70-79 points Opp. Scores Between 80-89 0-1 1-11 Lost 5 SDSU is 39-36 in its lost 75 games when allowing between 70-79 points Opp. Scores Between 90-99 0-3 Lost 3 SDSU smapped a 24-game losing streak in the category by winning at TCU (3-3-12) Opp. Scores Between 90-99 0-3 Lost 3 SDSU sing 34-12 in lost 46 and 91-60 in its lost 151 in the black uniforms; Lost worn at home: vs. Air Force (2-12-22) Wearing Black 8-3 48-29 Won 1 SDSU is 34-12 in lost 46 and 91-60 in its lost 151 in the black uniforms; Lost worn at home: vs. Air Force (2-12-22) Wearing Ref 2-0 Won 3 Aztecs are 17-5 in their lost 22 when		1-0			
Opp. Scores Less Than 60 15-0 81-7 Won 15 SDSU is 90-7 in its last 97 games in the category; Last loss: vs. Boise State (3-12-22) Opp. Scores Between 50-59 10-0 61-5 Won 10 SDSU is 140-4 the last 144 home games when holding the opponent to 60 points or less (last loss: vs. Boise State, 1-22-22) Opp. Scores Between 60-69 8-2 44-10 Won 2 SDSU is 61-5 in its last 36 games and 101-13 in last 114 games in this category. Opp. Scores Between 70-79 7-3 23-15 Won 1 SDSU is 3-16 since the beginning of the 2010-11 season in this category. Opp. Scores Between 80-89 0-1 1-11 Lost 5 SDSU is 3-16 since the beginning of the 2010-11 season in this category. Opp. Scores Between 90-99 0-3 Lost 3 SDSU snapped a 24-game losing streak in the category by winning at TCU (3-3-12) Opp. Scores 100+ Lost 9 The Aztecs are 0-3 in this category since the 1999-2000 season. Wearing Black 8-3 48-29 Won 1 SDSU is 34-12 in lost 46 and 91-60 in its last 151 in the black uniforms; Lost worn at home: vs. Air Force (2-12-22) Wearing Alternate Black (Red Writing) 5-1 19-5 Won 1 Worn for first time of season at Colorado St. (1-18-23; Lone loss at Boise St. (2-28-23)	7030 3coles 100+		1-0	WUII Z7	ine Aziets nute won 27 shuigin guines when reaching hiple dights. The Aziets nute won 27 shuigin guines when the transfer of the Aziets nute won 27 shuigin guines when the transfer of the Aziets nute won 27 shuigin guines when the transfer of the Aziets nute won 27 shuigin guines when the transfer of the Aziets nute won 27 shuigin guines when 27 shuig
Opp. Scores Less Than 60 15-0 81-7 Won 15 SDSU is 90-7 in its last 97 games in the category; Last loss: vs. Boise State (3-12-22) Opp. Scores Between 50-59 10-0 61-5 Won 10 SDSU is 61-5 in its last 46 games when holding the opponent to 60 points or less (last loss: vs. Boise State, 1-22-22) Opp. Scores Between 60-69 8-2 44-10 Won 2 SDSU is 61-5 in its last 31 games; 99-32 in the category since the start of 2010-11. Opp. Scores Between 70-79 7-3 23-15 Won 1 SDSU is 39-36 in its last 75 games when allowing between 70-79 points Opp. Scores Between 80-89 0-1 1-11 Lost 5 SDSU is 33-16 since the beginning of the 2010-11 season in this category. Opp. Scores Between 90-99 0-3 Lost 3 SDSU snapped a 24-game losing streak in the category by winning at 1TCU (3-3-12) Opp. Scores 100+ Lost 9 The Aztecs are 0-3 in this category ince the 1999-2000 season. Wearing Black 8-3 48-29 Won 1 SDSU is 34-12 in lost 46 and 91-60 in its last 151 in the black uniforms; Lost worn at home: vs. Air Force (2-12-22) Wearing Alternate Black (Red Writing) 5-1 19-5 Won 1 Worn for first time of season at Colorado St. (1-18-23; Lone loss at Boise St. (2-28-23) <	Opp. Scores Less Than 50	3-0	16-1	Won 5	SDSU is 20-1 in last 21; 69-4 in last 73 in this category (losses: at UW, 12-7-14; vs. Wyo., 3-14-15; Little Rock, 11-21-15; vs. Boise 1-22-22)
Opp. Scores Between 50-59 10-0 61-5 Won 10 SDSU is 61-5 in its last 66 games and 101-13 in last 114 games in this category Opp. Scores Between 60-69 8-2 44-10 Won 2 SDSU is 37-4 in last 31 games; 99-32 in the category since the start of 2010-11. Opp. Scores Between 80-89 0-1 1-11 Lost 5 SDSU is 31-6 since the beginning of the 2010-11 season in this category. Opp. Scores Between 90-99 0-3 Lost 3 SDSU snapped a 24-game losing streak in the category by winning at TCU (3-3-12) Opp. Scores 100+ Lost 9 The Aztecs are 0-3 in this category since the 1999-2000 season. Wearing Black 8-3 48-29 Won 1 SDSU is 34-12 in last 46 and 91-60 in its last 151 in the black uniforms; Last worn at home: vs. Air Force (2-12-22) Wearing Red 2-0 Won 3 Aztecs are 17-5 in their last 22 when wearing red since the start of 2010-11; Last worn: vs. Nevada (1-18-20) Wearing White 21-2 93-16 Won 11 63-7 in last 70; Last worn on the road at Stanford (11-15-22); Last neutral: vs. Utah State (3-11-23); 15-game win streak ended vs. Utah State (3-7-20) Wearing Retro White 3-1 Won 2 Wore vs. USD and vs. No. 2/3 Kansas in 2015-16; vs. Alabama State, Wyoming, Air Force in 2016-17; vs. Georgia and California, USU, CSU in 2017-18 <td></td> <td>15-0</td> <td>81-7</td> <td>Won 15</td> <td>SDSU is 90-7 in its last 97 games in the category; Last loss: vs. Boise State (3-12-22)</td>		15-0	81-7	Won 15	SDSU is 90-7 in its last 97 games in the category; Last loss: vs. Boise State (3-12-22)
Opp. Scores Between 60-69 8-2 44-10 Won 2 SDSU is 27-4 in last 31 games; 99-32 in the category since the start of 2010-11. Opp. Scores Between 70-79 7-3 23-15 Won 1 SDSU is 39-36 in its last 75 games when allowing between 70-79 points Opp. Scores Between 80-89 0-1 1-11 Lost 5 SDSU is 31-65 since the beginning of the 2010-11 season in this category. Opp. Scores Between 90-99 0-3 Lost 3 SDSU snapped a 24-game losing streak in the category by winning at TCU (3-3-12) Opp. Scores 100+ Lost 9 The Aztecs are 0-3 in this category; since the 1999-2000 season. Wearing Black 8-3 48-29 Won 1 SDSU is 34-12 in last 46 and 91-60 in its last 151 in the black uniforms; Last worn at home: vs. Air Force (2-12-22) Wearing Alternate Black (Red Writing) 5-1 19-5 Won 1 Worn for first time of season at Colorado St. (1-18-23; Lone loss at Boise St. (2-28-23) Wearing Red 2-0 Won 3 Aztecs are 17-5 in their last 22 when wearing red since the start of 2010-11; Last worn: vs. Nevada (1-18-20) Wearing White 21-2 93-16 Won 11 63-7 in last 70; Last worn on the road at Stanford (11-15-22); Last neutral: vs. Utah State (3-11-23); 15-game win streak ended vs. Utah State (3-7-20)					SDSU is 140-4 the last 144 home games when holding the opponent to 60 points or less (last loss: vs. Boise State, 1-22-22)
Opp. Scores Between 70-79 7-3 23-15 Won 1 SDSU is 39-36 in its last 75 games when allowing between 70-79 points Opp. Scores Between 80-89 O-1 1-11 Lost 5 SDSU is 3-16 since the beginning of the 2010-11 season in this category. Opp. Scores Between 90-99 O-3 Lost 3 SDSU snapped a 24-game losing streak in the category by winning at TCU (3-3-12) Opp. Scores 100+ Lost 9 The Aztecs are 0-3 in this category since the 1999-2000 season. Wearing Black 8-3 48-29 Won 1 SDSU is 34-12 in last 46 and 91-60 in its last 151 in the black uniforms; Last worn at home: vs. Air Force (2-12-22) Wearing Red Wearing Alternate Black (Red Writing) 5-1 19-5 Won 1 Worn for first time of season at Colorado St. (1-18-23; Lone loss at Boise St. (2-28-23) Wearing Wearing White 21-2 93-16 Won 11 63-7 in last 70; Last worn on the road at Stanford (11-15-22); Last neutral: vs. Utah State (3-11-23); 15-game win streak ended vs. Utah State (3-7-20) Wearing Retro White Wearing Retro White Shorts 7-0 Won 7 Debuted vs. Colorado State (1-4-21) Wearing Camouflage Lost 1 SDSU lost to No. 9/9 Syracuse (11-11-12) Wearing Pewter Gray Won 2 Uniforms mode its debut vs. USD (12-15-12); Also worn against UNLV (1-16-13), FS (2-9-13), BSU (3-13-13) World Vs. McNeese (11-17-17), vs. Jackson St. (11-27-18) vs. Tennessee State (11-25-19), vs. UC Irvine (11-27-20), vs. UT Arlington (11-20-21), vs. UC Irvine (11-29-22). vs. Saint Mary's (12-10-22) On Monday 4-0 11-1 Won 10 Aztecs are 23-3 on Monday since the beginning of 2010-11. Last loss: vs. (1/1) Duke (11-19-18)					
Opp. Scores Between 80-89 0-1 1-11 Lost 3 SDSU is 3-16 since the beginning of the 2010-11 season in this category. Opp. Scores Between 90-99 0-3 Lost 3 SDSU snapped a 24-game losing streak in the category by winning at TCU (3-3-12) Opp. Scores 100+ Lost 9 The Aztecs are 0-3 in this category since the 1999-2000 season. Wearing Black 8-3 48-29 Won 1 SDSU is 34-12 in last 46 and 91-60 in its last 151 in the black uniforms; Last worn at home: vs. Air Force (2-12-22) Wearing Red 5-1 19-5 Won 1 Worn for first time of season at Colorado St. (1-18-23; Lone loss at Boise St. (2-28-23) Wearing Red 2-0 Won 3 Aztecs are 17-5 in their last 22 when wearing red since the start of 2010-11; Last worn: vs. Nevada (1-18-20) Wearing Retro White 21-2 93-16 Won 11 63-7 in last 70; Last worn on the road at Stanford (11-15-22); Last neutral: vs. Utah State (3-11-23); 15-game win streak ended vs. Utah State (3-7-20) Wearing Retro White Shorts 7-0 Won 7 Wore vs. USD and vs. No. 2/3 Kansas in 2015-16; vs. Alabama State, Wyoming, Air Force in 2016-17; vs. Georgia and California, USU, CSU in 2017-18 Wearing Camouflage Lost 1 SDSU lost to No. 9/9 Syracuse (11-11-12) Wearing Greater Gray Won 2					
Opp. Scores Between 90-99 Opp. Scores 100+ Lost 9 The Aztecs are 0-3 in this category since the 1999-2000 season. Wearing Black 8-3 48-29 Won 1 SDSU is 34-12 in last 46 and 91-60 in its last 151 in the black uniforms; Last worn at home: vs. Air Force (2-12-22) Wearing Alternate Black (Red Writing) 5-1 19-5 Won 1 Worn for first time of season at Colorado St. (1-18-23; Lone loss at Boise St. (2-28-23) Wearing Red 2-0 Won 3 Aztecs are 17-5 in their last 22 when wearing red since the start of 2010-11; Last worn: vs. Nevada (1-18-20) Wearing Retro White 21-2 93-16 Won 11 63-7 in last 70; Last worn on the road at Stanfordr (11-15-22); Last neutral: vs. Utah State (3-11-23); 15-game win streak ended vs. Utah State (3-7-20) Wearing Retro White 3-1 Won 2 Wore vs. USD and vs. No. 2/3 Kansas in 2015-16; vs. Alabama State, Wyoming, Air Force in 2016-17; vs. Georgia and California, USU, CSU in 2017-18 Wearing Camouflage Lost 1 SDSU lost to No. 9/9 Syracuse (11-11-12) Wearing Turquoise 1-1 6-1 Lost 1 Made its debut vs. USD (12-15-12); Also worn against UNLV (1-16-13), FS (2-9-13), BSU (3-13-13) Wearing Turquoise 1-1 6-1 Lost 1 Made its debut vs. Bakersfield (11-20-14); Also vs. SD Christian (11-18-15), vs. Savanha St. (11-28-16), vs. Saint Mary's (12-10-22) On Monday 4-0 11-1 Won 10 Aztecs are 23-3 on Monday since the beginning of 2010-11. Last loss: vs. (1/1) Duke (11-19-18)					
Dep. Scores 100+ Lost 9 The Aztecs are 0-3 in this category since the 1999-2000 season.		0-1			
Wearing Black 8-3 48-29 Won 1 SDSU is 34-12 in last 46 and 91-60 in its last 151 in the black uniforms; Last worn at home: vs. Air Force (2-12-22) Wearing Alternate Black (Red Writing) 5-1 19-5 Won 1 Worn for first time of season at Colorado St. (1-18-23; Lone loss at Boise St. (2-28-23) Wearing Red 2-0 Won 3 Aztecs are 17-5 in their last 22 when wearing red since the start of 2010-11; Last worn: vs. Nevada (1-18-20) Wearing White 21-2 93-16 Won 11 63-7 in last 70; Last worn on the road at Stanford (11-15-22); Last neutral: vs. Utah State (3-11-23); 15-game win streak ended vs. Utah State (3-7-20) Wearing Retro White 3-1 Won 2 Wore vs. USD and vs. No. 2/3 Konsos in 2015-16; vs. Alabama State, Wyoming, Air Force in 2016-17; vs. Georgia and California, USU, CSU in 2017-18 Wearing Retro White Shorts 7-0 Won 7 Debuted vs. Colorado State (1-4-21) Wearing Camouflage Lost 1 SDSU lost to No. 9/9 Syracuse (11-11-12) Wearing Pewter Gray Won 2 Uniforms made its debut vs. USD (12-15-12); Also worn against UNIV (1-16-13), FS (2-9-13), BSU (3-13-13) Wearing Turquoise 1-1 6-1 Lost 1 Made its debut vs. Bakersfield (11-20-14); Also vs. SD Christian (11-18-15), vs. Savannah St. (11-28-16), vs. McNeese (11-17-17), vs. Jackson St. (11-27-18 v			U-3		
Wearing Red 5-1 19-5 Won 1 Worn for first time of season at Colorado St. (1-18-23; Lone loss at Boise St. (2-28-23) Wearing Red 2-0 Won 3 Aztecs are 17-5 in their last 22 when wearing red since the start of 2010-11; Last worn: vs. Nevada (1-18-20) Wearing White 21-2 93-16 Won 11 63-7 in last 70; Last worn on the road at Stanford (11-15-22); Last neutral: vs. Utah State (3-11-23); 15-game win streak ended vs. Utah State (3-7-20) Wearing Retro White 3-1 Won 2 Wore vs. USD and vs. No. 2/3 Kansas in 2015-16; vs. Alabama State, Wyoming, Air Force in 2016-17; vs. Georgia and California, USU, CSU in 2017-18 Wearing Camouflage Lost 1 SDSU lost to No. 9/9 Syracuse (11-11-12) Wearing Pewter Gray Won 2 Uniforms made its debut vs. USD (12-15-12); Also worn against UNLV (1-16-13), FS (2-9-13), BSU (3-13-13) Wearing Turquoise 1-1 6-1 Lost 1 Made its debut vs. Bakersfield (11-20-14); Also vs. SD Christian (11-18-15), vs. Savannah St. (11-28-16), vs. McNeese (11-17-17), vs. Jackson St. (11-27-18 vs. Tennessee State (11-25-19), vs. UC Irvine (11-27-20), vs. UT Arlington (11-20-21), vs. UC Irvine (11-29-22). vs. Saint Mary's (12-10-22) On Monday 4-0 11-1 Won 10 Aztecs are 23-3 on Monday since the beginning of 2010-11. Last loss: vs. (1/1) Duke (11-19-18)	July. Scores 100+			LUSI 7	The Aziets are 0-3 in this taregory salite the 1777-2000 season.
Wearing Red 5-1 19-5 Won 1 Worn for first time of season at Colorado St. (1-18-23; Lone loss at Boise St. (2-28-23) Wearing Red 2-0 Won 3 Aztecs are 17-5 in their last 22 when wearing red since the start of 2010-11; Last worn: vs. Nevada (1-18-20) Wearing White 21-2 93-16 Won 11 63-7 in last 70; Last worn on the road at Stanford (11-15-22); Last neutral: vs. Utah State (3-11-23); 15-game win streak ended vs. Utah State (3-7-20) Wearing Retro White 3-1 Won 2 Wore vs. USD and vs. No. 2/3 Kansas in 2015-16; vs. Alabama State, Wyoming, Air Force in 2016-17; vs. Georgia and California, USU, CSU in 2017-18 Wearing Camouflage Lost 1 SDSU lost to No. 9/9 Syracuse (11-11-12) Wearing Pewter Gray Won 2 Uniforms made its debut vs. USD (12-15-12); Also worn against UNLV (1-16-13), FS (2-9-13), BSU (3-13-13) Wearing Turquoise 1-1 6-1 Lost 1 Made its debut vs. Bakersfield (11-20-14); Also vs. SD Christian (11-18-15), vs. Savannah St. (11-28-16), vs. McNeese (11-17-17), vs. Jackson St. (11-27-18 vs. Tennessee State (11-25-19), vs. UC Irvine (11-27-20), vs. UT Arlington (11-20-21), vs. UC Irvine (11-29-22). vs. Saint Mary's (12-10-22) On Monday 4-0 11-1 Won 10 Aztecs are 23-3 on Monday since the beginning of 2010-11. Last loss: vs. (1/1) Duke (11-19-18)	Wearing Black	8-3	48-29	Won 1	SDSU is 34-12 in last 46 and 91-60 in its last 151 in the black uniforms; Last worn at home: vs. Air Force (2-12-22)
Wearing Red 2-0 Won 3 Aztecs are 17-5 in their last 22 when wearing red since the start of 2010-11; tast worn: vs. Nevada (1-18-20) Wearing White 21-2 93-16 Won 11 63-7 in last 70; Last worn on the road at Stanford (11-15-22); Last neutral: vs. Utah State (3-11-23); 15-game win streak ended vs. Utah State (3-7-20) Wearing Retro White 3-1 Won 2 Wore vs. USD and vs. No. 2/3 Kansas in 2015-16; vs. Alabama State, Wyoming, Air Force in 2016-17; vs. Georgia and California, USU, CSU in 2017-18 Wearing Retro White Shorts 7-0 Won 7 Debuted vs. Colorado State (1-4-21) Wearing Camouflage Lost 1 SDSU lost to No. 9/9 Syracuse (11-11-12) Wearing Pewter Gray Won 2 Uniforms made its debut vs. USD (12-15-12); Also worn against UNLV (1-16-13), FS (2-9-13), BSU (3-13-13) Wearing Turquoise 1-1 6-1 Lost 1 Made its debut vs. Bakersfield (11-20-14); Also vs. SD Christian (11-18-15), vs. Savannah St. (11-28-16), vs. McNeese (11-17-17), vs. Jackson St. (11-27-18 vs. Tennessee State (11-25-19), vs. UC Irvine (11-27-20), vs. UT Arlington (11-20-21), vs. UC Irvine (11-29-22). vs. Saint Mary's (12-10-22) On Monday 4-0 11-1 Won 10 Aztecs are 23-3 on Monday since the beginning of 2010-11. Last loss: vs. (1/1) Duke (11-19-18)					
Wearing Retro White 3-1 Won 2 Wore vs. USD and vs. No. 2/3 Kansas in 2015-16; vs. Alabama State, Wyoming, Air Force in 2016-17; vs. Georgia and California, USU, CSU in 2017-18 Wearing Retro White Shorts 7-0 Won 7 Debuted vs. Colorado State (1-4-21) Wearing Camouflage Lost 1 SDSU lost to No. 9/9 Syracuse (11-11-12) Wearing Pewter Gray Won 2 Uniforms made its debut vs. USD (12-15-12); Also worn against UNLV (1-16-13), FS (2-9-13), BSU (3-13-13) Wearing Turquoise 1-1 6-1 Lost 1 Made its debut vs. Bakersfield (11-20-14); Also vs. SD Christian (11-18-15), vs. Savannah St. (11-28-16), vs. McNeese (11-17-17), vs. Jackson St. (11-27-18) Von Monday 4-0 11-1 Won 10 Aztecs are 23-3 on Monday since the beginning of 2010-11. Lost loss: vs. (1/1) Duke (11-19-18)	Wearing Red		2-0	Won 3	Aztecs are 17-5 in their last 22 when wearing red since the start of 2010-11; Last worn: vs. Nevada (1-18-20)
Wearing Retro White Shorts 7-0 Won 7 Debuted vs. Colorado State (1-4-21) Wearing Camouflage Lost 1 SDSU lost to No. 9/9 Syracuse (11-11-12) Wearing Pewter Gray Won 2 Uniforms made its debut vs. USD (12-15-12); Also worn against UNLV (1-16-13), FS (2-9-13), BSU (3-13-13) Wearing Turquoise 1-1 6-1 Lost 1 Made its debut vs. Bakersfield (11-20-14); Also vs. SD Christian (11-18-15), vs. Savannah St. (11-28-16), vs. McNeese (11-17-17), vs. Jackson St. (11-27-18) Vs. Tennessee State (11-25-19), vs. UC Irvine (11-27-20), vs. UT Arlington (11-20-21), vs. UC Irvine (11-29-22). vs. Saint Mary's (12-10-22) On Monday 4-0 11-1 Won 10 Aztecs are 23-3 on Monday since the beginning of 2010-11. Lost loss: vs. (1/1) Duke (11-19-18)	Wearing White	21-2	93-16	Won 11	63-7 in last 70; Last worn on the road at Stanford (11-15-22); Last neutral: vs. Utah State (3-11-23); 15-game win streak ended vs. Utah State (3-7-20)
Wearing Camouflage Lost 1 SDSU lost to No. 9/9 Syracuse (11-11-12) Wearing Pewter Gray Won 2 Uniforms made its debut vs. USD (12-15-12); Also worn against UNLV (1-16-13), FS (2-9-13), BSU (3-13-13) Wearing Turquoise 1-1 6-1 Lost 1 Made its debut vs. Bakersfield (11-20-14); Also vs. SD Christian (11-18-15), vs. Savannah St. (11-28-16), vs. McNeese (11-17-17), vs. Jackson St. (11-27-18 vs. Tennessee State (11-25-19), vs. UC Irvine (11-27-20), vs. UT Arlington (11-20-21), vs. UC Irvine (11-29-22). vs. Saint Marry's (12-10-22) On Monday 4-0 11-1 Won 10 Aztecs are 23-3 on Monday since the beginning of 2010-11. Last loss: vs. (1/1) Duke (11-19-18)					Wore vs. USD and vs. No. 2/3 Kansas in 2015-16; vs. Alabama State, Wyoming, Air Force in 2016-17; vs. Georgia and California, USU, CSU in 2017-18
Wearing Pewter Gray Won 2 Uniforms made its debut vs. USD (12-15-12); Also worn against UNLV (1-16-13), FS (2-9-13), BSU (3-13-13) Wearing Turquoise 1-1 6-1 Lost 1 Made its debut vs. Bakersfield (11-20-14); Also vs. SD Christian (11-18-15), vs. Savannah St. (11-28-16), vs. McNeese (11-17-17), vs. Jackson St. (11-27-18) Vs. Tennessee State (11-25-19), vs. UC Irvine (11-27-20), vs. UT Arlington (11-20-21), vs. UC Irvine (11-29-22). vs. Saint Mary's (12-10-22) On Monday 4-0 11-1 Won 10 Aztecs are 23-3 on Monday since the beginning of 2010-11. Last loss: vs. (1/1) Duke (11-19-18)			7-0		
Wearing Turquoise 1-1 6-1 Lost 1 Made its debut vs. Bakersfield (11-20-14); Also vs. SD Christian (11-18-15), vs. Savannah St. (11-28-16), vs. McNeese (11-17-17), vs. Jackson St. (11-27-18 vs. Tennessee State (11-25-19), vs. UC Irvine (11-27-20), vs. UT Arlington (11-20-21), vs. UC Irvine (11-29-22). vs. Saint Mary's (12-10-22) On Monday 4-0 11-1 Won 10 Aztecs are 23-3 on Monday since the beginning of 2010-11. Last loss: vs. (1/1) Duke (11-19-18)					SDSU lost to No. 9/9 Syracuse (11-11-12)
vs. Tennessee State (11-25-19), vs. UC Irvine (11-27-20), vs. UT Arlington (11-20-21), vs. UC Irvine (11-29-22). vs. Saint Mary's (12-10-22) On Monday 4-0 11-1 Won 10 Aztecs are 23-3 on Monday since the beginning of 2010-11. Last loss: vs. (1/1) Duke (11-19-18)			/ 1		Uniforms mode its debut vs. USD (12-15-12); Also worn against UNLV (1-16-13), FS (2-9-13), BSU (3-13-13)
On Monday 4-0 11-1 Won 10 Aztecs are 23-3 on Monday since the beginning of 2010-11. Last loss: vs. (1/1) Duke (11-19-18)	Wearing Turquoise	1-1	6-1	LOST I	
					13. IGHIIGSSGG SHUG [11-23-17], VS. UC HVING [11-21-20], VS. UT AHHINGION [11-20-21], VS. UC HVING [11-27-22]. VS. SUHH MOTY S [12-10-22]
	On Monday	4-0	11-1	Won 10	Aztecs are 23-3 on Monday since the beginning of 2010-11. Last loss: vs. (1/1) Duke (11-19-18)
On Tuesday 5-3 24-9 Lost 1 SDSU is 56-16 in its last 72 games played on Tuesday. Lost loss: at Boise State (2-28-23)					
On Wednesday 5-1 26-7 Won 5 SDSU is 41-11 in last 52 and 71-19 in its last 90 games played on Wednesday					SDSU is 41-11 in last 52 and 71-19 in its last 90 games played on Wednesday
On Thursday 2-0 19-3 Won 2 Aztecs played just 44 Thursday games since the start of the 2010-11 season and only two this season (3-9-23 vs. Colorado State & 3-17-23 vs. Charleston)					
On Friday 5-0 19-5 Won 7 SDSU is 41-10 in its last 51 games played on the day					
On Saturday 10-2 43-20 Won 7 SDSU is 97-44 in its last 141 games played on Saturday		10-2			
On Sunday 7-1 Won 7 The Aztecs have played only 28 Sunday games since the beginning of the 2010-11 campaign (20-8)	Jn Sunday		7-1	Won 7	The Azters have played only 28 Sunday games since the beginning of the 2010-11 campaign (20-8)
In November 5.2 20.9 Wen 1 CDCII is 64.17 in November street the Leathering of the 2010.11	In November	E 0	20.0	M 1	CDCII is 64.17 in Navambar since the beginning of the 2010.11
In November 5-2 30-8 Won 1 SDSU is 64-17 in November since the beginning of the 2010-11 campaign In December 6-1 24-8 Won 4 The Aztecs are 68-17 in their last 85 games played in December. Last loss: vs. Saint Mary's (12-10-22)					3030 is 04-17 in roveringer since the Deginning of the 2010-11 (ampaign The Attack and 63.17 in their let 85 among almost in December 1 december 100 in the 100 in
In January 6-2 34-14 Lost 1 SDSU is 62-21 in last 83 and 78-25 in last 103 January games					
In February 6-1 37-8 Lost 1 SDSU is 64-21 in its last 85 games played during the month					
In March 7-0 24-8 Won 7 The Aztecs are 70-25 in their last 95 March games					The Asters are 70-95 in their last 95 March against

SEASON/CAREER HIGHS

12 at UNLV (12/31/22) Season 14 at Air Force (1/22/21) Career

Rebounds

8 vs. Utah State (3/11/23) 8 at Air Force (1/21/23) Career 8 vs. Utah State (3/11/23) 8 at Air Force (1/21/23) 8 at Colorado State (2/4/22)

8 vs. Colorado State (1/8/22) 8 at UNLV (1/1/22)

Assists

4 vs. Saint Mary's (12/10/22) Season Career 4 vs. Saint Mary's (12/10/22)

Field Goals

Season 6 at UNLV (12/31/22) 6 at UNLV (12/31/22)

Field Goals Attempted

8 vs. Utah State (3/11/23) Season 9 vs. UCLA (11/25/20) 9 at Brigham Young (11/9/19)

Three-Point Field Goals

1 vs. Boise State (2/3/23) Season 1 - 9x; last: vs. vs. Boise State (2/3/23)

Three-Point FG Attempted

1 vs. Boise State (2/3/23) Season 1 at Wyomina (1/7/23) 1 vs. Arizona (11/22/22) 1 vs. Brigham Young (11/11/22)

3 vs. Pepperdine (12/6/20) Career

Free Throws

5 at Nevada (1/31/23) Season 5 at Nevada (1/31/23)

Free Throws Attempted

6 at Nevada (1/31/23) Career 8 vs. UC Irvine (11/27/20)

Steals

3 at Stanford (11/15/22) Season Career 4 at UNLV (1/1/22) 4 at Colorado State (2/12/19)

Blocked Shots

Season 3 vs. Wyoming (3/4/23) 3 vs. Wyoming (3/4/23) Career

Minutes Played

28:09 vs. Arkansas (11/23/22) Season Career 30:34 vs. Creighton (3/17/22)

IN THE SDSU RECORD BOOK

CAREER

Conference Victories

No. 5 - 54 **Victories** No 8 - 100

Games

No. 11 - 131



33 • AGUEK AROP

(ah-GW-ook ah-ROPE)

FORWARD • 6-6 • 220 • SENIOR - 4L OMAHA, NEB. (OMAHA SOUTH HIGH)

SDSU Record: 100-32 (.757) MW Record: 54-16 (.771)

Quick Hits

- Is utilizing the extra year of eligibility offered by the NCAA due to the COVID-19 pandemic.
- Generally does not practice, to limit wear and tear on his body.
- In 73-of-132 career games, his defensive boards are fewer than or equal to his offensive rebounds.
- When he totals more offensive than defensive boards in a game (40 times), SDSU is 33-7 and in games where his offensive rebounds are greater than or equal his defensive numbers (73 times) SDSU is 60-13.
- Grabbed 95 offensive rebounds in 869 minutes in the previous three seasons, an average of 4.4 offensive boards per 40 minutes played.
- In the previous three years pulled down more offensive (95) than defensive rebounds (83).
- Does all the little things that don't end up in the box score, but are needed to win games.

As a Senior (2022-23 Season)

- In 10 minutes vs. Cal State Fullerton (11/7) scored 2 pts, grabbed a rebound & had a steal.
- Against Brigham Young, became the third Aztec on the roster to play in at least 100 career games
- Picked up a then season-best six points on 3-of-3 shooting from the floor vs. Stanford (11/15). Against Arkansas (11/23) scored 7 pts, the 5th time (4-1) in his career where he shot 100 percent
- in a game w/ a minimum of 3 FGA. Dished out a career-high 4 assists vs. Saint Mary's (12/10).
- Had a productive Mountain West Championship game against Utah State on March 11 with 8 points, 8 rebounds, an assist, steal and zero turnovers in 20-plus minutes, while owning a game-high +19 nlus/minus ratio.

As a Senior (2021-22 Season)

MW Rankings: No. 10 in offensive rebounds

- Appeared in 24 games, the most since he played in 31 as a freshman.
- Matched single-season bests for field goals (37) and 3-pointers (3) and set a new career-high with
- Snatched 39 offensive boards, a single-season high, and his 82 total rebounds was one off his
- Set a career-high at UNLV (1/1) with 8 rebounds and then matched it vs. Colorado State (1/8), & at Colorado State (2/4).
- Was 6-of-7 at UNLV w/ a season-best 12 points, and matched a season best with five rebounds.

As a Junior (2020-21 Season)

- Limited to 20 games, including earning his first seven career starts.
- In 9-of-20 games, totaled more offensive than defensive boards, including a season and career-high five offensive boards vs. San Jose State (2/8).
- For the second consecutive season grabbed more offensive (30) than defensive rebounds (16).
- Scored a career-high 14 points at Air Force (1/22) where he went 5-of-5 from the floor and 4-of-6 from the line.

As a Sophomore (2019-20 Season

- Due to injury was limited to 22 games, all off the bench.
- The only Aztec to record more offensive rebounds (26) than defensive boards (24).
- In 11-of-22 games he had either more offensive than defensive boards or the two stats were equal.

As a Freshman (2018-19 Season)

- Had at least one offensive rebound in 10-of-11 games to finish the season.
- Had 83 rebounds in just 453 minutes this season (7.3 rebounds per 40 minutes).

<u>Trending (entering the NCAA Sweet 16)</u>

- When he grabs at least one offensive rebound, the Aztecs are 69-22, and when he has two or more offensive boards, SDSU has a 37-9 record.
- Has shot .500 or better in 24-of-33 appearances this season and in 68 career games is 55-13 when he shoots at least .500 from the field.
- Is playing a career-high 16.1 minutes per game in 2022-23.
- For his career, per 40 minutes played, averages 10.4 points, 7.7 rebounds, 2.0 assists, 1.9 steals and 1.2 blocks.
- ffensive alass.

	2022-23 GAME-BY-GAME STATISTICS													
Opponent	GS	MP	FG	3FG	FT	O-D-R	PF	TP	Α	TO	S	В		
CAL STATE FULLERTON		10	1-1	0-0	0-2	0-1-1	2	2	0	- 1	1	0		
BRIGHAM YOUNG		16	1-3	0-1	0-2	1-3-4	2	2	1	0	1	0		
at Stanford		12	3-3	0-0	0-0	0-0-0	4	6	2	1	3	0		
vs. Ohio State		17	2-3	0-0	2-2	1-3-4	_1_	6	2	_1_	1	0		
vs. Arizona		18	3-4	0-1	0-0	1-2-3	1	6	0	1	0	0		
vs. Arkansas		28	3-3	0-0	1-2	1-2-3	4	7	1	0	0	_1		
UC IRVINE		12	1-2	0-0	0-0	1-2-3	1	2	0	0	0	0		
OCCIDENTAL		DNP												
TROY		20	4-5	0-0	0-0	3-2-5	2	8	1	1	1	0		
vs. Saint Mary's		21	3-5	0-0	0-0	3-0-3	2	6	4	_1_	1_	_1		
KENNESAW STATE		5	1-2	0-0	0-0	0-0-0	2	2	_1_	_1_	0	0		
UC SAN DIEGO		10	2-2	0-0	0-0	1-0-1	0	4	0	0	0	0		
AIR FORCE		- 11	0-0	0-0	0-0	0-1-1	_1_	0	1	0	1	0		
at UNLV		23	6-7	0-0	0-0	4-1-5	3	12	0	3	0	0		
at Wyoming		9	1-2	0-1	0-0	1-0-1	3	2	0	1	1	0		
NEVADA		8	0-0	0-0	0-0	0-0-0	2	0	_1_	0	0	0		
NEW MEXICO		INJ												
at Colorado State		23	2-3	0-0	1-1	0-3-3	2	5	0	_1_	0	0		
at Air Force		23	2-4	0-0	0-0	2-6-8	3	4	0	1	0	_1		
UTAH STATE		12	1-1	0-0	0-0	1-1-2	_1_	2	2	0	0	0		
SAN JOSE STATE		17	1-1	0-0	3-4	0-1-1	_1_	5	2	0	0	0		
at Nevada		22	2-2	0-0	5-6	0-2-2	0	9	0	1	0	_1		
BOISE STATE		13	3-4	1-1	0-0	0-4-4	1	7	0	1	1	2		
at Utah State		23	2-7	0-0	0-0	2-3-5	3	4	0	2	1	_1		
UNLV		9	0-0	0-0	0-0	0-1-1	2	0	3	_1_	0	0		
at Fresno State		13	1-1	0-0	0-0	1-0-1	4	2	0	2	1	_1		
COLORADO STATE		15	3-4	0-0	3-4	2-0-2	0	9	0	0	1	_1		
at New Mexico		20	3-7	0-0	0-0	3-3-6	3	6	1	1	0	_1		
at Boise State		21	3-3	0-0	0-0	0-1-1	2	6	_1_	0	2	0		
WYOMING	*	12	2-7	0-0	0-0	3-2-5	0	4	0	0	1	3		
vs. Colorado State		17	0-2	0-0	0-0	1-1-2	2	0	1	_1_	1	_1		
vs. San Jose State		12	2-3	0-0	0-0	2-1-3	_1_	4	0	2	1	_1		
vs. Utah State		20	2-8	0-0	4-5	2-6-8	0	8	1	0	1	2		
vs. Charleston		21	4-8	0-0	0-0	1-2-3	3	8	1	3	2	0		
vs. Furman		20	2-4	0-0	0-0	0-3-3	_1_	4	2	0	0	2		
vs. Alabama		14	0-2	0-0	0-0	1-2-3	5	0	1	2	1	0		

MISCELLANEOUS STATS/SAN DIEGO STATE RECORD											
2022- Category	23 Season Games	SDSU W/L	Career Games	SDSU W/L							
Double-Figure Scoring	1	1-0	6	5-1							
15-Point Games	0	0-0	0	0-0							
Led SDSU in Scoring	0	0-0	0	0-0							
Led SDSU in Rebounding	1	1-0	5	3-2							
Led SDSU in Assists	1	0-1	4	2-2							
Multiple Steals	3	2-1	16	9-7							
One Turnover or Less	28	23-5	105	78-97							

)			
	Consecutive Games	Current	Lone
	Consecutive Games Played	19	19
	Without Fouling Out	0	128
	Scoring A Point	0	10
	One Turnover or Less	0	15

^{* -} Denotes an active streak

	•	167 of his 358 career rebounds (46.6 percent) have come on the off
AROP CAREER STATISTICS		·

AILVI	SAIL!	FEIV SIWIIS	1145																
Year	G-GS	MinAvg.	FG-FGA	Pct.	3P-3PA	Pct.	FT-FTA	Pct.	OR	DR	Reb	Avg.	PF-D	AT	TO	BS	ST	Pts	Avg.
18-19	31-0	453-14.6	37-83	.446	3-15	.200	19-31	.613	34	49	83	2.7	48-1	30	26	18	17	96	3.1
19-20	22-0	218-9.9	32-64	.500	0-6	.000	5-8	.625	26	24	50	2.3	23-0	8	13	5	8	69	3.1
20-21	20-7	278-13.9	33-68	.485	2-13	.154	15-31	.484	30	16	46	2.3	45-0	13	18	3	14	83	4.2
21-22	25-0	375-15.0	37-81	.457	3-9	.333	11-25	.440	39	43	82	3.3	36-0	13	21	7	25	88	3.5
22-23	34-1	540-15.9	66-113	.584	1-4	.250	19-28	.679	38	59	97	2.9	64-1	29	29	21	23	152	4.5
TOTAL	132-8	1,864-14.1	205-409	.501	9-47	.191	69-123	.561	167	191	358	2.7	216-2	93	107	54	87	488	3.7