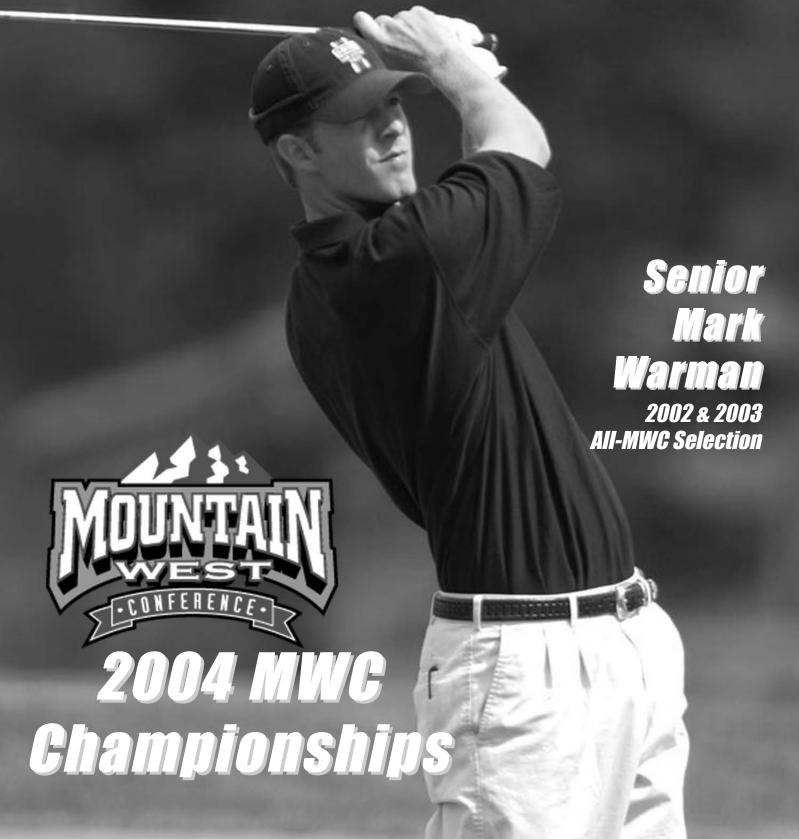


San Diego State Men's Golf



Aztec Men's Golf

This Week:

April 29-May 1MWC Championships Crosswater CourseSunriver Resort, Ore.



THIS WEEK'S EVENT

2004 MWC Championship

Hosted by: Mountain West Conference

Site: Crosswater Course - Sunriver Resort, Ore.

Dates: April 29-May 1 Par: 72 Yardage: 7,270 The Field: SDSU, Air Force, BYU, Colorado State,

New Mexico, UNLV, Utah, Wyoming

2003 Team Champion: New Mexico (855, -9)

2003 Medalist: Michael Letzig, New Mexico (210, -6)

2003-04 SCHEDULE

Fall 2003		
Date	Event	Result/Site
9/8-9	Mid Pines Intercollegiate	7th of 14, 861
9/13-14	Tucker Intercollegiate	T-8th of 20, 888
9/29-30	Husky Invitational	2nd of 10, 1108
10/10-11	Fresno Lexus Classic	2nd of 14, 834
10/20-21	Barona Collegiate Cup	13th of 18, 868
Spring 200	04	
Date	Event	Result/Site
2/18-20	John Burns Intercollegiate	11th of 22, 856
3/1-2	Roadrunner Intercollegiate	7th of 17, 890
3/22-23	Oregon Duck Invitational	1st of 14, 861
4/1-2	Border Olympics	5th of 17, 869
4/9-10	ASU Thunderbird Invit.	16 of 16, 869
4/17-18	U.S. Intercollegiate	2nd of 19, 855
Postseason	n	
Date	Event	Site
4/29-5/1	MWC Championship	Sunriver, Ore.
5/20-22	NCAA Regional	Sunriver, Ore.
6/2-6/5	NCAA Championships	Homestead, Va.

TEAM ROSTER

Name	Ht.	<u>Year</u>	<u>Hometown</u>
Aaron Choi	6-1	Jr.	San Diego
Chris Cole	6-2	Fr.	Abergavenny, Wales
Kyle Forbes	6-2	Fr.	La Quinta
Aaron Goldberg	5-8	Fr.	Encinitas
Jeff Hansen	6-0	Jr.	Palm Desert
Chad Moscovic	6-0	Fr.	Stockton
Linus Nilsson	5-7	Jr.	Malmo, Sweden
Jamie Puterbaugh	6-2	Fr.	Carlsbad
Jason Puterbaugh	5-10	Fr.	Carlsbad
Andrew Scott	5-11	So.	Las Vegas, Nev.
Cory Segall	6-2	Fr.	La Jolla
Mark Warman	6-1	Sr.	San Clemente
Josh Warthen	6-2	Jr.	Arroyo Grande
Head Coach: Ryan	Donov	an an	

IN THE RANKINGS

Golfstat (4/2
1. Florida
Clemson
3. UCLA
4. Georgia
5. Georgia Tech
6. Arizona State
Minnesota
8. Arizona
9. South Carolina

10. Texas 36. San Diego State 10. Texas 57. San Diego State

GCAA Poll (4/22)	Golf World Poll (4/23)
1. Florida	1. Florida
2. Clemson	2. Clemson
3. UCLA	3. UCLA
4. Arizona State	4. Georgia
5. Georgia	5. Arizona State

6. Georgia Tech
7. Oklahoma State
8. Arizona
9. Texas
9. Minnesota
10. Minnesota
10. Arizona

SDSU Men's Golf Looks For First MWC Championship This Week

• The Aztecs enter the 2004 Mountain West Conference Championships as an underdog, but with serious title aspirations. This year's tournament is the most balanced and wide-open in the event's five-year history. Five of the eight teams in the field are ranked in the top 40 according to the Golfweek/Sagarin rankings. In addition to seeking its first-ever conference title, SDSU is also looking to secure its sixth straight NCAA appearance. The winner of the eight-team MWC Championship, played April 29-May 1 at the Sunriver Resort's Crosswater Course in Oregon, receives an automatic berth into the NCAA Regionals. Tee time is set for 9:30 am with 18 holes each day.

A Look At The Aztecs

• In the latest *Golfweek*/Sagarin district rankings, San Diego State is in fourth place with six teams

from the Southwest District 7 receiving bids into the NCAA regionals. With that said, the Aztecs are in good shape to wrap up an invitation, but need at least a respectable finish this weekend to guarantee a spot.

• SDSU enters the tournament ranked No. 36 in the *Golfweek*/Sagarin list-



ings, but No. 57 by Golfstat. The Aztecs have posted a combined 10-16 record against the MWC this season, but have defeated each team at least once with the exception of UNLV, who they are 0-3 against. SDSU is the fifth-highest ranked team in the field as UNLV, BYU, New Mexico and Colorado State are all in the top-30.

• The Aztecs' roster depth keys SDSU's success (five top-five results in 2003-04) and is a major contributor to its inconsistency (four finishes of second or better, four results of eighth or worse). Senior Mark Warman leads the way with a 71.50 stroke average and six top-10 finishes. However, the next seven Aztecs have posted averages within two strokes of each other and six have recorded a top-20 finish as a starter. Other than Warman, SDSU starters possess 12 top-20 finishes this season but only once has a starter registered back-to-back top-20s. Head coach Ryan Donovan has sent out 10 different lineups in 11 events this season, however the threesome of Aaron Choi, Aaron Goldberg and Warman have led SDSU in each of the past four tournaments including a victory at the Oregon Duck Invitational and last week's second place finish at the U.S. Intercollegiate.

MWC Championship	4/22	4/20	SDSU Record
Team Rankings	<u>Golfweek</u>	<u>Golfstat</u>	<u>vs. In 03-04</u>
San Diego State	36	57	
Air Force	169	180	2-0
BYU	16	11	2-5
Colorado State	26	32	1-4
New Mexico	20	19	1-4
UNLV	14	16	0-3
Utah	90	87	2-0
Wyoming	167	175	2-0

2003-04 Stroke Averages^	Avg.	Rds.
Mark Warman*	71.50	30
Aaron Goldberg*	72.72	23
Andrew Scott*	73.00	20
Cory Segall	73.13	15
Jeff Hansen*	73.50	20
Aaron Choi*	73.93	29
Chris Cole	74.33	15
Linus Nilsson	74.72	18
Jamie Puterbaugh	75.29	17

*Starters at the MWC Tournament
^Scoring averages for players with at least 12 rounds.

The Field: At A Glance

- UNLV enters the tournament with the top Golfweek/Sagarin ranking at No. 14 and are No. 16 according to Golfstat. The Rebels are the only team with a perfect record against SDSU at 3-0 on the year. UNLV is led by junior Ryan Moore, who is not only the top ranked golfer in the conference but also the number two individual in the country according to Golfweek with a 69.69 stroke average.
- No. 16/11 **BYU** has some momentum entering the weekend as they have finished in the top five in five of their six spring tournaments. The Cougars use a balanced attack and enter the tournament as one of the favorites. BYU has four golfers in the top 12 and six in the top 18 of the final MWC regular season rankings. Sophomore Oscar Alvarez leads the group with a 71.67 stroke average.
- Defending champion **New Mexico** (No. 20/19) enters the tournament with sights set on becoming the first back-to-back winner in the tournament's history. UNM has had mixed results this spring with three top-four finishes in addition to two 11th place finishes. Sophomore Spencer Levin heads the squad with a 69.80 stroke average that ranks second in the conference.
- No. 26/32 **Colorado State** has the top duo in the conference with 2002 MWC champion Martin Laird and Nolan Martin leading the squad. Laird, who was beat in a playoff in last season's tournament, ranks third in the conference at 69.93, while his senior teammate averages 70.21 and is fourth. The question mark is whether the rest of the squad will be able to score well

enough to propel the Rams to a title, which they have been able to do regularly this season as they have won five tournaments.

• No. 90/87 **Utah** has recorded five top-five finishes on the season, but only one in the spring. The Utes are led by senior Garrett Clegg whose 72.33 average



places him 11th in the conference.

• Wyoming and (No. 158/160) and Air Force (No. 169/180) round out the field. Both schools do not have an individual on the MWC's top 25 leader-board and possess only one result better than ninth in events consisting of 12 or more teams.

Mountain West History Lesson

• New Mexico is the defending MWC champion after earning a nine-stroke win over SDSU and BYU

5th

Aztec Men's Golf



SDSU In The MWC Championship Year Score Finish 2003 281-293-290-864 (E) 2nd 2002 293-297-284-874 (+10) 4th 2001 307-293-292-892 (+28) 2nd 2000 308-286-303-897 (+33) 5th

SDSU Individuals In The MWC

Year	Individual	Score	Finish
2003	Lars Johansson	67-72-73212 (-4)	T-4th
1	Aaron Choi	70-76-73219 (+3)	T-16th
1	Mark Warman	72-76-72220 (+4)	T-18th
1	Brian Miller	81-71-72224 (+8)	25th
	John Lieber	72-74-79225 (+9)	T-26th
2002	Mark Warman	68-72-75215 (-1)	T-2nd
1	Brandon Kearney	75-74-72221 (+5)	T-17th
1	John Lieber	73-80-69222 (+6)	T-20th
1	Lars Johansson	78-73-73224 (+8)	T-30th
	Scott Henderson	77-78-70225 (+9)	T-33rd
2001	John Lepak	75-72-72219 (+3)	1st
1	Lars Johansson	75-76-72223 (+7)	T-5th
1	Scott Piercy	80-76-72228 (+12)	T-13th
1	Brian Miller	82-72-76230 (+14)	T-18th
	John Lieber	77-73-82232 (+16)	T-22nd
2000	Scott Piercy	71-68-72211 (-5)	3rd
1	Magnus Carlsson	76-73-74223 (+7)	21st
1	Larry Correa	79-72-82233 (+17)	T-31st
1	Lars Johansson	82-73-79234 (+18)	T-33rd
	Ryan Donovan	82-76-78236 (+20)	T-35th

Top 10 Team 54-Hole Conference Scores

-	
1. 1984 Western Athletic	281-289-287 - 857
2. 2003 Mountain West	281-293-290 - 864
3. 2002 Mountain West	293-297-284-874
4. 1995 Western Athletic	291-290-296-877
5. 1998 Western Athletic	292-295-295-882
1991 Western Athletic	288-292-297 — 882
7. 1989 Western Athletic	290-295-306-891
8. 2001 Mountain West	307-293-292-892
9. 2000 Mountain West	308-286-303 - 897
10. 1982 Western Athletic	898

Top 10 Individual Conference Scores

Player	Tourney	Score
1. Scott Piercy	2000 MWC	71-68-72-211
2. Lars Johansson	2003 MWC	67-72-73212
Dennis Paulson	1984 WAC	69-71-72-212
4. Howie Johnson	1984 WAC	71-71-71 - 213
5. Barry Mahlberg	1981 WAC	71 - 70 - 73 - 214
6. James Stewart	1998 WAC	70 - 72 - 72 - 214
7. Mark Warman	2002 MWC	68-72-75-215
Dan DeVilbiss	1995 WAC	70-76-69 - 215
Dave Schnider	1991 WAC	70-73-72-215
Lennie Clements	1979 WAC	72-70-73 — 215




in 2003. UNLV is the only school with multiple championships, winning in 2002 and 2000, while BYU's 2001 championship makes them the only other team to win the title. SDSU has two runner-up finishes in 2001 as well as last season, and have also placed fourth in 2002 and fifth in 2000.

• The individual title has also been split between the tournament field as members of four different schools have won the event. Last season, senior Michael Letzig of UNM edged out defending champion Martin Laird of Colorado State in a playoff after they finished 54 holes tied at six-under par 210. Laird claimed the 2002 title by shooting 212, three strokes ahead of SDSU's Mark Warman. Laird, who also claimed a top-10 finish in 2001, will be one of this year's favorites as he is back for his fourth season. SDSU did claim the individual title in 2001 when then-junior John Lepak earned medallist hors with a one-stroke win. UNLV's Michael Kirk won the inaugural MWC title and still holds the tournament record with a seven-under 209.

Goldberg Claims First Collegiate Title at U.S. Intercollegiate

• Freshman Aaron Goldberg has given the Aztecs some momentum entering the post season after

earning medalist honors at Stanford's U.S. Intercollegiate to end the regular season. Goldberg fired a career-low eightunder par 208 to earn a four-stroke victory. Included in the victory were the top two scores of his career as he shot 68 to open the tournament and closed with a fourunder 67 to win. It



was the second win of the season for Goldberg, who also won the Aztec Battle at the Lakes as an individual earlier in the spring.

- Goldberg's performance, the third individual title of the season for an Aztec, sparked San Diego State to a second-place team finish in its final tune-up before the Mountain West Conference tournament. The Aztecs (855, +3) finished only behind No. 3 UCLA, while defeating two other teams in the top 20, including No. 7 Texas and No. 17 California.
- Joining Goldberg in the top 15 was senior Mark Warman, who registered a 212 to finish ninth, and Andrew Scott, who placed 14th after shooting 216.


Warman's World

• Mark Warman is expecting big things entering his third trip to the MWC Championships. Warman placed second in 2002 after shooting one-under 215. The senior is looking to rebound from last season's disappointing 18th-place finish where he posted a four-over 220. Warman has yet to register a victory this season but, entering as the fifth-ranked golfer in the field, has the potential to post winning numbers.

• After entering the season as one of *Golf World's* top players to watch on the year, SDSU senior Mark Warman has not disappointed. He has posted seven top-20 finishes in 10 tournaments and six times has placed in the top 10. Warman also holds an outstanding 71.50 stroke average, which leads the team and ranks fifth in the MWC. Warman has been climbing the individual rankings and has

moved into 50th in Golfstat's report, and is ranked 62nd by *Golfweek*.

• The senior has posted two top three finishes this spring, including second place at the R o a d r u n n e r Invitational at two-under 211. He also placed third at the Oregon Duck Invitational by



shooting three-under 213. Warman now has eight top-five finishes in his career. Warman also led SDSU in the Aztecs' first tournament of the spring by placing 16th at the John Burns Intercollegiate.

• Warman finished the fall by placing third at the Fresno Classic after shooting a 10-under 206. Warman also was eighth in both the Mid Pines Intercollegiate and the Husky Invitational during the fall.

Around The Green

- Head coach Ryan Donovan is using the starting lineup of Warman, Goldberg, Choi, Andrew Scott, and Jeff Hansen for the first time this season. However, the five do not lack experience as they have all played in at least seven tournaments this season.
- Each member of the starting five has posted at least a seventh-place finish this season. Goldberg and Hansen have both won varsity tournaments this season, while both Warman and Scott have posted runner-up finishes.
- Choi placed seventh to lead SDSU at the Border Olympics. In addition, he has posted three other top-20's and has shot par or better in seven of his last 12 competitive rounds. Choi was the second-leading scorer for the Aztecs in last season's MWC Championship as he placed 16th with a three-over par total of 219.
- Hansen enters the tournament with the second-best MWC ranking as he sits 10th with a 72.27 stroke average. Hansen led SDSU to its only team title of the year by taking medalist honors at the Oregon Duck Invitational when he shot five-under 211.
- Andrew Scott recorded his best finish at the Fresno State Lexus



Classic in the fall when he fired an SDSU season-best 11-under par 205 to lead the squad to a second place finish. Scott enters the tournament with a 73.00 stroke average, which ranks 19th in the conference.

Head Coach Ryan Donovan

• Ryan Donovan is in his first season as the head coach of the San Diego State men's golf program. Donovan was the SDSU assistant golf coach prior to taking over the program. In addition, Donovan was a four-year member of the Aztec golf program and returned to SDSU after a stint in the professional ranks.



SAN DIEGO STATE MEN'S GOLF - STATISTICS

Schedule and Results

September 8-9

Mid Pines Intercollegiate (UNC Greensboro) Mid Pines Inn & G.C./Southern Pines, N.C. **Team Finish:** 7th of 14/861 (-3)

September 12-13

William H. Tucker Intercollegiate (N. Mexico) UNM Championship Course/Albuquerque, N.M. Team Finish: T-8th of 20/888 (+24)

September 29-30

Washington Husky Invitational (Washington) Gold Mountain Golf Complex/Bremerton, Wash. **Team Finish:** 2nd of 10/1108 (+28)

October 10-12

Fresno Lexus Classic (Fresno State) Belmont Country Club/Fresno, Calif. **Team Finish:** 2nd of 15/834 (-30)

October 20-21

Barona Collegiate Cup (San Diego State) Barona Creek Golf Club/Lakeside, Calif. Team Finish: 13th of 18/868 (+4)

February 18-20

John Burns Intercollegiate (Hawai'i) Leilehua Golf Course/Wahiawa, Hawaii **Team Finish:** 11th of 22/856 (-8)

March 1-2

Roadrunner Intercollegiate San Antonio, Texas/Oak Hills C.C. **Team Finish:** 7th of 17/890 (+38)

March 22-23

Oregon Duck Invitational (Oregon) Shadow Hills Country Club/Junction City, Ore. **Team Finish:** 1st of 14/861 (-3)

April 1-2

Border Olympics (Texas A&M) Laredo Country Club/Laredo, Texas **Team Finish:** 5th of 17/869 (+5)

April 9-10

ASU Thunderbird Invitational (Arizona State) Karsten Course/Tempe, Ariz. **Team Finish:** 16th of 16/869 (+5)

April 17-18

Stanford Intercollegiate (Stanford) Stanford Golf Course/Palo Alto, Calif. **Team Finish:** 2nd of 19/855 (+3)

May 1-3

Mountain West Conference Championship Crosswater Course/Sunriver, Ore. *Team Finish:*

■ 2003-04 Individual Statistics

Player	Events	Rounds	Strokes	Avg	Count Pct.	Low Round	Low Total	Top 10	Top 20	Best Finish
Mark Warman	10	30	2145	71.50	30 (1.000)	66	206	6	7	2nd
Aaron Goldberg	10	29	2109	72.72	23 (0.958)	67	205	3	4	1st
Andrew Scott	7	21	1533	73.00	18 (0.857)	66	205	1	2	2nd
Cory Segall	5	15	1097	73.13	13 (0.867)	67	211	2	3	T-2nd
Jeff Hansen	7	20	1470	73.50	9 (0.750)	68	211	1	2	1st
Aaron Choi	10	29	2144	73.93	20 (0.833)	68	212	1	4	T-7th
Chris Cole	4	12	892	74.33	7 (0.583)	70	219	0	0	T-23rd
Kyle Forbes	5	11	820	74.55	2 (0.667)	71	222	1	2	T-10th
Linus Nilsson	7	21	1576	75.05	8 (0.533)	68	224	0	0	T-37th
Jamie Puterbaugh	6	17	1280	75.29	10 (0.833)	70	215	0	1	T-13th
Jason Puterbaugh	4	11	839	76.27		73	223	0	1	T-14th
Steven Eshbach	2	6	458	76.33	2 (0.667)	73	228	0	0	T-43rd
SDSU Team*	10	30	8,642	288.07	_	272	834	7	10	1st

■ Spring 2004 Individual Statistics

Player	Events	Rounds	Strokes	Avg	Count Pct.	Low Round	Low Total	Тор 10	Тор 20	Best Finish
Mark Warman	6	18	1286	71.44	18 (1.000)	67	211	3	4	2nd
Aaron Goldberg	7	20	1443	72.15	14 (0.933)	67	205	3	4	1st
Aaron Choi	7	20	1470	73.50	13 (0.867)	68	212	1	2	T-7th
Andrew Scott	4	12	883	73.58	10 (0.833)	71	216	0	1	T-14th
Kyle Forbes	2	5	371	74.20		71	222	1	2	T-10th
Chris Cole	4	12	892	74.33	7 (0.583)	70	219	0	0	T-23rd
Jeff Hansen	4	11	821	74.64	4 (0.667)	72	211	1	1	1st
Linus Nilsson	4	12	902	75.17	3 (0.500)	69	214	0	0	T-37th
Jason Puterbaugh	3	8	604	75.50		73	223	0	0	T-14th
Corey Segall	1	3	231	77.00	2 (0.667)	76	231	0	0	T-60th
Jamie Puterbaugh	2	5	389	77.80		72	230	0	0	T-37th
SDSU Team	6	18	5.191	288.39	_	283	855	4	6	1st

■ Fall 2003 Individual Statistics

Player	Events	Rounds	Strokes	Avg	Count Pct.	Low Round	Low Total	10p 10	10p 20	Best Finish
Mark Warman	4	12	859	71.58	12 (1.000)) 66	206	3	3	T-3rd
Jeff Hansen	3	9	649	72.11	5 (0.833)	68	216	0	0	T-24th
Cory Segall	4	12	866	72.17	11 (0.917)) 67	211	2	3	T-2nd
Andrew Scott	3	9	650	72.22	8 (0.889)	66	205	1	1	2nd
Jamie Puterbaugh	4	12	891	74.25	10 (0.833)	70	215	0	1	T-13th
Aaron Goldberg	3	9	666	74.00	9 (1.000)	69	220	0	0	T-23rd
Aaron Choi	3	9	674	74.88	7 (0.777)	70	219	0	1	T-17th
Linus Nilsson	3	9	674	74.88	3 (0.500)	68	224	0	0	T-49th
Kyle Forbes	2	6	449	74.83	2 (0.667)	71	222	0	0	60th
Steven Eshbach	2	6	458	76.33	2 (0.667)	73	228	0	0	T-43rd
Jason Puterbaugh	1	3	235	78.33	_	77	235	0	0	T-92nd
SDSU Team* *Does not include Husky Invit	4 ational where	12 five-man scor	3,451 ring was used	287.58	_	272	834	3	4	2nd

■ San Diego State Head-to-Head Record (101-63-1/.612)

Air Force2-0	Houston1-0	Ohio State0-1	Texas-El Paso3-2
Alabama-Birmingham0-1	Idaho1-0	Old Dominion1-0	Texas-San Antonio1-1
Arizona0-2-1	Illinois State1-0	Oregon3-1	Texas Tech2-2
Arizona State0-2	Iowa State1-0	Oregon State3-1	Toledo0-1
Arkansas1-0		Pacific3-0	UC Irvine1-0
Ball State1-0	Lamar1-0	Pepperdine1-1	UCLA1-1
Baylor1-2	Long Beach State3-0	Portland2-0	UC Riverside1-0
Brigham Young 2-5	l Louisiana-Lafavette 1-0 l	Rice1-1	UC Santa Barbara1-0
California2-3	Louisiana-Monroe2-0	Richmond1-0	UNC Greensboro1-1
Central Florida0-1	Louisville1-0		UNLV0-3
Colorado1-1			USC0-1
Colorado State1-4	Michigan State1-0	San Jose State2-0	Utah2-0
CSU-Northridge2-0	Missouri0-1		Va. Commonwealth1-0
Davidson1-0	Nevada3-0		Washington0-2
Denver1-2		Stanford3-1	Washington State3-1
Drake1-0		Stephen F. Austin1-0	Wichita State0-2
Fresno State3-0			Wofford0-1
	North Texas1-0		Wyoming2-0
Hawaii-Hilo1-0	Northern Iowa1-0	Texas-Arlington1-0	Xavier0-1
		-	

■ Tournament-By-Tournament Team Results

Fall 2003 Results

Mid Pines Intercollegiate

Sept. 8-9 • Mid Pines Inn & G.C. • Southern Pines, N.C.

SDSU Team	288-288-385-861 (-3)	T-7th
Kyle Forbes	76-74-77—227 (+11)	61th
Linus Nilsson	79-73-72—224 (+8)	T-49st
Jeff Hansen	72-76-68—216 (E)	24th
Cory Segall	70-71-73—214 (-2)	T-19th
Mark Warman	70-70-72—212 (-4)	T-8th of 73
/tn of 14 teams • Par /2 • 6,528 yards		

Tournament Champion: California 832 (-32) **Individual Champion:** Jeff Hood, Cal 202 (-14)

William H. Tucker Intercollegiate

Sept. 12-13 • UNM Championship G.C. • Albuquerque, N.M. T-8th of 20 teams • Par 72 • 7.354 vards

SDSU Team	293-295-300—888 (+24)	T-8th
Jamie Puterbaugh	75-82-76—233 (+17)	T-88th
Andrew Scott	81-75-76—232 (+16)	T-82nd
Aaron Goldberg	72-74-76—222 (+6)	T-34th
Mark Warman	72-74-75—221 (+5)	T-30th
Aaron Choi	74-72-73—219 (+3)	T-17th of 103

Tournament Champion: Arizona State 865 (+1) Individual Champion: Ian Medlock, UNM JV 211 (-5)

Opus Northwest Husky Invitational

Sept. 29-30 • Gold Mountain Olympic G.C. • Bremerton, Wash.

SDSU Team	372-373-364—1108 (+28)	2nd	
Aaron Choi	78-78-78-234 (+18)	T-52nd	
Steven Eshbach	74-76-80—230 (+14)	T-43rd	
Aaron Goldberg	77-78-69—224 (+8)	T-23rd	
Jamie Puterbaugh	74-72-75—221 (+5)	T-13th	
Mark Warman	74-76-70—220 (+4)	T-8th	
Cory Segall	73-71-71—215 (-1)	T-2nd of 60	
2nd of 10 teams • Par 72 • 7,059 yards			

Tournament Champion: Washington 1087 (+7)
Individual Champion: Brock Mackenzie, UW 208 (-8)

Fresno State Lexus Classic

Oct. 10-11 • Belmont C.C. • Fresno, Calif. 2nd of 15 teams • Par 72 • 6.503 vards

ODOO TEATH	203-212-211-034 (-30)	ZIIU
SDSU Team	285-272-277-834 (-30)	2nd
*Jeff Hansen	72-74-70—216 (E)	T-31st
Linus Nilsson	82-68-76—226 (+10)	T-72nd
Aaron Choi	77-70-74—221 (+5)	T-51st
Jamie Puterbaugh	70-71-74—215 (-1)	T-27th
Cory Segall	74-70-67—211 (-5)	T-10th
Mark Warman	72-68-66—206 (-10)	T-3rd
Andrew Scott	69-66-70—205 (-11)	2nd of 96
2nd of 15 teams 1 at 12 0,505 yards		

*Competed as an individual

Tournament Champion: Colorado State 831 (-33) Individual Champion: Nolan Martin, CSU 204 (-12)

Barona Collegiate Cup

Oct. 21-22 • Barona Creek G.C. • Lakeside, Calif. 13th of 18 teams • Par 72 • 7,088 yards

71-70-72—213 (-3) T-25th of 96 Andrew Scott Jeff Hansen 76-71-70—217 (+1) T-41st Aaron Goldberg 77-71-72-220 (+4) T-48th 76-71-75-222 (+6) T-60th Jamie Puterbaugh Cory Segall 77-67-82-226 (+10) T-75th SDSU Team 300-279-289-868 (+4) 13th

	SDSU Red Team	
Kyle Forbes	80-71-71—222 (+6)	T-60th
Linus Nilsson	75-76-73—224 (+8)	T-70th
Steven Eschbach	78-77-73—228 (+12)	T-81st
Jason Puterbaugh	79-79-77—235 (+19)	T-92nd
SDSU Team	312-303-294—909 (+45)	17th

Tournament Champion: Colorado State 836 (-28) Individual Champion: Chris Baryla, UTEP 199 (-17)

Spring 2004 Results

John Burns Intercollegiate

Feb. 18-20 • Leilehua GC • Wahiawa, Hawaii

_		
SDSU Team	283-287-286-856 (-8)	11th
Andrew Scott	73-74-74—221 (+5)	T-68th
Aaron Goldberg	72-75-69—216 (E)	T-48th
Aaron Choi	70-73-73—216 (E)	T-48th
Linus Nilsson	69-71-74—214 (-2)	T-37th
Mark Warman	72-69-70—211 (-5)	T-16th of 116
1141012	Liculii i ui iz 0,5 ii ye	ai uo

Tournament Champion: Arizona 833 (-31) Individual Champion: Spencer Levin, UNM 201 (-15)

Aztec Battle at the Lakes (JV Team)

Feb. 28-29 • Lake San Marcos C.C. • San Marcos, Calif.

Par 71-6 750 yards

Aaron Goldberg	69-70 —139 (-3)	1st of 71
Kyle Forbes	71-78 —149 (+7)	T-11th
Aaron Choi	75-75 —150 (+8)	T-14th
Jason Puterbaugh	75-77 —152 (+10)	T-22nd
Jeff Hansen	82-72 —154 (+12)	T-31st
Jamie Puterbaugh	76-83—159 (+17)	T-46th

*All six competed as individuals

Tournament Champion: LaVerne (+18)
Individual Champion: Aaron Goldberg, 139 (-3)

Roadrunner Intercollegiate

March 1-2 • Oak Hills C.C. • San Antonio, Texas

SDSU Team	292-297-301—890 (+38)	7th
Corey Segall	82-81-77—240 (+27)	T-60th
Andrew Scott	73-78-80—231 (+18)	T-52nd
Linus Nilsson	77-74-79—230 (+17)	T-52nd
Chris Cole	72-74-78—224 (+11)	T-29th
Mark Warman	67-73-71—211 (-2) 2	nd of 90
7th o	f 17 teams-Par 71-6,691 yards	

Tournament Champion: Kansas 856 (+4) Individual Champion: Ryan Baca, Baylor 209 (-4)

CSU San Marcos Invitational (UV Team)

March 1-2 · San Luis Rey Downs · Bonsall, Calif.

F	Par 72-6,750 yards	
Aaron Goldberg	74-72-72—218 (+2)	T-3rd of 95
Kyle Forbes	77-71-74—222 (+6)	T-10th
Jason Puterbaugh	74-73-76—223 (+7)	T-14th
Jeff Hansen	75-75-74—224 (+8)	T-18th
Aaron Choi	73-80-71—224 (+8)	T-18th
Jamie Puterbaugh	79-72-79 —230 (+14)	T-37th
*All six competed as in	ndividuals	

Tournament Champion: CSU-San Marcos (+22) Individual Champion: Daniel Horning, Pt. Loma Nazeme (-1)

Oregon Duck Invitational

March 22-23 • Shadow Hills C.C. • Junction City, Ore.

		,,
	Par 72-6,802 yards	
Jeff Hansen	71-69-71—211 (-5) 1st of 80
Mark Warman	70-72-71—213 (-3) 3rd
Aaron Goldberg	76-73-74—223 (+7) T-20th
Chris Cole	78-71-75—224 (+8) T-24th
Aaron Choi	72-82-71—225 (+9) T-26th
*Jason Puterbaug	gh 76-74-79—229 (+13) T-47th
SDSU Team	289-285-287—861 (-3) 1st

*Competed as an individual

Tournament Champion: San Diego State 861 (-3) **Individual Champion:** Jeff Hansen, SDSU 211 (-5)

Border Olympics

April 2-3 · Laredo C.C. · Laredo, Tex.

	Par 72-7,125 yards	
Aaron Choi	68-73-71—212 (-4)	T-7th of 93
Chris Cole	77-70-72—219 (+3)	T-23rd
Aaron Goldberg	71-72-77—220 (+4)	T-29th
Mark Warman	74-71-76—221 (+5)	T-37th
Jeff Hansen	74-77-81—232 (+16)	T-80th
*Linus Nilsson	75-71-81—227 (+12)	T-60th
SDSU Team	287-286-296—869 (+5)	5th

*Competed as an individual

Tournament Champion: SMU 852 (-12) **Individual Champion:** Martin Laird, Colordao State 207 (-9)

ASU Thunderbird Invitational

April 9-10 • Karasten Course • Tempe, Ariz.

Par 72-7,027 yards 71-71-74—216 (E) T-45th of 86 Andrew Scott 72-75-71—218 (+2) T-48th Mark Warman Aaron Choi 72-78-71—221 (+5) T-60th Aaron Goldberg 78-69-75-222 (+6) T-65th 79-70-76—225 (+9) Chris Cole T-72nd SDSU Team 293-285-291—869 (+5) 16th

Tournament Champion: Arizona State (-43) Individual Champion: Alejandro Canizares 200 (-16)

U.S. Intercollegiate

April 17-18 · Stanford G.C. · Stanford, Calif.

Par 71-6,786 yards Aaron Goldberg 68-70-67—205

Aaron Goldberg	68-70-67-205 (-8)	1st of 99
Mark Warman	72-69-71—212 (-1)	T-9th
Andrew Scott	72-73-71—216 (+3)	T-14th
Aaron Choi	71-74-77—222 (+9)	T-36th
Linus Nilsson	74-79-78—231 (+18)	T-77th
SDSU Team	283-286-286855 (+3)	2nd

Tournament Champion: UCLA (-14)
Individual Champion: Aaron Goldberg, SDSU 205 (-8)

■ Tournament-By-Tournament Individual Results

Event William Tucker Opus NW Husky Fresno Lexus John Burns Battle at the Lakes CSU-San Marcos Oregon Duck Border Olympics ASU Thunderbird U.S. Intercollegiate Avg./Best Finish	Score 74-73-73—219 (+3) 78-78-78—234 (+18) 77-70-74—221 (+5) 70-73-73—216 (E) 75-75—150 (+8) 73-80-71—224 (+8) 72-82-71—225 (+9) 68-73-71—212 (-4) 72-78-71—221 (+5)	Avg. 73.00 78.00 73.67 72.00 75.00 74.67 75.00	Finish T-17th of 103 T-52nd of 60 T-51st of 96 T-48th of 116 T-14th of 71
Opus NW Husky Fresno Lexus John Burns Battle at the Lakes CSU-San Marcos Oregon Duck Border Olympics ASU Thunderbird U.S. Intercollegiate	78-78-78—234 (+18) 77-70-74—221 (+5) 70-73-73—216 (E) 75-75—150 (+8) 73-80-71—224 (+8) 72-82-71—225 (+9) 68-73-71—212 (-4) 72-78-71—221 (+5)	78.00 73.67 72.00 75.00 74.67	T-52nd of 60 T-51st of 96 T-48th of 116 T-14th of 71
Fresno Lexus John Burns Battle at the Lakes CSU-San Marcos Oregon Duck Border Olympics ASU Thunderbird U.S. Intercollegiate	77-70-74—221 (+5) 70-73-73—216 (E) 75-75—150 (+8) 73-80-71—224 (+8) 72-82-71—225 (+9) 68-73-71—212 (-4) 72-78-71—221 (+5)	73.67 72.00 75.00 74.67	T-51st of 96 T-48th of 116 T-14th of 71
John Burns Battle at the Lakes CSU-San Marcos Oregon Duck Border Olympics ASU Thunderbird U.S. Intercollegiate	70-73-73—216 (E) 75-75—150 (+8) 73-80-71—224 (+8) 72-82-71—225 (+9) 68-73-71—212 (-4) 72-78-71—221 (+5)	72.00 75.00 74.67	T-48th of 116 T-14th of 71
Battle at the Lakes CSU-San Marcos Oregon Duck Border Olympics ASU Thunderbird U.S. Intercollegiate	75-75—150 (+8) 73-80-71—224 (+8) 72-82-71—225 (+9) 68-73-71—212 (-4) 72-78-71—221 (+5)	75.00 74.67	T-14th of 71
CSU-San Marcos Oregon Duck Border Olympics ASU Thunderbird U.S. Intercollegiate	73-80-71—224 (+8) 72-82-71—225 (+9) 68-73-71—212 (-4) 72-78-71—221 (+5)	74.67	
Oregon Duck Border Olympics ASU Thunderbird U.S. Intercollegiate	72-82-71—225 (+9) 68-73-71—212 (-4) 72-78-71—221 (+5)		T-18th of 95
Border Olympics ASU Thunderbird U.S. Intercollegiate	68-73-71—212 (-4) 72-78-71—221 (+5)		T-26th of 80
ASU Thunderbird U.S. Intercollegiate	72-78-71—221 (+5)	70.67	T-7th of 93
U.S. Intercollegiate		73.67	T-60th of 87
Avg./Best Finish	71-74-77—222 (+9)	74.00	T-36 of 99
	2144 Strokes	73.93	T-7th
Chris Cole			
Event	Score	Avg.	Finish
Roadrunner	72-74-78-224 (+11)	74.67	T-29th of 90
Oregon Duck	78-71-75—224 (+8)	74.67	T-24th of 80
Border Olympics	77-70-72—219 (+3)	73.00	T-23rd of 93
ASU Thunderbird	79-70-76—225 (+9)	75.00	T-72nd of 87
Avg./Best Finish	892 Strokes	74.33	T-23rd
Steven Eshbach			
Event	<u>Score</u>	<u>Avg,</u>	<u>Finish</u>
Opus NW Husky	74-76-80—230 (+14)	76.67	T-43rd of 60
Barona Cup	78-77-73—228 (+12)	76.00	T-81st of 96
Avg./Best Finish	458 Strokes	76.33	T-43rd
Kyle Forbes			
Event	<u>Score</u>	Avg.	<u>Finish</u>
Mid Pines	76-74-77—227 (+11)	75.67	T-46th of 73
Barona Cup	80-71-71—222 (+6)	74.00	T-60th of 96
Battle at the Lakes	71-78—149 (+9)	74.50	T-11th of 71
CSU-San Marcos Avg./Best Finish	77-71-74—222 (+6) 820 Strokes	74.00 74.55	T-10th of 95 T-10th
Avg./best Fillish	020 Strokes	74.55	1-1001
Aaron Goldberg	_	_	
Event	Score	<u>Avg.</u>	Finish
William Tucker	72-74-76—222 (+6)	74.00	T-34th of 103
Opus NW Husky Barona Cup	77-78-69—224 (+8) 77-71-72—220 (+4)	74.67 73.33	T-23rd of 60 T-48th of 96
John Burns	72-75-69—216 (E)	72.00	T-48th of 116
Battle at the Lakes	69-70—139 (-3)	69.50	1st of 71
CSU-San Marcos	74-72-72—218 (+2)	72.33	T-3rd of 95
Oregon Duck	76-73-74—223 (+7)	74.33	T-20th of 80
Border Olympics	71-72-77—220 (+4)	73.33	T-29th of 93
ASU Thunderbird	78-69-75—222 (+6)	74.00	T-65th of 87
U.S. Intercollegiate	68-70-67—205 (-8)	68.33	1st of 99
Avg./Best Finish	2109 Strokes	72.72	1st
Jeff Hansen			
<u>Event</u>	<u>Score</u>	Avg.	<u>Finish</u>
Mid Pines	72-76-68—216 (E)	72.00	24th of 73
Fresno Lexus	72-74-70—216 (E)	72.00	T-31st of 96
Barona Cup	76-71-70—217 (+1)	72.33	T-41st of 96
Battle at the Lakes	82-72—154 (+12)	77.00	T-31st of 71
CSU-San Marcos	75-75-74—224 (+8)	74.67	T-18th of 95
Oregon Duck	71-69-71—211 (-5)	70.33	1st of 80 T-80th of 93
Border Olympics Avg./Best Finish	74-77-81—232 (+16) 1470 Strokes	77.33 73.50	1-80th of 93 1st
Avg/Dest Fillish	1410 SHUNES	13.00	151

Linus Nilsson			
Event	Score	Avg.	Finish
Mid Pines	79-73-72—224 (+8)	74.67	T-49th of 73
Fresno Lexus	82-68-76—226 (+10)	75.33	T-72nd of 96
Barona Cup	75-76-73—224 (+8)	74.67	T-70th of 96
John Burns	69-71-74—214 (-2)	71.33	T-37th of 116
Roadrunner	78-76-76—230 (+17)	76.67	T-52nd of 90
Border Olympics	75-71-81—227 (+11)	75.67	T-60th of 93
U.S. Intercollegiate	74-79-78—231 (+18)	77.00	T-77th of 99
Avg./Best Finish	1576 Strokes	75.05	T-37th
Jamie Puterbaugh			
Event	Score	Avg.	Finish
William Tucker	75-82-76—233 (+17)	77.67	T-88th of 103
Opus NW Husky	74-72-75—221 (+5)	73.67	T-13th of 60
Fresno Lexus	70-71-74—215 (-1)	71.67	T-27th of 96
Barona Cup	76-71-75—222 (+6)	74.00	T-75th of 96
Battle at the Lakes	76-83—159 (+17)	78.50	T-46th of 71
CSU-San Marcos	79-72-79—230 (+14)	76.67	T-37th of 95
Avg./Best Finish	1280 Strokes	75.29	T-13th
Jason Puterbaugh			
Event	Score	Avg.	<u>Finish</u>
Barona Collegiate	79-79-77—235 (+19)	78.33	T-92 of 95
Battle at the Lakes	75-77—152 (+10)	76.00	T-22nd of 71
CSU San Marcos	74-73-76—223 (+7)	74.33	T-14th of 95
Oregon Duck	76-74-79—229 (+13)	76.33	T-47th
Avg./Best Finish	839 Strokes	76.27	T-14th
Andrew Scott			
<u>Event</u>	<u>Score</u>	Avg.	<u>Finish</u>
William Tucker	81-75-76—232 (+16)	77.33	T-82nd of 103
Fresno Lexus	69-66-70—205 (-11)	68.33	2nd of 96
Barona Cup	71-70-72—213 (-3)	71.00	T-25th of 96
John Burns	73-74-74—221 (+5)	73.67	T-68th of 116
Roadrunner	77-74-79—230 (+17)	76.67	T-52nd of 90
ASU Thunderbird	71-71-74—216 (E)	72.00	T-45th of 87
U.S. Intercollegiate	72-73-71—216 (+3) 1533 Strokes	72.00 73.00	T-14th of 99
Avg./Best Finish	1533 Strokes	73.00	2110
Cory Segall		_	
Event	Score	Avg.	Finish
Mid Pines	70-71-73—214 (-2)	71.33	T-19th of 73
Opus NW Husky	73-71-71—215 (-1)	71.67	T-2nd of 60
Fresno Lexus	74-70-67—211 (-5)	70.33	T-10th of 96
Barona Cup	77-67-82—226 (+10)	75.33	T-75th of 96
Roadrunner	76-79-76—231 (+18)	77.00	T-60th
Avg./Best Finish	1097 Strokes	73.13	T-2nd
Mark Warman			
Event Mid Pines	<u>Score</u> 70-70-72—212 (-4)	<u>Avg,</u> 70.67	Finish T-8th of 73

<u>Event</u>	<u>Score</u>	Avg.	<u>Finish</u>
Mid Pines	70-70-72—212 (-4)	70.67	T-8th of 73
William Tucker	72-74-75—221 (+5)	73.67	T-44th of 80
Opus NW Husky	74-76-70—220 (+4)	73.33	T-8th of 60
Fresno Lexus	72-68-66—206 (-10)	68.67	T-3rd of 96
John Burns	72-69-70—211 (-5)	70.33	T-16th of 116
Roadrunner	67-73-71—211 (-2)	70.33	2nd of 90
Oregon Duck	70-72-71—213 (-3)	71.00	3rd of 80
Border Olympics	74-71-76—221 (+5)	73.67	T-37th of 93
ASU Thunderbird	72-75-71—218 (+2)	72.66	T-48th of 87
U.S. Intercollegiate	72-69-71—212 (-1)	70.67	T-9th of 99
Avg./Best Finish	2145 Strokes	71.50	2nd