

COLORADO STATE

FOOTBALL

15 CONFERENCE CHAMPIONSHIPS | 17 BOWL GAME APPEARANCES | 37 ALL-AMERICANS | 2021 JOHN MACKEY AWARD WINNER 261 FIRST-TEAM ALL-CONFERENCE SELECTIONS | 3 COLLEGE FOOTBALL HALL OF FAME SELECTIONS | 1995 JIM THORPE AWARD WINNER

Primary Contact: Kyle Neaves, Associate Athletic Director for Strategic Communications and Brand • Kyle.Neaves@colostate.edu • (228) 424-6921 • @KyleNeavesCSU Secondary Contact: Jeff Schmidt, Assistant Director for Strategic Communications and Brand • Jeff.Schmidt@colostate.edu • (970) 305-7382 • @_JeffSchmidt

GAME 10

San Diego State

5:00 p.m. | Nov. 11, 2023 | Canvas Stadium

Ξ̈́



Play-by-Play: Dave Ryan Analyst: Malik Zaire





Colorado State Sports Network: KUAD 99.1 FM Internet Radio: SiriusXM 971/381 and Varsity Network App

COLORADO STATE RAMS (3-6, 1-4 MW)

DATE	OPPONENT	TIME (MT)	TV/RESULT
SEP	TEMBER		
2	Washington State	5 p.m.	L, 24-50
16	at 18/21 Colorado	8 p.m.	L, 35-43 (OT2)
23	at Middle Tennessee	5 p.m.	W, 31-23
30	Utah Tech	5 p.m.	W, 41-20
OCT(OBER		
7	at Utah State*	6 p.m.	L, 24-44
14	Boise State*	7:45 p.m.	W, 31-30
21	at UNLV*	5 p.m.	L, 23-25
28	19/19 Air Force*	5 p.m.	L, 13-30
NOV	EMBER		
3	at Wyoming*	6 p.m.	L, 15-24
11	San Diego State*	5 p.m.	CBS Sports
18	Nevada*	1 p.m.	MW Network
24	at Hawaii*	10 p.m.	Spectrum

ABOUT THE RAMS

FOOTBALL INFORMATION

Starters Ret. (O/D/S)	15 (5/8/2)
Starters Lost (O/D/S)	9 (4/3/2)
Lettermen Ret. (O/D/S)	30 (13/15/2)
Lettermen Lost (O/D/S)	21 (10/8/3)
All-Time Record	538-615-33 (.468)
All-Time Conf. Record	346-342-21 (.505)

^{*-} Starters defined as players who started seven or more games at Colorado State the previous season. Incoming transfers are not included. Returning/Lost may not always add up to 11.

COACHING STAFF

NAME	POSITION
Jay Norvell	Head Coach
Matt Mumme	Assoc. HC/QBs
Freddie Banks	Defensive Coord./DBs
Bill Best	Offensive Line
James Finley	Tight Ends
Jeremy Moses	Running Backs
Marcus Patton	Cornerbacks
Tommy Perry	Special Teams Coord.
Adam Pilapil	Linebackers
Chad Savage	Recruit. Coord./WRs
Buddha Williams	Defensive Line

NOTING THE RAMS

- The Rams enter year two under head coach Jay Norvell who was named the
 program's 24th head coach on Dec. 6, 2021. Norvell led his Wolf Pack team onto
 Sonny Lubick Field in the season finale on Nov. 27 and returned to Fort Collins
 nine days later as the Rams new head coach.
- Over his five years in Reno, (2017-21) he compiled four-straight seven-plus win seasons and led the Wolf Pack to four bowl games. Colorado State last won seven games in a season in 2017. Norvell is the fourth Colorado State head coach in the last 10 seasons, dating back to Jim McElwain's final season in 2014.
- Colorado State last won a conference championship **21 seasons ago** this year. That 2002 team won the **third title in four seasons under coach Sonny Lubick,** a four-year run that included a combined record of 35-15. However, since then, the program has not been able to replicate that level of sustained success. **MORE ON PAGE 14**
- The roster has undergone a radical transformation in just one full season under Norvell and his coaching staff. Of the 112 players currently on the roster, just 19 have been at Colorado State since 2021 or earlier. Of those 19, just 12 were scholarship signees. MORE ON PAGE 12
- This season marked the 10th consecutive season Colorado State played at least two P5 opponents in the non-conference schedule, and future schedules have the Rams setup to continue that streak through at least 2028. The Rams are one of seven MW teams this season to do so and hold the longest active streak of seasons with two-plus P5 opponents (next: six seasons).
- Since 2006, when the NCAA moved to a 12-game regular season, Colorado State has never had a bye week as early as they did in 2023: Week 2. The span of 11 consecutive games is also a first since that 2006 schedule change.
- The 2023 Rams have been dramatically improved on offense in nearly every major category including Total Offense, Passing Offense, Scoring Offense, and Sacks Allowed, ranking in the Top 5 in terms of improvement year-overvear. MORE ON PAGE 17
- The Rams concluded their non-conference schedule with a 2-2 mark for the first time since 2017, the last season the program was bowl eligible.

NOTING THE GAME

- Colorado State hosts San Diego State and their matching 3-6 record this week as both teams aim to avoid being eliminated from bowl contention. For the Rams, they are still alive to reach a bowl for the first time since 2017.
- The Rams are riding a two-game losing streak in the series matchup and have lost 10 of the last 12 to the Aztecs dating back to 2005.
- The game will be played on Veteran's Day 2023, and Colorado State will begin
 the pre-game ceremonies with a fly-over as well as unfurling the one of the
 world's largest American flags held by community volunteers across the
 field.
- The Rams have played on Veteran's Day 22 times in program history, posting a 11-10-1 record. The last Veteran's Day game came against Boise State in 2017.

WHERE TO FIND IT

GENERAL	
Media Information	2
Weekly Schedule	2
Jay Norvell	8-9
Norvell Record Book	10
MW Standings	13
CSU Rosters	19-20
What Returns	21

ON THE GAME

Game Center	3
Depth Chart	4
Assistant Coaches	4

NOTEBOOK

Off. Player Notes	5
Def. Player Notes	6
ST Player Notes	7
Schedule Notes	7
Notebook	12
Start Chart	13
Game Notables	23
The Last Time	24-25
Game Records	26-29

STATISTICS

JIMIIJIICJ	
Position/Game Starts	21
By-Game Starters	21
Explosive Plays	22
Turnovers/Big Plays	23
Opening Drives	26
Drive Summaries	26
2023 Game Recaps	32-39
2023 Statistic Pack	40



Scan to view or download the 2023 media guide.

NUMBERS TO WATCH

0.5

With 0.5 sacks, Mohamed Kamara (28.0) would tie Brady Smith (28.5) for 2nd on CSU's career sacks list.

152

Tory Horton needs 152 receiving yards to reach 1,000 for the season. It would be the 9th straight season at CSU with a 1,000-yard receiver

1

With one touchdown reception, Dallin Holker would set the season program record for touchdown receptions by a tight end.



Media INFORMATION

CREDENTIALS: To request credentials, submit a request at CSURams.com/FootballCredentials. All requests should be made as early as possible and should be limited to working press only. Requests made on game day will not be approved. Credentials are issued to the individual

MEDIA/SCOUTS WILL CALL AND PARKING: Due to ease of pick up outside Canvas Stadium, credentials will **NOT** be mailed this season. Credential pick up is available at the northwest corner of Canvas Stadium at a ticket office window and begins two hours prior to kick off.

Parking passes will also be delivered digitally to media and scouts to the phone number listed on the credential application. Parking passes will be sending during game week.

MEDIA/STAFF ELEVATOR: An elevator is available for use throughout the game to allow media to travel between the field level, first floor, and sixth floor press box. However, this elevator is also used by food and beverage staff. The elevator may also be held for coaches of either team in the final minutes of each half, and media members are encouraged to use the stairwell if they are physically able to do so.

POST-GAME PRESS CONFERENCE: After a cooling off period and conversation with the team, head coach Jay Norvell and select players will be available to the media. Post-game video is available by request.

PHOTOGRAPHERS: Credentials for photographers will be issued on the basis of circulation, with priority granted to agencies covering the participating schools on a regular basis. Credentials will not be issued to freelance photographers unless they are employed by a reputable publication or the Communications office of the participating schools. Credentials are issued to photographers for the purpose of media coverage only, and images of the game may not be used for commercial purposes without the expressed, written permission of Colorado State Athletics.

SIDELINE AREAS: Excluding select portions of the game, media sideline access is reserved for photographers/videographers. Credentialed photographers/videographers who arrive without proper equipment will not be granted sideline access. When on the sideline, media must remain outside the bench area. This includes during pre-game activities.

LOCKER ROOM ACCESS: Colorado State's locker room is closed at all times.

RECRUITS: Per NCAA rule, media are not permitted to have contact with a prospect or family members of a prospect during their visit (official or unofficial) to campus, including prospects in attendance at practice or games. Contact includes in-person conversations, phone calls, text messages, e-mails, etc. Media are also asked to make every effort to keep distance from prospects on campus, including at practice, during pre-game activities on the sidelines and in the stands.

WEEKLY PRESS CONFERENCE: Each Monday during the season, with the exception of the bye week, head coach Jay Norvell holds his weekly press conference beginning at 11:30 a.m. Video will be available of the full availability courtesy of Colorado State Athletics.

PRACTICES: During the regular season, practices are open for stretch and individual periods - roughly the first 30 minutes - on Tuesday and Wednesday practices. Practices begin at approximately 8:30 a.m. each day. Team periods are closed. Media members should submit interview requests for student-athletes a day prior to the interview. Please let Kyle Neaves or Jeff Schmidt know in advance if you plan to attend.

COLORADO STATE STRATEGIC COMMUNICATIONS

Kyle Neaves Associate A.D./Strat. Comms & Brand Kyle.Neaves@colostate.edu Cell: (228) 424-6921 Primary Football Contact (Coaches)

Jeff.Schmidt Asst. Director/Strat. Comms & Brand
Jeff.Schmidt@colostate.edu Cell: (970) 305-7382
Secondary Football Contact (Student-Athletes)

Mike Brohard Asst. Director/Strat. Comms & Brand
Mike.Brohard@colostate.edu

Vicki Dombeck Asst. Director/Strat. Comms & Brand Vicki.Dombeck@colostate.edu

Ryan Pfeifer Asst. Director/Strat. Comms & Brand

Ryan.Pfeifer@colostate.edu

Brandon Randall Assistant Director/Digital Media

Brandon.Randall@colostate.edu

John Hirn

Historian

football@coloradoaggies.com

Mailing Address:

Colorado State Athletic Communications Campus Delivery 0120 Fort Collins, CO 80523

WEEKLY PRESS CONFERENCE

Head Coach Jay Norvell will host a press conference at 11:30 a.m. on the Monday of a game week each Monday throughout the season. Those unable to participate in-person can contact Kyle Neaves for alternative access options.

Weekly Press Conference Dates:

Aug. 28	Oct. 16
Sept. 11	Oct. 23
Sept. 18	Oct. 30
Sept. 25	Nov. 6
Oct. 2	Nov. 13
Oct. 9	Nov. 20

COLLEGEPRESSBOX.COM

collegepressbox is the official media website for Division I football. Access and download game notes, quotes, statistics, media guides, headshots, logos and more for all FBS schools, conferences, postseason games, awards and the College Football Playoff. For access, please register for an account at collegepressbox.com/register.

WEEKLY SCHEDULE

MONDAY SUNDAY TUESDAY WEDNESDAY **THURSDAY FRIDAY SATURDAY** No availability No availability **Weekly Press** Post-Practice Post-Practice No availability Post-Game **Conference** » Assistant Coaches » Jay Norvell Jay Norvell and » Jav Norvell » Select players select players » Players available. ~11:30 a.m. ~11 a.m. ~11 a.m. **Weekly Radio Show** C.B. Potts 6 p.m.



Game CENTER

LAST **MEETING**

December 5, 2020 | 0 (None allowed) Dignity Health SP | Carson, Calif.



SCORE	1	2	3	4	ОТ	FINAL
Colorado State	0	17	0	0		17
San Diego State	7	16	0	6		29

CARSON, Calif. (AP) — Jordan Byrd had a 93-yard kickoff return for a touchdown, BJ Busbee scored on a 90-yard punt return, and San Diego State beat Colorado State 29-17 on Saturday.

Jordan Brookshire was 14-of-22 passing for 130 yards and a TD and added a team-high 38 yards rushing for San Diego State (4-3, 4-2 Mountain West Conference).

The Aztecs never faced a third down during a 12-play, 81-yard drive capped by Brookshire's 8-yard touchdown pass to Jesse Matthews with 4:41 left in the first quarter that made it 7-0 and gave SDSU the lead for good.

Robert Liss made a 43-yard field goal to make it 7-3 early in the second quarter, but Byrd caught the ensuing kickoff near the right sideline, cut back to the left and raced untouched down the left side and, after Colorado State went three-and-out, Busbee's punt return gave the Aztecs a 20-3 lead with 10:24 left in the first half.

Marcus McElroy had 10 carries for 50 yards and two second-quarter touchdowns for Colorado State (1-3, 1-3)

Darren Hall picked off a pass by CSU's Patrick O'Brien and returned it to the Rams 19 to set up a 38yard field goal by Matt Araiza to cap the scoring with 9:17 to play. Hall has an interception in each of the last three games.

Araiza finished with a career-high five field goals.

TM QTR TIME	PLAY	PI-Yds	TOP	SCORE
SDSU 1st 4:41	Jesse Matthews 8 Yd pass from Jordon Brookshire (Matt Araiza Kick)	12-81	4:52	0-7
CSU 2nd 12:08	Robert Liss 43 Yd Field Goal	10-45	3:11	3-7
SDSU 2nd 11:54	Jordan Byrd 93 Yd Kickoff Return (Matt Araiza Kick)	0-0	0:00	3-14
SDSU 2nd 10:24	BJ Busbee 90 Yd Punt Return (Matt Araiza PAT failed)	3-7	1:30	3-20
CSU 2nd 8:22	Marcus McElroy Jr. 1 Yd Run (Robert Liss Kick)	6-45	1:55	10-20
SDSU 2nd 5:48	Matt Araiza 40 Yd Field Goal	6-17	2:24	10-23
CSU 2nd 4:47	Marcus McElroy Jr. 37 Yd Run (Robert Liss Kick)	3-39	0:53	17-23
SDSU 4th 12:21	Matt Araiza 21 Yd Field Goal	15-68	7:07	17-26
SDSU 4TH 9:17	Matt Araiza 38 Yd Field Goal	42	1:50	17-29

GAME **BREAKDOWN**

	CSU	SDSU
First Downs	15	17
Rushes-Yards (Net)	38-121	48-117
Passes Att-Comp-Int	13-28-2	14-24-0
Passing Yards	144	130
Total Offense Plays-Yards	66-265	72-247
Fumble Returns-Yards-TD	0-0-0	0-0-0
Fumbles-Lost	0-0	1-0
Penalties-Yards	5-36	3-24
Interceptions-Yards-TD	0-0-0	2-15-0
Punts-Net Avg.	8-46.6	7-38.6
Punt Returns-Yards-TD	2-17-0	5-94-1
Kick Returns-Yards-TD	4-115-0	4-173-1
Time of Possession	25:02	34:58
Sacks By-Yards	3-23	2-17

STATISTICS LEADERS

Rushing				
Colorado	Ctata			

McElroy, M. - 10-57-2TD; Vivens, A. - 15-57;

Wright, D. - 4-19; O'Brien, P. - 6-25

San Diego State

Brookshire, J. - 23-74; Byrd, J. - 10-39; Bell, C. -6-23; Williams, K. - 4-19

Passing Colorado State

O'Brien, P. - 11-24-1, 0TD, 114

San Diego State Brookshire, J. - 14-24-0, 1TD, 130

Receiving Colorado State McBride, T. - 5-62; Wright, D. - 5-60; Scott, E. - 3-22

San Diego State

Bellinger, D. - 5-53; Benson, D. - 2-22; Williams,

	QUICK FACTS	
	COLORADO STATE	SAN DIEGO STATE
Location	Fort Collins, Colo.	San Diego, Calif.
Founded	1870	1897
Enrollment	33,769	35,723
Nickname	Rams	Aztecs
Colors	Green and Gold	Scarlet and Black
Home Stadium	Canvas Stadium	Snapdragon Stadium
Stadium Capacity	36,500 (41,000 SRO)	35,000
Conference Affiliation	Mountain West	Mountain West
2022 Record	3-9	7-6
2022 Conference Recor	d 3-5	5-3
2022 Conference Finish	5th	T2nd

TEA	M COMP	ARISOI	N	
	COLORADO STATE		SAN D STA	
	Value	Rank	Value	Rank
Scoring Offense	26.3	76	20.1	115
Scoring Defense	32.1	114	28.6	94
Rushing Yards	71.78	131	144.11	85
Rushing Defense	174.0	107	163.78	94
Passing Yards	319.1	9	180.8	112
Passing Defense	258.7	117	254.0	112
Total Offense	390.9	64	324.9	109
Total Defense	432.7	118	417.8	110
First Downs Offense	20.2	70	16.7	120
First Downs Defense	23.7	129	21.6	102
Penalty Yards	70.0	124	51.4	65
Turnover Margin	-0.44	101	0.00	63
Sacks For	2.78	23	1.89	87
Sacks Against	1.44	30	1.78	49
Third Down Offense	38.64	74	33.06	113
Third Down Defense	45.99	120	41.53	92
Red Zone TD Offense	55.17	88	51.85	106
Red Zone TD Defense	60.53	71	65.52	98

data via CFBStats.com

SERIES **BREAKDOWN**

Aztecs lead 22-14 // 6-11 in Fort Collins (FULL SERIES HISTOY ON PAGE 204-205 OF MEDIA GUIDE) **SERIES RESULTS**

DATE	LOCATION	W/L	SCORE
Oct. 31, 1992	Fort Collins	L	13-20
Oct. 16, 1993	San Diego	L	3-30
Sept. 24, 1994	Fort Collins	W	19-17
Nov. 25, 1995	San Diego	W	24-13
Oct. 26, 1996	Fort Collins	W	27-18
Nov. 22, 1997	San Diego	W	38-17
Oct. 16, 1999	Fort Collins	L	10-17
Oct. 28, 2000	San Diego	W	34-22
Sept. 22, 2001	Fort Collins	L	7-14
Nov. 16, 2002	San Diego	W	49-21
Nov. 15, 2003	Fort Collins	W	21-6
Oct. 16, 2004	San Diego	W	21-17
Nov. 12, 2005	Fort Collins	L	10-30
Dec. 2, 2006	San Diego	L	6-17
Oct. 6, 2007	Fort Collins	L	20-24
Oct. 25, 2008	San Diego	W	38-34
Oct. 24, 2009	Fort Collins	L	28-42
Nov. 6, 2010	San Diego	L	19-24
Nov. 12, 2011	Fort Collins	L	15-18
Oct. 13, 2012	San Diego	L	14-38
Oct. 31, 2015	Fort Collins	L	17-41
Nov. 26, 2016	San Diego	W	63-31
Oct. 15, 2019	Fort Collins	L	10-24
Dec. 5, 2020	Carson, Calif.*	L	19-27
* Played in Carson due	to stadium construction		



Depth CHART

OFFENSE

				C	AREER
QB		HT	WT	CL	GP/GS
16	Brayden Fowler-Nicolosi	6-3	205	r-Fr.	12/9
11	Clay Millen	6-3	210	r-So.	13/11
RB 25	Avory Morrow	E 11	210	Sr.	27/12
28	Avery Morrow Vann Schield	5-11 5-11	215	r-So.	37/12 7/3
20	variii Scriieiu	3-11	213	1-30.	1/3
TE					
5	Dallin Holker	6-5	235	Jr.	38/13
10	Vince Brown II	6-5 6-7	235	Jr.	9/0
WR					
14	Tory Horton	6-2	190	Sr.	42/23
24	Dawson Menegatti	6-2	195	r-Jr.	11/0
WR					
2	Justus Ross-Simmons	6-3	200	So.	21/15
81	Dane Olson	5-10		r-Sr.	21/15 17/2
0.	Dane Olson	3 10	100	1 51.	1772
WR					
4	Louis Brown IV	6-1	190	So.	19/9 28/11
6	Dylan Goffney	6-0	215	Jr.	28/11
<u>LT</u> 77 71					- 1-
77	Saveyon Henderson	6-5	305	Jr.	9/9 2/1
/1	Brian Crespo-Jaquez	6-5	320	r-Jr.	2/1
LG					
73	Oliver Jervis	6-5	305	Gr.	44/33
78	Aaron Karas	6-5	300	r-Fr.	10/0
C					
75	Jacob Gardner	6-4	310	Sr.	42/42 8/3
76	Keegan Hamilton	6-4	300	So.	8/3
-					
RG	Andrew Cannon	6-4	300	Gr.	17/12
66 70	Teivis Tuioti	6-3	290	r-Jr.	17/12 21/0
70	TEIVIS TUIOU	0-3	250	ור-ו.	21/0
RT					
68	Drew Moss	6-4	300	Jr.	31/31
64	Bobby Lawrence	6-9	330	Gr.	44/4

DEFENSE

				C	AREER
DE		HT	WT	CL	GP/GS
9	Nuer Gatkouth	6-4	230	r-So.	7/7
34	Tony Pierce, Jr.	6-1	250	Gr.	61/22
DT	Cua di i Valli	<i>(</i>)	205	C	22/10
90 95	Grady Kelly Tyler Quinn	6-2 6-1	285 285	r-So.	23/19
93	Tyler Quillii	0-1	200	1-30	14/0
DT					
94	Cam Bariteau	6-1	300	Sr.	27/18
91	James Mitchell	6-1	290	Sr.	32/2
DE					
8	Mohamed Kamara	6-1	250	Gr.	46/30
96	Marshon Oxley	6-2	225	r-Fr.	7/0
<u>LB</u>	Justin Sanchez	6-0	230	Sr.	16/0
33	Tramayne Mejia-Paster	6-2	225	Gr.	16/9 29/5
33	Trainayne Mejia Tuster	0 2	223	GI.	20/5
LB					
30	Chase Wilson	6-1	225	r-Jr.	26/9
49	Buom Jock	6-4	230	Fr.	9/0
CB ₁	China in American	<i>c</i> 1	200	C	45/26
<u>1</u> 22	Chigozie Anusiem TJ Crandall	6-1	200 185	Gr. Fr.	45/26 9/4
22	1) Crandall	0-1	185	Fr.	9/4
СВ					
7	Dom Jones	6-2	195	Gr.	50/12
3	Ron Hardge III	6-0	185	Sr.	27/6
	-				
<u>s</u>					
11	Henry Blackburn	6-0	205	Sr.	30/26
19	Tyrell Grayson, Jr.	6-0	195	r-Jr.	32/24
17	Jack Howell	5-10	200	Jr.	31/25
20	Jaylen Gardner	6-1	210	Fr.	9/0
20	say.en daraner	٠.			2,0
NK					
12	Dominic Morris	5-11	180	Jr.	26/6
19	Tyrell Grayson, Jr.	6-0	195	r-Jr.	32/24

Games Played/Started include all games at previous FBS/FCS programs.





MATT MUMME SIDELINE



FREDDIE BANKS **SIDELINE**



BILL BEST **SIDELINE**



MARCUS PATTON **SIDELINE**



JAMES FINLEY SIDELINE



ADAM PILAPIL **PRESS BOX**



JEREMY MOSES **PRESS BOX**



BUDDHA WILLIAMS **SIDELINE**





TOMMY PERRY **SIDELINE**

SPECIAL TEAMS

				(AREER
K		HT	WT	CL	GP/GS
67	Jordan Noyes	5-11	195	Gr.	38/-
ио			\A/T	C I	CDICC
KO	5 11	HT		CL	GP/GS
83	Bryan Hansen	6-3	205	r-Fr.	6/-
_					
<u>P</u>					
41	Paddy Turner	6-5	200	r-Sr.	20/-
<u>H</u>					
41	Paddy Turner	6-5	200	r-Fr.	20/-
SN					
61	Jake Dennis	6-0	215	Jr.	9/-
KR					
4	Louis Brown IV OR	6-1	190	So.	19/-
25	Avery Morrow	5-11	210	Sr.	37/-
PR					
14	Tory Horton	6-2	190	Sr.	42/-

PRONUNCIATION GUIDE

	Audio of these pronunciations from the student-athletes is available on the official roster on CSURams.com.		
	~		
1	CHIGOZIE ANUSIEM	Chee-Go-Zay	
_		AH-New-See-UM	
5	DALLIN Holker	Dall-IN	
8	Jackson BROUSSEAU	Brew-So	
8	Mohamed KAMARA	Kah-MARE-Uh	
9	NUER GATKUOTH	Newer GAT-Kooth	
11	Clay MILLEN	Mill-In	
12	GILES Pooler	Jye-lls	
15	AYDEN Hector	Ayy-Den	
16	Brayden Fowler-NICOLOS		
16	Brandon GUZMAN	Gooz-man	
19	TYRELL Grayson, Jr.	TIE-Rell	
23	JASEIM Mitchell	JAH-Seam	
24	Dawson MENEGATTI	Men-Eh-Got-EE	
28 33	Vann SCHIELD	Shield	
33	TRAMAYNE MEJIA-PASTI	E R Truh-Main	
		MUH-He-uh Pastor	
44	Peter MONTINI	MUH-He-uh Pastor Mon-tee-nee	
49	Peter MONTINI BUOM Jock	MUH-He-uh Pastor Mon-tee-nee Boom	
49 55	Peter MONTINI BUOM Jock Andrew LAURICH	MUH-He-uh Pastor Mon-tee-nee Boom Lore-lck	
49 55 67	Peter MONTINI BUOM Jock Andrew LAURICH Jordan NOYES	MUH-He-uh Pastor Mon-tee-nee Boom Lore-lck Noise	
49 55 67 70	Peter MONTINI BUOM Jock Andrew LAURICH Jordan NOYES TEIVIS TUIOTI Tay-	MUH-He-uh Pastor Mon-tee-nee Boom Lore-Ick Noise Viss Two-Ee-Oh-Tee	
49 55 67 70 71	Peter MONTINI BUOM Jock Andrew LAURICH Jordan NOYES TEIVIS TUIOTI Tay- Brian CRESPO-JAQUEZ	MUH-He-uh Pastor Mon-tee-nee Boom Lore-Ick Noise Viss Two-Ee-Oh-Tee Cress-po HA-Kez	
49 55 67 70 71 77	Peter MONTINI BUOM Jock Andrew LAURICH Jordan NOYES TEIVIS TUIOTI Tay- Brian CRESPO-JAQUEZ SAVEYON Henderson	MUH-He-uh Pastor Mon-tee-nee Boom Lore-Ick Noise Viss Two-Ee-Oh-Tee Cress-po HA-Kez Save-ee-Yawn	
49 55 67 70 71	Peter MONTINI BUOM Jock Andrew LAURICH Jordan NOYES TEIVIS TUIOTI Tay- Brian CRESPO-JAQUEZ	MUH-He-uh Pastor Mon-tee-nee Boom Lore-Ick Noise Viss Two-Ee-Oh-Tee Cress-po HA-Kez Save-ee-Yawn CHEA Good Luck	
49 55 67 70 71 77	Peter MONTINI BUOM Jock Andrew LAURICH Jordan NOYES TEIVIS TUIOTI Tay- Brian CRESPO-JAQUEZ SAVEYON Henderson AITOR URIONABARRENE	MUH-He-uh Pastor Mon-tee-nee Boom Lore-Ick Noise Viss Two-Ee-Oh-Tee Cress-po HA-Kez Save-ee-Yawn CHEA Good Luck Ayy-Tore	
49 55 67 70 71 77	Peter MONTINI BUOM Jock Andrew LAURICH Jordan NOYES TEIVIS TUIOTI Tay- Brian CRESPO-JAQUEZ SAVEYON Henderson AITOR URIONABARRENE Urr-ree-ON-UH-Bar	MUH-He-uh Pastor Mon-tee-nee Boom Lore-Ick Noise Viss Two-Ee-Oh-Tee Cress-po HA-Kez Save-ee-Yawn CHEA Good Luck Ayy-Tore e-unn-NAH-chay-ah	
49 55 67 70 71 77 79	Peter MONTINI BUOM Jock Andrew LAURICH Jordan NOYES TEIVIS TUIOTI Tay- Brian CRESPO-JAQUEZ SAVEYON Henderson AITOR URIONABARRENE Urr-ree-ON-UH-Bar	MUH-He-uh Pastor Mon-tee-nee Boom Lore-Ick Noise Viss Two-Ee-Oh-Tee Cress-po HA-Kez Save-ee-Yawn CHEA Good Luck Ayy-Tore e-unn-NAH-chay-ah Moo-Ken-Dee	
49 55 67 70 71 77 79	Peter MONTINI BUOM Jock Andrew LAURICH Jordan NOYES TEIVIS TUIOTI Tay- Brian CRESPO-JAQUEZ SAVEYON Henderson AITOR URIONABARRENE Urr-ree-ON-UH-Bar	MUH-He-uh Pastor Mon-tee-nee Boom Lore-Ick Noise Viss Two-Ee-Oh-Tee Cress-po HA-Kez Save-ee-Yawn CHEA Good Luck Ayy-Tore e-unn-NAH-chay-ah Moo-Ken-Dee WAH-Kuh-LONE-jee	
49 55 67 70 71 77 79	Peter MONTINI BUOM Jock Andrew LAURICH Jordan NOYES TEIVIS TUIOTI Tay- Brian CRESPO-JAQUEZ SAVEYON Henderson AITOR URIONABARRENE Urr-ree-ON-UH-Bar MUKENDI WA-KALONJI	MUH-He-uh Pastor Mon-tee-nee Boom Lore-Ick Noise Viss Two-Ee-Oh-Tee Cress-po HA-Kez Save-ee-Yawn CHEA Good Luck Ayy-Tore e-unn-NAH-chay-ah Moo-Ken-Dee WAH-Kuh-LONE-jee Hee-day-Tore-uh	
49 55 67 70 71 77 79	Peter MONTINI BUOM Jock Andrew LAURICH Jordan NOYES TEIVIS TUIOTI Tay- Brian CRESPO-JAQUEZ SAVEYON Henderson AITOR URIONABARRENE Urr-ree-ON-UH-Bar MUKENDI WA-KALONJI	MUH-He-uh Pastor Mon-tee-nee Boom Lore-Ick Noise Viss Two-Ee-Oh-Tee Cress-po HA-Kez Save-ee-Yawn CHEA Good Luck Ayy-Tore e-unn-NAH-chay-ah Moo-Ken-Dee WAH-Kuh-LONE-jee	

-DEFENSE/ST-



67 67

Long

52

42

42

85

17

17

75

76

Long

GP/GS 9/9

29/29

44/33

16

Long

Long

Offensive **NOTES**

Car. Highs:

Car. Highs:

Car. Highs:

Car. Highs:

9/8 234 372 62.9 2,696

Year GP/GS Cmp Att. Pct. Yds TD/INT

1/1 12 24 62.5 110

25 35

ear GP/GS Rush Yds. Avg. TD

27 168

7/3 74 321 4.3 3

16 90

 GP/GS
 Rec
 Yds.
 Avg.
 TD

 9/9
 51
 653
 12.8
 6

11 112

9/0 4 30 7.5 0

 GP/GS
 Rec
 Yds.
 Avg.
 TD

 9/9
 77
 848
 11.0
 6

Career 25/13 74 939 12.8 8

Year GP/GS Rec. Yds. Avg. TD

Career 42/22 220 2,974 13.5 24 16 227

Year GP/GS Rec. Yds. Avg. TD

2023 7/0 1 35 11.3 0

Career 21/16 61 966 15.8 6

Year GP/GS Rec. Yds. Avg. TD

2023 9/0 1 16 16.0 0

9/6

Year GP/GS Rush Yds. Avg. TD

Career 38/12 263 1,231 4.7

12/9 251 409 61.4 2,890 19/15 57





#16 Brayden Fowler-Nicolosi

6-3, 205, r-Fr., Aledo, Texas

First QB to throw for 300+ yards in three-consecutive games since 2017 (Nick Stevens)

Threw for 462 yards against Utah Tech, third most in a single game and most for a freshman Set the CSU freshman passing yardage record against Wyoming, surpassing Pete Thomas' 2,662 mark (2010) Completed 10 consecutive passes in the first half against Buffs - tied seventh-best streak at CSU

#11 Clay Millen Set the season completion percentage record with a 72.2 mark in 2022

Named starting QB in 2022 and was the first freshman to start an opener for CSU since Pete Thomas (2010)
Was named Freshman All-American by College Football News in 2022 6-3, 210, r-So., Snoqualmie, Wash.

Was CSU's lead back during the 2022 season, leading the team with 866 yards on 173 carries

Finished the season with five 100-yard games, including a streak of three straight Spent two seasons at Nevada where he played in 19 games

#28 Vann Schield

#5 Dallin Holker 6-5, 235, Jr., Lehi, Utah

#25 Avery Morrow

5-11, 210, Sr., Seattle, Wash.

5-11, 215, r-So., Castle Pines, Colo.

Walked on to the team in 2021 after transferring from D2 CSU-Pueblo Originally joined the roster as a safety but moved to running back in Spring 2023 practices

Was effectively the team's starting running back through all of Spring 2023 practices

Recorded a career-high 112 yards on 11 catches at Middle Tennessee adding a TD reception on a fake FG His 6 rec. TDs are tied for the most in a season by a CSU tight end; his 51 receptions are 4th

Two-time Mackey Award Tight End of the Week; Added to the Biletnikoff Watch List mid-season Spent three seasons at BYU as well as the 2019 and 2020 seasons on his mission in Vina del Mar, Chile

Spent two seasons at the College of DuPage where he appeared in 20 games and won a pair of NJCAA

. National Championships

Led the team with 373 receiving vards on 20 receptions and four touchdowns



#14 Tory Horton

#10 Vince Brown II

6-2, 190, Sr., Fresno, Calif.

6-7, 235, Jr., Matteson, III.

Caught 10 passes for 227 yards and three TD against Utah Tech - seventh most yards in a game in CSU history Joined Rashard Higgins and Michael Gallup as the only players to have multiple three-TD games for CSU Landed on three preseason award lists - Biletnikoff, Hornung, Maxwell; also to the Reese's Senior Bowl

One of six team captains and the third on offense (Jacob Gardner, Dallin Holker)

#24 Dawson Menegatti

Mother, Brandi, competed at Alabama and LSU, including a national championship in 1991 at LSU Sister, MaLeigha, runs track at Boise State and was a 2019 second team All-American as a member of the

distance medley team



#2 Justus Ross-Simmons

6-2, 195, r-Jr., Pueblo West, Colo.

6-3, 205, So., Rochester, N.Y.

5-10, 190, r-Sr., San Diego, Calif.

15.5 yards per reception leads the team

Has two of three touchdown receptions of 75 and 61 yards in 2023 Started the final 10 games of the 2022 season as a true freshman

Recorded his first touchdown catch at Washington State

Saw action in nine games in 2022, including getting his first of two starts against Hawaii Blocked a punt against Utah State



#4 Louis Brown IV

#81 Dane Olson

6-1, 190, So., South Los Angeles, Calif.

Recorded his first 100-yard receiving game at Colorado - before halftime

Caught first career TD against Colorado and finished leading the team with 10 receptions for 131 yards Appeared in all 10 games in 2022, making two starts in the final two games with his first at Air Force

#6 Dylan Goffney 6-0, 215, Jr., Cypress, Texas Spent the past two seasons at SMU where he played in 20 games Played in all 13 games, making four starts as a sophomore

Grabbed his first touchdown against Navy while also recording his first 100-yard receiving game

40 389 9.7 52 487 9.4 Career 19/8 46 Year GP/GS Rec. Yds. Avg. TD Long

35 542 15.5 3

2023 8/6 20 247 12.4 2 hs: 10 116 1 41 Car. Highs:



#77 Savevon Henderson 6-5, 305, Jr., Crete, III.

Has started every game at left tackle this season

Spent two seasons at Lane College (D-II) where he started 20 games, all at right tackle, encompassing every game possible of his career

Began the season as the starting left tackle and started in the season opener at Michigan but was injured the following week in practice

GP/GS Year 2023 Career 1/1

Caree



#73 Oliver lervis

6-5, 305, Gr., Sellersville, Pa.

#71 Brian Crespo-Jaquez

6-5, 320, R-Jr., Fort Collins, Colo.

Spent five seasons at Monmouth including the final two as a starter

Missed the remainder of the season and spring 2023 practices

Played in 35 games with 24 starts during his career with the Hawks

Has played both guard and tackle during his career

#78 Aaron Karas

6-5, 300, r-Fr., Arvada, Colo.

Has seen limited snaps, primarily on special teams as a field goal protector this season

Brother of Adam Karas, a starting offensive lineman at Air Force

GP/GS 10/0



#75 Jacob Gardner

6-4, 310, Sr., Rancho Cucamonga, Calif.

The most veteran player on the team, starting every game he's appeared in over his career Three-time honorable mention All-Mountain West

Was set to start at center in 2022 before playing left tackle where he has started every game

One of six team captains and the third on offense (Tory Horton, Dallin Holker)

#76 Keegan Hamilton 6-4, 300, So., Denver, Colo. Made first collegiate appearance on the game winning drive against Hawaii at center

Started in place of the injured Miki-Han at Boise State

Walked on to the team over the summer from Rock Canyon HS



#66 Andrew Cannon

6-4, 300, Gr., Orlando, Fla.

Spent two seasons at Nevada with current Rams staff where he appeared in eight games in 2021 after taking a redshirt in 2020 Prior to Nevada, he was at Tyler Junior College

#70 Teivis Tuioti

6-3, 290, r-Jr., Laie, Hawaii

Was part of the defensive line for CSU in 2022 - making 15 tackles as a rotational defensive tackle Moved to the offensive line during spring 2023 practices

Prepped at Southeast High in Lincoln as a senior where his father, Tony, was the defensive line coach at Nebraska and now is at Oregon

Grandfather, Robert, played football at Notre Dame while his father played at Syracuse and brother Peter played at Sacred Heart



6-4, 300, Jr., Richardson, Texas

Spent two seasons at Lamar where he started all 22 games of his career at right tackle Both parents competed collegiately at Rice in swimming (mother, Regina) and football (father, Douglas)

#64 Bobby Lawrence 6-9, 330, Gr., St. Joseph, Mo. Spent five seasons at Missouri where he appeared in 36 games over his career including four starts Saw time in all 13 games last season for Missouri

Father, Toby, played football at Kansas State

- 10	rear	GP/G
	2023	9/
ı	Career	42/4
١	/ear	GP/G

2023	1/0
Career	8/3
<u>Year</u>	GP/GS
	- 4

Career	1//.
Year	GP/GS
2023	6/0
Career	20/0

Year	GP/GS
2023	9/9
Career	31/31

Year	GP/G
2023	8/
Career	44/





Defensive NOTES





#9 Nuer Gatkuoth

6-4, 230, r-So., Edmonton, AB, Canada

Saw first career start and playing time in the opener vs. Washington State Redshirted in 2022 after being forced to sit out of the situation due to an eligibility issue Earned Scout Team Special Teams Plaver of the Year award

Parents are originally from South Sudan

#34 Tony Pierce, Jr. 6-1, 250, Gr., Lake Alfred, Fla. Spent five seasons at North Dakota State, playing in 52 games with 19 starts Won three national championships with the Bison Is one of three transfers from NDSU (Dom Jones, Kobe Johnson)



#90 Grady Kelly

6-2, 285, r-So., Navarre, Fla.

Made his collegiate debut at Michigan in 2022, totalling two tackles Named Freshman All-American by College Football News

First career action came at Hawaiⁱi in 2021 Recorded his first tackle against Nevada in 2021

#95 Tyler Ouinn 6-1, 285, r-So., DeSoto, Texas Appeared in six games with debut at Michigan

Saw most extensive action of the season against Nevada, tallying his first solo tackle

Career 23/19 53 76 9.0 Car. Highs: Year GP/GS UT AT TT TFL 11 12 Car. Highs: 1.0

32 46

32 46

Year GP/GS UT AT TT SACK

2023 9/3 12 14 26

Car. Highs:

6.0

TFL

2.0





#94 Cam Bariteau

6-1, 300, Sr., Wareham, Mass.

Made his collegiate debut at Michigan helping on a pair of stops Started every game in 2022 except against Middle Tennessee

Career 25/17 12 25 37 Car. Highs:



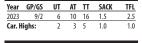


6-1, 290, Sr., Duncanville, Texas

6-2, 225, r-Fr., South Central LA, Calif.

Has played in 32 games for the Rams - the second most on the defensive side of the ball (Mo Kamara)

Had his first career sack at Middle Tennessee







#8 Mohamed Kamara

6-1, 250, Gr., Newark, N.J.

Moved into third all-time in program history with 27.0 career sacks (record is 33.0) Recovered a fumble for a touchdown at MTSU - his second of his career (first against Air Force, 2019)

One of six team captains and the third on defense (Henry Blackburn, Jack Howell)

Has played 46 games for Colorado State - most on the team

Had his most complete outing at Utah State, posting his first career sack and five tackles Redshirted his freshman season

rear	ur/us	UI	<u> AI</u>		JACK	1116
2023	9/8	20	21	41	10.5	13.0
Caree	r 46/29	84	80	164	28.0	41.5
Car. H	ighs:	5	7	8	3.5	4.0
Year	GP/GS	UT	AT	TT	SACK	TFL
2023	7/1	10	11	21	3.0	4.5





#42 Justin Sanchez

#96 Marshon Oxley

6-0, 230, Sr., Whittier, Calif.

#33 Tramayne Mejia-Paster 6-2, 225, Gr., Merced, Calif.

Made his first career start in the season opener against Washington State

Recorded a career-high five solo stops at Colorado Saw his first action with CSU against Sacramento State in 2022

Spent three seasons at El Camino Community College

Spent three seasons at California where he appeared in 20 games with five starts
Frequent participant in community service events in Merced including SWAG, an organization started by his uncle DeVon Hilliard that helps students meet their goals and obtain collegiate athletic scholarships





#30 Chase Wilson

#49 Buom Jock

6-1, 225, r-Jr., Arvada, Colo.

Recovered a fumble at Middle Tennessee during the final play of the game

Made his first career start in the season opener against Washington State
Appeared in four games prior to the 2022 season - two in 2021 before missing the season due to injury

Mother, Linda, and sister, Taylor, played sports at Regis in Denver

Saw his most extensive action of the season following the early ejection of Chase Wilson in the Boise State





#1 Chigozie Anusiem

6-1, 200, Gr., La Habra, Calif.

6-4, 230, Fr., Mankato, Minn.

Had a career-high five solo tackles against Colorado, including a TFL

Named first team All-Mountain West by PFF and honorable mention All-MW in 2022

Spent four seasons at Cal where he played 25 games with six starts, before starting at cornerback for the Rams for the last two seasons

A native of South Sudan, he shares historical and tribal lineages with teammate Nuer Gatkuoth

#22 TJ Crandall

6-1, 185, Fr., Sammamish, Wash.

One of two true freshmen on the depth chart (Jaylen Gardner)

Recorded his first career interception at Utah State, returning it for 25 yards Uncle, Xavier McDaniel, played basketball at Wichita State





#7 Dom Jones

6-2, 195, Gr., Duluth, Ga.

Spent four seasons at North Dakota State where he played in 41 games with nine starts Played in every game over his final three seasons with the Bison and won two national championships

Is one of three transfers from NDSU (Tony Pierce, Jr., Kobe Johnson)

#3 Ron Hardge III 6-0, 185, Gr., Hollywood, Fla. Made his first start for the Rams at Colorado and recovered a fumble for a touchdown

Spent two seasons at Oregon State where he appeared in 18 games with four starts

Transferred to Oregon State after one season at City College of San Francisco (2019)



#11 Henry Blackburn

6-0, 205, Sr., Boulder, Colo.

Notched the first INT of the season for the Rams at Colorado Recorded a pair of TFL in the season opener against Washington State

One of six team captains and the third on defense (Mohamed Kamara, Jack Howell)

Had eight pass breakups last season - second on the team

#19 Tyrell Grayson, Jr. 6-0, 195, r-Jr., Fresno, Calif. Spent four seasons at Utah Tech where he earned 2021 Hero Sports Freshman FCS All-American Honors and All-WAC first team honors in 2022

His father, Tyrell, played football at Fresno State



#17 Jack Howell

5-10, 200, Jr., Fort Collins, Colo.

Snagged an interception against Utah Tech, his first of the season and fifth of career Landed on three preseason award lists - Nagursrki, Bednarik, Thorpe One of six team captains and the third on defense (Henry Blackburn, Mohamed Kamara)

#20 Jaylen Gardner

Led the Rams and all of the nation's defensive backs with 108 total tackles in 2022

One of two true freshmen on the depth chart (Jaylen Gardner) Played both sides of the ball at TMI Episcopal Uncle, Justin, played football at Central Michigan

6-1, 210, Fr., San Antonio, Texas

Spent two seasons at Furman





#12 Dominic Morris

5-11, 180, Jr., Spring, Texas

Made the Southern Conference All-Freshman team in 2021

#19 Tyrell Grayson, Jr. 6-0, 195, r-Jr., Fresno, Calif Spent four seasons at Utah Tech where he earned 2021 Hero Sports Freshman FCS All-American Honors and All-WAC first team honors in 2022

His father, Tyrell, played football at Fresno State

v	CD/CC	117	4.7		CACV	751
rear	GP/GS	UT	AT	TT	SACK	TFI
2023	7/1	10	11	21	3.0	4.5
Car. Hi	ighs:	4	2	6	1.0	2.5
Year	GP/GS	UT	AT	TT	SACK	TF
2023	9/9	32	39	71	0.0	3.0
Caree	r 15/8	36	44	80	0.0	3.0
Car. Hi	ighs:			14	0.0	1.0
Year	GP/GS	UT	AT	TT	SACK	TFI
2023	9/0	1	5	8	0.0	0.0
Car. Hi	ighs:	5	4	7	1.0	1.5
	-					

caree	20/9	49	00	112	5.0	9.0
Car. H	lighs:				2.5	2.5
Year	GP/GS	UT	AT	TT	SACK	TFL
2023	8/0	11	17	28	0.0	0.5
Car. H	ighs:	5	4	9	0.0	0.5
Year	GP/GS	ШТ	ΛT	TT	TEI	INT/PD

GP/GS UT AT TT SACK

52 86

- Cui	41/43					1101/112
2023	8/8	25	16	41	2.5	1/1
Caree	r 45/26	74	43	117	3.5	1/17
Car. H	lighs:	6		11	1.0	1/3
Year	GP/GS	UT	AT	TT	TFL	INT/PD
2023	9/5	11	4	15	1.0	1/2
Car H	linhs:	4	2	4	1.0	1/1

Year	GP/GS	UI	AI	<u> </u>	TFL	INT/PD
2023	9/3	15	6	21	0.0	2/3
Caree	r 50/12	68	36	104	2.0	5/9
Car. H	ighs:	4	4	8	0.0	1/1
Year	GP/GS	UT	AT	TT	TFL	INT/PD
2022	0.13	_		12	0.0	0.13

Year	GP/GS	UI	AI		<u>IPL</u>	IN I/PU
2023	9/9	27	30	57	4.5	2/0
Caree	r 30/26	89	85	174	6.5	3/11
Car. H	ighs:	8	9	14	2.0	1/1
Year	GP/GS	UT	AT	TT	TFL	INT/PD
2022	5/1	1	6	10	۸	0/3

15

Car. Highs:

Car. Highs:

Year	GP/GS	UT	AT	TT	TFL	INT/PD
2023	9/9	32	56	88	0.5	1/2
Career	31/25	115	145	260	7.0	5/9
Car. Hi	ghs:				1.5	1/2
Year	GP/GS	UT	AT	TT	TFL	INT/PD
2023	9/0	12	7	18	0.5	0/1

7 19 3.0

ear	GP/GS	UT	AT	TT	TFL	INT/PD
023	7/3	13	14	27	0.5	0/1
areer	26/6	35	22	57	1.0	3/10
ar. Hi	ghs:				1.5	1/1

2 5

Year	GP/GS	UT	AT	TT	TFL	INT/PD
2023	5/1	4	6	10	0	0/2
Car. H	ighs:	15	7	19	3.0	1/2



Special Teams **NOTES**

Car. Highs:





#67 Jordan Noyes

#83 Bryan Hansen 6-3, 205, r-Fr., Colleyville, Texas

5-11, 195, Gr., Dartford, Kent, England

Spent three seasons at Utah where he appeared in 30 games

Played American football, soccer, rugby, and competed in gymnastics in England Married to the former Jordan Tulip and has a daughter, Scottie, as well as twins, Skye and Summer Ranks as the third-oldest player in college football heading into 2023 (Aug. 3, 1992)

Executed a successful onside kick against Boise State that was crucial in a 20-point rally to win Saw his first action of the season against Utah Tech handling kick off duties in Noyes' absence Walked on and redshirted as a freshman in 2022

Year	GP/GS	FG	FGA	Lg.	PAT	Pts.
2023	8/-	8	12	55	23-23	50
Career	39/-	17	23	55	78-78	136
Car. Hi	ghs:			55	5-5	
Year	GP/GS	FG	FGA	Lg.	PAT	Pts
2022		^		^	0.0	_





#41 Paddy Turner

6-5, 210, r-Jr., Ararat, VIC, Australia

Landed on the Ray Guy Award preseason lists for the best punter in the nation

Allowed just 5.57 yards per punt return in 2022, the second-best mark in the Mountain West and No. 33 overall nationally

Averaged 42.8 on his punts the final five games in 2022

Year	GP/GS	Punt	Yds.	Avg.	I-20	LG
2023	9/-		1,777	43.3	12	65
Career	21/-	107	4,358	40.7	25	65
Car. Hi	ghs	8	341		3	65





6-0, 215, Jr., Omaha, Neb.

• Spent one season at Butler Community College (2022) and one at Midland University (NAIA, 2021)







#4 Louis Brown IV

6-1, 190, So., South Los Angeles, Calif.

Has seen his role increase on kick return with injuries to Kobe Johnson and Avery Morrow Longest return came against Utah Tech for 32 yards

#25 Avery Morrow

Was CSU's lead back during the 2022 season leading the team with 866 yards on 173 careers

Finished the season with five 100-yard games, including a streak of three straight

Spent two seasons at Nevada where he played in 19 games

Year	PR/Yds.	Lg.	KR/Yds.	Lg.	TI
Car. Highs:			4/61	32	
Career	-/-	-	9/173	32	
			7/1/3	<u> </u>	





#14 Tory Horton

6-2, 190, Sr., Fresno, Calif.

5-11, 210, Jr., Seattle, Wash.

Started fielding punts in the game at Nevada in 2022 One of six team captains and the third on offense (Jacob Gardner, Dallin Holker)

Named Preseason All-Mountain West as a receiver and punt returner

Brother, Tim, was a two-time, first team All-MW CB at Boise St. and sister, Jeanne, is a pro volleyball player

Year	PR/Yds.	Lg.	KR/Yds.	Lg.	TD
2023	10/140	79	-/-	-	1
Career	21/311	79	-/-	-	2
Car. Highs:	3/92	79	-/-		1

2023 SCHEDULE NOTES AND RESULTS

DATE		OPPONENT (RECORD)	LOCATION	BROADCAST	TIME (MT)	RESULT/SERIES	NOTES
Sept. 2	AK	WASHINGTON STATE (4-5) Cougars	Fort Collins, Colo. Canvas Stadium	CBS Sports	5:00 PM	L, 24-50	Rams held to three points in first three quarters
Sept. 16	F	at #18 COLORADO (4-5) Buffaloes	Boulder, Colo. Folsom Field	ESPN	8:00 PM	L, 35-43 (2OT)	CSU had three 100-yard receivers for the first time in program history
Sept. 23	III.	at MIDDLE TENNESSEE (2-7) Blue Raiders	Murfreesboro, Tenn. Johnny "Red" Floyd Stadium	ESPN+	5:00 PM	W, 31-23	Rams score with all three teams to earn first win of the season
Sept. 30	UT	UTAH TECH (2-7) Trailblazers	Fort Collins, Colo. Canvas Stadium	MWN	5:00 PM	W, 41-20	Fowler-Nicolosi throws freshman record 462 yards and four TD
Oct. 7	STATE	at UTAH STATE (4-5) Aggies	Logan, Utah Maverik Stadium	MWN	6:00 PM	L, 24-44	Rams go up 17-0 in first 5 minutes before USU goes on 44-7 run
Oct. 14		BOISE STATE (4-5) Broncos	Fort Collins, Colo. Canvas Stadium	FS1	7:45 PM	W, 31-30	Rams overcome 30-10 deficit to score 21 in final 4 minutes for win
Oct. 21		at UNLV (7-2) Rebels	Las Vegas, Nev. Allegiant Stadium	MWN	5:00 PM	L, 25-23	CSU takes lead with :44 left to play but UNLV hits 28-yd FG to walkoff
Oct. 28	Ą	#19 AIR FORCE (8-1) Falcons	Fort Collins, Colo. Canvas Stadium	CBS Sports	5:00 PM	L, 13-30	CSU suffers sixth-straight loss to AF in snowy Canvas Stadium
Nov. 3	4	at Wyoming (6-3) Cowboys	Laramie, Wyo. War Memorial Stadium	CBS Sports	6:00 PM	L, 15-24	Rams turn ball over three times in 4th-straight road Border War loss
Nov. 11	₽-	SAN DIEGO STATE (3-6) Aztecs	Fort Collins, Colo. Canvas Stadium	CBS Sports	5:00 PM	SDSU, 22-14	Rams have lost the last six games at home to SDSU (2003)
Nov. 18	NEVADA	NEVADA (2-7) Wolf Pack	Fort Collins, Colo. Canvas Stadium	MWN	1:00 PM	CSU, 13-5	Norvell looks to go 2-0 against former team
Nov. 25		at HAWAII (3-7) Rainbow Warriors	Honolulu, O'ahu Clarence T.C. Ching Complex	Spectrum Sports	10:00 PM	CSU, 16-11	Rams spend Thanksgiving on the Island



Head Coach JAY NORVELL

6-15 OVERALL // SECOND YEAR

39-41 Overall/7th Year

Jay Norvell enters his second season at the helm of the Colorado State program and was named the 24th head coach in program history.

Norvell, who led the Nevada Wolf Pack to four bowl games in five seasons (2017-21) as head coach prior to coming to Fort Collins. has an offensive coaching acumen which is unquestioned after he built a conference title contender at Nevada over his five seasons. Former Wolf Pack quarterback Carson Strong was a two-time MW Offensive Player of the Year as Nevada led the MW in passing offense in 2021 at 365.8 yards per game. The Wolf Pack posted four-consecutive winning seasons under Norvell including a pair of bowl wins in 2018 (Arizona) and 2020 (Famous Idaho Potato).

Norvell's first season in Fort Collins may not have seen growth in the win-loss column from the team he inherited, but the cultural progress under Norvell's direction was undeniable.

The Rams posted a 3-9 record in his first season, a campaign which opened against CFP semifinalist Michigan and was filled with seven teams which advanced to the postseason. Starting three different quarterbacks during the season (all of whom were redshirt or true freshmen), the Rams showed signs of improvement on offense as the season progressed, averaging 247.3 yards of total offense the first half, improving to 324.1 the second half.

The same trend showed on defense, with the Rams going from 400.8 yards allowed to 309.1. Seven players were named All-Mountain West, including first-team selections for wideout Tory Horton and safety Jack Howell. Quarterback Clay Millen and defensive tackle Grady Kelly were named freshmen All-America by Pro Football Network.

After a difficult non-conference slate and a plethora of expected contributors opting to enter the transfer portal, the Rams became closer despite the departures and put the first victory of Norvell's Colorado State tenure on the board in dramatic fashion, winning on a walk-off field goal in the conference opener at Nevada. The conference season concluded with two more wins over Hawaii and a shut-out on Senior Day over New Mexico.

At times during the 2022 campaign, Norvell and his coaching staff were working with as few as 59 scholarship players on

the roster and even fewer available to play due to injury. Regardless, the Rams produced one of the league's toughest defenses in Mountain West play, holding opponents to an average of just 19.9 points. In the eight-game league schedule, Norvell's Rams, held together mostly by grit and hope, were non-competitive just once (at Boise State) and managed to keep their average margin of defeat to fewer than six points overall. Removing the Boise State game (49-10), the Rams were outscored by their opponents by less than one point on average.

Using his time at Nevada as the blueprint, Norvell set out to build the Colorado State program through recruiting ahead of the 2023 season. That blueprint resulted in the highest-rated recruiting classes in program history based on 247Sports' Composite rankings and the second-highest in the Mountain West by the same metric.

Off the field and the recruiting trail, Norvell's impact in the Fort Collins and Colorado State community was equally as significant. From the day Norvell stepped foot on campus, he was engaged with anyone interested in Colorado State University and Colorado State University and Colorado State Athletics. From speaking engagements to organizing a run for charity, Norvell has re-ignited a spark in the community around his program.

Perhaps his biggest and most notable introduction has been that of the Grit Run - a 5K fun-run around campus with all proceeds going to benefit research around cystic fibrosis, a disease which impacts his wife, Kim, on a daily basis. In it's first year, the Norvell's raised over \$20,000 to directly benefit the CF Foundation. The total was nearly doubled in year two with over \$40,000 going to research causes.

At Nevada, the Wolfpack enjoyed an immense turnaround under Norvell's leadership, and it paid off in the postseason honors as well. Including Strong's consecutive offensive player of the year awards, 16 Nevada student-athletes earned All-MW honors in 2021 led by first-team wide receiver Romeo Doubs, who finished the regular season ranked No. 12 nationally in receiving yards.

Strong concluded his 2021 campaign ranked top-10 nationally in completions per game (3rd; 30.4), passing yards (4th; 4,175), passing yards per game (5th; 347.9), passing touchdowns (6th; 36), completion percentage (8th; 69.9) and total offense (8th; 330.6).

In May 2021, Norvell was named the 2020-21 College Coach of the Year by the National Coalition of Minority Football Coaches. He is the first Black head coach in program history, and the first sitting head coach to be hired since Earle Bruce in 1989.

Norvell's resume and experiences reaches to all corners of college and professional football. He has spent time in the Big 10, Big 12, Pac-12, and NFL with the Indianapolis Colts and Oakland Raiders – a period that included an AFC Championship and appearance in Super Bowl XXXVII in 2002 under head coach Bill Callahan. During his time as an assistant, Norvell coached in every BCS bowl game during the BCS Era including the 2009 BCS National Championship with Oklahoma. Overall, he has been to 22 bowl games as both a player and a

An All-Big 10 defensive back during his playing career at lowa under legendary Hawkeyes coach Hayden Fry, Norvell got his first opportunity in coaching under Fry on the offensive side of the football. That move proved fruitful for the young graduate assistant in 1986.

Over stops at Oklahoma, Texas, and Arizona State, Norvell mixed his Air Raid-style offensive scheme with principles of under-center schemes employed in the NFL to put together a highly effective offensive machine. While coaching wide receivers at Oklahoma (2008-14), a period which also including serving as co-offensive coordinator (2011-14), Norvell mentored Oklahoma greats in Kenny Stills, Sterling Shephard and Ryan Broyles, who left Oklahoma as the NCAA's all-time leader in receptions.

A 1986 graduate of lowa, Norvell was an All-Big Ten defensive back and recorded a league-high seven interceptions in 1985 as he helped the Hawkeyes put together a 10-2 record, a conference championship and a spot in the Rose Bowl. He was a member of the Chicago Bears in 1987 before he began his coaching career as a graduate assistant at his alma mater.

Norvell, who hails from Madison, Wis., has a wife, Kim, and son, Jaden. He is the author of a book, "Complete Wide Receiver," which was published in 2012.



The Norvell **FILE**

Birthdate: March 28, 1963 (60 years old)

Hometown: Madison, Wisconsin lowa, 1986

Family: Wife: Kim, Son: Jaden

Coaching CAREER

	_	
1986-87	Iowa	Offensive GA
1988	Northern Iowa	Wide Receivers
1989-94	Wisconsin	Offensive Line
		Wide Receivers
		Special Teams
1995-97	Iowa State	Asst. HC/Quarterbacks
		Wide Receivers
1998-01	Indianapolis Colts	Wide Receivers
2002-03	Oakland Raiders	Tight Ends
2004-06	Nebraska	OC/Quarterbacks
2007	UCLA	Offensive Coordinator
		Quarterbacks
2008-10	Oklahoma	Asst. OC/Wide Receivers
2011-14	Oklahoma	Co-OC/Wide Receivers
2015	Texas	Wide Receivers
2016	Arizona State	Wide Receivers
		Passing Game Coord.

2017-21 Nevada Head Coach2022 Colorado State Head Coach

Year-by-Year **RECORDS**

Overall		39-41 (27-26)
2023	Colorado State	3-6 (1-4)
2022	Colorado State	3-9 (3-5)
2021	Nevada	8-4 (5-3)
2020	Nevada	7-2 (6-2)
2019	Nevada	7-6 (4-4)
2018	Nevada	8-5 (5-3)
2017	Nevada	3-9 (3-5)



ALL-TIME RECORD VS. OPPONENTS

Opponent	Record
Air Force	1-4
Arkansas State	1-0
Boise State	2-3
California	1-0
Colorado	0-1
Colorado State	2-1
Fresno State	2-3
Hawaii	4-2
Idaho State	1-1
Kansas State	0-1
Michigan	0-1
Middle Tennessee	1-1
Nevada	1-0
New Mexico	3-0
New Mexico State	1-0
Northwestern	0-1
Ohio	0-1
Oregon	0-1
Oregon State	1-0
Portland State	1-0
Purdue	1-0
Sacramento State	0-1
San Diego State	3-2
San Jose State	4-3
Toledo	1-1
Tulane	1-0
UNLV	4-2
Utah Tech	1-0
Utah State	1-3
UTEP	1-0
Vanderbilt	0-1
Washington State	0-3
Weber State	1-0
Wyoming	1-3

Bold indicates opponent on 2023 schedule

Norvell YEAR-BY-YEAR

2017	Nevada Wolf Pack (3-9, 3	8-5 MW)	
S 2	at Northwestern	L, 31-20	-
S 9	Toledo	L, 37-24	18,617
S 16	Idaho State	L, 30-28	16,394
S 23	at No. 18 Washington St	ate L, 45-7	-
S 30	at Fresno State*	L, 41-21	-
07	Hawai'i*	W, 35-21	16,566
O 14	at Colorado State*	L, 44-42	-
O 20	Air Force*	L, 45-42	16,789
N 4	at Boise State*	L, 41-14	-
N 11	San Jose State*	W, 59-14	14,604
N 18	at San Diego State*	L, 42-23	-
N 25	UNLV*	W, 23-16	17,359
2018	Nevada Wolf Pack (8-5, 5	5-3 MW)	
A 31	Portland State	W, 72-19	17,525
S 8	at Vanderbilt	L, 41-10	-
S 15	Oregon State	W, 37-35	20,462
S 22	at Toledo	L, 63-44	-
S 29	at Air Force*	W, 28-25	-
06	Fresno State*	L, 21-3	15,367
O 13	Boise State*	L, 31-27	21,431
O 20	at Hawai'i*	W, 40-22	-
O 27	San Diego State*	W. 28-24	14.545

2019	2019 Nevada Wolf Pack (7-6, 4-4 MW)					
A 30	Purdue	W, 34-31	20,144			
S 7	at 16 Oregon	L, 77-6	-			
S 14	Weber State	W, 19-13	14,174			
S 21	at UTEP	W, 37-21	-			
S 28	Hawai'i*	L 54-3	15,137			
O 12	San Jose State*	W, 41-38	15,311			
0 19	at Utah State*	L, 36-10	-			
O 26	at Wyoming*	L, 31-3	-			
N 2	New Mexico*	W, 21-10	15,631			
N 9	at 24 San Diego State*	W, 17-13	-			
N 23	at Fresno State*	W, 35-28	-			
N 30	UNLV*	L, 33-30 (OT)	16,683			
J 3	Ohio^	L, 30-21	-			
^ — F	^ — Famous Idaho Potato Bowl; Boise, Idaho					

 \land — Nova Home Loans Arizona Bowl; Tucson, Ariz.

W, 49-10

W, 21-12

L, 34-29

W, 16-13

13,755

O 28

N 3

N 11

N 18

N 24

Air Force*

at Hawaii*

at Wyoming*

San Diego State* Nevada*

N 10

N 24 at UNLV*

N 17

Colorado State*

D 29 vs. Arkansas State^

at San Jose State*

2020 Nevada Wolf Pack (7-2, 6-2 MW)					
O 24	Wyoming*	W 37-34	250		
O 31	at UNLV*	W 37-19	-		
N 5	Utah State*	W 34-9	250		
N 14	vs. New Mexico*	W 27-20	-		
N 21	San Diego State*	W 26-21	250		
N 28	at Hawai'i*	L 24-21	-		
D 5	Fresno State*	W 37-26	250		
D 12	vs. San Jose State*	L 30-20	-		
D 22	vs. Tulane^	W 38-27	-		
^ — F	^ — Famous Idaho Potato Bowl; Boise, Idaho				

,	JII I EAIL I	J	
2021	Nevada Wolf Pack (8-4, 5	-3 MW)	
S 4	at California	W, 22-17	35,117
S 11	Idaho State	W, 49-10	23,965
S 18	at 25 Kansas State	L, 38-17	48,768
02	at Boise State*	W, 41-31	-
09	New Mexico State	W, 55-28	21,448
016	Hawai'i*	W, 34-17	22,098
O 23	at Fresno State*	L, 32-34	33,012
O 29	UNLV*	W, 51-20	28,960
N 6	San Jose State*	W, 27-24	17,770
N 13	at San Diego State*	L, 21-23	11,821
N 19	Air Force*	L, 39-41	15,206
N 27	at Colorado State*	W, 52-10	17,465
2022	Colorado State Rams (3-	9, 3-5 MW)	
S 3	at Michigan	L, 7-51	109,575
S 10	Middle Tennessee	L, 19-34	27,641
S 17	at Washington State	L, 7-38	23,611
S 24	Sacramento State	L, 10-41	25,445
07	at Nevada*	W, 17-14	18,255
O 15	Utah State*	L, 13-17	35,009
O 22	Hawai'i*	W, 17-13	22,843
O 29	at Boise State*	L, 10-49	33,895
N 5	at San Jose State*	L, 16-28	16,382
N 12	Wyoming*	L, 13-14	30,300
N 19	at Air Force*	L, 12-24	20,121
N 25	New Mexico*	W, 17-0	20,107
2023	Colorado State Rams (3-	6, 1-4 MW)	
S 2	Washington State	L, 24-50	31,497
S 16	at Colorado	L, 35-43 (OT2)	53,141
S 23	at Middle Tennessee	W, 31-23	19,806
S 30	Utah Tech	W, 41-20	27,932
07	at Utah State*	L, 24-44	22,864
O 14	Boise State*	W, 31-30	34,901
O 21	at UNLV*	L, 23-25	22,585

L, 13-30

L, 15-25

22,570

27,905



Norvell **RECORD BOOK**

PASSING

Pas	sing Yards	Орр.	Date.	Yards
1.	Carson Strong (Nev)	at Fresno State	10/23/21	476
2.	B. Fowler-Nicolosi (CSU)	Utah Tech	9/30/23	462
3.	Ty Gangi (Nev)	at Colorado State	10/14/21	428
4.	Carson Strong (Nev)	Wyoming	10/24/20	420
5.	Carson Strong (Nev)	UNLV	10/29/21	417

Tou	ıchdown Passes	Opp.	Date.	TDs
1.	Carson Strong (Nev)	New Mexico State	10/9/21	6
2.	Carson Strong (Nev)	vs. Tulane	12/22/20	5
	Carson Strong (Nev)	Fresno State	12/5/20	5
4.	12 others with	-	-	4

Pas	s Attempts	Opp.	Date.	Atts.
1.	Carson Strong (Nev)	at Fresno State	10/23/21	61
2.	B. Fowler-Nicolosi (CSU)	at Utah State	10/7/23	57
3.	B. Fowler-Nicolosi (CSU)	Boise State	10/14/23	54
	Ty Gangi (Nev)	at San Diego State	11/18/17	54
	Carson Strong (Nev)	UNLV	11/30/19	54
	Carson Strong (Nev)	San Jose State	11/6/21	54
	Carson Strong (Nev)	Hawaii	10/16/21	54

Pass Completions		Opp.	Date.	Cmps.
1.	Carson Strong (Nev)	at Fresno State	10/23/21	49
2.	Carson Strong (Nev)	Wyoming	10/14/20	39
3.	Carson Strong (Nev)	UNLV	10/29/21	37
4.	Carson Strong (Nev)	Utah State	11/5/20	36
	Carson Strong (Nev)	San Jose State	11/6/21	36

RECEIVING

Rec	eiving Yards	Opp.	Date.	Yards
1.	Tory Horton (CSU)	Utah Tech	9/30/23	227
2.	Romeo Doubs (Nev)	at UNLV	10/31/20	219
3.	Brendan O'Leary-Orange ((Nev). at SDSU	11/18/17	214
4.	Romeo Doubs (Nev)	at Fresno State	10/23/21	203
5.	Elijah Cooks (Nev)	vs. Ohio	1/3/20	197

Receiving Touchdowns		Opp.	Date.	TDs
1.	Tory Horton (CSU)	Utah Tech	9/30/23	3
	Tory Horton (CSU)	Middle Tennessee	9/10/22	3
	Tory Horton (Nev)	Fresno State	12/5/20	3
	McLane Mannix (Nev)	Portland State	8/31/18	3
	Brendan O'Leary-Orange	(Nev). at SDSU	11/18/17	3
	Romeo Doubs (Nev)	Utah State	11/5/20	3
	Romeo Doubs (Nev)	vs. New Mexico	11/14/20	3

Receptions		Орр.	Date.	Recs.
1.	Romeo Doubs (Nev)	at Fresno State	10/23/21	19
2.	Tory Horton (CSU)	at Colorado	9/16/23	16
3.	Kaleb Fossum (Nev)	at Toledo	9/22/18	15
4.	Elijah Cooks (Nev)	vs. Ohio	1/3/20	14
5.	4 others with	-	_	12

RUSHING

shing Yards	Орр.	Date.	Yards
Kelton Moore (Nev)	Hawaii	10/7/17	216
Toa Taua (Nev)	at Toledo	9/22/18	170
Avery Morrow (CSU)	at Nevada	10/7/22	168
Toa Taua (Nev)	San Jose State	10/12/19	160
Avery Morrow (CSU)	Hawaii	10/24/22	147
	Kelton Moore (Nev) Toa Taua (Nev) Avery Morrow (CSU) Toa Taua (Nev)	Kelton Moore (Nev) Hawaii Toa Taua (Nev) at Toledo Avery Morrow (CSU) at Nevada Toa Taua (Nev) San Jose State	Kelton Moore (Nev) Hawaii 10/7/17 Toa Taua (Nev) at Toledo 9/22/18 Avery Morrow (CSU) at Nevada 10/7/22 Toa Taua (Nev) San Jose State 10/12/19

Rushing Touchdowns		Opp.	Date.	TDs
1.	Toa Taua (Nev)	at Toledo	9/22/18	3
2	8 others with	-	_	2

Rush Attempts		Орр.	Date.	Atts.
1.	Toa Taua (Nev)	San Jose State	10/12/19	34
2.	Toa Taua (Nev)	at San Jose State	11/17/18	29
3.	Avery Morrow (CSU)	Utah State	10/15/22	27
4.	Avery Morrow (CSU)	Hawaii	10/24/22	26
5.	Avery Morrow (CSU)	at Nevada	10/7/22	24

	AM - OFFENSE	
ta	l Yards	Yard
	Nevada vs. Colorado State, 11/10/18	6.
	Nevada vs. Portland State, 8/31/18	6.
	Colorado State vs. Utah Tech, 9/30/23	58
	Nevada vs. Idaho State, 9/11/21	5
	Nevada at Toledo, 9/22/18	5
ta	l Plays	Pla
	Nevada vs. Hawaii, 10/16/21	
	Nevada vs. UNLV, 11/30/19	
	Nevada vs. Idaho State, 9/16/17	
	Nevada vs. San Jose State, 10/12/19	
	Colorado State at Colorado, 9/16/23	
ta	l Points	Poir
	Nevada vs. Portland State, 8/31/18	
	Nevada vs. San Jose State, 11/11/17	
	Nevada vs. New Mexico State, 10/9/21	
	Nevada at Colorado State, 11/27/21	
	Nevada vs. UNLV, 10/29/21	
ak	est Yards Per Play	Y
9.	Nevada vs. Portland State, 8/31/18	10
	Colorado State vs. Utah Tech, 9/30/23	9
	Nevada at UNLV, 10/31/20	9
	Nevada vs. Idaho State, 9/11/21	
_	Nevada vs. Colorado State, 3/11/21	
E/	AM - DEFENSE	
	est Yards Allowed	Yar
w	Colorado State vs. New Mexico, 11/25/22	1
W	Nevada vs. Weber State, 9/14/19	1
w	1 1 1 1 1 1 1 1 1 1 1 1 1 1 1 1 1 1 1 1	
W	Nevada at San Jose State, 11/17/18	2
W	Nevada at San Jose State, 11/1//18 Nevada vs. Utah State, 11/5/20	
W		2
	Nevada vs. Utah State, 11/5/20	2
	Nevada vs. Utah State, 11/5/20 Nevada at Air Force, 9/29/18	2
	Nevada vs. Utah State, 11/5/20 Nevada at Air Force, 9/29/18 est Points Allowed	2
w	Nevada vs. Utah State, 11/5/20 Nevada at Air Force, 9/29/18 est Points Allowed Colorado State vs. New Mexico, 11/25/22 Nevada vs. Utah State, 11/5/20	2
	Nevada vs. Utah State, 11/5/20 Nevada at Air Force, 9/29/18 est Points Allowed Colorado State vs. New Mexico, 11/25/22 Nevada vs. Utah State, 11/5/20 Nevada vs. Colorado State, 11/10/18	2
w	Nevada vs. Utah State, 11/5/20 Nevada at Air Force, 9/29/18 est Points Allowed Colorado State vs. New Mexico, 11/25/22 Nevada vs. Utah State, 11/5/20	2 2 2 Poi n



This Week IN HISTORY



Veterans Day Salute: Remembering Col Bill Woods By John Hirn, CSU Historian

If you ever spent any time in the former athletes lounge at Hughes Stadium on a gameday, you were sure to hear somebody say, "Colonel, how are you today?" or "Hello Colonel Woods!" Many CSU faithful knew Bill Woods as "The Colonel," but maybe not all knew what he meant to CSU as a retired US Army Colonel. Woods helped preserve a tradition at CSU which lives on today and was a two-time alumni award winner. On Sept. 7, 2023, Bill passed away at the age of 87, so we look back on his contribution to CSU and his military career as we salute our veterans this week.

William B. Woods was born on March 14, 1936, in Fort Collins and was raised in Loveland where he attended Loveland High School playing multiple sports. His father, William A. Woods attended Colorado Agricultural College in 1928, playing football and was a member of the SAE fraternity. The younger Bill Woods was a freshman at Colorado A&M in 1954, playing football and running track for the Rams. An injury to his leg knocked him off his feet for six months and his football career ended too soon.

Bill found his niche not only in track and field, but as a member of the SAE fraternity and also in the military science department. He met a cheerleader named Janice who he married in 1957, one year before he graduated in 1958. From there Bill decided to pursue a career in the military settling with the 4th Infantry Medical Battalion. He received his master's degree in education from Trinity University along with a master's degree from Baylor in Hospital Administration.

Bill served in the 4th Infantry as a hospital administrator, serving one tour of duty in Vietnam while his wife Jan remained home in San Antonio with their two sons Greg and Brad. Bill retired as a Colonel after 25 years in the Army and he moved back to Fort Collins where his sons also attended and also graduated from CSU. After arriving in Fort Collins, Bill met with one of his former assistant coaches, Fum McGraw, who at the time was the athletic director at their alma mater.

Bill asked Fum what he could do to help CSU now that he had come back home, Fum said he would think about what Bill could do for CSU. A day later, the legendary McGraw called Bill back and asked if he would organize and run the annual painting of the "A" moniker for the school. It had not been painted in recent years, so Bill took on a 33-year passion to organize the crew that painted the "A", now on the clock annually. Nobody better to organize this than a retired colonel. Ironically, Bill's dad also was among those who painted the "A" back in 1928, a photo of his father's class painting the moniker hangs in his home.

Bill Woods did more than just organize the painting of the "A," he and his wife Jan also traveled to every bowl game played by the CSU Rams since 1990. They both would greet you at the west entrance of Hughes Stadium on gameday, Bill standing close to the former athletes lounge seeing many of his fellow alums. They had season tickets from the time they arrived back in Fort Collins to today and were named the 2004 Larry LaSasso Spirit Award winners and in 2009 won the Jim and Nadine Henry Distinguished Alumni Award.

Another of Bill's passions was his commitment to his former fraternity, SAE. Bill not only oversaw the local chapter as an advisor for 30 years, but he also served as the national president for SAE for two years. A brick from the old SAE house was given to him as thanks to his many years working with the SAE chapter. One of Bill's greatest accomplishments that gave back to his community was his involvement in establishing the Northern Colorado Honor Flight. The Honor Flight takes thousands of veterans from all over the nation of every era to Washington DC to see the monuments and city in a two-day tour. Bill helped establish the Northern Colorado Honor Flight and it was not until 2019 when he finally was able to take the trip himself, just before the COVID shutdown.

Bill Woods was among the 100s of former CSU student-athletes that have served in our military since the Spanish American War era. He was among the elite who made a career out of the military and not only gave back to his alma mater, but also to the Fort Collins community. We salute Bill and all others who served in our military on this Veteran's Day Week.



SEASON CAPTAINS NAMED

At the conclusion of the 2023 camp calendar, Colorado State's players voted on their season-long captains. While there is no set number, six players received the honor from their teammates and will serve as captains for the team this season.

COLORADO STATE 2023 CAPTAINS

DB Henry Blackburn	First-Time Captain (2023)	WR Tory Horton	First-Time Captain (2023)
OL Jacob Gardner	Two-Time Captain (2022-23)	DB Jack Howell	First-Time Captain (2023)
TE Dallin Holker	First-Time Captain (2023)	DL Mohamed Kamara	First-Time Captain (2023)

THE ROSTER REBUILD CONTINUES.

To say the 2023 roster is not the same as the roster Norvell and Co. inherited just one full season ago would be an understatement. In his first class, Norvell brought in **52** new players for the 2022 team including **23** via the portal or junior college route. In 2023, the first *true* recruiting class for Norvell, the numbers are even more staggering.

2023 ROSTER BY THE NUMBERS

Newcomers Overall	56	On Roster since	
Scholarship Newcomers	45	2019	2
Transfers Newcomers (Portal/JUCO)	25	2020	9
		2021	19

THE REAL-LIFE REPLACEMENTS

As the great Jimmy McGinty once said, "They all played football somewhere. They all have something unique to bring to the game." Nowhere is that more true than Colorado State's 2023 roster which has perhaps the most unique collection of stories and backgrounds on any team in America. Below is just a sampling of some of the individual stories.

2023 ROSTER STORIES

Ethen Erickson, OL		Arnold amateur strongman champion
Nuer Gatkuoth, DL and Buom Jock, LB		Families both belong to the Nuer tribe and immigrated
		from South Sudan to escape civil war
Hidetora Hanada, DL		Sumo champion in his native Japan; Began football training in Dec. 2022
Tory Horton, WR	Brother, Tyler, pl	ayed football at Boise State; Sister, Jeane, was an All-American at UTEP (VB)
Jack Howell, DB		Father, John, was a four-time letterman at CSU and Super Bowl champion
Clay Millen, QB	Father, Hu	gh, spent 10 years as an NFL quarterback including two (1994-95) in Denver
	Brother, Co	ale, plays quarterback at Connecticut; Mother, Michelle, is a Colorado native
Jordan Noyes, K		3rd-oldest player in the FBS; Married father of three
Paddy Turner, P	Aussie-pu	ınter whose father, Scott, was a professional football (AFL) for Richmond FC

THE TRENCHES. THE TRENCHES. THE TRENCHES.

Since taking over the reins of the program, nowhere has the roster transition been more drastic than on the offensive line. There is just **one** scholarship offensive lineman on the 2023 roster who was on the team when Jay Norvell took over: Brian Crespo-Jaquez. In fact, Crespo-Jaquez is the *only* offensive scholarship holdover inherited by Norvell on the 2023 team. To build the offensive front, Norvell and line coach Bill Best brought in 11 new offensive lineman in the most recent signing class including eight via the portal or junior college.

OFFENSIVE LINE NEWCOMERS

NAME	PREVIOUS SCHOOL
Jakob Belton	Long Beach City College (JC)
Andrew Cannon	Nevada (FBS)
Ethen Erickson	Chaffey College (JC)
Saveyon Henderson	Lane College (DII)
Cameron Jackson	Dupage (JC)
Oliver Jervis	Monmouth (FCS)

NAME	PREVIOUS SCHOOL
Bobby Lawrence	Missorui (FBS)
Christian Martin	Destrehan (HS)
Tanner Morley	Valor Christian (HS)
Drew Moss	Lamar (FCS)
Aitor Urionabarrenechea	Chaminade (HS)

RECORD Breakd	0W	N	
	2023		rogran
September	2-2	2-6	W2
October	1-3	3-5	L2
November	0-1	1-4	L1
December	0-0	0-0	L5
Colorado State's Conference Record			
at home	1-1	3-3	L1
on the road	0-3	1-6	L6
Colorado State's Non-Conference Record.			
at home	1-1	1-3	W1
on the road	1-1	1-3	W1
neutral	0-0	0-0	L4
Colorado State's Record in Games	1-1	3-3	L1
decided by 7 pts or less in overtime	0-1	0-1	L1
vs. ranked opponents at home	0-1	0-1	L9
vs. ranked opponents away/neutral	0-1	0-2	L17
Away/neutral during the day	0-0	0-2	L3
Away/neutral at night	1-4	2-6	L3
Home during the day	0-0	2-2	W2
Home at night	2-2	2-6	L1
Colorado State's Record When Scoring			
less than 20 points	0-2	3-9	L2
20+ points	3-4	3-4	L1
30+ points	3-1	3-1	W3
the first points	2-2 1-4	4-4 2-9	L1 L3
after the opponent		Z-7	LJ
Colorado State's Record When Allowing less than 20 points	0-0	3-2	W1
20+ points	3-6	3-12	L3
30+ points	1-4	1-9	L1
Colorado State's Record When		.,	
leading after the 1st quarter	1-1	3-3	L1
trailing after the 1st quarter	1-3	2-9	L2
tied after the 1st quarter	1-2	1-2	L1
leading at halftime	1-2	3-5	L1
trailing at halftime	2-2	3-7	L1
tied at halftime	0-2	0-2	L2
leading after the 3rd quarter	1-1	3-2	W1 L3
trailing after the 3rd quarter tied after the 3rd quarter	1-0	2-12 1-0	W1
· · · · · · · · · · · · · · · · · · ·	1-0	1-0	VV I
Colorado State's Record With less than 300 yards total offense	0-1	1-7	L2
300+ yards total offense	3-5	5-6	L2 L2
400+ yards total offense	3-1	3-2	W2
500+ yards total offense	1-0	1-0	W1
a 100-yard rusher	0-0	3-3	L2
less than 100 rushing yards	3-4	4-10	L2
100+ yards rushing	0-2	2-4	L4
200+ yards rushing	0-0	1-0	W1
less than 100 passing yards	0-0	1-0	W1
100+ yards passing 200+ yards passing	3-6	5-14 4-10	L3
200+ yards passing 300+ yards passing	3-6 3-2	3-3	L3 W3
Colorado State's Record When Allowing			***3
less than 200 total yards	0-0	1-0	W3
less than 300 total yards	0-1	2-2	L1
less than 400 total yards	2-2	5-7	L2
400+ total yards	1-4	1-7	L2
a 100-yard rusher	1-3	1-5	L2
less than 100 yards rushing	0-2	2-3	L2
100+ yards rushing	3-4	4-12	L3
less than 300 yards passing	3-2	6-10	L2
300+ yards passing	0-4	0-5	L5
Colorado State's Record When			
committing no turnovers	0-0	1-0	W1
winning the turnover battle	2-0	3-1	W3
	0-2	1-5	L2 L3
	1. /		
losing turnover battle	1-4	2-8 2-5	
equal turnovers as opponent losing turnover battle running more plays than opponent running fewer plays than opponent	1-4 1-1 2-3	2-6 2-5 4-9	W1 L3



COLORADO STATE START CHART

OFFENSE			
Player	2023	Streak	Career
Louis Brown IV, WR	7	-	9
Andrew Cannon, OL	9	9	9/12
Brian Crespo-Jaquez, OL	-	-	1
Brayden Fowler-Nicolosi, QB	8	8	9
Mehki Fox, WR	-	-	1
Jacob Gardner, OL	9	21	21/42
Dylan Goffney, WR	6	6	6/11
Caleb Goodie, WR	1	-	1
Keegan Hamilton, OL	-	-	3
Saveyon Henderson, OL	9	9	9
Dallin Holker, TE	9	9	9/13
Tory Horton, WR	9	21	21/23
Oliver Jervis, OL	9	9	9/33
Kobe Johnson, RB	1	-	1/17
Clay Millen, QB	1	-	11
Peter Montini, TE	-	-	2
Avery Morrow, RB	4	-	12
Drew Moss, OL	9	9	9/31
Justus Ross-Simmons, WR	5	1	15
Dane Olson, WR	-	-	2
Giles Pooler, QB	-	-	2 1 3
Vann Schield, RB	3	2	3
Jordan Williams, TE	-	-	2

DEFENSE

<u></u>			
Player	2023	Streak	Career
Chigozie Anusiem, DB	8	-	20/26
Cam Bariteau, DL	8	-	19
Henry Blackburn, DB	9	17	26
TJ Crandall, DB	5	3	5
Nuer Gatkuoth, DL	7	-	7
Tyrell Grayson, DB	1	-	1/24
Brandon Guzman, DB	-	-	8
Ron Hardge III, DB	2	-	2/6
Ayden Hector, DB	4	-	11/13
Jack Howell, DB	9	16	25
Dom Jones, DB	3	1	3/12
Mohamed Kamara, DL	8	6	30
Grady Kelly, DL	9	17	19
James Mitchell, DL	2	2	2
Dominic Morris, DB	3	1	3/6
Tony Pierce, Jr., DL	2	-	2/20
Justin Sanchez, LB	9	9	9
Chase Wilson, LB	9	9	9

Career numbers for Div. 1 transfers with starts shown as CSU games started/Career games started

2023 MOUNTAIN WEST **STANDINGS**

	Overall	MW
Air Force	8-1	6-0
All Force	0-1	0-0
Fresno State	8-1	4-1
UNLV	7-2	4-1
Boise State	4-5	3-2
San Jose State	4-5	3-2
Wyoming	6-3	3-2
Nevada	2-7	2-3
Utah State	4-5	2-3
Colorado State	3-6	1-4
New Mexico	3-6	1-4
San Diego State	3-6	1-4
Hawai'i	3-7	1-4

RECRUITING READS

While he's doing all that travel constructing a roster, Jay Norvell is known to tear through a book or two. A well-read coach by any standard, a published author of his own, here are some of Jay Norvell's recommended readings.

NORVELL'S FAVORITE READS

Grit, Angela Duckworth
The Compound Effect, Darren Hardy
The Science of Hitting, Ted Williams
The One Thing, Gary Keller and Derard Barton
Moneyball, Michael Lewis
Mindset, Carol S. Dweck, Ph. D.

Leonardo da Vinci, Walter Isaacson The Culture Code, Daniel Coyle Systemology, David Jenyns Becoming Supernatural, Joe Dispenza The Snowball, Alice Schroeder

THE COMMITMENT CONTINUUM

On the topic of good reads, another of Norvell's implementations since arriving at Colorado State has been pulled from the author Jeff Janssen: the Commitment Continuum. The simple guide includes six ranges of commitment to the organization's goals: Resistant, Reluctant, Existent, Compliant, Committed, and Compelled.

Each week during summer conditioning, Colorado State's positional leaders - not the coaches - sort each member of their position group into one of those six categories for everyone in the program to see. Entering the 2023 season, every member of the roster was placed at Compliant or higher with the majority in the Committed and Compelled categories.

THE COMMITMENT CONTINUUM



HOME GROWN RAMS

Colorado State's roster features 29 players from the state of Colorado - by far the most among the three FBS schools in the state (Air Force - 9; Colorado - 12) - and seven from the northern Colorado area. Of those 29, eight are listed on the preseason two-deep.

LOCAL RAMS ON THE TWO-DEEP

OFFENSE		
Cameron Cooper, OL	Aurora	
Brian Crespo-Jaquez, OL	Fort Collins	
Keegan Hamilton, OL	Denver	
Dawson Menegatti, WR	Pueblo West	

DEFENSE	
Henry Blackburn, DB	Boulder
Jack Howell, DB	Fort Collins
Jaseim Mitchell, LB	Colorado Springs
Chase Wilson, LB	Arvada

WATCH LIST RAMS

Home to more consensus All-Americans since 2014 than any school from a Group of 5 conference, Colorado State is no stranger to the national watch list catalog. Headed into the 2023 season, 12 Rams appeared on 30 lists overall, led by safety Jack Howell, wide receiver Tory Horton, and defensive end Mohamed Kamara.

RAMS ON NATIONAL WATCH LISTS

NAME	PRESEASON HONORS
Chigozie Anusiem, DB	PFF, 1st Team
Henry Blackburn, DB	PFF, 3rd Team
Jacob Gardner, OL	Phil Steele,1st Team
Ayden Hector, DB	PFF, 2nd Team
Tory Horton, WR	League, 1st Team
	Athlon, 1st Team
	Phil Steele, 1st Team
	PFF, 1st Team
Biletnikoff, Hornung, Maxwel	l, Senior Bowl Watch Lists
Jack Howell, DB	League, 1st Team
	Athlon, 1st Team
	Phil Steele, 1st Team
	PFF, 1st Team
Bednarik, Bu	tkus, Thorpe Watch Lists

NAME	PRESEASON HONORS
Kobe Johnson, RB	Doak Walker Watch List
Mohamed Kamara, DL	League, 1st Team
	Athlon, 1st Team
	Phil Steele, 1st Team
	PFF, 1st Team
Grady Kelly, DL	Phil Steele, 3rd Team
	PFF, 3rd Team
Clay Millen, QB	Phil Steele, 4th Team
Justus Ross-Simmons, WR	Phil Steele, 3rd Team
	PFF, 3rd Team
Paddy Turner, P	Ray Guy Watch List



#NEXTLEVELRAMS

Colorado State boasts **10** Rams on rosters in the National Football League. The newest additions to the NFL ranks this season include Dequan Jackson, a four-time captain at CSU, who secured a practice squad spot as an undrafted free agent in his hometown and Barry Wesley, who spent the 2022 season in the XFL before earning a spot in Atlanta.

NAME, POS. (Years Lettered)	TEAM	53	PS	INJ
Shaquill Barrett, DL (2011-13)	Tampa Bay Buccaneers	✓	-	-
Michael Gallup, WR (2016-17)	Dallas Cowboys	✓	-	-
Dequan Jackson, LB (2018-22)	Jacksonville Jaguars	-	✓	-
Manny Jones, DL (2018-21)	New England Patriots	-	✓	-
Trey McBride, TE (2018-21)	Arizona Cardinals	✓	-	-
Adam Prentice, FB (2017-19)	New Orleans Saints	✓	-	-
Trent Sieg, LS (2014-17)	Dallas Cowboys	✓	-	-
Ryan Stonehouse, P (2018-21)	Tennessee Titans	✓	-	-
Barry Wesley, OL (2018-21)	Atlanta Falcons	-	✓	-

In 2022, **Ryan Stonehouse** - the NCAA career record holder for punt average (47.8) - beat out 13-year veteran punter Brett Kern in camp to take over the starting punting duties for the Tennessee Titans. All he did as a rookie is do what he always has done: break records. Stonehouse broke Sammy Baugh's 80-plus year old record with a single-season mark of 53.1 yards per kick. He earned All-Pro recognition along the way.

20 SEASONS SINCE THE 2002 MW CHAMPIONSHIP TEAM

Colorado State owns three Mountain West championships (1999, 2000, 2002) including three of the first four ever crowned since the league's creation in 1999. However, since that last title in 2002, success has been sporadic for the program. Below are the numbers of the 20 seasons since that championship which include 13 non-winning seasons, five bowl games, and six head coaches.

SINCE 2002 BY THE NUMBERS

YEAR	RECORD (MW	NOTES
2003	7-6 (4-3)	
2004	4-7 (3-4)	
2005	6-6 (5-3)	
2006	4-8 (1-7)	
2007	3-9 (2-6)	Sonny Lubick's final season
2008	7-6 (4-4)	Steve Fairchild's first season
2009	3-9 (0-8)	
2010	3-9 (2-6)	
2011	3-9 (1-6)	
2012	3-8 (3-5)	Jim McElwain's first season
2013	8-6 (5-3)	New Mexico Bowl
2014	10-3 (6-2)	Las Vegas Bowl

YEAR	RECORD (MW)	NOTES
2015	7-6 (5-3)	Mike Bobo's first season
		Arizona Bowl
2016	7-6 (5-3)	Idaho Potato Bowl
2017	7-6 (5-3)	New Mexico Bowl
2018	3-9 (2-6)	
2019	4-8 (3-5)	
2020	1-3 (1-3)	Steve Addazio's first season
2021	3-9 (2-6)	
2022	3-9 (3-5)	Jay Norvell's first season
2023	3-6 (1-4)	

Overall: 99-148 (.404) Conference: 63-95 (.404)

THE NEW RAM WALK

Under Norvell, Colorado State hosts **two** Ram Walks. One is the standard walk for the public to see the team enter Canvas Stadium prior to the game. The other is a more private affair.

On the night before every game, home and away, when the team goes to the stadium for walk-through, former CSU lettermen are invited back to walk the field, arms locked together, with the current players. Only current players and former players are allowed to participate, meaning Norvell and every staff member is prohibited from being involved.

At the end of the 100-yard walk, two alumni are selected to speak privately to the team about their experiences in the Green and Gold. Current players are encouraged to spend the first 50 yards thinking about the next day's game and the final 50 yards thinking about how they will honor the former players.

2023 MW PLAYERS OF THE WEEK

Aug. 28	
Offense:	Nick Nash, San Jose State
Defense:	Cody Moon, San Diego State
Special Teams:	Jack Browning, San Diego State
Freshman:	Pofele Ashlock, Hawaii
Sept. 4	
Offense:	Mikey Keene, Fresno State
Defense:	Levelle Bailey, Fresno State
Special Teams:	John Hoyland, Wyoming
Freshman:	Pofele Ashlock, Hawaii
Sept. 11	
Offense:	Dylan Hopkins, New Mexico
Defense:	Alex Mock, Air Force
Special Teams: Freshman:	Matthew Dapore, Air Force Matthew Coleman, San Jose State
	Matthew Coleman, Jan Jose State
Sept. 18 Offense:	Emmanuel Michel, Air Force
Defense:	Carlton Johnson, Fresno State
Special Teams:	Jose Pizano, UNLV
Freshman:	Jayden Maiava, UNLV
Sept. 25	,
Offense:	Ashton Jeanty, Boise State
Defense:	Wrook Brown, Wyoming
Special Teams:	Jakorey Hawkins, Wyoming
Freshman:	Jai'den Thomas, UNLV
Oct. 2	
Offense:	Zac Larrier, Air Force
Defense:	Wyett Ekeler, Wyoming
Special Teams:	Ike Larsen, Utah State
Freshman:	Brayden Fowler-Nicolosi, CSU
Oct. 9	
Offense:	Andrew Peasley, Wyoming
Defense:	Ike Larsen, Utah State
Special Teams: Freshman:	James Ferguson-Reynolds, Boise State
	Maddux Madsen, Boise State
Oct. 16	
	Vaires Dalainessa Cara Jane Chaha
Offense:	Kairee Robinson, San Jose State
Defense:	Trey Taylor, Air Force
	Trey Taylor, Air Force Jack Browning, San Diego State
Defense: Special Teams: Freshman:	Trey Taylor, Air Force
Defense: Special Teams:	Trey Taylor, Air Force Jack Browning, San Diego State Brayden Fowler-Nicolosi, CSU
Defense: Special Teams: Freshman: Oct. 23	Trey Taylor, Air Force Jack Browning, San Diego State
Defense: Special Teams: Freshman: Oct. 23 Offense:	Trey Taylor, Air Force Jack Browning, San Diego State Brayden Fowler-Nicolosi, CSU Dylan Hopkins, New Mexico
Defense: Special Teams: Freshman: Oct. 23 Offense: Defense:	Trey Taylor, Air Force Jack Browning, San Diego State Brayden Fowler-Nicolosi, CSU Dylan Hopkins, New Mexico Jer'Marius Lewis, New Mexico
Defense: Special Teams: Freshman: Oct. 23 Offense: Defense: Special Teams:	Trey Taylor, Air Force Jack Browning, San Diego State Brayden Fowler-Nicolosi, CSU Dylan Hopkins, New Mexico Jer'Marius Lewis, New Mexico Jose Pizano, UNLV
Defense: Special Teams: Freshman: Oct. 23 Offense: Defense: Special Teams: Freshman: Oct. 30 Offense:	Trey Taylor, Air Force Jack Browning, San Diego State Brayden Fowler-Nicolosi, CSU Dylan Hopkins, New Mexico Jer'Marius Lewis, New Mexico Jose Pizano, UNLV Jayden Maiva, UNLV Eric McAlister, Boise State
Defense: Special Teams: Freshman: Oct. 23 Offense: Defense: Special Teams: Freshman: Oct. 30 Offense: Defense:	Trey Taylor, Air Force Jack Browning, San Diego State Brayden Fowler-Nicolosi, CSU Dylan Hopkins, New Mexico Jer'Marius Lewis, New Mexico Jose Pizano, UNLV Jayden Maiva, UNLV Eric McAlister, Boise State Dean Clark, Fresno State
Defense: Special Teams: Freshman: Oct. 23 Offense: Defense: Special Teams: Freshman: Oct. 30 Offense: Defense: Special Teams:	Trey Taylor, Air Force Jack Browning, San Diego State Brayden Fowler-Nicolosi, CSU Dylan Hopkins, New Mexico Jer'Marius Lewis, New Mexico Jose Pizano, UNLV Jayden Maiva, UNLV Eric McAlister, Boise State Dean Clark, Fresno State Brandon Talton, Nevada
Defense: Special Teams: Freshman: Oct. 23 Offense: Defense: Special Teams: Freshman: Oct. 30 Offense: Defense: Special Teams: Freshman:	Trey Taylor, Air Force Jack Browning, San Diego State Brayden Fowler-Nicolosi, CSU Dylan Hopkins, New Mexico Jer'Marius Lewis, New Mexico Jose Pizano, UNLV Jayden Maiva, UNLV Eric McAlister, Boise State Dean Clark, Fresno State
Defense: Special Teams: Freshman: Oct. 23 Offense: Defense: Special Teams: Freshman: Oct. 30 Offense: Defense: Special Teams: Freshman: Nov. 6	Trey Taylor, Air Force Jack Browning, San Diego State Brayden Fowler-Nicolosi, CSU Dylan Hopkins, New Mexico Jer'Marius Lewis, New Mexico Jose Pizano, UNLV Jayden Maiva, UNLV Eric McAlister, Boise State Dean Clark, Fresno State Brandon Talton, Nevada Maddux Madsen, Boise State
Defense: Special Teams: Freshman: Oct. 23 Offense: Defense: Special Teams: Freshman: Oct. 30 Offense: Defense: Special Teams: Freshman: Nov. 6 Offense:	Trey Taylor, Air Force Jack Browning, San Diego State Brayden Fowler-Nicolosi, CSU Dylan Hopkins, New Mexico Jer'Marius Lewis, New Mexico Jose Pizano, UNLV Jayden Maiva, UNLV Eric McAlister, Boise State Dean Clark, Fresno State Brandon Talton, Nevada Maddux Madsen, Boise State Ricky White, UNLV
Defense: Special Teams: Freshman: Oct. 23 Offense: Defense: Special Teams: Freshman: Oct. 30 Offense: Defense: Special Teams: Freshman: Nov. 6 Offense: Defense:	Trey Taylor, Air Force Jack Browning, San Diego State Brayden Fowler-Nicolosi, CSU Dylan Hopkins, New Mexico Jer'Marius Lewis, New Mexico Jose Pizano, UNLV Jayden Maiva, UNLV Eric McAlister, Boise State Dean Clark, Fresno State Brandon Talton, Nevada Maddux Madsen, Boise State Ricky White, UNLV Ike Larsen, Utah State
Defense: Special Teams: Freshman: Oct. 23 Offense: Defense: Special Teams: Freshman: Oct. 30 Offense: Defense: Special Teams: Freshman: Nov. 6 Offense: Defense: Special Teams: Freshman:	Trey Taylor, Air Force Jack Browning, San Diego State Brayden Fowler-Nicolosi, CSU Dylan Hopkins, New Mexico Jer'Marius Lewis, New Mexico Jose Pizano, UNLV Jayden Maiva, UNLV Eric McAlister, Boise State Dean Clark, Fresno State Brandon Talton, Nevada Maddux Madsen, Boise State Ricky White, UNLV Ike Larsen, Utah State Malik Sherrod, Fresno State
Defense: Special Teams: Freshman: Oct. 23 Offense: Defense: Special Teams: Freshman: Oct. 30 Offense: Defense: Special Teams: Freshman: Nov. 6 Offense: Defense: Special Teams: Freshman: Nov. 6 Offense: Defense: Special Teams: Freshman:	Trey Taylor, Air Force Jack Browning, San Diego State Brayden Fowler-Nicolosi, CSU Dylan Hopkins, New Mexico Jer'Marius Lewis, New Mexico Jose Pizano, UNLV Jayden Maiva, UNLV Eric McAlister, Boise State Dean Clark, Fresno State Brandon Talton, Nevada Maddux Madsen, Boise State Ricky White, UNLV Ike Larsen, Utah State
Defense: Special Teams: Freshman: Oct. 23 Offense: Defense: Special Teams: Freshman: Oct. 30 Offense: Defense: Special Teams: Freshman: Nov. 6 Offense: Defense: Special Teams: Freshman: Nov. 13	Trey Taylor, Air Force Jack Browning, San Diego State Brayden Fowler-Nicolosi, CSU Dylan Hopkins, New Mexico Jer'Marius Lewis, New Mexico Jose Pizano, UNLV Jayden Maiva, UNLV Eric McAlister, Boise State Dean Clark, Fresno State Brandon Talton, Nevada Maddux Madsen, Boise State Ricky White, UNLV Ike Larsen, Utah State Malik Sherrod, Fresno State
Defense: Special Teams: Freshman: Oct. 23 Offense: Defense: Special Teams: Freshman: Oct. 30 Offense: Defense: Special Teams: Freshman: Nov. 6 Offense: Defense: Special Teams: Freshman: Nov. 13 Offense:	Trey Taylor, Air Force Jack Browning, San Diego State Brayden Fowler-Nicolosi, CSU Dylan Hopkins, New Mexico Jer'Marius Lewis, New Mexico Jose Pizano, UNLV Jayden Maiva, UNLV Eric McAlister, Boise State Dean Clark, Fresno State Brandon Talton, Nevada Maddux Madsen, Boise State Ricky White, UNLV Ike Larsen, Utah State Malik Sherrod, Fresno State
Defense: Special Teams: Freshman: Oct. 23 Offense: Defense: Special Teams: Freshman: Oct. 30 Offense: Defense: Special Teams: Freshman: Nov. 6 Offense: Defense: Special Teams: Freshman: Nov. 13	Trey Taylor, Air Force Jack Browning, San Diego State Brayden Fowler-Nicolosi, CSU Dylan Hopkins, New Mexico Jer'Marius Lewis, New Mexico Jose Pizano, UNLV Jayden Maiva, UNLV Eric McAlister, Boise State Dean Clark, Fresno State Brandon Talton, Nevada Maddux Madsen, Boise State Ricky White, UNLV Ike Larsen, Utah State Malik Sherrod, Fresno State
Defense: Special Teams: Freshman: Oct. 23 Offense: Defense: Special Teams: Freshman: Oct. 30 Offense: Defense: Special Teams: Freshman: Nov. 6 Offense: Defense: Special Teams: Freshman: Nov. 5 Offense: Defense: Defense: Defense: Special Teams: Freshman: Nov. 13	Trey Taylor, Air Force Jack Browning, San Diego State Brayden Fowler-Nicolosi, CSU Dylan Hopkins, New Mexico Jer'Marius Lewis, New Mexico Jose Pizano, UNLV Jayden Maiva, UNLV Eric McAlister, Boise State Dean Clark, Fresno State Brandon Talton, Nevada Maddux Madsen, Boise State Ricky White, UNLV Ike Larsen, Utah State Malik Sherrod, Fresno State
Defense: Special Teams: Freshman: Oct. 23 Offense: Defense: Special Teams: Freshman: Oct. 30 Offense: Defense: Special Teams: Freshman: Nov. 6 Offense: Defense: Special Teams: Freshman: Nov. 13 Offense: Defense: Special Teams: Freshman: Nov. 13 Offense: Defense: Special Teams: Freshman:	Trey Taylor, Air Force Jack Browning, San Diego State Brayden Fowler-Nicolosi, CSU Dylan Hopkins, New Mexico Jer'Marius Lewis, New Mexico Jose Pizano, UNLV Jayden Maiva, UNLV Eric McAlister, Boise State Dean Clark, Fresno State Brandon Talton, Nevada Maddux Madsen, Boise State Ricky White, UNLV Ike Larsen, Utah State Malik Sherrod, Fresno State
Defense: Special Teams: Freshman: Oct. 23 Offense: Defense: Special Teams: Freshman: Oct. 30 Offense: Defense: Special Teams: Freshman: Nov. 6 Offense: Defense: Special Teams: Freshman: Nov. 13 Offense: Defense: Special Teams: Freshman: Nov. 13 Offense: Defense: Special Teams: Freshman:	Trey Taylor, Air Force Jack Browning, San Diego State Brayden Fowler-Nicolosi, CSU Dylan Hopkins, New Mexico Jer'Marius Lewis, New Mexico Jose Pizano, UNLV Jayden Maiva, UNLV Eric McAlister, Boise State Dean Clark, Fresno State Brandon Talton, Nevada Maddux Madsen, Boise State Ricky White, UNLV Ike Larsen, Utah State Malik Sherrod, Fresno State
Defense: Special Teams: Freshman: Oct. 23 Offense: Defense: Special Teams: Freshman: Oct. 30 Offense: Defense: Special Teams: Freshman: Nov. 6 Offense: Defense: Special Teams: Freshman: Nov. 13 Offense: Defense: Special Teams: Freshman: Nov. 13 Offense: Defense:	Trey Taylor, Air Force Jack Browning, San Diego State Brayden Fowler-Nicolosi, CSU Dylan Hopkins, New Mexico Jer'Marius Lewis, New Mexico Jose Pizano, UNLV Jayden Maiva, UNLV Eric McAlister, Boise State Dean Clark, Fresno State Brandon Talton, Nevada Maddux Madsen, Boise State Ricky White, UNLV Ike Larsen, Utah State Malik Sherrod, Fresno State
Defense: Special Teams: Freshman: Oct. 23 Offense: Defense: Special Teams: Freshman: Oct. 30 Offense: Defense: Special Teams: Freshman: Nov. 6 Offense: Defense: Special Teams: Freshman: Nov. 13 Offense: Defense: Special Teams: Freshman: Nov. 13 Offense: Defense: Special Teams: Freshman: Nov. 13 Offense: Defense: Special Teams: Freshman: Nov. 20 Offense: Defense: Special Teams:	Trey Taylor, Air Force Jack Browning, San Diego State Brayden Fowler-Nicolosi, CSU Dylan Hopkins, New Mexico Jer'Marius Lewis, New Mexico Jose Pizano, UNLV Jayden Maiva, UNLV Eric McAlister, Boise State Dean Clark, Fresno State Brandon Talton, Nevada Maddux Madsen, Boise State Ricky White, UNLV Ike Larsen, Utah State Malik Sherrod, Fresno State
Defense: Special Teams: Freshman: Oct. 23 Offense: Defense: Special Teams: Freshman: Oct. 30 Offense: Defense: Special Teams: Freshman: Nov. 6 Offense: Defense: Special Teams: Freshman: Nov. 13 Offense: Defense: Special Teams: Freshman: Nov. 13 Offense: Defense:	Trey Taylor, Air Force Jack Browning, San Diego State Brayden Fowler-Nicolosi, CSU Dylan Hopkins, New Mexico Jer'Marius Lewis, New Mexico Jose Pizano, UNLV Jayden Maiva, UNLV Eric McAlister, Boise State Dean Clark, Fresno State Brandon Talton, Nevada Maddux Madsen, Boise State Ricky White, UNLV Ike Larsen, Utah State Malik Sherrod, Fresno State
Defense: Special Teams: Freshman: Oct. 23 Offense: Defense: Special Teams: Freshman: Oct. 30 Offense: Defense: Special Teams: Freshman: Nov. 6 Offense: Defense: Special Teams: Freshman: Nov. 13 Offense: Defense: Special Teams: Freshman: Nov. 20 Offense: Defense: Special Teams: Freshman: Nov. 20 Offense: Defense: Special Teams: Freshman: Nov. 20 Offense: Defense: Special Teams: Freshman: Nov. 27	Trey Taylor, Air Force Jack Browning, San Diego State Brayden Fowler-Nicolosi, CSU Dylan Hopkins, New Mexico Jer'Marius Lewis, New Mexico Jose Pizano, UNLV Jayden Maiva, UNLV Eric McAlister, Boise State Dean Clark, Fresno State Brandon Talton, Nevada Maddux Madsen, Boise State Ricky White, UNLV Ike Larsen, Utah State Malik Sherrod, Fresno State
Defense: Special Teams: Freshman: Oct. 23 Offense: Defense: Special Teams: Freshman: Oct. 30 Offense: Defense: Special Teams: Freshman: Nov. 6 Offense: Defense: Special Teams: Freshman: Nov. 13 Offense: Defense: Special Teams: Freshman: Nov. 20 Offense: Defense: Special Teams: Freshman: Nov. 20 Offense: Defense: Special Teams: Freshman: Nov. 20 Offense: Defense: Special Teams: Freshman: Nov. 27	Trey Taylor, Air Force Jack Browning, San Diego State Brayden Fowler-Nicolosi, CSU Dylan Hopkins, New Mexico Jer'Marius Lewis, New Mexico Jose Pizano, UNLV Jayden Maiva, UNLV Eric McAlister, Boise State Dean Clark, Fresno State Brandon Talton, Nevada Maddux Madsen, Boise State Ricky White, UNLV Ike Larsen, Utah State Malik Sherrod, Fresno State
Defense: Special Teams: Freshman: Oct. 23 Offense: Defense: Special Teams: Freshman: Oct. 30 Offense: Defense: Special Teams: Freshman: Nov. 6 Offense: Defense: Special Teams: Freshman: Nov. 13 Offense: Defense: Special Teams: Freshman: Nov. 20 Offense: Defense: Special Teams: Freshman: Nov. 20 Offense: Defense: Defense: Defense: Special Teams: Freshman: Nov. 27 Offense: Defense:	Trey Taylor, Air Force Jack Browning, San Diego State Brayden Fowler-Nicolosi, CSU Dylan Hopkins, New Mexico Jer'Marius Lewis, New Mexico Jose Pizano, UNLV Jayden Maiva, UNLV Eric McAlister, Boise State Dean Clark, Fresno State Brandon Talton, Nevada Maddux Madsen, Boise State Ricky White, UNLV Ike Larsen, Utah State Malik Sherrod, Fresno State
Defense: Special Teams: Freshman: Oct. 23 Offense: Defense: Special Teams: Freshman: Oct. 30 Offense: Defense: Special Teams: Freshman: Nov. 6 Offense: Defense: Special Teams: Freshman: Nov. 13 Offense: Defense: Special Teams: Freshman: Nov. 13 Offense: Defense: Special Teams: Freshman: Nov. 20 Offense: Defense: Special Teams: Freshman: Nov. 20 Offense: Defense: Special Teams: Freshman: Nov. 20 Offense: Defense: Special Teams: Freshman: Nov. 27 Offense: Defense: Special Teams:	Trey Taylor, Air Force Jack Browning, San Diego State Brayden Fowler-Nicolosi, CSU Dylan Hopkins, New Mexico Jer'Marius Lewis, New Mexico Jose Pizano, UNLV Jayden Maiva, UNLV Eric McAlister, Boise State Dean Clark, Fresno State Brandon Talton, Nevada Maddux Madsen, Boise State Ricky White, UNLV Ike Larsen, Utah State Malik Sherrod, Fresno State
Defense: Special Teams: Freshman: Oct. 23 Offense: Defense: Special Teams: Freshman: Oct. 30 Offense: Defense: Special Teams: Freshman: Nov. 6 Offense: Defense: Special Teams: Freshman: Nov. 13 Offense: Defense: Special Teams: Freshman: Nov. 20 Offense: Defense: Special Teams: Freshman: Nov. 20 Offense: Defense: Special Teams: Freshman: Nov. 20 Offense: Defense:	Trey Taylor, Air Force Jack Browning, San Diego State Brayden Fowler-Nicolosi, CSU Dylan Hopkins, New Mexico Jer'Marius Lewis, New Mexico Jose Pizano, UNLV Jayden Maiva, UNLV Eric McAlister, Boise State Dean Clark, Fresno State Brandon Talton, Nevada Maddux Madsen, Boise State Ricky White, UNLV Ike Larsen, Utah State Malik Sherrod, Fresno State
Defense: Special Teams: Freshman: Oct. 23 Offense: Defense: Special Teams: Freshman: Oct. 30 Offense: Defense: Special Teams: Freshman: Nov. 6 Offense: Defense: Special Teams: Freshman: Nov. 13 Offense: Defense: Special Teams: Freshman: Nov. 13 Offense: Defense: Special Teams: Freshman: Nov. 20 Offense: Defense: Special Teams: Freshman: Nov. 20 Offense: Defense: Special Teams: Freshman: Nov. 20 Offense: Defense: Special Teams: Freshman: Nov. 27 Offense: Defense: Special Teams:	Trey Taylor, Air Force Jack Browning, San Diego State Brayden Fowler-Nicolosi, CSU Dylan Hopkins, New Mexico Jer'Marius Lewis, New Mexico Jose Pizano, UNLV Jayden Maiva, UNLV Eric McAlister, Boise State Dean Clark, Fresno State Brandon Talton, Nevada Maddux Madsen, Boise State Ricky White, UNLV Ike Larsen, Utah State Malik Sherrod, Fresno State



TRADITIONS AT CSU

Colorado State has a number of long-standing traditions around its football program. Some are celebrated each game, some only at home, and some only on Homecoming.

» HOMECOMING FLAG

Since 2014, each Homecoming game, one Colorado State player is selected to run out of the tunnel with an Aggie A flag from 1925. The flag was stolen by CU fans during the 1925 Homecoming game and returned for the playing of the 100th Homecoming game in 2014.

Then-head coach Jim McElwain started the tradition which has been carried on ever since.

YEAR	RESULT	RUNNER
2014	W, 16-13 (Utah State)	Max Morgan
2015	W, 38-23 (Air Force)	Sam Carlson
2016	W, 31-24 (Utah State)	CAM the Ram
2017	W, 44-42 (Nevada)	Jake Bennett
2018	W, 20-18 (New Mexico)	Olabisi Johnson
2019	L, 10-24 (San Diego State)	Brendan Fulton
2020	No Homecoming Game	-
2021	W, 32-14 (San Jose State)	Toby McBride
2022	L, 13-17 (Utah State	Henry Blackburn
2023	W, 31-30 (Boise State)	Jack Howell



» COMATOSE

Since 1920, military members from the institution have fired the deafening 75 mm cannon "Comatose," an intimidating exclamation point to opponents which just allowed a Rams touchdown, field goal or PAT. Fired today by CSU's Army ROTC, it is **the oldest continuous tradition** associated with CSU Athletics.

At Canvas Stadium, the cannon is located at field level in the southeast corner. The cannon was completely refurbished in Denver in the summer of 2018.



» LARRY LASASSO SPIRIT AWARD

A 1934 graduate of Colorado Agricultural College and former cheerleader for the Aggies, Larry LaSasso returned home from WWII to become the greatest cheerleader in CSU history. Director of Athletics, Harry Hughes, asked LaSasso to help bring some spirit back to Colorado A&M.

Beginning in 1946, LaSasso helped lead Aggie cheers and donned his old cheerleading sweater. He added onto his ensemble by wearing a kilt honoring his Scottish heritage, a beret and white gloves.

Fans around CSU came to recognize the "Aggie Cheerleader" and found his warm personality and love of CSU intoxicating. LaSasso continued to wear his sweater and kilt to homecoming games until 2002; he passed away August 1, 2004 at the age of 92.

In 1983, the Larry LaSasso Spirit Award was created to recognize individuals who have demonstrated exceptional and enduring spirit, enthusiasm, and support for Colorado State Athletics. The winner is presented annually during homecoming weekend.

PAST WINNERS

YEAR	WINNER	YEAR	WINNER
1983	John Schmidt	2003	Dave & Pat Harder
1984	Jim & Nadine Henry	2004	Bill & Jan Woods
1985	Bob Pike	2005	Tim & Jackie O'Hara
1986	Fum McGraw	2006	George Colby
1987	Bob Reynolds	2007	Harlan Horst
1988	Ren & Sharon Jensen	2008	George Seward
1989	Don and Mae Wise	2009	Jim Smith
1990	John Holthorf	2010	Mike Pierce
1991	Jerry and Carol Rice	2011	Norma Lloyd
	Fred Frantz		Ned Steele
1992	Drew and Liz Case	2012	Jim & Jan Kincaid
1993	Mike Rosser	2013	Kevin Keefe
1994	Don & Rosamary	2014	Jan & Len Carpenter
	Weinmeister	2015	Jill & Randy Burge
1995	Alan & Mary Ashbaugh	2016	Carol & Brian Zick
1996	Mike Demma	2017	John Hirn
	Shorty Long	2018	Jack Capp
1997	Tom Field	2019	Stan Hornung
1998	Jay Laetsch	2020	Not Awarded
1999	John Toliver	2021	Joel Cantalamessa
2000	Barbara Joyce	2022	Mike & Traci Rowe
2001	Gene & Pat Markley	2023	Robert & Marilyn Clark
2002	Dale & Sharon Carlson		

» TRAVELING TROPHIES

Colorado State football enjoys fierce rivalries with three front-range schools. The Rams and their foes battle for a trio of traveling trophies: The Centennial Cup (Colorado), the Bronze Boot (Wyoming) and the Ram-Falcon Trophy (Air Force).

The Bronze Boot is far and away the most important trophy associated with CSU Football and was created in 1968 from an actual leather boot worn by Cpt. Dan Romero during the Vietnam War.



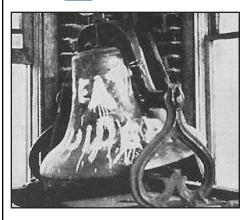
Notes and **TIDBITS**

» OLD MAIN BELL

The story of Colorado State's Old Main Bell, which rings before each home football game and housed in the Iris and Michael Smith Alumni Center and Canvas Stadium, is a long and twisting one.

The bell originally rang throughout the campus of Colorado Agricultural College around 1910 before being stolen in 1919 and hidden away in secrecy, it's location known only to a select few. The bell emerged in February 2016 and delivered by an unknown individual on the driveway of Kristi Bohlender, the Executive Director of CSU's Alumni Association.

A complete rundown of the story by CSU's *Source* can be read **HERE**.



» THE AGGIE A


The prominent white "A" displayed on the foothills overlooking the old Hughes Stadium site is the second-oldest ongoing tradition associated with Colorado State University.

At a special assembly on Dec. 4, 1923, the students of State Agricultural College agreed it was time to erect an emblem to support the University.

The college declared Dec. 12 a special holiday, and students worked from that morning until midafternoon to form the "A."

The following September, students lengthened and widened the "A" to its present size of 450 feet from top to bottom, and 210 feet across at the bottom.

Today, the "A" is an official landmark. Early each fall, freshman football players join forces with several other campus organizations to give the "A" a fresh coat of white paint.





Notes and **TIDBITS**

PUTTING THE FRESH IN FRESHMEN

It was no secret last season that Colorado State was in the midst of significant roster rebuild in Jay Norvell's first season, and no place was that more evident that in the starting lineup.

The Rams started multiple freshmen in each game in 2022, peaking at six against San Jose State, including five on offense (four true freshmen), and Air Force,

GAME	TO	TAL	STARTERS
at Michigan	3	Clay I	Aillen, Tanner Arkin
		-	Grady Kelly
Middle Tennessee	e 4	Clay I	Aillen, Tanner Arkin
		Graa	y Kelly, Drew Kulick
at Wazzu	2		Clay Millen
		Ju	stus Ross-Simmons
Sacramento State	4	Clay I	Aillen, Tanner Arkin
	rge Mik		stus Ross-Simmons
at Nevada	5	Braya	len Fowler-Nicolosi,
	Tan	ner Arkir	, George Miki-Han,
	Justus	s Ross-Sir	nmons, Grady Kelly
Utah State	5	Giles F	Pooler, Tanner Arkin
George Miki-Har	, Justus	s Ross-Sir	nmons, Grady Kelly
Hawaii	4		Clay Millen,
George Miki-Har	, Justus	s Ross-Sir	nmons, Grady Kelly
Boise State	5	Clay	Millen, Grady Kelly
Tanner Arkin, Keeg	an Han	nilton, Ju	stus Ross-Simmons
San Jose State	6	Clay	Millen, Grady Kelly
	Λ	1ehki Fox	, Keegan Hamilton,
Jus	tus Ros	s-Simmo	ns, Jordan Williams
Wyoming	5	Clay	Millen, Grady Kelly
	an Han	nilton, Ju	stus Ross-Simmons
Air Force	5		Millen, Grady Kelly
	Louis E	Brown, Ju	stus Ross-Simmons
New Mexico	6	Clay	Millen, Grady Kelly
			i-Han, Louis Brown
	Tanner	Arkin, Ju	stus Ross-Simmons

WALKING ON TO A STARTING ROLE

Colorado State started walk-on redshirt freshman **Giles Pooler** against Utah State as **Clay Millen** recovered from an injury.

Pooler was likely the lone walk-on in the country to start for his team at quarterback that week and the first walk-on to start at quarterback for the Rams since **MJ McPeek** did so in 2012.

Not to be outdone, walk-on true freshman **Keegan Hamilton** started at center against Boise State and San Jose State. He was one of three walk-ons to start that game for the games (Dane Olson, Ayden Hector)

INTERCEPTION STREAK

Colorado State recorded an interception in **six consecutive games in 2022** - including three-straight from DB Jack Howell. It was the longest such streak for the program since the 2009 season when the Rams tallied at least one pick in **six consecutive games** to open the season. They are the longest pair of streaks since at least 2000.

BUILDING A LINE

As far as streaks go, Jay Norvell is aiming to snap one as the Rams' head coach as he builds his roster for the program's future.

Colorado State last had an offensive lineman honored on the league's All-Conference First or Second teams in 2017 - five seasons ago. The Rams had a stellar run of honorees in that group with at least one from 2013 to 2017 for a total of eight first or second team all-conference lineman.

THE FRONT FIVE

Sticking with the offensive line, consistency within that group was a significant challenge due to injuries throughout 2022. Colorado State started a different combination of the starting five up front in each of the first six games before settling in with the same five for games five, six, and seven. The Rams were back to their old tricks though in Game 8 when Miki-Han missed the game due to injury.

2022 OFFENSIVE LINE ROTATIONS

WK	LT	LG	C	RG	RT
1.	Crespo	Bivens	Gardner	Davis	Keys
2.	C. Jackson	Bivens	Gardner	Davis	Keys
3.	Gardner	Bivens	Nelson	Davis	Snively
4.	Gardner	Bivens	Miki-Han	Davis	Snively
5.	Gardner	Bivens	Miki-Han	Davis	Keys
6.	Gardner	Bivens	Miki-Han	Davis	Keys
7.	Gardner	Bivens	Miki-Han	Davis	Keys
8.	Gardner	Bivens	Hamilton	Davis	Keys
9.	Gardner	Bivens	Hamilton	Davis	Keys
10.	Gardner	Bivens	Hamilton	Davis	Keys
11.	Gardner	Bivens	Miki-Han	Davis	Keys
12.	Gardner	Bivens	Miki-Han	Davis	Keys

In 2023, however, the Rams have started the same five linemen - in the same positions - in every game so far. They are one of only 12 teams to do so in the FBS this season.

OVERCOMING A DEFICIT

When Colorado State rallied from a 10-point halftime deficit to defeat Hawaii in 2022, Jay Norvell did something very few coaches before him had ever done by **overcoming a double-digit halftime deficit**.

When he did it again to Boise State in 2023, his Rams overcame the largest halftime deficit since at least 1965. As of the Boise State game, there had been **211 such games** where the Rams trailed by double-digits. Below are the **13 games** over that span the Rams have mounted the comeback with Norvell owning two such games.

GAME/DATE	HT SCORE	FINAL
Boise State, Oct. 14, 2023	0-17 (-17)	31-30
at Idaho, Oct. 6, 1973	9-23 (-14)	33-30
UTEP, Nov. 10, 1984	10-24 (-14)	59-31
at Air Force, Nov. 2, 1996	14-28 (-14)	42-41
Utah State, Oct. 8, 2016	10-24 (-14)	31-24
at Hawaii, Sept. 17, 1977	0-13 (-13)	20-16
at New Mexico, Oct. 28, 2005	12-25 (-13)	35-25
vs. Wazzu, Dec. 21, 2013	23-35 (-13)	48-45
Hawaii, Oct. 22, 2022	3-13 (-10)	17-13
at UTEP, Oct. 8, 1977	7-17 (-10)	40-31
New Mexico, Oct. 29, 1983	7-17 (-10)	25-24
at New Mexico, Nov. 21, 1992	0-10 (-10)	14-10
at Fresno State, Nov. 28, 2005	14-24 (-10)	34-31

OVER 1,000 YARDS

Tory Horton reached 1,000 receiving yards on the season in 2022, making it eight-straight seasons for the program to have a 1,000 yard receiver. The 2020 COVID season is excluded since CSU played just four games.

NAME, YR.	TOTALS
Rashard Higgins, 2014	96 rec 1,750 yds.
Rashard Higgins, 2015	75 rec 1,062 yds.
Michael Gallup, 2016	76 rec 1,272 yds.
Michael Gallup, 2017	100 rec 1,413 yds.
Preston Williams, 2018	96 rec 1,345 yds.
Warren Jackson, 2019	77 rec 1,119 yds.
Trey McBride, 2021	90 rec 1,121 yds.
Tory Horton, 2022	71 rec 1,131 yds.

With a ninth consecutive 1,000-yard receiver, the Rams would tie Hawaii for the most such consecutive seasons in FBS history.

CONSECUTIVE 1,000-YARD SEASONS

SCHOOL, YEARS	TOTALS
Hawaii (1999-2007)	9
Colorado State (2014-Pres.)	8
Nevada (1992-99)	8
Florida (1995-2002)	8
Baylor (2011-17)	7
East Carolina (2012-18)	7
Wyoming (1990-96)	7

RUNNING TO PASS

The Rams are statistically on the lower end of rushing success in 2023, and while Norvell and Co. would love the boost the numbers, it's not been tied directly to winning over Norvell's head coach career, especially once the Air Raid has been installed.

NORVELL RUSHING RANKINGS + WINS

SCHOOL, YEAR	RUSHING	(RANK)	RECORD
Colorado State, 2023	74.0	(132)	3-4
Colorado State, 2022	89.0	(127)	3-9
Nevada, 2021	77.4	(129)	8-4
Nevada, 2020	122.3	(108)	7-2
Nevada, 2019	115.6	(122)	7-6
Nevada, 2018	152.0	(93)	8-5
Nevada, 2017	127.2	(108)	3-9

I AM IRONMAN.

No it's not Tony Stark, it's offensive lineman **Jacob Gardner**. A transfer from Nevada when Norvell came to Fort Collins, Gardner has appeared and started every game of his collegiate career thus far.

JACOB GARDNER YEAR-BY-YEAR

2020 (Fr.)	9 games
2021 (So.)	12 games
2022 (Jr.)	12 games
2023 (Sr.)	9 games
Total	42 consecutve starts



OFFENSIVE IMPROVEMENT

Through **nine games**, the Rams have shown marked improvement offensively over last year's less than stellar performance.

TOTAL OFFENSE

Team	2022	2023	Diff.
1. New Mexico	228.1	393.0	164.9
2. Texas State	325.2	483.4	158.2
3. Georgia Tech	325.2	465.3	140.1
4. Liberty	389.2	501.0	111.8
5. Colorado	281.3	389.7	108.4
6. Colorado State	285.8	390.9	105.1
7. Boston College	310.3	412.3	102.0
8. Massachusetts	265.8	359.5	93.7
9. New Mexico State	330.9	424.4	93.5
10. LSU	453.0	544.6	91.6

PASSING OFFENSE

Team	2022	2023	Diff.
1. Colorado	172.9	320.6	147.7
2. Colorado State	196.8	319.1	122.3
3. New Mexico	104.9	225.6	120.7
4. UAB	202.6	303.3	100.7
5. Massachusetts	116.9	204.6	87.7
6. Utah State	195.2	280.9	85.7
7. Washington State	253.8	335.7	81.9
8. Hawai'i	205.5	279.3	73.8
9. Connecticut	111.9	185.4	73.5
10. Missouri	212.9	284.9	72.0

SCORING OFFENSE

Team	2022	2023	Diff.
1. Georgia Tech	17.2	33.2	16.0
2. Texas State	21.1	36.2	15.1
3. Colorado	15.4	30.4	15.0
4. New Mexico	13.1	27.4	14.3
5. Colorado State	13.2	26.3	13.1
6. Utah State	22.2	34.9	12.7
7. Liberty	27.5	39.1	11.6
8. Massachusetts	12.5	23.5	11.0
9. LSU	34.5	45.2	10.7
10. UNLV	26.3	36.7	10.4

SACKS ALLOWED

Team	2022	2023	Diff.
1. Colorado State	4.92	1.44	-3.48
2. Boston College	3.83	1.22	-2.61
3. New Mexico	3.58	1.22	-2.36
4. Georgia Tech	3.25	0.89	-2.36
5. Liberty	3.15	0.89	-2.26
6. Kentucky	3.54	1.44	-2.10
7. Miami (Florida)	3.00	1.22	-1.78
8. Georgia State	2.92	1.22	-1.70
9. Toledo	2.00	0.33	-1.67
10. UNLV	3.08	1.44	-1.64

FEMALE LEADERS

Diversity makes us all better, and Jay Norvell and his Colorado State program are a true example of that. Assistant strength and speed coach **Hope Nepstad** is the lone female strength coach dedicated solely to football in the country (others work with football plus additional sports) while head football equipment manager **Shannon** O'Hair is one of only five women leading a football equipment room in the FBS.

NAME	SCHOOL
Gabbie Garlow	Nevada
Paulina Mihelich	New Mexico State
Ashley Nowak	New Mexico
Shannon O'Hair	Colorado State
Cecilia Snipes	USC

Outside of football, the Rams also have a female head equipment manager in Moby Arena managing all other sports in Katie Wimp.

THE GREAT AMERICAN MELTING POT

Diversity isn't relative to just gender at Colorado State. No, no. The Rams are a veritable United Nations and one of the most diverse teams as it relates to birth country as well. The Rams' roster is comprised of six different countries, the third-most in the FBS behind only Temple (10) and Hawaii (8), though multiple players are sons of first-generation immigrants as well.

NAME	COUNTRY
Most of the roster	United States
Nuer Gatkuoth, DL	Canada
Hidetora Hanada, DL	Japan
Jordan Noyes, PK	United Kingdom
Moritz Oberhofer, OL	Germany
Paddy Turner, P	Australia

ALL-AMERICANS & AWARD WINNERS

Despite any significant program success over the past decade, Colorado State has been a hub of activity at the highest level of individual award recognition.

» Since 2014, Colorado State's three consensus All-Americans (Higgins, Gallup, McBride) are the most of any G5 school and more than Auburn, Florida, Louisville, Oklahoma State, Tennessee, and 97 others FBS programs.

» Colorado State's five all-time consensus All-Americans (Bell, Myers, Higgins, Gallup, McBride) are the fourth-most among G5 schools, trailing only Navy, SMU, and Rice - none of whom have added to their tally in the 21st century.

» Colorado State's two national award winners - Greg Myers, Thorpe; Trey McBride, Mackey make the Rams one of five G5 schools with multiple national award winners, joining Temple, Louisiana Tech, Memphis, Tulane, and Tulsa.

Notes and **TIDBITS**

	Fl	JTURE SCHEDULES
2024		
Aug. 31	at	Texas
Sept. 7		Northern Colorado
Sept. 14		Colorado
Sept. 21		UTEP
TBD		Utah State
TBD		Wyoming
TBD		New Mexico
TBD		San Jose State
TBD	at	Air Force
TBD	at	Boise State
TBD	at	Fresno State
TBD	at	San Diego State
2025		
Aug. 30	at	Washington
Sept. 6	at	Texas Tech
Sept. 0		Northern Colorado
Sept. 13 Sept. 27	at	Vanderbilt
TBD	at	Air Force
		Fresno State
TBD TBD		
		Hawaii
TBD		UNLV Navina
TBD	at	New Mexico
TBD	at	Wyoming
TBD	at	Nevada
TBD	at	San Jose State
2026		
Sept. 5	at	Indiana
Sept. 12		Southern Utah
Sept. 19	at	Texas Tech
Sept. 26		Vanderbilt
2027		
Sept. 4		Arizona
Sept. 11	at	Sam Houston
Sept. 18	at	Wisconsin
Sept. 25		Houston Baptist
2028		
Sept. 2	at	Arizona
Sept. 9		Sam Houston
•		54louston
2029 Sept. 15		Colorado
		Colorado
2030		Calavada
Sept. 14	at	Colorado
2033		
Sept. 17	at	Colorado
2034		
Sept. 16		Colorado
2037		
Sept. 19	at	Colorado
cpu i	at	23.01440
2020		
2038 Sept. 11		Colorado

17



Notes and **TIDBITS**

RECORD TRACKER

As the 2023 progresses, here are Rams tracking up the record book in career and season charts. For a complete listing of single-game records, see **Pages 27-30.**

Ca	Career Sacks			
1.	Clark Haggans, 1996-99	33.0		
2.	Brady Smith, 1992-95	28.5		
3.	Mohamed Kamara, 2019-Pres.	28.0		
4.	Mike Bell, 1975-78	25.0		
5.	Cory James, 2012-15	24.0		
_	- 11 ()			

Ca	Career Tackles for Loss			
1.	Mike Bell, 1975-78	62.0		
2.	Clark Haggans, 1996-99	54.0		
3.	Mychal Sisson, 2008-11	42.0		
	Brady Smith, 1993-95	42.0		
5.	Mohamed Kamara, 2019-Pres.	41.5		
	Cory James, 2012-15	41.5		

Se	ason Sacks	
3.	Shaquil Barrett, 2013	12.0
	Clark Haggans, 1997	12.0
5.	Clint Hjelm, 1987	11.0
6.	Mohamed Kamara, 2023	10.5
	Scott Patchan, 2021	10.5

Ca	reer 100-yard Receiving Games	
4.	Michael Gallup, 2016-17	12
	Greg Primus, 1989-92	12
6.	Tory Horton, 2022-Pres.	8
	Trey McBride, 2018-21	8
8.	Jeff Champine, 1980-83	7

Ca	Career Receptions			
7.	Trey McBride, 2018-21	164		
8.	Keli McGregor, 1981-84	153		
9.	Tory Horton, 2022-23	148		
	Willie Miller, 1972-74	148		
Career Receiving Touchdowns				

7.	Willie Miller, 1972-74	18
8.	Mark R. Bell, 1975-78	17
	Greg Primus, 1989-92	17
10.	Dion Morton, 2006-09	15
-	Tory Horton, 2022-23	14

Season, Touchdown Receptions by a TE			
1.	Dallin Holker, 2023	6	
	Kivon Cartwright, 2013	6	
	Kory Sperry, 2008	6	
4.	Kory Sperry, 2006	5	
5.	Six others at	4	

AG DAY GAMES AT COLORADO STATE

Since 2010, Colorado State has donned a pumpkin and alfalfa kit to pay homage to their agricultural roots as Colorado Agricultural College and Colorado A&M.

Here are the results of every Ag Day game played since the tradition began...

YEAR	OPPONENT	RESULT
2010	Idaho	W, 36-34
2011	Northern Colorado	W, 33-14
2012	Hawai'i	W, 33-14
2013	UTEP	W, 59-42
2014	Tulsa	W, 42-17
2015	Savannah State	W, 65-13
2016	Northern Colorado	W, 47-21
2017	Abilene Christian	W, 38-10
2018	Illinois State	L, 19-35
2019	Toledo	L, 35-41
2021	Vanderbilt	L, 21-24
2022	Sacramento State	L, 10-41
2023	Utah Tech	W, 41-20

MR. 300

Brayden Fowler-Nicolosi surpassed Collin Hill (2016) and Pete Thomas (2010) as the only freshman in program history to have at least three 300-yard passing games. Hill and Thomas both had two such games.

His **462** yards against Utah Tech were the most by a freshman quarterback in school history, and one more 300-yard game will crack the top-5 for a season.

Against Wyoming, he surpassed Pete Thomas' school record mark for passing yards by a freshman. Thomas threw for 2.662 in 2010.

WEEK	OPPONENT	A-C-I	YARDS
1 (Did Not Start)	Washington State	13-20-1	210
2.	at Colorado	34-47-3	367
3.	at Middle Tennessee	30-43-1	321
4.	Utah Tech	26-32-2	462
5.	at Utah State	26-57-3	225
6.	Boise State	32-54-1	359
7.	at UNLV	21-32-0	235
8.	Air Force	28-45-0	297
9.	at Wyoming	24-42-2	220

THE BORDER WAR GAME

In terms of games played, Colorado State's chief rivalry game against Wyoming is one of the country's oldest.

The team have played **115** times since 1899 and every year since 1946 - **78** consecutive seasons - following World War II. It is the third-oldest rivalry game west of the Mississippi River (behind Cal-Stanford, 1892, Oregon-Oregon State, 1894, and tied with Arizona-Arizona State, 1899) and owns one of the longest consecutive games played streaks.

GMS	TEAMS CONSE	C. (STREAK START)
118	Oklahoma-Oklahoma St.	114 (Oct. 21, 1910)
120	Kansas-Kansas State	112 (Oct. 21, 1911)*
106	Iowa StKansas State	106 (Nov. 10, 1917)*
119	Texas-Oklahoma	96 (Oct. 19, 1929)
92	USC-UCLA	90 (Nov. 26, 1936)*
126	Oregon-Oregon State	79 (Oct. 13, 1945)*
96	Arizona-Arizona State	77 (Sept. 28, 1946)*
115	Colorado State-Wyoming	78 (Oct. 5, 1946)
126	Stanford-California	77 (Nov. 23, 1946)*

*Game has not yet been played in 2023





CANVAS STADIUM

Canvas Stadium is the new name for Colorado State University's 36,500-capacity multipurpose stadium that opened on the school's Fort Collins campus in 2017. Canvas Credit Union received naming rights to the facility through a \$37.7 million partnership agreement announced in April 2018. The agreement, which stands as one of the largest collegiate athletic venue naming agreements in history, was part of an ambitious re-branding initiative being undertaken by the previously branded Public Service Credit Union, under the direction of company President and CEO Todd Marksberry.

The \$220 million, 727,000-square-foot stadium proved immensely popular and attractive to fans in its inaugural season of 2017, and drew rave reviews from local and national media, as well national television networks that broadcast Colorado State's games to large audiences. The Rams set an all-time attendance record with a total of 192,369 fans and a per-game average of 32,062, representing a 16-percent attendance increase from 2016—eighth-highest in all of college football. Season ticket sales also reached an all-time high of 15,477, a 40-percent increase from the 2016 total of 11,054.

The return of CSU football games to campus from Hughes Stadium in 2017 brought the pageantry and celebration of Rams game days back to the heart of the university for the first time in 50 years, providing countless new engagement opportunities for the entire university. The stadium's design embraces Colorado's natural beauty, topography and visual connections to the Rocky Mountains from campus and ensures functionality for both game-day and non-game day usage.

The agreement with Canvas Credit Union combined with \$20 million given in 2016 to name Sonny Lubick Field brings the total naming rights revenues at Colorado State to \$57 million for the stadium. This compares favorably with the recently announced \$69 million United Airlines Memorial Coliseum at University of Southern California and the \$41 million Alaska Airlines Field at Husky Stadium at the University of Washington. The Colorado State agreement with Canvas Credit Union is for 15 years and includes annual escalator clauses for inflation, as well as a signing bonus, in recognition of the visibility and success of the stadium.

	MOUNTAIN WEST SCHOOLS BY ELEVATION					
UNI	VERSITY	STADIUM	ELEVATION			
1.	Wyoming	War Memorial Stadium	7,220 ft.			
2.	Air Force	Falcon Stadium	7,163 ft.			
3.	New Mexico	University Stadium	5,312 ft.			
4.	Colorado State	Canvas Stadium	5,004 ft.			
5.	Utah State	Maverik Stadium	4,778 ft.			
6.	Nevada	Mackay Stadium	4,505 ft.			
7.	Boise State	Albertsons Stadium	2,842 ft.			
8.	UNLV	Allegiant Stadium	2,030 ft.			
9.	Fresno State	Bulldog Stadium	352 ft.			
10.	San Jose State	CEFCU Stadium	82 ft.			
11.	San Diego State	Snapdragon Stadium	46 ft.			
12.	Hawai'i	T.C. Ching Complex	18 ft.			

101	O CROWDS IN CA	NVAS
DATE	OPP.	ATT.
8/26/17	Oregon State	37,584
10/14/17	Nevada	36,765
10/13/18	New Mexico	36,514
10/15/22	Utah State	35,009
10/14/22	Daisa Ctata	2/ 001
10/14/23	Boise State	34,901
10/14/23	San Jose State	34,780
10/9/21		
10/9/21	San Jose State	34,780
10/9/21 10/28/17 9/3/21	San Jose State Air Force	34,780 33,074
10/9/21 10/28/17 9/3/21 11/11/17	San Jose State Air Force South Dakota St.	34,780 33,074 32,327

2023 RULE CHANGES

Each offseason, college football's rules and regulations are reviewed. The below are three changes that will be in place for the 2023 season.

Stopping & Starting the Clock - 1st Downs

When Team A (the offense) gains a first down, the clock will no longer be stopped to award a first down except with less than two minutes remaining in the 2nd and 4th quarters.

Consecutive Charged Timeouts

Consecutive charged team timeouts will no longer be allowed by the same team in any individual dead ball period. Each team is entitled to three charged team timeouts during each half, with no more than one charged team timeout available per team, per individual dead ball period.

Extension of Periods

A period shall be extended for an untimed down in the 2nd or 4th quarter only if a penalty is accepted for a live-ball foul, if there are offsetting fouls, or an inadvertent whistle. The 1st and 3rd quarters will not be extended, and any penalty enforcement will be carried over to the following quarter.

The above information was provided by the National Football Foundation. For more information visit FootballFoundation.org.

GRADUATED RAMS

Colorado State's 2023 roster includes 10 student-athletes who have already earned their dearees.

- Chigozie Anusiem
- **Andrew Cannon**
- Cameron Cooper
- Ron Hardge III
- Olivier Jervis
- **Bobby Lawrence**
- 8. Tramayne Meija-Paster
 - 9. Tony Pierce, Jr.
 - 10. Matt Thomas
- Jordan Noyes



2023 **RAMS**

	NUMERICAL ROSTER	
0	Kobe Johnson	RB
1	Chigozie Anusiem	DB
2	Justus Ross-Simmons	WR
3	Ron Hardge III	DB
4	Louis Brown	WR
5	Dallin Holker	TE
6	Dylan Goffney	WR
7	Dom Jones	DB
8	Jackson Brousseau	QB
8	Mohamed Kamara	DL
9	Nuer Gatkuoth	DL
10	Vince Brown II	TE
11	Clay Millen	QB
11	Henry Blackburn	DB
12	Dominic Morris	DB
12	Giles Pooler	QB
13	Jordan Williams	TE
14	Tory Horton	WR
15	Ayden Hector	DB
15	Jackson Stratton	QB
16	Brayden Fowler-Nicolosi	QB
16	Brandon Guzman	DB
17	Brig Hartson	QB
17	Jack Howell	DB
18	Silas Evans	WR
19	Tyrell Grayson	DB
20	Jaylen Gardner	DB
22	TJ Crandall	DB
23	Jaseim Mitchell	LB
24	Trey Vincent	DB
24	Dawson Menegatti	WR
25	Avery Morrow	RB
26	Ryan McConnell	RB
27	Dylan Phelps	DB
28	Vann Schield	RB
29	Justin Marshall	RB
29	Jett Vincent	DB
30	Chase Wilson	LB
31	Jordan Smith	RB
31	Corey Lambert, Jr.	DB
32	Dante Scott	DB
33	Tramayne Mejia-Paster	LB
33	Keegan Holles	RB
34	Damian Henderson	RB
34	Tony Pierce, Jr.	DL
36	Will Hutchison	Р
36	Mychai Williams	DB
37	Jace Bellah	DB
38	Liam Huber	DB
39	DeAndre Gill	DL
40	KJ Edwards	RB
41	Paddy Turner	Р
41	Tyson Williams	DB
42	Justin Sanchez	LB
43	Nate Weyand	DL
44	Peter Montini	TE
46	Clay Nanke	TE
46	Cody Pettitt	LS

		_							
_	Name	Pos. Ht.	Wt.	CL-Ex.		C19	1 st	CSU	Hometown (High School/Prev. School)
56	Kenyon Agurs	DL 6-4	235	FrHS	4	-	F23	23	Inglewood, Calif. (Inglewood)
1	Chigozie Anusiem	DB 6-1	200	5 th -2L	1	*	S18	22	La Habra, Calif. (Sonora/California)
50	Josh Ayers	LB 6-2	200	FrHS	4	-	F23	23	Parker, Colo. (Lutheran)
94	Cam Bariteau	DL 6-1	300	Sr2L	2	*	F20	20	Wareham, Mass. (Peddie)
37	Jace Bellah	DB 5-11	190	r-FrRS	4	-	F22	22	Pueblo, Colo. (Pueblo South)
59	Jakob Belton	OL 6-6	275	JrTR	2	-	F23	23	Long Beach, Calif. (Wilson/Long Beach City)
11	Henry Blackburn	DB 6-0	205	Sr3L	2	*	S20	20	Boulder, Colo. (Fairview)
8	Jackson Brousseau	QB 6-4	220	FrHS	4	-	F23	23	Lehi, Utah (Lehi)
82	Lavon Brown	WR 6-0	190	FrHS	4	-	F23	23	Chatsworth, Calif. (Sierra Canyon)
10	Vince Brown II	TE 6-7	235	JrTR	2	-	F21	23	Matteson, III. (Rich Central/DuPage)
4	Louis Brown IV	WR 6-1	190	So1L	3	-	F22	22	South Los Angeles, Calif. (Inglewood)
66	Andrew Cannon	OL 6-4	300	GrTR	1	*	F18	23	Orlando, Fla. (Bishop Moore/ Nevada)
22	TJ Crandall	DB 6-1	185	FrHS	4	-	F23	23	Sammamish, Wash. (Skyline)
71	Brian Crespo-Jaquez	OL 6-5	320	r-JrSQ	3	-	F20	20	Fort Collins, Colo. (Poudre)
84	Stephon Daily	WR 6-3	185	FrHS	4	-	F23	23	Phoenix, Ariz. (Sierra Linda)
61	Jake Dennis	LS 6-0	215	JrJC	2	-	F21	23	Omaha, Neb. (Skutt/Butler)
40	KJ Edwards	RB 5-10	180	JrJC	2	-	F21	23	Apple Valley, Calif. (Apple Valley/Victor Valley)
69	Ethen Erickson	OL 6-2	280	JrJC	2	-	F21	23	Fontana, Calif. (Carter/Chaffey)
18	Silas Evans	WR 6-1	195	FrHS	4	-	S23	23	Denver, Colo. (George Washington)
16	Brayden Fowler-Nicolosi	QB 6-1	205	r-FrRS	4	-	S22	22	Aledo, Texas (Aledo)
88	Mekhi Fox	WR 6-1	195	So1L	3	-	F22	22	Pasadena, Calif. (Pasadena)
20	Jaylen Gardner	DB 6-1	210	FrHS	4	-	F23	23	San Antonio, Texas (Texas Military Institute)
75	Jacob Gardner	OL 6-4	310	Sr1L	2	*	F20	22	Rancho Cucamonga, Calif. (Los Osos/Nevada)
9	Nuer Gatkuoth	DL 6-4	230	r-FrRS	3	-	S22	22	Edmonton, AB (Champion Prep)
39	DeAndre Gill, Jr.	DL 6-4	240	r-FrRS	4	-	F22	22	Seattle, Wash. (Kentwood)
6	Dylan Goffney	WR 6-0	215	JrTR	2	-	S21	23	Cyprus, Texas (Bridgeland/SMU)
86	Caleb Goodie	WR 6-1	170	FrHS	4	-	F23	23	Breaux Bridge, La. (Memorial)
19	Tyrell Grayson, Jr.	DB 6-0	195	JrTR	2	×	F19	23	Fresno, Calif. (Central/Utah Tech)
80	Matt Greenwald	WR 6-0	195	r-So1L	2	-	S20	22	Boulder, Colo. (Fairview)
16	Brandon Guzman	DB 5-11	185	r-Jr1L	2	-	F20	20	Pasadena, Calif. (Charter Oak)
76	Keegan Hamilton	OL 6-4	300	So1L	3	-	F22	22	Denver, Colo. (Rock Canyon)
93	Hidetora Hanada	DL 6-1	280	r-JrTR	2	-	F20	23	Wakayama, Japan (Nippon)
83	Bryan Hansen	PK 6-3	205	r-FrRS	4	-	F22	22	Colleyville, Texas (Colleyville Heritage)
3	Ron Hardge III	DB 6-0	185	SrTR	1	*	F18	23	Hollywood, Fla. (Cardinal Gibbons/Oregon St.)
17	Brig Hartson	QB 6-1	215	r-SoSQ	3	-	F21	22	Johnstown, Colo. (Roosevelt)
15	Ayden Hector	DB 6-0	205	r-Jr.1L	3	*	F20	22	Bellevue, Wash. (Eastside Cath./Washington St.)
66	Brycen Heil	DL 5-10	295	r-JrSQ	3	*	F20	22	Aurora, Colo. (Grandview/Northern Colorado)
57	Trevyn Heil	OL 6-2	290	r-So-SO	3	-	F22	22	Aurora, Colo. (Grandview/Nevada)
77	Saveyon Henderson	OL 6-5	305	JrTR	2	-	F21	23	Crete, Ill. (Crete Monee/Lane College)
34	Damian Henderson II	RB 6-1	185	FrHS	4	-	F23	23	Los Alamitos, Calif. (Los Alamitos)
5	Dallin Holker	TE 6-5	235	JrTR	2	_	F18	23	Lehi, Utah (Lehi/BYU)
33	Keegan Holles	RB 6-1	200	So1L	3	_	F22	22	Greenwood Village, Colo. (Cherry Creek)
14	Tory Horton	WR 6-2	190	Sr1L	2	*	F20	22	Fresno, Calif. (Washington Union/Nevada)
17	Jack Howell	DB 5-10	200	Jr2L	2	_	S21	21	Fort Collins, Colo. (Hamilton (Ariz.))
38	Liam Huber	DB 5-9	185	r-SoSQ		-	F21	21	Boulder, Colo. (Fairview)
36	Will Hutchison	P 6-2	215	FrHS	4	-	F23	23	Fulshear, Texas (Fulshear)
		OL 6-4	295		2		F21	23	Milwaukee, Wis. (Wauwatosa W./Dupage)
65	Cameron Jackson			JrJC	1	*		23	1 2
73	Oliver Jervis		305	SrTR	4		F18		Sellersville, Pa. (Pennridge/Monmouth) Mankato, Minn. (Episcopal)
49	Buom Jock		230	FrHS		- *	F23	23	
0	Kobe Johnson	RB 5-9	190	GrTR	1	*	F19	23	Lawrenceville, Ga. (Discovery/North Dakota St.)
7	Dom Jones	DB 6-2	195	GrTR	2	*	F19	23	Duluth, Ga. (Peachtree Ridge/North Dakota St.)
8	Mohamed Kamara	DL 6-1	250	Gr4L	1		F19	19	Newark, N.J. (Central)
78	Aaron Karas	OL 6-5	300	r-FrRS	4	-	F22	22	Arvada, Colo. (Pomona)
90	Grady Kelly	DL 6-2	285	r-So1L	3	-	F21	21	Navarre, Fla. (Navarre)
31	Corey Lambert, Jr.	DB 5-11	215	r-FrRS	4	-	F22	22	New Orleans, La. (Brother Martin)
55	Andrew Laurich	DL 6-3	270	FrHS	4	-	F23	23	Yorkville, III. (Yorkville)
64	Bobby Lawrence	OL 6-9	330	GrTR	1	*	F18	23	St. Joseph, Mo. (Central/Missouri)
51	Niko Lopez	LB 6-2	230	FrHS	4	-	F23	23	Mission Viejo, Calif. (Santa Margarita Catholic)
29	Justin Marshall	RB 5-11	175	FrHS	4	-	F23	23	Merrillville, Ind. (Merrillville)
72	Christian Martin	OL 6-6	240	FrHS	4	-	F23	23	Destrehan, La. (Destrehan)
26	Ryan McConnell	RB 6-2	220	r-FrHS	4	-	F22	22	Erie, Colo. (Erie)
98	Kennedy McDowell	DL 6-3	230	FrHS	4	-	S23	23	Frisco, Texas (Memorial)
33	Tramayne Mejia-Paster	LB 6-2	225	SrTR	2	*	F20	23	Merced, Calif. (Buhach Colony/California)
24	Dawson Menegatti	WR 6-2	195	r-JrSQ	2	-	F20	20	Pueblo West, Colo. (Pueblo West)
11	Clay Millen	QB 6-3	210	r-So1L	3	-	F21	22	Snoqualmie, Wash. (Mount Si/Nevada)
91	James Mitchell	DL 6-1	290	Sr2L	2	*	F20	20	Duncanville, Texas (Duncanville)



2023 **RAMS**

No.	Name	Pos.	Ht.	Wt.	CL-Ex.	RM	C19	1 st	CSU	Hometown (High School/Prev. School)
23	Jaseim Mitchell	LB	6-1	230	r-So1L	3	-	F21	21	Colorado Springs, Colo. (Harrison)
44	Peter Montini	TE	6-0	230	Sr1L	2	*	F20	22	Pleasanton, Calif. (Foothill/Nevada)
74	Tanner Morley	OL	6-7	320	FrHS	4	-	F23	23	Highlands Ranch, Colo. (Valor Christian)
12	Dominic Morris	DB	5-11	180	JrTR	2	-	F21	23	Spring, Texas (Klein Oak/Furman)
25	Avery Morrow	RB	5-11	210	Sr1L	2	*	F20	22	Seattle, Wash. (Garfield/Nevada)
68	Drew Moss	OL	6-4	300	JrTR	2	-	F21	23	Richardson, Texas (Richardson/Lamar)
87	Mason Muaau	TE	6-6	225	FrHS	4	-	F23	23	Nanakuli, Hawaii (Campbell)
46	Clay Nanke	TE	6-6	235	r-SoSQ	3	-	F21	21	Denver, Colo. (Regis Jesuit)
61	Sammy Norris	OL	5-9	285	r-SoSQ	3	-	F21	21	Las Vegas, Nev. (Centennial)
67	Jordan Noyes	K	5-11	195	SrTR	2	*	F20	23	Dartford, Kent, England (Gad's Hill/Utah)
62	Moritz Oberhofer	OL	6-4	300	r-FrRS	4	-	S22	22	Altdorf, Bavaria, Germany (Nürnberg)
81	Dane Olson	WR	5-10	190	r-Sr1L	1	-	F19	19	San Diego, Calif. (San Marcos)
96	Marshon Oxley	DL	6-2	225	r-FrRS	4	-	F22	22	South Central Los Angeles, Calif. (Inglewood)
89	Jamari Person	WR	6-1	200	FrHS	4	-	F23	23	Nashville, Tenn. (Haywood)
46	Cody Pettitt	LS	6-0	215	r-So1L	3	-	F21	21	Fort Collins, Colo. (Fossil Ridge)
27	Dylan Phelps	DB	6-2	195	FrHS	4	-	F23	23	Las Vegas, Nev. (Spring Valley)
34	Tony Pierce, Jr.	DL	6-1	250	GrTR	1	*	F18	23	Lake Alfred, Fla. (Auburndale/North Dakota St.)
12	Giles Pooler	QB	6-5	210	r-SoSQ	3	-	F21	21	Fort Collins, Colo. (St. Xavier (Ky.))
53	Whitefield Powell	DL	6-4	220	FrHS	4	-	F23	23	Austin, Texas (Regents School of Austin)
95	Tyler Quinn	DL	6-1	285	r-So1L	3	-	F21	21	DeSoto, Texas (Duncanville)
47	Drew Rodriguez	LB	6-1	225	FrHS	4	-	S23	23	Salem, Ore. (Sprague)
2	Justus Ross-Simmons	WR	6-3	205	So1L	3	-	F22	22	Rochester, N.Y. (Inglewood (Calif.))
42	Justin Sanchez	LB	6-0	230	Sr1L	1	-	F19	22	Whittier, Calif. (La Serna/El Camino)
28	Vann Schield	RB	5-11	215	r-SoSQ	3	-	F21	22	Castle Pines, Colo. (Rock Canyon/CSU-Pueblo)
52	Rocco Schramm	LB	6-0	220	r-FrRS	4	-	F22	22	Alamo, Calif. (Monte Vista)
54	Aubrey Scott	OL	6-5	260	r-FrRS	4	-	F22	22	Compton, Calif. (Leuzinger)
32	Dante Scott	DB	6-1	185	FrHS	4	-	F23	23	San Diego, Calif. (Bonita Vista)
31	Jordan Smith	RB	5-10	215	JrJC	2	-	F20	23	Las Vegas, Nev. (Centennial/Saddleback)
99	Javion Smith-Combs	DL	6-5	260	FrHS	4	-	F23	23	Greenwood Village, Colo. (Cherry Creek)
15	Jackson Stratton	QB	6-5	210	r-FrRS	4	-	S22	22	Mission Bay, Calif. (La Jolla)
97	Matt Thomas	DL	6-3	275	SrTR	1	*	F18	23	Brooklyn, N.Y. (Midwood/Rhode Island)
60	Morgan Tribbett	LS	5-11	210	FrHS	4	-	F23	23	Greeley, Colo. (Eaton)
70	Teivis Tuioti	OL	6-3	290	r-Jr1L	3	*	F20	22	Laie, Hawaii (Southeast/Nevada)
41	Paddy Turner	Р	6-5	210	r-Sr1L	1	-	S19	22	Ararat, VIC, Australia (Marian/Nevada)
79	Aitor Urionabarrenechea	OL	6-5	330	FrHS	4	-	F23	23	Lancaster, Calif. (Chaminade College Prep)
29	Jett Vincent	DB	6-2	190	FrHS	4	-	F23	23	Galva, Kan. (Canton-Galva)
24	Trey Vincent	DB	6-2	175	r-SoTR	3	-	F22	23	Grinnell, Kan. (Wheatland/Ottawa)
92	Mukendi Wa-Kalonji	DL	6-4	255	r-So1L	3	-	S21	21	Aurora, Colo. (Grandview)
59	Mulumba Wa-Kalonji	DL	6-1	215	FrHS	4	-	F23	23	Aurora, Colo. (Grandview)
43	Nate Weyand	DL	6-2	240	FrHS	4	-	F23	23	Austin, Texas (Westlake)
13	Jordan Williams	TE	6-5	215	So1L	3	-	F22	22	Riverside, Calif. (St. Paul)
36	Mychai Williams	DB	6-0	180	r-FrRS	4	-	F22	22	Los Angeles, Calif. (Dorsey)
41	Tyson Williams	DB	6-0	190	r-FrRS	4	-	F22	22	Loveland, Colo. (Loveland)
30	Chase Wilson	LB	6-1	225	r-Jr2L	3	*	F20	20	Arvada, Colo. (Ralston Valley)
95	Ashton Wolff	K	6-2	205	SoTR	3	-	F22	23	Marysville, Wash. (Pilchuck/Central Washington)

In an attempt to moderinze our roster to provide more clarity about the makeup of the Rams, we have added four columns to the traditional layout of a roster. The key for those additions is below.

RM: Remaining Years (Including 2023 Season) | C19: * Indicates a COVID-19 Year | 1st: 1st Semester in College | CSU: 1st Season at CSU

Offen	sive Sta	rts Returning
Jacob Gardner, OL	(33)	Andrew Canr
Oliver Jervis, OL	(25)	Keegan Hami
Drew Moss, OL	(22)	Jordan Smith
Kobe Johnson, RB	(16)	Louis Brown I
Tory Horton, WR	(14)	Peter Montin
Clay Millen, QB	10	Dane Olson, \
Justus Ross-Simmons,	WR 10	Jordan Willian
Avery Morrow, RB	8	Brian Crespo-
Dallin Holker, TE	(6)	B. Fowler-Nic
Dylan Goffney, WR	(5)	Mehki Fox, W
Bobby Lawrence, OL	(4)	Giles Pooler,

ts keturning	
Andrew Cannon, OL	(3)
Keegan Hamilton, OL	3
Jordan Smith, RB	(3)
Louis Brown IV, WR	2
Peter Montini, TE	2 2 2 2
Dane Olson, WR	2
Jordan Williams, TE	
Brian Crespo-Jaquez, OL	1
B. Fowler-Nicolosi, QB	1
Mehki Fox, WR	1
Giles Pooler, QB	1

_	Defe
)	Tyrell Grayson, Jr., DB
) 3) 2 2 1	Mohamed Kamara, D
)	Tony Pierce, Jr., DL
2	Chigozie Anusiem, D
2	Henry Blackburn, DB
2	Jack Howell, DB
2	Cam Bariteau, DL
1	
1	
1	

ens	ensive Starts Returning					
В	(23)	Grady Kelly, DL	10			
DL	22	Ayden Hector, DB	(9)			
	(19)	Dom Jones, DB	(9)			
DΒ	(18)	Brandon Guzman, DB	8			
3	17	Tramayne Mejia-Paster, L	B(5)			
	16	Ron Hardge III, DB	(4)			
	11	Dominic Morris, DB	(3)			

Offensive Starts Lost						
Dontae Keys, OL	(45)	Dante Bivens, OL	(28)			
Gray Davis, OL	(32)	Gary Williams, TE	5			

De	fensive	Starts Lost	
Dequan Jackson, LB	50	Greg Laday, DB	(4)
Cam'ron Carter, LB	51	B. Hickerson-Rooks, DL	2
CJ Onyechi, DL	(27)		

47 Drew Rodriguez LB 49 Buom Jock LB 50 Josh Ayers LB 51 Niko Lopez LB 52 Rocco Schramm LB 53 Whitefield Powell DL 54 Aubrey Scott OL 55 Andrew Laurich DL 56 Kenyon Agurs DL 57 Trevyn Heil OL 59 Jakob Belton OL 59 Mulumba Wa-Kalonji DL 60 Morgan Tribbett LS 61 Jake Dennis LS 61 Sammy Norris OL 62 Moritz Oberhofer OL 63 Sammy Norris OL 64 Bobby Lawrence OL 65 Cameron Jackson OL 64 Bobby Lawrence OL 65 Cameron Jackson OL 66 Andrew Cannon OL 67 Jordan Noyes		NUMERICAL ROSTER	
49 Buom Jock LB 50 Josh Ayers LB 51 Niko Lopez LB 52 Rocco Schramm LB 53 Whitefield Powell DL 54 Aubrey Scott OL 55 Andrew Laurich DL 56 Kenyon Agurs DL 57 Trevyn Heil OL 59 Jakob Belton OL 59 Mulumba Wa-Kalonji DL 60 Morgan Tribbett LS 61 Jake Dennis LS 61 Sammy Norris OL 62 Moritz Oberhofer OL 63 Sammy Norris OL 64 Bobby Lawrence OL 65 Cameron Jackson OL 66 Andrew Cannon OL 66 Andrew Cannon OL 67 Jordan Noyes K 68 Drew Moss OL 69 Ethen Erickson <t< td=""><td>47</td><td>Drew Rodriguez</td><td>LB</td></t<>	47	Drew Rodriguez	LB
51 Niko Lopez LB 52 Rocco Schramm LB 53 Whitefield Powell DL 54 Aubrey Scott OL 55 Andrew Laurich DL 56 Kenyon Agurs DL 57 Trevyn Heil OL 59 Jakob Belton OL 59 Mulumba Wa-Kalonji DL 60 Morgan Tribbett LS 61 Jake Dennis LS 61 Jake Dennis LS 61 Sammy Norris OL 62 Moritz Oberhofer OL 64 Bobby Lawrence OL 65 Cameron Jackson OL 66 Andrew Cannon OL 66 Andrew Cannon OL 67 Jordan Noyes K 68 Drew Moss OL 69 Ethen Erickson OL 70 Teivis Tuioti OL 71 Brian Crespo-Jaquez <td></td> <td></td> <td></td>			
51 Niko Lopez LB 52 Rocco Schramm LB 53 Whitefield Powell DL 54 Aubrey Scott OL 55 Andrew Laurich DL 56 Kenyon Agurs DL 57 Trevyn Heil OL 59 Jakob Belton OL 59 Mulumba Wa-Kalonji DL 60 Morgan Tribbett LS 61 Jake Dennis LS 61 Jake Dennis LS 61 Sammy Norris OL 62 Moritz Oberhofer OL 64 Bobby Lawrence OL 65 Cameron Jackson OL 66 Andrew Cannon OL 66 Andrew Cannon OL 67 Jordan Noyes K 68 Drew Moss OL 69 Ethen Erickson OL 70 Teivis Tuioti OL 71 Brian Crespo-Jaquez <td>50</td> <td>Josh Ayers</td> <td>LB</td>	50	Josh Ayers	LB
53Whitefield PowellDL54Aubrey ScottOL55Andrew LaurichDL56Kenyon AgursDL57Trevyn HeilOL59Jakob BeltonOL59Mulumba Wa-KalonjiDL60Morgan TribbettLS61Jake DennisLS61Sammy NorrisOL62Moritz OberhoferOL64Bobby LawrenceOL65Cameron JacksonOL66Andrew CannonOL66Brycen HeilDL67Jordan NoyesK68Drew MossOL69Ethen EricksonOL70Teivis TuiotiOL71Brian Crespo-JaquezOL72Christian MartinOL73Oliver JervisOL74Tanner MorleyOL75Jacob GardnerOL76Keegan HamiltonOL77Saveyon HendersonOL78Aaron KarasOL79Aitor UrionabarrenecheaOL80Matt GreenwaldWR81Dane OlsonWR82Lavon BrownWR83Bryan HansenPK84Stephon DailyWR85Aghton WalauTE88Mekhi FoxWR89Jamari PersonWR80Grady KellyDL91James MitchellDL9		· · · · · · · · · · · · · · · · · · ·	
53Whitefield PowellDL54Aubrey ScottOL55Andrew LaurichDL56Kenyon AgursDL57Trevyn HeilOL59Jakob BeltonOL59Mulumba Wa-KalonjiDL60Morgan TribbettLS61Jake DennisLS61Sammy NorrisOL62Moritz OberhoferOL64Bobby LawrenceOL65Cameron JacksonOL66Andrew CannonOL66Brycen HeilDL67Jordan NoyesK68Drew MossOL69Ethen EricksonOL70Teivis TuiotiOL71Brian Crespo-JaquezOL72Christian MartinOL73Oliver JervisOL74Tanner MorleyOL75Jacob GardnerOL76Keegan HamiltonOL77Saveyon HendersonOL78Aaron KarasOL79Aitor UrionabarrenecheaOL80Matt GreenwaldWR81Dane OlsonWR82Lavon BrownWR83Bryan HansenPK84Stephon DailyWR85Aghton WalauTE88Mekhi FoxWR89Jamari PersonWR80Grady KellyDL91James MitchellDL9		· · · · · · · · · · · · · · · · · · ·	LB
55 Andrew Laurich DL 56 Kenyon Agurs DL 57 Trevyn Heil OL 59 Jakob Belton OL 59 Mulumba Wa-Kalonji DL 60 Morgan Tribbett LS 61 Jake Dennis LS 61 Sammy Norris OL 62 Moritz Oberhofer OL 64 Bobby Lawrence OL 65 Cameron Jackson OL 66 Andrew Cannon OL 66 Brycen Heil DL 67 Jordan Noyes K 68 Drew Moss OL 69 Ethen Erickson OL 70 Teivis Tuioti OL 71 Brian Crespo-Jaquez OL 72 Christian Martin OL 73 Oliver Jervis OL 74 Tanner Morley OL 75 Jacob Gardner OL 76 Keegan Hamilton OL 77 Saveyon Henderson OL 78 Aaron Karas OL 79 Aitor Urionabarrenechea OL 80 Matt Greenwald WR 81 Dane Olson WR 82 Lavon Brown WR 83 Bryan Hansen PK 84 Stephon Daily WR 85 Mekhi Fox WR 89 Jamari Person WR 89 Jamari Person WR 80 Grady Kelly DL 91 James Mitchell DL 92 Mukendi Wa-Kalonji DL 93 Hidetora Hanada DL 94 Cam Bariteau DL 95 Ashton Wolff K 95 Tyler Quinn DL 96 Marshon Oxley DL 97 Matt Thomas DL 98 Kennedy McDowell DL		Whitefield Powell	DL
55 Andrew Laurich DL 56 Kenyon Agurs DL 57 Trevyn Heil OL 59 Jakob Belton OL 59 Mulumba Wa-Kalonji DL 60 Morgan Tribbett LS 61 Jake Dennis LS 61 Sammy Norris OL 62 Moritz Oberhofer OL 64 Bobby Lawrence OL 65 Cameron Jackson OL 66 Andrew Cannon OL 66 Brycen Heil DL 67 Jordan Noyes K 68 Drew Moss OL 69 Ethen Erickson OL 70 Teivis Tuioti OL 71 Brian Crespo-Jaquez OL 72 Christian Martin OL 73 Oliver Jervis OL 74 Tanner Morley OL 75 Jacob Gardner OL 76 Keegan Hamilton OL 77 Saveyon Henderson OL 78 Aaron Karas OL 79 Aitor Urionabarrenechea OL 80 Matt Greenwald WR 81 Dane Olson WR 82 Lavon Brown WR 83 Bryan Hansen PK 84 Stephon Daily WR 85 Caleb Goodie WR 87 Mason Muaau TE 88 Mekhi Fox WR 89 Jamari Person WR 90 Grady Kelly DL 91 James Mitchell DL 92 Mukendi Wa-Kalonji DL 93 Hidetora Hanada DL 94 Cam Bariteau DL 95 Ashton Wolff K 95 Tyler Quinn DL 96 Marsh Ookeyl DL 97 Matt Thomas DL 98 Kennedy McDowell DL	54	Aubrey Scott	OL
56Kenyon AgursDL57Trevyn HeilOL59Jakob BeltonOL59Mulumba Wa-KalonjiDL60Morgan TribbettLS61Jake DennisLS61Sammy NorrisOL62Moritz OberhoferOL64Bobby LawrenceOL65Cameron JacksonOL66Andrew CannonOL66Brycen HeilDL67Jordan NoyesK68Drew MossOL69Ethen EricksonOL70Teivis TuiotiOL71Brian Crespo-JaquezOL72Christian MartinOL73Oliver JervisOL74Tanner MorleyOL75Jacob GardnerOL76Keegan HamiltonOL77Saveyon HendersonOL78Aaron KarasOL79Aitor UrionabarrenecheaOL80Matt GreenwaldWR81Dane OlsonWR82Lavon BrownWR83Bryan HansenPK84Stephon DailyWR85Tylen QuinnDL90Grady KellyDL91James MitchellDL92Mukendi Wa-KalonjiDL93Hidetora HanadaDL94Cam BariteauDL95Ashton WolffK95Tyler QuinnDL	55	<u> </u>	DL
57Trevyn HeilOL59Jakob BeltonOL59Mulumba Wa-KalonjiDL60Morgan TribbettLS61Jake DennisLS61Sammy NorrisOL62Moritz OberhoferOL64Bobby LawrenceOL65Cameron JacksonOL66Andrew CannonOL66Brycen HeilDL67Jordan NoyesK68Drew MossOL69Ethen EricksonOL70Teivis TuiotiOL71Brian Crespo-JaquezOL72Christian MartinOL73Oliver JervisOL74Tanner MorleyOL75Jacob GardnerOL76Keegan HamiltonOL77Saveyon HendersonOL78Aaron KarasOL79Aitor UrionabarrenecheaOL80Matt GreenwaldWR81Dane OlsonWR82Lavon BrownWR83Bryan HansenPK84Stephon DailyWR85Mason MuaauTE88Mekhi FoxWR89Jamari PersonWR90Grady KellyDL91James MitchellDL92Mukendi Wa-KalonjiDL93Hidetora HanadaDL94Cam BariteauDL95Ashton WolffK9		Kenyon Agurs	DL
59Jakob BeltonOL59Mulumba Wa-KalonjiDL60Morgan TribbettLS61Jake DennisLS61Sammy NorrisOL62Moritz OberhoferOL64Bobby LawrenceOL65Cameron JacksonOL66Andrew CannonOL66Brycen HeilDL67Jordan NoyesK68Drew MossOL69Ethen EricksonOL70Teivis TuiotiOL71Brian Crespo-JaquezOL72Christian MartinOL73Oliver JervisOL74Tanner MorleyOL75Jacob GardnerOL76Keegan HamiltonOL77Saveyon HendersonOL78Aaron KarasOL79Aitor UrionabarrenecheaOL80Matt GreenwaldWR81Dane OlsonWR82Lavon BrownWR83Bryan HansenPK84Stephon DailyWR85Mason MuaauTE88Mekhi FoxWR89Jamari PersonWR90Grady KellyDL91James MitchellDL92Mukendi Wa-KalonjiDL93Hidetora HanadaDL94Cam BariteauDL95Ashton WolffK96Marshon OxleyDL <td< td=""><td>57</td><td></td><td>OL</td></td<>	57		OL
60 Morgan Tribbett LS 61 Jake Dennis LS 61 Sammy Norris OL 62 Moritz Oberhofer OL 64 Bobby Lawrence OL 65 Cameron Jackson OL 66 Andrew Cannon OL 66 Brycen Heil DL 67 Jordan Noyes K 68 Drew Moss OL 69 Ethen Erickson OL 70 Teivis Tuioti OL 71 Brian Crespo-Jaquez OL 72 Christian Martin OL 73 Oliver Jervis OL 74 Tanner Morley OL 75 Jacob Gardner OL 76 Keegan Hamilton OL 77 Saveyon Henderson OL 78 Aaron Karas OL 79 Aitor Urionabarrenechea OL 80 Matt Greenwald WR 81 Dane Olson WR 82 Lavon Brown WR 83 Bryan Hansen PK 84 Stephon Daily WR 86 Caleb Goodie WR 87 Mason Muaau TE 88 Mekhi Fox WR 89 Jamari Person WR 90 Grady Kelly DL 91 James Mitchell DL 92 Mukendi Wa-Kalonji DL 93 Hidetora Hanada DL 94 Cam Bariteau DL 95 Ashton Wolff K 95 Tyler Quinn DL 97 Matt Thomas DL 98 Kennedy McDowell DL	59		OL
60 Morgan Tribbett LS 61 Jake Dennis LS 61 Sammy Norris OL 62 Moritz Oberhofer OL 64 Bobby Lawrence OL 65 Cameron Jackson OL 66 Andrew Cannon OL 66 Brycen Heil DL 67 Jordan Noyes K 68 Drew Moss OL 69 Ethen Erickson OL 70 Teivis Tuioti OL 71 Brian Crespo-Jaquez OL 72 Christian Martin OL 73 Oliver Jervis OL 74 Tanner Morley OL 75 Jacob Gardner OL 76 Keegan Hamilton OL 77 Saveyon Henderson OL 78 Aaron Karas OL 79 Aitor Urionabarrenechea OL 80 Matt Greenwald WR 81 Dane Olson WR 82 Lavon Brown WR 83 Bryan Hansen PK 84 Stephon Daily WR 86 Caleb Goodie WR 87 Mason Muaau TE 88 Mekhi Fox WR 89 Jamari Person WR 90 Grady Kelly DL 91 James Mitchell DL 92 Mukendi Wa-Kalonji DL 93 Hidetora Hanada DL 94 Cam Bariteau DL 95 Ashton Wolff K 95 Tyler Quinn DL 97 Matt Thomas DL 98 Kennedy McDowell DL	59	Mulumba Wa-Kalonji	DL
61 Jake Dennis LS 61 Sammy Norris OL 62 Moritz Oberhofer OL 64 Bobby Lawrence OL 65 Cameron Jackson OL 66 Andrew Cannon OL 66 Brycen Heil DL 67 Jordan Noyes K 68 Drew Moss OL 69 Ethen Erickson OL 70 Teivis Tuioti OL 71 Brian Crespo-Jaquez OL 72 Christian Martin OL 73 Oliver Jervis OL 74 Tanner Morley OL 75 Jacob Gardner OL 76 Keegan Hamilton OL 77 Saveyon Henderson OL 78 Aaron Karas OL 79 Aitor Urionabarrenechea OL 80 Matt Greenwald WR 81 Dane Olson WR 82 Lavon Brown WR 83 Bryan Hansen PK 84 Stephon Daily WR 85 Caleb Goodie WR 86 Caleb Goodie WR 87 Mason Muaau TE 88 Mekhi Fox WR 89 Jamari Person WR 90 Grady Kelly DL 91 James Mitchell DL 92 Mukendi Wa-Kalonji DL 93 Hidetora Hanada DL 94 Cam Bariteau DL 95 Ashton Wolff K 95 Tyler Quinn DL 96 Marshon Oxley DL 97 Matt Thomas DL 98 Kennedy McDowell DL	60	· · · · · · · · · · · · · · · · · · ·	LS
62 Moritz Oberhofer OL 64 Bobby Lawrence OL 65 Cameron Jackson OL 66 Andrew Cannon OL 66 Brycen Heil DL 67 Jordan Noyes K 68 Drew Moss OL 69 Ethen Erickson OL 70 Teivis Tuioti OL 71 Brian Crespo-Jaquez OL 72 Christian Martin OL 73 Oliver Jervis OL 74 Tanner Morley OL 75 Jacob Gardner OL 76 Keegan Hamilton OL 77 Saveyon Henderson OL 78 Aaron Karas OL 79 Aitor Urionabarrenechea OL 80 Matt Greenwald WR 81 Dane Olson WR 82 Lavon Brown WR 83 Bryan Hansen PK 84 Stephon Daily WR 85 Caleb Goodie WR 86 Caleb Goodie WR 87 Mason Muaau TE 88 Mekhi Fox WR 89 Jamari Person WR 89 Jamari Person WR 90 Grady Kelly DL 91 James Mitchell DL 92 Mukendi Wa-Kalonji DL 93 Hidetora Hanada DL 94 Cam Bariteau DL 95 Ashton Wolff K 95 Tyler Quinn DL 96 Marshon Oxley DL 97 Matt Thomas DL 98 Kennedy McDowell DL	61		LS
64 Bobby Lawrence 65 Cameron Jackson OL 66 Andrew Cannon OL 66 Brycen Heil DL 67 Jordan Noyes K 68 Drew Moss OL 69 Ethen Erickson OL 70 Teivis Tuioti OL 71 Brian Crespo-Jaquez OL 72 Christian Martin OL 73 Oliver Jervis OL 74 Tanner Morley OL 75 Jacob Gardner OL 76 Keegan Hamilton OL 77 Saveyon Henderson OL 78 Aaron Karas OL 79 Aitor Urionabarrenechea OL 80 Matt Greenwald WR 81 Dane Olson WR 82 Lavon Brown WR 83 Bryan Hansen PK 84 Stephon Daily WR 86 Caleb Goodie WR 87 Mason Muaau TE 88 Mekhi Fox WR 89 Jamari Person WR 90 Grady Kelly DL 91 James Mitchell DL 92 Mukendi Wa-Kalonji DL 93 Hidetora Hanada DL 94 Cam Bariteau DL 95 Ashton Wolff K 95 Tyler Quinn DL 96 Marshon Oxley DL 97 Matt Thomas DL 98 Kennedy McDowell DL	61	Sammy Norris	OL
65 Cameron Jackson OL 66 Andrew Cannon OL 66 Brycen Heil DL 67 Jordan Noyes K 68 Drew Moss OL 69 Ethen Erickson OL 70 Teivis Tuioti OL 71 Brian Crespo-Jaquez OL 72 Christian Martin OL 73 Oliver Jervis OL 74 Tanner Morley OL 75 Jacob Gardner OL 76 Keegan Hamilton OL 77 Saveyon Henderson OL 78 Aaron Karas OL 79 Aitor Urionabarrenechea OL 80 Matt Greenwald WR 81 Dane Olson WR 82 Lavon Brown WR 83 Bryan Hansen PK 84 Stephon Daily WR 85 Caleb Goodie WR 87 Mason Muaau TE 88 Mekhi Fox WR 89 Jamari Person WR 89 Jamari Person WR 90 Grady Kelly DL 91 James Mitchell DL 92 Mukendi Wa-Kalonji DL 93 Hidetora Hanada DL 94 Cam Bariteau DL 95 Ashton Wolff K 95 Tyler Quinn DL 96 Marshon Oxley DL 97 Matt Thomas DL 98 Kennedy McDowell DL	62	Moritz Oberhofer	OL
65 Cameron Jackson 66 Andrew Cannon 66 Brycen Heil DL 67 Jordan Noyes K 68 Drew Moss OL 69 Ethen Erickson OL 70 Teivis Tuioti OL 71 Brian Crespo-Jaquez OL 72 Christian Martin OL 73 Oliver Jervis OL 74 Tanner Morley OL 75 Jacob Gardner OL 76 Keegan Hamilton OL 77 Saveyon Henderson OL 78 Aaron Karas OL 79 Aitor Urionabarrenechea OL 80 Matt Greenwald WR 81 Dane Olson WR 82 Lavon Brown WR 83 Bryan Hansen PK 84 Stephon Daily WR 86 Caleb Goodie WR 87 Mason Muaau TE 88 Mekhi Fox WR 89 Jamari Person WR 89 Jamari Person WR 90 Grady Kelly DL 91 James Mitchell DL 92 Mukendi Wa-Kalonji DL 93 Hidetora Hanada DL 94 Cam Bariteau DL 95 Ashton Wolff K 95 Tyler Quinn DL 96 Marshon Oxley DL 97 Matt Thomas DL 98 Kennedy McDowell DL	64	Bobby Lawrence	OL
66 Brycen Heil DL 67 Jordan Noyes K 68 Drew Moss OL 69 Ethen Erickson OL 70 Teivis Tuioti OL 71 Brian Crespo-Jaquez OL 72 Christian Martin OL 73 Oliver Jervis OL 74 Tanner Morley OL 75 Jacob Gardner OL 76 Keegan Hamilton OL 77 Saveyon Henderson OL 78 Aaron Karas OL 79 Aitor Urionabarrenechea OL 80 Matt Greenwald WR 81 Dane Olson WR 82 Lavon Brown WR 83 Bryan Hansen PK 84 Stephon Daily WR 86 Caleb Goodie WR 87 Mason Muaau TE 88 Mekhi Fox WR 89 Jamari Person WR 90 Grady Kelly DL 91 James Mitchell DL 92 Mukendi Wa-Kalonji DL 93 Hidetora Hanada DL 94 Cam Bariteau DL 95 Ashton Wolff K 95 Tyler Quinn DL 96 Marshon Oxley DL 97 Matt Thomas DL 98 Kennedy McDowell DL	65	· · · · · · · · · · · · · · · · · · ·	OL
67 Jordan Noyes K 68 Drew Moss OL 69 Ethen Erickson OL 70 Teivis Tuioti OL 71 Brian Crespo-Jaquez OL 72 Christian Martin OL 73 Oliver Jervis OL 74 Tanner Morley OL 75 Jacob Gardner OL 76 Keegan Hamilton OL 77 Saveyon Henderson OL 78 Aaron Karas OL 79 Aitor Urionabarrenechea OL 80 Matt Greenwald WR 81 Dane Olson WR 82 Lavon Brown WR 83 Bryan Hansen PK 84 Stephon Daily WR 85 Caleb Goodie WR 86 Caleb Goodie WR 87 Mason Muaau TE 88 Mekhi Fox WR 89 Jamari Person WR 90 Grady Kelly DL 91 James Mitchell DL 92 Mukendi Wa-Kalonji DL 93 Hidetora Hanada DL 94 Cam Bariteau DL 95 Ashton Wolff K 95 Tyler Quinn DL 96 Marshon Oxley DL 97 Matt Thomas DL 98 Kennedy McDowell DL	66	Andrew Cannon	OL
67 Jordan Noyes K 68 Drew Moss OL 69 Ethen Erickson OL 70 Teivis Tuioti OL 71 Brian Crespo-Jaquez OL 72 Christian Martin OL 73 Oliver Jervis OL 74 Tanner Morley OL 75 Jacob Gardner OL 76 Keegan Hamilton OL 77 Saveyon Henderson OL 78 Aaron Karas OL 79 Aitor Urionabarrenechea OL 80 Matt Greenwald WR 81 Dane Olson WR 82 Lavon Brown WR 83 Bryan Hansen PK 84 Stephon Daily WR 86 Caleb Goodie WR 87 Mason Muaau TE 88 Mekhi Fox WR 89 Jamari Person WR 89 Jamari Person WR 90 Grady Kelly DL 91 James Mitchell DL 92 Mukendi Wa-Kalonji DL 93 Hidetora Hanada DL 94 Cam Bariteau DL 95 Ashton Wolff K 95 Tyler Quinn DL 96 Marshon Oxley DL 97 Matt Thomas DL	66	Brycen Heil	DL
68Drew MossOL69Ethen EricksonOL70Teivis TuiotiOL71Brian Crespo-JaquezOL72Christian MartinOL73Oliver JervisOL74Tanner MorleyOL75Jacob GardnerOL76Keegan HamiltonOL77Saveyon HendersonOL78Aaron KarasOL79Aitor UrionabarrenecheaOL80Matt GreenwaldWR81Dane OlsonWR82Lavon BrownWR83Bryan HansenPK84Stephon DailyWR86Caleb GoodieWR87Mason MuaauTE88Mekhi FoxWR89Jamari PersonWR90Grady KellyDL91James MitchellDL92Mukendi Wa-KalonjiDL93Hidetora HanadaDL94Cam BariteauDL95Ashton WolffK95Tyler QuinnDL96Marshon OxleyDL97Matt ThomasDL98Kennedy McDowellDL	67	,	K
70Teivis TuiotiOL71Brian Crespo-JaquezOL72Christian MartinOL73Oliver JervisOL74Tanner MorleyOL75Jacob GardnerOL76Keegan HamiltonOL77Saveyon HendersonOL78Aaron KarasOL79Aitor UrionabarrenecheaOL80Matt GreenwaldWR81Dane OlsonWR82Lavon BrownWR83Bryan HansenPK84Stephon DailyWR86Caleb GoodieWR87Mason MuaauTE88Mekhi FoxWR89Jamari PersonWR90Grady KellyDL91James MitchellDL92Mukendi Wa-KalonjiDL93Hidetora HanadaDL94Cam BariteauDL95Ashton WolffK95Tyler QuinnDL96Marshon OxleyDL97Matt ThomasDL98Kennedy McDowellDL	68	·	OL
71Brian Crespo-JaquezOL72Christian MartinOL73Oliver JervisOL74Tanner MorleyOL75Jacob GardnerOL76Keegan HamiltonOL77Saveyon HendersonOL78Aaron KarasOL79Aitor UrionabarrenecheaOL80Matt GreenwaldWR81Dane OlsonWR82Lavon BrownWR83Bryan HansenPK84Stephon DailyWR86Caleb GoodieWR87Mason MuaauTE88Mekhi FoxWR89Jamari PersonWR90Grady KellyDL91James MitchellDL92Mukendi Wa-KalonjiDL93Hidetora HanadaDL94Cam BariteauDL95Ashton WolffK95Tyler QuinnDL96Marshon OxleyDL97Matt ThomasDL98Kennedy McDowellDL	69	Ethen Erickson	OL
72 Christian Martin OL 73 Oliver Jervis OL 74 Tanner Morley OL 75 Jacob Gardner OL 76 Keegan Hamilton OL 77 Saveyon Henderson OL 78 Aaron Karas OL 79 Aitor Urionabarrenechea OL 80 Matt Greenwald WR 81 Dane Olson WR 82 Lavon Brown WR 83 Bryan Hansen PK 84 Stephon Daily WR 86 Caleb Goodie WR 87 Mason Muaau TE 88 Mekhi Fox WR 89 Jamari Person WR 90 Grady Kelly DL 91 James Mitchell DL 92 Mukendi Wa-Kalonji DL 93 Hidetora Hanada DL 94 Cam Bariteau DL 95 Ashton Wolff K 95 Tyler Quinn DL 96 Marshon Oxley DL 97 Matt Thomas DL 98 Kennedy McDowell DL	70	Teivis Tuioti	OL
72 Christian Martin OL 73 Oliver Jervis OL 74 Tanner Morley OL 75 Jacob Gardner OL 76 Keegan Hamilton OL 77 Saveyon Henderson OL 78 Aaron Karas OL 79 Aitor Urionabarrenechea OL 80 Matt Greenwald WR 81 Dane Olson WR 82 Lavon Brown WR 83 Bryan Hansen PK 84 Stephon Daily WR 86 Caleb Goodie WR 87 Mason Muaau TE 88 Mekhi Fox WR 89 Jamari Person WR 90 Grady Kelly DL 91 James Mitchell DL 92 Mukendi Wa-Kalonji DL 93 Hidetora Hanada DL 94 Cam Bariteau DL 95 Ashton Wolff K 95 Tyler Quinn DL 96 Marshon Oxley DL 97 Matt Thomas DL 98 Kennedy McDowell DL	71		
74Tanner MorleyOL75Jacob GardnerOL76Keegan HamiltonOL77Saveyon HendersonOL78Aaron KarasOL79Aitor UrionabarrenecheaOL80Matt GreenwaldWR81Dane OlsonWR82Lavon BrownWR83Bryan HansenPK84Stephon DailyWR86Caleb GoodieWR87Mason MuaauTE88Mekhi FoxWR89Jamari PersonWR90Grady KellyDL91James MitchellDL92Mukendi Wa-KalonjiDL93Hidetora HanadaDL94Cam BariteauDL95Ashton WolffK95Tyler QuinnDL96Marshon OxleyDL97Matt ThomasDL98Kennedy McDowellDL			
75 Jacob Gardner OL 76 Keegan Hamilton OL 77 Saveyon Henderson OL 78 Aaron Karas OL 79 Aitor Urionabarrenechea OL 80 Matt Greenwald WR 81 Dane Olson WR 82 Lavon Brown WR 83 Bryan Hansen PK 84 Stephon Daily WR 86 Caleb Goodie WR 87 Mason Muaau TE 88 Mekhi Fox WR 89 Jamari Person WR 90 Grady Kelly DL 91 James Mitchell DL 92 Mukendi Wa-Kalonji DL 93 Hidetora Hanada DL 94 Cam Bariteau DL 95 Ashton Wolff K 95 Tyler Quinn DL 96 Marshon Oxley DL 97 Matt Thomas	73	Oliver Jervis	OL
75 Jacob Gardner OL 76 Keegan Hamilton OL 77 Saveyon Henderson OL 78 Aaron Karas OL 79 Aitor Urionabarrenechea OL 80 Matt Greenwald WR 81 Dane Olson WR 82 Lavon Brown WR 83 Bryan Hansen PK 84 Stephon Daily WR 86 Caleb Goodie WR 87 Mason Muaau TE 88 Mekhi Fox WR 89 Jamari Person WR 90 Grady Kelly DL 91 James Mitchell DL 92 Mukendi Wa-Kalonji DL 93 Hidetora Hanada DL 94 Cam Bariteau DL 95 Ashton Wolff K 95 Tyler Quinn DL 96 Marshon Oxley DL 97 Matt Thomas	74	Tanner Morley	OL
77 Saveyon Henderson OL 78 Aaron Karas OL 79 Aitor Urionabarrenechea OL 80 Matt Greenwald WR 81 Dane Olson WR 82 Lavon Brown WR 83 Bryan Hansen PK 84 Stephon Daily WR 86 Caleb Goodie WR 87 Mason Muaau TE 88 Mekhi Fox WR 89 Jamari Person WR 90 Grady Kelly DL 91 James Mitchell DL 92 Mukendi Wa-Kalonji DL 93 Hidetora Hanada DL 94 Cam Bariteau DL 95 Ashton Wolff K 95 Tyler Quinn DL 96 Marshon Oxley DL 97 Matt Thomas DL	75		OL
77 Saveyon Henderson OL 78 Aaron Karas OL 79 Aitor Urionabarrenechea OL 80 Matt Greenwald WR 81 Dane Olson WR 82 Lavon Brown WR 83 Bryan Hansen PK 84 Stephon Daily WR 86 Caleb Goodie WR 87 Mason Muaau TE 88 Mekhi Fox WR 89 Jamari Person WR 90 Grady Kelly DL 91 James Mitchell DL 92 Mukendi Wa-Kalonji DL 93 Hidetora Hanada DL 94 Cam Bariteau DL 95 Ashton Wolff K 95 Tyler Quinn DL 96 Marshon Oxley DL 97 Matt Thomas DL	76	Keegan Hamilton	OL
78Aaron KarasOL79Aitor UrionabarrenecheaOL80Matt GreenwaldWR81Dane OlsonWR82Lavon BrownWR83Bryan HansenPK84Stephon DailyWR86Caleb GoodieWR87Mason MuaauTE88Mekhi FoxWR89Jamari PersonWR90Grady KellyDL91James MitchellDL92Mukendi Wa-KalonjiDL93Hidetora HanadaDL94Cam BariteauDL95Ashton WolffK95Tyler QuinnDL96Marshon OxleyDL97Matt ThomasDL98Kennedy McDowellDL	77		OL
80Matt GreenwaldWR81Dane OlsonWR82Lavon BrownWR83Bryan HansenPK84Stephon DailyWR86Caleb GoodieWR87Mason MuaauTE88Mekhi FoxWR89Jamari PersonWR90Grady KellyDL91James MitchellDL92Mukendi Wa-KalonjiDL93Hidetora HanadaDL94Cam BariteauDL95Ashton WolffK95Tyler QuinnDL96Marshon OxleyDL97Matt ThomasDL98Kennedy McDowellDL	78		OL
81Dane OlsonWR82Lavon BrownWR83Bryan HansenPK84Stephon DailyWR86Caleb GoodieWR87Mason MuaauTE88Mekhi FoxWR89Jamari PersonWR90Grady KellyDL91James MitchellDL92Mukendi Wa-KalonjiDL93Hidetora HanadaDL94Cam BariteauDL95Ashton WolffK95Tyler QuinnDL96Marshon OxleyDL97Matt ThomasDL98Kennedy McDowellDL	79	Aitor Urionabarrenechea	
82Lavon BrownWR83Bryan HansenPK84Stephon DailyWR86Caleb GoodieWR87Mason MuaauTE88Mekhi FoxWR89Jamari PersonWR90Grady KellyDL91James MitchellDL92Mukendi Wa-KalonjiDL93Hidetora HanadaDL94Cam BariteauDL95Ashton WolffK95Tyler QuinnDL96Marshon OxleyDL97Matt ThomasDL98Kennedy McDowellDL	80	Matt Greenwald	WR
83 Bryan Hansen PK 84 Stephon Daily WR 86 Caleb Goodie WR 87 Mason Muaau TE 88 Mekhi Fox WR 89 Jamari Person WR 90 Grady Kelly DL 91 James Mitchell DL 92 Mukendi Wa-Kalonji DL 93 Hidetora Hanada DL 94 Cam Bariteau DL 95 Ashton Wolff K 95 Tyler Quinn DL 96 Marshon Oxley DL 97 Matt Thomas DL	81	Dane Olson	WR
84 Stephon Daily WR 86 Caleb Goodie WR 87 Mason Muaau TE 88 Mekhi Fox WR 89 Jamari Person WR 90 Grady Kelly DL 91 James Mitchell DL 92 Mukendi Wa-Kalonji DL 93 Hidetora Hanada DL 94 Cam Bariteau DL 95 Ashton Wolff K 95 Tyler Quinn DL 96 Marshon Oxley DL 97 Matt Thomas DL	82	Lavon Brown	WR
86 Caleb Goodie WR 87 Mason Muaau TE 88 Mekhi Fox WR 89 Jamari Person WR 90 Grady Kelly DL 91 James Mitchell DL 92 Mukendi Wa-Kalonji DL 93 Hidetora Hanada DL 94 Cam Bariteau DL 95 Ashton Wolff K 95 Tyler Quinn DL 96 Marshon Oxley DL 97 Matt Thomas DL 98 Kennedy McDowell DL	83	Bryan Hansen	PK
86 Caleb Goodie WR 87 Mason Muaau TE 88 Mekhi Fox WR 89 Jamari Person WR 90 Grady Kelly DL 91 James Mitchell DL 92 Mukendi Wa-Kalonji DL 93 Hidetora Hanada DL 94 Cam Bariteau DL 95 Ashton Wolff K 95 Tyler Quinn DL 96 Marshon Oxley DL 97 Matt Thomas DL 98 Kennedy McDowell DL	84	Stephon Daily	WR
88 Mekhi Fox WR 89 Jamari Person WR 90 Grady Kelly DL 91 James Mitchell DL 92 Mukendi Wa-Kalonji DL 93 Hidetora Hanada DL 94 Cam Bariteau DL 95 Ashton Wolff K 95 Tyler Quinn DL 96 Marshon Oxley DL 97 Matt Thomas DL 98 Kennedy McDowell DL	86	•	WR
89Jamari PersonWR90Grady KellyDL91James MitchellDL92Mukendi Wa-KalonjiDL93Hidetora HanadaDL94Cam BariteauDL95Ashton WolffK95Tyler QuinnDL96Marshon OxleyDL97Matt ThomasDL98Kennedy McDowellDL	87	Mason Muaau	TE
90 Grady Kelly DL 91 James Mitchell DL 92 Mukendi Wa-Kalonji DL 93 Hidetora Hanada DL 94 Cam Bariteau DL 95 Ashton Wolff K 95 Tyler Quinn DL 96 Marshon Oxley DL 97 Matt Thomas DL 98 Kennedy McDowell DL	88	Mekhi Fox	WR
91 James Mitchell DL 92 Mukendi Wa-Kalonji DL 93 Hidetora Hanada DL 94 Cam Bariteau DL 95 Ashton Wolff K 95 Tyler Quinn DL 96 Marshon Oxley DL 97 Matt Thomas DL 98 Kennedy McDowell DL	89	Jamari Person	WR
91 James Mitchell DL 92 Mukendi Wa-Kalonji DL 93 Hidetora Hanada DL 94 Cam Bariteau DL 95 Ashton Wolff K 95 Tyler Quinn DL 96 Marshon Oxley DL 97 Matt Thomas DL 98 Kennedy McDowell DL	90	Grady Kelly	DL
93Hidetora HanadaDL94Cam BariteauDL95Ashton WolffK95Tyler QuinnDL96Marshon OxleyDL97Matt ThomasDL98Kennedy McDowellDL	91	James Mitchell	
94 Cam Bariteau DL 95 Ashton Wolff K 95 Tyler Quinn DL 96 Marshon Oxley DL 97 Matt Thomas DL 98 Kennedy McDowell DL	92	Mukendi Wa-Kalonji	DL
95 Ashton Wolff K 95 Tyler Quinn DL 96 Marshon Oxley DL 97 Matt Thomas DL 98 Kennedy McDowell DL	93	Hidetora Hanada	DL
95 Tyler Quinn DL 96 Marshon Oxley DL 97 Matt Thomas DL 98 Kennedy McDowell DL	94	Cam Bariteau	DL
96Marshon OxleyDL97Matt ThomasDL98Kennedy McDowellDL	95	Ashton Wolff	К
96Marshon OxleyDL97Matt ThomasDL98Kennedy McDowellDL	95	Tyler Quinn	DL
97Matt ThomasDL98Kennedy McDowellDL	96	Marshon Oxley	DL
	97	Matt Thomas	DL
99 Javion Smith-Combs DL	98	Kennedy McDowell	DL
	99	Javion Smith-Combs	DL



Position STARTS





LB		LB
Justin Sanchez	9	Chase Wilson
T. Mejia-Paster	5	Mohamed Kam

20 Jacob Gardner

Giles Pooler

NK	
Ayden Hector	9
Dominic Morris	3
Tyrell Grayson	1

CB	
Tyrell Grayson, Jr.	23
Brandon Guzman	8
TJ Crandall	5
Dom Jones	3

DE		DT		DT		DE
Tony Pierce, Jr.	22	Cam Bariteau	19	Grady Kelly	19	Mohamed Kamara 24
Nuer Gatkuoth	7	James Mitchell				

СВ	
Chigozie Anusiem	26
Ron Hardge III	6
Dominic Morris	3

TE

15

33 Dallin Holker

WR		LT		LG
Tory Horton	23	Jacob Gardner	31	Oliver Jervis
		Saveyon Henders	on 9	
		Oliver Jervis	4	
		Bobby Lawrence	2	
		B. Crespo-Jaquez	1	
	WI	R		
	ylan Goffr	ney 11		
Ī	ouis Browr	n IV 9		

Dane Olson Mehki Fox

Keegan Hamilton 3	Oliver Jervis	10 Peter Montini
	Bobby Lawrence	2 Jordan Williams
QВ		
Clay Millen 11		
B. Fowler-Nicolosi 9		WR

12 Drew Moss

11 Andrew Cannon

RB	
Kobe Johnson	17
Avery Morrow	11
Jordan Smith	3
Vann Schield	3

WR

J. Ross-Simmons 15

Caleb Goodie 1

Totals include all starts at previous FBS/FCS programs Yes, the above would be an illegal formation.

OFFENSIVE GAME-BY-GAME STARTERS

OPPONENT	QB	RB	WR	WR	WR	LT	LG	С	RG	RT	WR/TE
Washington State	Millen	Morrow	Horton	Ross-Simmons	Brown	Henderson	Jervis	Gardner	Cannon	Moss	Holker
at Colorado	FowNic.	Morrow	Horton	Ross-Simmons	Brown	Henderson	Jervis	Gardner	Cannon	Moss	Holker
at Middle Tenn.	FowNic.	Morrow	Horton	Ross-Simmons	Brown	Henderson	Jervis	Gardner	Cannon	Moss	Holker
Utah Tech	FowNic.	Goodie (WR)	Horton	Ross-Simmons	Goffney	Henderson	Jervis	Gardner	Cannon	Moss	Holker
at Utah State	FowNic.	Johnson	Horton	Brown	Goffney	Henderson	Jervis	Gardner	Cannon	Moss	Holker
Boise State	FowNic.	Schield	Horton	Brown	Goffney	Henderson	Jervis	Gardner	Cannon	Moss	Holker
at UNLV	FowNic.	Morrow	Horton	Brown	Goffney	Henderson	Jervis	Gardner	Cannon	Moss	Holker
Air Force	FowNic.	Schield	Horton	Brown	Goffney	Henderson	Jervis	Gardner	Cannon	Moss	Holker
at Wyoming	FowNic.	Schield	Horton	Ross-Simmons	Goffney	Henderson	Jervis	Gardner	Cannon	Moss	Holker
San Diego State	-	-	-	-	-	-	-	-	-	-	-
Nevada	-	-	-	-	-	-	-	-	-	-	-
at Hawaii	_	_		_	_	_	_	_	_	_	_

DEFENSIVE GAME-BY-GAME STARTERS

OPPONENT	DE	DT	DT	DE	LB	LB	CB	S	S	CB	NK
Washington State	Gatkuoth	Kelly	Bariteau	Kamara	Wilson	Sanchez	Anusiem	Howell	Blackburn	Jones	Hector
at Colorado	Gatkuoth	Kelly	Bariteau	Kamara	Wilson	Sanchez	Anusiem	Howell	Blackburn	Hardge	Hector
at Middle Tenn.	Gatkuoth	Kelly	Bariteau	Pierce	Wilson	Sanchez	Anusiem	Howell	Blackburn	Hardge	Hector
Utah Tech	Gatkuoth	Kelly	Bariteau	Kamara	Wilson	Sanchez	Anusiem	Howell	Blackburn	Crandall	Hector
at Utah State	Gatkuoth	Kelly	Bariteau	Kamara	Wilson	Sanchez	Anusiem	Howell	Blackburn	Crandall	Morris
Boise State	Gatkuoth	Kelly	Bariteau	Kamara	Wilson	Sanchez	Anusiem	Howell	Blackburn	Jones	Morris
at UNLV	Pierce, Jr.	Kelly	Bariteau	Kamara	Wilson	Sanchez	Anusiem	Howell	Blackburn	Jones	Grayson
Air Force	Gatkuoth	Kelly	Bariteau	Kamara	Wilson	Sanchez	Anusiem	Howell	Blackburn	Jones	Mitchell (DL)
at Wyoming	Pierce, Jr.	Kelly	Mitchell	Kamara	Wilson	Sanchez	Crandall	Howell	Blackburn	Jones	Morris
San Diego State	-	-	-	-	-	-	-	-	-	-	-
Nevada	-	-	-	-	-	-	-	-	-	-	-
at Hawaii	-	-	-	-	-	-	-	-	-	-	-



Explosive **PLAYS**

Yds	Туре	Player	Орр.	Qtr.
98	Kick	Johnson	WSU	4*
79	PR	Tory Horton	USU	1*
76	Pass	BF-N/Horton	UT	1*
75	Pass	BF-N/JR-S	WSU	4*
61	Pass	BF-N/JR-S	AF	2*
54	Pass	BF-N/Horton	UT	3 2
52	Rush	Schield	UNLV	2
47	Pass	BF-N/JR-S	MTSU	3
46	Pass	BF-N/Brown IV	CU	1
44	Pass	BF-N/Horton	BSU	4
42	Pass	BF-N/Holker	UT	4*
41	Pass	BF-N/Goffney	UT	2
40	Pass	BF-N/Goffney	BSU	3
35	Pass	BF-N/JR-S	UNLV	4
35	Pass	BF-N/Holker	CU	4*
34	Pass	BF-N/Horton	UNLV	2
34	Pass	BF-N/JR-S	UT	4
33	Pass	BF-N/Holker	BSU	4*
30	Pass	Horton/Holker	CU	1*
27	Pass	BF-N/Holker	UT	3
26	Pass	BF-N/JR-S	WY	4
25	INT	Crandall	USU	1
24	Pass	BF-N/Holker	BSU	4
24	Pass	Pooler/Holker	MTSU	1*
23	Pass	BF-N/Holker	UNLV	3
23	Pass	BF-N/Brown	USU	1
23	Pass	BF-N/Horton	MTSU	1
23	Pass	BF-N/Brown IV	CU	2
22	Rush	Schield	USU	1*
22	Pass	BF-N/Horton	UT	1
21	Pass	BF-N/Horton	BSU	3
21	Pass	BF-N/Horton	UT	1*
21	Pass	BF-N/Horton	MTSU	4
20	Pass	BF-N/Holker	UNLV	4
20	Pass	BF-N/JR-S	UNLV	4*
20	Pass	BF-N/Holker	WSU	4*

^{*} Indicates a touchdown-scoring play

BY TYPE (TOUCHDOWNS)	
Passing (20+)	31 (11)
Rushing (15+)	2 (1)
Defensive Return	1 (0)
Kickoff Return (30+)	1 (1)
Punt Return (15+)	1 (1)
TOTALS	36 (14)
BY GAME	
Washington State	3 (3)
at Colorado	4 (2)
at Middle Tennessee	4 (1)
Utah Tech	8 (3)
at Utah State	4 (2)
Boise State	5 (1)
at UNLV	6 (1)
Air Force	1 (1)
at Wyoming	1 (0)
San Diego State	0 (0)
Nevada	0 (0)
at Hawaii	0 (0)
BY QUARTER	
1st	11 (6)
2nd	5 (1)
3rd	3 (0)
4th	14 (7)
PASSING (20+)	
Brayden Fowler-Nicolosi	29 (9)
Giles Pooler	1 (1)
Tory Horton	1 (1)
RECEIVING (20+)	
Dallin Holker	10 (6)
Tory Horton	9 (3)
Justus Ross-Simmons	7 (3)
Louis Brown IV	3 (0)
Dylan Goffney	1 (0)
RUSHING (15+)	
Vann Schield	2 (1)
DEFENSIVE RETURN (20+)	
TJ Crandall	1 (0)
DUNT DETURN (15.)	
PUNT RETURN (15+)	1 /1\
Tory Horton	1 (1)
KICKOFF RETURN (15+)	
Kobe Johnson	1 (1)

GAME-BY-GAME NOTABLES

Opponent	Captains	Coin	Kick or	First	Kick	Game	Helmet	Jersey	Pants	Game
		Toss	Receive	Poss.	Time	Length	Style	Color	Color	Result
Washington State	Season	Won	Kick	Field Goal	5:08	3:24	Green	Green	Gold	L, 24-50
at Colorado	Season	Lost	Receive	Punt	8:21	4:03	Green	White	Gold	L, 35-43 (2OT)
at Middle Tennessee	Season	Lost	Kick	Field Goal	6:02	3:16	Green	White	Gold	W, 31-23
Utah Tech	Season	Won	Receive	TD	5:02	4:25	Sailor CAM	Orange	White	W, 41-20
at Utah State	Season	Won	Receive	Punt	6:05	3:30	Green	White	Gold	L, 24-44
Boise State	Season	Lost	Receive	Punt	8:00	3:54	Green	Green	Gold	W, 31-30
at UNLV	Season	Lost	Receive	Punt	4:02	3:02	Green	White	Gold	L, 23-25
Air Force	Season	Won	Receive	Downs	5:09	3:12	State Pride	State	State	L, 13-30
at Wyoming	Season	Loss	Receive	Punt	6:03	3:21	Green	White	Gold	L, 15-24
San Diego State	-	-	-	-	-	-	-	-	-	-
Nevada	-	-	-	-	-	-	-	-	-	-
at Hawaii	-	-	-	-	-	-	-	-	-	-



Big Play **BREAKDOWN**

TURNOVERS

	Forced by CSU				Pts. Off	Forced b	y Opponen	Opponent		
Opponent	Fum	INT	Tot	Pts Off	Margin	Fum	INT	Tot	Pts Off	
Washington State	4	0	4	0	-13	0	2	2	13	
at Colorado	1	1	2	7	-3	1	3	4	10	
at Middle Tenn.	2	0	2	7	+7	0	1	1	0	
Utah Tech	0	1	1	7	-3	1	2	3	10	
at Utah State	2	2	4	7	0	2	3	5	7	
Boise State	1	2	3	0	-7	0	1	1	7	
at UNLV	1	0	1	0	-7	0	1	1	7	
Air Force	0	0	0	0	-7	1	0	1	6	
at Wyoming	0	1	1	8	-6	1	2	3	14	
San Diego State	-	-	-	-	-	-	-	-	-	
Nevada	-	-	-	-	-	-	-	-	-	
at Hawaii	-	-	-	-	-	-	-	-	-	
TOTAL	11	7	18	36	-38	6	15	21	74	-

COLORADO STATE BIG PLAYS

	•	Rus	hing	•	•	Pas	sing		Specia	l Teams	Defensi	ve Plays
Opponent	15-19	20-29	30-39	40+	20-29	30-39	40-49	50+	Block	Ret. TD	INT	TD
Washington State	0	0	0	0	1	0	0	1	0	1	2	0
at Colorado	0	0	0	0	1	2	1	0	0	0	1	0
at Middle Tenn.	0	0	0	0	3	0	1	0	0	0	0	1
Utah Tech	0	0	0	0	3	1	2	2	0	0	1	0
at Utah State	1	0	0	0	1	0	0	0	0	1	2	0
Boise State	0	0	0	0	2	1	2	0	0	0	2	0
at UNLV	0	0	0	1	3	2	0	0	0	0	0	0
Air Force	0	0	0	0	0	0	0	1	0	0	0	0
at Wyoming	0	0	0	0	1	0	0	0	0	0	1	0
San Diego State	-	-	-	-	-	-	-	-	-	-	-	-
Nevada	-	-	-	-	-	-	-	-	-	-	-	-
at Hawaii	-	-	-	-	-	-	-	-	-	-	-	-
TOTAL	1	0	0	1	15	6	6	4	0	2	9	1

OPPONENT BIG PLAYS

		Rus	hing			Pas	sing		Specia	l Teams	Defensiv	ve Plays
Opponent	15-19	20-29	30-39	40+	20-29	30-39	40-49	50 +	Block	Ret. TD	INT	TD
Washington State	1	2	0	0	6	0	0	1	0	0	2	1
at Colorado	3	0	0	0	4	0	1	0	1	0	3	1
at Middle Tenn.	1	0	0	0	2	1	1	0	0	0	0	0
Utah Tech	2	2	0	0	1	1	0	0	0	0	2	0
at Utah State	2	2	0	1	5	1	0	2	0	0	3	0
Boise State	1	3	0	0	2	0	0	0	1	0	1	0
at UNLV	0	0	0	0	6	1	0	0	0	0	1	0
Air Force	0	0	0	1	0	0	0	0	0	0	0	0
at Wyoming	1	2	0	0	1	0	0	0	0	0	2	0
San Diego State	-	-	-	-	-	-	-	-	-	-	-	-
Nevada	-	-	-	-	-	-	-	-	-	-	-	-
at Hawaii	-	-	-	-	-	-	-	-	-	-	-	-
TOTAL	11	11	0	2	27	4	2	3	2	0	14	2

SCORING DRIVES

Opponent	No.	Plays	Yards	Time	TD Drives	Plays	Yards	Time	
Washington State	3	8.0	68.0	2:45	2	6.0	74.5	1:54	
at Colorado	4	7.0	66.3	2:50	4	6.5	66.3	2:50	
at Middle Tenn.	4	9.8	70.0	2:59	3	8.7	71.0	3:56	
Utah Tech	6	5.5	66.2	2:16	6	5.5	66.2	2:16	
at Utah State	3	6.0	48.3	1:44	2	5.5	58.5	1:34	
Boise State	5	7.4	61.2	2:04	4	7.5	64.3	1:37	
at UNLV	5	9.0	62.8	3:01	2	7	74	3:05	
Air Force	3	7.0	57.0	2:22	1	1	61	0:08	
at Wyoming	2	5.0	50	2:01	2	5	50	2:01	
San Diego State	-	-	-	-	-	-	-	-	
Nevada	-	-	-	-	-	-	-	-	
at Hawaii	-	-	-	-	-	-	-	-	
AVERAGE	3.89	7.19	61.09	2:26	2.89	5.86	65.09	2:09	



The Last TIME...

COLORADO STATE - TEAM

Scored 70+ points:	76 at UTEP, Oct. 27, 1973
Scored 60-69 points:	63 at San Diego State, Nov. 26, 2016
Scored 50-59 points:	52 vs. Boise State, Nov. 11, 2017
Scored 40-49 points:	41 vs. Utah Tech, Sept. 30, 2023
Won as a ranked team:	No. 22 vs. New Mexico, Nov. 22, 2014
Defeated a ranked opponent:	vs. 6/7 Colorado (Denver), Aug. 31, 2002
Shut out an opponent:	17-0 vs. New Mexico, Nov. 25, 2022
Did not allow a touchdown:	17-0 vs. New Mexico, Nov. 25, 2022
Was shut out:	0-13 at Utah State, Nov. 23, 2013
600+ yards of total offense:	651 at Hawaii, Nov. 20, 2021
500-599 yards total offense:	586 vs. Utah Tech, Sept. 30, 2023
90+ plays: 80-89 total plays:	109 vs. Boise State, Nov. 2, 2013 87 at Colorado, Sept. 16, 2023
30+ first downs:	36 vs. Toledo, Sept. 21, 2019
400+ yards rushing:	412 vs. New Mexico, Nov. 19, 2016
300-399 yards rushing:	301 vs. San Jose State, Nov. 18, 2017
60+ rushing attempts:	60 at San Diego State, Nov. 16, 2002
50-59 rushing attempts:	51 vs. Nevada, Nov. 27, 2021
5 rushing touchdowns:	5 vs. Boise State, Nov. 11, 2017
4 rushing touchdowns:	4 at UNLV, Oct. 22, 2016
500+ yards passing	527 at Hawaii, Nov. 20, 2021
400-499 yards passing	474 vs. Utah Tech, Sept. 30, 2023
300-399 yards passing:	359 vs. Boise State, Oct. 14, 2023
50+ pass attempts:	54 vs. Boise State, Oct. 14, 2023
35+ pass completions:	36 vs. Boise State, Nov. 2, 2013
6+ touchdown passes:	7 vs. Nevada, Oct. 19, 1974
5 touchdown passes:	5 at Hawaii, Nov. 20, 2021
6+ turnovers:	6 (2 Fum., 4 INT) at USC, Sept. 11, 2004
4+ fumbles lost:	4 vs. Utah State, Nov. 28, 2019
4+ interceptions thrown:	4 vs. Air Force, Oct. 13, 2007
100-yard rusher and 100-yard re	
	Tory Horton - 168 rec.; Avery Morrow - 104 rush)
Two 100-yard rushers:	at San Diego State, Nov. 26, 2016
Thurs 100 ward much area	(Izzy Mathews - 104; Dalyn Dawkins - 103) vs. New Mexico, Nov. 19, 2016
Three 100-yard rushers:	
	127: Izzy Mathaus 107: Dalyn Dawkins 102)
	- 127; Izzy Mathews - 107; Dalyn Dawkins - 102)
Two 100-yard receivers:	same as below
Two 100-yard receivers: Three 100-yard receivers:	same as below at Colorado, Sept. 16, 2023
Two 100-yard receivers: Three 100-yard receivers: (Tory Horton-	same as below at Colorado, Sept. 16, 2023 133; Louis Brown - 131; Dallin Holker - 109)
Two 100-yard receivers: Three 100-yard receivers:	same as below at Colorado, Sept. 16, 2023 133; Louis Brown - 131; Dallin Holker - 109) vs. Western Illinois, Sept. 7, 2019
Two 100-yard receivers: Three 100-yard receivers:	same as below at Colorado, Sept. 16, 2023 133; Louis Brown - 131; Dallin Holker - 109) vs. Western Illinois, Sept. 7, 2019 (Hill to Wright, 75 yds.)
Two 100-yard receivers: Three 100-yard receivers:	same as below at Colorado, Sept. 16, 2023 133; Louis Brown - 131; Dallin Holker - 109) vs. Western Illinois, Sept. 7, 2019
Two 100-yard receivers: Three 100-yard receivers:	same as below at Colorado, Sept. 16, 2023 • 133; Louis Brown - 131; Dallin Holker - 109) vs. Western Illinois, Sept. 7, 2019 (Hill to Wright, 75 yds.) Wazzu, Sept. 2, 2023 (K. Johnson - 98 yds.) vs. UNLV, Nov. 2, 2019 (A. Hawkins - 99 yds.) Itah State, Oct. 7, 2023 (T. Horton - 79 yds.)
Two 100-yard receivers: Three 100-yard receivers:	same as below at Colorado, Sept. 16, 2023 133; Louis Brown - 131; Dallin Holker - 109) vs. Western Illinois, Sept. 7, 2019 (Hill to Wright, 75 yds.) Wazzu, Sept. 2, 2023 (K. Johnson - 98 yds.) vs. UNLV, Nov. 2, 2019 (A. Hawkins - 99 yds.) Itah State, Oct. 7, 2023 (T. Horton - 79 yds.) at Fresno State, Nov. 28, 2015
Two 100-yard receivers: Three 100-yard receivers:	same as below at Colorado, Sept. 16, 2023 133; Louis Brown - 131; Dallin Holker - 109) vs. Western Illinois, Sept. 7, 2019 (Hill to Wright, 75 yds.) Wazzu, Sept. 2, 2023 (K. Johnson - 98 yds.) vs. UNLV, Nov. 2, 2019 (A. Hawkins - 99 yds.) Itah State, Oct. 7, 2023 (T. Horton - 79 yds.) at Fresno State, Nov. 28, 2015 yd. punt returns; Kevin Nutt - 96 yd. kick return)
Two 100-yard receivers: Three 100-yard receivers: (Tory Horton-Scored on the 1st offensive play: Returned a kickoff for TD: vs. Returned the opening KO for TD: Returned a punt for TD: at U Had 2 special teams touchdowns (Joe Hansley - 75 and 61) Returned an INT for TD:	same as below at Colorado, Sept. 16, 2023 • 133; Louis Brown - 131; Dallin Holker - 109) vs. Western Illinois, Sept. 7, 2019 (Hill to Wright, 75 yds.) Wazzu, Sept. 2, 2023 (K. Johnson - 98 yds.) vs. UNLV, Nov. 2, 2019 (A. Hawkins - 99 yds.) Itah State, Oct. 7, 2023 (T. Horton - 79 yds.) at Fresno State, Nov. 28, 2015 yd. punt returns; Kevin Nutt - 96 yd. kick return) at Nevada, Oct. 7, 2022 (A. Hector - 21 yds.)
Two 100-yard receivers: Three 100-yard receivers:	same as below at Colorado, Sept. 16, 2023 (133; Louis Brown - 131; Dallin Holker - 109) vs. Western Illinois, Sept. 7, 2019 (Hill to Wright, 75 yds.) Wazzu, Sept. 2, 2023 (K. Johnson - 98 yds.) vs. UNLV, Nov. 2, 2019 (A. Hawkins - 99 yds.) Itah State, Oct. 7, 2023 (T. Horton - 79 yds.) at Fresno State, Nov. 28, 2015 yd. punt returns; Kevin Nutt - 96 yd. kick return) at Nevada, Oct. 7, 2022 (A. Hector - 21 yds.) M. Tenn., Sept. 23, 2023 (M. Kamara - 5 yds.)
Two 100-yard receivers: Three 100-yard receivers:	same as below at Colorado, Sept. 16, 2023 (133; Louis Brown - 131; Dallin Holker - 109) vs. Western Illinois, Sept. 7, 2019 (Hill to Wright, 75 yds.) Wazzu, Sept. 2, 2023 (K. Johnson - 98 yds.) vs. UNLV, Nov. 2, 2019 (A. Hawkins - 99 yds.) Itah State, Oct. 7, 2023 (T. Horton - 79 yds.) at Fresno State, Nov. 28, 2015 yd. punt returns; Kevin Nutt - 96 yd. kick return) at Nevada, Oct. 7, 2022 (A. Hector - 21 yds.) M. Tenn., Sept. 23, 2023 (M. Kamara - 5 yds.) Research on-going
Two 100-yard receivers: Three 100-yard receivers: (Tory Horton-Scored on the 1st offensive play: Returned a kickoff for TD: vs. Returned the opening KO for TD: Returned a punt for TD: at U Had 2 special teams touchdowns (Joe Hansley - 75 and 61 Returned an INT for TD: Returned a fumble for a TD: at I Returned a blocked punt for TD: Returned a blocked FG for TD:	same as below at Colorado, Sept. 16, 2023 133; Louis Brown - 131; Dallin Holker - 109) vs. Western Illinois, Sept. 7, 2019 (Hill to Wright, 75 yds.) Wazzu, Sept. 2, 2023 (K. Johnson - 98 yds.) vs. UNLV, Nov. 2, 2019 (A. Hawkins - 99 yds.) Itah State, Oct. 7, 2023 (T. Horton - 79 yds.) at Fresno State, Nov. 28, 2015 yd. punt returns; Kevin Nutt - 96 yd. kick return) at Nevada, Oct. 7, 2022 (A. Hector - 21 yds.) M. Tenn., Sept. 23, 2023 (M. Kamara - 5 yds.) Research on-going Research on-going
Two 100-yard receivers: Three 100-yard receivers: (Tory Horton-Scored on the 1st offensive play: Returned a kickoff for TD: vs. Returned the opening KO for TD: Returned a punt for TD: at U Had 2 special teams touchdowns (Joe Hansley - 75 and 61 Returned an INT for TD: Returned a fumble for a TD: at I Returned a blocked punt for TD: Returned a blocked FG for TD: Returned a blocked XP for a score	same as below at Colorado, Sept. 16, 2023 133; Louis Brown - 131; Dallin Holker - 109) vs. Western Illinois, Sept. 7, 2019 (Hill to Wright, 75 yds.) Wazzu, Sept. 2, 2023 (K. Johnson - 98 yds.) vs. UNLV, Nov. 2, 2019 (A. Hawkins - 99 yds.) Itah State, Oct. 7, 2023 (T. Horton - 79 yds.) at Fresno State, Nov. 28, 2015 yd. punt returns; Kevin Nutt - 96 yd. kick return) at Nevada, Oct. 7, 2022 (A. Hector - 21 yds.) M. Tenn., Sept. 23, 2023 (M. Kamara - 5 yds.) Research on-going Research on-going
Two 100-yard receivers: Three 100-yard receivers: (Tory Horton-Scored on the 1st offensive play: Returned a kickoff for TD: vs. Returned the opening KO for TD: Returned a punt for TD: at U Had 2 special teams touchdowns (Joe Hansley - 75 and 61) Returned an INT for TD: Returned a blocked punt for TD: Returned a blocked FG for TD: Returned a blocked XP for a scor. Had 2 defensive touchdowns:	same as below at Colorado, Sept. 16, 2023 133; Louis Brown - 131; Dallin Holker - 109) vs. Western Illinois, Sept. 7, 2019 (Hill to Wright, 75 yds.) Wazzu, Sept. 2, 2023 (K. Johnson - 98 yds.) vs. UNLV, Nov. 2, 2019 (A. Hawkins - 99 yds.) Itah State, Oct. 7, 2023 (T. Horton - 79 yds.) at Fresno State, Nov. 28, 2015 yd. punt returns; Kevin Nutt - 96 yd. kick return) at Nevada, Oct. 7, 2022 (A. Hector - 21 yds.) Research on-going Research on-going at Nevada, Oct. 7, 2022
Two 100-yard receivers: Three 100-yard receivers: (Tory Horton-Scored on the 1st offensive play: Returned a kickoff for TD: vs. Returned the opening KO for TD: Returned a punt for TD: at U Had 2 special teams touchdowns (Joe Hansley - 75 and 61) Returned an INT for TD: Returned a blocked punt for TD: Returned a blocked FG for TD: Returned a blocked XP for a score Had 2 defensive touchdowns: (Ayden Hector 21 yd. INT receivers)	same as below at Colorado, Sept. 16, 2023 133; Louis Brown - 131; Dallin Holker - 109) vs. Western Illinois, Sept. 7, 2019 (Hill to Wright, 75 yds.) Wazzu, Sept. 2, 2023 (K. Johnson - 98 yds.) vs. UNLV, Nov. 2, 2019 (A. Hawkins - 99 yds.) Itah State, Oct. 7, 2023 (T. Horton - 79 yds.) at Fresno State, Nov. 28, 2015 yd. punt returns; Kevin Nutt - 96 yd. kick return) at Nevada, Oct. 7, 2022 (A. Hector - 21 yds.) Research on-going Research on-going at Nevada, Oct. 7, 2022 eturn; Mukendi Wa-Kalonji 50 yd. fumble return)
Two 100-yard receivers: Three 100-yard receivers: (Tory Horton-Scored on the 1st offensive play: Returned a kickoff for TD: vs. Returned the opening KO for TD: Returned a punt for TD: at U Had 2 special teams touchdowns (Joe Hansley - 75 and 61 Returned an INT for TD: Returned a fumble for a TD: at I Returned a blocked punt for TD: Returned a blocked FG for TD: Returned a blocked XP for a scor Had 2 defensive touchdowns: (Ayden Hector 21 yd. INT re	same as below at Colorado, Sept. 16, 2023 -133; Louis Brown - 131; Dallin Holker - 109) vs. Western Illinois, Sept. 7, 2019 (Hill to Wright, 75 yds.) Wazzu, Sept. 2, 2023 (K. Johnson - 98 yds.) vs. UNLV, Nov. 2, 2019 (A. Hawkins - 99 yds.) Hah State, Oct. 7, 2023 (T. Horton - 79 yds.) at Fresno State, Nov. 28, 2015 yd. punt returns; Kevin Nutt - 96 yd. kick return) at Nevada, Oct. 7, 2022 (A. Hector - 21 yds.) M. Tenn., Sept. 23, 2023 (M. Kamara - 5 yds.) Research on-going Research on-going at Nevada, Oct. 7, 2022 eturn; Mukendi Wa-Kalonji 50 yd. fumble return) Utah State, Oct. 15, 2022 (D. Olson)
Two 100-yard receivers: Three 100-yard receivers: (Tory Horton-Scored on the 1st offensive play: Returned a kickoff for TD: vs. Returned the opening KO for TD: Returned a punt for TD: at U Had 2 special teams touchdowns (Joe Hansley - 75 and 61 Returned an INT for TD: Returned a blocked punt for TD: Returned a blocked punt for TD: Returned a blocked FG for TD: Returned a blocked XP for a scor Had 2 defensive touchdowns: (Ayden Hector 21 yd. INT ret Blocked a punt: Blocked a field goal:	same as below at Colorado, Sept. 16, 2023 -133; Louis Brown - 131; Dallin Holker - 109) vs. Western Illinois, Sept. 7, 2019 (Hill to Wright, 75 yds.) Wazzu, Sept. 2, 2023 (K. Johnson - 98 yds.) vs. UNLV, Nov. 2, 2019 (A. Hawkins - 99 yds.) Hah State, Oct. 7, 2023 (T. Horton - 79 yds.) at Fresno State, Nov. 28, 2015 yd. punt returns; Kevin Nutt - 96 yd. kick return) at Nevada, Oct. 7, 2022 (A. Hector - 21 yds.) M. Tenn., Sept. 23, 2023 (M. Kamara - 5 yds.) Research on-going Research on-going at Nevada, Oct. 7, 2022 eturn; Mukendi Wa-Kalonji 50 yd. fumble return) Utah State, Oct. 15, 2022 (D. Olson) at New Mexico, Nov. 21, 2015 (D. Elliott)
Two 100-yard receivers: Three 100-yard receivers: (Tory Horton-Scored on the 1st offensive play: Returned a kickoff for TD: vs. Returned the opening KO for TD: Returned a punt for TD: at U Had 2 special teams touchdowns (Joe Hansley - 75 and 61 Returned an INT for TD: Returned a fumble for a TD: at I Returned a blocked punt for TD: Returned a blocked FG for TD: Returned a blocked XP for a score Had 2 defensive touchdowns: (Ayden Hector 21 yd. INT ret Blocked a punt: Blocked 2 field goals: Blocked 2 field goals:	same as below at Colorado, Sept. 16, 2023 -133; Louis Brown - 131; Dallin Holker - 109) vs. Western Illinois, Sept. 7, 2019 (Hill to Wright, 75 yds.) Wazzu, Sept. 2, 2023 (K. Johnson - 98 yds.) vs. UNLV, Nov. 2, 2019 (A. Hawkins - 99 yds.) Itah State, Oct. 7, 2023 (T. Horton - 79 yds.) at Fresno State, Nov. 28, 2015 yd. punt returns; Kevin Nutt - 96 yd. kick return) at Nevada, Oct. 7, 2022 (A. Hector - 21 yds.) M. Tenn., Sept. 23, 2023 (M. Kamara - 5 yds.) Research on-going Research on-going at Nevada, Oct. 7, 2022 eturn; Mukendi Wa-Kalonji 50 yd. fumble return) Utah State, Oct. 15, 2022 (D. Olson) at New Mexico, Nov. 21, 2015 (D. Elliott) vs. Cal Poly, Sept. 14, 2013 (S. Barrett, both)
Two 100-yard receivers: Three 100-yard receivers: (Tory Horton-Scored on the 1st offensive play: Returned a kickoff for TD: vs. Returned the opening KO for TD: Returned a punt for TD: at U Had 2 special teams touchdowns (Joe Hansley - 75 and 61 Returned an INT for TD: Returned a fumble for a TD: at I Returned a blocked punt for TD: Returned a blocked FG for TD: Returned a blocked XP for a scor Had 2 defensive touchdowns: (Ayden Hector 21 yd. INT ret Blocked a punt: Blocked 2 field goals: Blocked a PAT: at I	same as below at Colorado, Sept. 16, 2023 -133; Louis Brown - 131; Dallin Holker - 109) vs. Western Illinois, Sept. 7, 2019 (Hill to Wright, 75 yds.) Wazzu, Sept. 2, 2023 (K. Johnson - 98 yds.) vs. UNLV, Nov. 2, 2019 (A. Hawkins - 99 yds.) Itah State, Oct. 7, 2023 (T. Horton - 79 yds.) at Fresno State, Nov. 28, 2015 yd. punt returns; Kevin Nutt - 96 yd. kick return) at Nevada, Oct. 7, 2022 (A. Hector - 21 yds.) M. Tenn., Sept. 23, 2023 (M. Kamara - 5 yds.) Research on-going Research on-going at Nevada, Oct. 7, 2022 eturn; Mukendi Wa-Kalonji 50 yd. fumble return) Utah State, Oct. 15, 2022 (D. Olson) at New Mexico, Nov. 21, 2015 (D. Elliott) vs. Cal Poly, Sept. 14, 2013 (S. Barrett, both) Middle Tennessee, Sept. 23, 2023 (G. Kelly)
Two 100-yard receivers: Three 100-yard receivers: (Tory Horton-Scored on the 1st offensive play: Returned a kickoff for TD: vs. Returned the opening KO for TD: Returned a punt for TD: at U Had 2 special teams touchdowns (Joe Hansley - 75 and 61 Returned an INT for TD: Returned a fumble for a TD: at I Returned a blocked punt for TD: Returned a blocked FG for TD: Returned a blocked XP for a score Had 2 defensive touchdowns: (Ayden Hector 21 yd. INT retails a punt: Blocked a punt: Blocked 2 field goal: Blocked a PAT: at I Missed a PAT:	same as below at Colorado, Sept. 16, 2023 -133; Louis Brown - 131; Dallin Holker - 109) vs. Western Illinois, Sept. 7, 2019 (Hill to Wright, 75 yds.) Wazzu, Sept. 2, 2023 (K. Johnson - 98 yds.) vs. UNLV, Nov. 2, 2019 (A. Hawkins - 99 yds.) Hah State, Oct. 7, 2023 (T. Horton - 79 yds.) at Fresno State, Nov. 28, 2015 yd. punt returns; Kevin Nutt - 96 yd. kick return) at Nevada, Oct. 7, 2022 (A. Hector - 21 yds.) M. Tenn., Sept. 23, 2023 (M. Kamara - 5 yds.) Research on-going Research on-going at Nevada, Oct. 7, 2022 eturn; Mukendi Wa-Kalonji 50 yd. fumble return) Utah State, Oct. 15, 2022 (D. Olson) at New Mexico, Nov. 21, 2015 (D. Elliott) vs. Cal Poly, Sept. 14, 2013 (S. Barrett, both) Middle Tennessee, Sept. 23, 2023 (G. Kelly) vs. Utah Tech, Sept. 30, 2023 (A. Wolff)
Two 100-yard receivers: Three 100-yard receivers: (Tory Horton-Scored on the 1st offensive play: Returned a kickoff for TD: vs. Returned the opening KO for TD: Returned a punt for TD: at U Had 2 special teams touchdowns (Joe Hansley - 75 and 61 Returned an INT for TD: Returned a fumble for a TD: at I Returned a blocked punt for TD: Returned a blocked FG for TD: Returned a blocked XP for a score Had 2 defensive touchdowns: (Ayden Hector 21 yd. INT retails in the score	same as below at Colorado, Sept. 16, 2023 -133; Louis Brown - 131; Dallin Holker - 109) vs. Western Illinois, Sept. 7, 2019 (Hill to Wright, 75 yds.) Wazzu, Sept. 2, 2023 (K. Johnson - 98 yds.) vs. UNLV, Nov. 2, 2019 (A. Hawkins - 99 yds.) Itah State, Oct. 7, 2023 (T. Horton - 79 yds.) at Fresno State, Nov. 28, 2015 yd. punt returns; Kevin Nutt - 96 yd. kick return) at Nevada, Oct. 7, 2022 (A. Hector - 21 yds.) M. Tenn., Sept. 23, 2023 (M. Kamara - 5 yds.) Research on-going Research on-going at Nevada, Oct. 7, 2022 eturn; Mukendi Wa-Kalonji 50 yd. fumble return) Utah State, Oct. 15, 2022 (D. Olson) at New Mexico, Nov. 21, 2015 (D. Elliott) vs. Cal Poly, Sept. 14, 2013 (S. Barrett, both) Middle Tennessee, Sept. 23, 2023 (G. Kelly) vs. Utah Tech, Sept. 30, 2023 (A. Wolff)
Two 100-yard receivers: Three 100-yard receivers: (Tory Horton-Scored on the 1st offensive play: Returned a kickoff for TD: vs. Returned the opening KO for TD: Returned a punt for TD: at U Had 2 special teams touchdowns (Joe Hansley - 75 and 61 Returned an INT for TD: Returned a fumble for a TD: at I Returned a blocked punt for TD: Returned a blocked FG for TD: Returned a blocked XP for a score Had 2 defensive touchdowns: (Ayden Hector 21 yd. INT retails) Blocked a punt: Blocked a field goal: Blocked 2 field goals: Blocked a PAT: at I Missed a PAT: Had a punt blocked: Had a field goal blocked:	same as below at Colorado, Sept. 16, 2023 -133; Louis Brown - 131; Dallin Holker - 109) vs. Western Illinois, Sept. 7, 2019 (Hill to Wright, 75 yds.) Wazzu, Sept. 2, 2023 (K. Johnson - 98 yds.) vs. UNLV, Nov. 2, 2019 (A. Hawkins - 99 yds.) Itah State, Oct. 7, 2023 (T. Horton - 79 yds.) at Fresno State, Nov. 28, 2015 yd. punt returns; Kevin Nutt - 96 yd. kick return) at Nevada, Oct. 7, 2022 (A. Hector - 21 yds.) M. Tenn., Sept. 23, 2023 (M. Kamara - 5 yds.) Research on-going Research on-going at Nevada, Oct. 7, 2022 eturn; Mukendi Wa-Kalonji 50 yd. fumble return) Utah State, Oct. 15, 2022 (D. Olson) at New Mexico, Nov. 21, 2015 (D. Elliott) vs. Cal Poly, Sept. 14, 2013 (S. Barrett, both) Middle Tennessee, Sept. 23, 2023 (G. Kelly) vs. Utah Tech, Sept. 30, 2023 (A. Wolff) vs. Boise State, Oct. 14, 2023
Two 100-yard receivers: Three 100-yard receivers: (Tory Horton-Scored on the 1st offensive play: Returned a kickoff for TD: vs. Returned the opening KO for TD: Returned a punt for TD: at U Had 2 special teams touchdowns (Joe Hansley - 75 and 61 Returned an INT for TD: Returned a fumble for a TD: at I Returned a blocked punt for TD: Returned a blocked FG for TD: Returned a blocked XP for a score Had 2 defensive touchdowns: (Ayden Hector 21 yd. INT retails) Blocked a punt: Blocked a field goal: Blocked 2 field goals: Blocked a PAT: Had a punt blocked: Had a field goal blocked: Had a field goal blocked: Had a PAT Blocked:	same as below at Colorado, Sept. 16, 2023 -133; Louis Brown - 131; Dallin Holker - 109) vs. Western Illinois, Sept. 7, 2019 (Hill to Wright, 75 yds.) Wazzu, Sept. 2, 2023 (K. Johnson - 98 yds.) vs. UNLV, Nov. 2, 2019 (A. Hawkins - 99 yds.) Itah State, Oct. 7, 2023 (T. Horton - 79 yds.) at Fresno State, Nov. 28, 2015 yd. punt returns; Kevin Nutt - 96 yd. kick return) at Nevada, Oct. 7, 2022 (A. Hector - 21 yds.) M. Tenn., Sept. 23, 2023 (M. Kamara - 5 yds.) Research on-going Research on-going at Nevada, Oct. 7, 2022 eturn; Mukendi Wa-Kalonji 50 yd. fumble return) Utah State, Oct. 15, 2022 (D. Olson) at New Mexico, Nov. 21, 2015 (D. Elliott) vs. Cal Poly, Sept. 14, 2013 (S. Barrett, both) Middle Tennessee, Sept. 23, 2023 (G. Kelly) vs. Utah Tech, Sept. 30, 2023 (A. Wolff) vs. Boise State, Oct. 30, 2021 vs. Boise State, Oct. 14, 2023 at Air Force, Nov. 22, 2018 (Wyatt Bryan)
Two 100-yard receivers: Three 100-yard receivers: (Tory Horton-Scored on the 1st offensive play: Returned a kickoff for TD: vs. Returned the opening KO for TD: Returned a punt for TD: at U Had 2 special teams touchdowns (Joe Hansley - 75 and 61 Returned an INT for TD: Returned a fumble for a TD: at I Returned a blocked punt for TD: Returned a blocked FG for TD: Returned a blocked FG for TD: Returned a blocked XP for a score Had 2 defensive touchdowns: (Ayden Hector 21 yd. INT retails) Blocked a punt: Blocked a field goal: Blocked 2 field goals: Blocked a PAT: at I Missed a PAT: Had a punt blocked: Had a field goal blocked: Had a field goal blocked: Had a PAT Blocked: Held an opp. to less than 10 first	same as below at Colorado, Sept. 16, 2023 133; Louis Brown - 131; Dallin Holker - 109) vs. Western Illinois, Sept. 7, 2019 (Hill to Wright, 75 yds.) Wazzu, Sept. 2, 2023 (K. Johnson - 98 yds.) vs. UNLV, Nov. 2, 2019 (A. Hawkins - 99 yds.) Itah State, Oct. 7, 2023 (T. Horton - 79 yds.) at Fresno State, Nov. 28, 2015 yd. punt returns; Kevin Nutt - 96 yd. kick return) at Nevada, Oct. 7, 2022 (A. Hector - 21 yds.) M. Tenn., Sept. 23, 2023 (M. Kamara - 5 yds.) Research on-going Research on-going at Nevada, Oct. 7, 2022 turn; Mukendi Wa-Kalonji 50 yd. fumble return) Utah State, Oct. 15, 2022 (D. Olson) at New Mexico, Nov. 21, 2015 (D. Elliott) vs. Cal Poly, Sept. 14, 2013 (S. Barrett, both) Middle Tennessee, Sept. 23, 2023 (G. Kelly) vs. Utah Tech, Sept. 30, 2023 (A. Wolff) vs. Boise State, Oct. 30, 2021 vs. Boise State, Oct. 14, 2023 at Air Force, Nov. 22, 2018 (Wyatt Bryan) downs: 9 vs. N. Colorado, Sept. 10, 2011
Two 100-yard receivers: Three 100-yard receivers: (Tory Horton-Scored on the 1st offensive play: Returned a kickoff for TD: vs. Returned the opening KO for TD: Returned a punt for TD: at U Had 2 special teams touchdowns (Joe Hansley - 75 and 61 Returned an INT for TD: Returned a fumble for a TD: at I Returned a blocked punt for TD: Returned a blocked FG for TD: Returned a blocked XP for a score Had 2 defensive touchdowns: (Ayden Hector 21 yd. INT retails) Blocked a punt: Blocked a field goal: Blocked 2 field goals: Blocked a PAT: Had a punt blocked: Had a field goal blocked: Had a field goal blocked: Had a PAT Blocked:	same as below at Colorado, Sept. 16, 2023 -133; Louis Brown - 131; Dallin Holker - 109) vs. Western Illinois, Sept. 7, 2019 (Hill to Wright, 75 yds.) Wazzu, Sept. 2, 2023 (K. Johnson - 98 yds.) vs. UNLV, Nov. 2, 2019 (A. Hawkins - 99 yds.) Itah State, Oct. 7, 2023 (T. Horton - 79 yds.) at Fresno State, Nov. 28, 2015 yd. punt returns; Kevin Nutt - 96 yd. kick return) at Nevada, Oct. 7, 2022 (A. Hector - 21 yds.) M. Tenn., Sept. 23, 2023 (M. Kamara - 5 yds.) Research on-going Research on-going at Nevada, Oct. 7, 2022 eturn; Mukendi Wa-Kalonji 50 yd. fumble return) Utah State, Oct. 15, 2022 (D. Olson) at New Mexico, Nov. 21, 2015 (D. Elliott) vs. Cal Poly, Sept. 14, 2013 (S. Barrett, both) Middle Tennessee, Sept. 23, 2023 (G. Kelly) vs. Utah Tech, Sept. 30, 2023 (A. Wolff) vs. Boise State, Oct. 30, 2021 vs. Boise State, Oct. 14, 2023 at Air Force, Nov. 22, 2018 (Wyatt Bryan)
Two 100-yard receivers: Three 100-yard receivers: (Tory Horton-Scored on the 1st offensive play: Returned a kickoff for TD: vs. Returned a punt for TD: at U Had 2 special teams touchdowns (Joe Hansley - 75 and 61 Returned an INT for TD: Returned a fumble for a TD: at I Returned a blocked punt for TD: Returned a blocked FG for TD: Returned a blocked FG for TD: Returned a blocked XP for a scort Had 2 defensive touchdowns: (Ayden Hector 21 yd. INT retails a punt blocked a pant: Blocked a field goal: Blocked a PAT: Had a punt blocked: Had a field goal blocked: Had a field goal blocked: Had a PAT Blocked: Held an opp. to less than 10 first Intercepted 5+ passes: Intercepted 3 passes:	same as below at Colorado, Sept. 16, 2023 -133; Louis Brown - 131; Dallin Holker - 109) vs. Western Illinois, Sept. 7, 2019 (Hill to Wright, 75 yds.) Wazzu, Sept. 2, 2023 (K. Johnson - 98 yds.) vs. UNLV, Nov. 2, 2019 (A. Hawkins - 99 yds.) Itah State, Oct. 7, 2023 (T. Horton - 79 yds.) at Fresno State, Nov. 28, 2015 yd. punt returns; Kevin Nutt - 96 yd. kick return) at Nevada, Oct. 7, 2022 (A. Hector - 21 yds.) M. Tenn., Sept. 23, 2023 (M. Kamara - 5 yds.) Research on-going Research on-going at Nevada, Oct. 7, 2022 turn; Mukendi Wa-Kalonji 50 yd. fumble return) Utah State, Oct. 15, 2022 (D. Olson) at New Mexico, Nov. 21, 2015 (D. Elliott) vs. Cal Poly, Sept. 14, 2013 (S. Barrett, both) Middle Tennessee, Sept. 23, 2023 (G. Kelly) vs. Utah Tech, Sept. 30, 2023 (A. Wolff) vs. Boise State, Oct. 14, 2023 at Air Force, Nov. 22, 2018 (Wyatt Bryan) downs: 9 vs. N. Colorado, Sept. 10, 2011 5 at New Mexico, Nov. 17, 2001 4 at Wyoming, Sept. 29, 2001 3 vs. Oregon State, Aug. 26, 2017
Two 100-yard receivers: Three 100-yard receivers: (Tory Horton-Scored on the 1st offensive play: Returned a kickoff for TD: vs. Returned a punt for TD: at U Had 2 special teams touchdowns (Joe Hansley - 75 and 61 Returned an INT for TD: Returned a fumble for a TD: at I Returned a blocked punt for TD: Returned a blocked FG for TD: Returned a blocked FG for TD: Returned a blocked XP for a scort Had 2 defensive touchdowns: (Ayden Hector 21 yd. INT ret Blocked a punt: Blocked a field goal: Blocked 2 field goals: Blocked a PAT: at I Missed a PAT: Had a punt blocked: Had a field goal blocked: Had a field goal blocked: Had a PAT Blocked: Held an opp. to less than 10 first Intercepted 5+ passes: Intercepted 3 passes: Held an opponent to less than 20	at Colorado, Sept. 16, 2023 133; Louis Brown - 131; Dallin Holker - 109) vs. Western Illinois, Sept. 7, 2019 (Hill to Wright, 75 yds.) Wazzu, Sept. 2, 2023 (K. Johnson - 98 yds.) vs. UNLV, Nov. 2, 2019 (A. Hawkins - 99 yds.) Itah State, Oct. 7, 2023 (T. Horton - 79 yds.) at Fresno State, Nov. 28, 2015 yd. punt returns; Kevin Nutt - 96 yd. kick return) at Nevada, Oct. 7, 2022 (A. Hector - 21 yds.) M. Tenn., Sept. 23, 2023 (M. Kamara - 5 yds.) Research on-going Research on-going at Nevada, Oct. 7, 2022 turn; Mukendi Wa-Kalonji 50 yd. fumble return) Utah State, Oct. 15, 2022 (D. Olson) at New Mexico, Nov. 21, 2015 (D. Elliott) vs. Cal Poly, Sept. 14, 2013 (S. Barrett, both) Middle Tennessee, Sept. 23, 2023 (G. Kelly) vs. Utah Tech, Sept. 30, 2023 (A. Wolff) vs. Boise State, Oct. 14, 2023 at Air Force, Nov. 22, 2018 (Wyatt Bryan) downs: 9 vs. N. Colorado, Sept. 10, 2011 5 at New Mexico, Nov. 17, 2001 4 at Wyoming, Sept. 29, 2001 3 vs. Oregon State, Aug. 26, 2017 20 yards: 133 vs. New Mexico, Nov. 25, 2022
Two 100-yard receivers: Three 100-yard receivers: (Tory Horton-Scored on the 1st offensive play: Returned a kickoff for TD: vs. Returned the opening KO for TD: Returned a punt for TD: at U Had 2 special teams touchdowns (Joe Hansley - 75 and 61) Returned a lint for TD: Returned a blocked punt for TD: Returned a blocked punt for TD: Returned a blocked FG for TD: Returned a blocked XP for a scor Had 2 defensive touchdowns: (Ayden Hector 21 yd. INT re Blocked a punt: Blocked a field goal: Blocked 2 field goals: Blocked 2 field goals: Blocked a PAT: Had a punt blocked: Had a field goal blocked: Had a FAT Blocked: Held an opp. to less than 10 first Intercepted 5 + passes: Intercepted 4 passes: Intercepted 3 passes: Held an opponent to less than 20 Forced a safety:	at Colorado, Sept. 16, 2023 -133; Louis Brown - 131; Dallin Holker - 109) vs. Western Illinois, Sept. 7, 2019 (Hill to Wright, 75 yds.) Wazzu, Sept. 2, 2023 (K. Johnson - 98 yds.) vs. UNLV, Nov. 2, 2019 (A. Hawkins - 99 yds.) than State, Oct. 7, 2023 (T. Horton - 79 yds.) at Fresno State, Nov. 28, 2015 yd. punt returns; Kevin Nutt - 96 yd. kick return) at Nevada, Oct. 7, 2022 (A. Hector - 21 yds.) M. Tenn., Sept. 23, 2023 (M. Kamara - 5 yds.) Research on-going Research on-going at Nevada, Oct. 7, 2022 eturn; Mukendi Wa-Kalonji 50 yd. fumble return) Utah State, Oct. 15, 2022 (D. Olson) at New Mexico, Nov. 21, 2015 (D. Elliott) vs. Cal Poly, Sept. 14, 2013 (S. Barrett, both) Middle Tennessee, Sept. 23, 2023 (G. Kelly) vs. Utah Tech, Sept. 30, 2023 (A. Wolff) vs. Boise State, Oct. 30, 2021 vs. Boise State, Oct. 14, 2023 at Air Force, Nov. 22, 2018 (Wyatt Bryan) downs: 9 vs. N. Colorado, Sept. 10, 2011 5 at New Mexico, Nov. 17, 2001 4 at Wyoming, Sept. 29, 2001 3 vs. Oregon State, Aug. 26, 2017 00 yards: 133 vs. New Mexico, Nov. 25, 2022 vs. UTSA, Sept. 26, 2015
Two 100-yard receivers: Three 100-yard receivers: (Tory Horton-Scored on the 1st offensive play: Returned a kickoff for TD: vs. Returned a punt for TD: at U Had 2 special teams touchdowns (Joe Hansley - 75 and 61 Returned an INT for TD: Returned a fumble for a TD: at I Returned a blocked punt for TD: Returned a blocked FG for TD: Returned a blocked FG for TD: Returned a blocked XP for a scort Had 2 defensive touchdowns: (Ayden Hector 21 yd. INT ret Blocked a punt: Blocked a field goal: Blocked 2 field goals: Blocked a PAT: at I Missed a PAT: Had a punt blocked: Had a field goal blocked: Had a field goal blocked: Had a PAT Blocked: Held an opp. to less than 10 first Intercepted 5+ passes: Intercepted 3 passes: Held an opponent to less than 20	at Colorado, Sept. 16, 2023 -133; Louis Brown - 131; Dallin Holker - 109) vs. Western Illinois, Sept. 7, 2019 (Hill to Wright, 75 yds.) Wazzu, Sept. 2, 2023 (K. Johnson - 98 yds.) vs. UNLV, Nov. 2, 2019 (A. Hawkins - 99 yds.) than State, Oct. 7, 2023 (T. Horton - 79 yds.) at Fresno State, Nov. 28, 2015 yd. punt returns; Kevin Nutt - 96 yd. kick return) at Nevada, Oct. 7, 2022 (A. Hector - 21 yds.) M. Tenn., Sept. 23, 2023 (M. Kamara - 5 yds.) Research on-going Research on-going at Nevada, Oct. 7, 2022 eturn; Mukendi Wa-Kalonji 50 yd. fumble return) Utah State, Oct. 15, 2022 (D. Olson) at New Mexico, Nov. 21, 2015 (D. Elliott) vs. Cal Poly, Sept. 14, 2013 (S. Barrett, both) Middle Tennessee, Sept. 23, 2023 (G. Kelly) vs. Utah Tech, Sept. 30, 2023 (A. Wolff) vs. Boise State, Oct. 30, 2021 vs. Boise State, Oct. 14, 2023 at Air Force, Nov. 22, 2018 (Wyatt Bryan) downs: 9 vs. N. Colorado, Sept. 10, 2011 5 at New Mexico, Nov. 17, 2001 4 at Wyoming, Sept. 29, 2001 3 vs. Oregon State, Aug. 26, 2017 00 yards: 133 vs. New Mexico, Nov. 25, 2022 vs. UTSA, Sept. 26, 2015

A COLORADO STATE PLAYER...

Had 400 yds. total offense:	B. FowNic. (489) vs. Utah Tech, Sept. 30, 2023
Scored 4+TDs:	Dee Hart (6) vs. New Mexico, Nov. 22, 2014
Scored 3 TDs:	Tory Horton (3) vs. Utah Tech, Sept. 30, 2023
Rushed 40+ times:	Kyle Bell (40) vs. Colorado, Sept. 1, 2007
Rushed 30-39 times:	David Bailey (30) at Utah State, Oct. 22, 2021
Rushed for 300+ yds.:	Kapri Bibbs (312) vs. Nevada, Nov. 9, 2013
Rushed for 200-299 yds.:	Marvin Kinsey, Jr. (246) vs. Toledo, Sept. 21, 2019
Rushed for 100-199 yds.:	Avery Morrow (104) vs. Wyoming, Nov. 12, 2022
Rushed for 200+ yards in co	
	a, Nov. 9, 2013 and 291 at New Mexico, Nov. 16, 2013)
Rushed for 100+ yards in co	
	125 at San Jose St., Nov. 5; 105 vs. Wyoming, Nov. 12)
Rushed for 3+TDs:	Dee Hart (5) vs. New Mexico, Nov. 22, 2014
Passed for 400+ yards:	B. FowNic. (462) vs. Utah Tech, Sept. 30, 2023
Attempted 50+ passes:	B. FowNic. (57) at Utah State, Oct. 7, 2023
Threw 6 TD passes:	Mark Driscoll (6) vs. Nevada, Oct. 19, 1974
Threw 5 TD passes:	Todd Centeio (5) at Hawaii, Nov. 20, 2021
Had 200+ yds. receiving:	Tory Horton (227) vs. Utah Tech, Sept. 30, 2023
Had 100-199 yds. receiving	
Caught 10+ passes:	Tory Horton (10) vs. Boise State, Oct. 14, 2023
Caught 3+ TD passes:	Tory Horton (3) vs. Utah Tech, Sept. 30, 2023
Caught 2 TD passes:	Tory Horton (2) at M. Tenn., Sept. 23, 2023
Scored 15+ points kicking:	Cayden Camper (18) at New Mexico, Oct. 16, 2021
Made 5 field goals:	Cayden Camper (5) at New Mexico, Oct. 16, 2021
Kicked a 50+ yard FG:	Jordan Noyes (55) at UNLV, Oct. 21, 2023
Had a 60-69 yard punt:	Paddy Turner (65) at Utah State, Oct. 7, 2023
Had a 70+ yard punt:	Ryan Stonehouse (72) vs. Air Force, Nov. 13, 2021
Tallied 15+ tackles	Nuer Gatkouth (15) vs. Air Force, Oct. 28, 2023
Intercepted 3 passes:	Research on-going
Intercepted 2 passes:	Logan Stewart (2) at Fresno State, Oct. 10, 2019
	ohamed Kamara (3.0) at Utah State, Oct. 7, 2023
Tallied 4+ tackles for loss:	Scott Patchan (4.0) at Hawaii, Nov. 20, 2021
Had a 60-69 yard rush:	Avery Morrow (67) vs. Hawaii, Oct. 22, 2022
Had a 70-79 yard rush:	Marvin Kinsey, Jr. (74) vs. Toledo, Sept. 21, 2019
Had an 80-89 yard rush:	Kapri Bibbs (85) vs. Nevada, Nov. 9, 2013
Had a 90+ yard rush:	Has never occured
Had a 70-79 yard catch:	Tory Horton (76) vs. Utah Tech, Sept. 30, 2023
Had an 80-89 yard catch:	Warren Jackson (87) at New Mexico, Oct. 11, 2019
Had a 90+ yard catch:	Ron Harris (94) vs. N. Colorado, Sept. 24, 1977

Bold and Italics indicates a school record

"WALK OFF" WINS AND LOSSES

Since 2000, there have been nine "walk-off" wins or defeats - games where the score changed on the final play of the game.

Date	Opponent	Score	Final Play
Oct. 21, 2023	at UNLV	L, 23-25	Jose Pizano, 28-yd FG
Oct. 14, 2023	Boise State	W, 31-30	Jordan Noyes, 35-yd PAT
Oct. 7, 2022	at Nevada	W, 17-14	Michael Boyle, 43-yd FG
Oct. 13, 2018	New Mexico	W, 20-18	Wyatt Bryan, 28-yd FG
Oct. 18, 2014	Utah State	W, 16-13	Jared Roberts, 46-yd FG
Dec. 21, 2013	vs. Washington St.	W, 48-45	Jared Roberts, 41-yd FG
Sept. 7, 2013	at Tulsa	L, 27-30	Carl Salazar 34-yd FG
Sept. 6, 2008	Sacramento State	W, 23-20	Ben DeLine 20-yd FG
Sept. 16, 2000	at Arizona State	L, 10-13	Mike Barth 41-yd FG



The Last **TIME...**

Ashton Jeanty (31), Boise State, Oct. 14, 2023

Chevan Cordeiro (93), Hawaii, Nov. 20, 2021

COLORADO STATE'S OPPONENT

Failed to score a TD:	New Mexico (0), Nov. 25, 2022
Was shutout:	New Mexico (0), Nov. 25, 2022
Had 30+ first downs:	Washington State (30), Sept. 2, 2023
400+ yards rushing	Toledo (436), Sept. 21, 2019
300-399 yards rushing:	Air Force (359), Nov. 19, 2022
60+ rushing attempts:	Air Force (71), Nov. 19, 2022
50-59 rushing attempts:	Air Force (57), Oct. 28, 2023
400+ yards passing:	Washington State (466), Sept. 2, 2023
300-399 yards passing:	Utah State (387), Oct. 7, 2023
Under 100 yards passing:	Air Force (32), Oct. 28, 2023
50+ pass attempts:	San Jose State (51), Nov. 1, 2014
30+ pass completions:	Middle Tennessee (30), Sept. 23, 2023
5 touchdown passes:	Nevada, Oct. 14, 2017
4 touchdown passes:	Colorado, Sept. 16, 2023
600+ yards total offense:	Utah State (639), Oct. 7, 2023
500-599 yards total offense:	Washington State (556), Sept. 2, 2023
80+ total plays:	UNLV (82), Oct. 21, 2023
60+ points:	Idaho (61), Dec. 22, 2016
50-59 points:	Washington State (50), Sept. 2, 2023
40-49 points:	Utah State (44), Oct. 7, 2023
No turnovers:	Air Force, Oct. 28, 2023
5+ Turnovers:	Oregon State (5), Aug. 26, 2017
100-yd.+ rusher and 100-yd	
Two 100-yard+ rushers:	Air Force, Nov. 13 2021
Returned a	
kickoff for TD:	San Diego State, Dec. 5, 2020 (J. Byrd - 93 yds)
punt for TD:	New Mexico, Oct. 16, 2021 (L. Wysong - 63 yds)
INT for a TD:	Colorado, Sept. 16, 2023 (S. Sanders - 80 yds)
fumble for a TD:	Michigan, Sept. 3, 2022 (D. Turner - 45 yds)
blocked punt for a TD:	Boise State, Nov. 12, 2020 (D Schramm - 20 yds)
Blocked a punt:	Boise State, Oct. 20, 2021
Missed a PAT:	Air Force, Oct. 28, 2023
Intercepted 3+ passes:	Utah State, Oct. 7, 2023
Scored a safety:	San Jose State, Oct. 6, 2018
Scored a 2-point conversion i	in regulation: Hawai'i, Oct. 26, 2019

AN OPPOSING PLAYER...

Rushed 30+ times:

Had a 90-yard+ pass:

Rushed for 200+ yds.:	Ashton Jeanty (212), Boise State, Oct. 14, 2023
Rushed for 100+ yds.	Harrison Waylee (128), at Wyoming, Nov. 3, 2023
Rushed for 3+TDs:	Ashton Jeanty (3), Boise State, Oct. 14, 2023
Passed for 400+ yds.:	Cameron Ward (451), Wazzu, Sept. 2, 2023
Attempted 40+ passes:	N. Vattiato (41), M. Tenn., Sept. 23, 2023
Threw 5+ TDs:	Connor Halliday (6), Washington State Dec. 21, 2013
Threw 4 TDs:	Cooper Legas, Utah State, Oct. 7, 2023
Threw 3 TDs:	Cameron Ward (3), Wazzu, Sept. 2, 2023
Had 400+ yards total offe	ense: Cameron Ward (491), Wazzu, Sept. 2, 2023
Had 200+ yards rec.:	Laviska Shenault (208), Colorado, Aug. 31, 2018
Had 100-199 yards rec.:	Jacob DeJesus (120), UNLV, Oct. 21, 2023
Caught 10+ passes:	Elijah Metcalf (11), M. Tenn., Sept. 23, 2023
Caught 3 TD passes:	Kendal Keys, UNLV, Nov. 14, 2015
Caught 2 TD passes:	Jalen Royals, Utah State, Oct. 7, 2023
Kicked a 50-yard+ field g	oal: Connor Brooksby (52), Utah Tech, Sept. 30, 2023
Had a 70-yard+ punt:	Bailey Flint (72), Toledo, Sept. 21, 2019
Intercepted 2 passes in a	game: Ike Larsen (2), Utah State, Oct. 7, 2023
Had a 70-79-yard run:	Bryant Koback (75), Toledo, Sept. 21, 2019
Had an 80-yard+ run:	Titus Swen (87), Wyoming, Nov. 6, 2021
Had a 70-79-yard pass:	Cooper Legas (76), Utah State, Oct. 7, 2023
Had an 80-89-yard pass:	-
	



Team **GAME RECORDS**

OFFENSE

	me Now Movico 2014	CO 1
2.	New Mexico, 2014 Toledo, 2019	698 694
3.	Chattanooga, 1996	69:
1.	UC-Davis, 2014	670
	Emporia State, 1967	65
	Hawai'i, 2018	65
7.	at Hawai'i, 2021	65
3.	at New Mexico, 2013	649
)	Air Force, 2013	629
0.	Boise State, 2013	629
Ga I.	me, Per Play Chattanooga, 1996	11.
2.	New Mexico, 2016	11.
	at Hawai'i, 2017	10.
	Wyoming, 2014	10.
5.	UC Davis, 2014	10.
5.	UTEP, 2013	9.
7.	Utah Tech, 2023	9.3
	Tulsa, 2014	9.
<u>). </u>	vs. Idaho, 2016	9.
0.	vs. Fresno State, 2008	9.
Ga I.	me, Fewest at Iowa State, 1980	9
го	TAL PLAYS	
Ga	me	
١.	Boise State, 2013	109
2.	UNLV, 1982	10:
3	Utah, 1990	10
1.	vs. Washington St., 2013	9
_	Fullerton State, 1984	
5	at Utah, 1972	90
	New Mexico, 1986	96
_	New Mexico, 1990	96
) <u>.</u> 0.	Boise State, 2017 Toledo, 2019	9 <u>:</u> 9(
āa	me, Fewest	
١.	Air Force, 11/8/2001	43
	INTS SCORED	
	me Emporia State, 1967	7:
	at UTEP, 1973	76
3.	at New Mexico, 2013	6
	Nevada, 1974	6
5.	Savannah State, 2015	6.
5.	at San Diego State, 2016	6.
7.	Hawaii, 1997	6.
3	Chattanooga, 1996	6
9 <u>.</u> 10.	Wyoming, 1913 at Wyoming, 1922	6
Ga	me, Half	
	UTEP, 1984 (49-7)	49 (2H
2		45 (1H
3		43 (2H
n	San Diego State, 2016 (42-24)	42 (1H
т.	at San Jose State, 1997 (42-13)	42 (2H
τ.	at UTEP, 1973 (42-17)	42 (1H 42 (2H
-	Emporia State, 1967 (42-0)	72 (21)
	emporia State, 1967 (42-0) me, Quarter	72 (21
Ga	me, Quarter vs. Idaho, 2016	
Ga 1.	me, Quarter	36 (4Q
	me, Quarter vs. Idaho, 2016	36 (4Q 34 (4Q 30 (2Q

1.	Iftime Lead Northern Colorado, 2016 (38-0)	38
	Savannah State, 2015 (45-7)	38
	BYU, 2000 (38-0)	38
4.	Five times (last: at UNLV, 2016 (35-0)	35
	UCHDOWNS SCORED	
Ga 1.	me at UTEP, 1973	11
	Emporia State, 1967	11
3.	at San Diego State, 2016	9
	Savannah State, 2015	9
	at New Mexico, 2013	9
	Hawaii, 1997	9
	Nevada, 1974	9
9.	Wyoming, 1913 Five times (Most recent: New Mexico, 2014)	9
FIR	ST DOWNS	
Ga	me	
1.		36
2	at New Mexico, 2013	35
_	Boise State, 2013	35
4	Boise State, 2017	33
_	Savannah State, 2015 Utah, 1992	33
_	Idaho, 1992	33
8.	New Mexico, 2014	32
<u>o.</u>	Air Force, 2013	32
_	Emporia State, 1967	32
	Wyoming, 1984	32
Ga	me, Fewest	
1.	Three times	4
RU	SHING YARDS	
Ga	me	
<u>1. </u>	Emporia State, 1967	522
<u>2. </u>	UTEP, 1978	475
	Chattanooga, 1996	462
	at Utah, 1989	449
	at BYU, 2001	440
<u>6.</u>	West Virginia, 1978	426 422
	at New Mexico State, 1949 New Mexico, 2016	412
<u>9.</u>	South Dakota State, 1965	402
10.	•	385
RU	SHING ATTEMPTS	
Ga	me	
1.	·	81
<u>2. </u>	Utah, 1990	76
<u>3. </u>	at Wichita State, 1968	75
4	Utah State, 1977	74
_	at Oregon State, 1975 Wichita State, 1967	74 74
RU	SHING TOUCHDOWNS	
Ga	me	
1	Emporia State, 1967	9
2.	at New Mexico, 2013	6
_	at Utah, 1989	6
_	UTEP, 1974	6
6.	South Dakota State, 1965 Multiple Times (Most recent: New Mexico, 2016)	6
ΡΔ	SSING YARDS	
Ga		
1.	Hawai'i, 2018	537
2.	at Hawaii, 2021	527
3.	Utah Tech, 2023	474
4.	UC Davis, 2014	452
5.	at Hawaii, 1987	449
6.	vs. Idaho, 2016	445
<u>7. </u>	at Boise State, 2014	434
_	New Mexico, 1983	434
<u>9. </u>	vs. Navy, 2005 Northern Colorado, 1983	431
		431

PAS	SSES ATTEMPTED	
Gar	ne	
1.	at Boise State, 2014	58
	UNLV, 1982	58
3.	at Utah State, 2023	57
4.	at BYU, 1980	55
5.	Boise State, 2023	54
	Toledo, 2019	54
	Wyoming, 2018	54
	at Tulsa, 1988	54
8.	Boise State, 2013	53
9.	vs. Marshall, 2017	52
	at Colorado, 1995	52
	West Virginia, 1980	52
	SSES COMPLETED	
Gar	ne	
<u>1.</u>	Boise State, 2013	36
2.	at Colorado, 2023	35
3.	Hawaii, 2018	34
	Wyoming, 2018	34
5.	South Dakota State, 2021	33
	Northern Colorado, 1983	33
7.	Boise State, 2023	32
	Toledo, 2019	32
	Arkansas, 2018	32
	West Virginia, 1980	32
	MPLETION PERCENTAGE	
	ne (Since 2000 - Min. 15 atts.)	
	vs. Colorado, 2006	.870 (20-23)
2.	at New Mexico, 2011	.846 (22-26)
3.	Wyoming, 2014	.833 (20-24)
	San Jose State, 2021	.826 (19-23)
5.	UNLV, 2006	.821 (23-28)
6.	at Hawaii, 2017	.818 (18-22)
7.	San Jose State, 2017	.813 (26-32)
	Georgia Southern, 2007	.813 (13-16)
9.	Idaho, 2010	.806 (29-36)
10.	at Michigan, 2022	.800 (16-20)
	ERCEPTIONS THROWN	
	ne (Since 2000)	
1.	vs. Boston College, 2003	5
	Air Force, 2007	4
	at TCU, 2005	4
	at Colorado, 2005	4
	at USC, 2004	4
	vs. Colorado, 2001	4
7.	Multiple times (last vs. Utah Stat	te, 2023) 3
	JCHDOWN PASSES	
Gar		
1.	Nevada, 1974	7
2.	at Hawaii, 2021	5
	Hawai'i, 2018	5
	vs. Idaho, 2016	5
	at San Diego State, 2016	5 5
	Savannah State, 2015	5
	Wyoming, 2014	5
	at Air Force, 2000	5
	at Arizona, 1977	5



Team **GAME RECORDS**

DEFENSE TOTAL DEFENSE Game, Fewest Yards Colorado College, 1948 46 New Mexico, 2021 69 Weber State, 2006 86 Wichita State, 1976 102 Wyoming, 1958 125 **Game, Fewest Plays** at Utah State, 1962 38 Colorado College, 1948 41 Northern Colorado, 2011 43 at Florida, 2018 44 at BYU, 1961 46 Game, Fewest Yards Per Play at New Mexico, 2021 1.2 Wichita State, 1976 1.6 Weber State, 2006 1.8 Arizona State, 1977 1.8 New Mexico, 2022 2.1 Utah State, 1994 2.3 UTEP, 1994 2.3 New Mexico, 1977 2.3 **RUSHING DEFENSE** Game, Fewest Yards Weber State, 2006 <u>-38</u> vs. Washington State, 2013 -10 vs. UTSA, 2016 -1 New Mexico State, 1982 0 Pacific, 1964 Wichita State, 1976 vs. Oregon, 1990 San Diego State, 1983 **PASSING DEFENSE** Game, Fewest Yards Utah State, 1949 at Air Force, 2022 0 at Rice, 1998 0 Air Force, 1988 0 Wichita State, 1967 0 at BYU, 1963 0 West Texas State, 1971 at Air Force, 1981 at New Mexico, 1962 INTERCEPTIONS Game West Virginia, 1978 at New Mexico, 2001 Fullerton State, 1989 at Utah, 1989 Wyoming, 1986 at Arizona, 1977 at Air Force, 1966 Multiple times (last at Wyoming, 2001) **SACKS** Game at New Mexico, 2011 9 vs. Colorado, 1999 8 at Utah State, 2021 8 Utah State, 1994 at Wyoming, 1991 8 at UTEP, 1989 8 Seven Times; last: Western Illinois, 2019 **TACKLES FOR LOSS** Game (Since 2000) Savannah State, 2015 16 at Utah State, 2021 13 at Utah State, 2017 13 at New Mexico, 2011 13 Five times (last: Middle Tennessee, 2022) 12

	SPECIAL TEAMS	
_	NTS	
	me	11
1.	at Arizona State, 11/17/1984	11
	NTING YARDS	
	me (Since 2000)	
	San Diego State, 2001	461
<u>2. </u>	Minnesota, 2015 vs. New Mexico, 2022	446 439
٥.	vs. Colorado, 2018	439
5.		425
	at Wyoming, 2010	424
	NT RETURN YARDS	
Ga 1.	me Utah, 10/28/1999	214
_	NTS RETURNED	
Ga 1.	me New Mexico, 10/20/1990	10
DII	NTS RETURNS FOR TD	
_	me	
1.		2
_	CKOFFS RETURNED	
Ga 1.	me at Minnesota (9/10/2005)	10
KIC	CKOFF RETURN YARDS	
Ga	me	
1.	at Air Force, 10/9/2010	263
-10	ELDCOME	
	ELD GOALS me	
	San Jose State, 2021	6
	at Toledo, 2021	5
	at New Mexico, 2021	5
	at Virginia, 2002	5
	West Virginia, 1978	5
6.	11 times; last vs. Boise State, 2021	4
	NALTIES	
	me (Since 2002)	17
	at Colorado, 2023	14
	at Nevada, 2022 at San Jose State, 2022	13
	at Hawaii, 2013	12
 -	at Utah State, 2015	12
	Hawaii, 2018	12
7.	Nine times (last vs. Vanderbilt, 2021)	11
	NALTY YARDS	
	me (Since 2002)	
<u>1.</u>		187
<u>2. </u>		136
<u>3.</u> ⊿	UNLV, 2019 Cal Poly, 2013	129
<u>4. </u> 5.	at Colorado, 2017	123 120
ر.	Hawaii, 2018	120
7.	at New Mexico, 2019	117





Individual GAME RECORDS

PASSING

Gar	ne	
1.	Garrett Grayson, at Boise State (9/6/2014)	58
	Terry Nugent, UNLV (11/6/1982)	58
3.	B. Fowler-Nicolosi, at Utah State (10/7/2023)	57
4.	B. Fowler-Nicolosi, Boise State (10/14/2023)	54
	Collin Hill, Wyoming (10/26/2018)	54
6.	Garrett Grayson, Boise State (11/2/2013)	53
7.	Patrick O'Brien, Toledo (9/21/2019)	52
	Steve Fairchild, West Virginia (9/13/1980)	52
	Nick Stevens, vs. Marshall (12/16/2017)	52
10.	Garrett Grayson, vs. Washington St. (12/21/2013)	51
	Grant Stucker at BYU (9/26/2009)	51

PASS COMPLETIONS

Gai	me	
1.	Garrett Grayson, Boise State (11/2/2013)	36
2.	B. Fowler-Nicolosi, at Colorado (9/16/2023)	34
	Collin Hill, Wyoming (10/26/2018)	34
	K.J. Carta-Samuels, Hawaii (8/25/2018)	34
5.	B. Fowler-Nicolosi, Boise State (10/14/2023)	32
	Patrick O'Brien, Toledo (9/21/2019)	32
	K.J. Carta-Samuels, Arkansas (9/8/2018)	32
7.	Garrett Grayson, at Boise State (9/6/2014)	31
	Garrett Grayson, vs. Washington St. (12/21/2013)	31
	Grant Stucker, at BYU (9/26/2009)	31
	Moses Moreno, Air Force (11/2/1996)	31
	Scooter Molander, at Hawaii (11/7/1987)	31

PASSING YARDS

Gar	ne	
1.	K.J. Carta-Samuels, Hawaii (8/25/2018)	537
2.	Todd Centeio, at Hawaii (11/20/2021)	527
3.	B. Fowler-Nicolosi, Utah Tech (9/30/2023)	462
4.	Scooter Molander, at Hawaii (11/7/1987)	449
5.	Nick Stevens, vs. Idaho (12/22/2016)	445
6.	Garrett Grayson, Boise State (9/6/2014)	434
	Terry Nugent, New Mexico (10/29/1983)	434
8.	Garrett Grayson, UC-Davis (9/13/2014)	425
9.	Patrick O'Brien, Toledo (9/21/2019)	420
10.	Justin Holland, Wyoming (10/22/2005)	419

COMPLETION PERCENTAGE

Gan	ne (Min. 15 atts.)	
1.	Caleb Hanie, Colorado (9/9/2006)	.870 (20-23)
2.	Garrett Grayson, Wyoming (10/25/2014)	.857 (18-21)
3.	Pete Thomas, at New Mexico (9/3/2011)	.846 (22-26)
4.	Todd Centeio, San Jose St. (10/9/2021)	.826 (19-23)
	Moses Moreno, San Jose St. (10/19/1996)	.826 (19-23)
6.	Caleb Hanie, UNLV (10/07/2006)	.821 (23-28)
7.	Terry Nugent, at UTEP (10/22/1983)	.819 (14-18)
8.	Conner Smith, at SDSU (10/13/2012)	.818 (18-22)
	Nick Stevens, at Hawai'i (9/30/2017)	.818 (18-22)
10.	B. Fowler-Nicolosi, UT Tech (9/30/2023)	.813 (26-32)
	Caleb Hanie, Georgia Sou. (11/17/2007)	.813 (13-16)
	Nick Stevens, San Jose State (11/18/2017)	.813 (26-32)

TOUCHDOWN PASSES

Ga	me	
1.	Mark Driscoll, Nevada (10/19/1974)	6
2.	Todd Centeio, at Hawaii (11/20/2021)	5
	K.J. Carta-Samuels, Hawaii (8/25/2018)	5
	Nick Stevens, vs. Idaho (12/22/2016)	5
	Nick Stevens, Savannah State (9/5/2015)	5
	Garrett Grayson, Wyoming (10/25/2014)	5
	Matt Newton, at Air Force (11/11/2000)	5
	Dan Graham, at Arizona (11/5/1977)	5

LONGEST PASS

1.	D. Graham to R. Harris, N. Colorado (9/24/1977)	94
2.	P. O'Brien to W. Jackson, at UNM (10/11/2019)	87
	K. Verdugo to G. Primus, UTEP (9/22/1990)	87
3.	B. Van Pelt to D. Anderson, Miami (OH) (9/20/2003)	86
4.	B. Van Pelt to J. Dreessen, at California (9/06/2003)	85
	M. Moreno to G. Turner, at Oregon (9/14/1996)	85
	M. Moreno to P. Turner, UTEP (11/04/1995)	85
7.	C. Hanie to D. Morton, at UNLV (10/20/2007)	83
	C. Hanie to D. Morton, at Air Force (10/12/2006)	83
9.	J. Holland to D. Anderson, Wyoming (10/22/2005)	82
10.	B. Van Pelt to J. Cuppari, at SDSU (11/16/2002)	80
	M. Moreno to J. Calhoun, Chattanooga (8/31/1996)	80
	S. Molander to T. Branch, at BYU (10/8/1988)	80
	J. Callahan to R. McClary, at Colorado (10/13/1956)	80

CONSECUTIVITY

_		
Co	mpletions	
1.	K.J. Carta-Samuels vs. Arkansas, 2018	14
	Caleb Hanie vs. Colorado, 2006*	14
	Justin Holland vs. Navy, 2005	14
4.	B. Fowler-Nicolosi, at Middle Tennessee, 2023	12
	Todd Centeio, San Jose State, 2021*	12
	Nick Stevens at Hawaii, 2017	12
	Justin Holland vs. New Mexico, 2005*	12
8.	B. Fowler-Nicolosi, at Colorado, 2023	10
	Clay Millen at Michigan, 2022	10
	Clay Millen vs. Wyoming, 2022	10
	Nick Stevens vs. SJSU, 2017	10
	Garrett Grayson vs. New Mexico, 2014	10
	Connor Smith, at SDSU, 2012	10
	*Start of the g	jame

RECEIVING

RECEPTIONS

Gai	me	
1.	Tory Horton, at Colorado (9/16/2023)	16
2.	Jeff Champine, New Mexico (10/29/1983)	14
3.	Trey McBride, South Dakota State (9/3/2021)	13
	Michael Gallup, at Air Force (11/12/2016)	13
	Michael Gallup, Nevada (10/14/2017)	13
6.	Warren Jackson, Toledo (9/21/2019)	12
	Preston Williams, at Air Force (11/22/2018)	12
	Preston Williams, Arkansas (9/8/2018)	12
	Rashard Higgins, at Air Force (11/28/2014)	12
	David Anderson, at Colorado (9/3/2005)	12
	David Anderson, BYU (10/2/2004)	12
	Keli McGregor, Air Force (9/3/1983)	12
	Jeff Champine, Northern Colorado (11/5/1983)	12
	Jeff Champine, Mississippi State (10/10/1981)	12

RECEIVING YARDS

Gar	ne	
1.	Olabisi Johnson, vs. Idaho (12/22/2016)	265
2.	Michael Gallup, Nevada (10/14/2017)	263
3.	Greg Primus, Hawaii (09/28/1991)	256
4.	Preston Williams, at Air Force (11/22/2018)	248
5.	David Anderson, BYU (10/2/2004)	232
6.	Willie Miller, at Arizona State (11/23/1974)	230
7.	Tory Horton, Utah Tech (9/30/2023)	227
8.	Jeff Champine, Northern Colorado (11/5/1983)	219
9.	Warren Jackson, at New Mexico (10/11/2019)	214
10.	Michael Gallup, at Air Force (11/12/2016)	213

TOUCHDOWN RECEPTIONS

10	OCHDOWN RECEPTIONS	
Ga	me	
1.	Rashard Higgins, Tulsa (10/4/2014)	4
2.	Tory Horton, Utah Tech (9/30/2023)	3
	Tory Horton, Middle Tennessee (9/10/2022)	3
	Preston Williams, at Air Force (11/22/2018)	3
	Michael Gallup, vs. Idaho (12/22/2016)	3
	Michael Gallup, at San Diego State (11/26/2016)	3
	Michael Gallup, Nevada (10/14/2017)	3
	Rashard Higgins, UNLV (11/14/2015)	3
	Willie Miller, Nevada (10/19/1974)	3
	Kory Sperry, Colorado (9/1/2007)	3
	Dustin Osborn, at Minnesota (9/10/2005)	3
	Greg Primus, UTEP (10/10/92)	3
	Cecil Stockdale, at Wyoming (9/29/1979)	3

RUSHING ATTEMPTS

Gar	ne	
1.	Steve Bartalo, Air Force (10/19/1985)	47
	Steve Bartalo, New Mexico (10/12/1985)	47
3.	Steve Bartalo, at Iowa State (10/24/1983)	43
4.	Alvin Lewis, Utah State (11/26/1977)	41
5.	Kyle Bell, Colorado (09/01/2007)	40
6.	Calvin Branch, San Diego St. (10/26/1996)	39
	Steve Bartalo, Colorado (09/06/1986)	39
	Steve Bartalo, at UTEP (11/22/1986)	39
	Lawrence McCutcheon, BYU (11/07/1970)	39
10.	Kapri Bibbs, Nevada (11/09/2013)	38
	Calvin Branch, Wyoming (11/16/1996)	38
	Steve Bartalo, at UTEP (10/22/1983)	38

RUSHING YARDS

NO.	JIIING IANDS	
Gar	ne	
1.	Kapri Bibbs, Nevada (11/09/2013)	312
2.	Tony Alford, at Utah (10/28/1989)	310
3.	Kapri Bibbs, at New Mexico (11/16/2013)	291
4.	Gartrell Johnson, vs. Fresno State (12/20/2008)	285
5.	Chris Nwoke, Air Force (11/26/2011)	269
6.	Kevin McDougal, vs. New Mexico (12/06/1997)	255
7.	Marvin Kinsey, Jr., Toledo (9/21/2019)	246
8.	Henri Childs, at BYU (11/01/2001)	237
9.	Chris Nwoke, San Diego State (11/12/2011)	232
10.	Dee Hart, New Mexico (11/22/2004)	230

RUSHING TOUCHDOWNS

NOSI III CO CI IDO II II S			
Gar	Game (Since 2000)		
1.	Kapri Bibbs, at New Mexico (11/16/2013)	6	
2.	Dee Hart, New Mexico (11/22/2014)	5	
3.	Kapri Bibbs, Nevada (11/9/2013)	4	
	Dee Hart, at San Jose State (11/1/2014)	4	
5.	12 times (last: Kapri Bibbs, vs. Wash, St. (12/21/2013)	3	

LONGEST SCORING RUN

1.	Cecil Sapp, at Air Force (11/11/2000)	89
2.	Wayne Schneider, BYU (10/04/1958)	86
3.	Kapri Bibbs, Nevada (11/09/2013)	85
4.	Wayne Schneider, at Colorado (11/22/1958)	83
5.	Eddie Hanna, at Denver (10/09/1948)	83
6.	Duan Ruff, Tulsa (10/10/1998)	80
	Damon Washington, Chattanooga (08/31/1996)	80
	Tony Alford, Hawaii (10/21/1989)	80
	Leonice Brown, at LSU (09/26/1992)	80
	Jack Christiansen, at Denver (09/23/1950)	80

LONGEST NON-SCORING RUN

1.	Kim Jones, at UTEP (10/27/1973)	78
2.	Damon Washington, at Tulsa (10/12/1996)	73
3.	Donnell Alexander, at Hawai'i (10/26/2013)	70
4.	Leonice Brown, Utah State (9/10/1994)	69
5.	Avery Morrow, Hawaii (10/22/2022)	67
	Chris Nwoke, San Diego State (11/12/2011)	67
7.	Kevin McDougal, Air Force (11/18/1999)	66
8.	Dante Wright, at New Mexico (10/11/2019)	64
	Cecil Sapp, at BYU (10/24/2002)	64
10.	Anthoney Hill, Utah (10/22/1994)	62



Individual GAME RECORDS

TOTAL OFFENSE

YARDS

Gar	ne	
1.	K.J. Carta-Samuels, Hawaii (8/25/2018)	562
2.	Todd Centeio, at Hawaii (11/20/2021)	544
3.	B. Fowler-Nicolosi, Utah Tech (9/30/2023)	489
4.	Nick Stevens, vs. Idaho (12/22/2016)	450
5.	Garrett Grayson, Boise State (11/02/2013)	445
6.	Patrick O'Brien, Toledo (9/21/2019)	432
7.	Garrett Grayson, UC-Davis (09/13/2014)	431
8.	Garrett Grayson, at Boise State (09/06/2014)	428
9.	Garrett Grayson, Air Force (11/30/2013)	421
10.	Bradlee Van Pelt, Colorado (08/30/2003)	416

TOUCHDOWNS SCORED

Game

1	Kapri Bibbs, at New Mexico (11/16/2013)	- 6
	Dee Hart, New Mexico (11/22/2014)	6
3.	Dee Hart, at San Jose State (11/01/2014)	4
	Rashard Higgins, Tulsa (10/04/2014)	
	Kapri Bibbs, Nevada (11/09/2013)	
	Todd Yert, vs. Cal State Fullerton (9/16/1989)	
	Todd Yert, at Hawaii (10/7/1987)	
	Steve Bartalo, vs. Northern Colorado (9/20/1986)	4
	Steve Bartalo, at UTEP (10/10/1984)	

SPECIAL TEAMS

FIELD GOALS, MADE

Ga	me	
1	Cayden Camper vs. San Jose State (10/9/2021)	6
2.	Cayden Camper at Toledo (9/18/2021)	5
	Cayden Camper at New Mexico (10/16/2021)	5
	Jeff Babcock at Virginia (8/22/2002)	5
	Mickey Barilla vs. West Virginia (11/18/1978)	5

LONGEST FIELD GOALS MADE

1.	Clark Kemble, Arizona (1975)	63
2.	Steve DeLine, Air Force (1985)	60
3.	Clark Kemble, BYU (1974)	59
4.	Steve DeLine, Wyoming (1986)	58
5.	Jordan Noyes, at UNLV (2023)	55
	Wyatt Bryan, Arkansas (2018)	55
	D. L D L L A' . F (1002)	
	Peter Rantzau, at Air Force (1992)	55

LONGEST PUNT

1.	Jeff Babcock, New Mexico (10/30/2004)	89
2.	Andy Tejeda, at Air Force (9/27/1986)	88
3.	Glen Davis, Utah (10/29/1927)	83
4.	Ryan Stonehouse, Vanderbilt (9/11/2021)	81
5.	Preston Loos, at San Jose St. (10/11/1997)	79
	Mike McGee, Oregon (9/4/1993)	79
7.	Larry Barnes, at Denver (11/17/1956)	77
8.	Pete Kontodiakos, Nevada (09/19/2009)	76
9.	Pete Kontodiakos, at Air Force (09/29/2012)	73
	Joey Huber, Louisville (12/29/2000)	73

LONGEST PUNT RETURNS

10.	Tory Horton, at Utah State (10/7/2023)	79
9.	Geoff Turner, Hawaii (10/4/1997)	80
8.	Greg Myers, at Utah State (10/7/1995)	82 ⁻
7.	Greg Myers, at San Diego State (11/25/1995)	84
6.	Darran Hall, Missouri (12/29/1997)	85 ⁺
5.	Jake Green, at Air Force (10/3/70)	88
	Jack Christiansen, at Colorado (11/20/1948)	89 ⁺
3.	Dallas Davis, Utah (10/28/1999)	89 ⁻
2.	Glen Davis, at Denver (10/16/1926)	90
1.	Robert Ruiz, at San Diego State (11/26/2016)	91 ⁺

^{*} Resulted in touchdown

LONGEST KICK RETURNS

1.	Ron Harris, BYU (1977)	100*
	Dexter Wynn, at SDSU (2000)	100*
3.	Anthony Hawkins, UNLV (11/2/2019)	99*
	Jordon Vaden, Savannah State (2015)	99
	Sanjay Beach, at Texas Tech (1987)	99*
6.	Kobe Johnson, Washington State (2023)	98*
7.	Jake Green, at W. Virginia (1970)	97*
8.	Johnny Square, at Houston (1972)	96*
	Calvin Branch, Colorado (1996)	96*
10.	Gil Sanford, UTEP (1970)	95*
	Dexter Wynn, at Wyoming (2001)	95*
* Re	sulted in touchdown	

DEFENSE

TOTAL TACKLES

Gar	ne	
1.	Jeff Harper, Wyoming (9/11/1982)	32
2.	Eric Tippeconnic, at Arkansas (9/29/1990)	27
3.	Karl Ballard, at Air Force (9/16/1995)	23
	Kevin McLain, BYU (9/20/1975)	23
5.	Kevin McDougal, at Nebraska (9/28/1996)	22
	Otis Hamilton, at Arkansas (9/29/1990)	22
	Gary Thompson, at Colorado (9/9/1989)	22
8.	Andy Byrne, at Arkansas (9/29/1990)	21
	Dale Carr, at Arizona State (11/17/1984)	21
10.	Max Morgan, at Utah State (11/23/2013)	20
	Adam Lancisero, at Utah (11/06/2004)	20
	Karl Ballard, BYU (10/15/2005)	20
	Kevin Sheesley, Mississippi State (10/10/1981)	20

10	CREES I ON EOSS	
Ga	me	
1.	Mike Bell, Arizona State (11/19/1977)	6.0
2.	Brady Smith, BYU (9/30/1995)	5.0
	Brady Smith, Utah State (9/10/1994)	5.0
	Keith Pitts, at Iowa State (9/24/1983)	5.0
	Kevin Sheesley, UNLV (9/27/1980)	5.0
	Mike Bell, Wyoming (10/28/1978)	5.0
7.	Nordly Capi, at New Mexico (9/3/2011)	4.5
	Guy Miller, UNLV (10/16/2010)	4.5
9.	25 Times; last: M. Kamara at Nevada (10/7/2022)	4.0

Ga	CKS me	
1.	Guy Miller, UNLV (10/16/2010)	4.5
2.	Brady Smith, BYU (9/30/1995)	4.0
	Mike Bell, Arizona State (11/19/1977)	4.0
4.	Ellison Hubbard, Western Illinois (9/7/2019)	3.5
	Joe Kawulok, Tulsa (10/4/2014)	3.5
	Nordly Capi, New Mexico (9/3/2011)	3.5
7.	Mohamed Kamara, at Utah State (10/7/2023)	3.0
	Manny Jones, at Wyoming (11/22/2019)	3.0
	Kevin Davis, UTSA (9/17/2016)	3.0
	Martavius Foster, Savannah State (9/5/2015)	3.0
	Shaquil Barrett, UTEP (9/28/2013	3.0
	Cory James, Colorado (9/1/2012)	3.0
	Greg Pollard, New Mexico State (10/2/1999)	3.0
_	Joey Porter, UNLV (9/26/1998)	3.0
_	Joey Porter, UNLV (9/26/1998) Steve Hodge, Oregon (9/4/1993)	3.0

LONGEST INTERCEPTION RETURN

1.	Ray Jackson, at UTEP (11/13/1993)	100
2.	Zac Bryson, at UNLV (10/20/2007)	99
3.	Nick Oppenneer, at New Mexico (11/21/2009)	97 ⁹
4.	Ray Jackson, at Utah State (10/07/1995)	92 ⁹
5.	Orbry Chamblee, at UNLV (11/17/1979)	90
6.	Albert "Red" White, at Wyoming (11/07/1931)	88
7.	Glenn Davis, Northern Colorado (10/06/1928)	85 ³
8.	Andre Strode, BYU (9/18/1993)	84
9.	George Polka, Emporia State (11/18/1967)	78
10.	DeAndre Elliott, Hawai'i (10/27/2012)	76 ³
	Gene Spencer, Utah (11/11/1950)	76 ³
* Pa	sulted in touchdown	

Resulted in touchdown

FUMBLES RETURNED FOR TD

	14 1 C C C (44 (0 C (0 0 4 0))	
<u>1.</u>	Mychal Sisson, at San Diego State (11/06/2010)	88
2	Sean Moran, at Arizona (10/08/1994)	77
3.	Max Morgan, at Hawai'i (10/27/2013)	73
4.	Mohamed Kamara, Air Force (11/16/2019)	54
	Rhett Nelson, New Mexico (11/23/2002)	54
6.	Jason Gallimore, Wyoming (11/16/2000)	52
7.	Mukendi Wa-Kalonji, at Nevada (10/7/2022)	50
8.	Matt Rupp, Air Force (10/13/2007)	48
9.	Shaq Bell, UNLV (10/10/2012)	30
10.	Jeff Babcock, at Air Force (10/31/2002)	29
11.	Bryan Save, at BYU (11/01/2001)	28
12.	Brandon Cathy, UNLV (11/13/2004)	26
13.	Mychal Sisson, BYU (11/01/2008)	20
14.	Erik Olson, Hawaii (10/04/1997)	18
15.	Patrick Goodpaster, at BYU (10/19/2003)	16
16.	Shaquil Barrett, at Utah State (09/24/2011)	15
17.	Ron Cortell, Southern Miss (11/09/1985)	11
18.	Mohamed Kamara, at M. Tenn. (9/23/2023)	5
19.	Willie Taylor, at SMU (11/14/1998)	0
	Fred Boeger, UTEP (11/23/1968)	0
	Kevin Davis, Savannah State (9/5/2015)	0

(Utah Tech)



Drive SUMMARIES

Sept. 2 vs. Washington State		Time	Plays		Elapsed
Noyes 38 kick	1	9:27	12	55	4:29
Fowler-Nicolosi to Ross-Simmons, 75 pass	4	11:12	1	75	0:10
Fowler-Nicolosi to Holker, 20 pass	4	5:57	11	74	3:38
Sept. 16 at Colorado	Qtr.	Time	Plays	Yds.	Elapsed
Horton to Holker, 30 pass	1	7:12	3	75	0:57
Fowler-Nicolosi to Brown, 15 pass	2	4:08	14	89	7:27
Fowler-Nicolosi to Holker, 35 pass	4	11:22	7	76	2:56
Sept. 23 at Middle Tennessee	Qtr.	Time	Plays	Yds.	Elapsed
Noyes 32 kick	1	9:26	13	67	4:06
Pooler to Holker, 24 pass	1	5:03	6	57	1:59
Fowler-Nicolosi to Horton, 7 pass	3	8:20	7	80	3:09
Fowler-Nicolosi to Horton, 7 pass	4	11:34	13	76	6:42
Sept. 30 vs. Utah Tech	Qtr.	Time	Plays	Yds.	Elapsed
Fowler-Nicolosi to Horton, 21 pass	1	10:45	8	85	4:07
Fowler-Nicolosi to Horton, 76 pass	1	6:15	1	76	0:12
Fowler-Nicolosi, 4 rush	2	12:15	6	75	2:27
Schield, 2 rush	3	0:58	7	40	2:15
Fowler-Nicolosi to Holker, 42 pass	4	11:18	6	90	2:34
					2.54
Fowler-Nicolosi to Horton, 6 pass	4	6:59	5	31	2:02
Fowler-Nicolosi to Horton, 6 pass Oct. 6 at Utah State	4		5	31	2:02
	4	6:59		31	
Oct. 6 at Utah State	4 Qtr.	6:59 Time	5 Plays	31 Yds.	2:02 Elapsed
Oct. 6 at Utah State Noyes 30 kick	4 Qtr. 1	6:59 Time 11:27	5 Plays 7	31 Yds. 28	2:02 Elapsed 2:04
Oct. 6 at Utah State Noyes 30 kick Schield 22 rush Johnson 10 rush Oct. 14 vs. Boise State	4 Qtr. 1 1 4 Qtr.	6:59 Time 11:27 9:34 8:55 Time	5 Plays 7 2 9 Plays	31 Yds. 28 33 84 Yds.	2:02 Elapsed 2:04 0:32 2:37 Elapsed
Oct. 6 at Utah State Noyes 30 kick Schield 22 rush Johnson 10 rush Oct. 14 vs. Boise State Schield 5 rush	4 Qtr. 1 4 Qtr. 3	6:59 Time 11:27 9:34 8:55 Time 9:58	5 Plays 7 2 9 Plays 10	31 Yds. 28 33 84 Yds. 56	2:02 Elapsed 2:04 0:32 2:37 Elapsed 3:18
Oct. 6 at Utah State Noyes 30 kick Schield 22 rush Johnson 10 rush Oct. 14 vs. Boise State Schield 5 rush Fowler-Nicolosi to Brown, 12 pass	4 Qtr. 1 1 4 Qtr. 3 4	6:59 Time 11:27 9:34 8:55 Time 9:58 4:01	5 Plays 7 2 9 Plays 10 6	31 Yds. 28 33 84 Yds. 56 75	2:02 Elapsed 2:04 0:32 2:37 Elapsed 3:18 2:11
Oct. 6 at Utah State Noyes 30 kick Schield 22 rush Johnson 10 rush Oct. 14 vs. Boise State Schield 5 rush Fowler-Nicolosi to Brown, 12 pass Fowler-Nicolosi to Goffney, 2 pass	4 Qtr. 1 1 4 Qtr. 3 4 4	6:59 Time 11:27 9:34 8:55 Time 9:58 4:01 1:53	5 Plays 7 2 9 Plays 10 6 9	31 Yds. 28 33 84 Yds. 56 75 38	2:02 Elapsed 2:04 0:32 2:37 Elapsed 3:18 2:11 2:04
Oct. 6 at Utah State Noyes 30 kick Schield 22 rush Johnson 10 rush Oct. 14 vs. Boise State Schield 5 rush Fowler-Nicolosi to Brown, 12 pass	4 Qtr. 1 1 4 Qtr. 3 4	6:59 Time 11:27 9:34 8:55 Time 9:58 4:01	5 Plays 7 2 9 Plays 10 6	31 Yds. 28 33 84 Yds. 56 75	2:02 Elapsed 2:04 0:32 2:37 Elapsed 3:18 2:11
Oct. 6 at Utah State Noyes 30 kick Schield 22 rush Johnson 10 rush Oct. 14 vs. Boise State Schield 5 rush Fowler-Nicolosi to Brown, 12 pass Fowler-Nicolosi to Goffney, 2 pass	4 Qtr. 1 1 4 Qtr. 3 4 4 4	6:59 Time 11:27 9:34 8:55 Time 9:58 4:01 1:53	5 Plays 7 2 9 Plays 10 6 9	31 Yds. 28 33 84 Yds. 56 75 38 88	2:02 Elapsed 2:04 0:32 2:37 Elapsed 3:18 2:11 2:04
Oct. 6 at Utah State Noyes 30 kick Schield 22 rush Johnson 10 rush Oct. 14 vs. Boise State Schield 5 rush Fowler-Nicolosi to Brown, 12 pass Fowler-Nicolosi to Goffney, 2 pass Fowler-Nicolosi to Holker, 33 pass	4 Qtr. 1 1 4 Qtr. 3 4 4 4	6:59 Time 11:27 9:34 8:55 Time 9:58 4:01 1:53 0:00	5 Plays 7 2 9 Plays 10 6 9 5	31 Yds. 28 33 84 Yds. 56 75 38 88	2:02 Elapsed 2:04 0:32 2:37 Elapsed 3:18 2:11 2:04 0:32
Oct. 6 at Utah State Noyes 30 kick Schield 22 rush Johnson 10 rush Oct. 14 vs. Boise State Schield 5 rush Fowler-Nicolosi to Brown, 12 pass Fowler-Nicolosi to Goffney, 2 pass Fowler-Nicolosi to Holker, 33 pass Oct. 21 at UNLV Noyes 33 kick Morrow 2 rush	4 Qtr. 1 1 4 Qtr. 3 4 4 4 Qtr. 2 2	6:59 Time 11:27 9:34 8:55 Time 9:58 4:01 1:53 0:00 Time 7:39 3:58	5 Plays 7 2 9 Plays 10 6 9 5 Plays 15 7	31 Yds. 28 33 84 Yds. 56 75 38 88 Yds. 59 73	2:02 Elapsed 2:04 0:32 2:37 Elapsed 3:18 2:11 2:04 0:32 Elapsed 6:31 2:29
Oct. 6 at Utah State Noyes 30 kick Schield 22 rush Johnson 10 rush Oct. 14 vs. Boise State Schield 5 rush Fowler-Nicolosi to Brown, 12 pass Fowler-Nicolosi to Goffney, 2 pass Fowler-Nicolosi to Holker, 33 pass Oct. 21 at UNLV Noyes 33 kick Morrow 2 rush Noyes 27 kick	4 Qtr. 1 1 4 Qtr. 3 4 4 Qtr. 2 2 2	6:59 Time 11:27 9:34 8:55 Time 9:58 4:01 1:53 0:00 Time 7:39 3:58 0:53	5 Plays 7 2 9 Plays 10 6 9 5 Plays 15 7	31 Yds. 28 33 84 Yds. 56 75 38 88 Yds. 59 73 70	2:02 Elapsed 2:37 Elapsed 3:18 2:11 2:04 0:32 Elapsed 6:31 2:29 1:43
Oct. 6 at Utah State Noyes 30 kick Schield 22 rush Johnson 10 rush Oct. 14 vs. Boise State Schield 5 rush Fowler-Nicolosi to Brown, 12 pass Fowler-Nicolosi to Goffney, 2 pass Fowler-Nicolosi to Holker, 33 pass Oct. 21 at UNLV Noyes 33 kick Morrow 2 rush Noyes 27 kick Fowler-Nicolosi to Ross-Simmons, 20 pass	4 Qtr. 1 4 Qtr. 3 4 4 4 Qtr. 2 2 2 4	6:59 Time 11:27 9:34 8:55 Time 9:58 4:01 1:53 0:00 Time 7:39 3:58 0:53 3:49	5 Plays 7 2 9 Plays 10 6 9 5 Plays 15 7 9 7	31 Yds. 28 33 84 Yds. 56 75 38 88 Yds. 59 73 70 75	2:02 Elapsed 2:37 Elapsed 3:18 2:11 2:04 0:32 Elapsed 6:31 2:29 1:43 3:42
Oct. 6 at Utah State Noyes 30 kick Schield 22 rush Johnson 10 rush Oct. 14 vs. Boise State Schield 5 rush Fowler-Nicolosi to Brown, 12 pass Fowler-Nicolosi to Goffney, 2 pass Fowler-Nicolosi to Holker, 33 pass Oct. 21 at UNLV Noyes 33 kick Morrow 2 rush Noyes 27 kick	4 Qtr. 1 1 4 Qtr. 3 4 4 Qtr. 2 2 2	6:59 Time 11:27 9:34 8:55 Time 9:58 4:01 1:53 0:00 Time 7:39 3:58 0:53	5 Plays 7 2 9 Plays 10 6 9 5 Plays 15 7	31 Yds. 28 33 84 Yds. 56 75 38 88 Yds. 59 73 70	2:02 Elapsed 2:37 Elapsed 3:18 2:11 2:04 0:32 Elapsed 6:31 2:29 1:43
Oct. 6 at Utah State Noyes 30 kick Schield 22 rush Johnson 10 rush Oct. 14 vs. Boise State Schield 5 rush Fowler-Nicolosi to Brown, 12 pass Fowler-Nicolosi to Goffney, 2 pass Fowler-Nicolosi to Holker, 33 pass Oct. 21 at UNLV Noyes 33 kick Morrow 2 rush Noyes 27 kick Fowler-Nicolosi to Ross-Simmons, 20 pass	4 Qtr. 1 1 4 Qtr. 3 4 4 4 Qtr. 2 2 2 4 4	6:59 Time 11:27 9:34 8:55 Time 9:58 4:01 1:53 0:00 Time 7:39 3:58 0:53 3:49	5 Plays 7 2 9 Plays 10 6 9 5 Plays 15 7 9 7	31 Yds. 28 33 84 Yds. 56 75 38 88 Yds. 59 73 70 75 37	2:02 Elapsed 2:37 Elapsed 3:18 2:11 2:04 0:32 Elapsed 6:31 2:29 1:43 3:42
Oct. 6 at Utah State Noyes 30 kick Schield 22 rush Johnson 10 rush Oct. 14 vs. Boise State Schield 5 rush Fowler-Nicolosi to Brown, 12 pass Fowler-Nicolosi to Goffney, 2 pass Fowler-Nicolosi to Holker, 33 pass Oct. 21 at UNLV Noyes 33 kick Morrow 2 rush Noyes 27 kick Fowler-Nicolosi to Ross-Simmons, 20 pass Noyes 55 kick	4 Qtr. 1 1 4 Qtr. 3 4 4 4 Qtr. 2 2 2 4 4	6:59 Time 11:27 9:34 8:55 Time 9:58 4:01 1:53 0:00 Time 7:39 3:58 0:53 3:49 0:44	5 Plays 7 2 9 Plays 10 6 9 5 Plays 15 7 9 7	31 Yds. 28 33 84 Yds. 56 75 38 88 Yds. 59 73 70 75 37	2:02 Elapsed 2:04 0:32 2:37 Elapsed 3:18 2:11 2:04 0:32 Elapsed 6:31 2:29 1:43 3:42 0:43
Oct. 6 at Utah State Noyes 30 kick Schield 22 rush Johnson 10 rush Oct. 14 vs. Boise State Schield 5 rush Fowler-Nicolosi to Brown, 12 pass Fowler-Nicolosi to Goffney, 2 pass Fowler-Nicolosi to Holker, 33 pass Oct. 21 at UNLV Noyes 33 kick Morrow 2 rush Noyes 27 kick Fowler-Nicolosi to Ross-Simmons, 20 pass Noyes 55 kick Oct. 28 vs. Air Force	4 Qtr. 3 4 4 4 Qtr. 2 2 2 4 4	6:59 Time 11:27 9:34 8:55 Time 9:58 4:01 1:53 0:00 Time 7:39 3:58 0:53 3:49 0:44 Time	5 Plays 7 2 9 Plays 10 6 9 5 Plays 15 7 9 7 7	31 Yds. 28 33 84 Yds. 56 75 38 88 Yds. 59 73 70 75 37 Yds.	2:02 Elapsed 2:04 0:32 2:37 Elapsed 3:18 2:11 2:04 0:32 Elapsed 6:31 2:29 1:43 3:42 0:43 Elapsed

Nov. 3 at Wyoming		Time	Plays		Elapsed
Fowler-Nicolosi to Brown, 18 pass	2	7:45	7	62	2:40
Fowler-Nicolosi to Goffney, 9 pass	4	11:07	3	38	1:22
Nov. 11 vs. San Diego State	Qtr.	Time	Plays	Yds.	Elapsed
-	-	-	-	-	-
Nov. 18 vs. Nevada	Qtr.	Time	Plays	Yds.	Elapsed
-	-	-	-	-	-
Nov. 25 at Hawaii	Qtr.	Time	Plays	Yds.	Elapsed
-	-	-	-	-	-
Special Teams, Defensive, and Overtime Scores DRIVE SUPERLATIVES	Excluded				
Longest TD Drive (Yards)	90 yards (6 p	lays) - F	owler-N	colosi	to Holker
				(U	tah Tech)
Shortest TD Drive (Yards)		33 yard	ls (2 play	s) - Sch	nield rush
				(Ut	tah State)
Longest TD Drive (Time)		7:27 - F	owler-N	icolosi	to Brown
3				((Colorado)
Shortest TD Drive (Time)	0:10 - Fo	wler-N	icolosi to	Ross-	Simmons
,					(Wazzu)
	4.4			. , .	. 5
Most Plays on TD Drive	14	olays - F	owier-iv		to Brown
					Colorado)
Fewest Plays on TD Drive	1 play - Fo	owier-N	icolosi to) Koss-	
					(Wazzu)
and	1	play - F	owler-Ni	colosi t	o Horton

GAME-OPENING DRIVES									
CSU						OPP			
	Plays	Yds.	TOP	Result	Plays	Yds.	TOP	Result	
Washington State	12	55	4:29	FG	4	11	1:04	Punt	
at Colorado	3	-17	1:46	Punt	3	-1	1:02	INT	
at Middle Tenn.	13	67	4:06	FG	5	17	1:28	Punt	
Utah Tech	8	85	4:07	TD	7	59	4:18	INT	
at Utah State	3	9	1:22	Punt	3	5	0:51	Punt	
Boise State	3	-3	2:01	Punt	8	68	3:56	TD	
at UNLV	3	3	1:19	Punt	9	26	3:50	Fumble	
Air Force	7	44	3:06	Downs	12	54	6:44	TD	
at Wyoming	5	9	2:25	Punt	12	66	6:21	FG	
San Diego State	-	-	-	-	-	-	-	-	
Nevada	-	-	-	-	-	-	-	-	
at Hawaii	-	-	-	-	-	-	-	-	

SECOND HALF-OPENING DRIVES									
CSU						C	PP		
	Plays	Yds.	TOP	Result	Plays	Yds.	TOP	Result	
Washington State	3	2	1:04	Punt	6	70	2:38	TD	
at Colorado	6	53	2:21	Fumble	3	-1	1:45	Punt	
at Middle Tenn.	3	-6	0:57	Punt	4	20	2:29	Punt	
Utah Tech	3	9	1:37	Punt	3	9	1:55	Punt	
at Utah State	3	-4	0:53	Punt	3	75	1:11	TD	
Boise State	10	56	3:18	TD	3	3	1:44	Punt	
at UNLV	3	4	1:58	Punt	12	36	3:43	FG	
Air Force	6	22	2:08	Punt	10	75	6:02	TD	
at Wyoming	3	5	1:08	INT	9	40	5:39	Miss FG	
San Diego State	-	-	-	-	-	-	-	-	
Nevada	-	-	-	-	-	-	-	-	
at Hawaii	-	-	-	-	-	-	-	-	



GAME 1



SCORE Washington State Colorado State	1	2	3	4	ОТ	FINAL
Washington State	7	10	12	21	-	50
Colorado State	3	0	0	21	-	24

GAME **DETAILS**

Date	Sept. 2, 2023
Kick Time	5:08 p.m.
Stadium	Canvas Stadium
Location	Fort Collins, Colo.
Attendance	31,497

FORT COLLINS — Colorado State's inability to generate much positive on offense was the story of the game as the Rams fell to visiting Washington State to open the 2023 season.

WSU quarterback Cam Ward was pressured very little most of the evening as he threw for 451 yards while also showing his elusiveness on the ground by leading the Cougars with 40 rushing yards.

The Rams, largely expected to have one of the top defenses in the Mountain West this season, allowed 11 third down conversions on 17 tries as the Cougars pilled up 556 yards of total offense.

In the third quarter, CSU starting quarterback Clay Millen was knocked out of the contest giving way to redshirt freshman Brayden Fowler-Nicolosi. Fowler-Nicolosi proved to be an offensive spark as he led the Rams to three fourth-quarter touchdowns including a 75-yard completion to sophomore Justus Ross-simmons

GAME Breakdown						
	WSU	CSU				
FIRST DOWNS	30	18				
Rushing	8	2				
Passing	21	16				
Penalty	1	0				
NET YARDS RUSHING	90	37				
Rushing Attempts	37	20				
Average Per Rush	2.4	1.8				
Rushing Touchdowns	3	0				
Yards Gained Rushing	132	50				
Yards Lost Rushing	42	13				
NET YARDS PASSING	466	320				
Completions-Attempts-Int	38-50-0	28-44-2				
Average Per Attempt	9.3	7.3				
Average Per Completion	12.3	11.4				
Passing Touchdowns	3	2				
TOTAL OFFENSE YARDS	556	357				
Total offense plays	87	64				
Average Gain Per Play	6.4	5.6				
Fumbles: Number-Lost	4-2	0-0				
Penalties: Number-Yards	3-20	4-40				
PUNTS-YARDS	3-133	5-243				
Average Yards Per Punt	44.3	48.6				
Net Yards Per Punt	38.7	42.4				
Inside 20	0	2				
50+ Yards	1	2				
Touchbacks	1	0				
Fair catch	1	1				
KICKOFF-YARDS	8-518	4-245				
Average Yards Per Kickoff	64.8	61.2				
Net Yards Per Kickoff	30.6	41.2				
Touchbacks	7	3				
Fair Catch Yards	0	0				
Punt returns: Number-Yards-TD	3-31-0	13-0				
Average Per Return	10.3	-3.0				
Kickoff returns: Number-Yds-TD	1-5-0	1-98-1				
Average Per Return	5.0	98.0				
Interceptions: Number-Yds-TD	2-37-1	0-0-0				
Fumble Returns: Number-Yds-TD	0-0-0	0-0-0				
Miscellaneous Yards	0	0				
Possession Time	37:28	22:32				
1st Quarter	07:41	07:19				
2nd Quarter	11:23	03:37				
3rd Quarter	08:06	06:54				
4th Quarter	10:18	04:42				
Third-Down Conversions	11-17	5-14				
Fourth-Down Conversions	0-2	1-3				
Red-Zone Scores-Chances	5-7	2-2				
Touchdowns	5-7	1-2				
Field goals	0-7	1-2				
Sacks By: Number-Yards	1-11	3-17				
PAT Kicks	5-5	3-3				
2Pts Conversions	0-2	0-0				
Field Goals	1-1	1-1				
Points off Turnover	13	0				

GAME **NOTES**

- First-time Rams: Saturday, 24 players saw their fi rst game action at CSU: Kobe Johnson, Dallin Holker, Vince Brown II, Dylan Goffney, Saveyon Henderson, Oliver Jervis, Cameron Cooper, Andrew Cannon, Drew Moss, Nuer Gatkouth, Tony Pierce Jr., Marshon Oxley, Tramayne Mejia-Paster, TJ Crandall, Ron Hardge III, Dom Jones, Tyrell Grayson Jr., Jaylen Gardner, Dominic Morris, Jordan Noyes, Jake Dennis, Trey Vincent, Matt Thomas, Kennedy McDowell.
- Bringing the heat: The 88 degree temperature at kickoff made it the third-hottest home game in CSU football history.
- Attendance: 31,497; fifth-largest attendance for a home-opener in CSU history.
- To the House: Kobe Johnson's fourth quarter kickoff return went 98 yards for the score, and the first KOR for a touchdown since 2019. Johnson originally touched the ball with his foot in the endzone, but he bobbled the catch before recovering at the 2.
- No Rookie No More: Sophomore receiver Justus Ross-Simmons continued his strong end of 2022 with a great start to 2023, recording his first career 100-yard game

	SCORING SUMMARY							
Qtr	Time	Team	Scoring Play	PI.	TOP	Score		
1st	9:27	CSU	J. Noyes 38 yd FG	12-55	4:29	0-3		
1st	7:35	WSU	C. Ward 1 yd rush (D. Janikowski kick)	7-75	1:52	7-3		
2nd	11:34	WSU	K. Williams 3 yd pass from C.Ward (D. Janikowski kick)	13-63	5:16	14-3		
2nd	0:00	WSU	D. Janikowski 55 yd FG	4-7	1:45	17-3		
3rd	11:18	WSU	J. Mateer 3 yd rush (L. Victor rush failed)	6-70	2:38	23-3		
3rd	10:50	WSU	J.Hicks 37 yd interception return (L.Victor rush failed)	0:28	-	29-3		
4th	14:50	WSU	N.Watson 12 yd pass from C.Ward (D.Janikowski kick)	9-68	3:20	36-3		
4th	14:38	CSU	K.Johnson 98 yd kickoff return (J.Noyes kick)	0:00	-	36-10		
4th	11:22	WSU	J.Kelly 25 yd pass from C.Ward (D.Janikowski kick)	7-75	3:16	43-10		
4th	11:12	CSU	J.Ross-Simmons 75 yd pass from B.Fowler-Nicolosi (J.Noyes kick)	1-75	0:10	43-17		
4th	5:57	CSU	D.Holker 20 yd pass from B.Fowler-Nicolosi (J.Noyes kick)	11-74	3:38	43-24		
4th	0:42	WSU	J.Mateer 1 yd rush (D.Janikowski kick)	9-46	5:13	50-24		

STATISTICS LEADERS

Colorado State

PASSING	C-A-I	Yds	TD	LG	SACK
Clay Millen	15-24-1	110	0	16	1
B. Fowler-Nicolosi	13-20-1	210	2	75	0
Totals	28-44-2	320	2	75	1

RUSHING	No.	Gain	Loss	Net	TD	LG	Avg.
Avery Morrow	11	29	0	29	0	6	2.6
Kobe Johnson	7	18	2	16	0	5	2.3
Clay Millen	2	3	11	-8	0	3	-4.0
Totals	20	50	13	37	0	6	1.8

RECEIVING	TGT	No.	Yds	YAC	TD	LG	
Tory Horton	13	9	81	55	0	12	
J. Ross-Simmons	7	5	123	99	1	75	
Dallin Holker	7	5	47	2	1	20	
Louis Brown	9	4	35	28	0	17	
Vince Brown II	3	2	18	3	0	11	
Dawson Menegatti	1	1	17	10	0	17	
Kobe Johnson	1	1	3	9	0	3	
Avery Morrow	2	1	-4	1	0	0	
Dylan Goffney	1	0	0	0	0	0	
Totals	44	28	320	207	2	75	

Washington State

PASSING	C-A-I	·I Yds		TD	LC	3	SACK
Cameron Ward	37-49-0	4	51	3	50		3
John Mateer	1-1-0	•	15	0	15	5	0
Totals	38-50-0	4	66	3	50)	3
RUSHING	No.	Gain	Loss	Net	TD	LG	Avg.
Cameron Ward	13	63	23	40	1	22	3.1
John Mateer	4	16	0	16	2	10	4.0
Nakia Watson	7	20	5	15	0	7	2.1
Dylan Paine	4	14	0	14	0	5	3.5
Jaylen Jenkins	7	15	4	11	0	6	1.6
D. Schlenbaker	1	4	0	4	0	4	4.0
Kyle Williams	1	0	10	-10	0	0	-10.0
Totals	37	132	42	90	3	22	2.4
RECEIVING	TGT	No.	Yds	YAC	TD	LG	
Lincoln Victor	14	11	168	100	0	50	
Josh Kelly	8	7	97	33	1	25	
Carlos Hernandez	5	5	58	42	0	19	
Kyle Williams	6	4	31	17	1	13	
Cooper Mathers	4	3	40	29	0	26	
DT Sheffield	4	3	19	8	0	15	

466 269

3

Totals



GAME 2



SCORE	1	2	3	4	ОТ	FINAL
Colorado State	14	7	0	7	7	35
Colorado	14	0	0	14	15	43

GAME C	DETAILS
Date	Sept. 16, 2023
Kick Time	8:21 p.m.
Stadium	Folsom Field
Location	Boulder, Colo.
Attendance	53,141

BOULDER, Colo. — Colorado State's built an 11-point lead with 11 minutes to go in the fourth quarter but was unable to hold on in the 92nd playing of the Rocky Mountain Showdown.

Quarterback Brayden Fowler-Nicolosi threw for a Norvell-era high 367 yards as three receivers eclipsed 100 yards in the game for the first time in program history. It was the first real sign of the Air Raid offense in 14 games under head coach Jay Norvell, a welcome sign for Ram fans.

Fowler-Nicolosi completed 34 passes, the second-best mark in program history, and wide receiver Tory Horton caught a school-record 16 passes, surpassing Jeff Champine's 1983 mark of 14.

The Rams dominated the game for the majority, but the Buffaloes responded with a seven-play, 98-yard drive in the final two minutes to climb within two and converted the two-point conversion to force the overtime period.

Colorado State was flagged a school record 17 times for 187 yards in the defeat.

GAME Breaki	DOWN	
		CII
FIRST DOWNS	CSU 24	<u>CU</u> 24
Rushing	<u>5</u> 17	5 15
Passing		
Penalty	2	4
NET YARDS RUSHING	102	70
Rushing Attempts	39	25
Average Per Rush	2.6	2.8
Rushing Touchdowns	0	0
Yards Gained Rushing	117	114
Yards Lost Rushing	15	44
NET YARDS PASSING	397	348
Completions-Attempts-Int	35-48-3	38-47-1
Average Per Attempt	8.3	7.4
Average Per Completion	11.3	9.2
Passing Touchdowns	4	4
TOTAL OFFENSE YARDS	499	418
Total offense plays	87	72
Average Gain Per Play	5.7	5.8
Fumbles: Number-Lost	2-1	2-1
Penalties: Number-Yards	17-182	10-87
PUNTS-YARDS	6-253	5-242
Average Yards Per Punt	42.2	48.4
Net Yards Per Punt	42.2	42.8
Inside 20	1	2
50+ Yards	0	3
Touchbacks	0	0
Fair catch	1	1
KICKOFF-YARDS	5-333	6-379
Average Yards Per Kickoff	66.6	63.2
Net Yards Per Kickoff	42.4	37.5
Touchbacks	3	2
Fair Catch Yards	0	50
Punt returns: Number-Yards-TD	2-28-0	0-0-0
Average Per Return	14.0	0.0
Kickoff returns: Number-Yds-TD	2-54-0	2-46-0
Average Per Return	27.0	23.0
Interceptions: Number-Yds-TD	1-0-0	3-80-1
Fumble Returns: Number-Yds-TD	1-45-1	0-0-0
	0	0-0-0
Miscellaneous Yards		
Possession Time	34:37	25:23
1st Quarter	09:22	05:38
2nd Quarter	10:41	04:19
3rd Quarter	05:36	09:24
4th Quarter	08:58	06:02
Third-Down Conversions	10-20	4-13
Fourth-Down Conversions	0-1	0-0
Red-Zone Scores-Chances	2-5	4-4
Touchdowns	3-5	2-4
Field goals	0-5	2-4
Sacks By: Number-Yards	4-37	3-8
PAT Kicks	5-5	3-3
2Pts Conversions	0-0	2-2
Field Goals	0-1	2-3
Points off Turnover	7	10

GAME NOTES

- Trickeration: Wideout Tory Horton threw a 30-yard TD pass to tight end Dallin Holker in the first quarter, the first CSU WR to throw a TD pass since Charles Lovet in the 2011 contest. Horton has completed three career passes.
- Flag Bearers: Three Colorado kids

 Henry Blackburn, Jack Howell and Chase Wilson – carried out the US, state and school flags.
- Quick Start: CSU's 21 points in the first half is the most points in a half by the Rams against an AP-ranked team since BYU in 2008.
- Triumvirate: For the first time in program history, the Rams had three receivers with 100-yard games – Louis Brown IV, Dallin Holker and Tory Horton.
- What a Start: Making the first start by a CSU freshman in Showdown history, Brayden Fowler-Nicolosi didn't look the part. His 367 passing yards were the third-most in the game's history by a CSU QB, and his 34 pass completions were the second-most in any game in school history.

	SCORING SUMMARY							
Qtr	Time	Team	Scoring Play	PI.	TOP	Score		
1st	8:09	CU	S.Sanders 80 yd interception return (J.Feely kick)	-	-	0-7		
1st	7:12	CSU	D.Holker 30 yd pass from T.Horton (J.Noyes kick)	3-75	0:57	7-7		
1st	6:16	CSU	R.Hardge III 45 yd fumble return (J.Noyes kick)	-	-	14-7		
1st	3:41	CU	X.Weaver 24 yd pass from S.Sanders (J.Feely kick)	7-71	2:28	14-14		
2nd	4:08	CSU	L.Brown IV 15 yd pass from B.Fowler-Nicolosi (J.Noyes kick)	14-89	7:27	21-14		
4th	14:24	CU	A.Mata 20 yd FG	10-43	3:31	21-17		
4th	11:22	CSU	D.Holker 35 yd pass from B.Fowler-Nicolosi (J.Noyes kick)	7-76	2:56	28-17		
4th	7:33	CU	A.Mata 41 yd FG	11-52	3:49	28-20		
4th	0:36	CU	J.Horn Jr. 45 yd pass from S.Sanders (2 pt good)	7-98	1:30	28-28		
0T1	-	CU	M.Harrison 3 yd pass from S.Sanders (A.Mata kick)	4-25	-	28-35		
0T1	-	CSU	T.Horton 8 yd pass from B.Fowler-Nicolosi (J.Noyes kick)	4-25	-	35-35		
0T2	-	CU	M.Harrison 18 yd pass from S.Sanders (2 pt good)	3-25	-	35-43		

STATISTICS LEADERS

Colorado State

PASSING	C-A-I	Yds	TD	LG	SACK
B. Fowler-Nicolosi	34-47-3	367	3	46	3
Tory Horton	1-1-0	30	1	30	0
Totals	35-48-3	397	4	46	3

RUSHING	No.	Gain	Loss	Net	TD	LG	Avg.
Kobe Johnson	15	55	1	54	0	13	3.6
Avery Morrow	19	57	6	51	0	9	2.7
B. Fowler-Nicolosi	5	5	8	-3	0	4	-0.6
Totals	39	117	15	102	0	13	2.6

RECEIVING	TGT	No.	Yds	YAC	TD	LG	
Tory Horton	18	16	133	101	1	16	
Louis Brown IV	10	10	131	26	1	46	
Dallin Holker	10	6	109	64	2	35	
J. Ross-Simmons	7	3	24	19	0	17	
Avery Morrow	1	0	0	0	0	0	
Kobe Johnson	1	0	0	0	0	0	
Jamari Person	1	0	0	0	0	0	
Totals	48	35	397	210	4	46	

Colorado

PASSING	C-A-I	Yds		TD	LG		SACK
Shedeur Sanders	38-47-1	348		4	45		4
RUSHING	No.	Gain	Loss	Net	TD	LG	Avg.
Dylan Edwards	10	63	6	57	0	19	5.7
Sy'veon Wilkerson	4	7	1	6	0	6	1.5
Ánthony Hankerson	2	4	0	4	0	3	2.0
Shedeur Sanders	9	40	37	3	0	15	0.3
Totals	25	114	44	70	0	19	2.8
RECEIVING	TGT	No.	Yds	YAC	TD	LG	
Xavier Weaver	1.2						
Naviel Weavel	12	9	98	33	1	26	
Michael Harrison	7	9 7	98 76	33 17	2	26 19	
		-					
Michael Harrison	7	7	76	17	2	19	
Michael Harrison Jimmy Horn Jr.	7 11	7 7	76 66	17 32	2 1	19 45	
Michael Harrison Jimmy Horn Jr. Dylan Edwards	7 11 7	7 7 6	76 66 17	17 32 23	2 1 0	19 45 6	
Michael Harrison Jimmy Horn Jr. Dylan Edwards Tar'Varish Dawson	7 11 7 6	7 7 6 5	76 66 17 60	17 32 23 22	2 1 0	19 45 6 20	
Michael Harrison Jimmy Horn Jr. Dylan Edwards Tar'Varish Dawson Travis Hunter	7 11 7 6 2	7 7 6 5	76 66 17 60 21	17 32 23 22 17	2 1 0 0	19 45 6 20 11	



GAME 3



SCORE	1	2	3	4	ОТ	FINAL
Colorado State	10	0	7	14	-	31
Middle Tenn.	10	7	0	6	-	23

GAME **DETAILS**

Date	Sept. 23, 2023
Kick Time	6:02 p.m.
Stadium	Floyd Stadium
Location	Murfreesboro, Tenn.
Attendance	19,806

MURFREESBORO, Tenn. — A week ago, Colorado State surrendered an eight-point lead on the final drive of the fourth quarter before ultimately falling in double overtime to Colorado. Seven days removed, the fates shined more favorably on the Rams as they held Middle Tennessee out of the end zone to clinch their first win of the season.

In many ways, it was a signature victory for head coach Jay Norvell. The Blue Raiders have gone to bowl games in each of the past two seasons and eight of 13 seasons overall, a model of consistency Colorado State fans have been clamoring for.

After a stagnant second quarter which saw them generate just 23 total yards of offense, the Rams came out and scored 21 unanswered - led primarily by Dallin Holker and Tory Horton - to build a 31-17 lead. Holker posted his second consecutive 100-yard receiving game, and Mohamed Kamara - fresh off a first-half targeting suspension - got his second career scoop-and-score touchdown and forced a fumble on the games final snap to salt away the game for the Rams.

CAMERDEAN	DOWN	
GAME Break	CSU	MT
FIRST DOWNS	18	26
Rushina	1	10
	16	13
Passing		
Penalty	1	3
NET YARDS RUSHING	33	151
Rushing Attempts	19	43
Average Per Rush	1.7	3.5
Rushing Touchdowns	0	1
Yards Gained Rushing	46	174
Yards Lost Rushing	13	23
NET YARDS PASSING	345	279
Completions-Attempts-Int	31-44-1	30-41-0
Average Per Attempt	7.8	6.8
Average Per Completion	11.1	9.3
Passing Touchdowns	3	2
TOTAL OFFENSE YARDS	378	430
Total offense plays	63	84
Average Gain Per Play	6.0	5.1
Fumbles: Number-Lost	0-0	2-2
Penalties: Number-Yards	11-90	6-65
PUNTS-YARDS	5-192	5-201
Average Yards Per Punt	38.4	40.2
Net Yards Per Punt	38.4	36.2
Inside 20	1	4
50+ Yards	1	0
Touchbacks	0	1
Fair catch	2	2
KICKOFF-YARDS	6-390	5-298
Average Yards Per Kickoff	65.0	59.6
Net Yards Per Kickoff	40	45
Touchbacks	6	0
Fair Catch Yards	0	0
Punt returns: Number-Yards-TD	0-0-0	0-0-0
Average Per Return	0.0	0.0
Kickoff returns: Number-Yds-TD	5-83-0	0-0-0
Average Per Return	16.6	0.0
Interceptions: Number-Yds-TD	0-0-0	1-0-0
Fumble Returns: Number-Yds-TD	2-13-1	0-0-0
Miscellaneous Yards	0	0
Possession Time	26:03	33:57
1st Quarter	06:26	08:34
2nd Quarter	04:49	10:11
3rd Quarter	07:27	07:33
4th Quarter	07:21	07:39
Third-Down Conversions	8-15	7-17
Fourth-Down Conversions	1-1	2-4
Red-Zone Scores-Chances	3-3	3-3
Touchdowns	2-3	2-3
Field goals	1-3	1-3
Sacks By: Number-Yards	3-17	1-6
PAT Kicks	4-4	2-3
2Pts Conversions	0-0	0-0
Field Goals	1-1	1-1
Points off Turnover	7	0

GAME **NOTES**

- Expanded Playbook: For the second week in a row, CSU's Dallin Holker had a TD reception off a trick play. This week it was out of a field goal set, with Giles Pooler hitting him for a 24-yard score. It was Pooler's first career TD pass.
- Overcoming Halftime: In his fourth win as the program's head coach, Jay Norvell now has a pair of come-frombehind victories having trailed 17-10 at halftime. The Rams also trailed Hawaii 13-3 in 2022.
- Brayden Fowler-Nicolosi: Became the first CSU quarterback to throw for 300 yards in consecutive games since Patrick O'Brien in 2019 (New Mexico/ Fresno State).
- Dallin Holker: Had a 100-yard receiving game for the second consecutive week, the first CSUTE to do so since Trey McBride opened 2021 with three in a row.

			SCORING SUMMARY	
Qtr	Time	Team	Scoring Play	PI. TOP Score
1st	9:26	CSU	J.Noyes 32 yd FG	13-67 4:06 3-0
1st	7:09	MT	H.Willis 49 yd pass from N.Vattiato (Z.Rankin kick)	6-75 2:17 3-7
1st	5:03	CSU	D.Holker 24 yd pass from G.Pooler (J.Noyes kick)	6-57 1:59 10-7
1st	0:58	MT	Z.Rankin 31 yd FG	9-61 4:05 10-10
2nd	0:16	MT	N.Vattiato 4 yd rush (Z.Rankin kick)	5-46 0:42 10-17
3rd	8:20	CSU	T.Horton 7 yd pass from B.Fowler-Nicolosi (J.Noyes kick)	7-80 3:09 17-17
4th	11:34	CSU	T.Horton 7 yd pass from B.Fowler-Nicolosi (J.Noyes kick)	13-76 6:42 24-17
4th	11:19	CSU	M.Kamara 5 yd fumble return (J.Noyes kick)	- 0:15 31-17
4th	6:34	MT	E.Metcalf 10 yd pass from N.Vattiato (kick blocked)	10-75 4:45 31-23

STATISTICS LEADERS

Colorado State

PASSING	C-A-I	Yds	TD	LG	SACK
B. Fowler-Nicolosi	30-43-1	321	2	47	1
Giles Pooler	1-1-0	24	1	24	0
Totals	31-44-1	345	3	47	1

RUSHING	No.	Gain	Loss	Net	TD	LG	Avg.
Avery Morrow	6	20	0	20	0	6	3.3
Vann Schield	6	14	2	12	0	5	2.0
Kobe Johnson	5	7	5	2	0	5	0.4
B. Fowler-Nicolosi	2	5	6	-1	0	5	-0.5
Totals	19	46	13	33	0	6	1.7

RECEIVING	TGT	No.	Yds	YAC	TD	LG
Dallin Holker	14	11	112	79	1	24
Tory Horton	11	10	99	60	2	23
J. Ross-Simmons	11	6	84	71	0	47
Louis Brown IV	4	1	15	9	0	15
Kobe Johnson	1	1	12	17	0	12
Vann Schield	1	1	12	18	0	12
Dylan Goffney	1	1	11	5	0	11
Caleb Goodie	1	0	0	0	0	0
Totals	44	31	345	259	3	47

Middle Tennessee

PASSING	C-A-I	Y	ds	TD	LG		SACK
Nicholas Vattiato	30-41-0	2	79	2	49		3
RUSHING	No.	Gain	Loss	Net	TD	LG	Avg.
Nicholas Vattiato	15	64	17	47	1	11	3.1
Jaiden Credle	11	46	0	46	0	19	4.2
Frank Peasant	11	47	3	44	0	10	4.0
Jekail Middlebrook	4	12	2	10	0	6	2.5
DJ Riles	2	5	1	4	0	5	2.0
Totals	43	174	23	151	1	19	3.5
RECEIVING	TGT	No.	Yds	YAC	TD	LG	
Elijah Metcalf	14	11	95	67	1	27	
Holden Willis	10	9	118	70	1	49	
Justin Olson	3	3	37	9	0	17	
Frank Peasant	2	2	32	28	0	21	
Zack Dobson	3	2	0	9	0	10	
Javonte Sherman	3	1	9	4	0	9	
Jekail Middlebrook	1	1	1	6	0	1	
Kalani Norris	2	1	-3	1	0	0	
Jaiden Credle	1	0	0	0	0	0	
DJ England-Chisolm	1	0	0	0	0	0	
Kellen Stewart	1	0	-10	0	0	0	
Totals	41	30	279	194	2	49	



GAME 4



SCORE	1	2	3	4	ОТ	FINAL
Utah Tech	3	14	3	0	-	20
Colorado State	14	7	6	14	-	41

GAME DETAILS							
Date	Sept. 30, 2023						
Kick Time	5:02 p.m.						
Stadium	Canvas Stadium						
Location	Fort Collins, Colo.						
Attendance	27,932						

FORT COLLINS, Colo. — Colorado State jumped out to a quick 14-0 lead, withstood a sub-par second quarter of play, and rallied for a 20-3 second-half scoring line to outpace FCS foe Utah Tech on Ag Day.

Brayden Fowler-Nicolosi continued his stellar play, throwing for a school freshman record 462 yards including 227 to All-American candidate Tory Horton, the 7th-highest total in school history.

Linebacker Chase Wilson tallied 15 tackles, his second double-digit tackle game of his career, and defensive end Mohamed Kamara continued his run up the career charts by posting another 1.5 sacks. Kamara is now tied with Cory James for 4th-most in a career in school history with an outside chance to surpass the mark of 33.0 by the end of the season.

GAME Breakd	OWN	
	UT	CSU
FIRST DOWNS	18	25
Rushing	7	3
Passing	8	20
Penalty	3	2
NET YARDS RUSHING	164	112
Rushing Attempts	35	29
Average Per Rush	4.7	3.9
Rushing Touchdowns	0	2
Yards Gained Rushing	187	116
Yards Lost Rushing	23	4
NET YARDS PASSING	185	474
Completions-Attempts-Int	21-33-1	27-34-2
Average Per Attempt	5.6	13.9
Average Per Completion	8.8	17.6
Passing Touchdowns	2	4
TOTAL OFFENSE YARDS	349	586
Total offense plays	68	63
Average Gain Per Play	5.1	9.3
Fumbles: Number-Lost	0-0	1-1
Penalties: Number-Yards	4-45	8-80
PUNTS-YARDS	4-179	1-48
Average Yards Per Punt	44.8	48.0
Net Yards Per Punt	42.2	48
Inside 20	1	0
50+ Yards	0	0
Touchbacks	0	0
Fair catch	2	0
KICKOFF-YARDS	5-322	7-453
Average Yards Per Kickoff	64.4	64.7
Net Yards Per Kickoff	40	40
Touchbacks	3	6
Fair Catch Yards	0	23
Punt returns: Number-Yards-TD	1-0-0	2-10-0
Average Per Return	0.0	5.0
Kickoff returns: Number-Yds-TD	0-0-0	2-57-0
Average Per Return	0.0	28.5
Interceptions: Number-Yds-TD	2-0-0	1-23-0
Fumble Returns: Number-Yds-TD	0-0-0	0-0-0
Miscellaneous Yards	0	0
Possession Time	34:19	25:41
1st Quarter	09:45	05:15
2nd Quarter	09:33	05:27
3rd Quarter	08:58	06:02
4th Quarter	06:03	08:57
Third-Down Conversions	7-16	3-8
Fourth-Down Conversions	1-3	0-1
Red-Zone Scores-Chances	2-3	3-6
Touchdowns	1-3	3-6
Field goals	1-3	0-6
Sacks By: Number-Yards	0-0	3-13
PAT Kicks	2-2	5-6
2Pts Conversions	0-0	0-0
Field Goals	2-2	<u>0-0</u> 7
Points off Turnover	10	

GAME **NOTES**

- Can't stop mother nature: The first half had two separate weather delays totaling more than an hour and a half, slowing the game down to a halt before halftime.
- Ground Raid: RB Vann Schield and QB Brayden Fowler-Nicolosi both recorded their first career rushing touchdowns against the Trailblazers. They were the Rams' first rushing touchdowns since Nov. 5, 2022 against San Jose State (Avery Morrow).

	SCORING SUMMARY							
Qtr	Time	Team	Scoring Play	PI.	TOP	Score		
1st	10:45	CSU	T.Horton 21 yd pass from B.Fowler-Nicolosi (A.Wolff kick)	8-85	4:07	0-7		
1st	6:15	CSU	T.Horton 76 yd pass from B.Fowler-Nicolosi (A.Wolff kick)	1-76	0:12	0-14		
1st	0:06	UT	C.Brooksby 24 yd FG	9-52	4:30	3-14		
2nd	14:42	UT	B.Sparks 33 yd pass from K.Tracy (C.Brooksby kick)	1-33	0:06	10-14		
2nd	12:15	CSU	B.Fowler-Nicolosi 4 yd rush (A.Wolff kick)	6-75	2:27	10-21		
2nd	4:44	UT	B.Sparks 8 yd pass from K.Tracy (C.Brooksby kick)	13-75	7:31	17-21		
3rd	7:28	UT	C.Brooksby 52 yd FG	7-44	4:00	20-21		
3rd	0:58	CSU	V.Schield 2 yd rush (A.Wolff kick missed)	7-40	2:15	20-27		
4th	11:18	CSU	D.Holker 42 yd pass from B.Fowler-Nicolosi (A.Wolff kick)	6-90	2:34	20-34		
4th	6:59	CSU	T.Horton 6 yd pass from B.Fowler-Nicolosi (A.Wolff kick)	5-31	2:02	20-41		

STATISTICS LEADERS

Colorado State

PASSING	C-A-I	Yds	TD	LG	SACK
B. Fowler-Nicolosi	26-32-2	462	4	76	0
Jackson Brousseau	1-2-0	12	0	12	0
Totals	27-34-2	474	4	76	0

RUSHING	No.	Gain	Loss	Net	TD	LG	Avg.
Vann Schield	16	55	1	54	1	11	3.4
Damian Henderson	II 7	34	3	31	0	11	4.4
B. Fowler-Nicolosi	6	27	0	27	1	9	4.5
Totals	29	116	4	112	2	11	3.9
DECENTALC	TCT	NI -	V-I -	VAC	TD		

RECEIVING	TGT	No.	Yds	YAC	TD	LG	
Tory Horton	12	10	227	136	3	76	
Dallin Holker	5	4	94	69	1	42	
Dylan Goffney	5	4	73	30	0	41	
J. Ross-Simmons	6	4	48	24	0	34	
Vann Schield	2	2	13	15	0	9	
Dawson Menegatti	2	1	12	2	0	12	
Jamari Person	1	1	8	3	0	8	
Caleb Goodie	1	1	-1	2	0	0	
Totals	34	27	474	281	4	76	

Utah Tech

 								
PASSING	C-A-I	C-A-I Yds		A-I Yds TD		TD	LC	SACK
Kobe Tracy	21-33-1	18	85	2	33	3	3	
RUSHING	No.	Gain	Loss	Net	TD	LG	Avg.	
Ronnie Walker Jr.	20	93	10	83	0	26	4.2	
Chris Street	10	78	0	78	0	28	7.8	
Nygel Osborne	1	4	0	4	0	4	4.0	
Kobe Tracy	4	12	13	-1	0	12	-0.2	
Totals	35	187	23	164	0	28	4.7	
RECEIVING	TGT	No.	Yds	YAC	TD	LG		
Rickie Johnson	11	8	69	25	0	22		
Beau Sparks	10	7	67	3	2	33		
Jaivian Lofton	5	1	15	1	0	15		
Nygel Osborne	1	1	12	17	0	12		
Ronnie Walker Jr.	2	1	6	12	0	6		
Damani Wilks	1	1	6	0	0	6		
Michael Moten	1	1	5	0	0	5		
Daniel Thomason	1	1	5	0	0	5		
Keith Davis	1	0	0	0	0	0		
Totals	33	21	185	58	2	33		



SACK

Game RECAPS

GAME 5



SCORE	1	2	3	4	от	FINAL
Colorado State	17	0	0	7	-	24
Utah State	3	14	14	13	-	44

GAME DETAILSDateOct. 7, 2023Kick Time6:05 p.m.StadiumMaverik StadiumLocationLogan, Utah

22,864

Attendance

LOGAN, Utah — Colorado State raced out to a 17-0 in the game's first five minutes, headlined by a Tory Horton 79-yard punt return touchdown, but the host Aggies outscored the Rams 44-7 the rest of the way to get their fifth-straight win in the series.

After posting three consecutive 300+ yard passing performances to open his career as the starter, quarterback Brayden Fowler-Nicolosi was unable to find much rhythm on the evening. His three interceptions were part of Colorado State's five-turnover performance.

Mohamed Kamara continued his run up the record books with his first three-sack game, moving him into third place on his own and within striking distance of the career record. Kamara along with Horton both left the game early due to injuries.

GAME BREAKDOWN					
	CSU	USU			
FIRST DOWNS	20	28			
Rushing	8	14			
Passing	10	13			
Penalty	2	1			
NET YARDS RUSHING	95	252			
Rushing Attempts	26	55			
Average Per Rush	3.7	4.6			
Rushing Touchdowns	2	2			
Yards Gained Rushing	109	292			
Yards Lost Rushing	14	40			
NET YARDS PASSING	225	387			
Completions-Attempts-Int	26-57-3	19-29-2			
Average Per Attempt	3.9	13.3			
Average Per Completion	8.7	20.4			
Passing Touchdowns	0	4			
TOTAL OFFENSE YARDS	320	639			
Total offense plays	83	84			
Average Gain Per Play	3.9	7.6			
Fumbles: Number-Lost	3-2	2-2			
Penalties: Number-Yards	8-55	7-70			
PUNTS-YARDS	7-308	5-217			
Average Yards Per Punt	44.0	43.4			
Net Yards Per Punt	42.9	22.2			
Inside 20	2	2			
50+ Yards	2	1			
Touchbacks	0	1			
Fair catch	2	0			
KICKOFF-YARDS	4-260	8-488			
Average Yards Per Kickoff	65.0	61.0			
Net Yards Per Kickoff	40	45.2			
Touchbacks	4	2			
Fair Catch Yards	0	25			
Punt returns: Number-Yards-TD	2-86-1	3-8-0			
Average Per Return	43.0	2.7			
Kickoff returns: Number-Yds-TD	4-61-0	1-4-0			
Average Per Return	15.2	4.0			
Interceptions: Number-Yds-TD	2-25-0	3-0-0			
Fumble Returns: Number-Yds-TD	0-0-0	0-0-0			
Miscellaneous Yards	0	0			
Possession Time	27:10	32:50			
1st Quarter	05:56	09:04			
2nd Quarter	07:33	07:27			
3rd Quarter	08:20	06:40			
4th Quarter	05:21	09:39			
Third-Down Conversions	6-19	8-17			
Fourth-Down Conversions	1-2	0-0			
Red-Zone Scores-Chances	2-3	3-3			
Touchdowns	1-3	2-3			
Field goals	1-3	1-3			
Sacks By: Number-Yards	6-38	1-3			
PAT Kicks	3-3	5-6			
2Pts Conversions	0-0	0-0			
Field Goals	1-1	1-2			
Points off Turnover	10	7			

GAME **NOTES**

- Friendly Faces: Dallin Holker and Jackson Brousseau, both from Lehi, Utah, had a strong contingent of supporters. Holker had around 100 friends and family in the stands himself.
- Bedazzling: Tory Horton was sporting sparkly green cleats for the game, and he dazzled early with a 79-yard punt return for a TD in the first quarter. It was the 10th longest punt return for a score in school history, and it was the second of his CSU career.

			SCORING SUMMARY			
Qtr	Time	Team	Scoring Play	PI.	TOP	Score
1st	11:27	CSU	J.Noyes 30 yd FG	7-28	2:04	3-0
1st	10:36	CSU	T.Horton 79 yd punt return (J.Noyes kick)	-	0:51	10-0
1st	9:34	CSU	V.Schield 22 yd rush (J.Noyes kick)	2-33	0:32	17-0
1st	0:20	USU	E.Nimrod 43 yd FG	6-12	1:56	17-3
2nd	6:10	USU	D.Booth 22 yd rush (E.Nimrod kick)	8-89	2:39	17-10
2nd	3:50	USU	J.Royals 24 yd pass from #5 C.Legas (E.Nimrod kick)	5-54	1:22	17-17
3rd	13:49	USU	T.Vaughn 76 yd pass from #5 C.Legas (E.Nimrod kick)	3-75	1:11	17-24
3rd	11:53	USU	J.Royals 51 yd pass from #5 C.Legas (E.Nimrod kick)	3-56	0:55	17-31
4th	11:38	USU	M.Davis 19 yd pass from #5 C.Legas (E.Nimrod kick missed)	3-48	1:00	17-37
4th	8:55	CSU	K.Johnson 10 yd rush (J.Noyes kick)	9-84	2:37	24-37
4th	4:58	USU	D.Booth 48 yd rush (E.Nimrod kick)	7-91	3:52	24-44

STATISTICS **LEADERS**

Yds

TD

LG

C-A-I

Co	lorad	lo State

PASSING

B. Fowler-Nicolosi	26-57-3	22	25	0	23		1	
RUSHING	No.	Gain	Loss	Net	TD	LG	Avg.	
Kobe Johnson	17	62	6	56	1	10	3.3	
Vann Schield	5	29	0	29	1	22	5.8	
KJ Edwards	2	18	0	18	0	12	9.0	
B. Fowler-Nicolosi	1	0	3	-3	0	0	-3.0	
TEAM	1	0	5	-5	0	0	-5.0	
Totals:	26	109	14	95	2	22	3.7	

RECEIVING	TGT	No.	Yds	YAC	TD	LG	
Louis Brown IV	12	6	54	8	0	23	
Dallin Holker	11	6	50	8	0	18	
Tory Horton	5	3	20	19	0	11	
Dylan Goffney	10	2	23	28	0	18	
J. Ross-Simmons	5	2	22	7	0	13	
Kobe Johnson	2	2	17	8	0	13	
Vince Brown II	2	2	14	4	0	9	
Vann Schield	2	2	9	11	0	6	
Dane Olson	4	1	16	2	0	16	
Dawson Menegatti	1	0	0	0	0	0	
Peter Montini	1	0	0	0	0	0	
Totals:	55	26	225	95	0	23	

Utah State

PASSING	C-A-I	Yds		TD	LG		SACK
Cooper Legas	19-29-2	38	87	4	76	5	6
RUSHING	No.	Gain	Loss	Net	TD	LG	Avg.
Davon Booth	14	141	0	141	2	48	10.1
Robert Briggs	19	82	2	80	0	25	4.2
Rahsul Faison	9	51	0	51	0	15	5.7
Cooper Legas	13	18	38	-20	0	5	-1.5
Totals:	55	292	40	252	2	48	4.6
RECEIVING	TGT	No.	Yds	YAC	TD	LG	
Terrell Vaughn	10	8	143	71	1	76	
Jalen Royals	8	6	140	64	2	51	
Micah Davis	7	5	104	40	1	37	
Colby Bowman	3	0	0	0	0	0	
Davon Booth	1	0	0	0	0	0	
Totals:	29	19	387	175	4	76	



GAME 6



SCORE	1	2	3	4	ОТ	FINAL
Boise State	7	10	0	13	-	30
Colorado State	0	0	10	21	-	31

G/IIIL D	LIMILS
Date	Oct. 14, 2023
Kick Time	8:00 p.m.
Stadium	Canvas Stadium
Location	Fort Collins, Colo.
Attendance	34,901

GAME **DETAILS**

FORT COLLINS, Colo. — Pandemonium. That's the only way to describe it.

After appearing lifeless for the first three quarters, Colorado State exploded for 31 second-half points including 21 in the games final four minutes to get their first victory over Boise State in program history.

On the Rams final drive, they covered 88 yards in 33 seconds to setup a final desparation heavy into the endzone. Tory Horton, Louis Brown IV, and Dallin Holker, aligned to the quarterback's right, raced down to the southwest endzone of a nearly empty Canvas Stadium, and just like they planned it, the ball was tipped and fell right to the trailing Holker.

A 15-yard celebration penalty forced the Rams to kick the extra point from the 35, but no problem for Jordan Noyes who ripped it through the uprights for the 31-30 victory.

GAME Break i	OOWN	
	BSU	CSU
FIRST DOWNS	23	21
Rushing	13	2
Passing	7	18
Penalty NET YARDS RUSHING	3 244	1 42
Rushing Attempts	42	21
Average Per Rush	5.8	2.0
Rushing Touchdowns	3	1
Yards Gained Rushing	248	62
Yards Lost Rushing	4	20
NET YARDS PASSING	138	359
Completions-Attempts-Int	15-24-2	32-54-1
Average Per Attempt	5.8	6.6
Average Per Completion	9.2	11.2
Passing Touchdowns	0	3
TOTAL OFFENSE YARDS	382	401
Total offense plays	66	75
Average Gain Per Play	5.8	5.3
Fumbles: Number-Lost	1-1	0-0
Penalties: Number-Yards	9-73	10-84
PUNTS-YARDS	3-125	6-257
Average Yards Per Punt	41.7	42.8
Net Yards Per Punt	35	43.2
Inside 20	1	3
50+ Yards	0	1
Touchbacks	1	0
Fair catch	0	2
KICKOFF-YARDS	7-450	3-180
Average Yards Per Kickoff	64.3	60.0
Net Yards Per Kickoff	39.7	36.3
Touchbacks	6	2
Fair Catch Yards	0	0
Punt returns: Number-Yards-TD	12-0	0-0-0
Average Per Return	-2.0	0.0
Kickoff returns: Number-Yds-TD	1-21-0	1-22-0
Average Per Return	21.0	22.0
Interceptions: Number-Yds-TD	1-20-0	2-3-0
Fumble Returns: Number-Yds-TD	0-0-0	0-0-0
Miscellaneous Yards	44	0
Possession Time	34:23	25:36
1st Quarter	08:43	06:17
2nd Quarter 3rd Ouarter	09:03 09:26	05:57
		05:34
4th Quarter Third-Down Conversions	<u>07:11</u> 4-11	07:48 7-17
Fourth-Down Conversions	0-0	0-1
Red-Zone Scores-Chances	4-4	3-3
Touchdowns	3-4	3-3 3-3
Field goals	1-4	0-3
Sacks By: Number-Yards	2-18	0-0
PAT Kicks	3-3	4-4
2Pts Conversions	0-0	0-0
Field Goals	3-3	1-2
Points off Turnover	7	0
	· · · · · · · · · · · · · · · · · · ·	-

GAME NOTES

- Flag Bearer: Jack Howell carried the 1925 Homecoming flag out of the tunnel leading up to the game.
- **Defensive Duty:** The Rams forced three turnovers in the first half, tied for their most in a half this season (10/7/2023 at Utah State).
- Comeback Kings: CSU scored three fourth-quarter touchdowns, including a 33-yard Hail Mary from Brayden Fowler-Nicolosi to Dallin Holker to set up the game-winning extra point. The 20-point comeback was the 2nd-largest in school history, behind a 27-point comeback against Air Force in 1996.
- Halftime Deficit: Down 17-0, the Rams had their biggest halftime rally in program history since at least 1965.
- Attendance: 34,901; fifth largest crowd in Canvas Stadium history.

SCORING SUMMARY							
Time	Team	Scoring Play	PI.	TOP	Score		
9:03	BS	A.Jeanty 3 yd rush (J.Dalmas kick)	8-68	3:56	7-0		
11:03	BS	A.Jeanty 3 yd rush (J.Dalmas kick)	10-87	5:26	14-0		
2:45	BS	J.Dalmas 49 yd FG	7-28	3:00	17-0		
9:58	CSU	V.Schield 5 yd rush (J.Noyes kick)	10-56	3:18	17-7		
4:07	CSU	J.Noyes 48 yd FG	7-49	2:16	17-10		
14:56	BS	J.Dalmas 43 yd FG	9-54	4:07	20-10		
7:06	BS	J.Dalmas 29 yd FG	9-32	4:56	23-10		
6:12	BS	A.Jeanty 7 yd rush (J.Dalmas kick)	2-8	0:47	30-10		
4:01	CSU	L.Brown IV 12 yd pass from B.Fowler-Nicolosi (J.Noyes kick)	6-75	2:11	30-17		
1:53	CSU	D.Goffney 2 yd pass from B.Fowler-Nicolosi (J.Noyes kick)	9-38	2:04	30-24		
0:00	CSU	D.Holker 33 yd pass from B.Fowler-Nicolosi (J.Noyes kick)	5-88	0:33	30-31		
	9:03 11:03 2:45 9:58 4:07 14:56 7:06 6:12 4:01 1:53	9:03 BS 11:03 BS 2:45 BS 9:58 CSU 4:07 CSU 14:56 BS 7:06 BS 6:12 BS 4:01 CSU 1:53 CSU	Time Team Scoring Play 9:03 BS A.Jeanty 3 yd rush (J.Dalmas kick) 1:1:03 BS A.Jeanty 3 yd rush (J.Dalmas kick) 2:45 BS J.Dalmas 49 yd FG 9:58 CSU V.Schield 5 yd rush (J.Noyes kick) 4:07 CSU J.Noyes 48 yd FG 14:56 BS J.Dalmas 43 yd FG 7:06 BS J.Dalmas 29 yd FG 6:12 BS A.Jeanty 7 yd rush (J.Dalmas kick) 4:01 CSU L.Brown IV 12 yd pass from B.Fowler-Nicolosi (J.Noyes kick) 1:53 CSU D.Goffney 2 yd pass from B.Fowler-Nicolosi (J.Noyes kick)	Flam Scoring Play Pl. 9:03 BS A.Jeantry 3 yd rush (J.Dalmas kick) 8-68 11:03 BS A.Jeantry 3 yd rush (J.Dalmas kick) 10-87 2:44 BS J.Dalmas 49 yd FG 7-28 9:58 CSU V.Schield 5 yd rush (J.Noyes kick) 10-56 4:07 CSU J.Noyes 48 yd FG 7-49 14:56 BS J.Dalmas 43 yd FG 9-54 6:12 BS J.Dalmas 29 yd FG 9-54 6:12 BS A.Jeantry 7 yd rush (J.Dalmas kick) 2-8 4:01 CSU L.Brown IV 12 yd pass from B.Fowler-Nicolosi (J.Noyes kick) 6-75 1:53 CSU D.Goffiney 2 yd pass from B.Fowler-Nicolosi (J.Noyes kick) 9-38	File Team Scoring Play Pl. 1D 9:03 BS A.Jeanty 3 yd rush (J.Dalmas kick) 10-87 5.26 1:103 BS A.Jeanty 3 yd rush (J.Dalmas kick) 10-87 5.26 2:44 BS J.Dalmas 49 yd FG 7-28 3:04 9:58 CSU V.Schield 5 yd rush (J.Noyes kick) 10-56 3:18 4:07 TSU J.Noyes 48 yd FG 7-49 2:04 14:56 BS J.Dalmas 43 yd FG 9-54 4:07 6:12 BS J.Dalmas 29 yd FG 9-54 4:07 6:12 BS A.Jeanty 7 yd rush (J.Dalmas kick) 28 0:47 4:01 CSU LBrown IV 12 yd pass from B.Fowler-Nicolosi (J.Noyes kick) 6-75 2:11 1:53 CSU J.Goffiney 2 yd pass from B.Fowler-Nicolosi (J.Noyes kick) 9-38 2:04		

STATISTICS LEADERS

	_					-		
1	•	v	2	М	\mathbf{a}	•	ta	te

PASSING	C-A-I	Y	ds	TD	LG		SACK	
B. Fowler-Nicolosi	32-54-1	3.	359		359 3 44		1	2
RUSHING	No.	Gain	Loss	Net	TD	LG	Avg.	
Vann Schield	15	53	2	51	1	11	3.4	
Peter Montini	2	2	0	2	0	2	1.0	
B. Fowler-Nicolosi	4	7	18	-11	0	6	-2.8	
Totals:	21	62	20	42	1	11	2.0	
RECEIVING	TGT	No.	Yds	YAC	TD	LG		
RECEIVING Tory Horton	TGT 21	No.	Yds 130	YAC 48	TD	LG 44		
Tory Horton	21	10	130	48	0	44		
Tory Horton Dallin Holker	21 13	10 7	130 85	48 27	0	44 33		
Tory Horton Dallin Holker Dylan Goffney	21 13 10	10 7 7	130 85 85	48 27 42	0 1 1	44 33 40		
Tory Horton Dallin Holker Dylan Goffney Louis Brown IV	21 13 10 6	10 7 7 4	130 85 85 33	48 27 42 13	0 1 1	44 33 40 12		

Boise State

PASSING	C-A-I	Y	ds	TD	LC	3	SACK		
Maddux Madsen	10-16-1	1	110		110		23	3	0
Taylen Green	5-8-1	2	28		28		11		0
Totals:	15-24-2	13	38	0	23		0		
BUGUING		٠.							
RUSHING	No.	Gain	Loss	Net	TD	LG	Avg.		
Ashton Jeanty	31	216	4	212	3	27	6.8		
Tyler Crowe	7	22	0	22	0	8	3.1		
Taylen Green	2	9	0	9	0	8	4.5		
Maddux Madsen	2	1	0	1	0	1	0.5		
Totals:	42	248	4	244	3	27	5.8		
RECEIVING	TGT	No.	Yds	YAC	TD	LG			
Ashton Jeanty	6	5	42	52	0	11			
Eric McAlister	5	2	32	13	0	22			
Billy Bowens	3	2	29	12	0	23			
Stefan Cobbs	5	2	22	9	0	19			
Riley Smith	1	1	8	0	0	8			
Tyler Crowe	1	1	4	3	0	4			
Matt Lauter	1	1	1	1	0	1			
Jambres Dubar	1	1	0	5	0	0			
Cole Wright	1	0	0	0	0	0			
Totals:	24	15	138	95	0	23			



GAME 7



SCORE	1	2	3	4	ОТ	FINAL
Colorado State	0	13	0	10	-	23
UNLV	0	3	13	9	-	25

GAME DETAILS

Date	Oct. 21, 2023
Kick Time	4:05 p.m. PT
Stadium	Allegiant Stadium
Location	Las Vegas, Nev.
Attendance	22,585

LAS VEGAS — A week after feeling the exhiliration of victory in walk-off fashion, the Rams felt the sting of defeat in the same way as UNLV's Jose Pizano hit a 28-yard field goal as time expired to give UNLV the victory.

It was Pizano's sixth field goal of the day as the Rebels scored points on each of their six second-half drives.

The league's top rushing attack was held largely in check as the Rams put together one of their better defensive performances against the rush, but quarterback Jayden Maiava threw for 353 yards on 27-of-36 passing to continue to give Pizano room to operate.

For the Rams, the first and third quarters were largely stagnant offensively. Running backs Avery Morrow and Vann Schield got tough yards to keep drives alive.

GAME Breakd	OWN	
	CSU	UNLV
FIRST DOWNS	19	25
Rushing	6	11
Passing	11	14
Penalty	2	0
NET YARDS RUSHING	137	138
Rushing Attempts	31	46
Average Per Rush	4.4	3.0
Rushing Touchdowns	1	1
Yards Gained Rushing	148	161
Yards Lost Rushing	11	23
NET YARDS PASSING	235	353
Completions-Attempts-Int	21-33-1	27-36-0
Average Per Attempt	7.1	9.8
Average Per Completion	11.2	13.1
Passing Touchdowns	1	0
TOTAL OFFENSE YARDS	372	491
Total offense plays	64	82
Average Gain Per Play	5.8	6.0
Fumbles: Number-Lost	0-0	2-1
Penalties: Number-Yards	4-20	6-55
PUNTS-YARDS	5-188	3-159
Average Yards Per Punt	37.6	53.0
Net Yards Per Punt	29.6	41
Inside 20	2	0
50+ Yards	0	3
Touchbacks	0	1
Touchbacks Fair catch	0	1 0
Touchbacks Fair catch KICKOFF-YARDS	0 2 6-361	1 0 7-441
Touchbacks Fair catch KICKOFF-YARDS Average Yards Per Kickoff	0 2 6-361 60.2	1 0 7-441 63.0
Touchbacks Fair catch KICKOFF-YARDS Average Yards Per Kickoff Net Yards Per Kickoff	0 2 6-361 60.2 35.2	1 0 7-441 63.0 41.6
Touchbacks Fair catch KICKOFF-YARDS Average Yards Per Kickoff Net Yards Per Kickoff Touchbacks	0 2 6-361 60.2 35.2	1 0 7-441 63.0 41.6
Touchbacks Fair catch KICKOFF-YARDS Average Yards Per Kickoff Net Yards Per Kickoff Touchbacks Fair Catch Yards	0 2 6-361 60.2 35.2 0	1 0 7-441 63.0 41.6 1
Touchbacks Fair catch KICKOFF-YARDS Average Yards Per Kickoff Net Yards Per Kickoff Touchbacks Fair Catch Yards Punt returns: Number-Yards-TD	0 2 6-361 60.2 35.2 0 0 2-16-0	1 0 7-441 63.0 41.6 1 20 2-40-0
Touchbacks Fair catch KICKOFF-YARDS Average Yards Per Kickoff Net Yards Per Kickoff Touchbacks Fair Catch Yards Punt returns: Number-Yards-TD Average Per Return	0 2 6-361 60.2 35.2 0 0 2-16-0	1 0 7-441 63.0 41.6 1 20 2-40-0 20.0
Touchbacks Fair catch KICKOFF-YARDS Average Yards Per Kickoff Net Yards Per Kickoff Touchbacks Fair Catch Yards Punt returns: Number-Yards-TD Average Per Return Kickoff returns: Number-Yds-TD	0 2 6-361 60.2 35.2 0 0 2-16-0 8.0 5-105-0	1 0 7-441 63.0 41.6 1 20 2-40-0 20.0 6-150-0
Touchbacks Fair catch KICKOFF-YARDS Average Yards Per Kickoff Net Yards Per Kickoff Touchbacks Fair Catch Yards Punt returns: Number-Yards-TD Average Per Return Kickoff returns: Number-Yds-TD Average Per Return	0 2 6-361 60.2 35.2 0 0 2-16-0 8.0 5-105-0 21.0	1 0 7-441 63.0 41.6 1 20 2-40-0 20.0 6-150-0 25.0
Touchbacks Fair catch KICKOFF-YARDS Average Yards Per Kickoff Net Yards Per Kickoff Touchbacks Fair Catch Yards Punt returns: Number-Yards-TD Average Per Return Kickoff returns: Number-Yds-TD Average Per Return Interceptions: Number-Yds-TD	0 2 6-361 60.2 35.2 0 0 2-16-0 8.0 5-105-0 21.0 0-0-0	1 0 7-441 63.0 41.6 1 20 2-40-0 20.0 6-150-0 25.0 1-0-0
Touchbacks Fair catch KICKOFF-YARDS Average Yards Per Kickoff Net Yards Per Kickoff Touchbacks Fair Catch Yards Punt returns: Number-Yards-TD Average Per Return Kickoff returns: Number-Yds-TD Average Per Return Interceptions: Number-Yds-TD Fumble Returns: Number-Yds-TD	0 2 6-361 60.2 35.2 0 0 2-16-0 8.0 5-105-0 21.0 0-0-0	1 0 7-441 63.0 41.6 1 20 2-40-0 20.0 6-150-0 25.0 1-0-0 0-0-0
Touchbacks Fair catch KICKOFF-YARDS Average Yards Per Kickoff Net Yards Per Kickoff Touchbacks Fair Catch Yards Punt returns: Number-Yards-TD Average Per Return Kickoff returns: Number-Yds-TD Average Per Return Interceptions: Number-Yds-TD Fumble Returns: Number-Yds-TD Miscellaneous Yards	0 2 6-361 60.2 35.2 0 0 2-16-0 8.0 5-105-0 21.0 0-0-0 0-0-0	1 0 7-441 63.0 41.6 1 20 2-40-0 20.0 6-150-0 25.0 1-0-0 0-0-0
Touchbacks Fair catch KICKOFF-YARDS Average Yards Per Kickoff Net Yards Per Kickoff Touchbacks Fair Catch Yards Punt returns: Number-Yards-TD Average Per Return Kickoff returns: Number-Yds-TD Average Per Return Interceptions: Number-Yds-TD Fumble Returns: Number-Yds-TD Miscellaneous Yards Possession Time	0 2 6-361 60.2 35.2 0 0 2-16-0 8.0 5-105-0 21.0 0-0-0 0-0-0	1 0 7-441 63.0 41.6 1 20 2-40-0 20.0 6-150-0 25.0 1-0-0 0 33:55
Touchbacks Fair catch KICKOFF-YARDS Average Yards Per Kickoff Net Yards Per Kickoff Touchbacks Fair Catch Yards Punt returns: Number-Yards-TD Average Per Return Kickoff returns: Number-Yds-TD Average Per Return Interceptions: Number-Yds-TD Fumble Returns: Number-Yds-TD Miscellaneous Yards Possession Time 1st Quarter	0 2 6-361 60.2 35.2 0 0 2-16-0 8.0 5-105-0 21.0 0-0-0 0-0-0 0 0-0-0 0 05:09	1 0 7-441 63.0 41.6 1 20 2-40-0 20.0 6-150-0 25.0 1-0-0 0-0-0 0 33:55 09:51
Touchbacks Fair catch KICKOFF-YARDS Average Yards Per Kickoff Net Yards Per Kickoff Touchbacks Fair Catch Yards Punt returns: Number-Yards-TD Average Per Return Kickoff returns: Number-Yds-TD Average Per Return Interceptions: Number-Yds-TD Fumble Returns: Number-Yds-TD Miscellaneous Yards Possession Time 1st Quarter 2nd Quarter	0 2 6-361 60.2 35.2 0 0 2-16-0 8.0 5-105-0 21.0 0-0-0 0-0-0 0-0-0 0 5:05 05:09	1 0 7-441 63.0 41.6 1 20 2-40-0 20.0 6-150-0 25.0 1-0-0 0-0-0 0 33:55 09:51 04:12
Touchbacks Fair catch KICKOFF-YARDS Average Yards Per Kickoff Net Yards Per Kickoff Touchbacks Fair Catch Yards Punt returns: Number-Yards-TD Average Per Return Kickoff returns: Number-Yds-TD Average Per Return Interceptions: Number-Yds-TD Fumble Returns: Number-Yds-TD Miscellaneous Yards Possession Time 1st Quarter 2nd Quarter 3rd Quarter	0 2 6-361 60.2 35.2 0 0 2-16-0 8.0 5-105-0 21.0 0-0-0 0-0-0 0-0-0 05:09 10:48 05:38	1 0 7-441 63.0 41.6 1 20 2-40-0 20.0 6-150-0 25.0 1-0-0 0 0 33:55 09:51 04:12
Touchbacks Fair catch KICKOFF-YARDS Average Yards Per Kickoff Net Yards Per Kickoff Touchbacks Fair Catch Yards Punt returns: Number-Yards-TD Average Per Return Kickoff returns: Number-Yds-TD Average Per Return Interceptions: Number-Yds-TD Fumble Returns: Number-Yds-TD Fumble	0 2 6-361 60.2 35.2 0 0 2-16-0 8.0 5-105-0 21.0 0-0-0 0-0-0 0 0-0-0 0 05:09 10:48 05:38 04:30	1 0 7-441 63.0 41.6 1 20 2-40-0 20.0 6-150-0 25.0 1-0-0 0-0-0 0 33:55 09:51 04:12 09:22 10:30
Touchbacks Fair catch KICKOFF-YARDS Average Yards Per Kickoff Net Yards Per Kickoff Touchbacks Fair Catch Yards Punt returns: Number-Yards-TD Average Per Return Kickoff returns: Number-Yds-TD Average Per Return Interceptions: Number-Yds-TD Fumble Returns: Number-Yds-TD Fumble Returns: Number-Yds-TD Miscellaneous Yards Possession Time 1st Quarter 2nd Quarter 3rd Quarter 4th Quarter Third-Down Conversions	0 2 6-361 60.2 35.2 0 0 2-16-0 8.0 5-105-0 21.0 0-0-0 0-0-0 0-0-0 05:09 10:48 05:38 04:30 7-16	1 0 7-441 63.0 41.6 1 20 2-40-0 20.0 6-150-0 25.0 1-0-0 0-0-0 0 33:55 09:51 04:12 09:22 10:30 9-19
Touchbacks Fair catch KICKOFF-YARDS Average Yards Per Kickoff Net Yards Per Kickoff Touchbacks Fair Catch Yards Punt returns: Number-Yards-TD Average Per Return Kickoff returns: Number-Yds-TD Average Per Return Interceptions: Number-Yds-TD Fumble Returns: Number-Yds-TD Fumble Returns: Number-Yds-TD Miscellaneous Yards Possession Time 1st Quarter 2nd Quarter 3rd Quarter 4th Quarter Third-Down Conversions Fourth-Down Conversions	0 2 6-361 60.2 35.2 0 0 2-16-0 8.0 5-105-0 21.0 0-0-0 0-0-0 0-0-0 05:09 10:48 05:38 04:30 7-16 1-1	1 0 7-441 63.0 41.6 1 20 2-40-0 20.0 6-150-0 25.0 1-0-0 0-0-0 0 9:51 04:12 09:22 10:30 9-19 1-1
Touchbacks Fair catch KICKOFF-YARDS Average Yards Per Kickoff Net Yards Per Kickoff Touchbacks Fair Catch Yards Punt returns: Number-Yards-TD Average Per Return Kickoff returns: Number-Yds-TD Average Per Return Interceptions: Number-Yds-TD Fumble Returns: Number-Yds-TD Fumble	0 2 6-361 60.2 35.2 0 0 2-16-0 8.0 5-105-0 21.0 0-0-0 0 0-0-0 0 26:05 05:09 10:48 05:38 04:30 7-16 1-1	1 0 7-441 63.0 41.6 1 20 2-40-0 20.0 6-150-0 25.0 1-0-0 0 33:55 09:51 04:12 09:22 10:30 9-19 1-1
Touchbacks Fair catch KICKOFF-YARDS Average Yards Per Kickoff Net Yards Per Kickoff Touchbacks Fair Catch Yards Punt returns: Number-Yards-TD Average Per Return Kickoff returns: Number-Yds-TD Average Per Return Interceptions: Number-Yds-TD Fumble Returns: Number-Yds-TD Fumble Returns: Number-Yds-TD Miscellaneous Yards Possession Time 1st Quarter 2nd Quarter 3rd Quarter 4th Quarter Third-Down Conversions Fourth-Down Conversions Fourth-Down Scores-Chances Touchdowns	0 2 6-361 60.2 35.2 0 0 2-16-0 8.0 5-105-0 21.0 0-0-0 0-0-0 0-0-0 0 26:05 05:09 10:48 05:38 04:30 7-16 1-1 4-4	1 0 7-441 63.0 41.6 1 20 2-40-0 20.0 6-150-0 25.0 1-0-0 0-0-0 0 33:55 09:51 04:12 09:22 10:30 9-19 1-1 4-4
Touchbacks Fair catch KICKOFF-YARDS Average Yards Per Kickoff Net Yards Per Kickoff Touchbacks Fair Catch Yards Punt returns: Number-Yards-TD Average Per Return Kickoff returns: Number-Yds-TD Average Per Return Interceptions: Number-Yds-TD Fumble Returns: Number-Yds-TD Fumble Returns: Number-Yds-TD Miscellaneous Yards Possession Time 1st Quarter 2nd Quarter 3rd Quarter 4th Quarter Third-Down Conversions Fourth-Down Conversions Red-Zone Scores-Chances Touchdowns Field goals	0 2 6-361 60.2 35.2 0 0 2-16-0 8.0 5-105-0 21.0 0-0-0 0-0-0 0-0-0 05:09 10:48 05:38 04:30 7-16 1-1 4-4 2-4	1 0 7-441 63.0 41.6 1 20 2-40-0 20.0 6-150-0 25.0 1-0-0 0-0-0 0 33:55 09:51 04:12 09:22 10:30 9-19 1-1 4-4 1-4
Touchbacks Fair catch KICKOFF-YARDS Average Yards Per Kickoff Net Yards Per Kickoff Touchbacks Fair Catch Yards Punt returns: Number-Yards-TD Average Per Return Kickoff returns: Number-Yds-TD Average Per Return Interceptions: Number-Yds-TD Fumble Returns: Number-Yds-TD Fumbl	0 2 6-361 60.2 35.2 0 0 2-16-0 8.0 5-105-0 21.0 0-0-0 0-0-0 0 26:05 05:38 04:30 7-16 1-1 4-4 2-4 2-4 2-11	1 0 7-441 63.0 41.6 1 20 2-40-0 20.0 6-150-0 25.0 1-0-0 0 33:55 09:51 04:12 09:22 10:30 9-19 1-1 4-4 1-4 3-4 1-8
Touchbacks Fair catch KICKOFF-YARDS Average Yards Per Kickoff Net Yards Per Kickoff Touchbacks Fair Catch Yards Punt returns: Number-Yards-TD Average Per Return Kickoff returns: Number-Yds-TD Average Per Return Interceptions: Number-Yds-TD Fumble Returns: Number-Yards Fumble Returns: Nu	0 2 6-361 60.2 35.2 0 0 2-16-0 8.0 5-105-0 21.0 0-0-0 0-0-0 0-0-0 05:09 10:48 05:38 04:30 7-16 1-1 4-4 2-4 2-4 2-1 2-1	1 0 7-441 63.0 41.6 1 20 2-40-0 20.0 6-150-0 25.0 1-0-0 0-0-0 0 33:55 09:51 04:12 09:22 10:30 9-19 1-1 4-4 1-4 3-4 1-8 1-1
Touchbacks Fair catch KICKOFF-YARDS Average Yards Per Kickoff Net Yards Per Kickoff Touchbacks Fair Catch Yards Punt returns: Number-Yards-TD Average Per Return Kickoff returns: Number-Yds-TD Average Per Return Interceptions: Number-Yds-TD Fumble Returns: Number-Yds-TD Miscellaneous Yards Possession Time 1st Quarter 2nd Quarter 3rd Quarter 4th Quarter Third-Down Conversions Fourth-Down Conversions Red-Zone Scores-Chances Touchdowns Field goals Sacks By: Number-Yards PAT Kicks 2Pts Conversions	0 2 6-361 60.2 35.2 0 0 2-16-0 8.0 5-105-0 21.0 0-0-0 0-0-0 0-0-0 0 5-105-0 26:05 05:09 10:48 05:38 04:30 7-16 1-1 4-4 2-4 2-4 2-4 2-1 2-2 0-0	1 0 7-441 63.0 41.6 1 20 2-40-0 20.0 6-150-0 25.0 1-0-0 0-0-0 0 33:55 09:51 04:12 09:22 10:30 9-19 1-1 4-4 1-4 3-4 1-8 1-1 0-0
Touchbacks Fair catch KICKOFF-YARDS Average Yards Per Kickoff Net Yards Per Kickoff Touchbacks Fair Catch Yards Punt returns: Number-Yards-TD Average Per Return Kickoff returns: Number-Yds-TD Average Per Return Interceptions: Number-Yds-TD Fumble Returns: Number-Yds-TD Fumble	0 2 6-361 60.2 35.2 0 0 2-16-0 8.0 5-105-0 21.0 0-0-0 0-0-0 0-0-0 05:09 10:48 05:38 04:30 7-16 1-1 4-4 2-4 2-4 2-1 2-1	1 0 7-441 63.0 41.6 1 20 2-40-0 20.0 6-150-0 25.0 1-0-0 0-0 0 33:55 09:51 04:12 09:22 10:30 9-19 1-1 4-4 1-4 3-4 1-8 1-1

GAME **NOTES**

- Homecoming, Part IV: For the fourth time in five weeks, Colorado State played a homecoming game. The Rams went 2-2 in the stretch, including winning their own last week. They also won at Middle Tennessee, losing at Utah State and IJNI V
- Double Digits: Colorado State's 13-3 advantage at the break was the first double-digit lead at the break for the team since leading UNLV 24-0 at half in 2019. It then became the first game the Rams lost after such a halftime lead since 2017 against Boise State.

	SCORING SUMMARY							
Qtr	Time	Team	Scoring Play	PI.	TOP	Score		
2nd	14:15	UNLV	J.Pizano 42 yd FG	9-26	3:58	0-3		
2nd	7:39	CSU	J.Noyes 33 yd FG	15-59	6:31	3-3		
2nd	3:58	CSU	A.Morrow 2 yd rush (J.Noyes kick)	7-73	2:29	10-3		
2nd	0:53	CSU	J.Noyes 27 yd FG	9-70	1:43	13-3		
3rd	11:10	UNLV	J.Pizano 43 yd FG	12-36	3:43	13-6		
3rd	6:05	UNLV	J.Pizano 25 yd FG	7-19	3:01	13-9		
3rd	3:06	UNLV	D.Lester 11 yd rush (J.Pizano kick)	6-66	2:15	13-16		
4th	7:36	UNLV	J.Pizano 34 yd FG	16-78	7:40	13-19		
4th	3:49	CSU	J.Ross-Simmons 20 yd pass from B.Fowler-Nicolosi (J.Noyes kick)	7-75	3:42	20-19		
4th	1:27	UNLV	J.Pizano 46 yd FG	7-46	2:17	20-22		
4th	0:44	CSU	J.Noyes 55 yd FG	7-37	0:43	23-22		
4th	0:00	UNLV	J.Pizano 28 yd FG	6-56	0:40	23-25		

STATISTICS LEADERS

Colorado State

PASSING	C-A-I	Yds	TD	LG	SACK
B. Fowler-Nicolosi	21-32-0	235	1	35	1
Tory Horton	0-1-1	0	0	0	0

RUSHING	No.	Gain	Loss	Net	TD	LG	Avg.
Vann Schield	11	90	0	90	0	52	8.2
Avery Morrow	18	52	3	49	1	11	2.7
B. Fowler-Nicolosi	2	6	8	-2	0	6	-1.0
Totals	31	148	11	137	1	52	4.4

RECEIVING	TGT	No.	Yds	YAC	TD	LG	
Tory Horton	11	7	48	15	0	17	
Louis Brown IV	6	5	29	10	0	11	
Dallin Holker	7	4	80	9	0	34	
J. Ross-Simmons	5	4	76	66	1	35	
Vann Schield	2	1	2	1	0	2	
Dylan Goffney	2	0	0	0	0	0	
Totals	33	21	235	101	1	35	

UNLV

l							
PASSING	C-A-I	Υ	ds	TD L		3	SACK
Jayden Maiava	27-36-0	3	353 0		39		2
RUSHING	No.	Gain	Loss	Net	TD	LG	Avg.
Vincent Davis	17	63	2	61	0	13	3.6
Donavyn Lester	13	62	2	60	1	14	4.6
Jai'Den Thomas	7	28	6	22	0	11	3.1
Courtney Reese	4	2	2	0	0	2	0.0
Jayden Maiava	5	6	11	-5	0	6	-1.0
Totals	46	161	23	138	1	14	3.0
RECEIVING	TGT	No.	Yds	YAC	TD	LG	
Jacob De Jesus	9	9	120	51	0	29	

Totals	36	27	353	153	0	39	
Christian Earls	1	0	0	0	0	0	
Jai'Den Thomas	1	1	3	3	0	3	
Donavyn Lester	2	1	7	12	0	7	
Vincent Davis	1	1	27	28	0	27	
Kaleo Ballungay	3	2	52	11	0	39	
Senika McKie	6	4	70	20	0	26	
Ricky White	13	9	74	28	0	21	
Jacob De Jesus	9	9	120	51	0	29	



GAME 8



SCORE	1	2	3	4	ОТ	FINAL
Air Force	7	6	10	7	-	30
Colorado State	0	13	0	0	-	13

GAME	DETAILS
Date	Oct. 14, 2023
Kick Time	8:00 p.m.
Stadium	Canvas Stadium
Location	Fort Collins, Colo.
Attendance	34,901

FORT COLLINS, Colo. — Colorado State let a 13-13 halftime margin slowly evaporate in a 30-13 loss to Air Force.

The Rams were explosive and methodical in the first half, but with a driving snowstorm - the first during a game in Fort Collins since 2012 - the Air Raid was grounded by the offense's inability to do much of anything through the air.

Air Force was held largely in check, rushing for just 261 yards, well below their 300 per game average.

GAME BREAKDOWN						
	AFA	CSU				
FIRST DOWNS	18	17				
Rushing	13	4				
Passing	2	13				
Penalty	3	0				
NET YARDS RUSHING	261	42				
Rushing Attempts	57	19				
Average Per Rush	4.6	2.2				
Rushing Touchdowns	3	0				
Yards Gained Rushing	277	61				
Yards Lost Rushing	16	19				
NET YARDS PASSING	32	297				
Completions-Attempts-Int	4-7-0	28-45-0				
Average Per Attempt	4.6	6.6				
Average Per Completion	8.0	10.6				
Passing Touchdowns	1	1				
TOTAL OFFENSE YARDS	293	339				
Total offense plays	64	64				
Average Gain Per Play	4.6	5.3				
Fumbles: Number-Lost	0-0	1-1				
Penalties: Number-Yards	2-15	5-54				
PUNTS-YARDS	4-176	3-148				
Average Yards Per Punt	44.0	49.3				
Net Yards Per Punt	43.2	42.7				
Inside 20	2	1				
50+ Yards	0	1				
Touchbacks	0	1				
Fair catch	1	0				
KICKOFF-YARDS	6-366	4-258				
Average Yards Per Kickoff	61.0	64.5				
Net Yards Per Kickoff	45.3	40				
Touchbacks	1	1				
Fair Catch Yards	56	73				
Punt returns: Number-Yards-TD	0-0-0	1-3-0				
Average Per Return	0.0	3.0				
Kickoff returns: Number-Yds-TD	0-0-0	2-23-0				
Average Per Return	0.0	11.5				
Interceptions: Number-Yds-TD	0-0-0	0-0-0				
Fumble Returns: Number-Yds-TD	1-8-0	0-0-0				
Miscellaneous Yards	0	0				
Possession Time	35:58	24:02				
1st Quarter	07:40	07:20				
2nd Quarter	07:41	07:19				
3rd Quarter	12:27	02:33				
4th Quarter	08:10	06:50				
Third-Down Conversions	8-15	5-13				
Fourth-Down Conversions	1-1	0-3				
Red-Zone Scores-Chances	5-5	0-1				
Touchdowns	4-5	0-1				
Field goals	1-5	0-1				
Sacks By: Number-Yards	2-19	1-1				
PAT Kicks	3-4	1-1				
2Pts Conversions	0-0	0-0				
Field Goals	1-1	2-2				
Points off Turnover	0	0				

GAME **NOTES**

- Snow Day: The Rams played during snowfall at home for the first time since UNLV came to Hughes Stadium in 2012. The temperature at kickoff was reported at 27 degrees.
- Snowball Shenanigans: In the third quarter, CSU was assessed a 15-yard unsportsmanlike conduct penalty for fans throwing snowballs. Air Force scored a touchdown on the drive while fans in sections 106-111 were asked to move back to the 16th row.
- Sumo in the Snow: Japanese-born World Sumo Champion Hidetora Hanada made his first game appearance for CSU. He recorded three tackles.

	SCORING SUMMARY									
Qtr	Time	Team	Scoring Play	PI.	ТОР	Score				
1st	5:03	AFA	D.Kinamon 9 yd pass from Z.Larrier (M.Dapore kick)	12-54	6:44	7-0				
2nd	14:38	CSU	J.Ross-Simmons 61 yd pass from B.Fowler-Nicolosi (J.Noyes kick)	1-61	0:08	7-7				
2nd	7:15	CSU	J.Noyes 40 yd FG	12-67	3:44	7-10				
2nd	4:00	AFA	J.Eldridge III 10 yd rush (M.Dapore kick missed)	3-11	1:31	13-10				
2nd	0:45	CSU	J.Noyes 49 yd FG	8-43	3:15	13-13				
3rd	8:58	AFA	Z.Larrier 1 yd rush (M.Dapore kick)	10-75	6:02	20-13				
3rd	2:03	AFA	M.Dapore 29 yd FG	8-69	4:47	23-13				
4th	8:51	AFA	E.Michel 5 yd rush (M.Dapore kick)	4-36	2:00	30-13				

STATISTICS **LEADERS**

Co	lorad	lo State

PASSING	C-A-I	Yds		TD	LG		SACK
B. Fowler-Nicolosi	28-45-0	297		1	61	l	2
							_
RUSHING	No.	Gain	Loss	Net	TD	LG	Avg.
Vann Schield	14	53	0	53	0	10	3.8
Louis Brown IV	1	2	0	2	0	2	2.0
B. Fowler-Nicolosi	4	6	19	-13	0	6	-3.2
Totals	19	61	19	42	0	10	2.2
RECEIVING	TGT	No.	Yds	YAC	TD	LG	
J. Ross-Simmons	13	8	128	49	1	61	
Tory Horton	6	5	52	12	0	17	
Dallin Holker	10	5	43	7	0	17	
Louis Brown IV	8	5	37	9	0	14	
Dylan Goffney	3	2	18	1	0	14	
Vann Schield	3	2	18	28	0	9	
Dawson Menegatti	1	1	1	1	0	1	
Dane Olson	1	0	0	0	0	0	
Totals	45	28	297	107	1	61	

Air Force

PASSING	C-A-I	Yds		TD	LG		SACK
Zac Larrier	4-7-0	3	32		14		1
RUSHING	No.	Gain	Loss	Net	TD	LG	Avg.
Emmanuel Michel	20	130	0	130	1	53	6.5
John Lee Eldridge III	11	62	5	57	1	12	5.2
Zac Larrier	14	41	5	36	1	9	2.6
Owen Burk	4	20	0	20	0	7	5.0
Aiden Calvert	2	16	0	16	0	12	8.0
Dane Kinamon	3	8	0	8	0	3	2.7
TEAM	3	0	6	-6	0	0	-2.0
Totals	57	277	16	261	3	53	4.6
RECEIVING	TGT	No.	Yds	YAC	TD	LG	
Brandon Engel	3	1	14	0	0	14	
Dane Kinamon	1	1	9	7	1	9	
Caleb Rillos	1	1	6	2	0	6	
John Lee Eldridge III	1	1	3	7	0	3	
Jared Roznos	1	0	0	0	0	0	
Totals	7	4	32	16	1	14	



GAME 9



SCORE	1	2	3	4	от	FINAL
Colorado State	0	7	0	8	-	15
Wyoming	3	7	14	0	-	24

GAME **DETAILS**

Date	Nov. 3, 2023
Kick Time	6:00 p.m.
Stadium	War Memorial Stadium
Location	Laramie, Wyo.
Attendance	27,905

LARAMIE, Wyo. — A pair of interceptions on consecutive drives to open the second half turned into 14 Wyoming points which ultimately proved to be the difference in the 115th Border War.

Colorado State was 0-for-10 on third downs on the night, and the offense was held to under 300 yards for the first time this season.

In the second half, Wyoming's average starting position for each drive was their own 48 yard line as the Rams were unable to get much of anything going on the offensive side of the ball. Defensively, the pass rush was largely stymied but rallied in the second half to hold off Wyoming's drives that did not begin with interceptions.

For the third straight year, The Bronze Boot stays in Laramie.

6		
GAME Breakd	OWN	
	CSU	WYO
FIRST DOWNS	20	21
Rushing	4	12
Passing	13	8
Penalty	3	1
NET YARDS RUSHING	54	194
Rushing Attempts	21	45
Average Per Rush	2.6	4.3
Rushing Touchdowns	0	1
Yards Gained Rushing	74	220
Yards Lost Rushing	20	26
NET YARDS PASSING	220	140
Completions-Attempts-Int	24-42-2	15-22-1
Average Per Attempt	5.2	6.4
Average Per Completion	9.2	9.3
Passing Touchdowns	2	2
TOTAL OFFENSE YARDS	274	334
Total offense plays	63	67
Average Gain Per Play	4.3	5.0
Fumbles: Number-Lost	1-1	0-0
Penalties: Number-Yards	3-25	10-110
PUNTS-YARDS	4-178	3-151
Average Yards Per Punt	44.5	50.3
Net Yards Per Punt	39.5	49.3
Inside 20	0	2
50+ Yards	0	1
Touchbacks	1	0
Fair catch	0	1
KICKOFF-YARDS	3-186	5-315
Average Yards Per Kickoff	62.0	63.0
Net Yards Per Kickoff	40	40
Touchbacks	2	3
Fair Catch Yards	16	25
Punt returns: Number-Yards-TD	1-3-0	0-0-0
Average Per Return	3.0	0.0
Kickoff returns: Number-Yds-TD	1-15-0	0-0-0
Average Per Return	15.0	0.0
Interceptions: Number-Yds-TD	1-0-0	2-10-0
Fumble Returns: Number-Yds-TD	0-0-0	1-61-0
Miscellaneous Yards	0	0
Possession Time	22.20	36:40
	23:20	
1st Quarter	04:53	10:07
1st Quarter 2nd Quarter	04:53 06:47	08:13
1st Quarter 2nd Quarter 3rd Quarter	04:53 06:47 03:20	08:13 11:40
1st Quarter 2nd Quarter 3rd Quarter 4th Quarter	04:53 06:47 03:20 08:20	08:13 11:40 06:40
1st Quarter 2nd Quarter 3rd Quarter 4th Quarter Third-Down Conversions	04:53 06:47 03:20 08:20 0-10	08:13 11:40 06:40 5-12
1st Quarter 2nd Quarter 3rd Quarter 4th Quarter Third-Down Conversions Fourth-Down Conversions	04:53 06:47 03:20 08:20 0-10 2-3	08:13 11:40 06:40 5-12 0-1
1st Quarter 2nd Quarter 3rd Quarter 4th Quarter Third-Down Conversions Fourth-Down Conversions Red-Zone Scores-Chances	04:53 06:47 03:20 08:20 0-10 2-3 2-2	08:13 11:40 06:40 5-12 0-1 4-5
1st Quarter 2nd Quarter 3rd Quarter 4th Quarter Third-Down Conversions Fourth-Down Conversions Red-Zone Scores-Chances Touchdowns	04:53 06:47 03:20 08:20 0-10 2-3 2-2 2-2	08:13 11:40 06:40 5-12 0-1 4-5 3-5
1st Quarter 2nd Quarter 3rd Quarter 4th Quarter Third-Down Conversions Fourth-Down Conversions Red-Zone Scores-Chances Touchdowns Field goals	04:53 06:47 03:20 08:20 0-10 2-3 2-2 2-2 0-2	08:13 11:40 06:40 5-12 0-1 4-5 3-5 1-5
1st Quarter 2nd Quarter 3rd Quarter 4th Quarter Third-Down Conversions Fourth-Down Conversions Red-Zone Scores-Chances Touchdowns Field goals Sacks By: Number-Yards	04:53 06:47 03:20 08:20 0-10 2-3 2-2 2-2 2-2 0-2 3-20	08:13 11:40 06:40 5-12 0-1 4-5 3-5 1-5
1st Quarter 2nd Quarter 3rd Quarter 4th Quarter 4th Quarter Third-Down Conversions Fourth-Down Conversions Red-Zone Scores-Chances Touchdowns Field goals Sacks By: Number-Yards PAT Kicks	04:53 06:47 03:20 08:20 0-10 2-3 2-2 2-2 0-2 3-20 1-1	08:13 11:40 06:40 5-12 0-1 4-5 3-5 1-5 1-8 3-3
1st Quarter 2nd Quarter 3rd Quarter 4th Quarter Third-Down Conversions Fourth-Down Conversions Red-Zone Scores-Chances Touchdowns Field goals Sacks By: Number-Yards PAT Kicks 2Pts Conversions	04:53 06:47 03:20 08:20 0-10 2-3 2-2 2-2 0-2 3-20 1-1	08:13 11:40 06:40 5-12 0-1 4-5 3-5 1-5 1-8 3-3 0-0
1st Quarter 2nd Quarter 3rd Quarter 4th Quarter 4th Quarter Third-Down Conversions Fourth-Down Conversions Red-Zone Scores-Chances Touchdowns Field goals Sacks By: Number-Yards PAT Kicks	04:53 06:47 03:20 08:20 0-10 2-3 2-2 2-2 0-2 3-20 1-1	08:13 11:40 06:40 5-12 0-1 4-5 3-5 1-5 1-8 3-3

GAME **NOTES**

- Turnover Trouble: With two interceptions Friday, Brayden Fowler-Nicolosi has now thrown 13 interceptions this season, the most in a single campaign since Pete Thomas threw 13 in 2010.
- Fourth Down Force: Though CSU went 0-10 on third down, they converted three of the four fourth downs they attempted.

	SCORING SUMMARY									
Qtr	Time	Team	Scoring Play	PI.	TOP	Score				
1st	6:14	WY0	J.Hoyland 30 yd FG	12-66	6:21	0-3				
2nd	14:34	WY0	G.Gentry 9 yd pass from A.Peasley (J.Hoyland kick)	8-70	4:12	0-10				
2nd	7:45	CSU	L.Brown IV 18 yd pass from B.Fowler-Nicolosi (J.Noyes kick)	7-62	2:40	7-10				
3rd	5:53	WY0	A.Asante 11 yd pass from A.Peasley (J.Hoyland kick)	6-38	2:20	7-17				
3rd	1:08	WY0	S.Scott 6 yd rush (J.Hoyland kick)	8-46	3:41	7-24				
4th	11:07	CSU	D.Goffney 9 yd pass from B.FowNic. (B.FowNic. from T.Horton)	3-38	1:22	15-24				

STATISTICS LEADERS

-				-		
Col	\sim		10		ta	tο
CU	w	av	ıu	, .,	La	LE

COIOI GGO DIGIT							
PASSING	C-A-I	Y	ds	TD	LC	i	SACK
B. Fowler-Nicolosi	24-42-2	2:	20	2	26	5	1
RUSHING	No.	Gain	Loss	Net	TD	LG	Avg.
Avery Morrow	11	39	0	39	0	13	3.5
Vann Schield	7	32	0	32	0	7	4.6
Louis Brown IV	1	3	0	3	0	3	3.0
B. Fowler-Nicolosi	2	0	20	-20	0	0	-10.0
Totals	21	74	20	54	0	13	2.6
RECEIVING	TGT	No.	Yds	YAC	TD	LG	
Tory Horton	10	7	58	25	0	15	
Louis Brown IV	6	5	55	13	1	18	
Dylan Goffney	5	4	37	14	1	15	
J.Ross-Simmons	7	3	37	19	0	26	
Dallin Holker	11	3	33	23	0	14	
Vann Schield	1	1	2	1	0	2	

Wyoming

Avery Morrow Totals

PASSING	C-A-I	Y	ds	TD	LC	3	SACK
Andrew Peasley	15-22-1	1-	40	2	20)	3
RUSHING	No.	Gain	Loss	Net	TD	LG	Avg.
Harrison Waylee	29	133	5	128	0	20	4.4
Andrew Peasley	11	69	20	49	0	20	4.5
Sam Scott	4	18	0	18	1	6	4.5
TEAM	1	0	1	-1	0	0	-1.0
Totals	45	220	26	194	1	20	4.3
RECEIVING	TGT	No.	Yds	YAC	TD	LG	
Sam Scott	3	3	21	17	0	11	
Wyatt Wieland	3	3	20	13	0	10	
Alex Brown	2	2	32	7	0	16	
Ayir Asante	4	2	31	1	1	20	
Harrison Waylee	1	1	12	11	0	12	
Gunner Gentry	1	1	9	0	1	9	
Colin O'Brien	1	1	6	3	0	6	
Will Pelissier	3	1	5	0	0	5	
J. M. Gyllenborg	2	1	4	0	0	4	
Treyton Welch	2	0	0	0	0	0	
Totals	22	15	140	52	2	20	



2023-24 Colorado St. Football Results and Comparison All games

Page 1/1 **as of Nov 05, 2023**

	Date	Opponent		Score	Overall	Conf	Time	Attend
	09/02/2023	Washington St.	L	24-50	0-1	0-0	3:24	31497
	09/16/2023	at Colorado	Lot2	35-43	0-2	0-0	4:04	53141
	09/23/2023	at Middle Tenn.	W	31-23	1-2	0-0	3:17	19807
	09/30/2023	Utah Tech	W	41-20	2-2	0-0	4:25	27932
*	10/07/2023	at Utah St.	L	24-44	2-3	0-1	3:30	22864
*	10/14/2023	Boise St.	W	31-30	3-3	1-1	3:54	34901
*	10/21/2023	at UNLV	L	23-25	3-4	1-2	3:03	22585
*	10/28/2023	Air Force	L	13-30	3-5	1-3	3:12	22570
*	11/03/2023	at Wyoming	L	15-24	3-6	1-4	3:21	27905

		First Downs		Rushing Passing		Total Offense		Return	Turn-		
Opponent	Score	Total	Rush	Pass	Pen	Number-Yards	Comp-AttInt	Yards	Plays-Yards	Yards	Overs
Washington St.	24-50	18 / 30	2/8	16 / 21	0/1	20-37 / 37-90	28-44-2 / 38-50-0	320 / 466	64-357 / 87-556	95 / 73	2/2
Colorado	35-43	24 / 24	5/5	17 / 15	2/4	39-102 / 25-70	35-48-3 / 38-47-1	397 / 348	87-499 / 72-418	127 / 126	4/2
Middle Tenn.	31-23	18 / 26	1/10	16 / 13	1/3	19-33 / 43-151	31-44-1 / 30-41-0	345 / 279	63-378 / 84-430	96 / 0	1/2
Utah Tech	41-20	25 / 18	3/7	20 / 8	2/3	29-104 / 35-164	27-34-2 / 21-33-1	474 / 185	63-578 / 68-349	90 / 0	3/1
Utah St.	24-44	20 / 28	8/14	10 / 13	2/1	26-95 / 55-252	26-57-3 / 19-29-2	225 / 387	83-320 / 84-639	172 / 12	5 / 4
Boise St.	31-30	21 / 23	2/13	18 / 7	1/3	21-42 / 43-246	32-54-1 / 15-24-2	359 / 138	75-401 / 67-384	25 / 39	1/4
UNLV	23-25	19 / 25	6/11	11 / 14	2/0	31-137 / 46-138	21-33-1 / 27-36-0	235 / 353	64-372 / 82-491	121 / 190	1/1
Air Force	13-30	17 / 18	4/13	13 / 2	0/3	19-42 / 57-261	28-45-0 / 4-7-0	297 / 32	64-339 / 64-293	26/8	1/0
Wyoming	15-24	20 / 21	4/12	13 / 8	3/1	21-54 / 45-194	24-42-2 / 15-22-1	220 / 140	63-274 / 67-334	18 / 71	3/1
Totals	237-289	182 / 213	35 / 93	134 / 101	13 / 19	225-646 / 386-1566	252-401-15 / 207-289-7	2872 / 2328	626-3518 / 675-3894	770 / 519	21 / 17



2023-24 Colorado St. Football Overall Team Statistics All games

Team Statistics

	CSU	OPP
Scoring	237	289
Points per game	26.3	32.1
Points Off Turnovers	39	68
First Downs	182	213
Rushing	35	93
Passing	134	101
Penalty	13	19
Rushing Yardage	646	1566
Yards gained rushing	779	1807
Yards lost rushing	133	241
Rushing attempts	225	386
Average per rush	2.9	4.1
Average per game	71.8	174.0
TDs Rushing	6	14
Passing Yardage	2872	2328
Comp-Att-Int	252-401-15	207-289-7
Average per pass	7.2	8.1
Average per catch	11.4	11.2
Average per game	319.1	258.7
TDs Passing	20	18
Total offense	3518	3894
Total plays	626	675
Average per play	5.6	5.8
Average per game	390.9	432.7
Kick returns: #-Yards	23-518	11-226
Punt returns: #-Yards	11-143	10-77
Int returns: #-Yards	7-51	15-147
Kick return average	22.5	20.5
Punt return average	13.0	7.7
Int return average	7.3	9.8
Fumbles-Lost	7-6	14-10
Penalties-Yards	71-630	57-540
Average per game	70.0	60.0
Punts-Yards	41-1777	35-1583
Average per punt	43.3	45.2
Net punt average	40.5	38.3
Kickoffs-Yards	44-2737	57-3577
Average per kick	62.2	62.8
Net kick average	37.7	40.3
Time of possession / game	26:07	33:53
3rd-down conversion	51/132	63/137
3rd-down pct	39%	46%
r r Pri	6/16	5/12





2023-24 Colorado St. Football Overall Team Statistics All games

Page 2/2 **as of Nov 05, 2023**

	CSU	OPP
4rd-down pct	38%	42%
Sacks by-Yards	25-154	13-85
Misc Yards	0	0
Touchdowns scored	30	34
Field goals - attempts	9-12	18-22
On-Side kicks	0-4	0-0
Red-zone scores	(21-29) 72%	(34-38) 89%
Red-zone touchdowns	(16-29) 55%	(23-38) 61%
PAT-attempts	(28-29) 97%	(27-30) 90%
2-point conversion-attempts	(1-1) 100%	(2-4) 50%
Attendance	116900	146302
Games / Avg per game	4/29225	5/29260
Neutral site games	-	0/0

Score by Periods

Team	1st	2nd	3rd	4th	ОТ	TOT
Colorado St.	58	47	23	102	7	237
Opponents	54	71	66	83	15	289





Page 1/4 as of Nov 05, 2023

Rushing

1143111119									
Player	gp	att	gain	loss	net	avg	td	lg	avg/g
Vann Schield	7	74	326	5	321	4.3	3	52	45.9
Avery Morrow	6	65	197	9	188	2.9	1	13	31.3
Kobe Johnson	4	44	142	14	128	2.9	1	13	32.0
Damian Henderson II	1	7	34	3	31	4.4	0	11	31.0
KJ Edwards	1	2	18	0	18	9.0	0	12	18.0
Louis Brown IV	9	2	5	0	5	2.5	0	3	0.6
Peter Montini	8	2	2	0	2	1.0	0	2	0.3
Clay Millen	1	2	3	11	-8	-4.0	0	3	-8.0
Brayden Fowler-Nicolosi	9	26	52	86	-34	-1.3	1	9	-3.8
Team	9	1	0	5	-5	-5.0	0	0	-0.6
Total	9	225	779	133	646	2.9	6	52	71.8
Opponents	9	386	1807	241	1566	4.1	14	53	174.0

Passing

Player	gp	effic	comp-att-int	pct	yds	td	lg	avg/g
Brayden Fowler- Nicolosi	9	132.8	234-372-13	62.9	2696	18	76	299.6
Clay Millen	1	92.7	15-24-1	62.5	110	0	16	110.0
Tory Horton	9	241.0	1-2-1	50.0	30	1	30	3.3
Jackson Brousseau	1	100.4	1-2-0	50.0	12	0	12	12.0
Giles Pooler	1	631.6	1-1-0	100.0	24	1	24	24.0
Total	9	132.0	252-401-15	62.8	2872	20	76	319.1
Opponents	9	155.0	207-289-7	71.6	2328	18	76	258.7

Receiving

Player	gp	no.	yds	avg	td	lg	avg/g
Tory Horton	9	77	848	11.0	6	76	94.2
Dallin Holker	9	51	653	12.8	6	42	72.6
Louis Brown IV	9	40	389	9.7	3	46	43.2
Justus Ross-Simmons	9	35	542	15.5	3	75	60.2
Dylan Goffney	8	20	247	12.4	2	41	30.9
Vann Schield	7	9	56	6.2	0	12	8.0
Kobe Johnson	4	4	32	8.0	0	13	8.0
Dawson Menegatti	9	4	35	8.8	0	17	3.9
Vince Brown II	9	4	32	8.0	0	11	3.6
Peter Montini	8	3	21	7.0	0	11	2.6
Avery Morrow	6	2	-6	-3.0	0	0	-1.0
Dane Olson	9	1	16	16.0	0	16	1.8
Caleb Goodie	7	1	-1	-1.0	0	0	-0.1
Jamari Person	3	1	8	8.0	0	8	2.7
Total	9	252	2872	11.4	20	76	319.1
Opponents	9	207	2328	11.2	18	76	258.7

Punt Returns

Player	no.	yds	avg	td	lg
Tory Horton	10	140	14.0	1	79
Dylan Goffney	1	3	3.0	0	3
Total	11	143	13.0	1	79
Opponents	10	77	7.7	0	28

Interceptions

Player	no.	yds	avg	td	lg
Dom Jones	2	0	0.0	0	0
Henry Blackburn	2	0	0.0	0	0
Chigozie Anusiem	1	3	3.0	0	3
Jack Howell	1	23	23.0	0	23
TJ Crandall	1	25	25.0	0	25
Total	7	51	7.3	0	25
Opponents	15	147	9.8	2	80

Kick Returns

Player	no.	yds	avg	td	lg
Louis Brown IV	9	173	19.2	0	32
Dylan Goffney	7	128	18.3	0	28
Kobe Johnson	5	179	35.8	1	98
Avery Morrow	1	23	23.0	0	23
TJ Crandall	1	15	15.0	0	15
Total	23	518	22.5	1	98
Opponents	11	226	20.5	0	34

Fumble Returns

Player	no.	yds	avg	td	lg
Ron Hardge III	1	45	45.0	1	45
Chase Wilson	1	8	8.0	0	8
Mohamed Kamara	1	5	5.0	1	5
Tony Pierce, Jr.	1	0	0.0	0	0
Cam Bariteau	1	0	0.0	0	0
Henry Blackburn	1	0	0.0	0	0
James Mitchell	1	0	0.0	0	0
Jack Howell	1	0	0.0	0	0
Vince Brown II	1	0	0.0	0	0
Buom Jock	1	0	0.0	0	0
Total	10	58	5.8	2	45
Opponents	6	69	11.5	0	61





Page 2/4 as of Nov 05, 2023

Scoring

			PAT						
Player	td	fg	kick	rush	rcv	pass	dxp	saf	pts
Jordan Noyes	-	9-12	23-23	-	-	-	-	-	50
Tory Horton	7	-	-	-	-	1	-	-	42
Dallin Holker	6	-	-	-	-	-	-	-	36
Vann Schield	3	-	-	-	-	-	-	-	18
Justus Ross-Simmons	3	-	-	-	-	-	-	-	18
Louis Brown IV	3	-	-	-	-	-	-	-	18
Kobe Johnson	2	-	-	-	-	-	-	-	12
Dylan Goffney	2	-	-	-	-	-	-	-	12
Brayden Fowler-Nicolosi	1	-	-	-	1	-	-	-	8
Mohamed Kamara	1	-	-	-	-	-	-	-	6
Avery Morrow	1	-	-	-	-	-	-	-	6
Ron Hardge III	1	-	-	-	-	-	-	-	6
Ashton Wolff	-	-	5-6	-	-	-	-	-	5
Total	30	9-12	28-29	0	1	1	0	0	237
Opponents	34	18-22	27-30	0	2	2	0	0	289

Total Offense

Player	g	plays	rush	pass	total	avg/g
Brayden Fowler-Nicolosi	9	398	-34	2696	2662	295.8
Vann Schield	7	74	321	0	321	45.9
Avery Morrow	6	65	188	0	188	31.3
Kobe Johnson	4	44	128	0	128	32.0
Clay Millen	1	26	-8	110	102	102.0
Damian Henderson II	1	7	31	0	31	31.0
Tory Horton	9	2	0	30	30	3.3
Giles Pooler	1	1	0	24	24	24.0
KJ Edwards	1	2	18	0	18	18.0
Jackson Brousseau	1	2	0	12	12	12.0
Louis Brown IV	9	2	5	0	5	0.6
Peter Montini	8	2	2	0	2	0.3
Team	9	0	-5	0	-5	-0.6
Total	9	626	646	2872	3518	390.9
Opponents	9	675	1566	2328	3894	432.7

Field Goals

Player	fg	pct.	01-19	20-29	30-39	40-49	50-99	lg	blk
Jordan Noyes	9-12	75.0	0-0	1-1	4-4	3-5	1-2	55	2
Opponents	18-22	81.8	0-0	6-6	3-4	7-8	2-4	55	0

Punting

Player	no.	yds	avg	lg	tb	fc	i20	50+	blk
Paddy Turner	41	1777	43.3	65	2	10	12	7	0
Total	41	1777	43.3	65	2	10	12	7	0
Opponents	35	1583	45.2	72	5	8	14	9	0

FG Sequence

C Sequence		
Team Name	Colorado St.	Opponents
Washington St.	(38)	(55)
Colorado	(),52	39,(20),(41)
Middle Tenn.	(32)	(31)
Utah St.	(30)	(43),41
Boise St.	45,(48)	(49),(43),(29)
UNLV	(33),(27),(55)	(42),(43),(25),(34),(46),(28)
Air Force	(40),(49)	(29)
Wyoming	47	(30),55,52
Utah Tech		(24),(52)

Numbers in (parentheses) indicate field goal was made

Kickoffs

KICKOIIS								
Player	no.	yds	avg	tb	ob	retn	net	ydln
Bryan Hansen	28	1758	62.8	15	0			
Jordan Noyes	16	979	61.2	12	0			
Total	44	2737	62.2	27	0	10	37.7	27
Opponents	57	3577	62.8	25	0	23	40.3	24





All Purpose

Player	g	rush	rcv	pr	kr	ir	total	avg/g
Tory Horton	9	0	848	140	0	0	988	109.8
Dallin Holker	9	0	653	0	0	0	653	72.6
Louis Brown IV	9	5	389	0	173	0	567	63.0
Justus Ross-Simmons	9	0	542	0	0	0	542	60.2
Dylan Goffney	8	0	247	3	128	0	378	47.3
Vann Schield	7	321	56	0	0	0	377	53.9
Kobe Johnson	4	128	32	0	179	0	339	84.8
Avery Morrow	6	188	-6	0	23	0	205	34.2
TJ Crandall	9	0	0	0	15	25	40	4.4
Dawson Menegatti	9	0	35	0	0	0	35	3.9
Vince Brown II	9	0	32	0	0	0	32	3.6
Damian Henderson II	1	31	0	0	0	0	31	31.0
Peter Montini	8	2	21	0	0	0	23	2.9
Jack Howell	9	0	0	0	0	23	23	2.6
KJ Edwards	1	18	0	0	0	0	18	18.0
Dane Olson	9	0	16	0	0	0	16	1.8
Jamari Person	3	0	8	0	0	0	8	2.7
Chigozie Anusiem	8	0	0	0	0	3	3	0.4
Caleb Goodie	7	0	-1	0	0	0	-1	-0.1
Clay Millen	1	-8	0	0	0	0	-8	-8.0
Brayden Fowler-Nicolosi	9	-34	0	0	0	0	-34	-3.8
Team	9	-5	0	0	0	0	-5	-0.6
Total	9	646	2872	143	518	51	4230	470.0
Opponents	9	1566	2328	77	226	147	4344	482.7







2023-24 Colorado St. Football Overall Defense Statistics All games

Team Defense

				Ta	ckles		Sacks	Pass	defen	se	Fumble	es	blk	d
##	Player	gp	ua	а	tot	tfl/yds	no-yds	int-yds	brup	qbh	fr-yds	ff	kick	saf
17	Jack Howell	9	32	56	88	0.5-2		1-23	2	3	1-0	1		
30	Chase Wilson	9	34	52	86	6.5-20	2.5-14		3		1-8			
42	Justin Sanchez	9	32	39	71	3-6			2	1		1		
11	Henry Blackburn	9	27	30	57	4.5-16	1.5-12	2-0			1-0			
9	Nuer Gatkuoth	7	14	32	46	6-35			2	2		1		
1	Chigozie Anusiem	8	25	16	41	2.5-3		1-3	1					
8	Mohamed Kamara	9	20	21	41	13-70	10.5-64		1	6	1-5	2		
15	Ayden Hector	6	23	12	35	3.5-13	1-9		1					
90	Grady Kelly	9	10	22	32	6.5-14	1.5-3						1	
49	Buom Jock	9	11	17	28	0.5-2					1-0			
12	Dominic Morris	7	13	14	27	0.5-1			1					
34	Tony Pierce, Jr.	9	12	14	26	4-11	2-9			1	1-0	1		
7	Dom Jones	9	15	6	21			2-0	3					
96	Marshon Oxley	8	10	11	21	4.5-27	3-22			1		2		
20	Jaylen Gardner	9	12	6	18	0.5-0			1					
22	TJ Crandall	9	12	6	18	1-1		1-25	2					
91	James Mitchell	9	6	10	16	2.5-7	1.5-4				1-0			
94	Cam Bariteau	8	4	8	12	2-10	0.5-3			1	1-0			
95	Tyler Quinn	9	1	11	12	0.5-1								
92	Mukendi Wa-Kalonji	9	5	7	12	1-14	1-14							
3	Ron Hardge III	9	6	6	12				2		1-45			
97	Matt Thomas	9	3	8	11	1-1								
19	Tyrell Grayson	5	4	6	10				2					
33	Trey Mejia-Paster	9	3	5	8					1				
47	Drew Rodriguez	1	1	2	3									
39	DeAndre Gill	2	1	2	3	1-2								
93	Hidetora Hanada	2		3	3									
98	Kennedy McDowell	6	1	2	3					1				
5	Dallin Holker	9	3		3									
44	Peter Montini	8	1	2	3									
24	Dawson Menegatti	9		3	3									
2	Justus Ross-Simmons	9	2		2									
37	Jace Bellah	2	1	1	2									
78	Aaron Karas	8		1	1									
41	Paddy Turner	9		1	1									
83	Bryan Hansen	6	1		1									
86	Caleb Goodie	7		1	1									
16	Brandon Guzman	9	1		1									
28	Vann Schield	7	1		1									
23	Jaseim Mitchell	3		1	1									
10	Vince Brown II	9									1-0			





2023-24 Colorado St. Football Overall Defense Statistics All games

Page 2/2 as of Nov 05, 2023

				Та	ckles		Sacks	Pass	defen	se	Fumble	es	blkd	
##	Player	gp	ua	.,,			no-yds	int-yds	brup	qbh	fr-yds	ff	kick sa	af
	Totals	9	352	434	786	65-256	25-154	7-51	23	17	10-58	8	1	0
	Opponents	9	298	324	622	41-137	13-85	15-147	41	44	6-69	5	2	0



2023-24 Colorado St. Football Team Game-by-Game All games

Page 1/1 **as of Nov 05, 2023**

			Rushii	ng		ı	Receiv	ing		Pas	sing			Kic	k Re	tur	'ns	Pu	nt Re	tur	ns	tot
Date	Opponent	no.	yds	td	lg	no.	yds	td	lg	cmp-att-int	yds	td	lg	no.	yds	td	lg	no.	yds	td	lg	off
09/02/2023	Washington St.	20	37	0	6	28	320	2	75	28-44-2	320	2	75	1	98	1	98	1	-3	0	0	357
09/16/2023	at Colorado	39	102	0	13	35	397	4	46	35-48-3	397	4	46	2	54	0	30	2	28	0	27	499
09/23/2023	at Middle Tenn.	19	33	0	6	31	345	3	47	31-44-1	345	3	47	5	83	0	23	0	0	0	0	378
09/30/2023	Utah Tech	29	104	2	11	27	474	4	76	27-34-2	474	4	76	2	57	0	32	2	10	0	6	578
10/07/2023	at Utah St.	26	95	2	22	26	225	0	23	26-57-3	225	0	23	4	61	0	23	2	86	1	79	320
10/14/2023	Boise St.	21	42	1	11	32	359	3	44	32-54-1	359	3	44	1	22	0	22	0	0	0	0	401
10/21/2023	at UNLV	31	137	1	52	21	235	1	35	21-33-1	235	1	35	5	105	0	28	2	16	0	16	372
10/28/2023	Air Force	19	42	0	10	28	297	1	61	28-45-0	297	1	61	2	23	0	15	1	3	0	3	339
11/03/2023	at Wyoming	21	54	0	13	24	220	2	26	24-42-2	220	2	26	1	15	0	15	1	3	0	3	274
Colorado S	t.	225	646	6	52	252	2872	20	76	252-401-15	2872	20	76	23	518	1	98	11	143	1	79	3518
Opponents	i	386	1566	14	53	207	2328	18	76	207-289-7	2328	18	76	11	226	0	34	10	77	0	28	3894

Colorado St. Averages

Games	Avg/ rush	Avg/ catch	Pass effic	KR avg	PR avg	All purpose avg/game	Total offense avg/game
9	2.9	11.4	132.0	22.5	13.0	470.0	390.9

			Т	ackle	S	Sacks	F	umble	Pass D	efen	se	blkd	PAT at	ttemp	ts		off	
Date	Opponent	ua	а	total	tfl-yds	no-yds	ff	fr-yds	int-yds	qbh	brup	kick	kick	rush	rcv	saf	t/o	pts
09/02/2023	Washington St.	37	70	107	10.0-38	3-17	2	2-0	0-0	2	2	0	3-3	0	0	0	0	24
09/16/2023	at Colorado	58	4	62	9.0-46	4-37	1	1-45	1-0	2	1	0	5-5	0	0	0	7	35
09/23/2023	at Middle Tenn.	51	36	87	8.0-46	3-17	2	2-13	0-0	1	4	1	4-4	0	0	0	7	31
09/30/2023	Utah Tech	28	54	82	7.0-23	3-13	0	0-0	1-23	6	4	0	5-6	0	0	0	7	41
10/07/2023	at Utah St.	42	52	94	9.0-41	6-38	1	2-0	2-25	3	2	0	3-3	0	0	0	10	24
10/14/2023	Boise St.	29	58	87	3.0-4	0-0	1	2-0	2-3	2	2	0	4-4	0	0	0	0	31
10/21/2023	at UNLV	46	62	108	7.0-23	2-11	1	1-0	0-0	0	4	0	2-2	0	0	0	0	23
10/28/2023	Air Force	18	74	92	5.0-10	1-1	0	0-0	0-0	1	2	0	1-1	0	0	0	0	13
11/03/2023	at Wyoming	43	24	67	7.0-25	3-20	0	0-0	1-0	0	2	0	1-1	0	1	0	8	15
Colorado Si	t.	352	434	786	65.0-256	25-154	8	10-58	7-51	17	23	1	28-29	0	1	0	39	237
Opponents		298	324	622	41.0-137	13-85	5	6-69	15-147	44	41	2	27-30	0	2	0	68	289

					Punt	ing					Field	l Goa	ls		Kic	koffs		
Date	Opponent	no.	yds	avg	long	blkd	tb	fc	50 +	i20	md-att	long	blkd	no.	yds	avg	tb	ob
09/02/2023	Washington St.	5	243	48.6	55	0	0	1	2	2	1-1	38	0	4	245	61.3	3	0
09/16/2023	at Colorado	6	253	42.2	46	0	0	1	0	1	0-1	0	1	5	333	66.6	3	0
09/23/2023	at Middle Tenn.	5	192	38.4	51	0	0	2	1	1	1-1	32	0	6	390	65.0	6	0
09/30/2023	Utah Tech	1	48	48.0	48	0	0	0	0	0	0-0	0	0	7	453	64.7	6	0
10/07/2023	at Utah St.	6	270	45.0	65	0	0	2	2	2	1-1	30	0	5	320	64.0	4	0
10/14/2023	Boise St.	6	257	42.8	50	0	0	2	1	3	1-2	48	1	4	191	47.8	2	0
10/21/2023	at UNLV	5	188	37.6	43	0	0	2	0	2	3-3	55	0	6	361	60.2	0	0
10/28/2023	Air Force	3	148	49.3	53	0	1	0	1	1	2-2	49	0	4	258	64.5	1	0
11/03/2023	at Wyoming	4	178	44.5	49	0	1	0	0	0	0-1	0	0	3	186	62.0	2	0
Colorado S	t.	41	1777	43.3	65	0	2	10	7	12	9-12	55	2	44	2737	62.2	27	0
Opponents	·	35	1583	45.2	72	0	5	8	9	14	18-22	55	0	57	3577	62.8	25	0



2023-24 Colorado St. Football Opponents Game-by-Game All games

			Rushii	ıg		ı	Receiv	ing		Pas	sing			Kid	k Re	tur	ns	Pui	nt Re	tur	ns	tot
Date	Opponent	no.	yds	td	lg	no.	yds	td	lg	cmp-att-int	yds	td	lg	no.	yds	td	lg	no.	yds	td	lg	off
09/02/2023	Washington St.	37	90	3	22	38	466	3	50	38-50-0	466	3	50	1	5	0	5	3	31	0	20	556
09/16/2023	at Colorado	25	70	0	19	38	348	4	45	38-47-1	348	4	45	2	46	0	24	0	0	0	0	418
09/23/2023	at Middle Tenn.	43	151	1	19	30	279	2	49	30-41-0	279	2	49	0	0	0	0	0	0	0	0	430
09/30/2023	Utah Tech	35	164	0	28	21	185	2	33	21-33-1	185	2	33	0	0	0	0	1	0	0	0	349
10/07/2023	at Utah St.	55	252	2	48	19	387	4	76	19-29-2	387	4	76	1	4	0	4	3	8	0	8	639
10/14/2023	Boise St.	43	246	3	27	15	138	0	23	15-24-2	138	0	23	1	21	0	21	1	-2	0	0	384
10/21/2023	at UNLV	46	138	1	14	27	353	0	39	27-36-0	353	0	39	6	150	0	34	2	40	0	28	491
10/28/2023	Air Force	57	261	3	53	4	32	1	14	4-7-0	32	1	14	0	0	0	0	0	0	0	0	293
11/03/2023	at Wyoming	45	194	1	20	15	140	2	20	15-22-1	140	2	20	0	0	0	0	0	0	0	0	334
Opponents	1	386	1566	14	53	207	2328	18	76	207-289-7	2328	18	76	11	226	0	34	10	77	0	28	3894
Colorado S	t.	225	646	6	52	252	2872	20	76	252-401-15	2872	20	76	23	518	1	98	11	143	1	79	3518

Opponents Averages

Games	Avg/ rush	Avg/ catch	Pass effic	KR avg	PR avg	All purpose avg/game	Total offense avg/game
9	4.1	11.2	155.0	20.5	7.7	482.7	432.7

			Т	ackle	s	Sacks	F	umble	Pass D	efer	ise	blkd	PAT a	ttemp	ts		off	
Date	Opponent	ua	a	total	tfl-yds	no-yds	ff	fr-yds	int-yds	qbh	brup	kick	kick	rush	rcv	saf	t/o	pts
09/02/2023	Washington St.	18	56	74	3.0-17	1-11	0	0-0	2-37	2	10	0	5-5	0	0	0	13	50
09/16/2023	at Colorado	61	10	71	9.0-17	3-8	1	1-0	3-80	5	3	1	3-3	0	2	0	10	43
09/23/2023	at Middle Tenn.	37	28	65	5.0-16	1-6	0	0-0	1-0	7	1	0	2-3	0	0	0	0	23
09/30/2023	Utah Tech	30	48	78	5.0-9	1-4	1	1-0	2-0	2	0	0	2-2	0	0	0	10	20
10/07/2023	at Utah St.	31	36	67	5.0-9	1-3	2	2-0	3-0	14	9	0	5-6	0	0	0	7	44
10/14/2023	Boise St.	34	34	68	6.0-26	2-18	0	0-0	1-20	4	7	1	3-3	0	0	0	7	30
10/21/2023	at UNLV	29	50	79	4.0-14	1-8	0	0-0	1-0	0	1	0	1-1	0	0	0	7	25
10/28/2023	Air Force	27	42	69	2.0-19	2-19	1	1-8	0-0	4	5	0	3-4	0	0	0	0	30
11/03/2023	at Wyoming	31	20	51	2.0-10	1-8	0	1-61	2-10	6	5	0	3-3	0	0	0	14	24
Opponents		298	324	622	41.0-137	13-85	5	6-69	15-147	44	41	2	27-30	0	2	0	68	289
Colorado S	t.	352	434	786	65.0-256	25-154	8	10-58	7-51	17	23	1	28-29	0	1	0	39	237

					Punt	ing					Field	d Goa	ıls		Kic	koffs		
Date	Opponent	no.	yds	avg	long	blkd	tb	fc	50 +	i20	md-att	long	blkd	no.	yds	avg	tb	ob
09/02/2023	Washington St.	3	133	44.3	50	0	1	1	1	0	1-1	55	0	8	518	64.8	7	0
09/16/2023	at Colorado	5	242	48.4	54	0	0	1	3	2	2-3	41	0	6	379	63.2	2	0
09/23/2023	at Middle Tenn.	5	201	40.2	49	0	1	2	0	4	1-1	31	0	5	298	59.6	0	0
09/30/2023	Utah Tech	4	179	44.8	49	0	0	2	0	1	2-2	52	0	5	322	64.4	3	0
10/07/2023	at Utah St.	5	217	43.4	51	0	1	0	1	2	1-2	43	0	8	488	61.0	2	0
10/14/2023	Boise St.	3	125	41.7	44	0	1	0	0	1	3-3	49	0	7	450	64.3	6	0
10/21/2023	at UNLV	3	159	53.0	57	0	1	0	3	0	6-6	46	0	7	441	63.0	1	0
10/28/2023	Air Force	4	176	44.0	48	0	0	1	0	2	1-1	29	0	6	366	61.0	1	0
11/03/2023	at Wyoming	3	151	50.3	72	0	0	1	1	2	1-3	30	0	5	315	63.0	3	0
Opponents	}	35	1583	45.2	72	0	5	8	9	14	18-22	55	0	57	3577	62.8	25	0
Colorado S	t.	41	1777	43.3	65	0	2	10	7	12	9-12	55	2	44	2737	62.2	27	0



2023-24 Colorado St. Football Combined Team Statistics All games

Team Results

	ı	i e		i e	i
	Date	Opponent		Score	Att.
	09/02/2023	Washington St.	L	24-50	31497
	09/16/2023	at Colorado	Lot2	35-43	53141
	09/23/2023	at Middle Tenn.	w	31-23	19807
	09/30/2023	Utah Tech	w	41-20	27932
*	10/07/2023	at Utah St.	L	24-44	22864
*	10/14/2023	Boise St.	w	31-30	34901
*	10/21/2023	at UNLV	L	23-25	22585
*	10/28/2023	Air Force	L	13-30	22570
*	11/03/2023	at Wyoming	L	15-24	27905

Rushing

Player	gp	att	gain	loss	net	avg	td	lg	avg/g
Vann Schield	7	74	326	5	321	4.3	3	52	45.9
Avery Morrow	6	65	197	9	188	2.9	1	13	31.3
Kobe Johnson	4	44	142	14	128	2.9	1	13	32.0
Damian Henderson II	1	7	34	3	31	4.4	0	11	31.0
KJ Edwards	1	2	18	0	18	9.0	0	12	18.0
Louis Brown IV	9	2	5	0	5	2.5	0	3	0.6
Peter Montini	8	2	2	0	2	1.0	0	2	0.3
Clay Millen	1	2	3	11	-8	-4.0	0	3	-8.0
Brayden Fowler-Nicolosi	9	26	52	86	-34	-1.3	1	9	-3.8
Team	9	1	0	5	-5	-5.0	0	0	-0.6
Total	9	225	779	133	646	2.9	6	52	71.8
Opponents	9	386	1807	241	1566	4.1	14	53	174.0

Passing

ı assınığ								
Player	gp	effic	comp-att-int	pct	yds	td	lg	avg/g
Brayden Fowler-Nicolosi	9	132.8	234-372-13	62.9	2696	18	76	299.6
Clay Millen	1	92.7	15-24-1	62.5	110	0	16	110.0
Tory Horton	9	241.0	1-2-1	50.0	30	1	30	3.3
Jackson Brousseau	1	100.4	1-2-0	50.0	12	0	12	12.0
Giles Pooler	1	631.6	1-1-0	100.0	24	1	24	24.0
Total	9	132.0	252-401-15	62.8	2872	20	76	319.1
Opponents	9	155.0	207-289-7	71.6	2328	18	76	258.7

Receiving

Player	gp	no.	yds	avg	td	lg	avg/g
Tory Horton	9	77	848	11.0	6	76	94.2
Dallin Holker	9	51	653	12.8	6	42	72.6
Louis Brown IV	9	40	389	9.7	3	46	43.2
Justus Ross-Simmons	9	35	542	15.5	3	75	60.2
Dylan Goffney	8	20	247	12.4	2	41	30.9
Vann Schield	7	9	56	6.2	0	12	8.0
Kobe Johnson	4	4	32	8.0	0	13	8.0
Dawson Menegatti	9	4	35	8.8	0	17	3.9
Vince Brown II	9	4	32	8.0	0	11	3.6
Peter Montini	8	3	21	7.0	0	11	2.6
Avery Morrow	6	2	-6	-3.0	0	0	-1.0
Dane Olson	9	1	16	16.0	0	16	1.8
Caleb Goodie	7	1	-1	-1.0	0	0	-0.1
Jamari Person	3	1	8	8.0	0	8	2.7
Total	9	252	2872	11.4	20	76	319.1
Opponents	9	207	2328	11.2	18	76	258.7

Game Records

Record	Overall	Home	Away	Neutral
ALL GAMES	3-6	2-2	1-4	0-0
CONFERENCE	1-4	1-1	0-3	0-0
NON-CONFERENCE	2-2	1-1	1-1	0-0

Team Statistics

	CSU	ОРР
First Downs	182	213
Rushing	35	93
Passing	134	101
Penalty	13	19
Rushing Yardage	646	1566
Rushing attempts	225	386
Average per rush	2.9	4.1
Average per game	71.8	174.0
TDs Rushing	6	14
Passing Yardage	2872	2328
Comp-Att-Int	252-401-15	207-289-7
Average per pass	7.2	8.1
Average per catch	11.4	11.2
Average per game	319.1	258.7
TDs Passing	20	18
Total offense	3518	3894
Average per play	5.6	5.8
Average per game	390.9	432.7
Kick returns: #-Yards	23-518	11-226
Punt returns: #-Yards	11-143	10-77
Int returns: #-Yards	7-51	15-147
Fumbles-Lost	7-6	14-10
Penalties-Yards	71-630	57-540
Punts-Avg	41-43.3	35-45.2
Time of possession / game	26:07	33:53
3rd-down conversion	51/132	63/137
4rd-down conversion	6/16	5/12
PAT-attempts	(28-29) 97%	(27-30) 90%
2-point conversion-attempts	(1-1) 100%	(2-4) 50%

Interceptions

Player	no.	yds	avg	td	lg						
Dom Jones	2	0	0.0	0	0						
Henry Blackburn	2	0	0.0	0	0						
Chigozie Anusiem	1	3	3.0	0	3						
Jack Howell	1	23	23.0	0	23						
TJ Crandall	1	25	25.0	0	25						
Total	7	51	7.3	0	25						
Opponents	15	147	9.8	2	80						





2023-24 Colorado St. Football Combined Team Statistics All games

Page 2/3 as of Nov 05, 2023

Field Goals								
Player	fg	pct.	01-19	20-29	30-39	40-49	50-99	lg blk
Jordan Noyes	9-12	75.0	0-0	1-1	4-4	3-5	1-2	55 2
Opponents	18-22	81.8	0-0	6-6	3-4	7-8	2-4	55 0

Punting									
Player	no.	yds	avg	lg	tb	fc	i20	50+	blk
Paddy Turner	41	1777	43.3	65	2	10	12	7	0
Total	41	1777	43.3	65	2	10	12	7	0
Opponents	35	1583	45.2	72	5	8	14	9	0

Scoring

				PAT	•				
Player	td	fg	kick	rush	rcv	pass	dxp	saf	pts
Jordan Noyes	-	9-12	23-23	-	-	-	-	-	50
Tory Horton	7	-	-	-	-	1	-	-	42
Dallin Holker	6	-	-	-	-	-	-	-	36
Vann Schield	3	-	-	-	-	-	-	-	18
Justus Ross-Simmons	3	-	-	-	-	-	-	-	18
Louis Brown IV	3	-	-	-	-	-	-	-	18
Kobe Johnson	2	-	-	-	-	-	-	-	12
Dylan Goffney	2	-	-	-	-	-	-	-	12
Brayden Fowler-Nicolosi	1	-	-	-	1	-	-	-	8
Mohamed Kamara	1	-	-	-	-	-	-	-	6
Avery Morrow	1	-	-	-	-	-	-	-	6
Ron Hardge III	1	-	-	-	-	-	-	-	6
Ashton Wolff	-	-	5-6	-	-	-	-	-	5
Total	30	9-12	28-29	0	1	1	0	0	237
Opponents	34	18-22	27-30	0	2	2	0	0	289

Punt Returns					
Player	no.	yds	avg	td	lg
Tory Horton	10	140	14.0	1	79
Dylan Goffney	1	3	3.0	0	3
Total	11	143	13.0	1	79
Opponents	10	77	7.7	0	28

Score by Periods

Score by Periods						
Team	1st	2nd	3rd	4th	ОТ	тот
Colorado St.	58	47	23	102	7	237
Opponents	54	71	66	83	15	289

Kick Returns					
Player	no.	yds	avg	td	lg
Louis Brown IV	9	173	19.2	0	32
Dylan Goffney	7	128	18.3	0	28
Kobe Johnson	5	179	35.8	1	98
Avery Morrow	1	23	23.0	0	23
TJ Crandall	1	15	15.0	0	15
Total	23	518	22.5	1	98
Opponents	11	226	20.5	0	34

All Purpose

All Purpose								
Player	g	rush	rcv	pr	kr	ir	total	avg/g
Tory Horton	9	0	848	140	0	0	988	109.8
Dallin Holker	9	0	653	0	0	0	653	72.6
Louis Brown IV	9	5	389	0	173	0	567	63.0
Justus Ross-Simmons	9	0	542	0	0	0	542	60.2
Dylan Goffney	8	0	247	3	128	0	378	47.3
Vann Schield	7	321	56	0	0	0	377	53.9
Kobe Johnson	4	128	32	0	179	0	339	84.8
Avery Morrow	6	188	-6	0	23	0	205	34.2
TJ Crandall	9	0	0	0	15	25	40	4.4
Dawson Menegatti	9	0	35	0	0	0	35	3.9
Vince Brown II	9	0	32	0	0	0	32	3.6
Damian Henderson II	1	31	0	0	0	0	31	31.0
Peter Montini	8	2	21	0	0	0	23	2.9
Jack Howell	9	0	0	0	0	23	23	2.6
KJ Edwards	1	18	0	0	0	0	18	18.0
Dane Olson	9	0	16	0	0	0	16	1.8
Jamari Person	3	0	8	0	0	0	8	2.7
Chigozie Anusiem	8	0	0	0	0	3	3	0.4
Caleb Goodie	7	0	-1	0	0	0	-1	-0.1
Clay Millen	1	-8	0	0	0	0	-8	-8.0
Brayden Fowler-Nicolosi	9	-34	0	0	0	0	-34	-3.8
Total	9	646	2872	143	518	51	4230	470.0
Opponents	9	1566	2328	77	226	147	4344	482.7

Total Offense

Total Offerise						
Player	g	plays	rush	pass	total	avg/g
Brayden Fowler-Nicolosi	9	398	-34	2696	2662	295.8
Vann Schield	7	74	321	0	321	45.9
Avery Morrow	6	65	188	0	188	31.3
Kobe Johnson	4	44	128	0	128	32.0
Clay Millen	1	26	-8	110	102	102.0
Damian Henderson II	1	7	31	0	31	31.0
Tory Horton	9	2	0	30	30	3.3
Giles Pooler	1	1	0	24	24	24.0
KJ Edwards	1	2	18	0	18	18.0
Jackson Brousseau	1	2	0	12	12	12.0
Louis Brown IV	9	2	5	0	5	0.6
Peter Montini	8	2	2	0	2	0.3
Total	9	626	646	2872	3518	390.9
Opponents	9	675	1566	2328	3894	432.7





2023-24 Colorado St. Football Combined Team Statistics All games

Team Defense

				Та	ckles		Sacks		defens		Fumble	_	blk	
##	Player	gp	ua	а	tot	tfl/yds	no-yds	int-yds	brup	qbh	fr-yds	ff	kick	sa
17	Jack Howell	9	32	56	88	0.5-2		1-23	2	3	1-0	1		
30	Chase Wilson	9	34	52	86	6.5-20	2.5-14		3		1-8			
42	Justin Sanchez	9	32	39	71	3-6			2	1		1		
11	Henry Blackburn	9	27	30	57	4.5-16	1.5-12	2-0			1-0			
9	Nuer Gatkuoth	7	14	32	46	6-35			2	2		1		,
1	Chigozie Anusiem	8	25	16	41	2.5-3		1-3	1					,
8	Mohamed Kamara	9	20	21	41	13-70	10.5-64		1	6	1-5	2		,
15	Ayden Hector	6	23	12	35	3.5-13	1-9		1					
90	Grady Kelly	9	10	22	32	6.5-14	1.5-3						1	
49	Buom Jock	9	11	17	28	0.5-2					1-0			
12	Dominic Morris	7	13	14	27	0.5-1			1					
34	Tony Pierce, Jr.	9	12	14	26	4-11	2-9			1	1-0	1		
7	Dom Jones	9	15	6	21			2-0	3					
96	Marshon Oxley	8	10	11	21	4.5-27	3-22			1		2		
22	TJ Crandall	9	12	6	18	1-1		1-25	2					
20	Jaylen Gardner	9	12	6	18	0.5-0			1					
91	James Mitchell	9	6	10	16	2.5-7	1.5-4				1-0			
3	Ron Hardge III	9	6	6	12				2		1-45			
94	Cam Bariteau	8	4	8	12	2-10	0.5-3			1	1-0			
95	Tyler Quinn	9	1	11	12	0.5-1	0.5 5	•	•				·	
92	Mukendi Wa-Kalonji	9	5	7	12	1-14	1-14	•	•	- 1		•	•	
97	Matt Thomas	9	3	8	11	1-1								
19	Tyrell Grayson	5	4	6	10		•		2	- 1		•	•	•
33	Trey Mejia-Paster	9	3	5	8	•	•	•		1	•			
44	Peter Montini	8	1	2	3	•	•	•	•	-	•	•	•	
24	Dawson Menegatti	9	-	3	3		•		•			Ė		
5	Dallin Holker	9	3		3	•	•	•	•		•	•		
39	DeAndre Gill	2	1	2	3	1-2	•		•			Ė	·	
98	Kennedy McDowell	6	1	2	3		•	•	•	1	•	•	•	
47	Drew Rodriguez	1	1	2	3		•		•			Ė		
93	Hidetora Hanada	2	-	3	3	•	•		•			•		•
37	lace Bellah	2	1	1	2	•	•					Ė		
2	Justus Ross-Simmons	9	2	-	2	•	•		•	- 1		·	•	
16	Brandon Guzman	9	1	•	1		•		•			Ė		
41	Paddy Turner	9	-	1	1	•	•	•	•	- 1	•	•	•	
28	Vann Schield	7	1		1						•			
78	Aaron Karas	8	-	1	1	•		•	•		•	•	•	
83	Bryan Hansen	6	1		1	•	•	•	•	•	•			
23	Jaseim Mitchell	3		1	1	•	•	•	•	•	•	•	•	•
86	Caleb Goodie	7	•	1	1	•	•	•	•		•	•	•	
10	Vince Brown II	9	•			•	•	•	•	•	1-0	•	•	
67	Jordan Noyes	8		•						•	1-0	•	•	
07			353	424	700	6E 3EC	25 154	7 51	22	17	10 50		-	
	Totals Opponents	9	352 298	434 324	786 622	65-256 41-137	25-154 13-85	7-51 15-147	23 41	17	10-58 6-69	8 5	1 2	0





2023-24 Colorado St. Football Team Game-by-Game Comparison All games

Page 1/1 as of Nov 05, 2023

			First [Downs		Rushing	Passing		Total Offense	Return	Turn-
Opponent	Score	Total	Rush	Pass	Pen	Number-Yards	Comp-AttInt	Yards	Plays-Yards	Yards	Overs
Washington St.	24-50	18 / 30	2/8	16/21	0/1	20-37 / 37-90	28-44-2 / 38-50-0	320 / 466	64-357 / 87-556	95 / 73	2/2
Colorado	35-43	24 / 24	5/5	17 / 15	2/4	39-102 / 25-70	35-48-3 / 38-47-1	397 / 348	87-499 / 72-418	127 / 126	4/2
Middle Tenn.	31-23	18 / 26	1/10	16 / 13	1/3	19-33 / 43-151	31-44-1 / 30-41-0	345 / 279	63-378 / 84-430	96 / 0	1/2
Utah Tech	41-20	25 / 18	3/7	20 / 8	2/3	29-104 / 35-164	27-34-2 / 21-33-1	474 / 185	63-578 / 68-349	90 / 0	3/1
Utah St.	24-44	20 / 28	8/14	10 / 13	2/1	26-95 / 55-252	26-57-3 / 19-29-2	225 / 387	83-320 / 84-639	172 / 12	5/4
Boise St.	31-30	21 / 23	2/13	18 / 7	1/3	21-42 / 43-246	32-54-1 / 15-24-2	359 / 138	75-401 / 67-384	25 / 39	1/4
UNLV	23-25	19 / 25	6/11	11 / 14	2/0	31-137 / 46-138	21-33-1 / 27-36-0	235 / 353	64-372 / 82-491	121 / 190	1/1
Air Force	13-30	17 / 18	4/13	13 / 2	0/3	19-42 / 57-261	28-45-0 / 4-7-0	297 / 32	64-339 / 64-293	26/8	1/0
Wyoming	15-24	20 / 21	4/12	13 / 8	3/1	21-54 / 45-194	24-42-2 / 15-22-1	220 / 140	63-274 / 67-334	18 / 71	3/1
Totals	237-289	182 / 213	35 / 93	134 / 101	13 / 19	225-646 / 386-1566	252-401-15 / 207-289-7	2872 / 2328	626-3518 / 675-3894	770 / 519	21 / 17

	3rd Down	4th Down	Time of	TOP	Avg	Avg	Avg	Punting	Penalties	
Opponents	Conversion	Conversion	Possession	Margin	Yds/Rush	Yds/Pass	Yds/Play	Number-Avg	Number-Yards	Sacks
Washington St.	5-14 / 11-17	1-3 / 0-2	22:32 / 37:28	-14:56	1.9 / 2.4	7.3 / 9.3	5.6 / 6.4	5-48.6 / 3-44.3	4-40.0 / 3-20.0	3/1
Colorado	10-20 / 4-13	0-1 / 0-0	34:37 / 25:23	09:14	2.6 / 2.8	8.3 / 7.4	5.7 / 5.8	6-42.2 / 5-48.4	17-182.0 / 10-87.0	4/3
Middle Tenn.	8-15 / 7-17	1-1 / 2-4	26:03 / 33:57	-07:54	1.7 / 3.5	7.8 / 6.8	6.0 / 5.1	5-38.4 / 5-40.2	11-90.0 / 6-65.0	3/1
Utah Tech	3-8 / 7-16	0-1 / 1-3	25:41 / 34:19	-08:38	3.6 / 4.7	13.9 / 5.6	9.2 / 5.1	1-48.0 / 4-44.8	8-80.0 / 4-45.0	3/1
Utah St.	6-19 / 8-17	1-2 / 0-0	27:10 / 32:50	-05:40	3.7 / 4.6	3.9 / 13.3	3.9 / 7.6	6-45.0 / 5-43.4	8-55.0 / 7-70.0	6/1
Boise St.	7-17 / 4-11	0-1 / 0-0	25:37 / 34:23	-08:46	2.0 / 5.7	6.6 / 5.8	5.3 / 5.7	6-42.8 / 3-41.7	11-84.0 / 9-73.0	0/2
UNLV	7-16 / 9-19	1-1 / 1-1	26:05 / 33:55	-07:50	4.4 / 3.0	7.1 / 9.8	5.8 / 6.0	5-37.6 / 3-53.0	4-20.0 / 6-55.0	2/1
Air Force	5-13 / 8-15	0-3 / 1-1	24:02 / 35:58	-11:56	2.2 / 4.6	6.6 / 4.6	5.3 / 4.6	3-49.3 / 4-44.0	5-54.0 / 2-15.0	1/2
Wyoming	0-10 / 5-12	2-3 / 0-1	23:20 / 36:40	-13:20	2.6 / 4.3	5.2 / 6.4	4.3 / 5.0	4-44.5 / 3-50.3	3-25.0 / 10-110.0	3/1
Totals	51-132 / 63-137	6-16 / 5-12	235:07 / 304:53	-69:46	2.9 / 4.1	7.2 / 8.1	5.6 / 5.8	41-43.3 / 35-45.2	71-630.0 / 57-540.0	25 / 13

Note: Game totals are displayed in the format TEAM/OPPONENT for each category



2023-24 Colorado St. Football By Quarter Statistics All games

3rd-Down Conversions

Date	Opponent		Score	Over	all	1st	Qtr	2nd	Qtr	3rd	Qtr	4th	Qtr	Ove	rtime
09/02/2023	Washington St.	L	24-50	5-14	35.7	1-4	25.0	0-3	0.0	0-3	0.0	4-4	100.0	1-2	50.0
09/16/2023	at Colorado	Lot2	35-43	10-20	50.0	1-4	25.0	4-6	66.7	0-2	0.0	4-6	66.7	0-0	0.0
09/23/2023	at Middle Tenn.	W	31-23	8-15	53.3	2-4	50.0	1-4	25.0	4-5	80.0	1-2	50.0	0-0	0.0
09/30/2023	Utah Tech	W	41-20	3-8	37.5	1-1	100.0	0-2	0.0	1-3	33.3	1-2	50.0	0-0	0.0
10/07/2023	at Utah St.	L	24-44	6-19	31.6	1-5	20.0	2-5	40.0	3-6	50.0	0-3	0.0	0-0	0.0
10/14/2023	Boise St.	W	31-30	7-17	41.2	0-4	0.0	1-4	25.0	4-5	80.0	2-4	50.0	0-0	0.0
10/21/2023	at UNLV	L	23-25	7-16	43.8	0-3	0.0	4-7	57.1	1-3	33.3	2-3	66.7	0-0	0.0
10/28/2023	Air Force	L	13-30	5-13	38.5	1-3	33.3	1-3	33.3	1-3	33.3	2-4	50.0	0-0	0.0
11/03/2023	at Wyoming	L	15-24	0-10	0.0	0-2	0.0	0-2	0.0	0-2	0.0	0-4	0.0	0-0	0.0
	Colorado St.			51-132	38.6	7-30	23.3	13-36	36.1	14-32	43.8	16-32	50.0	1-2	50.0
	Opponents			63-137	46.0	14-30	46.7	21-42	50.0	18-35	51.4	10-30	33.3	0-0	0.0

4th-Down Conversions

		:	:	1		1		_				1		1	
Date	Opponent		Score	Ove	erall	1 s	t Qtr	2nd	d Qtr	3rc	d Qtr	4th	Qtr	Over	time
09/02/2023	Washington St.	L	24-50	1-3	33.3	0-0	0.0	0-1	0.0	1-2	50.0	0-0	0.0	0-1	0.0
09/16/2023	at Colorado	Lot2	35-43	0-1	0.0	0-0	0.0	0-0	0.0	0-0	0.0	0-0	0.0	0-0	0.0
09/23/2023	at Middle Tenn.	W	31-23	1-1	100.0	1-1	100.0	0-0	0.0	0-0	0.0	0-0	0.0	0-0	0.0
09/30/2023	Utah Tech	W	41-20	0-1	0.0	0-0	0.0	0-1	0.0	0-0	0.0	0-0	0.0	0-0	0.0
10/07/2023	at Utah St.	L	24-44	1-2	50.0	0-0	0.0	0-0	0.0	1-1	100.0	0-1	0.0	0-0	0.0
10/14/2023	Boise St.	W	31-30	0-1	0.0	0-0	0.0	0-0	0.0	0-0	0.0	0-1	0.0	0-0	0.0
10/21/2023	at UNLV	L	23-25	1-1	100.0	0-0	0.0	1-1	100.0	0-0	0.0	0-0	0.0	0-0	0.0
10/28/2023	Air Force	L	13-30	0-3	0.0	0-1	0.0	0-0	0.0	0-0	0.0	0-2	0.0	0-0	0.0
11/03/2023	at Wyoming	L	15-24	2-3	66.7	0-0	0.0	0-0	0.0	0-0	0.0	2-3	66.7	0-0	0.0
	Colorado St.			6-16	37.5	1-2	50.0	1-3	33.3	2-3	66.7	2-7	28.6	0-1	0.0
	Opponents			5-12	41.7	2-2	100.0	0-1	0.0	0-2	0.0	3-7	42.9	0-0	0.0

Time of Possession

Date	Opponent		Score	Overall	1st Qtr	2nd Qtr	3rd Qtr	4th Qtr	Overtime
09/02/2023	Washington St.	L	24-50	22:32	07:19	03:37	06:54	04:42	00:00
09/16/2023	at Colorado	Lot2	35-43	34:37	09:22	10:41	05:36	08:58	00:00
09/23/2023	at Middle Tenn.	W	31-23	26:03	06:26	04:49	04:11	10:37	00:00
09/30/2023	Utah Tech	W	41-20	25:41	05:09	05:33	06:02	08:57	00:00
10/07/2023	at Utah St.	L	24-44	27:10	05:36	07:53	08:20	05:21	00:00
10/14/2023	Boise St.	W	31-30	25:37	06:17	05:57	05:34	07:49	00:00
10/21/2023	at UNLV	L	23-25	26:05	05:09	10:48	05:38	04:30	00:00
10/28/2023	Air Force	L	13-30	24:02	07:20	07:19	02:33	06:50	00:00
11/03/2023	at Wyoming	L	15-24	23:20	04:53	06:47	02:12	09:28	00:00
	Colorado St.	<u>'</u>	Total	235:07	57:31	63:24	47:00	67:12	00:00
			Avg.	26:07	06:23	07:03	05:13	07:28	00:00
	Opponents		Total	304:53	64:00	85:05	69:58	85:50	00:00
			Avg.	33:53	07:07	09:27	07:46	09:32	00:00





2023-24 Colorado St. Football Red-Zone Results All games

Page 1/1 as of Nov 05, 2023

Colorado St. Inside Opponent Red-Zone

				Times	Times	Total		Rush	Pass	FGs	F	ailed to	o scor	e in	side	RZ
Date	Opponent		Score	In RZ	Scored	Pts	TDs	TDs	TDs	Made	FGA	Down	Int Fu	mb	Half	Game
09/02/2023	Washington St.	L	24-50	2	2	10	1	0	1	1	1	0	0	0	0	0
09/16/2023	at Colorado	L	35-43	5	2	14	2	0	2	0	0	0	2	1	0	0
09/23/2023	at Middle Tenn.	W	31-23	3	3	17	2	0	2	1	1	0	0	0	0	0
09/30/2023	Utah Tech	W	41-20	6	3	20	3	2	1	0	0	1	1	0	0	1
10/07/2023	at Utah St.	L	24-44	3	2	10	1	1	0	1	1	0	0	1	0	0
10/14/2023	Boise St.	W	31-30	3	3	21	3	1	2	0	0	0	0	0	0	0
10/21/2023	at UNLV	L	23-25	4	4	20	2	1	1	2	2	0	0	0	0	0
10/28/2023	Air Force	L	13-30	1	0	0	0	0	0	0	0	1	0	0	0	0
11/03/2023	at Wyoming	L	15-24	2	2	15	2	0	2	0	0	0	0	0	0	0
	Totals 21 of 29	(7	2.4%)	29	21	127	16	5	11	5	5	2	3	2	0	1

Opponents Inside Colorado St. Red-Zone

opponents	mside Colorad		,													
				Times	Times	Total		Rush	Pass	FGs	F	ailed t	o s	core in	side	RZ
Date	Opponent		Score	In RZ	Scored	Pts	TDs	TDs	TDs	Made	FGA	Down	Int	Fumb	Half	Game
09/02/2023	Washington St.	L	24-50	7	5	34	5	3	2	0	0	1	0	1	0	0
09/16/2023	Colorado	L	35-43	4	4	22	2	0	2	2	2	0	0	0	0	0
09/23/2023	Middle Tenn.	W	31-23	3	3	16	2	1	1	1	1	0	0	0	0	0
09/30/2023	Utah Tech	W	41-20	3	2	10	1	0	1	1	1	0	1	0	0	0
10/07/2023	Utah St.	L	24-44	3	3	16	2	0	2	1	1	0	0	0	0	0
10/14/2023	Boise St.	W	31-30	4	4	24	3	3	0	1	1	0	0	0	0	0
10/21/2023	UNLV	L	23-25	4	4	16	1	1	0	3	3	0	0	0	0	0
10/28/2023	Air Force	L	13-30	5	5	30	4	3	1	1	1	0	0	0	0	0
11/03/2023	Wyoming	L	15-24	5	4	24	3	1	2	1	1	1	0	0	0	0
	Totals 34 of 38	3 (8	9.5%)	38	34	192	23	12	11	11	11	2	1	1	0	0



2023-24 Colorado St. Football Games Played All games

##	Player	GP-GS	WSU	CU	MTSU	UTTECH	USU	Boise	UNLV	USAFA	UW
0	Kobe Johnson	4/1	XXX	XXX	XXX		START				
1	Chigozie Anusiem	8/8	START		START	START		START	START	START	
2	Justus Ross-Simmons	9/6	START	START	START	START	XXX	XXX	XXX	START	START
3	Ron Hardge III	9/2	XXX		START	XXX	XXX	XXX	XXX	XXX	XXX
4	Louis Brown IV	9/6	START	START	START	XXX	START		START	XXX	XXX
5	Dallin Holker	9/9	START	START	START	START	START	START	START	START	START
6	Dylan Goffney	8/6	XXX		XXX	START	START	START	START	START	START
7	Dom Jones	9/3	START	XXX	XXX	XXX	XXX	START	XXX	XXX	START
8	Mohamed Kamara	9/8	START	START	XXX	START	START	START	START	START	START
8	Jackson Brousseau	1/0				XXX					
9	Nuer Gatkuoth	7/7	START	START	START	START	START	START		START	
10	Vince Brown II	9/0	XXX	XXX	XXX	XXX	XXX	XXX	XXX	XXX	XXX
11	Henry Blackburn	9/9	START	START	START	START	START	START	START	START	START
11	Clay Millen	1/1	START								
12	Giles Pooler	1/0			XXX						
12	Dominic Morris	7/3	XXX	XXX	XXX	XXX	START	START			START
13	Jordan Williams	6/0	XXX	XXX	XXX	XXX	XXX				XXX
14	Tory Horton	9/9	START	START	START	START	START	START	START	START	START
15	Ayden Hector	6/4	START	START	START	START	XXX				XXX
15	Jackson Stratton	0/0									
16	Brandon Guzman	9/0	XXX	XXX	XXX	XXX	XXX	XXX	XXX	XXX	XXX
16	Brayden Fowler-Nicolosi	9/8	XXX	START	START	START	START	START	START	START	START
17	Jack Howell	9/9	START	START	START	START	START	START	START	START	START
17	Brig Hartson	0/0									
18	Silas Evans	0/0									
19	Tyrell Grayson	5/1	XXX				XXX	XXX	START	XXX	
20	Jaylen Gardner	9/0	XXX	XXX	XXX	XXX	XXX	XXX	XXX	XXX	XXX
22	TJ Crandall	9/5	XXX	XXX	XXX	START	START	XXX	START	START	START
23	Jaseim Mitchell	3/0	XXX	XXX	XXX						
24	Dawson Menegatti	9/0	XXX	XXX	XXX	XXX	XXX	XXX	XXX	XXX	XXX
24	Trey Vincent	0/0									
25	Avery Morrow	6/4	START	START	START				START	XXX	XXX
26	Ryan McConnell	0/0									
27	Dylan Phelps	0/0									
28	Vann Schield	7/3			XXX	XXX	XXX	START	XXX	START	START
29	Justin Marshall	0/0									
29	Jett Vincent	0/0									
30	Chase Wilson	9/9	START	START	START	START	START	START	START	START	START
31	Corey Lambert, Jr.	0/0									
31	Jordan Smith	0/0									
32	Dante Scott	0/0									
33	Trey Mejia-Paster	9/0	XXX	XXX	XXX	XXX	XXX	XXX	XXX	XXX	XXX
33	Keegan Holles	0/0									
34	Tony Pierce, Jr.	9/3	XXX	XXX	START	XXX	XXX	XXX	START	XXX	START
34	Damian Henderson II	1/0				XXX					
36	Mychai Williams	0/0									
36	Will Hutchison	0/0									
37	Jace Bellah	2/0	XXX						XXX		
38	Liam Huber	0/0									
39	DeAndre Gill	2/0							XXX		XXX
40	KJ Edwards	1/0					XXX				
41	Paddy Turner	9/0	XXX	XXX	XXX	XXX	XXX	XXX	XXX	XXX	XXX
41	Tyson Williams	0/0									
42	Justin Sanchez	9/9	START	START	START	START	START	START	START	START	START
43	Nate Weyand	0/0									
44	Peter Montini	8/0	XXX	XXX	XXX	XXX	XXX	XXX		XXX	XXX
46	Clay Nanke	2/0	XXX						XXX		
46	Cody Pettitt	0/0									
47	Drew Rodriguez	1/0						XXX			
49	Buom Jock	9/0	XXX	XXX	XXX	XXX	XXX	XXX	XXX	XXX	XXX



2023-24 Colorado St. Football Games Played All games

##	Player	GP-GS	WSU	CU	MTSU	UTTECH	USU	Boise	UNLV	USAFA	UW
50	Josh Ayers	0/0									
51	Niko Lopez	0/0									
52	Rocco Schramm	0/0									
53	Whitefield Powell	0/0									
54	Aubrey Scott	0/0									
55	Andrew Laurich	0/0									
56	Kenyon Agurs	0/0									
57	Trevyn Heil	0/0									
59	Jakob Belton	0/0									
59	Mulumba Wa-Kalonji	0/0									
60	Cameron Cooper	3/0	XXX	XXX		XXX					
60	Morgan Tribbett	0/0									
61	Sammy Norris	0/0									
61	Jake Dennis	9/0	XXX	XXX	XXX	XXX	XXX	XXX	XXX	XXX	XXX
62	Moritz Oberhofer	0/0									
64	Bobby Lawrence	9/0	XXX	XXX	XXX	XXX	XXX	XXX	XXX	XXX	XXX
65	Cameron Jackson	0/0									
66	Drew Cannon	9/9	START	START	START	START	START	START	START	START	START
66	Brycen Heil	0/0									
67	Jordan Noyes	8/0	XXX	XXX	XXX		XXX	XXX	XXX	XXX	XXX
68	Drew Moss	9/9	START	START	START	START	START	START	START	START	START
69	Ethen Erickson	0/0									
70	Teivis Tuioti	7/0			XXX	XXX	XXX	XXX	XXX	XXX	XXX
71	Brian Crespo-Jaquez	1/0				XXX					
72	Christian Martin	0/0			•••	7001					
73	Oliver Jervis	9/9	START	START	START	START		START	START	START	START
74	Tanner Morley	0/0									
75	Jacob Gardner	9/9	START	START	START	START		START	START	START	START
76	Keegan Hamilton	1/0			3171111	XXX	317.111		3171111	317411	
77	Saveyon Henderson	9/9	START	START	START	START	START	START	START	START	START
78	Aaron Karas	8/0	XXX		XXX	XXX	XXX	XXX	XXX	XXX	XXX
79	Aitor Urionabarrenechea	0/0									
80	Matt Greenwald	0/0									
81	Dane Olson	9/0	XXX	XXX	XXX	XXX	XXX	XXX	XXX	XXX	XXX
82	Lavon Brown	0/0									
83	Bryan Hansen	6/0				XXX	XXX	XXX	XXX	XXX	XXX
83	Terryonte Taylor	0/0									
84	Stephon Daily	0/0									
86	Caleb Goodie	7/1			XXX	START	XXX	XXX	XXX	XXX	XXX
87	Mason Muaau	1/0			7000	XXX				7001	
88	Mekhi Fox	0/0			•••			:			
	Jamari Person	3/0		 XXX		 XXX	 XXX				
90	Grady Kelly	9/9	START	•	START	:		:		START	START
91		9/2	XXX	XXX	XXX	XXX	XXX	XXX	XXX	START	START
92	Mukendi Wa-Kalonji	9/2	XXX	XXX	XXX	XXX	XXX	XXX	XXX	XXX	XXX
93		2/0								XXX	XXX
94	Cam Bariteau	8/8	START	 START	 START	 START	 START	 START	 START	:	
95	Tyler Quinn	9/0	XXX	XXX	XXX	XXX	XXX	XXX	XXX	XXX	XXX
95	Ashton Wolff	1/0				XXX				:	
96	Marshon Oxley	8/0	XXX		XXX	XXX	 XXX	 XXX	 XXX	 XXX	 XXX
97	Matt Thomas	:		 XXX	:	XXX		XXX		:	
		9/0	XXX	:	XXX	:	XXX	:	XXX	XXX	XXX
98	Kennedy McDowell	6/0	XXX	XXX	XXX	XXX	XXX	XXX			
99	Javion Smith-Combs	0/0									

