# SAN DIEGO STATE AZTECS 2012 FOOTBALL GAME NOTES

San Diego State Media Relations | Fowler Athletics Center, Suite 3014 | 5302 55th Street | San Diego, CA 92182-4309 | 619-594-5547 Official Website: GoAztecs.com | Facebook: Facebook.com/goaztecs | Twitter: @GoAztecs, @AztecsPR (media only)

I8 Conference Championships | Two Consecutive Bowl Game Appearances | MW-Record 138 NFL Draft Picks

# GAME INFORMATION

Date / Time: Saturday, Oct. 13, 2012 / 3:30 p.m. PT Site: San Diego, Calif. / Qualcomm Stadium (aka: Aztec Warrior Stadium) (54,000)

- TV: Time Warner Sports CableNet Talent: Ari Wolfe (pxp), J.J. Stokes (analyst), Jason Bott (producer)
- Radio: KOGO, 95.7 FM & AM 600 Talent: Ted Leitner (pxp), Chris Ello (analyst), Kevin O'Connell (sideline)

Live Stats: GoAztecs.com

Twitter Updates: twitter.com/GoAztecs (public) / twitter.com/AztecsPR (media)

Series: San Diego State leads, 18-13 San Diego: San Diego State leads, 9-7 Fort Collins: San Diego State leads, 9-6 Neutral: no meetings

Last Meeting: SDSU 18, CSU 15 on 11/12/11 Note: San Diego State has won the last three meetings and six of the last seven. The last two games have been decided by a total of eight points and four of the last five games have been decided by five points or less. Rocky Long is 3-1 in his last four games against the Rams.

# TABLE OF CONTENTS

Media Schedule	2
Notes	3-14
Head Coach Rocky Long	15
Coaching Staff	16
Roster	17-18
Depth Chart	19
Recaps	20-25
Player Bios	
Statistics	
Last Time it Happened	57-59

# SAN DIEGO STATE (3-3; I-1 Mountain West)

Ranking: nr/nr (AP/Coaches); Sagarin: 67 Last Game: vs. Hawai'i - W, 52-14 Next Game: at Nevada, 7:30 p.m. PT, CBSSN

#### Head Coach: Rocky Long

Career Record: 76-77 / 13th season SDSU Record: 11-8 / 2nd season vs. Colorado State: 5-6

#### 2012 LEADERS

Rushing: Adam Muema 97 car., 597 yds., 7 TD Passing: Ryan Katz: 80-137, 1,147 yds, 11 TD Receiving: Gavin Escobar: 17 rec., 254 yds., 2 TD Tackles: Nat Berhe: 39 tackles, 2 TFL, 1 FR, 3 PBU Leon McFadden: 30 tackles, 3 INT, 6 PBU, 1 FF

#### COLORADO STATE (1-5; 0-2 Mountain West) Ranking: nr/nr (AP/Coaches); Sagarin: 145 Last Game: vs. Fresno State - L, 7-28 Next Game: vs. Hawai'i, 5 p.m. MT, KTVD

#### Head Coach: Jim McElwain

Career Record: 1-5 / 1st season Colorado State Record: 1-5 / 1st season vs. San Diego State: 0-0

#### 2012 LEADERS

Rushing: Chris Nwoke: 42 car., 162 yds., 0 TD Passing: Garrett Grayson: 75-129, 885 yds., 7 TD Receiving: Charles Lovett: 23 rec., 267 yds., 2 TD Tackles: Lanston Tanyi: 45 tackles, 2 FR, 1 TFL Aaron Davis: 44 tackles, 4 TFL, 1 FR

# THE SET-UP

San Diego State (3-3; 1-1 MW) enters the second half of the season on Saturday when it entertains longtime rival Colorado State (1-5; 0-2 MW) at Qualcomm Stadium. Kickoff for the homecoming game is set for 3:30 p.m. PT. The game will be televised by Time Warner Cable SportsNet, with radio coverage provided by KOGO 95.7 FM & AM 600. Tickets, starting at \$8, are available through the normal outlets, including GoAztecs.com, SDSU ticket office at Qualcomm Stadium and Ticketmaster.

Note the 3:30 p.m. PT kickoff time has changed from the original schedule time of 4 p.m. PT, released prior to the beginning of the season. The time change was made to accommodate television.

The Aztecs snapped a brief two-game losing streak with by dominating Hawai'i, 52-14, last Saturday at the Q. SDSU jumped out to a 21-0 lead and outgained the Warriors, 412-173, in the contest. The San Diego State defense forced three turnovers, held Hawai'i to 2-for-11 on third-down situations and limited the Warriors to 12 first downs in the game.

On offense, the Aztecs were balanced, rushing for 194 yards and five touchdowns and passing for 218, while playing turnover-free football for the third time this season. Senior quarterback Ryan Katz rushed for 57 yards and a career-high three touchdowns and was 15-of-29 for 190 yards and two scores through the air.

Colorado State is 1-5 on the season but played Fresno State close for much of the game last week before falling, 28-7. The Rams own a victory this season over Pac-12 member Colorado.

Saturday marks the 32nd all-time meeting between San Diego State and Colorado State as the two teams have have met in 20 of the previous 21 seasons (1998 is the exception). The Aztecs have won three straight in the series and six of the last seven encounters between the teams. Four of the last five games in the series have been decided by five points or less.

2012 SC	2012 SCHEDULE/RESULTS						
Date		Opponent	Site	τν	Time	Series	Note
Sept. 1		at (rv/rv) Washington	Seattle, Wash.	Pac-12 Net.	L, 12-21	UW, 3-0	Aztecs trail 14-0 10 mins. in;
	VV	Huskies	CentruyLink Field				Turnovers: SDSU 3, UW 1
Sept. 8		ARMY	San Diego, Calif.	NBCSN	W, 42-7	SDSU, 2-0	SDSU hands Army worst loss since
	ARMY	Black Knights	Qualcomm Stadium				'07; Defense forces 3 Black Knight TO
Sept. 15		NORTH DAKOTA	San Diego, Calif.	KUSI	W, 49-41	SDSU, 1-0	Aztecs post 533 yards of offense
		Fighting Sioux	Qualcomm Stadium				8th highest scoring game in his. (90)
Sept. 22	- <u> </u>	(-/rv) SAN JOSE STATE	San Diego, Calif.	KUSI	L, 34-38	SJSU, 19-15-2	Muema rushes for 202; SDSU 272
	123	Spartans	Qualcomm Stadium				SJSU has 253 KOR yards, 1 TD
Sept. 29	mark	at Fresno State	Fresno, Calif.	KUSI	L, 40-52	SDSU, 27-21-4	SDSU jumps out to 14-0 lead; re-
	人的方法	Bulldogs	Bulldog Stadium				turn 2 INT for TD; SDSU: 5 TOs
Oct. 6	SIL R	HAWAI'I	San Diego, Calif.	CBSSN	W, 52-14	SDSU, 16-9-2	Aztecs score first 21 points; Outgain
	3º ⊓ ∛	Warriors	Qualcomm Stadium				UH 412-173; Katz TDs: 3 rush, 2 pass
Oct. 13	25	COLORADO STATE	San Diego, Calif.	TWCSN	3:30 p.m. PT	SDSU, 18-13	Aztecs are 6-1 in last 7 vs. CSU;
	000	Rams	Qualcomm Stadium				SDSU has 142 pts. in last 5 meeting
Oct. 20		at Nevada	Reno, Nev.	CBSSN	7:30 p.m. PT	Tied, 2-2	SDSU's 1st trip to Reno since 1945
	· 🔨 🗄	Wolfpack	Mackay Stadium				Aztecs won last 2 (1995 & 2004)
Oct. 27	TILLAUGY	UNLV	San Diego, Calif.	TWCSN	5 p.m PT	SDSU, 13-8	SDSU has won 8 of last 10 in
		Rebels	Qualcomm Stadium				series and 5 straight at home
Nov. 3	153	at Bolse State	Boise, Idaho	CBSSN	8:30 p.m. MT	BSU, 1-0	BSU cashed in on 3 SDSU 1st quarter
	BOILS .	Broncos	Bronco Stadium				TO's last year in 52-35 win in SD
Nov. 10	FALCONS	AIR FORCE	San Diego, Calif.	NBCSN	12:30 p.m. PT	AFA, 19-11	SDSU has won 2 straight in series
		Falcons	Qualcomm Stadium				for first time since 2003-04
Nov. 24		at Wyoming	Laramie, Wyo.	TWCSN	1:30 p.m. MT	WYO, 18-15	WYO has won 5 of 8; SDSU snapped
		Cowboys	War Memorial Stadium				3-gm losing streak in WYO in '10

Phone: (619) 594-5547 Fax: (619) 582-6541 **Overnight Address:** Aztec Athletics Center, Suite 3014 5302 55th Street San Diego, CA 92182-4309 Website: GoAztecs.com Twitter (Media): twitter.com/AztecsPR Mike May\* | Asst. AD/Media Relations Director Office: (619) 594-5547 Cell: (619) 957-8372 E-Mail: mmay@mail.sdsu.edu Jamie McConeghy\* | Asst. Media Relations Director Office: (619) 594-4348 Cell: (607) 435-5577 E-Mail: jmcconeg@mail.sdsu.edu TBA ^ | Asst. Media Relations Director Office: (619) 594-2576 Cell: TBA E-Mail: TBA Dave Kuhn | Asst. Media Relations Director **Office:** (619) 594-5242 E-Mail: dkuhn@mail.sdsu.edu Darin Wong | Asst. Media Relations Director **Office:** (619) 594-5548 E-Mail: dwong@mail.sdsu.edu Victoria Valencia | Administrative Asst. Office: (619) 594-5547 E-Mail: vvalencia@mail.sdsu.edu Beau Bearden | Media Relations Asst. Office: (619) 594-1928 E-Mail: bbearden@mail.sdsu.edu Dave Berry | Coordinator of Multimedia Productions Office: (619) 594-2428 E-Mail: dberry@mail.sdsu.edu \* primary football contacts; ^ secondary contact

# AZTEC WEEKLY LUNCHEON

Each Tuesday during the football season, SDSU holds a media luncheon in the football recruiting lounge of the Fowler Athletics Center. The luncheon begins at 11:40 a.m. with food being served, followed by coach Long addressing the media at noon. Select players follow. The news conference is carried live on the official athletic department website, GoAztecs.com.

# MOUNTAIN WEST TELECONFERENCE

Weekly teleconferences featuring San Diego State coach Rocky Long and the other nine Mountain West head coaches are scheduled every Tuesday, beginning Aug. 28 through Nov. 27.

This service is for accredited members of the media only. For more information contact the SDSU or MW media relations office.

#### WEEKLY SCHEDULE (PT)

9:00 a.m.	Moderator opens call
9:02 a.m.	Jim McElwain, Colorado State
9:10 a.m.	Norm Chow, Hawai'i
9:18 a.m.	Troy Calhoun, Air Force
9:26 a.m.	Tim DeRuyter, Fresno State
9:34 a.m.	Bobby Hauck, UNLV
9:42 a.m.	Rocky Long, San Diego State
9:50 a.m.	Dave Christensen, Wyoming
9:58 a.m.	Bob Davie, New Mexico
10:06 a.m.	Chris Ault, Nevada
10:14 a.m.	Chris Petersen, Boise State

## WEEKLY MEDIA SCHEDULE

All practices are closed to both the public and the media with the lone exception being the first 20 minutes of Tuesday and Wednesday's workouts (media only). Members of the media planning to attend Tuesday or Wednesday's practice will need to call the media relations office to be placed on a list to gain access to the practice fields.

Post-practice interview requests should be submitted to the San Diego State media relations office no later than 10 a.m. on the day of the potential interview. Other interview requests must be made at least 24 hours in advance.

Red indicates a show that Rocky Long and/or SDSU football players appear on. Green indicates media opportunity for television network broadcasting Saturday's game. \* - indicates event is simulcast live on GoAztecs.com. ^-indicates quotes from event will be available on GoAztecs.com.

#### MONDAY (starting Oct. 8):

NO PRACTICE. All SDSU student-athlete features should take place on this day. Please submit player requests by 5 p.m. on Sunday. Outside of this window, student-athletes will only be available at Tuesday's news conference or briefly after Tuesday's practice.

#### TUESDAY:

- 9:42 a.m. 9:50 a.m. PT Rocky Long on MW conference call. Contact the SDSU media relations office for details. This is the best opportunity for out of town media to get interviews with Rocky Long.
- \* ^ Noon PT Rocky Long weekly news conference (Fowler Athletics Center, 2nd floor recruiting lounge). Tuesday's news conference will preview the upcoming game.
- \* ^ 12:20 p.m. PT SDSU student-athlete news conference (Fowler Athletics Center, 2nd floor recruiting lounge).
- 4 p.m. PT 4:20 p.m. PT Media who cover SDSU athletics on a regular basis are allowed to attend and shoot the first 20 minutes of practice. Exact times will be provided the day of.
- TBD Post-practice interviews (Fowler Athletics Center, 2nd floor recruiting lounge). Student-athletes available for a brief time after practice. Players who participated in the news conference are not available post-practice.
- San Diego State news conference available on Dragonfly System (contact SDSU media relations for details).

#### WEDNESDAY: ---FINAL DAY OF STUDENT-ATHLETE AVAILABILITY FOR THE WEEK---

- 4 p.m. PT 4:20 p.m. PT Media who cover SDSU athletics on a regular basis are allowed to attend and shoot the first 20 minutes of practice. Exact times will be provided the day of.
- TBD Post-practice interviews (Fowler Athletics Center, 2nd floor recruiting lounge). Rocky Long and assistant coaches available upon request after practice. Very limited availability for coach Long due to his radio show.
- \*7 p.m. 8 p.m. PT The Rocky Long Show on AM 600 KOGO live from Hooleys Irish Pub and Grill in La Mesa at Grossmont Center.

#### THURSDAY: ---FINAL DAY OF ROCKY LONG/ASSISTANT COACHES AVAILABILITY---

- Noon PT Conference call for TV crew producing Saturday's game, ROAD GAMES ONLY. Available only if requested in advance and must be set up by television crew.
- TBD Post-practice interviews (Fowler Athletics Center, 2nd floor recruiting lounge). Rocky Long and assistant coaches available upon request after practice.

#### FRIDAY: --- NO MEDIA AVAILABILITY---

Noon PT – TV crew producing Saturday's game, HOME GAMES ONLY. Available only if requested in advance and will be conducted in person and on campus.

#### SATURDAY:

Postgame availability only. The SDSU locker room is closed at all times for both home and road games. For home games, all interviews will take place in the postgame interview room (top of Ramp A). For road games, interviews will take place at a designated area adjacent to the locker room. Please submit interview requests to a member of the SDSU media relations office by the midway point of the fourth quarter.

#### SUNDAY:

- 6:30 p.m. PT Rocky Long informal meeting with the media to review Saturday's game at a location TBD (RSVP with the SDSU media relations office by Sunday morning at 10 a.m. PT).
- SDSU highlights/postgame sound available on Dragonfly System. Contact the media relations office for details.
- Media outlets from outside the San Diego market who would like to speak to coach Long should submit their requests no later than 2 p.m. PT on Sunday, as Long will not be available, except briefly in person, after Monday.

## **STORYLINES**

- San Diego State and Colorado State meet for the 32nd time in school history on Saturday. For the Aztecs, which lead the series 18-13, it is the sixth-most common opponent among active schools. The only teams SDSU has faced more often are Fresno State (52), New Mexico (38), Brigham Young (35), San Jose State (36) and Wyoming (33). The 18 victories are the third-highest against any opponent, trailing only Fresno State (27) and New Mexico (23).
- Despite heavy personnel losses from a year ago, the San Diego State offense is scoring at remarkable rates. The Aztecs rank 25th nationally in scoring offense (38.17) and have posted their highest scoring total through the first six games since 1996, a span of 16 seasons.
- Although the defensive unit has struggled at times this season, the SDSU unit is coming off one of the most impressive performances in recent memory. San Diego State allowed just 173 yards of total offense in the victory over Hawai'i on Saturday and allowed an average of just 2.98 yards per play. That is the lowest per play average allowed by an SDSU squad since Nicholls State (2.71 ypp) on Sept. 4, 2010, the lowest against a FBS opponent since Colorado State (2.97 ypp) on Oct. 16, 2004 and the 33rd lowest average in the Division I era.
- San Diego State's defense ranks 10th nationally in turnovers forced this season with 14. The unit has forced seven turnovers in the last two games.
- Aztec running back Adam Muema ranks 27th nationally in rushing yards per game (99.50) and is fifth in the country among sophomores.
- Saturday marks the annual Homecoming game for San Diego State University. The Aztecs have struggled recently in the annual contest, posting just a 1-8 record in the last nine homecoming games (the victory during that stretch was a 27-25 win over Air Force in 2010). SDSU has not done itself any favors as the Aztecs have played a nationally-ranked opponent on four of those occasions. This marks the 74th Homecoming game for San Diego State, which enters Saturday with a 44-27-2 record.

• A reminder that halftime will be extended five minutes to 25 minutes on Saturday to accommodate Homecoming festivities.

# **OBSCURE NOTES OF THE WEEK**

- San Diego State enjoyed a +3 turnover margin in Saturday's victory over Hawai'i. The Aztecs did not turn the ball over, while forcing three Warrior lost fumbles. It marked the 62nd time in the Division I era that SDSU has been +3 or better in the turnover category and the Aztecs have a 56-6 record in those games. San Diego State has won the last five games in which it has been +3 or better in the category, dating back to a Nov. 22, 2008 loss at TCU.
- Against Hawai'i, the Aztecs played turnover free ball for the third time this season and the 49th time in the Division I era. San Diego State is now 38-11 since 1969 when not committing a turnover in the game.
- Head coach Rocky Long and offensive coordinator Andy Ludwig now have eight turnover free games since the pair moved to their current positions prior to the 2011 season. With eight turnover-free games under his watch, Long has been the head coach for the second most turnover-free SDSU games in the Division I era (Ted Tollner 14). The Aztecs are 7-1 under Long and Ludwig when not committing a turnover.

# **PROGRAM TIDBITS**

Entering the games this weekend, San Diego State has compiled the nation's second-highest winning percentage in combined football and men's basketball since the beginning of the 2010-11 academic year. San Diego State is a combined 80-23 (77.7 percent) and trails only Ohio State in the two sports since the beginning of the 2010 football season. See chart below

Top Football & Men's Basketball Records Since Fall, 2010 (as of 10/6)				•	Top Football, Men's Basketball & Women's Basketball Records Since Fall, 2011 (as of 10/6)			
1.	Ohio State	77-19	80.2	1.	Baylor	83-12	87.4	
2.	San Diego State	80-23	77.7	2.	Stanford	76-16	82.6	
3.	Brigham Young	79-25	76.0	3.	Kentucky	72-21	77.4	
4.	North Carolina	80-27	74.8	4.	Notre Dame	70-21	76.9	
5.	Wisconsin	77-26	74.8	5.	Brigham Young	66-21	75.9	
6.	Syracuse	76-26	74.5	6.	Ohio State	68-22	75.6	
7.	Missouri	74-27	73.3	7.	San Diego State	62-23	72.9	
8.	Temple	69-26	72.6		Duke	62-23	72.9	
9.	Kentucky	79-30	72.5	9.	Michigan State	64-25	71.9	
10.	Alabama	73-28	72.3	10.	North Carolina	63-25	71.6	

Adding the success of the women's basketball program at SDSU, which has advanced to NCAA Tournament play in two of the last three seasons, further demonstrates the department's overall success. Combining football, men's basketball and women's basketball records since the beginning of last season, San Diego State owns the seventh-best winning percentage in the country, trailing only Baylor, Stanford,

# MOUNTAIN WEST STANDINGS

Rk.	Team	MW	Overall
1.	Nevada	2-0	5-1
	Fresno State	2-0	4-2
3.	Boise State	1-0	4-1
	UNLV	1-0	1-5
5.	San Diego State	1-1	3-3
	Air Force	1-1	2-3
7.	New Mexico	0-1	3-3
	Wyoming	0-1	1-4
9.	Hawai'i	0-2	1-4
	Colorado State	0-2	1-5

#### Saturday, October 6

Navy 28, at Air Force 21 (OT)	CBS
Boise State 40, at Southern Miss 14	FOXSN
at New Mexico 35, Texas State 14 GoLd	obos.com
*at Nevada 35, Wyoming 28	
*Fresno State 28, at Colorado State 7	TWCSN
at Louisiana Tech 58, UNLV 31	ESPN3
at San Diago State 52, Hawaili 14	CDCCN

#### Saturday, October 13

*Nevada at UNLV, Noon	TWCSN
*Fresno State at Boise State, 12:30 p.m.	NBCSN
*Colorado State at SDSU, 3:30 p.m.	TWCSN
*Air Force at Wyoming, 4 p.m.	RS
*New Mexico at Hawai'i, 9 p.m.	RS

#### **SDSU Non-Conference Opponents**

Team	Conference	Overall
Washington	1-1	3-2
North Dakota	1-2	3-3
Army	0-0	1-4
San Jose State	0-0	4-1

#### Saturday, October 6

at Army 34, Boston College 31	CBSSN
*at E. Wash. 55, North Dakota 17	BSTV
*at Oregon 52, Washington 21	ESPN

#### Saturday, October 13

Kent State at Army, 9 a.m.	CBSSN
*Utah State at San Jose State, 1 p.m.	ERT
*No. Arizona at North Dakota, 1:05 p.m.	BSTV
*USC at Washington, 4 p.m.	FOX

\* - League game; ^ - note that all game times are Pacific Time Zone

# COLLEGE PRESSBOX.COM

CollegePressBox.com is the official media website for Mountain West football. Access and download weekly game notes, quotes, statistics, media guide headshots, logos and more for the conference and each of its 10 member schools throughout the season. Login information will be distributed by the conference office to accredited media or you can apply for a password by sending an e-mail to password@collegepressbox.com.

COLORAD		
Sept. 1	vs. Colorado	W, 22-17
Sept. 8	North Dakota State	L, 7-22
Sept. 15	at San Jose State	L, 20-40
Sept. 22	Utah State	L, 19-31
Sept. 29	at Air Force*	L, 21-42
Oct. 6	Fresno State*	L, 7-28
Oct. 13	at San Diego State*	3:30 p.m. PT
Oct. 27	Hawai'i*	4 p.m. MT
Nov. 3	at Wyoming*	2:30 p.m. MT
Nov. 10	UNLV*	4 p.m. PT
Nov. 17	at Boise State*	1:30 p.m. MT
Nov. 24	New Mexico*	5 p.m. MT

# TEAM COMPARISON (2012)

(National rankings in parenthesis)					
Category San Diego Record Conference	<b>State</b> 3-3 1-1	Colorado State 1-5 2-2			
Scoring Offense 38.17 Scoring Defense 28.83 ( Scoring Differential +		16.00 (115) 30.00 (T-87) -14.00			
Rushing Offense227.17Passing Offense195.83Total Offense423.00Passing Efficiency145.09	3 (96) ) (49)	96.17 (114) 228.50 (64) 324.67 (106) 129.42 (77)			
Rushing Defense115.17Passing Defense274.00Total Defense389.17Passing Eff. Def.147.62	(101) 7 (61)	214.33 (108) 209.50 (39) 423.83 (85) 144.19 (96)			
Net Punting37.58Punt Returns10.00Kickoff Returns23.38Punt Return Def.6.33Kick Return Def.23.47	) (48) 3 (38) 3 (51)	36.79 (71) 4.00 (101) 22.32 (50) 10.46 (93) 25.00 (T-107)			
Fumbles Lost6 (Passes Intercepted6 (Fumbles Recovered8Turnovers Lost10 (	T-51) T-82) T-39) (T-5) T-65) T-10) T-29)	5 (T-62) 5 (T-58) 2 (T-103) 3 (T-11) 10 (T-65) 9 (T-66) -0.17 (T071)			
Sacks2.00 (Tackles for Loss7.17 (Sacks Allowed3.50 (TTFL Allowed6.00 (	T-26) -113)	1.83 (T-68) 4.17 (T-112) 3.67 (117) 6.50 (T-96)			
First Downs Off.         22.33 (           First Downs Def.         21.67 (           3rd Down Conv. %         45.78           4th Down Conv. %         50.00 (           3th Conv. % Def.         43.24           4th Conv. % Def.         30.00 (	T-80) 3 (37) (T-57) 4 (87)	17.67 (T-102) 23.17 (T-94) 35.71 (T-91) 50.00 (T-57) 51.00 (112) 57.14 (78)			
Fewest Penalties 6.17 ( Fewest Penalty Yds. 56.33		6.67 (75) 64.67 (T-89)			
Red Zone Offense 86.96 ( Red Zone Defense 78.26 (		90.00 (T-17) 80.77 (T-62)			
Time of Possession 31:17	7 (40)	26:35 (110)			

Kentucky, Notre Dame, Brigham Young and Ohio State. See chart above

The Aztecs have posted a 20-12 record since the beginning of the 2010 season after needing 68 games to claim 20 victories prior to 2010 (SDSU went 20-48 during that stretch from the fourth game of the 2004 season through the end of 2009 campaign). The 20-12 record since the beginning of the 2010 season is tied for the 39th-best mark in the country and is the third-best in the state of California during that time.

#### State of California Universities Football Record Since Fall, 2010 (as of 10/7)

1.	Stanford	27-4	87.1
2.	USC	22-8	73.3
3.	San Diego State	20-12	62.5
4.	Fresno State	16-15	51.6
5.	California	14-17	45.2
6.	UCLA	14-18	43.8
7.	San Jose State	10-20	33.3

- Through 19 games, Rocky Long has an 11-8 record as SDSU's head coach. That is the best 19-game start to a coaching career at San Diego State since Claude Gilbert opened his tenure with a 15-3-1 record in the 1973 and 1974 seasons.
- SDSU opens the 2012 campaign after advancing to bowl games each of the last two seasons (Poinsettia Bowl in 2010 and New Orleans Bowl in 2011). San Diego State has never gone to bowl games in three consecutive years.
- The Aztecs play seven home games in 2012, which ties for the program's highest number since 1976.
   SDSU concluded a three-game homestand in September, its longest in a decade, against San Jose State.
- Despite serving as an assistant coach at San Diego State for two seasons (2009-10), Rocky Long is currently the second-winningest coach in Mountain West history. Long has 73 wins while a member of the league, trailing only TCU's Gary Patterson (77 wins). With TCU no longer in the league, Long needs four victories to tie the record and five to break it. The other nine active coaches in the league entered the season with a combined 75 wins while their teams have been a member of the conference.
- The Aztecs have played 66 student-athletes through six games, with 44 of those seeing action in all six contests. Only 11 seniors saw action in the opening contest at Washington and two of those (quarterback Ryan Katz and wide receiver Brice Butler) were playing in their first game with SDSU. San Diego State has started no more than seven seniors in any game this season and as few as five seniors (vs. Army).
- The Aztecs only have five seniors listed as starters on the current depth chart, three on offense (RG Nike Embernate, C Alec Johnson, QB Ryan Katz) and two on defense (CB Leon McFadden and CB Josh Wade).
- To date, SDSU has had 23 players make their first appearance in a San Diego State game and has had 12 players on the offensive or defensive side of the ball make their first start with the Aztecs. The 12 first-time starters is tied for the 17th highest-total in the country.

# **OFFENSIVE QUICK HITS**

- San Diego State returns seven starters on offense from last season's 2011 team that scored 387 points, the second-highest total for an Aztec squad in the last 15 seasons.
- Through six games this season, San Diego State is averaging more points (38.2 in 2012, 29.8 in 2011) and nearly the same total offense (423.0 in 2012 and 427.4 in 2011) as last season.
- SDSU has four offensive players appearing on preseason watch lists for the top player at their position in the country - junior tight end Gavin Escobar (John Mackey Award Watch List (TE), Rotary Lombardi Award Watch List (lineman)), senior center Alec Johnson (Rimington Trophy Watch List (center)), senior running back Walter Kazee (Doak Walker Award Watch List (RB)) and sophomore wide receiver Colin Lockett (Biletnikoff Award Watch List (WR)).
- San Diego State has scored 217 points in the last five games combined. It is the highest five-game output since midway through the 1996 season (a span of 189 games).
- SDSU's 229 points is the highest scoring output for an Aztec squad through the first six games of a season since 1996 when Ted Tollner's squad scored 250 points in the first six contests.
- San Diego State's 52 points against Hawai'i last Saturday represented its highest output since posting 52 against Portland State (Sept. 22, 2007) and the most points against a FBS opponent since scoring 52 points against San Jose State on Sept. 24, 2005.
- The Aztecs produced a pair of 100-yard rushers against North Dakota as sophomore Adam Muema (124 yards) and senior Walter Kazee (105 yards) each reached the century mark. It is the 15th time in school history that two players rushed for 100 or more yards in the same game and the first time since Oct. 17, 1998. SDSU is 14-1 in those occurrences.
- San Diego State has 17 drives this season of 70 or more yards.
- Although San Diego State looks to replace third-round NFL Draft selection Ronnie Hillman, the Aztecs have quality depth at the position. Sophomore Adam Muema is off and running, with 597 yards, seven touchdowns and a 6.2 yards-per-rush average through six games. Also in the backfield is senior Walter Kazee. A career 1,000-yard rusher, Kazee's season was cut short in 2011 when he suffered a knee

injury at Colorado State. In six games this season, Kazee has 386 rushing yards and five rushing touchdowns, and is averaging 5.7 yards per carry.

- The Aztecs have had just four student-athletes start at quarterback since Nov. 18, 2006. During that 71-game stretch, Kevin O'Connell (15 games during the 2006-07 seasons), Drew Westling (1 game; vs. Air Force on Oct. 11, 2008) and Ryan Lindley (49 games during the 2008-09-10-11 seasons). In the season opener, senior Oregon State transfer **Katz** become the fourth SDSU player to start over the 66-game stretch (now 71 games).
- Although Katz made his first appearance at San Diego State in the game at Washington, he comes to The Mesa with a wealth of experience. A native of Santa Monica, Calif., Katz started 14 consecutive games for the Beavers, including all 12 of the 2010 campaign. Among his highlights was a 17-for-24, two-touchdown performance in an upset victory over USC during his sophomore campaign.
- Although we are only through six games, senior quarterback Katz' quarterback efficiency rating of 149.38 would rank as the seventh-highest single-season figure in school history if the season ended today.
- Katz has been very impressive to date. He is 30th nationally in passing efficiency rating, having completed 80-of-137 passes for 1,147 yards. He has 11 touchdowns and just four interceptions, which came on his second pass attempt in the season-opener against Washington and three times at Fresno State. He went 91 passes without throwing an interception until the game against the Bulldogs and has four interception-free games this season.
- Last season, due to graduation and injury, the Aztecs' combined receiving corps ended the campaign with four career catches for 39 yards. That has changed significantly in 12 months as SDSU entered the 2012 campaign with a Biletnikoff Award candidate and preseason all-Mountain West selection in junior Colin Lockett (11 catches, 172 yards, two touchdowns this year), a former walk-on who had five or more catches six times last season, including three times in his final four games, in junior Dylan Denso (49 catches, 634 yards and 3 TDs in 2011) and highly decorated USC transfer senior Brice Butler (eight catches, 151 yards and three touchdowns this season). Making his long-awaited collegiate debut in the opener was Ezell Ruffin, who already has 12 catches for 226 yards this season. And don't forget the tight end, Gavin Escobar, who has a team-high 17 catches for 254 yards and two touchdowns this year.
- The offensive line is anchored by two returning starters senior center Alec Johnson and senior right guard Nik Embernate. Joining the two seniors on the offensive line is converted tight end, now left guard junior Bryce Quigley, junior left guard Japheth Gordon, who missed the Hawai'i game with a foot injury, and sophomore right tackle Zach Dilley. The only new member of the coaching staff, former SDSU offensive lineman Mike Schmidt, leads the unit.
- San Diego State has gone 70 games without suffering a shutout (Nov. 18, 2006 at TCU). That is the only time the Aztecs have been shutout in their last 165 games.

# **DEFENSIVE QUICK HITS**

SDSU returns six starters off a squad that has continually gotten better under the direction of secondyear head coach Rocky Long, who is in his fourth season as the defensive coordinator. Statistically one of the nation's worst units less than five years ago, Long has transitioned the San Diego State defense into one of the most feared units on the West Coast. Below is a look at the progress made under Long's direction.

Rock Long's Tit	tle Pre-Long	Pre-Long	DC	DC	HC&DC	HC&DC	
SDSU Defense	<u>#'s</u> 2007	<u>2008</u>	<u>2009</u>	<u>2010</u>	<u>2011</u>	<u>2012</u>	
Pts/Game	34.42 (115)	37.17 (113)	30.50 (98)	22.08 (36)	25.00 (57)	28.83 (80)	
Yds/Game	498.17 (115)	460.75 (113)	382.00 (74)	353.77 (43)	391.23 (68)	389.17 (61)	
Rush. Yds/Gm	241.50 (118)	247.50 (118)	165.50 (85)	148.77 (57)	169.54 (78)	115.17 (27)	
Passing Eff.	143.23 (104)	151.51 (112)	129.21 (65)	113.45 (20)	130.58 (66)	145.09 (101)	
TO's Forced	22 (74)	19 (85)	15 (111)	16 (102)	28 (25)	14 (10)	
NCAA Rank in parenthesis							

- In the 20 drives prior to the North Dakota game, San Diego State's defense allowed a total of seven points. At one point, the Aztecs went 16 drives (last seven of the Washington game and first nine of the Army game) without allowing an offensive point.
- SDSU is led on defense by Mountain West preseason defensive player of the year, senior cornerback Leon McFadden. McFadden is on the preseason watch list for the Bronko Nagurski Trophy (best defensive player) and the Jim Thorpe Award (DB). McFadden, who has been a first-team all-Mountain West selection the past two seasons, is looking to become the school's fourth three-time first-team all-league selection, joining Marshall Faulk, Kabeer Gbaja-Biamila and Kirk Morrison.
- Plenty of other defensive players received preseason attention from at least one publication. Junior Aztec back Nat Berhe and sophomore linebacker Jake Fely were among the players getting attention. Berhe is the top retuning tackler of the 2011 squad, and has a team-high 39 stops this season.
- McFadden recorded an interception in three straight games (Sept. 15-29) and has eight career picks.
- SDSU has forced a turnover in 12 straight games, including three or more eight times in the last 18 contests.

# SAN DIEGO STATE CAREER VS. COLORADO STATE

Rushing	Att.	Yds.	Avg.	TD
Walter Kazee	19	66	3.5	1
Adam Muema	11	45	4.1	0
Chad Young	2	6	3.0	0
ondu roung	2	Ŭ	0.0	Ŭ
<u>Passing</u> N/A	<u>A-C-I</u>	<u>Yds.</u>	<u>TD</u>	<u>Eff.</u>
Receiving	<u>No.</u>	<u>Yds.</u>	<u>Avg.</u>	<u>TD</u>
Gavin Escobar	10	100	10.0	0
Dominique Sandife	er 5	67	13.4	1
Colin Lockett	3	29	9.7	0
Walter Kazee	2	17	8.5	0
Chad Young	2	16	8.0	0
Osmond Nicholas	1	12	12.0	0
Adam Muema	1	2	2.0	0
Kickoff Returns	<u>No.</u>	Yds.	Avg.	TD
Chad Young	1	4	4.0	0
Punt Returns	<u>No.</u>	<u>Yds.</u>	<u>Avg.</u>	<u>TD</u>
Leon McFadden	1	16	16.0	0
<u>Defense</u>	<u>S-A-T</u>	<u>Other</u>		
Leon McFadden	7-3-10	1.0 TFL	., PBU	
Nat Berhe	5-3-8	2 PBU, 2	2.0 TFL,	FF, INT
Rob Andrews	4-4-8			
Nick Tenhaeff	4-3-7	1.0 TFL		
Josh Wade	4-1-5	1.0 TFL	., PBU	
Gabe Lemon	1-4-5			
Marcus Andrews	3-0-3	PBU		
Jake Fely	2-1-3			
Vaness Harris	1-2-3			
Rene Siluano	1-1-2			
Colin Lockett	1-0-1			
Cody Galea	0-1-1			
Chad Young	0-1-1			
Eric Pinkins	0-0-0	PBU		
<u>Punting</u> N/A	<u>No.</u>	<u>Yds.</u>	<u>Avg.</u>	<u>Long</u>
<u>Kicking</u> N/A	<u>FG-FG/</u>	<u>A Lon</u>	g <u>PA</u> 1	<u>-PATA</u>

## SAN DIEGO STATE IN THE RANKINGS (2012)

SAN DILOU STAIL IN THE		2012)	
Category	Pct./No.	NCAA	MW
Rushing Offense	227.17	18	4
Passing Offense	195.83	96	7
Total Offense	423.00	49	4
Scoring Offense	38.17	25	3
Rushing Defense	115.17	27	1
Pass Defense	274.00	101	8
Total Defense		61	3
Scoring Defense	28.83	T-80	5 2
Net Punting	37.58	54	
Punt Returns	10.00	48	4
Kickoff Returns	23.38	38	5
Turnover Margin	+0.67	T-29	4
Fumbles Recovered		T-5	T-2
Passes Intercepted	6	T-39	3
Fumbles Lost		T-82	T-6
Interceptions Thrown		T-51	6
Turnovers Gained		T-10	3
Turnovers Lost		T-65	T-8
Passing Efficiency	145.09	36	5
Passing Efficiency Defense	e147.62	106	8
Fewest Penalties	6.17	T-62	5
Fewest Yards Penalized		T-70	5
Punt Return Yardage Def.		51	4
Kickoff Return Yardage De		95	_ 8
Sacks	2.00	T-58	T-3
Tackles for Loss	/.1/	T-26	1
Sacks Allowed		T-113	9
Tackles for Loss Allowed.		T-72	7
3rd Down Conversion Pct		_ 37	_ 4
4th Down Conversion Pct		T-57	T-5
3rd Down Defense		87	5
4th Down Defense		T-31	2 3
Time of Possession		40	
First Downs		T-46	3
Opponent First Downs		T-80	6
Field Goal Percentage		N/A	9
Red Zone Offense		T-36	5
Red Zone Defense		T-44	T-2
PAT Kicking	90.05	N/A	6
Red = ranked No. 1 in M	vv or top-2	o natio	nally

# INDIVIDUAL NATIONAL RANKINGS (2012)

	Adam Muema Walter Kazee	
Passing 30.	<b>Efficiency</b> Ryan Katz	.149.38
Total Off 60.	<b>ense</b> Ryan Katz	.235.83
	tions Leon McFadden Eric Pinkins	
Kickoff F 44.	Returns Colin Lockett	23.05
Field Go T-100.	als Chance Marden	0.60
	Adam Muema Chance Marden	
44.	<b>ose Runners</b> Colin Lockett Adam Muema	
<b>Sacks</b> T-88.	Jake Fely	0.50
<b>Tackles</b> I T-67.	<b>For Loss</b> Nick Tenhaeff	1.17

- San Diego State has allowed a total of 770 yards rushing in its last eight games combined (96.3). The Aztec defense has held its opponent to 100 yards or less on the ground in six of the last 12 games.
- In the opener at Washington, the SDSU defense allowed just 14 points (the Huskies had a fumble return for touchdown) and 328 yards of total offense against one of the most potent offensive attacks in the country. In 2011, Washington averaged 33.38 points to rank 25th nationally and 409.85 yards (38th in the nation).
- The Huskies scored 21 points off three drives that accumulated a total of 97 yards of offense.
- The Aztecs held Washington without a point on its final seven possessions of the game. That is something that no team did against the Huskies in 2011.
- Against Army, SDSU held the Black Knights scoreless until there was 5:54 left in the third quarter.
- San Diego State held Army well below its 2011 season averages in rushing yards (282 allowed, 346.50 average in 2011) and total yards (332 allowed, 396.92 average in 2011).
- Against North Dakota, the Leon McFadden intercepted a pass on UND's first offensive play of the game and took it 28 yards for the touchdown. It was the Aztecs' first defensive touchdown since Nov. 13, 2012, at No. 3 TCU and their first interception return for a score since Luke Laologi returned one 55 yards at UNLV on Nov. 28, 2009.
- At Fresno State, both Eric Pinkins and Leon McFadden intercepted a pass for a touchdown. The Aztecs now have two interceptions returned for a touchdown in the past three games. They had gone 28 games in between without returning an interception for a touchdown. McFadden became just the second player in program history with two interception returns for a touchdown in a season (also Tory Nixon in 1984).
- San Diego State allowed just 173 yards of total offense in the victory over Hawai'i on Saturday and allowed an average of just 2.98 yards per play. That is the lowest per play average allowed by an SDSU squad since Nicholls State (2.71 ypp) on Sept. 4, 2010, the lowest against a FBS opponent since Colorado State (2.97 ypp) on Oct. 16, 2004 and the 33rd lowest average in the Division I era.

## SDSU VS. COLORADO STATE

- Saturday is the 32nd meeting between the schools, with San Diego State owning an 18-13 advantage.
- SDSU has won the last three games in the series and six of the last seven meetings. The Aztecs are looking for a series-tyingfourth consecutive win in the series.
- San Diego State is 9-7 all-time against the Rams at home and have claimed victories at Qualcomm Stadium in two of the last three encounters. The Aztecs won, 24-19, the last time the teams met at the Q, on Nov. 6, 2010.
- The road team has won four of the last five games in the series and is 6-2 in the last eight overall.
- The last two games have been decided by a total of eight points (both SDSU wins) and four of the last five contests have been decided by five points or less.
- San Diego State has committed one turnover or less in six of the last seven games in the series.
- The teams first met on Nov. 4, 1978, a 34-31 Aztec victory at San Diego Stadium. The teams have played every year since with the exception of 1989, 1990 and 1998.
- The Aztec defense has allowed 21 points or less in seven of the last nine meetings with the Rams.
- San Diego State has scored 142 points in the last five games against Colorado State. That is an average of 28.4 ppg.
- SERIES TIDBITS: This is the first October meeting between the teams since 2009 (each of the last two seasons the teams played in November)... The winning team has overcome a deficit in each of the last five seasons, including SDSU coming back from a 14-point deficit in 2009 at Colorado State... In the last seven meetings, San Diego State has thrown a total of four interceptions (Colorado State has nine during that same span).
- Current Aztec career stats against Colorado State can be found in the right column, page 5.

### SDSU-COLORADO STATE SERIES

Series:	Series: San Diego State leads 18-13					
	9-7, <b>Away:</b> 9-6					
	Icomm Stadium/Jack Murph	y/SD	:9-7			
	C Era: 8-5, WAC Era: 10-8					
	gest SDSU Win Streak: 4 (19					
	gest CSU Win Streak: 4 (199-	4-97)				
Date	Location (Opp. NR)		Score			
	Athletic Conference Era					
N.4.78	H-San Diego Stadium (HC)	W	34-31			
0.20.79	A-Hughes Stadium	L	3-37			
0.18.80	H-Jack Murphy Stadium	L	7-26			
S.12.81	A-Hughes Stadium	W	30-14			
N.20.82	H-Jack Murphy Stadium	W	38-10			
0.15.83	A-Hughes Stadium	L	15-17			
0.20.84	H-Jack Murphy Stadium (HC)	W	41-24			
S.28.85	H-Jack Murphy Stadium	W	48-23			
N.1.86	A-Hughes Stadium (25)	W	27-26			
N.14.87	H-Jack Murphy Stadium	W	26-12			
0.22.88	A-Hughes Stadium	L	7-13			
N.9.91	H-Jack Murphy Stadium	W	42-32			
0.31.92	A-Hughes Stadium	W	20-13			
0.16.93	H-Jack Murphy Stadium	W	30-3			
S.24.94	A-Hughes Stadium	L	17-19			
N.26.95	H-Jack Murphy Stadium	L	13-24			
0.26.96	A-Hughes Stadium	L	18-27			
N.22.97	H-Qualcomm Stadium	L	17-38			
Mountai	n West Conference Era					
0.16.99	A-Hughes Stadium	W	17-10			
0.28.00	H-Qualcomm Stadium (24)	L	22-34			
S.22.01	A-Hughes Stadium	W	14-7			
N.15.02	H-Qualcomm Stadium (21)	L	21-49			
N.15.03	A-Hughes Stadium	L	6-21			
0.16.04	H-Qualcomm Stadium	L	17-21			
N.12.05	A-Hughes Stadium	W	30-10			
D.2.06	H-Qualcomm Stadium	W	17-6			
0.6.07	A-Hughes Stadium	W	24-20			
0.25.08	H-Qualcomm Stadium	L	34-38			
0.24.09	A-Hughes Stadium	W	42-28			
N.6.10	H-Qualcomm Stadium	W	24-19			
N.12.11	A-Hughes Stadium	W	18-15			
0.13.12	H-Qualcomm Stadium					

# SDSU VS. COLORADO STATE - DIVISION I ERA SERIES

					SD CS	Total		Rushing	Passing		
Date	Site	Result	t	Rk - Rk	FD - FD	Yds - Yds	TOs -TOs	Yds - Yds	Yds - Yds	Te.	Att.
N.4.78	H-SD Stadium	W	34 - 31		24 - 26	411 - 462	1 - 4	115 - 145	296 - 317	62	38,494
0.20.79	A-Hughes	L	3 - 37		17 -12	440 - 291	7 - 0	292 - 6	148 - 285	56	21,950
0.18.80	H-SD Stadium	L	7 - 26		14 - 17	248 - 279	5 - 2	218 - 76	30 - 203	70	28,050
S.12.81	A-Hughes	W	30 - 14		25 -16	440 - 241	3 - 3	359 - 183	81 - 58	83	25,237
N.20.82	H-Jack Murphy	W	38 - 10		16 -19	328 - 251	1 - 4	267 - 218	61 - 33	59	18,244
0.15.83	A-Hughes	L	15 - 17		22 - 20	376 - 401	6 - 4	367 - 349	9 - 52	62	22,979
0.20.84	H-Jack Murphy	W	41 - 24		25 - 22	475 - 362	2 - 1	437 - 219	38 - 143	64	20,942
S.28.85	H-Jack Murphy	W	48 - 23		26 - 25	561 - 384	2 - 1	243 - 287	318 - 97	68	14,755
N.1.86	A-Hughes	W	27 - 26		17 -18	447 - 374	2 - 3	356 - 257	91 - 117	39	14,127
N.14.87	H-Jack Murphy	W	26 - 12		22 - 20	452 - 289	2 - 3	391 - 222	61 - 67	63	17,382
0.22.88	A-Hughes	L	7 - 13		16 -18	286 - 307	3 - 1	241 - 130	45 - 177	73	23,817
N.9.91	H-Jack Murphy	W	42 - 32		24 - 22	468 - 430	0 - 2	279 - 189	189 - 241	62	30,163
0.31.92	A-Hughes	W	20 - 13		21 - 24	391 - 387	0 - 1	299 - 107	92 - 280	52	16,310
0.16.93	H-Jack Murphy	W	30 - 3		27 -11	471 - 168	2 - 1	334 - 99	137 - 69	62	32,335
S.24.94	A-Hughes	L	17 - 19	25	22 -12	339 - 311	2 - 0	236 - 185	103 - 126	80	32,618
N.25.95	H-Jack Murphy	L	13 - 24		22 - 6	425 - 401	2 - 1	311 - 247	114 - 154	63	41,603
0.26.96	A-Hughes	L	18 - 27		18 - 31	330 - 442	1 - 0	138 - 91	192 - 351	35	25,013
N.22.97	H-Qualcomm	L	17 - 38	25	16 -18	341 - 401	5 - 1	196 - 205	145 - 196	68	25,704
0.16.99	A-Hughes	W	17 - 10		13 - 17	202 - 275	0 - 3	67 - 173	135 - 102	33	26,774
0.28.00	H-Qualcomm	L	22 - 34	24	17 - 17	419 - 316	3 - 2	393 - 232	26 - 84	62	24,852
S.22.01	A-Hughes	W	14 - 7		19 - 9	370 - 212	1 - 1	200 - 119	170 - 93	78	29,110
N.16.02	H-Qualcomm	L	21 - 49	17	20 - 29	378 - 533	0 - 2	348 - 256	30 - 277	75	21,714
N.15.03	A-Hughes	L	6 - 21		20 -15	345 - 324	2 - 1	237 - 156	108 - 168	57	29,127
0.16.04	H-Qualcomm	L	17 - 21		16 -13	366 - 196	3 - 2	238 - 133	128 - 63	69	31,129
N.12.05	A-Hughes	W	30 - 10		18 -20	375 - 352	1 - 3	179 - 165	196 -187	52	25,411
D.2.06	H-Qualcomm	W	17 - 6		9 -19	235 - 288	1 - 1	51 - 175	184 -113	69	17,557
0.6.07	A-Hughes	W	24 - 20		19 -16	386 - 327	1 - 2	230 - 188	156 -139	83	27,930
0.25.08	H-Qualcomm	L	34 - 38		23 -25	392 - 507	1 - 0	226 - 211	166 -296	73	17,185
0.24.09	A-Hughes	W	42 - 28		25 -20	531 - 356	0 - 2	72 - 168	459 -205	64	20,631
N.6.10	H-Qualcomm	W	24 - 19		19 -19	323 - 297	5 - 1	152 - 31	171 -266	63	34,689
N.12.11	A-Hughes	W	18 - 15		22 -12	327 - 287	1 - 2	173 - 235	154 - 52	58	16,811

San Diego State number is listed first. Note: San Diego Stadium and Jack Murphy Stadium is currently Qualcomm Stadium.

## **SDSU VS. COLORADO STATE - CONNECTIONS**

- Ram offensive coordinator Dave Baldwin was the offensive coordinator under Aztec head coach Rocky Long in Long's last two years at New Mexico (2007-08). San Diego State defensive line coach Osia Lewis (2003-07), safeties coach Danny Gonzales (1999-02, 05-08) and cornerbacks/recruiting coordinator Tony White (2008) also coached on that New Mexico staff.
- Colorado State head coach Jim McElwain was the offensive coordinator and quarterbacks coach at Fresno State in 2007. SDSU offensive coordinator Andy Ludwig was the offensive coordinator with the Bulldogs from 1998-2001. Ram offensive line coach Derek Frazier also coached at Fresno State (2003-04 as a graduate assistant, 2006-08 on the offensive line and 2009-11 as the offensive line/run-game coordinator), as did linebackers coach Tim Skipper (2006-08 with the running backs and 2009-11 with the linebackers/run defense coordinator).
- San Diego State head coach Rocky Long was the defensive coordinator at Wyoming from 1981-85. CSU co-defensive coordinator/linebackers coach Marty English also spent time in Laramie from 2003-11 (linebackers from 2003-08, defensive coordinator/linebackers/special teams from 2009-11).
- Ram special teams coordinator/running backs coach Jeff Hammerschmidt was the linebackers coach at Cal Poly in 2005 and Greg Lupfer was the defensive coordinator. linebackers coach and secondary coach there from 2009-11. SDSU offensive coordinator Andy Ludwig was the OC at Cal Poly in 1997, while wide receivers coach LeCharls McDaniel was the secondary/special teams coach with the Mustangs in 1992.
- Lupfer and Ludwig also both spend time at Boise State and Portland State. At Boise State, Lupfer was a graduate assistant/outside linebackers coach in 1994, while Ludwig was the guarterback coach from 1995-96. At Portland State, Lupfer spent 1995-07 as an outside linebackers coach (1995), special teams coordinator/secondary (1996-98), defensive coordinator/linebackers (1999-06) and interim head coach (2007). Ludwig, meanwhile, was the wide receivers coach there from 1987-88 after playing two seasons at PSU (1985-96). Both Lupfer (1994) and Ludwig (1988) earned their bachelor's degrees at Portland State.
- Colorado State co-defensive coordinator Al Simmons has coached a lot of the same places as some of the Aztec coaches. Simmons was at California (1998-00 - cornerbacks, 2008-10 - defensive backs), along with SDSU offensive coordinator Andy Ludwig (2009-10 - offensive coordinator). Simmons was also at Oregon State (2001-02 - defensive backs), along with Aztec head coach Rocky Long (1991-95 - defensive coordinator) and defensive line coach Osia Lewis (1991-96 - defensive line). Most recently, Simmons was the safeties coach at UTEP (2011), where Lewis was the defensive coordinator from 2008-09.

### SDSU VS. COLORADO STATE - PLAYER CONNECTIONS

Three current San Diego State players call Colorado home, including starting center Alec Johnson and

SAN DIEGO STATE UNDER ROCKY	LONG	
Category	2012	2011
Overall Record	3-3	8-5
Scoring - first to score	3-1	4-2
Leading - after 1 qtr	3-1	5-0
Leading - at halftime	3-0	3-0
Leading - after 3 qtr	3-1	7-1
OFFENSE	2.0	6.2
Scoring - 30 or more pts Scoring - 24 or more pts		6-3 6-4
Total Offense - 500+ yds		1-1
Total Offense - 400+ yds		5-4
Passing - 300+ yds		0-2
Rushing - 200+ yds		6-2
First Downs - 20+		7-5
3rd Down Conv 50 pct. +	2-0	2-0
Turnovers - 2 or fewer	3-1	8-3

Field Position - 30 or better ......3-0 Field Position - 25 or better ......3-0

Play Call - 50 pct.+ rushing......3-3

Allowing 24 pts. or less.....2-1

Allowing 17 points or less ......2-0

Total Offense - <=300 yds. .....1-0

Passing - <= 150 yds.....2-0

Rushing - <= 100 yds .....2-1

First Downs - <= 15.....1-0

3rd Down Conv. - <= 33 pct. .....1-0

Turnovers - forced 3 or more.....2-1

Field Position - <=25 .....2-0

Field Position - <=20 .....0-0

Defense Scores Points.....1-1

SDSU more Rushing Yards ......3-3

SDSU more Return Yards ......2-2

SDSU more Time of Poss. .....2-1

SDSU more 1st D. and ToP .....1-1

SDSU better Avg. Field Pos......3-0

DEFENSE

#### SDSU Special Teams Score.....1-0

**COMPARISON** 

INDIVIDUAL	
Rusher - 100+ Yards1-1	7-4
Passer - 300+ Yards0-0	0-2
Receiver - 100+ Yards2-0	2-2
100+ Rusher, 300+ Passer0-0	0-1

#### SAN DIEGO STATE COACHING STAFF

#### On The Field:

Rocky Long, head coach/defensive coordinator Jeff Horton, assistant head coach/running backs Danny Gonzalez, safeties LeCharls McDaniel, wide receivers Kevin McGarry, special teams Mike Schmidt, offensive line Brian Sipe, quarterbacks Adam Hall, strength & conditioning

#### In The Press Box:

Andy Ludwig, offensive coordinator Osia Lewis, defensive line Tony White, cornerbacks/recruiting coordinator

7-1

7-4

7-2

6-0

3-0

4-0

5-1

3-2

5-0

5-0

3-2

6-3

1-0

0-0

6-2

3-3

7-2

5-2

5-2

8-3

7-2

2-0

# SAN DIEGO STATE 2012 ACCOLADES

NATIONAL RANKINGS

No. 81 - Lindy's

No. 86 - Phil Steele's College Football Preview No. 95 - Athlon Sports

#### CONFERENCE RANKINGS

No. 2 - USA Today Football Preview

No. 3 - Sporting News College Football

No. 4 - Lindy's Sports

No. 5 - Phil Steele's College Football Preview No. 4 - Mountain West Preseason Poll (MW media)

No. 4 - Blue Ribbon College Football Yearbook No. 7 - Athlon Sports

#### GAMES TO WATCH

SDSU at Washington State (Sept. 1) - Lindy's Sports

SDSU at Fresno State (Sept. 29) - Lindy's Sports SDSU at Boise State (Nov. 3) - Lindy's Sports, USA Today Football Preview

SDSU at Wyoming (Nov. 24) - Lindy's Sports

#### NAT BERHE

\* Mountain West Defensive Player of the Week (Sept. 10)

\* Preseason all-Mountain West second team -Athlon Sports, Lindy's, Phil Steele's

#### **BRICE BUTLER**

\* Preseason all-Mountain West second team - Phil Steele's

\* Top Newcomer - USA Today Football Preview

\* No. 10 on "MW Top-10 NFL Talent" - Lindy's

#### **DYLAN DENSO**

\* Preseason all-Mountain West fourth team - Phil Steele's

#### NIK EMBERNATE

\* Preseason all-Mountain West first team - *Lindy's* \* Preseason all-Mountain West second team - *Phil Steele's* 

#### GAVIN ESCOBAR

\* John Mackey Award Watch List (Most Outstanding Tight End)

\* Rotary Lombardi Award Watch List (Top Lineman)

\* CFPA Tight End Trophy Watch List

\* CFPA Tight End of the Week (Honorable Mention) (Sept. 24)

\* Preseason all-Mountain West first team - MW media, Athlon Sports, Lindy's, Phil Steele's

\* No. 3 in "Top NFL Talent" in the Mountain West - *Lindy*'s

#### JAKE FELY

\* Preseason all-Mountain West third team - Phil Steele's backup offensive lineman Jimmy Miller, along with true freshman offensive lineman Arthur Flores. All three attended J.K. Mullen High School in Denver, Colo., along with Colorado State kicker Jared Roberts.

- CSU has two San Diego products on their roster, including long snapper/wide receiver Brett Etherton (La Mesa, Calif./Grossmont HS) and wide receiver Robert Ruiz (El Cajon, Calif./Valhalla HS).
- Colorado State's Joe Kawulok is the younger brother of former Aztec tight end Matt Kawulok (2006-09). Chris and Michael Kawulok also previously played for the Rams.

San Diego State	Hometown/High School	Colorado State
Alec Johnson, Sr., OL	Denver, Colo./J.K. Mullen HS	Jared Roberts, So., K
Jimmy Miller, Sr., OL		
Arthur Flores, Fr., OL		
Alec Johnson, Sr., OL	Denver, Colo.	Efrem Woldu, Jr., WR
Jimmy Miller, Sr., OL		Jared Roberts, So., K
Arthur Flores, Fr., OL		George Maumau, Fr., TE
Ezell Ruffin, So., WR	Long Beach, Calif.	Eli Edwards, Jr., DL
		Hayden Hunt, Fr., P
		Thomas Rivera, Fr., OL
Marcus Andrews, Jr., DB	Los Angeles, Calif.	Brent Williams, Fr., LB
Vaness Harris, Jr., LB		
Tony Bell, Fr., DB		
Pierre Romain, Fr., DB		
Leon McFadden, Sr., DB	Inglewood, Calif.	Calvin Tonga, Jr., DL
Jemond Hazely, Fr., WR	Corona, Calif.	Immanuel Mitchell, Jr., DB
Ryan Jack, Fr., LB		
Joel Alesi, So., P	El Cajon, Calif.	Robert Ruiz, Fr., WR
Dontrell Onuoha, So., DL	La Quinta HS	Nu'uvali Fa'apito, Fr., LB
Scott Graves, Jr., LB	Saddleback JC	Dominique Vinson, Sr., DB

#### LAST MEETING: SDSU VS. COLORADO STATE

#### San Diego State 18, Colorado State 15 | Nov. 12, 2011 | Hughes Stadium | Fort Collins, Colo.

**FORT COLLINS, Colo.** – On an evening when wind gusts caused havoc both in the stands and on the field, the San Diego State football team successfully battled the elements to find a way to earn its sixth victory of the season, edging host Colorado State, 18-15. The win was the Aztecs' fourth in a row at Hughes Stadium and made them bowl eligible for the second consecutive campaign.

Despite missing his first two field-goal tries, SDSU senior place-kicker Abelardo Perez came through when it counted, notching his second fourth-quarter game-winner of the season from 37 yards out to break a 18-18 tie with 5:49 remaining.

The San Diego State defense then held strong for the Rams' final two possessions of the game, forcing a punt on the first drive and causing the home squad to turn the ball over on downs after four consecutive pass incompletions to secure the victory.

Colorado State actually had the early lead, scoring a touchdown on a 63-yard scamper by running back Chris Nwoke at the 6:20 mark of the first quarter. Nwoke would finish the game with 232 yards rushing and accounted for 239 of his team's 327 total yards.

The Aztecs did not trail for long, converting a third-and-7 and a fourth-and-1 to eat up nearly six minutes on the clock, culminating in a 4-yard scoring pass from quarterback Ryan Lindley to tight end Alston Umuolo.

SDSU was set to knot the score at seven, but Brian Stahovich bobbled the snap on the extra point. Stahovich, however, recovered in time to evade the CSU defenders and find Chad Young in the end zone for the team's first two-point conversion in two years and a 8-7 advantage.

San Diego State added to its lead with another impressive offensive drive in the second quarter, using 11 consecutive draw plays to go 56 yards and go up by eight points on a 1-yard Walter Kazee plunge.

The Aztecs moved into Colorado State territory on four straight possessions in the second and third quarters, but each time came away empty as Perez missed on field goal tries of 22 and 44 yards.

CSU, meanwhile, took advantage of two SDSU personal foul penalties to start the fourth quarter and tied the game at 15 when backup quarterback Garrett Grayson used his feet to score on a 4-yard touch-down and also tack on the ensuing two-point conversion.

After a short kick-off, San Diego State got down to the Ram 20-yard line with the help of an 18-yard reception by tight end Gavin Escobar and a 17-yard run by Adam Muema to set up the game-winning field goal.

Lindley ended the night with 154 yards through the air, becoming the school's and conference's alltime career passing leader with 11,494 yards.

#### LAST TIME OUT: SAN DIEGO STATE 52, HAWAI'I 14

Oct. 6, 2012 | Qualcomm Stadium | San Diego, Calif.

**SAN DIEGO** -- Ryan Katz rushed for three touchdowns and passed for another two as San Diego State avoided a three-game losing streak with a 52-14 victory over Hawai'i at Qualcomm Stadium.

Katz rushed for 57 yards, including scoring runs of 27, 34 and nine yards to become the first Aztec quarterback with three rushing touchdowns in a game since Kevin O'Connell had three at Colorado State on Oct. 6, 2007.

Katz added 190 yards through the air with two touchdown passes - a 36-yard strike to Brice Butler and a 31-yard completion to Adam Muema - to finish with 247 yards of total offense.

Muema added a 1-yard touchdown run and ended the night with 77 yards on 20 carries, while Chase Price got in the end zone for the first time of his career with a 2-yard touchdown run in the fourth quarter. The SDSU defense limited the Warriors to 173 total yards of offense and forced three turnovers.

The game was played before 50,586 fans, which was the 13th-largest home game in program history. The San Diego State offense put up some fireworks prior to the annual SkyShow game, as its 52 points were its most since also scoring 52 against Portland State on Sept. 22, 2007. **\* SDSU's recap and stats are on page 25** 

## **AZTEC OFFENSE**

- SCORING: Through six games, San Diego State ranks 25th in scoring offense (38.17) and 49th in total offense (423.00)... Despite losing five starters off last season's team that accounted for 144 career starts, including NFL Draft picks Ryan Lindley and Ronnie Hillman, San Diego State is averaging more points this season than last (see note below)... San Diego State has scored 217 points in its last five games, its highest five-game total since midway through the 1996 season (a span of 189 games)... SDSU has 229 points through the first six games of the season, the highest output to open a campaign since the 1996 squad had 250 points through six games... The Aztecs scored 52 points against Hawai'i last Saturday, its highest output since posting 52 against Portland State (Sept. 22, 2007)... It was the most points against a FBS opponent since scoring 52 points against San Jose State on Sept. 24, 2005... The Aztecs have scored 30 or more points in nine of the last 10 games dating back to last season... San Diego State has 400 or more yards of total offense in 10 of its last 14 games dating back to last season... The Aztecs have committed two turnovers or less in 31 of their last 40 games... SDSU did not have a turnover in three of its last five games and has played turnover-free football in five of its last eight contests... The Aztecs have one turnover or less in 10 of the last 14 games... SDSU already has 17 drives of 70 or more yards this season... San Diego State is 23-for-30 (76.7 percent) in converting third- or fourth-down situations of three yards or less this season... The Aztecs are 6-for-6 this season on converting third down and one.
- OFFENSIVE RUSHING: The Aztecs rank 18th nationally in rushing offense (227.17), 27th in rushing yards per carry (5.05), 14th in rushing touchdowns (17)... San Diego State has rushed for 970 yards in the last four games (242.50 rypg) and has rushed for 179 yards or more in all five games this season... San Diego State's rushing total through six games is 1,363 yards, that is the highest six-game total since the 1998 campaign (Sept. 12-Oct. 24, 1998) when the Aztecs rushed for a total of 1,367 yards against USC, Arizona, Tulsa, Hawai'i, New Mexico and Utah... Since the beginning of the 2010 season (last 32 games), the Aztecs have 74 rushing touchdowns... SDSU has at least one rushing touchdown in 14 consecutive games (dating back to the Oct. 8, 2011 contest against TCU) and has 16 rushing touchdown since a 19-game stretch from Nov. 25, 1989 through Oct. 12, 1991... Earlier this season against North Dakota, for the 15th time in school history, San Diego State had two players rush for 100 or more yards... Adam Muema and Walter Kazee each reached the century figure marking the first time that had happened since Oct. 17, 1998, when Jonas Lewis and Larry Ned did it... The Aztecs are 14-1 when multiple backs rush for 100 yards... San Diego State running backs carried 20 times in the contest against Washington and did not have a carry that resulted in negative yardage.
- OFFENSIVE PASSING: The Aztecs rank 96th nationally in passing offense (195.83) and 36th in pass efficiency (145.09)... San Diego State had just one interception in its first five games this season and went three straight contests without throwing a pick... Ryan Katz threw 91 consecutive passes without throwing an interception, a streak that was snapped in the first quarter of the game at Fresno State... That was the first time the Aztecs have gone three consecutive games without an interception in the same season since the 2005 season... Against North Dakota, Ryan Katz produced the seventh-highest single-game passing efficiency rating in school history at 228.58... That marked two consecutive weeks in which SDSU has had a passing efficiency rating above 168... That is the first time that has occurred since the final two games of the 2010 campaign... Two of the three-highest passing efficiency games, San Diego State has 40 touchdowns through the air with 11 interceptions... The Aztecs have just four interceptions in the past eight games combined.

### MUEMA MAKING HIS IMPACT FELT

- Sophomore Adam Muema is making his presence felt in his second season on the field. A native of Covina, Calif., Muema burst onto the scene last season when he rushed for 119 yards and two touchdowns against 10th-ranked Boise State.
- Muema ranks 27th nationally in rushing yards per game and is fifth among all FBS sophomores.

### SAN DIEGO STATE 2012 ACCOLADES (CONT.) ALEC JOHNSON

- \* Rimington Trophy Fall Watch List (Best Center) \* Rimington Trophy Spring Watch List (Best Center)
- \* Preseason all-Mountain West second team Lindy's, Phil Steele's

#### RYAN KATZ

- \* Senior Bowl Watch List
- \* Mountain West Co-Offensive Player of the Week (Oct. 8)
- \* Preseason all-Mountain West fourth team Phil Steele's
- \* Preseason Newcomer of the Year Lindy's
- \* No. 2 on "MW Top-10 NFL Talent" Lindy's

#### WALTER KAZEE

\* Doak Walker Award Watch List (Top Running Back)

#### COLIN LOCKETT

\* Biletnikoff Award Watch List (Most Outstanding Wide Receiver)

- \* CFPA All-Purpose Trophy Watch List
- \* CFPA Kickoff Returner Trophy Watch List
- \* CFPA Kickoff Returner of the Week (Sept. 10)

\* Preseason all-Mountain West first team - *MW* media (wide receiver), Lindy's (all-purpose), Phil Steele's (wide receiver)

- \* Preseason all-Mountain West second team -Athlon Sports
- \* Preseason all-Mountain West third team Phil Steele's (kick returner)
- \* "Most Dangerous Deep Threat" Lindy's

#### **LEON McFADDEN**

\* Bronko Nagurski Trophy Watch List (Best Defensive Player)

\* Jim Thorpe Award Watch List (Best Defensive Back)

- \* CFPA Defensive Back Trophy Watch List
- \* Senior Bowl Watch List

\* Preseason Mountain West Defensive Player of the Year - *MW media, Lindy's* 

\* Preseason all-Mountain West first team - *MW* media, Athlon Sports, Lindy's, Phil Steele's, USA Today

\* "Best Cover Corner" - Lindy's

\* No. 6 on "top draft-eligible college cornerback" - NFL.com

#### ADAM MUEMA

\* CFPA Running Back of the Week (Honorable Mention) (Sept. 24)

#### CURRENT ATHLETES IN SDSU RECORD BOOK

#### **RUSHING YARDS / CAREER**

<u>Rk.</u>	<u>Player</u>	<u>Seasons</u>	<u>No.</u>	<u>Yds.</u>	<u>TD</u>
15.	Atiyyah Henderso	n06-08	338	1,437	5
16.	Don Shy	65-66	258	1,432	12
17.	Walter Kazee	09-12	295	1,392	14
nr	Adam Muema	11.12	139	850	10

#### PASSING EFFICIENCY / SEASON

<u>Rk.</u>	<u>Player</u>	Sea:	<u>son</u>	<u>C-A</u>	<u>Yds.</u>	<u>Eff.</u>
7.	Ryan Lindley	10	243-	421	3,830	149.4
7.	Ryan Katz	12	80-	137	1,147	149.4

#### **RECEPTIONS / CAREER**

	Gavin Escobar			'	
25.	Dennis Arey	1988-00	101	1.714	12
<u>Rk.</u>	<u>Player</u>	<u>Seasons</u>	<u>No.</u>	<u>Yds.</u>	TD

#### PASSES BROKEN UP / CAREER

	SES DRUKEN UP /	_		
<u>Rk.</u>	<u>Player</u>	<u>Seasons</u>	<u>No.</u>	
2.	Donny Baker	03-05	34	
	Ricky Sharpe	99-02	34	
	Mario Mitchell	85-88	34	
5.	Leon McFadden	09-12	33	
INTE	RCEPTION YARDA	GE / CAREE	<u>:R</u>	
<u>Rk.</u>	<u>Player</u>	<u>Seasons</u>	<u>Yds.</u>	
5.	Monte Jackson	73-74	224	
6.	Leon McFadden	09-12	186	
INTE	RCEPTIONS RETU	RNED FOR T	D / CAR	<u>EER</u>
<u>Rk.</u>	<u>Player</u>	<u>Seasons</u>	<u>TD</u>	
1.	Ricky Parker	93-96	3	
2.	Leon McFadden	09-12	2	
	Five others tied at		2	
INTE	RCEPTIONS RETU	RNED FOR T	D/SEA	<u>SON</u>
Rk.	<u>Player</u>	Season	TD	
1.		12	2	
	Tory Nixon	84	2	
		0.1	_	
<u>BLO</u>	CKED KICKS / CAR	EER		
<u>Rk.</u>	<u>Player</u>	<u>Seasons</u>	No.	
3.	John Wesselman	87-89	3	
	Leon McFadden	09-12	2	
	Robert Griffith	90-92	2	
	Alfred Jackson	85-88	2	
	Allica Jackson	00-00	2	
KIC	OFF RETURN FOR	R TD / CARE	ER	
	Player	Seasons	TD	
	Colin Lockett	10-12	2	
			-	
KIC	OFF RETURN YAR	DAGE / CAR	REER	
Rk.	Player Se	asons No.	Yds.	TD
3.	Patrick Rowe 87	-88: 90-91 49	1.232	
	Davion Mauldin 08			0
	Colin Lockett 10		1.136	
0.	Confi Loonett 10	12 50	1,100	-

- Muema posted consecutive 100-yard rushing games earlier this season with a 13-carry, 124-yard and one-touchdown effort vs. North Dakota. He averaged 9.5 yards per rush in that contest.
- He followed that up with a career-high 202-yard effort on 25 carries and a touchdown against San Jose State. He averaged 8.1 yards per rush against the Spartans.
- Muema has three career 100-yard rushing games.
- Dating back to last season, Muema has a rushing touchdown in seven consecutive games. He has 10 rushing touchdowns in his last 10 games.
- He already has 344 more yards rushing this season (597), than he did in six games last season (253).
- Of the 28 players in FBS who are averaging at least 99.50 yards rushing per game, Muema ranks 13th nationally in yards per carry (6.15).

#### NCAA Rushing Yards, Sophomore Class

<u>PI.</u>	Name, Season	<u>Att.</u>	<u>Yards</u>	<u>Avg.</u>	<u>TD</u>	<u>RYPG</u>
1.	Braxton Miller, Ohio State	106	763	7.20	8	127.17
2.	Jawan Jamison, Rutgers	130	601	4.62	2	120.20
3.	Ka'Deem Carey, Arizona	126	670	5.32	10	111.67
4.	Mark Weisman, Iowa	74	515	6.96	7	103.00
5.	Adam Muema, San Diego State	97	597	6.15	7	99.50
6.	Larry Dixon, Army	77	460	5.97	5	92.00

#### SDSU Most Rushing Yards Sophomore Season Muema - Most Rushing Yards 1.

1.	Ronnie Hillman, 2011	1,711	1.	San Jose State (9/22/12)	202
2.	Marshall Faulk, 1992	1,630	2.	North Dakota (9/15/12)	124
3.	Jonas Lewis, 1997	1,021	3.	Boise State (11/19/11)	119
4.	Norm Nygaard, 1952	1,016	4.	Army (9/15/12)	98
5.	Lynell Hamilton, 2005	819	5.	Hawai'i (10/6/12)	77
nr.	Adam Muema, 2012	597			

#### **KAZEE CLIMBING CHARTS**

- San Diego State running back Walter Kazee has enjoyed a stellar start to his senior campaign. After suffering a season-ending knee injury in the ninth game last season, Kazee has proven that he is fully recovered by rushing for 386 yards on just 68 carries through the first six games. He has five rushing touchdowns this season and is averaging 5.7 yards per rush.
- After posting a team-high 86 yards rushing in the opener at Washington, Kazee logged 51 yards on just seven carries against Army. He also rushed for two touchdowns against the Black Knights. He followed that up with his third career 100-yard rushing effort, with 105 yards and two touchdowns in the victory over North Dakota. Against San Jose State, Kazee rushed for 90 yards and one touchdown on 17 carries.
- Kazee has a rushing touchdown in three of his last five games and five rushing touchdowns in the last five outings.
- Kazee has nine rushing touchdowns in his last eight games. He has those nine TDs in his last 90 carries.
- Kazee has rushed for at least an average of 5.3 yards in five of six games this season.
- He has three of his five highest rushing total games and has posted two of his three highest per average rushing games this season (see below).

- Highest Yards Per Rush
icholls State (9/4/10) 12.3
t Washington (9/1/12) 9.6
rmy (9/8/12) 7.3
t Army (9/10/11) 7.0
t UNLV (11/28/09) 6.6
on page 108 of the media guide Yards <u>Avg. TD</u> <u>Need to Pass</u> 1,589 6.0 57 3,562 4.7 36
3,243 5.7 36
.,5534.113138,4374.3522.,4325.31217
Yards         Avg.         TD         Need to           3,589         6.0         57         36         37         36         32,243         5.7         36

4.8

14

17. Walter Kazee, 2009-10-11-12 295 1,416

# PAGE I

# KATZ ESTABLISHING HIMSELF AS ONE OF THE TOP QBs IN WEST

- Senior transfer Ryan Katz is making the most of his one season on The Mesa. After transferring from Oregon State prior to the 2012 spring semester, Katz was named the starter following the first week of fall camp.
- A dual-threat quarterback. he has made the most of his opportunities in the first six games.
- San Diego State has its highest point total through six games since the 1996 campaign. Senior quarterback Billy Blanton was in his third season as a starter during that season.
- Katz posted a career-high three-touchdown performance in which he was 11-of-18 for 241 yards with no interceptions against North Dakota. He recorded a passing efficiency rating of 228.58, which is the seventh highest in school history.
- Earlier this month at Fresno State, Katz rushed for a career-high and a team-high 89 yards.
- Katz was responsible for a career-high five touchdowns in the victory over Hawai'i last week. Katz rushed for three scores and 57 yards on 10 carries and added a 15-for-29, 190-yard, two-touchdown performance through he air.
- His 11 touchdown passes this season have been thrown to seven different receivers. He has a pass completion to 12 different receivers through the first six games of this season.
- He had a streak of 91 consecutive pass attempts without an interception earlier this season and went three straight games without throwing a pick.
- Katz enters this week's game ranked 30th in passing efficency in the nation and fourth in the Mountain West at 149.38. If the season ended today that would be the seventh-highest passer rating in school history.
- Katz has three 200-yard passing games in his last five outings.

#### Katz - Most Passing Yards Katz - Highest Passing Efficiency Rating 1. at Arizona (10/9/10) 393 1. North Dakota (9/15/12) 228.58 2. Arizona State (10/2/10) 260 2. Army (9/8/12) 168.38 241 Arizona State (10/2/10) 163.59 3. North Dakota (9/15/12) 3. 4. Oregon (12/4/10) 224 at Arizona (10/9/10) 160.98 4. 5. Army (9/8/12) 215 5 USC (11/20/10) 152.23

#### SDSU Most Rushing Yards By A Quarterback / Season

<u>PI.</u>	Name, Years	Yards	Need to Pass
1.	Kevin O'Connell, 2007	408	141
2.	Kevin O'Connell, 2005	402	135
3.	Kevin O'Connell, 2004	347	80
4.	Ryan Katz, 2012	268	
5.	Bill Donckers, 1972	233	

# ESCOBAR MAKING CASE AS NATION'S TOP TIGHT END

- Tight end Gavin Escobar has opened his junior year with impressive numbers, justifying his preseason selection on the John Mackey Award (top tight end) and Rotary Lombardi (top lineman) Watch Lists.
- Through six games, Escobar leads the team in receptions (17), receiving yards (254) and is one off the team lead in receiving touchdowns (two).
- He posted his third career 100-yard receiving game against North Dakota, catching five passes for 117 yards and a touchdown.
- Escobar now has a reception in 13 straight games and has 100 yards or more receiving in three of his last 10 games.
- In his last 11 games, Escobar has 43 catches for 693 yards and four touchdowns.
- He is three catches shy of 100 receptions for his career and needs four catches to move into the SDSU top-25 career reception chart.

# **AZTEC DEFENSE**

OVERALL: San Diego State ranks 80th nationally in scoring defense (28.83) and 61st in total defense (389.17)... SDSU ranks 10th nationally in turnovers gained (14)... The Aztecs allowed just 173 yards of total offense in the victory against Hawai'i last week... It was the fewest yards allowed in a game since New Mexico had 162 yards last season... San Diego State allowed just 2.98 yards per offensive play, the lowest average since Nicholls State (2.71 ypp) on Sept. 4, 2010, the lowest against a FBS opponent since Colorado State (2.97 ypp) on Oct. 16, 2004 and the 33rd lowest average in the Division I era... Prior to the game against North Dakota, the Aztecs had allowed seven points in the last 20 opponent drives... SDSU went 16 drives (the last seven of the Washington game and the first nine of the Army game) without allowing a point... The San Diego State defense got stronger as the game progressed at Washington... After allowing two touchdowns on the first two Husky possessions, the Aztecs did not allow a point on the final seven UW drives... In no game last season did UW go seven consecutive possessions without a point... Of Washington's 328 yards of total offense, 97 came on its first two possessions... The Huskies' 21 points (including a fumble return for a touchdown) came on a total of 97 yards

# AZTECS IN THE NFL (AS OF OCT. 8, 2012 - 15)

#### CURRENT NFL TEAM SDSU LETTERS

#### ARIZONA CARDINALS (4-1)

\* Ryan Lindley, QB 2008-09-10-11 - Has not played, but is currently listed at No. 2 on the team's depth chart.

\* Larry Parker, CB 2009-10-11

- Is on the practice squad.

#### **BUFFALO BILLS (2-3)**

\* Kirk Morrison, LB 2001-02-03-04 - Has not played in a game this season for the Bills.

#### **CAROLINA PANTHERS (1-4)**

\* Antwan Applewhite, LB 2004-05-06 - Has played in four games for the Panthers, registering six tackles, including one sack.

#### CHICAGO BEARS (4-1)

\* Lance Louis, OG 2004-05-07-08 - Has started all five games for the Bears this season at right guard.

#### **DENVER BRONCOS (2-3)**

\* Aaron Brewer, LS 2008-09-10-11 - Was the team's starting long-snapper in all five games this season.

\* Ronnie Hillman, RB 2010-11 - Has played in each of the past three games for Denver, registering 47 rushing yards on 15 carries and 37 receiving yards on four catches.

#### **DETROIT LIONS (1-3)**

\* Kassim Osgood, WR 2002 - Has played all four games for the Lions on special teams.

# JACKSONVILLE JAGUARS (1-4)

\* Russell Allen, LB 2005-06-07-08 - Leads Jacksonville with 47 tackles, including 34 solo stops. Also has two pass deflections.

#### KANSAS CITY CHIEFS (1-4)

\* Jerome Long, DE 2008-09-10-11 - Is on the practice squad with the Chiefs.

#### **NEW YORK JETS (2-2)**

\* Chaz Schilens, WR 2004-05-06-07 - Has played in all four games and has six receptions for 69 yards.

#### OAKLAND RAIDERS (1-3)

\* Miles Burris, LB 2008-09-10-11 - Has 14 tackles in four games for the Raiders.

#### SAN DIEGO CHARGERS (3-2)

\* Vincent Brown, WR 2007-08-09-10 - Broke his ankle after a touchdown catch in a preseason game. Is expected back later in the season.

\* Brandyn Dombrowski, OT 2004-05-06-07 - Placed on the reserve/non-football injury list on Aug. 27 (foot).

#### **SEATTLE SEAHAWKS (3-2)**

\* Heath Farwell, LB 2002-03-04 - Has five tackles in five games with the Seahawks.

of offense... San Jose State's first 17 points came on 24 yards of total offense... San Diego State has returned three interceptions for touchdowns this season, that ranks third nationally behind Fresno State (4) and Oregon (4).

- **RUSH DEFENSE:** San Diego State is 27th nationally in rushing yards per game (115.17), 29th in average yards allowed per rush (3.39) and 35th in fewest rushing touchdowns allowed (6)... The Aztecs held Washington to 3.4 yards per rush, Army to 4.5 yards per rush, North Dakota to 2.0 yards per rush, San Jose State to 3.3 yards per rush, Fresno State to 4.0 yards per rush and Hawai'i to 2.0 yards per rush... Opponents are averaging 3.4 yards per carry through the first six games this season... San Diego State has 43 tackles for loss this season from 19 different players... At 7.17 tackles for loss per game, the Aztecs rank 27th nationally in the category... Three of SDSU's last four opponents have failed to rush for 100 yards and the Aztecs have held an opponent to under 100 yards rushing in five of the last eight games.
- PASS DEFENSE: San Diego State is 101st nationally in pass defense (274.00) and 106th in pass efficency defense (147.62)... The Aztecs intercepted two of Army's nine pass attempts and picked off a pass against North Dakota, San Jose State and a pair passes at Fresno State... With six interceptions this season, the Aztecs rank 39th nationally in the category... The Black Knights' passing efficency of 35.56 was the lowest for an San Diego State opponent since Nov. 29, 1986 against Brigham Young... The Aztecs had three sacks and three PBU in the season-opening game against Washington... Leon McFadden has an interception in three of his last four games and returned an interception for a touchdown against North Dakota, the program's first defensive touchdown since Nov. 13, 2010, at No. 3 TCU, and the first interception return for a score since Nov. 28, 2009 at UNLV... McFadden has returned two picks for scores this season... He is one of just three players in the country to have accomplished that.

# McFADDEN CONTINUES SUCCESS AT CORNERBACK

- Senior cornerback Leon McFadden is on the Bronko Nagurski Trophy Watch List (Best Defensive Player) and the Jim Thorpe Award Watch List (Best Defensive Back).
- McFadden was also named the Mountain West Preseason Defensive Player of the Year, the first Aztec to earn that honor (offense, defense or special teams).
- He is looking to become the fifth player in school history to earn first-team all-conference honors in three consecutive years.
- He is also looking to lead the league in passes defended (PBU + INT) for the third straight year.
- Has played in every single game at SDSU since arriving in 2009 as a true freshmen.
- Ranks fifth in school history with 33 pass breakups and sixth with 186 interception yards.
- Is just the second Aztec with two interceptions returned for a touchdown in a season (also Tory Nixon in 1986).
- His two career interceptions for a touchdown trail only Ricky Parker's three from 1993-96.
- Is second in the Mountain West and is tied for 21st in the nation with 1.50 passes defended per game (9 total).
- Is tied for second in the Mountain West and tied for 20th in the country with 0.50 interceptions per game (3 total).
- Had a career-high eight tackles in the opener at Washington.
- Returned an interception 28 yards for a touchdown against North Dakota in its first pass attempt.
- Had an interception, tied a career high with three PBUs and a tackle against San Jose State.
- Returned an interception 96 yards for a touchdown at Fresno State. It was tied for the sixth longest in program history and the longest since 1986. It was his third interception in three games and eighth of his career. Also had five tackles and a PBU.
- Forced his first career fumble vs. Hawai'i.

# LONG HAS BEST DEBUT SEASON IN PROGRAM HISTORY

- Rocky Long, the school's 18th head coach, became the first San Diego State coach to lead the team to a bowl game in his inaugural season.
- Long is 11-8 in his first 19 games at San Diego State. He has produced the best 19-game coaching record since Claude Gilbert opened his tenure with a 15-3-1 record. Long's win total through 19 games is two higher than his predecessor, Brady Hoke (9-10).
- Rocky Long posted an 8-5 record in his first season as head coach of the Aztecs. That is the highest victory total in a SDSU head coaching debut season since Denny Stolz finished 8-4 in his first year in 1986.
- With eight first-year wins, Rocky Long had one more coaching victory in his inaugural season than the previous two San Diego State coaches combined (Brady Hoke went 4-8 in 2009 and Chuck Long was 3-9 in 2006).
- Last season marked the third time in Rocky Long's head coaching career that his team won at least eight games (also 2007 and 2003). His squads have won six or more games in eight of his last nine seasons as a head coach.
- Last year, Long helped guide the Aztecs to their first 3-0 start in 30 years, ended the program's 19-game losing streak to Pac-10/12 foes, snapped SDSU's 23-game losing streak to automatic qualifying BCS teams and gave the program its first win in the Eastern time zone since 1972, all in the opening month of the season.
- San Diego State finished the 2011 season above .500 for only the second time in the last 13 seasons.
- The Aztecs won eight games in a campaign for just the second time in the last 15 seasons.
- Long has 73 victories while coaching teams in the Mountain West. That is the second-highest total in the history of the conference.

Coach	First Season	19 Games	20 Games
Rocky Long	2011	11-8	???
Brady Hoke	2009	9-10	10-10
Chuck Long	2006	5-14	6-14
Tom Craft	2002	7-12	7-13
Ted Tollner	1994	10-9	11-9
Al Luginbill	1989	9-9-1	10-9-1
Denny Stolz	1986	9-10	10-10
Doug Scovil	1981	10-9	11-9
Claude Gilbert	1973	15-3-1	16-3-1
Don Coryell	1961	15-3-1	15-4-1

# SAN DIEGO STATE STARTING LINEUP

# OFFENSE STARTERS

Pos.	No.	Player	Note
LT	78	Bryce Quigley - Jr.	Former TE who made the move to offensive line in the spring; Has played in 30 career games with 18 starts
LG	66	Riley Gauld - Sr.	Made his second career start on Saturday against Hawai'i; Has played in five of the team's six games this year
С	71	Alec Johnson - Sr.	Is on the Rimington Watch List; Has started 32 straight games, 19 consecutive at center and 35 overall
RG	68	Nik Embernate - Sr.	Team-high 39 career starts, including 38 of the last 38 contests; Turns 22 on Nov. 3 (at Boise State)
RT	64	Zach Dilley - So.	Only member of the starting OL that hadn't played in a game prior to this season; Started all six this year
WR	19	Brice Butler - Sr.	Transfer from USC; Has eight catches for 151 yards & 3 TDs this year & 49 for 705 and 6 TDs for his career
RB	4	Adam Muema - So.	Has 597 yards & seven TDs on 97 carries (6.2 average per carry); Has a rushing TD in seven straight games
QB	5	Ryan Katz - Sr.	Started 14 games at Oregon St.; Posted the 7th-best eff. rating (228.58) vs. UND on 9/15; 11 TD/4 INT in '12
FB	40	Chad Young - Jr.	Powerful halfback that gives SDSU an extra blocking back; Has seven catches and one carry this year
TE	88	Gavin Escobar - Sr.	Mackey and Lombardi Watch Lists; Leads Aztecs in receptions (17) and receiving yards (254)
WR	18	Dominique Sandifer - Sr.	One of team's three captains; Missed all of 2011 with an injury; 57 career catches, including eight this year

#### **DEFENSE STARTERS**

Pos.	No.	Player	Note
DE	59	Jordan Thomas - Jr.	Most experienced defensive lineman with 32 games and 14 starts; Has nine tackles, 3.5 TFL, 1.0 sacks & FF
DT	98	Sam Meredith - So.	Started all six games this year after playing in 12 as true freshman in 2011; Has 14 tackles & 1.0 sacks
DE	47	Cody Galea - So.	First career starts at Fresno St. & Hawai'i; Has played in all six games with eight tackles, 2.0 TFL and 1.5 sacks
LB	36	Nick Tenhaeff - Jr.	Played in 32 straight games; Recorded 26 tackles this season with a team-high 7.0 TFL
MLB	42	Jake Fely - So.	Started all 13 games last season and all six this year; Has 26 tackles and leads the team with 3.0 sacks
LB	37	Vaness Harris - Jr.	Played in all 13 games last year with two starts; Has 14 stops, 2.0 TFL, 1.0 sacks, 1 FF & 1 PBU this season
CB	2	Leon McFadden - Sr.	Nagurski & Thorpe Watch Lists; Has 8 career interceptions, including 2 returns for TD this year, & 33 PBUs
WAR	39	Rene Siluano - Jr.	Action in 31 career games; Started first six games this year, registering 18 tackles, a forced fumble & a PBU
AZ	20	Nat Berhe - Jr.	Honorable mention all-MW last year; Has a team-high 39 stops this year, 3 PBUs, 2.0 TFL and a FR
WAR	6	Gabe Lemon - Jr.	Started 9 times at the Warrior position last year & once in 2012; Has 16 tackles, 1.0 TFL & PBU this year
CB	12	Josh Wade - Sr.	Missed all of last season with achilles injury; Has 14 tackles, a fumble recovery and a PBU in 2012

#### SPECIAL TEAMS

Pos.	No.	Player	Note
Р	17	Seamus McMorrow - Fr.	Has seen time as the team's punter and kickoff specialist; Averaging 40.6 yards per punt with 5 fair catches
PK	43	Chance Marden - Sr.	Made his first-ever field goals against San Jose St., including a 41-yarder; Is 28-for-29 in PATs & 3-for-6 on FGs
KO	17	Seamus McMorrow - Fr.	Has seen time as the team's punter and kickoff specialist; Averaging 62.1 yards per KO with 11-of-29 for a TB
Н	6	Adam Dingwell - So.	Back-up quarterback; Has eight rushes this year for 12 yards and a touchdown & has thrown for 28 yards
LS	60	Jeff Overbaugh - Fr.	Rated third in his class by Rubio Long Snapping; One of three true freshmen to see time this year
KOR	24	Colin Lockett - Jr.	50 career kickoff returns with two for touchdowns; Had a 96-yard TD return vs. Army
	22	Chase Price - Fr.	Has yet to return a kick, but has played in all six games in 2012; Has 65 rushing yards & a TD on 17 carries
PR	41	Tim Vizzi - Jr.	Transfer from Ventura College; Has all seven of SDSU's punt returns for a total of 70 yards (10.0 avg.)
	39	Rene Siluano - Jr.	One of six Aztecs from Oceanside High School; Has yet to return a punt in his career

#### KEY OFFENSIVE RESERVES (listed by jersey number)

Pos.	No.	Player	Note
WR	3	Ezell Ruffin - So.	Had five catches for 132 yards against Army in his second career game; 12 receptions, 226 yards on season
QB	6	Adam Dingwell - So.	Back-up quarterback; Has eight rushes this year for 12 yards and a touchdown & has thrown for 28 yards
WR	10	Dylan Denso - Jr.	Originally a walk-on; Played in 31 career games; Had 49 catches in 2011; Has 4 receptions & 63 yards in 2012
WR	24	Colin Lockett - Jr.	Biletnikoff Watch List; Has 11 catches and two touchdowns for 172 yards; Has great speed
RB	34	Walter Kazee - Sr.	One of team's three captains; Has 1,416 career rushing yards & 14 TDs; Has 386 yards & five TDs in 2012
WR	41	Tim Vizzi - Jr.	Transfer from Ventura College; Had a 47-yard touchdown catch against Washington for first-ever reception
TE	44	Adam Roberts - So.	Played in 10 games as true freshman in 2011; Has started four of six this year with one catch for 13 yards
TE	85	D.J. Shields - Sr.	Malik Scholar-Athlete (4.0 GPA); Has 17 receptions and two touchdowns in 38 career games

#### KEY DEFENSIVE RESERVES (listed by jersey number)

Pos.	No.	Player	Note
CB	16	David Lamar - So.	Has moved up the depth chart and is No. 2 at RCB prior to Hawai'i; Has six tackles in six games
WAR	26	Marcus Andrews - Jr.	Played in 31 games over the last two-plus seasons; Has six tackles, a fumble recovery and a PBU in 2012
WAR	27	Eric Pinkins - Jr.	Hard-hitting defensive back; Started first five games with 29 tackles, 3.5 TFL and 2 INTs, including one for a TD
AZ	30	Darius Guillory - Fr.	Redshirted first year on campus in 2012; Has six tackles in six games this season
CB	35	King Holder - So.	Played in 13 games last year with 2 PBUs & 11 tackles; Has 19 tackles & 3 PBUs in 2012 1st-ever start vs. Hawai'i
MLB	44	Rob Andrews - Sr.	Suffered a broken foot last season; Has 60 career tackles in 28 games, including seven stops this season
LB	48	Josh Gavert - So.	Played in all 13 games as a redshirt freshman in 2011; Has 16 tackles and first career INT and FR in 2012
LB	50	Derek Largent - So.	Transfer from El Camino College; Has 22 tackles, 5.0 TFL, 2.5 sacks, two fumble recoveries & 1 PBU this year
DE	90	Everett Beed - So.	Moved up to No. 2 on the depth chart prior to Hawai'i; Has three tackles, including 1.5 TFL, this season
DT	92	Dan Kottman	Only true freshman to play on defense or offense this season; Has three tackles in five games off the bench.
DE	99	Jon Sanchez - Fr.	Was a redshirt last year; Has 10 tackles in six games this season, including career-high four vs. Hawai'i

# SDSU FOOTBALL ACCEPTS INVITE TO JOIN THE BIG EAST

• The BIG EAST Conference announced in December 2011 that San Diego State University has accepted an invitation to join the league in the sport of football beginning with the 2013-14 academic year.

SDSU joins Boise State, Houston, Southern Methodist and Central Florida as the newest members of the league. The aforementioned five will join a football league that also consists of Cincinnati, Connecticut, Louisville, Rutgers and South Florida.

"I am extremely excited about our prospects for joining the BIG EAST in football," San Diego State University President Dr. Elliot Hirshman said. "This new conference affiliation will provide extraordinary opportunities for our student-athletes, our coaches and staff, our alumni and supporters and the entire University."

"This is a very important day in the history of the San Diego State athletic department," SDSU Athletic Director Jim Sterk said. "This affiliation with the BIG EAST Conference allows us to compete at the highest level in college football. This will give the athletic department and University attention on a national stage that we have not had before."

The BIG EAST is one of six conferences with an automatic berth to one of five Bowl Championship Series (BCS) games. The BCS includes the Rose Bowl Game, Tostitos Fiesta Bowl, Allstate Sugar Bowl, Discover Orange Bowl and the Allstate BCS National Championship Game.

In addition to the BCS automatic berth, the BIG EAST has tie-ins to the Champs Sports Bowl (Orlando, Fla.), Belk Bowl (Charlotte, N.C.), New Era Pinstripe Bowl (Bronx, N.Y.), BBVA Compass Bowl (Birmingham, Ala.), AutoZone Liberty Bowl (Memphis, Tenn.) and Beef `O' Brady's Bowl St. Petersburg (St. Petersburg, Fla.).

The move to the BIG EAST provides San Diego State's football program with national television exposure through ABC, ESPN, BIG EAST Network, SportsNet New York (SNY) and the BIG EAST/IMG Sports National Radio Network.

San Diego State, which led the Mountain West in average home attendance this season (39,865), has a storied football tradition having won 18 conference championships and participated in nine bowl games, including last season's Poinsettia Bowl, which resulted in a 35-14 victory over Navy. A year after posting a 9-4 record, the Aztecs finished the 2011 season with an 8-4 mark and recently accepted an invitation to the R+L Carriers New Orleans Bowl where they will face Louisiana-Lafayette on Dec. 17. The back-to-back bowl appearances mark the first time San Diego State has accomplished that feat in its Division I history. Individually, SDSU has produced 144 NFL draft picks, including 52 top-100 selections, and 104 All-Americans, including 19 first-teamers. In 2011 alone,

San Diego State had the nation's third-leading rusher and had seven all-conference first-team picks, two second-teamers and one honorable mention choice.

# RYAN KATZ NAMED MOUNTAIN WEST CO-OFFENSIVE PLAYER OF THE WEEK

• San Diego State football player Ryan Katz has been named the Mountain West Co-Offensive Player of the Week, the league announced today. It is the first weekly honor for the senior and Oregon State transfer.

Katz accounted for five touchdowns and 247 yards of total offense to lead the Aztecs to a 52-14 victory over Hawai'i on Saturday night. On the ground, the Santa Monica, Calif., native carried 10 times for 57 yards and a career-high three touchdowns, including scoring runs of 27, 34 and nine yards. Katz became the first SDSU quarterback with three rushing touchdowns since Kevin O'Connell had three at Colorado State on Oct. 6, 2007.

Katz added 190 yards through the air with two touchdown passes, his 10th and 11th of the season and 29th and 30th of his career. He has now thrown for multiple touchdown passes in four consecutive games and 11 times in his career.

On the season, Katz is 80-for-137 for 1,147 yards and 11 touchdowns, while throwing just four interceptions. His 149.38 passing efficiency is ranked 30th in the nation. Katz is also third on the team with 268 rushing yards and three touchdowns.

New Mexico's Kasey Carrier shared the award with Katz.

# NAT BERHE EARNS MOUNTAIN WEST DEFENSIVE POW HONORS (SEPT. 8)

- San Diego State junior football player Nat Berhe has been named the Mountain West Defensive Player of the Week, for his efforts in the Aztecs' victory over Army on Sept. 8 It is the second career weekly honor for the Colton, Calif., native.
- Berhe, a defensive back, had a career-high 14 tackles, including 10 solo stops, to lead SDSU to a 42-7 victory over Army on Saturday. He also had one tackle for a loss and a pass breakup while anchoring a defense that forced three turnovers and limited the Black Knights to just 50 yards passing.
- Berhe and the San Diego State defense held Army without an offensive score for its first nine possessions of the game before a Black Knight scored with 5:54 left to play in the third quarter. The touchdown snapped the Aztecs' streak of not allowing an offensive score at 16 possessions (also last seven at Washington), which was a total of 86:41 of clock time.
- Berhe's 14 tackles were the second most in a game in the MW this season and tied for 16th nationally, while his 10 solo stops lead the conference and tie for the third-best performance among all FBS players.
- In five games this year, Berhe leads SDSU with 37 tackles, including 25 solo stops, 2.0 TFL, two pass breakups and a fumble recovery.

# **FIVE AZTECS ON WATCH LISTS**

• San Diego State has placed five student-athletes on preseason national award watch lists in 2012. Junior tight end Gavin Escobar, senior center Alec Johnson, senior running back Walter Kazee, junior Colin Lockett and senior Leon McFadden are on the initial short list for their positions' top honors.

Escobar (Rancho Santa Margarita, Calif.) is one of 33 players on the John Mackey Award Watch List (most outstanding tight end) and one of 145 on the Rotary Lombardi Award Watch List (top lineman). Last season, the Rancho Santa Margarita, Calif., native reeled in 51 catches for 780 yards and seven touchdowns. His 51 receptions and 780 receiving yards were the second most by a tight end in school history. Escobar averaged 60.00 receiving yards per game, which were the third most in the country among tight ends. He ended up earning all-Mountain West honors for the second consecutive season (first team in 2011, second team in 2010). Escobar is on the preseason all-conference team for this year. This season, Escobar leads the Aztecs with 17 catches and 254 receiving yards.

Johnson (Denver, Colo.) is one of 51 players on the Rimington Trophy Award Watch List (best center). Johnson, one of SDSU's two returning starters on the offensive line, entered the 2012 campaign having made 29 career starts and is slated to start at center for the second consecutive year. Last season, Johnson never missed a game despite breaking his snapping hand (right) in the Aztecs' season opener. The MW academic all-conference honoree also helped SDSU rush for nearly 2,400 yards as well as finish among the nation's leaders in fewest sacks allowed (T-7th, 0.85 per game) and in fewest tackles for a loss allowed (15th, 4.46 per game).

Kazee (San Bernardino, Calif.) is one of 52 candidates on the Doak Walker Award Watch List (top running back). Last year, Kazee rushed for 339 yards and four touchdowns on 74 carries (4.6 yards per rush) before a knee injury in the ninth game sidelined him for the rest of the season. Kazee also caught eight

passes for 89 yards. For his career, Kazee has 1,416 rushing yards and 14 touchdowns on 295 rushes (4.8 yards per carry). Additionally, Kazee has 205 yards receiving on 23 catches. This year, Kazee has 386 yards on just 68 carries (5.7 yards per carry) to go along with a career-high five rushing touchdowns.

Lockett (Diamond Bar, Calif.) is one of 48 athletes on the Biletnikoff Award Watch List (most outstanding wide receiver). Lockett led SDSU in receiving last year with 970 yards and his 74.6 receiving yards per game ranked fourth in the conference. Lockett also tallied 678 yards on special teams in 2010, including a 94-yard kickoff return touchdown in the season opener against Cal Poly. He's also on the 2012 preseason all-conference team. Lockett has 11 catches this season for 172 yards and two touchdowns. He also has 19 kickoff returns for 458yards (24.1 average per kickoff return), including a career-long 96-yard return for a touchdown vs. Army.

McFadden (Inglewood, Calif.) is one of 84 players on the Bronco Nagurski Trophy Award Watch List (best defensive player) and one of 35 on the Jim Thorpe Award Watch List (best defensive back). McFadden, who became the first San Diego State player to be named a preseason player of the year (offense, defense or special teams) in July, is looking to become the fifth Aztec in program history to earn first-team all-conference honors in three consecutive years. Last year, McFadden led the league in passes defended (17), while recording 46 tackles (35 solo), two interceptions and a sack. This year, McFadden has recorded 30 tackles, six pass breakups, three interceptions and two interceptions returned for a score, a forced fumble.

#### SDSU TABBED TO FINISH FIFTH BY LEAGUE MEDIA

• The San Diego State football team is picked to finish fifth in the Mountain West preseason poll, which was released on July 24. The Aztecs had 173 points in the 2012 preseason poll, which is voted on by media representatives who cover the conference.

The fifth-place projection is SDSU's second highest in the last eight years. Last season, San Diego State was selected fourth and finished fourth. It marked the sixth time in the last seven years that the Aztecs finished at or higher than their projected finish. SDSU also picked up one of the 30 first-place votes, a first in its 14-year history of the MW.

Boise State was picked to win the league with 296 points, including 27 first-place votes. Only 74 points separated the second-place team (Nevada, 244 points) and the sixth-place team (Air Force, 170 points). Fresno State was third with 231 points and two first-place votes, while Wyoming (213 points) and SDSU (173 points) rounded out the top five at fourth and fifth, respectively.

## MCFADDEN NAMED MW PRESEASON DEFENSIVE PLAYER OF THE YEAR

• San Diego State defensive back Leon McFadden has been selected as the Mountain West Preseason Defensive Player of the Year, the league announced in July. McFadden was joined on the preseason all-conference team by tight end Gavin Escobar and wide receiver Colin Lockett.

McFadden became the first San Diego State player to be named a preseason player of the year (offense, defense or special teams). McFadden, who is looking to become the fifth Aztec in program history to earn first-team all-conference honors in three consecutive years, is on the preseason watch list for the Nagurski Award (top defensive player) and the Thorpe Award (top defensive back). He's also the third player in the last 11 years (also Kirk Morrison and Lynell Hamilton) to be named to the preseason all-conference team for a second time. The Inglewood, Calif., native led the league in passes defended (17) last year, while recording 46 tackles (35 solo), two interceptions and a sack.

Escobar, who is on the preseason watch list for the Lombardi Award (top lineman) and the Mackey Award (top tight end), had 51 catches a year ago for 780 yards and seven touchdowns. His 60.00 receiving yards per game in 2011 were the third most in the nation among tight ends. The Rancho Santa Margarita, Calif., native was an honorable mention All-American last year by Sports Illustrated after earning freshman All-America accolades by Sporting News in 2010.

A member of the Biletnikoff Award Watch List (most outstanding wide receiver), Lockett led SDSU in receiving last year with 970 yards. Lockett, who also had 58 catches and eight touchdowns, averaged 74.6 receiving yards per game, which ranked fourth in the conference. Lockett also tallied 678 yards on special teams in 2011, including a 94-yard kickoff return for a touchdown in the season-opener against Cal Poly.

### SDSU ANNOUNCES TEAM CAPTAINS

• San Diego State head coach Rocky Long announced that seniors Leon McFadden, Walter Kazee and Dominique Sandifer have been named football team captains for the upcoming 2012 season. This year, the special teams captain will be selected on a week-by-week basis.

McFadden, a senior defensive back from Inglewood, Calif., has played in 44 games in his three-plus seasons as an Aztec. McFadden had a solid season last year recording 46 tackles in 13 contests, had two interceptions and averaged almost six yards per carry on punt returns. McFadden ranked No. 1 in the Mountain West for the second consecutive year and 12th nationally in passes defended with 17, including six more breakups than any other player in the league. He enters 2012 as the preseason Mountain West defensive player of the year.

Kazee, a senior running back from San Bernardino, Calif., has tallied 1,416 total yards in his 36-game career at SDSU. Kazee had one of his best seasons last year in becoming SDSU's second-leading rusher with 339 yards on 74 carries and four scores. He was also effective in the passing game as he tallied eight catches for 89 yards (11.1 ypc).

Sandifer, a senior wide receiver from Gardena, Calif., is a two-year letterwinner who had his 2011 season derailed by injury. Prior to his setback, he played in 23 straight games from 2009-2010 in 2010 and was part of the 2010 Poinsettia Bowl team. He is one of two senior wide receivers, but the only one to have worn a SDSU uniform. In his first two seasons, he tallied 561 yards, averaging 11.5 yards per reception.

**ROCKY LONG** 



Was one of four NCAA players who visited U.S. servicemen in Vietnam in the summer of 1971, spending two weeks visiting different U.S. bases

Bobby Knight paid Long a home visit and recruited the two-sport athlete to play basketball at Army

Left New Mexico as the all-time leading rusher (2,071 yards) and threw just 23 interceptions in 30 career games

#### **COACHING HIGHLIGHTS**

- Has the second-most all-time victories in the Mountain West with 73, including eight last season
- Was named the Mountain West Conference Coach of the Year in 2002
- Has 12 years of head coaching experience and has spent 15 seasons as a defensive coordinator

#### AT SAN DIEGO STATE:

- Became San Diego State's 18th head football coach on Jan. 12, 2011.
- Was the defensive coordinator at SDSU from 2009-10.
- Last year, led the Aztecs to their first 3-0 start in 30 years, highlighted by a 42-24 victory over Washington State, which snapped a 19-game losing streak vs. Pac-10/12 foes and a 23-game skid against schools from automatic BCS qualifying conferences.
- In his first year in 2009, helped SDSU improve defensive marks in points allowed, first downs, first downs, rushing, total defense, third-down conversion percentage, fourth-down conversion percentage, sacks, interceptions and red-zone conversion percentage, among other categories.

#### AT NEW MEXICO

- Compiled a school-record 65 victories and led the Lobos to five bowl game appearances in his final seven seasons. His teams were bowl eligible in seven of his last eight campaigns.
- In his final nine seasons in Albuquerque, Long's defensive units ranked among the top 30 in fewest yards allowed six times and among the top 40 against the rush every year. In both 2001 and 2003, New Mexico's defense ranked fifth nationally in fewest rushing yards allowed per game.
- While at New Mexico, he coached 13 players selected in the NFL Draft, 10 players who earned All-America honors and had a MWC-high 34 first-team all-conference selections since 2003.

#### **OTHER COACHING EXPERIENCE**

- Prior to accepting the head coaching position at New Mexico, Long served as defensive coordinator for 12 seasons at three different schools. He was the defensive coordinator for two years under Bob Toledo at UCLA in 1996-97, for five seasons at Oregon State from 1991-95, and for five campaigns at Wyoming from 1981-85.
- Also served as an assistant coach at TCU, with the CFL's British Columbia team and started his career at New Mexico has a graduate assistant coach in 1972.

#### PLAYING EXPERIENCE:

- Originally a defensive back, Long became a three-year starter at quarterback for the Lobos from 1969-71. He earned team most valuable player honors and was the Western Athletic Conference Offensive Player of the Year as a senior.
- Long played professionally in the CFL with British Columbia in 1972-73 and 1975-76. He also competed in the World Football League with the Detroit Wheels in 1974.
- Attended Alta Loma High School in Alta Loma, Calif.

#### PERSONAL:

Long and his wife, Debby, have two daughters, Roxanne and Hannah. Both of Long's daughters are head coaches at NCAA schools. Roxanne was hired this July as the head women's basketball coach at Rogers State University (NAIA) in Claremore, Okla., after four years in the same position at Texas Lutheran (NCAA Division III). Hannah, meanwhile, is the head women's basketball coach at Texas Lutheran, an NCAA Division III school in the American Southwest Conference. Hannah is the head volleyball coach at Southwestern University, an NCAA Division III school Georgetown, Texas. She is a fourtime conference coach of the year and this past season led the Pirates to the NCAA regional semifinals and a 30-4 overall record.

# Rocky Long Head Coaching Record

Year		Record	League	Finish	Home	Away	Neutral	Bowl Game
1998 N	ew Mexico	3-9	1-7	7th, WAC	2-4	1-5		
1999 N	ew Mexico	o 4-7	3-4	T-5th, MWC	3-3	1-4		
2000 N	ew Mexico	5-7	3-4	T-5th, MWC	3-3	2-4		
2001 N	ew Mexico	6-5	4-3	T-3rd, MWC	4-2	2-3		
2002 N	ew Mexico	) 7-7	5-2	2nd, MWC	5-1	2-5	0-1	Las Vegas Bowl, UCLA (L, 13-27)
2003 N	ew Mexico	8-5	5-2	2nd, MWC	5-2	3-2	0-1	Las Vegas Bowl, Oregon State (L, 14-55)
2004 N	ew Mexico	o 7-5	5-2	2nd, MWC	3-2	4-2	0-1	Emerald Bowl, Navy (L, 19-34)
2005 N	ew Mexico	6-5	4-4	T-4th, MWC	2-3	4-2		
2006 N	ew Mexico	6-7	4-4	5th, MWC	3-5	3-2		New Mexico Bowl, San Jose State (L, 12-20)
2007 N	ew Mexico	9-4	5-3	T-3rd, MWC	6-1	3-3		New Mexico Bowl, Nevada (W, 23-0)
2008 N	ew Mexico	4-8	2-6	T-6th, MWC	3-3	1-5		
UNM TO	TALS	65-69	41-41		39-29	26-37	0-3	1-4
Year		Record	League	Finish	Home	Away	Neutral	Bowl Game
2011 SI	DSU	8-5	4-3	4th, MW	4-3	4-1	0-1	New Orleans Bowl, LaLafayette (L, 30-32)
2012 SI	DSU	3-3	1-1		3-1	0-2	0-0	
SDSU TO	TALS	11-8	5-4		7-4	4-3	0-1	0-1
OVERAL	L TOTALS	76-77	46-45		46-33	30-40	0-4	1-5

## LONG SITUATIONAL RECORD

Overall	76-77
at San Diego State	11-8
at New Mexico	65-69
Home	46-33
San Diego, Calif.	7-4
Albuquerque, N.M.	39-29
Road	30-40
at San Diego State	4-3
Neutral	0-4
Scoring 41 + Points	20-1
Scoring 20+ Points	70-29
Allowing 20- Points	40-11
Conference Games	46-45
MW Games	45-38
3-Point or Closer	17-14
7-Point or Closer	32-28

# THE LONG FACTOR

Below is a look at the two seasons prior to Rocky Long joining the SDSU staff, the next two seasons in which he served as the Aztecs' defensive coordinator and last season in which he is the head coach (and defensive coordinator):

Category 2	007-08	09-10	11-12
Record	6-18	13-12	11-8
MW Record	3-13	7-9	5-4
Opp. PPG	35.8	26.1	26.2
Opp. Total Offense/G	479.5	367.3	390.6

## **BOWL GAMES AS A COACH**

#### San Diego State

2011 New Orleans Bowl 2010 Poinsettia Bowl

#### New Mexico

2007 New Mexico Bowl 2006 New Mexico Bowl 2004 Emerald Bowl 2003 Las Vegas Bowl 2002 Las Vegas Bowl

# UCI A

1998 Cotton Bowl

## MOUNTAIN WEST VICTORIES

- Rk. Name, Team Wins 1. Gary Patterson, TCU 77
- 2. Rocky Long, UNM-SDSU\* 73 59
- 3. Sonny Lubick, Colorado State
- 4. Kyle Whittingham, Utah
- 5. Bronco Mendenhall, Brigham Young 56

57

6. Fisher DeBerry, Air Force 49

Includes all victories while team was in the league since the inception of the MW.

\* - indicates current active coach in the MW



# **Rocky Long**

# FIELD

HC/Def. Coor., 2nd Year (New Mexico '74) ■ Named SDSU's head coach on Jan. 12, 2011, after serving two seasons as the defensive coordinator. Has 12 years of head coaching experience (New Mexico, 1998-2008) and 13 years service as a defensive coordinator (UCLA, 1996-97; Oregon State, 1991-95;

Wyoming, 1981-85; San Diego State, 2009-). Owns the second-most victories of any Mountain West head coach in the league's history. Was named the league's coach of the year in 2002.



# **Jeff Horton**

# FIELD

Asst. HC/RBs, 2nd Year (Nevada '81) Spent the final five games of 2011 as the interim head coach at Minnesota, leading the Gophers to a 2-3 record (team was 1-6 before his promotion) with victories over bowl-bound Illinois and Iowa.

Also had head coaching stints at UNLV (1994-98) and Nevada (1993).

Started his collegiate coaching career in 1984 as a graduate assistant at Minnesota under legendary head coach Lou Holtz.



# **Osia Lewis**

# BOX

Defensive Line, 2nd Year (Oregon St. '86) Worked along side SDSU head coach Rocky Long at UNM from 2003-07 as the defensive coordinator. Also spent time as a defensive coordinator at UTEP (2008-09) and the Hartford Colonials of the United Football League (2010).

 Has coached in the Mountain West, Conference USA, Big Ten and Pac-10, and has been on the sidelines in seven bowl games. Earned all-conference honors at Oregon State as a senior in 1985.



# Kevin McGarry

### FIELD Special Teams, 2nd Year (San Diego '79)

Was the head coach at USD from 1996-03, guiding the Toreros to a 39-37 record. Three of his teams were nationally ranked.

■ His 2003 San Diego squad was the No. 1 offense in the nation (Div. I-AA).

Was named the Pioneer Football League Coach of the Year in 2002.

Coached eight players to All-American honors at USD, including Eric Rasmussen, who led the nation in pass efficiency in 2002.



# **Brian Sipe**

# FIELD Quarterbacks, 4th Year (San Diego State)

Played for legendary SDSU coach Don Coryell and was the Aztecs' leading passer in '70 and '71. In '70, he directed SDSU to a 9-2 record as the Aztecs spent eight weeks ranked among the nation's top 20.

As a junior, he was an honorable mention All-American by the AP after throwing for 2,618 yards and 23 TDs.

In 1980, he earned league MVP honors and was named first-team all-pro, leading the Browns to an 11-5 record.



# **Andy Ludwig**

# Off. Coor./TE's, 2nd Year (Portland St. '88)

• Andy Ludwig has 17 years of service as an offensive coordinator at the NCAA level and has 25 years of coaching experience overall.

Notable quarterback pupils include Heisman Trophy Finalist David Carr (Fresno State), Kellen Clemens (Oregon), Brian Johnson (Utah) and Billy Volek (Fresno State).

While at Fresno State in 2001, Ludwig was a finalist for the Frank Boyles Assistant Coach of the Year award.



# **Danny Gonzales**

# FIELD

# Safeties, 2nd Year (New Mexico '98)

Previously worked with SDSU head coach Rocky Long at New Mexico as a defensive graduate assistant (1999-02), a video coordinator (2003-05) and a special teams/safeties coach (2005-08).

Coached Lobo place-kicker John Sullivan to consensus All-America honors in 2007.

Earned three letterwinners as a punter and safety at UNM, where he won the Chuck Cummings Memorial Award for morale and spirit.



# **LeCharls McDaniel**

# FIELD

FIELD

BOX

# WR/Special Teams, 12th Year (Cal Poly '81)

In his third stint at SDSU, having coached the wide receivers (2002 and 2006), running backs (2005) and secondary/special teams ('94-96).

 Has also coached at Oregon State (STs/TEs), Cal (STs), Washington Redskins (STs), Phoenix Cardinals (WRs), Cal Poly (Sec/STs), San Diego Chargers (Asst. STs) and Hart-

nell College (Sec).

Honorable mention All-American as a senior cornerback in 1980.

# **Mike Schmidt**

# Offensive Line, 1st Year (San Diego St. '09)

A 2009 graduate of San Diego State, who served as a graduate assistant coach the past two seasons.

Helped SDSU to back-to-back bowl games in 2010 and 2011.

A former walk-on on the defensive line, who earned four letters at SDSU from 2005-08.

Was a team captain as a senior.

• Led Madison High School to a pair of Harbor League championships.



# **Tony White**

# Cornerbacks/Recruiting, 4th Year (UCLA '02)

Came to San Diego State after spending 2008 alongside current Aztec head coach Rocky Long at New Mexico. White was in charge of the Lobos' linebackers.

In 2008, White coached two honorable mention all-conference linebackers in Zach Arnett and Herbert Felder.

• Was a three-year starter and four-year letterman at outside linebacker for UCLA from 1997-2000.

BOX

# SAN DIEGO STATE ROSTER

# Alphabetical

# Numerical

No. Name	Pos.	No.	Name	Pos.	Ht.	Wt.	Yr.	Exp.	Hometown (High School/College)
77 Alesi, Joel	Р	2	Leon McFadden	DB	5-10	190	Sr.	3L	Inglewood, Calif. (St. John Bosco High)
26 Andrews, Marcus	DB	3	Ezell Ruffin	WR	6-1	205	So.	SQ	Long Beach, Calif. (Woodrow Wilson High)
44 • Andrews, Rob	LB	4	Adam Muema	RB	5-10	205	So.	1L	Covina, Calif. (Charter Oak High)
58 Barrett, Alex	DL	5	Ryan Katz	QB	6-1	210	Sr.	TR	Santa Monica, Calif. (Santa Monica High/Oregon State Univ.)
90 Beed, Everett	DL	6	Adam Dingwell	QB	6-4	210	So.	1L	Rockwall, Texas (Rockwall High)
31 • Bell, Tony	DB	6	Gabe Lemon	DB	5-10	195	Jr.	2L	Mission Viejo, Calif. (Lutheran High)
20 Berhe, Nat	DB	7	Dwayne Garrett	RB	6-0	205	Fr.	RS	Scottsdale, Ariz. (Chaparral High)
12 • Bernards, Jake	QB	9	Stan Sedberry	DB	6-2	210	Fr.	RS	Albuquerque, N.M. (La Cueva High)
36 • Black, Connor 87 Boesch, Aaron	WR	10	Dylan Denso	WR	6-2	205	Jr.	2L	Laguna Niguel, Calif. (Dana Hills High)
87 Boesch, Aaron 63 Brunskill, Daniel	<u> </u>	11	Matt Morin		6-2	230	Fr.	HS	Temecula, Calif. (Chaparral High)
19 Butler, Brice	WR	12 12	Jake Bernards Josh Wade	QB	6-5 6-0	215 190	Jr. Sr.	SQ 2L	Valencia, Calif. (West Ranch High)
43 • Campano, Kevin	DB	12	Pierre Romain	DB DB	5-8	190	Fr.	RS	San Diego, Calif. (Point Loma High) Los Angeles, Calif. (Crenshaw High)
80 Clark, Larry	WR	15	Chad Jeffries	QB	6-2	200	Fr.	RS	Glendora, Calif. (Glendora High)
29 • Colquitt, A.C.	DB	16	David Lamar	DB	6-2	200 180	So.	SQ	San Diego, Calif. (Madison High)
67 Corbett, Garrett	OL	17	Seamus McMorrow	K/P	5-11	190	 Fr.	HS	San Diego, Calif. (St. Augustine High)
94 Craighead, Robert	DL	18	Dominique Sandifer	WR	6-0	195	Sr.	2L	Gardena, Calif. (Beverly Hills High)
10 Denso, Dylan	WR	19	Brice Butler	WR	6-3	205	Sr.	TR	Norcross, Ga. (Norcross High/Univ. of Southern California)
64 Dilley, Zach	OL	20	Nat Berhe	DB	5-10	190	Jr.	2L	Colton, Calif. (Colton High)
6 • Dingwell, Adam	QB	20	Mahbu Keels	DB	6-1	175	So.	1L	San Diego, Calif. (Mission Bay High)
46 Driver, Jacob	LB	22	Chase Price	RB	5-8	200	 Fr.	RS	Diamond Bar, Calif. (Diamond Ranch High)
68 Embernate, Nik	OL	23	Damontae Kazee	DB	5-11	175	Fr.	HS	San Bernardino, Calif. (Cajon High)
88 Escobar, Gavin	TE	24	Colin Lockett	WR	6-0	180	Jr.	2L	Diamond Bar, Calif. (Diamond Bar High)
45 • Feaster, Andrew	LB	26	Marcus Andrews	DB	6-0	190	Jr.	2L	Los Angeles, Calif. (Crenshaw High)
49 Feer, Wes	K/P	27	Eric Pinkins	DB	6-3	215	Jr.	2L	Sacramento, Calif. (Inderkum High)
42 • Fely, Jake	LB	29	A.C. Colquitt	DB	6-0	175	Sr.	SQ	Jacksonville, Fla. (Aiea High (Hawaii)/Golden West College)
70 Flores, Arthur	OL	29	George Lamen	FB	6-1	230	Fr.	HS	San Rafael, Calif. (San Rafael High)
47 Galea, Cody	DL	30	Darius Guillory	DB	5-10	185	Fr.	RS	Temecula, Calif. (Chaparral High)
7 Garrett, Dwayne	RB	31	Chris Gordert	FB	6-0	230	Sr.	1L	Honolulu, Hawaii (Mira Mesa High (Calif.))
66 Gauld, Riley	OL	31	Tony Bell	DB	6-1	180	Fr.	RS	Los Angeles, Calif. (Locke High)
48 • Gavert, Josh	LB	32	De'Saan Hardwick	RB	5-9	190	Fr.	RS	San Diego, Calif. (Madison High)
31 • Gordert, Chris	FB	32	Kendrick Mathis	DB	6-0	195	Fr.	HS	Ventura, Calif. (Buena High)
65 Gordon, Japheth	OL	33	Brandon Wright	DB	5-11	205	Fr.	RS	Las Vegas, Nev. (Palo Verde High)
38 • Graves, Scott	LB	34	Walter Kazee	RB	5-9	190	Sr.	3L	San Bernardino, Calif. (Cajon High)
72 Greene, Darrell	OL	34	J.J. Whittaker	DB	5-10	180	So.	SQ	Oceanside, Calif. (Oceanside High)
30 Guillory, Darius	DB	35	King Holder	DB	5-10	165	So.	1L	Oceanside, Calif. (Oceanside High)
32 • Hardwick, De'Saan	RB	36	Connor Black	WR	6-4	200	Fr.	HS	Wenatchee, Wash. (Wenatchee High)
37 • Harris, Vaness	LB	36	Nick Tenhaeff	LB	6-2	225	Jr.	2L	Atascadero, Calif. (Atascadero High)
86 Hazely, Jemond	WR	37	Vaness Harris	LB	6-2	255	Jr.	1L	Los Angeles, Calif. (Dorsey High)
76 Henkel, Jonathan	OL	37	Garrett Kale	WR	6-1	180	Fr.	HS	Temecula, Calif. (Great Oak High)
89 Hewitt, Hunter	TE	38	Scott Graves	LB	5-10	210	Jr.	RS	Rancho Santa Margarita, Calif. (Tesoro High/Saddleback College)
41 • Hickman, T.J.	DB	38	Chris Hokokian	FB	6-1	235	Fr.	RS	Fresno, Calif. (Clovis North High)
38 • Hokokian, Chris	FB	38	Mario Lodge	DB	5-11	175	Fr.	HS	Lancaster, Calif. (Quartz Hill High)
35 Holder, King	DB	39	Rene Siluano	DB	5-10	180	Jr.	2L	Oceanside, Calif. (Oceanside High)
51 • Hunter, D.J.	LB	40	Chad Young	FB	5-10	230	Jr.	2L	La Verne, Calif. (Glendora High)
53 Jack, Ryan	LB	41	T.J. Hickman	DB	6-0	185	Fr.	RS	Riverside, Calif. (Martin Luther King High)
93 Jackson, Malcolm	DL	41	Tim Vizzi	WR	5-10	170	Jr.	TR	Moorpark, Calif. (Moorepark High/Ventura College)
15 Jeffries, Chad	QB	42	Jake Fely	LB	5-10	210	So.	1L	Oceanside, Calif. (Oceanside High)
71 Johnson, Alec	OL	43	Kevin Campano	DB	5-10	165	Jr.	TR	San Diego, Calif. (Scripps Ranch High/Baker University)
81 Judge, Eric	WR	43	Chance Marden	K	6-1	175	Sr.	HS	Fremont, Calif. (Washington High)
37 • Kale, Garrett	WR	44	Rob Andrews	LB	6-2	220	Sr.	3L	Pleasanton, Calif. (Foothill High)
5 Katz, Ryan	QB	44	Adam Roberts	ΤE	6-3	235	So.	1L	El Paso, Texas (Coronado High)
23 Kazee, Damontae	DB	45	Andrew Feaster	LB	6-0	220	Jr.	1L	Chula Vista, Calif. (Eastlake High/Southwestern College)
34 • Kazee, Walter	RB	45	Mike Miller	ΤE	6-2	220	Jr.	TR	Manhattan Beach, Calif. (Mira Costa High/El Camino College)
21 Keels, Mahbu	DB	46	Jacob Driver	LB	6-2	220	Jr.	2L	Carlsbad, Calif. (La Costa Canyon High)
62 Koletsky, Brandon	LS	47	Cody Galea	DL	6-3	265	So.	1L	Elk Grove, Calif. (Franklin High)
92 Kottman, Dan	DL	48	Josh Gavert	LB	6-2	220	So.	1L	Lakewood, Calif. (Mayfair High)
16 Lamar, David	DB	48	Nick Rudolph	WR	6-3	205	Fr.	HS	Ventura, Calif. (Ventura High)
29 • Lamen, George	FB	49	Wes Feer	K/P	5-11	205	Jr.	TR	Chino Hills, Calif. (Chino Hills High/Riverside College)
50 Largent, Derek	LB	50	Derek Largent	LB	6-4	235	So.	TR	Manhattan Beach, Calif. (Mira Costa High/El Camino College)

# Numerical

# Alphabetical

No.	Name	Pos.	Ht.	Wt.	Yr.	Exp.	Hometown (High School/College)	No.	Name	Pos.
51	D.J. Hunter	LB	6-0	210	Fr.	HS	San Diego, Calif. (Mira Mesa High)	55	Leaupepe, Bruce	DL
51	Jimmy Miller	OL	6-3	290	Sr.	SQ	Denver, Colo. (J.K. Mullen High)]	6	Lemon, Gabe	DB
53	Ryan Jack	LB	6-1	215	Fr.	HS	Corona, Calif. (Centennial High)	24	Lockett, Colin	WR
54	Micah Seau	LB	6-3	235	Fr.	HS	Spring Valley, Calif. (Bishop's High)	38	Lodge, Mario	DB
55	Bruce Leaupepe	DL	6-4	250	Jr.	RS	San Jose, Calif. (Oak Grove High/City College of San Francisco)	95	Lopez, Lukas	DL
56	Nico Siragusa	OL	6-5	315	Fr.	HS	Chula Vista, Calif. (Mater Dei Catholic High)	74	Maass, Austin	OL
58	Alex Barrett	DL	6-3	245	Fr.	HS	Mesa, Ariz. (Desert Ridge High)	43	Marden, Chance	Κ
59	Jordan Thomas	DL	6-1	255	Jr.	2L	Redlands, Calif. (Redlands High)	32	Mathis, Kendrick	DB
60	Jeff Overbaugh	LS	6-2	240	Fr.	HS	Anchorage, Alaska (Service High)	2	McFadden, Leon	DB
62	Brandon Koletsky	LS	6-2	225	So.	SQ	Encino, Calif. (Campbell Hall High)	17	McMorrow, Seamus	K/P
63	Daniel Brunskill	OL	6-5	240	Fr.	HS	Valley Center, Calif. (Valley Center High)	98	Meredith, Sam	DL
64	Zach Dilley	OL	6-5	295	So.	SQ	Sun City, Calif. (Paloma Valley High)	51	Miller, Jimmy	OL
65	Japheth Gordon	OL	6-3	295	Jr.	SQ	Canyon Country, Calif. (Canyon High)	75	Miller, Kwayde	OL
66	Riley Gauld	OL	6-5	300	Sr.	1L	Santa Ynez, Calif. (Santa Ynez High/Allan Hancock College)	45	Miller, Mike	ΤE
67	Garrett Corbett	OL	6-5	290	So.	1L	Sparks, Nev. (Reed High)	82	Mills, Lloyd	WR
68	Nik Embernate	OL	6-4	300	Sr.	3L	Yucaipa, Calif. (Yucaipa High)	11	Morin, Matt	QB
69	Paul Rodriguez	OL	6-7	285	Fr.	RS	San Bernardino, Calif. (San Gorgonio High)	4	Muema, Adam	RB
70	Arthur Flores	OL	6-5	300	Fr.	HS	Denver, Colo. (J.K. Mullen High)	83	Nicholas, Osmond	WR
71	Alec Johnson	OL	6-3	300	Sr.	2L	Denver, Colo. (J.K. Mullen High)	97	Onuoha, Dontrell	DL
72	Darrell Greene	OL	6-4	300	Fr.	RS	Oakley, Calif. (Freedom High)	60	Overbaugh, Jeff	LS
73	Jordan Smith	OL	6-5	270	Fr.	RS	Redlands, Calif. (Redlands High)	27	Pinkins, Eric	DB
74	Austin Maass	OL	6-4	270	Fr.	HS	Mission Viejo, Calif. (Mission Viejo High)	22	Price, Chase	RB
75	Kwayde Miller	OL	6-7	305	Fr.	HS	Ramona, Calif. (Ramona High)	79	Poole, Terry	OL
76	Jonathan Henkel	OL	6-4	275	Fr.	RS	Chula Vista, Calif. (Otay Ranch High)	78	Quigley, Bryce	OL
77	Joel Alesi	Р	6-0	235	So.	SQ	El Cajon, Calif. (Christian High)	44	Roberts, Adam	TE
78	Bryce Quigley	OL	6-5	295	Jr.	2L	Apple Valley, Calif. (Granite Hills High)	69	Rodriguez, Paul	OL
79	Terry Poole	OL	6-5	300	Jr.	TR	Monterey, Calif. (Seaside High/Monterey Peninsula College)	13	Romain, Pierre	DB
80	Larry Clark	WR	6-4	210	Fr.	RS	Venice, Calif. (Venice High)	48	Rudolph, Nick	WR
81	Eric Judge	WR	6-1	190	Fr.	HS	San Diego, Calif. (San Diego High)	3	Ruffin, Ezell	WR
82	Lloyd Mills	WR	5-10	165	Fr.	HS	Chandler, Ariz. (Chandler High)	99	Sanchez, Jon	DL
83	Osmond Nicholas	WR	6-3	210	Jr.	1L	Oceanside, Calif. (Oceanside High)	18	Sandifer, Dominique	WR
85	D.J. Shields	TE	6-4	240	Sr.	ЗL	Bonita, Calif. (Bonita Vista High)	54	Seau, Micah	LB
86	Jemond Hazely	WR	6-1	185	Fr.	RS	Corona, Calif. (Santiago High)	9	Sedberry, Stan	DB
87	Aaron Boesch	TE	6-5	230	So.	TR	Oak Harbor, Wash. (Oak Harbor High/Santa Monica College)	85	Shields, D.J.	ΤE
88	Gavin Escobar	TE	6-6	255	Jr.	2L	Rancho Santa Margarita, Calif. (Santa Margarita Catholic High)	39	Siluano, Rene	DB
89	Hunter Hewitt	TE	6-5	250	Sr.	1L	Lafayette, Calif. (Acalanes High)	56	Siragusa, Nico	OL
90	Everett Beed	DL	6-3	255	So.	SQ	Phelan, Calif. (Serrano High)	73	Smith, Jordan	OL
91	Frederick Trujillo	DL	6-1	240	Sr.	2L	Albuquerque, N.M. (Highland High)	36	<ul> <li>Tenhaeff, Nick</li> </ul>	LB
92	Dan Kottman	DL	6-1	245	Fr.	HS	Denton, Texas (Guyer High)	59	Thomas, Jordan	DL
93	Malcolm Jackson	DL	6-3	255	Fr.	HS	Spring Valley, Calif. (Mount Miguel High)	91	Trujillo, Frederick	DL
94	Robert Craighead	DL	6-3	265	Fr.	RS	Lakeside, Calif. (El Capitan High)	41	• Vizzi, Tim	WR
95	Lukas Lopez	DL	6-1	235	Jr.	TR	Anaheim, Calif. (Esperanza High)	12	Wade, Josh	DB
97	Dontrell Onuoha	DL	6-2	265	So.	1L	Indio, Calif. (La Quinta High)		Whittaker, J.J.	DB
98	Sam Meredith	DL	6-4	275	So.	1L	La Mesa, Calif. (Helix High)	33	Wright, Brandon	DB
99	Jon Sanchez	DL	6-2	265	Fr.	RS	Murrieta, Calif. (Vista Murrieta High)	40	Young, Chad	FB
			64-						- Duplicate Number	

The Coaching Staff Rocky Long (New Mexico '74) Head Coach/Defensive Coordinator, 2nd season as head coach at SDSU/4th overall; Andy Ludwig (Portland State '88) Offensive Coordinator/Tight Ends, 2nd season; Jeff Horton (Nevada '81) Assistant Head Coach/Running Backs, 2nd season; Danny Gonzales (New Mexico '98) Safeties, 2nd season; Osia Lewis (Oregon State '86) Defensive Line, 2nd season; LeCharls McDaniel (Cal Poly '81) Wide Receivers, 12th season; Kevin McGarry (USD '79) Special Teams, 2nd season; Mike Schmidt (San Diego State '09) Offensive Line, 1st season; Brian Sipe (San Diego State) Quarterbacks, 4th season; Tony White (UCLA '02) Cornerbacks/Recruiting Coordinator, 4th season; Zach Arnett (New Mexico '09) Graduate Assistant (Defense), 2nd season; Doug Deakin (San Diego State '10) Graduate Assistant (Special Teams), 1st season; Dorian Keller (San Diego '08) Graduate Assistant (Offense), 1st season; Lynell Hamilton (San Diego State '08) Graduate Assistant (Special Teams), 1st season; Adam Hall (San Diego State '05) Strength & Conditioning, 1st season; Bobby Smitheran (New Mexico '96) Director of Football Operations, 2nd season.

# **Pronunciation Guide**

No. 3 Ezell Ruffin	EE-zell	No. 42 Jake Fely	FEE-lee	No. 95 Chris Hokokian	hoe-coke-EE-an
No. 4 Adam Muema	MOO-emma	No. 47 Cody Galea	guh-LAY-uh	No. 97 Dontrell Onuahu	on-OOH-o-ha
No. 20 Nat Berhe	nat burr-HEY	No. 48 Josh Gavert	GAV-ert		
No. 21 Mahbu Keels ma-BO	O Keels (like heels)	No. 50 Chris Gordert	GORE-dert		
No. 29 A.C. Colquitt	cole-QUIT	No. 55 Bruce Leaupepe	lay-uh-PEP-eh		
No. 30 Darius Guillory	gill-or-REE	No. 64 Zack Dilley	dill-EE	Osia Lewis	OH-say
No. 32 De'Saan Hardwick	deh-SAWN	No. 65 Japheth Gordon	JAW-phet (like prophet)	Andy Ludwig	LUD-wig
No. 34 Walter Kazee	KAY-zee	No. 72 Darrell Greene	duh-RELL	LeCharls McDaniel	luh-CHARLES
No. 36 Nick Tenhaeff	ten-OFF	No. 77 Joel Alesi	uh-LEE-see		
No. 39 Rene Siluano	SILL-u-on-oh	No. 86 Jemond Hazely	iuh-MOND haze-UH-lee		

# SDSU DEPTH CHART vs. COLORADO STATE

PAGE 20

AND

AND

**SPECIALISTS** 

**PLACEKICKER (PK)** 

**KICKOFFS (KO)** 

HOLDER (H)

LONG SNAPPER (LS)

**PUNT RETURNS (PR)** 

shirted last season.

OUT FOR EXTENDED TIME

**KICKOFF RETURNS (KOR)** 

24 Colin Lockett, 6-0, 180, Jr.\*\*

Chase Price, 5-8, 200, Fr.-RS

Rene Siluano, 5-10, 180, Jr.\*\*

Adam Muema, 5-10, 205, So.\*

Tim Vizzi, 5-10, 170, Jr.-TR

<u>Tim Vizzi, 5-10, 170, Jr.-TR</u> Rene Siluano, 5-10, 180, Jr.\*\*

Leon McFadden, 5-10, 190, Sr.\*\*\*

\* - Denotes number of letters earned through

the 2011 season. Players in red are returning

starters from the 2011 season. Underline players are newcomers or freshmen who red-

67 Garrett Corbett, 6-5, 290, So.\* (leg)

Paul Pitts III, 6-0, 180, Fr.-RS (leg)

Osmond Nicholas, 6-3, 210, Jr.\* (leg)

De'Saan Hardwick, 5-9, 190, Fr.-RS (leg)

Seamus McMorrow, 5-11, 190, Fr.-HS

Joel Alesi, 6-0, 235, So.-SQ

Wes Feer, 5-11, 205, Jr.-TR

49 Wes Feer, 5-11, 205, Jr.-TR

Chance Marden, 6-1, 175, Sr.-HS

Seamus McMorrow, 5-11, 190, Fr.-HS

Seamus McMorrow, 5-11, 190, Fr.-HS

Chance Marden, 6-1, 175, Sr.-HS

Wes Feer, 5-11, 205, Jr.-TR

6 Adam Dingwell, 6-4, 210, So.\*

Jake Bernards, 6-5, 215, Jr.-SQ

Jeff Overbaugh, 6-2, 240, Fr.-HS

Brandon Koletsky, 6-2, 225, So.-SQ

Jemond Hazely, 6-1, 185, Fr.-RS AND

PUNTER (P)

17

77

<u>49</u>

43

17

17

<u>43</u>

<u>49</u>

12

60

62

22

86

39

41

4

41

39

83

84

32

2

# OFFENSE

# LEFT TACKLE (LT)

- 78
- Bryce Quigley, 6-5, 295, Jr.\*\* Riley Gauld, 6-5, 300, Sr.\* Kwayde Miller, 6-7, 305, Fr.-HS 66
- <u>75</u>

- LEFT GUARD (LG) 66 Riley Gauld, 6-5, 300, Sr.\* 51 Jimmy Miller, 6-3, 290, Sr.-SQ 63 Daniel Brunskill, 6-5, 240, Fr.-HS

- **CENTER (C)** 71 Alec Johnson, 6-3, 300, Sr.\*\* 51 Jimmy Miller, 6-3, 290, Sr.-SQ 73 Jordan Smith, 6-5, 270, Fr.-RS 74 Austin Maass, 6-4, 270, Fr.-HS

#### **RIGHT GUARD (RG)**

- 68
- 51
- Nik Embernate, 6-4, 300, Sr.\*\*\* Jimmy Miller, 6-3, 290, Sr.-SQ <u>Nico Siragusa, 6-5, 315, Fr.-HS</u> Jonathan Henkel, 6-4, 275, Fr.-RS <u>56</u> 76

- RIGHT TACKLE (RT)

   64
   Zach Dilley, 6-5, 295, So.-SQ

   69
   Paul Rodriguez, 6-7, 285, Fr.-RS

   79
   Terry Poole, 6-5, 300, Jr.-TR

   70
   Arthur Flores, 6-5, 300, Fr.-HS

- MIDE RECEIVER (X)

   19
   Brice Butler, 6-3, 205, Sr.-TR

   3
   Ezell Ruffin, 6-1, 205, So.-SQ

   41
   Tim Vizzi, 5-10, 170, Jr.-TR

   20
   Levels 6, 4, 210, Er, PS
- <u>80</u>
- Larry Clark, 6-4, 210, Fr.-RS Eric Judge, 6-1, 190, Fr.-HS Garrett Kale, 6-1, 180, Fr.-HS <u>81</u> <u>37</u>

- Adam Muema, 5-10, 205, So.\*

   4
   Adam Muema, 5-10, 205, So.\*

   34
   Walter Kazee, 5-9, 190, Sr.\*\*\*

   22
   Chase Price, 5-8, 200, Fr.-RS

   35
   Dwayne Garrett, 6-0, 205, Fr.-RS

- QUARTERBACK (QB)

   5
   Ryan Katz, 6-1, 210, Sr.-TR

   6
   Adam Dingwell, 6-4, 210, So.\*

   12
   Jake Bernards, 6-5, 215, Jr.-SQ

   15
   Chad Jeffries, 6-2, 200, Fr.-RS

   11
   Matt Morin, 6-2, 220, Fr.-HS

- **FULLBACK (FB)** 40 Chad Young, 5-10, 230, Jr.\*\*
- 44
- 31
- Adam Roberts, 6-3, 235, So.\* Chris Gordert, 6-0, 230, Sr.\* <u>Chris Hokokian, 6-1, 235, Fr.-RS</u> <u>George Lamen, 6-1, 230, Fr.-HS</u> <u>38</u> 29

- **TIGHT END (TE)** 44 Adam Roberts, 6-3, 235, So.\* **OR** D.J. Shields, 6-4, 240, Sr.\*\*\* OR
- 85 88
- Gavin Escobar, 6-6, 255, Jr.\*\* Adam Roberts, 6-3, 235, So.\* 44
- 89
- <u>87</u>
- Hunter Hewitt, 6-5, 250, Sr.\* Aaron Boesch, 6-5, 230, So.-TR Nick Rudolph, 6-3, 205, Fr.-HS Mike Miller, 6-2, 220, Jr.-TR <u>48</u> 45

# WIDE RECEIVER (Z)

- Dominique Sandifer, 6-0, 195, Sr.\*\* 18
- 10
- 24
- <u>86</u>
- Dylan Denso, 6-2, 205, Jr.\*\* Colin Lockett, 6-0, 180, Jr.\*\* Jemond Hazely, 6-1, 185, Fr.-RS Lloyd Mills, 5-10, 165, Fr.-HS Connor Black, 6-4, 200, Fr.-HS

# DEFENSE

## **DEFENSIVE END (DE)**

- Jordan Thomas, 6-1, 255, Jr.\*\* 59
- <u>99</u> Jon Sanchez, 6-2, 265, Fr.-RS
- Frederick Trujillo, 6-1, 240, Sr.\*\* 91

## **DEFENSIVE TACKLE (DT)**

- 98 Sam Meredith, 6-4, 275, So.\*
- 92 Dan Kottman, 6-1, 245, Fr.-HS
- Robert Craighead, 6-3, 265, Fr.-RS Bruce Leaupepe, 6-4, 250, Jr.-RS 94
- 55
- 93 Malcolm Jackson, 6-3, 255, Fr.-HS
- 96 Kenny Galea'i, 6-1, 270, So.\*

### **DEFENSIVE END (DE)**

- Cody Galea, 6-3, 265, So.\* 47
- 90 Everett Beed, 6-3, 255, So.-SQ
- 58 Alex Barrett, 6-3, 245, Fr.-HS
- 95 Lukas Lopez, 6-1, 235, Jr.-TR

#### LINEBACKER (LB)

- Nick Tenhaeff, 6-2, 225, Jr.\*\* 36
- Josh Gavert, 6-2, 220, So.\* 48
- 45 Andrew Feaster, 6-0, 220, So.\*
- 53 Ryan Jack, 6-1, 215, Fr.-HS

### **MIDDLE LINEBACKER (MLB)**

- Jake Fely, 5-10, 210, So.\* 42
- 44 Rob Andrews, 6-2, 220, Sr.\*\*\*
- 46 Jacob Driver, 6-2, 220. Jr.\*\*
- 38 Scott Graves, 5-10, 210, Jr.-RS

#### LINEBACKER (LB)

- 37 Vaness Harris, 6-2, 255, Jr.\*
- 50 Derek Largent, 6-4, 235, So.-TR
- 54
- Micah Seau, 6-3, 235, Fr.-HS D.J. Hunter, 6-0, 210, Fr.-HS 51

### **CORNERBACK (CB)**

WARRIOR (WAR)

WARRIOR (WAR)

**CORNERBACK (CB)** 

AZTEC (AZ)

34

39

26

32

41

20

30

<u>33</u>

9

6

27

<u>23</u>

43

12

16

21 2<u>3</u>

- 2 Leon McFadden, 5-10, 190, Sr.\*\*\*
- 35 King Holder, 5-10, 165, So.\*
- 13 Pierre Romain, 5-8, 165, Fr.-RS J.J. Whittaker, 5-10, 180, So.-SQ

Rene Siluano, 5-10, 180, Jr.\*\*

T.J. Hickman, 6-0, 185, Fr.-RS

Nat Berhe, 5-10, 190 Jr.\*\*

Marcus Andrews, 6-0, 190, Jr.\*\*

Kendrick Mathis, 6-0, 195, Fr.-HS

Darius Guillory, 5-10, 185, Fr.-RS Brandon Wright, 5-11, 205, Fr.-RS Stan Sedberry, 6-2, 210, Fr.-RS

Gabe Lemon, 5-10, 195, Jr.\*\*

Kevin Campano, 5-10, 165, Jr.-TR

Eric Pinkins, 6-3, 215, Jr.\*\*

Tony Bell, 6-1, 180, Fr.-RS

Josh Wade, 6-0, 190, Sr.\*\*

David Lamar, 6-2, 180, So.-SQ

Damontae Kazee, 5-11, 175, Fr.-HS

Mahbu Keels, 6-1, 175, So.\*

# GAME #1 RECAP: WASHINGTON 21, SDSU 12

GAME #1						
San Diego State	12					
Washington	21					
Sept. 1, 2012   Seattle, Wash.						

CenturvLink Field | 53.742

SEATTLE -- San Diego State was unable to overcome an early deficit and three turnovers in a 21-12 loss at Washington in the 2012 season opener for both teams.

The Aztecs threw an interception on their first drive and punted on a three and out on their second, and the Huskies took advantage with touchdowns on both possessions.

UW, which took over on the SDSU 35 after the interception, got in the end zone on a two-yard run by Bishop Sankey.

Quarterback Keith Price drove Washington 62 yards on the team's next drive, culminating in a 8-yard pass to Kasen Williams

After the slow start, the San Diego State defense stood tall the rest of the way, limiting the Huskies to 231 yards and no points on their final seven drives.

The Aztecs got on the scoreboard on the first play of the second quarter when quarterback Ryan Katz found a wideopen Tim Vizzi on the left side, who ran 47 yards for the touchdown. SDSU, however, failed on the 2-point conversion.

Early in the third quarter. UW safety Will Shamburger returned a fumble 44 yards to give the home team the 21-6 advantage.

Adam Muema completed an 11-play, 71-yard drive in the fourth when he pounded it in on a 4th and 1. But once again, San Diego State was unable to convert the 2-point conversion and trailing, 21-12.

After forcing Washington to punt, the Aztecs tried to mount another scoring drive. They went 76 yards, highlighted by a 26-yard run by Walter Kazee and a 32-yard pass from Katz to Colin Lockett. SDSU got to the Huskies' 8-yard line on third down, but missed on consecutive pass attempts, giving the ball back to UW.

Washington ran most of the 4:44 left on the clock and San Diego State's last-ditch effort fell short in the 21-12 setback. It was the Aztecs' first season-opening loss since 2009.

Kazee, who missed the end of last year with a knee injury, ran for a game-high 86 yards on nine carries, his highest total since the first game of the 2009 season and the first game of his career.

Katz added a career-high 77 yards on the ground and passed for another 128. Lockett led all Aztecs with four catches and 48 yards in the loss.

SDSU had multiple turnovers for only the second time in its last nine games, dating back to last year. San Diego State finished the 2011 season with just one turnover over its final three games.

	1	2	3	4		Total
San Diego State	0	6	0	6	-	12
Washington	14	0	7	0	-	21

UW - Sankey 2-yd run (Coons kick), 7-35, 2:33 (9:23, 1st)

UW - Williams 8-yd pass f/Price (Coons kick), 9-62, 4:28 (2:35, 1st) SD - Vizzi 47-yd pass f/Katz (rush failed), 5-75, 2:36 (14:51, 2nd)

UW - Shamburger 44-yd fumble recovery (Coons kick) (10:13, 3rd)

SD - Muema 1-yd run (pass failed), 11-71, 4:27 (12:06, 4th)

	SDSU	UW
FIRST DOWNS	16	22
Rushing	12	7
Passing	3	13
Penalty	1	2
RUSHING YARDAGE	199	106

Rushing Attempts	40	31
Average Per Rush	5.0	3.4
TDs Rushing	1	1
Yards Gained Rushing	234	137
Yards Lost Rushing	35	31
PASSING YARDAGE	128	222
Comp-Att-Int	10-19-1	25-35-0
Average Per Pass	6.7	6.3
Average Per Catch	12.8	8.9
TDs Passing	1	1
TOTAL OFFENSE	327	328
Total Plays	59	66
Average Per Play	5.5	5.0
FUMBLES-Lost	3-2	1-1
PENALTIES-Yards	4-40	4-46
PUNTS-Yards	3-127	5-186
Average Per Punt	42.3	37.2
Net Punt Average	42.3	29.2
Inside 20	1	2
50+ Yards	1	0
Touchbacks	0	2
Fair Catch	1	1
KICKOFFS-Yards	3-154	4-228
Average Per Kickoff	51.3	57.0
Net Yards Per Kickoff	35.7	29.5
Touchbacks	0	0
PUNT RETURNS: #-Yds-TD	0-0-0	0-0-0
Average Per Return	0.0	0.0
KICKOFF RETURNS: #-Yds-TD	4-110-0	3-47-0
Average Per Return	27.5	15.7
INTERCEPTIONS: #-Yds-TD	0-0-0	1-34-0
FUMBLE RETURNS: #-Yds-TD	0-0-0	1-44-1
POSSESSION TIME	28:57	31:03
THIRD-DOWN CONVERSIONS	6 of 13	9 of 15
FOURTH-DOWN CONVERSIONS	2 of 3	0 of 0
RED-ZONE SCORES-CHANCES	1-2	2-3
Touchdowns	1-2	2-3
Field Goals	0-2	0-3
SACKS BY-Yards	3-20	4-23
PAT KICKS	0-0	3-3
FIELD GOALS	0-0	0-1

#### INDIVIDUAL STATS

Rushing (Atts.-Yards-TDs): SDSU: Kazee 9-86-0; Katz 16-77-0; Muema 11-32-1; Ruffin 1-9-0; Dingwell 1-7-0; Sandifer 1-0-0; Team 1-(-12)-0. UW: Sankey 22-66-1; E. Wilson 2-22-0; Price 6-17-0; W. Wilson 1-1-0.

Passing (Comp.-Att.-Int., Yards, TDs): SDSU: Katz 10-19-1, 128, 1. UW: Price 25-35-0, 222, 1.

Receiving (No.-Yards-TDs): SDSU: Lockett 4-48-0; Escobar 2-8-0; Vizzi 1-47-1; Sandifer 1-28-0; Kazee 1-(-1)-0; Young 1-(-2)-0. UW: Jenkins 9-82-0; Williams 6-75-1; Smith 2-20-0; Mickens 2-16-0; Callier 2-8-0; Amosa 1-10-0; Taylor 1-6-0; Hartvigson 1-5-0; Sankey 1-0-0.

#### TEAM NOTES

\* SDSU is now 46-39-5 in season-opening games, including a 21-22-1 record in the Division I era.

\* San Diego State lost its opening game of the season for the first time since 2009.

\* SDSU had multiple turnovers for just the second time over the last nine games. The Aztecs had one turnover total over their final three games last season.

\* The Aztecs have now scored a touchdown in 65 consecutive games.

\* The seven points allowed by the Aztecs in the third guarter were the most they have allowed in a third guarter since giving up seven to Washington State on Nov. 7, 2009. The last time SDSU gave up more than seven points in the third quarter was Nov. 7, 2009 vs. No. 6 TCU, when it gave up 14. \* The Aztecs were 2-for-3 on fourth down conversions. Last year they were 9-for-23.

#### SERIES NOTES

\* San Diego State dropped to 0-3 all-time against Washington. The Aztecs lost to the Huskies, 46-25, on Oct. 2, 1982 and 36-3 on Sept. 13, 1997, before today's 21-12 loss.

#### PARTICIPATION NOTES

· San Diego State traveled 67 players to today's game, only 15 of whom are seniors. In fact, that is the smallest class size represented on the trip (19 juniors, 17 sophomores, 16 freshmen, 15 seniors). Of the 16 freshmen, four are true freshmen (Alex Barrett, Dan Kottman, Seamus McMorrow and Jeff Overbaugh).

#### PLAYER NOTES

Ryan Katz, Sr., QB (10-for-19, 128 yds., TD, INT)

\* Became just the fourth Aztec to start at quarterback since Nov. 18, 2006. During the 65 games in between, Kevin O'-Connell (15 games during the 2006-07 seasons), Drew Westling (one game vs. Air Force on Oct. 11, 2008) and Ryan Lindley (49 games during the 2008-09-10-11 season) earned starts at quarterback.

\* Threw his first touchdown pass as an Aztec on a 47-yard completion to Tim Vizzi in the second quarter.

\* Had a career-high 77 rushing yards. His previous high was 22 as a member of Oregon State on Sept. 3, 2011 against Sacramento State.

\* Also had a 29-yard punt, the first of his career. It landed at the Washington 8-yard line.

#### Walter Kazee, Sr., RB (9 att., 86 yds.)

\* Finished with 86 rushing yards, his most since the final game of his freshman season (Nov. 28, 2009 at UNLV), when he had 112 yards.

\* Gained 18 yards on his first carry since the Colorado State game last season (Nov. 12, 2011).

#### Colin Lockett, Jr., WR (4 rec., 48 yds.)

\* Had four catches for 48 yards. He now has at least three receptions in all 14 career games he has played at wide receiver.

Adam Muema, So., RB (11 att., 32 yds., TD) \* Had his fourth career rushing touchdown and fifth overall.

Tim Vizzi, Jr., WR (1 rec., 47 yds., TD)

\* Had his first catch and touchdown on a 47-yard pass from Ryan Katz in the second quarter.

#### **OTHER NOTES**

\* Aztecs making their first career starts tonight included: Zach Dilley (OL), Japheth Gordon (OL) and Ezell Ruffin (WR) on offense, Sam Meredith (DT), Rene Siluano (WAR) and Nick Tenhaeff (LB) on defense.

\* Aztecs playing their first career games tonight included: Joel Alesi (P), Zach Dilley (OL), Wes Feer (K), Scott Graves (LB), Darius Guillory (DB), David Lamar (DB), Derek Largent (LB), Jeff Overbaugh (LS), Chase Price (RB), Pierre Romain (DB), Ezell Ruffin (WR), Jon Sanchez (DL), Stan Sedberry (DB) and Brandon Wright (DB). Brice Butler (WR) and Ryan Katz (QB) each had their first start as an Aztec after playing previously at USC and Oregon State, respectively.

\* Vaness Harris and Derek Largent each picked up their first career sack, while Cody Galea got his second. Harris also had a career-high five tackles.

\* Rene Siluano forced his second career fumble.

\* Nat Berhe recovered his second career fumble. \* Dominique Sandifer has his first reception since Dec. 23,

2010 vs. Navy in the Poinsettia Bowl.

\* Leon McFadden had a career-high eight tackles.

# GAME #2 RECAP: SDSU 42, ARMY 7

GAME #2	
Army	7
San Diego State	42
Sept. 8, 2012   San Diego, Calif.	
Qualcomm Stadium   30,799	

**SAN DIEGO** -- San Diego State scored the first 35 points of the game en route to a dominating 42-7 victory over Army in the 2012 home opener for the Aztecs.

SDSU forced three turnovers, scored four rushing touchdowns and a passing score, and added a 96-yard kickoff return for another touchdown in the program's largest margin of victory since the 2010 opener.

San Diego State scored three touchdowns in a span of 2:45 in the third quarter after opening up a 21-0 advantage at the half.

Adam Muema ran for 98 yards and a score in three quarters, while Walter Kazee rushed for 51 yards and two touchdowns. Backup quarterback Adam Dingwell added a 7-yard score for his first career score.

Ezell Ruffin had a career day with his first five receptions and 132 yards. All five of his catches were for first downs.

Ryan Katz threw for 215 yards, including a 8-yard touchdown to Chad Young to account for the Aztecs' other score.

SDSU kept Army off the scoreboard for its first nine possessions before a 10-yard run by Terry Baggett in the third guarter ended its bid of a shutout.

Nat Berhe led the Aztec defense with a career-high 14 tackles, while Josh Gavert and Eric Pinkins each had an interception. Derek Largent recovered his first-ever fumble.

	1	2	3	4		Total
Army	0	0	7	0	-	7
San Diego State	14	7	21	0	-	42

SD - Kazee 4-yd run (Marden kick), 6-71, 2:50 (12:10, 1st)

SD - Dingwell 7-yd run (Marden kick), 2-36, 0:26 (2:17, 1st)

SD - Kazee 22-yd run (Marden kick), 7-80, 3:05 (8:10, 2nd)

SD - Muema 1-yd run (Marden kick), 9-89, 3:39 (8:27, 3rd)

SD - Young 8-yd pass f/Katz (Marden kick), 2-33, 0:31 (7:44, 3rd)

**AR** - Baggett 10-yd run (Grochowski kick), 5-75, 1:50 (5:54, 3rd)

SD - Lockett 96-yd kickoff return (Marden kick) (5:42, 3rd)

	ARMY	SDSU
FIRST DOWNS	18	21
Rushing	15	12
Passing	2	8
Penalty	1	1
RUSHING YARDAGE	282	228
Rushing Attempts	62	42
Average Per Rush	4.5	5.4
TDs Rushing	1	4
Yards Gained Rushing	302	244
Yards Lost Rushing	20	16
PASSING YARDAGE	50	215
Completions-Attempts-Int	3-9-2	14-21-0
Average Per Pass	5.6	10.2
Average Per Catch	16.7	15.4
TDs Passing	0	1
TOTAL OFFENSE	332	443
Total Plays	71	63
Average Per Play	4.7	7.0
FUMBLES-Lost	4-1	0-0
PENALTIES-Yards	4-32	6-45
PUNTS-Yards	4-174	4-146
Average Per Punt	43.5	36.5
Net Punt Average	33.5	31.8
Inside 20	1	1
50+ Yards	1	0
Touchbacks	2	1
Fair Catch	1	2

KICKOFFS-Yards	2-122	7-438
Average Per Kickoff	61.0	62.6
Net Yards Per Kickoff	0.5	40.4
Touchbacks	0	3
PUNT RETURNS: #-Yds-TD	11-0	0-0-0
Average Per Return	-1.0	0.0
KICKOFF RETURNS: #-Yds-TD	4-80-0	2-121-1
Average Per Return	20.0	60.5
INTERCEPTIONS: #-Yds-TD	0-0-0	2-22-0
FUMBLE RETURNS: #-Yds-TD	0-0-0	0-0-0
POSSESSION TIME	31:01	28:59
THIRD-DOWN CONVERSIONS	6 of 14	6 of 12
FOURTH-DOWN CONVERSIONS	1 of 4	0 of 0
RED-ZONE SCORES-CHANCES	1-2	4-6
Touchdowns	1-2	4-6
Field Goals	0-2	0-6
SACKS BY-Yards	2-11	1-4
PAT KICKS	1-1	6-6
FIELD GOALS	0-0	0-2

#### INDIVIDUAL STATS

Rushing (Atts.-Yards-TDs): <u>ARMY</u>: Maples 19-107-0; Baggett 13-100-1; Dixon 8-34-0; Hassin 3-17-0; Crucitti 3-16-0; Tippett 2-5-0; Steelman 9-3-0; Santiago 3-2-0; Fraser 1-0-0; Team 1-(-2)-0. <u>SDSU</u>: Muema 15-98-1; Kazee 7-51-2; Price 8-43-0; Garrett 5-16-0; Dingwell 3-11-1; Katz 4-9-0. **Passing (Comp.-Att.-Int., Yards, TDs)**: <u>ARMY</u>: Steelman 3-8-2, 50, 0; Santiago 0-1-0, 0, 0. <u>SDSU</u>: Katz 14-21-0, 215,

Receiving (No.-Yards-TDs): <u>ARMY</u>: Maples 1-23-0; Lawrence 1-18-0; Laird 1-9-0. <u>SDSU</u>: Ruffin 5-132-0; Escobar 2-34-0; Young 2-17-1; Lockett 2-11-0; Denso 1-10-0; Sandifer 1-6-0; Vizzi 1-5-0.

#### TEAM NOTES

\* In its last 23 games, SDSU has posted a 5-0 record against service academies, with a pair of victories over Air Force (2010 and 2011) and Army (2011 and 2012), and a victory over Navy (2010 Poinsettia Bowl).

\* San Diego State is now 33-10-1 in home opening games during the Division I era. The Aztecs are 63-23-4 all-time in home openers. SDSU has now won four straight home openers dating back to a 29-27 loss to Cal Poly on Aug. 30, 2008.
\* San Diego State has now won seven straight September home games. The team's last loss in a September home game was a 52-23 setback to 24th-ranked Cincinnati on Sept. 29, 2007.

\* The Aztecs have now scored a touchdown in 66 consecutive games.

\* The SDSU defense forced three turnovers, its most since forcing three at Air Force last year (Oct. 13, 2011).

\* The San Diego State went 16 possessions without allowing a point prior to Army's touchdown in the third quarter. There was 86:41 of clock time in between the third quarter touchdown and the first quarter touchdown by Washington.

\* SDSU had the ball 28:59 tonight. Last year at Army the Aztecs had the ball just 17:49.

#### TRENDS

\* San Diego State's 35-point win was its largest margin of victory since a 47-point win over Nicholls State in the 2010 opener (Sept. 4, 2010).

\* SDSU scored a touchdown on its opening drive for the first time since Oct. 29, 2011 vs. Wyoming. The Aztecs had just three points in their opening drive in the seven games prior to tonight.

\* San Diego State scored 14 first quarter points, its most in a quarter since also scoring 14 vs. Washington State last year (Sept. 17, 2011).

year (Sept. 17, 2011). \* SDSU has won eight consecutive games when leading by 14 or more points at any point in the contest.

\* The Aztecs were leading after the first quarter for the first

time since leading Colorado State, 8-7, on Nov. 12, 2011. SDSU won that game, 18-15.

\* San Diego State improved to 126-3-1 in the Division I era when leading by at least 21 points at any point in a game.

\* SDSU led Army, 21-0, at the half. The 21-point margin is the Aztecs' largest at the half since Nov. 27, 2010, when they lead UNLV, 31-7.

\* San Diego State shut out a team in the first half for the first time since Sept. 25, 2010, when it led Utah State, 28-0.

\* SDSU scored 21 points in the third quarter, its most in any quarter since scoring 21 in the fourth quarter vs. Boise State last year (Nov. 19, 2011).

#### SERIES

\* San Diego State improves to 2-0 all-time against Army. Last season (Sept. 10, 2011), the Aztecs claimed a 23-20 win at West Point, N.Y.

#### PLAYER NOTES

Adam Muema, So., RB (15 att., 98 yds., 1 TD) \* Scored a rushing touchdown, his fifth of his career and sixth overall (one receiving).

Walter Kazee, Sr., RB (7 att., 51 yds., 2 TDs)

\* Scored two rushing touchdowns, his second multiple-touchdown game of his career. He had three scores last year vs. New Mexico (Nov. 5, 2011). He has 11 touchdowns for his career and six over his last four games.

\* His first rushing touchdown of the night was his first since Nov. 12, 2011 at Colorado State (also when his season ended with a knee injury).

#### Ezell Ruffin, So., WR (5 rec., 132 yds.)

\* Broke 100 yards receiving for the first time in his career. He's the 80th player in program history to record a 100-yard receiving game. It's the 309th time that an Aztec has had a 100-yard receiving game.

\* Had his first five receptions over his career, all for first downs.

#### Ryan Katz, Sr., QB (14-for-21, 215 yds., 1 TD)

\* Finished with 215 passing yards, his most since a 224-yard game vs. Oregon in the final contest of the 2010 season while playing for Oregon State.

Adam Dingwell, So., QB (3 att., 11 yds., 1 TD) \* Scored on a 7-yard rushing touchdown in the first quarter, the first of his career.

Chad Young, Jr., FB (2 rec., 17 yds., 1 TD)

\* Caught his second career receiving touchdown and scored his fourth overall (two rushing).

Colin Lockett, Jr., WR (2 rec., 11 yds. | 2 kor., 121 yds., 1 TD) \* Returned a kickoff 96 yards for his second career kickoff return touchdown. It tied as the seventh-longest kickoff return in program history.

### Nat Berhe, Jr., DB (14 tackles, 1 PBU, 1.0 TFL)

\* Had a career-high 14 tackles, the most by an Aztec since Corey Boudreaux had 21 in 2008. His previous best was 10 vs. Louisiana-Lafayette in the 2011 New Orleans Bowl. He also added a pass breakup and 1.0 tackles for a loss.

#### **OTHER NOTES**

\* Chase Price had his first career carry.

\* Eric Pinkins and Josh Gavert each had their first career interception.

- \* Derek Largent picked up his first career fumble recovery.
- \* True freshman Seamus McMorrow had his first career punt in the first quarter. He's the third Aztec to punt this season (Joel Alesi and Ryan Katz).

# GAME #3 RECAP: SDSU 49, NORTH DAKOTA 41

GAME #3	
North Dakota	41
San Diego State	59
Sept. 15, 2012   San Diego, Calif.	
Qualcomm Stadium   24,826	

SAN DIEGO (AP) -- Ryan Katz threw for 241 yards and three touchdowns as San Diego State outlasted North Dakota 49-41 on Saturday night.

Adam Muema rushed for 124 yards and Walter Kazee added 105 for the Aztecs (2-1).

Marcus Hendrickson connected on 27 of 50 passes for 434 yards and four TDs for North Dakota (2-1). Three TDs went to Greg Hardin, who had eight receptions for 142 yards.

Hendrickson's 15-yard scoring pass in to Tyrhe Ivery brought North Dakota within 49-41 with 6:17 remaining. UND got the ball back with 1:52 left, but came up a half-yard short on a fourth down pass play at its 38-yard line, and San Diego State ran out the clock.

Katz completed 8 of 11 passes for 195 yards in the first half, throwing TD strikes to Brice Butler (44 yards), Colin Lockett (37 yards) and Gavin Escobar (20 yards) as the Aztecs built a 35-20 halftime lead.

Escobar finished with five receptions for 117 yards.

The temperature at kickoff was 97 degrees, the hottest for a San Diego State home game since Sept. 8, 1984, when it was 93 for a contest against UCLA.

	1	2	3	4		Total
North Dakota	14	6	7	14	-	41
San Diego State	21	14	7	7	-	40

SD - McFadden 28-yd interception return (Marden kick) (12:23, 1st)

SD - Butler 44-yd pass f/Katz (Marden kick), 3-56, 1:09 (8:44, 1st)

ND - Hardin 53-yd pass f/ Hendrickson (Miller kick), 2-75, 0:34 (8:10, 1st)

SD - Lockett 37-yd pass f/Katz (Marden kick), 6-75, 2:40 (5:30, 1st)

ND - Hardin 7-vd pass f/Hendrickson (Miller kick), 10-75, 5:07 (0:23, 1st)

SD - Muema 15-yd run (Marden kick), 10-75, 4:43 (10:40, 2nd)

ND - Miller 35-yd field goal, 11-58, 4:20 (6:20, 2nd)

SD - Escobar 20-yd pass f/Escobar (Marden kick), 4-68, 1:18 (5:02, 2nd) ND - Miller 43-yd field goal, 9-49, 4:30 (0:32, 2nd)

ND - Sutton 1-yd run (Miller kick), 12-95, 4:41 (6:38, 3rd)

SD - Kazee 10-yd run (Marden kick), 5-89, 2:20 (4:18, 3rd)

ND - Hardin 36-yd pass f/Hendrickson (Miller kick), 11-75, 4:27 (14:51, 4th)

SD - Kazee 1-yd run (Marden kick), 9-75, 4:20 (10:31, 4th)

ND - Ivery 15-yd pass f/Hendrickson (Miller kick), 11-82, 4:14 (6:17, 4th)

FIRST DOWNS	UND 25	SDSU 27
Rushing	4	15
Passing	17	9
Penalty	4	3
RUSHING YARDAGE	55	292
Rushing Attempts	27	42
Average Per Rush	2.0	7.0
TDs Rushing	1	3
Yards Gained Rushing	96	303
Yards Lost Rushing	41	11
PASSING YARDAGE	434	241
Completions-Attempts-Int	27-50-1	11-19-0
Average Per Pass	8.7	12.7
Average Per Catch	16.1	21.9
TDs Passing	4	3
TOTAL OFFENSE	489	533
Total Plays	77	61
Average Per Play	6.4	8.7
FUMBLES-Lost	1-0	1-0
PENALTIES-Yards	10-52	8-85
PUNTS-Yards	2-87	2-96
Average Per Punt	43.5	48.0
Net Punt Average	33.5	48.0
Inside 20	0	1
50+ Yards	1	1
Touchbacks	0	0
Fair catch	0	2

KICKOFFS-Yards	8-506	8-500
Average Per Kickoff	63.2	62.5
Net Yards Per Kickoff	43.2	41.0
Touchbacks	2	6
PUNT RETURNS: #-Yds-TD	0-0-0	1-20-0
Average Per Return	0.0	20.0
KICKOFF RETURNS: #-Yds-TD	2-22-0	5-120-0
Average Per Return	11.0	24.0
INTERCEPTIONS: #-Yds-TD	0-0-0	1-28-1
FUMBLE RETURNS: #-Yds-TD	0-0-0	0-0-0
POSSESSION TIME	32:48	27:12
THIRD-DOWN CONVERSIONS	6 of 14	3 of 8
FOURTH-DOWN CONVERSIONS	2 of 3	0 of 1
RED-ZONE SCORES-CHANCES	4-4	4-4
Touchdowns	3-4	4-4
Field goals	1-4	0-4
SACKS BY-Yards	1-6	4-18
PAT KICKS	5-5	7-7
FIELD GOALS	2-2	0-1

#### INDIVIDUAL STATS

Rushing (Atts.-Yards-TDs): UND: Hendrickson 11-36-0; Sutton 8-24-1; Miller 7-6-0; Team 1-(-11)-0. SDSU: Muema 13-124-1; Kazee 18-105-2; Katz 8-60-0; Young 1-3-0; Ruffin 1-2-0; Team 1-(-2)-0.

Passing (Comp.-Att.-Int., Yards, TDs): UND: Hendrickson 27-50-1, 434, 4. SDSU: Katz 11-18-0, 241, 3; Team 0-1-0, 0.0.

Receiving (No.-Yards-TDs): UND: Hardin 8-142-3; Jackson 6-88-0; McGill 5-81-0; Golladay 3-47-0; Sutton 2-49-0; Ivery 1-15-1; Magstadt 1-11-0; Wisthoff 1-1-0. SDSU: Escobar 5-117-1; Butler 3-66-1; Lockett 1-37-1; Roberts 1-13-0; Young 1-8-0.

#### **TEAM NOTES**

San Diego State had a pair of 100-yard rushers for the first time since 1998 and the 15th time in program history. The Aztecs are 14-1 all-time when having multiple 100-yard rushers

\* SDSU and North Dakota combined for 90 points tonight. That was tied for the eighth-most total points in a San Diego State game in program history and matched the most since Nov. 26, 1994 when the Aztecs and Fresno State combined for 91 points (Fresno State won, 49-42).

\* San Diego State defeated a team with a six-game winning streak for the first time since at least 2002. The Aztecs were 0-8 against teams (since 2002) with a six-game winning streak heading into today (0-2 under Tom Craft, 0-3 under Chuck Long and 0-2 under Brady Hoke).

SDSU has now won eight straight September home games, which is the second-longest September home winning streak in the Division I era. The team's last loss in a September home game was a 52-23 setback to 24th-ranked Cincinnati on Sept. 29, 2007. The school record is 23 consecutive home wins during September, spanning the 1962-1979 seasons (12 consecutive in the Division 1 ERA (1969-79)).

San Diego State has posted a winning record after three games for the third consecutive season (2-1 in 2010, 3-0 in 2011, 2-1 in 2012). Prior to 2010, the Aztecs did not have a winning record after three contests for the five seasons from 2005 through 2009.

\* Leon McFadden's interception return for a touchdown in the first guarter was San Diego State's first defensive touchdown since Nov. 13, 2010 at No. 3 TCU.

\* McFadden's interception return for a touchdown was the team's first since Nov. 28, 2009, when Luke Laologi returned one at UNLV.

\* North Dakota's passing touchdown in the first quarter was the first allowed by the Aztecs since the first quarter of the Washington game. There was 114 minutes, 25 seconds (114:25) of game time in between the two touchdown passes.

#### WEATHER NOTES

\* Tonight's game time temperature of 97 degrees is tied for the second-warmest contest (also Sept. 8, 2001 at Arizona State) San Diego State has played in the Division I era (since 1969). The only warmer game was 99 degrees at Arizona on Sept. 16, 2000.

\* It is the warmest home game for the Aztecs in the Division I era (previous warmest was 93 degrees against UCLA on Sept. 8, 1984.)

#### TRENDS

\* SDSU has scored 42 or more points in consecutive games for the first time since 1996.

The Aztecs' 21 points were their most in the first guarter since scoring 24 in a 38-21 win over Idaho State on Sept. 4, 2004

\* SDSU improved to 8-0 in the Rocky Long ear when leading after three quarters.

\* SDSU has now scored a touchdown in 67 consecutive games.

#### PLAYER NOTES

Adam Muema, So., RB 13 att., 124 yds., 1 TD)

Broke 100 yards rushing for the first time this season and second time of his career.

\* Scored his third rushing touchdown of the season, sixth of his career and seventh overall (one receiving).

\* He now has a rushing touchdown in four consecutive dames.

#### Walter Kazee, Sr., RB (18 att., 105 yds., 2 TDs)

Rushed for 105 yards on 18 carries to move into 18th on SDSU's career rushing list. He now has 1,272 for his career and passed Mario Mendez (1,168 from 1961-63), Michael Franklin (1,216 from 2002-05), Bill Kramer (1,225 from 1973-74), Monty Reed (1,231 from 1974-75), Jim Allison (1,233 from 1963-64), Lloyd Edwards (1,251 from 1967-78) and Mike Waters (1,266 from 1983-84) tonight.

\* Broke 100 yards rushing for the third time of his career and first since 2009 (his freshman season).

Scored two rushing touchdowns, giving him four for the season and 13 for his career. He has eight rushing scores over his last five games.

Ryan Katz, Sr., QB (11-for-18, 241 yds., 3 TDs)

\* Finished with 241 passing yards, his most since a 393-yard game at Arizona on Oct. 9, 2010 (while playing for Oregon State).

\* Finished with a 228.58 efficiency rating, which was the seventh-best mark in a game in program history.

Threw a career-high three touchdown passes.

\* Each of his five touchdown passes this season have gone to different receivers.

Gavin Escobar, Jr., TE (5 rec., 117 yards, 1 TD)

Had his first 100-yard receiving game of the season and third of his career.

Caught a 20-yard touchdown pass, his first of the season and 12th of his career.

Brice Butler, Sr., WR (3 rec., 66 vds., 1 TD)

Caught a 44-yard touchdown pass from Ryan Katz in the first quarter, his first-ever catch and touchdown as an Aztec. The 44-yard catch was a career long.

Colin Lockett, Jr., WR (1 rec., 37 yards, 1 TD) Caught a 37-yard touchdown pass in the first quarter, his first of the season and ninth of his career.

Leon McFadden, Sr., DB (6 tackles, 1 INT for TD, 2 PBUs) Returned an interception 28 yards for a touchdown on North Dakota's first offensive play of the game. It was his first career touchdown.

\* It also was his first interception of the season and sixth of his career.

\* Had two pass breakups, giving him 29 for his career. That is tied with Jeff Shoate (2001-03), Marlon Andrews (1989-90) and Mike Fox (1979-82) for the fifth most in program history.

# GAME #4 RECAP: SAN JOSE STATE 38, SDSU 34

GAME #4	
San Jose State	38
San Diego State	34
Sept. 22, 2012   San Diego, Calif.	
Qualcomm Stadium   24,103	

SAN DIEGO -- Adam Muema rushed for a career-high 202 yards, but San Diego State was outscored, 21-10, in the final quarter of a 38-34 loss to San Jose State at Qualcomm Stadium. The crazy final guarter featured one tie and four lead changes.

Muema got his 202 yards on a career-high 25 carries and scored on a 83-yard touchdown run. Muema became the 18th Aztec in program history with a 200-yard rushing game.

Walter Kazee added 90 yards and a touchdown on the ground, while Ryan Katz threw for 213 yards and two scores. Gavin Escobar led SDSU with five catches and a touchdown for 46 yards, while Colin Lockett had three receptions for 73 yards, including a 40-yard TD catch with just 2:24 remaining to put San Diego State up, 34-31.

Behind guarterback David Fales, the Spartans rallied with a 5-play, 65-yard drive that culminated with a 14-yard pass to Chandler Jones with just 50 seconds left.

It was the final dagger for the Aztecs, who couldn't mount one more comeback.

Fales finished the game 21-for-31 for 260 yards and four touchdowns to give SJSU its third straight win in the series.

	1	2	3	4		Total
San Jose State	3	14	0	21	-	38
San Diego State	0	17	7	10	-	34

SJ - Lopez 43-yd field goal, 4-2, 1:02 (4:01, 1st)

- SD Muema 83-yd run (Marden kick), 3-92, 1:32 (11:01, 2nd)
- SJ Ervin 97-yd kickoff return (Lopez kick) (10:46, 2nd)
- SD Kazee 8-yd run (Marden kick), 11-75, 5:49 (4:57, 2nd)

SJ - Liaina 1-yd pass f/Fales (Lopez kick), 4-22, 1:48 (3:09, 2nd)

SD - Marden 25-yd field goal, 9-73, 2:20 (0:49, 2nd)

SD - Escobar 2-yd pass f/Katz (Marden kick), 14-90, 6:59 (0:42, 3rd) SJ - Grigsby 21-yd pass f/Fales (Lopez kick), 7-80, 2:28 (11:28, 4th)

- SD Marden 41-yd field goal, 13-59, 5:55 (5:33, 4th)
- SJ Otten 15-yd pass f/Fales (Lopez kick), 5-77, 2:07 (3:26, 4th)
- SD Lockett 40-yd pass f/Katz (Marden kick), 4-71, 1:02 (2:24, 4th)
- SJ Jones 14-yd pass f/Fales (Lopez kick), 5-65, 1:34 (0:50, 4th)

FIRST DOWNS	SJSU 21	SDSU 29
Rushing	4	13
Passing	15	12
Penalty	2	4
RUSHING YARDAGE	77	271
Rushing Attempts	23	55
Average Per Rush	3.3	4.9
TDs Rushing	0	2
Yards Gained Rushing	92	325
Yards Lost Rushing	15	54
PASSING YARDAGE	290	213
Completions-Attempts-Int	22-32-1	17-29-0
Average Per Pass	9.1	7.3
Average Per Catch	13.2	12.5
TDs Passing	4	2
TOTAL OFFENSE	367	484
Total Plays	55	84
Average Per Play	6.7	5.8
FUMBLES-Lost	2-1	5-2
PENALTIES-Yards	9-86	5-40
PUNTS-Yards	4-165	4-163
Average Per Punt	41.2	40.8
Net Punt Average	33.2	40.8
Inside 20	1	1
50+ Yards	0	0

Touchbacks	1	0
Fair catch	0	3
KICKOFFS-Yards	7-434	7-368
Average Per Kickoff	62.0	52.6
Net Yards Per Kickoff	43.0	16.4
Touchbacks	1	0
PUNT RETURNS: #-Yds-TD	0-0-0	2-12-0
Average Per Return	0.0	6.0
KICKOFF RETURNS: #-Yds-TD	7-253-1	6-113-0
Average Per Return	36.1	18.8
INTERCEPTIONS: #-Yds-TD	0-0-0	1-0-0
FUMBLE RETURNS: #-Yds-TD	0-0-0	0-0-0
POSSESSION TIME	22:05	37:55
THIRD-DOWN CONVERSIONS	4 of 10	8 of 17
FOURTH-DOWN CONVERSIONS	0 of 0	1 of 2
RED-ZONE SCORES-CHANCES	3-4	4-4
Touchdowns	3-4	2-4
Field goals	0-4	2-4
SACKS BY-Yards	5-29	1-7
PAT KICKS	5-5	4-4
FIELD GOALS	1-1	2-2

#### INDIVIDUAL STATS

Rushing (Atts.-Yards-TDs): SJSU: Eskridge 11-56-0; Jurich 5-21-0; Ervin 3-5-0; Grigsby 1-4-0; Liaina 1-3-0; Team 1-(-1)-0; Fales 1-(-7)-0. SDSU: Muema 25-202-1; Kazee 17-90-1; Lockett 1-15-0; Dingwell 2-3-0; Team 1-(-15)-0; Katz 9-(-24)-0.

Passing (Comp.-Att.-Int., Yards, TDs): SJSU: Fales 21-31-1, 260, 4; Jurich 1-1-0, 30, 0. SDSU: Katz 17-27-0, 213, 2; Dingwell 0-2-0, 0, 0.

Receiving (No.-Yards-TDs): SJSU: Otten 5-84-1; Carr 5-73-0; Jones 4-52-1; Eskridge 3-25-0; Grigsby 2-29-1; Tuitupou 1-19-0; Nunn 1-7-0; Liaina 1-1-1. SDSU: Escobar 5-46-1; Lockett 3-73-1; Sandifer 3-21-0; Young 2-29-0; Denso 1-21-0; Ruffin 1-11-0; Butler 1-10-0; Vizzi 1-2-0.

#### TEAM NOTES

\* Average starting fielding position: San Jose State's 47-yard line; San Diego State 18-yard line The -29-yard margin in average fielding position is the worst in the 503 Division I games played in school history. The Aztecs are now 0-19-1 when owning a 15-yard margin in average field position or worse in a game.

\* Total offense: San Diego State - 484 yards; San Jose State - 367 yards. This marks a rare loss when San Diego State has this wide of an advantage in total offense. The Aztecs drop to 125-11-1 in the Division I era when owning a 117yard or greater advantage in total offense.

\* SDSU had won eight consecutive September home games prior to tonight, which was the second-longest September home winning streak in the Division I era. The team's last loss (before tonight) in a September home game was a 52-23 setback to 24th-ranked Cincinnati on Sept. 29, 2007.

\* Through 17 games, Rocky Long is now 10-7 as San Diego State's head coach. That is still the best 17-game start to an Aztec coaching career since Claude Gilbert opened his tenure with a 14-2-1 record in the 1973 and 1974 seasons. \* San Diego State had a fumble on a punt return in the first quarter. It was the team's first turnover since the third quarter of the opening game at Washington. SDSU went 160 minutes, 10 seconds (160:10) of game time without a turnover until the Tim Vizzi fumble.

\* San Diego State later fumbled on offense. The Aztecs had gone 164 offensive plays without a turnover prior to the Walter Kazee fumble.

\* SDSU allowed a kickoff return for a touchdown. It was the first allowed by San Diego State since Oct. 28, 2000 vs. Colorado State

\* The Aztecs gained over 200 yards rushing for the eighth time in 12 games.

#### TRENDS

\* SDSU has now scored a touchdown in 68 consecutive games.

\* San Diego State dropped to 7-1 in the Rocky Long era when leading after three guarters.

#### SERIES NOTES

\* San Diego State drops to 15-19-2 all-time against San Jose State, including a 9-6-1 mark at home.

\* The Aztecs have lost three straight against the Spartans after winning the previous seven meetings.

#### PLAYER NOTES

Adam Muema, So., RB (25 att., 202 yds., 1 TD)

\* Had a career-high 202 yards on a career-high 25 carries (8.1 per rush).

\* Became the 18th Aztec in program history to rush for 200 or more yards. It was the 36th time it's happened in school history.

\* Broke 100 yards rushing for the second time this season, second straight game and third time of his career.

\* Scored his fourth rushing touchdown of the season, seventh of his career and eighth overall (one receiving).

\* He now has a rushing touchdown in five consecutive games.

\* Had an 83-yard touchdown run, which was the 10th-longest rush in program history. It was also the eighth-longest carry ever against San Jose State.

#### Walter Kazee, Sr., RB (17 att., 90 yds., 1 TD)

\* Scored a rushing touchdown, giving him a career-high five for the season and 14 for his career. He has nine rushing scores over his last six games.

\* Passed Kevin O'Connell (2004-07) into 17th-place on the school's all-time rushing list. He now has 1,362 career rushing yards.

#### Ryan Katz, Sr., QB (17-for-27, 213 yds., 2 TDs, 0 INT)

Threw a two touchdown passes. He now has nine career games with multiple touchdown passes (two this season). Completed a pass to eight different receivers, his most this season. His previous best was seven vs. Army.

#### Gavin Escobar, Jr., TE (5 rec., 46 yards, 1 TD)

\* Had a 2-yard touchdown catch, giving him two for the season and 13 for his career.

\* Had his 10th straight game with two or more receptions.

#### Colin Lockett, Jr., WR (3 rec., 73 yards, 1 TD)

\* Caught a 40-yard touchdown pass in the first quarter, his second of the season and 10th of his career. The 73 yards were a season high.

## Nick Tenhaeff (4 tackles, 2.0 TFL, 1.0 sacks, 1 FF)

\* Forced his first fumble of the season in the first quarter and second of his career.

\* Picked up his first sack of the season in the first quarter and the third of his career.

#### Leon McFadden (1 tackle, 1 INT, 3 PBUs)

\* Had his second interception of the season and seventh of his career. He has an interception in back-to-back games. \* Had three pass breakups to move into sole possession of fifth place on the school's all-time list with 32.

#### Chance Marden (2-for-2 FGs, 4-for-4 PATs)

\* Made the first two field goals of his career, a 25-yarder and a 41-varder.

The 41-yard field goal was the longest since Abel Perez hit a 42-yarder last year vs. Army (Sept. 10).

# GAME #5 RECAP: FRESNO STATE 52, SDSU 40

GAME #5	
San Diego State	40
Fresno State	<u>52</u>
Sept. 29, 2012   Fresno, Calif. Bulldog Stadium   33,894	

FRESNO, Calif. -- Derek Carr threw for a career-high 536 vards and five touchdowns to lead Fresno State over San Diego State in the Mountain West opener for both teams at Bulldog Stadium.

It was a back and forth game as the Aztecs led by as many as 14 in the first guarter and trailed by as many as 13 in the second quarter. SDSU took its final lead at 40-36 early in the second half when Leon McFadden returned an interception 96 yards for a touchdown. It was his third straight game with an interception and second interception return for a touchdown in three contests.

Carr, however, hit Isaiah Burse with a 31-yard touchdown pass and, following a 27-yard field goal by Quentin Breshears, tossed a 5-yard TD to Rashad Evans to give the Bulldogs a win in their first-ever Mountain West game.

Ryan Katz passed for 160 yards and two touchdowns for San Diego State and led all rushers with 89 yards on 13 carries, including a career-long 67-yard run.

Adam Muema rushed for 64 yards and scored two touchdowns, while Brice Butler (8 yards) and D.J. Shields (5 yards) each caught a touchdown pass.

Eric Pinkins scored on a 32-yard interception return for a touchdown, giving the Aztecs three in the past three contests after not having one the previous 28 games.

	1	2	3	4		Total
San Diego State	21	6	13	0	-	40
Fresno State	7	29	10	6	-	52

SD - Muema 5-yd run (Marden kick), 2-38, 0:45 (9:23, 1st)

- SD Pinkins 32-yd interception return (Marden kick) (9:15, 1st)
- FS Rouse 1-yd run (Breshears kick), 8-73, 2:19 (6:50, 1st)
- SD Muema 27-yd run (Marden kick), 3-61, 1:15 (0:59, 1st)
- FS Rouse 1-yd run (Breshears kick), 8-86, 3:14 (12:40, 2nd)
- FS Harper 37-yd pass f/Carr (Breshears kick), 1-37, 0:07 (11:01, 2nd)
- FS Evans 9-yd pass f/Carr (Breshears kick failed), 3-18, 0:50 (8:25, 2nd)
- FS Evans 8-yd pass f/ Carr (Breshears kick), 6-50, 1:43 (3:34, 2nd)
- SD Shields 5-yd pass f/Katz (Marden kick blocked), 5-78, 2:12 (1:17, 2nd) FS - Washington PAT return (1:17, 2nd)

- SD Butler 8-yd pass f/Katz (Marden kick), 6-55, 2:26 (11:26, 3rd) SD - McFadden 96-yd interception return (Katz pass failed) (9:09, 3rd)
- FS Burse 31-yd pass f/Carr (Breshears kick), 6-78, 1:51 (7:12, 3rd)

FS - Breshears 27-yd field goal, 11-60, 5:12 (1:39, 3rd)

FS - Evans 5-yd pass f/Carr (Carr pass failed), 6-45, 2:13 (6:50, 4th)

----

SDSU	FS
14	32
7	8
6	21
1	3
179	110
40	31
4.5	3.5
2	2
228	139
49	29
160	536
13-23-3	42-56-2
7.0	9.6
12.3	12.8
2	5
339	646
63	86
5.4	7.5
	14 7 6 1 179 40 4.5 2 228 228 49 160 13-23-3 7.0 12-3 2 2 339 63

FUMBLES-Lost	3-2	3-2
PENALTIES -Yards	8-68	8-64
PUNTS-Yards	5-220	3-126
Average Per Punt	44.0	42.0
Net Punt Average	41.4	42.0
Inside 20	1	1
50+ Yards	2	0
Touchbacks	0	0
Fair catch	1	2
KICKOFFS-Yards	7-458	9-573
Average Per Kickoff	65.4	63.7
Net Yards Per Kickoff	47.6	46.7
Touchbacks	2	2
PUNT RETURNS: #-Yds-TD	0-0-0	3-13-0
Average Per Return	0.0	4.3
KICKOFF RETURNS: #-Yds-TD	7-103-0	5-85-0
Average Per Return	14.7	17.0
INTERCEPTIONS: #-Yds-TD	2-128-2	3-17-0
FUMBLE RETURNS: #-Yds-TD	0-0-0	0-0-0
POSSESSION TIME	27:35	32:25
THIRD-DOWN CONVERSIONS	4 of 13	5 of 10
FOURTH-DOWN CONVERSIONS	1 of 2	0 of 1
RED-ZONE SCORES-CHANCES	3-3	6-8
Touchdowns	3-3	5-8
Field goals	0-3	1-8
SACKS BY-Yards	0-0	5-35
PAT KICKS	4-5	5-6
FIELD GOALS	0-0	1-1

#### INDIVIDUAL STATS

Rushing (Atts.-Yards-TDs): SDSU: Katz 13-89-0; Muema 13-64-2; Kazee 13-30-0; Team 1-(-4)-0. FS: Rouse 21-70-2; Carr 5-34-0; Knox 1-5-0; Root 1-3-0; Team 2-(-2)-0. Passing (Comp.-Att.-Int., Yards, TDs): SDSU: Katz 13-23-

3, 160, 2. FS: Carr 42-56-2, 536, 5.

Receiving (No.-Yards-TDs): SDSU: Butler 3-39-1; Shields 3-18-1; Ruffin 2-40-0; Escobar 1-33-0; Muema 1-12-0; Sandifer 1-10-0; Kazee 1-5-0; Lockett 1-3-0. FS: Evans 10-100-3; Harper 9-120-1; Adams 8-102-0; Rouse 7-65-0; Burse 5-84-1; Dean 2-39-0; Root 1-26-0.

#### **TEAM NOTES**

\* San Diego State saw its three-game conference road winning streak snapped, along with its five-game Mountain West road winning streak against unranked teams.

\* The Aztecs now have two interceptions returned for a touchdown in the past three games. They had gone 28 games in between without returning an interception for a touchdown.

#### TRENDS

\* SDSU has now scored a touchdown in 69 consecutive games.

\* San Diego State has scored 56 points in the first quarter of its past four games and that includes no points vs. San Jose State last week.

\* The Aztecs won the coin toss and received the ball to start the game. SDSU has received the ball in all five games this season.

\* San Diego State held its opponent scoreless on its opening drive for the fourth straight game.

\* The Aztecs have held their opponent scoreless on all five of their opening drives of the second half.

#### SERIES NOTES

\* San Diego State now trails the all-time series with Fresno State by a 27-21-4 margin. The Aztecs still own a 13-10-2 series advantage in games played in Fresno.

\* SDSU has still won five of the last seven in the series.

#### PLAYER NOTES

Adam Muema, So., RB (13 att., 64 yds., 2 TDs)

\* Scored two rushing touchdowns, giving him six for the season, nine for his career and 10 overall (one receiving).

\* It was his second career game with multiple touchdowns (also Boise State last year (Nov. 19)), when he had three (two rushing, one receiving).

\* He now has a rushing touchdown in six consecutive games.

\* Had his first career fumble (and fumble lost) in the second quarter. He had gone 117 career touches without a fumble.

Ryan Katz, Sr., QB (13-for-23, 160 yds., 2 TDs | 13 att., 89 yds.)

Threw two touchdowns, his 10th career game with multiple touchdown passes and third straight game with two or more. \* Threw his first interception in 92 attempts (91 in between

interceptions) after the pass was deflected by an Aztec receiver. His last interception prior to tonight was his second pass attempt at Washington.

\* Had a career-long 67-yard rush, which was also the second-longest play of the season by the Aztecs.

\* Rushed for a career-high 89 yards on 13 carries. His previous best was 77 in the season opener at Washington (Sept. 1).

\* Had 50 career rushing yards in Oregon State in three seasons. This year he already has 211.

#### Brice Butler, Sr., WR (3 rec., 39 yds., 1 TD)

\* Had his second touchdown catch of the season and fifth of his career.

#### D.J. Shields, Sr., TE (3 rec., 18 yds., 1 TD)

\* Tied his career high with three receptions (also had three at UNLV as a freshman on Nov. 28, 2009).

\* Had his second career touchdown catch and first since Oct. 30, 2010 at Wyoming.

\* D.J Shields caught his first pass since Oct. 30, 2010, when had he had two receptions at Wyoming.

Leon McFadden, Sr., DB (5 tackles, 1 INT, 1 PBU, 1 TD) \* Had his third interception of the season and eighth of his career. He has an interception in three straight games.

\* Ran an interception back 96 yards for a touchdown, his second in three games. The 96-yard interception return for a touchdown was tied for the sixth longest in school history and the longest since 1986.

\* He is just the second player in program history with two interception returns for a touchdown in a season (also Tory Nixon in 1984).

\* He now only trails Ricky Parker (3 from 1993-96) for the most interceptions returned for a touchdown in school historv).

\* He now has 186 career interception return yards, which ranks sixth in program history.

Eric Pinkins, Jr., DB (8 tackles, 1 INTs, 1 TD)

\* Had his second interception of the season and career. \* Returned an interception for a touchdown, the first of his career.

\* Had a career-high 8 tackles.

#### **OTHER NOTES**

Jordan Thomas and Vaness Harris each forced the first fumble of their career.

\* Josh Wade and Jake Fely each recovered the first fumble of their career.

\* King Holder (9) and Josh Gavert (7) had career highs in tackles.

\* Three made their first career start tonight with the Aztecs, including Brice Butler (also had six starts while at USC), Cody Galea and Josh Gavert.

# GAME #6 RECAP: SDSU 52, HAWAI'I 14

GAME #6	
Hawai'i	14
San Diego State	52

Oct. 6, 2012 | San Diego, Calif. Qualcomm Stadium | 50.586

SAN DIEGO -- Ryan Katz rushed for three touchdowns and passed for another two as San Diego State avoided a threegame losing streak with a 52-14 victory over Hawai'i at Qualcomm Stadium.

Katz rushed for 57 yards, including scoring runs of 27, 34 and nine yards to become the first Aztec quarterback with three rushing touchdowns in a game since Kevin O'Connell had three at Colorado State on Oct. 6, 2007.

Katz added 190 yards through the air with two touchdown passes - a 36-yard strike to Brice Butler and a 31-yard completion to Adam Muema - to finish with 247 yards of total offense.

Muema added a 1-yard touchdown run and ended the night with 77 yards on 20 carries, while Chase Price got in the end zone for the first time of his career with a 2-yard touchdown run in the fourth quarter.

The SDSU defense limited the Warriors to 173 total yards of offense and forced three turnovers.

The game was played before 50,586 fans, which was the 13th-largest home game in program history. The San Diego State offense put up some fireworks prior to the annual SkyShow game, as its 52 points were its most since also scoring 52 against Portland State on Sept. 22, 2007.

	1	2	3	4		Total
Hawai'i	0	7	7	0	-	14
San Diego State	14	21	3	14	-	52

SD - Katz 27-yd run (Marden kick), 7-59, 3:38 (8:28, 1st)

SD - Muema 1-yd run (Marden kick), 5-18, 2:32 (5:50, 1st)

SD - Katz 34-yd run (Marden kick), 4-44, 1:51 (12:50, 2nd)

UH - Davis 1-yd pass f/Schroeder (Hadden kick), 4-17, 1:49 (8:01, 2nd)

SD - Butler 36-yd pass f/Katz (Marden kick), 6-72, 1:53 (6:08, 2nd)

SD - Katz 9-yd run (Marden kick), 4-29, 0:41 (0:24, 2nd)

UH - Gregory 3-yd run (Hadden kick), 9-78, 3:50 (11:10, 3rd)

SD - Marden 35-yd field goal, 8-22, 3:35 (2:41, 3rd)

SD - Muema 31-yd pass f/Katz (Marden kick), 6-69, 2:47 (13:32, 4th) SD - Price 2-yd run (Marden kick), 15-58, 8:09 (3:40, 4th)

FIRST DOWNS	UH 12	SDSU 27
Rushing	4	13
Passing	6	11
Penalty	2	3
RUSHING YARDAGE	61	194
Rushing Attempts	30	51
Average Per Rush	2.0	3.8
TDs Rushing	1	5
Yards Gained Rushing	98	231
Yards Lost Rushing	37	37
PASSING YARDAGE	112	218
Completions-Attempts-Int	14-28-0	17-33-0
Average Per Pass	4.0	6.6
Average Per Catch	8.0	12.8
TDs Passing	1	2
TOTAL OFFENSE	173	412
Total Plays	58	84
Average Per Play	3.0	4.9
FUMBLES-Lost	4-3	0-0
PENALTIES-Yards	6-62	6-60
PUNTS-Yards	7-301	6-228
Average Per Punt	43.0	38.0
Net Punt Average	37.6	30.3
Inside 20	1	1
50+ Yards	1	1
Touchbacks	0	1
Fair catch	3	0
KICKOFFS-Yards	3-185	9-551
Average Per Kickoff	61.7	61.2
Net Yards Per Kickoff	47.7	36.4
Touchbacks	0	0
PUNT RETURNS: #-Yds-TD	2-26-0	4-38-0
Average Per Return	13.0	9.5

KICKOFF RETURNS: #-Yds-TD	9-223-0	2-42-0
Average Per Return	24.8	21.0
INTERCEPTIONS: #-Yds-TD	0-0-0	0-0-0
FUMBLE RETURNS: #-Yds-TD	0-0-0	0-0-0
POSSESSION TIME	22:55	37:05
THIRD-DOWN CONVERSIONS	2 of 11	11 of 20
FOURTH-DOWN CONVERSIONS	0 of 2	0 of 0
RED-ZONE SCORES-CHANCES	2-2	4-4
Touchdowns	2-2	3-4
Field goals	0-2	1-4
SACKS BY: #-Yards	4-27	2-23
PAT KICKS	2-2	7-7
FIELD GOALS	0-0	1-1

#### INDIVIDUAL STATS

Rushing (Atts.-Yards-TDs): UH: Gregory 22-81-1; Lister 2-9-0; Jačkson 2-0-0; Davis 1-(-1)-0; Schroeder 2-(-23)-0. SDSU: Muema 20-77-1; Katz 10-57-3; Kazee 4-24-0; Price 9-22-1; Garrett 2-14-0; Ruffin 1-10-0; Hazely 1-5-0; Team 2-(-6)-0; Dingwell 2-(-9)-0. Passing (Comp.-Att.-Int., Yards, TDs): UH: Schroeder 14-

28-0, 112, 1; SDSU: Katz 15-29-0, 190, 2; Dingwell 2-4-0, 28.0

Receiving (No.-Yards-TDs): UH: Stutzmann 6-36-0; Davis 4-29-1; Ostrowski 2-24-0; Bright 2-23-0. <u>SDSU</u>; Ruffin 4-43-0; Denso 2-32-0; Sandifer 2-24-0; Escobar 2-16-0; Kazee 2-10-0; Butler 1-36-1; Muema 1-31-1; Shields 1-18-0; Vizzi 1-7-0; Young 1-1-0.

#### TEAM NOTES

Tonight's attendance was 50,586, which is the 13th-largest

SDSU home game in program history. \* San Diego State's 52 points were its most in a game since also scoring 52 against Portland State on Sept. 22, 2007 in a 52-17 win, which was also in a SkyShow game.

The Aztecs' 38-point win was their largest since a 47-0 victory over Nicholls State in the 2010 opener.

SDSU scored five rushing touchdowns for the first time since scoring five vs. Fresno State on Dec. 3, 2011.

\* With the win, San Diego State avoided a three-game losing streak. The Aztecs haven't lost three consecutive games since dropping four straight to close out the 2009 campaign. \* San Diego State limited Hawai'i to just 173 total yards, its fewest allowed since yielding 162 vs. New Mexico on Nov. 5,2011

\* SDSU has had three players with multiple rushing touchdowns in a game this season (Ryan Katz tonight, Walter Kazee twice and Adam Muema once).

San Diego State led by 28 points at the half (35-7), its largest lead at the half since leading Utah State, 28-0, on Sept. 25, 2010.

\* The Aztecs scored 21 points in the second guarter, their most in the second quarter since scoring 21 vs. Portland State on Sept. 22, 2007, also in a SkyShow game. SDSU has received the ball first in all six games this sea-

son.

San Diego State has held their opponent scoreless on their opening drive for the fifth straight game.

\* The Aztecs gave up a point on their opponents opening drive of the second half for the first time this season. SDSU had an 8-minute, 9-second (8:09) scoring drive in

the fourth quarter, its longest drive of the season.

#### TRENDS

\* SDSU improved to 7-2 in SkyShow games. San Diego State has won four consecutive SkyShow contests with its last loss coming to Air Force (35-10) in 2008.

The Aztecs have scored 217 points over their last five games, their highest five-game total since midway through the 1996 campaign (232 points).

\* SDSU has scored 30 or more points in 10 of the last 11 games

San Diego State has 400 or more yards of total offense in 11 of its last 15 contests.

\* The Aztecs have now scored a touchdown in 70 consecutive games.

\* SDŠU has at least one rushing touchdown in 14 consecutive games (dating back to the Oct. 8, 2011 contest vs. TCU), its longest stretch since a 19-game stretch from Nov. 25, 1989-Oct. 12, 1991.

\* San Diego State has multiple rushing touchdowns in five straight games.

- The Aztecs improved to 3-1 this season and 7-3 in the Rocky Long era when scoring first.
- \* SDSU improved to 3-1 this year and 8-1 in the Rocky Long era when leading after the first quarter.
- San Diego State improved to 3-0 this season and 6-0 in the Rocky Long era when leading at the half.
- The Aztecs improved to 3-1 this season and 10-2 in the Rocky Long era when leading after three quarters.

SDSU has scored 70 points in the first quarter of its last five games and that includes zero points for San Jose State two weeks ago.

#### SERIES NOTES

SDSU improves to 16-9-2 all-time against Hawai'i.

\* San Diego State has won six straight at home against the Warriors and is 8-3 (7-2 at Qualcomm Stadium/Jack Murphy Field) all-time at home in the series.

Since 1990, the Aztecs are 10-2 against Hawai'i, winning by a 506-262 (42.2-21.8) margin.

#### PLAYER NOTES

PLATER NOTES Ryan Katz, Sr., QB (15-for-29, 190 yds. 2 TDs.) | 10 att, 57 yds. 3 TDs.) \* Had his first three rushing touchdowns as an Aztec and now has five for his career. His last rushing touchdown prior Note for his career. His last rushing touchdown prior tonight was Oct. 16, 2010 at Washington while he was with Oregon State.

Became the first Aztec with three or more rushing touchdowns in a game since Ronnie Hillman had four vs. Fresno State on Dec. 3, 2011.

\* Became the first Aztec quarterback with three rushing touchdowns since Kevin O'Connell had three at Colorado State on Oct. 6, 2007.

Threw two touchdown passes, his 10th and 11th of the season and 29th and 30th for his career.

Has thrown for two or more touchdowns in four straight games and 11 times in his career.

Has a touchdown pass in all six games as an Aztec.

Adam Muema, So., RB (20 att., 77 yds., 1 TD | 1 rec., 31 yds., 1 TD) Scored his seventh rushing touchdown of the season and 10th of his career.

\* He now has a rushing touchdown in seven consecutive games

Later added his second career receiving touchdown, giving him 12 career overall touchdowns (10 rushing, 2 receiving). \* He now has three career multiple touchdown games, including two straight.

Brice Butler, Sr., WR (1 rec., 36 yds., 1 TD)

Caught his third touchdown as an Aztec and sixth of his career. He has a TD catch in back-to-back games for the first time in his career.

Chase Price, Fr., RB (9 att., 22 yds., 1 TD) <sup>+</sup> Had his first career rushing touchdown.

Derek Largent (3 tackles, 1.0 TFL, 1.0 sacks, 1 PBU, 1 FR \* Recovered his second fumble of the season (and career).

\* Had his first PBU of his career.

\* Picked up a sack and now has 2.5 for the year.

#### **OTHER NOTES**

- \* King Holder got his first career start at cornerback.
- \* Adam Dingwell completed his first career pass.

\* Gavin Escobar caught a pass for the 13th consecutive game.

Both Leon McFadden and Stan Sedberry forced their first career fumbles.

\* Eric Pinkins and Josh Gavert each had their first career fumble recovery.

\* Nick Tenhaeff had his second (2.0) sack of the season and fourth (4.0) of his career.

\* Jon Sanchez (4) and David Lamar (3) each set career highs in tackles.

\* Tim Vizzi had a career-long 28-yard punt return.

# SAN DIEGO STATE UPDATED BIOS



#### #77 JOEL ALESI Punter

Sophomore | SQ | 6-0 | 235 El Cajon, Calif. (Christian HS)

2012: Leading the Aztecs with a 43.5 punt average, which would tie for 21st in the country if he had enough attempts to gualify (75 percent of games played, 3.6 punts per game) ... Four of his six punts have been fair caught, none of the six have been returned ... Logged his first career plaving time in the opener at Washington ... Punted two times for 98 yards (49.0 avg.), including a career-long 56-yarder ... Neither punt against the Huskies was returned ... Did not play in the home opener against Army or against North Dakota ... Punted four times for 163 yards (40.8 avg.) against San Jose State ... Three of his four attempts were fair caught and none were returned ... Did not play at Fresno State or vs. Hawai'i.

#### **CAREER STATISTICS**

Year	G	No.	Yds.	Avg.	Lg.	TΒ	FC	120	Blk.
2012	2	6	261	43.5	56	0	4	1	0
Career/2012 Highs: Punts: 4 vs. San Jose State									
(9/22/12	2); <u>Y</u> a	ards: '	163 vs	. San J	ose S	state (	(9/22	/12);	Avg.
(min. 2 attempts): 49.0 (2-for-98) at Washington (9/1/12);									
Long: 5	6 at V	Vashir	ngton (	9/1/12).			-		,.

#### 2012 GAME-BY-GAME

Opp.	No.	Yds.	Avg.	Lg.	ΤВ	FC	120	50+
at UW (9/1)	2	98	49.0	56	0	1	0	1
Army (9/8)			DNP					
UND (9/15)			DNP					
SJSU (9/22)	4	163	40.8	48	0	3	1	0
at FS (9/29)			DNP					
UH (10/6)			DNP					



#26 MARCUS ANDREWS **Defensive Back** Junior | 2L | 6-0 | 190 Los Angeles, Calif. (Crenshaw HS)

2012: Has only missed one game in his career ... Has six tackles, a PBU and a fumble recovery in six games as a reserve ... Came off the bench in the opener at Washington, recording one pass breakup ... Logged two stops against Army ... Made one solo tackle vs. North Dakota ... Had a solo tackle and his second career fumble recovery vs. San Jose State ... Made two stops at Fresno State ... Saw action vs. Hawai'i, but did not record a stat.

#### CAREER STATISTICS

Year	G/GS	<b>UA-AT-TT</b>	TFL-Yds.	Sks.	INT F	BU B	F-FR
2010	13/0	20-13-33	1.5-5	0-0	0-0	5	0-0
2011	12/8	14-7-21	1.0-4	0-0	1-0	1	0-1
2012	6/0	3-3-6	0-0	0-0	0-0	1	0-1
Total	31/8	37-23-60	2.5-9	0-0	1-0	7	0-2

Career Highs: Tackles: 6 at BYU (10/9/10), at Missouri (9/18/10); TFL: 1.0 at UNLV (11/26/11), at TCU (11/13/10); INT: 1 at UNLV (11/26/11); PBU: 1, seven times; FF: 1 vs. Washington State (9/19/11); FR: 1 vs. San Jose State (9/22/12), at Army (9/10/11).

2012 Highs: Tackles: 2 at Fresno State (9/29/12), vs. Army (9/8/12); PBU: 1 at Washington (9/1/12); FR: 1 vs. San Jose State (9/22/12).

#### 2012 GAME-BY-GAME

		-				
Opp.	UA-AT-TT	TFL-Yds.	Sks.	INT	PBU	FF-FR
at UW (9/1)	0-0-0	0-0	0-0	0-0	1	0-0
Army (9/8)	1-1-2	0-0	0-0	0-0	0	0-0
UND (9/15)	1-0-1	0-0	0-0	0-0	0	0-0
SJSU (9/22)	) 1-0-1	0-0	0-0	0-0	0	0-1
at FS (9/29)	0-2-2	0-0	0-0	0-0	0	0-0
UH (10/6)	0-0-0	0-0	0-0	0-0	0	0-0

#### #44 ROB ANDREWS Linebacker Senior | 3L | 6-2 | 220

Pleasanton, Calif. (Foothill HS) 2012: Is coming off a broken foot, which side-

lined him for the final nine games of the season last year ... Has seven tackles this year, including 0.5 TFL, and a PBU

... Logged time in a reserve role at Washington, but didn't record a stat ... Had his first tackle of the year (a solo one) in the home opener against Army ... Played in the North Dakota game, but did not have a stat ... Had his first PBU of the season vs. San Jose State ... Made a season-high three tackles off the bench at Fresno State ... Had another three tackles, including 0.5 TFL, vs. Hawai'i.

#### CAREER STATISTICS

Year	G/GS	UA-AT-TT	TFL-Yds.	Sks.	INT I	PBU	FF-FR
2009	5/0	1-1-2	0-0	0-0	0-0	0	0-0
2010	13/3	21-13-34	1.5-8	1.0-6	0-0	2	1-0
2011	4/0	10-7-17	1.0-5	0-0	0-0	0	1-1
2012	6/0	4-3-7	0.5-0	0-0	0-0	1	0-0
Total	28/3	36-24-60	3.0-13	1.0-6	0-0	3	2-1
•				(0	4044		

Career Highs: Tackles: 9 at Army (9/10/11); TFL: 1.0 at Army (9/10/11); 1.0 at TCU (11/13/10); Sacks: 1.0 at TCU (11/13/10); PBU: 1 vs. San Jose State (9/22/12), vs. UNLV (10/27/10), at New Mexico (10/23/10); FF: 1 at Army (9/10/11); at TCU (11/13/10); FR: 1 vs. Washington State (9/17/11)

2012 Highs: Tackles: 3 vs. Hawai'i (10/6/12), at Fresno State (9/29/12); TFL: 0.5 vs. Hawai'i (10/6/12); PBU: 1 vs. San Jose State (9/22/12).

#### 2012 GAME-BY-GAME

Opp.	UA-AT-TT	TFL-Yds.	Sks.	INT	PBU	FF-FR
at UW (9/1)	0-0-0	0-0	0-0	0-0	0	0-0
Army (9/8)	1-0-1	0-0	0-0	1-0	0	0-0
UND (9/15)	0-0-0	0-0	0-0	0-0	0	0-0
SJSU (9/22)	) 0-0-0	0-0	0-0	0-0	0	0-1
at FS (9/29)	1-2-3	0-0	0-0	0-0	0	0-0
UH (10/6)	2-1-3	0.5-0	0-0	0-0	0	0-0

# #20 NAT BERHE Defensive Back Junior | 2L | 5-10 | 190

Colton, Calif. (Colton HS) 2012: Leads the Aztecs in total tackles (39)

and solo stops (27), and is one of seven with at least one fumble recovery ... Also has three PBUs and 2.0 TFL ... Has 21 career starts, including each of the past 20 games ... Preseason all-Mountain West second team by Athlon Sports, Lindy's and Phil Steele's ... Started at the Aztec spot in the opener at Washington and had a game-high tying eight tackles, including five solo stops ... Also had a tackle for a loss and his second career fumble recovery ... Was named the Mountain West Defensive Player of the Week on Sept. 10 for his play against Army, when he had a career-high 14 tackles, including 1.0 tackles for loss, and a pass breakup ... The 14 tackles were the most by an Aztec since Corey Boudreaux had 21 against Air Force in 2008 ... Had four tackles and a PBU vs. North Dakota ... Made five stops (all solo) against San Jose State ... Had six tackles at Fresno State ... Made two tackles and added a PBU vs. Hawai'i.

#### CAREER STATISTICS

Year	G/GS	<b>UA-AT-TT</b>	TFL-Yds.	Sks.	INT	PBU	FF-FR
2010	12/2	26-13-39	1.0-2	0-0	1-10	4	0-1
2011	13/13	43-24-67	3.5-8	0-0	2-1	5	1-0
2012	6/6	27-12-39	2.0-6	0-0	0-0	3	0-1
Total	31/21	96-49-145	6 5-16	0-0	3-11	12	1-2

Career Highs: Tackles: 14 vs. Army (9/8/12); TFL: 2.0 at Colorado State (11/12/11); INT: 1.0 at Colorado State (11/12/11), vs. Utah State (9/25/10); PBU: 2 vs. Colorado State (11/6/10); FF: 1 at Colorado State (11/12/11); FR: 1 at Washington (9/1/12), at New Mexico State (9/11/10).

2012 Highs: Tackles: 14 vs. Army (9/8/12); TFL: 1.0 vs. Army (9/8/12), at Washington (9/1/12); PBU: 1 vs. Hawai'i (10/6/12), vs. North Dakota (9/15/12), vs. Army (9/8/12); FR: 1 at Washington (9/1/12).

#### 2012 GAME-BY-GAME

Opp.	UA-AT-TT	TFL-Yds.	Sks.	INT F	BU F	F-FR
at UW (9/1)*	5-3-8	1.0-1	0-0	0-0	0	0-1
Army (9/8)*	10-4-14	1.0-5	0-0	0-0	1	0-0
UND (9/15)*	2-2-4	0-0	0-0	0-0	1	0-0
SJSU (9/22)	* 5-0-5	0-0	0-0	0-0	0	0-0
at FS (9/29)*	3-3-6	0-0	0-0	0-0	0	0-0
UH (10/6)*	2-0-2	0-0	0-0	0-0	1	0-0
* 0	and and					

= Game started



#### **#90 EVERETT BEED** Defensive Line Sophomore | SQ | 6-3 | 255 Phelan, Calif. (Serrano HS)

2012: Has moved up the depth chart throughout the season and is now listed as the backup to Cody Galea at the right defensive end spot ... Has three tackles this season with 1.5 for a loss ... Has seen action in three of the team's six games this year ... Did not play in the opener at Washington ... Made his 2012 debut vs. Army, but did not record a stat ... Did not see action against North Dakota or San Jose State ... Had two tackles at Fresno State, making two tackles, including a 2-yard loss ... Assisted on a tackle and TFL vs. Hawai'i.

#### CAREER STATISTICS

Year	G/GS	UA-AT-TT	TFL-Yds.	Sks.	INT	PBU	FF-FR	
2011	1/0	1-1-2	1.0-13	1.0-13	0-0	0	0-0	
2012	3/0	1-2-3	1.5-3	0-0	0-0	0	0-0	
Total	4/0	2-3-5	2.5-16	1.0-13	0-0	0	0-0	
Ca	reer H	l <b>ighs:</b> Tackl	es: 2 at Fre	esno Sta	ate (9	/29/12	2), at Air	
Force (10/13/11); TFL: 1.0 at Fresno State (9/29/12), at Air								
	Force (10/13/11); Sacks: 1.0 at Air Force (10/13/11).							

2012 Highs: Tackles: 2 at Fresno State (9/29/12); TFL: 1.0 at Fresno State (9/29/12).

### 2012 GAME-BY-GAME

Орр.	<b>UA-AT-TT</b>	TFL-Yds.	Sks.	INT	PBU	FF-FR			
at UW (9/1)			DNP						
Army (9/8)	0-0-0	0-0	0-0	0-0	0	0-0			
UND (9/15)			DNP						
SJSU (9/22	)		DNP						
at FS (9/29)	1-1-2	1.0-2	0-0	0-0	0	0-0			
UH (10/6)	0-1-1	0.5-0	0-0	0-0	0	0-0			
UND (9/15) SJSU (9/22) at FS (9/29)	) 1-1-2	1.0-2	DNP DNP 0-0	0-0	0	0-0			



#19 BRICE BUTLER Wide Receiver Senior | TR | 6-3 | 205 Norcross, Ga. (USC)

2012: Graduated from USC and transferred to SDSU in the spring ... Has played in all six games this season, starting the past two and recording eight catches for 151 yards and a team-high three touchdown receptions ... Is av-



eraging 18.9 yards per catch ... Named a preseason secondteam all-Mountain West pick by Phil Steele's ... Also selected as the "Top Newcomer" by USA Today Football Preview and ranked No. 10 on "MW Top-10 Talent" by Lindv's ... Played in the opener at Washington, but did not record a stat ... Also logged time against Army, but did not make a catch ... Caught a 44-yard touchown pass from Ryan Katz in the first guarter vs. North Dakota, which was his first-ever catch and touchdown as an Aztec ... It was also his longest catch of his career ... Ended up with three receptions for 66 yards ... Had a 10-yard catch vs. San Jose State ... Earned his first start as an Aztec and seventh overall at Fresno State ... Had three receptions for 39 yards, including an 8-yard touchdown catch on a fourth and goal ... Started again vs. Hawai'i and had a 36-yard touchdown reception.

CAREER	^ at	USC				
Year	GP/GS	No.	Yds.	Avg.	TD	Lg
2009^	13/1	20	292	14.6	2	36
2010^	12/1	9	112	12.4	1	25
2011^	11/4	12	150	12.5	0	36
2012	6/2	8	151	18.9	3	44
Total	42/8	49	705	14.4	6	44

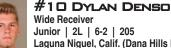
Career Highs: Receptions: 6 vs. Stanford (11/14/09): Receiving Yards: 96 vs. Stanford (11/14/09); Receiving TDs: 1, six times; Long Reception: 44 vs. North Dakota (9/15/12).

2012 Highs: Receptions: 3 vs. Fresno State (9/29/12), vs. North Dakota (9/15/12); Receiving Yards: 66 vs. North Dakota (9/15/12); Receiving TDs: 1 vs. Hawai'i (10/6/12), vs. Fresno State (9/29/12), vs. North Dakota (9/15/12); Long Reception: 44 vs. North Dakota (9/15/12).

#### 2012 GAME-BY-GAME

Орр.	No.	Yds.	Avg.	TD	Lg
at UW (9/1)	0	0	0.0	0	Ō
Army (9/8)	0	0	0.0	0	0
UND (9/15)	3	66	22.0	1	44
SJSU (9/22)	1	10	10.0	0	0
at FS (9/29)*	3	39	13.0	1	21
UH (10/6)*	1	36	36.0	1	36
* • • • •					

\* = Game started



# Junior | 2L | 6-2 | 205

Laguna Niguel, Calif. (Dana Hills HS) **2012:** Originally a walk-on, who was the only

wide receiver on the active roster with a career catch entering 2011 ... Had four catches this year for 63 yards ... Named a preseason all-Mountain West fourth-team selection by Phil Steele's ... Suffered a broken finger in fall camp, but came back to play in the opener at Washington ... Did not record a stat ... Caught his first pass for 10 yards against Army ... Did not play against North Dakota ... Came back and had a 21-yard grab vs. San Jose State ... Logged snaps at Fresno State, but did not make a catch ... Had season highs of two receptions and 32 yards against Hawai'i.

#### **CAREER STATISTICS**

Year	GP/GS	No.	Yds.	Avg.	TD	Lg
2010	13/0	4	39	9.8	0	12
2011	13/11	49	634	12.9	3	46
2012	5/0	4	63	15.8	0	21
Total	31/11	57	736	12 0	3	46

Career Highs: Receptions: 7 vs. Boise State (11/19/11), at Michigan (9/24/11); Receiving Yards: 109 vs. Louisiana-Lafayette (12/17/11); Receiving TDs: 2 vs. Cal Poly (9/3/11); Long Reception: 46 vs. Louisiana-Lafayette (12/17/11).

2012 Highs: Receptions: 2 vs. Hawai'i (10/6/12); Receiving Yards: 32 vs. Hawai'i (10/6/12); Long Reception: 21 vs. Hawai'i (10/6/12), vs. San Jose State (9/22/12).

#### 2012 GAME-BY-GAME

Орр.	No.	Yds.	Avg.	TD	Lg
at UW (9/1)	0	0	0.0	0	Ō
Army (9/8)	1	10	10.0	0	10
UND (9/15)			DNP		
SJSU (9/22)	1	21	21.0	0	21
at FS (9/29)	0	0	0.0	0	0
UH (10/6)	2	32	16.0	0	21

#### #64 ZACH DILLEY Offensive Line Sophomore | SQ | 6-5 | 295 Sun City, Calif. (Paloma Valley HS)

2012: Has started all six games this year at right tackle ... Earned his first career start and playing time at Washington in the opening game at right tackle ... Followed with starts vs. Army, against North Dakota, vs. San Jose State, at Fresno State and vs. Hawai'i.

#### **CAREER STATISTICS**

GP/GS Year 2012 6/6

#### 2012 GAME-BY-GAME

Opp.	GP/GS
at UW (9/1)*	1/1
Army (9/8)*	1/1
UND (9/15)*	1/1
SJSU (9/22)*	1/1
at FS (9/29)*	1/1
UH (10/6)*	1/1
* = Game started	

# #6 ADAM DINGWELL Quarterback



Sophomore | 1L | 6-4 | 210 Rockwall, Texas (Rockwall HS) 2012: Is listed as the backup guarterback to

Ryan Katz on the depth chart ... Is also the team's holder on all field goal attempts and PATs ... Is 2-for-6 on the season for 28 yards ... Logged snaps in the opener at Washington, but did not attempt a pass ... Did attempt his first-ever rush, however, gaining seven yards on a 1st and 10 in the fourth guarter ... Rushed three times for 11 yards off the bench vs. Army, including a 7-yard touchdown run in the first guarter ... Logged playing time vs. North Dakota, but did not record a stat ... Carried twice for three yards against San Jose State

... Also came in on the team's last drive and was 0-for-2 ... Came in at Fresno State, but did not record a stat ... Completed the first two passes of his career vs. Hawai'i, going 2-for-4 for 28 yards, including a 21-yard pass to Dylan Denso.

Year	GP/GS	Att.	Com.	INT	Yds.	TDs	Pct.	Eff.
2011	3/0	1	0	0	0	0	0.00	0.00
2012	6/0	6	2	0	28	0	33.33	72.53
Total	9/0	7	2	0	28	0	28.57	62.17

#### CAREER RUSHING STATISTICS

Year		No.	Yds.	Avg.	TD	Lg
2011		0	0	0.0	0	Ō
2012		8	12	1.5	1	7
Total		8	12	1.5	1	7
	1001011					

Career/2012 Highs: Attempts: 4 vs. Hawai'i (10/6/12); Completions 2 vs. Hawai'i (10/6/12); Passing Yards: 28 vs. Hawai'i (10/6/12); Long Pass: 21 vs. Hawai'i (10/6/12); Carries: 3 vs. Army (9/8/12); Rushing Yards: 11 vs. Army (9/8/12); Rushing TDs: 1 vs. Army (9/8/12); Long Rush: 7 vs. Army (9/8/12), at Washington (9/1/12).

# 2012 PASSING GAME-BY-GAME

Opp.	Att.	Com.	INT	Yds.	TDs	Pct.	Eff.
at UW (9/1)	0	0	0	0	0	N/A	0.00
Army (9/8)	0	0	0	0	0	N/A	0.00
UND (9/15)	0	0	0	0	0	N/A	0.00
SJSU (9/22)	2	0	0	0	0	0.00	0.00
at FS (9/29)	0	0	0	0	0	N/A	0.00
UH (10/6)	4	2	0	28	0	50.00	108.80

#### 2012 RUSHING GAME-BY-GAME

Opp.	No.	Yds.	TD	Avg.	Tot. Off.
at UW (9/1)	1	7	0	7.0	7
Army (9/8)	3	11	1	3.7	11
UND (9/15)	0	0	0	0.0	0
SJSU (9/22)	2	3	0	1.5	3
at FS (9/29)	0	0	0	0.0	0
UH (10/6)	2	-9	0	-4.5	19



#### #68 NIK EMBERNATE Offensive Line Senior | 3L | 6-4 | 300 Yucaipa, Calif. (Yucaipa HS)

2012: A preseason all-Mountain West pick by Lindy's Sports (first team) and Phil Steele's (second team) ... Has the most starts of any current Aztecs with 39 ... Started the team's opener at Washington at the right guard position ... Followed with the start in the home opener against Army, against North Dakota, San Jose State, at Fresno State and against Hawai'i.

#### CAREER STATISTICS

Year	GP/GS
2009	8/8
2010	13/13
2011	12/12
2012	6/6
Total	39/39

#### 2012 GAME-BY-GAME

Opp.	GP/GS
at UW (9/1)*	1/1
Army (9/8)*	1/1
UND (9/15)*	1/1
SJSU (9/22)*	1/1
at FS (9/29)*	1/1
UH (10/6)*	1/1
* - Game started	

Game started



#### #88 GAVIN ESCOBAR Tight End

Junior | 2L | 6-6 | 255

Rancho Santa Margarita, Calif. (SM Catholic HS) 2012: Leads the Aztecs in receptions (17) and

receiving yards (254), and has added two touchdowns ... Two-time All-American (honorable mention in 2011, freshmen AA in 2010 ... On the John Mackey Award Watch List (Most Outstanding Tight End) and the Rotary Lombardi Award Watch List (Top Lineman) ... Also on the CFPA Tight End Trophy Watch List ... Preseason first-team all-Mountain West by the MW media, Phil Steele's, Athlon Sports and Lindy's Sports ... Listed at No. 3 on the MW Top-10 NFL Talent by Lindy's Sports ... Has three career 100-yard receiving games ... Started the opener at Washington and caught two passes for eight yards ... Caught two balls for 34 yards in the home opener vs. Army ... Had a huge game against North Dakota with five receptions for 117 yards, including a 20yard touchdown ... Four of his five catches were for first downs ... Had five receptions, 46 yards and a TD against San Jose State ... Had a 33-yard reception at Fresno State ... Caught two balls for 16 yards against Hawai'i.

#### CAREER STATISTICS

GP/GS	No.	Yds.	Avg.	TD	Lg
13/12	29	323	11.1	4	45
13/6	51	780	15.3	7	55
6/3	17	254	14.9	2	35
32/21	97	1,357	14.0	13	55
	13/12 13/6 6/3	13/12 29 13/6 51 6/3 17	13/12 29 323 13/6 51 780 6/3 17 254	13/12 29 323 11.1 13/6 51 780 15.3 6/3 17 254 14.9	13/12 29 323 11.1 4 13/6 51 780 15.3 7 6/3 17 254 14.9 2

**Career Highs:** <u>Receptions</u>: 8 vs. Boise State (11/19/11); <u>Receiving Yards</u>: 125 vs. Fresno State (12/3/11); <u>Receiving</u> <u>TDs</u>: 2 vs. Boise State (11/19/11); <u>Longest Reception</u>: 55 vs. Fresno State (12/3/11).

**2012 Highs:** <u>Receptions</u>: 5 vs. San Jose State (9/22/12), vs. North Dakota (9/15/12); <u>Receiving Yards</u>: 117 vs. North Dakota (9/15/12); <u>Receiving TDs</u>: 1 vs. San Jose State (9/22/12), vs. North Dakota (9/15/12); <u>Longest Reception</u>: 35 vs. North Dakota (9/15/12).

#### 2012 GAME-BY-GAME

Орр.	No.	Yds.	Avg.	TD	Lg
at UW (9/1)*	2	8	4.0	0	4
Army (9/8)	2	34	17.0	0	29
UND (9/15)*	5	117	23.4	1	35
SJSU (9/22)*	5	46	9.2	1	17
at FS (9/29)	1	33	33.0	0	33
UH (10/6)	2	16	8.0	0	9
* - Game started					

\* = Game started



#49 Wes Feer

Junior | TR | 5-11 | 205 Chino Hills, Calif. (Riverside College)

2012: Handled all kickoffs in the opener at Washington, averaging 51.3 yards per kickoff on three attempts ... Was slated to be the kicker for field goals and PAT's, but was unused ... Did not play against Army or vs. North Dakota ... Kicked off twice against San Jose State, averaging 58.0 yards per attempt ... Did not make the trip to Fresno State and did not play at home vs. Hawai'i.

#### CAREER KICKING STATISTICS

 Year
 FGM-A
 Pct. 01-19
 20-29
 30-39
 40-49
 50+
 Lg.
 Blk.

 2012
 0-0
 0.000
 0-0
 0-0
 0-0
 0-0
 0
 0
 0

#### CAREER KICKOFF STATISTICS

Year	Att.	Yds.	Avg	g.	TB	OB
2012	5	270	54.	0	0	0
2012 GAME	E-BY-GAM	E				
	PA	Ts		F	Gs	
Орр.	Md.	Att.	Md.	Att.	Long	Blkd.

at UW (9/1)	0	0	0	0	N/A	0
Army (9/8)			DNP			
UND (9/15)			DNP			
SJSU (9/22)	0	0	0	0	N/A	0
at FS (9/29)			DNP			
UH (10/6)			DNP			

#### 2012 KICKOFFS GAME-BY-GAME

Opp.	No.	Yds.	Avg.	TB				
at UW (9/1)	3	154	51.3	0				
Army (9/8)		DNP						
UND (9/15)		DI	٧P					
SJSU (9/22)	2	116	58.0	0				
at FS (9/29)		DI	٧P					
UH (10/6)		DI	٧P					



#### #42 JAKE FELY Linebacker

Sophomore | 1L | 5-10 | 210 Oceanside, Calif. (Oceanside HS)

**2012:** SDSU's only returning starter at linebacker ... One of six Aztecs from nearby Oceanside High School ... Has started all 19 games since the 2011 season ... Leads the team with 3.0 sacks, and has added 26 tackles, 4.0 TFL, one fumble recovery and a PBU in six starts ... Is a preseason third-team all-Mountain West pick by *Phil Steele's* ... Started the opener at **Washington** as the middle linebacker and had seven tackles, including four solo and 1.0 for a loss ... Made five stops (all solo) vs. **Army** as a starter, including a 4-yard sack ... Against **North Dakota** had two tackles, a sack and his first career PBU ... Had three stops vs. **San Jose State** ... Made three tackles, including a sack, and added his first career fumble recovery at **Fresno State** ... Had six tackles (five solo), which tied for the most on the team against **Hawai'i**.

#### CAREER STATISTICS

Year	G/GS	<b>UA-AT-TT</b>	TFL-Yds.	Sks.	INT	PBU	FF-FR
2010	3/0	1-1-2	1.5-10	1.0-9	0-0	0	0-0
2011	13/13	28-27-55	5.5-10	1.5-10	0-0	0	3-0
2012	6/6	21-5-26	4.0-21	3.0-20	0-0	1	0-1
Total	22/19	50-33-83	11.0-41	5.5-39	0-0	1	3-1

**Career Highs:** <u>Tackles</u>: 8 at Army (9/10/11); <u>TFL</u>: 2.5 vs. Washington State (9/19/11); <u>Sacks</u>: 1.0, 4 times; <u>PBU</u>: 1 vs. North Dakota (9/17/12); <u>FF</u>: 1 at Michigan (9/24/11), at Army (9/10/11), vs. Cal Poly (9/3/11); <u>FR</u>: 1 at Fresno State (9/29/12).

**2012 Highs:** Tackles: 7 at Washington (9/1/12); <u>TFL</u>: 1.0 at Fresno State (9/29/12), vs. North Dakota (9/15/12), vs. Army (9/8/12), at Washington (9/1/12); <u>Sacks</u>: 1.0 vs. North Dakota (9/15/12), Army (9/8/12); <u>PBU</u>: 1 vs. North Dakota (9/15/12); <u>FR</u>: 1 at Fresno State (9/29/12).

#### 2012 GAME-BY-GAME

Opp.	UA-AT-TT	TFL-Yds.	Sks.	INT	PBU	FF-FR
at UW (9/1)	4-3-7	1.0-1	0-0	0-0	0	0-0
Army (9/8)*	5-0-5	1.0-4	1.0-4	0-0	0	0-0
UND (9/15)*	2-0-2	1.0-7	1.0-7	0-0	1	0-0
SJSU (9/22)	* 3-0-3	0-0	0-0	0-0	0	0-0
at FS (9/29)	* 2-1-3	1-9	1.0-9	0-0	0	0-1
UH (10/6)*	5-1-6	0-0	0-0	0-0	0	0-0
* = Game s	tarted					



**#47 CODY GALEA** Defensive Line Sophomore | 1L | 6-3 | 265 Elk Grove, Calif. (Franklin HS)

2012: Has played in all six games this year with one start, recording eight tackles, 2.0 TFL and 1.5 sacks ... Came of the bench in the opener at Washington to record two tackles, including a 6-yard sack ... Played against Army, but did not record a stat ... Chipped in with an assisted sack against North Dakota ...Had a solo stop vs. San Jose State ... Earned his first-ever start at Fresno State and had a tackle and 0.5 TFL ... Started again vs. Hawai'i and had a career-high three stops.

#### CAREER STATISTICS

 Year
 G/GS
 UA-AT-TT
 TFL-Yds.
 Sks.
 INT
 PBU
 FF-FR

 2011
 9/0
 2-4-6
 2.0-10
 1.0-5
 0-0
 0
 0-0

 2012
 6/2
 5-3-8
 2.0-12
 1.5-10
 0-0
 0
 0-0

 Total
 15/2
 7-7-14
 4.0-22
 2.5-15
 0-0
 0
 0-0

 Career Highs:
 Tackles:
 3 vs. Hawai'i
 (10/6/12); TFL:
 1.0

 at Washington
 (9/1/12), at UNLV (11/26/11), vs. Cal Poly
 (9/3/11);
 Sacks:
 1.0 at Washington
 (9/1/12), at UNLV

(11/26/11). **2012 Highs:** <u>Tackles</u>: 3 vs. Hawai'i (10/6/12); <u>TFL</u>: 1.0 at Washington (9/1/12); <u>Sacks</u>: 1.0 at Washington (9/1/12).

#### 2012 GAME-BY-GAME

		-				
Opp.	<b>UA-AT-TT</b>	TFL-Yds.	Sks.	INT	PBU	FF-FR
at UW (9/1)	1-1-2	1.0-6	1.0-6	0-0	0	0-0
Army (9/8)	0-0-0	0-0	0-0	0-0	0	0-0
UND (9/15)	0-1-1	0.5-4	0.5-4	0-0	0	0-0
SJSU (9/22)	) 1-0-1	0-0	0-0	0-0	0	0-0
at FS (9/29)	* 0-1-1	0.5-2	0-0	0-0	0	0-0
UH (10/6)*	3-0-3	0-0	0-0	0-0	0	0-0
* Como o	tartad					

= Game started



#### **#7 DWAYNE GARRETT** Running Back Freshman | RS | 6-0 | 205 Scottsdale, Ariz. (Chaparral HS)

2012: Carried five times in the 2011 opener before being sidelined by an injury ... Has played in all six games this year, mostly on special teams ... Has seven rushes for 30 yards ... Made his 2012 debut in the home opener vs. Army, carrying five times for 16 yards ... Logged time in the special teams vs. North Dakota, against San Jose State and again at Fresno State, but did not record a stat ... Rushed two times for 14 yards vs. Hawai'i with both attempts going for seven yards apiece.

#### CAREER RUSHING STATISTICS

Year	GP/GS	No.	Yds.	Avg.	TD	Lg
2011	1/0	5	17	3.4	0	7
2012	6/0	7	30	4.3	0	7
Total	7/0	12	47	3.9	0	7

Career Highs: <u>Carries</u>: 5 vs. Army (9/8/12), vs. Cal Poly (9/3/11); <u>Rushing Yards</u>: 17 vs. Cal Poly (9/3/11); <u>Long Rush</u>: 7 vs. Hawai'i (10/6/12), vs. Army (9/8/12), Cal Poly (9/3/11).

**2012 Highs:** Carries: 5 vs. Army (9/8/12); <u>Rushing Yards</u>: 16 vs. Army (9/8/12); <u>Long Rush</u>: 7 vs. Hawai'i (10/6/12), vs. Army (9/8/12).

#### 2012 GAME-BY-GAME

		Rushing			F			
Орр.	Att.	Yds.	TD	Avg.	No.	Yds.	TĎ	Avg.
at UW (9/1)		DNP						
Army (9/8)	5	16	0	3.2	0	0	0	0.0
UND (9/15)	0	0	0	0.0	0	0	0	0.0
SJSU (9/22)	0	0	0	0.0	0	0	0	0.0
at FS (9/29)	0	0	0	0.0	0	0	0	0.0
UH (10/6)	2	14	0	7.0	0	0	0	0.0



## **#66 RILEY GALLD** Offensive Line

Senior | 1L | 6-5 | 300

Santa Ynez, Calif. (Allan Hancock College) 2012: Has played in five games this season

with one start ... Played in the first three games at **Washing**ton, vs. Army and against North Dakota ... Did not play against San Jose State ... Logged time in the game at North Dakota ... Earned his first start of the season vs. Hawai'i and second of his career.

#### CAREER STATISTICS

Year	GP/GS
2011	2/1
2012	5/1
Total	7/2

#### 2012 GAME-BY-GAME

Орр.	GP/GS
at UW (9/1)	1/0
Army (9/8)	1/0
UND (9/15)	1/0
SJSU (9/22)	DNP
at FS (9/29)	1/0
UH (10/6)*	1/1
* - Game started	

= Game started



### #48 JOSH GAVERT Linebacker

Sophomore | 1L | 6-2 | 220 Lakewood, Calif. (Mayfair HS)

2012: Has played in all six games with 16 tackles, including 1.5 TFL, an interception and a fumble recovery ... Had two stops off the bench in the season opener at Washington ... Had a career-high four tackles against Army and his first career interception ... Recorded a tackle for loss against North Dakota ... Saw action vs. San Jose State, but did not record a stat ... Earned his first career start at Fresno State and had a career-high seven tackles, in-

cluding 0.5 TFL ... Made two tackles and recovered his first career fumble off the bench vs. Hawai'i.

#### **CAREER STATISTICS**

Year	G/GS	<b>UA-AT-TT</b>	TFL-Yds.	Sks.	INT	PBU	FF-FR
2011	13/0	5-3-8	2.0-14	2.0-14	0-0	0	0-0
2012	6/1	12-4-16	1.5-4	0-0	1-9	0	0-1
Total	19/1	17-7-24	3.5-18	2.0-14	1-9	0	0-1

Career Highs: Tackles: 7 at Fresno State (9/29/12); TFL: 1.0 vs. North Dakota (9/15/12), vs. Fresno State (12/3/11), at UNLV (11/26/11); Sacks: 1.0 vs. Fresno State (12/3/11), at UNLV (11/26/11); INT: 1 vs. Army (9/8/12); FR: 1 vs. Hawai'i (10/6/12).

2012 Highs: Tackles: 7 at Fresno State (9/29/12); TFL: 1.0 vs. North Dakota (9/15/12), INT: 1 vs. Army (9/8/12); FR: 1 vs. Hawai'i (10/6/12).

#### 2012 GAME-BY-GAME

Opp.	UA-AT-TT	TFL-Yds.	Sks.	INT	PBU	FF-FR	
at UW (9/1)	1-1-2	0-0	0-0	0-0	0	0-0	
Army (9/8)	3-1-4	0-0	0-0	1-9	0	0-0	
UND (9/15)	1-0-1	1.0-3	0-0	0-0	0	0-0	
SJSU (9/22)	0-0-0	0-0	0-0	0-0	0	0-0	
at FS (9/29)	* 6-1-7	0.5-1	0-0	0-0	0	0-0	
* = Game started							

#65 JAPHETH GORDON **Offensive Line** Junior | SQ | 6-3 | 295

Canyon Country, Calif. (Canyon HS)

2012: Started the first five games of the season at left guard, but missed the game against Hawai'i with a foot injury ... Earned his first career start at Washington in the opening game at left guard ... It was his first game action since the opening contest of the 2011 campaign ... Also started the next game against Army and the following contests vs. North Dakota, San Jose State and at Fresno State ... Missed the Hawai'i game with a foot injury.

#### CAREER STATISTICS

Year	GP/GS
2010	2/0
2011	1/0
2012	5/5
Total	8/5

#### 2012 GAME-BY-GAME

GP/GS
1/1
1/1
1/1
1/1
1/1
DNP

\* = Game started



#30 DARIUS GUILLORY Defensive Back Freshman | RS | 5-10 | 185 Temecula, Calif. (Chaparral HS)

2012: Has played in all six games this season, the first six of his career, mostly on special teams ... Recorded two tackles in his first-ever collegiate game in the team's opener at Washington ... Added another two stops vs. Army ... Played at home against North Dakota, but did not record a stat ... Made tackle against San Jose State ... Played, but did not record a stat at Fresno State ... Had one stop vs. Hawai'i.

#### CAREER STATISTICS

Year G/GS UA-AT-TT TFL-Yds. Sks. INT PBU FF-FR **2012** 6/0 4-2-6 0-0 0-0 0-0 0 0-0 Career/2012 Highs: Tackles: 2 vs. Army (9/8/12), at Washington (9/1/12).

#### 2012 GAME-BY-GAME

Opp.	<b>UA-AT-TT</b>	TFL-Yds.	Sks.	INT	PBU	FF-FR
at UW (9/1)	1-1-2	0-0	0-0	0-0	0	0-0
Army (9/8)	2-0-2	0-0	0-0	0-0	0	0-0
UND (9/15)	0-0-0	0-0	0-0	0-0	0	0-0
SJSU (9/22	) 1-0-1	0-0	0-0	0-0	0	0-0
at FS (9/29)	0-0-0	0-0	0-0	0-0	0	0-0
UH (10/6)	0-1-1	0-0	0-0	0-0	0	0-0

#### #37 VANESS HARRIS Linebacker Junior | 1L | 6-2 | 255 Los Angeles, Calif. (Dorsey HS)

2012: Has started all six games this season

and eight times in his career ... Has 14 tackles, 2.0 TFL, 1.0 sacks, a forced fumble and a PBU ... Started in the opener at Washington ... Set career highs with five tackles (all solo), sacks (1.0) and PBU's (1), while his 2.0 tackles for loss tied a career best ... Had four stops in a starting role vs. Army ... Started once again vs. North Dakota and had a tackle ... Earned the start vs. San Jose State, but did not record a stat ... Made four stops and forced his first career fumble at Fresno State ... Started vs. Hawai'i. but did not record a stat.

#### **CAREER STATISTICS**

Year	G/GS	<b>UA-AT-TT</b>	TFL-Yds.	Sks.	INT	PBU	FF-FR
2010	4/0	4-0-4	0-0	0-0	0-0	0	0-0
2011	13/2	14-10-24	4.5-25	0-0	0-0	0	0-2
2012	6/6	11-3-14	2.0-6	1.0-3	0-0	1	1-0
Total	22/7	29-13-42	6.5-31	1.0-3	0-0	1	1-2

Career Highs: Tackles: 5 at Washington (9/1/12); TFL: 2.0 at Washington (9/1/12), vs. Cal Poly (9/3/11); Sacks: 1.0 at Washington (9/1/12); PBU: 1 at Washington (9/1/12); FF: 1 at Fresno State (9/29/12); FR: 1 vs. TCU (10/8/11), at Army (9/10/11).

2012 Highs: Tackles: 5 at Washington (9/1/12); TFL: 2.0 at Washington (9/1/12); Sacks: 1.0 at Washington (9/1/12); PBU: 1 at Washington (9/1/12); FF: 1 at Fresno State (9/29/12).

### 2012 GAME-BY-GAME

Opp.	UA-AT-TT	TFL-Yds.	Sks.	INT	PBU	FF-FR
at UW (9/1)*	5-0-5	2.0-6	1.0-3	0-0	1	0-0
Army (9/8)*	3-1-4	0-0	0-0	0-0	0	0-0
UND (9/15)*	0-1-1	0-0	0-0	0-0	0	0-0
SJSU (9/22)	* 0-0-0	0-0	0-0	0-0	0	0-0
at FS (9/29)	* 3-1-4	0-0	0-0	0-0	0	1-0
UH (10/6)*	0-0-0	0-0	0-0	0-0	0	0-0
* - Game s	tartod					

= Game started

#### #86 JEMOND HAZELY Wide Receiver Freshman | RS | 6-1 | 185



Corona, Calif. (Santiago HS)

2012: Has played in three games this season, mostly on special teams ... Doesn't have a reception, but does have one carry for five yards ... Did not play in the opener at Washington ... Logged time against Army ... Missed the next two games vs. North Dakota and San Jose State ... Logged snaps on special teams at Fresno State ... Had a 5-yard rush vs. Hawai'i.

#### CAREER RECEIVING STATISTICS

Year	GP/GS	No.	Yds.	Avg.	TD	Lg
2012	3/0	0	0	N/A	0	Ō

#### CAREER RUSHING STATISTICS

Year	No.	Yds.	Avg.	TD	Lg	
2012	1	5	5.0	0	5	
Career/2012 Highs:	Carrie	<u>es</u> : 1 vs.	Hawai'	i (10/	5/12);	
Rushing Yards: 5 vs. Hawai'i (10/6/12); Long Rush: 5 vs.						
Hawai'i (10/6/12).						

# 2012 GAME-BY-GAME

		Rushing				Receiving			
Opp.	Att.	Yds.	TD	Avg.	No.	Yds.	TD	Avg.	
at UW (9/1)				DNP					
Army (9/8)	0	0	0	0.0	0	0	0	0.0	
UND (9/15)				DNP					
SJSU (9/22)				DNP					
at FS (9/29)	0	0	0	0.0	0	0	0	0.0	
UH (10/6)	1	5	0	5.0	0	0	0	0.0	



#### #35 KING HOLDER **Defensive Back** Sophomore | 1L | 5-10 | 165 Oceanside, Calif. (Oceanside HS)

2012: One of six Aztecs from nearby Oceanside High School ... Has played in all six games with one start ... Has 19 tackles, 1.5 TFL and three pass breakups ... Came off the bench in the opener at **Washington** and had three tackles (all solo) and a pass breakup ... Had a tackle and 0.5 TFL against Army ... Had two tackles and a PBU against North Dakota ... Came off the bench once again vs. San Jose State, but did not have a stat ... Had a breakout game at Fresno State with a career-high and game-high tying nine tackles (all solo) ... Earned his first career start vs. Hawai'i and had four tackles (all solo), a career-high 1.0 TFL and a PBU.

### CAREER STATISTICS

Year	G/GS	<b>UA-AT-TT</b>	TFL-Yds.	Sks.	INT	PBU	FF-FR
2011	13/0	10-1-11	0.0-0	0.0-0	0-0	2	0-0
2012	6/1	18-1-19	1.5-2	0.0-0	0-0	3	0-0
Total	19/1	28-2-30	1.5-2	0.0-0	0-0	5	0-0
Career Highs: Tackles: 9 at Fresno State (9/29/12); TFL:							
		-1: /10/0/110					

1.0 vs. Hawai'i (10/6/12); PBU: 1, 5 times.

2012 Highs: Tackles: 9 at Fresno State (9/29/12); TFL: 1.0 vs. Hawai'i (10/6/12); PBU: 1 vs. Hawai'i (10/6/12), vs. North Dakota (9/15/12), at Washington (9/1/12)

## 2012 GAME-BY-GAME

Opp.	UA-AT-TT	TFL-Yds.	Sks.	INT	PBU	FF-FR
at UW (9/1)	3-0-3	0-0	0-0	0-0	1	0-0
Army (9/8)	0-1-1	0.5-1	0-0	0-0	0	0-0
UND (9/15)	2-0-2	0-0	0-0	0-0	1	0-0
SJSU (9/22	) 0-0-0	0-0	0-0	0-0	0	0-0
at FS (9/29)	9-0-9	0-0	0-0	0-0	0	0-0
UH (10/6)*	4-0-4	1.0-1	0-0	0-0	1	0-0
* = Game s	tarted					

#### #71 ALEC JOHNSON Offensive Line Senior | 3L | 6-4 | 300

Denver, Colo. (J.K. Mullen HS)

2012: Named to the Rimington Trophy Fall Watch List, given annually to the best center ... A preseason second-team all-Mountain West selection by both Phil Steele's and Lindy's Sports ... Played the guard position his first two seasons before changing over to center prior to the 2011 campaign ... Has started 32 consecutive games, 19 straight at center and 35 overall ... Missed the spring season with an injury, but still started the 2012 opener at center at Washington ... Earned another start vs. Army ... Broke his snapping hand (right) in the North Dakota game for the second straight season, but will snap with his left hand until it's healed ... Started again vs. San Jose State, at Fresno State and vs. Hawai'i.

#### CAREER STATISTICS

Year	GP/GS
2009	5/3
2010	13/13
2011	13/13
2012	6/6
Total	37/35

#### 2012 GAME-BY-GAME

Opp.	GP/GS
at UW (9/1)*	1/1
Army (9/8)*	1/1
UND (9/15)*	1/1
SJSU (9/22)*	1/1
at FS (9/29)*	1/1
UH (10/6)*	1/1
* = Game started	



**#5 RYAN KATZ** Quarterback Senior | TR | 6-1 | 210 Santa Monica, Calif. (Oregon State)

2012: Transferred to San Diego State after earning his degree last spring from Oregon State ... Has thrown for 1,147 yards with 11 touchdowns against just four interceptions ... Owns a 149.38 passing efficiency, which ranks 30th in the country ... His 11 touchdown passes have gone to seven different receivers ... Has thrown for multiple touchdown passes in four consecutive games and 11 times in his career ... Is third on the team with 268 rushing vards. the fourth-most ever by an Aztec guarterback ... Also has three rushing scores ... Named to the Senior Bowl Watch List ... Earned preseason fourth-team all-Mountain West honors by Phil Steele's ... Lindy's Sports picked him has the preseason newcomer of the year and the No. 2 in MW Top-10 NFL Talent ... Started the season opener at Washington and finished 10-for-19 for 128 yards and a touchdown ... Also ran for a career-high 77 yards ... Passed for 215 yards and a touchdown against Army, going 14-for-21 ... Had a careerbest game against North Dakota, going 11-for-18 for 241 yards and a career-high three touchdowns ... The 241 yards were his most since a 393-yard game at Arizona on Oct. 9, 2010, while playing for Oregon State ... Posted a 228.58 efficiency rating, the seventh-best mark in a game in program history ... Was 17-for-27 with 213 yards and two touchdowns against San Jose State ... Threw a pass to a season-high eight different receivers ... Finished 13-of-23 for 160 vards and two touchdowns at Fresno State ... Did have his streak of consecutive passes without an interception snapped at 91 ... Also ran for a career-high 89 yards on 13 carries, including a career-long 67-yard rush ... Was named the Mountain West Co-Offensive Player of the Week on Oct. 8 after accounting for five touchdowns and 247 total yards of offense two days earlier vs. Hawai'i ... Carried 10 times for 57 yards and a career-high three touchdowns, including scoring runs of 27, 34 and nine yards ... Became the first SDSU quarterback with three rushing touchdowns since Kevin O'Connell had three at Colorado State on Oct. 6, 2007 ... Also added 190 yards through the air with a pair of touchdown passes.

#### **CAREER PASSING STATISTICS**

Year	GP/GS	Att.	Com.	INT	Yds.	TDs	Pct.	Eff.
2009	4/0	27	14	0	232	1	51.9	136.25
2010	12/12	355	213	11	2,401	18	60.0	127.35
2011	2/2	25	13	1	104	0	52.0	78.94
2012	6/6	137	80	4	1,147	11	58.4	149.38
Total	24/20	544	320	16	3,884	30	58.8	131.11

#### CAREER RUSHING STATISTICS

Year	No.	Yds.	Avg.	TD	Lg
2009	9	2	0.2	0	9
2010	78	14	0.2	2	17
2011	8	34	4.2	0	17
2012	60	268	4.5	3	67
Total	155	318	2.1	5	67

Career Highs: <u>Attempts</u>: 42 at Arizona (10/9/10); <u>Completions</u>: 30 at Arizona (10/9/10); <u>Passing Yards</u>: 393 at Arizona (10/9/10); <u>Long Pass</u>: 57 vs. Army (9/8/12); <u>TDs Passing</u>: 3 vs. North Dakota (9/15/12); <u>Completion Pct. (min. 12 att.)</u>: 74.07 (20-for-27) vs. California (10/30/10); <u>Efficiency Rating</u>: 228.58 vs. North Dakota (9/15/12); <u>Carries</u>: 16 at Washington (9/1/12); <u>Rushing Yards</u>: 89 at Fresno State

(9/29/12); Long Rush: 67 at Fresno State (9/29/12); Rushing TDs: 3 vs. Hawai'i (10/6/12).

2012 Highs: Attempts: 29 vs. Hawai'i (10/6/12); Completions: 17 vs. San Jose State (9/22/12); Passing Yards: 241 vs. North Dakota (9/15/12); Long Pass: 57 vs. Army (9/8/12); TDs Passing: 3 vs. North Dakota (9/15/12); Completion Pct. (min. 12 att.): 66.7 (14-for-21) vs. Army (9/8/12); Efficiency Rating: 228.58 vs. North Dakota (9/15/12); Carries: 16 at Washington (9/1/12); Rushing Yards: 89 at Fresno State (9/29/12); Long Rush: 67 at Fresno State (9/29/12); Rushing TDs: 3 vs. Hawai'i (10/6/12).

#### 2012 PASSING GAME-BY-GAME

Opp.	Att.	Com.	INT	Yds.	TDs	Pct.	Eff.
at UW (9/1)*	19	10	1	128	1	52.6	121.33
Army (9/8)*	21	14	0	215	1	66.7	168.38
UND (9/15)*	18	11	0	241	3	61.1	228.58
SJSU (9/22)*	27	17	0	213	2	63.0	153.67
at FS (9/29)*	23	13	3	160	2	56.5	117.57
UH (10/6)*	29	15	0	190	2	51.7	129.52
* = Game started							

#### 2012 RUSHING GAME-BY-GAME

Орр.	No.	Yds.	TD	Avg.	Tot. Off.
at UW (9/1)	16	77	0	4.8	205
Army (9/8)	4	9	0	2.2	224
UND (9/15)	8	60	0	7.5	301
SJSU (9/22)	9	-24	0	-2.7	189
at FS (9/29)	13	89	0	6.8	249
UH (10/6)	10	57	3	5.7	247

#### **#34 WALTER KAZEE** Running Back Senior | 3L | 5-9 | 190 San Bernardino, Calif. (Cajon HS)

2012: One of the team's three captains ... Is on the Doak Walker Award Watch List (Top Running Back) ... Is 17th on the school's all-time rushing list with 1,416 yards

... Ranks second on the team with a career-high 386 rushing yards and five touchdowns ... Also has four receptions for 14 yards ... Has nine rushing scores over his last eight games ... Ran for a game-high 86 yards at **Washington** in the

team's opener ... Had an 18-yard carry on his first rushing attempt after missing the final four games of the 2011 season with a knee injury ... Carried seven times for 51 yards and two touchdowns against **Army** in a reserve role ... Rushed for 105 yards and two touchdowns against **North Dakota** ... It was the third 100-yard rushing came of his career and first since 2009 (his freshman season) ... Carried 17 times for 90 yards and a touchdown against **San Jose State** ... Had 30 yards on 13 carries at **Fresno State** and also had a 5-yard reception ... Ran four times for 24 yards and caught two pass for 10 yards vs. **Hawai'i.** 

#### CAREER RUSHING STATISTICS

Year	GP/GS	No.	Yds.	Avg.	TD	Lg
2009	11/4	86	371	4.3	2	61
2010	10/2	67	320	4.8	3	46
2011	9/0	74	339	4.8	4	41
2012	6/1	68	386	5.7	5	30
Total	36/7	295	1,416	4.8	14	61

#### **CAREER RECEIVING STATISTICS**

UNILLI	THEOLIN		101100			
Year		No.	Yds.	Avg.	TD	Lg
2009		9	64	7.1	0	27
2010		2	38	19.0	0	28
2011		8	89	11.1	0	20
2012		4	14	3.5	0	5
Total		23	205	8.9	0	28
		<u> </u>				<b>.</b>

Career Highs: <u>Carries</u>: 22 vs. New Mexico State (10/3/09); <u>Rushing Yards</u>: 112 at UNLV (11/28/09); <u>Long</u> <u>Rush</u>: 61 at UNLV (11/28/09); <u>Rushing TD</u>: 3 vs. New Mexico (11/5/11); <u>Receptions</u>: 2, four times; <u>Receiving Yards</u>: 33 vs. BYU (10/17/09); <u>Long Reception</u>: 28 at Missouri (9/18/10); <u>KO Returns</u>: 4 at UCLA (9/5/09); <u>KO Return Yards</u>: 76 at UCLA (9/5/09); <u>Long KO Return</u>: 25 at UCLA (9/5/09). **2012 Highs:** <u>Carries</u>: 18 vs. North Dakota (9/15/12); <u>Rushing Yards</u>: 105 vs. North Dakota (9/15/12); <u>Long Rush</u>: 30 at San Jose State (9/22/12); <u>Rushing TD</u>: 2 vs. North Dakota (9/15/12), vs. Army (9/8/12); <u>Receptions</u>: 2 vs, Hawai'i (10/6/12); <u>Receiving Yards</u>: 10 vs. Hawai'i (10/6/12); <u>Long Reception</u>: 5 vs. Hawai'i (10/6/12), at Fresno State (9/29/12).

#### 2012 GAME-BY-GAME

		Rushing			F			
Opp.	Att.	Yds.	TD	Avg.	No.	Yds.	TD	Avg.
at UW (9/1)*	9	86	0	9.6	1	-1	0	-1.0
Army (9/8)	7	51	2	7.3	0	0	0	0.0
UND (9/15)	18	105	2	5.8	0	0	0	0.0
SJSU (9/22)	17	90	1	5.3	0	0	0	0.0
at FS (9/29)	13	30	0	2.3	1	5	0	5.0
UH (10/26)	4	24	0	6.0	2	10	0	5.0
* = Game sta	rted							

= Game staned



#### **#92 DAN KOTTMAN** Defensive Line Freshman | HS | 6-1 | 245 Denton, Texas (Guyer HS)

2012: Only true freshman to play this season on defense or offense ... Has played in each of the past five games off the bench ... Has three tackles on the season, all solo stops ... Was on the travel roster, but did not play in the opener at Washington ... Had his first-ever collegiate tackle vs. Army ... Logged snaps against North Dakota, but did not make a tackle ... Had another solo stop vs. San Jose State ... Played at Fresno State without recording a stat ... Made a solo tackle off the bench vs. Hawai'i.

#### CAREER STATISTICS

 Year G/GS UA-AT-TT TFL-Yds.
 Sks.
 INT PBU FF-FR

 2012
 5/0
 3-0-3
 0-0
 0-0
 0
 0-0

 Career/2012 Highs:
 Tackles:
 1 vs.
 Hawai'i (10/6/12), vs.
 San Jose State (9/22/12), vs. Army (9/8/12).

#### 2012 GAME-BY-GAME

Орр.	UA-AT-TT	TFL-Yds.	Sks.	INT	PBU	FF-FR					
at UW (9/1)			DNP								
Army (9/8)	1-0-1	0-0	0-0	0-0	0	0-0					
UND (9/15)	0-0-0	0-0	0-0	0-0	0	0-0					
SJSU (9/22	) 1-0-1	0-0	0-0	0-0	0	0-0					
at FS (9/29)	0-0-0	0-0	0-0	0-0	0	0-0					
UH (10/6)	1-0-1	0-0	0-0	0-0	0	0-0					



#### **#16 DAVID LAMAR** Defensive Back Sophomore | SQ | 6-2 | 180 San Diego, Calif. (Madison HS)

2012: Spent two seasons at wide receiver before moving to defensive back during the 2012 spring drills ... Has played in all six games this season, mainly in special teams ... Has six tackles (all solo) ... Played in his first-ever game in the opener at Washington ... Followed with his first career tackle vs. Army ... Had another tackle against North Dakota ... Played against San Jose State, but did not record a stat ... Made on tackle at Fresno State ... Had a careerhigh three tackles vs. Hawai'i, his first as a backup on the depth chart.

#### CAREER STATISTICS

 Year G/GS UA-AT-TT TFL-Yds.
 Sks. INT PBU FF-FR

 2012
 6/0
 6-0-6
 0-0
 0-0
 0
 0-0

 Career/2012 Highs:
 Tackles:
 3 vs. Hawai'i (10/6/12).

#### 2012 GAME-BY-GAME

Opp.	<b>UA-AT-TT TFL</b>	Yds.	Sks.	INT	PBU	FF-FR
at UW (9/1)	0-0-0	0-0	0-0	0-0	0	0-0
Army (9/8)	1-0-1	0-0	0-0	0-0	0	0-0
UND (9/15)	1-0-1	0-0	0-0	0-0	0	0-0
SJSU (9/22)	) 0-0-0	0-0	0-0	0-0	0	0-0
at FS (9/29)	1-0-1	0-0	0-0	0-0	0	0-0
UH (10/6)	3-0-3	0-0	0-0	0-0	0	0-0



#### **#50 DEREK LARGENT** Linebacker Sophomore | TR | 6-4 | 235 Manhattan Beach, Calif. (El Camino College)

**2012:** Transfer from El Camino College ... Has played in all six games off the bench this season, recording 22 tackles (15 solo), 5.0 TFL, 2.5 sacks, two fumble recoveries and a PBU ... His 0.33 fumble recoveries per game ranks him in a tie for 25th in the country ... Made an immediate impact in his first Division I game at **Washington**, recording five tackles, including an 11-yard sack ... Had an the recided uting against **Armu** with five tackles (for each

other solid outing against **Army** with five tackles (four solo), 1.0 TFL and his first career fumble recovery ... Made four stops vs. **North Dakota** along with a game-high 2.0 TFL and 0.5 sacks ... Had two tackles vs. **San Jose State** ... Made three stops at **Fresno State** ... Came up with three tackles (all solo), a 14-yard sack, a fumble recovery and his first career pass breakup vs. **Hawai'i**.

#### CAREER STATISTICS

 Year
 G/GS
 UA-AT-TT
 TFL-Yds.
 Sks.
 INT
 PBU
 FF-FR

 2012
 6/0
 15-7-22
 5.0-33
 2.5-28
 0-0
 1
 0-2

 Career/2012
 Highs:
 Tackles:
 5
 vs.
 Army (9/8/12); at

 Washington (9/1/12);
 TFL:
 2.0 vs.
 North Dakota (9/15/12);
 Sacks:
 1.0 vs.
 Hawai'i (10/6/12), at
 Washington (9/1/12);
 PBU:
 1 vs.
 Hawai'i (10/6/12), ts.
 Army (9/8/12), vs.

 Army (9/8/12).
 1
 vs.
 Hawai'i (10/6/12); FR:
 1 vs.
 Hawai'i (10/6/12), vs.

#### 2012 GAME-BY-GAME

Opp.	<b>UA-AT-TT</b>	TFL-Yds.	Sks.	INT	PBU	FF-FR
at UW (9/1)	2-3-5	1.0-11	1.0-11	0-0	0	0-0
Army (9/8)	4-1-5	1.0-1	0-0	0-0	0	0-1
UND (9/15)	2-2-4	2.0-7	0.5-3	0-0	0	0-0
SJSU (9/22)	) 2-0-2	0-0	0-0	0-0	0	0-0
at FS (9/29)	2-1-3	0-0	0-0	0-0	0	0-0
UH (10/6)	3-0-3	1.0-14	1.0-14	0-0	1	0-1



#### **#6 GABE LEMON** Defensive Back Junior | 2L | 5-10 | 195 Mission Viejo, Calif. (Lutheran HS)

2012: Has played in all six games this season with one start, while registering 16 tackles, 1.0 TFL and a pass breakup ... Has 10 starts for his career, including nine in 2011 ... Came off the bench in the opener at **Washington** and had two tackles ... Had another three tackles, including his first career TFL, against **Army** ... Made four stops and had a pass breakup vs. **North Dakota** ... Had two tackles against **San Jose State** ... Recorded four stops at **Fresno State** ... Made his first start of the season vs. **Hawai'i** and had one tackle.

#### CAREER STATISTICS

Year	G/GS	<b>UA-AT-TT</b>	TFL-Yds.	Sks.	INT	PBU	FF-FR
2010	10/0	8-2-10	0-0	0-0	1-0	1	0-0
2011	13/9	22-11-33	0-0	0-0	1-0	5	0-0
2012	6/1	11-5-16	1.0-1	0-0	0-0	1	0-0
Total	29/10	41-18-59	1.0-1	0-0	2-0	7	0-0

Career Highs: <u>Tackles</u>: 5 at Colorado State (11/12/11); <u>TFL</u>: 1.0 vs. Army (9/8/12); <u>INT</u>: 1 vs. New Mexico (11/5/11), at TCU (11/13/10); <u>PBU</u>: 1, 7 times.

**2012 Highs:** <u>Tackles</u>: 4 at Fresno State (9/29/12), vs. North Dakota (9/15/12); <u>TFL</u>: 1.0 vs. Army (9/8/12); <u>PBU</u>: 1 vs. North Dakota (9/15/12).

### 2012 GAME-BY-GAME

2012 00/0012						
Opp.	UA-AT-TT	TFL-Yds.	Sks.	INT	PBU	FF-FR
at UW (9/1)	1-1-2	0-0	0-0	0-0	0	0-0
Army (9/8)	3-0-3	1.0-1	0-0	0-0	0	0-0
UND (9/15)	3-1-4	0-0	0-0	0-0	1	0-0
SJSU (9/22)	) 2-0-2	0-0	0-0	0-0	0	0-0
at FS (9/29)	2-2-4	0-0	0-0	0-0	0	0-0
UH (10/6)*	0-1-1	0-0	0-0	0-0	0	0-0
* = Game si	tarted					

#### #24 COLIN LOCKETT Wide Receiver Junior | 2L | 6-0 | 180 Diamond Bar, Calif. (Diamond Bar HS)

**2012:** Successfully made the switch from cornerback to wide receiver in 2011, ending last year as the team's leading receiver ... Also is the team's primary kick returner ... Has played in five of the team's six games this season, making 11 catches for 172 yards and two touchdowns

... Also has a 15-yard carry and is averaging 24.1 yards per kickoff return, including a 96-yard touchdown ... Is on the Biletnikoff Award Watch List (Most Outstanding Wide Receiver) ... Also on the CFPA All-Purpose Trophy Watch List and the CPFA Kickoff Returner Trophy Watch List ... Is a preseason first-team all-MW pick by the MW media, Lindy's Sports (all-purpose) and Phil Steele's ... Is also a secondteam selection by Athlon Sports and a third-team pick by Phil Steele's ... Lindy's Sports deemed him the "Most Dangerous Deep Threat" in the MW ... Started the opener at Washington and had team highs of four catches and 48 yards ... Returned his second career kickoff for a touchdown in the home opener vs. Army ... The 96-yard return is tied for the seventh longest in program history ... Also added a 25-yard return ... Was named the CFPA National Kickoff Returner of the Week for his efforts ... Caught two passes for 11 yards as a starter ... Came off the bench against North Dakota and caught a 37-yard touchdown pass ... Also returned four kicks for 119 yards (29.8 avg.) ... Had three catches for 73 yards, including a 40-vard touchdown, against San Jose State ... Also had a 15-yard rush and 96 kickoff return yards ... Caught a 3-yard pass and returned a career-high seven kickoff returns at Fresno State ... Missed the game against Hawai'i with an ankle iniurv.

### CAREER RECEIVING STATISTICS (2010 def. stats not listed)

Year	GP/GS	No.	Yds.	Avg.	TD	Lg
2011	13/11	58	970	16.7	8	68
2012	5/3	11	172	15.6	2	40
Total	18/14	69	1,142	16.6	10	68

#### CAREER RUSHING STATISTICS

Year	No.	Yds.	Avg.	TD	Lg
2011	7	96	13.7	0	43
2012	1	15	15.0	0	15
Total	8	111	13.9	0	43

#### CAREER KICK RETURNING STATISTICS

Year	No.	Yds.	Avg.	TD	Lg
2011	31	678	21.9	1	94
2012	19	457	24.1	1	96
Total	50	1,135	22.7	2	96

Career Highs: <u>Receptions</u>: 8 vs. Boise State (11/19/11); <u>Receiving Yards</u>: 149 vs. Boise State (11/19/11); <u>Receiving</u> <u>TDs</u>: 3 vs. Louisiana-Lafayette (12/17/11); <u>Long Reception</u>: 68 at Army (9/10/11); <u>Carries</u>: 2 Fresno State (12/3/11), vs. Boise State (11/19/11), at Michigan (9/24/11); <u>Rushing</u> <u>Yards</u>: 43 vs. Wyoming (10/29/11); <u>Long Rush</u>: 43 vs. Wyoming (10/29/11); <u>KO Returns</u>: 7 at Fresno State (9/29/12); <u>Long KO Return</u>: 66 vs. Army (9/8/12); <u>KO Return</u> <u>Yards</u>: 143 vs. Cal Poly (9/3/11); <u>KO Return TD</u>: 1 vs. Army (9/8/12), vs. Cal Poly (9/3/11).

2012 Highs: <u>Receptions</u>: 4 at Washington (9/1/12); <u>Receiving Yards</u>: 73 vs. San Jose State (9/22/12); <u>Receiving TDs</u>: 1 vs. San Jose State (9/22/12), vs. North Dakota (9/15/12); <u>Long Reception</u>: 40 vs. San Jose State (9/22/12);

<u>KO Returns</u>: 7 at Fresno State (9/29/12); <u>Long KO Return</u>: 96 vs. Army (9/8/12); <u>KO Return Yards</u>: 121 vs. Army (9/8/12); <u>KO Return TD</u>: 1 vs. Army (9/8/12).

### 2012 GAME-BY-GAME

		Rushing			Receiving			
Year	Att.	Yds.	TD	Avg.	No.	Yds.	ΤĎ	Avg.
at UW (9/1)*	0	0	0	0.0	4	48	0	12.0
Army (9/8)*	0	0	0	0.0	2	11	0	5.5
UND (9/15)	0	0	0	0.0	1	37	1	37.0
SJSU (9/22)*	1	15	0	15.0	3	73	1	24.3
at FS (9/29)	0	0	0	0.0	1	3	0	3.0
UH (10/6)				DNP				
* = Game star	ted							

Ø

#### #43 CHANCE MARDEN Kicker Senior | HS | 6-1 | 175

Fremont, Calif. (Washington HS) 2012: Made the move to football after spending four seasons (three and a redshirt year) with the SDSU men's soccer team ... Ranks second on the team with 37 points ... Is 28-for-29 on PATs and 3-for-6 on field goal attempts, including three straight makes ... Did not travel in the opener to Washington ... Was named the kicker the following week against Army ... Converted all six of his PATs, but missed on two field goals (37 yards and 40 yards) ... Was perfect on all seven PATs vs. North Dakota ... Also missed a 40-yard field goal ... Made his first two career field goals against San Jose State, hitting a 25-yarder and later a 41varder ... The 41-yard field goal was the longest by an Aztec since Abel Perez hit a 42-yarder vs. Army on Sept. 10 of last year ... He was also 4-for-4 on the the PATs ... Hit 4 of his 5 PATs at Fresno State ... Tied his career high with 10 points

#### CAREER KICKING STATISTICS

35-yard field goal.

Year	FGM-A	Pct.	01-19	20-29	30-39	40-49	50+	Lg.	Blk.
2012	3-6	.500	0-0	1-1	1-2	1-3	0-0	41	0
CAR	EER KIC	KOF	FSTA	TISTIC	cs				

against Hawai'i, making all seven of his PATs and nailing a

Year		Yds.		ТВ	OB
2012	5	252	50.4	0	0

#### 2012 GAME-BY-GAME

	PA	Ts	FGs			
Opp.	Md.	Att.	Md.	Att.	Long	Blkd.
at UW (9/1)			DNP			
Army (9/8)	6	6	0	2	N/A	0
UND (9/15)	7	7	0	1	N/A	0
SJSU (9/22)	4	4	2	2	41	0
at FS (9/29)	4	5	0	0	N/A	0
UH (10/6)	7	7	1	1	35	0

#### 2012 KICKOFFS GAME-BY-GAME

Opp.	No.	Yds.	Avg.	TB				
at UW (9/1)		DNP						
Army (9/8)	0	0	N/A	0				
UND (9/15)	0	0	N/A	0				
SJSU (9/22)	5	252	50.4	0				
at FS (9/29)	0	0	N/A	0				
UH (10/6)	0	0	N/A	0				



#### #2 LEON MCFADDEN Defensive Back Senior | 3L | 5-10 | 190

Inglewood, Calif. (St. John Bosco HS) 2012: A candidate for both All-America and

all-conference honors ... One of the team's three captains ... Named the Mountain West Preseason Defensive Player of the Year by the MW media ... Leads the Aztecs in interceptions (3) and PBUs (6), and is one of six with a forced fumble ... Also has 30 tackles, which ranks second on the team ...

Is tied for 20th in the country with 0.50 interceptions per

game and is tied for 21st in passes defended per game (1.50) ... Is one of just three players in the nation with two interceptions returned for a touchdown and one of two Aztecs to have two scores in a season (also Tory Nixon in 1986) ...

... His two career interceptions for a touchdown trail only Ricky Parker's three from 1993-96 ... Ranks fifth in school history with 33 career PBUs and sixth with 186 career interception yards ... Has played every game since arriving on campus in 2009 ... Is on the Bronko Nagurski Award Watch List (Best Defensive Player) and the Jim Thorpe Award Watch List (Best Defensive Back) ... Also on the Senior Bowl Watch List and the CFPA Defensive Back Trophy Watch List ... Named a preseason all-Mountain West first-team selection by the MW media, Athlon Sports, Lindy's Sports, Phil Steele's and USA Today ... Rated as the "Best Cover Corner" by Lindy's Sports and No. 6 on "top draft-eligible college cornerback" by NFL.com ... Started the opener at Washington, making a career-high eight tackles ... Started again in the home opener vs. Army and made four stops ... Had a big all-around game vs. North Dakota, returning an interception 28 yards for a touchdown on UND's first offensive play of the game ... It was his first career touchdown ... Also had six tackles (all solo) and two PBUs ... Had an interception, tied a career high with three PBUs and a tackle against San Jose State ... Returned an interception 96 yards for a touchdown at Fresno State ... It was tied for the sixth longest in program history and the longest since 1986 ... It was his third interception in three games and eighth of his career ... Also had five tackles and a PBU ... Made six stops vs. Hawai'i, including a TFL and his first career forced fumble.

#### **CAREER DEFENSIVE STATISTICS**

Year G/GS	<b>UA-AT-TT</b>	TFL-Yds.	Sks.	INT	PBU F	F-FR
2009 12/6	17-9-26	1.0-5	1.0-5	1-39	0	0-0
2010 13/13	38-17-55	7.0-40	1.0-11	2-0	12	0-0
2011 13/13	35-11-46	3.0-11	1.0-1	2-23	15	0-0
<b>2012</b> 6/6	22-8-30	1.0-3	0-0	3-124	6	1-0
Total 44/38	112-45-157	12.0-59	3.0-17	8-186	33	1-0

#### CAREER PUNT RETURNING STATISTICS

Year	No.	Yds.	Avg.	TD	Lg
2010	5	46	9.2	0	23
2011	12	70	5.8	0	26
2012	0	0	0.0	0	0
Total	17	116	6.8	0	26
<b>A</b> 111 1	<b>T</b> 11 0			440	

Career Highs: Tackles: 8 at Washington (9/1/12); TFL: 3.0 vs. Utah State (9/25/10); Sacks: 1.0 at UNLV (11/26/11), at Wyoming (10/30/10); vs. Wyoming (11/14/09); INT: 1, eight times; PBU: 3 vs. San Jose State (9/22/12), vs. Air Force (10/26/10); FF: 1 vs. Hawai'i (10/6/12); Defensive TDs: 1 at Fresno State (9/29/12), vs. North Dakota (9/15/12); Blocked Kicks: 1 vs. Southern Utah (9/12/09), at UCLA (9/5/09); Long Punt Return: 26 vs. Washington State (9/17/11); Carries: 2 at Michigan (9/24/11); Rushing Yards: 5 at Michigan (9/24/11); Long Rush: 10 at Michigan (9/24/11)

2012 Highs: Tackles: 8 at Washington (9/1/12); INT: 1 at Fresno State (9/29/12), vs. San Jose State (9/22/12), vs. North Dakota (9/15/12); PBU: 3 vs. San Jose State (9/22/12); FF: 1 vs. Hawai'i (10/6/12); Defensive TDs: 1 at Fresno State (9/29/12), vs. North Dakota (9/15/12).

#### 2012 GAME-BY-GAME

Орр.	UA-AT-TT	TFL-Yds.	Sks.	INT	PBU	FF-FR
at UW (9/1)	* 5-3-8	0-0	0-0	0-0	0	0-0
Army (9/8)*	3-1-4	0-0	0-0	0-0	0	0-0
UND (9/15)	* 6-0-6	0-0	0-0	1-28	2	0-0
SJSU (9/22	)* 1-0-1	0-0	0-0	1-0	3	0-0
at FS (9/29)	* 3-2-5	0-0	0-0	1-96	1	0-0
UH (10/6)*	4-2-6	1.0-3	0-0	0-0	0	1-0
* - Camo c	tartad					

= Game starteo



#### #17 SEAMUS MCMORROW **Kicker/Punter** Freshman | HS | 5-11 | 190 San Diego, Calif. (St. Augustine HS) 2012: Local product who is expected to see

extensive action in the kicking game in his first season ... Has punted 17 times this year for 690 yards (40.6 avg.) ... Is averaging 62.1 yards per kickoff as 11 of his 29 kickoffs have been touchbacks ... Did not play in the opener at Washington ... Took all the kickoffs and punts in the home opener vs. Army ... Averaged 62.6 yards per kickoff on seven attempts and had three touchbacks ... Punted four times for a 36.5 average ... Averaged 62.5 yards per kickoff on eight attempts against North Dakota with six going for touchbacks ... Also punted twice for 96 yards (48.0 avg.), including a 51-yard boot and one inside the 20 ... Did not suit up against San Jose State ... Returned to action at Fresno State, punting five times for 220 yards (44.0 avg.), including a 50- and 51varder ... Also kicked off seven times with two touchbacks ... Punted a career-high six times for 228 yards (38.0 avg.) vs. Hawai'i and averaged 61.2 yards per kickoff.

#### CAREER KICKING STATISTICS

Year FGM-A Pct. 01-19 20-29 30-39 40-49 50+ Lq. Blk. 2012 0-0.000 0-0 0-0 0-0 0-0 0-0 N/A

#### CAREER KICKOFF STATISTICS

Year	Att.	Yds.	Avg.	TB	OB
2012	29	1,924	62.1	11	0

#### **CAREER PUNTING STATISTICS**

G No. Yds. Avg. Lg. TB FC I20 Blk. Year 2012 17 690 40.6 51 2 5 4 4 0 Career/2012 Highs: Touchbacks (KO): 6 vs. North Dakota (9/15/12); Punts: 6 vs. Hawai'i (10/6/12); Yards: 228 vs. Hawai'i (10/6/12); Avg. (More than 1 att.): 48.0 (2-for-98) vs. North Dakota (9/15/12); Long: 51 at Fresno State (9/29/12), vs. North Dakota (9/15/12).

#### 2012 KICKOFFS GAME-BY-GAME

Opp.	No.	Yds.	Avg.	TB					
at UW (9/1)	DNP								
Army (9/8)	7	438	62.6	3					
UND (9/15)	8	500	62.5	6					
SJSU (9/22)		DI	۱P						
at FS (9/29)	7	435	62.1	2					
UH (10/6)	9	551	61.2	0					

#### 2012 PUNTING GAME-BY-GAME

Opp.	No.	Yds.	Avg.	Lg.	TΒ	FC	120	50+
at UW (9/1)			DNP					
Army (9/8)	4	146	36.5	42	1	2	1	0
UND (9/15)	2	96	48.0	51	0	2	1	1
SJSU (9/22)			DNP					
at FS (9/29)	5	220	44.0	51	0	1	1	2
UH (10/6)	6	228	40.6	50	1	0	1	1

#### #98 SAM MEREDITH Defensive Line Sophomore | 1L | 6-4 | 275 La Mesa, Calif. (Helix HS) 2012: One of three sophomores in the starting

lineup on defense ... Played in 12 games as a true freshman in 2011 ... Has 14 tackles this year, including 2.5 TFL and a sack ... Started his first career game in the opener at Washington ... Made two assisted tackles in the game ... Started again vs. Army and had one solo tackle ... Had a careerhigh three tackles and his first career sack vs. North Dakota ... Tied his career high with three stops again vs. San Jose State ... Had three tackles for a third straight game at Fresno State and also registered a career-high 1.5 TFL ... Made two stops vs. Hawai'i.

### CAREER STATISTICS

Year	G/GS	UA-AT-TT	TFL-Yds.	Sks.	INT	PBU	FF-FR		
2011	12/0	4-0-4	1.0-2	0-0	0-0	0	0-0		
2012	6/6	8-6-14	2.5-6	1.0-2	0-0	0	0-0		
Total	18/6	12-6-18	3.5-8	1.0-2	0-0	0	0-0		
Career/2012 Highs: Tackles: 3 at Fresno State (9/29/12),									
		e State (9/							
TFL: 1.5 at Fresno State (9/29/12); Sacks: 1.0 vs. North									
	ta (9/1								

#### 2012 GAME-BY-GAME

Opp.	<b>UA-AT-TT</b>	TFL-Yds.	Sks.	INT	PBU	FF-FR
at UW (9/1)	* 0-2-2	0-0	0-0	0-0	0	0-0
Army (9/8)*	1-0-1	0-0	0-0	0-0	0	0-0
UND (9/15)*	1-2-3	1.0-2	1.0-2	0-0	0	0-0
SJSU (9/22)	)* 2-1-3	0-0	0-0	0-0	0	0-0
at FS (9/29)	* 2-1-3	1.5-4	0-0	0-0	0	0-0
UH (10/6)*	2-0-2	0-0	0-0	0-0	0	0-0
* = Game s	tarted					



#### #4 ADAM MUEMA **Running Back** Sophomore | 1L | 5-10 | 205 Covina, Calif. (Charter Oak HS)

2012: Entered the season with more rushing yards than Ronnie Hillman did in his first 42 snaps ... Went 117 touches to start his career before his first fumble (and fumble lost) at Fresno State (Sept. 29, 2012) ... Ranks in a tie for 27th in the country in rushing (99.50) ... Leads the Aztecs in rushing attempts (97), rushing yards (597), rushing touchdowns (7) and overall touchdowns (8), while averaging 6.2 yards per carry ... Has a rushing touchdown in seven consecutive games, dating back to last year ... Has three career 100-yard rushing games, including two this year ... Has three career multiple touchdown games, including two straight contests ... Has started all six contests this year ... Earned the start at running back in the opener at Washington and carried 11 times for 32 vards, including a 1-vard touchdown run in the fourth guarter ... Started the next game vs. Army and rushed 15 times for 98 yards and a touchdown, averaging 6.5 yards per carry ... Ran 13 times for 124 yards and a touchdown vs. North Dakota ... Broke the 100-yard mark for the first time of the year ... Had a career-high 202 rushing yards on a career-high 25 carries vs. San Jose State ... Became the 18th Aztec in program history to rush for 200 or more yards (36th time overall) ... It was his second straight 100-yard rushing game and third of his career ... Also scored on a career-long 83-yard touchdown run ... That was the 10th-longest touchdown run in program history and the eighth-longest ever against San Jose State ... Ran 13 times for 64 yards at Fresno State ... Scored two touchdowns in the game, his second career game with multiple touchdowns (also Boise State last year (Nov. 19), wheh he had three (two rushing, one receiving) ... Carried 20 times for 77 yards and a touchdown vs. Hawai'i ... Also added a 31-yard receiving score.

#### CAREER RUSHING STATISTICS

Year	GP/GS	No.	Yds.	Avg.	TD	Lg
2011	6/1	42	253	6.0	3	81
2012	6/6	97	597	6.2	7	83
Total	12/7	139	850	6.1	10	83

#### CAREER RECEIVING STATISTICS

Year		No.	Yds.	Avg.	TD	Lg
2011		2	3	1.5	1	2
2012		2	43	21.5	1	31
Total		4	46	11.5	2	31
	 ~	~ -	~		1010	- / / >

Career Highs: Carries: 25 vs. San Jose State (9/22/12); Rushing Yards: 202 vs. San Jose State (9/22/12); Rushing TDs: 2 at Fresno State (9/29/12), vs. Boise State (11/19/11); Long Rush: 83 vs. San Jose State (9/22/12); Receptions: 2 at Colorado State (11/12/11); Receiving Yards: 31 vs. Hawai'i (10/6/12); Receiving TDs: 1 vs. Hawai'i (10/6/12), vs. Boise State (11/19/11); Long Reception: 31 vs. Hawai'i (10/6/12).

2012 Highs: Carries: 25 vs. San Jose State (9/22/12); Rushing Yards: 202 vs. San Jose State (9/22/12); Rushing TDs: 2 at Fresno State (9/29/12); Long Rush: 83 vs. San Jose State (9/22/12); Receptions: 1 vs. Hawai'i (10/6/12), at Fresno State (9/29/12); Receiving Yards: 31 vs. Hawai'i (10/6/12); Receiving TDs: 1 vs. Hawai'i (10/6/12); Long Reception: 31 vs. Hawai'i (10/6/12).

#### 2012 GAME-BY-GAME

		Rushing			Receiving			
Year	Att.	Yds.	TD	Avg.	No.	Yds.	ΤĎ	Avg.
at UW (9/1)*	11	32	1	2.9	0	0	0	0.0
Army (9/8)*	15	98	1	6.5	0	0	0	0.0
UND (9/15)*	13	124	1	9.5	0	0	0	0.0
SJSU (9/22)*	25	202	1	8.1	0	0	0	0.0
at FS (9/29)*	13	64	2	4.9	1	12	0	12.0
UH (10/6)*	20	77	1	3.8	1	31	1	31.0
* - Como otor	tod							

= Game starteo



#### #27 ERIC PINKINS **Defensive Back** Junior | 2L | 6-3 | 215 Sacramento, Calif. (Inderkum HS)

2012: Hard-hitting defensive back ... Started the first five games and has played in all six ... Is third on the team with 29 tackles, including 3.5 for a loss ... Also has two interceptions (one returned for a touchdown) and a fumble recovery ... Earned the start at one of the Warrior spots in the opener at Washington and had three tackles ... Started again against Army and recorded four stops, 0.5 TFL and his first career interception ... Had five tackles vs. North Dakota, including four solo stops ... Had a team-high six tackles vs. San Jose State, including 1.0 TFL ... Had a huge game at Fresno State with a career-high eight tackles, a 32vard interception return for a touchdown and a tackle for loss ... Made three tackles as a reserve vs. Hawai'i ... Also had 1.0 TFL and recovered his first career fumble.

#### CAREER STATISTICS

0.111		1Anonioo					
Year	G/GS	<b>UA-AT-TT</b>	TFL-Yds.	Sks.	INT	PBU	FF-FR
2009	7/0	10-0-10	0-0	0-0	0-0	0	0-0
2011	13/1	16-6-22	1.5-5	0-0	0-0	1	0-0
2012	6/5	20-9-29	3.5-9	0-0	2-45	0	0-1
Total	26/6	46-15-61	5.0-14	0-0	2-45	1	0-1

Career Highs: Tackles: 8 at Fresno State (9/29/12); TFL: 1.0, 4 times; INT: 1 at Fresno State (9/29/12), vs. Army (9/8/12): PBU: 1 at Colorado State (11/12/11): FR: 1 vs. Hawai'i (10/6/12); Defensive TDs: 1 at Fresno State (9/29/12)

2012 Highs: Tackles: 8 at Fresno State (9/29/12); TFL: 1.0 vs. Hawai'i (10/6/12), at Fresno State (9/29/12), vs. San Jose State (9/22/12); INT: 1 at Fresno State (9/29/12), vs. Army (9/8/12); FR: 1 vs. Hawai'i (10/6/12); Defensive TDs: 1 at Fresno State (9/29/12).

#### 2012 GAME-BY-GAME

<b>UA-AT-TT</b>	TFL-Yds.	Sks.	INT	PBU	FF-FR
° 2-1-3	0-0	0-0	0-0	0	0-0
2-2-4	0.5-1	0-0	1-13	0	0-0
4-1-5	0-0	0-0	0-0	0	0-0
* 5-1-6	1.0-4	0-0	0-0	0	0-0
* 5-3-8	1.0-3	0-0	1-32	0	0-0
2-1-3	1.0-1	0-0	0-0	0	0-1
	2-1-3 2-2-4 4-1-5 * 5-1-6 * 5-3-8	2-1-3         0-0           2-2-4         0.5-1           4-1-5         0-0           *         5-1-6         1.0-4           *         5-3-8         1.0-3	2-1-3         0-0         0-0           2-2-4         0.5-1         0-0           4-1-5         0-0         0-0           *         5-1-6         1.0-4         0-0           *         5-3-8         1.0-3         0-0	2-1-3         0-0         0-0         0-0           2-2-4         0.5-1         0-0         1-13           4-1-5         0-0         0-0         0-0           *         5-1-6         1.0-4         0-0         0-0           *         5-3-8         1.0-3         0-0         1-32	2-1-3         0-0         0-0         0-0         0           2-2-4         0.5-1         0-0         1-13         0           4-1-5         0-0         0-0         0-0         0           *         5-1-6         1.0-4         0-0         0-0         0           *         5-3-8         1.0-3         0-0         1-32         0

\* = Game started



# #22 CHASE PRICE Running Back Freshman | RS | 5-8 | 200

Diamond Bar, Calif. (Diamond Ranch HS) 2012: Has played in all six games this year after redshirting the 2011 season ... Has 65 rushing yards

on 17 carries and one touchdown ... Played in the opener at Washington in his first career game, but did not record a stat ... Logged playing time against Army, carrying eight times for 43 yards (5.4 avg.) ... Saw action vs. North Dakota,

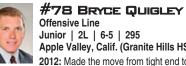
San Jose State and at Fresno State, but did not record a stat ... Rushed for 22 yards on a career-high nine carries vs. Hawai'i and scored his first-ever touchdown.

#### CAREER RUSHING STATISTICS

Year GP/GS No. Yds. Avg. TD Lg 2012 65 6/0 17 3.8 1 q Career/2012 Highs: Carries: 9 vs. Hawai'i (10/6/12); Rushing Yards: 43 vs. Army (9/8/12); Rushing TDs: 1 vs. Hawai'i (10/6/12); Long Rush: 9 vs. Army (9/8/12).

#### 2012 GAME-BY-GAME

		Rushing			F			
Year	Att.	Yds.	TD	Avg.	No.	Yds.	TD	Avg.
at UW (9/1)	0	0	0	0.0	0	0	0	0.0
Army (9/8)	8	43	0	5.4	0	0	0	0.0
UND (9/15)	0	0	0	0.0	0	0	0	0.0
SJSU (9/22)	0	0	0	0.0	0	0	0	0.0
at FS (9/29)	0	0	0	0.0	0	0	0	0.0
UH (10/6)	9	22	1	2.4	0	0	0	0.0



Junior | 2L | 6-5 | 295 Apple Valley, Calif. (Granite Hills HS) 2012: Made the move from tight end to offen-

sive line in the spring, gaining 35 pounds in the process ... The coaching staff has been happy with his quick adjustment to the offensive line ... Has played in 30 straight games, starting 18 times, including all six this year at left tackle ... Caught 14 passes for 130 yards and a touchdown in his first two seasons as a tight end ... Earned the start at left tackle in the opener at Washington and again vs. Armv. vs. North Dakota, vs. San Jose State, at Fresno State and vs. Hawai'i

#### CAREER STATISTICS

Year	GP/GS
2010	11/2^
2011	13/10^
2012	6/6
Total	30/18

^ Starts were at tight end

Career Highs: Receptions: 4 vs. Washington State (9/17/11); Receiving Yards: 33 vs. Utah State (9/25/10); Receiving TDs: 1 vs. Utah State (9/25/10); Long Reception: 28 vs. Utah State (9/25/10).

#### 2012 GAME-BY-GAME

Орр.	GP/GS
at UW (9/1)*	1/1
Army (9/8)*	1/1
UND (9/15)*	1/1
SJSU (9/22)*	1/1
at FS (9/29)*	1/1
UH (10/6)*	1/1
* = Game started	

#### #44 ADAM ROBERTS Tight End Sophomore | 1L | 6-2 | 220 El Paso, Texas (Coronado HS)

2012: Has played in all six games this season, including starts in four contests and each of the past three at tight end ... Has one catch for 13 yards ... Played in the opener at Washington, but did not record a stat ... Earned his first career start in the home opener against Army ... Caught a 13-yard pass vs. North Dakota, his first reception of the season and second of his career ... Started again vs. San Jose State, at Fresno State and against Hawai'i, but did not record a stat

# CAREER RECEIVING STATISTICS

Year	GP/GS	No.	Yds.	Avg.	TD	Lg
2011	10/0	1	0	0.0	0	Ō
2012	6/4	1	13	13.0	0	13
Total	16/4	2	13	6.5	0	13
						- / / / \

Career Highs: Carries: 1 vs. New Mexico (11/5/11); Rushing Yards: 3 vs. New Mexico (11/5/11); Long Rush: 3 vs. New Mexico (11/5/11); Receptions: 1 vs. North Dakota (9/15/12), vs. Louisiana-Lafayette (12/17/11); Receiving Yards: 13 vs. North Dakota (9/15/12); Long Reception: 13 vs. North Dakota (9/15/12).

2012 Highs: Receptions: 1 vs. North Dakota (9/15/12); Receiving Yards: 13 vs. North Dakota (9/15/12); Long Reception: 13 vs. North Dakota (9/15/12).

#### 2012 GAME-BY-GAME

		Rushing			F			
Year	Att.	Yds.	TD	Avg.	No.	Yds.	TD	Avg.
at UW (9/1)	0	0	0	0.0	0	0	0	0.0
Army (9/8)*	0	0	0	0.0	0	0	0	0.0
UND (9/15)	0	0	0	0.0	1	13	0	13.0
SJSU (9/22)*	0	0	0	0.0	0	0	0	0.0
at FS (9/29)*	0	0	0	0.0	0	0	0	0.0
UH (10/6)*	0	0	0	0.0	0	0	0	0.0
* – Game sta	rted							

Game started



#### #3 EZELL RUFFIN Wide Receiver Sophomore | SQ | 6-1 | 205

Long Beach, Calif. (Woodrow Wilson HS) 2012: Excellent combination of speed and

hands ... Has 12 receptions for 226 yards (18.8 average per catch) ... Has played in all six games with three starts ... Earned his first career start and played in his first career game in the team's opener at Washington ... Didn't make a catch, but did have a 9-yard rush ... Had a breakout game against Army with five receptions for 132 yards ... All five catches were for a first down ... He became the 80th player in program history to record a 100-yard game ... Started again vs. North Dakota and had a 2-yard rush ... Caught an 11-yard pass off the bench vs. San Jose State ... Had two catches for 40 yards, including a 37-yarder, at Fresno State despite playing with a broken hand ... Had team highs of four receptions and 43 yards against Hawai'i ... Added a 10-yard rush.

#### CAREER RECEIVING STATISTICS

	GP/GS			Avg.	TD	Lg
2012	6/3	12	226	18.8	0	57

#### CAREER RUSHING STATISTICS

Year 2012

ear	No.	Yds.	Avg.	TD	Lg
012	3	21	7.0	0	10
Career/2012 Highs:	<u>Recepti</u>	<u>ons</u> : 5 vs	s. Army (	9/8/12	); <u>Re-</u>

ceiving Yards: 132 vs. Army (9/8/12); Long Reception: 57 vs. Army (9/8/12); Carries: 1 vs. Hawai'i (10/6/12), vs. North Dakota (9/15/12), at Washington (9/1/12); Rushing Yards: 9 at Washington (9/1/12); Long Rush: 10 vs. Hawai'i (10/6/12).

#### 2012 GAME-BY-GAME

		Rushing				Receiving			
Year	Att.	Yds.	TD	Avg.	No.	Yds.	TD	Avg.	
at UW (9/1)*	1	9	0	9.0	0	0	0	0.0	
Army (9/8)*	0	0	0	0.0	5	132	0	26.4	
UND (9/15)*	1	2	0	2.0	0	0	0	0.0	
SJSU (9/22)	0	0	0	0.0	1	11	0	11.0	
at FS (9/29)	0	0	0	0.0	2	40	0	20.0	
UH (10/6)	1	10	0	10.0	4	43	0	10.8	
* = Game started									



#### **#99 JON SANCHEZ** Defensive Line Freshman | RS | 6-2 | 265

Freshman | RS | 6-2 | 265 Murrieta, Calif. (Vista Murrieta HS) 2012: Has played in all six games this season

in a reserve role ... Has 10 tackles, including a TFL ... Logged his first snaps off the bench at **Washington** and had one tackle ... Added another tackle at home vs. **Army** ... Recorded a tackle vs. **North Dakota** ... Had two stops against **San Jose State** ... Added a tackle at **Fresno State** ... Recorded a career-high four tackles (all solo), including his first-ever TFL vs. **Hawai'i**.

#### CAREER STATISTICS

 Year
 G/GS
 UA-AT-TT
 TFL-Yds.
 Sks.
 INT
 PBU
 FF-FR

 2012
 6/0
 7-3-10
 1.0-1
 0-0
 0-0
 0-0

 Career/2012
 Highs:
 Tackles:
 4 vs.
 Hawai'i (10/6/12); TFL:
 1.0 vs.
 Hawai'i (10/6/12).

#### 2012 GAME-BY-GAME

Opp.	UA-AT-TT	TFL-Yds.	Sks.	INT	PBU	FF-FR
at UW (9/1)	0-1-1	0-0	0-0	0-0	0	0-0
Army (9/8)	0-1-1	0-0	0-0	0-0	0	0-0
UND (9/15)	0-1-1	0-0	0-0	0-0	0	0-0
SJSU (9/22	) 2-0-2	0-0	0-0	0-0	0	0-0
at FS (9/29)	1-0-1	0-0	0-0	0-0	0	0-0
UH (10/6)	4-0-4	1.0-1	0-0	0-0	0	0-0



#### **#18 Dominique Sandifer** Wide Receiver Senior | 2L | 6-0 | 195

#### Senior | 2L | 6-0 | 195 Gardena, Calif. (Beverly Hills HS)

2012: Battled back from an injury that sidelined him the entire 2011 season ... Is one of the team's three captains ... Has logged time in all six games with three starts to his credit ... Had eight receptions for 89 yards this year ... Caught a 28-yard pass in the season opener at **Washington** ... Had a 6-yard reception vs. **Army** ... Earned the start against **North Dakota**, his first since 2010, but did not record a stat ... Had another start against **San Jose State** and made the best of it with a season-high three receptions for 21 yards ... Made one catch for 10 yards at **Fresno State** ... Started again vs. **Hawai'i** and made two catches for 24 yards.

#### CAREER STATISTICS

•••••						
Year	GP/GS	No.	Yds.	Avg.	TD	Lg
2009	10/4	26	298	11.5	2	33
2010	13/6	23	263	11.4	0	29
2012	6/3	8	89	11.1	0	28
Total	29/13	57	650	11.4	2	33
0	Illaha, Dees		7	144/04/		!

Career Highs: <u>Receptions</u>: 7 at Utah (11/21/09); <u>Receiv-ing Yards</u>: 81 vs. Utah (11/20/10); <u>Receiving TDs</u>: 1 at Utah (11/21/09); <u>Long Reception</u>: 33 at Colorado State (10/24/09).

2012 Highs: <u>Receptions</u>: 3 vs. San Jose State (9/22/12); <u>Receiving Yards</u>: 28 at Washington (9/1/12); <u>Long Recep-</u> tion: 28 at Washington (9/1/12).

#### 2012 GAME-BY-GAME

Opp.	No.	Yds.	Avg.	TD	Lg
at UW (9/1)	1	28	28.0	0	28
Army (9/8)	1	6	6.0	0	6
UND (9/15)*	0	0	0.0	0	0
SJSU (9/22)*	3	21	7.0	0	11
at FS (9/29)	1	10	10.0	0	10
UH (10/6)*	2	24	12.0	0	13
* 0					

\* = Game started



**#85 D.J. SHIELDS** Tight End Senior | 3L | 6-4 | 240 Bonita, Calif. (Bonita Vista HS)

**2012:** Owns a 3.87 GPA in civil engineering, the highest GPA on the team ... A multiple-time Mountain West and SDSU scholar-athlete, he posted a 4.0 semester GPA to earn the department's Malik Award each of the past two years ... Has played in all six games this year with two starts ... Has four receptions for 36 yards and a touchdown ... Saw playing time in a reserve role at **Washington** ... Also came off the bench against **Army** ... Earned the start vs. **North Dakota**, but did not record a stat ... Came off the bench against **San Jose State** ... Made another start at **Fresno State** and had a big game with three catches (tied a career high, which was set as a freshman at UNLV (Nov. 28, 2009)), including a 5-yard touchdown ... It was his second career touchdown catch and first since Oct. 30, 2010 at Wyoming ... His three receptions were his first since making one in the 2010 Wyoming game ... Had an 18-yard catch vs. **Hawai'i.** 

#### **CAREER STATISTICS**

Year	GP/GS	No.	Yds.	Avg.	TD	Lg
2009	12/1	11	109	9.9	0	28
2010	13/3	2	29	14.5	1	15
2011	7/0	0	0	0.0	0	0
2012	6/2	4	36	9.0	1	18
Total	38/6	17	174	10.2	2	28

Career Highs: <u>Receptions</u>: 3 at Fresno State (9/29/12), at UNLV (11/28/09); <u>Receiving Yards</u>: 43 vs. Wyoming (11/14/09); <u>Receiving TDs</u>: 1 at Fresno State (9/29/12), vs. Wyoming (11/14/09); <u>Longest Reception</u>: 28 vs. Wyoming (11/14/09).

Career Highs: <u>Receptions</u>: 3 at Fresno State (9/29/12); <u>Receiving Yards</u>: 18 vs. Hawai'i (10/6/12), at Fresno State (9/29/12); <u>Receiving TDs</u>: 1 at Fresno State (9/29/12); <u>Longest Reception</u>: 18 vs. Hawai'i (10/6/12).

#### 2012 GAME-BY-GAME

Орр.	No.	Yds.	Avg.	TD	Lg
at UW (9/1)	0	0	0.0	0	Ō
Army (9/8)	0	0	0.0	0	0
UND (9/15)*	0	0	0.0	0	0
SJSU (9/22)	0	0	0.0	0	0
at FS (9/29)*	3	18	6.0	1	8
UH (10/6)	1	18	18.0	0	18
* - Comp started					

= Game started



#### **#39 RENE SILLAND** Defensive Back Junior | 2L | 5-10 | 180 Oceanside, Calif. (Oceanside HS)

2012: Has only missed one game in two-plus years of action ... One of six Aztecs from Oceanside High School ... Has 18 tackles, 2,0 TFL, a FF and a PBU ... Has started all six games this year ... Had his first career start at Washington, making seven stops (1.0 TFL) with a forced fumble ... Started again vs. Army and had two tackles ... Had two tackles vs. North Dakota ... Made three stops, including a TFL, and added a PBU against San Jose State ... Had two tackles at Fresno State ... Made two tackles against Hawai'i.

#### **CAREER STATISTICS**

Year	G/GS	UA-AT-TT	TFL-Yds.	Sks. INT	PBU	FF-FR
2010	12/0	4-4-8	0-0	0-0 0-0	0	0-0
2011	13/0	23-13-36	1.0-1	0-01-17	2	1-1
2012	6/6	11-7-18	2.0-2	0-0 0-0	1	1-0
Total	31/6	38-24-62	3.0-3	0-01-17	3	2-1

Career Highs: <u>Tackles</u>: 8 at Army (9/10/11); <u>TFL</u>: 1.0 vs. San Jose State (9/22/12), at Washington (9/1/12), vs. Cal Poly (9/3/11); <u>INT</u>: 1 at Air Force (10/13/11); <u>PBU</u>: 1 vs. San Jose State (9/22/12), at Colorado State (11/12/11), at Air Force (10/13/11); <u>FF</u>: 1 at Washington (9/1/12), vs. Boise State (11/19/11); FR: 1 vs. Washington State (9/17/11).

2012 Highs: <u>Tackles</u>: 7 at Washington (9/1/12); <u>TFL</u>: 1.0 vs. San Jose State (9/22/12), at Washington (9/1/12); <u>PBU</u>: 1 vs. San Jose State (9/22/12); <u>FF</u>: 1 at Washington (9/1/12).

# 2012 GAME-BY-GAME

Opp.	UA-AT-TT	TFL-Yds.	Sks.	INT	PBU	FF-FR
at UW (9/1)*	5-2-7	1.0-1	0-0	0-0	0	1-0
Army (9/8)*	1-1-2	0-0	0-0	0-0	0	0-0
UND (9/15)*	1-1-2	0-0	0-0	0-0	0	0-0
SJSU (9/22)	* 2-1-3	1.0-1	0-0	0-0	1	0-0
at FS (9/29)	* 1-1-2	0-0	0-0	0-0	0	0-0
UH (10/6)*	1-1-2	0-0	0-0	0-0	0	0-0
* = Game st	arted					



#### **#36 NICK TENHAEFF** Linebacker Junior | 2L | 6-2 | 225

Atascadero, Calif. (Atascadero HS) 2012: Has played in all 32 games over the

past two-plus seasons after not playing as a true freshman in 2009 ... Started five of the team's six contests this season ... Has 26 tackles this year and leads the Aztecs with 7.0 tackles for loss, while adding 2.0 sacks and a forced fumble ... Earned his first career start in the team's opener at **Washington**, recording four tackles, including 2.0 for a loss ... Started again vs. **Army** and had six tackles, including 0.5 TFL ... Had a game-high seven stops, including 1.5 TFL, in the win vs. **North Dakota** ... Had a solid all-around contest vs. **San Jose State** with four tackles, 2.0 TFL, 1.0 sack and a forced fumble ... Did not start at **Fresno State** because of a broken hand, but still had two tackles ... Came back in a starting role vs. **Hawai'i** and made three stops with a 9-yard sack.

#### **CAREER STATISTICS**

Year	G/GS	<b>UA-AT-TT</b>	TFL-Yds.	Sks.	INT	PBU	FF-FR
2010	13/0	23-7-30	3.5-25	2.0-19	0-0	0	0-1
2011	13/0	32-15-47	1.5-4	0-0	0-0	0	1-1
2012	6/5	18-8-26	7.0-27	2.0-16	0-0	0	1-0
Total	32/5	73-30-103	12.0-56	4.0-35	0-0	0	2-2

**Career Highs:** <u>Tackles</u>: 7 vs. North Dakota (9/15/12), at Air Force (10/13/11); <u>TFL</u>: 2.0 vs. San Jose State (9/22/12), at Washington (9/1/12); <u>Sacks</u>: 1.0, 4 times; <u>FF</u>: 1 vs. San Jose State (9/22/12), at Army (9/10/11); <u>FR</u>: 1 at Michigan (9/24/11), at New Mexico (10/23/10).

**2012 Highs:** Tackles: 7 vs. North Dakota (9/15/12); <u>TFL</u>: 2.0 vs. San Jose State (9/22/12), at Washington (9/1/12); <u>Sacks</u>: 1.0 vs. Hawai'i (10/6/12), vs. San Jose State (9/22/12); <u>FE</u>: 1 vs. San Jose State (9/22/12).

#### 2012 GAME-BY-GAME

Opp.	<b>UA-AT-TT</b>	TFL-Yds.	Sks.	INT	PBU	FF-FR
at UW (9/1)	* 3-1-4	2.0-3	0-0	0-0	0	0-0
Army (9/8)*	2-4-6	0.5-1	0-0	0-0	0	0-0
UND (9/15)*	5-2-7	1.5-5	0-0	0-0	0	0-0
SJSU (9/22)	)* 4-0-4	2.0-9	1.0-7	0-0	0	1-0
at FS (9/29)	2-0-2	0-0	0-0	0-0	0	0-0
UH (10/6)*	2-1-3	1.0-9	1.0-9	0-0	0	0-0
* = Game st	tarted					



#### **#59 JORDAN THOMAS** Defensive Line Junior | 2L | 6-1 | 255 Redlands, Calif. (Redlands HS)

2012: Has played in all 32 games since he arrived on campus ... This year has nine tackles, 3.5 TFL, 1.0 sacks and a forced fumble ... Started the opener at Washington and had a tackle, which was a 3-yard loss ... Had three stops in a start vs. Army ... Made two tackles, including his first career sack against North Dakota ... Started again vs. San Jose State, but did not record a stat ... Came up with a big game at Fresno State with three tackles, including a career-high 1.5 tackles for loss and his first career forced fumble ... Started for a sixth time in six games vs. Hawai'i, but did not record a stat.

#### **CAREER STATISTICS**

Year	G/GS	<b>UA-AT-TT</b>	TFL-Yds.	Sks.	INT	PBU	FF-FR
2010	13/0	2-0-2	0-0	0-0	0-0	0	0-0
2011	13/8	14-6-20	3.0-8	0-0	0-0	0	0-0
2012	6/6	6-3-9	3.5-5	1.0-2	0-0	0	1-0
Total	32/14	22-9-31	6.5-13	1.0-2	0-0	0	1-0
~				(0)		·	

Career Highs: Tackles: 5 at Army (9/10/11); TFL: 1.5 at Fresno State (9/29/12); Sacks: 1.0 vs. North Dakota (9/15/12); FF: 1 at Fresno State (9/29/12).

2012 Highs: Tackles: 3 at Fresno State (9/29/12), vs. Army (9/8/12); TFL: 1.5 at Fresno State (9/29/12); Sacks: 1.0 vs. North Dakota (9/15/12); FF: 1 at Fresno State (9/29/12).

#### 2012 GAME-BY-GAME

Opp.	<b>UA-AT-TT</b>	TFL-Yds.	Sks.	INT	PBU	FF-FR
at UW (9/1)*	1-0-1	1.0-3	0-0	0-0	0	0-0
Army (9/8)*	2-1-3	0-0	0-0	0-0	0	0-0
UND (9/15)*	1-1-2	1.0-2	1.0-2	0-0	0	0-0
SJSU (9/22)	* 0-0-0	0-0	0-0	0-0	0	0-0
at FS (9/29)	* 2-1-3	1.5-2	0-0	0-0	0	1-0
UH (10/6)*	0-0-0	0-0	0-0	0-0	0	0-0
* .						

\* = Game started

#### #41 TIM VIZZI Wide Receiver

Junior | TR | 5-10 | 170 Moorpark, Calif. (Ventura College)

2012: Transferred from Ventura College and joined the Aztecs in the spring ... Is the team's main punt returner ... Has four receptions for 61 yards and a touchdown this season ... Also has returned seven punts for 70 yards (10.0 average) ... Caught a 41-yard touchdown pass on his first catch of his Division I career in the season opener at Washington ... Had a 5-yard catch vs. Army ... Returned a punt for 20 yards against North Dakota ... Had a 2-yard catch vs. San Jose State and returned two punts for 12 yards ... Logged time off the bench at Fresno State without recording a stat ... Had a 7-yard catch vs. Hawai'i ... Also returned four punts for 38 yards, including a career-long 28yarder.

#### CAREER RECEIVING STATISTICS

Year	GP/GS	No.	Yds.	Avg.	TD	Lg
2012	6/0	4	61	15.2	1	47

### CAREER PUNT RETURNING STATISTICS

Year No. Yds. Avg. TD Lg 2012 10.0 0 7 70 28 Career/2012 Highs: Receptions: 1, 4 times; Receiving Yards: 47 at Washington (9/1/12); Receiving TDs: 1 at Washington (9/1/12); Long Reception: 47 at Washington (9/1/12); Punt Returns: 4 vs. Hawai'i (10/6/12); Punt Return Yards: 38 vs. Hawai'i (10/6/12); Long Punt Return: 28 vs. Hawai'i (10/6/12).

#### 2012 GAME-BY-GAME

		Rushing			F			
Year	Att.	Yds.	TD	Avg.	No.	Yds.	TĎ	Avg.
at UW (9/1)	0	0	0	0.0	1	47	1	47.0
Army (9/8)	0	0	0	0.0	1	5	0	5.0
UND (9/15)	0	0	0	0.0	0	0	0	0.0
SJSU (9/22)	0	0	0	0.0	1	2	0	2.0
at FS (9/29)	0	0	0	0.0	0	0	0	0.0
UH (10/6)	0	0	0	0.0	1	7	0	7.0



#### #12 JOSH WADE Defensive Back

Senior | 2L | 6-0 | 190 San Diego, Calif. (Point Loma HS)

2012: Battled back into the starting lineup after missing all of the 2011 season with an achilles injury ... Started the first five this year before coming off the bench against Hawai'i because of a calf injury ... Has 14 tackles (0.5 TFL), a PBU and a fumble recovery ... Started the opener at Washington and had one solo tackle ... Had two

stops, including 0.5 TFL, in a start vs. Army ... Made two tackles against North Dakota ... Had a career-high five stops against San Jose State ... Made four stops and recovered his first career fumble at Fresno State ... Had a PBU vs. Hawai'i

#### **CAREER STATISTICS**

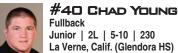
Year	G/GS	UA-AT-TT	TFL-Yds.	Sks.	INT	PBU	FF-FR
2009	12/0	8-1-9	0-0	0-0	0-0	1	0-0
2010	13/2	13-13-26	1.5-7	0-0	1-0	3	0-0
2012	6/5	7-7-14	0.5-1	0-0	0-0	1	0-1
Total	31/7	28-21-49	2.0-8	0-0	1-0	5	0-1

Career Highs: Tackles: 5 vs. San Jose State (9/22/12); TFL: 0.5 vs. Utah (11/20/10), vs. Colorado State (11/6/10), at Wyoming (10/30/10); INT: 1 at New Mexico (10/23/10); PBU: 2 vs. UNLV (11/27/10); FR: 1 at Fresno State (9/29/12).

2012 Highs: Tackles: 5 vs. San Jose State (9/22/12); TFL: 0.5 vs. Army (9/8/12); PBU: 1 vs. Hawai'i (10/6/12); FR: 1 at Fresno State (9/29/12).

#### 201

Opp.	UA-AT-TT	TFL-Yds.	Sks.	INT F	PBU	FF-FR
at UW (9/1)*	1-0-1	0-0	0-0	0-0	0	0-0
Army (9/8)*	1-1-2	0.5-1	0-0	0-0	0	0-0
UND (9/15)*	1-1-2	0-0	0-0	0-0	0	0-0
SJSU (9/22)	* 4-1-5	0-0	0-0	0-0	0	0-0
at FS (9/29)	* 0-4-4	0-0	0-0	0-0	0	0-1
UH (10/6)	0-0-0	0-0	0-0	0-0	1	0-0
* = Game st	arted					



Fullback Junior | 2L | 5-10 | 230 La Verne, Calif. (Glendora HS)

2012: Former walk-on, who joined the team during the 2009 fall camp ... Hard-nosed fullback who specializes in blocking ... Has seven catches for 53 yards and a touchdown and one carry for three yards ... Has played in 24 consecutive games and started seven of the last 10 ... Logged snaps in the opener at Washington and caught one pass for a 2-yard loss ... Had two catches in a start against Army, including a 8-yard touchdown reception ... Had an 8-

yard catch and a 3-yard rush against North Dakota in a reserve role ... Caught two balls for a career-high 29 yards, including a career-long 22-yarder, against San Jose State ... Started at Fresno State without recording a stat ... Caught a 1-yard pass in a start vs. Hawai'i.

#### **CAREER RUSHING STATISTICS**

Year	GP/GS	No.	Yds.	Avg.	TD	Lg
2010	12/0	2	4	2.0	0	3
2011	13/11	16	43	2.7	2	9
2012	6/3	1	3	3.0	0	3
Total	31/14	19	50	2.6	2	9

#### CAREER RECEIVING STATISTICS

Year	No.	Yds.	Avg.	TD	Lg
2010	0	0	0.0	0	Ō
2011	11	63	5.7	1	14
2012	7	53	7.6	1	22
Total	18	116	6.4	2	22
Caroor Highs	Carriac: 3	ve Now	Movico	(11/	5/11).

Career Highs: Carries: 3 vs. New Mexico (11/5/11); Rushing Yards: 16 at Colorado State (11/12/11); Rushing TDs: 1 vs. Fresno State (12/3/11), vs. New Mexico (11/5/11); Long Rush: 9 vs. TCU (10/8/11); Receptions: 2, six times; Receiving Yards: 29 vs. San Jose State (9/22/12); Receiving TDs: 1 vs. Army (9/8/12), vs. TCU (10/8/11); Long Reception: 22 vs. San Jose State (9/22/12); FF: 1 vs. TCU (10/8/11).

2012 Highs: Carries: 1 vs. North Dakota (9/15/12); Rushing Yards: 3 vs. North Dakota (9/15/12); Long Rush: 3 vs. North Dakota (9/15/12); Receptions: 2 vs. San Jose State (9/22/12), vs. Army (9/8/12); Receiving Yards: 29 vs. San Jose State (9/22/12); Receiving TDs: 1 vs. Army (9/8/12); Long Reception: 22 vs. San Jose State (9/22/12).

## 2012 GAME-BY-GAME

		Rushing			Receiving			
Year	Att.	Yds.	TD	Avg.	No.	Yds.	TD	Avg.
at UW (9/1)	0	0	0	0.0	1	-2	0	-2.0
Army (9/8)*	0	0	0	0.0	2	17	1	8.5
UND (9/15)	1	3	0	3.0	1	8	0	8.0
SJSU (9/22)	0	0	0	0.0	2	29	0	14.5
at FS (9/29)*	0	0	0	0.0	0	0	0	0.0
UH (10/6)*	0	0	0	0.0	1	1	0	1.0
* = Game stal	rted							

12 GAME-BY-GAME									
p.	<b>UA-AT-TT</b>	TFL-Yds.	Sks.	INT	PBU	FF-FF			
ÚW (9/1)*	° 1-0-1	0-0	0-0	0-0	0	0-0			
my (9/8)*	1-1-2	0.5-1	0-0	0-0	0	0-0			
ID (9/15)*	1-1-2	0-0	0-0	0-0	0	0-0			
SU (9/22)	* 4-1-5	0-0	0-0	0-0	0	0-0			
FS (9/29)	* 0-4-4	0-0	0-0	0-0	0	0-			
1 (10/6)	0-0-0	0-0	0-0	0-0	1	0-0			

# SAN DIEGO STATE, 2012 STATISTICS

#### SAN DIEGO STATE OVERALL RECORD: 3-3 MOUNTAIN WEST: 1-1 HOME: 3-1; AWAY: 0-2; NEUTRAL: 0-0

	, , ,				Opp.
Date	Opponent	Result	Score	Att.	Ŕk
S.1	at Washington	L	12-21	53,742	rv/rv
S.8	Army	W	42-7	30,799	
S.15	North Dakota	W	49-41	24,826	
S.22	San Jose State	L	34-38	24,103	
S.29	* at Fresno State	L	40-52	33,894	
0.6	* Hawai'i	W	52-14	50,586	
0.13	* Colorado State (HC)				
0.20	* at Nevada				
0.27	* UNLV				
N.3	* at Boise State				
N.10	* Air Force				
N 24	* at Wyoming				

1st 2nd 3rd 4th OT Total

N.24 \* at Wyoming \* - Mountain West Game. HC - Homecoming

SCORE BY QTR

Ranking refers to AP/USA Today Poll at game time.

San Diego State 7	0	71	51	37	-	229
	8	56	38	41		173
Opponents 3	0	00	30	41	-	1/3
TEAM STATISTICS		San	Diego	State	0	pponents
SCORING		Jan	Diego	229		173
Points Per Game				38.2		28.8
FIRST DOWNS				134		130
Rushing				72		42
Passing				49		74
Penalty				13		14
RUSHING YARDAGE				1,363		691
Yards gained rushing				1,565		864
Yards lost rushing				202		173
Rushing Attempts				202		204
Average Per Rush				5.0		3.4
				227.2		115.2
Average Per Game				17		
				1,175		6
PASSING YARDAGE			00	144-4		<b>1,644</b> 133-209-6
Comp-Att-Int			02-			
Average Per Pass				8.2		7.9
Average Per Catch				14.3		12.4
Average Per Game				195.8		274.0
TDs Passing				11		15
TOTAL OFFENSE				2,538		2,335
Total Plays				414		413
Average Per Play				6.1		5.7
Average Per Game				423.0		389.2
KICK RETURNS: #-Yards			2	6-608		30-704
PUNT RETURNS: #-Yards	S			7-70		6-38
INT RETURNS: #-Yards				6-178		4-51
KICK RETURN AVERAGE				23.4		23.5
PUNT RETURN AVERAG	E			10.0		6.3
INT RETURN AVERAGE				29.7		12.8
FUMBLES-LOST				12-6		15-8
PENALTIES-Yards			3	7-338		41-333
Average Per Game				56.3		55.5
PUNTS-Yards			2	4-980		25-1,039
Average Per Punt				40.8		41.6
Net punt average				37.6		34.8
KICKOFFS-Yards			41	2,446		33-2,038
Average Per Kick				59.7		61.8
Net kick average				52.0		39.5
TIME OF POSSESSION/G	lame			31:17		28:43
<b>3RD-DOWN Conversions</b>				38/83		32/74
3rd-Down Pct				46%		43%
<b>4TH-DOWN Conversions</b>				4/8		3/10
4th-Down Pct				50%		30%
SACKS BY-Yards				12-81		21-131
MISC YARDS				0		0
TOUCHDOWNS SCORED	)			32		23
FIELD GOALS-ATTEMPT	S			3-6		4-5
ON-SIDE KICKS				0-0		0-0
RED-ZONE SCORES			(20-23		(18	3-23) 78%
RED-ZONE TOUCHDOWN	NS		(17-23			5-23) 70%
PAT-ATTEMPTS			(28-29		2	1-22) 95%
ATTENDANCE				0,314	(4	87,636
Games/Avg Per Game				32,578		2/43,818
Neutral Site Games			-1/0	2,010		0/0

## RUSHING

RUSHING											
Player	G	Att.	Gain	Loss	Net	Avg.	TD	Long	YPG	100+	Hi Gm
MUEMA, Adam	6	97	612	15	597	6.2	7	83	99.5	2	202
KAZEE, Walter	6	68	396	10	386	5.7	5	30	64.3	1	105
KATZ, Ryan	6	60	389	121	268	4.5	3	67	44.7	0	89
PRICE, Chase	6	17	65	0	65	3.8	1	9	10.8	0	43
GARRETT, Dwayne	6	7	32	2	30	4.3	0	7	5.0	0	16
RUFFIN, Ezell	6	3	21	0	21	7.0	0	10	3.5	0	10
LOCKETT, Colin	5	1	15	0	15	15.0	0	15	3.0	0	15
DINGWELL, Adam	6	8	27	15	12	1.5	1	7	2.0	0	11
HAZELY, Jemond	3	1	5	0	5	5.0	0	5	1.7	0	5
YOUNG, Chad	6	1	3	0	3	3.0	0	3	0.5	0	3
SANDIFER, Dominique	6	1	0	0	0	0.0	0	0	0.0	0	0
TEAM	5	6	0	39	-39	-6.5	0	0	-7.8		
SDSU TOTALS	6	270	1,565	202	1,363	5.0	17	83	227.2	3	202
OPPONENTS	6	204	864	173	691	3.4	6	38	115.2	2	107
PASSING		G	Effic.	<b>C</b> m	p. Att.	Int.	Pct.	Yds.	TD	Long	YPG
Player KATZ, Ryan		6	149.38	Cm	<b>р. А.С.</b> ВО 137	4	58.4	1,147	11	<b>LONG</b> 57	191.2
DINGWELL, Adam		6	72.53		2 6	4	33.3	28	0	21	4.7
TEAM		5	0.00		2 0	0	0.0	28	0	0	0.0
SDSU TOTALS		<u> </u>	145.14		B2 144	4	56.9	1,175	11	57	195.8
OPPONENTS		6	145.14		33 209	6	63.6	1,644	15	53	274.0
OFFONENTS		0	147.05		33 209	0	03.0	1,044	15	55	2/4.0
RECEIVING											
Player											
		~	Ne	Vdo	A	<b>TD</b> 1		VDC	100.		U: V4
		G	No.	Yds.	Avg.		.ong	YPG	100+	Hi Re.	Hi Yd.
ESCOBAR, Gavin		6	17	254	14.9	2	35	42.3	1	5	117
ESCOBAR, Gavin RUFFIN, Ezell		6 6	17 12	254 226	14.9 18.8	2 0	35 57	42.3 37.7	1	5 5	117 132
ESCOBAR, Gavin RUFFIN, Ezell LOCKETT, Colin		6 6 5	17 12 11	254 226 172	14.9 18.8 15.6	2 0 2	35 57 40	42.3 37.7 34.4	1 1 0	5 5 4	117 132 73
ESCOBAR, Gavin RUFFIN, Ezell LOCKETT, Colin BUTLER, Brice		6 6 5 6	17 12 11 8	254 226 172 151	14.9 18.8 15.6 18.9	2 0 2 3	35 57 40 44	42.3 37.7 34.4 25.2	1 1 0 0	5 5 4 3	117 132 73 66
ESCOBAR, Gavin RUFFIN, Ezell LOCKETT, Colin BUTLER, Brice SANDIFER, Dominique	e	6 6 5 6 6	17 12 11 8 8	254 226 172 151 89	14.9 18.8 15.6 18.9 11.1	2 0 2 3 0	35 57 40 44 28	42.3 37.7 34.4 25.2 14.8	1 1 0 0 0	5 5 4 3 3	117 132 73 66 28
ESCOBAR, Gavin RUFFIN, Ezell LOCKETT, Colin BUTLER, Brice SANDIFER, Dominique YOUNG, Chad	e	6 6 5 6 6 6	17 12 11 8 8 7	254 226 172 151 89 53	14.9 18.8 15.6 18.9 11.1 7.6	2 0 2 3 0 1	35 57 40 44 28 22	42.3 37.7 34.4 25.2 14.8 8.8	1 1 0 0 0 0	5 5 4 3 3 1	117 132 73 66 28 29
ESCOBAR, Gavin RUFFIN, Ezell LOCKETT, Colin BUTLER, Brice SANDIFER, Dominique YOUNG, Chad DENSO, Dylan	e	6 5 6 6 6 5	17 12 11 8 8 7 4	254 226 172 151 89 53 63	14.9 18.8 15.6 18.9 11.1 7.6 15.8	2 0 2 3 0 1 0	35 57 40 44 28 22 21	42.3 37.7 34.4 25.2 14.8 8.8 12.6	1 1 0 0 0 0 0 0	5 5 4 3 3 1 2	117 132 73 66 28 29 32
ESCOBAR, Gavin RUFFIN, Ezell LOCKETT, Colin BUTLER, Brice SANDIFER, Dominique YOUNG, Chad DENSO, Dylan VIZZI, Tim	e	6 5 6 6 6 5 5 6	17 12 11 8 8 7 4 4 4	254 226 172 151 89 53 63 61	14.9 18.8 15.6 18.9 11.1 7.6 15.8 15.2	2 0 2 3 0 1 0 1	35 57 40 44 28 22 21 47	42.3 37.7 34.4 25.2 14.8 8.8 12.6 10.2	1 1 0 0 0 0 0 0 0 0	5 5 4 3 3 1 2 1	117 132 73 66 28 29 32 47
ESCOBAR, Gavin RUFFIN, Ezell LOCKETT, Colin BUTLER, Brice SANDIFER, Dominique YOUNG, Chad DENSO, Dylan VIZZI, Tim SHIELDS, D.J.	e	6 5 6 6 5 5 6 6 6	17 12 11 8 8 7 4 4 4 4	254 226 172 151 89 53 63 61 36	14.9         18.8         15.6         18.9         11.1         7.6         15.8         15.2         9.0	2 0 2 3 0 1 0 1 1 1	35 57 40 44 28 22 21 47 18	42.3 37.7 34.4 25.2 14.8 8.8 12.6 10.2 6.0	1 1 0 0 0 0 0 0 0 0 0 0	5 5 4 3 3 1 2 1 3	117 132 73 66 28 29 32 47 18
ESCOBAR, Gavin RUFFIN, Ezell LOCKETT, Colin BUTLER, Brice SANDIFER, Dominique YOUNG, Chad DENSO, Dylan VIZZI, Tim SHIELDS, D.J. KAZEE, Walter	e	6 6 6 6 5 6 6 6 6 6	17 12 11 8 8 7 4 4 4 4 4 4	254 226 172 151 89 53 63 61 36 14	14.9         18.8         15.6         18.9         11.1         7.6         15.8         15.2         9.0         3.5	2 0 2 3 0 1 0 1 1 1 0	35 57 40 44 28 22 21 47 18 5	42.3 37.7 34.4 25.2 14.8 8.8 12.6 10.2 6.0 2.3	1 1 0 0 0 0 0 0 0 0 0 0 0 0	5 5 4 3 3 1 2 1 3 2 2	117 132 73 66 28 29 32 47 18 10
ESCOBAR, Gavin RUFFIN, Ezell LOCKETT, Colin BUTLER, Brice SANDIFER, Dominique YOUNG, Chad DENSO, Dylan VIZZI, Tim SHIELDS, D.J. KAZEE, Walter MUEMA, Adam	e	6 6 5 6 6 5 6 6 6 6 6 6	17 12 11 8 8 7 4 4 4 4 4 4 2	254 226 172 151 89 53 63 63 61 36 14 43	14.9         18.8         15.6         18.9         11.1         7.6         15.8         15.2         9.0         3.5         21.5	2 0 2 3 0 1 0 1 1 0 1 1	35 57 40 44 28 22 21 47 18 5 31	42.3 37.7 34.4 25.2 14.8 8.8 12.6 10.2 6.0 2.3 7.2	1 1 0 0 0 0 0 0 0 0 0 0 0 0 0 0	5 5 4 3 1 2 1 3 2 1	117 132 73 66 28 29 32 47 18 10 31
ESCOBAR, Gavin RUFFIN, Ezell LOCKETT, Colin BUTLER, Brice SANDIFER, Dominique YOUNG, Chad DENSO, Dylan VIZZI, Tim SHIELDS, D.J. KAZEE, Walter MUEMA, Adam ROBERTS, Adam	e	6 6 5 6 6 5 6 6 6 6 6 6 6	17 12 11 8 8 7 4 4 4 4 4 4 2 1	254 226 172 151 89 53 63 61 36 14 43 13	14.9         18.8         15.6         18.9         11.1         7.6         15.8         15.2         9.0         3.5         21.5         13.0	2 0 2 3 0 1 0 1 1 0 1 1 0	35 57 40 44 28 22 21 47 18 5 31 13	42.3 37.7 34.4 25.2 14.8 8.8 12.6 10.2 6.0 2.3 7.2 2.2	1 1 0 0 0 0 0 0 0 0 0 0 0 0 0 0 0	5 5 4 3 3 1 2 1 3 2 1 3 2 1 1	117 132 73 66 28 29 32 47 18 10 31 31
ESCOBAR, Gavin RUFFIN, Ezell LOCKETT, Colin BUTLER, Brice SANDIFER, Dominique YOUNG, Chad DENSO, Dylan VIZZI, Tim SHIELDS, D.J. KAZEE, Walter MUEMA, Adam	e	6 6 5 6 6 5 6 6 6 6 6 6	17 12 11 8 8 7 4 4 4 4 4 4 2 1 82	254 226 172 151 89 53 63 63 61 36 14 43	14.9         18.8         15.6         18.9         11.1         7.6         15.8         15.2         9.0         3.5         21.5	2 0 2 3 0 1 0 1 1 0 1 1	35 57 40 44 28 22 21 47 18 5 31	42.3 37.7 34.4 25.2 14.8 8.8 12.6 10.2 6.0 2.3 7.2	1 1 0 0 0 0 0 0 0 0 0 0 0 0 0 0	5 5 4 3 1 2 1 3 2 1	117 132 73 66 28 29 32 47 18 10 31

### SCORING

				PA	Гs				
Player	TD	FGs	Kick	Rush	Rcv.	Pass	DXP	Safety	Points
MUEMA, Adam	8	0-0	0-0	0-0	0	0-0	0	0	48
MARDEN, Chance	0	3-6	28-29	0-0	0	0-0	0	0	37
KAZEE, Walter	5	0-0	0-0	0-0	0	0-0	0	0	30
KATZ, Ryan	3	0-0	0-0	0-1	0	0-2	0	0	18
LOCKETT, Colin	3	0-0	0-0	0-0	0	0-0	0	0	18
BUTLER, Brice	3	0-0	0-0	0-0	0	0-0	0	0	18
ESCOBAR, Gavin	2	0-0	0-0	0-0	0	0-0	0	0	12
MCFADDEN, Leon	2	0-0	0-0	0-0	0	0-0	0	0	12
DINGWELL, Adam	1	0-0	0-0	0-0	0	0-0	0	0	6
PINKINS, Eric	1	0-0	0-0	0-0	0	0-0	0	0	6
VIZZI, Tim	1	0-0	0-0	0-0	0	0-0	0	0	6
PRICE, Chase	1	0-0	0-0	0-0	0	0-0	0	0	6
SHIELDS, D.J.	1	0-0	0-0	0-0	0	0-0	0	0	6
YOUNG, Chad	1	0-0	0-0	0-0	0	0-0	0	0	6
SDSU TOTALS	32	3-6	28-29	0-1	0	0-2	0	0	229
OPPONENTS	23	4-5	21-22	0-0	0	0-1	1	0	173

# SAN DIEGO STATE, 2012 STATISTICS, cont.

### PUNT RETURNS

PUNT RETURNS					
Player	No.	Yards	Avg.	TD	Long
VIZZI, Tim	7	70	10.0	0	28
SDSU TOTALS	7	70	10.0	0	28
OPPONENTS	6	38	6.3	0	25
KICKOFF RETURNS	-				
KICKOFF RETURNS	S No.	Yards	Avg.	TD	Long
	-	<b>Yards</b> 457	<b>Avg.</b> 24.1	<b>TD</b> 1	Long 96
Player	No.			<b>TD</b> 1	
Player LOCKETT, Colin	<b>No.</b> 19	457	24.1	1	96

#### **INTERCEPTION RETURNS**

Player	No.	Yards	Avg.	TD	Long
MCFADDEN, Leon	3	124	41.3	2	96
PINKINS, Eric	2	45	22.5	1	32
GAVERT, Josh	1	9	9.0	0	9
SDSU TOTALS	6	178	29.7	3	96
OPPONENTS	4	51	12.8	0	34
FUMBLE RETURNS					
Player	No.	Yards	Avg.	TD	Long
SDSU TOTALS	0	0	0.0	0	0
OPPONENTS	1	44	44.0	1	44

#### TOTAL OFFENSE

Player	G	Plays	Rush	Pass	Total	YPG
KATZ, Ryan	6	197	268	1,147	1,415	235.8
MUEMA, Adam	6	97	597	0	597	99.5
KAZEE, Walter	6	68	386	0	386	64.3
PRICE, Chase	6	17	65	0	65	10.8
DINGWELL, Adam	6	14	12	28	40	6.7
GARRETT, Dwayne	6	7	30	0	30	5.0
RUFFIN, Ezell	6	3	21	0	21	3.5
LOCKETT, Colin	5	1	15	0	15	3.0
HAZELY, Jemond	3	1	5	0	5	1.7
YOUNG, Chad	6	1	3	0	3	0.5
TEAM	5	7	-39	0	-39	-7.8
SDSU TOTALS	6	414	1,363	1,175	2,538	423.0
OPPONENTS	6	413	691	1,644	2,335	389.2

### ALL-PURPOSE YARDAGE

Player	G	Rush	Rec.	PR	KOR	IR	Total	YPG
LOCKETT, Colin	5	15	172	0	457	0	644	128.8
MUEMA, Adam	6	597	43	0	0	0	640	106.7
KAZEE, Walter	6	386	14	0	0	0	400	66.7
KATZ, Ryan	6	268	0	0	0	0	268	44.7
ESCOBAR, Gavin	6	0	254	0	0	0	254	42.3
RUFFIN, Ezell	6	21	226	0	0	0	247	41.2
BUTLER, Brice	6	0	151	0	0	0	151	25.2
WRIGHT, Brandon	6	0	0	0	151	0	151	25.2
VIZZI, Tim	6	0	61	70	0	0	131	21.8
MCFADDEN, Leon	6	0	0	0	0	124	124	20.7
SANDIFER, Domin	6	0	89	0	0	0	89	14.8
PRICE, Chase	6	65	0	0	0	0	65	10.8
DENSO, Dylan	5	0	63	0	0	0	63	12.6
YOUNG, Chad	6	3	53	0	0	0	56	9.3
PINKINS, Eric	6	0	0	0	0	45	45	7.5
SHIELDS, D.J.	6	0	36	0	0	0	36	6.0
GARRETT, Dwayne	6	30	0	0	0	0	30	5.0
ROBERTS, Adam	6	0	13	0	0	0	13	2.2
DINGWELL, Adam	6	12	0	0	0	0	12	2.0
GAVERT, Josh	6	0	0	0	0	9	9	1.5
HAZELY, Jemond	3	5	0	0	0	0	5	1.7
TEAM	5	-39	0	0	0	0	-39	-7.8
SDSU TOTALS	6	1,363	1,175	70	608	178	3,394	565.7
OPPONENTS	6	691	1,644	38	704	51	3,128	521.3

## PUNTING

Player	No.	Yards	Avg.	Lg.	In.20	50+	Blk.	Net yds.	Net Avg.
MCMORROW, Sear	mus 17	690	40.6	51	4	4	0	612	36.0
ALESI, Joel	6	261	43.5	56	1	1	0	261	43.5
KATZ, Ryan	1	29	29.0	29	1	0	0	29	29.0
SDSU TOTALS	24	980	40.8	56	6	5	0	902	37.6
OPPONENTS	25	1.039	41.6	55	6	3	0	869	34.8

#### FIELD GOALS

Player	FGM-A	Pct.	10-19	20-29	30-39	40-49	50-59	60+	Lg.
MARDEN Chance	3-6	50.0	0-0	1-1	1-2	1-3	0-0	0-0	41
UW: none; ARMY:	40wr, 37wr;	UND: 40v	vr; SJSU: 2	5gd, <u>41gd</u>	FS: none	; HI: <b>35gd</b>			
SDSU TOTALS	3-6	50.0	0-0	1-1	1-2	1-3	0-0	0-0	41
OPPONENTS	4-5	80.0	0-0	1-1	1-1	2-3	0-0	0-0	43

### KICKOFFS

Player	No.	Yards	Avg.	TB	OB	Ret.	Net yds.	Net avg.
MCMORROW, Seamus	31	1,924	62.1	11	0	404	1,245	40.1
FEER, Wes	5	270	54.0	0	0	211	59	11.8
MARDEN, Chance	5	252	50.4	0	0	89	163	32.6
SDSU TOTALS	41	2,446	59.7	11	0	704	1,467	35.8
OPPONENTS	33	2,038	61.8	5	2	608	1,305	39.5

# SAN DIEGO STATE, 2012 STATISTICS, cont.

### DEFENSIVE

			Tackles-			Sacks	Pas	s Def		Fum	bles	BI	lk
Player	GP	Solo	Ast.	Total	TFL/Yds.	NoYards	IntYds	BrUp	QBH	RcvYds	FF	Kick	Saf.
BERHE, Nat	6	27	12	39	2.0-6			3		1-0			
MCFADDEN, Leon	6	22	8	30	1.0-3		3-124	6			1		
PINKINS, Eric	6	20	9	29	3.5-9		2-45			1-0			
FELY, Jake	6	21	5	26	4.0-21	3.0-20		1		1-0			
TENHAEFF, Nick	6	18	8	26	7.0-27	2.0-16					1		
LARGENT, Derek	6	15	7	22	5.0-33	2.5-28		1	1	2-0			
HOLDER, King	6	18	1	19	1.5-2			3					
SILUANO, Rene	6	11	7	18	2.0-2			1			1		
GAVERT, Josh	6	12	4	16	1.5-4		1-9			1-0			
LEMON, Gabe	6	11	5	16	1.0-1			1					
HARRIS, Vaness	6	11	3	14	2.0-6	1.0-3		1			1		
MEREDITH, Sam	6	8	6	14	2.5-6	1.0-2							
WADE, Josh	6	7	7	14	0.5-2			1		1-0			
SANCHEZ, Jon	6	7	3	10	1.0-1				1				
THOMAS, Jordan	6	6	3	9	3.5-7	1.0-2			1		1		
ONUOHA, Dontrel	4	5	4	9									
GALEA, Cody	6	5	3	8	2.0-12	1.5-10							
DRIVER, Jacob	6	5	2	7	1.0-1								
ANDREWS, Rob	6	4	3	7	0.5-0			1					
ROMAIN, Pierre	6	4	2	6									
GUILLORY, Dariu	6	4	2	6									
LAMAR, David	6	6		6									
ANDREWS, Marcus	6	3	3	6				1		1-0			
GRAVES, Scott	6	4	1	5									
BEED, Everett	3	1	2	3	1.5-3								
KOTTMAN, Dan	5	3		3									
SEDBERRY, Stan	6	3		3							1		
QUIGLEY, Bryce	6		1	1									
DILLEY, Zack	6		1	1									
YOUNG, Chad	6		1	1									
WRIGHT, Brandon	6	1		1									
MCMORROW, Seamu	4		1	1									
KAZEE, Walter	6	1		1									
MUEMA, Adam	6	1		1									
LOCKETT, Colin	5		1	1									
SDSU TOTALS													
OPPONENTS	6	264 285	<u>115</u> 98	379 383	43-146	12-81	6-178	20 21	3	<u>8-0</u> 6-44	6		

# **RED ZONE STATISTICS**

## The Automated ScoreBook For Football SDSU Red-Zone Results (as of Oct 06, 2012) All games

### SDSU Inside Opponent Red-Zone

				Times	Times	Total		Rush	Pass	FGs		Failed	tosco	re inside	: RZ	
Date	Opponent		Score	h 62	Spored	Rs	TDs	TDs	TDs	Male	FGA	Down	hit	Finali	H⊒f	Gaine
Sep 01, 2012	at Washington	L	12-21	2	1	6	1	1	0	0	0	1	0	0	0	0
Sep 08, 2012	ABKLY	w.	42-7	6	4	28	4	3	1	0	2	0	0	0	0	0
Sep 15, 2012	NORTH DIAKOTIA	- W	49-41	4	4	28	4	3	1	0	0	0	0	0	0	0
Sep 22, 2012	SAN JOSE STATE	L	34-38	4	4	20	2	1	1	2	0	0	0	0	0	0
Sep 29, 2012	at Fresho State	L	40-52	\$	3	20	3	1	2	0	0	0	0	0	0	0
Oct 06, 2012	H AMAN	- W	52-14	4	4	24	\$	\$	0	1	0	0	0	0	0	0
	Totals			23	20	126	17	12	5	3	2	I	0	0	0	0

20 of 23 (87.0 %)

### Opponents Inside SDSU Red-Zone

				Times	Times	Total		Rush	Pass	FGs		Failed	to se o	re inside	: RZ	
Date	Opponent		Spore	h R2	Scored	Rs	TDs	TDs	T Ds	Male	FGA	Down	hit	Fund	H⊌f	Gaine
Sep 01, 2012	at Washington	L	12-21	\$	2	14	2	1	1	0	0	0	0	I	0	0
Sep 08, 2012	ABKLY	W.	42-7	2	1	7	1	1	0	0	0	1	0	0	0	0
Sep 15, 2012	NORTH DIAXOTIA	0	49-41	4	4	24	3	1	2	- 1	0	0	0	0	0	0
Sep 22, 2012	SAN JOSE STATE	L	34-38	4	3	21	3	0	3	0	0	0	0	1	0	0
Sep 29, 2012	at Fresno State	L	40-52	8	6	36	5	2	3	- 1	0	1	1	0	0	0
Oct 06, 2012	H AMAN	W.	52-14	2	2	14	2	1	1	0	0	0	0	0	0	0
	Totals			23	18	116	16	6	10	2	0	2	I	2	0	0
	10 48 90 00 900									-						

18 of 23 (78.3 %)

# **GAME-BY-GAME RUSHING STATISTICS**

#6 - ADA	M DIN	GWELL	- RB		
OPPONENT	No.	Yds.	Avg.	TD	Lg
at Washington (9/1)	1	7	7.0	0	7
Army (9/8)	3	11	3.7	1	7
North Dakota (9/15)	0	0	0.0	0	0
San Jose State (9/22)	2	3	1.5	0	5
at Fresno State (9/29)	0	0	0.0	0	0
Hawai'i (10/6)	2	-9	-4.5	0	3
Colorado State (10/13)					
at Nevada (10/20)					
UNLV (10/27)					
at Boise State (11/3)					
Air Force (11/10)					
at Wyoming (11/24)					
2011	0	0	0.0	0	0
2012	8	12	1.5	1	7
CAREER	8	12	1.5	1	7

#7 - DWA	YNE G	ARRET	Г - RB		
OPPONENT	No.	Yds.	Avg.	TD	Lg
at Washington (9/1)	0	0	0.0	0	Ō
Army (9/8)	5	16	3.2	0	7
North Dakota (9/15)	0	0	0.0	0	0
San Jose State (9/22)	0	0	0.0	0	0
at Fresno State (9/29)	0	0	0.0	0	0
Hawai'i (10/6)	2	14	7.0	0	7
Colorado State (10/13)					
at Nevada (10/20)					
UNLV (10/27)					
at Boise State (11/3)					
Air Force (11/10)					
at Wyoming (11/24)					
2011	5	17	3.4	0	7
2012	7	30	4.3	0	7
CAREER	12	47	3.9	0	7

#86 - JEN		HAZELY	- WR		
OPPONENT	No.	Yds.	Avg.	TD	Lg
at Washington (9/1)			DNP		-
Army (9/8)	0	0	0.0	0	0
North Dakota (9/15)			DNP		
San Jose State (9/22)			DNP		
at Fresno State (9/29)	0	0	0.0	0	0
Hawai'i (10/6)	1	10	10.0	0	10
Colorado State (10/13)					
at Nevada (10/20)					
UNLV (10/27)					
at Boise State (11/3)					
Air Force (11/10)					
at Wyoming (11/24)					
2012	1	10	10.0	0	10
CAREER	1	10	10.0	0	10

#5 - F	RYAN K	(ATZ - G	B		
OPPONENT	No.	Yds.	Avg.	TD	Lg
at Washington (9/1)	16	77	4.8	0	32
Army (9/8)	4	9	2.2	0	12
North Dakota (9/15)	8	60	7.5	0	13
San Jose State (9/22)	9	-24	-2.7	0	4
at Fresno State (9/29)	13	89	6.8	0	67
Hawai'i (10/6)	10	57	5.7	3	34
Colorado State (10/13)					
at Nevada (10/20)					
UNLV (10/27)					
at Boise State (11/3)					
Air Force (11/10)					
at Wyoming (11/24)					
2009	9	2	0.2	0	9
2010	78	14	0.2	2	17
2011	8	34	4.2	0	17
2012	60	268	4.5	3	67
CAREER	155	318	2.1	5	67

#34 - WALTER KAZEE - RB										
OPPONENT	No.	Yds.	Avg.	TD	Lg					
at Washington (9/1)	9	86	9.6	0	26					
Army (9/8)	7	51	7.3	2	22					
North Dakota (9/15)	18	105	5.8	2	20					
San Jose State (9/22)	17	90	5.3	1	30					
at Fresno State (9/29)	13	30	2.3	0	5					
Hawai'i (10/6)	4	24	6.0	0	15					
Colorado State (10/13)										
at Nevada (10/20)										
UNLV (10/27)										
at Boise State (11/3)										
Air Force (11/10)										
at Wyoming (11/24)										
2009	86	371	4.3	2	61					
2010	67	320	4.8	3	46					
2011	74	339	4.6	4	41					
2012	68	386	5.7	5	30					
CAREER	295	1,416	4.8	14	61					
#24 - CO										
OPPONENT	No.	Yds.	Avg.	TD	Lg					
OPPONENT at Washington (9/1)	<b>No.</b> 0	Yds. 0	<b>Avg.</b> 0.0	0	Õ					
OPPONENT at Washington (9/1) Army (9/8)	<b>No.</b> 0 0	Yds. 0 0	<b>Avg.</b> 0.0 0.0	0 0	Õ O					
OPPONENT at Washington (9/1) Army (9/8) North Dakota (9/15)	No. 0 0 0	Yds. 0 0 0	Avg. 0.0 0.0 0.0	0 0 0	0 0 0					
OPPONENT at Washington (9/1) Army (9/8) North Dakota (9/15) San Jose State (9/22)	No. 0 0 0 1	Yds. 0 0 0 15	Avg. 0.0 0.0 0.0 15.0	0 0 0 0	0 0 0 15					
OPPONENT at Washington (9/1) Army (9/8) North Dakota (9/15) San Jose State (9/22) at Fresno State (9/29)	No. 0 0 0	Yds. 0 0 0	Avg. 0.0 0.0 0.0 15.0 0.0	0 0 0	0 0 0					
OPPONENT at Washington (9/1) Army (9/8) North Dakota (9/15) San Jose State (9/22) at Fresno State (9/29) Hawai'i (10/6)	No. 0 0 0 1	Yds. 0 0 0 15	Avg. 0.0 0.0 0.0 15.0	0 0 0 0	0 0 0 15					
OPPONENT at Washington (9/1) Army (9/8) North Dakota (9/15) San Jose State (9/22) at Fresno State (9/29) Hawaïi (10/6) Colorado State (10/13)	No. 0 0 0 1	Yds. 0 0 0 15	Avg. 0.0 0.0 0.0 15.0 0.0	0 0 0 0	0 0 0 15					
OPPONENT at Washington (9/1) Army (9/8) North Dakota (9/15) San Jose State (9/22) at Fresno State (9/29) Hawai'i (10/6) Colorado State (10/13) at Nevada (10/20)	No. 0 0 0 1	Yds. 0 0 0 15	Avg. 0.0 0.0 0.0 15.0 0.0	0 0 0 0	0 0 0 15					
OPPONENT at Washington (9/1) Army (9/8) North Dakota (9/15) San Jose State (9/22) at Fresno State (9/29) Hawai'i (10/6) Colorado State (10/13) at Nevada (10/20) UNLV (10/27)	No. 0 0 0 1	Yds. 0 0 0 15	Avg. 0.0 0.0 0.0 15.0 0.0	0 0 0 0	0 0 0 15					
OPPONENT at Washington (9/1) Army (9/8) North Dakota (9/15) San Jose State (9/22) at Fresno State (9/29) Hawai'i (10/6) Colorado State (10/13) at Nevada (10/20) UNLV (10/27) at Boise State (11/3)	No. 0 0 0 1	Yds. 0 0 0 15	Avg. 0.0 0.0 0.0 15.0 0.0	0 0 0 0	0 0 0 15					
OPPONENT at Washington (9/1) Army (9/8) North Dakota (9/15) San Jose State (9/22) at Fresno State (9/29) Hawai'i (10/6) Colorado State (10/13) at Nevada (10/20) UNLV (10/27) at Boise State (11/3) Air Force (11/10)	No. 0 0 0 1	Yds. 0 0 0 15	Avg. 0.0 0.0 0.0 15.0 0.0	0 0 0 0	0 0 0 15					
OPPONENT at Washington (9/1) Army (9/8) North Dakota (9/15) San Jose State (9/22) at Fresno State (9/29) Hawai'i (10/6) Colorado State (10/13) at Nevada (10/20) UNLV (10/27) at Boise State (11/3) Air Force (11/10) at Wyoming (11/24)	No. 0 0 1 0	Yds. 0 0 0 15 0	Avg. 0.0 0.0 15.0 0.0 DNP	0 0 0 0	0 0 15 0					
OPPONENT at Washington (9/1) Army (9/8) North Dakota (9/15) San Jose State (9/22) at Fresno State (9/29) Hawai'i (10/6) Colorado State (10/13) at Nevada (10/20) UNLV (10/27) at Boise State (11/3) Air Force (11/10) at Wyoming (11/24) 2011	No. 0 0 1 0	Yds. 0 0 15 0	Avg. 0.0 0.0 15.0 0.0 DNP	0 0 0 0	0 0 15 0					
OPPONENT at Washington (9/1) Army (9/8) North Dakota (9/15) San Jose State (9/22) at Fresno State (9/29) Hawai'i (10/6) Colorado State (10/13) at Nevada (10/20) UNLV (10/27) at Boise State (11/3) Air Force (11/10) at Wyoming (11/24)	No. 0 0 1 0	Yds. 0 0 0 15 0	Avg. 0.0 0.0 15.0 0.0 DNP	0 0 0 0	0 0 15 0					

#4 - AD	DAM M	UEMA -	RB		
OPPONENT	No.	Yds.	Avg.	TD	Lg
at Washington (9/1)	11	32	2.9	1	8
Army (9/8)	15	98	6.5	1	31
North Dakota (9/15)	13	124	9.5	1	43
San Jose State (9/22)	25	202	8.1	1	83
at Fresno State (9/29)	13	64	4.9	2	27
Hawai'i (10/6)	20	77	3.8	1	12
Colorado State (10/13)					
at Nevada (10/20)					
UNLV (10/27)					
at Boise State (11/3)					
Air Force (11/10)					
at Wyoming (11/24)					
2011	42	253	6.0	3	81
2012	97	597	6.2	7	83
CAREER	139	850	6.1	10	83

#22 - C	HASE	PRICE -	RB		
OPPONENT	No.	Yds.	Avg.	TD	Lg
at Washington (9/1)	0	0	0.0	0	Ō
Army (9/8)	8	43	5.4	0	9
North Dakota (9/15)	0	0	0.0	0	0
San Jose State (9/22)	0	0	0.0	0	0
at Fresno State (9/29)	0	0	0.0	0	0
Hawai'i (10/6)	9	22	2.4	0	7
Colorado State (10/13)					
at Nevada (10/20)					
UNLV (10/27)					
at Boise State (11/3)					
Air Force (11/10)					
at Wyoming (11/24)					
2012	17	65	3.8	1	9
CAREER	17	65	3.8	1	9

	#44 - ΔΓ		BERTS	- TF		
OPPONENT		No.	Yds.	Avg.	TD	Lg
at Washington	(9/1)	0	0	0.0	0	Ő
Army (9/8)	( )	0	0	0.0	0	0
North Dakota (	(9/15)	0	0	0.0	0	0
San Jose State	e (9/22)	0	0	0.0	0	0
at Fresno Stat	e (9/29)	0	0	0.0	0	0
Hawai'i (10/6)		0	0	0.0	0	0
Colorado State	e (10/13)					
at Nevada (10	/20)					
UNLV (10/27)						
at Boise State						
Air Force (11/1	10)					
at Wyoming (1	1/24)					
2011		1	0	0.0	0	0
2012		0	0	0.0	0	0
CAREER		1	0	0.0	0	0
	#3 - EZ		UFFIN - V			
OPPONENT	(0/1)	No.	Yds.	Avg.	TD	Lg
at Washington	(9/1)	1	9	9.0	0	9
Army (9/8)	(0/45)	0	0	0.0	0	0
North Dakota		1	2	2.0	0	2
San Jose State	· · ·	0	0	0.0	0	0
at Fresno Stat	e (9/29)	0	0	0.0	0	0
Hawai'i (10/6)	. (10/10)	1	10	10.0	0	10
Colorado State						
at Nevada (10	/20)					
UNLV (10/27)	(11/2)					
at Boise State Air Force (11/1						
at Wyoming (1 2012	1/24)	3	21	7.0	0	10
CAREER		3	21	7.0	0	10
CANEEN		3	21	7.0	0	10
#18 OPPONENT	B - DOMI	NIQUE : No.	SANDIFE Yds.		₹ TD	١٩
at Washington	(0/1)	1	0	Avg. 0.0	0	<b>Lg</b> 0
Army (9/8)	(3/1)	0	0	0.0	0	0
North Dakota (	(0/15)	Ő	0	0.0	0	0
San Jose State	·	0	0	0.0	0	0
at Fresno Stat		Ő	0	0.0	0	0
Hawai'i (10/6)	6 (3/23)	0	0	0.0	0	0
Colorado State	a (10/13)	0	0	0.0	0	0
at Nevada (10						
UNLV (10/27)	(20)					
	(					
	(11/3)					
Air Force (11/1	10)					
Air Force (11/1 at Wyoming (1	10)	0	0	0.0	0	0
Air Force (11/1 at Wyoming (1 2009	10)	0	0	0.0	0	0
Air Force (11/1 at Wyoming (1 2009 2010	10)	1	14	14.0	0	14
Air Force (11/1 at Wyoming (1 2009 2010 2012	10)	1 1	14 0	14.0 0.0		14 0
at Wyoming (1 2009 2010	10) 1/24)	1 1 2	14 0 14	14.0 0.0 7.0	0	14
Air Force (11/1 at Wyoming (1 2009 2010 2012	10) 1/24)	1 1 2	14 0	14.0 0.0 7.0	0 0 0	14 0 14
Air Force (11/1 at Wyoming (1 2009 2010 2012 CAREER OPPONENT	10) 1/24) #40 - C	1 1 2 HAD Y	14 0 14 OUNG - 1	14.0 0.0 7.0	0	14 0
Air Force (11/1 at Wyoming (1 2009 2010 2012 CAREER OPPONENT at Washington	10) 1/24) #40 - C	1 2 HAD Y No.	14 0 14 OUNG - I Yds.	14.0 0.0 7.0 FB Avg.	0 0 0 TD	14 0 14 Lg
Air Force (11/1 at Wyoming (1 2009 2010 2012 CAREER OPPONENT at Washington Army (9/8)	10) 1/24) <b>#40 - C</b> (9/1)	1 2 HAD Y <u>No.</u> 0	14 0 14 OUNG - Yds. 0	14.0 0.0 7.0 FB Avg. 0.0	0 0 0 TD 0	14 0 14 Lg 0
Air Force (11/1 at Wyoming (1 2009 2010 2012 CAREER OPPONENT at Washington Army (9/8) North Dakota (	10) 1/24) <b>#40 - C</b> (9/1) (9/15)	1 2 HAD Y No. 0 0	14 0 14 OUNG - Yds. 0 0	14.0 0.0 7.0 FB Avg. 0.0 0.0	0 0 0 TD 0 0	14 0 14 Lg 0
Air Force (11/1 at Wyoming (1 2009 2010 2012 CAREER OPPONENT at Washington Army (9/8) North Dakota ( San Jose State	10) 1/24) <b>#40 - C</b> (9/1) (9/15) e (9/22)	1 2 HAD Y No. 0 0 1	14 0 14 OUNG - 1 Yds. 0 0 3	14.0 0.0 7.0 FB Avg. 0.0 0.0 3.0	0 0 0 TD 0 0 0	14 0 14 Lg 0 3
Air Force (11/1 at Wyoming (1 2009 2010 2012 CAREER OPPONENT at Washington Army (9/8) North Dakota ( San Jose Stat at Fresno Stat	10) 1/24) <b>#40 - C</b> (9/1) (9/15) e (9/22)	1 2 HAD Y No. 0 0 1 0	14 0 14 OUNG - 1 Yds. 0 0 3 0	14.0 0.0 7.0 FB Avg. 0.0 0.0 3.0 0.0	0 0 0 TD 0 0 0 0	14 0 14 Lg 0 0 3 0
Air Force (11/1 at Wyoming (1 2009 2010 2012 CAREER OPPONENT at Washington Army (9/8) North Dakota ( San Jose Statt at Fresno Stat Hawai'i (10/6)	10) 1/24) <b>#40 - C</b> (9/1) (9/15) e (9/22) e (9/29)	1 2 HAD Y No. 0 0 1 0 0	14 0 14 OUNG - 1 Yds. 0 0 3 0 0 0	14.0 0.0 7.0 FB Avg. 0.0 0.0 3.0 0.0 0.0 0.0	0 0 TD 0 0 0 0 0 0	14 0 14 Lg 0 0 3 0 0 0
Air Force (11/1 at Wyoming (1 2009 2010 2012 CAREER OPPONENT at Washington Army (9/8) North Dakota ( San Jose Stat at Fresno Stat Hawai'i (10/6) Colorado State	10) 1/24) <b>#40 - C</b> (9/1) (9/15) e (9/22) e (9/29) e (10/13)	1 2 HAD Y No. 0 0 1 0 0	14 0 14 OUNG - 1 Yds. 0 0 3 0 0 0	14.0 0.0 7.0 FB Avg. 0.0 0.0 3.0 0.0 0.0 0.0	0 0 TD 0 0 0 0 0 0	14 0 14 Lg 0 0 3 0 0 0
Air Force (11/1 at Wyoming (1 2009 2010 2012 CAREER OPPONENT at Washington Army (9/8) North Dakota ( San Jose Statt at Fresno Statt Hawai'i (10/6) Colorado State at Nevada (10)	10) 1/24) <b>#40 - C</b> (9/1) (9/15) e (9/22) e (9/29) e (10/13)	1 2 HAD Y No. 0 0 1 0 0	14 0 14 OUNG - 1 Yds. 0 0 3 0 0 0	14.0 0.0 7.0 FB Avg. 0.0 0.0 3.0 0.0 0.0 0.0	0 0 TD 0 0 0 0 0 0	14 0 14 Lg 0 0 3 0 0 0
Air Force (11/1 at Wyoming (1 2009 2010 2012 CAREER OPPONENT at Washington Army (9/8) North Dakota ( San Jose Stat Hawai'i (10/6) Colorado State at Nevada (10, UNLV (10/27)	10) 1/24) <b>#40 - C</b> (9/1) (9/15) e (9/22) e (9/29) e (10/13) /20)	1 2 HAD Y No. 0 0 1 0 0	14 0 14 OUNG - 1 Yds. 0 0 3 0 0 0	14.0 0.0 7.0 FB Avg. 0.0 0.0 3.0 0.0 0.0 0.0	0 0 TD 0 0 0 0 0 0	14 0 14 Lg 0 0 3 0 0 0
Air Force (11/1 at Wyoming (1 2009 2010 2012 CAREER OPPONENT at Washington Army (9/8) North Dakota ( San Jose Statt at Fresno Statt Hawai'i (10/6) Colorado Statt at Nevada (10) UNLV (10/27) at Boise State	(0) 1/24) <b>#40 - C</b> (9/1) (9/15) e (9/22) e (9/29) e (10/13) /20) (11/3)	1 2 HAD Y No. 0 0 1 0 0	14 0 14 OUNG - 1 Yds. 0 0 3 0 0 0	14.0 0.0 7.0 FB Avg. 0.0 0.0 3.0 0.0 0.0 0.0	0 0 TD 0 0 0 0 0 0	14 0 14 Lg 0 0 3 0 0 0
Air Force (11/1 at Wyoming (1 2009 2010 2012 CAREER OPPONENT at Washington Army (9/8) North Dakota ( San Jose Statt at Fresno Statt Hawai'i (10/6) Colorado Statte at Nevada (10 UNLV (10/27) at Boise State Air Force (11/1	10) 1/24) <b>#40 - C</b> (9/1) (9/15) e (9/22) e (9/29) e (10/13) /20) (11/3) 10)	1 2 HAD Y No. 0 0 1 0 0	14 0 14 OUNG - 1 Yds. 0 0 3 0 0 0	14.0 0.0 7.0 FB Avg. 0.0 0.0 3.0 0.0 0.0 0.0	0 0 TD 0 0 0 0 0 0	14 0 14 Lg 0 0 3 0 0 0
Air Force (11/1 at Wyoming (1 2009 2010 2012 CAREER OPPONENT at Washington Army (9/8) North Dakota ( San Jose Stat at Fresno Stat Hawai'i (10/6) Colorado State at Nevada (100 UNLV (10/27) at Boise State Air Force (11/1 at Wyoming (1	10) 1/24) <b>#40 - C</b> (9/1) (9/15) e (9/22) e (9/29) e (10/13) /20) (11/3) 10)	1 2 HAD Y No. 0 0 1 0 0	14 0 14 OUNG - 1 Yds. 0 0 3 0 0 0	14.0 0.0 7.0 FB Avg. 0.0 0.0 3.0 0.0 0.0 0.0	0 0 TD 0 0 0 0 0 0	14 0 14 0 0 0 0 3 0 0 0 0
Air Force (11/1 at Wyoming (1 2009 2010 2012 CAREER OPPONENT at Washington Army (9/8) North Dakota ( San Jose Statt at Fresno Statt Hawai'i (10/6) Colorado Statte at Nevada (10 UNLV (10/27) at Boise State Air Force (11/1	10) 1/24) <b>#40 - C</b> (9/1) (9/15) e (9/22) e (9/29) e (10/13) /20) (11/3) 10)	1 2 HAD Y No. 0 0 1 0 0 0	14 0 14 OUNG - Yds. 0 0 0 3 0 0 0 0	14.0 0.0 7.0 FB Avg. 0.0 0.0 3.0 0.0 0.0 0.0	0 0 0 0 0 0 0 0 0 0	14 0 14 Lg 0 0 3 0 0 0
Air Force (11/1 at Wyoming (1 2009 2010 2012 CAREER OPPONENT at Washington Army (9/8) North Dakota ( San Jose Stat at Fresno Stat Hawai'i (10/6) Colorado State at Nevada (10) UNLV (10/27) at Boise State Air Force (11/1 at Wyoming (1 2010	10) 1/24) <b>#40 - C</b> (9/1) (9/15) e (9/22) e (9/29) e (10/13) /20) (11/3) 10)	1 2 3 3 4 4 7 7 8 7 7 7 7 7 7 7 7 7 7 7 7 7 7 7	14 0 14 OUNG - Yds. 0 0 0 3 0 0 0 0	14.0 0.0 7.0 FB Avg. 0.0 0.0 3.0 0.0 0.0 0.0 0.0	0 0 TD 0 0 0 0 0 0 0	14 0 14 0 0 0 0 0 0 0 0 0 0 0 0 0

# **GAME-BY-GAME RECEIVING STATISTICS**

#19 - BF		UTLER -	WR		
OPPONENT	No.	Yds.	Avg.	TD	Lg
at Washington (9/1)	0	0	0.0	0	Ō
Army (9/8)	0	0	0.0	0	0
North Dakota (9/15)	3	66	22.0	1	44
San Jose State (9/22)	1	10	10.0	0	10
at Fresno State (9/29)	3	39	13.0	1	21
Hawai'i (10/6)	1	36	36.0	1	36
Colorado State (10/13)					
at Nevada (10/20)					
UNLV (10/27)					
at Boise State (11/3)					
Air Force (11/10)					
at Wyoming (11/24)					
2009	20	292	14.6	2	36
2010	9	112	12.4	1	25
2011	12	150	12.5	0	36
2012	8	151	18.9	3	44
CAREER	49	705	14.4	6	44

#10 - D)	YLAN C	ENSO -	WR		
OPPONENT	No.	Yds.	Avg.	TD	Lg
at Washington (9/1)	0	0	0.0	0	Ō
Army (9/8)	1	10	10.0	0	10
North Dakota (9/15)	-	-	-	-	-
San Jose State (9/22)	1	21	21.0	0	21
at Fresno State (9/29)	0	0	0.0	0	0
Hawai'i (10/6)	2	32	16.0	0	21
Colorado State (10/13)					
at Nevada (10/20)					
UNLV (10/27)					
at Boise State (11/3)					
Air Force (11/10)					
at Wyoming (11/24)					
2010	4	39	9.8	0	12
2011	49	634	12.9	3	46
2012	4	63	15.8	0	21
CAREER	57	736	12.9	3	46

#88 - GAVIN ESCOBAR - TE								
OPPONENT	No.	Yds.	Avg.	TD	Lg			
at Washington (9/1)	2	8	4.0	0	4			
Army (9/8)	2	34	17.0	0	29			
North Dakota (9/15)	5	117	23.4	1	35			
San Jose State (9/22)	5	46	9.2	1	17			
at Fresno State (9/29)	1	33	33.0	0	33			
Hawai'i (10/6)	2	16	8.0	0	9			
Colorado State (10/13)								
at Nevada (10/20)								
UNLV (10/27)								
at Boise State (11/3)								
Air Force (11/10)								
at Wyoming (11/24)								
2010	29	323	11.1	4	45			
2011	51	780	15.3	7	55			
2012	17	254	14.9	2	35			
CAREER	97	1,357	14.0	13	55			

#34 - WALTER KAZEE - RB								
OPPONENT	No.	Yds.	Avg.	TD	Lg			
at Washington (9/1)	1	-1	-1.0	0	-1			
Army (9/8)	0	0	0.0	0	0			
North Dakota (9/15)	0	0	0.0	0	0			
San Jose State (9/22)	0	0	0.0	0	0			
at Fresno State (9/29)	1	5	5.0	0	5			
Hawai'i (10/6)	2	10	5.0	0	5			
Colorado State (10/13)								
at Nevada (10/20)								
UNLV (10/27)								
at Boise State (11/3)								
Air Force (11/10)								
at Wyoming (11/24)								
2009	9	64	7.1	0	27			
2010	2	38	19.0	0	28			
2011	8	89	11.1	0	20			
2012	4	14	3.5	0	5			
CAREER	23	205	8.9	0	28			

#24 - COLIN LOCKETT - WR								
OPPONENT	No.	Yds.	Avg.	TD	Lg			
at Washington (9/1)	4	48	12.0	0	32			
Army (9/8)	2	11	5.5	0	10			
North Dakota (9/15)	1	37	37.0	1	37			
San Jose State (9/22)	3	73	24.3	1	40			
at Fresno State (9/29)	1	3	3.0	0	3			
Hawai'i (10/6)	-	-	-	-	-			
Colorado State (10/13)								
at Nevada (10/20)								
UNLV (10/27)								
at Boise State (11/3)								
Air Force (11/10)								
at Wyoming (11/24)								
2011	58	970	16.7	8	68			
2012	11	172	15.6	2	40			
CAREER	69	1,142	16.6	10	88			

#4 - AI	ОАМ М	UEMA -	RB		
OPPONENT	No.	Yds.	Avg.	TD	Lg
at Washington (9/1)	0	0	0.0	0	Ō
Army (9/8)	0	0	0.0	0	0
North Dakota (9/15)	0	0	0.0	0	0
San Jose State (9/22)	0	0	0.0	0	0
at Fresno State (9/29)	1	12	12.0	0	12
Hawai'i (10/6)	1	31	31.0	1	31
Colorado State (10/13)					
at Nevada (10/20)					
UNLV (10/27)					
at Boise State (11/3)					
Air Force (11/10)					
at Wyoming (11/24)					
2011	2	3	1.5	1	2
2012	2	43	21.5	1	31
CAREER	4	46	11.5	2	31

#83 - OSM OPPONENT	No.	Yds.	Avg.	TD	Lg
at Washington (9/1)	-	-	-	-	-
Army (9/8)	-	-	-	-	-
North Dakota (9/15)	-	-	-	-	-
San Jose State (9/22)	-	-	-	-	-
at Fresno State (9/29)	-	-	-	-	-
Hawai'i (10/6)	-	-	-	-	-
Colorado State (10/13)					
at Nevada (10/20)					
UNLV (10/27)					
at Boise State (11/3)					
Air Force (11/10)					
at Wyoming (11/24)					
2011	3	46	15.3	0	18
2012	-	-	-	-	-
CAREER	3	46	15.3	0	18
# <i>11</i> - ΔΓ	DAM RO	BERTS	- TE		
		Vala	Avq.	TD	10
	No.	Yds.	AVY.		LY
OPPONENT	<b>No.</b> 0	1 <b>as.</b> 0	0.0	0	<b>Lg</b> 0
OPPONENT at Washington (9/1)					
OPPONENT at Washington (9/1) Army (9/8) North Dakota (9/15)	0	0	0.0	0	Ō

North Dolesto (0/15)					
North Dakota (9/15)	1	13	13.0	0	13
San Jose State (9/22)	0	0	0.0	0	0
at Fresno State (9/29)	0	0	0.0	0	0
Hawai'i (10/6)	0	0	0.0	0	0
Colorado State (10/13)					
at Nevada (10/20)					
UNLV (10/27)					
at Boise State (11/3)					
Air Force (11/10)					
at Wyoming (11/24)					
2011	1	0	0.0	0	0
2012	1	13	13.0	0	13
CAREER	2	13	6.5	0	13
OPPONENT	No.	Yds.	Ava.	TD	1.0
OPPONENT	No.	JFFIN - ' Yds.	Avg.	TD	1.0
					Ly
at Washington (9/1)	0	0	0.0	0	C
Army (9/8)	5	132	0.0 26.4	0 0	0 57
Army (9/8) North Dakota (9/15)	5 0	132 0	0.0 26.4 0.0	0 0 0	0 57 0
Army (9/8) North Dakota (9/15) San Jose State (9/22)	5 0 1	132 0 11	0.0 26.4 0.0 11.0	0 0 0 0	0 57 0 11
Army (9/8) North Dakota (9/15) San Jose State (9/22) at Fresno State (9/29)	5 0 1 2	132 0 11 40	0.0 26.4 0.0 11.0 20.0	0 0 0 0	0 57 0 11 37
Army (9/8) North Dakota (9/15) San Jose State (9/22) at Fresno State (9/29) Hawai'i (10/6)	5 0 1	132 0 11	0.0 26.4 0.0 11.0	0 0 0 0	0 57 0 11 37
Army (9/8) North Dakota (9/15) San Jose State (9/22) at Fresno State (9/29) Hawai'i (10/6) Colorado State (10/13)	5 0 1 2	132 0 11 40	0.0 26.4 0.0 11.0 20.0	0 0 0 0	0 57 0 11 37
Army (9/8) North Dakota (9/15) San Jose State (9/22) at Fresno State (9/29) Hawai'i (10/6) Colorado State (10/13) at Nevada (10/20)	5 0 1 2	132 0 11 40	0.0 26.4 0.0 11.0 20.0	0 0 0 0	0 57 0 11 37
Army (9/8) North Dakota (9/15) San Jose State (9/22) at Fresno State (9/29) Hawai'i (10/6) Colorado State (10/13) at Nevada (10/20) UNLV (10/27)	5 0 1 2	132 0 11 40	0.0 26.4 0.0 11.0 20.0	0 0 0 0	Lg 0 57 0 11 37 15
Army (9/8) North Dakota (9/15) San Jose State (9/22) at Fresno State (9/29) Hawai'i (10/6) Colorado State (10/13) at Nevada (10/20) UNLV (10/27) at Boise State (11/3)	5 0 1 2	132 0 11 40	0.0 26.4 0.0 11.0 20.0	0 0 0 0	0 57 0 11 37
Army (9/8) North Dakota (9/15) San Jose State (9/22) at Fresno State (9/29) Hawai'i (10/6) Colorado State (10/13) at Nevada (10/20) UNLV (10/27) at Boise State (11/3) Air Force (11/10)	5 0 1 2	132 0 11 40	0.0 26.4 0.0 11.0 20.0	0 0 0 0	0 57 0 11 37
Army (9/8) North Dakota (9/15) San Jose State (9/22) at Fresno State (9/29) Hawai'i (10/6) Colorado State (10/13) at Nevada (10/20) UNLV (10/27) at Boise State (11/3)	5 0 1 2	132 0 11 40	0.0 26.4 0.0 11.0 20.0	0 0 0 0	0 57 0 11 37

CAREER	12	226	18.8	0	57
#18 - DOMIN		SANDIF	ER - WF	{	
OPPONENT	No.	Yds.	Avg.	TD	Lg
at Washington (9/1)	1	28	28.0	0	28
Army (9/8)	1	6	6.0	0	6
North Dakota (9/15)	0	0	0.0	0	0
San Jose State (9/22)	3	21	7.0	0	11
at Fresno State (9/29)	1	10	10.0	0	10
Hawai'i (10/6)	2	24	12.0	0	13
Colorado State (10/13)					
at Nevada (10/20)					
UNLV (10/27)					
at Boise State (11/3)					
Air Force (11/10)					
at Wyoming (11/24)					
2009	26	298	11.5	2	33
2010	23	263	11.4	0	29
2012	8	89	11.1	0	28
CAREER	57	650	11.4	2	33
CAREER	57	650	11.4	2	3

# **GAME-BY-GAME RECEIVING/PASSING STATS**

#85 - [	י ו פו	IELDS -	TE		
OPPONENT #05 - L	л.э. эп No.	Yds.	Avg.	TD	Lg
at Washington (9/1)	0	0	0.0	0	0
Army (9/8)	Ō	0	0.0	0	Õ
North Dakota (9/15)	Ō	0	0.0	Ō	Ō
San Jose State (9/22)	Ō	0	0.0	Ō	Ō
at Fresno State (9/29)	3	18	6.0	1	8
Hawai'i (10/6)	1	18	18.0	0	18
Colorado State (10/13)	•			Ŭ	
at Nevada (10/20)					
UNLV (10/27)					
at Boise State (11/3)					
Air Force (11/10)					
at Wyoming (11/24)					
2009	11	109	9.9	0	28
2010	2	29	14.5	1	15
2011	0	0	0.0	0	0
2012	4	36	9.0	1	18
CAREER	17	174	10.2	2	28
	- TIM V	IZZI - W	R		
OPPONENT	No.	Yds.	Avg.	TD	Lg
at Washington (9/1)	1	47	47.0	1	47
Army (9/8)	1	5	5.0	0	5
North Dakota (9/15)	0	0	0.0	0	0
San Jose State (9/22)	1	2	2.0	0	2
at Fresno State (9/29)	0	0	0.0	0	0
Hawai'i (10/6)	1	7	7.0	0	7
Colorado State (10/13)					
at Nevada (10/20)					
UNLV (10/27)					
at Boise State (11/3)					
Air Force (11/10)					
at Wyoming (11/24)					
2012	4	61	15.3	1	47
CAREER	4	61	15.3	1	47
#40 - 0	י חאם	OUNG -	ED		
OPPONENT #40 - C	No.	Yds.	Avg.	TD	Lg
at Washington (9/1)	1	-2	-2.0	0	-2
Army (9/8)	2	17	8.5	1	9
North Dakota (9/15)	1	8	8.0	0	8
San Jose State (9/22)	2	29	14.5	Ő	22
at Fresno State (9/29)	0	0	0.0	õ	0
Hawai'i (10/6)	1	1	1.0	0	1
Colorado State (10/13)		•	1.0	v	
at Nevada (10/20)					
UNLV (10/27)					
at Boise State (11/3)					
Air Force (11/10)					
at Wyoming (11/24)					
2010	0	0	0.0	0	0
2011	11	63	5.7	1	14
2012	7	53	7.6	1	22
CAREER	18	116	6.4	2	22

		#6 - AD	AM DING	GWELL - (	QB			
OPPONENT	Att.	Com.	INT	Yds.	TDs	Pct.	Long	Eff.
at Washington (9/1)	0	0	0	0	0	0.00	0	N/A
Army (9/8)	0	0	0	0	0	0.00	0	N/A
North Dakota (9/15)	0	0	0	0	0	0.00	0	N/A
San Jose State (9/22)	2	0	0	0	0	0.00	0	0.00
at Fresno State (9/29)	0	0	0	0	0	0.00	0	N/A
Hawai'i (10/6)	4	2	0	28	0	50.00	21	108.80
Colorado State (10/13)								
at Nevada (10/20)								
UNLV (10/27)								
at Boise State (11/3)								
Air Force (11/10)								
at Wyoming (11/24)								
2011	1	0	0	0	0	0.00	0	0.00
2012	6	2	0	28	0	33.33	21	72.53
						00 FT	04	00.41
CAREER	7	2	0	28	0	28.57	21	62.1
		#5 -	RYAN K	ATZ - QB				
OPPONENT	Att.	#5 -   Com.	RYAN K INT	ATZ - QB Yds.	TDs	Pct.	Long	Eff
OPPONENT at Washington (9/1)	<b>Att.</b> 19	#5 - Com. 10	RYAN K INT	ATZ - QB Yds. 128	TDs 1	<b>Pct.</b> 52.63	Long 47	Eff 121.33
OPPONENT at Washington (9/1) Army (9/8)	<b>Att.</b> 19 21	<b>#5 -</b> <b>Com.</b> 10 14	RYAN K INT 1 0	ATZ - QB Yds. 128 215	<b>TDs</b> 1	<b>Pct.</b> 52.63 66.67	<b>Long</b> 47 57	Eff 121.33 168.38
OPPONENT at Washington (9/1) Army (9/8) North Dakota (9/15)	<b>Att.</b> 19 21 18	<b>#5 -</b> <b>Com.</b> 10 14 11	RYAN K INT 1 0 0	ATZ - QB Yds. 128 215 241	<b>TDs</b> 1 1 3	<b>Pct.</b> 52.63 66.67 61.11	<b>Long</b> 47 57 44	Eff 121.33 168.38 228.58
OPPONENT at Washington (9/1) Army (9/8) North Dakota (9/15) San Jose State (9/22)	<b>Att.</b> 19 21 18 27	<b>#5 -</b> <b>Com.</b> 10 14 11 17	RYAN K INT 1 0 0 0	ATZ - QB Yds. 128 215 241 213	<b>TDs</b> 1 1 3 2	<b>Pct.</b> 52.63 66.67 61.11 62.96	<b>Long</b> 47 57 44 40	Eff 121.33 168.38 228.58 153.67
OPPONENT at Washington (9/1) Army (9/8) North Dakota (9/15) San Jose State (9/22) at Fresno State (9/29)	<b>Att.</b> 19 21 18 27 23	#5 - Com. 10 14 11 17 13	RYAN K INT 1 0 0 0 3	ATZ - QB Yds. 128 215 241 213 160	<b>TDs</b> 1 1 3 2 2	Pct. 52.63 66.67 61.11 62.96 56.52	Long 47 57 44 40 37	Eff 121.33 168.38 228.58 153.67 117.57
OPPONENT at Washington (9/1) Army (9/8) North Dakota (9/15) San Jose State (9/22) at Fresno State (9/29) Hawai'i (10/6)	<b>Att.</b> 19 21 18 27	<b>#5 -</b> <b>Com.</b> 10 14 11 17	RYAN K INT 1 0 0 0	ATZ - QB Yds. 128 215 241 213	<b>TDs</b> 1 1 3 2	<b>Pct.</b> 52.63 66.67 61.11 62.96	<b>Long</b> 47 57 44 40	Eff 121.33 168.38 228.56 153.6 117.5
OPPONENT at Washington (9/1) Army (9/8) North Dakota (9/15) San Jose State (9/22) at Fresno State (9/29) Hawai'i (10/6) Colorado State (10/13)	<b>Att.</b> 19 21 18 27 23	#5 - Com. 10 14 11 17 13	RYAN K INT 1 0 0 0 3	ATZ - QB Yds. 128 215 241 213 160	<b>TDs</b> 1 1 3 2 2	Pct. 52.63 66.67 61.11 62.96 56.52	Long 47 57 44 40 37	Eff 121.33 168.38 228.58 153.67 117.57
OPPONENT at Washington (9/1) Army (9/8) North Dakota (9/15) San Jose State (9/22) at Fresno State (9/29) Hawai'i (10/6) Colorado State (10/13) at Nevada (10/20)	<b>Att.</b> 19 21 18 27 23	#5 - Com. 10 14 11 17 13	RYAN K INT 1 0 0 0 3	ATZ - QB Yds. 128 215 241 213 160	<b>TDs</b> 1 1 3 2 2	Pct. 52.63 66.67 61.11 62.96 56.52	Long 47 57 44 40 37	Eff 121.33 168.38 228.58 153.67 117.57
OPPONENT at Washington (9/1) Army (9/8) North Dakota (9/15) San Jose State (9/22) at Fresno State (9/29) Hawai'i (10/6) Colorado State (10/13) at Nevada (10/20) UNLV (10/27)	<b>Att.</b> 19 21 18 27 23	#5 - Com. 10 14 11 17 13	RYAN K INT 1 0 0 0 3	ATZ - QB Yds. 128 215 241 213 160	<b>TDs</b> 1 1 3 2 2	Pct. 52.63 66.67 61.11 62.96 56.52	Long 47 57 44 40 37	Eff 121.33 168.38 228.58 153.67 117.57
OPPONENT at Washington (9/1) Army (9/8) North Dakota (9/15) San Jose State (9/22) at Fresno State (9/29) Hawai'i (10/6) Colorado State (10/13) at Nevada (10/20) UNLV (10/27) at Boise State (11/3)	<b>Att.</b> 19 21 18 27 23	#5 - Com. 10 14 11 17 13	RYAN K INT 1 0 0 0 3	ATZ - QB Yds. 128 215 241 213 160	<b>TDs</b> 1 1 3 2 2	Pct. 52.63 66.67 61.11 62.96 56.52	Long 47 57 44 40 37	Eff 121.33 168.38 228.58 153.67 117.57
OPPONENT at Washington (9/1) Army (9/8) North Dakota (9/15) San Jose State (9/22) at Fresno State (9/29) Hawai'i (10/6) Colorado State (10/13) at Nevada (10/20) UNLV (10/27) at Boise State (11/3) Air Force (11/10)	<b>Att.</b> 19 21 18 27 23	#5 - Com. 10 14 11 17 13	RYAN K INT 1 0 0 0 3	ATZ - QB Yds. 128 215 241 213 160	<b>TDs</b> 1 1 3 2 2	Pct. 52.63 66.67 61.11 62.96 56.52	Long 47 57 44 40 37	Eff 121.33 168.38 228.58 153.67 117.57
OPPONENT at Washington (9/1) Army (9/8) North Dakota (9/15) San Jose State (9/22) at Fresno State (9/29) Hawai'i (10/6) Colorado State (10/20) UNLV (10/27) at Boise State (11/3) Air Force (11/10) at Wyoming (11/24)	<b>Att.</b> 19 21 18 27 23	#5 - Com. 10 14 11 17 13	RYAN K INT 1 0 0 0 3	ATZ - QB Yds. 128 215 241 213 160	<b>TDs</b> 1 1 3 2 2	<b>Pct.</b> 52.63 66.67 61.11 62.96 56.52 51.72	Long 47 57 44 40 37	Eff 121.33 168.38 228.58 153.67 117.57 129.52
OPPONENT at Washington (9/1) Army (9/8) North Dakota (9/15) San Jose State (9/22) at Fresno State (9/22) Hawai'i (10/6) Colorado State (10/13) at Nevada (10/20) UNLV (10/27) at Boise State (11/3) Air Force (11/10) at Wyoming (11/24) 2009	Att. 19 21 18 27 23 29 29	#5 - Com. 10 14 11 17 13 15	RYAN K INT 1 0 0 3 0	ATZ - QB Yds. 128 215 241 213 160 190 232	TDs 1 1 3 2 2 2 2	Pct. 52.63 66.67 61.11 62.96 56.52 51.72 51.72	Long 47 57 44 40 37 36	Eff 121.3 168.3 228.5 153.6 117.5 129.5 129.5 1 136.2
OPPONENT at Washington (9/1) Army (9/8) North Dakota (9/15) San Jose State (9/22) at Fresno State (9/29) Hawai'i (10/6) Colorado State (10/13) at Nevada (10/20) UNLV (10/27) at Boise State (11/3) Air Force (11/10) at Wyoming (11/24) 2009 2010	Att. 19 21 18 27 23 29	<b>#5 -</b> <b>Com.</b> 10 14 11 17 13 15	<b>RYAN K</b> INT 1 0 0 0 3 0	ATZ - QB Yds. 128 215 241 213 160 190	TDs 1 1 3 2 2 2 2	Pct. 52.63 66.67 61.11 62.96 56.52 51.72 51.72 51.85 60.00	Long 47 57 44 40 37 36 36	Eff 121.33 168.38 228.56 153.65 117.55 129.52 136.25 136.25 127.35
OPPONENT at Washington (9/1) Army (9/8) North Dakota (9/15) San Jose State (9/22) at Fresno State (9/22) Hawai'i (10/6) Colorado State (10/13) at Nevada (10/20) UNLV (10/27) at Boise State (11/3) Air Force (11/10) at Wyoming (11/24) 2009	Att. 19 21 18 27 23 29 29 29 27 355	#5 - Com. 10 14 11 17 13 15 15	RYAN K INT 1 0 0 0 3 0 0	ATZ - QB Yds. 128 215 241 160 190 190	TDs 1 1 3 2 2 2 2 1 1 18	Pct. 52.63 66.67 61.11 62.96 56.52 51.72 51.72	Long 47 57 44 40 37 36 36 56 48	62.17 Eff 121.33 168.38 228.58 153.67 117.57 129.52 136.25 127.35 78.94 149.38

PAGE 43

# **GAME-BY-GAME KICK/PUNT RETURN STATS**

#29 - A.	C. COL		DB		
OPPONENT	No.	Yds.	Avg.	TD	Lg
at Washington (9/1)	-	-	-	-	-
Army (9/8)	-	-	-	-	-
North Dakota (9/15)	-	-	-	-	-
San Jose State (9/22)	-	-	-	-	-
at Fresno State (9/29)	-	-	-	-	-
Hawai'i (10/6)	-	-	-	-	-
Colorado State (10/13)					
at Nevada (10/20)					
UNLV (10/27)					
at Boise State (11/3)					
Air Force (11/10)					
at Wyoming (11/24)					
2011	1	18	18.0	0	18
2012	-	-	-	-	-
CAREER	1	18	18.0	0	18

#34 - WALTER KAZEE - RB								
OPPONENT	No.	Yds.	Avg.	TD	Lg			
at Washington (9/1)	0	0	0.0	0	Ō			
Army (9/8)	0	0	0.0	0	0			
North Dakota (9/15)	0	0	0.0	0	0			
San Jose State (9/22)	0	0	0.0	0	0			
at Fresno State (9/29)	0	0	0.0	0	0			
Hawai'i (10/6)	0	0	0.0	0	0			
Colorado State (10/13)								
at Nevada (10/20)								
UNLV (10/27)								
at Boise State (11/3)								
Air Force (11/10)								
at Wyoming (11/24)								
2009	5	85	17.0	0	25			
2010	4	65	16.3	0	24			
2011	4	51	12.8	0	15			
2012	0	0	0.0	0	0			
CAREER	13	201	15.5	0	25			

#24 - COLIN LOCKETT - WR								
OPPONENT	No.	Yds.	Avg.	TD	Lg			
at Washington (9/1)	1	19	19.0	0	19			
Army (9/8)	2	121	60.5	1	96			
North Dakota (9/15)	4	119	29.8	0	39			
San Jose State (9/22)	5	96	19.2	0	25			
at Fresno State (9/29)	7	102	14.6	0	22			
Hawai'i (10/6)	-	-	-	-	-			
Colorado State (10/13)								
at Nevada (10/20)								
UNLV (10/27)								
at Boise State (11/3)								
Air Force (11/10)								
at Wyoming (11/24)								
2010	0	0	0.0	0	0			
2011	31	678	21.9	1	94			
2012	19	457	24.1	1	96			
CAREER	50	1,135	22.7	2	96			

#18 - DOMI		SANDIF	ER - WF	2	
OPPONENT	No.	Yds.	Avg.	TD	Lg
at Washington (9/1)	0	0	0.0	0	Ō
Army (9/8)	0	0	0.0	0	0
North Dakota (9/15)	0	0	0.0	0	0
San Jose State (9/22)	0	0	0.0	0	0
at Fresno State (9/29)	0	0	0.0	0	0
Hawai'i (10/6)	0	0	0.0	0	0
Colorado State (10/13)					
at Nevada (10/20)					
UNLV (10/27)					
at Boise State (11/3)					
Air Force (11/10)					
at Wyoming (11/24)					
2009	0	0	0.0	0	0
2010	2	25	12.5	0	21
2012	0	0	0.0	0	0
CAREER	2	25	12.5	0	21

#39 - RI	ENE SI	LUANO	- DB		
OPPONENT	No.	Yds.	Avg.	TD	Lg
at Washington (9/1)	0	0	0.0	0	Ō
Army (9/8)	0	0	0.0	0	0
North Dakota (9/15)	0	0	0.0	0	0
San Jose State (9/22)	0	0	0.0	0	0
at Fresno State (9/29)	0	0	0.0	0	0
Hawai'i (10/6)	0	0	0.0	0	0
Colorado State (10/13)					
at Nevada (10/20)					
UNLV (10/27)					
at Boise State (11/3)					
Air Force (11/10)					
at Wyoming (11/24)					
2010	0	0	0.0	0	0
2011	1	12	12.0	0	12
2012	0	0	0.0	0	0
CAREER	1	12	12.0	0	12

#33 - BRA	NDON	WRIGH	T - DB		
OPPONENT	No.	Yds.	Avg.	TD	Lg
at Washington (9/1)	3	91	30.3	0	51
Army (9/8)	0	0	0.0	0	0
North Dakota (9/15)	1	1	1.0	0	1
San Jose State (9/22)	1	17	17.0	0	17
at Fresno State (9/29)	0	0	0.0	0	0
Hawai'i (10/6)	2	42	21.0	0	24
Colorado State (10/13)					
at Nevada (10/20)					
UNLV (10/27)					
at Boise State (11/3)					
Air Force (11/10)					
at Wyoming (11/24)					
2012	7	151	21.6	0	51
CAREER	7	151	21.6	0	51

OPPONENT	No.	Yds.	Avg.	TD	Lg
at Washington (9/1)	0	0	0.0	0	Ō
Army (9/8)	0	0	0.0	0	0
North Dakota (9/15)	0	0	0.0	0	0
San Jose State (9/22)	0	0	0.0	0	0
at Fresno State (9/29)	0	0	0.0	0	0
Hawai'i (10/6)	0	0	0.0	0	0
Colorado State (10/13)					
at Nevada (10/20)					
UNLV (10/27)					
at Boise State (11/3)					
Air Force (11/10)					
at Wyoming (11/24)					
2009	0	0	0.0	0	0
2010	5	46	9.2	0	23
2011	12	70	5.8	0	26
2012	0	0	0.0	0	0
CAREER	17	116	6.8	0	26
#18 - DOMIN		SANDIF	ER - WF	2	
OPPONENT	M.		Avg.	TD	Lg
OFFUNENT	No.	Yds.	Avy.		
	NO. 0	Yds. 0	0.0	0	
at Washington (9/1)					0
at Washington (9/1) Army (9/8)	0	0	0.0	0	0 0
at Washington (9/1) Army (9/8) North Dakota (9/15)	0 0	0 0	0.0 0.0	0 0	0 0 0
at Washington (9/1) Army (9/8) North Dakota (9/15) San Jose State (9/22)	0 0 0	0 0 0	0.0 0.0 0.0	0 0 0	0 0 0 0
at Washington (9/1) Army (9/8) North Dakota (9/15) San Jose State (9/22) at Fresno State (9/29)	0 0 0 0	0 0 0 0	0.0 0.0 0.0 0.0	0 0 0 0	0 0 0 0
at Washington (9/1) Army (9/8) North Dakota (9/15) San Jose State (9/22) at Fresno State (9/29) Hawai'i (10/6)	0 0 0 0 0	0 0 0 0 0	0.0 0.0 0.0 0.0 0.0 0.0	0 0 0 0	0 0 0 0 0 0
at Washington (9/1) Army (9/8) North Dakota (9/15) San Jose State (9/22) at Fresno State (9/29) Hawai'i (10/6) Colorado State (10/13)	0 0 0 0 0	0 0 0 0 0	0.0 0.0 0.0 0.0 0.0 0.0	0 0 0 0	0 0 0 0
at Washington (9/1) Army (9/8) North Dakota (9/15) San Jose State (9/22) at Fresno State (9/29) Hawai'i (10/6) Colorado State (10/13) at Nevada (10/20)	0 0 0 0 0	0 0 0 0 0	0.0 0.0 0.0 0.0 0.0 0.0	0 0 0 0	0 0 0 0
at Washington (9/1) Army (9/8) North Dakota (9/15) San Jose State (9/22) at Fresno State (9/29) Hawai'i (10/6) Colorado State (10/13) at Nevada (10/20) UNLV (10/27)	0 0 0 0 0	0 0 0 0 0	0.0 0.0 0.0 0.0 0.0 0.0	0 0 0 0	0 0 0 0
at Washington (9/1) Army (9/8) North Dakota (9/15) San Jose State (9/22) at Fresno State (9/29) Hawai'i (10/6) Colorado State (10/13) at Nevada (10/20) UNLV (10/27) at Boise State (11/3) Air Force (11/10)	0 0 0 0 0	0 0 0 0 0	0.0 0.0 0.0 0.0 0.0 0.0	0 0 0 0	0 0 0 0

PAGE 44

at Wyoming (11/24)					
2009	0	0	0.0	0	0
2010	3	6	2.0	0	6
2012	0	0	0.0	0	0
CAREER	3	6	2.0	0	6

OPPONENT	No.	Yds.	Avg.	TD	Lg
at Washington (9/1)	0	0	0.0	0	Õ
Army (9/8)	0	0	0.0	0	0
North Dakota (9/15)	1	20	20.0	0	20
San Jose State (9/22)	2	12	6.0	0	10
at Fresno State (9/29)	0	0	0.0	0	0
Hawai'i (10/6)	4	38	9.5	0	28
Colorado State (10/13)					
at Nevada (10/20)					
UNLV (10/27)					
at Boise State (11/3)					
Air Force (11/10)					
at Wyoming (11/24)					
2012	7	70	10.0	0	28
CAREER	7	70	10.0	0	28

# **GAME-BY-GAME PUNTING STATISTICS**

				<b>#77 -</b> .	JOEL ALI	FSI - P					
OPPONENT	No.	Yards	Avq.	Long	TB	FC	In.20	50+	Blk.	Net Yds.	Net Ava.
at Washington (9/1)	2	98	49.0	56	0	1	0	1	0	98	49.0
Army (9/8)	-	-	-	-	-	-	-	-	-	-	-
North Dakota (9/15)	-	-	-	-	-	-	-	-	-	-	-
San Jose State (9/22)	4	163	40.8	48	0	3	1	0	0	163	40.8
at Fresno State (9/29)	-	-	-	-	-	-	-	-	-	-	-
Hawai'i (10/6)	-	-	-	-	-	-	-	-	-	-	-
Colorado State (10/13)											
at Nevada (10/20)											
UNLV (10/27)											
at Boise State (11/3)											
Air Force (11/10)											
at Wyoming (11/24)											
2012	6	261	43.5	56	0	4	1	1	0	261	43.5
CAREER	6	261	43.5	56	0	4	1	1	0	261	43.5
					YAN KAT						
OPPONENT	No.	Yards	Avg.	Long	TB	FC	In.20	50+	Blk.	Net Yds.	Net Avg.
at Washington (9/1)	1	29	29.0	29	0	0	1	0	0	29	29.0
Army (9/8)	-	-	-	-	-	-	-	-	-	-	-
North Dakota (9/15)	-	-	-	-	-	-	-	-	-	-	-
San Jose State (9/22)	-	-	-	-	-	-	-	-	-	-	-
at Fresno State (9/29)	-	-	-	-	-	-	-	-	-	-	-
Hawai'i (10/6)	-	-	-	-	-	-	-	-	-	-	-
Colorado State (10/13)											
at Nevada (10/20)											
UNLV (10/27)											
at Boise State (11/3)											
Air Force (11/10)											
at Wyoming (11/24)											
2012	1	29	29.0	29	0	0	1	0	0	29	29.0
CAREER	1	29	29.0	29	0	0	1	0	0	29	29.0
			#1	7 - SEAML			K/D				
OPPONENT	No.	Yards	Avq.	Long		FC	- N/P In.20	50+	Blk.	Net Yds.	Net Avg.
at Washington (9/1)	-	10105	Avg.	Long				- 507	- DIK.	-	Net Avg.
Army (9/8)	4	146	36.5	42	1	2	1	0	0	127	31.8
North Dakota (9/15)	2	96	48.0	42 51	0	2	1	1	0	96	58.0
San Jose State (9/22)	-	- 90	40.0	-	-	-	-	-	-	- 90	- 50.0
at Fresno State (9/29)	5	220	44.0	51	0	1	1	2	0	207	41.4
Hawai'i (10/6)	6	220	38.0	50	1	0	1	1	0	182	30.3
Colorado State (10/13)	0	220	50.0	50	1	0	1	1	0	102	00.0
at Nevada (10/20)											
UNLV (10/27)											
at Boise State (11/3)											
Air Force (11/10)											
at Wyoming (11/24)											
2012	17	690	40.6	51	2	5	4	4	0	612	36.0
CAREER	17	690	40.6	51	2	5	4	4	0	612	36.0
VANLEN	17	090	40.0	JI	2	5	4	4	U	012	30.0

# **GAME-BY-GAME KICKING STATISTICS**

					9 - WES		K/P						
	E	Extra Poi	nts	F	ield Goa	ls		Total			Kickoffs		
OPPONENT	Made	Att.	Pct.	Made	Att.	Pct.	Long	Pts.	No.	Yards	Avg.	TB	OB
at Washington (9/1)	0	0	N/A	0	0	N/A	Ō	0	3	154	51.3	0	0
Army (9/8)	-	-	-	-	-	-	-	-	-	-	-	-	-
North Dakota (9/15)	-	-	-	-	-	-	-	-	-	-	-	-	-
San Jose State (9/22)	-	-	-	-	-	-	-	-	2	116	58.0	0	0
at Fresno State (9/29)	-	-	-	-	-	-	-	-	-	-	-	-	-
Hawai'i (10/6)	-	-	-	-	-	-	-	-	-	-	-	-	-
Colorado State (10/13)													
at Nevada (10/20)													
UNLV (10/27)													
at Boise State (11/3)													
Air Force (11/10)													
at Wyoming (11/24)													
2012	0	0	N/A	0	0	N/A	0	0	5	270	54.0	0	0
CAREER	0	0	N/A	0	0	N/A	0	0	5	270	54.0	0	0

		Extra Po	inte		- CHANC		DEN - K	Total			Kickoffs		
OPPONENT	Made	Att.	Pct.	Made	Att.	Pct.	Lona	Pts.	No.	Yards	Avq.	тв	ОВ
at Washington (9/1)	-	-	-	-	-	-		-	-	-		-	-
Army (9/8)	6	6	1.000	0	2	.000	0	6	0	0	0.0	0	0
North Dakota (9/15)	7	7	1.000	0	1	.000	0	7	0	0	0.0	0	0
San Jose State (9/22)	4	4	1.000	2	2	1.000	41	10	5	252	50.4	0	Ō
at Fresno State (9/29)	4	5	.800	0	0	N/A	N/A	4	0	0	0.0	0	0
Hawai'i (10/6)	7	7	1.000	1	1	1.000	35	10	0	0	0.0	0	0
Colorado State (10/13)													
at Nevada (10/20)													
UNLV (10/27)													
at Boise State (11/3)													
Air Force (11/10)													
at Wyoming (11/24)													
2012	28	29	.966	3	6	.500	41	37	5	252	50,4	0	0
CAREER	28	29	.966	3	6	.500	41	37	5	252	50.4	0	0
				#17 - S	EAMUS I	MCMOR	ROW - K/P						
		Extra Po	ints	-	EAMUS I Field Goa		ROW - K/P	Total			Kickoffs		
OPPONENT	Made	Extra Po Att.	ints Pct.	-			ROW - K/P Long	Total Pts.	No.	Yards	Kickoffs Avg.	TB	OB
at Washington (9/1)	-	Att.	Pct.	F Made	ield Goa Att.	els Pct.	Long	Pts.	-	-	Avg.	-	-
at Washington (9/1) Army (9/8)	-0	Att.	Pct.	F Made - 0	Field Goa Att.	nis Pct. - N/A	Long - 0	Pts. - 0	-7	438	Avg.	- 3	- 0
at Washington (9/1) Army (9/8) North Dakota (9/15)	-	Att.	Pct.	F Made	ield Goa Att.	els Pct.	Long	Pts.	-	-	Avg.	-	-
at Washington (9/1) Army (9/8) North Dakota (9/15) San Jose State (9/22)	0	Att. 0 0	Pct. N/A N/A	<b>Made</b> - 0 0 -	Field Goa Att. 0 0	N/A N/A	Long - 0 0	Pts. - 0	- 7 8	438 500	Avg. 62.6 62.5	- 3 6	0
at Washington (9/1) Army (9/8) North Dakota (9/15) San Jose State (9/22) at Fresno State (9/29)	- 0 0 - 0	Att. 0 0 - 0	Pct. - N/A N/A - N/A	F Made - 0 0 - 0	Field Goa Att. 0 0 - 0	nls Pct. N/A N/A - N/A	Long 0 0 - 0	Pts. 0 0 - 0	- 7 8 - 7	438 500 435	Avg. 62.6 62.5 - 62.1	- 3 6 - 2	- 0 0 - 0
at Washington (9/1) Army (9/8) North Dakota (9/15) San Jose State (9/22) at Fresno State (9/29) Hawai'i (10/6)	0	Att. 0 0	Pct. N/A N/A	<b>Made</b> - 0 0 -	Field Goa Att. 0 0	N/A N/A	Long - 0 0	Pts. 0 0	- 7 8	438 500	Avg. 62.6 62.5	- 3 6	0
at Washington (9/1) Army (9/8) North Dakota (9/15) San Jose State (9/22) at Fresno State (9/29)	- 0 0 - 0	Att. 0 0 - 0	Pct. - N/A N/A - N/A	F Made - 0 0 - 0	Field Goa Att. 0 0 - 0	nls Pct. N/A N/A - N/A	Long 0 0 - 0	Pts. 0 0 - 0	- 7 8 - 7	438 500 435	Avg. 62.6 62.5 - 62.1	- 3 6 - 2	- 0 0 - 0
at Washington (9/1) Army (9/8) North Dakota (9/15) San Jose State (9/22) at Fresno State (9/29) Hawai'i (10/6)	- 0 0 - 0	Att. 0 0 - 0	Pct. - N/A N/A - N/A	F Made - 0 0 - 0	Field Goa Att. 0 0 - 0	nls Pct. N/A N/A - N/A	Long 0 0 - 0	Pts. 0 0 - 0	- 7 8 - 7	438 500 435	Avg. 62.6 62.5 - 62.1	- 3 6 - 2	- 0 0 - 0
at Washington (9/1) Army (9/8) North Dakota (9/15) San Jose State (9/22) at Fresno State (9/29) Hawai'i (10/6) Colorado State (10/13)	- 0 0 - 0	Att. 0 0 - 0	Pct. - N/A N/A - N/A	F Made - 0 0 - 0	Field Goa Att. 0 0 - 0	nls Pct. N/A N/A - N/A	Long 0 0 - 0	Pts. 0 0 - 0	- 7 8 - 7	438 500 435	Avg. 62.6 62.5 - 62.1	- 3 6 - 2	- 0 0 - 0
at Washington (9/1) Army (9/8) North Dakota (9/15) San Jose State (9/22) at Fresno State (9/29) Hawai'i (10/6) Colorado State (10/13) at Nevada (10/20)	- 0 0 - 0	Att. 0 0 - 0	Pct. - N/A N/A - N/A	F Made - 0 0 - 0	Field Goa Att. 0 0 - 0	nls Pct. N/A N/A - N/A	Long 0 0 - 0	Pts. 0 0 - 0	- 7 8 - 7	438 500 435	Avg. 62.6 62.5 - 62.1	- 3 6 - 2	- 0 0 - 0
at Washington (9/1) Army (9/8) North Dakota (9/15) San Jose State (9/22) at Fresno State (9/29) Hawai'i (10/6) Colorado State (10/13) at Nevada (10/20) UNLV (10/27)	- 0 0 - 0	Att. 0 0 - 0	Pct. - N/A N/A - N/A	F Made - 0 0 - 0	Field Goa Att. 0 0 - 0	nls Pct. N/A N/A - N/A	Long 0 0 - 0	Pts. 0 0 - 0	- 7 8 - 7	438 500 435	Avg. 62.6 62.5 - 62.1	- 3 6 - 2	- 0 0 - 0
at Washington (9/1) Army (9/8) North Dakota (9/15) San Jose State (9/22) at Fresno State (9/29) Hawai'i (10/6) Colorado State (10/13) at Nevada (10/20) UNLV (10/27) at Boise State (11/3) Air Force (11/10) at Wyoming (11/24)	- 0 0 - 0	Att. 0 0 - 0	Pct. N/A N/A N/A N/A	F Made - 0 0 - 0	Field Goa Att. 0 0 - 0	nis Pct. N/A N/A N/A N/A	Long 0 0 - 0	Pts. 0 0 - 0	- 7 8 - 7	438 500 - 435 551	Avg. 62.6 62.5 62.1 61.2	- 3 6 - 2 0	- 0 - 0 0
at Washington (9/1) Army (9/8) North Dakota (9/15) San Jose State (9/22) at Fresno State (9/29) Hawai'i (10/6) Colorado State (10/13) at Nevada (10/20) UNLV (10/27) at Boise State (11/3) Air Force (11/10) at Wyoming (11/24) <b>2012</b>	- 0 0 0 0	Att. - 0 0 - 0 0 0 0	Pct. N/A N/A N/A N/A	F Made - 0 0 - 0 0 0 0 0 0 0 0 0 0 0 0 0 0 0	Field Goa Att. 0 0 - 0	N/A N/A N/A N/A N/A	Long - 0 0 - 0 0 0	Pts. 0 0 - 0	- 7 8 - 7 9	438 500 - 435 551	Avg. 62.6 62.5 62.1 61.2 62.1	- 3 6 - 2 0	- 0 0 - 0 0
at Washington (9/1) Army (9/8) North Dakota (9/15) San Jose State (9/22) at Fresno State (9/29) Hawai'i (10/6) Colorado State (10/13) at Nevada (10/20) UNLV (10/27) at Boise State (11/3) Air Force (11/10) at Wyoming (11/24)	- 0 0 - 0	Att. 0 0 - 0 0	Pct. N/A N/A N/A N/A	F Made - 0 0 - 0	Field Goz Att. 0 0 - 0 0	nis Pct. N/A N/A N/A N/A	Long - 0 - 0 0	Pts. - 0 0 - 0 0	- 7 8 - 7 9	438 500 - 435 551	Avg. 62.6 62.5 62.1 61.2	- 3 6 - 2 0	- 0 - 0 0

# **GAME-BY-GAME DEFENSIVE STATISTICS**

#2	6 - M	ARC	us /		EWS -	DB			
OPPONENT	U	Α	Т	TFL		INTF	PBU	FF I	FR
at UW (9/1)	0	0	0	0.0	0.0	0	1	0	0
Army (9/8)	1	1	2	0.0	0.0	0	0	0	0
UND (9/15)	1	0	1	0.0	0.0	0	0	0	0
SJSU (9/22)	1	0	1	0.0	0.0	0	0	0	1
at FS (9/29)	0	2	2	0.0	0.0	0	0	0	0
Hawai'i (10/6)	0	0	0	0.0	0.0	0	0	0	0
CSU (10/13)									
at Nev. (10/20)									
UNLV (10/27) at BSU (11/3)									
AFA (11/10)									
at Wyo. (11/24)									
2010	20	13	33	1.5	0.0	0	5	0	0
2011	14	7	21	1.0	0.0	1	1	1	1
2012	3	3	6	0.0	0.0	0	1	0	1
CAREER	37	23	60	2.5	0.0	1	7	1	2
:	#44 •	RO	B AN	DRE\	NS-L	в			
OPPONENT	U	Α	Т	TFL	SK	INT F	-	FF	_
at UW (9/1)	0	0	0	0.0	0.0	0	0	0	0
Army (9/8)	1	0	1	0.0	0.0	0	0	0	0
UND (9/15)	0	0	0	0.0	0.0	0	0	0	0
SJSU (9/22) at FS (9/29)	0 1	0 2	0 3	0.0 0.0	0.0 0.0	0 0	1 0	0 0	0 0
Hawai'i (10/6)	2	1	3	0.0	0.0	0	0	0	0
CSU (10/13)	2	I	0	0.0	0.0	0	0	0	U
at Nev. (10/20)									
UNLV (10/27)									
at BSU (11/3)									
AFA (11/10)									
at Wyo. (11/24)									
2009	1	1	2	0.0	0.0	0	0	0	0
2010	21	13	34	1.5	1.0	0	2	1	0
2011	10	7	17	1.0	0.0	0	0	1	1
2012	4	3	7	0.5	0.0	0	1	0	0
CAREER	36	24	60	3.0	1.0	0	3	2	1
;	#90 ·	EVE	ERET		ED - D				
OPPONENT	#90 · U	EVE A	ERET T	T BEI TFL	ED - D SK		PBU	FF	FR
OPPONENT at UW (9/1)	U -	A -	Т -	TFL -	SK	INT F	-	-	-
OPPONENT at UW (9/1) Army (9/8)	U - 0	<b>A</b> - 0	т - 0	<b>TFL</b> - 0.0	<b>SK</b> - 0.0	INT F - 0	- 0	-0	- 0
OPPONENT at UW (9/1) Army (9/8) UND (9/15)	U - 0 0	<b>A</b> - 0 0	<b>T</b> 0 0	TFL -	<b>SK</b> 0.0 0.0	0 0	- 0 0	- 0 0	- 0 0
OPPONENT at UW (9/1) Army (9/8) UND (9/15) SJSU (9/22)	U 0 0	A - 0 0	T 0 0	- 0.0 0.0 -	<b>SK</b> 0.0 0.0	0 0 -	- 0 0 -	0 0	0
OPPONENT at UW (9/1) Army (9/8) UND (9/15) SJSU (9/22) at FS (9/29)	U 0 0 - 1	A 0 0 1	T 0 0 2	TFL 0.0 0.0 - 1.0	SK 0.0 0.0 - 0.0	0 0 0 - 0	0 0 - 0	- 0 0 - 0	- 0 - 0
OPPONENT at UW (9/1) Army (9/8) UND (9/15) SJSU (9/22) at FS (9/29) Hawai'i (10/6)	U 0 0	A - 0 0	T 0 0	- 0.0 0.0 -	<b>SK</b> 0.0 0.0	0 0 -	- 0 0 -	0 0	0
OPPONENT at UW (9/1) Army (9/8) UND (9/15) SJSU (9/22) at FS (9/29) Hawai'i (10/6) CSU (10/13)	U 0 0 - 1	A 0 0 1	T 0 0 2	TFL 0.0 0.0 - 1.0	SK 0.0 0.0 - 0.0	0 0 0 - 0	0 0 - 0	- 0 0 - 0	- 0 - 0
OPPONENT at UW (9/1) Army (9/8) UND (9/15) SJSU (9/22) at FS (9/29) Hawai'i (10/6) CSU (10/13) at Nev. (10/20)	U 0 0 - 1	A 0 0 1	T 0 0 2	TFL 0.0 0.0 - 1.0	SK 0.0 0.0 - 0.0	0 0 0 - 0	0 0 - 0	- 0 0 - 0	- 0 - 0
OPPONENT at UW (9/1) Army (9/8) UND (9/15) SJSU (9/22) at FS (9/29) Hawai'i (10/6) CSU (10/13) at Nev. (10/20) UNLV (10/27)	U 0 0 - 1	A 0 0 1	T 0 0 2	TFL 0.0 0.0 - 1.0	SK 0.0 0.0 - 0.0	0 0 0 - 0	0 0 - 0	- 0 0 - 0	- 0 - 0
OPPONENT at UW (9/1) Army (9/8) UND (9/15) SJSU (9/22) at FS (9/29) Hawai'i (10/6) CSU (10/13) at Nev. (10/20) UNLV (10/27) at BSU (11/3)	U 0 0 - 1	A 0 0 1	T 0 0 2	TFL 0.0 0.0 - 1.0	SK 0.0 0.0 - 0.0	0 0 0 - 0	0 0 - 0	- 0 0 - 0	- 0 - 0
OPPONENT at UW (9/1) Army (9/8) UND (9/15) SJSU (9/22) at FS (9/29) Hawai'i (10/6) CSU (10/13) at Nev. (10/20) UNLV (10/27)	U 0 0 - 1	A 0 0 1	T 0 0 2	TFL 0.0 0.0 - 1.0	SK 0.0 0.0 - 0.0	0 0 0 - 0	0 0 - 0	- 0 0 - 0	- 0 - 0
OPPONENT at UW (9/1) Army (9/8) UND (9/15) SJSU (9/22) at FS (9/29) Hawai'i (10/6) CSU (10/13) at Nev. (10/20) UNLV (10/27) at BSU (11/3) AFA (11/10)	U 0 0 - 1	A 0 0 1	T 0 0 2	TFL 0.0 0.0 - 1.0	SK 0.0 0.0 - 0.0	0 0 0 - 0	0 0 - 0	- 0 0 - 0	- 0 - 0
OPPONENT at UW (9/1) Army (9/8) UND (9/15) SJSU (9/22) at FS (9/29) Hawai'i (10/6) CSU (10/13) at Nev. (10/20) UNLV (10/27) at BSU (11/3) AFA (11/10) at Wyo. (11/24)	U 0 1 0	A 0 1 1	T 0 0 2 1	TFL 0.0 0.0 1.0 0.5	SK 0.0 0.0 0.0 0.0	0 0 0 0	- 0 - 0 0	- 0 - 0 0	- 0 - 0 0
OPPONENT           at UW (9/1)           Army (9/8)           UND (9/15)           SJSU (9/22)           at FS (9/29)           Hawai'i (10/6)           CSU (10/13)           at Nev. (10/20)           UNLV (10/27)           at BSU (11/3)           AFA (11/10)           at Wyo. (11/24)           2011	U 0 0 1 0	A 0 1 1 1	T 0 2 1	TFL 0.0 0.0 1.0 0.5	SK 0.0 0.0 0.0 0.0	<b>NT F</b> 0 0 - 0 0	- 0 - 0 0	0 0 0 0	- 0 - 0 0
OPPONENT           at UW (9/1)           Army (9/8)           UND (9/15)           SJSU (9/22)           at FS (9/29)           Hawai'i (10/6)           CSU (10/13)           at Nev. (10/20)           UNLV (10/27)           at BSU (11/3)           AFA (11/10)           at Wyo. (11/24)           2011	U 0 0 1 1 0	A 0 1 1 1 1	T 0 0 2 1 1	TFL 0.0 0.0 1.0 0.5 1.0 1.5 2.5	SK 0.0 0.0 0.0 0.0 0.0 1.0 0.0	NT F 0 0 0 - 0 0	- 0 - 0 0	0 0 0 0 0	- 0 0 0 0
OPPONENT           at UW (9/1)           Army (9/8)           UND (9/15)           SJSU (9/22)           at FS (9/29)           Hawai'i (10/6)           CSU (10/13)           at Nev. (10/20)           UNLV (10/27)           at BSU (11/3)           AFA (11/10)           at Wyo. (11/24)           2011	U 0 0 1 1 0	A 0 1 1 1 1	T 0 0 2 1 1	TFL 0.0 0.0 1.0 0.5 1.0 1.5 2.5	SK 0.0 0.0 0.0 0.0 0.0	NT F 0 0 - 0 0 0 0	- 0 0 0 0	0 0 0 0 0	- 0 0 0 0 0
OPPONENT at UW (9/1) Army (9/8) UND (9/15) SJSU (9/22) at FS (9/29) Hawai'i (10/6) CSU (10/13) at Nev. (10/20) UNLV (10/27) at BSU (11/3) AFA (11/10) at Wyo. (11/24) 2011 2012 CAREER	U 0 1 1 0 1 1 2 #2	A 0 0 1 1 1 1 1 2 3 0 - N	T 0 0 2 1 1	TFL 0.0 0.0 1.0 0.5 1.0 1.5 2.5 ERHE	SK 0.0 0.0 0.0 0.0 0.0 1.0 0.0 0.0 5 - DB	NT F 0 0 - 0 0 0 0	- 0 0 0 0	- 0 - 0 0 0	- 0 0 0 0 0
OPPONENT           at UW (9/1)           Army (9/8)           UND (9/15)           SJSU (9/22)           at FS (9/29)           Hawai'i (10/6)           CSU (10/13)           at Nev. (10/20)           UNLV (10/27)           at BSU (11/3)           AFA (11/10)           at Wyo. (11/24)           2011           CAREER           OPPONENT           at UW (9/1)           Army (9/8)	U 0 0 1 1 0 1 1 2 #2 U	A 0 0 1 1 1 1 1 2 3 0 - N A	T 0 0 2 1 1 2 3 5 5 AT B T	TFL - 0.0 0.0 - 1.0 0.5 1.0 1.5 2.5 ERHE TFL	SK   0.0 0.0 0.0 0.0 0.0 1.0 0.0 0.0 5.0 B	NT F	- 0 0 0 0 0	- 0 0 0 0 0 0 0 0	- 0 0 0 0 0 0 0 0 0 0
OPPONENT           at UW (9/1)           Army (9/8)           UND (9/15)           SJSU (9/22)           at FS (9/29)           Hawai'i (10/6)           CSU (10/13)           at Nev. (10/20)           UNLV (10/27)           at BSU (11/3)           AFA (11/10)           at Wyo. (11/24)           2011           2012           CAREER           OPPONENT           at UW (9/1)           Army (9/8)           UND (9/15)	U 0 0 1 1 0 1 0 1 1 2 <b>#2</b> U 5 10 2	A 0 0 1 1 1 1 1 2 3 0 - N A 3 4 2	T 0 0 2 1 1 2 3 5 5 AT B T 8 14 4	TFL 0.0 0.0 1.0 0.5 1.0 0.5 1.0 1.5 2.5 ERHE TFL 1.0 1.0 0.0	SK 0.0 0.0 0.0 0.0 0.0 0.0 0.0 0.0 0.0 0.	NT F - 0 0 - 0 0 0 0 0 0 0 0 0 0	- 0 0 0 0 0 0 0 0 0 0 0 1 1	- 0 0 0 0 0 0 <b>0</b> <b>0</b> <b>0</b> <b>0</b>	- 0 0 0 0 0 0 0 0 0 0 0
OPPONENT at UW (9/1) Army (9/8) UND (9/15) SJSU (9/22) at FS (9/29) Hawai'i (10/6) CSU (10/13) at Nev. (10/20) UNLV (10/27) at BSU (11/3) AFA (11/10) at Wyo. (11/24) 2011 2012 CAREER OPPONENT at UW (9/1) Army (9/8) UND (9/15) SJSU (9/22)	U 0 0 1 1 0 1 1 0 4 2 5 10 2 5	A 0 0 1 1 1 1 1 2 3 3 0 - N A 3 4 2 0	T 0 0 2 1 1 2 3 5 5 AT B T 8 14 4 5	TFL 0.0 0.0 1.0 0.5 1.0 1.0 1.5 2.5 ERHE FL 1.0 1.0 0.0 0.0 0.0	SK 0.0 0.0 0.0 0.0 0.0 0.0 0.0 0.0 0.0 0.	NT F 0 0 0 0 0 0 0 0 0 0 0 0 0 0 0 0 0 0 0	- 0 0 0 0 0 0 0 0 0 1 1 0	- 0 0 0 0 0 <b>0</b> <b>0</b> <b>0</b> <b>0</b> <b>0</b> 0 0 0 0 0	- 0 0 0 0 0 0 0 0 0 0 0 0 0 0 0
OPPONENT at UW (9/1) Army (9/8) UND (9/15) SJSU (9/22) at FS (9/29) Hawai'i (10/6) CSU (10/13) at Nev. (10/20) UNLV (10/27) at BSU (11/3) AFA (11/10) at Wyo. (11/24) 2011 2012 CAREER OPPONENT at UW (9/1) Army (9/8) UND (9/15) SJSU (9/22) at FS (9/29)	U 0 0 1 1 0 1 1 0 4 2 5 10 2 5 3	A 0 0 1 1 1 1 1 2 3 0 - N A 3 4 2 0 3	T 0 0 2 1 1 2 3 5 <b>AT B</b> T 8 14 4 5 6	TFL 0.0 0.0 1.0 0.5 1.0 1.0 1.0 1.5 2.5 ERHE TFL 1.0 0.0 0.0 0.0 0.0	SK 0.0 0.0 0.0 0.0 0.0 0.0 0.0 0.0 0.0 0.	NT F 0 0 0 0 0 0 0 0 0 0 0 0 0 0 0 0 0 0 0	- 0 0 0 0 0 0 0 0 1 1 0 0 0	- 0 0 0 0 0 0 0 0 0 0 0 0 0 0 0 0 0 0 0	- 0 0 0 0 0 0 0 0 0 0 0 0 0 0 0 0 0 0
OPPONENT           at UW (9/1)           Army (9/8)           UND (9/15)           SJSU (9/22)           at FS (9/29)           Hawai'i (10/6)           CSU (10/13)           at Nev. (10/20)           UNLV (10/27)           at BSU (11/3)           AFA (11/10)           at Wyo. (11/24)           2011           2012           CAREER           OPPONENT           at UW (9/1)           Army (9/8)           UND (9/15)           SJSU (9/22)           at FS (9/29)           Hawai'i (10/6)	U 0 0 1 1 0 1 1 0 4 2 5 10 2 5	A 0 0 1 1 1 1 1 2 3 3 0 - N A 3 4 2 0	T 0 0 2 1 1 2 3 5 5 AT B T 8 14 4 5	TFL 0.0 0.0 1.0 0.5 1.0 1.0 1.5 2.5 ERHE FL 1.0 1.0 0.0 0.0 0.0	SK 0.0 0.0 0.0 0.0 0.0 0.0 0.0 0.0 0.0 0.	NT F 0 0 0 0 0 0 0 0 0 0 0 0 0 0 0 0 0 0 0	- 0 0 0 0 0 0 0 0 0 1 1 0	- 0 0 0 0 0 <b>0</b> <b>0</b> <b>0</b> <b>0</b> <b>0</b> 0 0 0 0 0	- 0 0 0 0 0 0 0 0 0 0 0 0 0 0 0
OPPONENT           at UW (9/1)           Army (9/8)           UND (9/15)           SJSU (9/22)           at FS (9/29)           Hawaïi (10/6)           CSU (10/13)           at Nev. (10/20)           UNLV (10/27)           at BSU (11/3)           AFA (11/10)           at Wyo. (11/24)           2011           2012           CAREER           OPPONENT           at UW (9/1)           Army (9/8)           UND (9/15)           SJSU (9/22)           at FS (9/29)           Hawaïi (10/6)           CSU (10/13)	U 0 0 1 1 0 1 1 0 4 2 5 10 2 5 3	A 0 0 1 1 1 1 1 2 3 0 - N A 3 4 2 0 3	T 0 0 2 1 1 2 3 5 <b>AT B</b> T 8 14 4 5 6	TFL 0.0 0.0 1.0 0.5 1.0 1.0 1.0 1.5 2.5 ERHE TFL 1.0 0.0 0.0 0.0 0.0	SK 0.0 0.0 0.0 0.0 0.0 0.0 0.0 0.0 0.0 0.	NT F 0 0 0 0 0 0 0 0 0 0 0 0 0 0 0 0 0 0 0	- 0 0 0 0 0 0 0 0 1 1 0 0 0	- 0 0 0 0 0 0 0 0 0 0 0 0 0 0 0 0 0 0 0	- 0 0 0 0 0 0 0 0 0 0 0 0 0 0 0 0 0 0
OPPONENT           at UW (9/1)           Army (9/8)           UND (9/15)           SJSU (9/22)           at FS (9/29)           Hawaï'i (10/6)           CSU (10/13)           at Nev. (10/20)           UNLV (10/27)           at BSU (11/3)           at Nev. (10/20)           UNLV (10/27)           at BSU (11/10)           at Wyo. (11/24)           2011           2012           CAREER           OPPONENT           at UW (9/1)           Army (9/8)           UND (9/15)           SJSU (9/22)           at FS (9/29)           Hawaïi (10/6)           CSU (10/13)           at Nev. (10/20)	U 0 0 1 1 0 1 1 0 4 2 5 10 2 5 3	A 0 0 1 1 1 1 1 2 3 0 - N A 3 4 2 0 3	T 0 0 2 1 1 2 3 5 <b>AT B</b> T 8 14 4 5 6	TFL 0.0 0.0 1.0 0.5 1.0 1.0 1.0 1.5 2.5 ERHE TFL 1.0 0.0 0.0 0.0 0.0	SK 0.0 0.0 0.0 0.0 0.0 0.0 0.0 0.0 0.0 0.	NT F 0 0 0 0 0 0 0 0 0 0 0 0 0 0 0 0 0 0 0	- 0 0 0 0 0 0 0 0 1 1 0 0 0	- 0 0 0 0 0 0 0 0 0 0 0 0 0 0 0 0 0 0 0	- 0 0 0 0 0 0 0 0 0 0 0 0 0 0 0 0 0 0
OPPONENT at UW (9/1) Army (9/8) UND (9/15) SJSU (9/22) at FS (9/29) Hawai'i (10/6) CSU (10/13) at Nev. (10/20) UNLV (10/27) at BSU (11/3) at Wyo. (11/24) 2011 2012 CAREER OPPONENT at UW (9/1) Army (9/8) UND (9/15) SJSU (9/22) at FS (9/29) Hawai'i (10/6) CSU (10/13) at Nev. (10/20) UNLV (10/27)	U 0 0 1 1 0 1 1 0 4 2 5 10 2 5 3	A 0 0 1 1 1 1 1 2 3 0 - N A 3 4 2 0 3	T 0 0 2 1 1 2 3 5 <b>AT B</b> T 8 14 4 5 6	TFL 0.0 0.0 1.0 0.5 1.0 1.0 1.0 1.5 2.5 ERHE TFL 1.0 0.0 0.0 0.0 0.0	SK 0.0 0.0 0.0 0.0 0.0 0.0 0.0 0.0 0.0 0.	NT F 0 0 0 0 0 0 0 0 0 0 0 0 0 0 0 0 0 0 0	- 0 0 0 0 0 0 0 0 1 1 0 0 0	- 0 0 0 0 0 0 0 0 0 0 0 0 0 0 0 0 0 0 0	- 0 0 0 0 0 0 0 0 0 0 0 0 0 0 0 0 0 0
OPPONENT at UW (9/1) Army (9/8) UND (9/15) SJSU (9/22) at FS (9/29) Hawai'i (10/6) CSU (10/13) at Nev. (10/20) UNLV (10/27) at BSU (11/3) AFA (11/10) at Wyo. (11/24) 2011 2012 CAREER OPPONENT at UW (9/1) Army (9/8) UND (9/15) SJSU (9/22) at FS (9/29) Hawai'i (10/6) CSU (10/13) at Nev. (10/20) UNLV (10/27) at BSU (11/3)	U 0 0 1 1 0 1 1 0 4 2 5 10 2 5 3	A 0 0 1 1 1 1 1 2 3 0 - N A 3 4 2 0 3	T 0 0 2 1 1 2 3 5 <b>AT B</b> T 8 14 4 5 6	TFL 0.0 0.0 1.0 0.5 1.0 1.0 1.0 1.5 2.5 ERHE TFL 1.0 0.0 0.0 0.0 0.0	SK 0.0 0.0 0.0 0.0 0.0 0.0 0.0 0.0 0.0 0.	NT F 0 0 0 0 0 0 0 0 0 0 0 0 0 0 0 0 0 0 0	- 0 0 0 0 0 0 0 0 1 1 0 0 0	- 0 0 0 0 0 0 0 0 0 0 0 0 0 0 0 0 0 0 0	- 0 0 0 0 0 0 0 0 0 0 0 0 0 0 0 0 0 0
OPPONENT at UW (9/1) Army (9/8) UND (9/15) SJSU (9/22) at FS (9/29) Hawai'i (10/6) CSU (10/13) at Nev. (10/20) UNLV (10/27) at BSU (11/3) AFA (11/10) at Wyo. (11/24) 2011 2012 CAREER OPPONENT at UW (9/1) Army (9/8) UND (9/15) SJSU (9/22) at FS (9/29) Hawai'i (10/6) CSU (10/13) at Nev. (10/20) UNLV (10/27) at BSU (11/3) AFA (11/10)	U 0 0 1 1 0 1 1 0 4 2 5 10 2 5 3	A 0 0 1 1 1 1 1 2 3 0 - N A 3 4 2 0 3	T 0 0 2 1 1 2 3 5 <b>AT B</b> T 8 14 4 5 6	TFL 0.0 0.0 1.0 0.5 1.0 1.0 1.0 1.5 2.5 ERHE TFL 1.0 0.0 0.0 0.0 0.0	SK 0.0 0.0 0.0 0.0 0.0 0.0 0.0 0.0 0.0 0.	NT F 0 0 0 0 0 0 0 0 0 0 0 0 0 0 0 0 0 0 0	- 0 0 0 0 0 0 0 0 1 1 0 0 0	- 0 0 0 0 0 0 0 0 0 0 0 0 0 0 0 0 0 0 0	- 0 0 0 0 0 0 0 0 0 0 0 0 0 0 0 0 0 0
OPPONENT at UW (9/1) Army (9/8) UND (9/15) SJSU (9/22) at FS (9/29) Hawai'i (10/6) CSU (10/13) at Nev. (10/20) UNLV (10/27) at BSU (11/3) AFA (11/10) at Wyo. (11/24) 2011 2012 CAREER OPPONENT at UW (9/1) Army (9/8) UND (9/15) SJSU (9/22) at FS (9/29) Hawai'i (10/6) CSU (10/13) at Nev. (10/20) UNLV (10/27) at BSU (11/3) AFA (11/10) at Wyo. (11/24)	U 0 0 1 1 0 1 0 1 0 2 5 10 2 5 3 2	A 0 0 1 1 1 1 1 2 3 3 0 - N A 3 4 2 0 3 0	T 0 0 2 1 1 2 3 5 5 <b>AT B</b> T 8 14 4 5 6 2	TFL 0.0 0.0 1.0 0.5 1.0 1.5 2.5 ERHE TFL 1.0 1.0 0.0 0.0 0.0	SK           0.0	NT F 0 0 0 0 0 0 0 0 0 0 0 0 0 0 0 0 0 0 0	- 0 0 0 0 0 0 0 0 1 1 0 0 1 1	- 0 0 0 0 0 0 0 0 0 0 0 0 0 0 0 0 0 0 0	- 0 0 0 0 0 0 0 0 0 0 0 0 0 0 0 0
OPPONENT at UW (9/1) Army (9/8) UND (9/15) SJSU (9/22) at FS (9/29) Hawai'i (10/6) CSU (10/13) at Nev. (10/20) UNLV (10/27) at BSU (11/3) AFA (11/10) at BSU (11/3) AFA (11/10) at Wyo. (11/24) 2011 CAREER OPPONENT at UW (9/1) Army (9/8) UND (9/15) SJSU (9/22) at FS (9/29) Hawai'i (10/6) CSU (10/13) at Nev. (10/20) UNLV (10/27) at BSU (11/3) AFA (11/10) at Wyo. (11/24) 2010	U 0 0 1 1 0 1 1 0 4 2 5 10 2 5 3 2 2 2 6	A 0 0 1 1 1 1 1 2 3 0 - N A 3 4 2 0 3 0 0	T 0 0 2 2 1 1 2 3 5 5 <b>AT B</b> 14 4 5 6 2 2 <b>39</b>	TFL 0.0 0.0 1.0 0.5 1.0 1.5 2.5 ERHE TFL 1.0 0.0 0.0 0.0 0.0 1.0 1.0 1.0	SK 0.0 0.0 0.0 0.0 0.0 0.0 0.0 0.0 0.0 0.	NT F 0 0 0 0 0 0 0 0 0 0 0 0 0 0 0 0 0 0 0	- 0 0 0 0 0 0 0 0 0 1 1 1 0 0 1 1 1 4	- 0 0 0 0 0 0 0 0 0 0 0 0 0 0 0 0 0 0 0	- 0 0 0 0 0 0 0 0 0 0 0 0 0 0 0 0 0 0 0
OPPONENT at UW (9/1) Army (9/8) UND (9/15) SJSU (9/22) at FS (9/29) Hawai'i (10/6) CSU (10/13) at Nev. (10/20) UNLV (10/27) at BSU (11/3) AFA (11/10) at Wyo. (11/24) 2011 2012 CAREER OPPONENT at UW (9/1) Army (9/8) UND (9/15) SJSU (9/22) at FS (9/29) Hawai'i (10/6) CSU (10/13) at Nev. (10/20) UNLV (10/27) at BSU (11/3) AFA (11/10) at Wyo. (11/24)	U 0 0 1 1 0 1 0 1 0 2 5 10 2 5 3 2	A 0 0 1 1 1 1 1 2 3 3 0 - N A 3 4 2 0 3 0	T 0 0 2 1 1 2 3 5 5 <b>AT B</b> T 8 14 4 5 6 2	TFL 0.0 0.0 1.0 0.5 1.0 1.5 2.5 ERHE TFL 1.0 1.0 0.0 0.0 0.0	SK           0.0	NT F 0 0 0 0 0 0 0 0 0 0 0 0 0 0 0 0 0 0 0	- 0 0 0 0 0 0 0 0 1 1 0 0 1 1	- 0 0 0 0 0 0 0 0 0 0 0 0 0 0 0 0 0 0 0	- 0 0 0 0 0 0 0 0 0 0 0 0 0 0 0 0
OPPONENT           at UW (9/1)           Army (9/8)           UND (9/15)           SJSU (9/22)           at FS (9/29)           Hawaï' (10/6)           CSU (10/13)           at Nev. (10/20)           UNLV (10/27)           at BSU (11/3)           AFA (11/10)           at Wyo. (11/24)           2011           CAREER           OPPONENT           at UW (9/1)           Army (9/8)           UND (9/15)           SJSU (9/22)           at FS (9/29)           Hawaï' (10/6)           CSU (10/13)           at Nev. (10/20)           UNLV (10/27)           at BSU (11/3)           AFA (11/10)           at Wyo. (11/24)           2010           at Wyo. (10/21)	U 0 0 1 1 0 1 1 0 4 2 5 10 2 5 3 2 2 6 43	A 0 0 1 1 1 1 1 1 1 2 3 0 - N A 3 4 2 0 0 0 0 1 3 0 0 1 1 3 24	T 0 0 2 2 1 1 2 3 5 5 5 4 T 8 14 4 5 6 2 39 67	TFL 0.0 0.0 1.0 0.5 1.0 1.5 2.5 ERHE FTL 1.0 0.0 0.0 0.0 0.0 0.0 1.0 3.5	SK 0.0 0.0 0.0 0.0 0.0 0.0 0.0 0.	NT F 0 0 0 0 0 0 0 0 0 0 0 0 0 0 0 0 0 0 0	- 0 0 0 0 0 0 0 0 0 1 1 1 0 0 1 1 1 0 0 1 1	- 0 0 0 0 0 0 0 0 0 0 0 0 0 0 0 0 0 0 0	0 0 0 0 0 0 0 0 0 0 0 0 0 0 0 0 0 0 0

#94	- R(	)BEF	RT C	RAIG	HEAD	- DT			
OPPONENT	U	Α		TFL		NT P		FF	
at UW (9/1)	0	0	0	0.0	0.0	0	0	0	0
Army (9/8)	0	0	0	0.0	0.0	0	0	0	0
UND (9/15)	0	0	0	0.0	0.0	0	0	0	0
SJSU (9/22)	-	-	-	-	-	-	-	-	-
at FS (9/29)	0	0	0	0.0	0.0	0	0	0	0
Hawai'i (10/6) CSU (10/13)	0	0	0	0.0	0.0	0	0	0	0
at Nev. (10/20)									
UNLV (10/27)									
at BSU (11/3)									
AFA (11/10)									
at Wyo. (11/24)									
2012	0	0	0	0.0	0.0	0	0	0	0
CAREER	0	0	0	0.0	0.0	0	0	0	0
#	<b>#46</b> -	JAC	ЮВ	DRIVI	ER - L	в			
OPPONENT	U	Α		TFL	-	NT P	-	FF	
at UW (9/1)	0	0	0	0.0	0.0	0	0	0	0
Army (9/8) UND (9/15)	3	1	4 0	1.0 0.0	0.0	0	0 0	0 0	0
SJSU (9/15)	0 1	0 1	2	0.0	0.0 0.0	0 0	0	0	0
at FS (9/22)	0	0	2	0.0	0.0	0	0	0	0
ai <u>F3 (9/29)</u> Hawai'i (10/6)	1	0	1	0.0	0.0	0	0	0	0
CSU (10/13)	'	0		0.0	0.0	0	U	0	0
at Nev. (10/20)									
UNLV (10/27)									
at BSU (11/3)									
AFA (11/10)									
at Wyo. (11/24)									
2010	2	0	2	0.0	0.0	0	0	0	0
2011	2	3	5	0.0	0.0	0	0	0	0
2011		-	-						
2012	5	2	7	1.0	0.0	0	0	0	0
2012 CAREER		-	-			0 0	0 0	0 0	0 0
2012 CAREER #4	5 9 5 - A	2 5 NDF	7 14 REW	1.0 1.0 FEAS	0.0 0.0 TER -	0 LB	0	0	0
2012 CAREER OPPONENT	5 9	2 5	7 14	1.0 1.0	0.0 0.0 TER - SK	0 LB NT P	0 BU		0
2012 CAREER #4 OPPONENT at UW (9/1)	5 9 5 - A U	2 5 NDF A	7 14 REW T	1.0 1.0 FEAS TFL	0.0 0.0 TER -	0 LB	0 BU	0	0
2012 CAREER #4: OPPONENT at UW (9/1) Army (9/8)	5 9 5 - A U	2 5 NDF A	7 14 REW T	1.0 1.0 FEAS TFL	0.0 0.0 TER - SK	0 LB NT P	0 BU	0	0
2012 CAREER #4: OPPONENT at UW (9/1) Army (9/8) UND (9/15)	5 9 5 - A U	2 5 NDF A	7 14 REW T	1.0 1.0 FEAS TFL	0.0 0.0 TER - SK	0 LB NT P	0 BU	0	0
2012 CAREER 90PPONENT at UW (9/1) Army (9/8) UND (9/15) SJSU (9/22)	5 9 5 - A U	2 5 NDF A	7 14 REW T	1.0 1.0 FEAS TFL	0.0 0.0 TER - SK	0 LB NT P	0 BU	0	0
2012 CAREER 90PPONENT at UW (9/1) Army (9/8) UND (9/15) SJSU (9/22)	5 9 5 - A U	2 5 NDF A - -	7 14 REW T	1.0 1.0 FEAS TFL	0.0 0.0 TER - SK	0 LB NT P	0 BU	0	0
2012 CAREER #4: OPPONENT at UW (9/1) UND (9/15) SJSU (9/22) at FS (9/29) Hawai'i (10/6)	5 - A U - - -	2 5 NDF A - - -	7 14 REW T - - -	1.0 1.0 FEAS TFL - - - -	0.0 0.0 TER - SK	0 LB NT P - - -	0 BU - - - -	0 FF - - - -	0 FR - -
2012 CAREER #4: OPPONENT at UW (9/1) Army (9/8) UND (9/15) SJSU (9/22) at FS (9/29) Hawai'i (10/6) CSU (10/13)	5 - A U - - -	2 5 NDF A - - -	7 14 REW T - - -	1.0 1.0 FEAS TFL - - - -	0.0 0.0 TER - SK	0 LB NT P - - -	0 BU - - - -	0 FF - - - -	0 FR - -
2012 #4: OPPONENT at UW (9/1) Army (9/8) UND (9/15) SJSU (9/22) at FS (9/29) Hawai'i (10/6) CSU (10/13) at Nev. (10/20) UNLV (10/27)	5 - A U - - -	2 5 NDF A - - -	7 14 REW T - - -	1.0 1.0 FEAS TFL - - - -	0.0 0.0 TER - SK	0 LB NT P - - -	0 BU - - - -	0 FF - - - -	0 FR - -
2012 CAREER #4: OPPONENT at UW (9/1) Army (9/8) UND (9/15) SJSU (9/22) at FS (9/29) Hawaii (10/6) CSU (10/13) at Nev. (10/20) UNLV (10/27) at BSU (11/3)	5 - A U - - -	2 5 NDF A - - -	7 14 REW T - - -	1.0 1.0 FEAS TFL - - - -	0.0 0.0 TER - SK	0 LB NT P - - -	0 BU - - - -	0 FF - - - -	0 FR - -
2012 CAREER #4: OPPONENT at UW (9/1) Army (9/8) UND (9/15) SJSU (9/22) at FS (9/29) Hawai'i (10/6) CSU (10/13) at Nev. (10/20) UNLV (10/27) at BSU (11/3) AFA (11/10)	5 - A U - - -	2 5 NDF A - - -	7 14 REW T - - -	1.0 1.0 FEAS TFL - - - -	0.0 0.0 TER - SK	0 LB NT P - - -	0 BU - - - -	0 FF - - - -	0 FR - -
2012 CAREER #4: OPPONENT at UW (9/1) Army (9/8) UND (9/15) SJSU (9/22) at FS (9/29) Hawai'i (10/6) CSU (10/13) at Nev. (10/27) at BSU (11/2) UNLV (10/27) at BSU (11/3) AFA (11/10) at Wyo. (11/24)	5 - A 9 U - - - - 0	2 5 NDF A - - - 0	7 14 EEW T - - - 0	1.0 1.0 FEAS TFL - - - - - 0.0	0.0 0.0 TER - SK - - - - 0.0	0 LB NT P - - - - - 0	0 PBU - - - - 0	<b>6</b> <b>FF</b> - - - 0	0 FR - - - 0
2012 CAREER #4: OPPONENT at UW (9/1) UND (9/15) SJSU (9/22) at FS (9/29) Hawai'i (10/6) CSU (10/13) at Nev. (10/20) UNLV (10/27) at BSU (11/3) AFA (11/10) at Wyo. (11/24) 2011	5 - A 9 5 - A U - - - 0	2 5 NDF A - - - 0	7 14 EEW T - - - 0	1.0 1.0 FEAS TFL 0.0	0.0 0.0 TER - SK   - - 0.0	0 LB NT P - - - - 0	0 PBU - - - 0	0 FF - - - 0	0 FR - - - 0
2012 #44 OPPONENT at UW (9/1) Army (9/8) UND (9/15) SJSU (9/22) at FS (9/29) Hawai'i (10/6) CSU (10/13) at Nev. (10/20) UNLV (10/27) at BSU (11/3) AFA (11/10) at Wyo. (11/24) 2011 2012	5 - A U - - - 0	2 5 NDF A - - - 0 0	7 14 REW T - - - 0	1.0 1.0 FEAS TFL - - 0.0 0.0	0.0 0.0 TER - SK   - - 0.0	0 LB NT P - - - - 0	0 BU - - - - - 0 0	0 FF - - - - - - - - - - - - - - - - - -	0 FR - - - 0
2012 #44 OPPONENT at UW (9/1) Army (9/8) UND (9/15) SJSU (9/22) at FS (9/29) Hawai'i (10/6) CSU (10/13) at Nev. (10/20) UNLV (10/27) at BSU (11/3) AFA (11/10) at Wyo. (11/24) 2011 2012	5 - A 9 5 - A U - - - 0	2 5 NDF A - - - 0	7 14 EEW T - - - 0	1.0 1.0 FEAS TFL 0.0	0.0 0.0 TER - SK   - - 0.0	0 LB NT P - - - - 0	0 PBU - - - 0	0 FF - - - 0	0 FR - - - 0
2012 CAREER #4: OPPONENT at UW (9/1) Army (9/8) UND (9/15) SJSU (9/29) at FS (9/29) Hawaii (10/6) CSU (10/27) at Nev. (10/20) UNLV (10/27) at Nev. (10/20) UNLV (10/27) at Nev. (11/24) 2011 2012 CAREER	5 - A U - - - 0 1 1 1 44	2 5 NDF A - - - 0 0 0 0 0 0 0 2 - J	7 14 EW T - - - 0 0	1.0 1.0 FEAS TFL - - - 0.0 0.0 0.0 0.0 0.0 FELY	0.0 0.0 TER - SK 1 - - - - - - - - - - - - - - - - - - -	0 LB - - - - 0 0	0 PBU - - - - 0 0	0 FF - - - 0 0	0 FR - - - 0 0 0 0 0
2012 CAREER #4: OPPONENT at UW (9/1) Army (9/8) UND (9/15) SJSU (9/22) at FS (9/29) Hawaïi (10/6) CSU (10/27) at Nev. (10/20) UNLV (10/27) at BSU (11/3) AFA (11/10) at Wyo. (11/24) 2011 2012 CAREER OPPONENT	5 - A U - - - 0 1 1 0 1 #4	2 5 NDF A - - - 0 0 0 0 0 0 0 2 - J, A	7 14 EW T - - - 0 0	1.0 1.0 FEAS TFL - - - 0.0 0.0 0.0 0.0 0.0 FELY TFL	0.0 0.0 TER - SK 1 - - - - - - - - - - - - - - - - - - -	0 LB - - - - 0 0 0 0 0 0 0 0 0 0 0 0 0	0 2BU - - - 0 0 0 0 0 0 0	0 FF - - - - 0 0 0 0 0 0 FF	0 FR - - - - 0 0 0 0 0 0 0
2012 CAREER #4: OPPONENT at UW (9/1) Army (9/8) UND (9/15) SJSU (9/22) at FS (9/29) Hawai'i (10/6) CSU (10/13) at Nev. (10/20) UNLV (10/27) at BSU (11/3) AFA (11/10) at BSU (11/24) 2011 2012 CAREER OPPONENT at UW (9/1)	5 - A U - - - - 0 1 1 0 1 4 4	2 5 NDF A - - - 0 0 0 0 0 0 2 - J A 3	7 14 EW T - - - 0 0 1 0 1 0 1 7	1.0 1.0 FEAS TFL - - 0.0 0.0 0.0 0.0 0.0 FELY TFL 1.0	0.0 0.0 TER - SK   - - - - - - - - - - - - -	0 LB NT P - - - 0 0 0 0 0 0 0 0 0 0 0 0 0	0 BU - - - - - 0 0 0 0 0 0 0 0 0 0	0 FF - - - - 0 0 0 0 0 0 0 0 0	0 FR - - 0 0 0 0 0 FR 0
2012 <b>CAREER</b> #4: OPPONENT at UW (9/1) Army (9/8) UND (9/15) SJSU (9/22) at FS (9/29) Hawai'i (10/6) CSU (10/13) at Nev. (10/20) UNLV (10/27) at Nev. (10/20) UNLV (10/27) at BSU (11/3) AFA (11/10) at Wyo. (11/24) 2011 2012 CAREER OPPONENT at UW (9/1) Army (9/8)	5 - A U - - - - 0 0 1 1 4 4 5	2 5 NDF A - - - 0 0 0 0 0 0 0 2 - J A 3 0	7 14 EEW T - - - 0 0 1 0 1 AKE T 7 5	1.0 1.0 FEAS TFL - - - - 0.0 0.0 0.0 0.0 FELY TFL 1.0 1.0	0.0 0.0 TER - SK 1 0.0 0.0 0.0 0.0 0.0 0.0 0.0 0.0 0.0 0.	0 LB NT P - - - 0 0 0 0 0 0 0 0 0 0 0 0 0	0 BU - - - - - 0 0 0 0 0 0 0 0 0 0	0 FF - - - - - - - - - - - - - - - - - -	0 FR - - - 0 0 0 0 0 0 0 0
2012 CAREER #4: OPPONENT at UW (9/1) Army (9/8) UND (9/15) SJSU (9/22) at FS (9/29) Hawai'i (10/6) CSU (10/13) at Nev. (10/20) UNLV (10/27) at BSU (11/3) AFA (11/10) at BSU (11/24) 2011 2012 CAREER OPPONENT at UW (9/1) Army (9/8) UND (9/15)	5 - A U - - - - 0 0 1 <b>1</b> <b>0</b> 1 <b>4</b> 4 5 2	2 5 NDF A - - - 0 0 0 0 0 0 0 2 - J. A 3 0 0	7 14 EEW T - - - 0 0 1 1 0 1 1 AKE T 7 5 2	1.0 1.0 FEAS TFL - - - 0.0 0.0 0.0 0.0 0.0 FELY TFL 1.0 1.0 1.0	0.0 0.0 TER - SK   - - - 0.0 0.0 0.0 0.0 0.0 0.0 0.0 0.0 0	0 LB NT P - - - 0 0 0 0 0 0 0 0 0 0 0 0 0	0 	0 FF - - - - 0 0 0 0 0 0 0 0 0 0 0 0 0 0	0 FR - - 0 0 0 0 0 0 0 0 0 0 0 0 0 0 0 0 0
2012 CAREER #4: OPPONENT at UW (9/1) Army (9/8) UND (9/15) SJSU (9/22) at FS (9/29) Hawai'i (10/6) CSU (10/13) at Nev. (10/20) UNLV (10/27) at BSU (11/3) AFA (11/10) at BSU (11/24) 2011 2012 CAREER OPPONENT at UW (9/1) Army (9/8) UND (9/15) SJSU (9/22)	5 - A U - - - 0 0 1 1 0 1 4 U 4 5 2 3	2 5 NDF A - - - 0 0 0 0 0 0 0 2 - J A 3 0	7 14 EEW T - - - 0 0 1 0 1 0 1 0 7 5 2 3	1.0 1.0 FEAS TFL - - - - 0.0 0.0 0.0 0.0 FELY TFL 1.0 1.0	0.0 0.0 TER - SK   - - - - - - - - - - - - -	0 LB NT P - - - 0 0 0 0 0 0 0 0 0 0 0 0 0	0 BU - - - - - 0 0 0 0 0 0 0 0 0 0	0 FF - - - - - - - - - - - - - - - - - -	0 FR - - 0 0 0 0 0 0 0 0 0 0 0 0 0 0 0 0 0
2012 CAREER #4: OPPONENT at UW (9/1) Army (9/8) UND (9/15) SJSU (9/22) at FS (9/29) Hawaiï (10/6) CSU (10/13) at Nev. (10/20) UNLV (10/27) at BSU (11/3) AFA (11/10) at Wyo. (11/24) 2012 CAREER OPPONENT at UW (9/1) Army (9/8) UND (9/15) SJSU (9/22) at FS (9/29)	5 - A U - - - - 0 0 1 <b>1</b> <b>0</b> 1 <b>4</b> 4 5 2	2 5 NDF A - - 0 0 0 0 0 0 0 0 0 0 0 0 0 0 0 0 0	7 14 EEW T - - - 0 0 1 1 0 1 1 AKE T 7 5 2	1.0 1.0 FEAS TFL - - - - 0.0 0.0 0.0 0.0 0.0 FELY TFL 1.0 1.0 0.0 0.0 0.0 0.0 0.0 0.0	0.0 0.0 TER - SK   - - - 0.0 0.0 0.0 0.0 0.0 0.0 0.0 0.0 0	0 LB NT P - - - 0 0 0 0 0 0 0 0 0 0 0 0 0	0 	0 FF - - - - 0 0 0 0 0 0 0 0 0 0 0 0 0 0	0 FR - - 0 0 0 0 0 0 0 0 0 0 0 0 0 0 0 0 0
2012 CAREER #4: OPPONENT at UW (9/1) Army (9/8) UND (9/15) SJSU (9/22) at FS (9/29) Hawai'i (10/6) CSU (10/27) at Nev. (10/20) UNLV (10/27) at Nev. (10/20) UNLV (10/27) at BSU (11/3) AFA (11/10) at Nev. (11/24) 2011 2012 CAREER OPPONENT at UW (9/1) Army (9/8) UND (9/15) SJSU (9/22) at FS (9/29) Hawai'i (10/6)	5 - A U - - - 0 0 1 1 4 4 5 2 3 2	2 5 NDF A - - 0 0 0 0 0 0 0 0 0 0 0 0 0 0 0 0 0	7 14 EEW T - - - 0 0 1 0 1 0 1 0 1 0 1 5 2 3 3	1.0 1.0 FEAS TFL - - - - - - - - - - - - -	0.0 0.0 TER - SK   - - - - - - - - - - - - -	0 LB NT P - - 0 0 0 0 0 0 0 0 0 0 0 0 0	0 BU - - - 0 0 0 0 0 0 0 0 0 0 0 0 0	0 FF - - - - - - - - - - - - - - - - - -	0 FR - - - 0 0 0 0 0 0 0 0 0 0 0 0 0 0 0 0
2012 CAREER #4: OPPONENT at UW (9/1) Army (9/8) UND (9/15) SJSU (9/22) at FS (9/29) Hawai'i (10/6) CSU (10/27) at Nev. (10/20) UNLV (10/27) at SU (10/27) Army (9/8) UND (9/15) SJSU (9/29) Hawai'i (10/6) CSU (10/13)	5 - A U - - - 0 0 1 1 4 4 5 2 3 2	2 5 NDF A - - 0 0 0 0 0 0 0 0 0 0 0 0 0 0 0 0 0	7 14 EEW T - - - 0 0 1 0 1 0 1 0 1 0 1 5 2 3 3	1.0 1.0 FEAS TFL - - - - - - - - - - - - -	0.0 0.0 TER - SK   - - - - - - - - - - - - -	0 LB NT P - - 0 0 0 0 0 0 0 0 0 0 0 0 0	0 BU - - - 0 0 0 0 0 0 0 0 0 0 0 0 0	0 FF - - - - - - - - - - - - - - - - - -	0 FR - - - 0 0 0 0 0 0 0 0 0 0 0 0 0 0 0 0
2012 CAREER #4: OPPONENT at UW (9/1) Army (9/8) UND (9/15) SJSU (9/22) at FS (9/29) Hawai'i (10/6) CSU (10/13) at Nev. (10/20) UNLV (10/27) at BSU (11/3) AFA (11/10) at Wyo. (11/24) 2011 2012 CAREER OPPONENT at UW (9/1) Army (9/8) UND (9/15) SJSU (9/22) at FS (9/29) Hawai'i (10/6) CSU (10/13) at Nev. (10/20)	5 - A U - - - 0 0 1 1 4 4 5 2 3 2	2 5 NDF A - - 0 0 0 0 0 0 0 0 0 0 0 0 0 0 0 0 0	7 14 EEW T - - - 0 0 1 0 1 0 1 0 1 0 1 5 2 3 3	1.0 1.0 FEAS TFL - - - - - - - - - - - - -	0.0 0.0 TER - SK   - - - - - - - - - - - - -	0 LB NT P - - 0 0 0 0 0 0 0 0 0 0 0 0 0	0 BU - - - 0 0 0 0 0 0 0 0 0 0 0 0 0	0 FF - - - - - - - - - - - - - - - - - -	0 FR - - - 0 0 0 0 0 0 0 0 0 0 0 0 0 0 0 0
2012 CAREER #4: OPPONENT at UW (9/1) Army (9/8) UND (9/15) SJSU (9/22) at FS (9/29) Hawai'i (10/6) CSU (10/27) at BSU (11/3) AFA (11/10) at Nev. (10/20) UNLV (10/27) at UW (9/15) SJSU (9/22) at FS (9/29) Hawai'i (10/6) CSU (10/13) at Nev. (10/20) UNLV (10/27) at BSU (11/3)	5 - A U - - - 0 0 1 1 4 4 5 2 3 2	2 5 NDF A - - 0 0 0 0 0 0 0 0 0 0 0 0 0 0 0 0 0	7 14 EEW T - - - 0 0 1 0 1 0 1 0 1 0 1 5 2 3 3	1.0 1.0 FEAS TFL - - - - - - - - - - - - -	0.0 0.0 TER - SK   - - - - - - - - - - - - -	0 LB NT P - - 0 0 0 0 0 0 0 0 0 0 0 0 0	0 BU - - - 0 0 0 0 0 0 0 0 0 0 0 0 0	0 FF - - - - - - - - - - - - - - - - - -	0 FR - - - 0 0 0 0 0 0 0 0 0 0 0 0 0 0 0 0
2012 CAREER #4: OPPONENT at UW (9/1) Army (9/8) UND (9/15) SJSU (9/22) at FS (9/29) Hawai'i (10/6) CSU (10/27) at BSU (11/3) AFA (11/10) at Nev. (10/20) UNLV (10/27) at UW (9/15) SJSU (9/22) at FS (9/29) Hawai'i (10/6) CSU (10/13) at Nev. (10/20) UNLV (10/27) at BSU (11/3)	5 - A U - - - 0 0 1 1 4 4 5 2 3 2	2 5 NDF A - - 0 0 0 0 0 0 0 0 0 0 0 0 0 0 0 0 0	7 14 EEW T - - - 0 0 1 0 1 0 1 0 1 0 1 5 2 3 3	1.0 1.0 FEAS TFL - - - - - - - - - - - - -	0.0 0.0 TER - SK   - - - - - - - - - - - - -	0 LB NT P - - 0 0 0 0 0 0 0 0 0 0 0 0 0	0 BU - - - 0 0 0 0 0 0 0 0 0 0 0 0 0	0 FF - - - - - - - - - - - - - - - - - -	0 FR - - - 0 0 0 0 0 0 0 0 0 0 0 0 0 0 0 0
2012 CAREER #4: OPPONENT at UW (9/1) Army (9/8) UND (9/15) SJSU (9/22) at FS (9/29) Hawai'i (10/6) CSU (10/13) at Nev. (10/20) UNLV (10/27) at BSU (11/3) AFA (11/10) at UW (9/1) Army (9/8) UND (9/15) SJSU (9/22) at FS (9/29) Hawai'i (10/6) CSU (10/13) at Nev. (10/27) at BSU (11/3) AFA (11/10)	5 - A U - - - 0 0 1 1 4 4 5 2 3 2	2 5 NDF A - - 0 0 0 0 0 0 0 0 0 0 0 0 0 0 0 0 0	7 14 EEW T - - - 0 0 1 0 1 0 1 0 1 0 1 5 2 3 3	1.0 1.0 FEAS TFL - - - - - - - - - - - - -	0.0 0.0 TER - SK   - - - - - - - - - - - - -	0 LB NT P - - 0 0 0 0 0 0 0 0 0 0 0 0 0	0 BU - - - 0 0 0 0 0 0 0 0 0 0 0 0 0	0 FF - - - - - - - - - - - - - - - - - -	0 FR - - - 0 0 0 0 0 0 0 0 0 0 0 0 0 0 0 0
2012 CAREER #4: OPPONENT at UW (9/1) Army (9/8) UND (9/15) SJSU (9/29) at FS (9/29) Hawai'i (10/6) CSU (10/27) at Nev. (10/20) UNLV (10/27) at BSU (11/3) AFA (11/10) at Wyo. (11/24) 2012 CAREER OPPONENT at UW (9/1) Army (9/8) UND (9/15) SJSU (9/29) Hawai'i (10/6) CSU (10/13) at Nev. (10/20) UNLV (10/27) at BSU (11/3) AFA (11/10) at Wyo. (11/24) 2010	5 - A U - - - 0 0 1 1 1 4 5 2 3 2 5	2 5 NDF A - - - 0 0 0 0 0 0 0 0 0 0 0 0 0 0 1 1	7 14 EEW T - - - - - - - - - - - - - - - - - -	1.0 1.0 FEAS TFL - - - - - - - - - - - - -	0.0 0.0 TER - SK   - - - - - - - - - - - - -	0 LB NT P - - 0 0 0 0 0 0 0 0 0 0 0 0 0	0 BU - - - 0 0 0 0 0 0 0 0 0 0 0 0 0	0 FF - - - - - - - - - - - - - - - - - -	0 FR - - - - - - - - - - - - - - - - - -
2012 (AREER #44 OPPONENT at UW (9/1) Army (9/8) UND (9/15) SJSU (9/22) at FS (9/29) Hawai'i (10/6) CSU (10/13) at Nev. (10/20) UNLV (10/27) at BSU (11/3) AFA (11/10) at Wyo. (11/24) 2011 2012 CAREER OPPONENT at UW (9/1) Army (9/8) UND (9/15) SJSU (9/22) at FS (9/29) Hawai'i (10/6) CSU (10/13) at Nev. (10/20) UNLV (10/27) at BSU (11/3) AFA (11/10) at Wyo. (11/24) 2010 2011	5 - A U - - - 0 1 1 4 4 5 2 3 2 5 5	2 5 NDF A - - - 0 0 0 0 0 0 0 2 - J A 3 0 0 0 1 1 1 27	7 14 EEW T - - - 0 0 1 1 0 1 0 1 0 1 0 1 0 1 0 1 0	1.0 1.0 FEAS TFL - - - 0.0 0.0 0.0 0.0 0.0 0.0	0.0 0.0 TER - SK 1 0.0 0.0 0.0 0.0 0.0 0.0 0.0 0.0 0.0 0.	0 LB NT P - - - 0 0 0 0 0 0 0 0 0 0 0 0 0	0 BU - - - - - - - 0 0 0 0 0 0 0 0 0 0 0 0	0 FF - - - - - - - - - - - - - - - - - -	0 FR - - - - 0 0 0 0 0 0 0 0 0 0 0 0 0 0 0
2012 CAREER #4: OPPONENT at UW (9/1) Army (9/8) UND (9/15) SJSU (9/22) at FS (9/29) Hawaii (10/6) CSU (10/13) at Nev. (10/20) UNLV (10/27) at BSU (11/3)	5 - A U - - - 0 0 1 1 1 4 5 2 3 2 5	2 5 NDF A - - - 0 0 0 0 0 0 0 0 0 0 0 0 0 0 1 1	7 14 EEW 7 - - - 0 0 1 0 1 0 1 0 1 0 1 0 1 0 0 1 0 1	1.0 1.0 FEAS TFL - - - - - - - - - - - - -	0.0 0.0 TER - SK   - - - - - - - - - - - - -	0 LB NT P - - - - 0 0 0 0 0 0 0 0 0 0 0 0 0	0 BU - - - - 0 0 0 0 0 0 0 0 0 0 0 0 0 0 0	0 FF - - - - - - - - - - - - - - - - - -	0 FR - - - - - - - - - - - - - - - - - -

	#47	- CC			A - DL				
OPPONENT	U	Α	Т	TFL	SK I	NT P		FF I	FR
at UW (9/1)	1	1	2	1.0	1.0	0	0	0	0
Army (9/8)	0	0	0	0.0	0.0	0	0	0	0
UND (9/15)	0	1	1	0.5	0.5	0	0	0	0
SJSU (9/22)	1	0	1	0.0	0.0	0	0	0	0
at FS (9/29)	0	1	1	0.5	0.0	0	0	0	0
Hawai'i (10/6)	3	0	3	0.0	0.0	0	0	0	0
CSU (10/13)									
at Nev. (10/20)									
UNLV (10/27)									
at BSU (11/3)									
AFA (11/10)									
at Wyo. (11/24)									
2011	2	4	6	2.0	1.0	0	0	0	0
2012	5	3	8	2.0	1.5	0	0	0	0
CAREER	7	7	14	4.0	2.5	0	0	0	0
	#48.		SH G		RT - Ι F	2			
OPPONENT	#48 · U	JO		AVEF	RT - LE SK I	-	BU	FF I	FR
	#48 · U 1					-	BU 0	<b>FF</b>   0	<b>FR</b> 0
at UW (9/1)	U	Α	T	TFL	SK I	NT P			
at UW (9/1) Army (9/8)	U 1	<b>A</b>	<b>T</b> 2	<b>TFL</b> 0.0	<b>SK I</b> 0.0	<b>NT P</b> 0	0	0	0
at UW (9/1) Army (9/8) UND (9/15)	U 1 3	<b>A</b> 1	<b>T</b> 2 4	<b>TFL</b> 0.0 0.0	<b>SK I</b> 0.0 0.0	<b>NT P</b> 0 1	0 0	0 0	0 0
at UW (9/1) Army (9/8)	U 1 3 1	<b>A</b> 1 1 0	<b>T</b> 2 4 1	<b>TFL</b> 0.0 0.0 1.0	<b>SK I</b> 0.0 0.0 0.0	NT P 0 1 0	0 0 0	0 0 0	0 0 0 0
at UW (9/1) Army (9/8) UND (9/15) SJSU (9/22) at FS (9/29)	U 1 3 1 0	<b>A</b> 1 1 0 0	<b>T</b> 2 4 1 0	<b>TFL</b> 0.0 0.0 1.0 0.0	<b>SK I</b> 0.0 0.0 0.0 0.0	NT P 0 1 0 0	0 0 0 0	0 0 0	0 0 0
at UW (9/1) Army (9/8) UND (9/15) SJSU (9/22)	U 1 3 1 0 6	A 1 1 0 0 1	T 2 4 1 0 7	<b>TFL</b> 0.0 0.0 1.0 0.0 0.5	<b>SK I</b> 0.0 0.0 0.0 0.0 0.0	NT P 0 1 0 0	0 0 0 0 0	0 0 0 0	0 0 0 0
at UW (9/1) Army (9/8) UND (9/15) SJSU (9/22) at FS (9/29) Hawai'i (10/6) CSU (10/13)	U 1 3 1 0 6	A 1 1 0 0 1	T 2 4 1 0 7	<b>TFL</b> 0.0 0.0 1.0 0.0 0.5	<b>SK I</b> 0.0 0.0 0.0 0.0 0.0	NT P 0 1 0 0	0 0 0 0 0	0 0 0 0	0 0 0 0
at UW (9/1) Army (9/8) UND (9/15) SJSU (9/22) at FS (9/29) Hawai'i (10/6)	U 1 3 1 0 6	A 1 1 0 0 1	T 2 4 1 0 7	<b>TFL</b> 0.0 0.0 1.0 0.0 0.5	<b>SK I</b> 0.0 0.0 0.0 0.0 0.0	NT P 0 1 0 0	0 0 0 0 0	0 0 0 0	0 0 0 0
at UW (9/1) Army (9/8) UND (9/15) SJSU (9/22) at FS (9/29) Hawai'i (10/6) CSU (10/13) at Nev. (10/20) UNLV (10/27)	U 1 3 1 0 6	A 1 1 0 0 1	T 2 4 1 0 7	<b>TFL</b> 0.0 0.0 1.0 0.0 0.5	<b>SK I</b> 0.0 0.0 0.0 0.0 0.0	NT P 0 1 0 0	0 0 0 0 0	0 0 0 0	0 0 0 0
at UW (9/1) Army (9/8) UND (9/15) SJSU (9/22) at FS (9/29) Hawai'i (10/6) CSU (10/13) at Nev. (10/20)	U 1 3 1 0 6	A 1 1 0 0 1	T 2 4 1 0 7	<b>TFL</b> 0.0 0.0 1.0 0.0 0.5	<b>SK I</b> 0.0 0.0 0.0 0.0 0.0	NT P 0 1 0 0	0 0 0 0 0	0 0 0 0	0 0 0 0
at UW (9/1) Army (9/8) UND (9/15) SJSU (9/22) at FS (9/29) Hawai'i (10/6) CSU (10/13) at Nev. (10/20) UNLV (10/27) at BSU (11/3) AFA (11/10) at Wyo. (11/24)	U 1 3 1 0 6 1	<b>A</b> 1 1 0 0 1 1 1	T 2 4 1 0 7 2	<b>TFL</b> 0.0 0.0 1.0 0.0 0.5 0.0	<b>SK I</b> 0.0 0.0 0.0 0.0 0.0 0.0	NT P 0 1 0 0 0	0 0 0 0 0	0 0 0 0 0	0 0 0 0 1
at UW (9/1) Army (9/8) UND (9/15) SJSU (9/22) at FS (9/29) Hawai'i (10/6) CSU (10/13) at Nev. (10/20) UNLV (10/27) at BSU (11/3) AFA (11/10) at Wyo. (11/24) 2011	U 1 3 1 0 6 1	A 1 1 0 0 1 1 1 3	T 2 4 1 0 7 2	<b>TFL</b> 0.0 0.0 1.0 0.0 0.5 0.0	SK 1 0.0 0.0 0.0 0.0 0.0 0.0 2.0	NT P 0 1 0 0 0	0 0 0 0 0	0 0 0 0 0	0 0 0 0 1
at UW (9/1) Army (9/8) UND (9/15) SJSU (9/22) at FS (9/29) Hawai'i (10/6) CSU (10/13) at Nev. (10/20) UNLV (10/27) at BSU (11/3) AFA (11/10) at Wyo. (11/24)	U 1 3 1 0 6 1	<b>A</b> 1 1 0 0 1 1 1	T 2 4 1 0 7 2	<b>TFL</b> 0.0 0.0 1.0 0.0 0.5 0.0	<b>SK I</b> 0.0 0.0 0.0 0.0 0.0 0.0	NT P 0 1 0 0 0	0 0 0 0 0	0 0 0 0 0	0 0 0 0 1

•••••						· ·	-	-	<u> </u>					
#38 - SCOTT GRAVES - LB OPPONENT U A T TFL SK INT PBU FF FR														
OPPONENT	U	Α	Т	TFL	SK I	NT P	BU	FF I	FR					
at UW (9/1)	0	0	0	0.0	0.0	0	0	0	0					
Army (9/8)	1	0	1	0.0	0.0	0	0	0	0					
UND (9/15)	0	0	0	0.0	0.0	0	0	0	0					
SJSU (9/22)	1	0	1	0.0	0.0	0	0	0	0					
at FS (9/29)	2	1	3	0.0	0.0	0	0	0	0					
Hawai'i (10/6)	0	0	0	0.0	0.0	0	0	0	0					
CSU (10/13)														
at Nev. (10/20)														
UNLV (10/27)														
at BSU (11/3)														
AFA (11/10)														
at Wyo. (11/24)	)													
2012	4	1	5	0.0	0.0	0	0	0	0					
CAREER	4	1	5	0.0	0.0	0	0	0	0					
	<u> </u>	<u> </u>	•	-10	-10		•	•	-					

#30 - DARIUS GUILLORY - DB												
OPPONENT	U	Α	Τ	TFL	SK I	NT P	BU	FF I	FR			
at UW (9/1)	1	1	2	0.0	0.0	0	0	0	0			
Army (9/8)	2	0	2	0.0	0.0	0	0	0	0			
UND (9/15)	0	0	0	0.0	0.0	0	0	0	0			
SJSU (9/22)	1	0	1	0.0	0.0	0	0	0	0			
at FS (9/29)	0	0	0	0.0	0.0	0	0	0	0			
Hawai'i (10/6)	0	1	1	0.0	0.0	0	0	0	0			
CSU (10/13)												
at Nev. (10/20)												
UNLV (10/27)												
at BSU (11/3)												
AFA (11/10)												
at Wyo. (11/24)												
2012	4	2	6	0.0	0.0	0	0	0	0			
CAREER	4	2	6	0.0	0.0	0	0	0	0			

# **GAME-BY-GAME DEFENSIVE STATISTICS**

	#27	VAN	ECC		RIS - L	D			
OPPONENT	+37- U	A		TFL		.D NT P	BII	FF	FR
at UW (9/1)	5	0	5	2.0	1.0	0	1	0	0
Army (9/8)	3	1	4	0.0	0.0	Õ	0	Õ	Õ
UND (9/15)	Ō	1	1	0.0	0.0	Ō	Ō	Ō	Ō
SJSU (9/22)	0	0	0	0.0	0.0	0	0	0	0
at FS (9/29)	3	1	4	0.0	0.0	0	0	1	0
Hawai'i (10/6)	0	0	0	0.0	0.0	0	0	0	0
CSU (10/13)									
at Nev. (10/20)									
UNLV (10/27) at BSU (11/3)									
AFA (11/10)									
at Wyo. (11/24	)								
2010	4	0	4	0.0	0.0	0	0	0	0
2011	14	10	24	4.5	0.0	0	0	0	2
2012	11	3	14	2.0	1.0	0	1	1	0
CAREER	29	13	42	6.5	1.0	0	1	1	2
	#25		IC L		R - DE	2			
OPPONENT	#35 U	- KIN	T	TFL		S NT P	BII	FF	FR
at UW (9/1)	3	0	3	0.0	0.0	0	1	0	0
Army (9/8)	Ő	1	1	0.5	0.0	Õ	0	õ	Õ
UND (9/15)	2	0	2	0.0	0.0	0	1	0	0
SJSU (9/22)	0	0	0	0.0	0.0	0	0	0	0
at FS (9/29)	9	0	9	0.0	0.0	0	0	0	0
Hawai'i (10/6)	4	0	4	1.0	0.0	0	1	0	0
CSU (10/13)									
at Nev. (10/20)									
UNLV (10/27) at BSU (11/3)									
AFA (11/10)									
at Wyo. (11/24	)								
2011	10	1	11	0.0	0.0	0	2	0	0
2012	18	1	19	1.5	0.0	0	3	0	0
CAREER	28	2	30	1.5	0.0	0	5	0	0
	#21	- MA	ווסנו	KEEI	_S - DI				
OPPONENT	#21 U	- IVIA A	пво Т	TFL		D NT P	BII	FF	FR
at UW (9/1)	0	0	0	0.0	0.0	0	0	0	0
Army (9/8)	ŏ	ŏ	õ	0.0	0.0	ŏ	õ	Õ	Õ
UND (9/15)	0	0	0	0.0	0.0	0	0	0	0
SJSU (9/22)	0	0	0	0.0	0.0	0	0	0	0
at FS (9/29)	-	-	-	-	-	-	-	-	-
Hawai'i (10/6)	-	-	-	-	-	-	-	-	-
CSU (10/13)									
at Nev. (10/20)									
UNLV (10/27) at BSU (11/3)									
AFA (11/10)									
at Wyo. (11/24	)								
2011	0	0	0	0.0	0.0	0	0	0	0
2012	0	0	0	0.0	0.0	0	0	0	0
CAREER	0	0	0	0.0	0.0	0	0	0	0
	#02	- מ	NKC	ттм	AN - D'	т			
OPPONENT	#92 U	A	T	TFL		NT P	BU	FF	FR
at UW (9/1)	-	-	-	-	-	-	-	-	-
			1	0.0	0.0	0	0	0	0
Army (9/8)	1	0							0
Army (9/8) UND (9/15)	0	0 0	0	0.0	0.0	0	0	0	0
Army (9/8) UND (9/15) SJSU (9/22)	0 1	0 0	0 1	0.0 0.0	0.0	0	0	0	0
Army (9/8) UND (9/15) SJSU (9/22) at FS (9/29)	0 1 0	0 0 0	0 1 0	0.0 0.0 0.0	0.0 0.0	0 0	0 0	0 0	0 0
Army (9/8) UND (9/15) SJSU (9/22) at FS (9/29) Hawai'i (10/6)	0 1	0 0	0 1	0.0 0.0	0.0	0	0	0	0
Army (9/8) UND (9/15) SJSU (9/22) <u>at FS (9/29)</u> Hawai'i (10/6) CSU (10/13)	0 1 0 1	0 0 0	0 1 0	0.0 0.0 0.0	0.0 0.0	0 0	0 0	0 0	0 0
Army (9/8) UND (9/15) SJSU (9/22) at FS (9/29) Hawai'i (10/6) CSU (10/13) at Nev. (10/20)	0 1 0 1	0 0 0	0 1 0	0.0 0.0 0.0	0.0 0.0	0 0	0 0	0 0	0 0
Army (9/8) UND (9/15) SJSU (9/22) at FS (9/29) Hawai'i (10/6) CSU (10/13) at Nev. (10/20) UNLV (10/27)	0 1 0 1	0 0 0	0 1 0	0.0 0.0 0.0	0.0 0.0	0 0	0 0	0 0	0 0
Army (9/8) UND (9/15) SJSU (9/22) Hawai'i (10/6) CSU (10/13) at Nev. (10/20) UNLV (10/27) at BSU (11/3)	0 1 0 1	0 0 0	0 1 0	0.0 0.0 0.0	0.0 0.0	0 0	0 0	0 0	0 0
Army (9/8) UND (9/15) SJSU (9/22) at FS (9/29) Hawai'i (10/6) CSU (10/13) at Nev. (10/20) UNLV (10/27)	0 1 0 1	0 0 0	0 1 0	0.0 0.0 0.0	0.0 0.0	0 0	0 0	0 0	0 0
Army (9/8) UND (9/15) SJSU (9/22) Hawai'i (10/6) CSU (10/13) at Nev. (10/20) UNLV (10/27) at BSU (11/3) AFA (11/10)	0 1 0 1	0 0 0	0 1 0	0.0 0.0 0.0	0.0 0.0	0 0	0 0	0 0	0 0
Army (9/8) UND (9/15) SJSU (9/22) at FS (9/29) Hawai'i (10/6) CSU (10/13) at Nev. (10/20) UNLV (10/27) at BSU (11/3) AFA (11/10) at Wyo. (11/24)	0 1 0 1	0 0 0	0 1 0 1	0.0 0.0 0.0 0.0	0.0 0.0 0.0	0 0	0 0	0 0	0 0

OPPONENT					R - DE				
OPPONENT at UW (9/1)	U 0	<b>A</b> 0	<u>Т</u> 0	<b>TFL</b> 0.0	<b>SK I</b> 0.0	0	080	<b>FF</b> 0	0
Army (9/8)	1	0	1	0.0	0.0	0	0	0	0
UND (9/15)	1	Õ	1	0.0	0.0	Õ	ŏ	Õ	Õ
SJSU (9/22)	0	0	0	0.0	0.0	0	0	0	0
at FS (9/29)	1	0	1	0.0	0.0	0	0	0	0
Hawai'i (10/6)	3	0	3	0.0	0.0	0	0	0	0
CSU (10/13) at Nev. (10/20)									
UNLV (10/20)									
at BSU (11/3)									
AFA (11/10)									
at Wyo. (11/24)									
2012	6	0	6	0.0	0.0	0	0	0	0
CAREER	6	0	6	0.0	0.0	0	0	0	0
#	50 -	DER	EK L	ARGE	ENT - I	В			
OPPONENT	U	A	T	TFL	SK I		PBU	FF	FR
at UW (9/1)	2	3	5	1.0	1.0	0	0	0	0
Army (9/8)	4	1	5	1.0	0.0	0	0	0	1
UND (9/15)	2	2	4	2.0	0.5	0	0	0	0
SJSU (9/22)	2 2	0 1	2 3	0.0 0.0	0.0 0.0	0 0	0	0 0	0 0
<u>at FS (9/29)</u> Hawai'i (10/6)	3	0	3	1.0	1.0	0	1	0	1
CSU (10/13)	0	Ŭ	0	1.0	1.0	Ū		0	
at Nev. (10/20)									
UNLV (10/27)									
at BSU (11/3)									
AFA (11/10)									
at Wyo. (11/24) 2012	15	7	22	5.0	2.5	0	1	0	2
CAREER	15	7	22	5.0	2.5	0	1	0	2
<u></u>						•			-
					I - DB				
	<u>U</u>	<b>A</b>	2	TFL	SK I			FF	
at UW (9/1)	1								
$\Delta rmv (0/8)$	3			0.0	0.0	0	0	0	0
Army (9/8) UND (9/15)	3 3	0	3	1.0	0.0	0	0	0	0
UND (9/15)	3	0 1	3 4	1.0 0.0	0.0 0.0	0 0	0 1	0 0	0 0
		0	3	1.0	0.0	0	0	0	0
UND (9/15) SJSU (9/22) at FS (9/29) Hawai'i (10/6)	3 2	0 1 0	3 4 2	1.0 0.0 0.0	0.0 0.0 0.0	0 0 0	0 1 0	0 0 0	0 0 0
UND (9/15) SJSU (9/22) at FS (9/29) Hawai'i (10/6) CSU (10/13)	3 2 2	0 1 0 2	3 4 2 4	1.0 0.0 0.0 0.0	0.0 0.0 0.0 0.0	0 0 0 0	0 1 0 0	0 0 0 0	0 0 0 0
UND (9/15) SJSU (9/22) at FS (9/29) Hawai'i (10/6) CSU (10/13) at Nev. (10/20)	3 2 2	0 1 0 2	3 4 2 4	1.0 0.0 0.0 0.0	0.0 0.0 0.0 0.0	0 0 0 0	0 1 0 0	0 0 0 0	0 0 0 0
UND (9/15) SJSU (9/22) at FS (9/29) Hawai'i (10/6) CSU (10/13) at Nev. (10/20) UNLV (10/27)	3 2 2	0 1 0 2	3 4 2 4	1.0 0.0 0.0 0.0	0.0 0.0 0.0 0.0	0 0 0 0	0 1 0 0	0 0 0 0	0 0 0 0
UND (9/15) SJSU (9/22) at FS (9/29) Hawai'i (10/6) CSU (10/13) at Nev. (10/20) UNLV (10/27) at BSU (11/3)	3 2 2	0 1 0 2	3 4 2 4	1.0 0.0 0.0 0.0	0.0 0.0 0.0 0.0	0 0 0 0	0 1 0 0	0 0 0 0	0 0 0 0
UND (9/15) SJSU (9/22) at FS (9/29) Hawai'i (10/6) CSU (10/13) at Nev. (10/20) UNLV (10/27)	3 2 2 0	0 1 0 2	3 4 2 4	1.0 0.0 0.0 0.0	0.0 0.0 0.0 0.0	0 0 0 0	0 1 0 0	0 0 0 0	0 0 0 0
UND (9/15) SJSU (9/22) at FS (9/29) Hawai'i (10/6) CSU (10/13) at Nev. (10/20) UNLV (10/27) at BSU (11/3) AFA (11/10) at Wyo. (11/24) <b>2010</b>	3 2 2 0	0 1 2 1	3 4 2 4 1	1.0 0.0 0.0 0.0 0.0	0.0 0.0 0.0 0.0 0.0	0 0 0 0	0 1 0 0 0 0 1 1 1	0 0 0 0	0 0 0 0
UND (9/15) SJSU (9/22) at FS (9/29) Hawai'i (10/6) CSU (10/13) at Nev. (10/20) UNLV (10/27) at BSU (11/3) AFA (11/10) at Wyo. (11/24) 2010 2011	3 2 0 0 8 22	0 1 2 1 1 <b>2</b> 1	3 4 2 4 1 1 <b>10</b> <b>33</b>	1.0 0.0 0.0 0.0 0.0 0.0	0.0 0.0 0.0 0.0 0.0 0.0	0 0 0 0	0 1 0 0 0	0 0 0 0 0	0 0 0 0
UND (9/15) SJSU (9/22) at FS (9/29) Hawai'i (10/6) CSU (10/13) at Nev. (10/20) UNLV (10/27) at BSU (11/3) AFA (11/10) at Wyo. (11/24) 2010 2011 2012	3 2 0 0 8 22 11	0 1 2 1 1 2 1 1 5	3 4 2 4 1 1 1 <b>10</b> <b>33</b> <b>16</b>	1.0 0.0 0.0 0.0 0.0 0.0 0.0 1.0	0.0 0.0 0.0 0.0 0.0 0.0 0.0 0.0 0.0	0 0 0 0 0	0 1 0 0 0	0 0 0 0 0	0 0 0 0 0
UND (9/15) SJSU (9/22) at FS (9/29) Hawai'i (10/6) CSU (10/13) at Nev. (10/20) UNLV (10/27) at BSU (11/3) AFA (11/10) at Wyo. (11/24) 2010 2011	3 2 0 0 8 22	0 1 2 1 1 <b>2</b> 1	3 4 2 4 1 1 <b>10</b> <b>33</b>	1.0 0.0 0.0 0.0 0.0 0.0	0.0 0.0 0.0 0.0 0.0 0.0	0 0 0 0	0 1 0 0 0	0 0 0 0 0	0 0 0 0
UND (9/15) SJSU (9/22) at FS (9/29) Hawai'i (10/6) CSU (10/13) at Nev. (10/20) UNLV (10/27) at BSU (11/3) AFA (11/10) at Wyo. (11/24) 2010 2011 2012 CAREER	3 2 2 0 0 8 22 11 41 41	0 1 2 1 1 1 5 18 EON	3 4 2 4 1 1 1 33 33 16 59	1.0 0.0 0.0 0.0 0.0 0.0 1.0 1.0 FADD	0.0 0.0 0.0 0.0 0.0 0.0 0.0 0.0 0.0 0.0	0 0 0 0 0 0 0 0 0 0 0 0 0 0	0 1 0 0 0	0 0 0 0 0 0	0 0 0 0 0 0
UND (9/15) SJSU (9/22) at FS (9/29) Hawai'i (10/6) CSU (10/13) at Nev. (10/20) UNLV (10/27) at BSU (11/3) AFA (11/10) at Wyo. (11/24) 2010 2011 2012 CAREER	3 2 2 0 0 8 22 11 41 41	0 1 2 1 1 <u>2</u> 1 1 5 8 8 8 8 8 8 8 8	3 4 2 4 1 1 10 33 16 59 1 MCC T	1.0 0.0 0.0 0.0 0.0 0.0 1.0 1.0 FADD TFL	0.0 0.0 0.0 0.0 0.0 0.0 0.0 0.0 0.0 0.0	0 0 0 0 0 0 0	0 1 0 0 0 0 0	0 0 0 0 0 0 0 0 0 0 0 0	0 0 0 0 0 0 0 0 0 0 0 0 0
UND (9/15) SJSU (9/22) at FS (9/29) Hawai'i (10/6) CSU (10/13) at Nev. (10/20) UNLV (10/27) at BSU (11/3) AFA (11/10) at Wyo. (11/24) 2010 2011 2012 CAREER OPPONENT at UW (9/1)	3 2 2 0 0 8 22 11 41 41 *2 - L U 5	0 1 2 1 1 5 18 EON A 3	3 4 2 4 1 1 10 33 36 59 1 MCC T 8	1.0 0.0 0.0 0.0 0.0 0.0 1.0 1.0 FADD TFL 0.0	0.0 0.0 0.0 0.0 0.0 0.0 0.0 0.0 0.0 0.0	0 0 0 0 0 0 0	0 1 0 0 0 0 0 1 5 1 7 7 2BU 0	0 0 0 0 0 0 0 0 0 0 0 0 0 0	0 0 0 0 0 0 0 0 0 0 0 0 0 0
UND (9/15) SJSU (9/22) at FS (9/29) Hawaii (10/6) CSU (10/13) at Nev. (10/20) UNLV (10/27) at BSU (11/3) AFA (11/10) at Wyo. (11/24) 2010 2011 2012 CAREER OPPONENT at UW (9/1) Army (9/8)	3 2 2 0 0 8 22 11 41 41 41 5 3	0 1 2 1 1 <b>2</b> <b>1</b> <b>1</b> <b>5</b> <b>18</b> <b>EON</b> <b>A</b> 3 1	3 4 2 4 1 1 10 33 3 16 59 1 MCC T 8 4	1.0 0.0 0.0 0.0 0.0 0.0 1.0 1.0 FADD TFL 0.0 0.0	0.0 0.0 0.0 0.0 0.0 0.0 0.0 0.0 0.0 0.0	0 0 0 0 0 0 0 0 0 0 0	0 1 0 0 0 0 1 5 1 7 7 28U 0 0	0 0 0 0 0 0 0 0 0 0 0 0 0 0 0 0	0 0 0 0 0 0 0 0 0 0 0 0 0 0 0 0
UND (9/15) SJSU (9/22) at FS (9/29) Hawai'i (10/6) CSU (10/13) at Nev. (10/20) UNLV (10/27) at BSU (11/3) AFA (11/10) at Wyo. (11/24) 2010 2011 2012 CAREER OPPONENT at UW (9/1) Army (9/8) UND (9/15)	3 2 2 2 0 0 0 0 0 0 0 0 0 0 0 0 0 0 0 0	0 1 0 2 1 1 <b>2</b> <b>1</b> <b>5</b> <b>18</b> <b>EON</b> <b>A</b> 3 1 0	3 4 2 4 1 1 10 33 16 59 1 MCC T 8 4 6	1.0 0.0 0.0 0.0 0.0 0.0 1.0 1.0 FADD TFL 0.0 0.0 0.0	0.0 0.0 0.0 0.0 0.0 0.0 0.0 0.0 0.0 0.0	0 0 0 0 0 0 0 0 0 0 0 0 0 0 0 0 0 0 0	0 1 0 0 0 0 0 0 0 0 2	0 0 0 0 0 0 0 0 0 0 0 0 0 0 0 0 0 0 0	0 0 0 0 0 0 0 0 0 0 0 0 0 0 0 0 0 0 0
UND (9/15) SJSU (9/22) at FS (9/29) Hawaii (10/6) CSU (10/13) at Nev. (10/20) UNLV (10/27) at BSU (11/3) AFA (11/10) at Wyo. (11/24) 2010 2011 2012 CAREER OPPONENT at UW (9/1) Army (9/8)	3 2 2 0 0 8 22 11 41 41 41 5 3	0 1 2 1 1 <b>2</b> <b>1</b> <b>1</b> <b>5</b> <b>18</b> <b>EON</b> <b>A</b> 3 1	3 4 2 4 1 1 10 33 3 16 59 1 MCC T 8 4	1.0 0.0 0.0 0.0 0.0 0.0 1.0 1.0 FADD TFL 0.0 0.0	0.0 0.0 0.0 0.0 0.0 0.0 0.0 0.0 0.0 0.0	0 0 0 0 0 0 0 0 0 0 0	0 1 0 0 0 0 1 5 1 7 7 28U 0 0	0 0 0 0 0 0 0 0 0 0 0 0 0 0 0 0	0 0 0 0 0 0 0 0 0 0 0 0 0 0 0 0
UND (9/15) SJSU (9/22) at FS (9/29) Hawai'i (10/6) CSU (10/13) at Nev. (10/20) UNLV (10/27) at BSU (11/3) AFA (11/10) at Wyo. (11/24) 2010 2011 2012 CAREER OPPONENT at UW (9/1) Army (9/8) UND (9/15) SJSU (9/22) at FS (9/29) Hawai'i (10/6)	3 2 2 0 0 <b>8</b> <b>22</b> 11 41 <b>41</b> <b>5</b> 3 6 1	0 1 0 2 1 1 5 18 EON A 3 1 0 0	3 4 2 4 1 1 <b>10</b> <b>33</b> <b>16</b> <b>59</b> <b>I MCC</b> <b>T</b> 8 4 6 1	1.0 0.0 0.0 0.0 0.0 1.0 1.0 FADD TFL 0.0 0.0 0.0 0.0 0.0	0.0 0.0 0.0 0.0 0.0 0.0 0.0 0.0 0.0 0.0	0 0 0 0 0 0 0 0 0 0 0 0 0 0 0 0 0 0 1 1 1	0 1 0 0 0 0 0 1 5 1 7 7 0 0 2 3	0 0 0 0 0 0 0 0 0 0 0 0 0 0 0 0 0 0 0	0 0 0 0 0 0 0 0 0 0 0 0 0 0 0 0 0 0 0
UND (9/15) SJSU (9/22) at FS (9/29) Hawai'i (10/6) CSU (10/13) at Nev. (10/20) UNLV (10/27) at BSU (11/3) at BSU (11/3) at BSU (11/24) 2010 2011 2012 CAREER OPPONENT at UW (9/1) Army (9/8) UND (9/15) SJSU (9/22) at FS (9/29) Hawai'i (10/6) CSU (10/13)	3 2 2 0 0 <b>8</b> 22 11 41 5 3 6 1 3	0 1 0 2 1 1 <b>2</b> <b>1</b> <b>5</b> <b>18</b> <b>EON</b> <b>A</b> 3 1 0 0 2	3 4 2 4 1 1 1 <b>10</b> <b>33</b> <b>16</b> <b>59</b> <b>I MC</b> <b>T</b> <b>8</b> 4 6 1 5	1.0 0.0 0.0 0.0 0.0 0.0 1.0 1.0 FADD TFL 0.0 0.0 0.0 0.0 0.0	0.0 0.0 0.0 0.0 0.0 0.0 0.0 0.0 0.0 0.0	0 0 0 0 0 0 0 0 0 0 0 0 0 0 1 1 1 1	0 1 0 0 0 0 0 1 5 1 7 7 0 0 2 3 1	0 0 0 0 0 0 0 0 0 0 0 0 0 0 0 0 0 0 0	0 0 0 0 0 0 0 0 0 0 0 0 0 0 0 0 0 0 0
UND (9/15) SJSU (9/22) at FS (9/29) Hawai'i (10/6) CSU (10/13) at Nev. (10/20) UNLV (10/27) at BSU (11/2) at BSU (11/2) at Wyo. (11/24) 2010 2011 2012 CAREER OPPONENT at UW (9/1) Army (9/8) UND (9/15) SJSU (9/22) at FS (9/29) Hawai'i (10/6) CSU (10/13) at Nev. (10/20)	3 2 2 0 0 <b>8</b> 22 11 41 5 3 6 1 3	0 1 0 2 1 1 <b>2</b> <b>1</b> <b>5</b> <b>18</b> <b>EON</b> <b>A</b> 3 1 0 0 2	3 4 2 4 1 1 1 <b>10</b> <b>33</b> <b>16</b> <b>59</b> <b>I MC</b> <b>T</b> <b>8</b> 4 6 1 5	1.0 0.0 0.0 0.0 0.0 0.0 1.0 1.0 FADD TFL 0.0 0.0 0.0 0.0 0.0	0.0 0.0 0.0 0.0 0.0 0.0 0.0 0.0 0.0 0.0	0 0 0 0 0 0 0 0 0 0 0 0 0 0 1 1 1 1	0 1 0 0 0 0 0 1 5 1 7 7 0 0 2 3 1	0 0 0 0 0 0 0 0 0 0 0 0 0 0 0 0 0 0 0	0 0 0 0 0 0 0 0 0 0 0 0 0 0 0 0 0 0 0
UND (9/15) SJSU (9/22) at FS (9/29) Hawaii (10/6) CSU (10/13) at Nev. (10/20) UNLV (10/27) at BSU (11/24) 2010 2011 2012 CAREER OPPONENT at UW (9/1) Army (9/8) UND (9/15) SJSU (9/22) Hawaii (10/6) CSU (10/13) at Nev. (10/20) UNLV (10/27)	3 2 2 0 0 <b>8</b> 22 11 41 5 3 6 1 3	0 1 0 2 1 1 <b>2</b> <b>1</b> <b>5</b> <b>18</b> <b>EON</b> <b>A</b> 3 1 0 0 2	3 4 2 4 1 1 1 <b>10</b> <b>33</b> <b>16</b> <b>59</b> <b>I MC</b> <b>T</b> <b>8</b> 4 6 1 5	1.0 0.0 0.0 0.0 0.0 0.0 1.0 1.0 FADD TFL 0.0 0.0 0.0 0.0 0.0	0.0 0.0 0.0 0.0 0.0 0.0 0.0 0.0 0.0 0.0	0 0 0 0 0 0 0 0 0 0 0 0 0 0 1 1 1 1	0 1 0 0 0 0 0 1 5 1 7 7 0 0 2 3 1	0 0 0 0 0 0 0 0 0 0 0 0 0 0 0 0 0 0 0	0 0 0 0 0 0 0 0 0 0 0 0 0 0 0 0 0 0 0
UND (9/15) SJSU (9/22) at FS (9/29) Hawai'i (10/6) CSU (10/13) at Nev. (10/20) UNLV (10/27) at BSU (11/3) AFA (11/10) at Wyo. (11/24) 2010 2011 2012 CAREER OPPONENT at UW (9/1) Army (9/8) UND (9/15) SJSU (9/22) at FS (9/29) Hawai'i (10/6) CSU (10/13) at Nev. (10/20) UNLV (10/27) at BSU (11/3)	3 2 2 0 0 <b>8</b> 22 11 41 5 3 6 1 3	0 1 0 2 1 1 <b>2</b> <b>1</b> <b>5</b> <b>18</b> <b>EON</b> <b>A</b> 3 1 0 0 2	3 4 2 4 1 1 1 <b>10</b> <b>33</b> <b>16</b> <b>59</b> <b>I MC</b> <b>T</b> <b>8</b> 4 6 1 5	1.0 0.0 0.0 0.0 0.0 0.0 1.0 1.0 FADD TFL 0.0 0.0 0.0 0.0 0.0	0.0 0.0 0.0 0.0 0.0 0.0 0.0 0.0 0.0 0.0	0 0 0 0 0 0 0 0 0 0 0 0 0 0 1 1 1 1	0 1 0 0 0 0 0 1 5 1 7 7 0 0 2 3 1	0 0 0 0 0 0 0 0 0 0 0 0 0 0 0 0 0 0 0	0 0 0 0 0 0 0 0 0 0 0 0 0 0 0 0 0 0 0
UND (9/15) SJSU (9/22) at FS (9/29) Hawai'i (10/6) CSU (10/13) at Nev. (10/20) UNLV (10/27) at BSU (11/3) AFA (11/10) at Wyo. (11/24) 2010 2011 2012 CAREER OPPONENT at UW (9/1) Army (9/8) UND (9/15) SJSU (9/22) at FS (9/29) Hawai'i (10/6) CSU (10/13) at Nev. (10/20) UNLV (10/27) at BSU (11/3) AFA (11/10)	3 2 2 0 0 <b>8</b> 22 11 41 <b>*2 - L</b> U 5 3 6 1 3 4	0 1 0 2 1 1 <b>2</b> <b>1</b> <b>5</b> <b>18</b> <b>EON</b> <b>A</b> 3 1 0 0 2	3 4 2 4 1 1 1 <b>10</b> <b>33</b> <b>16</b> <b>59</b> <b>I MC</b> <b>T</b> <b>8</b> 4 6 1 5	1.0 0.0 0.0 0.0 0.0 0.0 1.0 1.0 FADD TFL 0.0 0.0 0.0 0.0 0.0	0.0 0.0 0.0 0.0 0.0 0.0 0.0 0.0 0.0 0.0	0 0 0 0 0 0 0 0 0 0 0 0 0 0 1 1 1 1	0 1 0 0 0 0 0 1 5 1 7 7 0 0 2 3 1	0 0 0 0 0 0 0 0 0 0 0 0 0 0 0 0 0 0 0	0 0 0 0 0 0 0 0 0 0 0 0 0 0 0 0 0 0 0
UND (9/15) SJSU (9/22) at FS (9/29) Hawai'i (10/6) CSU (10/13) at Nev. (10/20) UNLV (10/27) at BSU (11/3) AFA (11/10) at Wyo. (11/24) 2010 2011 2012 CAREER OPPONENT at UW (9/1) Army (9/8) UND (9/15) SJSU (9/22) at FS (9/29) Hawai'i (10/6) CSU (10/13) at Nev. (10/27) at BSU (11/3)	3 2 2 0 0 <b>8</b> 22 11 41 <b>*2 - L</b> U 5 3 6 1 3 4	0 1 0 2 1 1 <b>2</b> <b>1</b> <b>5</b> <b>18</b> <b>EON</b> <b>A</b> 3 1 0 0 2	3 4 2 4 1 1 1 <b>10</b> <b>33</b> <b>16</b> <b>59</b> <b>I MC</b> <b>T</b> <b>8</b> 4 6 1 5	1.0 0.0 0.0 0.0 0.0 0.0 1.0 1.0 FADD TFL 0.0 0.0 0.0 0.0 0.0	0.0 0.0 0.0 0.0 0.0 0.0 0.0 0.0 0.0 0.0	0 0 0 0 0 0 0 0 0 0 0 0 0 0 1 1 1 1	0 1 0 0 0 0 0 1 5 1 7 7 0 0 2 3 1	0 0 0 0 0 0 0 0 0 0 0 0 0 0 0 0 0 0 0	0 0 0 0 0 0 0 0 0 0 0 0 0 0 0 0 0 0 0
UND (9/15) SJSU (9/22) at FS (9/29) Hawai'i (10/6) CSU (10/13) at Nev. (10/20) UNLV (10/27) at BSU (11/2) at BSU (11/2) 2010 2011 2012 CAREER OPPONENT at UW (9/1) Army (9/8) UND (9/15) SJSU (9/22) at FS (9/29) Hawai'i (10/6) CSU (10/13) at Nev. (10/20) UNLV (10/27) at BSU (11/24) 2009 2010	3 2 2 0 0 <b>8</b> 22 11 41 <b>4</b> 5 3 6 1 1 3 4 <b>17</b> 38	0 1 0 2 1 1 1 5 5 8 8 8 8 8 1 0 0 2 2 9 17	3 4 2 4 1 1 <b>10</b> <b>33</b> <b>16</b> <b>59</b> <b>I MCC</b> <b>T</b> <b>T</b> <b>8</b> 4 6 1 1 5 6 <b>26</b> <b>55</b>	1.0 0.0 0.0 0.0 0.0 0.0 1.0 1.0 1.0 5ADD 5ADD 0.0 0.0 0.0 0.0 0.0 0.0 1.0 7.0	0.0 0.0 0.0 0.0 0.0 0.0 0.0 0.0 0.0 0.0	0 0 0 0 0 0 0 0 0 0 0 0 1 1 1 0 0 1 1 1 0 0	0 1 0 0 0 0 1 <b>5</b> 1 7 <b>7</b> <b>2BU</b> 0 0 2 2 3 1 0 0 2 2 3 1 0 0 2 2 3 1 1 0	0 0 0 0 0 0 0 0 0 0 0 0 0 0 0 0 0 0 0	0 0 0 0 0 0 0 0 0 0 0 0 0 0 0 0 0 0 0
UND (9/15) SJSU (9/22) at FS (9/29) Hawaii (10/6) CSU (10/13) at Nev. (10/20) UNLV (10/27) at BSU (11/3) AFA (11/10) at Wyo. (11/24) 2010 2011 2012 CAREER OPPONENT at UW (9/1) Army (9/8) UND (9/15) SJSU (9/22) Hawaii (10/6) CSU (10/13) at Nev. (10/20) UNLV (10/27) at BSU (11/3) AFA (11/10) at Wyo. (11/24) 2009 2010 2011	3 2 2 0 0 <b>8</b> 22 11 41 <b>4</b> 1 <b>4</b> 1 3 3 6 1 3 3 6 1 3 3 4 <b>17</b> 38 35	0 1 0 2 1 1 5 18 EON A 3 1 0 0 2 2 9 17 11	3 4 2 4 1 1 1 33 16 59 1 MCC T T 8 8 4 6 1 5 5 6 26 55 46	1.0 0.0 0.0 0.0 0.0 0.0 1.0 1.0 1.0 5ADD 5ADD 0.0 0.0 0.0 0.0 0.0 0.0 0.0 0.0 0.0 0	0.0 0.0 0.0 0.0 0.0 0.0 0.0 0.0 0.0 0.0	0 0 0 0 0 0 0 0 0 0 0 0 0 0 0 1 1 1 0 0 0 1 1 1 0	0 1 0 0 0 0 1 5 1 7 7 0 0 2 3 3 1 0 0 2 3 1 0 0 12 15	0 0 0 0 0 0 0 0 0 0 0 0 0 0 0 0 0 0 0	0 0 0 0 0 0 0 0 0 0 0 0 0 0 0 0 0 0 0
UND (9/15) SJSU (9/22) at FS (9/29) Hawai'i (10/6) CSU (10/13) at Nev. (10/20) UNLV (10/27) at BSU (11/2) at BSU (11/2) 2010 2011 2012 CAREER OPPONENT at UW (9/1) Army (9/8) UND (9/15) SJSU (9/22) at FS (9/29) Hawai'i (10/6) CSU (10/13) at Nev. (10/20) UNLV (10/27) at BSU (11/24) 2009 2010	3 2 2 0 0 <b>8</b> 22 11 41 <b>4</b> 5 3 6 1 1 3 4 <b>17</b> 38	0 1 0 2 1 1 1 5 5 8 8 8 8 8 1 0 0 2 2 9 17	3 4 2 4 1 1 1 <b>10</b> <b>33</b> <b>16</b> <b>59</b> <b>1 MCC</b> <b>T</b> <b>8</b> 4 6 1 5 5 <b>5</b> <b>6</b> <b>266</b> <b>55</b> <b>46</b> <b>30</b>	1.0 0.0 0.0 0.0 0.0 0.0 1.0 1.0 1.0 5ADD 5ADD 0.0 0.0 0.0 0.0 0.0 0.0 1.0 7.0	0.0 0.0 0.0 0.0 0.0 0.0 0.0 0.0 0.0 0.0	0 0 0 0 0 0 0 0 0 0 0 0 1 1 1 0 0 1 1 1 0 0	0 1 0 0 0 0 1 <b>5</b> 1 7 <b>7</b> <b>2BU</b> 0 0 2 2 3 1 0 0 2 2 3 1 0 0 2 2 3 1 1 0	0 0 0 0 0 0 0 0 0 0 0 0 0 0 0 0 0 0 0	0 0 0 0 0 0 0 0 0 0 0 0 0 0 0 0 0 0 0

OPPONENT	+98 - U	SAI	И МЕ Т	REDI	TH - D SK I	INT P	BII	FF	FP
at UW (9/1)	0	2	2	0.0	0.0	0	0	0	0
Army (9/8)	1	0	1	0.0	0.0	0	0	0	0
	1	2	3			0	0	0	0
UND (9/15)				1.0	1.0				
SJSU (9/22)	2	1	3	0.0	0.0	0	0	0	0
at FS (9/29)	2	1	3	1.5	0.0	0	0	0	0
Hawai'i (10/6)	2	0	2	0.0	0.0	0	0	0	0
CSU (10/13)									
at Nev. (10/20)									
UNLV (10/27)									
at BSU (11/3)									
AFA (11/10)									
at Wyo. (11/24)									
2011	4	0	4	1.0	0.0	0	0	0	(
2012	8	6	14	2.5	1.0	Ō	Ō	Ō	Ċ
CAREER	12	6	18	3.5	1.0	Ő	0	Ő	(
#97	7 - D(	омт	RFII	ONI	IOHA	- DF			
OPPONENT	U	Α	Т	TFL	SK	INT P		FF	
at UW (9/1)	0	3	3	0.0	0.0	0	0	0	(
Army (9/8)	2	1	3	0.0	0.0	0	0	0	(
UND (9/15)	2	0	2	0.0	0.0	0	0	0	(
SJSU (9/22)	1	0	1	0.0	0.0	Ō	Ō	0	(
at FS (9/29)	2	-		-	-	-	-	-	
Hawai'i (10/6)	-	-	_	_	_	-	_	-	
	-	-	-	-	-	-	-	-	
CSU (10/13)									
at Nev. (10/20)									
UNLV (10/27)									
at BSU (11/3)									
AFA (11/10)									
at Wyo. (11/24)									
2011	10	0	40			•	0	0	1
	10	3	13	2.0	1.0	0	0	0	_
2012	5	4	<u>13</u> 9	2.0	1.0	0	0	0	
2012 CAREER									(
	5 15	4 7	9 22	0.0 2.0	0.0 1.0	0	0	0	0
CAREER OPPONENT	5 15	4 7 - ER A	9 22	0.0 2.0	0.0 1.0 S - DE	0	0	0	(
CAREER OPPONENT	5 15 #27	4 7 - ER	9 22	0.0 2.0	0.0 1.0 S - DE	0 0 3	0	0	(
OPPONENT at UW (9/1)	5 15 #27 U	4 7 - ER A	9 22 IC P T	0.0 2.0 INKIN TFL	0.0 1.0 S - DE SK	0 0 3 INT P	0 0 9BU	0 0 FF	( C
CAREER OPPONENT at UW (9/1) Army (9/8)	5 15 #27 U 2 2	4 7 - ER A 1 2	9 22 IC P T 3 4	0.0 2.0 INKIN TFL 0.0 0.5	0.0 1.0 S - DE SK 0.0 0.0	0 0 INT P 0 1	0 0 PBU 0 0	0 0 FF 0 0	( ( ( (
CAREER OPPONENT at UW (9/1) Army (9/8) UND (9/15)	5 15 #27 U 2 2 4	4 7 - ER A 1 2 1	9 22 IIC P T 3 4 5	0.0 2.0 INKIN TFL 0.0 0.5 0.0	0.0 1.0 S - DE SK 0.0 0.0 0.0	0 0 INT P 0 1 0	0 0 9BU 0 0 0	0 0 FF 0 0 0	( () () () ()
CAREER OPPONENT at UW (9/1) Army (9/8) UND (9/15) SJSU (9/22)	5 15 #27 U 2 2 4 5	4 7 - ER A 1 2 1 1	9 22 IC P T 3 4 5 6	0.0 2.0 INKIN TFL 0.0 0.5 0.0 1.0	0.0 1.0 S - DE SK 0.0 0.0 0.0 0.0 0.0	0 0 INT P 0 1 0 0	0 0 0 0 0 0 0 0	0 0 FF 0 0 0 0	( () () () () ()
CAREER OPPONENT at UW (9/1) Army (9/8) UND (9/15) SJSU (9/22) at FS (9/29)	5 15 #27 U 2 2 4 5 5	4 7 - ER A 1 2 1 1 3	9 22 IC P T 3 4 5 6 8	0.0 2.0 INKIN TFL 0.0 0.5 0.0 1.0 1.0	0.0 1.0 S - DE SK 0.0 0.0 0.0 0.0 0.0 0.0	0 0 1 0 1 0 0 1	0 0 9 8 0 0 0 0 0 0 0 0 0	0 0 FF 0 0 0 0 0	( () () () () () () () () () () () () ()
CAREER OPPONENT at UW (9/1) Army (9/8) UND (9/15) SJSU (9/22) at FS (9/29) Hawai'i (10/6)	5 15 #27 U 2 2 4 5	4 7 - ER A 1 2 1 1	9 22 IC P T 3 4 5 6	0.0 2.0 INKIN TFL 0.0 0.5 0.0 1.0	0.0 1.0 S - DE SK 0.0 0.0 0.0 0.0 0.0	0 0 INT P 0 1 0 0	0 0 0 0 0 0 0 0	0 0 FF 0 0 0 0	( () () () () () ()
CAREER OPPONENT at UW (9/1) Army (9/8) UND (9/15) SJSU (9/22) at FS (9/29) Hawaïi (10/6) CSU (10/13)	5 15 #27 U 2 2 4 5 5	4 7 - ER A 1 2 1 1 3	9 22 IC P T 3 4 5 6 8	0.0 2.0 INKIN TFL 0.0 0.5 0.0 1.0 1.0	0.0 1.0 S - DE SK 0.0 0.0 0.0 0.0 0.0 0.0	0 0 1 0 1 0 0 1	0 0 9 8 0 0 0 0 0 0 0 0 0	0 0 FF 0 0 0 0 0	( () () () () () () () () () () () () ()
CAREER OPPONENT at UW (9/1) Army (9/8) UND (9/15) SJSU (9/22) at FS (9/29) Hawai'i (10/6) CSU (10/13) at Nev. (10/20)	5 15 #27 U 2 2 4 5 5	4 7 - ER A 1 2 1 1 3	9 22 IC P T 3 4 5 6 8	0.0 2.0 INKIN TFL 0.0 0.5 0.0 1.0 1.0	0.0 1.0 S - DE SK 0.0 0.0 0.0 0.0 0.0 0.0	0 0 1 0 1 0 0 1	0 0 9 8 0 0 0 0 0 0 0 0 0	0 0 FF 0 0 0 0 0	( () () () () () ()
CAREER OPPONENT at UW (9/1) Army (9/8) UND (9/15) SJSU (9/22) at FS (9/29) Hawaïi (10/6) CSU (10/13) at Nev. (10/20) UNLV (10/27)	5 15 #27 U 2 2 4 5 5	4 7 - ER A 1 2 1 1 3	9 22 IC P T 3 4 5 6 8	0.0 2.0 INKIN TFL 0.0 0.5 0.0 1.0 1.0	0.0 1.0 S - DE SK 0.0 0.0 0.0 0.0 0.0 0.0	0 0 1 0 1 0 0 1	0 0 9 8 0 0 0 0 0 0 0 0 0	0 0 FF 0 0 0 0 0	( () () () () () () () () () () () () ()
CAREER OPPONENT at UW (9/1) Army (9/8) UND (9/15) SJSU (9/22) at FS (9/29) Hawai'i (10/6) CSU (10/13) at Nev. (10/20) UNLV (10/27)	5 15 #27 U 2 2 4 5 5	4 7 - ER A 1 2 1 1 3	9 22 IC P T 3 4 5 6 8	0.0 2.0 INKIN TFL 0.0 0.5 0.0 1.0 1.0	0.0 1.0 S - DE SK 0.0 0.0 0.0 0.0 0.0 0.0	0 0 1 0 1 0 0 1	0 0 9 8 0 0 0 0 0 0 0 0 0	0 0 FF 0 0 0 0 0	( () () () () () () () () () () () () ()
CAREER OPPONENT at UW (9/1) Army (9/8) UND (9/15) SJSU (9/22) at FS (9/29) Hawai'i (10/6) CSU (10/13) at Nev. (10/20) UNLV (10/27) at BSU (11/3) AFA (11/10)	5 15 #27 U 2 2 4 5 5	4 7 - ER A 1 2 1 1 3	9 22 IC P T 3 4 5 6 8	0.0 2.0 INKIN TFL 0.0 0.5 0.0 1.0 1.0	0.0 1.0 S - DE SK 0.0 0.0 0.0 0.0 0.0 0.0	0 0 1 0 1 0 0 1	0 0 9 8 0 0 0 0 0 0 0 0 0	0 0 FF 0 0 0 0 0	( () () () () () () () () () () () () ()
CAREER OPPONENT at UW (9/1) Army (9/8) UND (9/15) SJSU (9/22) at FS (9/29) Hawai'i (10/6) CSU (10/13) at Nev. (10/20) UNLV (10/27) at BSU (11/3) AFA (11/10)	5 15 #27 U 2 2 4 5 5	4 7 - ER A 1 2 1 1 3	9 22 IC P T 3 4 5 6 8	0.0 2.0 INKIN TFL 0.0 0.5 0.0 1.0 1.0	0.0 1.0 S - DE SK 0.0 0.0 0.0 0.0 0.0 0.0	0 0 1 0 1 0 0 1	0 0 9 8 0 0 0 0 0 0 0 0 0	0 0 FF 0 0 0 0 0	( () () () () () () () () () () () () ()
CAREER OPPONENT at UW (9/1) Army (9/8) UND (9/15) SJSU (9/22) at FS (9/29) Hawai'i (10/6) CSU (10/13) at Nev. (10/20) UNLV (10/27) at BSU (11/3) AFA (11/10) at Wyo. (11/24)	5 15 #27 U 2 2 4 5 5	4 7 - ER A 1 2 1 1 3	9 22 IC P T 3 4 5 6 8	0.0 2.0 INKIN TFL 0.0 0.5 0.0 1.0 1.0 1.0	0.0 1.0 S - DE SK 0.0 0.0 0.0 0.0 0.0 0.0 0.0	0 0 1 0 1 0 0 1	0 0 9 8 0 0 0 0 0 0 0 0 0	0 0 FF 0 0 0 0 0	( () () () () ()
CAREER OPPONENT at UW (9/1) Army (9/8) UND (9/15) SJSU (9/22) at FS (9/29) Hawai'i (10/6) CSU (10/13) at Nev. (10/20) UNLV (10/27) at BSU (11/3) AFA (11/10)	5 15 #27 U 2 2 4 5 5 2	4 7 - ER A 1 2 1 1 3 1	9 22 1C P T 3 4 5 6 8 3 3	0.0 2.0 INKIN TFL 0.0 0.5 0.0 1.0 1.0 1.0	0.0 1.0 S - DE SK 0.0 0.0 0.0 0.0 0.0 0.0 0.0	0 0 8 INT F 0 1 0 0 1 0	0 980 0 0 0 0 0	0 0 FF 0 0 0 0 0 0	( () () () () () ()
CAREER OPPONENT at UW (9/1) Army (9/8) UND (9/15) SJSU (9/22) at FS (9/29) Hawai'i (10/6) CSU (10/13) at Nev. (10/20) UNLV (10/27) at BSU (11/3) AFA (11/10) at Wyo. (11/24) 2009 2001	5 15 #27 2 2 4 5 5 2 2 10 16	4 7 - ER A 1 2 1 1 3 1 1 0 6	9 22 IC P T 3 4 5 6 8 3 3	0.0 2.0 INKIN TFL 0.0 0.5 0.0 1.0 1.0 1.0 1.0 1.0	0.0 1.0 S - DE SK   0.0 0.0 0.0 0.0 0.0 0.0 0.0 0.	0 0 1 0 0 1 0 0	0 9BU 0 0 0 0 0 0 0	0 0 0 0 0 0 0 0 0 0	
CAREER OPPONENT at UW (9/1) Army (9/8) UND (9/15) SJSU (9/22) at FS (9/29) Hawai'i (10/6) CSU (10/13) at Nev. (10/20) UNLV (10/27) at BSU (11/3) AFA (11/10) at Wyo. (11/24) 2009 2001	5 15 #27 U 2 2 4 5 5 2 2 10	4 7 - EF A 1 2 1 1 3 1	9 22 1C P T 3 4 5 6 8 3 3	0.0 2.0 INKIN TFL 0.0 0.5 0.0 1.0 1.0 1.0	0.0 1.0 S - DE SK 0.0 0.0 0.0 0.0 0.0 0.0 0.0	0 0 3 1 0 1 0 0 1 0	0 98U 0 0 0 0 0 0	0 0 FF 0 0 0 0 0 0 0	
CAREER OPPONENT at UW (9/1) Army (9/8) UND (9/15) SJSU (9/22) at FS (9/29) Hawai'i (10/6) CSU (10/13) at Nev. (10/20) UNLV (10/27) at BSU (11/3) AFA (11/10) at Wyo. (11/24) 2009 2011 2012 CAREER	5 15 #27 2 2 4 5 5 2 2 10 16 20 46	4 7 - ER A 1 2 1 1 3 1 1 3 1 0 6 9 9 15	9 22 IC P T 3 4 5 6 8 3 3 10 22 29 61	0.0 2.0 INKIN TFL 0.0 0.5 0.0 1.0 1.0 1.0 1.0 1.0 1.0 5.0	0.0 1.0 S - DE SK 0.0 0.0 0.0 0.0 0.0 0.0 0.0 0.	0 0 1 0 1 0 0 0 2 2	0 0 0 0 0 0 0 0 0 0 0 0 0 0 0 0 0	0 0 0 0 0 0 0 0 0 0 0 0 0 0 0	
CAREER OPPONENT at UW (9/1) Army (9/8) UND (9/15) SJSU (9/22) at FS (9/29) Hawai'i (10/6) CSU (10/13) at Nev. (10/27) at BSU (11/3) AFA (11/10) at Wyo. (11/24) 2009 2011 2012 CAREER # OPPONENT	5 15 #27 2 2 4 5 5 2 2 10 16 20 46	4 7 - ER A 1 2 1 1 3 1 1 3 1 0 6 9 9 15	9 22 IC P T 3 4 5 6 8 3 3 10 22 29 61	0.0 2.0 INKIN TFL 0.0 0.5 0.0 1.0 1.0 1.0 1.0 1.0 1.0 5.0	0.0 1.0 S - DE SK 0.0 0.0 0.0 0.0 0.0 0.0 0.0 0.	0 0 1 0 1 0 0 0 2 2	0 0 0 0 0 0 0 0 0 0 0 0 0 0 0 0 0 0 1 1 0 1	0 0 0 0 0 0 0 0 0 0 0 0 0 0 0 0	
CAREER OPPONENT at UW (9/1) Army (9/8) UND (9/15) SJSU (9/22) at FS (9/29) Hawai'i (10/6) CSU (10/13) at Nev. (10/20) UNLV (10/27) at BSU (11/3) AFA (11/10) at Wyo. (11/24) 2009 2011 2012 CAREER # OPPONENT	5 15 #27 2 2 4 5 5 2 2 10 16 20 46	4 7 - ER A 1 2 1 1 3 1 1 0 6 9 15	9 22 TCPT 3 4 5 6 8 3 3 10 22 29 61 RRE T	0.0 2.0 INKIN 0.0 0.5 0.0 1.0 1.0 1.0 1.0 1.0 1.5 3.5 5.0 ROMA	0.0 1.0 S - DE SK 0.0 0.0 0.0 0.0 0.0 0.0 0.0 0.	0 0 3 INT P 0 1 0 0 1 0 0 2 2 2 0 B	0 0 0 0 0 0 0 0 0 0 0 0 0 0 0 0 0 0 1 1 0 1	0 0 0 0 0 0 0 0 0 0 0 0 0 0 0 0	() () () () () () () () () () () () () (
CAREER OPPONENT at UW (9/1) Army (9/8) UND (9/15) SJSU (9/22) at FS (9/29) Hawai'i (10/6) CSU (10/13) at Nev. (10/20) UNLV (10/27) at BSU (11/3) AFA (11/10) at Wyo. (11/24) 2009 2011 2012 CAREER # OPPONENT at UW (9/1)	5 15 2 2 4 5 5 2 2 10 16 20 46 46 13 - U 0	4 7 1 2 1 1 3 1 1 3 1 1 0 6 9 15 PIEF A 0	9 22 T 3 4 5 6 8 3 3 3 10 22 29 61 RRE T 0	0.0 2.0 INKIN TFL 0.0 0.5 0.0 1.0 1.0 1.0 1.0 1.0 1.0 1.0 5.0 8.0 8.0 8.0 8.0 8.0 8.0 8.0 8.0 9.0 1.0 1.0 1.0 1.0 1.0 1.0 1.0 1.0 1.0 1	0.0 1.0 S - DE SK 0.0 0.0 0.0 0.0 0.0 0.0 0.0 0.	0 0 3 1 0 1 0 1 0 0 1 0 0 2 2 2 0 B B T F 0	0 0 0 0 0 0 0 0 0 0 0 0 0 0 0 0 0 0 0	0 0 0 0 0 0 0 0 0 0 0 0 0 0 0 0 0 0 0	() () () () () () () () () () () () () (
CAREER OPPONENT at UW (9/1) Army (9/8) UND (9/15) SJSU (9/22) at FS (9/29) Hawai'i (10/6) CSU (10/27) at Nev. (10/20) UNLV (10/27) at BSU (11/3) AFA (11/10) at Wyo. (11/24) 2009 2011 2012 CAREER # OPPONENT at UW (9/1) Army (9/8)	5 15 2 2 4 5 5 2 2 10 16 20 46 13 - U 0 2	4 7 1 2 1 1 3 1 1 3 1 1 0 6 9 9 15 PIEF A 0 0	9 22 T 3 4 5 6 8 3 3 3 10 22 29 61 RRE T 0 2	0.0 2.0 INKIN TFL 0.0 0.5 0.0 1.0 1.0 1.0 1.0 1.0 1.0 1.5 3.5 5.0 ROM/ TFL 0.0 0.0 0.0	0.0 1.0 S - DE SK 0.0 0.0 0.0 0.0 0.0 0.0 0.0 0.	0 0 1 0 0 1 0 0 0 0 0 2 2 2 0 B B INT P 0 0 0 0 0 0 0 0 0 0 0 0 0 0 0 0 0 0 0	0 0 0 0 0 0 0 0 0 0 0 0 0 0 0 0 0 0 0	0 0 0 0 0 0 0 0 0 0 0 0 0 0 0 0 0 0 0	
CAREER OPPONENT at UW (9/1) Army (9/8) UND (9/15) SJSU (9/22) at FS (9/29) Hawai'i (10/6) CSU (10/13) at Nev. (10/20) UNLV (10/27) at BSU (11/3) AFA (11/10) at Wyo. (11/24) 2009 2011 2012 CAREER # OPPONENT at UW (9/1) Army (9/8) UND (9/15)	5 15 #27 U 2 2 4 5 5 2 2 10 16 20 46 €13 - U 0 2 0	4 7 - ER A 1 2 1 1 3 1 1 3 1 1 9 15 PIEF A 0 0 0	9 22 3 4 5 6 8 3 3 3 10 22 29 61 REE T 0 2 0	0.0 2.0 INKIN TFL 0.0 0.5 0.0 1.0 1.0 1.0 1.0 1.0 1.0 1.0 1.5 3.5 5.0 ROM/ TFL 0.0 0.0 0.0 0.0	0.0 1.0 S - DE SK 0.0 0.0 0.0 0.0 0.0 0.0 0.0 0.	0 0 1 0 1 0 0 1 0 0 1 0 0 2 2 2 0 B B NT F 0 0 0 0 0 0 0 0 0 0 0 0 0 0 0 0 0 0 0	0 0 0 0 0 0 0 0 0 0 0 0 0 0 0 0 0 0 0	0 0 0 0 0 0 0 0 0 0 0 0 0 0 0 0 0 0 0	() () () () () () () () () () () () () (
CAREER OPPONENT at UW (9/1) Army (9/8) UND (9/15) SJSU (9/22) at FS (9/29) Hawai'i (10/6) CSU (10/13) at Nev. (10/20) UNLV (10/27) at BSU (11/3) AFA (11/10) at Wyo. (11/24) 2009 2011 2012 CAREER # OPPONENT at UW (9/1) Army (9/8) UND (9/15) SJSU (9/22)	5 15 2 2 4 5 5 2 2 10 16 20 46 H13- U 0 2 0 0 0	4 7 - ER A 1 2 1 1 3 1 1 3 1 1 0 6 9 9 15 PIEF A 0 0 0 0 0 0	9 22 3 4 5 6 8 3 3 3 10 22 29 61 REE T 0 2 0 0	0.0 2.0 INKIN 0.0 0.5 0.0 1.0 1.0 1.0 1.0 1.0 1.0 1.0 5.0 8000 FTFL 0.0 0.0 0.0 0.0 0.0	0.0 1.0 S - DE SK 0.0 0.0 0.0 0.0 0.0 0.0 0.0 0.	0 0 3 NT P 0 1 0 0 1 0 0 1 0 0 2 2 2 0 B INT F 0 0 0 0 0 0 0 0 0 0 0 0 0 0 0 0 0 0 0	0 0 0 0 0 0 0 0 0 0 0 0 0 0 0 0 0 0 0	0 0 0 0 0 0 0 0 0 0 0 0 0 0 0 0 0 0 0	
CAREER OPPONENT at UW (9/1) Army (9/8) UND (9/15) SJSU (9/22) at FS (9/29) Hawai'i (10/6) CSU (10/13) at Nev. (10/20) UNLV (10/27) at BSU (11/3) AFA (11/10) at Wyo. (11/24) 2009 2011 2012 CAREER # OPPONENT at UW (9/1) Army (9/8) UND (9/15) SJSU (9/22) at FS (9/29)	5 15 #27 2 2 4 5 5 2 2 10 16 20 46 #13 - U 0 2 0 0 0 0 0	4 7 - ER A 1 2 1 1 3 1 1 3 1 1 0 6 9 9 15 PIEF A 0 0 0 0 2	9 22 3 4 5 6 8 3 3 3 10 22 29 61 8 RE T 0 2 0 0 0 2	0.0 2.0 INKIN 0.0 0.5 0.0 1.0 1.0 1.0 1.0 1.0 1.0 5.0 <b>0.0</b> <b>0.0</b> <b>0.0</b> <b>0.0</b> <b>0.0</b> 0.0 0.0 0.0 0.0 0.0 0.0	0.0 1.0 S - DE SK 0.0 0.0 0.0 0.0 0.0 0.0 0.0 0.	0 0 3 NT F 0 1 0 0 1 0 0 1 0 0 2 2 2 0 B NT F 0 0 0 0 0 0 0 0 0 0 0 0 0 0 0 0 0	0 0 0 0 0 0 0 0 0 0 0 0 0 0 0 0 0 0 0	0 0 0 0 0 0 0 0 0 0 0 0 0 0 0 0 0 0 0	
CAREER OPPONENT at UW (9/1) Army (9/8) UND (9/15) SJSU (9/22) at FS (9/29) Hawai'i (10/6) CSU (10/13) at Nev. (10/20) UNLV (10/27) at BSU (11/3) AFA (11/10) at Wyo. (11/24) 2009 2011 2012 CAREER # OPPONENT at UW (9/1) Army (9/8) UND (9/15) SJSU (9/22) at FS (9/29) Hawai'i (10/6)	5 15 2 2 4 5 5 2 2 10 16 20 46 H13- U 0 2 0 0 0	4 7 - ER A 1 2 1 1 3 1 1 3 1 1 0 6 9 9 15 PIEF A 0 0 0 0 0 0	9 22 3 4 5 6 8 3 3 3 10 22 29 61 REE T 0 2 0 0	0.0 2.0 INKIN 0.0 0.5 0.0 1.0 1.0 1.0 1.0 1.0 1.0 1.0 5.0 8000 FTFL 0.0 0.0 0.0 0.0 0.0	0.0 1.0 S - DE SK 0.0 0.0 0.0 0.0 0.0 0.0 0.0 0.	0 0 3 NT P 0 1 0 0 1 0 0 1 0 0 2 2 2 0 B INT F 0 0 0 0 0 0 0 0 0 0 0 0 0 0 0 0 0 0 0	0 0 0 0 0 0 0 0 0 0 0 0 0 0 0 0 0 0 0	0 0 0 0 0 0 0 0 0 0 0 0 0 0 0 0 0 0 0	
CAREER OPPONENT at UW (9/1) Army (9/8) UND (9/15) SJSU (9/22) at FS (9/29) Hawai'i (10/6) CSU (10/13) at Nev. (10/20) UNLV (10/27) at BSU (11/3) AFA (11/10) at Wyo. (11/24) 2009 2011 2012 CAREER # OPPONENT at UW (9/1) Army (9/8) UND (9/15) SJSU (9/22) at FS (9/29)	5 15 #27 2 2 4 5 5 2 2 10 16 20 46 #13 - U 0 2 0 0 0 0 0	4 7 - ER A 1 2 1 1 3 1 1 3 1 1 0 6 9 9 15 PIEF A 0 0 0 0 2	9 22 3 4 5 6 8 3 3 3 10 22 29 61 8 RE T 0 2 0 0 0 2	0.0 2.0 INKIN 0.0 0.5 0.0 1.0 1.0 1.0 1.0 1.0 1.0 5.0 <b>0.0</b> <b>0.0</b> <b>0.0</b> <b>0.0</b> <b>0.0</b> 0.0 0.0 0.0 0.0 0.0 0.0	0.0 1.0 S - DE SK 0.0 0.0 0.0 0.0 0.0 0.0 0.0 0.	0 0 3 NT F 0 1 0 0 1 0 0 1 0 0 2 2 2 0 B NT F 0 0 0 0 0 0 0 0 0 0 0 0 0 0 0 0 0	0 0 0 0 0 0 0 0 0 0 0 0 0 0 0 0 0 0 0	0 0 0 0 0 0 0 0 0 0 0 0 0 0 0 0 0 0 0	
CAREER OPPONENT at UW (9/1) Army (9/8) UND (9/15) SJSU (9/22) at FS (9/29) Hawai'i (10/6) CSU (10/13) at Nev. (10/20) UNLV (10/27) at BSU (11/3) AFA (11/10) at BSU (11/3) AFA (11/10) at Wyo. (11/24) 2009 2011 2012 CAREER # OPPONENT at UW (9/1) Army (9/8) UND (9/15) SJSU (9/22) at FS (9/29) Hawai'i (10/6) CSU (10/13)	5 15 #27 2 2 4 5 5 2 2 10 16 20 46 #13 - U 0 2 0 0 0 0 0	4 7 - ER A 1 2 1 1 3 1 1 3 1 1 0 6 9 9 15 PIEF A 0 0 0 0 2	9 22 3 4 5 6 8 3 3 3 10 22 29 61 8 RE T 0 2 0 0 0 2	0.0 2.0 INKIN 0.0 0.5 0.0 1.0 1.0 1.0 1.0 1.0 1.0 5.0 <b>0.0</b> <b>0.0</b> <b>0.0</b> <b>0.0</b> <b>0.0</b> 0.0 0.0 0.0 0.0 0.0 0.0	0.0 1.0 S - DE SK 0.0 0.0 0.0 0.0 0.0 0.0 0.0 0.	0 0 3 NT F 0 1 0 0 1 0 0 1 0 0 2 2 2 0 B NT F 0 0 0 0 0 0 0 0 0 0 0 0 0 0 0 0 0	0 0 0 0 0 0 0 0 0 0 0 0 0 0 0 0 0 0 0	0 0 0 0 0 0 0 0 0 0 0 0 0 0 0 0 0 0 0	
CAREER OPPONENT at UW (9/1) Army (9/8) UND (9/15) SJSU (9/22) at FS (9/29) Hawai'i (10/6) CSU (10/13) at Nev. (10/20) UNLV (10/27) at BSU (11/3) AFA (11/10) at Wyo. (11/24) 2009 2011 2012 CAREER # OPPONENT at UW (9/1) Army (9/8) UND (9/15) SJSU (9/29) Hawai'i (10/6) CSU (10/13) at Nev. (10/20)	5 15 #27 2 2 4 5 5 2 2 10 16 20 46 #13 - U 0 2 0 0 0 0 0	4 7 - ER A 1 2 1 1 3 1 1 3 1 1 0 6 9 9 15 PIEF A 0 0 0 0 2	9 22 3 4 5 6 8 3 3 3 10 22 29 61 8 RE T 0 2 0 0 0 2	0.0 2.0 INKIN 0.0 0.5 0.0 1.0 1.0 1.0 1.0 1.0 1.0 5.0 <b>0.0</b> <b>0.0</b> <b>0.0</b> <b>0.0</b> <b>0.0</b> 0.0 0.0 0.0 0.0 0.0 0.0	0.0 1.0 S - DE SK 0.0 0.0 0.0 0.0 0.0 0.0 0.0 0.	0 0 3 NT F 0 1 0 0 1 0 0 1 0 0 2 2 2 0 B NT F 0 0 0 0 0 0 0 0 0 0 0 0 0 0 0 0 0	0 0 0 0 0 0 0 0 0 0 0 0 0 0 0 0 0 0 0	0 0 0 0 0 0 0 0 0 0 0 0 0 0 0 0 0 0 0	
OPPONENT at UW (9/1) Army (9/8) UND (9/15) SJSU (9/22) at FS (9/29) Hawaïi (10/6) CSU (10/13) at Nev. (10/20) UNLV (10/27) at BSU (11/3) AFA (11/10) at Wyo. (11/24) 2009 2011 2012 CAREER # OPPONENT at UW (9/1) Army (9/8) UND (9/15) SJSU (9/29) Hawaïi (10/6) CSU (10/13) at Nev. (10/27)	5 15 #27 2 2 4 5 5 2 2 10 16 20 46 #13 - U 0 2 0 0 0 0 0	4 7 - ER A 1 2 1 1 3 1 1 3 1 1 0 6 9 9 15 PIEF A 0 0 0 0 2	9 22 3 4 5 6 8 3 3 3 10 22 29 61 8 RE T 0 2 0 0 0 2	0.0 2.0 INKIN 0.0 0.5 0.0 1.0 1.0 1.0 1.0 1.0 1.0 5.0 <b>0.0</b> <b>0.0</b> <b>0.0</b> <b>0.0</b> <b>0.0</b> 0.0 0.0 0.0 0.0 0.0 0.0	0.0 1.0 S - DE SK 0.0 0.0 0.0 0.0 0.0 0.0 0.0 0.	0 0 3 NT F 0 1 0 0 1 0 0 1 0 0 2 2 2 0 B NT F 0 0 0 0 0 0 0 0 0 0 0 0 0 0 0 0 0	0 0 0 0 0 0 0 0 0 0 0 0 0 0 0 0 0 0 0	0 0 0 0 0 0 0 0 0 0 0 0 0 0 0 0 0 0 0	() () () () () () () () () () () () () (
CAREER OPPONENT at UW (9/1) Army (9/8) UND (9/15) SJSU (9/22) at FS (9/29) Hawaïi (10/6) CSU (10/13) at Nev. (10/20) UNLV (10/27) at BSU (11/3) AFA (11/10) at Wyo. (11/24) 2009 2011 2012 CAREER # OPPONENT at UW (9/1) Army (9/8) UND (9/15) SJSU (9/22) at FS (9/29) Hawaïi (10/6) CSU (10/13) at Nev. (10/20) UNLV (10/27) at BSU (11/3)	5 15 #27 2 2 4 5 5 2 2 10 16 20 46 #13 - U 0 2 0 0 0 0 0	4 7 - ER A 1 2 1 1 3 1 1 3 1 1 0 6 9 9 15 PIEF A 0 0 0 0 2	9 22 3 4 5 6 8 3 3 3 10 22 29 61 8 RE T 0 2 0 0 0 2	0.0 2.0 INKIN 0.0 0.5 0.0 1.0 1.0 1.0 1.0 1.0 1.0 5.0 <b>0.0</b> <b>0.0</b> <b>0.0</b> <b>0.0</b> <b>0.0</b> 0.0 0.0 0.0 0.0 0.0 0.0	0.0 1.0 S - DE SK 0.0 0.0 0.0 0.0 0.0 0.0 0.0 0.	0 0 3 NT F 0 1 0 0 1 0 0 1 0 0 2 2 2 0 B NT F 0 0 0 0 0 0 0 0 0 0 0 0 0 0 0 0 0	0 0 0 0 0 0 0 0 0 0 0 0 0 0 0 0 0 0 0	0 0 0 0 0 0 0 0 0 0 0 0 0 0 0 0 0 0 0	() () () () () () () () () () () () () (
CAREER OPPONENT at UW (9/1) Army (9/8) UND (9/15) SJSU (9/22) at FS (9/29) Hawa'i (10/6) CSU (10/13) at Nev. (10/20) UNLV (10/27) at BSU (11/2) AFA (11/10) at Wyo. (11/24) 2009 2011 CAREER # OPPONENT at UW (9/1) Army (9/8) UND (9/15) SJSU (9/22) at FS (9/29) Hawa'i (10/6) CSU (10/13) at Nev. (10/20) UNLV (10/27) at BSU (11/3) AFA (11/10)	5 15 #27 2 2 4 5 5 2 2 10 16 20 46 #13 - U 0 2 0 0 0 0 0	4 7 - ER A 1 2 1 1 3 1 1 3 1 1 0 6 9 9 15 PIEF A 0 0 0 0 2	9 22 3 4 5 6 8 3 3 3 10 22 29 61 8 RE T 0 2 0 0 0 2	0.0 2.0 INKIN 0.0 0.5 0.0 1.0 1.0 1.0 1.0 1.0 1.0 5.0 <b>0.0</b> <b>0.0</b> <b>0.0</b> <b>0.0</b> <b>0.0</b> 0.0 0.0 0.0 0.0 0.0 0.0	0.0 1.0 S - DE SK 0.0 0.0 0.0 0.0 0.0 0.0 0.0 0.	0 0 3 NT F 0 1 0 0 1 0 0 1 0 0 2 2 2 0 B NT F 0 0 0 0 0 0 0 0 0 0 0 0 0 0 0 0 0	0 0 0 0 0 0 0 0 0 0 0 0 0 0 0 0 0 0 0	0 0 0 0 0 0 0 0 0 0 0 0 0 0 0 0 0 0 0	
CAREER OPPONENT at UW (9/1) Army (9/8) UND (9/15) SJSU (9/22) at FS (9/29) Hawaïi (10/6) CSU (10/13) at Nev. (10/20) UNLV (10/27) at BSU (11/3) AFA (11/10) at Wyo. (11/24) 2012 CAREER # OPPONENT at UW (9/1) Army (9/8) UND (9/15) SJSU (9/22) at FS (9/29) Hawaïi (10/6) CSU (10/13) at Nev. (10/27) at BSU (11/3) AFA (11/10) at Wyo. (11/24)	5 15 #27 U 2 2 4 5 5 2 2 10 16 20 46 U 0 0 2 0 0 0 2 2 4 5 5 2 2 2 4 5 5 5 2 2 2 2 4 5 5 5 2 2 2 2 2 2 2 2 2 2 2 2 2	4 7 - ER 1 2 1 1 3 1 1 3 1 1 9 9 15 15 PIEF A 0 0 0 0 0 2 0	9 22 3 3 4 5 6 8 3 3 3 10 22 9 61 8 RE T 0 2 0 0 0 2 2 2	0.0 2.0 INKIN TFL 0.0 0.5 0.0 1.0 1.0 1.0 1.0 1.0 1.0 1.0 1.5 3.5 5.0 ROM/ TFL 0.0 0.0 0.0 0.0 0.0	0.0 1.0 S - DE SK 0.0 0.0 0.0 0.0 0.0 0.0 0.0 0.	0 0 3 1 0 1 0 1 0 1 0 1 0 0 1 0 0 2 2 2 8 8 8 7 8 9 8 8 7 8 9 8 9 8 9 8 9 8 9 8	0 0 0 0 0 0 0 0 0 0 0 0 0 0 0 0 0 0 0	0 0 0 0 0 0 0 0 0 0 0 0 0 0 0 0 0 0 0	() () () () () () () () () () () () () (
CAREER OPPONENT at UW (9/1) Army (9/8) UND (9/15) SJSU (9/22) at FS (9/29) Hawai'i (10/6) CSU (10/13) at Nev. (10/20) UNLV (10/27) at BSU (11/2) AFA (11/10) at Wyo. (11/24) 2009 2011 2012 CAREER # OPPONENT at UW (9/1) Army (9/8) UND (9/15) SJSU (9/22) at FS (9/29) Hawai'i (10/6) CSU (10/13) at Nev. (10/20) UNLV (10/27) at BSU (11/3) AFA (11/10)	5 15 #27 2 2 4 5 5 2 2 10 16 20 46 #13 - U 0 2 0 0 0 0 0	4 7 - ER A 1 2 1 1 3 1 1 3 1 1 0 6 9 9 15 PIEF A 0 0 0 0 2	9 22 3 4 5 6 8 3 3 3 10 22 29 61 8 RE T 0 2 0 0 0 2	0.0 2.0 INKIN 0.0 0.5 0.0 1.0 1.0 1.0 1.0 1.0 1.0 5.0 <b>0.0</b> <b>0.0</b> <b>0.0</b> <b>0.0</b> <b>0.0</b> 0.0 0.0 0.0 0.0 0.0 0.0	0.0 1.0 S - DE SK 0.0 0.0 0.0 0.0 0.0 0.0 0.0 0.	0 0 3 NT F 0 1 0 0 1 0 0 1 0 0 2 2 2 0 B NT F 0 0 0 0 0 0 0 0 0 0 0 0 0 0 0 0 0	0 0 0 0 0 0 0 0 0 0 0 0 0 0 0 0 0 0 0	0 0 0 0 0 0 0 0 0 0 0 0 0 0 0 0 0 0 0	() () () () () () () () () () () () () (

# **GAME-BY-GAME DEFENSIVE STATISTICS**

#99 - JON SANCHEZ - DL OPPONENT U A T TFL SK INT PBU FF FR													
			-										
at UW (9/1)	0	1	1	0.0	0.0	0	0	0	0				
Army (9/8)	0	1	1	0.0	0.0	0	0	0	0				
UND (9/15)	0	1	1	0.0	0.0	0	0	0	0				
SJSU (9/22)	2	0	2	0.0	0.0	0	0	0	0				
at FS (9/29)	1	0	1	0.0	0.0	0	0	0	0				
Hawai'i (10/6)	4	0	4	1.0	0.0	0	0	0	0				
CSU (10/13)													
at Nev. (10/20)													
UNLV (10/27)													
at BSU (11/3)													
AFA (11/10)													
at Wyo. (11/24)													
2012	7	3	10	0.0	0.0	0	0	0	0				
CAREER	7	3	10	0.0	0.0	0	0	0	0				
			I SEI		RY - D	-							
OPPONENT	U	Α	Т	TFL	SK I	NT P	BU	FF	FR				
at UW (9/1)	0	0	0	0.0	0.0	0	0	0	0				
Army (9/8)	0	0	0	0.0	0.0	0	0	0	0				
UND (9/15)	0	0	0	0.0	0.0	0	0	0	0				
SJSU (9/22)	1	0	1	0.0	0.0	0	0	0	0				
at FS (9/29)	0	0	0	0.0	0.0	0	0	0	0				
Hawai'i (10/6)	2	0	2	0.0	0.0	0	0	1	0				
CSU (10/13)													
at Nev. (10/20)													
UNLV (10/27)													
at BSU (11/3)													

at BSU (11/3)														
AFA (11/10)														
at Wyo. (11/24)														
2012	3	0	3	0.0	0.0	0	0	1	0					
CAREER	3	0	3	0.0	0.0	0	0	1	0					
	#39 -	REN	IE S	ILUAN	10 - D	В								
#39 - RENE SILUANO - DB OPPONENT U A T TFL SK INT PBU FF FR														
at UW (9/1)	5	2	7	1.0	0.0	0	0	1	0					
Army (9/8)	1	1	2	0.0	0.0	0	0	0	0					
UND (9/15)	1	1	2	0.0	0.0	0	0	0	0					
SJSU (9/22)	2	1	3	1.0	0.0	0	1	0	0					
at FS (9/29)	1	1	2	0.0	0.0	0	0	0	0					
Hawai'i (10/6)	1	1	2	0.0	0.0	0	0	0	0					
CSU (10/13)														
at Nev. (10/20)														
UNLV (10/27)														

at BSU (11/3)									
AFA (11/10)									
at Wyo. (11/24)									
2010	4	4	8	0.0	0.0	0	0	0	0
2011	23	13	36	1.0	0.0	1	2	1	1
2012	11	7	18	2.0	0.0	0	1	1	0
CAREER	38	24	62	3.0	0.0	1	3	2	1

#36 - NICK TENHAEFF - LB OPPONENT U A T TFL SK INT PBU FF FR												
OPPONENT	U	Α	Т	TFL	SK	INT P	BU	FF	FR			
at UW (9/1)	3	1	4	2.0	0.0	0	0	0	0			
Army (9/8)	2	4	6	0.5	0.0	0	0	0	0			
UND (9/15)	5	2	7	1.5	0.0	0	0	0	0			
SJSU (9/22)	4	0	4	2.0	1.0	0	0	1	0			
at FS (9/29)	2	0	2	0.0	0.0	0	0	0	0			
Hawai'i (10/6)	2	1	3	1.0	1.0	0	0	0	0			
CSU (10/13)												
at Nev. (10/20)												
UNLV (10/27)												
at BSU (11/3)												
AFA (11/10)												
at Wyo. (11/24)												
2010	23	7	30	3.5	2.0	0	0	0	1			
2011	32	15	47	1.5	0.0	0	0	1	1			
2012	18	8	26	7.0	2.0	0	0	1	0			
CAREER	73	30	103	12.0	4.0	0	0	2	2			

#### #59 - JORDAN THOMAS - DL U A T TFL SK INT PBU FF FR OPPONENT at UW (9/1) 1 0 1 1.0 0.0 0 0 0 0 Army (9/8) 3 0.0 0.0 0 2 1 0 0 0 UND (9/15) 1 1 2 10 10 0 0 0 0 SJSU (9/22) 0 0 0 0 0.0 0.0 0 0 0 at FS (9/29) 2 3 1.5 0.0 0 0 1 1 0 0 0 0 0.0 Hawai'i (10/6) 0.0 0 0 0 0 CSU (10/13) at Nev. (10/20) UNLV (10/27) at BSU (11/3) AFA (11/10) at Wyo. (11/24) 2010 2 0 2 0.0 0.0 0 0 0 0 2011 14 6 20 3.0 0.0 0 0 0 0 2012 6 3 9 3.5 1.0 0 0 1 0 22 9 31 6.5 1.0 0 CAREER 0 1 0 #91 - FREDERICK TRUJILLO - DE OPPONENT U A T TFL SK INT PBU FF FR at UW (9/1) Army (9/8) 0 0 0 0.0 0.0 0 0 0 0 UND (9/15) -----SJSU (9/22) at FS (9/29) 0 0 0 0.0 0.0 0 0 0 0 Hawai'i (10/6) 0 0 0 0.0 0.0 0 0 0 0 CSU (10/13) at Nev. (10/20) UNLV (10/27) at BSU (11/3) AFA (11/10) at Wyo. (11/24) 2009 0 0 0 0.0 0.0 0 0 0 0 2010 1.5 0.0 0 1 0 3 4 7 1 2011 5 1.0 0 3 2 1.0 0 1 0 2012 0 0 0 0.0 0.0 0 0 0 0 CAREER 6 12 2.5 0 6 1.0 1 2 0 #12 - JOSH WADE - DB OPPONENT U A T TFL SK INT PBU FF FR at UW (9/1) 0 1 0.0 0.0 0 0 0 0 1 Army (9/8) 1 1 2 0.5 0.0 0 0 0 0 UND (9/15) 1 1 2 0.0 0.0 0 0 0 0 SJSU (9/22) 4 1 5 0.0 0.0 0 0 0 0 at FS (9/29) 0 4 0.0 0.0 0 4 0 0 1 Hawai'i (10/6) 0 0 0 0.0 0.0 0 1 0 0 CSU (10/13) at Nev. (10/20) UNLV (10/27) at BSU (11/3) AFA (11/10) at Wyo. (11/24) 2009 8 1 9 0.0 0.0 0 1 0 0 13 13 26 1.5 0.0 1 7 7 14 0.5 0.0 0 2010 1\_\_\_\_\_ 3 0 0 2012 1 0 1 CAREER 28 21 49 2.0 0.0 1 5 0 1 #33 - BRANDON WRIGHT - DB **OPPONENT** U A T TFL SK INT PBU FF FR at UW (9/1) 0 0 0 0.0 0.0 0 0 0 0 Army (9/8) 0 0 0 0.0 0.0 0 0 0 0 UND (9/15) 0 0 0 0 0 0.0 0.0 0 0 SJSU (9/22) 1 0 1 0.0 0.0 0 0 0 0 at FS (9/29) 0 0 0 0.0 0.0 0 0 0 0 Hawai'i (10/6) 0 0 0 0.0 0.0 0 0 0 0 CSU (10/13) at Nev. (10/20) UNLV (10/27) at BSU (11/3)

CAREER	1	0	1	0.0	0.0	0	0	0	0
2012	1	0	1	0.0	0.0	0	0	0	0
at Wyo. (11/24)									
AFA (11/10)									

# 2012 SAN DIEGO STATE GAME-BY-GAME

TEAM STATISTICS

			Rushing	IJ		Receiving		Passing		Kick Rebuils				Point Reburns				tot				
Dete	Opponent	110.	yıls	Ъl	- Ig	110.	yıls	Ъ	- Iq	cingi-att-int	yıls	ы	- hj	110.	yıls	ы	հղ	110.	yıls	ы	հղ	off
Sep 01	at Washington	4	199	Ι	32	10	128	Ι	47	10-19-1	128	Ι	5	4	110	0	51	0	0	0	0	327
Sep 08	ABKIY	42	228	4	31	14	215	1	57	14-21-0	215	1	57	2	121	1	96	0	0	0	- 0	443
Sep 15	NORTH DIAXOTIA	42	2.92	3	43	11	241	3	44	11-19-0	241	\$	44	- 5	120	0	39	1	20	0	20	533
Sep 22	SAN JOSE STATE	55	271	2	83	17	213	2	-40	17-29-0	213	2	40	6	113	0	-25	2	12	0	10	484
Sep 29	at Fresno State	-40	179	2	67	13	1.60	2	37	13-23-3	160	2	37	- 7	102	0	22	0	0	0	- 0	339
Oct 06	HAMAN	51	194	- 5	34	17	218	2	36	17-33-0	218	2	36	2	42	0	24	4	38	0	28	412
SDSU		270	1363	17	83	82	1175	П	57	82-144-4	11.75	П	57	26	608	Ι	96	- 7	70	0	28	2538
		204	691	6	38	133	1644	15	53	133-209-6	1644	15	53	30	704	1	97	6	38	0	25	2335
Gaines p	layed: 6																					
Awg per r	ush: 5.0																					

Awg per rush: 3.0 Awg per catch: 14.3 Pass efficiency: 145.14 Kick ret avg: 23.4 Punt ret avg: 10.0 All purpose avg/gaine: 565.7 Total offense avg/gaine: 565.7

Total offense augigur: 423.0																	
			Tackles			Sacks	Бил	hle	Pass	Defense		Bibl	PAT Attenquits				
Date	Opponent	112	3	total	H-yils	no-yıls	ff	fryds	int-yıls	ղհհ	հար	kick	kick	nisli	107	saf	pts
Sep 01	at Washington	41	26	67	10.0-32	3.0-20	1	1-0	0-0	0	\$	0	0-0	0	0	0	12
Sep 08	ABIKIY	54	22	76	7.0-17	1.0-4	0	1-0	2-22	0	I	0	6-6	0	- 0	0	- 42
Sep 15	NORTH DAKOTA	35	16	51	8.0-30	4.0-18	0	0-0	1-28	0	- 6	0	7-7	0	- 0	0	49
Sep 22	SAN JOSE STATE	11	6	47	4.0-14	1.0-7	1	1-0	1-0	0	- 5	0	4-4	0	0	0	34
Sep 29	at Fresho State	49	31	80	7.0-23	1.0-9	2	2-0	2-128	3	- 1	0	- 4-5	0	- 0	0	-40
Oct 06	HAMAN	-44	14	58	7.0-30	2.0-23	2	3-0	0-0	0	4	0	7-7	0	- 0	0	52
SDSU		264	115	379	43.0-146	12.0-81	6	8-0	6-178	3	20	0	28-29	0	0	0	229
		285	98	383	36.0-161	21.0-131	6	6-44	4-51	2	21	1	21-22	0	0	0	173

					Pill	iting				1	Fie kl	Goala			Кі	ckoffa		
Date	Opponent	110.	yıls	avg	long	lılkıl	tlı	t	50+	i20	tai-att	long	hiki	110.	yıls	avg	th	oli
Sep 01	at Washington	3	127	42.3	56	0	0	1	1	1	0-0	0	0	\$	154	51.3	0	0
Sep 08	ABIKIY	4	146	36.5	42	0	1	2	0	I	0-2	0	0	- 7	438	62.6	3	0
Sep 15	NORTH DAKOTA	2	96	48.0	51	0	0	2	- I	1	0-1	0	- 0	8	500	62.5	6	0
Sep 22	SAN JOSE STATE	4	163	40.8	48	0	0	3	0	- 1	2-2	41	0	7	368	52.6	0	0
Sep 29	at Fresno State	5	220	44.0	51	0	0	1	2	1	0-0	0	- 0	7	435	62.1	2	0
Oct 06	HAMAN	6	228	38.0	50	0	1	0	1	- 1	1-1	35	- 0	9	551	61.2	0	0
SDSU		24	980	40.8	56	0	2	9	5	6	3-6	41	0	41	2446	59.7	11	0
		25	1039	41.6	55	0	5	7	3	6	4-5	43	0	33	2038	61.8	5	2

# 2012 OPPONENT GAME-BY-GAME

OPPONENT STATISTICS

			Rushing no. yils bi bj			Reco	ivin	U			Pas	sing		1	No	k Ret		:	Pu	nt Ret	IIIIS		tot	
Dete	Opponent			_	Ы				ы	h		ı-att-int	yıls	Ъİ		110.	yıls	Ы		110.	yıls	Ы	Щ	off
Sep 01	at Washington		31	106	1	20	25 2	22	1	20	2	5-35-0	222	1	20	3	- 47	- 0	19	0	0	0	0	328
Sep 08	ABKIY		62	282	1	38	3	50	0	23		3-9-2	50	0	23	4	80	0	- 30	- I	-I	0	0	332
Sep 15	NORTH DIAKOTIA		27	- 55	1	17	27 4	34	4	53	2	7-50-1	434	4	53	2	22	- 0	18	0	0	0	0	489
Sep 22	SAN JOSE STATE		23	77	0	12	22 2	90	4	30	2	2-32-1	290	4	30	- 7	253	1	- 97	0	0	0	0	367
Sep 29	at Fresno State		- 31	110	2	16	42 5	36	5	51	4	2-55-2	536	- 5	51	- 5	79	- 0	22	3	13	0	10	646
Oct 06	HAMAN		30	61	1	22	14 1	12	1	23	1	4-28-0	112	1	23	9	223	- 0	38	2	26	0	25	173
Opponer	nts		204	691	6	38 1	33 16	44	15	53	133	-209-6	1644	15	53	30	704	1	97	6	38	0	25	2335
			270	1363	17	83	82	75	н	57	82	-144-4	11.75	П	57	26	608	1	96	- 7	70	0	28	2538
_																								
	played: 6																							
	rush: 3.4																							
	catoli: 12.4																							
	ficiency: 1 47.65																							
	: aug : 23.5																							
	taug: 6.8																							
Allpurp	ose avg/gaine: 521.3																							
Total of	Fense aug Agin: 389.2																							
				Taokles				Sac	*s∣_		Fruduli	-	Ras	s De	foi e		8	hi 🛛	PA1	i alle	apts			
Dete	Opponent	112		i tol	-	_ H-y	ils	по-у	uls		ff ·	iryıls	int-yils		ղհհ	հար	ki	¢k	kit	ak mu	di i	¢γ	saf	pts
Sep 01	at Washington	4	10		5	7.0-	27	4.0 -	-23		2	2-44	1-34	ł	0	- 1		0	3	4	0	0	0	21
Sep 08	ABIKIY	40	22	6	2	5.0-	16	2.0 -	-11		0	0-0	0-0	1	0	4	L I	0	- I-	-1	0	0	0	- 7
Sep 15	NORTH DAKOTA	-44	8		52	2.0	-9	1.0	0-6		0	0-0	0-0	1	0	2		0	5	-5	0	0	0	41
Sep 22	SAN JOSE STATE	61	18	7	'9	8.0-	33	5.0 -	29		2	2-0	0-0		0	3		0	- 5	-5	0	0	0	38
Sep 29	at Fresno State	42	20	6	52	7.0-	45	5.0 -	35		2	2-0	3-17		2	4	Ļ	Т	5	-6	0	0	0	52
Oct 06	HAMAN	53	20	7	'3	7.0-	31	4.0 -	27		0	0-0	0-0		0	7		0	2	-2	0	0	0	14
Орропе	nts	285	98	38	3	36.0-1	61 21	.0-1	31		6	6-44	- 481		2	21		Т	21-2	22	0	0	0	173
		264	115	37	'9	43.0-1	46 լ	2.0 -	<b>8</b> 1		6	8-0	6-178	8	\$	20		0	28-2	29	0	0	0	229
		1					Pointing						1		E .	dGœ		Т			Kieko	<b></b>		
Dete	Opponent	110.	y		avıj	lou		ı kıl	t	ь	ŧ	50+	i20		nen Belin			ы	но.	yıls		avg	tlı	oli
Sep 01	at Washington	5	<u>p</u> 18		7.2	4		Û		2		0	2		0-1	. 104	0	0	4	2 22		7.0	0	0
Sep 08	ABRIY	4	17		3.5	5	-	0		2	i i	, i			0-0		0	ů.	2	1 23		1.0	0	0
		2			5.5 3.5	5	•	0		2	0	i	0		2-2		0 13	ŏ	8	500		3.2	2	- i
		-	16				•	0		-					1-1								2	
		4			1.2	4				1	0	0					43	0	7	43		2.0		0
	at Fresno State	3	12		2.0	4		0		0	2	0			1-1	_	27	0	9	5.63		2.6	2	0
	HAMAI	7	30		3.0	5.	-	0		0	3				0-0		0	0	3	1 85		1.7	0	-
Dpponer		25	103		1.6	5:		0		5	7	3	6		45		43	0	33	20.38		8.1	5	2
		24	98	iù 1	0.8	51	5	0		2	9	- 5	6		3-6		41	0	41	244	5	9.7	- 11	0

# SAN DIEGO STATE PARTICIPATION

### **PARTICIPATION CHART**

No.	Name	UW	Army	ND	SJSU	FS	UH	CSU	Nev.	UNLV	BS	AFA	Wyo.
77	Alesi, Joel	• x	-	-	X		-			0.121		7.0.71	
26	Andrews, Marcus	х	х	х	х		х						
44	Andrews, Rob	х	х	Х	х	Х	Х						
90	Beed, Everett	-	х	-	-	х	Х						
20	Berhe, Nat	GS (AZ)	GS (AZ)	GS (AZ)	GS (AZ)	GS (AZ)	GS (AZ)						
19	Butler, Brice	■● x	X	X	X	GS (WR)	GS (WR)						
94	Craighead, Robert	• x	х	х	-	-	X						
10	Denso, Dylan	Х	х	-	х	Х	Х						
64	Dilley, Zach	GS (RT)	GS (RT)	GS (RT)	GS (RT)	GS (RT)	GS (RT)						
6	Dingwell, Adam	X	X	X	X	X	X						
46	Driver, Jacob	Х	Х	Х		Х	Х						
68	Embernate, Nik	GS (RG)	GS (RG)	GS (RG)	GS (RG)	GS (RG)	GS (RG)						
88	Escobar, Gavin	GS (TE)	Х	GS (TE)	GS (TE)	Х	Х						
45	Feaster, Andrew	-	-	-	-	-	Х						
42	Fely, Jake	GS (MLB)	GS (MLB)	GS (MLB)	GS (MLB)	GS (MLB)	GS (MLB)						
49	Feer, Wes	• X	-	-	Х	-	-						
47	Galea, Cody	X	Х	Х	Х	GS (LE)	GS (LE)						
7	Garrett, Dwayne	Х	Х	Х	Х	Х	Х						
66	Gauld, Riley	Х	Х	Х	-	Х	GS (LG)						
48	Gavert, Josh	<b>X</b>	Х	Х	Х	GS (LB)	Х						
31	Gordert, Chris		X	-	-	-	Х						
65	Gordon, Japheth	GS (LG)	GS (LG)	GS (LG)		GS (LG)	-						
38	Graves, Scott	• x	Х	Х	Х	Х	Х						
72	Greene, Darrell	• -	Х	-	-	-	Х						
30	Guillory, Darius	• X	X	X	X	X	X						
37	Harris, Vaness	GS (LB)	GS (LB)	GS (LB)	GS (LB)	GS (LB)	GS (LB)						
86	Hazely, Jemond	•	Х	-	-	Х	Х						
89	Hewitt, Hunter	-	Х	-	-	-							
35 71	Holder, King Johnson, Alec	GS (C)	x GS (C)	x GS (C)	x GS (C)	x GS (C)	GS (CB) GS (C)						
5	Katz, Ryan	■● GS (QB)	GS (QB)	GS (QB)		GS (QB)	GS (QB)						
34	Kazee, Walter	GS (QB) GS (RB)	· · /			. ,							
21	Keels, Mahbu	CO (ND) X	X X	X X	X X	Х	x						
92	Kottman, Dan	• -	X	X	X		х						
16	Lamar, David	• x	X	X			x						
50	Largent, Derek	• x	X	X									
6	Lemon, Gabe	x	Х	Х			GS (WAR)						
24	Lockett, Colin	GS (WR)	GS (WR)		GS (WR)	х	-						
43	Marden, Chance	• -	X	Х	X	Х	Х						
2	McFadden, Leon	GS (CB)	GS (CB)	GS (CB)	GS (CB)	GS (CB)	GS (CB)						
17	McMorrow, Seamus	• -	Х	Х	-	Х	Х						
98	Meredith, Sam	GS (DT)	GS (DT)	GS (DT)	GS (DT)	GS (DT)	GS (DT)						
51	Miller, Jimmy	-	Х	Х	Х	-	Х						
4	Muema, Adam	GS (RB)	GS (RB)	GS (RB)		GS (RB)	GS (RB)						
97	Onuoha, Dontrell	GS (LE)	GS (LE)	GS (LE)	GS (LE)	-	-						
60	Overbaugh, Jeff	• x	Х	Х		X	Х						
27	Pinkins, Eric			GS (WAR)			Х						
22	Price, Chase												
78	Quigley, Bryce	GS (LT)	GS (LT)	GS (LT)		GS (LT)							
44	Roberts, Adam	<b>x</b>	GS (TE)		GS (TE)	GS (TE)	GS (TE)						
69 <b>13</b>	Rodriguez, Paul Romain, Pierre	• -	X		-	-	X						
3	Ruffin, Ezell	• x • GS (WR)	x GS (WR)	x GS (WR)	X X		X						
99	Sanchez, Jon		GS (WR) X	GS (WR) X	x		X X						
99 18	Sandifer, Dominique	X X	X		GS (WR)	X	GS (WR)						
9	Sedberry, Stan	• X	X	<u>us (wn)</u> x	us (WH) x								
85	Shields, D.J.	×	X		X		X						
39	Siluano, Rene		GS (WAR)			GS (WAR)							
73	Smith, Jordan	• -	x				x						
36	Tenhaeff, Nick	GS (LB)	GS (LB)		GS (LB)	X	GS (LB)						
59	Thomas, Jordan	GS (RE)	GS (RE)	GS (RE)		GS (RE)	GS (RE)						
91	Trujillo, Frederick	( )	x		- (··=)	X	x						
41	Vizzi, Tim	• x	X	х	х		X						
12	Wade, Josh	GS (CB)	GS (CB)		GS (CB)	GS (CB)	Х						
33	Wright, Brandon	• x	X	X									
40	Young, Chad	X		X			GS (FB)						
	<b>.</b>						//_						

I - made first career San Diego State start this season. • - made first career San Diego State appearance this season. Bold player name indicates played in every game this season. Bold player name in red indicates player has started every game this season.

# SAN DIEGO STATE STARTERS/PARTICIPATION

# **OFFENSIVE STARTERS**

Washington	Army	North Dakota	San Jose St.	Fresno St.	Hawai'i	Colorado St.	Nevada	UNLV	Boise St.	Air Force	Wyoming
Quigley	Quigley	Quigley	Quigley	Quigley	Quigley						
Gordon	Gordon	Gordon	Gordon	Gordon	Gauld						
Johnson	Johnson	Johnson	Johnson	Johnson	Johnson						
Embernate	Embernate	Embernate	Embernate	Embernate	Embernate						
Dilley	Dilley	Dilley	Dilley	Dilley	Dilley						
Escobar	Roberts	Escobar	Escobar	Shields	Roberts						
		Shields	Roberts	Roberts							
Katz	Katz	Katz	Katz	Katz	Katz						
Muema	Muema	Muema	Muema	Muema	Muema						
Kazee											
	Young			Young	Young						
Ruffin	Ruffin	Ruffin	Sandifer	Butler	Butler						
Lockett	Lockett	Sandifer	Lockett		Sandifer						
	Washington Quigley Gordon Johnson Embernate Dilley Escobar Katz Muema Kazee Ruffin	Washington         Army           Quigley         Quigley           Gordon         Gordon           Johnson         Johnson           Embernate         Embernate           Dilley         Dilley           Escobar         Roberts           Katz         Katz           Muema         Muema           Kazee         Young           Ruffin         Ruffin	Washington         Army         North Dakota           Quigley         Quigley         Quigley           Gordon         Gordon         Gordon           Johnson         Johnson         Johnson           Johnson         Johnson         Johnson           Johnson         Johnson         Johnson           Jilley         Dilley         Dilley           Escobar         Roberts         Escobar           Katz         Katz         Katz           Muema         Muema         Muema           Kazee         Young         Ruffin	Washington         Army         North Dakota San Jose St.           Quigley         Quigley         Quigley         Quigley           Gordon         Gordon         Gordon         Gordon           Johnson         Johnson         Johnson         Johnson           Johnson         Johnson         Johnson         Johnson           Embernate         Embernate         Embernate         Embernate           Dilley         Dilley         Dilley         Dilley           Escobar         Roberts         Escobar         Escobar           Katz         Katz         Katz         Katz         Katz           Muema         Muema         Muema         Muema           Kazee	Washington         Army         North Dakota San Jose St.         Fresno St.           Quigley         Quigley         Quigley         Quigley         Quigley         Quigley           Gordon         Gordon         Gordon         Gordon         Gordon         Gordon         Johnson           Johnson         Johnson         Johnson         Johnson         Johnson         Johnson         Johnson           Embernate         Embernate         Embernate         Embernate         Embernate           Dilley         Dilley         Dilley         Dilley         Dilley         Dilley           Escobar         Roberts         Escobar         Escobar         Roberts         Katz           Katz         Katz         Katz         Katz         Katz         Muema         Muema           Kazee         Young         Young         Young         Young         Butler	Washington         Army         North Dakota San Jose St.         Fresno St.         Hawai'i           Quigley         Quigley<	Quigley         Quigley <t< td=""><td>Washington         Army         North Dakota San Jose St.         Fresno St.         Hawai'i         Colorado St. Nevada           Quigley         Quigley</td><td>Washington         Army         North Dakota San Jose St.         Fresno St.         Hawai'i         Colorado St. Nevada         UNLV           Quigley         <td< td=""><td>WashingtonArmyNorth Dakota San Jose St.Fresno St.Hawai'iColorado St. NevadaUNLVBoise St.QuigleyQuigleyQuigleyQuigleyQuigleyQuigleyQuigleyQuigleySt. NevadaUNLVBoise St.QuigleyQuigleyQuigleyQuigleyQuigleyQuigleyQuigleyQuigleySt. NevadaUNLVBoise St.GordonGordonGordonGordonGauldGauldSt. NevadaUNLVSt. NevadaSt. Nevada<td< td=""><td>WashingtonArmyNorth Dakota San Jose St.Fresno St.Hawai'iColorado St. NevadaUNLVBoise St.Air ForceQuigleyQuigleyQuigleyQuigleyQuigleyQuigleyQuigleyQuigleyQuigleyGordonGordonGordonGordonGalldJohnsonJohnsonJohnsonJohnsonJohnsonJohnsonJohnsonJohnsonJohnsonJohnsonJohnsonJohnsonEmbernateEmbernateEmbernateEmbernateEmbernateEmbernateEinleyDilleyDilleyDilleyDilleyDilleyEscobarRobertsEscobarShieldsRobertsKatzKatzKatzKatzKatzKatzMuemaMuemaMuemaMuemaMuemaKazeeYoungYoungYoungRuffinRuffinSandiferButler</td></td<></td></td<></td></t<>	Washington         Army         North Dakota San Jose St.         Fresno St.         Hawai'i         Colorado St. Nevada           Quigley         Quigley	Washington         Army         North Dakota San Jose St.         Fresno St.         Hawai'i         Colorado St. Nevada         UNLV           Quigley         Quigley <td< td=""><td>WashingtonArmyNorth Dakota San Jose St.Fresno St.Hawai'iColorado St. NevadaUNLVBoise St.QuigleyQuigleyQuigleyQuigleyQuigleyQuigleyQuigleyQuigleySt. NevadaUNLVBoise St.QuigleyQuigleyQuigleyQuigleyQuigleyQuigleyQuigleyQuigleySt. NevadaUNLVBoise St.GordonGordonGordonGordonGauldGauldSt. NevadaUNLVSt. NevadaSt. Nevada<td< td=""><td>WashingtonArmyNorth Dakota San Jose St.Fresno St.Hawai'iColorado St. NevadaUNLVBoise St.Air ForceQuigleyQuigleyQuigleyQuigleyQuigleyQuigleyQuigleyQuigleyQuigleyGordonGordonGordonGordonGalldJohnsonJohnsonJohnsonJohnsonJohnsonJohnsonJohnsonJohnsonJohnsonJohnsonJohnsonJohnsonEmbernateEmbernateEmbernateEmbernateEmbernateEmbernateEinleyDilleyDilleyDilleyDilleyDilleyEscobarRobertsEscobarShieldsRobertsKatzKatzKatzKatzKatzKatzMuemaMuemaMuemaMuemaMuemaKazeeYoungYoungYoungRuffinRuffinSandiferButler</td></td<></td></td<>	WashingtonArmyNorth Dakota San Jose St.Fresno St.Hawai'iColorado St. NevadaUNLVBoise St.QuigleyQuigleyQuigleyQuigleyQuigleyQuigleyQuigleyQuigleySt. NevadaUNLVBoise St.QuigleyQuigleyQuigleyQuigleyQuigleyQuigleyQuigleyQuigleySt. NevadaUNLVBoise St.GordonGordonGordonGordonGauldGauldSt. NevadaUNLVSt. NevadaSt. Nevada <td< td=""><td>WashingtonArmyNorth Dakota San Jose St.Fresno St.Hawai'iColorado St. NevadaUNLVBoise St.Air ForceQuigleyQuigleyQuigleyQuigleyQuigleyQuigleyQuigleyQuigleyQuigleyGordonGordonGordonGordonGalldJohnsonJohnsonJohnsonJohnsonJohnsonJohnsonJohnsonJohnsonJohnsonJohnsonJohnsonJohnsonEmbernateEmbernateEmbernateEmbernateEmbernateEmbernateEinleyDilleyDilleyDilleyDilleyDilleyEscobarRobertsEscobarShieldsRobertsKatzKatzKatzKatzKatzKatzMuemaMuemaMuemaMuemaMuemaKazeeYoungYoungYoungRuffinRuffinSandiferButler</td></td<>	WashingtonArmyNorth Dakota San Jose St.Fresno St.Hawai'iColorado St. NevadaUNLVBoise St.Air ForceQuigleyQuigleyQuigleyQuigleyQuigleyQuigleyQuigleyQuigleyQuigleyGordonGordonGordonGordonGalldJohnsonJohnsonJohnsonJohnsonJohnsonJohnsonJohnsonJohnsonJohnsonJohnsonJohnsonJohnsonEmbernateEmbernateEmbernateEmbernateEmbernateEmbernateEinleyDilleyDilleyDilleyDilleyDilleyEscobarRobertsEscobarShieldsRobertsKatzKatzKatzKatzKatzKatzMuemaMuemaMuemaMuemaMuemaKazeeYoungYoungYoungRuffinRuffinSandiferButler

## **DEFENSIVE STARTERS**

Position	Washington	Army	North Dakota	a San Jose St.	Fresno St.	Hawai'i	Colorado St.	Nevada	UNLV	Boise St.	Air Force	Wyoming
DE	Onuoha	Onuoha	Onuoha	Onuoha	Galea	Galea						
DT	Meredith	Meredith	Meredith	Meredith	Meredith	Meredith						
DE	Thomas	Thomas	Thomas	Thomas	Thomas	Thomas						
LB	Tenhaeff	Tenhaeff	Tenhaeff	Tenhaeff	Gavert	Tenhaeff						
MLB	Fely	Fely	Fely	Fely	Fely	Fely						
LB	Harris	Harris	Harris	Harris	Harris	Harris						
CB	McFadden	McFadden	McFadden	McFadden	McFadden	McFadden						
WAR	Siluano	Siluano	Siluano	Siluano	Siluano	Siluano						
AZT	Berhe	Berhe	Berhe	Berhe	Berhe	Berhe						
WAR	Pinkins	Pinkins	Pinkins	Pinkins	Pinkins	Lemon						
CB	Wade	Wade	Wade	Wade	Wade	Holder						

# SPECIALISTS STARTERS

Position	Washington	Army	North Dakot	a San Jose St.	Fresno St.	Hawai'i	Colorado St.	Nevada	UNLV	Boise St.	Air Force	Wyoming
KO	Feer	McMorrow	McMorrow	Feer	McMorrow	McMorrow						
PK	NA	Marden	Marden	Marden	Marden	Marden						
Holder	NA	Dingwell	Dingwell	Dingwell	Dingwell	Dingwell						
Punter	Alesi	McMorrow	McMorrow	Alesi	McMorrow	McMorrow						
LS	Overbaugh	Overbaugh	Overbaugh	Overbaugh	Overbaugh	Overbaugh						
KOR	Lockett	Lockett	Lockett	Lockett	Lockett	Wright						
	Wright	Wright	Wright	Wright	Wright	Price						
PR	McFadden	Siluano	Vizzi	Vizzi	Vizzi	Vizzi						

#### PARTICIPATION CHART

UW	Army	ND	SJSU	FS	UH	CSU	Nev.	UNLV	BS	AFA	Wyo.
68	112	112	112	64	63						
53	63	55	55	55	60						
11	16	13	12	13	16						
18	17	16	18	18	15						
15	15	14	15	12	14						
9 (8/1)	15 (12/3)	12 (9/3)	10 (8/2)	12 (9/3)	12 (9/3)						
22	22	22	22	22	22						
6	5	7	6	7	7						
10	10	9	10	8	8						
6	7	6	6	7	7						
0/0	0/0	0/0	0/0	0/0	0/0						
16	7	0	0	0	0						
7	1	0	0	3	1						
	68 53 11 18 15 9 (8/1) 22 6 10 6 10 6 0/0	68         112           53         63           11         16           18         17           15         15           9 (8/1)         15 (12/3)           22         22           6         5           10         10           6         7           0/0         0/0	68         112         112           53         63         55           11         16         13           18         17         16           15         15         14           9 (8/1)         15 (12/3)         12 (9/3)           22         22         22           6         5         7           10         10         9           6         7         6           0/0         0/0         0/0           16         7         0	68         112         112         112           53         63         55         55           11         16         13         12           18         17         16         18           15         15         14         15           9 (8/1)         15 (12/3)         12 (9/3)         10 (8/2)           22         22         22         22           6         5         7         6           10         10         9         10           6         7         6         6           0/0         0/0         0/0         0/0           16         7         0         0	68         112         112         112         64           53         63         55         55         55           11         16         13         12         13           18         17         16         18         18           15         15         14         15         12           9 (8/1)         15 (12/3)         12 (9/3)         10 (8/2)         12 (9/3)           22         22         22         22         22         22           6         5         7         6         7         10         8           6         7         6         6         7         0         0         0/0           0/0         0/0         0/0         0/0         0/0         0/0         0/0         0/0	68         112         112         112         64         63           53         63         55         55         55         60           11         16         13         12         13         16           18         17         16         18         18         15           15         15         14         15         12         9(3)           22         22         22         22         22         22           6         5         7         6         7         7           10         10         9         10         8         8           6         7         6         6         7         7           0/0         0/0         0/0         0/0         0/0         0/0	68         112         112         112         64         63           53         63         55         55         55         60           11         16         13         12         13         16           18         17         16         18         15         15           15         15         14         15         12         14           9 (8/1)         15 (12/3)         12 (9/3)         10 (8/2)         12 (9/3)         12 (9/3)           22         22         22         22         22         22         22           6         5         7         6         7         7           10         10         9         10         8         8           6         7         6         6         7         7           0/0         0/0         0/0         0/0         0/0         0/0           16         7         0         0         0         0	$\begin{array}{c ccccccccccccccccccccccccccccccccccc$	$\begin{array}{c ccccccccccccccccccccccccccccccccccc$	$\begin{array}{c ccccccccccccccccccccccccccccccccccc$	$      \begin{array}{c cccccccccccccccccccccccccccccc$

#### AZTEC CAREER START CHART

ALIEU UAIILLII UIA		Career	Consecutive							Career	Consecutive				
Player, Pos.	Yr.	Starts	Starts	2012	2011	2010	2009	Player, Pos.	Yr.	Starts	Starts	2012	2011	2010	2009
Nik Embernate, OL	Sr.	39	10	6	12	13	8	Josh Wade, DB	Sr.	7	0	5	-	2	0
Leon McFadden DB	Sr.	38	32	6	13	13	6	Zach Dilley, OL	So.	6	6	6	0	-	-
Alec Johnson, OL	Sr.	35	32	6	13	13	3	Ryan Katz, QB	Sr.	6	6	6	-	-	-
Gavin Escobar, TE	Jr.	21	0	3	6	12	-	Sam Meredith, DT	So.	6	6	6	0	-	-
Nat Berhe, DB	Jr.	21	20	6	13	2	-	Rene Siluano, DB	Jr.	6	6	6	0	0	-
Jake Fely, LB	So.	19	19	6	13	-	-	D.J. Shields, TE	Sr.	6	0	2	0	3	1
Bryce Quigley, OL	Jr.	18	7	6	10	2	-	Eric Pinkins, DB	Jr.	6	0	5	1	-	0
Jordan Thomas, DL	Jr.	14	7	6	8	0	-	Nick Tenhaeff, LB	Jr.	5	1	5	0	0	-
Chad Young, FB	Jr.	14	2	3	11	0	-	Dontrell Onuoha, DL	So.	5	0	4	1	-	-
Colin Lockett, WR	Jr.	14	0	3	11	0	-	Japheth Gordon, OL	Jr.	5	0	5	0	0	-
Dominique Sandifer, WI	R Sr.	13	1	3	-	6	4	Adam Roberts, TE	So.	4	3	4	0	-	-
Dylan Denso, WR	Jr.	11	0	0	11	0	-	Rob Andrews, LB	Sr.	3	0	0	0	3	0
Gabe Lemon, DB	Jr.	10	1	1	9	0	-	Ezell Ruffin, WR	So.	3	0	3	-	-	-
Marcus Andrews, DB	Jr.	9	0	0	8	1	-	Brice Butler, WR	Sr.	2	2	2	-	-	-
Vaness Harris, LB	Jr.	8	6	6	2	0	-	Cody Galea, DL	So.	2	2	2	-	-	-
Adam Muema, RB	So.	7	6	6	1	-	-	Riley Gauld, OL	Sr.	2	1	1	1	-	-
Walter Kazee, RB	Sr.	7	0	1	0	2	4	King Holder, DB	So.	1	1	1	0	-	-
								Josh Gavert, LB	So.	1	0	1	-	-	-

# **MISCELLANEOUS STATS**

## MISCELLANEOUS

Game	Coin Toss	KO/Receive	1st Off. Play	1st Off. Poss.	1st Def. Poss.	Game Time	Game Length	Jersey	Pants	Result
at Washington	UW won, def.	Receive	Muema rush	Interception	Touchdown	7:37 p.m. PT	2:55	White	Black	L, 12-21
Army	Army won, def.	Receive	Muema rush	Touchdown	Downs	4:40 p.m. PT	2:51	Black	Black	W, 42-7
North Dakota	SDSU won, acc.	Receive	Muema rush	Punt	Interception	5:05 p.m. PT	3:21	Black	Black	W, 49-41
San Jose State	SDSU won, acc.	Receive	Katz rush	Punt	Punt	5:05 p.m. PT	3:03	Black	Black	L, 34-38
at Fresno State	SDSU won, acc.	Receive	Muema rush	Punt	Downs	7:07 p.m. PT	3:26	White	Black	L, 40-52
Hawai'i	Hawai'i won, def.	Receive	Muema rush	Punt	Punt	5:04 p.m. PT	3:28	Black	Black	W, 52-14
Colorado State										
at Nevada										
UNLV										
at Boise State										
Air Force										
at Wyoming										

### SAN DIEGO STATE POSSESSIONS

Game	Poss.	TD	FG	MFG	Punt	TO (	Clock Do	wns	3&Out*	PPP^
at Washington	11	2	0	0	3	3	2	1	3	1.09
Army	11	5+	0	2	4	0	0	0	2	2.73
North Dakota	11	6+	0	1	2	0	1	1	1	3.27
San Jose State	12	4	2	0	4	1	0	1	2	2.50
at Fresno State	15	4+	0	0	5	5	0	1	6	1.60
Hawai'i	15	7	1	0	6	0	1	0	3	3.00
Colorado State										
at Nevada										
UNLV										
at Boise State										
Air Force										
at Wyoming										
TOTALS	75	28	3	3	24	9	4	4	17	2.36
* - less if there is a	turnover o	r end	of hal	lf; mus	t not ha	ave ea	arned a fir	st dov	vn or scol	red

points. + - indicates team scored a non-offensive touchdown. ^ - PAT's/2-pt. not included.

#### **DRIVE ANALYSIS**

	SE	OSU	Oppo	nent
Game	TD	FG	ŤĎ	FG
at Washington	2	0	2+	0
Army	5+	0	1	0
North Dakota	6+	0	5	2
San Jose State	4	2	4+	1
at Fresno State	4+	0	7	1
Hawai'i	7	1	2	0
Colorado State				
at Nevada				
UNLV				
at Boise State				
Air Force				
at Wyoming				
TOTALS	28	3	21	4
* - indicates team scored a	non-offensi	in tour	hdown	

### GAME-OPENING DRIVE

		SDS	SU	Ор	poner	nt
Game	Pts.	FD	Yds.	Pts.	FD	Yds.
at Washington	0	1	0	7	3	35
Army	7	3	71	0	3	62
North Dakota	0	1	9	0	0	0
San Jose State	0	2	24	0	2	40
at Fresno State	0	0	3^	0	1	57
Hawai'i	0	1	15	0	1	8
Colorado State						
at Nevada						
UNLV						
at Boise State						
Air Force						
at Wyoming						
AVERAGES	1.17	1.33	20.33	1.17	1.67	33.67
^ - indicates possessi	ion end	ed in	a 3-and	l-out.		

#### **OPENING SECOND-HALF DRIVE**

		SDS	U	Ор	Opponent			
Game	Pts.	FD	Yds.	Pts.	FD	Yds.		
at Washington	0	1	24	0	2	27		
Army	7	3	89	0	1	20		
North Dakota	0	1	13	0	1	14		
San Jose State	0	0	-12^	0	2	28		
at Fresno State	7	3	55	0	2	30		
Hawai'i	0	0	8^	7	4	78		
Colorado State								
at Nevada								
UNLV								
at Boise State								
Air Force								
at Wyoming								
AVERAGES	2.33	1.33	29.50	1.17	2.00	32.83		
^ - indicates possess	sion ende	ed in a	a 3-and	l-out.				

- indicates team scored a non-offensive touchdown.

#### **AVERAGE STARTING FIELD POSITION**

Category	San Diego State	Opponents
Drives Started	75	80
Cumulative Starting Yardline	2,240	2,562
Average Field Position	29.87	32.03
Drives Started in Opponent Territory	10	11
Scores/Touchdowns, Field Goals	7/6, 1	8/7, 1
Points	45	51
Drives Started Inside/At Own 25	38 (28/10)	41 (29/12)
Points Scored (TD/FGs)	81 (11/2)	89 (12/2)

\* Kickoff returns for a touchdown not included

#### THIRD DOWN EFFICIENCY ANALYSIS

Name	Total	Pct.	1	2	3	4	5	6-10	11+	Longest Converted
SAN DIEGO STATE	38-83	45.78	6-6	7-10	8-11	4-9	4-7	6-26	3-14	3rd & 16 vs. Hawai'i
OPPONENTS	32-74	43.24	4-6	4-6	2-4	3-5	4-8	11-31	4-14	3rd & 17 vs. San Jose State

### GOAL TO GO

Name	No.	Score	TD	FG	MFG	Downs	TOs	Game	Points^	PPP
SAN DIEGO STATE	12	11	9	2	0	1	0	0	60	5.00
OPPONENTS	14	12	12	0	0	0	2	0	72	5.14
A Decement include DAT: DDD Bointe per recording										

- Does not include PAT; PPP - Points per possession

#### **OPPONENT POSSESSIONS** Poss. TD FG MFG Punt TO Clock Downs 3&Out\* PPP Game

at Washington

A # mai /	10		0	0	4	0	0	0	E	0.40
Army	13		0	0	4	3	2	3	5	0.46
North Dakota	12	5	2	0	2	1	1	1	4	3.00
San Jose State	13	4	1	0	4	2	2	0	5	2.08
at Fresno State	18	7	1	0	3	4	2	1	3	2.50
Hawai'i	15	2	0	0	7	3	1	2	9	0.80
Colorado State										
at Nevada										
UNLV										
at Boise State										
Air Force										
at Wyoming										
TOTALS	80	21	4	1	25	14	8	7	26	1.73

\* - less if there is a turnover or end of half; must not have earned a first down or scored points. + - indicates team scored a non-offensive touchdown. ^ - PAT's/2-pt. not included.

0 1.33

# MISCELLANEOUS STATS, cont.

### SDSU SCORING DRIVES

		Drive		Туре о		Drive	
	Plays				Qtr/Time		Scoring Play
at Washington	5		2:36		2nd/14:51		Vizzi 47-yd pass f/Katz
	11	71	4:27	TD			Muema 1-yd run
Army	6	71	2:50	TD	1st/12:10		Kazee 4-yd run
	2	36	0:26	TD	1st/2:17		Dingwell 7-yd run
	7	80	3:05	TD	2nd/8:10		Kazee 22-yd run
	9	89	3:39	TD	3rd/8:27		Muema 1-yd ru
	2	33	0:31	TD	3rd/7:44	AR33	Young 8-yd pass f/ Katz
	-		-	TD	3rd/5:42	-	Lockett 96-yd kickoff return
North Dakota	-			TD	1st/12:23	-	McFadden 28-yd interception return
	3	56	1:09	TD	1st/8:44	SD44	Butler 44-yd pass f/Katz
	6	75	2:40	TD	1st/5:30	SD25	Lockett 37-yd pass f/Katz
	10	75	4:43	TD	2nd/10:40	SD25	Muema 15-yd run
	4	68	1:18	TD	2nd/5:02	SD32	Escobar 20-yd pass f/Katz
	5	89	2:20	TD	3rd/6:38	SD11	Kazee 10-yd run
	9	75	4:20	TD	4th/10:31	SD25	Kazee 1-yd run
San Jose State	3	92	1:32	TD	2nd/11:01	SD08	Muema 83-yd run
	11	75	5:49	TD	2nd/4:57	SD25	Kazee 8-yd run
	9	73	2:20	FG	2nd/0:49	SD19	Marden 25-yd field goal
	14	90	6:59	TD	3rd/0:42	SD10	Escobar 2-yd pass f/Katz
	13	59	5:55	FG	4th/5:33	SD17	Marden 41-yd field goal
	4	71	1:02	TD	4th/2:24	SD29	Lockett 40-yd pass f/Katz
at Fresno State	9 2	38	0:45	TD	1st/9:23	FS38	Muema 5-yd run
	-	1.1	-	TD	1st/9:15	-	Pinkins 32-yd interception return
	3	61	1:15	TD	1st/0:59	SD39	Muema 27-yd run
	5	78	2:12	TD	2nd/1:17	SD22	Shields 5-vd pass f/Katz
	6	55	2:26	TD	3rd/11:26	SD45	Butler 8-yd pass f/Katz
	-	1.1		TD	3rd/9:09	-	McFadden 96-yd interception return
Hawai'i	7	59	3:38	TD	1st/8:28	SD41	Katz 27-yd run
	5	18	2:32	TD	1st/5:50	UH18	Muema 1-yd run
	4	44	1:51	TD	2nd/12:50	UH44	Katz 34-yd run
	6	72	1:53	TD	2nd/6:08	SD28	Butler 36-yd pass f/Katz
	4	29	0:41	TD	2nd/0:24		Katz 9-yd run
	8	22	3:35	FG	3rd/2:41	UH39	Marden 35-yd field goal
	6	69	2:47	TD	4th/13:32	SD31	Muema 31-yd pass f/Katz
	15	58	8:09	TD	4th/3:40	SD42	Price 2-yd run

		Drive		Туре о		Drive	
Opponent	Plays				Qtr/Time	Start	Scoring Play
at Washington	7	35	2:33	TD	1st/9:23	SD35	Sankey 2-yd run
	9	62	4:28	TD	1st/2:35	UW38	Williams 8-yd pass f/Price
	-	-	-	TD	3rd/10:13	-	Shamburger 44-yd fumble retui
Army	5	75	1:50	TD	3rd/5:54		Baggett 10-yd run
North Dakota	2	75	0:34	TD	1st/8:10	ND25	Hardin 53-yd pass f/Hendrickso
	10	75	5:07	TD	1st/0:23	ND25	Hardin 7-yd pass f/Hendricksor
	11	58	4:20	FG	2nd/6:20	ND25	Miller 34-yd field goal
	9	49	4:30	FG	2nd/0:32	ND25	Miller 43-yd field goal
	12	95	4:41	TD	3rd/6:38	ND05	Sutton 1-yd run
	11	75	4:27	TD	4th/14:51	ND25	Hardin 35-yd pass f/Hendrickso
	11	82	4:14	TD	4th/6:17	ND18	lvery 15-yd run
San Jose State	9 4	2	1:02	FG	1st/4:01	SD28	Lopez 43-yd field goal
	-	-	-	TD	2nd/10:46	-	Ervin 97-yd kickoff return
	4	22	1:48	TD	2nd/3:09	SJ22	Liaina 1-yd pass f/Fales
	7	80	2:28	TD	4th/11:28	SJ20	Grigsby 21-yd pass f/Fales
	5	77	2:07	TD	4th/3:26	SJ23	Otten 15-yd pass f/Fales
	5	65	1:34	TD	4th/0:50	SJ35	Jones 14-yd pass f/Fales
at Fresno State	e 8	73	2:19	TD	1st/6:50	FS27	Rouse 1-yd run
	8	86	3:14	TD	2nd/12:40	FS14	Rouse 1-yd run
	1	37	0:07	TD	2nd/11:01	SD37	Harper 37-yd pass f/Carr
	3	18	0:50	TD	2nd/8:25	SD18	Evans 9-yd pass f/Carr
	6	50	1:43	TD	2nd/3:34	SD50	Evand 8-yd pass f/Carr
	-	-	-	2PT	2nd/1:17	-	Washington PAT return
	6	78	1:51	TD	3rd/7:12	FS22	Burse 31-yd pass f/Carr
	11	60	5:12	FG	3rd/1:39	FS30	Breshears 27-yd field goal
	6	45	2:13	TD	4th/6:50	SD45	Evans 5-yd pass f/Carr
Hawai'i	4	17	1:49	TD	2nd/8:01	SD17	David 1-yd pass f/Schroeder
	9	78	3:50	TD	3rd/11:10	UH22	Gregory 3-yd run

#### GAME SUMMARIES

GAME SUMMARIES																								
		Sco	re By	Qua	rters	Fi	irst D	)own:	5	F	Rushing		F	Passing		Tot	al Off.	Return	Punting	Fumbles	Pen.	Third	Avg.	
Game Sc	ore	1	2	3	4	Tot	Ru	Ра	Pn	Att	Yards	TD	C-A-I	Yards	TD	Att	Yards	Yards	No-Avg	No-Lost	No-Yds	Downs	F. Pos	ToP
at Washington	21	14	0	7	0	22	7	13	2	31	106	1	25-35-0	222	1	66	328	81	5-37.2	1-1	4-46	9-15	UW 34	31:03
SDSU	12	0	6	0	6	16	12	3	1	40	199	1	10-19-1	128	1	59	327	110	3-42.3	3-2	4-40	6-13	SD 24	28:57
Army	7	0	0	7	0	18	15	2	1	62	282	1	3-9-2	50	0	71	332	79	4-43.5	4-1	4-32	6-14	AR 24	31:01
at SDSU	42	14	7	21	0	21	12	8	1	42	228	4	14-21-0	215	1	63	443	143	4-36.5	0-0	6-45	6-12	SD 42	28:59
North Dakota	41	14	6	7	14	25	4	17	4	27	55	1	27-50-1	434	4	77	489	22	2-43.5	1-0	10-52	6-14	ND 22	32:48
at SDSU	49	21	14	7	7	27	15	9	3	42	292	3	11-19-0	241	3	61	533	168	2-48.0	1-0	8-85	3-8	SD 32	27:12
San Jose State	38	3	14	0	21	21	4	15	2	23	77	0	22-32-1	290	4	55	367	253	4-41.2	2-1	9-86	4-10	SJ 47	22:05
at SDSU	34	0	17	7	10	29	13	12	4	55	271	2	17-29-0	213	2	84	484	125	4-40.8	5-2	5-40	8-17	SD 18	37:55
at Fresno State	52	7	29	10	6	32	8	21	3	31	110	2	42-56-2	536	5	86	646	109	3-42.0	3-2	8-64	5-10	FS 36	32:25
SDSU	40	21	6	13	0	14	7	6	1	40	179	2	13-23-3	160	2	63	339	230	5-44.0	3-2	8-68	4-13	SD 24	27:35
Hawai'i	14	0	7	7	0	12	4	6	2	30	61	1	14-28-0	112	1	58	173	249	7-43.0	4-3	6-62	2-11	HI 30	22:55
at SDSU	52	14	21	3	14	27	13	11	3	51	194	5	17-33-0	218	2	84	412	80	6-38.0	0-0	6-60	11-20	SD 42	37:05
Colorado State																								
at SDSU																								
at Nevada																								
SDSU																								
UNLV																								
at SDSU																								
at Boise State																								
SDSU																								
Air Force																								
at SDSU																								
at Wyoming																								
SDSU																								

# **OPPONENT SCORING DRIVES**

# **MISCELLANEOUS STATS**, cont.

## **RESULT OF SAN DIEGO STATE TURNOVERS**

Opponent	Qtr.	Turnover (Player)	Defender	Led To	Pts.
at Washington	1	Interception (Katz)	Watson (INT)	Touchdown	7
-	3	Fumble (Lockett)	Fulmaono (FF), Shamburger (FR)	)Touchdown	7
	3	Fumble (Katz)	Feeney (FF), Glenn (FR)	Fumble	0
San Jose State	1	Fumble (Vizzi)	Ogburn, Jr. (FF), Popovich (FR)	Field Goal	3
	2	Fumble (Kazee)	Tuitupou (FR)	Fumble	0
at Fresno State	2	Interception (Katz)	Smith (INT)	Touchdown	7
	2	Fumble (Katz)	Jennings (FF), Su'a (FR)	Touchdown	6
	2	Fumble (Muema)	Jennings (FF), Washington (FR)	Touchdown	7
	3	Interception (Katz)	Thomas (INT)	Field Goal	3
	4	Interception (Katz)	Thomas (INT)	Punt	0

#### **RESULT OF OPPONENT TURNOVERS**

Opponent	Qtr.	Turnover (Player)	Defender	Led To	Pts.
at Washington	3	Fumble (Sankey)	Siluano (FF), Berhe (FR)	Punt	0
Army	1	Fumble (Steelman)	Largent (FR)	Touchdown	7
	2	Interception (Steelman)	) Pinkins (INT)	Missed Field Goa	l O
	3	Interception (Steelman	Gavert (INT)	Touchdown	7
North Dakota	1	Interception (Hendrickson	)McFadden (INT)	Touchdown	7
San Jose State	2	Fumble (Liaina)	Andrews, M. (FR)	Touchdown	7
	3	Interception (Fales)	McFadden (INT)	Touchdown	7
at Fresno State	1	Fumble (Rouse)	Thomas (FF), Wade (FR)	Touchdown	7
	1	Interception (Carr)	Pinkins (INT)	Touchdown	7
	3	Fumble (Rouse)	Harris (FF), Fely (FR)	Touchdown	7
	3	Interception (Carr)	McFadden (INT)	Touchdown	6
Hawai'i	1	Fumble (Edwards)	Sedberry (FF), Pinkins (FR)	Touchdown	7
	2	Fumble (Stutzmann)	McFadden (FF), Largent (FR)	Touchdown	7
	3	Fumble (Gregory)	Gavert (FR)	Field Goal	3

San Diego State's 10 turnovers resulted in 40 opponent points Opponent's 14 turnovers resulted in 79 San Diego State points

#### **TURNOVER ANALYSIS**

	то	Opp. Pts.	TD/FG	Pts./TO	
San Diego State	10	40	5/2	4.00	
Opponents	14	79	11/1	5.64	

#### **ALESI PUNT-BY-PUNT**

Opponent	From	То	Yds	Return	Net	FP
at Washington	SDSU 20	UW 38	42	fair catch	42	UW 38
-	SDSU 22	UW 22	56	downed	56	UW 22
San Jose State	SDSU 49	SJSU 14	37	fair catch	37*	SJSU 14
	SDSU 17	SJSU 40	43	fair catch	43	SJSU 40
	SDSU 08	SDSU 43	35	downed	35	SDSU 43
	SDSU 32	SJSU 20	48	fair catch	48	SJSU 20

#### **MCMORROW PUNT-BY-PUNT**

Opponent	From	То	Yds	Return	Net	FP
Army	SDSU 45	ARMY 20	35	fair catch	35^	ARMY 35
	SDSU 26	ARMY 32	42	-1 yd return	43	ARMY 31
	SDSU 50	ARMY 18	32	fair catch	32*	ARMY 18
	ARMY 37	ARMY 0	37	touchback	17	ARMY 20
North Dakota	SDSU 34	UND 21	45	fair catch	45	UND 21
	SDSU 44	UND 5	51	fair catch	51**	UND 5

#### **TURNOVERS LOST**

	Name	TO's Lost	Fum.	Int.	Points	PPT
7	Ryan Katz	6	2	4	23	3.83
7	Colin Lockett	1	1	0	7	7.00
0	Adam Muema	1	1	0	7	7.00
3	Tim Vizzi	1	1	0	3	3.00
0	Walter Kazee	1	1	0	0	0.00
7	TOTALS	10	6	4	40	4.00

TO's Lost - turnovers lost, Fum. - fumbles lost, Int. - interceptions thrown, Points - points scored by the opponent after a turnover, PPT - points per turnover scored by the opponent

### TURNOVERS GAINED

	TURNOVERS GA	INED					
	Name	#TAPO	FF	FR	Int.	Points	^PPT
	Leon McFadden	4	1	0	3	23.50	5.88
	Eric Pinkins	3	0	1	2	10.50	3.50
-	Derek Largent	2	0	2	0	10.50	5.25
1	Josh Gavert	2	0	1	1	10.00	5.00
,	Marcus Andrews	1	0	1	0	7.00	7.00
,	Vaness Harris	1	1	0	0	3.50	3.50
,	Stan Sedberry	1	1	0	0	3.50	3.50
,	Jordan Thomas	1	1	0	0	3.50	3.50
,	Jake Fely	1	0	1	0	3.50	3.50
,	Josh Wade	1	0	1	0	3.50	3.50
,	Rene Siluano	1	1	0	0	0.00	0.00
	Nat Berhe	1	0	1	0	0.00	0.00
-	TOTALS	*14	5	8	6	79.00	5.64

#TAPO- turnovers a part of (FF, FR or INT), FF - forced fumbles, FR - fumbles recovered, Int. - interceptions, Points - points scored off an opponent's turnover (note that fumbles forced and fumbles recovered are each awarded half the points for SDSU's score; ex. a touchdown and PAT after a fumble gives each player 3.50 points), ^PPT - points per turnover scored by SDSU, \* - Total turnovers equals FR and INT's.

Opponent	From	То	Yds	Return	Net	FP
at Fresno State	SDSU 27	FS 23	50	10-yd return	40	FS 33
	SDSU 26	FS 43	31	downed	31	FS 43
	SDSU 38	FS 11	51	1-yd return	50*	FS 12
	SDSU 05	SDSU 47	42	2-yd return	40	SD 45
	SDSU 26	FS 28	46	fair catch	46	FS 28
Hawai'i	SDSU 50	UH 10	40	out-of-bounds	40*	UH 10
	SDSU 41	UH 21	38	1-yd return	37	UH 22
	SDSU 04	SDSU 42	38	25-yd return	13	SD 17
	UH 41	UH 0	41	touchback	21	UH 20
	SDSU 28	UH 22	50	downed	50	UH 22
	SDSU 50	UH 29	21	out-of-bounds	21	UH 29

\* - indicates possession ended inside opponent 20; \*\* - indicates possession ended inside opponent 10; ^ - indicates there was a penalty on the play, resulting in a new spot; N/A indicates the punt returner fumbled and lost possession

#### PUNT ANALYSIS

							Net	Pct. Not				Opp. 1	Territory	Adj. S	50 & Out
Name	Punts	Yards	Avg.	Returns	Yards	Avg.	Average	Returned	In 20	In 10	In 5	No.	Yds.	No.	Avg.
Joel Alesi	6	261	43.50	0	0	0.00	43.50	100.00	1	0	0	0	0	6	43.50
Seamus McMorrow	17	690	40.59	6	38	6.33	36.00	64.71	4	1	0	2	78	15	40.80
Ryan Katz	1	29	29.00	0	0	0.00	29.00	100.00	1	1	0	1	29	0	0.00
TOTALS	24	980	40.83	6	38	6.33	37.58	75.00	6	2	0	3	107	21	41.57
OPPONENTS	25	1.039	41.56	7	70	10.00	34.76	72.00	6	3	2	6	231	19	42.53

Returns - times the opponent returned a punt, Yards - yards for the returned punts, Avg. - yards per returned punt, Pct. Not Returned - percent of the punts that were not returned, In 20 - inside 20, In 20 - inside 10, In 5 - inside 5, Opp. Territory - number and yards of punts inside opponents' territory, Adj. 50 & Out - punt average excluding punts inside opponents' territory.

### **KICKOFF ANALYSIS**

	0															
Name	Tota	d I	NR	FC	Muf	NA	TB	In 20	In 25	OB	OnS	Squib	Total YL	Return YL	AFP	AFP w/R
Seamus McMorrow	3	1	11	0	0	0	11	5	14	0	0	0	770	495	24.84	24.75
Chance Marden	Į	5	0	0	0	0	0	0	0	0	0	0	152	152	30.40	30.40
Wes Feer	Į	5	0	0	0	0	0	0	1	0	0	0	266	266	53.20	53.20
TOTALS	4	1	11	0	0	0	11	5	15	0	0	0	1,188	913	28.98	30.43
OPPONENTS	3	3	7	0	0	0	5	8	12	2	0	0	850	709	25.76	27.27
ND no roturn FC foi	r aatab MUF		End NIA	no ottom	int of a ratium	TD	touchhook	1- 00 4	naida 00 In 05	incida		ut of hours	de Cauib	aguiba Tata	JVI on	a a n a n t t a t a l

NR - no return, FC - fair catch, MUF - muffed, NA - no attempt of a return, TB - touchback, In 20 - inside 20, In 25 - inside 25, OB - out of bounds, Squib - squibs, Total YL - opponent total yardline, Return YL - opponent total yardline on returns, AFP - average field position on kickoffs, AFP/R - average field position on returned kickoffs.

# MISCELLANEOUS STATS, cont.

### FIRST DOWNS EARNED

Name	Pass	Receive	Rush	Total
Ryan Katz	47	0	15	62
Adam Muema	0	1	29	30
Walter Kazee	0	0	20	20
Ezell Ruffin	0	10	2	12
Gavin Escobar	0	9	0	9
Brice Butler	0	7	0	7
Colin Lockett	0	6	1	7
Dominique Sandifer	0	6	0	6
Dylan Denso	0	4	0	4
Chase Price	0	0	3	3
Adam Dingwell	2	0	0	2
Dwayne Garrett	0	0	2	2
D.J. Shields	0	2	0	2
Tim Vizzi	0	2	0	2
Chad Young	0	1	0	1
Adam Roberts	0	1	0	1
TOTALS	49	49	72	121

### SAN DIEGO STATE BIG PLAYS (20+ YARDS)

Game	Player	Туре	Down & Dis.	Yards
Washington - 5	Tim Vizzi f/Katz	Pass	1-10	47
	Ryan Katz	Run	3-3	32
	Colin Lockett	Pass	1-10	32
	Dominique Sandifer f/Katz	Pass	4-10	28
	Walter Kazee	Run	2-12	26
Army - 6	Ezell Ruffin f/Katz	Pass	3-3	57
	Adam Muema	Run	2-10	31
	Gavin Escobar f/Katz	Pass	1-10	29
	Ezell Ruffin f/Katz	Pass	1-10	25
	Ezell Ruffin f/Katz	Pass	1-10	22
	Walter Kazee	Run	3-2	22
North Dakota - 8	Brice Butler f/Katz	Pass	1-10	44
	Adam Muema	Run	1-10	43
	Colin Lockett f/Katz	Pass	1-10	37
	Gavin Escobar f/Katz	Pass	1-10	35
	Gavin Escobar f/Katz	Pass	1-10	28
	Gavin Escobar f/Katz	Pass	1-10	26
	Gavin Escobar f/Katz	Pass	1-10	20
	Walter Kazee	Run	2-6	20
San Jose St 6	Adam Muema	Run	3-1	83
	Colin Lockett f/Katz	Pass	2-3	40
	Walter Kazee	Run	2-10	30
	Chad Young f/Katz	Pass	2-4	22
	Dylan Denso f/Katz	Pass	1-10	21
	Colin Lockett f/Katz	Pass	1-15	20
Fresno State - 5	Ryan Katz	Run	3-4	67
	Ezell Ruffin f/Katz	Pass	1-10	37
	Gavin Escobar f/Katz	Pass	2-9	33
	Adam Muema	Run	1-10	27
	Brice Butler f/Katz	Pass	1-10	21
Hawai'i - 5	Brice Butler f/Katz	Pass	3-10	36
	Ryan Katz	Run	1-10	34
	Adam Muema f/Katz	Pass	1-10	31
	Ryan Katz	Run	1-10	27
	Dylan Denso f/Dingwell	Pass	3-16	21

# **OPPONENT BIG PLAYS (20+ YARDS)**

Game	Player	Type	Down & Dis.	Yards
Washington - 3	Sefarian Jenkins f/Price	Pass	1-25	20
-	Bishop Sankey	Run	2-7	20
	Kasen Williams f/Price	Pass	3-9	20
Army - 3	Raymond Maples	Run	1-10	38
	Terry Baggett	Run	2-5	23
	Raymond Maples f/Steelman	Pass	1-10	23
North Dakota - 8	Greg Hardin f/Hendrickson	Pass	1-10	53
	Greg Hardin f/Hendrickson	Pass	3-14	36
	R.J. McGill f/Hendrickson	Pass	1-10	36
	Mitch Sutton f/Hendrickson	Pass	2-8	33
	Kenny Golladay f/Hendrickson	Pass	2-14	32
	Jameer Jackson f/Hendrickson	Pass	3-6	31
	Jameer Jackson f/Hendrickson	Pass	1-10	22
	R.J. McGill f/Hendrickson	Pass	3-10	20
San Jose St 4	Chandler Jones f/Jurich	Pass	2-7	30
	Ryan Otten f/Fales	Pass	3-6	23
	Jabari Carr f/Fales	Pass	1-10	22
	Noel Grigsby f/Fales	Pass	3-7	21
Fresno State - 10	Rashad Evans f/Carr	Pass	1-10	51
	Davante Adams f/Carr	Pass	1-10	41
	Josh Harper f/Carr	Pass	1-10	37
	Victor Dean f/Carr	Pass	1-10	31
	Isaiah Burse f/Carr	Pass	2-1	31
	Isaiah Burse f/Carr	Pass	2-4	26
	Dillon Root f/Carr	Pass	2-7	26
	Davante Adams f/Carr	Pass	2-10	24
	Josh Harper f/Carr	Pass	2-1	21
	Robbie Rouse f/Carr	Pass	3-4	21
Hawai'i - 2	Darius Bright f/Schroeder	Pass	2-11	23
	Will Gregory	Run	2-3	22

#### SAN DIEGO STATE BIG PLAYS (20+ YARDS)

Name	Total	Rushing Re	ceiving	20-29	30-39	40-49	50-59	60-69	70-79	80-89	90-99
Gavin Escobar	6	Õ	6	3	3	0	0	0	0	0	0
Adam Muema	5	4	1	1	2	1	0	0	0	1	0
Ryan Katz	4	4	0	1	2	0	0	1	0	0	0
Walter Kazee	4	4	0	3	1	0	0	0	0	0	0
Colin Lockett	4	0	4	1	2	1	0	0	0	0	0
Ezell Ruffin	4	0	4	2	1	0	1	0	0	0	0
Brice Butler	3	0	3	1	1	1	0	0	0	0	0
Dylan Denso	2	0	2	2	0	0	0	0	0	0	0
Dominique Sandifer	1	0	1	1	0	0	0	0	0	0	0
Tim Vizzi	1	0	1	0	0	1	0	0	0	0	0
Chad Young	1	0	1	1	0	0	0	0	0	0	0
TOTALS	35	12	23	16	12	4	1	1	0	1	0
OPPONENTS	30	4	26	17	10	1	2	0	0	0	0

# LAST TIME IT HAPPENED San Diego State

### TEAM

	San Diego State
Scored, 60 or More Points	Nov 2 1000 vo Litch (66)
Scored, 50 or More Points	
Scored, 40 or More Points	Oct. 6, 2012 vs. Hawarr (52)
T . 10%	
Total Offense, 600 Yards or More	
Total Offense, 500 Yards or More	
Total Offense, 400 Yards or More	Oct. 6, 2012 vs. Hawai'i* (412)
Total Offense, 85 or More Plays	
Total Offense, 75 or More Plays	Oct. 6, 2012 vs. Hawai'i* (84)
30 or More First Downs	
25 or More First Downs	Oct. 6, 2012 vs. Hawai'i* (27)
Two-Point Conversion	NOV. 19, 2011 VS. NO. 10 BOISE State"
Ducking 400 Varda av Mara	New 14, 1001 vs. Decific (400)
Rushing, 400 Yards or More	
Rushing, 300 Yards or More	
Rushing, 70 or More Attempts	Nov. 17, 1979 vs. Texas-El Paso (71)
Rushing, 60 or More Attempts	
Rushing, 50 or More Attempts	
Rushing, 7 or More Touchdowns	
Rushing, 6 or More Touchdowns	
Rushing, 5 or More Touchdowns	
Rushing, 4 or More Touchdowns	Oct. 6, 2012 vs. Hawai'i* (5)
Passing, 500 Yards or More	
Passing, 400 Yards or More	Dec. 17, 2011 vs. LaLafayette (413)
Passing, 300 Yards or More	
Passing, 50 or More Attempts	
Passing, 40 or More Attempts	Dec. 17, 2011 vs. LaLafayette (49)
Passing, 30 or More Attempts	
Passing, 30 or More Completions	Nov. 19, 2011 vs. No. 10 Boise State* (30)
Passing, 25 or More Completions	Dec. 17, 2011 vs. LaLafayette (28)
Passing, 20 or More Completions	
Passing, 6 or More Touchdowns	
Passing, 5 or More Touchdowns	Oct. 24, 2009 at Colorado State* (6)
Shut Out	Sept. 4, 2010 vs. Nicholls State (W, 47-0)
Shut Out Through 3 Quarters	
Shut Out Through Halftime	
Shut Out Through 1 Quarter	Oct. 6, 2012 vs. Hawai'i* (W, 52-14)
Recorded a Safety	
Allowed No Offensive Touchdowns	Sept. 4, 2010 vs. Nicholls State (W, 47-0)
Allowed 200 Yards or Less Total Offense	Oct. 6, 2012 vs. Hawai'i* (173)
Allowed 100 Yards or Less Total Offense	Sept. 19, 1970 at North Texas State (59)
Allowed 50 Yards or Less Rushing	
Allowed 100 Yards or Less Rushing	
Allowed 100 Yards or Less Passing	Sept. 8, 2012 vs. Army (50)
Allowed 10 First Downs or Fewer	Nov. 5, 2011 vs. New Mexico* (8)
	0 1 0 0010 11 11 11 (0)
Did Not Commit a Turnover	
Recorded 6 or More Turnovers	
Recorded 5 or More Turnovers	
Intercepted 5 or More Passes	
Intercepted 4 or More Passes	
Intercepted 3 or More Passes	
Recovered 4 Fumbles	
Recovered 3 Fumbles	
	Oct. 6, 2012 vs. Hawai 1" (3)
Scored a Defensive Touchdown	Sept. 29, 2012 at Fresno State*
Recorded 10 or More Tackles For Loss	Sept. 29, 2012 at Fresno State* Sept. 1, 2012 at Washington (10)
Recorded 10 or More Tackles For Loss Recorded 5 or More Sacks	Sept. 29, 2012 at Fresno State* Sept. 1, 2012 at Washington (10) Sept. 17, 2011 vs. Washington State (6.0)
Recorded 10 or More Tackles For Loss Recorded 5 or More Sacks No Penalties	Sept. 29, 2012 at Fresno State* Sept. 1, 2012 at Washington (10) Sept. 17, 2011 vs. Washington State (6.0) Nov. 3, 1973 at San Jose State (0)
Recorded 10 or More Tackles For Loss Recorded 5 or More Sacks	Sept. 29, 2012 at Fresno State* Sept. 1, 2012 at Washington (10) Sept. 17, 2011 vs. Washington State (6.0) Nov. 3, 1973 at San Jose State (0)

### Opponent

Opponent
Nov. 15, 2008 vs. No. 7 Utah* (63) Sept. 29, 2012 at Fresno State* (52) Sept. 29, 2012 at Fresno State* (52)
Sept. 29, 2012 at Fresno State* (655) Sept. 29, 2012 at Fresno State* (655) Sept. 29, 2012 at Fresno State* (655)
Sept. 29, 2012 at Fresno State* (86) Sept. 29, 2012 at Fresno State* (86)
Sept. 29, 2012 at Fresno State* (32) Sept. 29, 2012 at Fresno State* (32)
Nov. 12, 2011 at Colorado State*
Sept. 10, 2011 vs. Army (403) Sept. 24, 2011 at No. 22 Michigan (320) Sept. 10, 2011 vs. Army (77) Sept. 10, 2011 vs. Army (77) Oct. 8, 2011 at TCU* (52)
Sept. 29, 2012 at Fresno State* (536) Sept. 29, 2012 at Fresno State* (536) Sept. 29, 2012 at Fresno State* (536) Sept. 29, 2012 at Fresno State* (56) Sept. 29, 2012 at Fresno State* (56) Sept. 29, 2012 at Fresno State* (42) Sept. 29, 2012 at Fresno State* (42) Sept. 29, 2012 at Fresno State* (42)
Sept. 29, 2012 at Fresno State* (5)
Nov. 18, 2006 at TCU* (L, 0-52) Nov. 21, 2009 at No. 23 Utah* (L, 7-38) Oct. 8, 2011 at TCU* (L, 14-27) Sept. 22, 2012 vs. San Jose State (L, 34-38)
Aug. 30, 2008 vs. Cal Poly (L, 27-29) Sept. 13, 2008 at San Jose State (L, 10-35)
Oct. 11, 2008 vs. Air Force* (165) Oct. 4, 2008 at TCU* (85)
Nov. 13, 2010 at No. 3 TCU* (38) Dec. 17, 2011 vs. LaLafayette (68) Sept. 24, 2011 at No. 22 Michigan (93)
Nov. 13, 2010 at No. 3/3 TCU* (7)
Sept. 29, 2012 at Fresno State* (3)
Sept. 1, 2012 at Washington
Sept. 29, 2012 at Fresno State* (5.0)

Nov. 19, 2011 vs. No. 10 Boise State\* (35:04)

# LAST TIME IT HAPPENED, cont.

INDIVIDUAL

Rushing, 300 Yards or More	
Rushing, 200 Yards or More	
Rushing, 150 Yards or More	
Rushing, 100 Yards or More	
Had two 100-yard rushers	124, by Adam Muema and 105, by Walter Kazee vs. North Dakota, W - 49-41, Sept. 15, 2012
Rushing, 40 Times or More	
Rushing, 35 Times or More	
Rushing, 30 Times or More	
Rushing, 25 Times Or More	
Rushing, 4 Touchdowns or More	
Rushing, 3 Touchdowns or More	
Rushing, 2 Touchdowns or More	
Had a run of 80 yards or more	
Had a run of 70 yards or more	
Had a run of 60 yards or more	67, by Ryan Katz at Fresno State*, L - 40-52, Sept. 29, 2012
Had a run of 50 yards or more	67, by Ryan Katz at Fresno State*, L - 40-52, Sept. 29, 2012
<b>0</b> .	
	6, by Ryan Lindley at Colorado State, W - 42-28, Oct. 24, 2009
•	6, by Ryan Lindley at Colorado State, W - 42-28, Oct. 24, 2009
	4, by Ryan Lindley vs. Cal Poly, W - 49-21, Sept. 3, 2011
Completed a pass of 50 yards or more	

#### RECEIVING

Caught 15 or more passes	
Caught 10 or more passes	12, by DeMarco Sampson vs. No. 25 Utah, L - 34-38, Nov. 20, 2010
Had 200 or more yards receiving	
Had 150 or more yards receiving	
Had 100 or more yards receiving	
Had two 100-yard receivers	125, by Gavin Escobar and 102, by Colin Lockett vs. Fresno State, W - 35-28, Dec. 3, 2011
Caught three or more TDs	
Caught two or more TDs	

#### TOTAL OFFENSE

Had 500 or more yards total offense	
Had 400 or more yards total offense	
Had 100 yards both passing and rushing	229 (passing), 101 (rushing), by Kevin O'Connell at Brigham Young, L, 16-49, Nov. 6, 2004

### SCORING

Accounted for four or more TDs	4, by Ronnie Hillman vs. Fresno State, W - 35-28, Dec. 3, 2011
Accounted for three or more TDs	

#### RETURNS

Returned a fumble for a touchdown	
Returned an interception for a touchdown	96, by Leon McFadden and 32, by Eric Pinkins at Fresno State*, L - 40-52, Sept. 29, 2012
Returned a kickoff for a touchdown	
Returned a punt for a touchdown	
Returned a two-point conversion	by Leon McFadden vs. Southern Utah, W - 35-19, Sept. 12, 2009
Returned a blocked punt for a touchdown	by Freddy Keiaho vs. New Mexico, L - 24-47, Oct. 22, 2005
Returned a blocked field goal for a touchdown	

# LAST TIME IT HAPPENED, cont.

DE	FE	NS	Е

Intercepted two or more passes	
Recovered three or more fumbles	
Recovered two or more fumbles	
Recorded 15 or more tackles	21, by Corey Boudreaux and 18, by Andrew Preston, vs. Air Force, L - 10-35, Oct. 11, 2008
Recorded 10 or more tackles	
Recorded three or more quarterback sacks in a game	
Recorded two quarterback sacks in a game	

#### SPECIAL TEAMS

Scored 15 or more points kicking	16, by Tommy Kirovski at Hawaii, L - 40-41, Dec. 7, 2002
Scored 10 or more points kicking	10, by Chance Marden vs. Hawai'i*, W - 52-14, Oct. 6, 2012
Kicked five or more field goals	
Kicked four or more field goals	
Kicked two field goals of 50 or more yards	
Kicked a 50-yard field goal	
Kicked a punt 70 or more yards	
Kicked a punt 60 or more yards	
Punted nine or more times	
Totaled 100 or more kick return yards	
Totaled 100 or more punt return yards	
Blocked a punt	by Eric Pinkins at UNLV, W - 31-14, Nov. 26, 2011
Blocked a field goal	
Blocked a PAT	by Nick Tenhaeff vs. Louisiana-Lafayette, L - 30-32, Dec. 17, 2011