DIEGO STATE BASKETBA

14 NCAA Tournament Appearances (9 times in last 13 years) • Record 14-Time Mountain West Conference Champion Contacts: Richard Stern, Assistant Athletic Director - Media Relations (e-mail: rstern@sdsu.edu) • Michael Abbott, Assistant Media Relations Director (e-mail: mjabbott@sdsu.edu)

LIVE COVERAGE

Deb Boulac (producer)

TV/Stream: CBS Sports Network Rich Waltz (play-by-play) Avery Johnson (commentary)

CBS SPORTS

Aztec Radio Network: San Diego Sports 760

(pregame starts at 5:30 p.m. PT) Ted Leitner (play-by-play) Jon Schaeffer (pre-half-post)



Live Stats: GoAztecs.com

SiriusXM: Channel 381 SiriusXM App: Channel 971

SCHEDULE / RESULTS

Record: 13-3 | Home: 9-0, Away: 3-0, Neutral: 1-3 MW Record: 4-0 | Home: 2-0, Away: 2-0

Date	SDSU O	pp.	Opponent (TV/Stream)	Time/Results
<u>N.7</u>	19/20		CAL STATE FULLERTON (YurView)	<u>W, 80-57</u>
<u>N.11</u>	19/20		BRIGHAM YOUNG (YurView)	W, 82-75
<u>N.15</u>	17/19		at Stanford (Pac-12 Network)	W, 74-62
<u>N.21</u>	17/19		^vs. Ohio State (ESPN2)	<u>W, 88-77</u>
<u>N.22</u>	17/19 14	1/12	^vs. Arizona (ESPN)	L, 70-87
<u>N.23</u>	17/19 9	9/9	vs. Arkansas (ESPN2)	ot-L, 74-78
<u>N.29</u>	24/24		UC IRVINE (YurView)	
<u>D.2</u>	24/24		OCCIDENTAL (YurView)	W, 95-57
<u>D-=5</u>	22/22		TROY (YurView)	W, 60-55
D.10	22/22		#vs. Saint Mary's (ESPN+)	L, 61-68
<u>D.12</u>	rv/rv		KENNESAW STATE (YurView)	W, 88-54
<u>D.20</u>	rv/rv		UC SAN DIEGO (FS1)	W, 62-46
D.28	rv/rv		*AIR FORCE (FS1)	W, 71-55
D.31	rv/rv		*at UNLV (CBS)	
<u>J.</u> 7	rv/rv		*at Wyoming (CBS)	
<u>J.10</u>	23/25 rv	/rv		
<u>J.14</u>	23/25 rv	/rv		
<u>J.18</u>			*at Colorado State (FS1)	8:30 p.m. MT
<u>J.21</u>			*at Air Force (CBSSN)	<u>8 p.m. MT</u>
<u>J.25</u>			*UTAH STATE (CBSSN)	<u>8 p.m. PT</u>
<u>J.28</u>			*SAN JOSE STATE (FS1)	<u>6 p.m. PT</u>
<u>J.31</u>			*at Nevada (CBSSN)	<u>8 p.m. PT</u>
<u>F.</u> 3			*BOISE STATE (FS1)	6 p.m. PT
<u>F.8</u>			*at Utah State (CBSSN)	<u>8 p.m. MT</u>
<u>F.11</u>			*UNLV (FOX)	<u>1 p.m. PT</u>
<u>F.15</u>			*at Fresno State (CBSSN)	
<u>F.21</u>			*COLORADO STATE (CBSSN)	8 p.m. PT
F.25			*at New Mexico (CBSSN)	8 p.m. MT
<u>F.28</u>			*at Boise State (CBSSN)	7 p.m. MT
<u>M.</u> 4			*WYOMING (CBSSN)	
<u>M.9</u>			+MWT Quarterfinal (CBSSN)	
<u>M.10</u>			+MWT Semifinal (CBSSN)	
M.11			+MWT Championship (CBS)	
^ - Maui J	lim Maui Invita	tional	(Lahaina, Mavi)	

- Jerry Colangelo Classic (Phoenix, Ariz.)

+ - MW Tournament (Thomas & Mack Center, Las Vegas Nev.) - Mountain West Game.

GAME 17

No. 23/25 SAN DIEGO STATE AZTECS (13-3, 4-0 MW) vs. No. rv/rv NEW MEXICO LOBOS (15-2, 2-2 MW)

Sat., January 14 • 6 p.m. PT/6:05 p.m. PT (tip) • Steve Fisher Court at Viejas Arena • San Diego, Calif.



SAN DIEGO STATE Head Coach: Brian Dutcher Career Record: 132-43 (6th Season) Record at San Diego State: Same Record vs. New Mexico: 5-2

OFF THE BOUNCE (through games of Thursday, January 12)

- Wrapping up three games in seven days, and following a 64-75 victory versus Nevada on Tuesday evening, the No. 23-ranked San Diego State men's basketball program returns to Steve Fisher Court at Viejas Arena to host the New Mexico Lobos on Saturday evening.
- San Diego State has won 13 of its last 14 Mountain West games including a 8-0 • mark in its last eight conference home contests and has wins in each of its last three games against the Lobos in Viejas Arena and in 9 of its last 13 against New Mexico regardless of location.
- SERIES INFORMATION Series: New Mexico leads, 48-43 / SDSU won 3 strt. Home (Viejas Arena)..... 28-13 (15-7) Away (The Pit) ... 12-30 (12-30) Neutral (Thomas & Mack)3-5 (1-2) SDSU as Top 25 Team......6-4 (H: 3-1, A: 3-1, N: 0-2) vs. Top 25 UNM Team......5-7 (H: 4-1, A: 0-4, N: 1-2) MWC Era San Diego State leads, 26-22 Dutcher vs. New Mexico...5-2 (H: 3-0, A: 1-2, N: 1-0)
- San Diego State, the dominant force in the Mountain West for the majority of the league's existence, enters Saturday's game as the lone remaining undefeated team in MW play with a 4-0 record. It is just the seventh time in the now 24 years of the Mountain West's existence that SDSU has won its first four league games and in four of the previous six instances, San Diego State moved to 5-0.
- The Aztecs are battle tested having played the sixth toughest schedule in the nation based on its average opponent's NET rank. Only • two schools in the AP Top 25 have played a tougher schedule than the Aztess; No. 2 Kansas with the third toughest schedule and NO. 43 Alabama with the fifth most difficult schedule, while tonight's opponent, New Mexico, has played the 157th ranked schedule.
- Since the beginning of the 2009-10 campaign, San Diego State's 345-112 record is the seventh best in the nation (see box on page 8).
- The last time out, San Diego State defeated Nevada, 74-65, in Viejas Arena. The victory was the team's ninth straight over the Wolf Pack regardless of location and its 11th straight at Steve Fisher Court.
- With the win, SDSU is 19-1 in its last 20 Mountain West home games since January 1, 2021. •
- SDSU is 50-1 in its last 51 games, and has won 38 straight games, in which it has shot at least 50.0 percent from the field which it did against Nevada on Tuesday.
- San Diego State and New Mexico will meet for the 92nd time Saturday evening, with the Lobos owning a 48-43 series advantage. The Aztecs have won the last three games played between the teams, regardless of location and are 10-2 in the last 12 encounters in Viejas.
- The Aztecs have won 15 of the 22 games against the Lobos on its home floor since the inception of the Mountain West, which included its 25-point, 72-47 dismantling on January 31, 2022, the last time the programs met.
- San Diego State's calling card is defense, and it is playing it at an elite level, according to Kenpom, which has the Aztecs ranked No. 20 nationally in adjusted defense. In addition, the SDSU offense, which ended the 2021-22 campaign ranked No. 167 in adjusted offense, slots in at No. 43 so far this year and SDSU is No. 21 in adjusted efficiency margin.
- San Diego State, returned to the AP poll this week at No. 23, and has now appeared in the top 25 for 94 weeks since the start of 2010-11 season. SDSU's 94 weeks in the top 25 are the 18th most nationally and are the most for any California school in that time frame (see graphic on page 9).
- SDSU enters tonight's game with a 13-3 record, with its losses coming against then No. 5 Arizona and No. 9 Arkansas at the 2022 Maui Jim Maui Invitational and Saint Mary's at the Jerry Colanaelo Classic. All three are Quad 1 aames played on a neutral court, and all three rank among the top-15 in Kenpom rankings. In addition, the Aztecs victory over Ohio State, No. 18 in Kenpom and receiving votes in the

CAREER BLOCKS

Nathan Mensah, 2021-22 MW Defensive Player of the Year, is one of 10 Aztecs with 100 career blocked shots.

		~ ~	
Rk.	Player, Seasons	GP	Blks.
1.	Skylar Spencer, 13-14-15-16	144	303
2.	Leonard Allen, 82-83-84-85	116	214
3.	Nathan Mensah, 19-20-21-22-23	123	196
4.	Malcolm Thomas, 10-11	71	127
5.	Michael Cage, 81-82-83-84	112	118
6.	Joe McNaull, 91-92-93	86	114
7.	Malik Pope, 15-16-17-18	125	113
8.	Aerick Sanders, 01-02-03-04	109	105
9.	Billy White, 08-09-10-11	134	102
10.	Marcelo Correa, 97-98-99-00-01	112	100

AZTEC METRICS

Below is a look at the Aztecs rankings in major metrics, as of January 12.

Metric	Rank
NET	20
NET SOS	6
KenPom	21
BPI	27
BPI SOR	19
Sagarin	29
KPI	17
T-Rank	10

BEST FB & MBB RECORDS

Below is a look at the best combined football and basketball records in the nation since fall 2009-10. (through the games of January 12)

Rk.	Team	W	L	Pct.
1.	Ohio State	444	154	.742
2.	San Diego State	433	157	.734
3.	Oregon	434	174	.714
4.	Wisconsin	424	177	.705
5.	Michigan State	422	178	.703
6.	Duke	424	179	.703
7.	Cincinnati	407	176	.698
8.	Kentucky	419	187	.691
9.	Michigan	413	186	.689
10.	Alabama	412	189	.686



NEW MEXICO

Head Coach: Richard Pitino

Career Record: 187-158 (11th season)

Record at NM: 28-21 (2nd season)

0	Keshad Johnson Forward, 6-7, 225, Sr3L Oakland, Calif. (San Leandro HS)	SDSU is 7th nationally in winning percentage PPG RPG APG FG 3FG FT 2022-23 7.1 3.8 0.8 .518 5/22 .639 MW 6.8 2.8 0.8 10/24 2/7 5/7 Career Highs: Pis: 15, Wyoming (1-30-21) Rebs: 13, San Jose State (2-8-21) Asts: 4, UC San Diego (12-22-21)	c.755) since the SDSU's 17 MW wins in 2019-20 are the most in MW h Scored in double figures in 13 of his last 38 games (did it 4 times in his first 52) gms: 7.9 ppg, 3.7 rpg, 20-of-41 FGs (48.8 pct) Shot .500+ FG pct. in 49 career g & SDSU is 43-6 in those games SDSU is 15-2 when he scores 10+ Has mad of-35 3FGA to date after opening 2021-22 1-for-20 (.050) Has played in 65 st games (2nd most among active players who started their career at SDSU).
2	Adam Seiko Guard, 6-3, 210 Sr4L Boston, Mass. (Sierra Canyon HS (Calif.))	PPG RPG APG FG 3FG FT 2022-23 6.1 1.8 0.7 .500 .489 13/18 MW 6.0 1.8 1.0 7/13 7/11 3/6 Career Highs: Pis: 20, Occidental (12-2-22) Rebs: 7, at UNLV (1-1-22) <u>Asts:</u> 5, 2x, last: San Jose State (2-8-21)	Last 8 gms.: 6.6 ppg, 17-38 3F6s (44.7 pct.), 16-of-32 FG (50.0 pct.) 31 career w/multiple treys (27-4) CH 6 3s vs. Occidental (12/2) <u>Made 10 straight 3s</u> <u>CSF (12-8-21) to UCSD (12-22-21)</u> 83 TOs in 2,255 career mins. (1 TO every mins.) 77.1 pct. of career FGs are threes (121-of-157) Career 1.33:1 A/TO r Competed for the Ugandan NT in AfroBasket 2021 Know for "3 & D" 6th yr.
3	Micah Parrish Forward, 6-6, 200, JrTR Detroit, Mich. (River Rouge HS/Oakland Univ.)	PPG RPG APG FG 3FG FT 2022-23 7.3 2.9 0.6 .411 .362 .720 MW 4.5 3.5 0.8 6/18 2/10 .4/5 Career Highs: Pis 20, 3x, last at Wright St. (3-3-22) Rebs: 12, 3x, last at Wright St. (3-3-22) R	2021-22 Horizon League All-Def. Team Hit game-winning 3 w/ 2.4 secs. to pl UC Irivne Last 6 gms.: 7.0 ppg (43.2 FG%), 3.7 rpg, 1.0 spg Has multiple ste 35 games (92 total - 2.6/g) Has grabbed 5+ rebounds 42 times, incl. 5 gam double digit boards One t/o or less in 40-of-75 career games Shot .400+ from in 46 games, a cumulative 57.8 FG% in those games.
5	Lamont Butler Guard, 6-2, 195, Jr2L Moreno Valley, Calif. (Riverside Poly HS)	PPG RPG APG FG 3FG FT 2022-23 9.6 2.0 2.9 .472 .360 .655 MW 13.3 1.5 2.0 .571 8/19 5/6 Career Highs: Pts: 23, at Wyoming (1-7-23) <u>Rebs:</u> 6, 3x, last: vs. Creighton (3-17-22) <u>Asts:</u> 6, 3x, last: at Stanford (11-15-22) Asts: 6, 3x, last: at Stanford (11-15-22) Asts:	2021-22 MW All-Def. Team23 pts (CH), 8-15 FG, 5-11 3FG at Wyoming (1-7- Last 4 gms.: 13.3 ppg, 20-35 FG (57.1%), 8-19 3PFG (42.2%) 26 assists in h 10 games & 49 in his last 19 games 1st Aztec in last 26 yrs w/ a perfect sha night (6-of-6 FG & 3-of-3 3FG vs. Georgetown, 11-25-21) w/ those minimums. Aztec w/ 6:1 a-to-t/o ratio & 4 stls in a game vs. CS Fullerton (11-7-22) since 199
11	Demarshay Johnson Jr. Forward, 6-9, 225, R-FrHS Richmond, Calif. (Salesian College Prep)	PPG RPG APG FG 3FG FT 2022-23 2.7 1.3 0.3 3/5 - 2/2 MW -	Set CHs in points (8), rebounds (3) assists & blocks (1) vs Occidental 3-star r out of HS & ranked the No. 27 center in the nation by 247Sports.com Was 1(in his HS career, including a 37-0 record in Tri-County Athletic League contests back-to-back (Fr. & So. yr) CIF North Coast Section Division III champion In first HS yrs, Salesian HS finished ranked No. 16, No. 14 & No. 31 nationally, respecti
12	Darrion Trammell Guard, 5-10, 175, SrTR (DAIRY-on TRAH-mel) Marin City, Calif. (Saint Ignatius HS/CCSF/Seattle U)	PPG RPG APG FG 3FG FT 2022-23 12.1 2.5 3.8 .380 .388 .814 MW 9.3 1.8 4.3 9/24 &/15 11/15 Career Highs: Pis: 39, Abilene Christian (3-11-22) <u>Rebs:</u> 8, Utah Valley (1-12-22) <u>Asts:</u> 13, Portland (12-30-20)	2022-23 MW Preseason Newcomer of the Year MW Player of the Week (11/ 2021-22 1st team NABC District 6, 1st team All-WAC, WAC All-Def. Team R 5th most productive pick & roll scorer in the nation (6.9 ppg) according to Sy Sports in 20221-22 Last 6 gms.: 11.6 ppg, 2.7 rpg, 4.2 apg, 1.5 spg In 68 of games: 10+ point gms: 57; 20+ point gms: 25 3+ assists in 58 of 69 college g
13	Jaedon LeDee Forward, 6-9, 240, SrTR (JAY-din) Houston, Texas (The Kinkaid School/Ohio State/TCU)	PPG RPG APG FG 3FG FT 2022-23 7.4 5.3 1.1 .464 0/5 .788 MW 5.8 6.3 0.3 8/13 0/1 7/8 Career Highs: Pis: 23, vs. BYU (11-11-21) Rebs: 12, vs. UC San Diego (12-20-22) Asts: 3, 3x, last: UC San Diego (12-20-22)	Four 10+pts games at SDSU (16 total gms)/8 in 79 games at OSU & TCU Hit . FG in 40 career games 23 pts (career high), 8-16 FG, 7-11 FT, 6 rebs vs (11/11) One turnover or less in 80 of 99 career games In his first stort Aztec, vs. UC San Diego, grabbed a career-high 12 rebounds <u>Career per 40</u> played avg. 14.2 pts, 10.6 rebs, 1.1 assists, 1.2 steals, 0.8 blocks, 48.5 FG%.
20	Matt Bradley Guard, 6-4, 220, Sr11. San Bernardino, Calif. (Wasatch Academy/Cal)	PPG RPG APG FG 3FG FT 2022-23 13.5 4.4 1.9 .423 .375 .804 MW 21.3 4.8 1.8 .509 .556 16/23 Career Highs: Pis: 30, at Wyoming (2-28-22) <u>Rebs:</u> 10, 5x, last: Nevada (1-10-23) <u>Asts:</u> 8, Occidental (12-2-22)	Preseason All-MW Jerry West Award Watch List in 21 MW gms.: 20.0 ppg, 5. 2.6 apg, 140-of-293 FG (47.8 pct.), 57-of-114 3FG (50.0 pct.) Has a trey in 30 38 gms (76 total) Multiple treys in 16 of last 33 gms (54 total) 118 rebs. in la gms. (4.9 rpg) Multiple assists in 74 career gms (231 total) <u>133 career gms</u> points: 106 times; 20+ points: 38 times <u>1-of-10 active players w/2,000-career</u>
21	Miles Byrd Guard, 6-7, 175, FrHS Stockton, Calif. (Lincoln HS)	PPG RPG APG FG 3FG FT 2022-23 4.3 0.5 1.5 7/13 2/7 1/2 MW - <t< td=""><td>Set CHs in pts (8) & assts (6) vs Occidental 6 assts equals 2nd most for Frr the Dutcher/Fisher era (Chase Tapley 9 on 12/31/09) 53.8 F6% this year prospect rated No. 89 nationally, No. 20 shooting guard & No. 10 overall in Calif yr. avg 17.2 pts, 5.2 rebs, 3.3 assists, 2.8 steals and 1.2 blocks 1st tm All-Na first-team all-state CalHiSports, SacHiSports PoY & Tri-City AL MVP & PoY.</td></t<>	Set CHs in pts (8) & assts (6) vs Occidental 6 assts equals 2nd most for Frr the Dutcher/Fisher era (Chase Tapley 9 on 12/31/09) 53.8 F6% this year prospect rated No. 89 nationally, No. 20 shooting guard & No. 10 overall in Calif yr. avg 17.2 pts, 5.2 rebs, 3.3 assists, 2.8 steals and 1.2 blocks 1st tm All-Na first-team all-state CalHiSports, SacHiSports PoY & Tri-City AL MVP & PoY.
25	Elijah Saunders Forward, 6-8, 240, FrHS (ee-LIE-zha SAWN-ders) Phoenix, Ariz. (Sunnyslope HS)	PPG RPG APG FG 3FG FT 2022-23 1.5 1.6 0.9 4/15 2/9 2/5 MW 0.0 0.5 0.0 - - - Career Highs: Pis: 6, Kennesaw St. (12-12-22) Rebs: 8, Occidental (12-2-22) Asts: 3, 2x, last: Kennesaw St. (12-12-22) -	Set career highs in rebs (8) assts (3) vs Occidental & pts (6) vs. Kennesaw St, prospect, 1,000-pt scorer & McDonald's All-American nominee As a Jr. & Sr., e back-to-back Conference 6A Player of the Year, 6A Southwest Section Player of Year, and Arizona Republic All-Arizona Team honors In his final 2 seasons, was and 14-0 in Conference 6A play & won a state championship.
31	Nathan Mensah Forward, 6-10, 230, Sr4L Labadi, Accra, Ghana (Findlay Prep (Nev.))	PPG RPG APG FG 3FG FT 2022-23 6.5 6.1 0.6 .526 1/1 .719 MW 5.0 6.5 1.3 7/19 - 6/7 Career Highs: Pis: 19, UC San Diego (12-22-21) Rebs: 15, at Arizona State (12-10-20) Asts: 4, San Jose State (3-12-19)	2021-22 MW Def. PoY/2nd team All-MW No. 3 on SDSU career blocks list (1 Had a 4-block, 5-steal gm. vs. UNM (1-31-22), the 1st Aztec to do that in the Dut <u>Fisher era</u> Shot 50.0 percent or better from the field in 20 of his last 31 g (81-153 FG, 52.9 pct.) When he shoots at least 50.0 pct., SDSU is 60-16 <u>A</u> in 51 of last 57 games & multiple blocks in 30 (84 total - 2.8/g) of those 51 gam
33	Aguek Arop Forward, 6-7, 225, Sr4L (ah-GWUK ah-ROPE) Omaha, Neb. (Omaha South HS)	PPG RPG APG FG 3FG FT 2022-23 4.3 2.3 0.9 .738 0/3 3/8 MW 3.5 1.8 0.5 7/9 0/1 - Career Highs: Pis: 14, at Air Force (11-22-21) Rebs: 8, 3x, last: at Colorado Si. (2-4-22) Asts: 4, vs. Saint Mary's (12-10-22)	Avg. 11.8 pts. and 6.2 rebs. per 40 minutes played this year 6-of-7 FGs at & season-best 12 pts 112-of-212 rebs since 2019-20 are on off. glass M offensive rebounds in 19 of the last 51 games he has played Avg. 4.2 off. reb per 40 mins. last season When he grabs at least 2 off. boards, SDSU is 30-9 7-foot wingspan Good mid-range game.

vs. New Mexico

Date	EDULE/RESULTS Opponent (Television/Stre	am)	Note
N.1	SAN DIEGO CHRISTIAN (exhibition)	W, 102-52	» The Aztecs are 10-0 vs. San Diego Christian; SDSU has outscored SDCC 864-to-500 in the series, an average of 86.4-to-50.0 points per game.
N.7	CAL STATE FULLERTON (YurView)	W, 80-57	» San Diego State is 23-10 all-time against the Titans including wins in each of the last four; On its home floor SDSU is 14-4 against the Titans.
N.11	BRIGHAM YOUNG (YurView)	W, 82-75	» The Aztecs improve to 8-9 against the Cougars in Viejas Arena & have wins in five of the last seven games against Brigham Young.
N.15	at Stanford (Pac-12 Network)	W, 74-62	» In its first game agaisnt Stanford since the 1997-98 season, SDSU (1-4) wins its first game in the series.
N.21	^vs. Ohio State (ESPN2)	W, 88-77	» San Diego State is 3-1 vs. the Buckeyes, including back-to-back wins in the quarterfinal round of the Maui Jim Maui Invitational.
N.22	^vs. Arizona (ESPN)	L, 70-87	» Arizona has won 25-of-32 all-time, including the last two matchups, both in the Maui Invitational.
N.23	^vs. Arkansas (ESPN)	ot-L, 74-78	» The Aztecs are 0-3 vs. Arkansas and the last matchup prior to this year's Maui Invitational coming on 12/3/85.
N.29	UC IRVINE (YurView)	W, 72-69	» SDSU has won 12 of the 19 games in the series, including the last four straight, the longest win streak in the series.
D.2	OCCIDENTAL (YurView)	W, 95-57	» Overall SDSU is 26-8 in a series which began in 1927, incl. wins in the last 11 straight.
D.5	TROY (YurView)	W, 60-55	» SDSU ties series w/ victory (1-1); 6 FGs allowed in the 2nd half are the 3rd fewest in a half since the start of 1999-00 (5 FG - 11 times, 3 FG - 2 times)
D.10	#vs. Saint Mary's (ESPN+)	L, 61-68	» The Aztecs & Gaels are 7-7 all-time & SDSU is 2-3 on a neutral court
<u>D.12</u>	KENNESAW STATE (YurView)	W, 88-54	» SDSU is 1-0 in the all-times series and its 34-point margin of victory is the worst the Owls have suffered since a 35-point loss to No. 9 Creighton (12/4/20)
D.20	UC SAN DIEGO (FS1)	W, 62-46	» Aztecs are 13-0 vs. UC San Diego. SDSU has handed the Tritons to its two lowest scoring games (40 & 46 pts) since 11/21/04.
D.28	*AIR FORCE (FS1)	W, 71-55	» SDSU is 35-6 vs. Air Force in games played in San Diego; Aztecs are 16-0 in Viejas against the Falcons since the 2005 season.
<u>D.31</u>	*at UNLV (CBS)	W, 76-67	» Aztecs 20-2 in last 22 vs. UNLV (any location); SDSU 13-1 in its last 14 games vs. UNLV at Thomas & Mack Center.
<u>J.7</u>	*at Wyoming (CBS)	W, 80-75	» SDSU is 11-1 in last 12 games vs. Cowboys regardless of location; The Aztecs were the only visitor to win in the Arena-Auditorium last year.
<u>J.10</u>	*NEVADA (CBSSN)	W, 75-64	» SDSU is 11-0 vs. Nevada at home in the MW era and is 13-1 all-time at home vs. the Wolf Pack.
<u>J.14</u>	*NEW MEXICO ((BSSN)	6 p.m. PT	» The Aztecs 25.4 average margin of victory since 2019-20 is largest by any opponent in at least 24 years; 7-1 in last eight vs. UNM at home.
<u>J.18</u>	*at Colorado State (FSI)	8:30 p.m. PT	» SDSU is 11-5 in its last 16 at CSU. Two of the last three times CSU lost by double digits in Moby Arena, it has been at the hands of the Aztecs.
<u>J.21</u>	*at Air Force (CBSSN)	8 p.m. MT	» The Aztecs are 23-17 all-time in games played at USAFA; Aztecs are 6-2 in last eight visits to the Academy, including wins in its last three in a row.
<u>J.25</u>	*UTAH STATE (CBSSN)	8 p.m. PT	» SDSU is 8-0 vs. Utah State at home since Aggies joined the league in '13-14 & seven of those eight wins are by double digits.
<u>J.28</u>	*SAN JOSE STATE (FS1)	6 p.m. PT	» The Aztecs are 31-8 all-time vs. SJSU at home and 13-1 in their last 14, including 10 in a row.
<u>J.31</u>	*at Nevada (cbssn)	8 p.m. PT	» SDSU snapped Nevada's 20-game home MW winning streak on 2/29/20, its last game in Reno before a 79-78 win to cap last year's regular season.
F.3	*BOISE STATE (FS1)	6 p.m. PT	» San Diego State is 7-3 all-time at home against the Broncos & had a five-game win streak snapped last year in a 37-42 loss.
F.8	*at Utah State (CBSSN)	8 p.m. MT	» SDSU is 4-4 at USU in the MW era & has dropped the last three in Logan, equaling its longest losing streak on the Aggies home floor.
<u>F.11</u>	*UNLV (FOX)	1 p.m. PT	» SDSU had gone 342 days without a loss & had a 26-game win streak snapped the last time UNLV was in Viejas (2-22-20). SDSU is 7-1 in the last 8 in VA.
<u>F.15</u>	*at Fresno State (CBSSN)	8 p.m. PT	» Dating back to 1941, SDSU is 25-33 in Fresno, but in the 13 games since the Save Mart Center opened the Aztecs are 9-4.
F.21	*COLORADO STATE (CBSSN)	8 p.m. PT	» SDSU has won eight of the last 10 meetings regardless of location; 19-4 vs. Colorado State all-time in Viejas Arena.
F.25	*at New Mexico (CBSSN)	8 p.m. MT	» The 28-point win (85-57 on 1-29-20) in its last game at New Mexico is SDSU's largest in The Pit in 42 all-time games.
<u>F.28</u>	*at Boise State (CBSSN)	7 p.m. MT	» SDSU is 4-6 all-time in Boise; the Aztecs were swept in the season series last year for just the second time since the series started in 1976-77.
<u>M.4</u>	*WYOMING (CBSSN)	7 p.m. PT	» San Diego State closes the regular season against Wyoming for the first time in the MW era & is 30-11 vs. the Cowboys in SD.
Mounto	ain West Championship (Thom	as & Mack Cente	r; Las Vegas, Nev.)
<u>M.8</u>	First Round (MWN)	TBA	» The Aztecs will be in search of their seventh Mountain West tournament championship.
<u>M.9</u>	Quarterfinal (CBSSN)	TBA	» San Diego State has won tourney titles in 2002, 2006, 2010, 2011, 2018, and 2021.
<u>M.10</u>	Semifinal (CBSSN)	TBA	» SDSU is 37-16 all-time at the MW Championship, representing the best overall record in the event in league history.

M.11 Championship (CBS) TBA » San Diego State has won a Mountain West-high 14 conference crowns (regular season, tournament).

^ - Maui Jim Maui Invitational, Lahaina Givic Center, Lahaina, Maui; # - Jerry Colangelo Classic, Footprint Center, Phoenix, Ariz.; * - Mountain West game. All times local to the site. Games and times are subject to change.

AP Poll, is also a Quad 1 game. Those four games and the team's win at UNLV are Quad 1 games.

 San Diego State, which in 2021-22 reached the Mountain West championship game for the fifth time in head coach Brian Dutcher's five seasons, looks for its unprecedented 15th Mountain West men's basketball title. Entering the 2022-23 season, San Diego State, the most successful program in conference history, has won eight regular season and six Mountain West tournament titles.

 San Diego State owns an 89-19 record (82.4 percent) since the start of the 2019-20 campaign. That's the fifth best record in the nation, trailing only Gonzaga (105-10), Houston (100-19), Kansas (98-19), and Baylor (92-18).

 Senior Matt Bradley led the Aztecs attack against Nevada with a game-high 17 points and with his 10 rebounds recorded his first double double of the season and second as an Aztec. Since the start of the conference play, he is averaging 21.3 points, 4.8 rebounds, and 1.8 assists while shooting 50.9 percent from the field (27-of-53) and 55.6 percent from the bonus distance (15-of-26).

Junior Lamont Butler totaled 15 points against Nevada, going 5-of-9 from the field (55.6 percent). He knocked down a pair of threes and
was 3-of-4 from the line. In the last two games Butler is scoring at 19.0 point per game clip, is 7-of-16 from beyond the arc (43.8 percent)
and is dishing out 3.0 assists and grabbing 2.0 rebounds.

• Keshad Johnson, a senior, shot 50.0 percent against Nevada (4-of-8) and totaled 11 points and equaled his career-high with three steals. His lob dunk just 25 second into the game, gave SDSU a lead it would not relinquish the rest of the game.

Senior Jaedon LeDee was uber efficient versus Nevada, finishing 4-of-5 from the field and 1-of-1 from the line with six rebounds. In the
last two games is averaging 8.5 points on 6-of-7 shooting (6-of-7) from the field, is 5-of-5 from the line and is pulling down 7.5 rebounds.

Brian Dutcher is now in his sixth season as San Diego State's head coach and his 24th season on the Aztec sidelines. In his five-plus seasons
as head coach, he has led the Aztecs to four conference titles, five Mountain West championship game appearances, a 132-43 overall record,
and has been named the national coach of the year and twice the Mountain West Conference Coach of the Year.

MEDIA RELATIONS

MEDIA RELATIONS OFFICE

Fowler Athletics Center 5302 55th Street, Suite 3014 San Diego, CA 92182 Office: 619.594.5547 Fax: 619.582.6541

RICHARD STERN

Assistant Athletic Director - Media Relations Coaching Staff & Student-Athlete Interviews E-Mail: rstern@sdsu.edu Office: 619.594.5548 Cell: 408.318.8111

MICHAEL ABBOTT

Assistant Media Relations Director E-Mail: mjabbott@sdsu.edu Office: 619.594.5242 Cell: 949.241.9243

SERIES VS. NEW MEXICO

Neutr	al (Thomas &	Mack Center)		
SDSU a	s Top 25 Te	am	6-4 (H: 3-1	, A: 3-1, N: 0-2)
vs. Top	25 UNM Te	amS	5-7 (H: 4-1)	, A: 0-4, N: 1-2)
Date Date		Location	<u>J-7 (II. J-0</u>	Score
J.2.76		San Diego (SA)	W	78-58
D.20.76		Albuquerque	L	104-107
J.25.79		*San Diego (SA)	W	78-72
F.24.79		*Albuquerque	L	78-84
J.19.80 F.14.80		*Albuquerque *San Diego (SA)	L	72-73 76-74
J.30.81		*Albuquerque	Ľ	98-100
M.7.81		*San Diego (SA)	W	92-84
J.14.82		*San Diego (SA)	W	78-62
F.20.82		*Albuquerque	W	86-79
F.3.83		*Albuquerque *San Diego (SA) (d)	W	61-37 77-73
<u>M.5.83</u> J.14.84		*Albuquerque	W	74-68
F.11.84		*San Diego (SA) (d)	Ŵ	61-60
J.18.85		*Albuquerque	L	85-94
F.16.85		*San Diego (SA)	W	99-80
<u>M.8.85</u>		^N-El Paso, Texas (SF		98-84
J.16.86		*San Diego (SA)	W	71-68
<u>M.1.86</u> J.3.87		*Albuquerque *San Diego (SA)	ot-LL	<u>92-95</u> 84-88
F.14.87		*Albuquerque	Ĺ	66-76
J.14.88	18	*San Diego (SA)	W	64-59
F.12.88		*Albuquerque	L	85-93
J.21.89		*San Diego (SA) (d)	L	76-83
<u>M.2.89</u>		*Albuquerque	L	72-102
J.18.90 F.24.90		*San Diego (SA) *Albuquerque	W	78-62 69-91
J.17.91		*San Diego (SA)	W	52-51
J.24.91		*Albuquerque	Ľ	68-79
J.16.92		*Albuquerque	L	68-90
J.25.92		*San Diego (SA) (d)	L	61-71
J.17.93		*San Diego (PG) (d)	L	52-77
<u>F.20.93</u> J.13.94		*Albuquerque *Albuquerque	L	<u>55-71</u> 59-72
E17.94		*San Diego (PG)	Ĺ	61-65
M.10.94		<u>^N-Salt Lake City (QI</u>		46-61
J.9.95		*San Diego (PG)	ot-W	72-69
F.25.95		*Albuquerque	L	42-67
J.8.96	25	*Albuquerque	L	74-77
F.22.96 M.7.96		*San Diego (SA) ^Albuquerque (QF)	L	78-83 75-94
J.7.99	15	*Albuquerque	L	60-90
F.8.99	17	*San Diego (CA)	Ĺ	60-85
F.5.00		*San Diego (CA) (d)	L	57-78
F.26.00		*Albuquerque	L	49-78
J.8.01		*San Diego (CA)	L	67-75
<u>F.17.01</u> F.2.02		*Albuquerque (d) *Albuquerque	LW	<u> </u>
F.2.02 F.28.02		*San Diego (CA)	W	84-71
J.25.03		*Albuquerque	Ľ	62-66
F.24.03		*San Diego (CA)	W	89-73
F.2.04		*San Diego (CA)	W	72-68
F.28.04		*Albuquerque	L	60-72
J.31.05		*Albuquerque *San Diago (CA)	L	71-88
F.26.05 M.11.05		*San Diego (CA) ^N-Denver (PC) (SF)	L	61-78 67-77
<u></u>		*San Diego (CA)	W	75-69
F.25.06		*Albuquerque (d)	Ŵ	73-66
J.17.07		*San Diego (CA)	W	73-68
F.20.07		*Albuquerque	ot-W	81-74
J.12.08		*Albuquerque	W	72-67
<u>F.13.08</u> J.21.09		*San Diego (CA) *San Diego (CA)	W	<u> </u>
F.21.09		*Albuquerque (d)	L	49-75
		, 1004001400 (u)	L.	1/1,

BRADLEY OFFICIALLY ON FIRE

Senior Matt Bradley is one of the nation's elite scoring guards. In 2021-22 he was one of six players in the nation to average 16.9 points and 5.4 rebounds, while shooting 43.8 percent from the floor, 40.1 percent from the bonus distance, 77.9 percent from the line. In addition, he was one of two players, who in a minimum of 15 home games, averaged 18.2 points while shooting at least 48.2 percent from the floor (with a minimum of 195 shot attempts) and 46.4 percent (on a minimum of 69 3-point attempts)...and is the only Division I player who has returned in 2022-23 with those stats.

- In the team's first eight games he averaged 8.8 points on 15-of-52 FG (28.8 percent), with 3.4 rebounds and 1.0 assist.
- Since then, in the last eight games, he is averaging 15.8 points on 42-of-87 FG (48.3 percent), with 4.5 rebounds and 1.8 assists and tallied his first double double of the season (17 points and 10 rebounds vs. Nevada - 1/10/23) and second as an Aztec.
- For his career, Bradley is a 15.4 points per game scorer on 43.4 percent shooting with 4.6 rebounds and 2.0 assists per game.

MORE ON BRADLEY

Senior Matt Bradley finished the team's game against Air Force with a season-high 27 points on 9-of-12 shooting, including 6-of-7 from beyond the arc, 3-of-5 from the charity stripe and added three rebounds, an assist, a steal and did not turn the ball over in 31 minutes of action. He is the eighth Aztec, since at least the start of the 1996-97 season, to enjoy a game of at least 25 points without a turnover and is the first to do is since Jeremey Hemsley (2016-19) scored 30 points in 33 minutes at Nevada without a turnover on January 4, 2017. The other Aztecs to accomplish those minimums are:

- Xavier Thames (January 25, 2014 at Utah State) 31 points, zero turnovers in 39 minutes.
- Xavier Thames (January 15, 2014 vs. Fresno State) 28 points, zero turnovers in 34 minutes.
- Chase Tapley (December 22, 2012 vs. San Francisco) 33 points, zero turnovers in 35 minutes.
- Brandon Heath (January 24, 2004 vs. Colorado State) 26 points, zero turnovers in 43 minutes.
- Aerick Sanders (December 31, 2003 vs. Portland) 34 points, zero turnovers in 40 minutes.
- Evan Burns (February 24, 2003 vs. New Mexico) 31 points, zero turnovers in 34 minutes.
- Jason Richey (December 2, 1997 vs. Oregon) 25 points, zero turnovers in 38 minutes.

2,000 POINTS AND COUNTING

Matt Bradley emerged from the UNLV game (12/31) the eighth active player in Division I to score 2,000 career points. He has since been joined by two more players. Below are the active player who have totaled 2,000 career points (through January 10):

- Anotine Davis (Detroit) 3,159 points
- Taevion Kinsey (Marshall) 2,291 points
- Darius McGhee (Liberty) 2,223 points
- Jayden Gardner (Virginia) 2,160 points
- Max Abmas (Oral Roberts) 2,157 points
- Sam Sessoms (Coppin State) 2,132 points
- Souley Boum (Xavier) 2,127 points
- Matt Bradley (San Diego State) 2047 points
- Marcus Carr (Texas) 2,013 points
- Desmond Cambridge Jr. (Arizona State) 2001 points

KEYS TO VICTORY

- San Diego State is 11-1 this season when leading at the half. (SDSU is 143-9 (.941) in the last 152 at Viejas Arena)
- San Diego State is 10-1 this season when leading with five minutes to play. (SDSU is 373-14 (.964) in the last 387)
- San Diego State 9-1 this season when scoring first. (SDSU is 209-55 (.792) in the last 264)
- San Diego State is 11-1 this season when it outrebounds its opponent. (SDSU is 237-37 (.865) in the last 274)
- San Diego State is 11-1 this season when it shoots a higher field goal percentage. (SDSU is 274-18 (.938) in the last 292)
- San Diego State is 6-1 this season when its opponent shoots 40% or lower. (SDSU is 295-39 (.883) in the last 334)
- San Diego State is 6-0 this season when it holds its opponent to under 60 points. (SDSU is 136-4 (.971) in the last 140 at home)
- San Diego State is 10-2 this season when it commits fewer turnovers than its opponent. (SDSU is 137-25 (.845) in the last 162)

AZTECS PASS HEAT CHECK FROM THE BONUS DISTANCE

San Diego State has hit 10 or more 3-pointers in six contests this season, including the last four of the team's last five games, and has won each of those six contests. How effective has the 3-point shooting been in the last four games?

- In the last five contests, the Aztecs have totaled 52 treys and have shot 45.2 percent from the bonus distance (52-of-115).
- In its four previous games against Division I opponents, SDSU made 13 threes and shot 25.6 percent (21-of-82).

SWEET HOME CALIFORNIA

In the first 16 games of the campaign, from Cal State Fullerton (11/7) to vs. Nevada (1/10), the Aztecs have played and won each of its 10 contests in the state of California. Here is how important that is:

- Since the start of the 2010-11 season, San Diego State is 210-35 (.857) in games played in the state of California.
- Since the start of the 2010-11 season, San Diego State is 179-23 (.886) in games played in Viejas Arena.

HOME COURT ADVANTAGE

San Diego State has advanced to the NCAA tournament 10 of the last 12 seasons in which a national championship has been crowned, and has an NIT national semifinalist appearance during that span as well. One reason for the success is that Viejas Arena is a very tough place for opponents. Since the start of the 2009-10 campaign, and after nine home games this season, San Diego State has the seventh-highest winning percentage in the country, amassing a 193-24 home record, winning 88.9 percent of its home games during that span. In the midst of the 2022-23 season, here are a few of the categories to keep an eye on.

- In its last 227 home games, San Diego State has compiled a 202-25 mark, including a 108-12 record against non-conference competition at Viejas Arena.
- Since the start of the 2002-03 season, San Diego State has a 139-29 (82.7 percent) home record against conference opponents.
- Since the start of the 2012-13 campaign, the Aztecs are 148-20 at home, including a 67-9 record in non-conference home contests during that stretch (64-7 against non-top 25 non-conference foes).

• The Aztecs are 72-10 in their last 82 conference home games and 71-9 in their last 80 non-conference home games.

MORE HOME COOKING

- In the last 52 home games, San Diego State is 48-4, with an average scoring margin of +14.7 points in those victories. Thirty five of those 48 home wins were decided in the Aztecs' favor by at least nine points.
- The Aztecs current 13-aame non-conference home court win streak, started on November 11, 2021, against UC Riverside, eauals the sixth-longest in school history; a win streak that began on December 16, 2000 and ran to November 23, 2002.
- San Diego State is 59-5 in its last 64 home games dating back to January 1, 2019.
- The Aztecs are 41-4 in their 45 Mountain West Conference home games since Jan. 24, 2018.
- San Diego State has never had an undefeated home season as a Division I program. The last time the Aztecs made it through the home portion of the schedule unscathed was 1966-67. That season, San Diego State went 16-0 at home en route to a 24-5 record. In the Division I era, SDSU has ended the home portion of its schedule with a single loss on seven occasions (1977-78, 2009-10, 2010-11, 2012-13, 2013-14, 2014-15 and 2019-20).

OFF THE BENCH

San Diego State's bench scored 53 of the team's 95 points (55.8 percent) vs. Occidental (12/2), and this group of reserves may be the program's best since the start of the Dutcher/Fisher era (1999-00 season).

- The Aztecs bench is averaging 26.8 points per game, 3.9 more than the 22.9 of the 2020-21 team's bench, the highest since the start of the 1999-00 season.
- SDSU's 12.9 rebounds from the bench are 1.3 more than the average of the 2015-16 reserves, the best in the Dutcher/Fisher era.
- In addition, the 2022-23 bench's, 9.1 defensive rebounds, 9.4 field goals, 19.3 field goal attempts, 5.1 free throws are all single-season hests.
- The 2.9 three-pointers, 2.9 steals, 71.7 free throw percentage, and 7.1 free throw attempts rank second for the bench since the start of the Dutcher/Fisher era.
- The Aztec bench has outscored its opponents bench 428-to-317 (26.8-to-19.8 points per game).
- Since Brian Dutcher assumed control of the program, the 2022-23 bench is trending as the most productive bench in his now sixth season as head coach.

STREAKS ON THE LINE FOR THE AZTECS ON SATURDAY

- When the Aztecs play New Mexico on Saturday here are some of the streaks that are on the line for SDSU:
- 38-game win streak when shooting 50 percent or better. •
- 24-game win streak in games in which it scores between 80-89 points.
- 16-aame win streak at Vieias Arena.
- 8-game win streak when leading at the half.
- 6-game win streak against New Mexico when shooting 45.0 percent or better.
- 6-game win streak in white uniforms.
- 4-game win streak when the bench outscores the opponent.
- 3-game win streak against New Mexico at Viejas Arena.

AZTECS BACK IN THE TOP 25 IN BOTH POLLS

Winners of five straight, including a 3-0 start to Mountain West play, the San Diego State men's basketball team jumped back into both the Associated Press Top 25 and USA Today Coaches polls, slotting in at No. 23 and No. 25, respectively. The Aztecs totaled 222 points in the AP poll and 72 in the Coaches poll and is the only Mountain West program to be ranked in either.

With its appearance in this week's AP poll, San Diego State is ranked for the 94th week since the start of the 2010-11 season, more than any other program in the state of California in that time frame.

San Diego State is ranked No. 23 for the second time in school history. SDSU has appeared in every position in the AP poll between No. 4 and No. 25, except for No. 12.

Today's ranking, released on January 9, marks the sixth time SDSU has appeared in the AP Top 25 on this date.

Jan. 9, 2011	No. 6
Jan. 9, 2012	No. 22
Jan. 9, 2013	No. 16
Jan. 9, 2014	No. 13
Jan. 9, 2020	No. 7

SERIES HISTORY VS. NEW MEXICO

- This is the 92nd meeting between New Mexico and San Diego State with the Lobos owning a 48-43 advantage in the series.
- Since 2010, San Diego State has won 16 of the 27 meetings (16-11) with New Mexico.
- Since the 2005-06 campaian. San Diego State has won 22 of the last 34 meetings (22-13).
- Brian Dutcher has been on the Aztec sideline for 26 of SDSU's 43 all-time wins vs. New Mexico and nine of the school's 12 victories at The Pit
- San Diego State has won nine of the last 11 (9-2) and 11 of the last 14 (11-3) at home vs. New Mexico.
- Eleven of the last 17 meetings between SDSU and UNM at Viejas Arena have been decided by 10 points or less, and 12 of the last 26 have also had a winning margin of 10 or less.
- Since 2006, San Diego State has beaten the Lobos on Bob King Court eight times. Since that MW championship season, the Aztecs are 8-7 at The Pit.
- San Diego State has handed New Mexico eight of its last 54 losses at The Pit (since Feb. 25, 2006). SDSU is 8-6 (57.1 percent) during that time frame, while the rest of the nation is 46-205 (18.3 percent).
- At neutral sites, New Mexico has won five of the eight all-time meetings (5-3).
- San Diego State has made at least 11 free throws in 10 of the last 11 meetings against the Lobos (160 total; 14.5 FTM/gm).

SEDI	S V	S ME	W MEXICO (continue	.h.	
	_J V				
J.5.10		15	*San Diego (VA)	W	74-64
F.6.10		15	*Albuquerque (d) (:02.7)		86-88
M.12.10		8	^N-Las Vegas (SF)	W	72-69
J.15.11	6		*Albuquerque (d)	W	87-77
<u>F.16.11</u>	6		*San Diego (VA)	W	<u>68-62</u>
J.18.12	16		*Albuquerque	W	75-70
F.15.12	13		*San Diego (VA)	L	67-77
<u>M.10.12</u>	18		^N-Las Vegas (CH) (d)	L	<u>59-68</u>
J.26.13		15	*San Diego (VA) (d)	W	55-34
F.27.13		14	*Albuquerque	L	60-70
<u>M.15.13</u>		15	^N-Las Vegas (SF)	L	50-60
F.22.14	6		*Albuquerque	L	44-58
M.8.14	10	21	*San Diego (VA) %	W	51-48
M.15.14	8	20	^N-Las Vegas (CH) (d)	L	58-64
J.6.15			*San Diego (VA)	W	56-42
F.17.15			*Albuquerque	W	63-46
F.6.16			*San Diego (VA) (d)	ot-W	78-71
M.1.16			*Albuquerque	W	83-56
J.1.17			*San Diego (VA) (d)	L	62-68
M.4.17			*Albuquerque	L	59-64
J.20.18			*Albuquerque	L	75-79
M.10.18			^N-Las Vegas (CH) (d)	W	82-75
J.15.19			*San Diego (VA)	W	97-77
F.5.19			*Albuquerque	L	70-83
J.29.20	4		*Albuquerque	W	85-57
F.11.20	4		*San Diego (VA) %	W	82-59
F.3.21			*N-Lubbock, TexasNM for	efit, no contest	
F.5.21			*N-Lubbock, TexasNM for		
J.31.22			*San Diego (VA)	Ŵ	72-47
% - clinched	outrigh	t regular-se	•		

d - day; so - season opener; N - neutral site; SA - Sports Arena; CA - Cox Arena; VA -Viejas Arena; SF - Semifinal; KI - San Diego Kiwanis Christmas Tournament; UT - Utah Classic; * - conference game; ^ - conference tournament; 0:00 – Time remaining when winning shot was made in the final 10 seconds; The number under the team's initials is its AP ranking at game time.

2022-23 MW STANDINGS (through the games of Jan. 11)

	Cor	fere	nce		Overal	I
	W	L	Pct.	W	L	Pct
San Diego St. (23/25)	4	0	1.000	13	3	.812
Nevada (rv/rv)	4	1	.800	14	4	.778
<u>Utah State</u>	3	1	.750	14	3	.824
Boise State (/rv)	3	1	.750	13	4	.765
San Jose State	3	2	.600	12	6	.667
New Mexico (rv/rv)	2	2	.500	15	2	.882
Fresno State	2	3	.400	6	10	.375
UNLV	1	3	.250	12	4	.750
Air Force	1	3	.250	10	7	.588
Colorado State	1	4	.200	9	9	.500
Wyoming	0	4	.000	5	11	.312

2022-23 MW PREDICTED ORDER OF FINISH

Place	Team	Points (1st place votes)
1.	San Diego State	216 (16)
2.	Wyoming	204 (4)
3.	Boise State	166
4.	Colorado State	156
5.	New Mexico	136
6.	UNLV	110
7.	Fresno State	101
8.	Utah State	96
9.	Nevada	73
10.	San Jose State	35
11.	Air Force	27

2022-23 MW PRESEASON AWARDS

Preseason All-Conference Team

Matt Bradley, Sr., G, San Diego State Isaiah Stevens, Sr., G. Colorado State Jamal Mashburn Jr., Jr., G, New Mexico Graham Ike, Jr., F, Wyoming Hunter Maldonado, Sr., G, Wyoming

Preseason Player of the Year Graham Ike, Jr., F, Wyoming

Preseason Newcomer of the Year Darrion Trammell, Sr., G, San Diego State

Preseason Freshman of the Year Joseph Hunter, G, Fresno State

2022-23 MW PLAYERS OF THE WEEK

Date	Player
Nov. 14	Darrion Trammell, Sr., G, San Diego State
	(Freshman) Darrion Williams, F, Nevada
Nov. 21	Ed Harkless, Sr., G, UNLV
	(Freshman) Darrion Williams, F, Nevada
Nov. 28	Maurice Udeze, Sr., F, New Mexico
	(Freshman) Corbin Green, F, Air Force
Dec. 5	Max Rice, Sr., G, Boise State
	(Freshman) Donavan Dent, G, New Mexico
Dec. 12	Noah Reynolds, So., G, Wyoming
	(Freshman) Rytis Petraitis, F, Air Force
Dec. 19	Isiah Stevens, Sr., G, Colorado State
	(Freshman) Rytis Petraitis, F, Air Force
Dec. 26	Will Baker, Jr., C, Nevada
	(Freshman) Rytis Petraitis, F, Air Force
Jan. 2	Matt Bradley, Sr., G, San Diego State
	(Freshman) Rytis Petraitis, F, Air Force
Jan. 9	Ed Harkless, Sr., G, UNLV
	(Freshman) Nick Davidson, F, Nevada

- The Aztecs have held New Mexico to 42.9 percent shooting or less in 13 of the last 14 meetings between the teams. During that stretch New Mexico is 290-of-771 from the field (37.6 percent).
- Since the start of the 2014-15 campaign, three of New Mexico's seven lowest field goal percentage games have come against San Diego State, including last season's 30.8 percent shooting effort in a 47-72 loss to the Aztecs.
- All-time series meetings against New Mexico can be found in the columns on page four and five.
- Career stats of current San Diego State student-athletes against the Lobos are located below

Player	Record	GP (SS	MinAvg.	FG-A	Pct.	3FG-A	Pct.	FT-A	Pct.	OR	DR	TR	RPG	Ast.	TO	Blk.	Stl.	Pts.	PPG
Matt Bradley	1-0	1	1	26-26.0	6-13	.462	2-4	.400	0-0	.000	0	5	5	5.0	3	3	0	1	14	14.0
Nathan Mensah	2-1	3	3	69-23.0	10-16	.625	0-0	.000	7-8	.875	7	9	16	5.3	1	4	6	5	27	9.0
Lamont Butler	1-0	1	0	27-27.0	4-8	.500	1-2	.500	0-0	.000	1	5	6	6.0	4	1	0	2	9	9.0
Keshad Johnson	ı 3-0	3	1	40-13.3	9-15	.600	0-3	.000	2-5	.400	6	6	12	4.0	2	1	0	3	20	6.7
Aguek Arop	2-1	3	0	29-9.7	6-11	.545	1-2	.500	4-5	.800	5	4	9	3.0	2	2	1	3	17	5.7
Adam Seiko	4-1	5	0	75-15.0	5-15	.333	4-13	.308	1-1	1.000	2	5	7	1.4	7	7	1	1	15	3.0
Jared Barnett	2-0	2	0	5-2.5	1-2	.500	0-0	.000	0-0	.000	0	0	0	0.0	2	0	0	0	2	1.0
Cade Alger	1-0	1	0	3-3.0	0-1	.000	0-0	.000	0-0	.000	0	0	0	0.0	0	0	0	0	0	0.0
Triston Broughte	on 1-0	1	0	1-1.0	0-0	.000	0-0	.000	0-0	.000	0	0	0	0.0	0	0	0	0	0	0.0
Tyler Broughton	ı 1-0	1	0	1-1.0	0-0	.000	0-0	.000	0-0	.000	0	0	0	0.0	0	0	0	0	0	0.0

LAST TIME VS. NEW MEXICO

San Diego State 72, New Mexico 47

January 31, 2022 | Steve Fisher Court at Viejas Arena | San Diego, Calif. | Attn: 10,951

SAN DIEGO - San Diego State received a dominating performance on its return to the friendly environs of Viejas Arena Monday, cruising past New Mexico, 72-47, as the duo of Keshad Johnson and Matt Bradley scored 14 points apiece to help spark the victory.

With the win, the Aztecs (12-5, 4-2 Mountain West) emerged triumphant for the 15th time in the last 19 meetings against the Lobos and became the first team to defeat UNM by 20 or more points in three consecutive meetings. In addition, SDSU improves to 13-1 in its last 14 games immediately following a loss.

Johnson, who set a season-best with his point production on 6-of-10 shooting, also pulled down 10 rebounds for his second career double-double, while Lamont Butler finished with nine points and matched his personal best with six boards while adding four assists.

In addition, the Aztec cause was advanced by Trey Pulliam, who led all players with six assists, while Nathan Mensah came up with a career-best five steals to go with a game-high four blocks.

Collectively, SDSU connected on 26 of 58 of its field-goal attempts (.448) while sinking 11 of 14 free throws (.786). The Aztecs' deft ball movement was on full display, maintaining a robust 19-8 advantage in assists and while outscoring UNM on the fastbreak by a sizeable 25-1 margin.

San Diego State led throughout, but the Lobos (8-14, 1-8 MW) remained within striking distance for much of the first half, narrowing the gap to 25-20 on a three-pointer by Jamal Mashburn, Jr. with just under eight minutes left.

The Aztec defense clamped down for the rest of the period, however, as the visitors misfired on six straight field goals and sank just two foul shots during an 11-2 surge that gave the Scarlet and Black a 36-22 lead by intermission. Bradley keyed the run with seven points, including a triple after a Mensah steal.

SDSU maintained the momentum in the early stages of the second half, employing 13-4 blitz over the first 4:16 to build an insurmountable 49-26 advantage. Butler tallied five of his points during that span, while Johnson added four points and grabbed three rebounds.

The Aztecs enjoyed their biggest lead of the night at 67-39 following a Chad Baker-Mazara dunk with 4:27 remaining.

New Mexico was led by KJ Jenkins' game-high 16 points, while Mashburn, Jr. added 10 points in the defeat.

The Lobos shot just 30.8 percent from the field on 16-of-52 attempts. Consequently, SDSU moved to 12-2 this season when limiting the opposition to under 40 percent shooting.

LAST TIME OUT

San Diego State 74, Nevada 65

January 10, 2023 | Steve Fisher Court at Viejas Arena | San Diego, Calif. | Attn: 12,183

SAN DIEGO — Matt Bradley had 17 points and 10 rebounds and Lamont Butler added 15 points for No. 23 San Diego State, which beat Nevada 74-65 Tuesday night to take sole possession of first place in the Mountain West Conference.

"We've got to hold onto it." Bradley said. "We have a big target on our back now."

The Aztecs (13-3, 4-0 MWC) dominated on both ends of Steve Fisher Court in a showdown between the last two undefeated teams in the MWC to extend their winning streak to six games. Keshad Johnson added 11 points for SDSU, which has beaten Nevada nine straight times.

Nick Davidson had 17, Kenan Blackshear 12 and Jarod Lucas 11 for Nevada (14-4, 4-1), whose six-game winning streak was snapped. SDSU led 65-43 with 9:10 left before Nevada began pressing in the closing minutes, forcing the Aztecs into turnovers and bad shots and allowing them to close to single digits. SDSU didn't make a field goal in the final 5:09.

"That was a great performance," coach Brian Dutcher said. "I thanked them after the game for the last three minutes. I said if they'd have played 40 minutes like they did the whole game, then they wouldn't need any coaching. I thanked them because now I get to coach them a little bit again. We'll work on the press offense.

"We have to become better playmakers when we get the ball with space that we have and know what we're doing, and we will," Dutcher said. "I'm not overly concerned with it. The rest of the game was magnificent. The first half was probably as good as we played all year."

The Aztecs marked their return to The AP Top 25 by dominating from the opening minute. Keshad Johnson had a steal and scored on an alley-oop slam dunk on a pass from Lamont Butler. Johnson and Butler hit consecutive 3-pointers to give the Aztecs a 10-0 lead and force Wolf Pack coach Steve Alford to take a timeout.

Johnson had a steal and slam dunk for a 42-23 lead late in the first half. It was 44-27 at halftime.

SDSU shot 50% while holding Nevada to 39.7%. The Aztecs outrebounded Nevada 33-29 and made 8 of 21 3-pointers.

BIG PICTURE

Nevada: The Wolf Pack committed three early turnovers in falling behind 10-0 and never recovered. They had six turnovers total in the first half and, although they enjoyed a height advantage, were outrebounded 19-13.

San Diego State: The Aztecs improved to 11-0 at home against Nevada in the MWC era and to 13-1 all-time at home against the Wolf Pack.

DUTCHER KEEPS THE BALL ROLLING...AND ROLLING

Brian Dutcher is on The Mesa in now his 24th season, 18 of them as the top man on San Diego State Hall of Fame Head Coach Steve Fisher's bench. In that time, he's experienced 518 victories, 14 Mountain West titles and helped the Aztecs to 15 postseason tournaments, including 10 NCAA appearances and a pair of Sweet 16 berths (2011, 2014).

- Since his ascension to the top job, prior to the 2017-18 season, he has captured four Mountain West crowns and guided his team to the championship game in the league tournament each of his five years.
- In his inaugural campaign, in 2017-18, he was the only first-year Division I head coach to guide his team to the NCAA Tournament.
- He is the only head coach in program history to win at least 21 games in each of his first five seasons.
- His 119 wins in his first five seasons are a program record for victories in a coach's first five campaigns.
- His 132 wins to date are the most of any head coach who started at his current institution at the start of the 2017-18 season.

WHAT HAPPENS IN LAS VEGAS... IS USUALLY GOOD FOR SAN DIEGO STATE

- Overall, San Diego State has a 42-37 lead in the all-time series with UNLV. At one time, the Aztecs trailed 26-6 in the series, but is 36-11 in the last 47 meetings between the teams.
- Since the start of the 2008-09 campaign, San Diego State has 42 victories at Thomas & Mack Center. That is the most victories by any
 school in the nation in any venue in which they have not played a home game during that span. In second place is Villanova in Madison
 Square Garden with 34 victories.
- San Diego State is 13-1 in its last 14 games at UNLV (games played at Thomas & Mack Center).
- San Diego State is 20-2 in the last 22 games played between the Aztecs and Rebels.
- Brian Dutcher has been on the sidelines for 37 of San Diego State's 41 victories in the series. While Dutcher has been on the Aztec sidelines
 for the 36 series wins, the victories have come against nine different UNLV head coaches (Bill Bayno, Max Good, Charlie Spoonhour, Jay
 Spoonhour, Lon Kruger, Dave Rice, Todd Simon, Marvin Menzies, T.J. Otzelberger and Kevin Kruger).

ROAD (AND NEUTRAL) WARRIORS

With San Diego State having played 6-of-14 regular season road/neutral contests, here are some road and neutral site facts about SDSU: • Since the start of the 2009-10 season. San Diego State's 95-57 (.625) record in road games is the eighth best in the nation.

- Since the start of the 2009-10 season, San Diego State's 151-88 (.632) record in road/neutral games is the 10th best in the nation.
- Since the start of the 2009-10 season, among teams that have played at least 80 neutral site games, San Diego State's 56-31 (.645) record is the 12th best in the nation.
- Since the start of the 2009-10 season, San Diego State's 73-43 (.629) record in road games against the Mountain West leads the conference.

PLAYER TIDBITS

Senior Guard Matt Bradley

2022-23: 13.5 points, 4.4 rebounds, 1.9 assists, 42.3 FG%, 37.5 3FG%, 80.4 FT% Career: 15.4 points, 4.6 rebounds, 2.0 assists, 43.4 FG%, 39.9 3FG%, 81.6 FT%

- 2022-23 Preseason All-Mountain West, Mountain West Player of the Week (Jan. 2) 2021-22 - 2nd-team NABC All District 17, MW Newcomer of the Year, 1st-team All-Mountain West
- At UNLY (12/31), became the eighth active player in Division I to surpass 2,000-career points.
- No. 8 active scorer in Division I (2,047 career points)
- Through four games of MW play is averaging a league-best 21.3 points on 50.9 percent shooting (27-of-53), including 55.6 percent from
 distance (15-of-27), and has made 16-of-23 free throws.
- Is one of two active players with 2,000 career points, 600 rebounds and 250 assists (also: Taevion Kinsey of Marshall).
- Is utilizing the extra year of eligibility offered by the NCAA due to the COVID-19 pandemic.
- The only active player in Division 1, whose first collegiate season was in 2018-19, who has at least 2,000 points, 600 rebounds and has shot at least .434 from both the field and at least .399 from 3-point range.
- As an Aztec, when he shoots at least .400 from the floor, overall SDSU is 24-3 and when he does it at home, SDSU is 17-0.
- Is shooting 48.3 percent (42-of-87) and 42.5 percent from long range (17-of-40) in the last seven games vs. 36.4 percent (32-of-88), including 31.3 percent from distance (10-of-32) in the season's first eight contests.
- In 25 career games with at least four FTA without a miss, his team is 16-9.
- With 27 points & zero turnovers against Air Force, he is the eighth Aztec since at least the start of the 1996-97 season to total at least 25 points without suffering a turnover in a game.
- One of three Aztecs to start all 32 games and played at least 30 minutes in 23 contests last year.
- In 2021-22, was one of nine players in the nation and the second Aztec since the start of the 1996-97 season, to shoot at least 43.8 percent from the field (minimum 425 shots attempts), 40.1 percent from the bonus distance (minimum 142 shot attempts).
- Led the team in scoring 18 times (14-4), in assists 13 times (8-5) & rebounds nine times (7-2) in 2021-22.
- One of six players in the nation to average 16.9 points and 5.4 rebounds, while shooting 43.8 percent from the floor, 40.1 percent from the bonus distance, 77.9 percent from the line in 2021-22.
- Became the 37th Aztec to score at least 30 points in a game when he totaled 30 at Wyoming (2/28/22).
- One of two players in the nation, who in a minimum of 15 home games, averaged 18.2 points while shooting at least 48.2 percent from
 the floor (with a minimum of 195 shot attempts) and 46.4 percent (on a minimum of 69 3-point attempts)... and is the only Division I
 player returning in 2022-23 with those stats.
- Won 23 games in 2021-22, matching the win total from his last two years at Cal combined (2019-20 & 2020-21).
- In 2020-21, was one of just five players in Division I to average 18.0 points per game, while shooting at least .455 from the field, .364 from the bonus distance, a minimum of .821 from the line, and grabbing 4.6 rebounds per game.

Senior Guard Darrion Trammell

2022-23: 12.1 points, 2.5 rebs, 3.8 assists, 1.7 steals, 38.0 FG%, 38.8 3FG%, 81.4 FT%

Career: 17.3 points, 4.9 assists, 3.5 rebounds, 2.2 steals, 40.3 FG%, 35.3 3FG%, 83.7 FT%

```
2022-23 - Preseason Mountain West Newcomer of the Year, <u>MW Player of the Week (Nov. 14)</u>
```

2021-22 - 1st-team NABC All District 6, 1st-team All-WAC, WAC All-Defensive Team, WAC All-Tournament Team
 Can play both point and shooting guard, score from all three levels & among 69 career games, has 57 scoring at least 10 points and his team is 38-19 in those contests.

AZTECS VS. MOUNTAIN WEST

vs. CURRENT MEMBERSHIP

Record: 415-309 (H: 242-90, A: 137-198, N: 36-21) Streak: W11 (last: J.10.23 VS. Nevada)

	Overall W-L	Home W-L	Away W-L	Neu. W-L	Strk
Air Force	63-24	35-6	23-17	5-1	W7
Boise State	17-10	9-3	4-6	4-1	L3
Colorado State	48-43	29-14	14-27	5-2	W1
Fresno State	69-56	41-20	25-33	3-3	W7
Nevada	25-6	13-1	7-5	5-0	W9
New Mexico	43-48	28-13	12-30	3-5	W3
San Jose State	45-35	31-8	13-26]-]	W9
UNLV	41-37	18-13	22-22	1-2	W4
Utah State	15-9	8-1	4-5	3-3	W1
Wyoming	49-41	30-11	13-27	6-3	W9
TOTAL	415-309	242-90	137-198	36-21	

30-WIN SEASONS IN CALIFORNIA (since 2010-11)

California schools that have compiled 30 win seasons since the start of the 2010-11 campaign.

San Diego State (3) 34-3 (2010-11) 31-5 (2013-14) 30-2 (2019-20) Saint Mary's (1) 30-6 (2017-18) UCLA (1) 31-5 (2016-17)

CHASING AZTEC HISTORY

Senior Nathan Mensah entered the 2022-23 season on the precipice of Aztec history.

He has the opportunity to become just the second player in program history to amass at least 800 points, 700 rebounds and 200 blocked shots in the course of a career.

At the start of this season, Mensah had 732 points, has added 104 more in the first 16 games, and has reached the 800 point plateau (836).

The Accra, Ghana native, has grabbed 97 rebounds since the start of the season to eclipse the 700-rebound milestone. He surpassed 700 boards vs. No. 14 Arizona in the Maui Invitational, and currently sits at 764 (tied for No. 4 in program history) entering the New Mexico game. He starts tonight's game with 196 blocks (No. 3 in program history), four shy of 200 for his career.

If he achieves all three marks, Mensah will join **Leonard Allen** (1982-85) as the only Aztec to compile those combined numbers in their careers. Allen ranks No. 32 in points (1,019), and No. 7 in rebounds (716) and No. 2 in blocks (214).

BEST OF THE BEST...OF THE BEST

Below is a look at the best records since the start of the 2009-10 campaign. (through the games of Jan. 12)

Rk.	Team	W	L	Pct.
1.	Gonzaga	409	66	.861
2.	Kansas	402	85	.825
3.	Duke	382	98	.796
4.	Kentucky	375	107	.778
5.	Saint Mary's	343	109	.759
6.	Wichita State	342	111	.755
7.	San Diego State	345	112	.755
8.	Villanova	350	115	.753
	Arizona	350	115	.753
10.	Belmont	333	112	.748

BEST HOME RECORDS

Below is a look at the best home records in the nation since the start of the 2009-10 campaign. (through the games of Jan. 12)

Rk.	Team	W	L	Pct.
1.	Kansas	216	12	.947
2.	Gonzaga	200	13	.939
3.	Kentucky	215	18	.923
4.	Belmont	166	16	.912
5.	Duke	202	21	.906
6.	South Dakota State	164	18	.901
7.	San Diego State	199	24	.889
8.	Stephen F. Austin	182	25	.879
9.	Arizona	201	28	.878
10.	Murray State	176	25	.876

BEST ROAD RECORDS

Below is a look at the best road records in the nation since the start of the 2009-10 campaign. (through the games of Jan. 12)

Rk.	Team	W	L	Pct.
1.	Gonzaga	108	24	.818
2.	Wichita State	102	44	.701
3.	Saint Mary's	92	42	.687
4.	Kansas	94	46	.671
5.	Villanova	103	59	.636
6.	Belmont	132	78	.629
7.	San Diego State	96	57	.627
8.	Vermont	131	80	.621
9.	Stephen F. Austin	107	66	.618
10.	Murray State	109	69	.612

BEST ROAD & NEUTRAL RECORDS

Below is a look at the best road and neutral records in the nation since the start of the 2009-10 campaign. (through the games of Jan. 12)

Rk.	Team	W	L	Pct.
1.	Gonzaga	209	53	.798
2.	Kansas	186	73	.718
3.	Duke	180	77	.700
4.	Villanova	180	87	.674
5.	Wichita State	152	80	.655
6.	Kentucky	160	89	.643
_7.	Belmont	167	96	.635
8.	Virginia	142	82	.634
9.	Saint Mary's	135	78	.634
10.	San Diego State	152	88	.633
	-			

- Versus Cal State Fullerton (11/7) became the first Aztec to shoot at least .857 (6-of-7 FG), with a minimum six made field goals, in an SDSU debut since the start of the 1996-97 season.
 - As an Aztec in Viejas Arena, is averaging 13.0 pts on 34-of-76 shooting (44.7 percent), incl. 18-of-40 from distance (45.0 percent) & 18-of-21 from the line (85.7 percent) with 3.9 assists, 2.5 rebs., & 1.6 steals.
 - Is the only player in the MW with at least 55 assists, no more than 25 turnovers and at least 25 steals this year.
- One of two active players in Division I, since the start of the 2020-21 campaign, who has shot at least 83.7 percent from the line with a
 minimum of 404 attempts. (also: Kendric Davis of Memphis)
- Is 1-of-4 active players in the nation to score at least 1,000 points, while shooting at least 40.0 percent from the floor, and dish out 330
 assists since the start of the 2020-21 season.
- For his career, he has a 1.73:1 assist-to-turnover ratio on 337 dimes in 69 career games (4.9 per game).
- Tallied 44 points (14.7 ppg.) over three games at the Maui Jim Maui Invitational.
- In two games in week one, averaged 19.5 pts, 2.5 rebs, 2.5 assists, 2.0 steals vs. Cal State Fullerton & Brigham Young & earned <u>MW</u> <u>Player of the Week</u>.
- One of four players in Division I who totaled at least 539 points, dished out at least 157 assists and had a 1.73:1 assist-to-turnover ratio and if you add his 5-10 height to the mix, he is the only player to accomplish those statistics in 2021-22.
- Left Seattle U ranked No. 2 in free throw percentage (.840), No. 2 in steals average (2.3/g), No. 3 in assists average (5.1), No. 9 in steals (123) and No. 10 in scoring average (18.7 ppg) on its career lists.
- Ranked as the 5th most productive pick and roll scorer in the nation (6.9 ppg) according to Synergy Sports.
- In the 21 games in 2021-22 in which he made a minimum of four field goals, his team was 15-6, and in the 16 games in which he shot at least 40.0 percent from the floor, the Redhawks were 11-5.
- Reached double figure scoring in 28-of-31 games averaging 17.3 ppg (No. 5 in the WAC) in his final season at Seattle U.
- Led the WAC in steals (78), assists (155) and assists per game.

Senior Forward Nathan Mensah

2022-23: 6.5 points, 6.1 rebounds, 1.6 blocks, 52.6 FG%, 100.0 3FG%, 1.9 FT%

Career: 6.8 points, 6.2 rebounds, 1.6 blocks, 53.8 FG%, 25.0 3FG%, 62.4 FT%

- 2021-22 Mountain West Defensive Player of the Year, Mountain West All-Defensive Team, Third-Team All-MW Is utilizing the extra year of eligibility offered by the NCAA due to the COVID-19 pandemic.
- Is shinzing the extra year of englishing offered by the received due to the Covid-17 pandentic.
 Is 4 blocks from becoming the second player in program history to achieve 800 points, 700 rebounds and 200 blocked shots (also: Leonard Allen 1982-85).
- No. 11 active shot blocker in Division I (196 career blocks)
- Only Aztec, since the start of the 1996-97 season, to shoot 100 percent with a minimum 3 FGA and grab 7 rebounds in a game. Has
 done it three times, including vs. Arizona (11/21).
- One of two active Division I players who have amassed at least 836 points, 764 rebounds, 196 blocks and hit two 3-pointers & the only one
 playing for the school where he started his college career.
- Ranks No. 3 on the program's list for career blocked shots (196) and has averaged 1.6 blocks per game in his 123 career games. At that
 pace, he can pass Leonard Allen (1982-85), who is No. 2 with 214 blocks, in three games. The program leader in career blocked shots is
 Skylar Spencer who swatted 303 shots in his Aztec career (2013-16).
- Last season, he was one of five players nationally who are 6-10 or taller to block at least 71 shots and make at least one 3-pointer.
- In his last 26 games has totaled 50 blocked shots (1.9 per game).
- Has shot at least 50.0 percent in 12-of-16 games this season & for his career, when he shoots at least 40.0 percent, SDSU is 69-21...
- Has at least one block in 51 of his last 57 games, including two or more in 30 of those 51 outings.
- Among seven double-digit scoring games in 2021-22, he established a career-high vs. UC San Diego (12/22) with 19 points.
- Six of his 16 career double-digit rebounding games came in 2021-22 led by a pair of 13 rebound efforts: vs. Saint Mary's (12/17) and vs. San Jose State (2/25).
- Equaled a career-high with seven offensive boards vs. Boise State (3/12/22) in the championship game of the Mountain West tournament.
- Has recorded a block in 33 of his last 35 appearances & had at least two blocks in 23 contests (SDSU is 17-6 in those games).
- In games in which he had a minimum of three blocks, the Aztecs are 11-3 since the start of the 2021-22 season (34 games).
- He became the first Aztec player in at least 25 seasons to produce a game with at least 18 points, 13 rebounds and six blocked shots (vs. Saint Mary's on 12/22/20). He was one of just two players to do it in Division I basketball that season (also: Charles Bassey, Western Kentucky).

Junior Guard Lamont Butler

2022-23: 9.6 points, 2.0 rebounds, 2.9 assists, 47.2 FG%, 36.0 3FG%, 65.5 FT%

Career: 6.6 points, 1.9 rebounds, 2.1 assists, 1.4 steals, 41.7 FG%, 33.1 3FG%, 70.2 FT%

- 2021-22 Mountain West All-Defensive Team, Paycom Wooden Legacy All-Tournament Team
- A physical guard who can score from all three levels and is an elite defender.
- In the last two games averaged 19.0 pts on 13-of-24 (54.2 percent) from the floor, including 7-of-16 (43.8 percent) from the bonus distance.
- The team is 55-16 in games in which he has played, and is 33-10 in his starts where he is averaging 8.1 points, 2.2 rebounds & 2.5 assists.
- His 10 assists in the first two games of 2022-23, and again in games two & three equals the best two game total in his collegiate career.
- In MW games this year, is averaging 13.0 pts on 20-of-35 (57.1 percent) from the field, and 8-of-19 41.2 percent) from beyond the arc and 5-of-6 (83.3 percent) from the line.
- Since the start of the Dutcher/Fisher era (1999-00) he is just the second Aztec to have four steals and a 6:1 assist-to-turnover ratio in a game (also Deandre Moore vs. Wyoming on March 1, 2001). He did it in the season opener vs. Cal State Fullerton (11/7).
- Dished out six assists without a turnover at Stanford (11/15).
- With 23 points without a turnover at Wyoming (1/7), became the sixth Aztec, since the inception of the Mountain West, to score at least 23 points without turning the ball over.
- Has totaled 12 games of three or more steals and in those contests San Diego State has an 11-1 record.
- SDSU is undefeated in the 10 games this season (10-0) in which he has shot at least 50.0 percent and for his career the Aztecs are 26-4 when he makes at least half of his field goal attempts.
- In Viejas in 2022-23, he is averaging 87.9 points and is shooting 46.8 percent (29-of-62) with 3.6 assists and 2.6 rebounds.
- A starter in his last 41 appearances.
- Was the only Aztec true freshman (2020-21) to start back-to-back games since Nathan Mensah on March 15 & 16, 2019 and is just the

third freshman in the last five seasons to start a game for SDSU (Matt Mitchell & Nathan Mensah).

- Led the team and was second in the Mountain West in steals (46) in his sophomore campaign.
- Recorded multiple steals in 15 contests last season with the Aztecs, going 13-2 in those games, and when he had a minimum of three steals San Diego State was 6-0.
- Scored a career-best 16 points (6-of-6 FG & 3-of-3 3FG) vs. Georgetown in the semifinal of the Paycom Wooden Legacy (the first SDSU player in 26 seasons to post a perfect night shooting from the field with at least six field goal attempts and at least three 3-point field and attempts).
- In 2021-22, shot 50.0 percent or better in nine games (6-3) and 40.0 percent or better in 13 games (9-4).

Junior Guard Micah Parrish

2022-23: 7.3 points, 2.9 rebounds, 0.6 assists, 1.0 steals, 41.1 FG%, 36.2 3FG%, 72.0 FT% Career: 9.8 points, 5.2 rebounds, 1.6 steals, 1.1 assists, 47.0 FG%, 35.5 3FG%, 75.7 FT% 2021-22 - Horizon League All-Defensive Team

- A wing who can score from all three levels, plays Aztec-level defense and is an accomplished rebounder.
- Hit the game-winner against UC Irvine (11/29) when he drained a 3-pointer from the corner with 2.4 seconds left, putting the Aztecs up 71-69 to seal a 72-69 victory.
- In nine home games this season, is averaging 7.6 points, 2.7 rebounds and 0.6 assists & 57.1 percent of his shots (12-of-21) are from the bonus distance.
- Streak of 57 consecutive starts halted vs. Cal State Fullerton (11/7) and failed to grab at least one rebound for just the second time in his collegigate career (70 games).
- Versus Troy (12/5) failed to score a point for just the third time in his college career (70 games) and the first time as an Aztec.
- In his last six games, is averaging 7.0 pts on .432 shooting (16-of-37), 3.7 rebounds and 1.0 steals.
- In seven games this season in which he as grabbed at least four rebounds, the Aztecs are 6-1.
- A starter in his last 57 appearances at Oakland, including all 30 last season.
- In six games as an Aztec, in which he's hit multiple 3-pointers, the team is 5-1.
- In 2021-22, reached double figure scoring in 19 games, including three times reaching a career high 20 points at Northern Kentucky (2/4), Cleveland State (2/26) and at Wright State (3/3).
- Recorded two double doubles 10 points and 12 rebounds at West Virginia (11/9) and 15 points and 11 rebounds at Bowling Green (12/7) last season.
- Shot at least 40.0 percent in 17 contests and 50.0 percent or better in 12 games as a sophomore.
- Would have been the fourth player in the MW in 2021-22 to have scored 363 points, dished out 43 assists, and totaled 51 steals. Add in his 179 rebounds and he is one of two and the only one who will compete in the Mountain West in 2022-23.

Senior Forward Jaedon LeDee

2022-23: 7.4 points, 5.3 rebounds, 1.1 assists, 0.7 steals, 46.4 FG%, 78.8 FT% Career: 4.3 points, 3.2 rebounds, 0.3 steals, 0.3 assists, 48.5 FG%, 73.6 FT%

- Sat out the 2021-22 season due to NCAA transfer rules.
- Reached double figure scoring in three consecutive games (Cal State Fullerton to Stanford) for the first time in his career.
- A career 3.2 rebound per game player, in his last seven contests, is averaging 6.8 boards and set a career-high with 12 vs. UC San Diego • (12/20)
- Set a career-best with 12 rebounds vs. UC San Diego (12/20) and is the second Aztec two grab at least 12 boards and score two or fewer points in a game since the start of the 1996-97 season (also: Josh Davis vs. Fresno State - January 15, 2014, 13 rebounds, 0 points).
- In nine home games this year is averaging 8.4 points (48.0 FG%), 5.7 rebs, 1.6 assists and SDSU is 9-0, compared to 3.0 points (45.5 FG%), 2.5 rebs & 0.3 assists & his team was 28-17 in home games at both Ohio State and TCU.
- One of 11 Aztecs, since the start of the Dutcher/Fisher era (1999-00), to have a game with at least 11 free throw attempts in which he shot at least .900 from the line.
- At Stanford, shot 75.0 percent (6-of-8 FG) and scored 14 points. It was the first time in his career he shot at least 75 percent on a minimum of 8 FGAs.
- In 27 career games in which he grabs at least 5 rebounds, his team has a 19-8 record and he is 8-1 as an Aztec when he does it.
- For his career, averages 14.2 points (48.5 FG percentage), 10.6 rebounds, 1.2 steals, 1.1 assists and 0.8 blocks per 40 minutes played.
- Four of his 12 career double digit scoring games have come in his first 11 games as an Aztec, incl. a career-high 23 vs. Briaham Youna.
- Set career-highs in points, points per game, assists, rebounds, minutes, field goals, field goal attempts and field goal percentage in 2020-21, his last season at TCU.
- Totaled five double figure scoring contests in 53 games at TCU & three in 26 games at Ohio State. Has three in his 10 SDSU contests.
- As a junior, ranked No. 5 on the Horned Frogs in points per game (5.8) despite playing fewer minutes than any of the top-9 regular players.
- Twice, at Iowa (2/9/21) & at Vest Virginia (3/4/21) equaled a career-best with 8 rebounds, among 10 games of 5+ rebounds.
- His 3.9 rebounds per game ranked No. 3 on the team & his 40 offensive boards were the second most among the Horned Frogs in 2020-21.

Senior Forward Keshad Johnson

2022-23: 7.1 points, 3.8 rebounds, 0.8 assists, 51.8 FG%, 22.7 FG%, 61.8 FT%

- Career: 5.2 points, 3.6 rebounds, 0.7 assists, 50.4 FG%, 23.4 3FG%, 59.4 FT%
- 2021-22 Mountain West Player of the Week (Jan. 3)
- The prototypical Aztec wing with strength, speed and the ability to play above and finish at the rim.
- His 64 consecutive games played for SDSU rank No. 2 on the team among active players (No. 1 Nathan Mensah, 75 games).
- In his career, when he grabs at least 4 rebounds in a game the Aztecs are 33-8, and he averages 7.5 points, 5.8 rebounds and 1.0 assists in those games.
- Shot 50.0 percent or better from the floor in 12 of the final 13 games of the 2021-22 season and 23 of his last 29 overall where he is 82-of-144 (56.9 percent) from the floor and SDSU is 23-6.
- In the last six games is averaging 7.9 pts., on 48.8 percent shooting and is grabbing 3.7 rebounds.
- Has one or fewer turnovers in 49 career games and in those games San Diego State has a 38-11 record.
- In the 29 career games in which he has grabbed multiple offensive boards, SDSU is 22-7.
- As starter in the last 48 games (36-12) after coming off the bench in his first 42 games (37-5) as an Aztec. •
- Averaged 7.2 points, 4.5 rebounds & 1.0 assists in 23.8 minutes per game last year.

•

- ٠
- Shot a career-best 88-of-159 (55.3 percent) from the field, including 6-of-33 (18.2 percent) from beyond the arc, but was 5-of-11 (54.6

AZTEC COACHING STAFF

HEAD COACH

BRIAN DUTCHER

- Sixth season as head coach (132-43 record, 70-22 MW)
- 24th year at San Diego State
- 1989 NCAA Champion
- 3 NCAA title game appearances
- 19 NCAA tournament appearances •
- 14-time Mountain West champion •
- 2020 USA Today National Coach of the Year •
- 2020 & 2021 MW Coach of the Year (coaches & media) •
- 2020 & 2021 NABC District 17 Coach of the Year
- 2020 USBWA District IX Coach of the Year

ASSISTANT COACH

DAVE VELASQUEZ

- 10th season as assistant coach (237-81 record, 125-39 MW)
- 21st season at San Diego State / 10th as AC
- Started as a student manager in 2002-03, then head manager, walk-on, scholarship athlete, director of player development and now AC

ASSISTANT COACH

CHRIS ACKER

- 4th season with San Diego State (89-19 record, 48-8 MW)
- 8th year as a Division I AC ٠
- Was 92-9 in six years as HC at Citrus College in Los Angeles
- Won a state title w/Citrus College in 2008
- Played professionally both internationally and domestically

ASSISTANT COACH

JAYDEE LUSTER

- 2nd season with San Diego State (36-12 record, 17-4 MW)
- 7th as a Division I AC

ELITE LEADERS

Through his first five seasons, head coach Brian Dutcher has led the Aztecs to 132 wins, the most by any SDSU coach in the 101 seasons of basketball on The Mesa.

Since the start of the 2017-18, the wo first time head coaches who were hired that year that have the most victories are:

1. Brian Dutcher, San Diego State (132)

2. Bob Richey, Furman (123)

AP APPEARANCES (since 2010-11)

California schools ranked by total number of appearances.

<u>Rk.</u>	Team	No.
1.	San Diego State	94
2.	UCLA	76
3.	Saint Mary's	44
4.	USC	35
5.	California	11

STAY CONNECTED

- Athletics Website: goaztecs.com
- Twitter:@GoAztecs / @Aztec MBB
- Facebook: facebook.com/goaztecs / AztecMBB •
- Instagram: @goaztecs / aztec_mbb •
- YouTube: youtube.com/goaztecscom

AZTECS IN THE TOP-100 NATIONALLY (through Jan. 11)

TEAM RANKINGS

Winning Descentance (No. OF)	010
Winning Percentage (No. 25)	
Steals per Game (No. 45)	8.6
Bench Points per Game (No. 46)	
Turnovers Forced per Game (No. 52)	15.5
Three-Point Percentage Defense (No. 57)	
Scoring Margin (No. 58)	+10.0/g
Three-Point Percentage (No. 63)	
Turnover Margin (No. 65)	+2.4/g
Free Throws Made per Game (No. 66)	
Free Throw Attempts per Game (No. 82)	
Scoring Defense (No. 83)	
Rebound Margin (No. 92)	+4.1/g
Effective Field Goal Percentage (No. 86)	
Free Throw Percentage (No. 98)	

PLAYER RANKINGS

	Lamont Butler (Guard)
Steals per Game (No.	83)

Steals (No. 88)		
	Nathan Mensah (Forward)	
Blocks (No. 71)		25

Blocks per Game (No. 73)1.53	
Darrion Trammell (Guard)	

Assist-to-Turnover Ratio (No. 66).....

AZTECS IN THE MOUNTAIN WEST (through Jan. 11)

TEAM RANKINGS

Scoring Offense (No. 4)	75.44/g
Scoring Defense (No. 5)	65.44/g
Scoring Margin (No. 5)	+10.00/g
Field Goal Percentage (No. 5)	
Field Goal Percentage Defense (No. 8)	
Three-Point Field Goals Made (No. 7)	7.94/g
Three-Point Field Goal Percentage (No. 4)	
Three-Point Field Goal Percentage Defense (No. 3)	
Free Throw Percentage (No. 4)	
Rebounding Offense (No. 6)	35.06/g
Rebounding Defense (No. 2)	
Rebounding Margin (No. 5)	+4.06/g
Offensive Rebounds per Game (No. 4)	9.88/g
Defensive Rebounds per Game (No. 6)	
Assists (No. 6)	
Assist-to-Turnover Ratio (No. 7)	1.06:1
Turnover Margin (No. 3)	+2.44/g
Turnover Margin (No. 3) Steals (No. 2)	8.63/g
Blocked Shots (No. 9)	

PLAYER RANKINGS

<u>Matt Bradley (Guard)</u>	
Free Throw Percentage (No. 9)	
3-Point Field Goals (No. 12)	1.69/a
Scoring (No. 14)	
3.	, ,

	.amont	Butler	(Guard)
-			

Jaedon LeDee (Forward)

Offensive Rebounds (No. 9)	1.94/a
Free Throw Percentage (No. 10)	
Rebounding (No. 16)	
topooliung (no. 107	

Steals (No. 5)

Nathan Mensah (Forward)

Blocked Shots (No. 3)	1.56/g
Rebounding (No. 8)	
Offensive Rebounds (No. 9)	1.94/a
Defensive Rebounds (No. 13)	4.13/g

Darrion Trammell (Guard)

Assist-to-Turnover Ratio (No. 4)	
Steals (No. 6)	1.73/q
Free Throw Percentage (No. 7)	
Assists (No. 8)	
3-Point Field Goals (No. 11)	1.73/g

percent) in the final 10 games of the 2021-22 season.

- In his junior campaign, established career-best in nearly every statistical category, including field goal percentage.
- Reached double figure scoring 10 times last season after achieving the mark twice in his first two seasons.
- Recorded his first double double (10 points & 11 rebounds) vs. UNLV (1/1/22) and collected his first MW Player of the Week honor.
- Second double double (14 points, 10 rebounds) came against New Mexico (1/31/22).

Senior Guard Adam Seiko

2022-23: 6.1 points, 1.8 rebounds, 0.7 assists, 50.0 FG%, 48.9 3FG%, 72.2 FT%

- Career: 3.9 points, 1.5 rebounds, 0.8 assists, 0.4 steals, 41.3 FG%, 39.3 3FG%, 74.0 FT%
- Utilizing the extra year of eligibility offered by the NCAA due to the COVID-19 pandemic.
- 55 career conference wins equals the most in program history.
- One of six players in program history to earn 100-career victories and can set the program record if SDSU wins 9 more games by the end
 of the season.
- His calling card is "3 and D"... 3-pointers and defense.
- 121-of-157 career buckets (77.1 percent) have been from distance and 308-of-380 shots (81.1) percent) have come from beyond the
 three-point line & is one of 12 active players in Division I to have made at least 77.1 percent of his buckets from the bonus distance
 (minimum 120 3-pointers).
- Competed for the Ugandan National Team in AfroBasket 2021 & in 5 games, averaged 13.0 points (.488 FG%, .469 3FG% & 1.000 FT%), 3.4 rebounds, 2.5 assists & 1.2 steals.
- Made 10 consecutive 3-pointers over the course of three games (from Cal State Fullerton (12/22/21) to UC San Diego (12/28/21). In
 available information, was the only player to reach double-digit consecutive made 3-pointers in 2021-22 and the first to do it since Kyle
 Guy (Virginia) made 11 in a row in the 2018-19 season.
- Has 31 career games with multiple 3-pointers & the Aztecs are 27-4 in those games and have won 20 of the last 21.
- His 4-of-4 shooting from beyond the arc vs. Saint Mary's (12/17/22) marked the ninth time in the Dutcher/Fisher era that an SDSU player has been perfect from three-point range, minimum four attempts, in a game.
- San Diego State is 58-13 (.817) in games in which Seiko has at least one 3-pointer and is 55-11 (.833) when he shoots at least 40.0
 percent from the field.
- One of four Aztecs, since 1999-00, to record multiple seasons of shooting at least 41.0 percent from both the field and beyond the 3-point line with a minimum of 25 3-point attempts (also: Al Faux, John Sharper & Jordan Schakel).
- Is the 21st Aztec to reach the 100 career 3-point milestone and is No. 6 on the career 3-point percentage list (minimum 100 makes).

Senior Forward Aguek Arop

1.88

2 28.1

1.88/g

2022-23: 4.3 points, 2.3 rebounds, 0.9 assists, 0.7 steals, 73.8 FG%, 37.5 FT%

Career: 3.5 points, 2.6 rebounds, 0.7 assists, 0.7 steals, 50.3 FG%, 17.4 3FG%, 51.5 FT%

- Is utilizing the extra year of eligibility offered by the NCAA due to the COVID-19 pandemic.
- Generally does not practice, to limit wear and tear on his body.
- When he grabs at least one offensive rebound, the Aztecs are 57-22, and when he has two or more offensive boards, SDSU has a 30-9 record.
- Has shot .500 or better in 12-of-15 appearances this season and in 56 career games is 45-11 when he shoots at least .500 from the field.
- For his career, per 40 minutes played, averages 10.4 points, 7.6 rebounds, 2.0 assists, 1.9 steals and 0.9 blocks.
- In 66-of-113 career games, his defensive boards are fewer than or equal to his offensive rebounds.
- When he totals more offensive than defensive boards in a game (36 times), SDSU is 29-7 and in games where his offensive rebounds are
 greater than or equal his defensive numbers (65 times) SDSU is 52-13.
- Grabbed 95 offensive rebounds in 869 minutes in the last three seasons, an average of 4.4 offensive boards per 40 minutes played.
- Since the start of the 2019-20 season has pulled down more offensive boards (112) than defensive (100).
- Does all the little things that don't end up in the box score but are needed to win games.
- · Pound-for-pound the strongest player on the team who can play from the three to the five and can guard any position.
- 6-7 tall with a 7-1 wingspan.

BRADLEY NAMED MW PLAYER OF THE WEEK

Senior Matt Bradley was named the Mountain West men's basketball Player of the Week, for the week ending on Sunday January 1.

- A native of San Bernardino, Calif., Bradley shot 57.7 percent from the field (15-of-26), 64.7 percent from beyond the arc (11-of-17) and sank 69.2 percent of his free throws (9-of-13) in a home win over Air Force and a road victory at UNLV last week. In addition, he averaged 3.4 rebounds, 2.0 steals and 1.0 assists in 33 minutes of action per game.
- Last Wednesday, the 6-4 guard opened the 2022-23 MW slate with a season-high 27 points against Air Force. He was 9-of-12 (75.0 percent) from the floor, including 6-of-7 (85.7 percent) from distance, and 3-of-5 from the line without turning the ball over once. In doing so, he became the eighth Aztec since at least the 1996-97, the ninth time overall, to score at least 25 points without committing a turnover. Out of those eight players and nine occasions, he accomplished it in the fewest minutes, 31.
- With 23 points in a 76-67 victory at UNLV last Saturday, Bradley became the eighth active player in Division 1 to surpass 2,000 career points.
- He finished the game shooting a comparatively pedestrian 6-of-14 from the floor (42.9 percent), including 5-of-10 from long range (50.0 percent) and was successful on 6-of-8 free throws (75.0 percent). He added four rebounds, three steals and an assist in the 76-67 win at Thomas & Mack Center.

MOUNTAIN WEST OPENERS

With its 71-55 victory over Air Force in its 2022-23 Mountain West Conference opener on Wednesday, here is some San Diego State Mountain West opener info:

- In its 24 openers to Mountain West play, the Aztecs have a 16-8 record.
- San Diego State is 8-5 when its league opener is at home.
- San Diego State head coach Brian Dutcher is 3-3 in league openers, with only two of those games played at Steve Fisher Court at Viejas Arena.
- San Diego State and Air Force have played in a Mountain West opener four times, in 2002-03 & 2008-09 in Clune Arena, SDSU defeated the Falcons 63-48 and 61-44, respectively, and in Viejas Arena in 2014-15, 53-49, and on Wednesday, 71-55.

RECORDS SET VS. OCCIDENTAL

San Diego State set or equaled team and individual and team records in its 95-57 win over Occidental on December 2.

- The Aztecs knocked down 19 three-pointers, setting the program record, and matching the Viejas Arena record which was established by Troy on Nov. 30, 2003, the team it faced on December 5.
- SDSU committed just four personal fouls which are the fewest for the team since at least the start of the 1996-97, bettering the previous low of seven fouls vs. Boise State on Feb. 16, 2020, vs. St. Katherine on Dec. 27, 2013, and vs. Southern California on Nov. 17, 2011. Only six teams have had fewer fouls in a Division I game since at least the 1996-97 season.
- Senior Adam Seiko hit a career-record six 3-pointers and scored a career-high 20 points off the bench.
- Senior Matt Bradley had a career-best eight assists.
- Freshman Miles Byrd set career-highs in points (8), assists (6), rebounds (1) and steals (1). His six assists are the most by an Aztec true freshman since Chase Tapley recorded nine vs. Pomona-Pitzer on Dec. 31, 2009 and equals Jeremey Hemsley vs. East Carolina (11/23/15) and Lamont Butler vs. Wyoming on Jan. 28, 2021 among those who have competed in the Dutcher/Fisher era.
- Freshman Demarshay Johnson Jr. set career-highs in points (8), rebounds (2), assists (1) and blocks (1).
- Freshman Elijah Saunders set career-highs in points (4), rebounds (8), assists (1) and blocks (1).

SAN DIEGO STATE FINISHES IN FOURTH PLACE IN THE MAUI INVITATIONAL

In 2022 San Diego State participated in the Maui Invitational for the fourth time.

- With its 78-74 defeat versus Arkansas on Wednesday, the Aztecs went 1-2 in the 2022 edition of the Maui Invitational, have a 6-6 overall record, and in its four trips to Maui have second, third, fourth and sixth place finishes.
- In 2003, the team went 2-1, defeated Ohio State 83-61 in the guarterfinal, then lost to Dayton 76-71 before winning the tournament's third-place game 75-67 over host Chaminade.
- The 2014 edition also saw No. 15 SDSU post a 2-1 record. The team opened with a double-overtime victory against Brigham Young, 92-87, and followed that up with a 74-57 win against Pittsburgh. In the championship game, the No. 3 Arizona Wildcats got the better of the Scarlet and Black 61-59.
- The last time the Aztecs competed in the Maui Invitational prior to 2022 was in 2018, opening against No. 1 Duke, which resulted in a 90-64 loss. The team bounced back against Xavier with a 79-74 victory, but Iowa State handed SDSU another lopsided loss, 87-57.
- Three current Aztecs Aguek Arop, Nathan Mensah and Adam Seiko, were on the squad which competed in 2018 and are the largest number of players who are on the same team to have competed twice in the Maui Invitational.

TOP-25 FACTS

- San Diego State opened the 2022-23 season ranked No. 19 in the Associated Press Top 25 Poll. It is the fourth time that SDSU has been included in the AP's preseason poll; all coming during the Dutcher/Fisher era, and is the second highest ranking for the program in the initial poll of a year.
- The previous three occasions when San Diego State was ranked in the preseason poll by the AP voters was prior to the 2010-11 season when the Aztecs were initially No. 25; prior to the 2012-13 campaign, when SDSU was No. 20; and the most recent appearance before this year, was 2014-15 when the Scarlet and Black was No. 16, the program's highest ranking in the preseason poll.
- How important is the preseason ranking or what does it portend? The three previous Aztec teams which were ranked in the preseason AP poll, finished a combined 84-23, including a 44-3 mark in Viejas Arena. Each squad made at least the round of 32 in the NCAA tournament with the 2010-11 team reaching the Sweet 16 and finishing the season with a 34-3 record.
- San Diego State's longest consecutive streak of weeks ranked in the AP Top-25 is 22 straight (Dec. 2. 2013 to Dec. 15. 2014).
- Entering this season, the Aztecs had appeared in the AP Poll for 88 weeks, and all have come since the start of the 2010-11 campaign.
- As of the Monday, Dec. 19 poll, San Diego State's 93 appearances since the start of the 2010-11 campaign, are the most of any school in California. (See box in the left column of page 5)
- Prior to this season's ranking, the last time the Aztecs appeared in the AP poll was March 15, 2021, the final poll of the 2020-21 season, and the Aztecs were ranked No. 16.
- Since the start of the 2019-20 season San Diego State has appeared in the USA Today Coaches Poll 21 times, including this year's preseason ranking of No. 20 and each successive week this year.

TRAMMELL EARNS MOUNTAIN WEST PLAYER OF THE WEEK

Darrion Trammell, a senior guard, is the Mountain West men's basketball Player of the Week, for the week ending Sunday, Nov. 13. The announcement was made Monday morning at the league office in Colorado Springs, Colo.

- The Marin City, Calif., native, shot 60.0 percent from the floor (12-of-20), 70.0 percent from distance (7-of-10), and sank 80.0 percent of his free throws (8-of-10) in wins over Cal State Fullerton and Brigham Young, a pair of 2022 NCAA tournament teams.
- Trammell opened the 2022-23 season, his first as an Aztec, with 18 points against Cal State Fullerton. Trammell was 6-of-7 from the field, including 4-of-5 five from beyond the arc, and knocked down both his free throw attempts. He added three steals, two rebounds, and an assist in 24 minutes of action.
- Trammell hit his first two shots against CSF, a 3-pointer, 13 seconds in to stake the Aztecs to a 3-0 lead, and just before the first media timeout, a jumper to extend the advantage to five points, 9-4. His next shot was off the mark, but for the rest of the contest he did not miss in SDSU's 80-57 win over the Titans.
- Against Brigham Young, Trammell totaled 21 points, hitting 6-of-13 shot attempts from the floor (46.2 percent), 3-of-5 from the bonus distance (60.0 percent), and 6-of-8 from the line (75.0 percent), with four assists, three rebounds and a steal in a team-high 35 minutes on the floor.
- Trailing 60-58 with 8:23 to play, Trammell hit a jumper in the paint and was fouled. He sank the free throw to give SDSU its first lead, 61-60, since a 20-18 advantage with 11:55 to play in the first half.
- The Cougars jumped back in front 67-61, but Trammell hit a three and followed that with a free throw to bring SDSU back to within a bucket. He dished out assists on the team's next two possessions and with 3:48 left, helped put the Aztecs up 71-68.
- With 2:03 to go in the contest and the score 73-70 in San Diego State's favor, Trammell nailed a baseline three as the shot clock expired to extend the Aztecs' cushion to six points. Down the stretch he sank each of his four free throw attempts to secure the 82-75 victory over the program's longtime rival
- This is the first Mountain West men's basketball Player of the Week award in Trammell's career and the first for an Aztec this season.

2

SDSU AS A NATIONALLY-RANKED TEAM										
Date*	AP	Pts.	(0	Rcrd.	W	/ks.				
2010-11 season -	19 weeks	Highest Ran	k: 4 Fina	ıl Rank: 6						
Oct. 28, 2010	25	158		0-0	PS	1				
Nov. 1 <i>5,</i> 2010	25	162		1-0		2				
Nov. 22, 2010	18	567	22	4-0		3				
Nov. 29, 2010	17	594	19	6-0		4				
Dec. 6, 2010	14	759	15	8-0		5				
Dec. 13, 2010	11	914	10	10-0		6				
Dec. 20, 2010	7	1,134	7	12-0		7				
Dec. 27, 2010	7	1,157	7	14-0		8				
Jan. 3, 2011	6	1,198	6	15-0		9				
Jan. 10, 2011	6	1,249	6	17-0		10				
Jan. 17, 2011	6	1,294	6	19-0		11				
Jan. 24, 2011	4	1,386	4	20-0		12				
Jan. 31, 2011	7	1,218	7	21-1		13				
Feb. 7, 2011	6	1,259	6	23-1		14				
Feb. 14, 2011	6	1,256	6	25-1		15				
Feb. 21, 2011	6	1,327	4	27-1		16				
Feb. 28, 2011	9	1,151	9	27-2		17				
Mar. 7, 2011	7	1,197	6	29-2		18				
Mar. 14, 2011	6	1,322	5	32-2	F	19				
2011-12 season -					2					
Dec. 26, 2011	25	119		11-2		1				
Jan. 2, 2012	24	196	25	12-2		2				
Jan. 9, 2012	22	313	22	13-2		3				
Jan. 16, 2012	16	621	16	15-2		4				
Jan. 23, 2012	13	832	12	17-2		5				
Jan. 30, 2012	17	566	17	18-3		6				
Feb. 6, 2012	13	728	14	20-3		7				
Feb. 13, 2012	13	688	15	20-4		8				
Feb. 20, 2012	24	176	25	20-6		9				
Feb. 27, 2012	21	304	23	22-6		10				
Mar. 5, 2012	18	441	21	24-6	-	11				
Mar. 12, 2012	22	223	23	26-7	F	12				
2012-13 season -	12 weeks l	Hinhest Ran	k: 15							
Oct. 26, 2012	20	463	20	0-0	PS	13				
Nov. 12, 2012	25	128	23	0-1	15	14				
Nov. 19, 2012	25	98	25	2-1		15				
Nov. 26, 2012	23	182	21	4-1		16				
Dec. 3, 2012	17	410	15	5-1		17				
Dec. 10, 2012	18	491	15	7-1		18				
Dec. 17, 2012	18	493	15	8-1		19				
Dec. 24, 2012	17	557	16	11-1		20				
Dec. 31, 2012	19	437	17	11-2		21				
Jan. 7, 2013	16	591	15	12-2		22				
Jan. 14, 2013	15	704	14	14-2		23				
Jan. 28, 2013	22	302	20	16-4		1				
2013-14 season -	16 weeks		k: 5 Fino	ıl Rank: 13						
Dec. 2, 2013	24	150		5-1		1				
Dec. 9, 2013	25	159	24	7-1		2				
Dec. 16, 2013	24	176	23	7-1		3				
Dec. 23, 2013	20	378	20	9-1		4				

Dec. 9, 2013	25	159	24	7-1		2
Dec. 16, 2013	24	176	23	7-1		3
Dec. 23, 2013	20	378	20	9-1		4
Dec. 30, 2013	21	371	19	10-1		5
Jan. 6, 2014	13	823	15	12-1		6
Jan. 13, 2014	10	1,020	11	14-1		7
Jan, 20, 2014	7	1,211	7	16-1		8
Jan. 27, 2014	5	1,337	5	18-1		9
Feb. 3, 2014	5	1,370	5	19-1		10
Feb. 10, 2014	5	1,373	5	21-1		11
Feb. 17, 2014	6	1,232	7	22-2		12
Feb. 24, 2014	13	886	13	23-3		13
Mar. 3, 2014	10	995	10	25-3		14
Mar. 10, 2014	8	1,143	7	27-3		15
Mar. 17, 2014	13	890	11	29-4	F	16

* - indicates date of poll. PS - preseason ranking. F - final ranking. Continued in the column on the next page.

SDSU AS A NATIONALLY RANKED TEAM (continued)												
Date*	AP	Pts.	CO	Rcrd.		Vks.						
2014-15 season	7 weeks	Highest Ran	k: 13									
Oct. 31, 2014	16	560	17	0-0	PS	17						
Nov. 17, 2014	16	564	16	1-0		18						
Nov. 24, 2014	15	736	15	3-0		19						
Dec. 1, 2014	13	784	14	5-1		20						
Dec. 8, 2014	18	390	16	6-2		21						
Dec. 15, 2014	19	424	17	7-2		22						
Feb. 23, 2015	24	117	22	22-6		1						
2019-20 season - 15 weeks Highest Rank: 4 Final Rank: 6												
Dec. 9, 2019	25	197	24	10-0		1						
Dec. 16, 2019	20	431	20	10-0		2						
Dec. 23, 2019	15	763	14	12-0		3						
Dec. 30, 2019	13	780	12	13-0		4						
Jan. 6, 2020	7	1,130	7	15-0		5						
Jan. 13, 2020	7	1,266	6	17-0		6						
Jan. 20, 2020	4	1,422	4	19-0		7						
Jan. 27, 2020	4	1,408	4	21-0		8						
Feb. 3, 2020	4	1,447	4	23-0		9						
Feb. 10, 2020	4	1,422	4	24-0		10						
Feb. 17, 2020	4	1,404	4	26-0		11						
Feb. 24, 2020	5	1,287	5	26-1		12						
March 2, 2020	5	1,375	5	28-1		13						
March 9, 2020	6	1,261	6	30-2		14						
March 18, 2020	6	1,279	6	30-2	F	15						
2020-21 season	- 7 weeks	Highest Ran	ık: 16									
Dec. 7, 2020	24	123		4-0		1						
Dec. 14, 2020	18	455	20	5-0		2						
Dec. 28, 2020			23	6-1		1						
Feb. 1 <i>5,</i> 2021	25	75		15-4		1						
Feb. 22, 2021	22	222	25	17-4		2						
March 1, 2021	19	406	21	19-4		3						
March 8, 2021	19	462	19	20-4		4						
March 15, 2021	16	521	18	23-4	F	5						
2022-23 season	6 weeks	Highest Ran	k: 17									
Oct. 17, 2022	19	394	20	0-0	PS	1						
Nov. 14, 2022	17	524	19	2-0		2						
Nov. 21, 2022	17	601	19	4-0		3						
Nov. 28, 2022	24	189	24	4-2		4						
Dec. 5, 2022	22	265	22	6-2		5						
Jan. 9, 2023	23	222	25	12-3		1						

* - indicates date of poll_PS - preseason ranking_F - final ranking

SDSU INKS TWO IN EARLY SIGNING PERIOD

San Diego State's men's basketball program bolstered its roster on Thursday signing guard B.J. Davis and forward Miles Heide to National Letters of Intent. The pair will compete for the Scarlet and Black beginning in the 2023-24 school year.

Davis, a 6-1, 170-pound point guard, will graduate in May from Modesto (Calif.) Christian High School. He is a three-star prospect who is ranked as the No. 137 recruit in the country, including a No. 22 national ranking at his position, and a No. 20 ranking overall within the state of California according to 247Sports.com.

Davis is a lanky ball handler whose athletic ability and crafty playing style make him explosive on both ends of the court. He possesses an impressive offensive skill set; able to create shots for both him and his teammates, as well as knocking down spot-up opportunities at an efficient rate. Defensively, Davis has proven to have great hands, finding ways to get into passing lanes and poke balls free consistently. He is an exciting and explosive addition for the Aztecs, who already have a strong backcourt coming back next year.

Davis, a team captain, led Modesto Christian as the primary ball handler in the 2021-22 campaign, averaging 17.0 points, 6.5 rebounds, 4.5 assists, and 2.6 steals per game, according to Maxpreps. He was very efficient offensively, completing the season shooting 52.4 percent from the field, 41.7 percent from the bonus distance, 88.6 percent from the line, and a 2.18:1 assist-to-turnover ratio.

He led Modesto Christian to a second-place finish at the 2022 CIF State Finals Open Division and an overall record of 30-6. Highlighting the playoff run was a 28-point performance in routing touted San Jose's Archbishop Mitty, 77-55, to reach the tournament's semifinals and was named to the All-Northern California basketball team in his junior year as well as the first-team All-Tri City Athletic League.

Davis chose the Aztecs over offers from 15 other schools including Washington and Ole Miss as well as Mountain West programs Wyoming. Boise State and Fresno State

Heide is a 6-9, 225-pound forward who is set to graduate from Mount Si High School in Snogualmie, Washington, at the conclusion of the school year. He is a three-star recruit who ranks No. 274 player in the nation according to PrepHoops, the No. 30 rated center in the country, and the No. 3 recruit out of the state of Washington, according to 247 Sports.

Heide is a lean big man who is a skilled interior player. His athleticism allows him to swallow up rebounds on both ends of the court, and his efficient offensive close to the basket is elite. Heide's defensive presence shows up in his block statistics, 2.3 per outing. He is a skilled big who can run the floor and contribute to the Aztecs fast-paced offense.

Heide's most productive year is his most recent, finishing his junior campaign averaging 14.5 points, 10.1 rebounds, and 2.3 blocks per game according to Maxpreps. He led Mount Si to an impressive 25-1 record on the year, including a 16-0 mark in 4A KingCo District play. Perhaps most impressive from Heide, apart from his double-double average, is his efficiency scoring the ball, shooting 71.0 percent from the field. Even more, the big man improved from his offensive totals as a sophomore significantly, more than doubling his point production which suggests he will continue to grow as a scorer within the Aztecs offense.

Heide chose the Aztecs over 13 other programs, including BYU, Iowa, and Loyola Chicago, as well as Mountain West programs Fresno State and New Mexico.

SEASON OPENERS

- With its 80-57 victory over Cal State Fullerton on November 7, San Diego State improved its record to 69-33 (.676) in season opening games, regardless of location.
- In its now 53rd season of Division I basketball, San Diego State is 34-19 (.642) in DI season-opening games.
- San Diego State has won its last 18 home openers, regardless of whether the game was the season opener.
- The Aztecs have won 10 consecutive season openers, regardless of location.

AZTECS PREDICTED TO FINISH FIRST IN MOUNTAIN WEST PRESEASON MEDIA POLL

- San Diego State has won an unprecedented 14 Mountain West titles in men's basketball (eight regular season & six tournament), six more than any other Mountain West program, and despite not winning either the regular season and tournament crowns in 2021-22, but returning four starters, has been predicted to finish in first by a poll of the media that regularly cover the conference.
- SDSU has been predicted to finish either first or second in the Mountain West media's preseason poll in each of the last nine years.
- It is also the 14th time in the last 18 years that San Diego State has been picked first or second in the Mountain West's preseason poll.
- San Diego State received 16 of a possible 20 first place votes.
- The Aztecs have garnered at least one first-place vote in the preseason poll in eight of the last nine years.
- Complete Mountain West media preseason predicted order of finish is located in the column on page 4.

BRADLEY AND TRAMMELL EARN PRESEASON MOUNTAIN WEST HONORS

In addition to SDSU being predicted to win its Mountain West-record 15th league title in 2022-23, a pair of Aztec players, Matt Bradley and Darrion Trammell, were included on the conference's list of preseason honors. Bradley was included on the All-MW Team and Trammell was named the Newcomer of the Year by the media who regularly cover the Mountain West.

- Last season, Bradley was second-team NABC All-District 17, Mountain West Newcomer of the Year (coaches & media), first-team All-MW (coaches), second-team All-MW (media), MW All-Tournament Team, Two-Time MW Player of the Week & ESPN National Player of the Week (March 7). NCAA March Madness Player of the Week (Match 7).
- Bradley's 542 points in 2021-22, are the 14th most in a single season in the program's Division I era (since the start of the 1970-71 campaign) and he led the team in points, was second in assists (85), and rebounds (174) and third in steals (33).
- Bradley is the second Aztec to be named to the preseason All-Mountain West in the last three seasons, joining Matt Mitchell who was named to the team prior to the 2020-21 campaign. Mitchell went on to be named the Mountain West Player of the Year and a first-team performer following that season.
- In 2021-22, Bradley was one of nine players in the nation and the second Aztec since the start of the 1996-97 season, to shoot at least 43.8 percent from the field (minimum 425 shots attempts) & 40.1 percent from the bonus distance (minimum 142 shot attempts).
- Trammell is one of four players in Division I who totaled at least 539 points, dished out at least 157 assists and had a 1.73:1 assist-to-turnover ratio last season, and if you add his 5-10 height to the mix, he is the only player to accomplish those statistics in 2021-22.
- Trammell ranked as the 5th most productive pick and roll scorer in the nation (6.9 ppg) according to Synergy Sports.
- Joining Malachi Flynn (2019-20) and Matt Bradley (2021-22). Trammell becomes the third Aztec in the last four seasons to be recognized by the media as the preseason Newcomer of the Year. Both Flynn and Bradley proved the prognosticators correct by earning the award when the season was complete.
- Complete Mountain West media preseason awards are located in the column on page 6.

2022-23 SAN DIEGO STATE ALPHABETICAL ROSTER

Most R	ecent Division Se	ason								
No.	Name	Pos.	Ht.	Wt.	Yr.	Exp.	PPG	RPG	APG	Hometown (High School/Previous School)
14	Cade Alger	F	6-9	195	Jr.	SQ	0.6	0.3	0.0	Oakdale, Calif. (Ripon Christian High/Seattle U)
33	Aguek Arop	F	6-7	225	*Sr.	4L	3.5	3.3	0.5	Omaha, Neb. (Omaha South High)
4	Jared Barnett	G	6-1	155	Sr.	1L	0.5	0.3	0.1	Los Angeles, Calif. (Westchester High)
20	Matt Bradley	G	6-4	220	*Sr.	1L	16.9	5.4	2.6	San Bernardino, Calif. (Wasatch Academy (Utah)/California)
42	Triston Broughton	G	6-4	190	Jr.	SQ	0.0	0.3	0.3	Ladera Ranch, Calif. (Tesoro High)
24	Tyler Broughton	G	6-4	190	Jr.	SQ	0.0	0.8	0.2	Ladera Ranch, Calif. (Tesoro High)
5	Lamont Butler	G	6-2	195	Jr.	2L	7.3	2.1	2.1	Moreno Valley, Calif. (Riverside Poly High)
21	Miles Byrd	G	6-7	175	Fr.	HS				Stockton, Calif. (Lincoln High)
11	Demarshay Johnson	Jr. F	6-10	235	R-Fr.	HS				Oakland, Calif. (Salesian College Prep)
0	Keshad Johnson	F	6-7	225	Sr.	3L	7.2	4.5	1.0	Oakland, Calif. (San Leandro High)
10	Cam Lawin	G	6-3	175	Fr.	HS				Chicago, Ill. (Orr Academy)
13	Jaedon LeDee^	F	6-9	240	Sr.	TR	5.8	3.9	0.3	Houston, Texas (The Kincaid School/Ohio State/TCU)
31	Nathan Mensah	F	6-10	230	*Sr.	4L	7.0	6.9	0.6	Labadi, Accra, Ghana (Findlay Prep (Nev.))
3	Micah Parrish^	G/F	6-6	200	Jr.	TR	12.1	6.0	1.4	Detroit, Mich. (River Rouge High/Oakland University)
25	Elijah Saunders	F	6-8	240	Fr.	HS				Phoenix, Ariz. (Sunnyslope High)
2	Adam Seiko	G	6-3	210	*Sr.	4L	5.3	2.0	0.9	Boston, Mass. (Sierra Canyon High (Calif.))
12	Darrion Trammell	^ G	5-10	175	Sr.	TR	17.4	3.8	5.1	Marin City, Calif. (St. Ignatius High/City College of San Francisco/Seattle U)

^ - Stats from the final full season at his previous Division I institution. * - utilizing the extra year of eligibility offered by the NCAA due to COVID-19. + - Will sit out the 2021-22 season due to NCAA transfer rules

2021-22 SAN DIEGO STATE NUMERICAL ROSTER

Most R	Most Recent Division I Season												
No.	Name	Pos.	Ht.	Wt.	Yr.	Exp.	PPG	RPG	APG	Hometown (High School/Previous School)			
0	Keshad Johnson	F	6-7	225	Sr.	3L	7.2	4.5	1.0	Oakland, Calif. (San Leandro High)			
2	Adam Seiko	G	6-3	210	*Sr.	4L	5.3	2.0	0.9	Boston, Mass. (Sierra Canyon High (Calif.))			
3	Micah Parrish	G/F	6-6	200	Jr.	TR	12.1	6.0	1.4	Detroit, Mich. (River Rouge High/Oakland University)			
4	Jared Barnett	G	6-1	155	Sr.	1L	0.5	0.3	0.1	Los Angeles, Calif. (Westchester High)			
5	Lamont Butler	G	6-2	195	Jr.	2L	7.3	2.1	2.1	Moreno Valley, Calif. (Riverside Poly High)			
10	Cam Lawin	G	6-3	175	Fr.	HS				Chicago, Ill. (Orr Academy)			
11	Demarshay Johnson	Jr. F	6-10	235	R-Fr.	HS				Oakland, Calif. (Salesian College Prep)			
12	Darrion Trammell	G	5-10	175	Sr.	TR	17.4	3.8	5.1	Marin City, Calif. (St. Ignatius High/City College of San Francisco/Seattle U)			
13	Jaedon LeDee	F	6-9	240	Sr.	TR	5.8	3.9	0.3	Houston, Texas (The Kincaid School/Ohio State/TCU)			
14	Cade Alger	F	6-9	195	Jr.	SQ	0.6	0.3	0.0	Oakdale, Calif. (Ripon Christian High/Seattle U)			
20	Matt Bradley	G	6-4	220	Sr.	1L	16.9	5.4	2.6	San Bernardino, Calif. (Wasatch Academy (Utah)/California)			
21	Miles Byrd	G	6-7	175	Fr.	HS				Stockton, Calif. (Lincoln High)			
24	Tyler Broughton	G	6-4	190	Jr.	SQ	0.0	0.8	0.2	Ladera Ranch, Calif. (Tesoro High)			
25	Elijah Saunders	F	6-8	240	Fr.	HS				Phoenix, Ariz. (Sunnyslope High)			
31	Nathan Mensah	F	6-10	230	*Sr.	4L	7.0	6.9	0.6	Labadi, Accra, Ghana (Findlay Prep (Nev.))			
33	Aguek Arop	F	6-7	225	*Sr.	4L	3.5	3.3	0.5	Omaha, Neb. (Omaha South High)			
42	Triston Broughton	G	6-4	190	Jr.	SQ	0.0	0.3	0.3	Ladera Ranch, Calif. (Tesoro High)			

^ - Stats from the final full season of competition at previous Division I institution

* - Utilizing extra year of eligibility offered by the NCAA due to COVID-19

Head Coach: Assistant Coaches:

Assistant to the Head Coach: Assistant A.D. - Director of Operations: Director of Player Development: Graduate Assistant: Brian Dutcher (Minnesota, 1982), Sixth Season (24th Season Overall at SDSU) David Velasquez (San Diego State, 2007), 10th Season (21st Season Overall at SDSU) Chris Acker (Chaminade, 2004), Fourth Season (Fourth Season Overall at SDSU) JayDee Luster (Wyoming, 2011) Second Season (Second Season Overall at SDSU) Mark Fisher (Michigan, 2001), 10th Season (21st Season Overall at SDSU) Matt Soria (San Diego State, 2002), 16th Season (23rd Season Overall at SDSU) JD Pollock (Kennesaw State, 2009), Sixth Season (Sixth Season Overall at SDSU) Ali Tavakol (San Diego State, 2022) First Season (First Season Overall at SDSU)

PRONUNCIATIONS

Cade **Alger** AL-jer (like Alger Hiss)

Aguek Arop uh-GWUK uh-ROPE Triston & Tyler **Broughton** BROUGHT-in **Keshad** Johnson

KEY-shawd

Jaedon LeDee JAY-den

Nathan Mensah

MEN-suh

Jaedon LeDee JAY-den

Nathan Mensah

MEN-suh

Micah Parrish MIKE-uh

Elijah Saunders ee-LIE-zhah SAWN-ders Adam **Seiko** SAY-ko

Darrion Trammell DAIRY-on truh-MEL

SDSU BROADCAST ROSTER San Diego State vs. New Mexico | Steve Fisher Court at Vieias Arena | San Diego, Calif. | Januarv 14, 2023



0 Keshad Johnson Forward 6-7, 225, Senior - 3L Oakland, Calif. San Leandro High PPG: 7.1 RPG: 3.8 APG: 0.8 FG%: 51.8 3FG: 22.7 FT%: 63.9



#4 Jared Barnett Guard 6-1, 155, Senior - SQ Los Angeles, Calif. Westchester High PPG: 1.0 RPG: 1.0 APG: 1.0 FG%: 20.0 3FG%: 50.0 FT%:



#12 Darrion Trammell Guard 5-10, 175, Senior - TR Marin City, Calif. Saint Ignatius High/Seattle U

PPG: 12.1 RPG: 2.5 APG: 3.8 FG%: **38.0** 3FG%: **38.8** FT%: **81.4**



20 Matt Bradley Guard

6-4, 220, Senior - TR San Bernardino, Calif. Wasatch Academy/California PPG: 13.5 RPG: 4.4 APG: 1.9 FG%: 42.3 3FG%: 37.5 FT%: 80.4



#31 Nathan Mensah

Assistant Coach

Forward 6-10, 230, Senior - 4L Labadi, Accra, Ghana Findley Prep (Nev.) PPG: 6.5 RPG: 6.1 BPG: 1.5 FG%: 52.6 3FG%:100.0 FT%: 71.9



Dave Velasquez 10th season (237-81, 125-39 MW) **Defensive emphasis** 21st season overall at SDSU In 2002-03 was a student manager, then head manager, walk-on, scholarship athlete, director of player development and now AC













2 Adam Seiko

Guard 6-3, 210, Senior - 4L Boston, Mass. Sierra Canyon High (Calif.) PPG: **6.1** RPG: **1.8** APG: **0.7** FG%: **50.0** 3FG%: **48.9** FT%: **72.2**

#5

Lamont Butler

Guard 6-2, 195, Junior - 2L Moreno Valley, Calif. **Riverside Poly High**

PPG: 9.6 RPG: 2.0 APG: 2.9 FG%: 47.2 3FG%: 36.0 FT%: 65.5

#13 Jaedon LeDee

Forward 6-9, 240, Senior - TR Houston, Texas The Kinkaid School/Ohio State/TCU PPG: 7.4 RPG: 5.3 APG: 1.1 FG%: 46.4 3FG%: 0.0 FT%: 78.8

Miles Byrd Guard 6-7,175, Freshman - HS Stockton, Calif. Lincoln Hiah PPG: 4.3 RPG: 0.5 APG: 1.5 FG%: 53.8 3FG%: 28.6 FT%: 50.0

33 Aquek Arop Forward 6-6, 220, Senior - 4L Omaha, Neb. Omaha South High PPG: 4.3 RPG: 2.3 APG: 0.9 FG%: 73.8 3FG%: 0.0 FT%: 37.5


Assistant Coach Chris Acker 4th season (89-19, 48-8 MW) Offensive emphasis 8th season as a Division 1 AC In 6 seasons as HC at Citrus College (92-9), and led Citrus to a California state title in 2008













#3

Micah Parrish Guard

6-6, 200, Junior - TR Detroit, Mich. River Rogue High/Oakland PPG: 7.3 RPG: 2.9 APG: 0.6 FG%: 41.1 3FG%: 36.2 FT%: 72.0

#11

Demarshay Johnson Jr. Forward 6-10, 235, Redshirt Freshman - HS Oakland, Calif. Salesian College Prep PPG: 2.7 RPG: 1.3 APG: 0.3 FG%: 60.0 3FG%: - FT%:100.0

#14

Cade Alaer Forward 6-9, 195, Junior - SQ Ripon, Calif. Ripon Christian High/Seattle U PPG: 2.0 RPG: 0.7 APG: 0.0 FG%: **50.0** 3FG%: **50.0** FT%:

25 Elijah Saunders Forward 6-8, 240, Freshman - HS Phoenix, Ariz. Sunnyslope High PPG: 1.5 RPG: 1.6 APG: 0.9 FG%: 26.7 3FG%: 22.2 FT%: 40.0

Head Coach

Brian Dutcher 6th season (132-43, 70-22 MW) Honors USA Today National Coach of the Year 2x NABC Division I District 17 Coach of the Year IISBWA District IX Couch of the Year 2x MW Coach of the Year Naismith Coach of the Year Finalist

Assistant Coach

JayDee Luster 2nd season (36-12, 17-4 MW) **Recruiting emphasis** 7th season as a Division I AC



BRIAN DUTCHER

Head Coach Sixth Season • 24th Season Overall at SDSU • Minnesota, 1982

Brian Dutcher enters his sixth season as San Diego State head men's basketball coach, building on the previous five years in which he led the Aztecs to five title games in Mountain West tournament, its conference-record 11th, 12th, 13th & 14th Mountain West crowns, and to a bid to the NCAA tournament three times. He is the only coach in the 101-year history of San Diego State men's basketball to win at least 20 games in each of his first five seasons. His 119 victories in five seasons (119-40) are the most for any Division I head coach whose first year guiding his current program was 2017-18 and the accompanying win percentage, 74.8 percent, is the highest for any head basketball coach in San Diego State history.

Dutcher has been recognized twice, following the 2019-20 and 2020-21 seasons, with Mountain West Coach of the Year honors and was the National Association of Basketball Coaches (NABC) Division I District 17 Coach of the Year in both those years as well. In addition, Dutcher earned USA Today National Coach of the Year and United States Basketball Writers Association (USBWA) District IX Coach of the Year distinction following the 2019-20 campaign and was one of five finalists for the 2020 Werner Ladder Naismith Men's College Coach of the Year Award.

His teams have faced top-25 ranked opponents on 15 occasions and posted a 9-6 record (60.0 percent) and includes wins over Gonzaga, UCLA and Arizona State as well as Nevada (four times) and Colorado State (twice). Since the start of the 2018-19 season, his Aztecs are 4-2 against Pac-12 opponents and 8-4 in multi-team events in season. Since the start of the 2017-18 season, SDSU has the 14th best home win percentage in the nation (88.3 percent), and in the last three years, San Diego State has posted a 91.1-win percentage (41-4) in Viejas Arena, the ninth best in the nation.

The team's success on the court is reflected in the honors his players have earned under his tutelage. In 2020 Malachi Flynn was a consensus All-American, the third Aztecs to earn that honor and the following season Matt Mitchell was recognized by the Associated Press with the All-American moniker.

San Diego State put a player on the USBWA's All-District IX first team in 2020 (Flynn) and 2021 (Mitchell). The NABC has bestowed its All-District 17 honors seven times to an Aztec in the last five years. In 2019, Jalen McDaniels earned first team designation. Flynn, Yanni Wetzell were first team and Mitchell was second team in 2020. In 2021, Mitchell and Jordan Schakel earned first team and second team honors, respectively and in 2022 Matt Bradley was a second team performer.

Within the Mountain West, Flynn was named the 2020 Mountain West Male Athlete of the Year, Player of the Year, Defensive Player of the Year, Newcomer of the Year and a member of the All-Defensive Team. In the same season, KJ Feagin was named to the all-defensive team and one year prior, Jeremy Hemsley was included on the league's all-defensive team. In 2021, Mitchell earned Mountain West Player of the Year, first team All-Mountain West and inclusion on the all-defensive team along with Nathan Mensah. In 2022, Mensah was the Mountain West Defensive Player of the Year and a member of the all-defensive team. Stadley was the Newcomer of the Year. Chad Baker-Mazara was named the Sixth Man of the Year and Lamont Butler garnered all-defensive team honors.

His players have earned 14 all-Mountain West designations and 15 player of the week honors. Two Aztecs, Trey Kell in 2018 and Mitchell in 2021, were named Mountain West tournament MVP among 10 SDSU players who have been included on the league's all-tournament team. In his five seasons, his charges have garnered 14 league all-academic team distinctions with Flynn being named to the 2020 NABC Honors Court.

The 2021-22 campaign featured a 23-9 record and SDSU's second straight appearance in the NCAA tournament and its second consecutive single-digit seed, No. 8. Six of its nine losses were by 6 points or less and after Dec. 8, 2021, five of the team's six defeats were by six points or less. Twice during that stretch, the Aztecs defeated nationally ranked Colorado State.

The team's No. 2 ranking in KenPom's adjusted defensive efficiency was the best for a Dutcher coached team and matched the program's best rating since the start of the 2006-07 season (the team was No. 2 following the 2010-11 campaign). Among its national rankings, SDSU was No. 2 in scoring defense, No. 4 in field goal percentage defense, No. 25 in 3-point field goal percentage defense and No. 32 in blocks per game.

The defensive success was in part due to Mountain West Defensive Player of the Year Nathan Mensah. The Acrra, Ghana native averaged 2.2 blocks per game to lead the Mountain West, totaled a career-high 71 blocks for the season, and was No. 5 in offensive rebounds, No. 7 in total rebounds and No. 13 in defensive boards.

Offensively, the team was led by first year player Matt Bradley, who transfered into the program in the summer of 2021. The Mountain West Newcomer of the Year and first-team all-league designee, led the team in virtually every offensive statistical category, including points (542), field goals (186), 3-pointers (57) and free throws (113).

In 2020-21, he guided San Diego State to the Mountain West regular-season and tournament crowns and earned a No. 6-seed in the NCAA tournament. The Aztecs went 23-5 and finished the regular season ranked No. 7 in field goal percentage defense (.387), No. 8 in scoring defense (60.6), No. 12 in scoring margin (+13.5), No. 14 in total steals (233), and No. 16 in turnover margin (+3.9) nationally. Among the Mountain West teams, San Diego State led the league in turnovers forced (15.15), steals per game (8.19), assist-to-turnover ratio (1.25:1), three-point field goal percentage (.381), field goal percentage defense, scoring defense, scoring margin, turnover margin and total steals. The team posted a 14-game win streak, which is the fourth longest in school history and is the third of at least nine games under Dutcher.

The 2019-20 squad ripped off a program-record 26-straight wins to open the season and peaked, for eight weeks, at a No. 4 ranking in both national polls, before finishing the regular season at No. 6. The Aztecs went 30-2, including 17-1 in Mountain West play.

In program history, his team's 30 wins in 2019-20 are the third most in a season and its two defeats are the fewest. SDSU's 17 wins in conference play are the most in program history, and its one loss is the fewest in the Aztecs' Division I era and equals the fewest since 1926-27, when it moved from junior college competition to the National Association of Intercollegiate Athletics (NAIA). San Diego State opened the 2019-20 league slate with a 15-game

winning streak, which set a new Mountain West record.

Led by junior guard and consensus second-team All-American Malachi Flynn, the team won the Continental Tires Las Vegas Invitational with a blowout victory over Creighton and a 16-point comeback win against Iowa in the championship game. A month later, three days after Utah defeated then No. 6 Kentucky, the Aztecs handed the Utes a 28-point drubbing in the Basketball Hall of Fame Classic.

With the expected return for the postseason of forward Nathan Mensah, who had been sidelined for the final 19 games of the year, San Diego State was poised for a deep run in the NCAA Tournament. The Aztecs were projected to be either a No. 1 or No. 2 seed and some felt were a Final Four team, but the corona virus pandemic put an end to the postseason and fans were left to wonder what could have been.

In 2017-18, his first season as head coach, he was the only Division I coach to guide his team to the NCAA Tournament after going 22-10 in the regular season, including winning the 2018 Mountain West Tournament championship.

Over the course of his 23 years at San Diego State, Dutcher has helped the Aztecs reach the postseason 16 times, including 11 trips to the NCAA tournament, win a conference-best 14 Mountain West titles and record 17 seasons of at least 20 victories.


Since 2008-09, SDSU has twice advanced to the NCAA Sweet 16 (2011, 2014) and NIT semifinal (2009, 2016), won at least 25 games eight times and captured 11 MW championships (seven regular season, four tournament).

In his first year on The Mesa (1999-00) the Aztecs won only five games, but improved upon their win total from the season before. After that, San Diego State posted a 14-14 record in 2000-01, before winning the 2002 MW Championship, earning an NCAA tournament bid, and finishing with a 21-12 record. The 2002-03 campaign saw SDSU receive an NIT invitation, which culminated in the program's first Division I postseason victory.

After helping attract the program's first McDonald's All-American to the 2002-03 squad, Dutcher assisted in securing the signatures of future starters and all-league performers Brandon Heath and Marcus Slaughter. The duo started their first two seasons on The Mesa, leading to the 2005-06 campaign that produced the school's first MW regular-season and tournament title sweep. The Aztecs advanced to the NCAA tournament and ultimately won a then-school-record 24 games. That appearance led to a string of 10 consecutive postseason berths.

Brian Dutcher Year-By-Year (Division I Only)

						1-		
		Overall			erence			
Year	School (Position)	W-L	Pct.	W-L	Pct.	Postseason/Championships		
10 Seasons	at Michigan (AC)	233-98	.704	111-67	.624	8 NCAAs, 10 Postseason Appearances		
						NCAA Champion (1989), NCAA Runne		
						Up (1992, 93)		
		Ove	rall	Confe	erence			
Year	School (Position)	W-L	Pct.	W-L	Pct.	Postseason/Championships		
1999-00	SDSU (Asst. HC)	5-23	.179	0-14	.000			
2000-01	SDSU (Asst. HC)	14-14	.500	4-10	.286			
2001-02	SDSU (Asst. HC)	21-12	.636	7-7	.500	NCAA 1st round; MW Tournament		
2002-03	SDSU (Asst. HC)	16-14	.533	6-8	.429	NIT second round		
2003-04	SDSU (Asst. HC)	14-16	.467	5-9	.357			
2004-05	SDSU (Asst. HC)	11-18	.379	4-10	.286			
2005-06	SDSU (Asst. HC)	24-9	.727	13-3	.813	NCAA 1st Round; MW RS, Tournament		
2006-07	SDSU (Asst. HC)	22-11	.667	10-6	.625	NIT 2nd Round		
2007-08	SDSU (Asst. HC)	20-13	.606	9-7	.563	NIT 1st Round		
2008-09	SDSU (Asst. HC)	26-10	.722	11-5	.688	NIT Semifinals		
2009-10	SDSU (Asst. HC)	25-9	.735	11-5	.688	NCAA 1st Round; MW Tournament		
2010-11	SDSU (Asst. HC)	34-3	.919	14-2	.875	NCAA Sweet 16; MW RS, Tournament		
2011-12	SDSU (HCIW)	26-8	.765	10-4	.714	NCAA 2nd Round; MW RS		
2012-13	SDSU (HCIW)	23-11	.676	9-7	.563	NCAA 3rd Round		
2013-14	SDSU (HCIW)	31-5	.861	16-2	.889	NCAA Sweet 16; MW RS		
2014-15	SDSU (HCIW)	27-9	.750	14-4	.778	NCAA 3rd Round; MW Co-RS		
2015-16	SDSU (HCIW)	28-10	.737	16-2	.889	NIT Semifinals; MW RS		
2016-17	SDSU (HCIW)	19-14	.576	9-9	.500			
18 Seasons	as Asst. Coach	386-209	.648	168-114	.596	8 NCAAs, 13 Postseason Appearances		
2017-18	SDSU (HC)	22-11	.667	11-7	.611	NCAA 1st Round; MW Tournament		
2018-19	SDSU (HC)	21-13	.617	11-7	.611			
2019-20	SDSU (HC)	30-2	.966	17-1	.944	MW Regular Season (postseason canceled		
2020-21	SDSU (HC)	23-5	.821	14-3	.824	NCAA 1st Round, MW RS & Tourname		
2021-22	SDSU (HC)	23-9	.719	13-4	.765	NCAA 1st Round		
2022-23	SDSU (HC)	13-3	.813	4-0	1.000			
5+ Season	as SDSU HC	132-43	.754	70-22	.761	3 NCAA, 4 MW Titles		
23+ Seasor	ns at SDSU	518-252	.673	238-136	.635	11 NCAAs, 16 Postseason Appearance		
		Overall			erence			
		W-L	Pct.	W-L	Pct.	Postseason		
nn. c	n Career Totals	751-350	.682	350-203	.633	19 NCAAs, 26 Postseason Appearance		



n		
ч	010	1
		L

r UIII S	
Season	12 vs. Saint Mary's (12/10/22)
Career	15 vs. Wyoming (1/30/21)

Rebounds

Season	7 vs. Arkansas (11/23/22)
Career	13 vs. San Jose State (2/8/21)

221212	
ason	2 vs. Nevada (1/10/23)
	2 vs. Kennesaw State (12/12/22)
	2 vs. UC Irvine (11/29/22)
	2 vs. Ohio State (11/21/22)
	2 vs. Cal State Fullerton (11/7/22)
reer	4 vs. UC San Diego (12/22/21)

Field Goals

6

Season	5 vs. Saint Mary's (12/10/22) 5 at Stanford (11/15/22)
Career	6 at Fresno State (2/19/22) 6 vs. New Mexico (1/31/22) 6 vs. UC San Diego (12/22/21) 6 vs. Wyoming (1/30/21)

Field Goals Attempted

Season	9 vs. UC San Diego (12/20/22)
Career	12 vs. Texas Southern (11/5/19)

Three-Point Field Goals

Season	1 vs. Nevada (1/10/23)
	1 at Wyoming (1/7/23)
	1 vs. Saint Mary's (12/10/22)
	1 vs. UC Irvine (11/29/22)
	1 at Stanford (11/15/22)
Career	3 vs. UC Irvine (11/27/20)

Three-Point FG Attempted

Season	3 vs. Nevada (1/10/23)
	3 vs. UC Irvine (11/29/22)
	3 at Stanford (11/15/22)
Career	7 vs. Texas Southern (11/5/19)

Free Throws

ison	3 vs. Air Force (12/28/22)
	3 vs. UC San Diego (12/20/22)
	3 vs. Kennesaw State (12/12/22)
	3 vs. UC Irvine (11/29/22)
reer	6 vs. San Jose State (2/25/22)

Free Throws Attempter

Season	6 vs. UC Irvine (11/29/22)
Career	6 vs. UC Irvine (11/29/22)
	6 vs. San Jose State (2/25/22)
	6 vs. Colorado State (1/8/22)

Steals

Cai

Season	3 vs. Nevada (1/10/23)
Career	3 vs. Nevada (1/10/23)
	3 at Colorado State (2/4/22)
	3 vs. Texas Southern (11/5/19)

Blocked Shot

Season	1 vs. Nevada (1/10/23)
	1 vs. Air Force (12/28/22)
	1 vs. UC San Diego (12/20/22)
	1 vs. Occidental (12/2/22)
	1 vs. UC Irvine (11/29/22)
	1 vs. Arkansas (11/23/22)
Career	3 at Nevada (3/5/22)
	3 vs. UC San Diego (12/22/21)

Minutes Played

Season	35:16 vs. Arkansas (11/23/22)
Career	42:06 vs. Fresno State (3/3/22)

JOHN	JOHNSON CAREER STATISTICS																		
Year	G-GS	MinAvg.	FG-FGA	Pct.	3P-3PA	Pct.	FT-FTA	Pct.	OR	DR	Reb	Avg.	PF-D	AT	TO	BS	ST	Pts	Avg.
19-20	18-0	107-5.9	12-34	.353	4-18	.222	6-16	.375	12	18	30	1.7	12-0	4	8	1	5	34	1.9
20-21	24-0	321-13.4	33-73	.452	7-21	.333	22-40	.550	25	61	86	3.6	26-1	16	12	13	6	95	4.0
21-22	32-32	762-23.8	88-159	.553	6-33	.182	47-73	.644	43	101	144	4.5	39-0	32	37	20	21	229	7.2
<u>22-23</u>	15-0	218-14.5	31-42	.738	0-3	.000	3-8	.375	17	17	34	2.3	30-0	14	11	2	10	65	4.3
TOTAL	113-7	1,542-13.6	170-338	.503	8-46	.174	53-103	.515	146	149	295	2.6	182-1	78	89	35	74	401	3.5

His 65 consecutive games played for SDSU rank No. 2 on the team among active players (No. 1 - Nathan Mensah, 76 games).

In his career, when he grabs at least 4 rebounds in a game the Aztecs are 33-8, and he averages 7.5 points, 5.8 rebounds and 1.0 assists in those games.

Shot 50.0 percent or better from the floor in 12 of the final 13 games of the 2021-22 season and 23 of his last 29 overall where he is 82-of-144 (56.9 percent) from the floor and



As a Senior (2022-23 Season)

As a Junior (2021-22 Season)

his first MW Player of the Week honor.

range, and 22-of-40 (55.0 percent) from the line.

As a Sophomore (2020-21 Season)

his career to that point.

in a loss to BYU (12/18).

points and 10 rebounds.

(12/18).

Trending

SDSU is 23-6.

14 points vs. UC Irvine (11/27).

As a Freshman (2019-20 Season)

Stanford (11/15).

five aames.

• Has a 72-17 record games in which he has appeared in his college career.

Tallied 10 points vs. UC Irvine, his second consecutive game with 10 points.

Season-high 12 points vs. SMC (12/10), where he knocked down a season-best 5 FGs.

A starter in all 32 games after coming off the bench in the first 42 of his career.

Second double double (14 points, 10 rebounds) came against New Mexico (1/31).

Appeared in 24 games, all off the bench, averaging 4.0 points and 3.6 rebounds.

Appeared in 18 games, all off the bench, averaging 1.9 points and 1.7 rebounds.

Appeared in the first five games of the season, the longest streak of the year for him. Launched a season-high 12 shots, including seven three pointers against Texas Southern.

Committed more than one turnover in only 1-of-18 games in which he played. Twice, against Texas Southern and at New Mexico, hit a season-best three field goals.

Averaged 7.2 points, 4.5 rebounds & 1.0 assists in 23.8 minutes per game.

In the 27 career games in which he has grabbed multiple offensive boards, SDSU is 22-7.

Recorded his first double-digit scoring game of the season and 13th of his career, 11 points, at

Totaled 10 points vs. Arkansas in a season-high 35 minutes and has shot .500+ FG% in the last

Shot a career-best 88-of-159 (55.3 percent) from the field, including 6-of-33 (18.2 percent) from beyond the arc, but was 5-of-11 (54.6 percent) in the final 10 games of the season. Established career-best in nearly every statistical category, including field goal percentage. Reached double figure scoring 10 times after achieving the mark twice in his first two seasons. Recorded his first double double (10 points & 11 rebounds) vs. UNLV (1/1) and in doing so collected

Shot 33-of-73 (45.2 percent) from the floor, including 7-of-21 (33.3 percent) from three-point

Appeared in the last 17 games of the season, the longest streak of consecutive games played in

Enjoyed his first two double-digit scoring games - a career-high 15 points vs. Wyoming (1/30) and

Totaled six games of multiple offensive rebounds and 10 games of four or more defensive boards.

In his first 22 career games, went 22-0, at the time the third longest streak in the nation, snapped

Made his collegiate debut against Texas Southern on Nov. 5, 2019, recording season-highs of seven

Played at least 12 minutes in a contest three times, with a season-high 21 vs. San Diego Christian

In the last six games is averaging 7.9 pts., on 48.8 percent shooting and is grabbing 3.7 rebounds. Has one or fewer turnovers in 49 career games and in those games San Diego State has a 38-11 record.

As starter in the last 48 games (36-12) after coming off the bench in his first 42 games (37-5) as an Aztec.

Played double digit minutes in 18-of-24 contests, with a career-high 22 vs. Wyoming (1/30).

Quick Hits

• **KESHAD JOHNSON** (KEY-shawd)

FORWARD • 6-7 • 225 • SENIOR - 3L OAKLAND, CALIF. (SAN LEANDRO HIGH)

2021-22 Mountain West Player of the Week (Jan. 3)

2022-23 GAME-BY-GAME STATISTICS Component The prototypical Aztec wing with strength, speed and the ability to play above and finish at the rim. Opponent CAL STATE FULLERTON 3FG FT O-D-R PF

	BRIGHAM YOUNG	*	7	2-3	0-0	0-0	1-1-2	2	4	0	0	0	0
	at Stanford	*	24	5-8	1-3	0-1	0-2-2	0	11	0	1	1	0
	vs. Ohio State	*	22	2-4	0-1	2-3	1-4-5	1	6	2	0	0	0
	vs. Arizona	*	16	3-6	0-0	2-3	4-1-5	2	8	0	1	0	0
	vs. Arkansas	*	35	4-6	0-1	2-3	1-6-7	5	10	1	1	0	1
	UC IRVINE	*	26	3-5	1-3	3-6	1-3-4	3	10	1	2	1	1
	OCCIDENTAL	*	15	3-3	0-0	0-0	4-1-5	1	6	1	1	0	1
	TROY	*	14	0-3	0-2	0-0	0-2-2	0	0	0	2	0	0
	vs. Saint Mary's	*	20	5-6	1-2	1-1	1-3-4	0	12	0	0	1	0
	KENNESAW STATE	*	20	2-2	0-0	3-4	3-3-6	1	7	2	0	0	0
	UC SAN DIEGO	*	20	3-9	0-2	3-4	3-2-5	2	9	0	1	1	1
	AIR FORCE	*	24	3-6	0-1	3-5	2-3-5	2	9	1	1	1	1
	at UNLV	*	12	0-2	0-1	0-0	0-1-1	3	0	0	4	0	0
	at Wyoming	*	17	3-8	1-2	0-0	0-2-2	2	7	0	0	0	0
	NEVADA	*	26	4-8	1-3	2-2	0-3-3	1	11	2	0	3	1
	NEW MEXICO												
	at Colorado State												
	at Air Force												
	UTAH STATE												
	SAN JOSE STATE												
	at Nevada												
	BOISE STATE												
	at Utah State												
Ĺ	UNLV												
	at Fresno State												
	COLORADO STATE												
	at New Mexico												
	at Boise State												
	WYOMING												

MISCELLANEOUS STATS/SAN DIEGO STATE RECORD

2022-2	3 Season		Career	
Category	Games	SDSU W/L	Games	SDSU W/L
Double-Figure Scoring	5	3-2	17	15-2
15-Point Games	0	0-0	1	1-0
Double-Figure Rebounding	0	0-0	4	4-0
Dobuble Doubles	0	0-0	2	2-0
Led SDSU in Scoring	0	0-0	1	1-0
Led SDSU in Rebounding	2	1-1	12	9-3
Led SDSU in Assists	0	0-0	2	2-0
Multiple Steals	1	1-0	9	8-1
One Turnover or Less	13	12-3	73	59-14

Current	Long
65	65*
2	21
1	3
2	27

Points	
Season	20 vs. Occidental (12/2/22)
Career	20 vs. Occidental (12/2/22)
Reboun	ıds
Season	5 vs. Ohio State (11/21/22)
Career	7 at UNLV (1/1/22)

Assists

Season Career	3 at Wyoming (1/7/23) 5 vs. San Jose State (2/8/21) 5 at Air Force (1/22/21)
	5 at Air Force (1/22/21)

Field Goals

 Season
 7 vs. Occidental (12/2/22)

 Career
 7 vs. Occidental (12/2/22)

Field Goals Attempted

 Season
 11 vs. Occidental (12/2/22)

 Career
 11 vs. Occidental (12/2/22)

Three-Point Field Goals

 Season
 6 vs. Occidental (12/2/22)

 Career
 6 vs. Occidental (12/2/22)

Three-Point FG Attempted

 Season
 9 vs. Occidental (12/2/22)

 Career
 9 vs. Occidental (12/2/22)

Free Throws

Season 3 vs. Cal State Fullerton (11/7/22) Career 6 vs. Pepperdine (12/6/20)

Free Throws Attempted

Season 4	4 at UNLV (12/31/22)
Career 8	8 - 2x; last: vs. Colorado St. (3/11/22)

<u>Steals</u>

 Season
 2 vs. Troy (12/5/22)

 Career
 3 vs. Jackson State (11/27/18)

Blocked Shots

Season	
Career	1 at New Mexico (2/5/19)

Minutes Played

Season	28:52 at Wyoming (1/7/23)
Career	38:06 at UNLV (1/1/22)

IN THE SDSU RECORD BOOK

- **CAREER**
- Conference Victories

 No. 1 55

 Victories

 No. 5 102

 3-Point Field Goal Percentage

 No. 6 .3928

 Games

 No. 9 132

 3-Point Field Goals

 No. 16 121

 3-Point Field Goal Attempts
- <u>3-Point Field Goal Attempts</u> No. 18 - 308

SINGLE SEASON

3-Point Field Goal Percentage No. 19 - .4042 (2021-22)

SEIKO CAREER STATISTICS

SEIK	<u>u cari</u>	<u>tek siaiis</u>																	
Year	G-GS	MinAvg.	FG-FGA	Pct.	3P-3PA	Pct.	FT-FTA	Pct.	OR	DR	Reb	Avg.	PF-D	AT	TO	BS	ST	Pts	Avg.
18-19	32-0	389-12.2	17-40	.425	14-33	.424	21-28	.750	3	28	31	1.0	27-0	20	19	1	9	69	2.2
19-20	29-0	359-12.4	28-65	.431	20-54	.370	7-9	.778	4	26	30	1.0	27-0	16	10	0	10	83	2.9
20-21	27-7	542-20.1	34-98	.347	27-82	.329	18-23	.783	6	48	54	2.0	39-0	37	19	0	15	113	4.2
21-22	29-7	681-23.5	50-121	.413	38-94	.404	15-22	.682	7	50	57	2.0	29-0	27	24	0	15	153	5.3
<u>22-23</u>	15-0	293-19.5	28-56	.500	22-45	.489	13-18	.722	5	22	27	1.8	14-0	10	11	0	7	91	6.1
TOTAL	132-14	2,264-17.2	157-380	.413	121-308	.393	74-100	.740	25	174	199	1.5	136-0	110	83	1	56	509	3.9



row in the 2018-19 season.

attempts, in a game.

As a Senior in 2022-23

Stanford (11/15).

Maui Invitational

As a Senior in 2021-22

As a Junior in 2020-21

As a Sophomore in 2019-20

As a Redshirt Freshman in 2018-19

(also: Al Faux, John Sharper & Jordan Schakel).

On pace for the finest shooting season of his career.

Has at least one 3-pointer in 11-of-15 appearances this season.

•

•

•

•

.

•

Trending

minutes of action vs. Occidental (12/2).

total of double digit games (from 3 to 9).

3-pointers vs. UC San Diego (12/22).

from beyond the arc (minimum: 50 field goals).

His calling card is "3 and D"... 3-pointers and defense.

Quick Hits

.

2 • ADAM SEIKO (SAY-ko)

GUARD • 6-3 • 210 • SENIOR - 4L BOSTON, MASS. (SIERRA CANYON HIGH (CALIF.))

Utilizing the extra year of eligibility offered by the NCAA due to the COVID-19 pandemic.

Made 10 consecutive 3-pointers over the course of three games (from Cal State Fullerton (12/22/21) to UC San Diego (12/28/21). At the time, the only player to reach double-digit con-

secutive made 3-pointers in 2021-22 and the first to do it since Kyle Guy (Virginia) made 11 in a

121-of-157 career buckets (77.1 percent) have been from distance and 308-of-380 shots (81.1)

percent) have come from beyond the three-point line & is one of 12 active players in Division I to

have made at least 77.1 percent of his buckets from the bonus distance (minimum 120 3-pointers).

Competed for the Ugandan National Team in AfroBasket 2021 & in 5 games, averaged 13.0 points

His 4-of-4 shooting from beyond the arc vs. Saint Mary's (12/17/21) marks the ninth time in the

Dutcher/Fisher era that an SDSU player has been perfect from three-point range, minimum four

Totaled a then season-best 8 points, including his first game of the year with multiple triples, at

Shot 66.7 percent (6-of-9) from the floor, 40.0 percent (2-of-5) from distance, w/ 8 rebs at 2022

Scored a career-high 20 points and shot 66.7 percent (6-of-9) from bonus distance in just 18

One of two players in the Mountain West to have at least 76 percent of his total field goals coming

Three consecutive double digit scoring games, the longest of his career, started with three straight

Made seven starts in 29 total appearances, playing a career-high 23.5 minutes per game. Reached double-digit scoring six times and the Aztecs were 6-0 in those games, tripling his career

• Appeared in 27 games and earned the first start of his career vs. Colorado State (1/2).

Hit a career-high 26 3-pointers & had seven games in which he hit multiple threes.

A team high 71.4 percent of his field goals were from the bonus distance (20-of-28).

Maui Invitational (MJMI), including going 3-for-5 (.600) from three-point range.

Appeared in 29 games off the bench, including a career-high 23 straight from Nov. 22-to-Feb. 22.

Made his collegiate debut vs. Arkansas-Pine Bluff on Nov. 6, 2018, scoring two points in 11 minutes.

Scored 13 points off the bench in the 3 games (most points off the bench for SDSU) at the Maui Jim

For his career, he averages 0.6 turnovers per game & has a 1.33:1 assist-to-turnover ratio.

Has 31 career games with multiple 3-pointers & the Aztecs are 27-4 in those games and have won 20 of the last 21.

San Diego State is 58-13 (.817) in games in which Seiko has at least one 3-pointer and is 55-11 (.833) when he shoots at least 40.0 percent from the field.

One of six players in program history to earn 100-career victories and can set the program record if SDSU wins nine more games by the end of the season.

One of four Aztecs, since 1999-00, to record multiple seasons of shooting at least 41.0 percent from both the field and beyond the 3-point line with a minimum of 25 3-point attempts

Set career-highs with 14 pts and five assists at Air Force (1/22).

(.488 FG%, .469 3FG% & 1.000 FT%), 3.4 rebounds, 2.5 assists & 1.2 steals.

Equaled a then career-high with 14 points vs. Ohio State (11/21).

2022-23 GAME-BY-GAME STATISTICS

			-									
Opponent	GS	MP	FG	3FG	FT	O-D-R	PF	TP	A	TO	S	B
CAL STATE FULLERTON		16	1-1	1-1	3-3	0-1-1	2	6	1	0	0	0
BRIGHAM YOUNG		16	0-1	0-1	0-0	1-1-2	3	0	1	0	0	0
at Stanford		22	2-3	2-3	2-2	1-2-3	1	8	1	1	0	0
vs. Ohio State		22	5-6	2-3	2-2	0-5-5	1	14	0	1	0	0
vs. Arizona		21	1-2	0-1	0-0	0-1-1	0	2	0	0	1	0
vs. Arkansas		16	0-1	0-1	2-2	0-2-2	1	2	1	3	1	0
UC IRVINE		17	2-4	1-3	1-2	0-0-0	0	6	1	0	1	0
OCCIDENTAL		18	7-11	6-9	0-0	1-0-1	0	20	1	0	0	0
TROY		19	1-6	1-5	0-0	1-1-2	0	3	0	0	2	0
vs. Saint Mary's		16	0-2	0-2	0-1	0-1-1	2	0	0	1	0	0
KENNESAW STATE		INJ										
UC SAN DIEGO		17	2-6	2-5	0-0	0-2-2	1	6	0	0	0	0
AIR FORCE		25	3-7	3-5	0-0	1-3-4	1	9	0	1	1	0
at UNLV		20	1-2	1-2	1-4	0-0-0	0	4	0	0	0	0
at Wyoming		29	2-3	2-3	0-0	0-2-2	3	6	3	2	1	0
NEVÁDA		20	1-1	1-1	2-2	0-1-1	0	5	1	2	0	0
NEW MEXICO												
at Colorado State												_
at Air Force												
UTAH STATE												
SAN JOSE STATE												
at Nevada												_
BOISE STATE												_
at Utah State												
UNLV												
at Fresno State												
COLORADO STATE												
at New Mexico												
at Boise State										-		
WYOMING												

MISCELLANEOUS STATS/SAN DIEGO STATE RECORD

2022-5	23 Season Games	SDSU W/L	Career Games	SDSU W/L
Double-Figure Scoring	2	2-0	12	10-1
15-Point Games	1	1-0	1	1-0
Led SDSU in Scoring Led SDSU in Rebounding Led SDSU in Assists	 	<u>1-0</u> 1-0 1-0	2 2 4	<u>2-0</u> 2-0 3-1
Multiple Steals	1	1-0	10	9-1
One Turnover or Less	12	10-2	112	88-24

Consecutive Games	Current	Long
Consecutive Games Played	34	36
Scoring A Point	5	26
One Turnover or Less		22
At Least One Three-Pointer	5	5
* Donotos an astivo stroak		

				-
2	n	ľ	и	1
11	v	L		a,

Season	19 vs. Kennesaw State (12/12/22)
Career	20 at Wright State (3/3/22)*
	20 vs. Cleveland State (2/26/22)*
	20 at Northern Kentucky (2/4/22)

Roh

43
6 vs. UC San Diego (12/20/22)
12 at West Virginia (11/9/21)*
12 at Milwaukee (2/20/21)*
12 vs. Cleveland State (2/5/21)*

Assists

2 vs. Brigham Young (11/11/22) Season 2 vs. Cal State Fullerton (11/7/22) Career 4 at Robert Morris (2/11/22)* 4 vs. Michigan Dearborn (1/24/22)* 4 vs. Ohio Christian (1/7/22)* 4 vs. Cleveland State (3/9/21)* 4 vs. Northern Kentucky (3/8/21)*

Field Goals

8 vs. Kennesaw State (12/12/22) Season 8 vs. Kennesaw State (12/12/22) Career

Field Goals Attempted

13 vs. Kennesaw State (12/12/22) Season 14 vs. Purdue Fort Wayne (2/24/22) Career 14 at Northern Kentucky (2/4/22)*

Three-Point Field Goals

4 vs. Occidental (12/2/22) Season 5 vs. Wright State (2/18/22)* Career

ains EC As

I III CC-I	UIII I U AITCIIIPICU	_
Season	9 vs. Occidental (12/2/22)	
Career	10 vs. IUPUI (3/1/22)*	

Free Throws

Season	7 vs. Brigham Young (11/11/22)
Career	11 at Robert Morris (2/13/21)*

(11 /11 /00

.

•

Free Throws Attempted

Career	15 at Robert Morris (2/13/21)*		
Steals			
Season	3 vs. Brigham Young (11/11/22)		
Career	4 vs. IUPUI (3/1/22)*		
	4 vs. Purdue Fort Wayne (2/24/22)*		
	4 vs. Northern Kentucky (2/20/22)*		
	4 Mt.l.t D		

4 vs. Michigan Dearborn (1/24/22)* 4 vs. Youngstown State (3/2/21)* 4 at Robert Morris (2/13/21)* 4 vs. Detroit (2/23/21)*

Blocked Shots

Se	ason	2 vs. UC San Diego (12/20/22)
Ca	reer	2 vs. UC San Diego (12/20/22)
		2 vs. Cleveland State (3/9/21)*
		2 at Milwaukee (2/20/21)*
		2 vs. Youngstown State (1/16/21)*
		2 vs. Wright State (1/2/21)*

Minutes Played

Season	28:1	0 vs. Arkansas (11/23/22)
Career	48 c	ıt Milwaukee (2/20/21)*

* - at Oakland

First name pronounced MIKE-uh.

As a Junior (2022-23 Season)

steal in just shy of 21 minutes.

third time in the last five games.

• A starter in each of his 30 appearances.

and 11 rebounds at Bowling Green (12/7).

His 179 rebounds were the second most on the squad.

No. 3 among Golden Grizzlies in steals (51) and assists (43).

attempts (13) vs. Kennesaw State (12/12).

As a Sophomore at Oakland (2021-22 Season)

• A starter in his last 57 appearances at Oakland.

an Aztec, and for the 19th time in his collegiate career.

2 seconds left, putting the Aztecs up 71-69 to seal the win.

No. 8 in minutes per game, No. 9 in free throws, No. 15 in minutes

in free-throw percentage, No. 285 in free throws, No. 314 in minutes

Quick Hits

bounder.

MICAH PARRISH (MIKE-uh)

GUARD/FORWARD • 6-6 • 200 • JUNIOR - TR ROCHESTER, MICH, (RIVER ROUGE HIGH/OAKLAND UNIVERSITY)

2021-22 Horizon League All-Defensive Team 2020-21

Horizon League All-Freshman Team, Three-Time Horizon League Freshman of the Week

	2022	2-23	GAM	E-BY-	GAN	ie stat	ISTI	CS				
Opponent	GS	MP	FG	3FG	FT	O-D-R	PF	TP	A	TO	s	B
CAL STATE FULLERTON		21	1-3	1-1	2-2	0-0-0	0	5	2	1	1	0
BRIGHAM YOUNG		19	0-3	0-2	7-8	0-2-2	0	7	2	1	3	0
at Stanford		18	3-7	2-5	1-1	0-2-2	4	9	0	0	0	0
<u>vs. Ohio State</u>		23	6-8	3-5	0-1	0-5-5	1	15	1	0	0	0
vs. Arizona		25	4-7	2-5	0-0	0-4-4	2	10	0	2	1	0
<u>vs. Arkansas</u>		28	0-4	0-4	2-2	0-1-1	2	2	1	2	1	0
UC IRVINE		21	3-7	2-3	1-2	2-3-5	1	9	0	2	1	0
OCCIDENTAL	*	25	5-11	4-9	0-1	0-2-2	0	14	0	2	1	0
TROY		14	0-4	0-2	0-0	0-2-2	1	0	0	2	1	0
vs. Saint Mary's		18	1-4	1-2	1-2	0-1-1	1	4	0	1	0	0
KENNESAW STATE		26	8-13	3-7	0-1	0-2-2	4	19	0	0	2	0
UC SAN DIEGO		21	2-6	1-3	0-0	2-4-6	2	5	0	1	1	2
AIR FORCE		12	1-3	1-3	3-3	0-1-1	2	6	0	2	0	0
at UNLV		18	2-5	0-2	0-0	2-3-5	1	4	1	2	2	1
at Wyoming		24	2-4	1-3	0-0	0-4-4	4	5	1	2	1	1
NEVADA		15	1-6	0-2	1-2	1-3-4	2	3	1	2	0	1
NEW MEXICO												
at Colorado State												
at Air Force												
UTAH STATE												
SAN JOSE STATE												
<u>at Nevada</u>												
BOISE STATE												
<u>at Utah State</u>												
UNLV												
at Fresno State												
COLORADO STATE												
at New Mexico												
at Boise State												
WYOMING												

MISCELLANEOUS STATS/SAN DIEGO STATE & OAKLAND RECORD

2022-	23 Season		Career	
Category	Games	OAK W/L	Games	SDSU/OAK W/L
Double-Figure Scoring	4	3-1	37	20-17
15-Point Games	2	2-0	18	9-9
10-Rebound Games	0	0-0	5	0-5
Double Doubles	0	0-0	4	0-4
Led TEAM in Scoring	1	1-0	5	4-1
Led TEAM in Rebounding	1	1-0	13	3-10
Led TEAM in Assists	0	0-0	3	2-1
Multiple Three-Pointers	6	5-1	24	14-10
One Turnover or Less	6	5-1	39	20-19

Consecutive Games	Current	Long
Consecutive Games Played	35	35*
Scoring A Point	7	58
One Turnover or Less	-	5
* Donotos an activo stroak		

As a Freshman at Oakland (2020-21 Season)

who will compete in the Mountain West in 2022-23.

Horizon League Rankings: No. 1 in steals, No. 3 in steals per game, No. 9 in minutes, No. 10 in offensive rebounds, No. 11 in rebounds, No. 14 in double doubles NCAA Rankings: No. 34 in steals, No. 82 in steals per game, No. 137 in offensive rebounds, No. 186 in rebounds, No. 212 in minutes, No. 333 in double doubles Made his college debut at Xavier (11/25) grabbing eight rebounds, dishing out an assist and having three steals with two points. •

- Among 29 appearances, earned a starting assignment in each of the last 27 games.
- Shot over 40.0 percent in 21 games, over 50.0 percent in 19, over 60.0 percent in 15 and 70.0 percent or higher in nine.
- Reached double figure scoring in 14 games, including a season-high 18 points on two occasions: at Detroit (12/26) and at Robert Morris (2/13).
- Nabbed multiple rebounds in 28 games with a season-high 12 coming vs. Cleveland State (2/5) and then matched at Milwaukee (2/20). .

Trending

.

outina.

- Streak of 57 consecutive starts halted vs. Cal State Fullerton (11/7) and failed to grab at least one rebound for just the second time in his collegiate career (73 games)
- In his last six games, is averaging 7.0 pts on .432 shooting (16-of-37), 3.7 rebounds and 1.0 steals.
- In six games as an Aztec, in which he's hit multiple 3-pointers, the team is 5-1.
- Versus Troy (12/5) failed to score a point for just the third time in his college career (73 games) and the first time as an Aztec. ٠
- In seven games this season in which he as grabbed at least four rebounds, the Aztecs are 6-1.
- In nine home games this season, is averaging 7.6 points, 2.7 rebounds and 0.6 assists & 57.1 percent of his shots (12-of-21) are from the bonus distance.

DADDICH CADEED CTATICTICS

PAKK	<u>(ірп С</u>	<u>AKEEK JIA</u>															* - at	Oakland	
Year	G-GS	MinAvg.	FG-FGA	Pct.	3P-3PA	Pct.	FT-FTA	Pct.	OR	DR	Reb	Avg.	PF-D	AT	TO	BS	ST	Pts	Avg.
20-21*	29-27	842-29.0	93-169	.550	15-43	.349	53-75	.707	69	98	167	5.8	79-3	33	32	15	50	254	8.8
21-22*	30-30	1030-34.3	114-259	.440	47-133	.353	88-110	.800	50	129	179	6.0	74-3	43	56	7	51	363	12.1
22-23	16-1	332-20.8	39-95	.411	21-58	.362	18-25	.720	7	39	46	2.9	27-0	9	22	5	15	117	7.3
TOTAL	75-58	2,197-29.3	246-523	.470	83-234	.355	159-210	.757	126	266	392	5.2	180-6	85	110	27	116	734	9.8



A wing who can score from all three levels, plays Aztec-level defense and is an accomplished re-

Debuted as an Aztec vs. Cal State Fullerton (11/7) and finished with 5 points, two assists and a

Scored 9 points at Stanford (11/15), where he knocked down multiple threes for the first time as

Hit the game-winner against UC Irvine (11/29) when he drained a 3-pointer from the corner with

In his first start as an Aztec, reached double figure scoring, 14 pts vs. Occidental (12/2), for the

Set season-best in points (19), field goals (8) and matched a season-high with 13 field goal

Horizon League Rankings: No. 6 in steals per game, No. 7 in free-throw percentage, No. 8 in steals,

Reached double figure scoring in 19 games, including three times reaching a career high 20 points at Northern Kentucky (2/4), Cleveland State (2/26) and at Wright State (3/3).

Shot at least 40.0 percent in 17 contests and 50.0 percent or better in 12 games.

(11/9) and 11 each at Bowling Green (12/7) and at Wright State (2/5).

Among 13 games with multiple assists, Oakland was 11-2 in those contests.

His 1.15:1 steal to turnover ratio, would have ranked No. 2 on the 2021-22 Aztecs.

Recorded two double doubles 10 points and 12 rebounds at West Virginia (11/9) and 15 points

Totaled double digit rebounds in three contests: matching his career-high with 12 at West Virginia

Grabbed at least five boards in 20 games and the Golden Grizzlies were 14-6 in those contests.

Would have been the fourth player in the MW in 2021-22 to have scored 363 points, dished out

43 assists, and totaled 51 steals. Add in his 179 rebounds and he is one of two and the only one

NCAA Rankings: No. 105 in steals per game, No. 115 in steals, No. 122 in minutes per game, No. 154

Has a sthen eason-best 15 pts. vs. Ohio State (11/21) on 6-of-8 FG (75.0 percent), the eighth time he has shot at least 75 percent with a minimum of four FGA & the first as an Aztec.

(Consecutive Games Played
	Scoring A Point
i	One Turnover or Less
	* - Denotes an active streak

In games in which he had multiple steals, Oakland was 12-5, and he averaged 2.6 thefts per

Dointe	
POINTS	

3 vs. Occidental (12/2/22) Season 3 vs. Occidental (12/2/22) Career

Rebounds Season

2 vs. Occidental (12/2/22) 2 vs. Occidental (12/2/22) Career

Assists

2 vs. Kennesaw State (12/12/22) Season 2 vs. Kennesaw State (12/12/22) Career

Field Goals

Season	1 vs. Occidental (12/2/22)
Career	1 vs. Occidental (12/2/22)
	1 vs. New Mexico (1/31/22)
	1 vs. UNLV (1/24/22)
	1 vs. San Jose State (2/8/21)
	1 vs. Wyoming (1/28/21)
	1 vs. Texas Southern (11/5/19)

Field Goals Attempted

4 vs. Occidental (12/2/22) Season 4 vs. Occidental (12/2/22) Career

Three-Point Field Goals

1 vs. Occidental (12/2/22) Season Career 1 vs. Occidental (12/2/22)

Three-Point FG Attempted

2 vs. Occidental (12/2/22) Season 2 vs. Occidental (12/2/22) Career

Free Throws

Season	
Career	1 vs. Cal Poly (12/28/19)

Free Throws Attempted

Season Career 2 vs. Cal Poly (12/28/19)

Stor

JICUIS	
Season	1 vs. Occidental (12/2/22)
Career	1 vs. Occidental (12/2/22)
	1 vs. UNLV (1/24/22)
	1 vs. San Jose State (2/8/21)
	1 vs. Wyoming (1/30/21)
	1 at Air Force (1/22/21)
	1 vs. Texas Southern (11/5/19)

Blocked Shots

Season Career

Minutes Played

Season	11:13 vs. Occidental (12/2/22)	11:1	
Career	11:13 vs. Occidental (12/2/22)	11:1	

JARED BARNETT

GUARD • 6-1 • 155 • SENIOR - SQ PLAYA VISTA, CALIF. (WESTCHESTER HIGH)

Quick Hits

A non-scholarship player who has appeared in 29 games (28-1) in his three seasons as an Aztec.

As A Senior (2022-23 Season)

• Had a rebound and an assist, both matching a career-high, vs. Cal State Fullerton (11/7).

4

- Sank a 3-pointer and grabbed two rebounds in a career-high 11 minutes vs. Occidental (12/2). •
- Dished out a career-high two assists vs. Kennesaw State (12/12). •

As A Junior (2021-22 Season)

- Made eight appearances all off the bench, with his season debut coming vs. Georgetown (11/25). •
- Saw a career-high 18 minutes of action, including a season-high 3:13 vs. New Mexico (1/31). •
- Scored buckets against UNLV (1/24) and New Mexico (1/31) matching a career high. •
- Snatched his first offensive board vs. UNLV (1/24) and had a defensive rebound vs. Colorado • State (1/8).
- . Lone assists came vs. New Mexico (1/31) and had a steal vs. UNLV (1/34).

As A Sophomore (2020-21 Season)

- Made his season debut vs. UC Irvine (11/27) and grabbed his first collegiate rebound. •
- In a season-high 3:44 of action vs. St. Katherine (12/2) picked up his first assist and attempted his first shot of the season.
- Grabbed his first steal of the year at Air Force (1/22).
- Sank his first bucket of the season vs. Wyoming (1/28).
- Had an assist & a steal vs. Wyoming (1/30).
- Scored his second bucket of the year vs. San Jose State (2/8) and added a steal and rebound in the game.
- Totaled one assist vs. Syracuse in the NCAA Tournament (3/19).

As A Freshman (2019-20 Season)

- Made his collegiate debut vs. Texas Southern (11/5).
- Averaged 0.3 points, 0.2 assists, 0.1 steals in 1.6 minutes per game. .
- Went 1-of-6 from the floor (16.7 percent) and 1-of-2 from the free throw line (50.0 percent). .
 - Bucket came vs. Texas Southern where he also picked up his steal.
- Free throw was hit against Cal Poly (12/28), where he also recorded his first collegiate assist. ٠
- Second assist came versus New Mexico (2/11).
- Saw a season-high four minutes of floor time against San Diego Christian (12/18).
- Appeared in a season-high three consecutive games, from 12/18 (vs. San Diego Christian) to . 12/28 (vs. Cal Poly).

High School

- A 2019 graduate of Westchester High School in Los Angeles, Calif.
- Earned second-team All-Western League honors as a senior after averaging 13.0 points, 6.0 assists and 3.0 rebounds per game.
- Helped guide the Comets to a 24-5 record and a berth in the Los Angeles City Section finals in 2018-19.
- Was named to the academic honor roll in each of his four years.
- Also competed in track and field.

2020-21 Mountain West Scholar-Athlete, Academic All-Mountain West

	2022-23	GAM	E-BY-	GAN	ie stat	ISTI	CS				
Opponent	GS MP	FG	3FG	FT	O-D-R	PF	TP	A	TO	s	B
CAL STATE FULLERTON	4	0-0	0-0	0-0	0-1-1	0	0	1	2	0	0
BRIGHAM YOUNG	DNP										
at Stanford	DNP										
<u>vs. Ohio State</u>	DNP										
<u>vs. Arizona</u>	DNP										_
<u>vs. Arkansas</u>	DNP										
UC IRVINE	DNP										
OCCIDENTAL	11	1-4	1-2	0-0	1-1-2	1	3	0	1	1	0
TROY	DNP										
vs. Saint Mary's	DNP										
KENNESAW STATE	5	0-1	0-0	0-0	0-0-0	1	0	2	1	0	0
UC SAN DIEGO	DNP										
AIR FORCE	DNP										_
at UNLV	INJ										_
at Wyoming	INJ										_
NEVADA	INJ										
NEW MEXICO											
at Colorado State											
at Air Force											
UTAH STATE											
SAN JOSE STATE											_
at Nevada											_
BOISE STATE											_
at Utah State											
UNLV											_
at Fresno State COLORADO STATE											
at New Mexico											_
											_
at Boise State											_
WYOMING											

MISCELLANEOUS STATS/SAN DIEGO STATE RECORD

2022-	23 Season		Career		
Category	Games	SDSU W/L	Games	SDSU W/L	
Double-Figure Scoring	0	0-0	0	0-0	
15-Point Games	0	0-0	0	0-0	
Led SDSU in Scoring	0	0-0	0	0-0	
Led SDSU in Rebounding	0	0-0	0	0-0	
Led SDSU in Assists	0	0-0	0	0-0	
Multiple Three-Pointers	0	0-0	0	0-0	
One Turnover or Less	2	2-0	28	27-1	

onsecutive Games	Current	Long
onsecutive Games Played	-	5
Vithout Fouling Out	29	29*
coring A Point	-	2
t Least One Three-Pointer	-	1
ne Turnover or Less	2	26
- Denotes an active streak		

RARNETT CAREER STATISTICS

		ANEEN JIP																	
Year	G-GS	MinAvg.	FG-FGA	Pct.	3P-3PA	Pct.	FT-FTA	Pct.	OR	DR	Reb	Avg.	PF-D	AT	TO	BS	ST	Pts	Avg.
19-20	10-0	16-1.6	1-6	.167	0-1	.000	1-2	.500	0	0	0	0.0	5-0	2	2	0	1	3	0.3
20-21	8-0	17-2.1	2-3	.667	0-0	.000	0-0	.000	0	2	2	0.3	1-0	4	3	0	3	4	0.5
21-22	8-0	18-2.3	2-4	.500	0-0	.000	0-0	.000	1	1	2	0.3	0-0	1	1	0	1	4	0.5
<u>22-23</u>	3-0	20-6.7	1-5	.200	1-2	.500	0-0	.000	1	2	3	1.0	2-0	3	4	0	1	3	1.0
TOTAL	29-0	71-2.4	6-18	.333	1-3	.333	1-2	.500	2	5	7	0.2	8-0	10	10	0	6	14	0.5

Points	
Season	23 at Wyoming (1/7/23)
Career	23 at Wyoming (1/7/23)
Rebound	S
Season	4 vs. Occidental (12/2/22)
	4 vs. UC Irvine (11/29/22)
Career	6 vs. Creighton (3/17/22)
	6 vs. New Mexico (1/31/22)
	6 vs. Colorado State (1/8/22
Assists	

Season	6 at Stanford (11/15/22)
	6 vs. Cal State Fullerton (11/7/22)
Career	6 at Stanford (11/15/22)
	6 vs. Cal State Fullerton (11/7/22)
	6 vs. Wyoming (1/28/21)

Field Goals

8 at Wyoming (1/7/23) Season 8 at Wyoming (1/7/23) Career

Field Goals Attempted

15 at Wyoming (1/7/23) Season 15 at Wyoming (1/7/23) Career

Three-Point Field Goals

5 at Wyoming (1/7/23) Season 5 at Wyoming (1/7/23) Career

Three-Point FG Attempted

Season	11 at Wyoming (1/7/23)
Career	11 at Wyoming (1/7/23)

Free Throws

5 vs. Saint Mary's (12/10/22) Season Career 5 vs. Saint Mary's (12/10/22) 5 vs. UC Riverside (11/9/21) 5 vs. Nevada (3/12/21)

Free Throws Attempted

8 vs. Saint Mary's (12/10/22) Season 8 vs. Saint Mary's (12/10/22) Career **Steals** 6 vs. Brigham Young (11/11/22) Season

Career 6 vs. Brigham Young (11/11/22)

Blocked Shots

Season	1 vs. UC Irvine (11/29/22)
	1 at Stanford (11/15/22)
Career	1 vs. UC Irvine (11/29/22)
	1 at Stanford (11/15/22)
	1 at Utah State (1/26/22)
	1 vs. Boise State (1/22/22)
	1 vs. Colorado State (1/8/22)
	1 vs. Long Beach State (11/30/21)
	1 vs. Pepperdine (12/6/20)

Minutes	s Played
Season	31:20 vs. Ohio State (11/21/22)
Career	35:16 at San Jose State (2/9/22)



MW Rankings: No. 2 in steals

As a Sophomore (2021-22 Season)

As A Freshman (2020-21 Season)

A physical guard who can score from all three levels and is an elite defender.

NCAA Rankings: No. 104 in steals per game, No. 191 in steals

• Led the team and was second in the Mountain West in steals (46).

Utah State on 1/16/21) for SDSU in the last 26 years.

before a wrist injury sidelined him for 40 days.

In the first seven games, averaged 9.7 points on 45.8 percent shooting (22-of-48), 47.1 percent from distance (8-of-17) and 72.7 percent from the line (16-of-22), 2.1 rebounds and 2.0 assists,

Scored a career-best 16 points (6-of-6 FG & 3-of-3 3FG) vs. Georgetown in the semifinal of the

Paycom Wooden Legacy (the first SDSU player in 26 seasons to post a perfect night shooting from the field with at least six field goal attempts and at least three 3-point field goal attempts).

Is the only player, regardless of class, to compile at least 13 points & five steals off the bench (at

Quick Hits

•

LAMONT BUTLER

GUARD • 6-2 • 195 • JUNIOR - 2L MORENO VALLEY, CALIF. (RIVERSIDE POLY HIGH)

2021-22 Mountain West All-Defensive Team Paycom Wooden Legacy All-Tournament Team 2020-21

Mountain West Scholar-Athlete, Academic All-Mountain West

2022-23 GAME-BY-GAME STATISTICS

	A physical guard who can score from all three levels and is an elite defender.												_
	Was the only Aztec true freshman (2020-21) to start back-to-back games since Nathan Mensah	Opponent	GS	MP	FG	3FG	FT	O-D-R	PF	TP	A TO	S B	
		CAL STATE FULLERTON	*	23	5-10		0-0	0-3-3	3	11	6 1	4 (
	on March 15 & 16, 2019 and is just the third freshman in the last five seasons to start a game for	BRIGHAM YOUNG	*	23	2-4		0-0	0-2-2	4	5	4 4	6 (
	SDSU (Matt Mitchell & Nathan Mensah).	at Stanford	*	28	3-5	2-3		0-0-0	1	11	6 0	1 1	
	Is the 25th Aztec since the start of the 1999-00 season to finish a game with a 6:1 assists-to-turn-	<u>vs. Ohio State</u>	*	31	6-12		2-2	0-2-2	2	15	3 0	1 (
	•	vs. Arizona	*	25	2-8		0-0	0-0-0	4	4	1 5	1 (
	over ratio (vs. Cal State Fullerton - 11/7/22) and if you include his 4 steals, he is one of two	<u>vs. Arkansas</u>	*	22	3-9		3-5	0-2-2	2	9	0 3	1 (
	SDSU players, and the first since Deandre Moore vs. Wyoming on 3/1/01.	UC IRVINE	*	30	3-7		0-0	0-4-4	4	6	4 1	3 1	
	Since the start of the Dutcher/Fisher era (1999-00) is just the second Aztec to have four steals &	OCCIDENTAL		17	3-5	2-3		1-3-4	0	9	3 1	0 (
		TROY	*	22	0-6	1-4		0-2-2	3	5	3 2	2 (
	a 6:1 assist-to-turnover ratio in a game (also Deandre Moore vs. Wyoming on March 1, 2001). He	vs. Saint Mary's	*	30	3-7	0-1	5-8	0-3-3	2	11	2 0	1 (
	did it in the season opener vs. Cal State Fullerton (11/7).	KENNESAW STATE	*	23	4-7		0-2	0-1-1	4	9	3 2	4 (
		UC SAN DIEGO	*	24	2-8		0-0	0-3-3	3	5	3 2		
		AIR FORCE	*	21	3-6		0-0	0-2-2	2	6	2 4	2 (
١s	a Junior (2022-23 Season)	at UNLV	*	15	4-5		0-0	0-0-0	4	<u> </u>	0 2	0 (
IV	V Rankings: No. 5 in steals	at Wyoming	*		5-15		2-2	1-1-2	2	23	2 0		
		NEVADA NEW MEXICO		31	5-9	2-5	3-4	0-2-2	4	15	4 4	2 (
IL.	<u>AA Rankings:</u> No. 83 in steals per game, No. 88 in steals	at Colorado State											
	Scored 11 pts vs. Cal State Fullerton (11/7) with three boards and a game-high 6 assists & 1	at Air Force											
	turnover and four steals. Since the start of the Dutcher/Fisher era (1999-00) he is just the second	UTAH STATE											
		SAN JOSE STATE											
	Aztec to have four steals and a 6:1 assist-to-turnover ratio in a game (also Deandre Moore vs.	at Nevada											
	Wyoming on March 1, 2001).	BOISE STATE											
	Back-to-back double digit scoring games for the first time this season, at Stanford (11/15) & vs.	at Utah State											
		UNLV											
	Ohio State (11/21), incl. a season-best 15 pts. vs. Ohio State, where he matched a career-high	at Fresno State									-		
	six FG.	COLORADO STATE											
		at New Mexico											
	Set a career-high with 23 points at Wyoming (1/7) with a career-best five 3-pointers and overall	at Boise State											
	eight made field goals.	WYOMING									-		

MISCELLANEOUS STATS/SAN DIEGO STATE RECORD

Current

36

2022-	23 Season		Career	
Category	Games	SDSU W/L	Games	SDSU W/L
Double-Figure Scoring	6	5-1	18	14-4
15-Point Games	3	3-0	5	4-1
Led SDSU in Scoring	1	1-0	3	2-1
Led SDSU in Rebounding	0	0-0	0	0-0
Led SDSU in Assists	3	3-0	11	10-1
Multiple Three-Pointers	4	4-0	11	8-3
Multiple Steals	6	6-0	26	23-3
One Turnover or Less	7	6-1	39	32-7

36

32

- Combine his 13 pts & 5 steals at Utah State & he is just the third San Diego State true freshman • to have at least that many points and steals in a game since the start of the 1996-97 season (Kyle Spain & Richie Williams in 2005-06).
- Was the only freshman on the roster to appear in all 28 games and earned his first two starts at Air Force (1/22 & 1/24).
- His 13 pts at Utah State (1/16) are the most by a San Diego State true freshman since Matt Mitchell scored 17 points at Air Force on Feb. 21, 2018.

Trending

٠

•

- In the last two games averaged 19.0 pts on 13-of-24 (54.2 percent) from the floor, including 7-of-16 (43.8 percent) from the bonus distance. •
 - The team is 55-16 in games in which he has played, and is 33-10 in his starts where he is averaging 8.1 points, 2.2 rebounds & 2.5 assists.
 - His 10 assists in the first two games of 2022-23 equals the best two game total in his collegiate career and he then equaled it in the second and third games of the campaign.

Consecutive Game

One Turnover or Less

* - Denotes an active streak

Scoring A Point

Consecutive Games Played

- In MW games this year, is averaging 13.0 pts on 20-of-35 (57.1 percent) from the field, and 8-of-19 41.2 percent) from beyond the arc and 5-of-6 (83.3 percent) from the line.
- . In games in which he has one or fewer turnovers San Diego State has a 32-7 record & in games in which he as started and recorded one of fewer turnovers, SDSU is 14-5.
 - Has totaled 12 games of three or more steals and in those contests San Diego State has an 11-1 record.
 - In his first two seasons, scored in double figures one out of nearly every five games (12-of-55), this season he has done it one out of every 2+ games (6-of-16).
 - SDSU is undefeated in the nine games this season (10-0) in which he has shot at least 50.0 percent and for his career the Aztecs are 26-4 when he makes at least half of his field and attempts.
 - In Viejas in 2022-23, he is averaging 87.9 points and is shooting 46.8 percent (29-of-62) with 3.6 assists and 2.6 rebounds.

RIITIFR CARFER STATISTICS

DOIL		NEEN JIAI	131103																
Year	G-GS	MinAvg.	FG-FGA	Pct.	3P-3PA	Pct.	FT-FTA	Pct.	OR	DR	Reb	Avg.	PF-D	AT	TO	BS	ST	Pts	Avg.
20-21	28-2	349-12.4	40-101	.396	9-31	.290	32-48	.667	5	43	48	1.7	49-1	43	35	1	24	121	4.3
21-22	27-25	685-25.4	70-179	.391	23-70	.329	34-44	.773	11	46	57	2.1	67-1	57	53	4	46	197	7.3
<u>22-23</u>	16-16	392-24.5	58-123	.472	18-50	.360	19-29	.655	2	30	32	2.0	44-0	46	31	2	30	153	9.6
TOTAL	71-43	1,425-20.1	168-403	.417	50-151	.331	85-121	.702	18	119	137	1.9	160-2	146	119	7	100	471	6.6

SEASON HIGHS

Points Season

Rebounds Season

Assists

Season

Field Goals

Season
Field Goals Attempted

Season

Three-Point Field Goals Season

Three-Point FG Attempted
Season

Free Throws Season

Free Throws Attempted
Season

<u>Steals</u> Season

Blocked Shots Season

Minutes Played Season



10 • CAM LAWIN (Iah-WEEN)

GUARD • 6-3 • 175 • FRESHMAN - HS CHICAGO, ILL. (ORR ACADEMY)

Quick Hits

• A non-scholarship player who is in his first seasons as an Aztec.

<u>High School</u>

• A 2022 graduate of Orr High School in Chicago, Ill.

- As a senior was a fourth-team *Chicago Sun-Times* All-City Team performer.
- Chose to attend San Diego State after offers from De Paul and Detroit Mercy.

Opponent	GS	MP	FG	3FG	FT	O-D-R	PF	TP	A	TO	S	B
CAL STATE FULLERTON		DNP										
BRIGHAM YOUNG		DNP										
at Stanford		DNT										
vs. Ohio State		DNT										
vs. Arizona		DNT										
<u>vs. Arkansas</u>		DNT										
UC IRVINE		DNP										
OCCIDENTAL		DNP										
TROY		DNP										
vs. Saint Mary's		DNT										
KENNESAW STATE		DNP										
UC SAN DIEGO		DNP										
AIR FORCE		DNP										
at UNLV		DNT										
at Wyoming		DNT										
NEVADA		DNP										
NEW MEXICO												
at Colorado State												
at Air Force												
UTAH STATE												
SAN JOSE STATE												
at Nevada												
BOISE STATE												
at Utah State												
UNLV												
at Fresno State												
COLORADO STATE												
at New Mexico												_
at Boise State												
WYOMING												

2022-23 GAME-BY-GAME STATISTICS

MISCELLANEOUS STATS/SAN DIEGO STATE RECORD

2022-	23 Season		Career	
Category	Games	SDSU W/L	Games	SDSU W/L
Double-Figure Scoring	0	0-0	0	0-0
15-Point Games	0	0-0	0	0-0
Led SDSU in Scoring	0	0-0	0	0-0
Led SDSU in Rebounding	0	0-0	0	0-0
Led SDSU in Assists	0	0-0	0	0-0
Multiple Three-Pointers	0	0-0	0	0-0
One Turnover or Less	0	0-0	9	9-0

Consecutive Games	Current	Long
Consecutive Games Played	-	

Conseconve Oumes riuyeu	-	-
Without Fouling Out	-	-
Scoring A Point	-	
At Least One Three-Pointer	-	
One Turnover or Less	-	
* - Denotes an active streak		

LAWIN CAREER STATISTICS

Year	G-GS	MinAvg.	FG-FGA	Pct.	3P-3PA	Pct.	FT-FTA	Pct.	OR	DR	Reb	Avg.	PF-D	AT	TO	BS	ST	Pts	Avg.
22-23																			

Points 8 vs. Occidental (12/2/22) Season Rebounds 3 vs. Occidental (12/2/22) Season

Assists 1 vs. Occidental (12/2/22) Season

Field Goals 3 vs. Occidental (12/2/22) Season

Field Goals Attempted 5 vs. Occidental (12/2/22) Season

Three-Point Field Goals Season

Three-Point FG Attempted Season

Free Throws 2 vs. Occidental (12/2/22) Season

Free Throws Attempted 2 vs. Occidental (12/2/22) Season

Steals Season

Blocked Shots

1 vs. Occidental (12/2/22) Season

Minutes Played

Season 13:54 vs. Occidental (12/2/22)



DEMARSHAY JOHNSON JR. 11

FORWARD • 6-10 • 235 • REDSHIRT FRESHMAN - HS OAKLAND, CALIF. (SALESIAN COLLEGE PREP)

Quick Hits

In four high school seasons, led his team to a 101-12 record, including a 37-0 mark in Tri-County Athletic League (TCAL) play.

As A Sophomore (2022-23 Season)

• Appeared in his first game as an Aztec playing 4 minutes vs. Cal State Fullerton (11/7). • Scored a season-high eight points in the win over Occidental (12/2), also added 3 rebs, a block

As A Freshman (2021-22 Season)

Utilized his redshirt season.

High School

and an assist.

- A 2021 graduate of Salesian College Prep in Richmond, California.
- A three-star recruit according to Rivals and 247Sports, who also had him rated as the No. 27 center in the nation. •
- The program won three TCAL championships and back-to-back (2017-18 & 2018-19) CIF North Coast Section Division III titles.
- As a sophomore earned honorable mention All-TCAL distinction as Salesian went 31-1, including 10-0 in league play.
- As a junior (2019-20) Salesian posted a 25-7 record, were TCAL champions with a 10-0 mark, • and reached the semifinals of the CIF North Coast Section Open Division playoffs.
- In each of his first three years, Salesian finished the season nationally ranked No. 16 (2017-18), • No. 14 (2018-19) and No. 31 (2019-20) according to maxpreps.com.
- Selected San Diego State among offers from UNLV, Pepperdine, and Cal Poly among others.

2022-23 GAME-BY-GAME STATISTICS

Opponent	GS	MP	FG	3FG	FT	O-D-R	PF	TP	A	TO	s	B
CAL STATE FULLERTON		4	0-0	0-0	0-0	0-0-0	1	0	0	0	0	0
BRIGHAM YOUNG		DNP										
at Stanford		DNP										_
<u>vs. Ohio State</u>		DNP										
vs. Arizona		DNP										
<u>vs. Arkansas</u>		DNP										
UC IRVINE		DNP										
OCCIDENTAL		14	3-5	0-0	2-2	1-2-3	0	8	1	1	0	1
TROY		DNP										
<u>vs. Saint Mary's</u>		DNP										
KENNESAW STATE		6	0-0	0-0	0-0	0-1-1	0	0	0	2	0	0
UC SAN DIEGO		DNP										
AIR FORCE		DNP										
at UNLV		DNP										
at Wyoming		DND										
NEVADA												
NEW MEXICO												
at Colorado State												
at Air Force												
UTAH STATE												
SAN JOSE STATE												
at Nevada												
BOISE STATE												
<u>at Utah State</u>												
UNLV												
at Fresno State												
COLORADO STATE												
at New Mexico												
at Boise State												_
WYOMING												

MISCELLANEOUS STATS/SAN DIEGO STATE RECORD

2022-	23 Season		Career	
Category	Games	SDSU W/L	Games	SDSU W/L
Double-Figure Scoring	0	0-0	0	0-0
15-Point Games	0	0-0	0	0-0
Double Figure Rebounds	0	0-0	0	0-0
Led SDSU in Scoring	0	0-0	0	0-0
Led SDSU in Rebounding	0	0-0	0	0-0
Led SDSU in Assists	0	0-0	0	0-0
Multiple Blocked Shots	0	0-0	0	0-0
One Turnover or Less	2	2-0	2	2-0

Consecutive Games	Current	Long
Consecutive Games Played	-	Ĩ
Without Fouling Out	3	3*
Scoring A Point	-	1
At Least One Three-Pointer	-	-
One Turnover or Less	-	1
* Demotes an active stands		

notes an active strea

IHOL	NSON J	IR. CAREE	R STATIS	IICS															
Year	G-GS	MinAvg.	FG-FGA	Pct.	3P-3PA	Pct.	FT-FTA	Pct.	OR	DR	Reb	Avg.	PF-D	AT	TO	BS	ST	Pts	Avg.
22-23	3-0	24-8.0	3-5	.600	0-0	.000	2-2	1.000	1	3	4	1.3	1-0	1	3	1	0	8	2.7

Points	
Season	21 at UNLV (12/31/22)
	21 vs. Arizona (11/22/22)
	21 vs. Brigham Young (11/11/22)
Career	39 vs. Abilene Christian (3/11/22)
	Points Season Career

Rebounds

Season 6 at UNLV (12/31/22) Career 8 vs. Utah Valley (1/12/22)*
--

Assists

6 at Stanford (11/15/22) Season 13 vs. Portland (12/30/20)* Career

Field Goals

6 vs. UC San Diego (12/20/22) Season 6 vs. Arizona (11/22/22) 6 vs. Brigham Young (11/11/22) 6 vs. Cal State Fullerton (11/7/22) Career 12 vs. UC San Diego (12/12/21)*

Field Goals Attempted

Season	16 vs. Arizona (11/22/22)
Career	24 at Long Beach State (12/6/20)*

Three-Point Field Goals

Season	4 at UNLV (12/31/22)
	4 vs. UC San Diego (12/20/22)
	4 vs. Cal State Fullerton (11/7/22)
Career	5 at California Baptist (3/5/21)*
	5 at Dixie State (2/6/21)*
	5 at Long Beach State (12/6/20)*

Three-Point FG Attempted

Season	7 vs. Kennesaw State (12/12/22)
	7 vs. Arizona (11/22/22)
Career	12 at California Baptist (3/5/21) *

Free Throws

Season	9 at UNLV (12/31/22)
Career	17 vs. Abilene Christian (3/11/22)*

Free Throws Attempted

Season Career	11 at UNLV (12/31/22) 20 vs. Abilene Christian (3/11/22)*	No. 116 in free-throw percentage, No. 143 in field goal attempts, No. 177 in assist-to-turnover ratio
		 Ranked as the 5th most productive pick and roll scorer in the nation (6.9 ppg) according to Synergy Sports.
<u>Steals</u> Season Career	4 at Stanford (11/15/22) 6 vs. UC San Diego (12/12/21)* 6 vs. McNeese (12/1/21)*	 In the 21 games in which he made a minimum of four field goals, the team was 15-6, and in the 16 games in which he shot at least 40.0 percent from the floor, the Redhawks were 11-5. Reached double figure scoring in 28-of-31 games averaging 17.3 ppg (No. 5 in the WAC). Led the WAC in steals (78), assists (155) and assists per game.
Blocker		As a Sophomore at Seattle U (2020-21 Season)
Season Career	1 vs. Air Force (12/28/22) 2 vs. CSUN (11/30/20)*	<u>WAC Rankings:</u> No. 1 in points, No. 1 in points per game, No. 1 in field goal attempts, No. 1 in field goals, No. 1 in steals, No. 1 in steals per game, No. 1 in 3-point field goals, No. 1 in 3-point field goal
Minute	s Played	attempts, No. 1 in free throw attempts, No. 1 in free throws, No. 1 in free-throw percentage, No. 1
Season	35:46 vs. Troy (12/5/22)	in minutes, No. 2 in assists, No. 2 in assists per game, No. 2 in 3-point field goals per game, No. 2 in minutes per game, No. 3 in assist-to-turnover ratio, No. 6 in field goal percentage
Career	42 at California Baptist (1/17/22) *	NCAA Rankings: No. 17 in free throws, No. 19 in points per game, No. 33 in assists per game, No. 34
* - at Se	attle U	in free throw attempts, No. 36 in free-throw percentage, No. 38 in steals per game, No. 43 in points, No. 47 in assists, No. 47 in minutes per game, No. 51 in steals, No. 56 in field goal attempts, No. 115 in field goals
		 Led the WAC (No. 19 nationally) in scoring at 20.5 ppg, reaching double figure scoring 21 times, in Made at least three buckets in every contest, led by a single-game best 11 field goals at Dixie State State (2/5). The two Dixie State games marked the sixth time since the start of the 2008-09 seaso Ranked No. 33 nationally and No. 3 in the WAC in assists (5.3/g). Led the conference and was No. 36 nationally with a 86.6 percent shooting mark from the line.



12 • DARRION TRAMMELL (DAIRY-on trah-MEL)

GUARD • 5-10 • 175 • SENIOR - TR

MARIN CITY, CALIF. (ST. IGNATIUS HIGH/CITY COLLEGE OF SAN FRANCISCO/SEATTLE U)

NABC First Team All-District 6, First Team All-Western Athletic Conference (WAC), WAC All-Defensive Team, WAC All-Tournament Team 2020-21

NABC First Team All-District 6, First-Team All-WAC, WAC All-Newcomer Team, WAC All-Tournament Team, Two-Time WAC Player of the Week

Opponent CAL STATE FULLERTON

GS

Quick Hits

- Can play both point and shooting guard & score from all three levels.
- One of four players in Division I who totaled at least 539 points, dished out at least 157 assists and had a 1.73:1 assist-to-turnover ratio and if you add his 5-10 height to the mix, he is the only player to accomplish those statistics in 2021-22.
- Left Seattle U ranked on its career lists, No. 2 in free throw percentage (.840), No. 2 in steals average (2.3/g), No. 3 in assists average (5.1), No. 9 in steals (123) and No. 10 in scoring average (18.7 ppg).
- Mountain West Player of the Week (Nov. 14)

As a Senior (2022-23 Season)

- Made his Aztec debut vs. Cal State Fullerton (11/7) & totaled a team-high 18 pts on 6-of-7 shooting, incl. 4-of-5 from behind the arc.
- Is the first Aztec to shoot at least .857 (6-of-7 FG) with a minimum 6 made field goals in his SDSU debut since at least the start of the 1996-97 season.

7 in field-goal percentage, No. 8 in assist-to-turnover ratio, No. 8 in minutes, No. 9 in 3-point field

attempts, No. 39 in assists per game, No. 45 in assists, No. 96 in points per game, No. 110 in points,

- Led the team with six assists and four steals at Stanford (11/15). .
- Matched a season-best w/ 21 pts. vs. Arizona (11/22).
- . Tallied 44 points (14.7 ppg.) over three games at the Maui Jim Maui Invitational. .
- Set a season-best w/ 5 rebs. & 4 3FGs vs. UC San Diego (12/20)

As a Junior at Seattle U (2021-22 Season) WAC Rankings: No. 1 in assists, No. 1 in assists per game, No. 1 in steals, No. 1 in steals per game, No.

		DRIGHAM TOONG		33	0-13	3-3	0-0	1-2-3		21	4		0
	to accomplish those statistics in 2021-22.	at Stanford	*	29	0-5	0-2	6-7	0-3-3	3	6	6	14	0
•	Left Seattle U ranked on its career lists, No. 2 in free throw percentage (.840), No. 2 in steals	vs. Ohio State	*	23	1-8	0-3	4-6	0-2-2	1	6	4	1 1	0
	average (2.3/g), No. 3 in assists average (5.1), No. 9 in steals (123) and No. 10 in scoring	vs. Arizona	*	30	6-16	1-7	8-9	0-2-2	4	21	2	1 3	0
	average (18.7 ppg).	<u>vs. Arkansas</u>	*	34		1-4	2-2	0-2-2	0	13	2	2 2	0
_		UC IRVINE	*	31	3-8	1-3	0-0	0-1-1	3	7	5	3 1	0
•	Mountain West Player of the Week (Nov. 14)	OCCIDENTAL		INJ									
		TROY	*	36		1-6	5-5	0-4-4	4	14	4	22	0
As	a Senior (2022-23 Season)	<u>vs. Saint Mary's</u>	*	27		1-4	0-1	0-2-2	3	7	4	20	0
MV	<u>V rankings:</u> No. 4 in assist-to-turnover ratio, No. 6 in steals, No. 7 in free throw percentage, No. 8	KENNESAW STATE	*	24		2-7	2-2	2-2-4	2	14	4	0 2	0
	assists, No. 11 in 3-point field goals	UC SAN DIEGO	*	28		4-6	2-2	0-5-5	0	18	4	1 3	0
		AIR FORCE	*	31	2-8	1-5	1-2	0-0-0	1	6	5	2 1	
	<u>AA Rankings:</u> No. 66 in assist-to-turnover ratio	at UNLV	*	34	4-8	4-5		2-4-6	0	21	5	3 1	0
•	Made his Aztec debut vs. Cal State Fullerton (11/7) & totaled a team-high 18 pts on 6-of-7 shoot-	at Wyoming	*	26	1-5	1-2	1-2	0-0-0	2	4	3	2 2	0
	ing, incl. 4-of-5 from behind the arc.	NEVADA	*	28	2-3	2-3	0-0	0-1-1	3	6	4	2 0	0
•	Is the first Aztec to shoot at least .857 (6-of-7 FG) with a minimum 6 made field goals in his SDSU	NEW MEXICO											
-	debut since at least the start of the 1996-97 season.	at Colorado State											
		at Air Force UTAH STATE											
•		SAN JOSE STATE											
•	Matched a season-best w/ 21 pts. vs. Arizona (11/22).	at Nevada											
•	Tallied 44 points (14.7 ppg.) over three games at the Maui Jim Maui Invitational.	BOISE STATE											
	Set a season-best w/ 5 rebs. & 4 3FGs vs. UC San Diego (12/20)	at Utah State											
-		UNLV											
		at Fresno State											
-	<u>a Junior at Seattle U (2021-22 Season)</u>	COLORADO STATE											
WA	<u>IC Rankings:</u> No. 1 in assists, No. 1 in assists per game, No. 1 in steals, No. 1 in steals per game, No.	at New Mexico											
2 i	n free throws, No. 3 in free throw attempts, No. 5 in points, No. 5 in free-throw percentage, No. 5	at Boise State											
	points per game. No. 6 in field goal attempts. No. 6 in minutes per game. No. 7 in field goals. No.	WYOMING											

2022-23 GAME-BY-GAME STATISTICS

MP FG 3FG FT O-D-R PF TP A TO S

<u>24 6-7 4-5 2-2 0-2-2 1 18 1 2 3 0</u> 25 (12 25 (8 1 2 1 1 1 1 0

2021-22

NCAA Rankings: No. 5 in steals, No. 5 in steals per game, No. 19 in free throws, No. 33 in free throw MISCELLANEOUS STATS/SAN DIEGO STATE & SEATTLE U RECORD

	,			
2022-	23 Season		Career	
Category	Games	SDSU W/L	Games	SDSU/SU W/L
Double-Figure Scoring	8	6-2	57	38-19
15-Point Games	5	4-1	42	27-15
Double-Figure Assists	0	0-0	1	1-0
Double Doubles	0	0-0	1	1-0
Led TEAM in Scoring	3	2-1	29	17-12
Led TEAM in Rebounding	0	0-0	6	3-3
Led TEAM in Assists	14	11-3	62	41-21
Multiple Steals	8	6-2	41	25-16
One Turnover or Less	6	5-1	14	12-2
	Category Double-Figure Scoring 15-Point Games Double-Figure Assists Double Doubles Led TEAM in Scoring Led TEAM in Rebounding Led TEAM in Assists Multiple Steals	Double-Figure Scoring 8 15-Point Games 5 Double-Figure Assists 0 Double Doubles 0 Led TEAM in Scoring 3 Led TEAM in Rebounding 0 Led TEAM in Assists 14 Multiple Steals 8	Category Games SDSU W/L Double-Figure Scoring 8 6-2 15-Point Games 5 4-1 Double-Figure Assists 0 0-0 Double-Figure Assists 0 0-0 Double-Figure Assists 0 0-0 Led TEAM in Scoring 3 2-1 Led TEAM in Rebounding 0 0-0 Led TEAM in Assists 14 11-3 Multiple Steels 8 6-2	Category Games SDSU W/L Games Double-Figure Scoring 8 6-2 57 15-Point Games 5 4-1 42 Double-Figure Assists 0 0-0 1 Double-Figure Assists 0 0-0 1 Double-Figure Assists 0 0-0 1 Led TEAM in Scoring 3 2-1 29 Led TEAM in Rebounding 0 0-0 6 Led TEAM in Assists 14 11-3 62 Multiple Steels 8 6-2 41

. . ..

Consecutive Games	Current	Long
Consecutive Games Played	8	26
Scoring A Point	69	69*
One Turnover or Less		4
* - Denotes an active streak		

- Led the WAC (No. 19 nationally) in scoring at 20.5 ppg, reaching double figure scoring 21 times, including 11 games of 20 or more and three games of 30 or more points. Made at least three buckets in every contest, led by a single-game best 11 field goals at Dixie State (2/6) and also knocked down 10 baskets at Long Beach State (12/6) and at Dixie
- State (2/5). The two Dixie State games marked the sixth time since the start of the 2008-09 season that a Redhawk made 10 or more buckets in back-to-back games
- Ranked No. 33 nationally and No. 3 in the WAC in assists (5.3/g).
- Led the conference and was No. 36 nationally with a 86.6 percent shooting mark from the line.

Trending

goal attempts

- In 69 career games, has 57 in which he has scored at least 10 points and his team is 38-19 in those contests. ٠
- Knocked down at least one FG in the first 56 games of his collegiate career, a streak broken at Stanford (11/15).
- For his career, he has a 1.73:1 assist-to-turnover ratio on 337 dimes in 69 career games (4.9 per game).
- Is the fourth active player in the nation to score at least 1,100 points, while shooting at least 40.0 percent from the floor, and dish out 330 assists since the start of the 2020-21 season. .
 - One of two active players in Division I, since the start of the 2020-21 campaign, who has shot at least 83.7 percent from the line with a minimum of 404 attempts. (also: Kendric . Davis of Memphis)
 - The only player in the MW with at least 55 assists, no more than 25 turnovers and at least 25 steals this year.

TDAMAMELI CADEED CTATICTICS

IKAN	NMELL	CAKEEK 3	<u> IAIISIIC</u>	2													*.	· at Seattle I	U
Year	G-GS	MinAvg.	FG-FGA	Pct.	3P-3PA	Pct.	FT-FTA	Pct.	OR	DR	Reb	Avg.	PF-D	AT	TO	BS	ST	Pts	Avg.
20-21*	23-18	820-35.7	148-359	.412	46-132	.348	129-149	.866	14	73	87	3.8	57-2	123	79	6	45	471	20.5
21-22*	31-31	1036-33.5	162-403	.402	54-158	.342	161-196	.821	15	102	117	3.8	70-1	157	91	4	80	539	17.4
<u>22-23</u>	15-15	439-29.3	54-142	.380	26-67	.388	48-59	.814	5	32	37	2.5	28-0	57	25	1	26	182	12.1
TOTAL	69-64	2,296-33.3	364-904	.403	126-357	.353	338-404	.837	34	204	241	3.5	155-3	337	195	11	151	1,192	17.3

n		•		÷	
	n	п		т	C
	•	L	-	ш	-

POINTS	
Season	23 vs. Brigham Young (11/11/22)
Career	23 vs. Brigham Young (11/11/22)
Rebound	ds
Season	12 vs. UC San Diego (12/20/22)

Season	12 vs. UC San Diego (12/20/22)
Career	12 vs. UC San Diego (12/20/22)

Assists

Season	3 vs. UC San Diego (12/20/22)
	3 vs. UC Irvine (11/29/22)
	3 vs. Cal State Fullerton (11/7/22)
Career	3 vs. UC San Diego (12/20/22)
	3 vs. UC Irvine (11/29/22)
	3 vs. Cal State Fullerton (11/7/22)

Field Goals

Season	8 vs. Brigham Young (11/11/22)
Career	8 vs. Brigham Young (11/11/22)

Field Goals Attempted

Season	16 vs. Brigĥam Young (11/11/22)
Career	16 vs. Brigham Young (11/11/22)

Three-Point Field Goals

Season Career

Three-Point FG Attempted

Season	2 vs. Brigham Young (11/11/22)
Career	2 vs. Brigham Young (11/11/22)
	2 vs. Northwestern State (12/2/20)*

Free Throws

Season	10 vs. Kennesaw State (12/12/22)
Career	12 vs. Purdue Ft. Wayne (11/11/18)+

Free Throws Attempted

Season	11 vs. Kennesaw State (12/12/22)
	11 vs. Brigham Young (11/11/22)
Career	14 vs. Purdue Ft. Wayne (11/11/18)-

Steals

Season	3 vs. Arizona (11/22/22)
Career	3 vs. Arizona (11/22/22)
	3 vs. UC Irvine (11/21/19)*

Blocked Shots

Season	1 vs. Air Force (12/28/22)
	1 vs. Ohio State (11/21/22)
	1 vs. Brigham Young (11/11/22)
Career	4 vs. Purdue Ft. Wayne (11/11/18)+

Minutes Played

28:35 vs. Brigham Young (11/11/22) Season 28:35 vs. Brigham Young (11/11/22) Career

* - at TCU

+ - at Ohio State



13 • JAEDON LEDEE (JAY-den)

FORWARD \bullet 6-9 \bullet 240 \bullet SENIOR - TR HOUSTON, TEXAS (THE KINKAID SCHOOL/OHIO STATE/TCU)

Quick Hits • First name is pronounced JAY-den.

Sat out the 2021-22 season due to NCAA transfer rules.

As a Senior (2022-23 Season)

<u>MW Rankings:</u> No. 9 in offensive rebounds, No. 10 in free throw percentage, No. 16 in rebounding Scored 11 points and dished out a career-best 3 assists vs. Cal State Fullerton (11/7), in his first

- career game as an Aztec.
- Totaled 23 points vs. Brigham Young, a career-high, on 8-of-16 FGs, both also career-bests.
- Was an efficient 6-of-8 (.750) from the floor in a 14-point effort at Stanford (11/15), his third straight double digit scoring effort to start his Aztec career.
- Grabbed a then career-high matching and season-best 8 rebounds vs. Saint Mary's (12/10).
- In his first start as an Aztec, pulled down a career-high 12 rebounds, equaling a career-best w/ 5 offensive boards and three assists.

As a Senior (2021-22 Season) Utilized his redshirt season

- As a Junior at TCU (2020-21 Season) Played in 23 of the team's 26 games, including his first start for the Horned Frogs vs. Providence (12/9).
- Set career-highs in points, points per game, assists, rebounds, minutes, field goals, field goal attempts and field goal percentage.
- Totaled three double figure scoring games including a career-high 20 points at West Virginia (3/4). Ranked No. 5 on the team in points per game (5.8) despite playing fewer minutes than any of the
- top-9 regular players.
- Twice, at Iowa (2/9) & at Vest Virginia (3/4) equaled a career-best with 8 rebounds, among nine MISCELLANEOUS STATS/OHIO STATE-TCU RECORD games of 5+ rebounds.
- 3.9 rebounds per game ranked No. 3 on the team & his 40 offensive boards were the second most amona the Horned Froas.
- In his most productive college game, went 7-of-10 from the floor, and 6-of-8 from the line with 8 rebounds in 19 minutes at West Virginia.

As a Sophomore at TCU (2019-20 Season)

Played in all 30 games for the Horned Frogs.

- Made his TCU debut vs. Air Force (11/18) after transferring from Ohio State.
- His .523 field goal percentage (23-of-44) ranked No. 2 on the squad.
- 2.9 rebounds per game was 5th best on the team and tops among non-starters.
- Twice scored a season-high 11 points vs. Winthrop (12/11) & at Oklahoma (1/18). •
- Had seven games of 5+ rebounds, including equaling his career-best 8 at Kansas (3/4).
- Attempted a season-high 10 free throws vs. Winthrop and sank a season-best 7 at Oklahoma.

As a Freshman at Ohio State (2018-19 Season)

- Made his collegiate debut vs. Purdue Fort Wayne (11/11) and played in 26 games, making two starts
- Reached double-figure scoring three times, including season-highs of 16 points vs. Purdue Fort Wayne (11/11) and at Purdue (3/2). •

Trending

- Reached double figure scoring in three consecutive games (Cal State Fullerton to Stanford) for the first time in his career.
- In 27 career games in which he grabs at least 5 rebounds, his team has a 19-8 record and he is 8-1 as an Aztec when he does it.
- For his career, averages 14.2 points (48.5 FG percentage), 10.6 rebounds, 1.2 steals, 1.1 assists and 0.8 blocks per 40 minutes played.
- A career 3.2 rebound per game player, in his last seven contests, is averaging 6.8 boards and set a career-high with 12 vs. UC San Diego (12/20).
- One of 11 Aztecs, since the start of the Dutcher/Fisher era (1999-00), to have a game with at least 11 free throw attempts in which he shot at least .900 from the line (vs.
 - Kennesaw State 12/12).
- In the last two games is averaging 8.5 pts on 85.7 percent shooting (6-of-7), and is grabbing 7.5 rebounds and 0.5 asissts.

I-DEE CADEED CTATICTICS

		EK JIAIIJ															+ - at Ol	nio State	<u>*- at ICU</u>
Year	G-GS	MinAvg.	FG-FGA	Pct.	3P-3PA	Pct.	FT-FTA	Pct.	OR	DR	Reb	Avg.	PF-D	AT	TO	BS	ST	Pts	Avg.
18-19+	26-2	171-6.6	18-47	.383	0-3	.000	41-55	.745	18	27	45	1.7	27-0	6	12	6	3	77	3.0
19-20*	30-0	348-11.6	23-44	.523	0-0	.000	36-51	.706	45	41	86	2.9	75-2	3	14	12	13	82	2.7
20-21*	23-1	350-15.2	49-91	.538	0-4	.000	35-50	.700	40	50	90	3.9	48-0	6	12	3	7	133	5.8
22-23	16-1	287-17.9	39-84	.464	0-5	.000	41-52	.788	31	54	85	5.3	31-0	17	17	3	11	119	7.4
TOTAL	95-4	1,156-12.2	129-266	.485	0-12	.000	153-208	.736	134	172	3.6	3.2	181-2	32	55	24	32	411	4.3

	2022	-23	GAM	E-BY	-GAN	IE STAT	ISTI	cs				
Opponent	GS	MP	FG	3FG	FT	O-D-R	PF	TP	А	TO	S	B
CAL STATE FULLERTON		18	4-9	0-1	3-6	1-3-4	1	11	3	1	1	0
BRIGHAM YOUNG		29	8-16	0-2	7-11	3-3-6	3	23	0	3	1	1
at Stanford		22	6-8	0-0	2-2	0-4-4	2	14	0	1	0	0
vs. Ohio State		21	2-6	0-0	2-2	1-4-5	2	6	1	1	0	1
vs. Arizona		15	1-7	0-0	3-4	1-2-3	2	5	1	1	3	0
<u>vs. Arkansas</u>		15	2-4	0-0	2-2	0-1-1	3	6	0	0	0	0
UC IRVINE		13	0-2	0-1	0-0	1-2-3	0	0	3	0	0	0
OCCIDENTAL		17	2-4	0-0	3-4	3-2-5	1	7	2	0	0	0
TROY		11	1-1	0-0	2-2	1-1-2	2	4	0	2	0	0
vs. Saint Mary's		18	2-4	0-0	0-0	3-5-8	2	4	1	2	0	0
KENNESAW STATE		17	2-3	0-0	10-11	2-5-7	3	14	2	1	2	0
UC SAN DIEGO	*	23	1-7	0-0	0-0	5-7-12	3	2	3	2	1	0
AIR FORCE		22	2-3	0-0	2-3	3-3-6	2	6	0	2	1	1
at UNLV		13	0-3	0-0	0-0	2-2-4	2	0	0	0	1	0
at Wyoming		18	2-2	0-0	4-4	4-5-9	2	8	0	1	1	0
NEVADA		16	4-5	0-1	1-1	1-5-6	1	9	1	0	0	0
NEW MEXICO												
at Colorado State												_
at Air Force												
UTAH STATE												_
SAN JOSE STATE												
at Nevada												
BOISE STATE												_
at Utah State												
UNLV												_
at Fresno State												_
COLORADO STATE												
at New Mexico												
at Boise State												
WYOMING												_

t	2022-2	23 Season		Career	SDSU/TCU/OSU
	Category	Games	SDSU W/L	Games	W/L
•	Double-Figure Scoring	4	4-0	12	8-4
5	15-Point Games	1	1-0	4	2-2
	Led TEAM in Scoring	2	2-0	4	2-2
	Led TEAM in Rebounding	4	3-1	10	5-5
	Led TEAM in Assists	0	0-0	0	0-0
	Multiple Blocked Shots	0	0-0	4	4-0
	Multiple Steals	2	1-1	6	5-1
	One Turnover or Less	11	9-2	80	43-37

Consecutive Games	Current	Long
Consecutive Games Played	39	39*
Without Fouling Out	47	47*
Scoring A Point	2	22
At Least One Three-Pointer	-	-
One Turnover or Less	3	23
* - Denotes an active streak		

3 vs. Occidental (12/2/22)
3 vs. Cal State Fullerton (11/7/22)
6 vs. Wyoming (1/30/21)

Rebounds

2 vs. Occidental (12/2/22) Season 2 vs. Occidental (12/2/22) Career 2 at Air Force (1/24/21)

Assists Season

Career

Field Goals

1 vs. Occidental (12/2/22) Season 1 vs. Cal State Fullerton (11/7/22) Career 2 vs. Wyoming (1/30/21) 2 at Air Force (1/24/21)

Field Goals Attempted

2 vs. Occidental (12/2/22) Career 3 vs. Long Beach State (11/30/21) 3 at Air Force (1/24/21)

Three-Point Field Goals

Season	1 vs. Occidental (12/2/22)
	1 vs. Cal State Fullerton (11/7/22)
Career	1 vs. Occidental (12/2/22)
	1 vs. Cal State Fullerton (11/7/22)

Three-Point FG Attempted

2 vs. Occidental (12/2/22)
2 vs. Occidental (12/2/22)
2 vs. Long Beach State (11/30/21)

Free Throws Season

Career 2 vs. Wyoming (1/30/21)

Free Throws Attempted

beason	
Career	2 vs. Wyoming (1/30/21)
	2 at Air Force (1/24/21)

Steals

Seasor Career 1 vs. Long Beach State (11/30/21) 1 vs. Georgetown (11/25/21)

Blocked Shots

euson			
Career	1 vs.	UNLV	(1/24/22

Minutes Played

Season	5:08 vs. Occidental (12/2/22)
Career	5:08 vs. Occidental (12/2/22)



14 • CADE ALGER (AL-ier)

Opponent CAL STATE FULLERTON

BRIGHAM YOUNG

at Stanford

vs. Arizona

vs. Arkansas

UC IRVINE

vs. Ohio State

FORWARD \bullet 6-9 \bullet 195 \bullet JUNIOR - SQ OAKDALE, CALIF. (RIPON CHRISTIAN HIGH/SEATTLE U)

Quick Hits

 A non-scholarship player who has appeared in 18 games (17-1) in his three seasons as an Aztec. • His .833 field goal percentage (5-of-6), without minimums applied, was the highest on the squad in 2020-21.

As a Junior (2022-23 Season)

- Knocked down his first career 3-pointer vs. Cal State Fullerton (11/7).
- Scored his second career 3-pointer vs. Occidental, and hauled in 2 rebounds vs. Occidental (12/2).

As a Sophomore (2021-22 Season)

- Appeared in seven games and played a total of 15 minutes, all of the bench.
- Sank 2-of-8 field goal attempts.
- Set single-season bests with a block vs. UNLV (1/24) and two steals, one each vs. Georgetown (11/25) and Long Beach State (11/30).
- Attempted the first three 3-pointers of his career, including a single-game high two vs. Long Beach State.

As a Redshirt Freshman (2020-21 Season)

- Made his collegiate debut vs. UC Irvine (11/27). .
- Saw a season-high 3:44 of action vs. St. Katherine (12/2). •
 - Recorded his first collegiate points at Air Force (1/22).
- Scored four points and grabbed the first two rebounds of his career at Air Force (1/24). •
- Went 2-of-2 from the floor & the line against Wyoming (1/30) to set a career-high w/ 6 pts.
- Scored in back-to-back games (at Air Force 1/22 & 1/24) for the first time in his college career. . .
- Five consecutive appearances (Jan. 22 at Air Force-to-Feb. 8 vs. San Jose State) are a career-high.

As a Freshman at Seattle U (2019-20 Season)

Utilized his redshirt season.

High School

- A graduate of Ripon (Calif.) Christian High School.
- As a senior averaged 18.0 points, 13.2 rebounds and 3.0 assists (according to MaxPreps.com) and finished his career with more than 1,000 points.
- Led his team to a 20-11 record, 10-2 in Trans Valley League (TVL) play, and a berth in the CIF state • tournament in 2018-19 and a two-time first-team All-TVL selection.
- In his senior year (2018-19) was named a first-team Front Row Preps All-Region and CalHiSports. com All-State performer as well as D5 Scholar Athlete of the Year.
- As a junior, led team to the CIF Sac-Joaquin Division 6 Section championship, was named Modesto Bee All-District Team and earned the CIF Sac-Joaquin Sportsmanship Award.
- Named team MVP as a sophomore and senior.

INI INJ INJ

1-1 1-1 0-0 0-0-0 0

FG 3FG FT O-D-R PF TP A TO S

2022-23 GAME-BY-GAME STATISTICS

MP GS

DNF

DNP

INJ

2

2020-21

Academic All-Mountain West

3 0 0 0

OCCIDENTAL	5	1-2	1-2	0-0	0-2-2	1	3	0	0	0	0
TROY	DNP										
<u>vs. Saint Mary's</u>	DNP										
KENNESAW STATE	4	0-1	0-1	0-0	0-0-0	0	0	0	0	0	0
UC SAN DIEGO	DNP										_
AIR FORCE	DNP										
at UNLV	DNP										_
at Wyoming	DNT										_
NEVADA	DNP										
NEW MEXICO											
at Colorado State											
at Air Force											
UTAH STATE											
SAN JOSE STATE											_
at Nevada											
BOISE STATE											
<u>at Utah State</u>											
UNLV											
at Fresno State											_
COLORADO STATE											
at New Mexico											
at Boise State											
WYOMING											

MISCELLANEOUS STATS/SAN DIEGO STATE RECORD

2022-	23 Season		Career	
Category	Games	SDSU W/L	Games	SDSU W/L
Double-Figure Scoring	0	0-0	0	0-0
15-Point Games	0	0-0	0	0-0
Led SDSU in Scoring	0	0-0	0	0-0
Led SDSU in Rebounding	0	0-0	0	0-0
Led SDSU in Assists	0	0-0	0	0-0
Multiple Three-Pointers	0	0-0	0	0-0
One Turnover or Less	3	3-0	18	17-1

Consecutive Games	Current	Long
Consecutive Games Played	-	5
Without Fouling Out	18	18*
Scoring A Point	-	3
At Least One Three-Pointer	-	2
One Turnover or Less	18	18*
* - Denotes an active streak		

ALGER CAREER STATISTICS Min.-Avg. Avg. Avg. G-GS FG-FGA Pct. 3P-3PA Pct. FT-FTA Pct. OR DR PF-D TO BS Pts Year Reb ΔT ST 20-21 8-0 17-2.1 .833 0-0 .000 2 0 0.3 0 13 5-6 3-5 .600 2 1-0 1 0 0 1.6 21-22 7-0 15-21 2-8 .250 0-3 .000 0-0 .000 0 2 2 0.3 1-0 0 1 1 2 4 0.6 22-23 3-0 11-3.7 .500 .500 0-0 .000 1-0 2-4 2-4 0 2 0.7 0 0 0 2.0 2 0 6 TOTAL 18-0 43-2.4 9-18 .500 2-7 .286 3-5 .600 2 4 0.3 3-0 ٥ 2 1 2 23 1.3

Points

Season	27 vs. Air Force (12/28/22)
Career	30 at Wyoming (2/28/22)

Rebounds

10 vs. Nevada (1/10/23) Season 10 - 5x; last: vs. Nevada (1/10/23) Career

Assists

8 vs. Occidental (12/2/22) Season 8 vs. Occidental (12/2/22) Career

Field Goals

9 vs. Air Force (12/28/22) Season 9 vs. Arkansas (11/23/22) Caree 10 - 4x; last: at Wyoming (2/28/22)

Field Goals Attempted

20 vs. Arkansas (11/23/22) Season 21 vs. Arizona State (12/3/20)* Career

Three-Point Field Goals

6 vs. Air Force (12/28/22) Season Career 6 vs. Air Force (12/28/22)

Three-Point FG Attempted

10 at UNIV (12/31/22) Season Career 10 at UNLV (12/31/22)

Free Throws

Season 6 at UNLV (12/31/22 2) Career 11 - 2x; last: at Nevada (3/5/22)

Free Throws Attempted

8 at UNLV (12/31/22 Season 12 at Nevada (3/5/22) Career

Steals

Season	3 at UNLV (12/31/22
	3 vs. Arkansas (11/23/22)
Career	4 vs. Colorado (3/13/19)*

Blocked Shots

Season 2 vs. UC San Diego (1 Career 2 - 3x; last: vs. UC San I	
---	--

Minutes Played

35:29 - 2x; last: at UNLV (12/31/22) Season 42 vs. Washington (2/27/20)* Career

IN THE SDSU RECORD BOOK CAREER

Free Throw Percentage No. 12 - .7857

SINGLE SEASON

Field Goal Attempts No. 14 - 425 (2021-22)

Points No. 15 - 542 (2021-22)

Points, Rebounds & Assists No. 18 - 801 (2021-22)

Field Goals

No. 21 - 186 (2021-22)

3-Point Field Goals No. 21 - 57 (2021-22)

3-Point Field Goal Percentage No. 21 - .401 (2021-22)

NDADIEV CADEED CTATICTICS

BKA	<u>Dley (</u>	<u>AKEEK SIA</u>	AIISTICS													* - (nt Califor	nia	
Year	G-GS	MinAvg.	FG-FGA	Pct.	3P-3PA	Pct.	FT-FTA	Pct.	OR	DR	Reb	Avg.	PF-D	AT	TO	BS	ST	Pts	Avg.
18-19*	31-19	879-28.0	109-264	.412	50-106	.472	69-87	.763	28	84	112	3.4	84-3	63	58	11	27	337	10.4
19-20*	32-30	1062-33.2	181-414	.437	66-172	.384	131-151	.868	22	136	158	4.9	89-3	49	75	7	15	559	17.5
20-21*	22-19	665-30.2	130-286	.455	40-110	.364	96-117	.821	23	79	102	4.6	59-2	37	61	4	8	396	18.0
21-22	32-32	1007-31.5	186-425	.438	57-142	.401	113-145	.779	28	146	174	5.4	74-0	84	85	7	33	542	16.9
<u>22-23</u>	16-16	428-26.8	74-175	.423	27-72	.375	41-51	.804	12	58	70	4.4	26-1	30	29	4	12	216	13.5
TOTAL	133-116	4,044-30.4	679-1563	.434	240-602	.399	449-550	.816	113	503	616	4.6	332-9	264	308	33	95	2,047	15.4



No. 8 active scorer in Division I (2,047 career points)

from the bonus distance (minimum 142 shot attempts).

at least 25 points without a turnover since at least 1996-97.

field goal percentage, No. 12 in defensive rebounding, No. 14 in rebounding

points, No. 124 in free throws, No. 129 in field goals, No. 132 in free throw attempts One of three Aztecs to start all 32 games and played at least 30 minutes in 23 contests.

line, and grab 4.6 rebounds per game.

line with a minimum of four attempts.

As a Senior (2022-23 Season)

As a Senior (2021-22 Season)

•

(2/28).

Mountain West Player of the Week (Jan. 2)

Quick Hits

MATT BRADLEY

GUARD • 6-4 • 220 • SENIOR - 1L SAN BERNARDINO, CALIF. (WASATCH ACADEMY (UTAH)/CALIFORNIA)

2021-22 Second-Team NABC All-District 17

Mountain West Newcomer of the Year (coaches & media), First-Team All-MW (coaches) Second-Team All-MW (media), MW All-Tournament Team, Two-Time MW Player of the Week ESPN National Player of the Week (March 7), NCAA March Madness Player of the Week (Match 7)

		2022	2-23	GAM	E-BY-	GAN	ie stat	ISTI	CS				
C	Opponent	GS	MP	FG	3FG	FT	O-D-R	PF	TP	A	TO	s	B
	AL STATE FULLERTON	*	23	2-7	0-2	4-4	2-2-4	2	8	2	1	1	0
B	RIGHAM YOUNG	*	29	3-16	0-1	0-0	1-3-4	2	6	2	0	0	0
a	t Stanford	*	22	3-10	1-5	0-0	0-5-5	4	7	0	2	0	1
v	s. Ohio State	*	18	6-11	4-6	2-2	1-0-1	5	18	1	2	0	0
V	s. Arizona	*	22	1-8	0-2	3-4	0-3-3	2	5	0	2	0	0
V	s. Arkansas	*	35	9-20	1-7	4-5	0-7-7	1	23	1	1	3	0
U	IC IRVINE	*	24	5-12	1-3	3-4	2-4-6	1	14	2	4	1	0
0	CCIDENTAL	*	24	3-4	3-4	0-0	0-4-4	0	9	8	1	1	0
I	ROY	*	30	7-10	1-3	4-4	1-3-4	1	19	2	2	0	0
V	s. Saint Mary's	*	30	4-13	0-4	5-5	1-4-5	2	13	0	3	0	0
K	ENNESAW STATE	*	22	2-7	0-3	0-0	0-2-2	1	4	4	3	1	0
U	IC SAN DIEGO	*	23	2-4	1-3	0-0	0-6-6	0	5	1	2	1	2
A	IR FORCE	*	31	9-12	6-7	3-5	1-2-3	1	27	1	0	1	0
α	t UNLV	*	35	6-14	5-10	6-8	0-4-4	2	23	1	4	3	0
α	t Wyoming	*	31	7-13	2-4	2-3	1-1-2	0	18	3	1	0	0
N	IEVADA	*	27	5-14	2-6	5-7	2-8-10	2	17	2	1	0	1
N	IEW MEXICO												
a	t Colorado State												_
ά	t Air Force												
U	ITAH STATE												
5	AN JOSE STATE												
₫	t Nevada												
B	OISE STATE												_
a	t Utah State												_
U	INLV												
α	t Fresno State												
0	OLORADO STATE												
a	t New Mexico												_
a	t Boise State												_
V	VYOMING									_	_		_

MISCELLANEOUS STATS/CAL & SAN DIEGO STATE RECORD

2022-	23 Season		Career	
Category	Games	SDSU W/L	Games	SDSU/Cal W/L
Double-Figure Scoring	9	7-2	106	52-54
15-Point Games	7	6-1	69	38-31
Double-Figure Rebounds	1	1-0	5	3-2
Double Dobules	1	1-0	5	3-2
Led TEAM in Scoring	7	5-2	69	34-35
Led TEAM in Rebounding	3	2-1	23	13-10
Led TEAM in Assists	3	3-0	33	20-13
Multiple Three-Pointers	6	6-0	71	37-34
Multiple Assists	7	7-0	73	41-32
Multiple Steals	2	1-1	19	10-9
One Turnover or Less	7	6-1	45	21-24

Consecutive Games	Current	Long
Consecutive Games Played	60	70
Without Fouling Out	12	35
Scoring A Point	114	114*
At Least One Three-Pointer	5	20
* 0 / / / /		

- The only active player in Division I, whose first collegiate season was in 2018-19, who has at least 2,000 points, 600 rebounds and has shot at least .434 from both the field and at least .399 from 3-point range.
- As an Aztec, when he shoots at least .400 from the floor, overall SDSU is 24-3 and when he does it at home. SDSU is 17-0.
- His 81 points in three games from Feb. 4-9, 2022 are the most in a three-game stretch for an Aztec since Jamaal Franklin scored 84 from Feb. 25-to-March 3, 2012.
- In 25 career games with at least four FTA without a miss, his team is 16-9.
- Is one of two active Division I players to score at least 2,000 points, grab 600 rebounds and dish out 250 assists (also: Taevion Kinsey of Marshall).
 - Starts MW play averaging a league-best 22.3 points on 50.9 percent shooting (27-of-53), including 55.3 percent from distance (15-of-27), and has made 16-of-23 free throws.
- Is shooting 48.3 percent (42-of-87) and 42.5 percent from long range (17-of-40) in the last seven games vs. 36.4 percent (32-of-88), including 31.3 percent from distance (10of-32) in the season's first eight contests.

enotes an active strea

46.4 percent (on a minimum of 69 3-point attempts)... and is the only Division I player returning in 2022-23 with those stats. <u>As a Junior at California (2020-21 Season)</u> Pac-12 Rankings: No. 3 in scoring, No. 8 in free throw percentage, No. 9 in 3-point field goals, No. 24 in 3-point field goal percentage

NCAA Rankings (top-100): No. 66 in points per game, No. 78 in free throws

As a Sophomore at California (2019-20 Season)

Pac-12 Rankings: No. 2 in free throw percentage, No. 5 in scoring, No. 7 in 3-point field goals, No. 8 in minutes, No. 10 in 3-point field goal percentage

Is utilizing the extra year of eligibility offered by the NCAA due to the COVID-19 pandemic.

In 2021-22, was one of nine in the nation and the second Aztec, since the start of the 1996-97

season, to shoot at least 43.8 percent from the field (minimum 425 shots attempts), 40.1 percent

In 2020-21, was one of just five players in Division I to average 18.0 points per game, while

shooting at least .455 from the field, .364 from the bonus distance, a minimum of .821 from the

Was 4-of-4 FTs vs. Cal State Fullerton (11/7), the 23rd time in his career he was perfect from the

Totaled a season-beset 27 points vs. Air Force (12/28) & became 1-of-8 Aztecs to have a game w/

MW Rankings: No. 6 in free throw percentage, No. 8 in 3-point field goals, No. 9 in scoring, No. 11 in

NCAA Rankings (top-150): No. 104 in points per game, No. 105 in field goal attempts, No. 107 in

Became the 37th Aztec to score at least 30 points in a game when he totaled 30 at Wyoming

One of two players in the nation, who in a minimum of 15 home games, averaged 18.2 points while shooting at least 48.2 percent from the floor (with a minimum of 195 shot attempts) and

Led the team in scoring 18 times (14-4), in assists 13 times (8-5) & rebounds nine times (7-2). One of six players in the nation to average 16.9 points and 5.4 rebounds, while shooting 43.8

percent from the floor. 40.1 percent from the bonus distance. 77.9 percent from the line.

At UNLV (12/31), became the eighth active player in Division I to surpass 2,000-career points.

MW Rankings: No. 9 in free throw percentage, No. 12 in 3-point field goals, No. 14 in scoring

NCAA Rankings (top-100): No. 81 in points, No. 84 in free throws, No. 98 in points per game

As a Freshman at California (2018-19 Season)

Pac-12 Rankings: No. 1 in 3-point field goal percentage, No. 10 in free throw percentage

Trending

•

•

SEASON HIGHS

 Points

 Season
 8 vs. Occidental (12/2/22)

 Rebounds

 Season
 1 vs. UC San Diego (12/20/2)

Season 1 vs. UC San Diego (12/20/22) 1 vs. Occidental (12/2/22)

Assists Season 6 vs. Occidental (12/2/22)

Field Goals Season 3 vs. Kennesaw State (12/12/22)

3 vs. Occidental (12/2/22)

Field Goals Attempted Season 9 vs. Occidental (12/2/22)

Three-Point Field Goals Season 2 vs. Occidental (12/2/22)

Three-Point FG Attempted Season 7 vs. Occidental (12/2/22)

Free Throws Season 1 vs. Kennesaw State (12/12/22)

Free Throws Attempted

Jouson	2 vs. Komiosuw siulo (12/12/22)
<u>Steals</u>	

Season 1 vs. Kennesaw State (12/12/22) 1 vs. Occidental (12/2/22)

Blocked Shots Season

Minutes Played Season 19:35 vs. Occidental (12/2/22)



21 • MILES BYRD

GUARD • 6-7 • 175 • FRESHMAN - HS STOCKTON, CALIF. (LINCOLN HIGH)

Quick Hits

 A four-star prospect according to 247Sports.com who was rated, at the time of his signing, the No. 89 recruit nationally, the No. 20 shooting guard and No. 10 overall in California.

<u>As a Freshman (2022-23)</u>

- Collegiate debut came vs Cal State Fullerton (11/7) where he knocked down his first FG attempt.
 Scored a season-high eight points, incl. a season-best two 3-pointers, and dished out a season-high six assists vs. Occidental (12/2).
- Was 3-of-3 vs. Kennesaw State (12/12), the second game, out of three appearances, where he is
 perfect from the floor (also: vs. Cal State Fullerton).
- Appeared in back-to-back games (vs. Kennesaw State & UC San Diego) for the first time in his college career.

High School

- A 2022 graduate of Lincoln High School in Stockton, California.
- A four-star prospect according to 247Sports.com who was rated, at the time of his signing, the No. 89 recruit nationally, the No. 20 shooting guard and No. 10 overall in California.
- In his senior campaign he averaged 17.2 points, 5.2 rebounds, 3.3 assists, 2.8 steals and 1.2 blocks according to MaxPreps.
- As a senior was a McDonald's All-American nominee, named first team All-Northern California by MaxPreps, first-team all-state by CalHiSports and the SacHiSports Winter Player of the Year, TCAL co-Most Valuable Player of the Year.
- In three varsity seasons, according to MaxPreps, his teams went 58-11, including 26-4 in Tri-City Athletic League (TCAL) action and, as a senior, won the TCAL title for the first time since 2018 and its first playoff game since 2013.
- He led the program to the state playoffs for the first time since 1982.
- In the classroom, earned inclusion on the West team of the All-Academic All-America Game as a senior and was an honor roll designee in six of his eight high school semesters
- In a shortened junior campaign, due to COVID, he averaged 16.8 points, 6.8 rebounds 3.5 assists, 3.5 steals and 2.2 blocks
- Chose San Diego State over the likes of Villanova, Washington, Minnesota, Saint Mary's, and Colorado State among others.

Trending

In his last three appearances, is averaging 152.3 minutes, 5.0 points on 6-of-12 shooting (50.0 percent) and is dishing out 2.0 assists.

	2022	-23	GAM	E-RI-	GAN	ie siai	1211	S				
Opponent	GS	MP	FG	3FG	FT	O-D-R	PF	TP	A	TO	s	B
CAL STATE FULLERTON		3	1-1	0-0	0-0	0-0-0	0	2	0	0	0	0
BRIGHAM YOUNG		DNP										
at Stanford		DNP										_
<u>vs. Ohio State</u>		INJ										
<u>vs. Arizona</u>		INJ										
<u>vs. Arkansas</u>		INJ										
UC IRVINE		INJ										
OCCIDENTAL		20	3-9	2-7	0-0	0-1-1	0	8	6	3	1	0
TROY		DNP										
<u>vs. Saint Mary's</u>		DNP										_
KENNESAW STATE		11	3-3	0-0	1-2	0-0-0	2	7	0	0	1	0
UC SAN DIEGO		6	0-0	0-0	0-0	0-1-1	1	0	0	1	0	0
AIR FORCE		INJ										
<u>at UNLV</u>		DNP										
at Wyoming		DNP										
NEVADA		DNP										
NEW MEXICO												
at Colorado State												
at Air Force												
UTAH STATE												
SAN JOSE STATE												
at Nevada												
BOISE STATE												_
at Utah State												
UNLV												
at Fresno State												
COLORADO STATE												
at New Mexico												
at Boise State												
WYOMING												

2022 22 CAME BY CAME STATISTICS

MISCELLANEOUS STATS/SAN DIEGO STATE RECORD

2022-	23 Season		Career	
Category	Games	SDSU W/L	Games	SDSU W/L
Double-Figure Scoring	0	0-0	0	0-0
15-Point Games	0	0-0	0	0-0
Led SDSU in Scoring	0	0-0	0	0-0
Led SDSU in Rebounding	0	0-0	0	0-0
Led SDSU in Assists	0	0-0	0	0-0
Multiple Three-Pointers	1	1-0	1	1-0
One Turnover or Less	3	3-0	3	3-0

Consecutive Games	Current	Long
Consecutive Games Played	2	2*
Without Fouling Out	4	4*
Scoring A Point	-	3
At Least One Three-Pointer	-	1
One Turnover or Less	2	2*
* - Denotes an active streak		

|--|

Year	G-GS	MinAvg.	FG-FGA	Pct.	3P-3PA	Pct.	FT-FTA	Pct.	OR	DR	Reb	Avg.	PF-D	AT	TO	BS	ST	Pts	Avg.
22-23	4-0	40-10.0	7-13	.538	2-7	.286	1-2	.500	0	2	2	0.5	3-0	6	4	0	2	17	4.3

Points
Season

Career

Rebounds

Season	1 vs. Kennesaw State (12/12/22)
Career	1 vs. Kennesaw State (12/12/22)
	1 vs. San Jose State (2/25/22)
	1 vs. UNLV (1/24/22)
	1 vs. UC San Diego (12/22/21)
	1 vs. Long Beach State (11/30/21

<u>Assists</u> Season Career

1 vs. San Jose State (2/25/22) 1 vs. San Jose State (2/8/21)

Field Goals

Season Career

Field Goals Attempted

Season Career 1 vs. Wyoming (1/28/21)

Three-Point Field Goals

Season Career

Three-Point FG Attempted Season

Career

<u>Free Throws</u> Season Career

Free Throws Attempted Season Career

Steals	
Season	1 vs. Kennesaw State (12/12/22)
Career	1 vs. Kennesaw State (12/12/22)
	1 vs. San Jose State (2/25/22)

Blocked Shots

Season Career

Minutes Played

 Season
 2:37 vs. Kennesaw State (12/12/22)

 Career
 2:37 vs. Kennesaw State (12/12/22)

GUARD • 6-4 • 190 • JUNIOR - SQ

LADERA RANCH, CALIF. (TESORO HIGH)

Quick Hits

- A non-scholarship player who has appeared in 11 games (11-0) in his three seasons as an Aztec.
- Twin brother Triston is a member of the San Diego State men's basketball team.
 Son of former NBA player Chris Mills.

As a Junior (2021-22 Season)

- Played just under two minutes off the bench vs. Cal State Fullerton (11/7).
- Saw a career-high 2:37 vs. Kennesaw State (12/12), where he grabbed his first rebound and had his first steal of the season.

As a Sophomore (2021-22 Season)

- Appeared in a career-high five games and played for a career-high eight minutes.
- Grabbed his first four career rebounds, three on the offensive glass vs. Long Beach State (11/30), UC San Diego (12/22) and San Jose State (2/25).
- Defensive rebounds came against UNLV (1/24).
- Had an assist and steal vs. San Jose State (2/25).

As a Freshman (2020-21 Season)

- Made his collegiate debut vs. St. Katherine (12/2) playing one minute.
- Made his second appearance and attempted his first shot of the season vs. Wyoming (1/28).
- Appeared in back-to-back games for the first time in his career vs. Wyoming on 1/28 & 1/30.
- Dished out the first assists of his college career vs. San Jose State (2/8).

2019-20 Season

A member of the team's practice squad, which helped the Aztecs to a 30-2 record, its 12th MW
crown and a ranking as high at No. 4.

High School

- A graduate of Tesoro High School in Ladera Ranch, Calif.
- As a high school senior (2018-19) led the team to the Sea View League (SVL) title averaging 12.0 points and 5.0 assists (according to MaxPreps.com) and named the SVL's Most Valuable Player.
- Competed in CIF Southern Section playoffs in each of his two varsity seasons (2017-18 & 2018-19).
 Competed in the North-South Orange County All-Star basketball game in 2019.

2020-21 Mountain West Scholar-Athlete, Academic All-Mountain West

	2022-23	GAM	E-BY-	GAN	ne stat	ISTI	CS				
Opponent	GS MP	FG	3FG	FT	O-D-R	PF	TP	A	TO	s	B
CAL STATE FULLERTON	1 2	0-0	0-0	0-0	0-0-0	0	0	0	1	0	0
BRIGHAM YOUNG	DNP										
at Stanford	DNT										_
<u>vs. Ohio State</u>	DNT										
<u>vs. Arizona</u>	DNT										
<u>vs. Arkansas</u>	DNT										
UC IRVINE	INJ										
OCCIDENTAL	INJ										
TROY	DNP										
<u>vs. Saint Mary's</u>	DNT										
KENNESAW STATE	3	0-0	0-0	0-0	0-1-1	0	0	0	1	1	0
UC SAN DIEGO	DNP										
AIR FORCE	DNP										
at UNLV	DNT										
at Wyoming	DNT										
NEVADA	INJ										
NEW MEXICO											
at Colorado State											
at Air Force											
UTAH STATE											
SAN JOSE STATE											
at Nevada											
BOISE STATE											
<u>at Utah State</u>											
UNLV											
at Fresno State											
COLORADO STATE											
at New Mexico											
at Boise State											
WYOMING											

MISCELLANEOUS STATS/SAN DIEGO STATE RECORD

2022	-23 Season		Career	
Category	Games	SDSU W/L	Games	SDSU W/L
Double-Figure Scoring	0	0-0	0	0-0
15-Point Games	0	0-0	0	0-0
Led SDSU in Scoring	0	0-0	0	0-0
Led SDSU in Rebounding	0	0-0	0	0-0
Led SDSU in Assists	0	0-0	0	0-0
Multiple Three-Pointers	0	0-0	0	0-0
One Turnover or Less	2	2-0	11	11-0

Consecutive Games	Current	Long
Consecutive Games Played	-	3
Without Fouling Out	11	11*
Scoring A Point	-	
At Least One Three-Pointer	-	
One Turnover or Less	11	11*

* - Denotes an active streak

TYLER BROUGHTON CAREER STATISTICS

Year	G-GS	MinAvg.	FG-FGA	Pct.	3P-3PA	Pct.	FT-FTA	Pct.	OR	DR	Reb	Avg.	PF-D	AT	TO	BS	ST	Pts	Avg.
20-21	4-0	3-0.8	0-1	.000	0-0	.000	0-0	.000	0	0	0	0.0	0-0	1	0	0	0	0	0.0
21-22	5-0	8-1.6	0-0	.000	0-0	.000	0-0	.000	3	1	4	0.8	0-0	1	1	0	1	0	0.0
22-23	2-0	4-2.0	0-0	.000	0-0	.000	0-0	.000	0	1	1	0.5	0-0	0	2	0	1	0	0.0
TOTAL	11-0	15-1.4	0-1	.000	0-0	.000	0-0	.000	3	2	5	0.5	0-0	2	3	0	2	0	0.0



SEASON HIGHS

		٠	E.
	n		Ŀ.

Season 6 vs. Kennesaw State (12/12/22)

Rebounds Season 8 vs. Occidental (12/2/22)

Assists Season 3 vs. Kennesaw State (12/12/22) 3 vs. Occidental (12/2/22)

Field Goals

Season 2 vs. Kennesaw State (12/12/22) 2 vs. Occidental (12/22/22)

Field Goals Attempted

Season 5 vs. Kennesaw State (12/12/22) 5 vs. Occidental (12/2/22)

Three-Point Field Goals Season 2 vs. Kennesaw State (12/12/22)

Three-Point FG Attempted Season 4 vs. Kennesaw State (12/12/22)

Free Throws

Season 2 vs. UC San Diego (12/20/22)

Free Throws Attempted

2 vs. UC San Diego (12/20/22) 2 vs. Occidental (12/2/22)

Season

Season

Blocked Shots

Season 1 vs. Occidental (12/2/22)

Minutes Played Season 24:58 vs. Occidental (12/2/22)



25 • ELIJAH SAUNDERS

FORWARD • 6-8 • 240 • FRESHMAN - HS Phoenix, Ariz. (Sunnyslope High)

Quick Hits

 A four-star prospect by 247Sports.com who was ranked No. 115 at his position nationally and No. 23 at power forward and No. 8 in Arizona.

<u>As a Freshman (2022-23)</u>

- Made his collegiate debut vs. Cal State Fullerton (11/7) playing nine minutes.
 Scored his first collegiate points vs. Occidental (12/2), also hauled in a game-best eight rebounds
- and recorded three assists. In hitting his first two 3-ptrs of the year, set a season-best w/ 6 points vs. Kennesaw State
- In hitting his first two 3-ptrs of the year, set a season-best w/ 6 points vs. Kennesaw State (12/12).

<u>High School</u>

- A 2022 graduate of Sunnyslope High School in Phoenix, Arizona.
- As a senior, averaged 22.3 points, 8.4 rebounds, and 2.4 assists per game according to MaxPreps and had 11 double doubles.
- Physically is ready to play immediately and can score from all three levels.
- In three seasons at Sunnyslope, according to MaxPreps, his teams went 69-10, including 23-3 in league play & never finished worse than second place and won the 2021 6A state championship and 2021-22 6A Southwest title finishing ranked No. 6 in the state.
- The Arizona Republic honored him with inclusion on its All-Arizona team following both his junior and senior campaigns.
- Chose San Diego State over the likes of Miami, Notre Dame, South Carolina, St. John's and Virginia, and multiple teams in the Mountain West.

<u>Trending</u>

- Has appeared four consecutive games, from Kennesaw State to at UNLY, the longest such streak of his career.
- In the games against Kennesaw State & UC San Diego, averaged 4.0 points on 33.3 percent shooting (2-of-6) from the floor, 40.0 percent (2-of-5) from the bonus distance, with 1.5 rebounds and 2.0 assists.

2022-23 GAME-BY-GAME STATISTICS

Opponent	GS	MP	FG	3FG	FT	O-D-R	PF	TP	Α	TO	S	B
CAL STATE FULLERTON		9	0-2	0-2	0-0	0-0-0	1	0	0	1	0	0
BRIGHAM YOUNG		DNP										
at Stanford		DNP										
<u>vs. Ohio State</u>		DNP										
<u>vs. Arizona</u>		4	0-2	0-1	0-0	0-0-0	1	0	0	0	0	0
<u>vs. Arkansas</u>		DNP										
UC IRVINE		DNP										
OCCIDENTAL		25	2-5	0-1	0-2	3-5-8	0	4	3	2	0	1
TROY		3	0-0	0-0	0-0	0-1-1	0	0	0	1	0	0
<u>vs. Saint Mary's</u>		DNP										
KENNESAW STATE		15	2-5	2-4	0-1	1-2-3	0	6	3	1	0	0
UC SAN DIEGO		10	0-1	0-1	2-2	0-0-0	0	2	1	1	0	0
AIR FORCE		6	0-0	0-0	0-0	0-1-1	0	0	0	0	0	0
at UNLV		3	0-0	0-0	0-0	0-0-0	0	0	0	1	0	0
at Wyoming		DNP										
NEVADA		DNP										
NEW MEXICO												
at Colorado State												
at Air Force												
UTAH STATE												
SAN JOSE STATE												
at Nevada												
BOISE STATE												
<u>at Utah State</u>												
UNLV												
at Fresno State												
COLORADO STATE												
at New Mexico												
at Boise State												
WYOMING												

MISCELLANEOUS STATS/SAN DIEGO STATE RECORD

2022-	23 Season		Career	
Category	Games	SDSU W/L	Games	SDSU W/L
Double-Figure Scoring	0	0-0	0	0-0
15-Point Games	0	0-0	0	0-0
Led SDSU in Scoring	0	0-0	0	0-0
Led SDSU in Rebounding	1	1-0	1	1-0
Led SDSU in Assists	0	0-0	0	0-0
Multiple Three-Pointers	1	1-0	1	1-0
One Turnover or Less	7	6-1	7	6-1

Consecutive Games	Current	Long
Consecutive Games Played	4	4*
Without Fouling Out	8	8*
Scoring A Point	-	2*
At Least One Three-Pointer	-	1
One Turnover or Less	5	5*
* - Denotes an active streak		

SAUNDERS CAREER STATISTICS Min.-Avg. 3P-3PA G-GS FG-FGA Pct. Pct. FT-FTA OR DR PF-D TO BS Pts Avg. Year Pct. Reb Avg. AT ST 22-23 8-0 75-9.4 4-15 .267 2-9 .222 2-5 .400 4 9 13 1.6 2-0 7 7 1 0 12 1.5

Point

Season	18 vs. UC Irvine (11/29/22)
Career	19 vs. UC San Diego (12/22/21)
Reboun	ds
Comment	11 -+ UNUV /10 /01 /00

Season	11 at UNLV (12/31/22
Career	15 at Arizona State (12/10/20)

Assists

2 vs. Nevada (1/10/23) Season 2 at Wyoming (1/7/23) 2 vs. Troy (12/5/22) 4 vs. San José State (3/2/19) Career

Field Goals

7 vs. UC Irvine (11/29/22) Season 9 vs. UC San Diego (12/22/21) Career

Field Goals Attempted

11 vs. UC Irvine (11/29/22) Season Career 14 at UNLV (1/1/22)

Three-Point Field Goals

1 vs. UC San Diego (12/20/22) Season Career 1 - 2x, last: vs. UC San Diego (12/20/22)

Three-Point FG Attempted

1 vs. UC San Diego (12/20/22) 2 at Arizona State (12/10/20) Season Career

Free Throws

6 vs. Briaham Youna (11/11/22) Season 8 vs. Nevada (1/7/21) Career

Free Throws Attempted

c	0 D : 1 V (11/11/00)
Season	8 vs. Brigham Young (11/11/22)
Career	12 at Brigham Young (11/12/21)
cui coi	· _ u >··g.u · · · · g (· · / · · / · · /
Steals	
Season	4 vs. Brigham Young (11/11/22)
Career	5 vs. New Mexico (1/31/22)

Blocked Shots

Season 4 vs. Ohio State (11/21/22) 6 vs. Saint Mary's (12/22/20) Career

Minutes Played

Season	30:38 vs. Troy (12/5/22)
Career	34:12 vs. Utah State (2/15/22)

IN THE SDSU RECORD BOOK

CAREER

Blocked Shots No. 3 - 196

Field Goal Percentage

No. 10 - .5375 Rebounds

No. 4 - 764

Victories

No. 9 - 93

Conference Victories No. 12 - 44

Starts

No. 10 - 107

Games No. 15 - 123

SINGLE SEASON

Blocked Shots

No. 6 - 71 (2021-22)

Field Goal Percentage

No. 13 - .578 (2020-21) MENICALL CAREER CTATICTICS

MEN	ISAH (A	<u>IKEEK SIA</u>																	
Year	G-GS	MinAvg.	FG-FGA	Pct.	3P-3PA	Pct.	FT-FTA	Pct.	OR	DR	Reb	Avg.	PF-D	AT	TO	BS	ST	Pts	Avg.
18-19	34-20	642-18.9	72-133	.541	0-0	.000	46-65	.708	80	107	187	5.5	94-4	20	22	39	9	190	5.6
19-20	13-13	263-20.2	37-60	.617	0-0	.000	16-25	.640	27	62	89	6.8	30-0	4	14	22	10	90	6.9
20-21	28-27	600-21.4	88-152	.579	0-3	.000	51-85	.600	56	114	170	6.1	75-2	16	32	39	16	227	8.1
21-22	32-32	791-24.7	92-191	.482	1-4	.250	40-75	.533	76	145	221	6.9	89-4	20	40	71	27	225	7.0
<u>22-23</u>	16-15	342-21.4	40-76	.526	1-1	1.000	23-32	.719	31	66	97	6.1	29-2	10	18	25	15	104	6.5
TOTAL	123-107	2,639-21.5	329-612	.538	2-8	.250	176-282	.624	270	494	764	6.2	317-12	70	126	196	77	836	6.8

Has shot at least 50.0 percent in 12-of-16 games this season & for his career, when he shoots at least 40.0 percent, SDSU is 69-21.



Quick Hits

career

rehounds

•

As a Senior (2022-23 Season)

seventh of his career.

As a Senior (2021-22 Season)

Irvine (11/29)

bounds, No. 15 in steals.

least one 3-pointer.

the 1996-97 season.

As a Junior (2020-21 Season)

As A Sophomore (2019-20 Season)

As a Freshman (2018-19 Season)

•

NATHAN MENSAH (MEN-suh)

FORWARD • 6-10 • 230 • SENIOR - 4L

Utilizing the extra year of eligibility offered by the NCAA due to the COVID-19 pandemic.

bounds and 200 blocked shots (also: Leonard Allen - 1982-85) in his career.

Knocked down his first 3-point attempts on the year, vs. UC San Diego (12/20).

Entered the season with 171 career blocks (No. 3 on the program's career list), currently at 196.

Is 4 blocks from becoming the second player in program history to achieve 800 points, 700 re-

One of two active Division I players who have amassed at least 836 points, 764 rebounds, 196

blocks and hit two 3-pointers & the only one playing for the school where he started his college

MW Rankings: No. 3 in blocks, No. 8 in rebounds, No. 9 in offensive rebounds, No. 13 in defensive

Totaled 10 points, on 5-of-6 from the floor, and grabbed 6 rebounds vs. Cal State Fullerton (11/7).

14-point, 10 rebound double double vs. Brigham Young (11/11) is his first of the campaign and

Posted a season-high 18 points off of 7-11 (63.6%) shooting from the floor in the win over UC

MW Rankings: No. 1 in blocks, No. 5 in offensive rebs, No. 7 in rebounds, No. 11 in defensive re-

NCAA Rankings: No. 26 in blocks, No. 30 in blocks per game, No. 146 in offensive rebounds per game, No. 166 in rebounds, No. 168 in rebounds per game, No. 304 in defensive rebounds per game

Was one of five players nationally who are 6-10 or taller to block at least 71 shots and make at

Against Long Beach State (11/30) grabbed 11 rebounds without scoring a point and became the

only Aztec to grab double digit boards without appearing in the scoring column, since the start of

MW Rankings: 3rd in blocks, 9th in offensive rebounds, 9th in rebounds, 14th in defensive rebounds NCAA Rankings: 64th in blocks, 97th in blocks per game, 170th in rebounds, 251st in offensive re-

Led the team in field goal percentage, offensive, defensive and overall rebounds, and blocks.

and had the best shooting .889 (8-of-9 FGs) & free throw percentage 1.000 (2-of-2).

Had nine games with multiple blocks including a career-high six vs. Saint Mary's (12/22).

Shot a team-leading 61.7 percent (37-of-60), regardless of the number of games played.

Was one of three players in Div. I, to record at least 18 points, 13 rebounds and 6 blocks in a game

Despite the limited number of games his 22 blocks would have still ranked ninth in the MW and

187 rebounds and a team-leading 39 blocks rank eighth and fourth, respectively, in SDSU's Divi-

Has at least one block in 51 of his last 57 games, including two or more in 30 of those 51 outings.

Recorded a block in 30-of-32 appearances & had at least two blocks in 22 contests.

bounds per game, 314th in rebounds per game, 333rd in double doubles

extrapolated out to 32 games, he would have led the league with 54.

MW Rankings: 5th in blocks, 10th in offensive rebounds, 16th in rebounds.

Recorded his fifth and sixth career double doubles.

No. 11 active shot blocker in Division I (196 career blocks)

NCAA Rankings: No. 71 in blocks, No. 73 in blocks per game

LABADI, ACCRA, GHANA (FINDLEY PREP (NEV.))

Mountain West Defensive Player of the Year. Mountain West All-Defensive Team. Third-Team All-Mountain West 2020-21

Honorable Mention All-Mountain West, Mountain West All-Defensive Team, Dr. Jim Malik Academic Achievement Award, Aztec Scholar-Athlete

2022-23 GAME-BY-GAME STATISTICS

	Opponent	GS	MP	FG	3FG	FT	O-D-R	PF	TP	Α	TO	S	B
	CAL STATE FULLERTON	*	23	5-6	0-0	0-0	1-5-6	3	10	0	0	1	1
	BRIGHAM YOUNG	*	28	4-6	0-0	6-8	4-6-10	2	14	1	1	4	3
	at Stanford	*	22	1-2	0-0	0-1	1-5-6	2	2	0	3	0	0
	vs. Ohio State	*	23	1-3	0-0	0-0	2-3-5	2	2	0	1	0	4
	vs. Arizona	*	24	3-3	0-0	3-4	3-4-7	2	9	0	0	2	1
	vs. Arkansas	*	11	1-2	0-0	0-0	1-3-4	5	2	1	2	1	0
	UC IRVINE	*	26	7-11	0-0	4-6	1-5-6	2	18	0	2	1	2
	OCCIDENTAL	*	9	2-4	0-0	0-0	1-1-2	0	4	1	0	1	1
	TROY	*	31	3-5	0-0	1-2	4-5-9	0	7	2	1	1	1
	vs. Saint Mary's	*	18	2-4	0-0	0-0	2-2-4	5	4	0	2	0	1
	KENNESAW STATE	*	19	2-4	0-0	2-2	1-8-9	1	6	0	0	0	3
)	UC SAN DIEGO		17	2-7]-]	1-2	0-3-3	1	6	0	4	1	2
	AIR FORCE	*	18	1-4	0-0	0-0	2-5-7	1	2	0	1	0	2
	at UNLV	*	26	0-5	0-0	3-4	4-7-11	1	3	1	1	1	3
	at Wyoming	*	18	3-6	0-0	1-1	2-1-3	2	7	2	0	1	1
i.	NEVÁDA	*	29	3-4	0-0	2-2	2-3-5	0	8	2	0	1	0
	NEW MEXICO												
	at Colorado State												
•	at Air Force												
	UTAH STATE												_
	SAN JOSE STATE												_
	at Nevada												
	BOISE STATE												
	at Utah State												
	UNLV												
	at Fresno State												
	COLORADO STATE												
•	at New Mexico												
	at Boise State												_
	WYOMING												_

2021-22

MISCELLANEOUS STATS/SAN DIEGO STATE RECORD

2022-23 Season		Career		
Category	Games	SDSU W/L	Games	SDSU W/L
Double-Figure Scoring	3	3-0	30	25-5
15-Point Games	1	1-0	8	7-1
10-Rebound Games	2	2-0	17	15-2
Double-Doubles	1	1-0	7	6-1
Led SDSU in Scoring	1	1-0	9	5-4
Led SDSU in Rebounding	10	9-1	51	40-11
Led SDSU in Assists	0	0-0	1	1-0
One Turnover or Less	11	10-1	91	67-24

Consecutive Games	Current	Long
Double-Figure Scoring	-	4
Double-Figure Rebounding	-	2
Consecutive Games Played	76	76*
Without Fouling Out	6	24
Scoring A Point	16	33
With A Block		24
One Turnover or Less	4	15
* - Denotes an active streak		

- sion I freshman record book. Shot a team-high .541 (72-of-133) from the floor; the only player to shoot over .500 with a minimum of 100 shot attempts.
- Scored a season-high 16 points on 7-of-7 shooting against New Mexico, equaling a Mountain West & Viejas Arena single-game field goal percentage record. •

In seven career double doubles, averages 13.9 points on 65.5 percent shooting (38-of-58) and 11.7 boards, and the Aztecs are 6-1 in those contests.

After a medical issue in 2019-20 that cost him 19 games of the season, has played in 76 straight, the most among active Aztecs who have only played for SDSU in their career.

Trending Only Aztec, since 1996-97, to shoot 100 percent with a minimum 3 FGA and 7 rebounds in a game. Has done it three times including vs. Arizona (11/21).

•

•

•

•

Points

Season	12 at UNLV (12/31/22)
Career	14 at Air Force (1/22/21)

Rebounds

Season	5 at UNLV (12/31/22)
	5 vs. Troy (12/5/22)
Career	8 at Colorado State (2/4/22)
	8 vs. Colorado State (1/8/22)
	8 at UNLV (1/1/22)

Assists

Season	4 vs. Saint Mary's (12/10/22)
Career	4 vs. Saint Mary's (12/10/22)

Field Goal

Season	6 at UNLV (12/31/22)
Career	6 at UNLV (12/31/22)

Field Goals Attempted

Season	7 at UNLV (12/31/22)
Career	9 vs. UCLA (11/25/20)
	9 at Brigham Young (11/9/19)

Three-Point Field Goals

Season 1 - 8x: last: vs. Colorado St. (3/11/22) Caree

Point FG Attempted Three

Season	1 at Wyoming	(1/7/23)
	1 vs. Arizona (11/22/22)
	1 vs. Brigham	Young (11/11/22)
Career	3 vs. Pepperdine	e (12/6/20)

Free Throws

Season	2 vs. Ohio State (11/21/22)
Career	4 at Air Force (1/22/21)
	4 vs. UC Irvine (11/27/20)
	4 vs. Brown (12/29/18)

Free Throws Attempted

son	2 vs. Arkansas (11/23/22)	
	2 vs. Ohio State (11/21/22)	
	2 vs. Brigham Young (11/11/22)	
	2 vs. Cal State Fullerton (11/7/22)	
er	8 vs. UC Irvine (11/27/20)	

Steals

Care

Season	3 at Stanford (11/15/22)
Career	4 at UNLV (1/1/22)
	4 at Colorado State (2/12/19)

Blocked Shots

Season	1 vs. Saint Mary's (12/10/22)
	1 vs. Arkansas (11/23/22)
Career	2 - 8x; last: at Wyoming (2/28/22)

Minutes Played

Season	28:09 vs. Arkansas (11/23/22)
Career	30:34 vs. Creighton (3/17/22)

IN THE SDSU RECORD BOOK

CAREER	

Victories No. 15 - 83 **Conference Victories**

No. 13 - 43

ADOD CADEED CTATICTICS

AKU		ER JIANJ																	
Year	G-GS	MinAvg.	FG-FGA	Pct.	3P-3PA	Pct.	FT-FTA	Pct.	OR	DR	Reb	Avg.	PF-D	AT	TO	BS	ST	Pts	Avg.
18-19	31-0	453-14.6	37-83	.446	3-15	.200	19-31	.613	34	49	83	2.7	48-1	30	26	18	17	96	3.1
19-20	22-0	218-9.9	32-64	.500	0-6	.000	5-8	.625	26	24	50	2.3	23-0	8	13	5	8	69	3.1
20-21	20-7	278-13.9	33-68	.485	2-13	.154	15-31	.484	30	16	46	2.3	45-0	13	18	3	14	83	4.2
21-22	25-0	375-15.0	37-81	.457	3-9	.333	11-25	.440	39	43	82	3.3	36-0	13	21	7	25	88	3.5
<u>22-23</u>	15-0	218-14.5	31-42	.738	0-3	.000	3-8	.375	17	17	34	2.3	30-0	14	11	2	10	65	4.3
TOTAL	113-7	1,542-13.6	170-338	.503	8-46	.174	53-103	.515	146	149	295	2.6	182-1	78	89	35	74	401	3.5

For his career, per 40 minutes played, averages 10.4 points, 7.6 rebounds, 2.0 assists, 1.9 steals and 0.9 blocks.

When he grabs at least one offensive rebound, the Aztecs are 57-22, and when he has two or more offensive boards, SDSU has a 30-9 record.

In five of the last eight games has more offensive boards than defensive & 146 of his 295 career rebounds have come on the offensive glass.

Has shot .500 or better in 12-of-15 appearances this season and in 56 career games is 45-11 when he shoots at least .500 from the field.



offensive boards per 40 minutes played.

As a Senior (2022-23 Season)

in a aame w/ a minimum of 3 FGA.

As a Senior (2021-22 Season) MW Rankings: No. 10 in offensive rebounds

at Colorado State (2/4).

As a Sophomore (2019-20 Season

As a Freshman (2018-19 Season)

• Dished out a career-high 4 assists vs. Saint Mary's (12/10).

• Appeared in 24 games, the most since he played in 31 as a freshman.

Due to injury was limited to 22 games, all off the bench.

Quick Hits

.

•

for SDSU.

25 steals

career-best.

from the line.

•

.

• equal.

•

٠

•

•

Trending

SDSU is 53-13.

33 • AGUEK AROP (ah-GWOOK ah-ROPE)

FORWARD \bullet 6-6 \bullet 220 \bullet SENIOR - 4L OMAHA, NEB. (OMAHA SOUTH HIGH)

Is utilizing the extra year of eligibility offered by the NCAA due to the COVID-19 pandemic.

In 66-of-113 career games, his defensive boards are fewer than or equal to his offensive rebounds.

When he totals more offensive than defensive boards in a game (36 times), SDSU is 29-7 and in games where his offensive rebounds are greater than or equal his defensive numbers (66 times)

Grabbed 95 offensive rebounds in 869 minutes in the previous three seasons, an average of 4.4

In the previous three years has pulled down more offensive (95) than defensive rebounds (83). Does all the little things that don't end up in the box score, but are needed to win games.

In 10 minutes vs. Cal State Fullerton (11/7) scored 2 pts, grabbed a rebound & had a steal.

Against Brigham Young, became the third Aztec on the roster to play in at least 100 career games

Picked up a then season-best six points on 3-of-3 shooting from the floor vs. Stanford (11/15). Against Arkansas (11/23) scored 7 pts, the 5th time (4-1) in his career where he shot 100 percent

Matched single-season bests for field goals (37) and 3-pointers (3) and set a new career-high with

Snatched 39 offensive boards, a single-season high, and his 82 total rebounds was one off his

The only Aztec to record more offensive rebounds (26) than defensive boards (24). In 11-of-22 games he had either more offensive than defensive rebounds or the two stats were

• Enjoyed two games in double figure scoring; vs. Brown (11 pts.) and vs. New Mexico (10 pts.) Had 83 rebounds in just 453 minutes this season (7.3 rebounds per 40 minutes).

• Had at least one offensive rebound in 10-of-11 games to finish the season.

Is playing a career-high 14.7 minutes per game in 2022-23.

Generally does not practice, to limit wear and tear on his body.

2022-23 GAME-BY-GAME STATISTICS

Opponent	GS	MP	FG	3FG	FT	O-D-R	PF	TP	A	TO	s	B
CAL STATE FULLERTON		10	1-1	0-0	0-2	0-1-1	2	2	0	1	1	0
BRIGHAM YOUNG		16	1-3	0-1	0-2	1-3-4	2	2	1	0	1	0
at Stanford		12	3-3	0-0	0-0	0-0-0	4	6	2	1	3	0
vs. Ohio State		17	2-3	0-0	2-2	1-3-4	1	6	2	1	1	0
vs. Arizona		18	3-4	0-1	0-0	1-2-3	1	6	0	1	0	0
<u>vs. Arkansas</u>		28	3-3	0-0	1-2	1-2-3	4	7	1	0	0	_1
UC IRVINE		12	1-2	0-0	0-0	1-2-3	1	2	0	0	0	0
OCCIDENTAL		DNP										
TROY		20	4-5	0-0	0-0	3-2-5	2	8	1	1	1	0
vs. Saint Mary's		21	3-5	0-0	0-0	3-0-3	2	6	4	1	1	1
KENNESAW STATE		5	1-2	0-0	0-0	0-0-0	2	2	1	1	0	0
UC SAN DIEGO		10	2-2	0-0	0-0	1-0-1	0	4	0	0	0	0
AIR FORCE		11	0-0	0-0	0-0	0-1-1	1	0	1	0	1	0
at UNLV		23	6-7	0-0	0-0	4-1-5	3	12	0	3	0	0
at Wyoming		9	1-2	0-1	0-0	1-0-1	3	2	0	1	1	0
NEVADA		8	0-0	0-0	0-0	0-0-0	2	0	1	0	0	0
NEW MEXICO												_
at Colorado State												_
at Air Force												
UTAH STATE												
SAN JOSE STATE												
<u>at Nevada</u>												
BOISE STATE												
at Utah State												
UNLV												
at Fresno State												
COLORADO STATE												
at New Mexico												
at Boise State												
WYOMING												_
												_

Set a career-high at UNLY (1/1) with 8 rebounds and then matched it vs. Colorado State (1/8), & MISCELLANEOUS STATS/SAN DIEGO STATE RECORD

		2022-	23 Season		Career	
	Was 6-of-7 at UNLV w/ a season-best 12 points, and matched a season best with five rebounds.	Category	Games	SDSU W/L	Games	SDSU W/L
		Double-Figure Scoring	1	1-0	6	5-1
٩s	a Junior (2020-21 Season)	15-Point Games	0	0-0	0	0-0
	Limited to 20 games, including earning his first seven career starts.	Led SDSU in Scoring	0	0-0	0	0-0
	In 9-of-20 games, totaled more offensive than defensive boards, including a season and career-high	Led SDSU in Rebounding	1	1-0	5	3-2
	five offensive boards vs. San Jose State (2/8).	Led SDSU in Assists	1	0-1	4	2-2
	For the second consecutive season grabbed more offensive (30) than defensive rebounds (16).	Multiple Steals	1	1-0	14	8-6
	Scored a career-high 14 points at Air Force (1/22) where he went 5-of-5 from the floor and 4-of-6	One Turnover or Less	13	10-3	90	65-25
	from the line					

onsecutive Games	Current	Long
onsecutive Games Played	8	17
/ithout Fouling Out	110	10*
coring A Point	-	16
ne Turnover or Less	2	12
- Nenotes an active streak		

W

Points Season Career

Rebounds

Season Career 1 vs. San Jose State (2/25/22)

Assists Season 1 vs. UNLV (1/24/22) Career

Field Goals Season

Career

Field Goals Attempted

Season 2 vs. UNLV (1/24/22) Career

Three-Point Field Goals

Season Career

Three-Point FG Attempted

Season 1 vs. San Jose State (2/25/22) Career

Free Throws Season

Career

Free Throws Attempted

Season Career

Steals Season Career

Blocked Shots

Season Career

Minutes Played

1:49 vs. Cal State Fullerton (11/7/22) Season Career 2:26 vs. UNLV (1/24/22)



A graduate of Tesoro High School in Ladera Ranch, Calif.

points, 6.0 rebounds and 4.0 assists per game.

all-tournament honors. • A three-year team captain.

• Named an All-Sea View League performer as a sophomore, junior and senior.

Competed in the CIF Southern Section playoffs in each of his three varsity seasons.

Quick Hits

High School

•

.

42 • TRISTON BROUGHTON

GUARD • 6-4 • 190 • JUNIOR - SQ LADERA RANCH, CALIF. (TESORO HIGH)

Helped lead the team to the Sea View League championship as a senior (2018-19) averaging 17.0

Member of the championship team at the 2018 So Cal Elite Gary Raya Classic where he earned

2020-21 Mountain West Scholar-Athlete, Academic All-Mountain West

Quick Hits		2022	.23	GVW	F.RV.	.GVW	e stat	ISTIC	<u>ر</u>			
• A non-scholarship player who has appeared in 9 games (9-0) in his three seasons as an Aztec.		LULL	-20	UAIN	יוע־ב	UAIN		13110				
 Twin brother Tyler is a member of the San Diego State men's basketball team. 	Opponent	GS	MP	FG	3FG		0-D-R		TP	<u>A TO</u>	<u>) s</u>	<u> </u>
 Son of former NBA player Chris Mills. 	CAL STATE FULLERTON		2	0-0	0-0	0-0	0-0-0	0	0	0	0 0	0
	BRIGHAM YOUNG at Stanford		DNP DNT									
	vs. Ohio State		DNT									
<u>As a Junior (2022-23 Season)</u>	vs. Arizona		DNT									
 Played just under two minutes vs. Cal State Fullerton (11/7). 	vs. Arkansas		DNT									
	UC IRVINE		INJ									
	OCCIDENTAL		INJ									
<u>As a Sophomore (2021-22 Season)</u>	TROY		DNP									
 Attempted the first four shots of his career, including a single-game high two against UNLV 	<u>vs. Saint Mary's</u>		DNT									
(1/24/22).	KENNESAW STATE		INJ									
 His first 3-point shot attempt came against San Jose State (2/25/22), where he also grabbed his 	UC SAN DIEGO		DNP									
	AIR FORCE at UNLV		DNP DNT									
first career rebound.	at Wyomina		DNT									
 Had an assist vs. UNLV (1/24/22). 	NEVADA		DNP									_
 Played a career single-season high total of seven minutes in his four appearances. 	NEW MEXICO											
rayou a caroor singlo souson ingli fotal of sovon initiolos in his foor appoarances.	at Colorado State											
	at Air Force											
<u>As a Freshman (2020-21 Season)</u>	UTAH STATE											
 Made his career debut vs. St. Katherine (12/2/20). 	SAN JOSE STATE											
• Appeared in back-to-back games for the first time in his career vs. Wyoming on 1/28/21 &	at Nevada											
	BOISE STATE at Utah State											
1/30/21.	UNLV											
	at Fresno State											
2019-20 Season	COLORADO STATE											—
• A member of the team's practice squad, which helped the Aztecs to a 30-2 record, its 12th MW	at New Mexico										-	
	at Boise State											
crown and a ranking as high at No. 4.	WYOMING											

MISCELLANEOUS STATS/SAN DIEGO STATE RECORD

2022-	23 Season		Career	
Category	Games	SDSU W/L	Games	SDSU W/L
Double-Figure Scoring	0	0-0	0	0-0
15-Point Games	0	0-0	0	0-0
Led SDSU in Scoring	0	0-0	0	0-0
Led SDSU in Rebounding	0	0-0	0	0-0
Led SDSU in Assists	0	0-0	0	0-0
Multiple Three-Pointers	0	0-0	0	0-0
One Turnover or Less	1	1-0	9	9-0

Consecutive Games	Current	Long
Consecutive Games Played	-	3
Without Fouling Out	9	9*
Scoring A Point	-	
At Least One Three-Pointer	-	
One Turnover or Less	9	9*
* Danatas an activa straak		

- Denotes an active stree

TRISTON BROUGHTON CARFER STATISTICS

INIJ		10001110	IL CANEL	<u>n Jia</u>															
Year	G-GS	MinAvg.	FG-FGA	Pct.	3P-3PA	Pct.	FT-FTA	Pct.	OR	DR	Reb	Avg.	PF-D	AT	TO	BS	ST	Pts	Avg.
20-21	4-0	3-0.8	0-0	.000	0-0	.000	0-0	.000	0	0	0	0.0	0-0	0	0	0	0	0	0.0
21-22	4-0	7-1.8	0-4	.000	0-1	.000	0-0	.000	0	1	1	0.3	2-0	1	0	0	0	0	0.0
22-23	1-0	2-2.0	0-0	.000	0-0	.000	0-0	.000	0	0	0	0.0	0-0	0	0	0	0	0	0.0
TOTAL	9-0	12-1.3	0-4	.000	0-1	.000	0-0	.000	0	1	1	0.1	2-0	1	0	0	0	0	0.0





GAME 1 No. 19 San Diego State 80 Cal State Fullerton 57

Nov. 7, 2022 | San Diego, Calif. Steve Fisher Court at Viejas Arena | Att: 11,923

SAN DIEGO - Darrion Trammell hit three 3-pointers during a 29-10 run to open the second half and finished with 18 points for No. 19 San Diego State, which beat Cal State Fullerton 80-57 Monday night to begin one of the most eagerly anticipated seasons in school history.

Fellow newcomer Jaedon LeDee and Lamont Butler scored 11 points apiece and Nathan Mensah had 10 for the Aztecs, who won their 10th straight opener and their 17th in 18 seasons.

Vincent Lee scored 11 and Jalen Harris 10 for the Titans, the defending Big West Conference champions.

SDSU was the preseason pick to win the Mountain West Conference and Trammell was selected preseason newcomer of the year.

"I just play basketball," Trammell said. "All the accolades are nice but I came here to win. I have bigger things on my mind, tournament dreams. I'm all about the team."

Trammell made a 3-pointer to open the game. The Titans stayed close throughout the first half and the Aztecs made only two shots in the last five minutes to lead 32-25 at halftime.

But SDSU came to life in the opening minutes of the second half. Trammell hit a 3 and Keshad Johnson and Matt Bradley had slam dunks for a 44-29 lead that prompted the Titans to call a timeout. SDSU continued to pour it on with two more 3-pointers from Trammell and 3s from Butler and Micah Parrish. The Aztecs pushed the lead to 61-35 with 11:25 to go.

"We can wear teams down," Trammell said. "We've got a very deep team. Everyone has their own thing that they do. That's definitely going to carry us deep all year."

San Diego State coach Brian Dutcher said the Aztecs had too many turnovers in the first half so he called more set plays in the second half to get them into a pattern.

"I don't want to do that. I want to run, I want to play free and I want them to make better decisions on the break," Dutcher said. "I think that will come as the season goes on.

Cal State Ful		3FG	FT	R	F	TP	A	TO	S	B	MP
Lee *	3-5	0-0	5-6	5	3	11	2	1	0	1	27
<u>Harris</u> *	5-11	0-2	0-1	0	3	10	1	4	1	0	26
Jones *	2-8	2-5	3-3	2	3	9	0	4	0	0	31
<u>Wrightsell Jr. *</u>	3-10	0-6	2-2	3	2	8	1	5	0	0	28
<u>San Antonio</u> *	1-2	0-0	0-0	3	5	2	1	1	0	0	27
Eaton	2-4	0-1	0-0	3	1	4	1	1	1	0	14
Wade	1-4	0-2	1-1	7	1	3	0	1	0	2	22
Bastian	1-1	0-0	1-2	1	1	3	0	0	2	0	9
Doumbia	0-0	0-0	1-2	1	1	1	0	1	1	0	4
Carper	2-6	2-6	0-0	1	0	6	0	0	1	0	<u>9</u> 3
Blackmore	0-0	0-0	0-0	0	0	0	0	0	0	0	3
TEAM				5				0			
Totals	20-51	4-22	13-17	31	20	57	6	18	6	3	200
San Diego St	ate FG	3FG	FT	R	F	TP	A	TO	s	В	MP
Johnson *	1-4	0-1	2-4	3	1	4	2	1	0	0	17
Mensah *	5-6	0-0	0-0	6	3	10	0	0	1	1	23
Butler *	5-10	1-4	0-0	3	3	11	6	1	4	0	23
Trammell *	6-7	4-5	2-2	2	1	18	1	2	3	0	24
Bradley *	2-7	0-2	4-4	4	2	8	2	1	1	0	23
LeDee	4-9	0-1	3-6	4	1	11	3	1	1	0	18
Seiko	1-1	1-1	3-3	1	1	6	1	0	0	0	16
Parrish	1-3	1-1	2-2	0	0	5	2	1	1	0	21
Arop	1-1	0-0	0-2	1	2	2	0	1	1	0	10
Saunders	0-2	0-2	0-0	0	1	0	0	1	0	0	9
Byrd	1-1	0-0	0-0	0	0	2	0	0	0	0	<u>9</u> 3
Barnett	0-0	0-0	0-0	1	0	0	1	2	0	0	4
Johnson Jr.	0-0	0-0	0-0	0	1	0	0	0	0	0	
Alger	1-1	1-1	0-0	0	0	3	0	0	0	0	2
Ty. Broughton	0-0	0-0	0-0	0	0	0	0	1	0	0	4 2 2 2 2
Tr. Broughton	0-0	0-0	0-0	0	0	0	0	0	0	0	2
TEAM				5				0			
Totals	28-52	8-18	16-23	30	16	80	18	12	12	1	200

Halftime: San Diego State 32, Cal State Fullerton 25. FG%: San Diego State 42.3, Cal State Fullerton 40.7. 3FG%: San Diego State 25.0, Cal State Fullerton 0.0. FT%: Cal State Fullerton 100, San Diego State 66.7. Officials: John Higgins, Mike Reed, Tommy Johnson. Technicals: none.



GAME 2 No. 19 San Diego State 82 Brigham Young 75

Nov. 11, 2022 | San Diego, Calif. Steve Fisher Court at Viejas Arena | Att.: 12,414

SAN DIEGO - Jaedon LaDee scored 26 points and Darrion Trammell added 21 to help No. 19 San Diego State beat rival BYU 82-75 on Friday night.

San Diego State led by two with 2 minutes left when Trammell hit a 3-pointer with the shot clock winding down to almost zero. BYU then respond to get back within two with 83 seconds left.

LaDee sealed the game with a layup that gave the Aztecs a fivepoint lead.

Spencer Johnson scored 17 points and Rudi Williams added 15 for BYU.

After a lackluster opening half, the Aztecs turned up their offense in the back-and-forth second half, but were unable to solve BYU's aggressive defense until the final minutes.

"I don't know if it was poetry, but it was hard-fought basketball," said Aztecs coach Brian Dutcher. "We've worn teams down in the first couple of games. We continue to play hard, even though we don't play great all the time. We just made enough plays to get a win today."

For BYU, San Diego State proved to be "a different animal" than Idaho State, the Cougars' season-opening opponent last Monday, reflecting Pope's post-game warning to his team after that tight five-point win.

Last Monday, when San Diego State opened its season with a convincing 80-57 win at home over Cal State Fullerton, 14 of its roster players saw action. That wasn't the case against BYU, as Dutcher went with his core starting lineup, with only four subs coming off the bench.

The Aztecs more than lived up to their preseason billing as a Top 20 team, which gave their raucous 2,500-strong student cheering section known as "The Show" plenty to cheer and jeer about.

Despite the loss, the Cougars retain a 50-26 overall advantage against SDSU. A year from now, the two teams are scheduled to meet in a non-conference game after BYU's move to the Big 12, ending 11 seasons in the WCC.

Friday night's first half ended with BYU holding a 4-point lead, 40-36 lead.

BIG PICTURE

San Diego State: The Aztecs are widely favored to win the league title again under sixth-year coach Brian Dutcher.

Brigham Yo	unq	FG	3FG	FT	R	F	TP	Α	TO	S	В	MP
George	*	4-7	2-3	1-1	6	4	11	2	2	1	0	30
	*	5-6	0-0	4-4	4	4	14	1	2	0	1	24
Robinson	*	2-10	1-7	0-0	3	5	5	0	1	0	1	20
Williams	*	6-12	1-5	2-4	4	1	15	3	8	3	0	29
Johnson	*	7-11	3-5	0-0	7	2	17	1	2	0	0	33
Waterman		0-1	0-0	1-2	1	3	1	0	0	0	0	10
Ally Atiki		1-5	0-0	1-3	4	2	3	0	0	0	2	16
Stewart		1-6	1-5	1-2	1	3	4	1	1	1	0	12
Hall		1-2	0-0	0-0	1	2	2	2	4	0	0	15
Saunders		1-1	1-1	0-0	3	0	3	0	0	0	0	11
TEAM					3				0			
Totals	2	8-61	9-26	10-16	37	26	75	10	20	5	4	200
San Diego S	tate	FG	3FG	FT	R	F	TP	A	TO	s	В	MP
Johnson	*	2-3	0-0	0-0	2	2	4	0	0	0	0	7
Mensah	*	4-6	0-0	6-8	10	2	14	1	1	4	3	28
Butler	*	2-4	1-2	0-0	2	4	5	4	4	6	0	23
Trammell	*	6-13	3-5	6-8	3	1	21	4	1	1	0	35
	*	3-16	0-1	0-0	4	2	6	2	0	0	0	29
Seiko		0-1	0-1	0-0	2	3	0	1	0	0	0	16
LeDee		8-16	0-2	7-11	6	3	23	0	3	1	1	29
Parrish		0-3	0-2	7-8	2	0	7	2	1	3	0	19
Arop		1-3	0-1	0-2	4	2	2	1	0	1	0	16
TEAM					4	_			0		_	
Totals	2	6-65	4-14	26-37	39	19	82	15	10	16	4	200

Halftime: Brigham Young 40, San Diego State 36. FG%: Brigham Young 45.9, San Diego State 40.0. 3FG%: Brigham Young 34.6, San Diego State 28.6. FT%: San Diego State 70.3, Brigham Young 62.5. Officials: David Hall, Randy McCall, Verne Harris. Technicals: none.



GAME 3 No. 17 San Diego State 74 Stanford 62

Nov. 15, 2022 | Stanford, Calif. Maples Pavilion | Att.: 3,945

STANFORD, Calif. — Jaedon LeDee scored 10 of his 14 points in the first half and No. 17 San Diego State beat Stanford for the first time, 74-62 on Tuesday night.

The Aztecs (3-0) never trailed to improve to 1-4 in the series. "We play pretty hard against anybody we play," San Diego State coach Brian Dutcher said. "I told them that we're on a really hard five-game stretch — BYU at home, Stanford at home and then three in Maui. Let's see how we do, if we're ready for that kind of challenge."

Lamont Butler had 11 points and six assists and Keshad Johnson added 11 points for the Aztecs.

Spencer Jones led Stanford (1-2) with 15 points, six rebounds and three blocks. Harrison Ingram had 11 points.

"We knew coming in it would be a battle and we'd have to play our A game to be able to get there," Stanford coach Jerod Haase said. "I don't think we played our A game but I also think that they certainly deserve a lot of credit for playing really well."

San Diego State had a 10-0 run early to open a 17-5 advantage and led by 17 in the first half.

Stanford closed the half on a 6-0 spurt to cut it to 41-30. The Cardinal later had a 10-2 run to get within six with 10:10 remaining, but the Aztecs answered with a 16-6 surge to put it out of reach.

"We kind of jumped on them in that first half a little bit and then they kind of fought back, as I thought," LeDee said. "We knew that they were going to fight back. They're at home. They're talented. It's just a little adversity for us. But we just kept wearing them down."

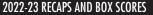
San Diego State scored 21 points off 17 Stanford turnovers. The Aztecs shot 51% from the field, making 8 of 21 3-point attempts. "I was most pleased that our point guards had 12 assists and one turnover," Dutcher said. "That kind of play from the point guard position will get you wins."

BIG PICTURE

The Aztecs were victorious in their first road game of the season, fighting off every Stanford run in the second half. San Diego State displayed its depth and balance offensively, along with its usual tenacious defense. The Aztecs showed why they were picked first in the preseason Mountain West poll.

San Diego	Sto	nte FG	3FG	FT	R	F	TP	Α	TO	S	B	MP
Johnson	*	5-8	1-3	0-1	2	1	11	0	1	1	0	24
Mensah	*	1-2	0-0	0-1	6	2	2	0	3	0	0	22
Butler	*	3-5	2-3	3-4	0	3	11	6	0	1	1	28
Trammell	*	0-5	0-2	6-7	3	6	6	6	1	4	0	29
Bradley	*	3-10	1-5	0-0	5	4	7	0	2	0	1	22
Seiko		2-3	2-3	2-2	3	1	8	1	1	0	0	22
Parrish		3-7	2-5	1-1	2	4	9	0	0	0	0	18
LeDee		6-8	0-0	2-2	4	2	14	0	1	0	0	22
Arop		3-3	0-0	0-0	0	4	6	2	1	3	0	12
TEAM					2				1			
Totals		26-51	8-21	14-18	27	21	74	15	11	9	2	200
e. e .							-			~		
<u>Stanford</u>	~	FG	3FG	FT	R	F	TP	A	<u>T0</u>	S	B	MP
Keefe	*	3-5	0-0	3-5	4	2	9	0	2	0	0	24
	*	3-5 3-5	0-0 0-2	3-5 3-4	4	2	9 9	0 1	2 3	0	0	24 28
<u>Keefe</u> Angel Ingram	*	3-5 3-5 4-9	0-0 0-2 1-3	3-5 3-4 2-2	4 4 4	2 2 5	9 9 11	0 1 2	2 3 3	0 0 0	0 0 1	24 28 32
Keefe Angel	*	3-5 3-5	0-0 0-2	3-5 3-4	4 4 4 2	2 2 5 4	9 9	0 1 2 1	2 3 3 2	0	0	24 28 32 22
<u>Keefe</u> Angel Ingram	*	3-5 3-5 4-9	0-0 0-2 1-3	3-5 3-4 2-2	4 4 4	2 2 5 4 3	9 9 11	0 1 2	2 3 3	0 0 0	0 0 1	24 28 32
<u>Keefe</u> Angel Ingram O'Connell	*	3-5 3-5 4-9 0-2	0-0 0-2 1-3 0-2	3-5 3-4 2-2 1-2	4 4 4 2	2 2 5 4	9 9 11 1	0 1 2 1	2 3 3 2	0 0 0 1	0 0 1 0	24 28 32 22
<u>Keefe</u> Angel Ingram O'Connell Jones	*	3-5 3-5 4-9 0-2 0-4	0-0 0-2 1-3 0-2 0-1	3-5 3-4 2-2 1-2 0-1	4 4 4 2 3	2 2 5 4 3	9 9 11 1 0	0 1 2 1 3	2 3 3 2 2	0 0 0 1 1	0 0 1 0 0	24 28 32 22 27
Keefe Angel Ingram O'Connell Jones Silva	*	3-5 3-5 4-9 0-2 0-4 2-5	0-0 0-2 1-3 0-2 0-1 0-1	3-5 3-4 2-2 1-2 0-1 1-1	4 4 4 2 3 0	2 2 5 4 3 3	9 9 11 1 0 5	0 1 2 1 3 2	2 3 3 2 2 2 2	0 0 1 1 0	0 0 1 0 0 0	24 28 32 22 27 16
Keefe Angel Ingram O'Connell Jones Silva Jones	*	3-5 3-5 4-9 0-2 0-4 2-5 4-15	0-0 0-2 1-3 0-2 0-1 0-1 2-7	3-5 3-4 2-2 1-2 0-1 1-1 5-7	4 4 4 2 3 0 6	2 2 5 4 3 3 1	9 9 11 1 0 5 15	0 1 2 1 3 2 1	2 3 2 2 2 2 0	0 0 1 1 0 1	0 0 1 0 0 0 3	24 28 32 22 27 16 26
Keefe Angel Ingram O'Connell Jones Silva Jones Raynaud	*	3-5 3-5 4-9 0-2 0-4 2-5 4-15 3-5	0-0 0-2 1-3 0-2 0-1 0-1 2-7 0-1	3-5 3-4 2-2 1-2 0-1 1-1 5-7 1-2	4 4 4 2 3 0 6 3	2 2 5 4 3 3 1 1	9 9 11 1 0 5 15 7	0 1 2 1 3 2 1 0	2 3 2 2 2 2 0 1	0 0 1 1 0 1 0	0 0 1 0 0 0 3 0	24 28 32 22 27 16 26 15

Halftime: San Diego State 41, Stanford 30. FG%: San Diego State 59.3, Stanford 40.7. 3FG%: San Diego State 40.0, Stanford 22.2. FT%: San Diego State 100.0, Stanford 85.7. Officials: Tony Padilla, Mike Reed, Gregory Nixon. Technicals: none.





GAME 4 No. 17 San Diego State 88 Ohio State 77

Nov. 21, 2022 | Lahaina, Maui Lahaina Civic Center| Att.: 2,400

LAHAINA, Maui – Matt Bradley scored 18 points before fouling out in the final minutes and helped No. 17 San Diego State rally from a slow start to beat Ohio State 88-77 Monday night in the first round of the Maui Invitational.

Lamont Butler and Micah Parrish had 15 points apiece and Adam Seiko added 14 for the Aztecs (4-0).

Sean McNeil scored 20 of his 22 points in the second half for Ohio State (3-1), which was playing away from Columbus for the first time this season. Brice Sensabuagh scored 17 and Bruce Thornton 13.

Ohio State threatened to turn the momentum three times in the final minutes but the Aztecs answered each time.

Tanner Holden made a dunk and was fouled by Bradley, which was determined to be flagrant. He made both free throws to pull the Buckeyes to 80-72. Sensabaugh made one of two free throws for the Buckeyes before Parrish drained a 3 to give the Aztecs a double-digit lead.

Bradley fouled out with 2:53 left and Thornton made both free throws to pull the Buckeyes to 83-75.

Darrion Trammell of SDSU then made two free throws with 1:49 left.

In a crazy sequence with more than 13 minutes left, the Buckeyes closed within four points but then saw SDSU extend the lead back to double digits. Sensabaugh made a 3-pointer and there was a foul away from the play allowing the Buckeyes to keep the ball, and McNeil made a jumper to pull OSU to 51-47.

But the Aztecs came back to score eight points in less than a minute to jump ahead 59-47. Parrish had consecutive 3s and Butler had a steal and fed Aguek Arop for a layup. The Aztecs extended the run to 17-5 on a 3-pointer by Seiko.

Bradley made 4 of 6 3-pointers, including one to start the second half for a 40-26 lead. He scored 10 points in the first half, when the Aztecs missed their first eight shots and fell behind 5-0 before Seiko made a jumper about five minutes in to get SDSU on the board. Bradley began to heat up, including hitting two 3-pointers.

Seiko and Lamont Butler also hit big 3s to help the Aztecs to a 37-26 halftime lead.

Ohio State	e	FG	3FG	FT	R	F	TP	Α	TO	S	В	MP
Sueing	*	3-11	0-1	0-0	6	2	6	1	1	1	1	23
Key	*	3-8	0-0	1-1	3	4	7	1	0	0	1	21
Thorton	*	4-8	2-5	3-3	3	5	13	3	1	2	0	25
McNeil	*	9-14	3-7	1-1	2	3	22	1	1	0	0	31
Likekele	*	0-5	0-1	2-2	5	1	2	1	3	0	0	29
Sensabaugh	1	5-10	2-4	5-6	5	1	17	0	1	0	1	24
Holden		1-3	0-1	2-2	3	1	4	1	0	0	0	23
Gayle Jr.		1-5	0-3	0-0	0	1	1	2	1	1	0	11
Okpara		2-2	0-0	0-0	2	0	4	0	1	0	1	12
TEAM					5				0			
						~ ~		•	•		4	200
Totals		28-66	7-22	14-15	34	20	77	9	8	4	4	200
San Diego		ite FG	3FG	FT	R	F	TP	A	TO	s	B	MP
	*				R	F	<u>TP</u>	A 2	-	-	-	
San Diego	*	ite FG	3FG	FT	R 5 5	F 1	TP 6 2	A 2 0	TO	s	B	<u>MP</u> 21 23
<mark>San Diego</mark> Johnson Mensah Butler	* * *	te FG 2-4	3FG 0-1	FT 2-3	R 5 5 2	F	<u>TP</u>	A 2	TO	S 0	B	<u>MP</u> 21
<mark>San Diego</mark> Johnson Mensah Butler Trammell	* * *	te FG 2-4 1-3	3FG 0-1 0-0 1-3 0-3	FT 2-3 0-0	R 5 5	F 1 2 2	TP 6 2 15 6	A 2 0 3 4	TO 0 1 0	S 0	B 0 4	<u>MP</u> 21 23
San Diego Johnson Mensah Butler Trammell Bradley	* * *	te FG 2-4 1-3 6-12	3FG 0-1 0-0 1-3	FT 2-3 0-0 2-2	R 5 5 2	F 1 2 2	TP 6 2 15	A 2 0 3	TO 0 1	S 0 0	B 0 4	MP 21 23 31 23 18
<mark>San Diego</mark> Johnson Mensah Butler Trammell	* * *	te FG 2-4 1-3 6-12 1-8	3FG 0-1 0-0 1-3 0-3	FT 2-3 0-0 2-2 4-6	R 5 5 2 2	F 1 2 2	TP 6 2 15 6	A 2 0 3 4	TO 0 1 0	S 0 1	B 0 4 0	MP 21 23 31 23
San Diego Johnson Mensah Butler Trammell Bradley	* * *	te FG 2-4 1-3 6-12 1-8 6-11	3FG 0-1 0-0 1-3 0-3 4-6	FT 2-3 0-0 2-2 4-6 2-2	R 5 5 2 2 1	F 1 2 2 1 5	TP 6 2 15 6 18	A 2 0 3 4 1	TO 0 1 0 1 2	S 0 1 1 0	B 0 4 0 0 0	MP 21 23 31 23 18
San Diego Johnson Mensah Butler Trammell Bradley Seiko	* * *	te FG 2-4 1-3 6-12 1-8 6-11 5-6	3FG 0-1 0-0 1-3 0-3 4-6 2-3	FT 2-3 0-0 2-2 4-6 2-2 2-2 2-2	R 5 5 2 2 1 5	F 1 2 2 1 5 1	TP 6 2 15 6 18 14	A 2 0 3 4 1 0	TO 0 1 0 1 2 1	S 0 1 1 0 0	B 0 4 0 0 0 0	MP 21 23 31 23 18 21
San Diego Johnson Mensah Butler Trammell Bradley Seiko Parrish	* * *	te FG 2-4 1-3 6-12 1-8 6-11 5-6 6-8	3FG 0-1 0-0 1-3 0-3 4-6 2-3 3-5	FT 2-3 0-0 2-2 4-6 2-2 2-2 2-2 0-1	R 5 5 2 2 2 1 5 5	F 1 2 1 5 1	TP 6 2 15 6 18 14 15	A 2 0 3 4 1 0 1	TO 0 1 0 1 2 1 0	S 0 1 1 0 0 0	B 0 4 0 0 0 0 0 0	MP 21 23 31 23 18 21 22
San Diego Johnson Mensah Butler Trammell Bradley Seiko Parrish LeDee	* * *	te FG 2-4 1-3 6-12 1-8 6-11 5-6 6-8 2-6	3FG 0-1 0-0 1-3 0-3 4-6 2-3 3-5 0-0	FT 2-3 0-0 2-2 4-6 2-2 2-2 2-2 0-1 2-2	R 5 5 2 2 2 1 5 5 5 5	F 1 2 1 5 1 1 2	TP 6 2 15 6 18 14 15 6	A 2 0 3 4 1 0 1	TO 0 1 0 1 2 1 0 1	S 0 1 1 0 0 0 0	B 0 4 0 0 0 0 0 0	MP 21 23 31 23 18 21 22 20

Halftime: San Diego State 37, Ohio State 26. FG%: San Diego State 50.8, Ohio State 42.4. 3FG%: San Diego State 47.6, Ohio State 42.4. FT%: Ohio State 93.3, San Diego State 80.0. Officials: Jeff Clark, Lee Cassell, Tommy Morissey. Technicals: none.



GAME 5 No. 14 Arizona 87 No. 17 San Diego State 70

Nov. 22, 2022 | Lahaina, Maui Lahaina Civic Center| Att.: 2,400

LAHAINA, Maui – Courtney Ramey and Kerr Kriisa scored 21 points apiece and No. 14 Arizona pulled away in the second half to beat 17th-ranked San Diego State 87-70 on Tuesday night in the semifinals of the Maui Invitational.

Arizona (5-0) will play No. 10 Creighton in Wednesday's championship game. San Diego State will take on No. 9 Arkansas in the consolation finals.

Azuola Tubelis had all 14 of his points in the first half and Ramey scored 12 for Arizona. A twisting layup by Tubelis on an alley-oop pass gave the Wildccats a 31-15 lead at 5:06 before intermission. Darrion Trammell hit a 3-pointer for San Diego State and turned two steals into layups to help the Aztecs close out the half on an 18-6 run to get within 37-33.

Keshad Johnson had two rebound baskets and a three-point play dunk and San Diego State used a 9-3 spurt to grab a 42-40 lead just 2:40 into the second half. It was the Aztecs first and only lead of the game.

Pelle Larsson sank a 3-pointer, Trammell missed a 3 and Oumar Ballo followed with a three-point play to put Arizona up 46-42. The Wildcats upped their lead to 10 on a Ballo free throw with 11:43 remaining and pushed it to 71-56 on a Cedric Henderson jumper with 6:58 left to play.

Ramey, a graduate transfer from the University of Texas, hit all five of his 3-point shots in his second game with Arizona. Kerr added five assists. Ballo finished with 12 points and nine rebounds before fouling out. Henderson scored 10.

Trammell topped San Diego State with 21 points. Micah Parrish scored 10.

Arizona, which came in leading the nation shooting 62.9% from the floor, shot 58.6% against the Aztecs and made 9 of 20 from beyond the arc. SDSU shot 38% overall and made only 3 of 19 from distance. GAME 6 No. 9 Arkansas 78 No. 17 San Diego State 74

> Nov. 23, 2022 | Lahaina, Maui Lahaina Civic Center| Att.: 2,400

LAHAINA, Maui - Trevon Brazile had 20 points and nine rebounds off the bench, Ricky Council scored 19 points, and No. 9 Arkansas defeated No. 17 San Diego State 78-74 in overtime on Wednesday night to take third place at the Maui Invitational.

Kamani Johnson's two-handed follow of a missed layup tied the game as time ran out in regulation. In overtime, a 3-pointer by Darrion Trammell gave the Aztecs a 70-69 lead with 3:56 left but Council countered with a jumper that gave the Razorbacks a lead they would not surrender. In the final seconds, the Aztecs' Matt Bradley missed a potential tying layup with 3 seconds left and Johnson made a pair of free throws to seal the win.

San Diego State had a couple of chances to wrap up a win in the final minute or so of regulation. Bradley's reverse layup gave the Aztecs a 65-63 lead with 1:02 remaining and Adam Seiko added two free throws for a 67-63 lead with 17 seconds left. But the Aztecs' Lamont Butler fouled Anthony Black, who made both free throws, then the Razorbacks trapped the inbounds pass and Brazile came up with a steal. A few seconds later, Johnson followed a miss by Black and the game went to overtime.

Bradley scored 23 points, making 9 of 20 shots and grabbing seven rebounds for the Aztecs (4-2). Trammell scored 13 points and Keshad Johnson added 10 points with seven rebounds.

Black finished with 15 points for Arkansas (5-1).

The teams combined to miss their first 17 3-point attempts before Brazile hit one for Arkansas with 19:41 left in the game. Arkansas finished 3 for 17 from distance and San Diego State made 2 of 18.

Despite the rough 3-point shooting, Arkansas managed to shoot 40% from the field and San Diego State finished at 43.5%.

San Diego	Stat	e FG	3FG	FT	R	F	TP	A	T0	S	B	MP
Johnson	*	3-6	0-0	2-3	5	2	8	0	1	0	0	16
Mensah	*	3-3	0-0	3-4	7	2	9	0	0	2	1	24
Butler	*	2-8	0-2	0-0	0	4	4	1	5	1	0	25
Trammell	*	6-16	1-7	8-9	2	4	21	2	1	3	0	30
Bradley	*	1-8	0-2	3-4	3	2	5	0	2	0	0	22
Seiko		1-2	0-1	0-0	1	0	2	0	0	1	0	21
Parrish		4-7	2-5	0-0	4	2	10	0	2	1	0	24
LeDee		1-7	0-0	3-4	3	2	5	1	1	3	0	14
Arop		3-4	0-1	0-0	3	1	6	0	1	0	0	18
Saunders		0-2	0-1	0-0	0	1	0	0	0	0	0	4
TEAM					3				0			
Totals	2	24-63	3-19	19-24	30	20	22	70	4	11	1	200

Arizona		FG	3FG	FT	R	F	TP	Α	TO	S	В	MP
Tuebelus	*	6-8	0-0	2-2	7	4	14	1	4	0	2	27
Ballo	*	5-6	0-0	2-5	9	5	12	2	2	2	1	29
Ramey	*	8-12	5-5	0-0	6	4	21	1	1	1	0	27
Larrson	*	3-6	1-3	0-0	5	3	7	3	3	0	0	31
Krissa	*	6-14	3-10	6-6	4	0	21	5	5	1	0	32
Henderson		5-9	0-2	0-1	2	2	10	2	1	0	0	27
Bal		0-1	0-0	0-0	3	2	0	2	2	1	1	14
Veesaar		1-2	0-0	0-0	1	1	2	0	0	1	0	10
Boswell		0-0	0-0	0-0	0	1	0	1	0	0	0	3
TEAM					4				0	_	_	
Totals		34-58	9-20	10-14	41	22	87	16	10	6	4	200

Halftime: Arizona 37, San Diego State 33. FG%: Arizona 58.6, San Diego State 38.1.

3FG%: Arizona 45.0, San Diego State 15.8. FT%: San Diego State 79.2, Arizona 71.4. Officials: Jeff Clark, Rob Riley, Jeb Hartness. Technicals: none.

37 04 52	5	10	1	1	0	1	<u>35</u> 11
	5	2	1	2	1	0	11
52	2						
		9	0	3	1	0	21
22	0	13	2	2	2	0	33
57	1	23	1	1	3	0	35
21	3	6	0	0	0	0	15
22	1	2	1	3	1	0	16
21	2	2	1	2	1	0	28
23	4	7	1	0	0	1	28
4				1			
3 34	23	74	8	15	9	2	225
	2 2 5 7 2 1 2 2 2 1 2 1 2 3 4	$\begin{array}{cccccccccccccccccccccccccccccccccccc$	$\begin{array}{cccccccccccccccccccccccccccccccccccc$	$\begin{array}{c ccccccccccccccccccccccccccccccccccc$	$\begin{array}{c ccccccccccccccccccccccccccccccccccc$	$\begin{array}{cccccccccccccccccccccccccccccccccccc$	$\begin{array}{cccccccccccccccccccccccccccccccccccc$

Arkansas		FG	3FG	FT	R	F	TP	Α	TO	S	B	MP
Walsh	*	3-7	0-2	1-2	5	4	7	2	1	0	1	33
Mitchell	*	0-0	0-0	2-2	3	1	2	0	0	1	0	11
Black	*	3-11	0-2	9-10	5	2	15	1	4	1	0	39
Council IV	*	6-19	0-3	7-11	3	3	19	4	3	2	0	41
Davis	*	1-4	0-2	0-0	2	0	2	1	1	0	0	17
Brazile		6-14	3-8	5-8	9	3	20	0	1	2	0	40
Mitchell		3-3	0-0	0-0	3	3	6	0	1	0	2	14
Graham		0-0	0-0	0-0	0	0	0	0	0	0	0	2
Dunning Jr.		0-0	0-0	0-0	0	1	0	0	1	1	0	8
Johnson		2-2	0-0	3-5	7	3	7	0	1	2	0	19
TEAM					3				3			
Totals		24-60	3-17	27-38	40	20	78	8	16	9	3	225

Halftime: San Diego State 35, Arkansas 26. FG%: San Diego State 43.5, Arkansas 40.0. 3FG%: Arkansas 17.6, San Diego State 11.1. FT%: San Diego State 78.3, Arkansas 71.1. Officials: Terry Oglesby, Byron Jarrett, Jeb Hartness. Technicals: Matt Bradley (San Diego State)



GAME 7 No. 24 San Diego State 72 UC Irvine 69

Nov. 29, 2022 | San Diego, Calif. Steve Fisher Court at Viejas Arena | Att.: 12,414

SAN DIEGO — Micah Parrish hit a 3-pointer from the left corner with 2.4 seconds left to give host No. 24 San Diego State a comefrom-behind 72-69 win over UC Irvine on Tuesday night.

"I knew it was good," Parrish said of his winning shot. "As soon as it left my hand, I looked away. I looked back and I saw it was in."

Nathan Mensah scored 18 points to lead the Aztecs (5-2), who came into the game looking to rebound after consecutive defeats to Arizona and Arkansas at the Maui Invitational last week.

"Players are just tired from the flight. It is a long trip," Mensah said of the journey back from Hawaii and having to face a tough Anteaters squad. "It was not just a hangover from Maui but also we played good competition in UC Irvine."

DJ Davis scored 28 points to lead the Anteaters (6-2), who had a three-game winning streak snapped.

"UC Irvine's guards are dynamic," San Diego State coach Brian Dutcher said. "You go out there to take away the three away, you can't give him (Davis) the three."

Davis was 4-for-6 on threes despite the attempt by the Aztecs defense to limit his perimeter shots.

"He shot so far away I couldn't believe it," Dutcher said of Davis. "So you are going to give him angles. You are guarding him 30 feet from the hoop and he is going to get by you."

It was a tight game throughout, especially in the second half when the lead see-sawed between the teams. San Diego State maintained a small advantage throughout the first half and lead 32-30 at the break.

"The first game after Hawaii is always tough. I have been around long enough to know that. It's super tough when you schedule a team that is 6-1 and playing really good basketball," Dutcher said. "We made a lot of mistakes in the first half. Offensively too careless with the ball."

Matt Bradley had 14 points for the Aztecs and had the crucial assist to Parrish for the game-winner.

"Matt is one of the best passers on the team. I know last year he led the team in assists and he doesn't get enough credit for that," Parrish said. "He is a brilliant passer when he doesn't have a shot." San Diego State shot 6-for-21 for three-point shooting but hit several huge threes in the final minutes, which clinched the win.

UC Irvine		FG	3FG	FT	R	F	TP	Α	TO	S	B	MP
Tillis	*	3-6	1-2	0-0	8	1	7	1	2	3	0	21
Leuchten	*	0-2	0-1	0-0	5	3	0	0	1	0	0	20
Baker	*	6-11	2-4	0-0	1	4	14	0	2	1	0	23
Crockrell II	*	2-5	0-0	0-0	1	1	4	2	1	0	0	23
Davis	*	9-17	4-6	6-7	2	2	28	2	4	2	0	31
Keeler		3-4	0-0	2-2	2	2	8	0	0	0	1	16
McBirney-Grif	fin	0-0	0-0	0-0	0	0	0	1	0	0	0	5
Butler		0-2	0-1	0-0	1	0	0	1	0	0	0	12
Hohn		0-4	0-1	4-5	5	1	4	4	3	1	0	17
Hutchison		1-1	0-0	0-0	2	2	0	0	0	0	0	7
Henry		1-3	0-1	0-0	1	1	2	2	1	0	0	14
Ujadughele		0-1	0-1	0-0	0	2	0	0	0	0	0	12
TÉAM					3				2			
I								10	1/	7		
Totals	2	5-56	7-17	12-14	31	19	69	13	16	/	1	200
			7-17 3FG	12-14 FT	31 R	19 F	69 TP	13 A	16 TO	s	B	200 MP
San Diego S					•••					-	-	
San Diego S Johnson	tat	e FG	3FG	FT	R	F	TP	A	TO	s	B	MP
<mark>San Diego S</mark> Johnson Mensah	tat *	e FG 3-5	3FG 1-3	FT 3-6	R 4	F	TP	A	TO	s	B	<u>MP</u> 26
San Diego S Johnson Mensah Butler	itat *	e FG 3-5 7-11	3FG 1-3 0-0	FT 3-6 4-6	R 4	F 3 2	TP 10 18	A 1	TO 2 2	S	B 1	<u>MP</u> 26
<mark>San Diego S</mark> Johnson Mensah Butler Trammell	itat * *	e FG 3-5 7-11 3-7	3FG 1-3 0-0 0-3	FT 3-6 4-6 0-0	R 4 6 4	F 3 2 4	TP 10 18 6	A 1 0 4	TO 2 2	S 1 1 3	B 1 1	MP 26 26 30
<mark>San Diego S</mark> Johnson Mensah Butler Trammell	itat * *	e FG 3-5 7-11 3-7 3-8	3FG 1-3 0-0 0-3 1-3	FT 3-6 4-6 0-0 0-0	R 4 6 4	F 3 2 4 3	TP 10 18 6 7	A 1 0 4 5	TO 2 2 1 3	S 1 1 3	B 1 1 1 0	MP 26 26 30 31
<mark>San Diego S</mark> Johnson Mensah Butler Trammell Bradley	itat * *	e FG 3-5 7-11 3-7 3-8 5-12	3FG 1-3 0-0 0-3 1-3 1-5	FT 3-6 4-6 0-0 0-0 3-4	R 4 6 4 1 6	F 3 2 4 3 1	TP 10 18 6 7 14	A 1 0 4 5 2	TO 2 2 1 3 4	s 1 1 3 1	B 1 1 1 0 0	MP 26 26 30 31 24
San Diego S Johnson Mensah Butler Trammell Bradley Parrish	itat * *	e FG 3-5 7-11 3-7 3-8 5-12 3-7	3FG 1-3 0-0 0-3 1-3 1-5 2-3	FT 3-6 4-6 0-0 0-0 3-4 1-2	R 4 6 4 1 6 5	F 3 2 4 3 1	TP 10 18 6 7 14 9	A 1 0 4 5 2 0	TO 2 2 1 3 4 2	S 1 3 1 1	B 1 1 0 0 0	MP 26 26 30 31 24 21 13
San Diego S Johnson Mensah Butler Trammell Bradley Parrish LeDee	itat * *	e FG 3-5 7-11 3-7 3-8 5-12 3-7 0-2	3FG 1-3 0-0 0-3 1-3 1-5 2-3 0-1	FT 3-6 4-6 0-0 0-0 3-4 1-2 0-0	R 4 6 4 1 6 5 3	F 3 2 4 3 1 1 0	TP 10 18 6 7 14 9 0	A 1 0 4 5 2 0 3	TO 2 2 1 3 4 2 0	S 1 3 1 1 1 0	B 1 1 0 0 0 0	MP 26 26 30 31 24 21
San Diego S Johnson Mensah Butler Trammell Bradley Parrish LeDee Arop	itat * *	e FG 3-5 7-11 3-7 3-8 5-12 3-7 0-2 1-2	3FG 1-3 0-0 0-3 1-3 1-5 2-3 0-1 0-0	FT 3-6 4-6 0-0 0-0 3-4 1-2 0-0 0-0	R 4 6 4 1 6 5 3 3 3	F 3 2 4 3 1 1 0	TP 10 18 6 7 14 9 0 2	A 1 0 4 5 2 0 3 0	TO 2 2 1 3 4 2 0 0	S 1 1 3 1 1 1 0 0	B 1 1 0 0 0 0 0 0	MP 26 26 30 31 24 21 13 12

Halftime: San Diego State 32, UC Irvine 30. FG%: UC Irvine 43.5, San Diego State 38.7. 3FG%: UC Irvine 50.0, San Diego State 21.4. FT%: UC Irvine 75.0, San Diego State 55.6. Officials: Gerry Pollard, Keith Kimble, Larry Spaulding. Technicals: DJ Davis, Pierre Cockrell II (UC Irvine)



GAME 8 No. 24 San Diego State 95

Occidental 57

Dec. 2, 2022 | San Diego, Calif. Steve Fisher Court at Viejas Arena | Att.: 12,115

SAN DIEGO - Adam Seiko scored 20 points, including six 3s, to lead No. 24 San Diego State over Division III Occidental 95-57 on Friday night.

The Aztecs (6-2) hit 19 of 37 shots from 3-point range. They won their second in a row after consecutive defeats to Arizona and Arkansas at the Maui Invitational.

"We found our mission, we were moving the ball around. It was good to see it go in for everybody," Seiko said. "We put that (Maui Invitational losses) behind us. ...We want to just get better from here on out."

San Diego State did not use regulars Aguek Arup (knee) and Darrion Trammell (hamstring).

"We sat them intentionally, they could have both played if we needed them," coach Brian Dutcher said. "We tried to get them extra rest leading into Monday because Monday will be a difficult game (hosting Troy)."

Occidental (2-3) trailed 30-18 with 7:40 left in the first half. The Aztecs then broke loose and led 59-29 at the break.

"It was the first zone we have seen all year," Dutcher said. "So that is good because Troy plays some zone and they will zone us on Monday."

Seven players for the Aztecs hit 3s, including four for Micah Parrish. Dutcher said his team needs to hit seven 3s a game in the Mountain West Conference on average.

Against Occidental, the Aztecs were hitting 3s in bunches, including 13 for 22 in the first half.

"It's fun to see the basketball go in and to make 19 3s, I think it was an arena record ... 26 assists, everybody that played scored a basket," Dutcher said. "I thought Matt Bradley was absolutely sensational."

Bradley had nine points and dished out eight assists.

"Matt moved it freely, he got everybody sharing the ball," Dutcher said. "He is by far our best playmaker so when he is playing like that everybody gets involved."

Aiden Williams scored 14 points for the overmatched Tigers.

Occidenta		FG	3FG	FT	R	F	TP	Α	TO	S	B	MP
Hollerich	*	6-10	0-2	0-0	5	1	12	3	4	0	1	27
Hakl	*	2-4	0-0	0-0	2	2	4	1	3	3	0	22
Cassidy	*	1-2	0-0	0-0	1	0	2	2	1	1	1	16
Shipp	*	5-11	1-3	0-0	2	2	11	6	2	1	0	34
Waldman	*	3-9	1-3	0-0	5	1	7	1	1	0	0	28
Williams		5-11	4-8	0-0	5	2	14	1	3	1	0	26
Nolet		0-2	0-1	0-0	1	1	0	0	1	0	0	9
Koretz		0-2	0-1	0-0	0	2	0	1	1	1	0	15
Clotfelter		2-3	1-2	2-2	0	2	7	0	0	0	0	9
Ellis		0-0	0-0	0-0	1	0	0	0	0	0	0	3
Wilson		0-1	0-0	0-0	1	1	0	0	0	0	0	3
Miller		0-2	0-0	0-0	2	0	0	0	0	0	0	3
Cheung		0-0	0-0	0-0	0	0	0	0	0	0	0	3
Preston		0-0	0-0	0-0	0	0	0	0	0	0	0	1
Amsler		0-0	0-0	0-0	0	0	0	0	0	0	0	1
TEAM					1				1			
<u>TEAM</u> Totals		24-57	7-21	2-2	26	14	57	15	17	7	2	200
Totals	Sta		7-21 3FG	2-2 FT	· ·	14 F	57 TP	15 A		7 S	2 B	200 MP
	Sta *				26				17		-	
Totals <u>San Diego</u>		te FG	3FG	FT	26 R	F	TP	A	17 TO	s	B	<u>MP</u> 15
Totals <u>San Diego</u> Johnson	*	te FG 3-3	3FG 0-0	FT 0-0	26 R 5	F1	<u>TP</u>	A	17 10	S	B1	<u>MP</u> 15 25
Totals <u>San Diego</u> Johnson Parrish	*	te FG <u>3-3</u> 5-11	3FG 0-0 4-9	FT 0-0 0-1	26 R 5 2	F	TP 6	A 1 0	17 10 1 2	S 0	B 1	<u>MP</u> 15
Totals San Diego Johnson Parrish Mensah	* * *	te FG 3-3 5-11 2-4	3FG 0-0 4-9 0-0	FT 0-0 0-1 0-0	26 R 5 2 2	F 1 0	TP 6 14 4	A 1 0 1	17 TO 1 2 0	S 0 1	B 1 0	<u>MP</u> 15 25 9
Totals San Diego Johnson Parrish Mensah Butler Bradley	* * *	te FG 3-3 5-11 2-4 3-5	3FG 0-0 4-9 0-0 2-3	FT 0-0 0-1 0-0 1-2	26 R 5 2 2 2 4	F 1 0 0 0	TP 6 14 4 9	A 1 0 1 3	17 10 1 2 0 1	S 0 1 1 0	B 1 0 1 0	<u>MP</u> 15 25 9 17 24
Totals San Diego Johnson Parrish Mensah Butler Bradley	* * *	te FG 3-3 5-11 2-4 3-5 3-4	3FG 0-0 4-9 0-0 2-3 3-4	FT 0-0 0-1 0-0 1-2 0-0	26 R 5 2 2 2 4 4	F 1 0 0 0	TP 6 14 4 9 9	A 1 0 1 3 8	17 10 1 2 0 1 1	S 0 1 1 0	B 1 0 1 0 0	MP 15 25 9 17
Totals San Diego Johnson Parrish Mensah Butler Bradley Seiko	* * *	te FG 3-3 5-11 2-4 3-5 3-4 7-11	3FG 0-0 4-9 0-0 2-3 3-4 6-9	FT 0-0 0-1 0-0 1-2 0-0 0-0	26 R 5 2 2 2 4 4 1	F 1 0 0 0 0	TP 6 14 4 9 9 20	A 1 0 1 3 8 1	17 10 1 2 0 1 1 1 0	S 0 1 1 0 1 0	B 1 0 1 0 0 0	MP 15 25 9 17 24 18 17
Totals San Diego Johnson Parrish Mensah Butler Bradley Seiko LeDee Saunders	* * *	te FG 3-3 5-11 2-4 3-5 3-4 7-11 2-4	3FG 0-0 4-9 0-0 2-3 3-4 6-9 0-0	FT 0-0 0-1 0-0 1-2 0-0 0-0 0-0 3-4	26 R 5 2 2 2 4 4 1 5	F 1 0 0 0 0 0 0	TP 6 14 4 9 9 20 7	A 1 0 1 3 8 1 2	17 10 1 2 0 1 1 1 0 0	S 0 1 1 0 1 0 0	B 1 0 1 0 0 0 0	<u>MP</u> <u>15</u> <u>25</u> <u>9</u> <u>17</u> <u>24</u> <u>18</u>
Totals San Diego Johnson Parrish Mensah Butler Bradley Seiko LeDee Saunders	* * *	te FG 3-3 5-11 2-4 3-5 3-4 7-11 2-4 2-5	3FG 0-0 4-9 0-0 2-3 3-4 6-9 0-0 0-1	FT 0-0 0-1 0-0 1-2 0-0 0-0 0-0 3-4 0-2	26 R 5 2 2 4 4 1 5 8	F 1 0 0 0 0 0 0 1 0	TP 6 14 4 9 9 20 7 4	A 1 0 1 3 8 1 2 3	17 10 1 2 0 1 1 1 0 0 2	S 0 1 1 0 1 0 0 0	B 1 0 1 0 0 0 0 0	MP 15 25 9 17 24 18 17 25
Totals San Diego Johnson Parrish Mensah Butler Bradley Seiko LeDee Saunders Byrd	* * *	te FG 3-3 5-11 2-4 3-5 3-4 7-11 2-4 2-5 3-9	3FG 0-0 4-9 0-0 2-3 3-4 6-9 0-0 0-1 2-4	FT 0-0 0-1 0-0 1-2 0-0 0-0 0-0 3-4 0-2 0-0	26 R 5 2 2 4 4 1 5 8 1	F 1 0 0 0 0 0 1 0 0	TP 6 14 4 9 9 20 7 4 8	A 1 0 1 3 8 1 2 3 6	17 10 1 2 0 1 1 1 0 0 2 3	S 0 1 1 0 1 0 0 0 0 0	B 1 0 1 0 0 0 0 0 0 1 0	MP 15 25 9 17 24 18 17 25 20
Totals San Diego Johnson Parrish Mensah Butler Bradley Seiko LeDee Saunders Byrd Johnson Jr.	* * *	te FG 3-3 5-11 2-4 3-5 3-4 7-11 2-4 2-5 3-9 3-5	3FG 0-0 4-9 0-0 2-3 3-4 6-9 0-0 0-1 2-4 0-0	FT 0-0 0-1 0-0 1-2 0-0 0-0 3-4 0-2 0-0 2-2	26 R 5 2 2 4 4 1 5 8 1 3	F 1 0 0 0 0 0 0 1 0 0 0 0 0 0	TP 6 14 4 9 9 9 20 7 4 8 8 8	A 1 0 1 3 8 1 2 3 6 1	17 10 1 2 0 1 1 1 0 0 2 3 1	S 0 1 0 1 0 0 0 0 0 1 0	B 1 0 1 0 0 0 0 0 1 0 1	MP 15 25 9 17 24 18 17 25 20 14
Totals San Diego Johnson Parrish Mensah Butler Bradley Seiko LeDee Saunders Byrd Johnson Jr. Barnett	* * *	te FG 3-3 5-11 2-4 3-5 3-4 7-11 2-4 2-5 3-9 3-5 1-4	3FG 0-0 4-9 0-0 2-3 3-4 6-9 0-0 0-1 2-4 0-0 1-2	FT 0-0 0-1 0-0 1-2 0-0 0-0 3-4 0-2 0-0 2-2 0-0	R 5 2 2 4 4 1 5 8 1 3 2	F 1 0 0 0 0 0 0 0 1 0 0 0 1	TP 6 14 4 9 9 20 7 4 8 8 8 3	A 1 0 1 3 8 1 2 3 6 1 0	17 10 1 2 0 1 1 0 0 2 3 1 1 1	S 0 1 1 0 1 0 0 0 0 1 0 1 0	B 1 0 1 0 0 0 0 0 1 0 1 0	MP 15 25 9 17 24 18 17 25 20 14 11

Halftime: San Diego State 59, Occidental 29. FG%: San Diego State 52.2, Occidental 42.1.

Harrime: San Diego State 51.4, Occidental 23.7, 1976: San Diego State 52.2, Occidental 42.1. 3FG%: San Diego State 51.4, Occidental 33.3, FT%-Occidental 100.0, San Diego State 54.5 Officials: John Higgins, Paul Szelc, Ryan Holmes. Technicals: none.



Dec. 5, 2022 | San Diego, Calif. Steve Fisher Court at Viejas Arena | Att.: 12,038

SAN DIEGO - Matt Bradley scored 19 points and No. 22 San Diego State beat Troy 60-55 on Monday night.

Darrion Trammell made a layup in traffic, converted two free throws and forced a key steal in the final three minutes to seal the win for the Aztecs (7-2).

"Another hard-fought game," San Diego State coach Brian Dutcher said. "The schedule has been tough on us, there is no question about that. We knew Troy was good, they had our full attention."

Aamer Muhammad scored 21 points for the Trojans (6-4). "Muhammad was dynamic," Dutcher said. "He created space and shoots it. Whether we had a guard or a big on him, you weren't doing anything about that."

Both teams had been averaging about 80 points per game. Troy relied on a pesky defense to limit the Aztecs to 4-for-22 shooting on 3-pointers.

"Troy took away all of our entries, they do a great job denying," Dutcher said. "We were 12 of 13 from the line, that is really good free throw shooting in a close game so that was part of the win."

San Diego State's defense limited the Trojans to 32.8% shooting for the game. The Aztecs shot 41.5% from the floor.

"The key to the game is Troy hit seven 3s in the first half and if they would have made seven in the second half they would have won, but they only made two," Dutcher said. "We guarded like crazy tonight.... Our defense won the game."

Troy played without guard Duke Miles and forward Nate Tshimanga, who were both in concussion protocol. Additionally, forward Lydell Geffrard left the game with an apparent right knee injury after playing only two minutes in the first half.

"We are grinding games out -- we have had a hard schedule. We have played a lot of great teams," Trammell said. "But we are a tough group of guys, so it is going to pay off."

The Aztecs won points in the paint versus Troy, 30-16, allowing them to get just enough offense to win.

"We our pulling out a lot of tough games," Bradley said. "It's been tough but I'm happy with our record and where we sit right now."

Troy		FG	3FG	FT	R	F	TP	Α	TO	S	В	MP
Williams	*	3-9	0-1	2-2	6	4	8	1	3	1	1	30
Turner	*	1-4	0-0	1-3	4	2	3	1	2	2	0	31
Punter	*	1-7	1-5	0-0	7	1	3	0	1	1	0	27
McNeill	*	0-1	0-0	0-0	1	1	0	1	2	0	1	17
Phillips	*	3-9	1-6	0-0	5	2	7	2	2	0	0	26
Muhammad		6-17	4-10	5-6	1	3	21	2	0	2	0	26
Eugene		4-8	2-4	0-0	1	2	10	3	4	1	0	29
Fields		1-3	1-2	0-0	1	1	3	0	1	0	0	12
Geffrard		0-0	0-0	0-0	0	0	0	0	1	0	0	2
TEAM					6				1			
Totals		19-58	9-28	8-11	32	16	55	10	17	1	2	200
<u>San Diego</u>	Sta	te FG	3FG	FT	R	F	TP	Α	TO	S	B	MP
Johnson	*											
JOIIII2011	*	0-3	0-2	0-0	2	0	0	0	2	0	0	14
Mensah	*	3-5	0-2 0-0	1-2	9	0	7	2	2 1	1	1	14 31
									2	-		14
Mensah	*	3-5	0-0	1-2	9	0	7	2	2 1	1	1	14 31
<u>Mensah</u> Butler	*	3-5 2-6	0-0 1-4	1-2 0-0	9	0	7	2	2 1 2	1	1 0	14 31 22
Mensah Butler Trammell Bradley Arop	* * *	3-5 2-6 4-13	0-0 1-4 1-6	1-2 0-0 5-5	9 2 4	0 3 4	7 5 14	2 3 4	2 1 2 2	1 2 2	1 0 0	14 31 22 36
<u>Mensah</u> Butler Trammell Bradley	* * *	3-5 2-6 4-13 7-10	0-0 1-4 1-6 1-3	1-2 0-0 5-5 4-4	9 2 4 4	0 3 4 1	7 5 14 19	2 3 4 2	2 1 2 2 2	1 2 2 0	1 0 0	14 31 22 36 30
Mensah Butler Trammell Bradley Arop	* * *	3-5 2-6 4-13 7-10 4-5	0-0 1-4 1-6 1-3 0-0	1-2 0-0 5-5 4-4 0-0	9 2 4 4 5	0 3 4 1 2	7 5 14 19 8	2 3 4 2 1	2 1 2 2 2 1	1 2 2 0 1	1 0 0 0 0	14 31 22 36 30 20
Mensah Butler Trammell Bradley Arop Parrish	* * *	3-5 2-6 4-13 7-10 4-5 0-4	0-0 1-4 1-6 1-3 0-0 0-2	1-2 0-0 5-5 4-4 0-0 0-0	9 2 4 4 5 2	0 3 4 1 2 1	7 5 14 19 8 0	2 3 4 2 1 0	2 1 2 2 2 1 2	1 2 2 0 1	1 0 0 0 0 0	14 31 22 36 30 20 14
Mensah Butler Trammell Bradley Arop Parrish Seiko	* * *	3-5 2-6 4-13 7-10 4-5 0-4 1-6	0-0 1-4 1-6 1-3 0-0 0-2 1-5	1-2 0-0 5-5 4-4 0-0 0-0 0-0	9 2 4 4 5 2 2 2	0 3 4 1 2 1 0	7 5 14 19 8 0 3	2 3 4 2 1 0 0	2 1 2 2 1 2 1 2 0	1 2 2 0 1 1 2	1 0 0 0 0 0	14 31 22 36 30 20 14 19
Mensah Butler Trammell Bradley Arop Parrish Seiko LeDee	* * *	3-5 2-6 4-13 7-10 4-5 0-4 1-6 1-1	0-0 1-4 1-6 1-3 0-0 0-2 1-5 0-0	1-2 0-0 5-5 4-4 0-0 0-0 0-0 0-0 2-2	9 2 4 4 5 2 2 2 2 2	0 3 4 1 2 1 0 2	7 5 14 19 8 0 3 4	2 3 4 2 1 0 0 0	2 1 2 2 2 1 2 1 2 0 2	1 2 2 0 1 1 2 0	1 0 0 0 0 0 0 0 0	14 31 22 36 30 20 14 19 11

Halftime: Troy 33, San Diego State 29. FG%: San Diego State 41.5, Troy 32.8. 3FG%: Troy, 32.1, San Diego State 18.2. FT%: San Diego State 92.3, Troy 72.7. Officials: Verne Harris, May Bonner, Marcus Hicks. Technicals: Parrish (San Diego State), Williams (Troy).

2022-23 RECAPS AND BOX SCORES



<u>GAME 10</u> Saint Mary's 68 No. 22 San Diego State 61

Dec. 10, 2022 | Phoenix, Ariz. Footprint Center | Att.: 4,781

PHOENIX – Aidan Mahaney scored 20 points, Alex Ducas added 17 and Saint Mary's knocked off No. 22 San Diego State 68-61 in the Jerry Colangelo Classic on Saturday.

Two of the nation's best defensive teams got offensive early at the home of the NBA's Phoenix Suns before the Gaels (8-3) tightened up to take a nine-point second-half lead.

The Aztecs (7-3) took their turn clamping down to pull within 59-56, but Saint Mary's quickly pushed the lead back to seven. Saint Mary's hit 7 of 8 free throws down the stretch to knock off the Aztecs a week after playing a close game again top-ranked Houston.

Matt Bradley had 13 points and Keshad Johnson added 12 to lead San Diego State, which shot 3 of 15 from the 3-point arc.

Saint Mary's arrived in the desert No. 8 in defensive efficiency according to KenPom.com, and San Diego State was No. 18.

So, of course, the game turned into an offensive showdown.

Ducas scored in a variety of ways, putting up 10 points in the first 7 1/2 minutes and 14 by halftime. Johnson took his turn next, scoring eight quick points, and the Gaels shot 13 of 24 in the first half.

San Diego State made 13 of 26 shots in the first half, the last Micah Parrish's 3-point half-court heave at the buzzer to tie the game at 35-all.

Saint Mary's started clamping down defensively in the second half, holding San Diego State scoreless for more than five minutes to build a five-point lead. The Aztecs finally hit a shot, but went on another scoreless drought of nearly four minutes, falling behind 59-50 on a 3-pointer by Ducas.

San Diego State tried to fight back, but the Gaels pushed them away to pull out a key nonconference win.

Saint Mar	y's	FG	3FG	FT	R	F	TP	Α	TO	S	B	MP
Bowen	*	1-4	1-3	0-0	5	5	3	0	0	0	0	33
Saxen	*	3-6	0-0	0-0	9	4	6	3	0	2	3	31
Johnson	*	6-12	0-3	3-5	6	4	15	2	2	4	0	34
Mahaney	*	6-9	2-3	6-6	1	4	20	1	4	0	0	33
Ducas	*	6-13	2-5	3-3	4	4	17	0	1	2	0	38
Wessels		1-1	0-0	1-2	3	1	3	1	0	0	0	9
Marciulionis		1-3	1-3	0-1	0	2	3	1	0	0	0	12
Jefferson		0-1	0-1	0-0	0	0	0	0	0	0	0	5
Howell		0-0	0-0	1-2	1	0	1	0	1	1	0	6
TEAM					3				3			
Totals		24-49	6-18	14-20	32	24	68	8	11	9	3	200
								•			•	
<u>San Diego</u>	Sta	te FG	3FG	FT	R	F	TP	A	TO	s	B	MP
<u>San Diego</u> Johnson	*	te FG 5-6	3FG	FT	R 4	0		-	0	-	-	
						-	TP	A		s	В	MP
Johnson	*	5-6	1-2	1-1	4	0	TP 12	A	0	S	B	<u>MP</u> 20
Johnson Mensah	*	5-6 2-4	1-2 0-0	1-1 0-0	4	0	TP 12 4	A 0 0	0	S 1	B 0	<u>MP</u> 20 18
Johnson Mensah Butler	* *	5-6 2-4 3-7	1-2 0-0 0-1	1-1 0-0 5-8	4 4 3	0 5 2	TP 12 4 11	A 0 0 2	0 2 0	S 1 0	B 0 1	<u>MP</u> 20 18 30
Johnson Mensah Butler Trammell	* * *	5-6 2-4 3-7 3-11	1-2 0-0 0-1 1-4	1-1 0-0 5-8 0-1	4 4 3 2	0 5 2 3	TP 12 4 11 7	A 0 0 2 4	0 2 0 2 2 2	S 1 0 1	B 0 1 0 0	MP 20 18 30 27
Johnson Mensah Butler Trammell Bradley	* * *	5-6 2-4 3-7 3-11 4-13	1-2 0-0 0-1 1-4 0-4	1-1 0-0 5-8 0-1 5-5	4 4 3 2 5	0 5 2 3 2	TP 12 4 11 7 13	A 0 0 2 4 0	0 2 0 2 3	S 1 0 1 0 0	B 0 1 0 0 0	MP 20 18 30 27 30
Johnson Mensah Butler Trammell Bradley Seiko	* * *	5-6 2-4 3-7 3-11 4-13 0-2	1-2 0-0 0-1 1-4 0-4 0-2	1-1 0-0 5-8 0-1 5-5 0-1	4 4 3 2 5 1	0 5 2 3 2 2 2	TP 12 4 11 7 13 0	A 0 0 2 4 0 0	0 2 0 2 3 1	S 1 0 1 0 0 0	B 0 1 0 0 0 0	MP 20 18 30 27 30 16
Johnson Mensah Butler Trammell Bradley Seiko LeDee	* * *	5-6 2-4 3-7 3-11 4-13 0-2 2-4	1-2 0-0 0-1 1-4 0-4 0-2 0-0	1-1 0-0 5-8 0-1 5-5 0-1 0-0	4 4 3 2 5 1 8	0 5 2 3 2 2 2 2 2	TP 12 4 11 7 13 0 4	A 0 2 4 0 0 1	0 2 0 2 3 1 2	S 1 0 1 0 0 0 0	B 0 1 0 0 0 0 0 0	MP 20 18 30 27 30 16 18
Johnson Mensah Butler Trammell Bradley Seiko LeDee Parrish	* * *	5-6 2-4 3-7 3-11 4-13 0-2 2-4 1-4	1-2 0-0 0-1 1-4 0-4 0-2 0-0 1-2	1-1 0-0 5-8 0-1 5-5 0-1 0-0 1-2	4 4 3 2 5 1 8 1	0 5 2 3 2 2 2 2 2 1	TP 12 4 11 7 13 0 4 4	A 0 2 4 0 0 1 0	0 2 0 2 3 1 2 1 2 1	S 1 0 1 0 0 0 0 0	B 0 1 0 0 0 0 0 0 0	MP 20 18 30 27 30 16 18 18

Halftime: San Diego State 25, Saint Mary's 35. FG%: Saint Mary's 49.0, San Diego State 41.1. 3FG%: Saint Mary's 33.3, San Diego State 20.0. FT%: Saint Mary's 70.0, San Diego State 66.7. Officials: Nate Harris, Justin Sharrion, Tom Nunez. Technicals: none.



<u>GAME 11</u>

San Diego State 88 Kennesaw State 54

Dec. 12, 2022 | San Diego, Calif. Steve Fisher Court at Viejas Arena | Att.: 11,532

SAN DIEGO – San Diego State's men's basketball team, led by a game-high 19 points off the bench from Micah Parrish, defeated Kennesaw State 88-54 on Monday night at Steve Fisher Court at Viejas Arena.

"Well, it felt great to be back in Viejas, we had a great crowd," Aztec head coach Brian Dutcher said. "They brought the energy and that's what I put on the board: we have to bring energy. It feels like we're playing every other night, but we've had a pretty good schedule. It's balanced out. Sometimes it just feels like you're playing every other night and so I was concerned about this game. I knew Kennesaw had a week off before us. We played a tough game against Saint Mary's in Phoenix, [had a] one day prep, but we did a really good job on that one day."

The 34-point loss was the Owls worst since a 35-point loss to No. 9-ranked Creighton in the 2020-21 season.

Parrish's 19 points are a season-high and one off his career-high, 20 points, which he achieved three times at Oakland.

Leading 39-25 at the intermission, SDSU shot 65.2 percent in the second half (15-of-23), finished the game at 50.8 percent (31of-61) and had 21 assists on their 31 made buckets.

Joining Parrish in double-digits were Darrion Trammell and Jaedon LeDee, who each finished with 14 points. LeDee was 10-for-11 from the free throw line and pulled down seven rebounds.

Up 18-14 with 11:03 to play in the first half, SDSU went on an 11-0 run over the succeeding 3:30 to take its first double digit lead, 29-14 and had at 14-point advantage going into the half.

The Aztecs put together another double-digit scoring run in the second half, 10-0, led by eight points from LeDee. San Diego State pushed its lead to 40 points with 5:11 to play before earning the 34-point win.

SDSU used a size advantage to outscore the Owls 40-to-16 in the paint and 14-2 in second chance points

SDSU outrebounded the Owls 39-28 with Nathan Mensah pulling down a game-high nine boards and added three blocked shots.

Kennesaw State was led by Kasen Jennings' 17 points.

Kennesaw St	ate FG	3FG	FT	R	F	TP	Α	TO	S	В	MP
<u>Robinson</u> *	1-5	0-0	1-2	2	1	3	2	1	1	0	18
<u>Burden *</u>	2-8	0-2	2-2	2	2	6	3	2	1	0	24
Youngblood *	2-3	2-2	0-0	1	3	6	1	5	0	0	20
<u>Stroud</u> *	0-7	0-4	0-0	5	1	0	0	1	1	0	22
<u>Jennings</u> *	4-9	4-8	5-6	2	2	17	2	1	3	0	28
Peterson	2-2	0-0	1-2	1	4	5	1	1	0	0	7
<u>Rodgers</u>	2-4	1-2	0-0	4	1	5	1	2	2	0	25
<u>Ademokoya</u>	1-2	1-2	1-3	2	3	4	1	1	0	0	18
Cottle	3-6	0-2	2-3	1	4	8	0	4	1	1	19
LaRue	0-2	0-1	0-0	2	4	0	1	2	0	1	2
Nkomba	0-1	0-0	0-2	1	0	0	0	0	0	0	4
Harris	0-0	0-0	0-0	0	0	0	0	0	0	0	4
TEAM				5				1			
Totals	17-49	8-23	12-20	28	25	54	12	21	9	2	200
San Diego St		3FG	FT	R	F	TP	A	TO	S	B	MP
<u>Johnson</u> *	2-2	0-0	3-4	6	1	7	2	0	0	0	20
<u>Mensah</u> *	2-4	0-0	2-2	9	1	6	0	0	0	3	19
<u>Butler</u> *	4-7	1-2	0-2	1	4	9	3	2	4	0	23
<u>Trammell</u> *	5-13	2-7	2-2	4	2	14	4	0	2	0	24
<u>Bradley</u> *	2-7	0-3	0-0	2	1	4	4	3	1	0	22
Parrish	8-13	3-7	0-1	2	4	19	0	0	2	0	26
LeDee	2-3	0-0	10-11	7	3	14	2	1	2	0	17
Arop	1-2	0-0	0-0	0	2	2	1	1	0	0	5
Saunders	2-5	2-4	0-1	3	0	6	3	1	0	0	15
Byrd	3-3	0-0	1-2	0	2	7	0	0	1	0	11
Johnson Jr.	0-0	0-0	0-0	1	0	0	0	2	0	0	6
Barnett	0-1	0-0	0-0	0	1	0	2	1	0	0	5
Alger	0-1	0-1	0-0	0	0	0	0	0	0	0	4
Broughton, Ty.	0-0	0-0	0-0	1	0	0	0	1	1	0	3
TEAM				3				0			
Totals	31-61	8-24	18-25	39	21	88	21	12	13	3	200

Halftime: San Diego State 39, Kennesaw State 25. FG%: San Diego State 50.8, Kennesaw State 34.7. 3FG%: Kennesaw State 34.8, San Diego State 33.3. FT%: San Diego State 72.0, Kennesaw State 60.0. Officials: David Hall, Kelly Pfeifer, Chad Shepherd. Technicals: none.



GAME 12 San Diego State 62 UC San Diego 46

Dec. 20, 2022 | San Diego, Calif. Steve Fisher Court at Viejas Arena | Att.: 12,414

SAN DIEGO – San Diego State wrapped up non-conference play Tuesday with a 62-46 triumph over UC San Diego at Viejas Arena.

With the victory, the Aztecs remain unbeaten in 13 all-time meetings against the Tritons.

Darrion Trammell was the lone player to reach double figures for SDSU (9-3), finishing with 18 points on 6-of-11 from the floor, including a 4-of-6 from beyond the arc, while Jaedon LeDee grabbed a career-high 12 rebounds.

However, both teams witnessed their share of offensive struggles, with the Aztecs shooting 36.1 percent from the floor (22-61) compared to the Tritons' 31.6 percent pace (18-57).

SDSU connected on 10-of-24 tries from three-point range (41.7 percent), while UCSD (5-7) was just 5-for-28 (17.9 percent) on its long-range attempts.

In addition, the Scarlet and Black maintained a sizeable 47-31 advantage in rebounds and a 17-10 edge in points off turnovers to help fuel their win.

The Aztecs never trailed, opening a 11-0 lead through the first five-plus minutes, capped by a Keshad Johnson dunk.

SDSU limited the Tritons to 22.2 percent shooting (6-27) in the first half, including draining just 2-of-15 from three-point range (13.3 percent).

Conversely, Trammell shouldered much of the Aztecs' offensive burden, nailing triples on three consecutive possessions late in the half to give the hosts a commanding 35-16 lead by intermission.

SDSU missed its first nine shots of the second period; however, UCSD could draw no closer than 13 points after Justin DeGraaf's layup cut the margin to 35-22 with 15 minutes remaining.

Unfazed, the Aztecs responded with a 16-3 blitz to quash any Triton comeback hopes. Nathan Mensah scored all six of his points during the run, including his first trey of the season at the 10:05 mark to give SDSU its largest lead of the night at 51-26.

In addition to Trammell's production, which included four assists, the Aztecs received nine points from Johnson, while Matt Bradley and Micah Parrish pulled down six rebounds apiece, with the latter notching a collegiate best.

After a slow start, UCSD's Bryce Pope scored 16 of his game-high 20 points on 7-of-11 shooting in the second half, while Francis Nwaokorie totaled nine points and seven boards for the Tritons in the loss.

UC San Dieg	o FG	3FG	FT	R	F	TP	A	TO	S	B	MP
Nwaokorie *	3-11	0-3	3-5	7	3	9	1	2	0	1	36
Tshimanga *	1-4	0-0	2-2	6	4	4	0	3	0	0	20
Anderson III *	1-6	0-3	0-0	2	3	2	0	4	1	1	20
Pope *	9-17	2-8	0-1	4	0	20	0	1	5	0	34
Roquemore *	1-5	1-2	0-0	5	0	3	0	2	5	0	34
Kosakowski	1-7	1-6	0-0	1	0	3	1	0	0	0	17
DeGraff	1-1	0-0	0-0	1	2	2	0	2	0	0	11
Patterson	0-3	0-3	0-0	0	1	0	1	0	0	0	14
Vulikic	1-3	1-3	0-0	1	1	3	1	1	1	0	14
TEAM				4				1			
Totals	18-57	5-28	5-8	31	14	46	4	16	12	2	200
San Diego St	ate FG	3FG	FT	R	F	TP	Α	TO	S	B	MP
Johnson *		0-2	3-4	5	2	9	0	1	1	1	20
<u>Johnson *</u> LeDee *	3-9	<u>0-2</u> 0-0	3-4 0-0	5 12	2	9 2	0 3	1	1	1 0	20 23
	3-9 1-7				~				1		
LeDee * Butler * Trammell *	3-9 1-7 2-8	0-0	0-0	12	3	2	3	2	i	0	23
LeDee * Butler *	3-9 1-7 2-8 6-11	0-0 1-3	0-0 0-0	12 3	3	2	3	2	1	0	23 24
LeDee * Butler * Trammell *	3-9 1-7 2-8 6-11	0-0 1-3 4-6	0-0 0-0 2-2	12 3 5	3 3 0	2 5 18	3 3 4	2 2 1	1 1 3	0	23 24 28
<u>LeDee *</u> Butler * Trammell * Bradley *	3-9 1-7 2-8 6-11 2-4	0-0 1-3 4-6 1-3	0-0 0-0 2-2 0-0	12 3 5 6 2 6	3 3 0 0	2 5 18 5	3 3 4 1	2 2 1 2	1 1 3 1	0 0 0 2	23 24 28 23
LeDee * Butler * Trammell * Bradley * Seiko	3-9 1-7 2-8 6-11 2-4 2-6	0-0 1-3 4-6 1-3 2-5	0-0 0-0 2-2 0-0 0-0	12 3 5 6 2	3 3 0 0 1	2 5 18 5 6	3 3 4 1 0 0 0	2 2 1 2 0	1 1 3 1 0	0 0 0 2 0	23 24 28 23 17
LeDee * Butler * Trammell * Bradley * Seiko Parrish	3-9 1-7 2-8 6-11 2-4 2-6 2-6	0-0 1-3 4-6 1-3 2-5 1-3	0-0 0-0 2-2 0-0 0-0 0-0	12 3 5 6 2 6	3 3 0 0 1 4	2 5 18 5 6 5	3 3 4 1 0 0	2 2 1 2 0 1	1 1 3 1 0 1	0 0 0 2 0 2	23 24 28 23 17 21
LeDee * Butler * Trammell * Bradley * Seiko Parrish Mensah	3-9 1-7 2-8 6-11 2-4 2-6 2-6 2-7	0-0 1-3 4-6 1-3 2-5 1-3 1-1	0-0 0-0 2-2 0-0 0-0 0-0 0-0 1-2	12 3 5 6 2 6 3	3 3 0 0 1 4 1	2 5 18 5 6 5 6	3 3 4 1 0 0 0	2 2 1 2 0 1 4	1 1 3 1 0 1 1	0 0 2 0 2 2 2 2	23 24 28 23 17 21 17
LeDee * Butler * Trammell * Bradley * Seiko Parrish Mensah Arop	3-9 1-7 2-8 6-11 2-4 2-6 2-6 2-7 2-7 2-2	0-0 1-3 4-6 1-3 2-5 1-3 1-1 0-0	0-0 0-0 2-2 0-0 0-0 0-0 1-2 0-0	12 3 5 6 2 6 3 1	3 3 0 0 1 4 1 0	2 5 18 5 6 5 6 4	3 3 4 1 0 0 0 0	2 2 1 2 0 1 4 0	1 1 3 1 0 1 1 1 0	0 0 2 0 2 2 2 2 0	23 24 28 23 17 21 17 10
LeDee * Butler * Trammell * Bradley * Seiko Parrish Mensah Arop Saunders	3-9 1-7 2-8 6-11 2-4 2-6 2-6 2-6 2-7 2-2 0-1	0-0 1-3 4-6 1-3 2-5 1-3 1-1 0-0 0-1	0-0 0-0 2-2 0-0 0-0 0-0 1-2 0-0 2-2	12 3 5 6 2 6 3 1 0	3 3 0 0 1 4 1 0 0	2 5 18 5 6 5 6 4 2	3 3 4 1 0 0 0 0 0	2 2 1 2 0 1 4 0 1	1 3 1 0 1 1 0 0 0	0 0 2 0 2 2 2 0 0 0	23 24 28 23 17 21 17 10 10
LeDee * Butler * Trammell * Bradley * Seiko Parrish Mensah Arop Saunders Byrd	3-9 1-7 2-8 6-11 2-4 2-6 2-6 2-6 2-7 2-2 0-1	0-0 1-3 4-6 1-3 2-5 1-3 1-1 0-0 0-1 0-0	0-0 0-0 2-2 0-0 0-0 0-0 1-2 0-0 2-2	12 3 5 6 2 6 3 1 0 1	3 3 0 0 1 4 1 0 0	2 5 18 5 6 5 6 4 2	3 3 4 1 0 0 0 0 0	2 2 1 2 0 1 4 0 1 1 1	1 3 1 0 1 1 0 0 0	0 0 2 0 2 2 2 0 0 0	23 24 28 23 17 21 17 10 10

Halftime: San Diego State 35, UC San Diego 16. F6%: San Diego State 36.1, UC San Diego 31.6. 3FG%: San Diego State 41.7, UC San Diego 17.9. FT%: San Diego State 80.0, UC San Diego 62.5. Officials: Tony Padilla, Keith Kimble, Rick Batsell. Technicals: none.



GAME 13 San Diego State 71 Air Force 55

Dec. 28, 2022 | San Diego, Calif. Viejas Arena | Att.: 12,414

SAN DIEGO - Senior guard Matt Bradley scored a season-high 27 points as the San Diego State Aztecs leaned on his strong shooting night to beat Air Force 71-55 on Thursday night at Steve Fisher Court at Viejas Arena.

The win was SDSU's 15th straight at Steve Fisher Court, the eighth longest streak in program history, and improved to 31-1 in its last 31 games played at home. In addition, the Aztecs have defeated Air Force for the 16th consecutive time In Viejas Arena and overall is 20-3 in the venue against the Falcons.

Bradley finished the game 9-of-12 from the field, including 6-of-7 from the bonus distance and 3-of-5 from the line. He added three rebounds and an assist and a steal without turning the ball over. He the eighth Aztec, since at least the 1996-97 season, to score at least 25 points without committing a turnover. Of those eight, he played the fewest minutes (31).

The Aztecs (10-3, 1-0 Mountain West) started the game knocking down five of its first six shots to take a 12-2 lead capped off by a Bradley first of a career-high six 3-pointers. With just over 12 minutes left in the half, Bradley continued his hot start when he drove into the lane, beat the first defender, and then acrobatically put the ball in the basket to extend the Aztecs lead to 21-9.

Air Force (9-5, 0-1 Mountain West) would respond with an 11-4 run of its own to cut its defecit to five points with six minutes to go before the half. Bradley would again respond with another triple, his third of the half, to push the Aztecs' advantage to 28-20. After a Jaedon LeDee bucket on the next possession the lead back to double digits, 30-20. Adam Seiko would hit the Aztecs fifth triple of the half, and SDSU took a 36-23 advantage into the break.

Both teams would find buckets hard to come by to begin the second half, but Bradley put the Aztecs offense into high gear again. He sank a 3-pointer on back-to-back possessions to push the lead to a game-high 19 points, 44-25, with 15:13 left in the game.

The teams would trade buckets over the next few minutes, and each time Air Force would close the gap, SDSU would respond with a triple. First it was Micah Parrish nailing a corner three, before Seiko re-established the 19-point advantage on his second trey of the night to put the Aztecs up 59-40 with 7:58 remaining.

Bradley would sink his sixth and final three with just over four minutes to play, putting SDSU out front 66-47 and from there the Aztecs finished the game with a 71-55 victory.

Air Force		FG	3FG	FT	R	F	TP	A	TO	S	B	MP
Green	*	1-5	0-0	0-0	3	2	2	1	0	0	0	22
Heidbreder	*	2-9	2-7	0-0	4	0	6	0	3	0	0	26
Taylor	*	3-6	3-5	0-0	2	3	9	1	2	1	0	24
Mills	*	4-6	2-3	0-0	0	2	10	2	2	2	0	27
Vander Zwaa	g*	1-4	0-2	0-0	0	0	2	1	0	0	0	15
Murphy	-	2-5	1-3	2-2	1	2	7	2	1	1	0	19
Petraitis		2-7	0-1	2-2	4	2	6	5	3	2	1	25
McCreary		3-4	0-1	0-0	3	1	6	3	3	1	0	22
Becker		3-3	0-0	1-1	0	4	7	0	0	0	1	18
Murphy		0-0	0-0	0-0	0	0	0	0	0	0	0	2
TEAM					3				1			
Totals		21-49	8-22	5-5	20	16	55	15	15	7	2	200
San Diego	Sta	te FG	3FG	FT	R	F	TP	A	TO	s	В	MP
<u>San Diego</u> Johnson	Sta *	te FG 3-6	3FG 0-1	FT 3-5	R 5	F 2	TP 9	A 1	TO 1	S 1	B 1	<u>MP</u> 24
	*				5 7	2		1 0	1	1 0	_	
Johnson 🗍	*	3-6	0-1	3-5	5	2	9	1	1	1	1	24
Johnson Mensah	*	3-6 1-4	0-1 0-0	3-5 0-0	5 7	2	9 2	1 0	1	1 0	1	24 18
Johnson Mensah Butler	* * *	3-6 1-4 3-6	0-1 0-0 0-2	3-5 0-0 0-0	5 7 2 0 3	2 1 2 1 1	9 2 6	1 0 2	1 1 4 2 0	1 0 2 1 1	1 2 0	24 18 21
Johnson Mensah Butler Trammell	* * *	3-6 1-4 3-6 2-8	0-1 0-0 0-2 1-5	3-5 0-0 0-0 1-2	5 7 2 0	2 1 2 1	9 2 6 6	1 0 2	1 1 4 2	1 0 2 1	1 2 0 1	24 18 21 31
Johnson Mensah Butler Trammell Bradley	* * *	3-6 1-4 3-6 2-8 9-12	0-1 0-0 0-2 1-5 6-7	3-5 0-0 0-0 1-2 3-5	5 7 2 0 3	2 1 2 1 1	9 2 6 6 27	1 0 2 5 1	1 1 4 2 0	1 0 2 1 1	1 2 0 1	24 18 21 31 31
Johnson Mensah Butler Trammell Bradley LeDee	* * *	3-6 1-4 3-6 2-8 9-12 2-3	0-1 0-0 0-2 1-5 6-7 0-0	3-5 0-0 0-0 1-2 3-5 2-3	5 7 2 0 3 6	2 1 2 1 1 2	9 2 6 6 27 6	1 0 2 5 1 0	1 1 4 2 0 2	1 0 2 1 1 1	1 2 0 1 0 1	24 18 21 31 31 22
Johnson Mensah Butler Trammell Bradley LeDee Parrish	* * *	3-6 1-4 3-6 2-8 9-12 2-3 1-3	0-1 0-0 1-5 6-7 0-0 1-3	3-5 0-0 0-0 1-2 3-5 2-3 3-3	5 7 2 0 3 6 1	2 1 2 1 1 2 2 2	9 2 6 27 6 6	1 0 2 5 1 0 0	1 4 2 0 2 2 2	1 0 2 1 1 1 0	1 2 0 1 0 1 0	24 18 21 31 31 22 12
Johnson Mensah Butler Trammell Bradley LeDee Parrish Seiko	* * *	3-6 1-4 3-6 2-8 9-12 2-3 1-3 3-7	0-1 0-0 1-5 6-7 0-0 1-3 3-5	3-5 0-0 1-2 3-5 2-3 3-3 0-0	5 7 2 0 3 6 1 4	2 1 2 1 1 2 2 2 1	9 2 6 6 27 6 6 6 9	1 0 2 5 1 0 0 0	1 4 2 0 2 2 2 1	1 0 2 1 1 1 0 1	1 2 0 1 0 1 0 0	24 18 21 31 31 22 12 25
Johnson Mensah Butler Trammell Bradley LeDee Parrish Seiko Saunders	* * *	3-6 1-4 3-6 2-8 9-12 2-3 1-3 3-7 0-0	0-1 0-0 1-5 6-7 0-0 1-3 3-5 0-0	3-5 0-0 1-2 3-5 2-3 3-3 0-0 0-0	5 7 2 0 3 6 1 4 1	2 1 2 1 2 2 2 1 0	9 2 6 27 6 6 6 9 9	1 0 2 5 1 0 0 0 0	1 4 2 0 2 2 1 0	1 2 1 1 0 1 0	1 2 0 1 0 1 0 0 0 0	24 18 21 31 31 22 12 25 6

Halftime: San Diego State 36, Air Force 23. FG%: San Diego State 49.0, Air Force 42.9. 3FG%: San Diego State 47.8, Air Force 36.4. FT%: Air Force 100.0, San Diego State 66.7. Officials: Gregory Nixon, Randy Richardson, Deron White. Technicals: none.



GAME 14 San Diego State 76

Dec. 31, 2022 | Las Vegas, Nev. Thomas & Mack Center | Att.: 7,249

UNLV 67

LAS VEGAS — Matt Bradley surpassed 2,000 career points and the Aztecs had another strong offensive performance on Saturday afternoon, en-route to a 76-67 win over UNLV at the Thomas and Mack Center.

2022-23 RECAPS AND BOX SCORES

The Aztecs (11-3, 2-0 MW) and Rebels (11-3, 0-2 MW) traded buckets early on, with Bradley and Lamont Butler scoring five early points each, before UNLV used an 8-0 run to take a 17-10 lead with just over 12 minutes to play in the first half.

Aguek Arop ended the Rebels run with a dunk off a nice feed from Darrion Trammell to make it a 17-12 game. Trammell would get on the scoresheet himself a few minutes later, connecting on a tough three pointer, making it a two point UNLV lead, 19-17, with 10 minutes to go in the half.

Arop would tie the game at 21-21 and then give the Aztecs the lead 23-21 when he scored on two straight possessions before Trammell made another three to give the Aztecs a 26-23 lead with 7:02 left in the first half. Bradley then sank his second triple of the game to give the Aztecs a 31-23 lead, which capped a 14-2 San Diego State run to retake control of the game. That three gave Bradley 2,000 career points for his career, making him the eighth active player to reach that milestone.

San Diego State would end the half on a 34-16 run over the final 12 minutes to take a 44-33 lead at the halftime break. Bradley finished the half with 14 points, while Arop was a perfect 5-5 from the field for 10 points.

Both teams would find scoring hard to come by to begin the second half, with only the Rebels able to sink a basket in the opening four minutes of the half. Arop then came through again, for his sixth bucket of the game, this one a monster slam to get the Aztecs on the board in the half, and still lead 48-36.

UNLV would then go on a 7-0 run to make it a 48-43 game with 12:30 left, before Bradley and Trammell would answer with a run of their own, sinking back-to-back threes, extending the Aztecs lead to 57-43.

The Rebels would go on another run to make it a five point game, 59-54, with 4:08 left before Bradley made two free throws to bring the SDSU lead back to seven, 61-54. Trammell would then ice the game with another three with 1:40 to go to make it a 66-57 game. UNLV would result to fouling for the remainder of the game, but the Aztecs made their free throws to secure the 76-67 win.

San Diego	Sto	nte FG	3FG	FT	R	F	TP	A	TO	S	B	MP
Johnson	*	0-2	0-1	0-0	1	3	0	0	4	0	0	12
Mensah	*	0-5	0-0	3-4	11	3	3	1	1	1	3	26
Butler	*	4-5	1-1	0-0	0	4	9	0	2	0	0	15
Trammell	*	4-8	4-5	9-11	6	0	21	5	3	1	0	34
Bradley	*	6-14	5-10	6-8	4	2	23	1	4	3	0	35
Seiko		1-2	1-2	1-4	0	0	4	0	0	0	0	20
LeDee		0-3	0-0	0-0	4	2	0	0	0	1	0	13
Arop		6-7	0-0	0-0	5	3	12	0	3	0	0	23
Parrish		2-5	0-2	0-0	5	1	4	1	2	2	1	18
Saunders		0-0	0-0	0-0	0	0	0	0	1	0	0	3
TEAM					3				2			
Totals		23-51	11-21	19-27	39	16	76	8	22	8	4	200
UNLV		FG	3FG	FT	R	F	TP	A	TO	s	В	MP
Muoka	*	3-5	0-0	0-0	5	3	6	0	1	0	1	18
Webster	*	3-9	3-9	1-1	0	2	10	0	1	1	0	36
Gilbert	*	0-4	0-3	1-3	2	3	1	3	6	2	0	28
Rodriguez	*	8-14	4-8	4-4	6	5	24	1	0	2	1	36
Harkless	*	6-19	2-10	4-4	3	4	18	8	4	2	0	37
Iwuakor		1-2	0-0	2-2	6	3	4	0	2	0	1	22
McCabe		1-6	1-6	1-1	3	5	4	3	0	1	0	20
Johnson III		0-1	0-0	0-0	0	1	0	0	1	0	0	4
TEAM					3				0			_
IEAM												

Halftime: San Diego State 44, UNLV 33. FG%: San Diego State 45.1, UNLV 36.7. 3FG%: San Diego State 52.4, UNLV 27.8. FT%: UNLV 86.7, San Diego State 70.4. Officials: Tony Padilla, Larry Scirotto, Rick O'Neil. Technicals: Bradley, Parrish (San Diego State).



GAME 15 San Diego State 80 Wyoming 75

Jan. 7, 2023 | Laramie, Wyo. Arena-Auditorium | Att.: 4,346

LARAMIE, Wyo. – Lamont Butler scored a career-high 23 points, and the Aztecs played tough at altitude to earn an 80-75 win at Wyoming on Saturday afternoon.

The Aztecs (12-3, 3-0 MW) and Cowboys (5-10, 0-3 MW) traded buckets early on, with Butler scoring nine early points and was 3-3 from the three-point line as SDSU took a 14-11 lead early.

Wyoming would respond with a 7-2 run to take a 18-16 lead before Darrion Trammell hit another three for the Aztecs, who took a 19-18 lead with 12:36 left in the first half. San Diego State started the game 5-6 from beyond the arc.

SDSU would stretch the lead to seven, 31-24 with 9:40 remaining in the half when Adam Seiko sank another three. The teams would continue their hot shooting for the rest of the first half, and the Aztecs took a 43-42 lead into the halftime break. In total the Aztecs finished the half 17-29 (58.6%) from the field and 8-14 (57%) from behind the arc.

Wyoming would take an early second half lead, 48-47, with 17 minutes to go before Nathan Mensah made a contested basket at the rim to give SDSU a 49-48 lead. A few possessions later, Seiko picked off a pass and fed Micah Parrish who drilled the triple, giving the Aztecs a 54-50 lead with 15 minutes left in the game.

The Cowboys would respond with a 7-0 run of their own to take a 57-54 lead before Butler sank back-to-back triples, making it a 60-59 Aztecs advantage. Wyoming then took a 69-68 lead with 5:31 remaining before the Aztecs forced their 13th turnover of the game and followed that up with a Jaedon LeDee bucket down low to edge in front, 70-69. On the next possession, Matt Bradley drove to the basket and scored, giving SDSU a 72-69 lead with 3:54 remaining.

Bradley would come up clutch on the next possession to put the game out of reach for the Aztecs when he drained a three to give SDSU a 75-70 lead, and the Aztecs left Laramie with a 80-75 win.

Bradley and Butler finished with a combined 41 points in the win, and the Aztecs made 12 threes on Saturday afternoon.

San Diego	Sta	ite FG	3FG	FT	R	F	TP	Α	TO	S	B	MP
Johnson	*	3-8	1-2	0-0	2	2	7	0	0	0	0	17
Mensah	*	3-6	0-0	1-1	3	2	7	2	0	1	1	18
Butler	*	8-15	5-11	2-2	2	2	23	2	0	1	0	28
Trammell	*	1-5	1-2	1-2	0	2	4	3	2	2	0	26
Bradley	*	7-13	2-4	2-3	2	0	18	3	1	0	0	31
LeDee		2-2	0-0	4-4	9	2	8	0	1	1	0	18
Arop		1-2	0-1	0-0	1	3	2	0	1	1	0	9
Seiko		2-3	2-3	0-0	2	3	6	3	2	1	0	29
Parrish		2-4	1-3	0-0	4	4	5	1	2	1	1	24
TEAM					4				1			
Totals		29-58	12-26	10-12	29	20	80	14	10	8	2	200
							•••	•••		•	-	
Wyoming		FG	3FG	FT	R	F	TP	A	то	s	В	MP
Wyoming Agbonkpolo	*			FT 0-0						-	B 2	
	*	FG	3FG		R	F	TP	A	TO	s		MP
Agbonkpolo		FG 0-4	3FG 0-3	0-0	R 3	F 2	TP	A 2	TO 2	S 2	2	<u>MP</u> 28
<u>Agbonkpolo</u> Oden	*	FG 0-4 6-9	3FG 0-3 1-4	0-0	R 3 7	F 2 3	TP 0 15	A 2 2	TO 2 2	S 2	2	MP 28 39
Agbonkpolo Oden Wenzel	*	FG 0-4 6-9 5-5	3FG 0-3 1-4 4-4	0-0 2-2 0-0	R 3 7	F 2 3	TP 0 15 14	A 2 2 0	TO 2 2 0	S 2 1 0	2 0 0	MP 28 39 23
Agbonkpolo Oden Wenzel Anderson	* * *	FG 0-4 6-9 5-5 3-6	3FG 0-3 1-4 4-4 0-1	0-0 2-2 0-0 3-3	R 3 7 1 5	F 2 3 1 0	TP 0 15 14 9	A 2 2 0 3	TO 2 2 0 3	S 2 1 0 0	2 0 0 0	MP 28 39 23 36
Agbonkpolo Oden Wenzel Anderson Maldonado	* * *	FG 0-4 6-9 5-5 3-6 7-12	3FG 0-3 1-4 4-4 0-1 1-2	0-0 2-2 0-0 3-3 5-8	R 3 7 1 5 4	F 2 3 1 0 2	TP 0 15 14 9 20	A 2 2 0 3 3	TO 2 2 0 3 4	S 2 1 0 0 2	2 0 0 0 0	MP 28 39 23 36 40
Agbonkpolo Oden Wenzel Anderson Maldonado DuSell	* * *	FG 0-4 6-9 5-5 3-6 7-12 4-5	3FG 0-3 1-4 4-4 0-1 1-2 4-5	0-0 2-2 0-0 3-3 5-8 3-3	R 3 7 1 5 4 2	F 2 3 1 0 2 3	TP 0 15 14 9 20 15	A 2 2 0 3 3 1	TO 2 2 0 3 4 0	S 2 1 0 0 2 1	2 0 0 0 0 0 0	MP 28 39 23 36 40
Agbonkpolo Oden Wenzel Anderson Maldonado DuSell Powell	* * *	FG 0-4 6-9 5-5 3-6 7-12 4-5 0-0	3FG 0-3 1-4 4-4 0-1 1-2 4-5 0-0	0-0 2-2 0-0 3-3 5-8 3-3 0-0	R 3 7 1 5 4 2 0	F 2 3 1 0 2 3 0	TP 0 15 14 9 20 15 0	A 2 2 0 3 3 1 0	TO 2 2 0 3 4 0 0	S 2 1 0 0 2 1 0	2 0 0 0 0 0 0 0	MP 28 39 23 36 40 23 1

Halftime: San Diego State 43, Wyoming 42. FG%: Wyoming 57.8, San Diego State 50.0. 3FG%: San Diego State 46.2, Wyoming 45.5. FT%: San Diego State 83.3, Wyoming 81.3. Officials: Randy McCall, Mike Reed, Mike O'Neill. Technicals: none.



Jan. 10, 2023 | San Diego, Calif. Steve Fisher Court at Viejas Arena | Att.: 12,183

SAN DIEGO — Matt Bradley had 17 points and 10 rebounds and Lamont Butler added 15 points for No. 23 San Diego State, which beat Nevada 74-65 Tuesday night to take sole possession of first place in the Mountain West Conference.

"We've got to hold onto it," Bradley said. "We have a big target on our back now."

The Aztecs (13-3, 4-0 MWC) dominated on both ends of Steve Fisher Court in a showdown between the last two undefeated teams in the conference to extend their winning streak to six games. Keshad Johnson added 11 points for SDSU, which has beaten Nevada nine straight times.

Nick Davidson had 17, Kenan Blackshear 12 and Jarod Lucas 11 or Nevada (14-4, 4-1), whose six-game winning streak was snapped.

SDSU led 65-43 with 9:10 left before Nevada began pressing in the closing minutes, forcing the Aztecs into turnovers and bad shots and allowing the close to single digits. SDSU didn't make a field goal in the final 5:09.

"That was a great performance," coach Brian Dutcher said. "I thanked them after the game for the last three minutes. I said if they'd have played 40 minutes like they did the whole game, then they wouldn't need any coaching. I thanked them because now I get to coach them a little bit again. We'll work on the press offense.

The Aztecs marked their return to The AP Top 25 by dominating from the opening minute. Keshad Johnson had a steal and scored on an alley-oop slam dunk on a pass from Lamont Butler. Johnson and Butler hit consecutive 3-pointers to give the Aztecs a 10-0 lead and force Wolf Pack coach Steve Alford to take a timeout.

Johnson had a steal and slam dunk for a 42-23 lead late in the first half. It was 44-27 at halftime.

SDSU shot 50% while holding Nevada to 39.7%. The Aztecs outrebounded Nevada 33-29 and made 8 of 21 3-pointers.

BIG PICTURE

<u>Nevada</u>: The Wolf Pack committed three early turnovers in falling behind 10-0 and never recovered. They had six turnovers total in the first half and, although they enjoyed a height advantage, were outrebounded 19-13.

<u>San Diego State:</u> The Aztecs improved to 11-0 at home against Nevada in the MWC era and to 13-1 all-time at home against the Wolf Pack.

Nevada		FG	3FG	FT	R	F	TP	A	TO	S	B	MP
Williams	*	4-8	2-5	0-0	6	3	10	1	2	4	0	32
Coleman	*	0-2	0-2	1-2	1	1	1	2	0	1	0	29
Baker	*	2-7	1-3	2-2	3	2	7	0	1	0	0	20
Lucas	*	3-10	1-4	4-6	1	2	11	0	1	0	0	33
Blackshear	*	6-18	0-6	0-0	5	2	12	5	4	1	1	36
Davidson		5-10	1-5	6-6	7	4	17	0	0	1	0	20
Foster		0-0	0-0	0-0	0	1	0	0	0	1	0	10
Powell		0-0	0-0	0-0	2	1	0	0	0	0	0	7
Pettigrew		3-3	0-0	1-2	3	2	7	1	0	1	0	13
TEAM					1				0			
Totals		23-58	5-25	14-18	29	18	65	9	8	9	1	200
<u>San Diego</u>	Stat	te FG	3FG	FT	R	F	TP	A	TO	s	В	MP
<u>San Diego</u> Johnson	Stat *	te FG 4-8	3FG 1-3	FT 2-2	R 3	F 1	TP 11	A 2	TO 0	S 3	B 1	<u>MP</u> 26
											_	
Johnson	*	4-8	1-3	2-2	3	1	11	2	0	3	1	26
Johnson Mensah Butler	*	4-8 3-4	1-3 0-0	2-2 2-2	3	1	11 8	2	0	3 1	1	26 29
Johnson Mensah	* * *	4-8 3-4 5-9	1-3 0-0 2-5	2-2 2-2 3-4	3 5 2	1 0 4	11 8 15	2 2 4	0 0 4	3 1 2	1 0 0	26 29 31
Johnson Mensah Butler Trammell	* * *	4-8 3-4 5-9 2-3	1-3 0-0 2-5 2-3	2-2 2-2 3-4 0-0	3 5 2 1	1 0 4 3	11 8 15 6	2 2 4 4	0 0 4 2	3 1 2 0	1 0 0 0	26 29 31 28
Johnson Mensah Butler Trammell Bradley	* * *	4-8 3-4 5-9 2-3 5-14	1-3 0-0 2-5 2-3 2-6	2-2 2-2 3-4 0-0 5-7	3 5 2 1 10	1 0 4 3 2	11 8 15 6 17	2 2 4 4 2	0 0 4 2 1	3 1 2 0 0	1 0 0 0	26 29 31 28 27
Johnson Mensah Butler Trammell Bradley Seiko	* * *	4-8 3-4 5-9 2-3 5-14 1-1	1-3 0-0 2-5 2-3 2-6 1-1	2-2 2-2 3-4 0-0 5-7 2-2	3 5 2 1 10 10	1 0 4 3 2 0	11 8 15 6 17 5	2 2 4 4 2 2 1	0 0 4 2 1 2	3 1 2 0 0 0	1 0 0 0 1 0	26 29 31 28 27 20
Johnson Mensah Butler Trammell Bradley Seiko Parrish	* * *	4-8 3-4 5-9 2-3 5-14 1-1 1-6	1-3 0-0 2-5 2-3 2-6 1-1 0-2	2-2 2-2 3-4 0-0 5-7 2-2 1-2	3 5 2 1 10 1 4	1 0 4 3 2 0 2	11 8 15 6 17 5 3	2 2 4 4 2 1 1	0 0 4 2 1 2 2 2	3 1 2 0 0 0 0 0	1 0 0 1 0	26 29 31 28 27 20 15
Johnson Mensah Butler Trammell Bradley Seiko Parrish LeDee	* * *	4-8 3-4 5-9 2-3 5-14 1-1 1-6 4-5	1-3 0-0 2-5 2-3 2-6 1-1 0-2 0-1	2-2 2-2 3-4 0-0 5-7 2-2 1-2 1-1	3 5 2 1 10 1 4 6	1 0 4 3 2 0 2 1	11 8 15 6 17 5 3 9	2 2 4 4 2 1 1 1 1	0 0 4 2 1 2 2 0	3 1 2 0 0 0 0 0 0 0	1 0 0 1 1 0	26 29 31 28 27 20 15 16

Halftime: San Diego State 47, Nevada, 27. FG%: San Diego State 50.0, Nevada 39.7. 3FG%: San Diego State 38.1, Nevada 20.0. FT%: San Diego State 80.0, Nevada 77.8. Officials: Tony Padilla, John Higgins, Eric Curry. Technicals: Trammell (San Diego State).

SAN DIEGO STATE SCHEDULE/RESULTS

Record: 13-3 (Home: 9-0, Away: 3-0, Neutral: 1-3) Mountain West: 4-0 (Home: 2-0, Away: 2-0)

	SDSU								San Diego State High		
Date	NR	Opponent	SDSU	Result	W-L	Record	MW	Scorer	Rebounder	Assists	Attendance
Nov. 7	19 /20	CAL STATE FULLERTON	W	80-57	W1	1-0		Trammell - 18	Mensah - 6	Butler - 6	11,934
Nov. 11	19/20	BRIGHAM YOUNG	W	82-75	W2	2-0		LeDee - 23	Mensah - 10	Butler, Trammell - 4	12,414
Nov. 15	17/19	at Stanford	W	74-62	W3	3-0		LeDee - 14	Mensah - 6	Butler, Trammell - 6	3,954
Nov. 21	17/19	#vs. Ohio State (D)	W	88-77	W4	4-0		Bradley - 18	four players - 5	Trammell - 4	2,400
Nov. 22	17/19	#vs. 14/12 Arizona	L	70-87	LI	4-1		Trammell - 21	Mensah - 7	Trammell - 2	2,400
Nov. 23	17/19	#vs. 9/9 Arkansas	ot-L	74-78	L2	4-2		Bradley - 23	Bradley, Johnson - 7	Trammell - 2	2,400
Nov. 29	24/24	UC IRVINE	W	72-69	W1	5-2		Mensah - 18	Bradley, Mensah - 6	Trammell - 5	12,414
Dec. 2	24/24	OCCIDENTAL	W	95-57	W2	6-2		Seiko - 20	Saunders - 8	Bradley - 8	12,115
Dec. 5	22/22	TROY	W	60-55	W3	7-2		Bradley - 19	Mensah - 9	Trammell - 4	12,038
Dec. 10	22/22	^vs. Saint Mary's (D)	L	61-68	LI	7-3		Bradley - 13	LeDee - 8	Arop, Trammell - 4	4,781
Dec. 12	rv/rv	KENNESAW STATE	W	88-54	W1	8-3		Parrish - 19	Mensah - 9	Bradley, Trammell - 4	11,532
Dec. 20	rv/rv	UC SAN DIEGO	W	62-46	W2	9-3		Trammell - 18	LeDee - 12	Trammell - 4	12,414
Dec. 28	rv/rv	*AIR FORCE	W	71-55	W3	10-3	1-0	Bradley - 27	Mensah - 7	Trammell - 5	12,414
Dec. 31	rv/rv	*at UNLY (D)	W	76-67	W4	11-3	2-0	Bradley - 23	Mensah - 11	Trammell - 5	7,249
Jan. 7	rv/rv	*at Wyoming (D)	W	80-75	W5	12-3	3-0	Butler - 23	LeDee - 9	Bradley, Seiko, Trammell - 3	4,346
Jan. 10	23/25	*NEVADA	W	74-65	W6	13-3	4-0	Bradley - 17	Bradley - 10	Butler, Trammell - 4	12,183
Jan. 14		*NEW MEXICO									
Jan. 18		*at Colorado State									
Jan. 21		*at Air Force									
Jan. 25		*UTAH STATE									
Jan. 28		*SAN JOSE STATE									
Jan. 31		*at Nevada									
Feb. 3		*BOISE STATE									
Feb. 8		*at Utah State									
Feb. 11		*UNLV									
Feb. 15		*at Fresno State									
Feb. 21		*COLORADO STATE									
Feb. 25		*at New Mexico									
Feb. 28		*at Boise State									
March 4		*WYOMING									
March 9		+MW Quarterfinal									
March 10		+MW Semifinal									
March 11		+MW Championship									

Caps denotes home game. # - Maui Jim Maui Invitational (Lahaina, Maui). ^ - Jerry Colangelo Classic (Phoenix, Ariz.). * – Mountain West Game. + - Mountain West Men's Basketball Championship (Thomas & Mack Center; Las Vegas, Nevada). SDSU NR - San Diego State national ranking (Associated Press and USA Today coaches polls at game time). Time to the right of opponent name indicates time remaining on a game-winning shot. D - Indicates game played during the afternoon.

Record/Attendance Summary

	G	W-L	Total	Average	High	
Home	9	9-0	109,458	12,162	12,414 vs. Brigham Young (Nov. 11), UC Irvine (Nov. 29), UC San Diego (Dec. 20), Air Force (Dec. 28)	
Mountain West	2	2-0	24,597	12,299	12,414 vs. Air Force (Dec. 28)	
Away	3	3-0	15,540	5,180	7,249 at UNLV (Dec. 31)	
Mountain West	2	2-0	11,595	5,798	7,249 at UNLV (Dec. 31)	
Neutral	4	1-3	11,981	2,995	4,781 vs. Saint Mary's (Dec. 10)	
Total	16	13-3	136,979	8,561	12,414 vs. Brigham Young (Nov. 11), UC Irvine (Nov. 29), UC San Diego (Dec. 20), Air Force (Dec. 28)	
Mountain West	4	4-0	36,192	9,048	12,414 vs. Air Force (Dec. 28)	

Win/	/Loss	Ma	rgin																										
	1	2	3	4	5	6	7	8	9	10	11	12	13	14	15	16	17	18	19	20	21	22	23	25	34	38	=<3	=<5	=<10
Win			1		2		1		2		1	1				2							1		1	1	1	3	6
Loss				1			1										1											1	2

SEASON STATISTICS

Record: 13-3 (Home: 9-0, Away: 3-0, Neutral: 1-3)

							TOTAL			3-PTS						REBO	UNDS									
No.	Player	GP	GS	Min	Avg	FG	FGA	Pct	3FG	FGA	Pct	FT	FTA	Pct	Off	Def	Tot	Avg	PF	FO	Α	TO	Blk	Stİ	Pts	Avg
20	BRADLEY, Matt	16	16	428	26.8	74	175	.423	27	72	.375	41	51	.804	12	58	70	4.4	26	1	30	29	4	12	216	13.5
12	TRAMMELL, Darrion	15	15	439	29.3	54	142	.380	26	67	.388	48	59	.814	5	32	37	2.5	28	0	57	25	1	26	182	12.1
05	BUTLER, Lamont	16	16	392	24.5	58	123	.472	18	50	.360	19	29	.655	2	30	32	2.0	44	0	46	31	2	30	153	9.6
13	LEDEE, Jaedon	16	1	287	17.9	39	84	.464	0	5	.000	41	52	.788	31	54	85	5.3	31	0	17	17	3	11	119	7.4
03	PARRISH, Micah	16	1	332	20.8	39	95	.411	21	58	.362	18	25	.720	7	39	46	2.9	27	0	9	22	5	15	117	7.3
00	JOHNSON, Keshad	16	16	318	19.9	43	83	.518	5	22	.227	23	36	.639	21	40	61	3.8	26	1	12	15	5	8	114	7.1
31	MENSAH, Nathan	16	15	342	21.4	40	76	.526	1	1	1.000	23	32	.719	31	66	97	6.1	29	2	10	18	25	15	104	6.5
02	SEIKO, Adam	15	0	293	19.5	28	56	.500	22	45	.489	13	18	.722	5	22	27	1.8	14	0	10	11	0	7	91	6.1
33	AROP, Aguek	15	0	218	14.5	31	42	.738	0	3	.000	3	8	.375	17	17	34	2.3	30	0	14	11	2	10	65	4.3
21	BYRD, Miles	4	0	40	10.0	7	13	.538	2	7	.286	1	2	.500	0	2	2	0.5	3	0	6	4	0	2	17	4.3
11	JOHNSON JR, Demarsha	3	0	24	8.0	3	5	.600	0	0	.000	2	2	1.000	1	3	4	1.3	1	0	1	3	1	0	8	2.7
14	ALGER, Cade	3	0	11	3.7	2	4	.500	2	4	.500	0	0	.000	0	2	2	0.7	1	0	0	0	0	0	6	2.0
25	SAUNDERS, Elijah	8	0	75	9.4	4	15	.267	2	9	.222	2	5	.400	4	9	13	1.6	2	0	7	7	1	0	12	1.5
04	BARNETT, Jared	3	0	20	6.7	1	5	.200	1	2	.500	0	0	.000	1	2	3	1.0	2	0	3	4	0	1	3	1.0
42	BROUGHTON, Triston	1	0	2	2.0	0	0	.000	0	0	.000	0	0	.000	0	0	0	0.0	0	0	0	0	0	0	0	0.0
24	BROUGHTON, Tyler	2	0	4	2.0	0	0	.000	0	0	.000	0	0	.000	0	1	1	0.5	0	0	0	2	0	1	0	0.0
	TEAM														21	26	47	2.9	0			10			0	
SAN	DIEGO STATE	16				423	918	.461	127	345	.368	234	319	.734	158	403	561	35.1	264	4	222	209	49	138	1,207	75.4
OPP	ONENTS	16				374	886	.422	111	365	.304	188	253	.743	130	366	496	31.0	311	7	171	248	42	114	1,047	65.4
					0 1		A T	.	1																	
	RE BY PERIODS:		<u>1st</u>		<u>2nd</u>		<u>0T</u>	<u>Tota</u>	-																	
	DIEGO STATE		610		590		7	-1,207																		
OPPC	INENTS		477		559		11	-1,047																		

Mountain West: 4-0 (Home: 2-0, Away: 2-0)

							TOTAL			3-PTS						REBO	UNDS									
No.	Player	GP (<u>as</u>	Min	Avg	FG	FGA	Pct	3FG	FGA	Pct	FT	FTA	Pct	Off	Def	Tot	Avg	PF	FO	Α	TO	Blk	Stl	Pts	Avg
20	BRADLEY, Matt	4	4	124	31.0	27	53	.509	15	27	.556	16	23	.696	4	15	19	4.8	5	0	7	6	1	4	85	21.3
05	BUTLER, Lamont	4	4	96	24.0	20	35	.571	8	19	.421	5	6	.833	1	5	6	1.5	12	0	8	10	0	5	53	13.3
12	TRAMMELL, Darrion	4	4	119	29.8	9	24	.375	8	15	.533	11	15	.733	2	5	7	1.8	6	0	17	9	1	4	37	9.3
00	JOHNSON, Keshad	4	4	79	19.8	10	24	.417	2	7	.286	5	7	.714	2	9	11	2.8	8	0	3	5	2	4	27	6.8
02	SEIKO, Adam	4	0	93	23.3	7	13	.538	7	11	.636	3	6	.500	1	6	7	1.8	4	0	4	5	0	2	24	6.0
13	LEDEE, Jaedon	4	0	69	17.3	8	13	.615	0	1	.000	7	8	.875	10	15	25	6.3	7	0	1	3	1	3	23	5.8
31	MENSAH, Nathan	4	4	90	22.5	7	19	.368	0	0	.000	6	7	.857	10	16	26	6.5	4	0	5	2	6	3	20	5.0
03	PARRISH, Micah	4	0	70	17.5	6	18	.333	2	10	.200	4	5	.800	3	11	14	3.5	9	0	3	8	3	3	18	4.5
33	AROP, Aguek	4	0	51	12.8	7	9	.778	0	1	.000	0	0	.000	5	2	7	1.8	9	0	2	4	0	2	14	3.5
25	SAUNDERS, Elijah	2	0	9	4.5	0	0	.000	0	0	.000	0	0	.000	0	1	1	0.5	0	0	0	1	0	0	0	0.0
	TEAM														3	5	8	2.0	0			5			0	
SAN	DIEGO STATE	4				101	208	.486	42	91	.462	57	77	.740	41	90	131	32.8	64	0	50	58	14	30	301	75.2
OPP	ONENTS	4				92	212	.434	33	105	.314	45	54	.833	31	70	101	25.3	72	2	50	52	8	30	262	65.5

SCORE BY PERIODS:	<u>l st</u>	2nd	<u>Total</u>
SAN DIEGO STATE	167	134	-301
OPPONENTS	125	137	-262

HOME/AWAY STATISTICS

Home: 9-0

							TOTAL			3-PTS						REBO	UNDS									
No.	Player	GP	GS	Min	Avg	FG	FGA	Pct	3FG	FGA	Pct	FT	FTA	Pct	Off	Def	Tot	Avg	PF	FO	A	TO	Bik	Stİ	Pts	Avg
12	TRAMMELL, Darrion	8	8	236	29.5	34	76	.447	18	40	.450	18	21	.857	3	17	20	2.5	15	0	31	13	1	13	104	13.0
20	BRADLEY, Matt	9	9	234	26.0	38	86	.442	14	34	.412	19	24	.792	9	34	43	4.8	10	0	24	14	3	6	109	12.1
13	LEDEE, Jaedon	9	1	166	18.4	24	50	.480	0	5	.000	28	38	.737	20	31	51	5.7	16	0	14	11	2	6	76	8.4
31	MENSAH, Nathan	9	8	199	22.1	29	51	.569	1	1	1.000	16	22	.727	16	41	57	6.3	10	0	6	9	15	10	75	8.3
05	BUTLER, Lamont	9	9	213	23.7	29	62	.468	9	28	.321	4	8	.500	1	22	23	2.6	27	0	32	21	1	24	71	7.9
03	PARRISH, Micah	9	1	177	19.7	21	56	.375	12	32	.375	14	19	.737	5	19	24	2.7	12	0	5	13	3	10	68	7.6
02	SEIKO, Adam	8	0	147	18.4	17	37	.459	15	30	.500	6	7	.857	4	9	13	1.6	6	0	5	3	0	4	55	6.9
00	JOHNSON, Keshad	9	9	169	18.8	21	43	.488	2	12	.167	16	25	.640	14	21	35	3.9	13	0	9	8	4	6	60	6.7
21	BYRD, Miles	4	0	40	10.0	7	13	.538	2	7	.286	1	2	.500	0	2	2	0.5	3	0	6	4	0	2	17	4.3
11	JOHNSON JR, Demarsha	3	0	24	8.0	3	5	.600	0	0	.000	2	2	1.000	1	3	4	1.3	1	0	1	3	1	0	8	2.7
33	AROP, Aguek	8	0	90	11.3	10	15	.667	0	1	.000	0	4	.000	6	9	15	1.9	12	0	5	3	0	4	20	2.5
25	SAUNDERS, Elijah	6	0	68	11.3	4	13	.308	2	8	.250	2	5	.400	4	9	13	2.2	1	0	7	6	1	0	12	2.0
14	ALGER, Cade	3	0	11	3.7	2	4	.500	2	4	.500	0	0	.000	0	2	2	0.7	1	0	0	0	0	0	6	2.0
04	BARNETT, Jared	3	0	20	6.7	1	5	.200	1	2	.500	0	0	.000	1	2	3	1.0	2	0	3	4	0	1	3	1.0
42	BROUGHTON, Triston	1	0	2	2.0	0	0	.000	0	0	.000	0	0	.000	0	0	0	0.0	0	0	0	0	0	0	0	0.0
24	BROUGHTON, Tyler	2	0	4	2.0	0	0	.000	0	0	.000	0	0	.000	0	1	1	0.5	0	0	0	2	0	1	0	0.0
	TEAM														9	15	24	2.7	0			4			0	
SAN	DIEGO STATE	9				240	516	.465	78	204	.382	126	177	.712	93	237	330	36.7	129	0	148	118	31	87	684	76.0
OPP	ONENTS	9				195	496	.393	62	212	.292	81	111	.730	69	196	265	29.4	168	2	94	148	19	69	533	59.2
500	RE BY PERIODS:		1.04		2nd	Та	tal																			
	DIEGO STATE		<u>1 st</u> 342		<u>2na</u> 342		584																			
			34Z 248				533																			
UPPU	NENTS		248		285	-:	055																			

Away/Neutral: 4-3 (Away: 3-0, Neutral: 1-3)

							TOTAL			3-PTS						REBO	UNDS									
No.	Player	GP	GS	Min	Avg	FG	FGA	Pct	3FG	FGA	Pct	FT	FTA	Pct	Off	Def	Tot	Avg	PF	FO	Α	TO	Blk	Stl	Pts	Avg
20	BRADLEY, Matt	7	7	194	27.7	36	89	.404	13	38	.342	22	27	.815	3	24	27	3.9	16	1	6	15	1	6	107	15.3
05	BUTLER, Lamont	7	7	179	25.6	29	61	.475	9	22	.409	15	21	.714	1	8	9	1.3	17	0	14	10	1	6	82	11.7
12	TRAMMELL, Darrion	7	7	203	29.0	20	66	.303	8	27	.296	30	38	.789	2	15	17	2.4	13	0	26	12	0	13	78	11.1
00	JOHNSON, Keshad	7	7	149	21.3	22	40	.550	3	10	.300	7	11	.636	7	19	26	3.7	13	1	3	7	1	2	54	7.7
03	PARRISH, Micah	7	0	155	22.1	18	39	.462	9	26	.346	4	6	.667	2	20	22	3.1	15	0	4	9	2	5	49	7.0
33	AROP, Aguek	7	0	128	18.3	21	27	.778	0	2	.000	3	4	.750	11	8	19	2.7	18	0	9	8	2	6	45	6.4
13	LEDEE, Jaedon	7	0	121	17.3	15	34	.441	0	0	.000	13	14	.929	11	23	34	4.9	15	0	3	6	1	5	43	6.1
02	SEIKO, Adam	7	0	146	20.9	11	19	.579	7	15	.467	7	11	.636	1	13	14	2.0	8	0	5	8	0	3	36	5.1
31	MENSAH, Nathan	7	7	143	20.4	11	25	.440	0	0	.000	7	10	.700	15	25	40	5.7	19	2	4	9	10	5	29	4.1
25	SAUNDERS, Elijah	2	0	7	3.5	0	2	.000	0	1	.000	0	0	.000	0	0	0	0.0	1	0	0	1	0	0	0	0.0
	TEAM														12	11	23	3.3	0			6			0	
SAN	DIEGO STATE	7				183	402	.455	49	141	.348	108	142	.761	65	166	231	33.0	135	4	74	91	18	51	523	74.7
OPP	ONENTS	7				179	390	.459	49	153	.320	107	142	.754	61	170	231	33.0	143	5	77	100	23	45	514	73.4
	<u>RE BY PERIODS:</u>		<u>l st</u>		<u>2nd</u>		<u>0T</u>	<u>Total</u>																		
	DIEGO STATE		268		248		7	-523																		
OPPC	DNENTS		229		274		11	-514																		

WIN/LOSS STATISTICS

Wins: 13

							TOTAL			3-PTS						REBO	UNDS									
No.	Player	GP	GS	Min	Avg	FG	FGA	Pct	3FG	FGA	Pct	FT	FTA	Pct	Off	Def	Tot	Avg	PF	FO	Α	TO	Blk	Stİ	Pts	Avg
20	BRADLEY, Matt	13	13	341	26.2	60	134	.448	26	59	.441	29	37	.784	11	44	55	4.2	21	1	29	23	4	9	175	13.5
12	TRAMMELL, Darrion	12	12	348	29.0	40	102	.392	23	52	.442	38	47	.809	5	26	31	2.6	21	0	49	20	1	21	141	11.8
05	BUTLER, Lamont	13	13	316	24.3	50	99	.505	18	46	.391	11	16	.688	2	25	27	2.1	36	0	43	23	2	27	129	9.9
13	LEDEE, Jaedon	13	1	240	18.5	34	69	.493	0	5	.000	36	46	.783	27	46	73	5.6	24	0	15	14	3	8	104	8.0
03	PARRISH, Micah	13	1	260	20.0	34	80	.425	18	47	.383	15	21	.714	7	33	40	3.1	22	0	8	17	5	13	101	7.8
02	SEIKO, Adam	12	0	240	20.0	27	51	.529	22	41	.537	11	15	.733	5	18	23	1.9	11	0	9	7	0	5	87	7.3
31	MENSAH, Nathan	13	12	287	22.1	34	67	.507	1	1	1.000	20	28	.714	25	57	82	6.3	17	0	9	14	23	12	89	6.8
00	JOHNSON, Keshad	13	13	245	18.8	31	65	.477	4	19	.211	18	29	.621	15	30	45	3.5	19	0	11	13	4	7	84	6.5
<u>21</u>	BYRD, Miles	4	0	40	10.0	7	13	.538	2	7	.286	1	2	.500	0	2	2	0.5	3	0	6	4	0	2	17	4.3
33	AROP, Aguek	12	0	151	12.6	22	30	.733	0	2	.000	2	6	.333	12	13	25	2.1	23	0	9	9	0	9	46	3.8
11	JOHNSON JR, Demarsha	3	0	24	8.0	3	5	.600	0	0	.000	2	2	1.000	1	3	4	1.3	1	0	1	3	1	0	8	2.7
14	ALGER, Cade	3	0	11	3.7	2	4	.500	2	4	.500	0	0	.000	0	2	2	0.7	1	0	0	0	0	0	6	2.0
25	SAUNDERS, Elijah	7	0	71	10.1	4	13	.308	2	8	.250	2	5	.400	4	9	13	1.9	1	0	7	7	1	0	12	1.7
04	BARNETT, Jared	3	0	20	6.7	1	5	.200	1	2	.500	0	0	.000	1	2	3	1.0	2	0	3	4	0	1	3	1.0
42	BROUGHTON, Triston	1	0	2	2.0	0	0	.000	0	0	.000	0	0	.000	0	0	0	0.0	0	0	0	0	0	0	0	0.0
24	BROUGHTON, Tyler	2	0	4	2.0	0	0	.000	0	0	.000	0	0	.000	0	1	1	0.5	0	0	0	2	0	1	0	0.0
	TEAM														13	23	36	2.8	0			8			0	
SAN	DIEGO STATE	13				349	737	.474	119	293	.406	185	254	.728	128	334	462	35.5	202	1	199	168	44	115	1,002	77.1
OPP	ONENTS	13				292	719	.406	93	310	.300	137	181	.757	106	277	383	29.5	245	5	139	202	32	90	814	62.6
			1.4		01	÷	ا																			
	RE BY PERIODS:		<u>1 st</u>		2nd		otal																			
	DIEGO STATE		507		495		002																			
OPPO	INENTS		379		435	-{	314																			

Losses: 3

				TOTAL			3-PTS						REBO	UNDS									
No. Player	GP GS	Min A	Avg FC	G FGA	Pct	3FG	FGA	Pct	FT	FTA	Pct	Off	Def	Tot	Avg	PF	FO	Α	TO	Blk	Stl	Pts	Avg
20 BRADLEY, Matt	3 3	87 2	9.0 1	4 41	.341	1	13	.077	12	14	.857	1	14	15	5.0	5	0	1	6	0	3	41	13.7
12 TRAMMELL, Darric	on <u>33</u>	91 3	0.3 1	4 40	.350	3	15	.200	10	12	.833	0	6	6	2.0	7	0	8	5	0	5	41	13.7
00 JOHNSON, Keshaa	3 3	73 2	4.3 1	2 18	.667	1	3	.333	5	7	.714	6	10	16	5.3	7	1	1	2	1	1	30	10.0
05 BUTLER, Lamont	3 3	76 2	5.3	8 24	.333	0	4	.000	8	13	.615	0	5	5	1.7	8	0	3	8	0	3	24	8.0
33 AROP, Aguek	3 0	67 2	2.3	9 12	.750	0	1	.000	1	2	.500	5	4	9	3.0	7	0	5	2	2	1	19	6.3
03 PARRISH, Micah	30	72 2	4.0	5 15	.333	3	11	.273	3	4	.750	0	6	6	2.0	5	0	1	5	0	2	16	5.3
31 MENSAH, Nathan	3 3	55 1	8.3	69	.667	0	0	.000	3	4	.750	6	9	15	5.0	12	2	1	4	2	3	15	5.0
13 LEDEE, Jaedon	30	47 1	5.7	5 15	.333	0	0	.000	5	6	.833	4	8	12	4.0	7	0	2	3	0	3	15	5.0
02 SEIKO, Adam	30	53 1	7.7	15	.200	0	4	.000	2	3	.667	0	4	4	1.3	3	0	1	4	0	2	4	1.3
25 SAUNDERS, Elijah	1 0	4	4.0	0 2	.000	0	1	.000	0	0	.000	0	0	0	0.0	1	0	0	0	0	0	0	0.0
TEAM												8	3	11	3.7	0			2			0	
SAN DIEGO STATE	3		74	4 181	.409	8	52	.154	49	65	.754	30	69	99	33.0	62	3	23	41	5	23	205	<u>68.3</u>
OPPONENTS	3		8	2 167	.491	18	55	.327	51	72	.708	24	89	113	37.7	66	2	32	46	10	24	233	77.7
				07																			
SCORE BY PERIODS:	<u>1st</u>	_	nd	<u>0</u>	_	otal																	
SAN DIEGO STATE	103		95	1		205																	
OPPONENTS	98	12	24	11	-	233																	

2022 MAUI JIM MAUI INVITATIONAL TOURNAMENT

Record: 1-2 (Neutral: 1-2)

						TOTAL			3-PTS						REBO	UNDS									
No.	Player	GP GS	Min	Avg	FG	FGA	Pct	3FG	FGA	Pct	FT	FTA	Pct	Off	Def	Tot	Avg	PF	FO	A	TO	Blk	Stl	Pts	Avg
20	BRADLEY, Matt	33	76	25.3	16	39	.410	5	15	.333	9	11	.818	1	10	11	3.7	8	1	2	5	0	3	46	15.3
12	TRAMMELL, Darrion	33	87	29.0	12	37	.324	2	14	.143	14	17	.824	0	6	6	2.0	5	0	8	4	0	6	40	13.3
05	BUTLER, Lamont	3 3	77	25.7	11	29	.379	1	6	.167	5	7	.714	0	4	4	1.3	8	0	4	8	0	3	28	9.3
03	PARRISH, Micah	30	76	25.3	10	19	.526	5	14	.357	2	3	.667	0	10	10	3.3	5	0	2	4	0	2	27	9.0
00	JOHNSON, Keshad	33	74	24.7	9	16	.563	0	2	.000	6	9	.667	6	11	17	5.7	8	1	3	2	1	0	24	8.0
33	AROP, Aguek	30	63	21.0	8	10	.800	0	1	.000	3	4	.750	3	7	10	3.3	6	0	3	2	1	1	19	6.3
02	SEIKO, Adam	30	59	19.7	6	9	.667	2	5	.400	4	4	1.000	0	8	8	2.7	2	0	1	4	0	2	18	6.0
13	LEDEE, Jaedon	30	50	16.7	5	17	.294	0	0	.000	7	8	.875	2	7	9	3.0	7	0	2	2	1	3	17	5.7
31	MENSAH, Nathan	33	59	19.7	5	8	.625	0	0	.000	3	4	.750	6	10	16	5.3	9	1	1	3	5	3	13	4.3
25	SAUNDERS, Elijah	10	4	4.0	0	2	.000	0	1	.000	0	0	.000	0	0	0	0.0	1	0	0	0	0	0	0	0.0
	TEAM													7	3	10	3.3	0			1			0	
SAN	DIEGO STATE	3			82	186	.441	15	58	.259	53	67	.791	25	76	101	33.7	59	3	26	35	8	23	232	77.3
OPP	ONENTS	3			86	184	.467	19	59	.322	51	67	.761	27	88	115	38.3	62	2	33	43	11	19	242	80.7
		_					_																		
	RE BY PERIODS:	<u>1 st</u>		<u>2nd</u>		OT	Tot																		
SAN	DIEGO STATE	105		120		7	-23	32																	
OPPC	INENTS	89		142		11	-24	42																	

JERRY COLANGELO CLASSIC

Record: 0-1 (Neutral: 0-1)

							TOTAL			3-PTS						REBO	UNDS									
No.	Player	GP	GS	Min	Avg	FG	FGA	Pct	3FG	FGA	Pct	FT	FTA	Pct	Off	Def	Tot	Avg	PF	FO	A	TO	Blk	Stl	Pts	Avg
20	BRADLEY, Matt	1	1	29	29.0	4	13	.308	0	4	.000	5	5	1.000	1	4	5	5.0	2	0	0	3	0	0	13	13.0
00	JOHNSON, Keshad	1	1	21	21.0	5	6	.833	1	2	.500	1	1	1.000	1	3	4	4.0	0	0	0	0	0	1	12	12.0
05	BUTLER, Lamont	1	1	30	30.0	3	7	.429	0	1	.000	5	8	.625	0	3	3	3.0	2	0	2	0	0	1	11	11.0
12	TRAMMELL, Darrion	1	1	27	27.0	3	11	.273	1	4	.250	0	1	.000	0	2	2	2.0	3	0	4	2	0	0	7	7.0
33	AROP, Aguek	1	0	21	21.0	3	5	.600	0	0	.000	0	0	.000	3	0	3	3.0	2	0	4	1	1	1	6	6.0
31	MENSAH, Nathan	1	1	19	19.0	2	4	.500	0	0	.000	0	0	.000	2	2	4	4.0	5	1	0	2	1	0	4	4.0
03	PARRISH, Micah	1	0	19	19.0	1	4	.250	1	2	.500	1	2	.500	0	1	1	1.0	1	0	0	1	0	0	4	4.0
13	LEDEE, Jaedon	1	0	18	18.0	2	4	.500	0	0	.000	0	0	.000	3	5	8	8.0	2	0	1	2	0	0	4	4.0
02	SEIKO, Adam	1	0	16	16.0	0	2	.000	0	2	.000	0	1	.000	0	1	1	1.0	2	0	0	1	0	0	0	0.0
	TEAM														2	2	4	4.0	0			1			0	
SAN	DIEGO STATE	1				23	56	.411	3	15	.200	12	18	.667	12	23	35	35.0	19	1	11	13	2	3	61	61.0
OPP	ONENTS	1				24	49	.490	6	18	.333	14	20	.700	5	27	32	32.0	24	1	8	11	3	9	68	68.0

SCORE BY PERIODS:	1 st	2nd	Total
SAN DIEGO STATE	35	26	-61
OPPONENTS	35	33	-68

QUADRANT 1 & 2 GAMES

Record: 2-3 (Home: 0-0, Away: 1-0, Neutral: 1-3)

							TOTAL			3-PTS						REBO	UNDS									
No.	Player	GP (GS	Min	Avg	FG	FGA	Pct	3FG	FGA	Pct	FT	FTA	Pct	Off	Def	Tot	Avg	PF	FO	A	TO	Blk	Stl	Pts	Avg
<u>20</u>	BRADLEY, Matt	5	5	140	28.0	26	66	.394	10	29	.345	20	24	.833	2	18	20	4.0	12	1	3	12	0	6	82	16.4
12	TRAMMELL, Darrion	5	5	148	29.6	19	56	.339	7	23	.304	23	29	.793	2	12	14	2.8	8	0	17	9	0	7	68	13.6
05	BUTLER, Lamont	5	5	122	24.4	18	41	.439	2	8	.250	10	15	.667	0	7	7	1.4	14	0	6	10	0	4	48	9.6
33	AROP, Aguek	5	0	107	21.4	17	22	.773	0	1	.000	3	4	.750	10	8	18	3.6	11	0	7	6	2	2	37	7.4
00	JOHNSON, Keshad	5	5	108	21.6	14	24	.583	1	5	.200	7	10	.700	7	15	22	4.4	11	1	3	6	1	1	36	7.2
03	PARRISH, Micah	5	0	113	22.6	13	28	.464	6	18	.333	3	5	.600	2	14	16	3.2	7	0	3	7	1	4	35	7.0
02	SEIKO, Adam	5	0	95	19.0	7	13	.538	3	9	.333	5	9	.556	0	9	9	1.8	4	0	1	5	0	2	22	4.4
13	LEDEE, Jaedon	5	0	81	16.2	7	24	.292	0	0	.000	7	8	.875	7	14	21	4.2	11	0	3	4	1	4	21	4.2
31	MENSAH, Nathan	5	5	104	20.8	7	17	.412	0	0	.000	6	8	.750	12	19	31	6.2	15	2	2	6	9	4	20	4.0
25	SAUNDERS, Elijah	2	0	7	3.5	0	2	.000	0	1	.000	0	0	.000	0	0	0	0.0	1	0	0	1	0	0	0	0.0
	TEAM														9	8	17	3.4	0			4			0	
SAN	DIEGO STATE	5				128	293	.437	29	94	.309	84	112	.750	51	124	175	35.0	94	4	45	70	14	34	369	73.8
OPP	ONENTS	5				132	293	.451	35	113	.310	78	102	.765	45	130	175	35.0	112	5	56	69	17	36	377	75.4

SCORE BY PERIODS:	1 st	2nd	OT	Total
SAN DIEGO STATE	184	178	7	-369
OPPONENTS	157	209	11	-377

TEAM GAME-BY-GAME

Opponent	Site/Date	FG-FGA	Pct	3P-3PA	Pct	FT-FTA	Pct	Off-Def	Tot	PF	AT	TO	ST	BS	1 st-2nd	Pts
at (19/20) SDSU	H	28-52	.538	8-18	.444	16-23	.696	5-25	30	16	18	12	12	1	32-48	80
Cal State Fullerton	11/7	20-51	.392	4-22	.182	13-17	.765	8-23	31	20	6	18	6	3	25-32	57
at (19/20) SDSU	H	26-65	.400	4-14	.286	26-37	.703	14-25	39	19	15	10	16	4	36-46	82
Brigham Young	11/11	28-61	.459	9-26	.346	10-16	.625	10-27	37	26	10	20	5	4	40-35	75
(17/19) SDSU	A	26-51	.510	8-21	.381	14-18	.778	3-24	27	21	15	11	9	2	41-33	74
at Stanford	11/15	21-52	.404	4-18	.222	16-24	.667	12-20	32	19	10	17	3	4	30-32	62
(17/19) SDSU	N	31-61	.508	10-21	.476	16-20	.800	7-30	37	16	14	7	3	5	37-51	88
vs. Ohio State	11/21	28-66	.424	7-22	.318	14-15	.933	8-26	34	20	9	8	4	4	26-51	77
(17/19) SDSU	N	24-63	.381	3-19	.158	19-24	.792	11-19	30	20	4	13	11	1	33-37	70
vs. (14/12) Arizona	11/22	34-58	.586	9-20	.450	10-14	.714	9-32	41	22	16	19	6	4	37-50	87
(17/19) SDSU	N	27-63	.435	2-18	.111	18-23	.783	7-27	34	23	8	15	9	2	35-32-7	74
vs. (9/9) Arkansas	11/23	24-60	.400	3-17	.176	27-38	.711	10-30	40	20	8	16	9	3	26-41-11	78
at (24/24) SDSU	H	27-58	.466	6-21	.286	12-20	.600	10-24	34	15	16	14	9	3	32-40	72
UC Irvine	11/29	25-56	.446	7-17	.412	12-14	.857	7-24	31	19	13	16	7	1	30-39	69
at (24/24) SDSU	H	35-67	.522	19-37	.514	6-11	.545	15-26	41	4	26	12	5	4	59-36	95
Occidental	12/2	24-57	.421	7-21	.333	2-2	1.000	5-21	26	14	15	17	7	2	29-28	57
at (22/22) SDSU	H	22-53	.415	4-22	.182	12-13	.923	11-26	37	13	12	17	9	1	29-31	60
Troy	12/5	19-58	.328	9-28	.321	8-11	.727	13-19	32	16	10	17	7	2	33-22	55
(22/22) SDSU	N	23-56	.411	3-15	.200	12-18	.667	12-23	35	19	11	13	3	2	35-26	61
vs. Saint Mary's	12/10	24-49	.490	6-18	.333	14-20	.700	5-27	32	24	8	11	9	3	35-33	68
at (rv/rv) SDSU	H	31-61	.508	8-24	.333	18-25	.720	9-30	39	21	21	22	13	3	39-49	88
Kennesaw State	12/12	17-49	.347	8-23	.348	12-20	.600	6-22	28	25	12	21	9	2	25-29	54
at (rv/rv) SDSU	H	22-61	.361	10-24	.417	8-10	.800	13-34	47	13	12	15	9	7	35-27	62
UC San Diego	12/20	18-57	.316	5-28	.179	5-8	.625	6-25	31	14	4	16	12	2	16-30	46
at (rv/rv) SDSU	H	24-49	.490	11-23	.478	12-18	.667	9-21	30	13	10	14	8	5	36-35	71
Air Force	12/28	21-49	.429	8-22	.364	5-5	1.000	6-14	20	16	15	15	7	2	23-32	55
(rv/rv) SDSU	A	23-51	.451	11-21	.524	19-27	.704	14-25	39	16	8	22	8	4	44-32	76
at UNLV	12/31	22-60	.367	10-36	.278	13-15	.867	13-15	28	26	15	15	8	3	33-34	67
(rv/rv) SDSU	A	29-58	.500	12-26	.462	10-12	.833	11-18	29	20	14	10	8	2	43-37	80
at Wyoming	1/7	26-45	.578	10-22	.455	13-16	.813	4-20	24	12	11	14	6	2	42-33	75
at (23/25) SDSU	H	25-50	.500	8-21	.381	16-20	.800	7-26	33	15	18	12	6	3	44-30	74
Nevada	1/10	23-58	.397	5-25	.200	14-18	.778	8-21	39	18	9	8	9	1	27-38	65

INDIVIDUAL GAME-BY-GAME (POINTS/REBOUNDS/ASSISTS)

	0 Keshad	2 Adam	3 Micah	4 Jared	5 Lamont	11 Demarshav	12 Darrion	13 Jaedon	14 Cade	20 Matt	21 Miles	24 Tyler	25 Eliiah	31 Nathan	33 Aguek	42 Triston
Opponent	Johnson	Seiko	Parrish	Barnett	Butler	Johnson Jr.	Trammell	LeDee	Alger	Bradley	Byrd	Broughton	Saunders	Mensah	Arop	Broughton
CAL STATE FULLERTON	4/3/2	6/1/1	5/0/2	0/1/1	11/3/6	0/0/0	18/2/1	11/4/3	3/0/0	8/4/2	2/0/0	0/0/0	0/0/0	10/6/0	2/1/0	0/0/0
BRIGHAM YOUNG	4/2/0	0/2/1	7/2/2	CD	5/2/4	CD	21/3/4	23/6/0	CD	6/4/2	CD	CD	CD	14/10/1	2/4/1	CD
at Stanford	11/2/0	8/3/1	9/2/0	CD	11/0/6	CD	6/3/6	14/4/0	CD	7/5/0	CD	DNT	CD	2/6/0	6/0/2	DNT
#vs. Ohio State	6/5/2	14/5/0	15/5/1	CD	15/2/3	CD	6/2/4	6/5/1	INJ	18/1/1	INJ	DNT	CD	2/5/0	5/4/2	DNT
#vs. Arizona	8/5/0	2/1/0	10/4/0	CD	4/0/1	CD	21/2/2	5/3/1	INJ	5/3/0	INJ	DNT	0/0/0	9/7/0	6/3/0	DNT
#vs. Arkansas	10/7/1	2/2/1	2/1/1	CD	9/2/0	CD	13/2/2	6/1/0	INJ	23/7/1	INJ	DNT	CD	2/4/1	7/3/1	DNT
UC IRVINE	10/4/1	6/0/1	9/5/0	CD	6/4/4	CD	7/1/5	0/3/0	INJ	14/6/2	INJ	INJ	CD	18/6/0	2/3/0	INJ
OCCIDENTAL	6/5/1	20/1/1	14/2/0	3/2/0	9/4/3	8/3/1	INJ	7/5/2	3/2/0	9/4/8	8/1/6	INJ	4/8/3	4/2/1	INJ	INJ
TROY	0/2/0	3/2/0	0/2/0	CD	5/2/3	CD	14/4/4	4/2/0	CD	19/4/2	CD	CD	0/1/0	7/9/2	8/5/1	CD
^vs. Saint Mary's	12/4/0	0/1/0	4/1/0	CD	11/3/2	CD	7/2/4	4/8/1	CD	13/5/0	CD	DNT	CD	4/4/0	6/3/4	DNT
KENNESAW STATE	7/6/2	INJ	19/2/0	0/0/2	9/1/3	0/1/0	14/4/4	14/7/2	0/0/0	4/2/4	7/0/0	0/1/0	6/3/3	6/9/0	2/0/1	INJ
UC SAN DIEGO	9/5/0	6/2/0	5/6/0	CD	5/3/3	CD	18/5/4	2/12/3	CD	5/6/1	0/1/0	CD	2/0/1	6/3/0	4/1/0	CD
*AIR FORCE	9/5/1	9/4/0	6/1/0	CD	6/2/2	CD	6/0/5	6/6/0	CD	27/3/1	INJ	CD	0/1/0	2/7/0	0/1/1	CD
*at UNLV	0/1/0	4/0/0	4/5/1	CD	9/0/0	CD	21/6/5	0/4/0	CD	23/4/1	CD	DNT	0/0/0	3/11/1	12/5/0	DNT
*at Wyoming	7/2/0	6/2/3	5/4/1	CD	23/2/2	CD	4/0/3	8/9/0	DNT	18/2/3	CD	DNT	Ø	7/3/2	2/1/0	DNT
*NEVADA	11/3/2	5/1/1	3/4/1	INJ	15/2/4	DND	6/1/4	9/6/1	CD	17/10/2	CD	INJ	CD	8/5/2	0/0/1	CD
*NEW MEXICO																
*at Colorado State																
*at Air Force																
*UTAH STATE																
*SAN JOSE STATE																
*at Nevada																
*BOISE STATE																
*at Utah State																
*UNLV																
*at Fresno State																
*COLORADO STATE																
*at New Mexico																
*at Boise State																
*WYOMING																
+vs. (MWC-QF)																
+vs. MWC-SF)																
· · · ·																

Red indicates players started. CD — Did Not Play-Coach's Decision. DND - Did Not Dress. DNT - Did Not Travel. INJ — Did Not Play-Injured. SUSP - Suspension. Caps denotes home game. # - Lahaina Civic Center (Lahaina, Maui). ^ - Footprint Center, (Phoenix, Ariz.). * - Mountain West Game. + - Mountain West Men's Basketball Championship (Thomas & Mack Center; Las Vegas, Nevada).

STARTING LINEUPS

F	F	G	G	G	W-L	Record As SDSU Starter	Season	Career*
Johnson	Mensah	Bradley	Butler	Trammell	11-3	Matt Bradley	13-3	36-12
Johnson	Mensah	Bradley	Butler	Parrish	1-0	Lamont Butler	13-3	33-10
Johnson	LeDee	Bradley	Butler	Trammell	1-0	Keshad Johnson	13-3	36-12
						Jaedon LeDee	1-0	1-0
						Nathan Mensah	12-3	83-24

* - Aztec career

Darrion Trammell

Micah Parrish

1-0

12-3

1-0

12-3

INDIVIDUAL SUPERLATIVES

Category	San Diego State	Opponent
Points Scored	27, Matt Bradley vs. Air Force* (12-28-22)	28, DJ Davis, UC Irvine (11-29-22)
Field Goals	9 - two times, last: Matt Bradley vs. Air Force* (12-28-22)	9 - three times, last: Bryce Pope, UC San Diego (12-20-22)
Field Goals Attempted	20, Matt Bradley vs. Arkansas (11-23-22)	19 - two times, last: Elijah Harkless, UNLV*, (12-31-22)
Highest FG Percentage (min. 5 made)	.857 (6-7), two times, last: Aguek Arop at UNLV* (12-31-22)	.833 (5-6) - two times, last: Oumar Ballo, Arizona (11-22-22)
Highest FG Percentage (min. 10 made)	· · · · · · · · · · · · · · · · · · ·	
3-Point Field Goals Made	6 - two times, last: - two times, last: Matt Bradley vs. Air Force* (12-28-22)	5, Courtney Ramey, Arizona (11-22-22)
3-Point Field Goals Attempted	11, Lamont Butler at Wyoming* (1-7-23)	10 - three times, last: Elijah Harkless, UNLV*, (12-31-22)
3-Point Field Goal Percentage (min. 4 made)	.857 (6-7), two times, last: Matt Bradley vs. Air Force* (12-28-22)	1.000 (5-5), Courtney Ramey, Arizona (11-22-22)
3-Point Field Goal Percentage (min. 5 made)	.857 (6-7), two times, last: Matt Bradley vs. Air Force* (12-28-22)	1.000 (5-5), Courtney Ramey, Arizona (11-22-22)
Free Throws	10, Jaedon LeDee vs. Kennesaw State (12-12-22)	9, Anthony Black, Arkansas (11-23-22)
Free Throws Attempted	11 - three times, last: Darrion Trammell at UNLV* (12-31-22)	11, Ricky Council IV, Arkansas (11-23-22)
Free Throw Percentage (min. 7 made)	.909 (10-11), Jaedon LeDee vs. Kennesaw State (12-12-22)	.900 (9-10), Anthony Black, Arkansas (11-23-22)
Free Throw Percentage (min. 10 made)	.909 (10-11), Jaedon LeDee vs. Kennesaw State (12-12-22)	
Offensive Rebounds	5, Jaedon LeDee, vs. UC San Diego (12-20-22)	4 - three times, last: Nick Davidson, Nevada* (1-10-23)
Defensive Rebounds	8 - two times, last: Matt Bradley vs. Nevada* (1-10-23)	9 - two times, last: Trevon Brazile, Arkansas (11-23-22)
Total Rebounds	12, Jaedon LeDee, vs. UC San Diego (12-20-22)	9 - three times, last: Mitchell Saxen, Saint Mary's (12-10-22)
Assists	8, Matt Bradley vs. Occidental (12-2-22)	8, Elijah Harkless, UNLV*, (12-31-22)
Blocked Shots	4, Nathan Mensah vs. Ohio State (11-21-22)	3, Spencer Jones, Stanford (11-15-22)
Steals	6, Lamont Butler vs. Brigham Young (11-11-22)	5 - two times, last: Bryce Pope & Jace Roquemore, UC San Diego (12-20-22)
Minutes Played	35:46, Darrion Trammell vs. Troy (12-5-22)	41:03, Ricky Council IV, Arkansas (11-23-22)

* - Mountian West game

TEAM SUPERLATIVES

SDSU High	SDSU Low	Catomony	One count Uinh	Onnenent Leve
95, vs. Occidental (12-2-22)	60, vs. Troy (12-5-22)	Category Points Scored	Opponent High	Opponent Low
			87, Arizona (11-22-22)	46, UC San Diego (12-20-22)
35, vs. Occidental (12-2-22)	22 - two times, last: vs. UC San Diego (1		34, Arizona (11-22-22)	17, Kennesaw State (12-12-22)
<u>67, vs. Occidental (12-2-22)</u>	49, vs. Air Force* (12-28-22)	Field Goals Attempted	<u>66, Ohio State (11-21-22)</u>	<u>45, Wyoming* (1-7-23)</u>
.538, vs. Cal State Fullerton (11-7-22)	.361, vs. UC San Diego (12-20-22)	FG Percentage	.586, Arizona (11-22-22)	.316, UC San Diego (12-20-22)
19, vs. Occidental (12-2-22)	2, vs. Arkansas (11-23-22)	3-Point Field Goals Made	10 - two times, last: Wyoming* (1-7-23)	3, Arkansas (11-23-22)
37, vs. Occidental (12-2-22)	14, vs. Brigham Young (11-11-22)	3-Point Field Goals Attempted	36, UNLV* (12-31-22)	17 - two times, last: UC Irvine (11-29-22)
.524, at UNLV* (12-31-22)	.111, vs. Arkansas (11-23-22)	3-Point Field Goal Percentage	.455, Wyoming* (1-7-23)	.176, Arkansas (11-23-22)
26, vs. Brigham Young (11-11-22)	6, vs. Occidental (12-2-22)	Free Throws Made	27, Arkansas (11-23-22)	2, Occidental (12-2-22)
37, vs. Brigham Young (11-11-22)	10, vs. UC San Diego (12-20-22)	Free Throws Attempted	38, Arkansas (11-23-22)	2, Occidental (12-2-22)
.923, vs. Troy (12-5-22)	.545, vs. Occidental (12-2-22)	Free Throw Percentage	1.000 - two times, last: Air Force* (12-28-22)	.600, Kennesaw State (12-12-22)
15, vs. Occidental (12-2-22)	3, at Stanford (11-15-22)	Offensive Rebounds	13 - two times, last: UNLV* (12-31-22)	4, Wyoming* (1-7-23)
34, vs. UC San Diego (12-20-22)	18, at Wyoming* (1-7-23)	Defensive Rebounds	32, Arizona (11-22-22)	14, vs. Air Force* (12-28-22)
47, vs. UC San Diego (12-20-22)	27, at Stanford (11-15-22)	Total Rebounds	41, Arizona (11-22-22)	20 - two times, last: Wyoming* (1-7-23)
23, vs. Arkansas (11-23-22)	4, vs. Occidental (12-2-22)	Fouls	26 - two times, last: UNLV* (12-31-22)	12, Wyoming* (1-7-23)
2, vs. Arkansas (11-23-22)	0 - 13 times, last: vs. Nevada* (1-10-23	3) Fouled Out	2, UNLV* (12-31-22)	0 - 10 times, last: vs. Nevada* (1-10-23)
26, vs. Occidental (12-2-22)	4, vs. Arizona (11-22-22)	Assists	16, Arizona (11-22-22)	4, UC San Diego (12-20-22)
22, at UNLV* (12-31-22)	7, vs. Ohio State (11-21-22)	Turnovers	21, Kennesaw State (12-12-22)	8 - two times, last vs. Nevada* (1-10-23)
7, vs. UC San Diego (12-20-22)	1 - three times, last: vs. Troy (12-5-22)	Blocked Shots	4 - four times, last: Arizona (11-22-22)	1 - two times, last vs. Nevada* (1-10-23)
16, vs. Brigham Young (11-11-22)	3 - two times, last: vs. Saint Mary's (12-	10-22) Steals	12, UC San Diego (12-20-22)	3, Stanford (11-15-22)
				· · · · · ·
59 (1st), vs. Occidental (12-2-22)	26 (2nd), vs. Saint Mary's (12-10-22)	Points/Half	51 (2nd), Ohio State (11-21-22)	16 (1st), UC San Diego (12-20-22)
.654 (2nd), vs. Cal State Fullerton (11-7-22)	.286 (2nd), at UNLV* (12-31-22)	FG Percentage/Half	.677 (2nd), Arizona (11-22-22)	.207 (2nd), Troy (12-5-22)
4 - two times, last vs. Ohio State (11-21-22)	1 - two times, last: vs. Air Force* (12-28	-22) Double-Figure Scorers	5, Arizona (11-22-22)	1 - three times, last: Air Force (12-28-22)
+16, vs. UC San Diego (12-20-22)	-11, vs. Arizona (11-22-22)	Rebound Margin	+11, Arizona (11-22-22)	-16, UC San Diego (12-20-22)
+30, vs. Occidental (12-2-22)	-4 - three times, last: vs. Troy (12-5-22)		+4 - three times, last: Troy (12-5-22)	-30, Occidental (12-2-22)
,	,		,, (

* - Mountian West game

BIGGEST LEADS/TIME IN LEAD/SPECIALTY STATISTICS

				SDSU Big	Opp Big			SDSU in	Opp in		Pa	lint	Off	TOs	2nd	Ch.	Be	nch
Date	Opponent	SDS	SU Result	Lead	Lead	Ties	LC	Lead	Lead	Tied	SD	Opp	SD	Орр	SD	Орр	SD	Opp
Nov. 7	CAL STATE FULLERTON	W	80-57	28	0	0	0	! 39:47	0:00	0:13	32	24	22	12	7	9	29	17
Nov. 11	BRIGHAM YOUNG	W	82-75	9	10	5	8	5:46	30:54	3:20	36	34	17	9	19	14	32	13
Nov. 15	at Stanford	W	74-62	17	0	0	0	! 39:35	0:00	0:25	26	34	21	7	0	11	37	32
Nov. 21	#vs. Ohio State	W	88-77	16	5	0	1	32:37	5:07	2:16	28	26	9	8	9	9	41	27
Nov. 22	#vs. Arizona	L	87-70	2	21	1	2	0:15	38:59	0:46	28	36	23	14	13	10	23	12
Nov. 23	#vs. Arkansas	ot-L	78-74	13	4	5	10	33:47	8:52	2:21	34	32	16	16	4	11	17	33
Nov. 29	UC IRVINE	W	72-69	9	4	3	8	29:08	8:27	2:25	32	30	9	16	5	8	17	16
Dec. 2	OCCIDENTAL	W	95-57	43	2	1	3	! 36:05	2:22	1:33	30	24	15	10	19	2	53	21
Dec. 5	TROY	W	60-55	8	8	6	4	15:50	18:47	5:23	30	16	14	7	15	5	15	34
Dec. 10	^vs. Saint Mary's	L	61-68	4	9	11	9	7:37	25:04	7:19	36	28	11	14	13	2	14	7
Dec. 12	KENNESAW STATE	W	88-54	40	3	2	6	! 35:03	4:14	0:43	40	16	19	17	14	2	48	22
Dec. 20	UC SAN DIEGO	W	62-46	26	0	0	0	! 38:18	0:00	1:42	18	16	17	10	8	10	23	8
Dec. 28	*AIR FORCE	W	71-55	19	0	1	0	! 38:57	0:00	1:03	20	22	26	8	17	7	21	26
Dec. 31	*at UNLV	W	76-67	14	7	2	5	! 31:10	7:03	1:47	18	20	16	18	12	17	20	8
Jan. 7	*at Wyoming	W	80-75	8	3	17	9	27:35	7:20	5:05	28	28	20	16	6	8	21	17
Jan. 10	*NEVADA	W	74-65	22	0	0	0	! 39:35	0:00	0:00	26	24	14	14	13	17	17	24

Caps denotes home game. ! - Game in which San Diego State never trailed in the second half. D - Game what was played during the day (tip prior to 5 p.m. local time). # - Maui Jim Maui Invitational (Lahaina Civic Center; Lahaina, Maui). ^ - Jerry Colangelo Classic (Footprint Center; Phoenix, Ariz.). * – Mountain West Game. + - Mountain West Man's Basketball Championship (Thomas & Mack Center; Las Vegas, Nevada).

LARGEST SAN DIEGO STATE RUNS (runs of at least 10-0)

				SDSU First	Opponent	SDSU	SDSU	SDSU	Opp.	Opp.	Opp.	San Diego State
Opponent	Run	H Tir	me Elapsed	Scored	Scored	FGM-A	3FG-A	FTM-A	FGM-A	3FG-A	FTM-A	Points By:
CAL STATE FULLERTON	13-0	2nd	3:43	18:44	15:01	5-8	2-3	1-2	0-3	0-3	0-0	Butler 5, Johnson 3, Trammell 3, Bradley 2
BRIGHAM YOUNG	12-0	1 st	2:46	14:32	11:46	3-6	1-3	5-5	0-2	0-0	0-0	Parrish 5, LeDee 4, Trammell 3
at Stanford	10-0	1 st	1:56	14:22	12:26	3-3	3-3	1-1	0-5	0-0	0-0	Parrish 4, Johnson 3, Butler 3
#vs. Arkansas	11-0	1 st	5:03	9:47	5:44	3-5	0-1	5-7	0-6	0-3	0-0	Bradley 4, LeDee 4, Butler 3
OCCIDENTAL	13-0	1st/2nd	3:35	0:59/1st	17:19/2nd	5-8	3-3	0-0	0-5	0-1	0-0	Bradley 6, Byrd 3, Johnson 2, Mensah 2
TROY	11-0	2nd	6:14	10:24	4:10	4-8	2-3	1-1	0-9	0-1	0-0	Butler 3, Seiko 3, Arop 2, Bradley 2,
												Trammell 1
KENNESAW STATE	11-0	1 st	3:30	11:03	7:33	4-9	1-7	2-2	0-5	0-2	0-0	Butler 5, Bradley 2, Johnson 2, Mensah 2
	10-0	2nd	2:36	14:16	11:40	2-2	0-0	6-6	0-4	0-2	0-0	LeDee 8, Trammell 2
UC SAN DIEGO	11-0	1 st	4:23	18:18	13:55	5-7	1-2	0-0	0-4	0-2	0-0	Johnson 4, Buter 3, Bradley 2, Trammell 2
*AIR FORCE	13-0	1 st	4:05	18:23	14:18	5-7	2-4	1-1	0-4	0-1	0-0	Johnson 5, Bradley 3, Trammell 2,
												Mensah 2
*NEVADA	10-0	1 st	3:27	19:35	16:08	4-7	2-4	0-0	0-4	0-2	0-0	Johnson 5, Butler 3, Mensah 2
tes home game. D - Game	what was p	olayed during	the day. # - M	aui Jim Maui I	nvitational (Lah	aina, Maui). @	- Jerry Colan	gelo Classic (P	hoenix, Ariz.).	* — Mountain	West Game.	+ - Mountain West Men's Basketball
	AL STATE FULLERTON BRIGHAM YOUNG at Stanford #vs. Arkansas OCCIDENTAL TROY KENNESAW STATE UC SAN DIEGO *AIR FORCE *NEVADA tes home game. D - Game	CAL STATE FULLERTON 13-0 BRIGHAM YOUNG 12-0 at Stanford 10-0 #vs. Arkansas 11-0 OCCIDENTAL 13-0 TROY 11-0 VC SAN DIEGO 11-0 UC SAN DIEGO 11-0 *AIR FORCE 13-0 *NEVADA 10-0 tes home game. D - Game what was j	CL STATE FULLERTON 13-0 2nd BRIGHAM YOUNG 12-0 1st at Stanford 10-0 1st #vs. Arkansas 11-0 1st OCCIDENTAL 13-0 1st/2nd TROY 11-0 2nd KENNESAW STATE 11-0 1st UC SAN DIEGO 11-0 1st *AIR FORCE 13-0 1st	CAL STATE FULLERTON 13-0 2nd 3:43 BRIGHAM YOUNG 12-0 1st 2:46 at Stanford 10-0 1st 1:56 #vs. Arkansas 11-0 1st 5:03 OCCIDENTAL 13-0 1st/2nd 3:35 TROY 11-0 2nd 6:14 KENNESAW STATE 11-0 1st 3:30 10-0 2nd 2:36 UC SAN DIEGO 11-0 1st 4:23 *AIR FORCE 13-0 1st 4:05 * * NEVADA 10-0 1st 3:27 tes home game. D - Game what was played during the day. # - M 10-0 1st d:27	Opponent Run H Time Elapsed Scored CAL STATE FULLERTON 13-0 2nd 3:43 18:44 BRIGHAM YOUNG 12-0 1st 2:46 14:32 at Stanford 10-0 1st 1:56 14:22 #vs. Arkansas 11-0 1st 5:03 9:47 OCCIDENTAL 13-0 1st/2nd 3:35 0:59/1st TROY 11-0 2nd 6:14 10:24 KENNESAW STATE 11-0 1st 3:30 11:03 10-0 2nd 2:36 14:16 UC SAN DIEGO 11-0 1st 4:05 18:23 *NEVADA 10-0 1st 3:27 19:35 tes home game. D - Game what was played during the day. # - Maui Jim Maui I 14:10 14:05 13:50	Opponent Run H Time Elapsed Scored Scored CAL STATE FULLERTON 13-0 2nd 3:43 18:44 15:01 BRIGHAM YOUNG 12-0 1st 2:46 14:32 11:46 at Stanford 10-0 1st 1:56 14:22 12:26 #vs. Arkansas 11-0 1st 5:03 9:47 5:44 OCCIDENTAL 13-0 1st/2nd 3:35 0:59/1st 17:19/2nd TROY 11-0 2nd 6:14 10:24 4:10 KENNESAW STATE 11-0 1st 3:30 11:03 7:33 10-0 2nd 2:36 14:16 11:40 UC SAN DIEGO 11-0 1st 4:23 18:18 13:55 *AIR FORCE 13-0 1st 4:05 18:23 14:18 *NEVADA 10-0 1st 3:27 19:35 16:08 tes home game. D - Game what was played during the day. # - Maui Jim Maui Invitational (Lah 12.4 14:10 <	Opponent Run H Time Elapsed Scored Scored FGM-A CAL STATE FULLERTON 13-0 2nd 3:43 18:44 15:01 5-8 BRIGHAM YOUNG 12-0 1st 2:46 14:32 11:46 3-6 at Stanford 10-0 1st 1:56 14:22 12:26 3-3 #vs. Arkansas 11-0 1st 5:03 9:47 5:44 3-5 OCCIDENTAL 13-0 1st/2nd 3:35 0:59/1st 17:19/2nd 5-8 TROY 11-0 2nd 6:14 10:24 4:10 4-8 KENNESAW STATE 11-0 1st 3:30 11:03 7:33 4-9 10-0 2nd 2:36 14:16 11:40 2-2 UC SAN DIEGO 11-0 1st 4:23 18:18 13:55 5-7 *AIR FORCE 13-0 1st 4:05 18:23 14:18 5-7 *NEVADA 10-0 1st 3	Opponent Run H Time Elapsed Scored FGM-A 3FG-A CAL STATE FULLERTON 13-0 2nd 3:43 18:44 15:01 5-8 2-3 BRIGHAM YOUNG 12-0 1st 2:46 14:32 11:46 3-6 1-3 at Stanford 10-0 1st 1:56 14:22 12:26 3-3 3-3 #vs. Arkansas 11-0 1st 5:03 9:47 5:44 3-5 0-1 OCCIDENTAL 13-0 1st/2nd 3:35 0:59/1st 17:19/2nd 5-8 3-3 TROY 11-0 2nd 6:14 10:24 4:10 4-8 2-3 KENNESAW STATE 11-0 1st 3:30 11:03 7:33 4-9 1-7 10-0 2nd 2:36 14:16 11:40 2-2 0-0 UC SAN DIEGO 11-0 1st 4:23 18:18 13:55 5-7 1-2 *AIR FORCE 13-0 1st	Opponent Run H Time Elapsed Scored FGM-A 3FG-A FTM-A CAL STATE FULLERTON 13-0 2nd 3:43 18:44 15:01 5-8 2-3 1-2 BRIGHAM YOUNG 12-0 1st 2:46 14:32 11:46 3-6 1-3 5-5 at Stanford 10-0 1st 1:56 14:22 12:26 3-3 3-3 1-1 #vs. Arkansas 11-0 1st 5:03 9:47 5:44 3-5 0-1 5-7 OCCIDENTAL 13-0 1st/2nd 3:35 0:59/1st 17:19/2nd 5-8 3-3 0-0 TROY 11-0 2nd 6:14 10:24 4:10 4-8 2-3 1-1 KENNESAW STATE 11-0 1st 3:30 11:03 7:33 4-9 1-7 2-2 10-0 2nd 2:36 14:16 11:40 2-2 0-0 6-6 UC SAN DIEGO 11-0 1st <t< td=""><td>Opponent Run H Time Elapsed Scored Scored FGM-A 3FG-A FTM-A FGM-A CAL STATE FULLERTON 13-0 2nd 3:43 18:44 15:01 5-8 2-3 1-2 0-3 BRIGHAM YOUNG 12-0 1st 2:46 14:32 11:46 3-6 1-3 5-5 0-2 at Stanford 10-0 1st 1:56 14:22 12:26 3-3 3-3 1-1 0-5 #vs. Arkansas 11-0 1st 5:03 9:47 5:44 3-5 0-1 5-7 0-6 OCCIDENTAL 13-0 1st/2nd 3:35 0:59/1st 17:19/2nd 5-8 3-3 0-0 0-5 TROY 11-0 2nd 6:14 10:24 4:10 4-8 2-3 1-1 0-9 KENNESAW STATE 11-0 1st 3:30 11:03 7:33 4-9 1-7 2-2 0-5 10-0 2nd 2:36 14:16</td><td>Opponent Run H Time Elapsed Scored FGM-A 3FG-A FTM-A FGM-A 3FG-A CAL STATE FULLERTON 13-0 2nd 3:43 18:44 15:01 5-8 2-3 1-2 0-3 0-3 BRIGHAM YOUNG 12-0 1st 2:46 14:32 11:46 3-6 1-3 5-5 0-2 0-0 at Stanford 10-0 1st 1:56 14:22 12:26 3-3 3-3 1-1 0-5 0-0 #vs. Arkansas 11-0 1st 5:03 9:47 5:44 3-5 0-1 5-7 0-6 0-3 0CCIDENTAL 13-0 1st/2nd 3:35 0:59/1st 17:19/2nd 5-8 3-3 0-0 0-5 0-1 TROY 11-0 2nd 6:14 10:24 4:10 4-8 2-3 1-1 0-9 0-1 KENNESAW STATE 11-0 1st 3:30 11:03 7:33 4-9 1-7 2-2 0-5<</td><td>Opponent Run H Time Elapsed Scored FGM-A 3FG-A FTM-A FGM-A 3FG-A FTM-A CAL STATE FULLERTON 13-0 2nd 3:43 18:44 15:01 5-8 2-3 1-2 0-3 0-3 0-0 BRIGHAM YOUNG 12-0 1st 2:46 14:32 11:46 3-6 1-3 5-5 0-2 0-0 0-0 at Stanford 10-0 1st 1:56 14:22 12:26 3-3 3-3 1-1 0-5 0-0 0-0 #vs. Arkansas 11-0 1st 5:03 9:47 5:44 3-5 0-1 5-7 0-6 0-3 0-0 OCCIDENTAL 13-0 1st/2nd 3:35 0:59/1st 17:19/2nd 5-8 3-3 0-0 0-5 0-1 0-0 TROY 11-0 2nd 6:14 10:24 4:10 4-8 2-3 1-1 0-9 0-1 0-0 KENNESAW STATE 11-0</td></t<>	Opponent Run H Time Elapsed Scored Scored FGM-A 3FG-A FTM-A FGM-A CAL STATE FULLERTON 13-0 2nd 3:43 18:44 15:01 5-8 2-3 1-2 0-3 BRIGHAM YOUNG 12-0 1st 2:46 14:32 11:46 3-6 1-3 5-5 0-2 at Stanford 10-0 1st 1:56 14:22 12:26 3-3 3-3 1-1 0-5 #vs. Arkansas 11-0 1st 5:03 9:47 5:44 3-5 0-1 5-7 0-6 OCCIDENTAL 13-0 1st/2nd 3:35 0:59/1st 17:19/2nd 5-8 3-3 0-0 0-5 TROY 11-0 2nd 6:14 10:24 4:10 4-8 2-3 1-1 0-9 KENNESAW STATE 11-0 1st 3:30 11:03 7:33 4-9 1-7 2-2 0-5 10-0 2nd 2:36 14:16	Opponent Run H Time Elapsed Scored FGM-A 3FG-A FTM-A FGM-A 3FG-A CAL STATE FULLERTON 13-0 2nd 3:43 18:44 15:01 5-8 2-3 1-2 0-3 0-3 BRIGHAM YOUNG 12-0 1st 2:46 14:32 11:46 3-6 1-3 5-5 0-2 0-0 at Stanford 10-0 1st 1:56 14:22 12:26 3-3 3-3 1-1 0-5 0-0 #vs. Arkansas 11-0 1st 5:03 9:47 5:44 3-5 0-1 5-7 0-6 0-3 0CCIDENTAL 13-0 1st/2nd 3:35 0:59/1st 17:19/2nd 5-8 3-3 0-0 0-5 0-1 TROY 11-0 2nd 6:14 10:24 4:10 4-8 2-3 1-1 0-9 0-1 KENNESAW STATE 11-0 1st 3:30 11:03 7:33 4-9 1-7 2-2 0-5<	Opponent Run H Time Elapsed Scored FGM-A 3FG-A FTM-A FGM-A 3FG-A FTM-A CAL STATE FULLERTON 13-0 2nd 3:43 18:44 15:01 5-8 2-3 1-2 0-3 0-3 0-0 BRIGHAM YOUNG 12-0 1st 2:46 14:32 11:46 3-6 1-3 5-5 0-2 0-0 0-0 at Stanford 10-0 1st 1:56 14:22 12:26 3-3 3-3 1-1 0-5 0-0 0-0 #vs. Arkansas 11-0 1st 5:03 9:47 5:44 3-5 0-1 5-7 0-6 0-3 0-0 OCCIDENTAL 13-0 1st/2nd 3:35 0:59/1st 17:19/2nd 5-8 3-3 0-0 0-5 0-1 0-0 TROY 11-0 2nd 6:14 10:24 4:10 4-8 2-3 1-1 0-9 0-1 0-0 KENNESAW STATE 11-0

Championship (Thomas & Mack Center; Las Vegas, Nevada).

LARGEST LEADS/DEFICITS

LEADS AND DEFICITS	SEASON	MOUNTAIN WEST GAME	
SDSU Biggest Halftime Lead	30, vs. Occidental (12-2-22)	17, vs. Nevada (1-10-23)	
SDSU Biggest Halftime Lead Lost	9, vs. Arkansas (11-23-22)		
SDSU Biggest Halftime Lead Lost in a Loss	9, vs. Arkansas (11-23-22)		
SDSU Biggest Halftime Deficit	4 - three times, last: vs. Troy (12-5-22)		
SDSU Biggest Halftime Deficit Overcome	4 - three times, last: vs. Troy (12-5-22)		
SDSU Biggest Halftime Deficit Overcome for Victory	4 - two times, last: vs. Troy (12-5-22)		
SDSU Biggest Lead	43, vs. Occidental (12-2-22)	22, vs. Nevada (1-10-23)	
SDSU Biggest Lead Lost	13, vs. Arkansas (11-23-22)	8, at Wyoming (1-7-23)	
SDSU Biggest Lead Lost in a Loss	13, vs. Arkansas (11-23-22)		
SDSU Biggest Deficit	21 vs. Arizona (11-22-22)	7, at UNLV (12-31-22)	
SDSU Biggest Deficit Overcome	16 vs. Arizona (11-22-22)	7, at UNLV (12-31-22)	
SDSU Biggest Deficit Overcome in a Victory	10 vs. Brigham Young (11-11-22)	7, at UNLV (12-31-22)	

MISCELLANEOUS STATISTICS

	SDSU Team	Leader		Games With					Double-Doubles-	
SEASON	Points	Rebounds	Assists	10+ Pts	20+Pts	30+Pts	10+Rebs	10+Ast	Point/Reb.	Point/Ast.
Cade Alger										
Aguek Arop			1							
Jared Barnett										
Matt Bradley	7	3	3	9	3		1		1	
Triston Broughton										
Tyler Broughton										
Lamont Butler	1		4	6	1					
Miles Byrd										
Demarshay Johnson Jr.										
Keshad Johnson		2		5						
Cam Lawin				-						
Jaedon LeDee	2	4		4	1		1			
Nathan Mensah	1	10		3			2		1	
Micah Parrish	1	1		4			-			
Elijah Saunders		1								
Adam Seiko	1	1	1	2	1					
Darrion Trammell	3		14	8	3					
	J		14	ŏ	3					
	SDSU Team			Games With		30+Pts	10+Rehs	10+Ast	Double-Doubles- Point / Reb.	
CAREER		Leader Rebounds	Assists		3 20+Pts	30+Pts	10+Rebs	10+Ast	Double-Doubles- Point/Reb.	 Point/Ast.
CAREER Cade Alger	SDSU Team	Rebounds	Assists	Games With 10+ Pts		30+Pts	10+Rebs	10+Ast		
CAREER Cade Alger Aguek Arop	SDSU Team			Games With		30+Pts	10+Rebs	10+Ast		
CAREER Cade Alger Aguek Arop Jared Barnett	SDSU Team Points	Rebounds 4	Assists 4	Games With 10+ Pts 4	20+Pts	30+Pts		10+Ast	Point/Reb.	
CAREER Cade Alger Aguek Arop Jared Barnett Matt Bradley	SDSU Team	Rebounds	Assists	Games With 10+ Pts		30+Pts 1	10+Rebs 5	10+Ast		
CAREER Cade Alger Aguek Arop Jared Barnett Matt Bradley Triston Broughton	SDSU Team Points	Rebounds 4	Assists 4	Games With 10+ Pts 4	20+Pts	30+Pts 1		10+Ast	Point/Reb.	
CAREER Cade Alger Aguek Arop Jared Barnett Matt Bradley Triston Broughton Tyler Broughton	SDSU Team Points 26	Rebounds 4	Assists 4 16	Games With 10+ Pts 4 106	20+Pts	30+Pts 1		10+Ast	Point/Reb.	
Career Cade Alger Aguek Arop Jared Barnett Matt Bradley Triston Broughton Tyler Broughton Lamont Butler	SDSU Team Points	Rebounds 4	Assists 4	Games With 10+ Pts 4	20+Pts	30+Pts 1		10+Ast	Point/Reb.	
Career Cade Alger Aguek Arop Jared Barnett Matt Bradley Triston Broughton Tyler Broughton Lamont Butler Miles Byrd	SDSU Team Points 26	Rebounds 4	Assists 4 16	Games With 10+ Pts 4 106	20+Pts	30+Pts 1		10+Ast	Point/Reb.	
Career Cade Alger Aguek Arop Jared Barnett Matt Bradley Triston Broughton Tyler Broughton Lamont Butler Miles Byrd Demarshay Johnson Jr.	SDSU Team Points 26	Rebounds 4 18	Assists 4 16 8	Games With 10+ Pts 4 106 18	20+Pts	30+Pts 1	5	10+Ast	Point/Reb.	
CAREER Cade Alger Aguek Arop Jared Barnett Matt Bradley Triston Broughton Tyler Broughton Lamont Butler Miles Byrd Demarshay Johnson Jr. Keshad Johnson	SDSU Team Points 26	Rebounds 4	Assists 4 16	Games With 10+ Pts 4 106	20+Pts	30+Pts		10+Ast	Point/Reb.	
CAREER Cade Alger Aguek Arop Jared Barnett Matt Bradley Triston Broughton Tyler Broughton Lamont Butler Miles Byrd Demarshay Johnson Jr. Keshad Johnson Cam Lawin	SDSU Team Points 26 3 1	Rebounds 4 18	Assists 4 16 8	Games With 10+ Pts 4 106 18 17	20+Pts 38 1	30+Pts	5	10+Ast	Point/Reb.	
Career Aguek Arop Jared Barnett Matt Bradley Triston Broughton Tyler Broughton Lamont Butler Miles Byrd Demarshay Johnson Jr. Keshad Johnson Cam Lawin Jaedon LeDee	SDSU Team Points 26 3 1 2	Rebounds 4 18 8 4	Assists 4 16 8	Games With 10+ Pts 4 106 18 17 17	20+Pts	30+Pts	5	10+Ast	Point/Reb.	
Career Cade Alger Aguek Arop Jared Barnett Matt Bradley Triston Broughton Tyler Broughton Lamont Butler Miles Byrd Demarshay Johnson Jr. Keshad Johnson Cam Lawin Jaedon LeDee Nathan Mensah	SDSU Team Points 26 3 1	Rebounds 4 18 8	Assists 4 16 8 3	Games With 10+ Pts 4 106 18 17 17 12 30	20+Pts 38 1 2	30+Pts	5 2 1 17	10+Ast	Point/Reb. 5	
Cace Alger Aguek Arop Jared Barnett Matt Bradley Triston Broughton Tyler Broughton Lamont Butler Miles Byrd Demarshay Johnson Jr. Keshad Johnson Cam Lawin Jaedon LeDee Nathan Mensah Micah Parrish	SDSU Team Points 26 3 1 2 7	Rebounds 4 18 8 4 4 4	Assists 4 16 8 3	Games With 10+ Pts 4 106 18 17 17	20+Pts 38 1	30+Pts	5	10+Ast	Point/Reb. 5 2 7	
Cade Alger Aguek Arop Jared Barnett Matt Bradley Triston Broughton Tyler Broughton Lamont Butler Miles Byrd Demarshay Johnson Jr. Keshad Johnson Cam Lawin Jaedon LeDee Nathan Mensah	SDSU Team Points 26 3 1 2 7	Rebounds 4 18 8 4 4 4	Assists 4 16 8 3	Games With 10+ Pts 4 106 18 17 17 12 30	20+Pts 38 1 2	30+Pts	5 2 1 17	10+Ast	Point/Reb. 5 2 7	

SEASON BESTS

DUNKS	Season	Gm. High
Keshad Johnson		2
Nathan Mensah	12	3
Aguek Arop	7	3
Jaedon LeDee	7	2
Demarshay Johnson Jr	2	2
Elijah Saunders		2
Miles Byrd	2	1
Lamont Butler	1	1
Matt Bradley		1
TOTAL	48	5
Matt Bradley vs. *Air Force (12-28-22) Lamont Butler at *Wvoming (1-7-23)		
TOP SCORING PERFORMANCES Matt Bradley vs. *Air Force (12-28-22)		97
Lamont Butler at *Wyoming (1-7-23)		23
Matt Bradley at *UNLV (12-31-22)		
Matt Bradley vs. Arkansas (11-23-22)		
Jaedon LeDee vs. Brigham Young (11-11-22)		23
Darrion Trammell at *UNLV* (12-31-22)		
Darrion Trammell vs. Arizona (11-22-22)		
Darrion Trammell vs. Brigham Young (11-11-22)		21
Adam Seiko vs. Occidental (12-2-22)		20
Micah Parrish vs. Kennesaw State (12-12-22)		
Matt Bradley vs. Troy (12-5-22)		
Matt Bradley at *Wyoming (1-7-23)		
Darrion Trammell vs. UC San Diego (12-20-22)		
Nathan Mensah vs. UC Irvine (11-29-22)		
Matt Bradley vs. Ohio State (11-21-22)		
Darrion Trammell vs. Cal State Fullerton (11-7-22)	

gh	TOP REBOUNDING PERFORMANCES
2	Jaedon LeDee vs. UC San Diego (12-20-22)
3	Nathan Mensah at *UNLV (12-31-22)11
3 2	Matt Bradley vs. *Nevada (1-10-23)
	Nathan Mensah vs. Brigham Young (11-11-22)
2	Jaedon LeDee at *Wyoming (1-7-23)
2	Nathan Mensah vs. Kennesaw State (12-12-22)
1	Nathan Mensah vs. Troy (12-5-22)9
1	Jaedon LeDee vs. Saint Mary's (12-10-22)
1 5	Elijah Saunders vs. Occidental (12-2-22)
5	•
	TOP ASSISTS PERFORMANCES
	Matt Bradley vs. Occidental (12-2-22)
27	Miles Byrd vs. Occidental (12-2-22)6
23	Lamont Butler at Stanford (11-15-22)6
23	Darrion Trammell at Stanford (11-15-22)6
23	Lamont Butler vs. Cal State Fullerton (11-7-22)
23	Darrion Trammell at *UNLV (12-31-22)5
21	Darrion Trammell vs. *Air Force (12-28-22)
21	Darrion Trammell vs. UC Irvine (11-29-22)5
21	
20	TOP 3-POINT FG PERFORMANCES
19	Matt Bradley vs. *Air Force (12-28-22)
19	Adam Seiko vs. Occidental (12-2-22)6
18	Lamont Butler at *Wyoming (1-7-23)5
18	Matt Bradley at *UNLV (12-31-22)
18	Darrion Trammell at *UNLV (12-31-22)4
18	Darrion Trammell vs. UC San Diego (12-20-22)

Darrion Trammell vs. UC San Diego (12-20-22)
Matt Bradley vs. Ohio State (11-21-22)
Darrion Trammell vs. Cal State Fullerton (11-7-22)

1	TOP STEALS PERFORMANCES	
	Lamont Butler vs. Brigham Young (11-11-22)	
	Lamont Butler vs. Kennesaw State (12-12-22)	
	Darrion Trammell at Stanford (11-15-22)	
	Nathan Mensah vs. Brigham Young (11-11-22)	
	Lamont Butler vs. Cal State Fullerton (11-7-22)	
	Keshad Johnson vs. *Nevada (1-10-23)	
	Darrion Trammell at *UNLV (12-31-22)	
	Darrion Trammell vs. UC San Diego (12-20-22)	
	Lamont Butler vs. UC Irvine (11-29-22)	
	Matt Bradley vs. Arkansas (11-23-22)	
	Jaedon LeDee vs. Arizona (11-22-22)	3
	Darrion Trammell (11-22-22)	3
	Aguek Arop at Stanford (11-15-22)	
	Micah Parrish vs. Brigham Young (11-11-22)	
	Darrion Trammell vs. Cal State Fullerton (11-7-22)	3

GAMES MISSED

4 4

ONNES MUSSED	
Cade Alger	5
Miles Byrd	5
Jared Barnett	
Triston Broughton	
Tyler Broughton	
Aquek Arop	
Demarshay Johnson Jr	
Adam Seiko	
Darrion Trammell	
* 1	

* - conference game. ^ - conference tournament game. red - career high

SEASON/CAREER HIGHS

#0 • KESHAD JOHNSON

	Season	Career
Points	12 vs. Saint Mary's, 12-10-22	15 vs. Wyoming*, 1-30-21
Rebounds	7 vs. Arkansas, 11-23-22	13 vs. San Jose State*, 2-8-21
Assists	2 - 4x; last: vs. Nevada*, 1-10-23	4 vs. UC San Diego, 12-22-21
Steals	3 vs. Nevada*, 1-10-23	3 - 3x; last: vs. Nevada*, 1-10-23
Blocked Shots	1 - 6x; last vs. Nevada*, 1-10-23	3 - 2x; last: at Nevada*, 3-5-22
Minutes	35:16 vs. Arkansas, 11-23-22	42:06 vs. Fresno State*, 3-3-22
10+ Scoring Games	5 times (3-2)	17 times (15-2)
10+ Rebounding Games		4 times (4-0)
Double-Doubles		2 times (2-0)

#2 • ADAM SEIKO

	Season	Career
Points	20 vs. Occidental, 12-2-22	20 vs. Occidental, 12-2-22
Rebounds	5 vs. Ohio State, 11-21-22	7 at UNLV*, 1-1-22
Assists	3 at Wyoming* (1-7-23)	5 - 2x; last: vs. San Jose State*, 2-8-21
Steals	2 vs. Troy (12-5-22)	3 vs. Jackson State, 11-27-18
Blocked Shots		1 at New Mexico*, 2-5-19
Minutes	28:52 at Wyoming* (1-7-23)	38:06 at UNLV*, 1-1-22
20+ Scoring Games	1 time (1-0)	
10+ Scoring Games	2 time (2-0)	11 times (10-1)

#3 • MICAH PARRISH

	Season	Career
Points	19 vs. Kennesaw State, 12-12-22	20 - 3x; last Wright State#, 3-3-22
Rebounds	6 vs. UC San Diego, 12-20-22	12 - 3x; last: at West Virginia#, 11-9-21
Assists	2 - 2x; last: vs. Brigham Young, 11-11-22	4 - 5x; last: at Robert Morris#, 2-11-22
Steals	3 vs. Brigham Young, 11-11-22	4 - 7x; last: vs. IUPUI#, 3-1-22
Blocked Shots	2 vs. UC San Diego, 12-20-22	2 - 5x; last: vs. UC San Diego, 12-20-22
Minutes	28:10 vs. Arkansas, 11-23-22	48:09 at Milwaukee#, 2-20-21
20+ Scoring Games		3 times (1-2)
10+ Scoring Games	4 times (3-1)	37 times (20-17)
10+ Rebounding Games		5 times (0-5)
Double-Doubles		4 times (0-4)

#4 • JARED BARNETT

	Season	Career		
Points	3 vs. Occidental, 12-2-22	3 vs. Occidental, 12-2-22		
Rebounds	2 vs. Occidental, 12-2-22	2 vs. Occidental, 12-2-22		
Assists	2 vs. Kennesaw State, 12-12-22	vs. Kennesaw State, 12-12-22		
Steals	1 vs. Occidental, 12-2-22	1 - 6x; last: vs. Occidental, 12-2-22		
Blocked Shots				
Minutes	11:13 vs. Occidental, 12-2-22	11:13 vs. Occidental, 12-2-22		
		· · · · · ·		

#5 • LAMONT BUTLER

	Season	Career		
Points	23 at Wyoming* (1-7-23)	23 at Wyoming* (1-7-23)		
Rebounds	4 - 2x; last: vs. Occidental, 12-2-22 6 - 3x; last: vs. Creighton, 3-17-22			
Assists	6 - 2x; last: at Stanford, 11-15-22	6 - 3x; last: at Stanford, 11-15-22		
Steals	6 vs. Brigham Young, 11-11-22	6 vs. Brigham Young, 11-11-22		
Blocked Shots	1 - 2x; last: vs. UC Irvine, 11-29-22	1 - 7x; last: vs. UC Irvine, 11-29-22		
Minutes	31:20 vs. Ohio State, 11-21-22	35:16 at San Jose State*, 2-9-22		
20+ Scoring Games	1 time (1-0)	1 time (1-0)		
10+ Scoring Games	6 times (5-1)	18 times (14-4)		

#11 • DEMARSHAY JOHNSON JR.

	Season Career		
Points	8 vs. Occidental, 12-2-22	8 vs. Occidental, 12-2-22	
Rebounds	3 vs. Occidental, 12-2-22	3 vs. Occidental, 12-2-22	
Assists	1 vs. Occidental, 12-2-22	1 vs. Occidental, 12-2-22	
Steals			
Blocked Shots	1 vs. Occidental, 12-2-22	1 vs. Occidental, 12-2-22	
Minutes	13:54 vs. Occidental, 12-2-22	13:54 vs. Occidental, 12-2-22	
10+ Scoring Games			

#12 • DARRION TRAMMELL

	Season	Career
Points	21 - 3x; last: at UNLV*, 12-31-22	39 vs. Abilene Christian+, 3-11-22
Rebounds	6 at UNLV*, 12-31-22	8 vs. Utah Valley+, 1-12-22
Assists	6 at Stanford, 11-15-22	13 vs. Portland+, 12-30-20
Steals	4 at Stanford, 11-15-22	6 - 3x; last: at Stanford, 11-15-22
Blocked Shots	1 vs. Air Force*, 12-28-22	2 vs. CSUN+, 11-30-20
Minutes	35:46 vs. Troy (12-5-22)	41 at Cal Baptist+, 1-17-22
20+ Scoring Games	3 times (2-1)	25 times (14-11)
10+ Scoring Games	8 times (6-2)	57 times (38-19)
10+ Assist Games		1 time (1-0)
Double-Doubles		1 time (1-0)

#13 • JAEDON LeDEE

	Season	Career	
Points	23 vs. Brigham Young, 11-11-22	23 vs. Brigham Young, 11-11-22	
Rebounds	12 vs. UC San Diego, 12-20-22	12 vs. UC San Diego, 12-20-22	
Assists	3 - 3x; last: vs. UC San Diego, 12-20-22	3 - 3x; last: vs. UC San Diego, 12-20-22	
Steals	3 vs. Arizona, 11-22-22	3 - 2x; last: vs. Arizona, 11-22-22	
Blocked Shots	1 - 3x; last: vs. Air Force*, 12-28-22	4 vs. Purdue Fort Wayne@, 11-11-18	
Minutes	28:35 vs. Brigham Young, 11-11-22	24 vs. UC Irvine&, 11-21-19	
20+ Scoring Games	1 time (1-0)	2 times (1-1)	
10+ Scoring Games	4 times (4-0)	12 times (8-4)	
10+ Rebounding Games	1 time (1-0)	1 time (1-0)	

#14 • CADE ALGER

	Season	Career		
Points	3 - 2x; last: vs. Occidental, 12-2-22	6 vs. Wyoming, 1-30-21		
Rebounds	2 vs. Occidental, 12-2-22 2 - 2x; last: vs. Occidental, 12-2-22			
Assists				
Steals		1 - 2x; last: vs. Long Beach State, 11-30-21		
Blocked Shots		1 vs. UNLV, 1-24-22		
Minutes	5:08 vs. Occidental, 12-2-22	5:08 vs. Occidental, 12-2-22		
10+ Scoring Games				

#20 • MATT BRADLEY

	Season	Career	
Points	27 vs. Air Force*, 12-28-22	30 at Wyoming*, (2-28-22)	
Rebounds	10 vs. Nevada*, 1-10-23	10 - 5x; last: vs. Nevada*, 1-10-23	
Assists	8 vs. Occidental, 12-2-22	8 vs. Occidental, 12-2-22	
Steals	3 - 2x; last: at UNLV*, 12-31-22	4 vs. Colorado~, 3-13-19	
Blocked Shots	2 vs. UC San Diego, 12-20-22	2 - 3x; last: vs. UC San Diego, 12-20-22	
Minutes	35:29 - 2x; last: at UNLV*, 12-31-22 42 vs. Washington~, 1-11-20		
20+ Scoring Games	3 times (2-1)	38 times (21-17)	
10+ Scoring Games	9 times (7-2)	106 times (52-54)	
10+ Rebounding Games	1 time (1-0)	5 times (3-2)	
Double-Doubles	1 times (1-0) 5 times (3-2)		

#21 • MILES BYRD

	Season	Career
Points	8 vs. Occidental, 12-2-22	8 vs. Occidental, 12-2-22
Rebounds	1 - 2x; last: vs. UC San Diego, 12-20-22	1 - 2x; last: vs. UC San Diego, 12-20-22
Assists	6 vs. Occidental, 12-2-22	6 vs. Occidental, 12-2-22
Steals	1 - 2x; last: vs. Kennesaw St., 12-12-22	1 - 2x; last: vs. Kennesaw St., 12-12-2
Blocked Shots		
Minutes	19:35 vs. Occidental, 12-2-22	19:35 vs. Occidental, 12-2-22
10+ Scoring Games		

#25 • ELIJAH SAUNDERS

	Season	Career 6 vs. Kennesaw State, 12-12-22 8 vs. Occidental, 12-2-22		
Points	6 vs. Kennesaw State, 12-12-22			
Rebounds	8 vs. Occidental, 12-2-22			
Assists	3 - 2x; last: vs. Kennesaw St., 12-12-22 3 - 2x; last: vs. Kennesaw St., 12-			
Steals				
Blocked Shots	1 vs. Occidental, 12-2-22	1 vs. Occidental, 12-2-22		
Minutes	24:58 vs. Occidental, 12-2-22	24:58 vs. Occidental, 12-2-22		
10+ Scoring Games				

* - Mountain West game; ^ - Mountain West Tournament game; ~ - at California; # - at Oakland; @ - at Ohio State; + - at Seattle U; & - at TCU

SEASON/CAREER HIGHS

#31 • NATHAN MENSAH

	Season	Career		
Points	18 vs. UC Irvine, 11-29-22	19 vs. UC San Diego, 12-22-21		
Rebounds	11 at UNLV*, 12-31-22 15 at Arizona State, 12-10-20			
Assists	2 - 2x; last: at Wyoming* (1-7-23)	4 vs. San Jose State*, 3-2-19		
Steals	4 vs. Brigham Young, 11-11-22	5 vs. New Mexico*, 1-31-22		
Blocked Shots	4 vs. Ohio State, 11-21-22	6 vs. Saint Mary's, 12-22-20		
Minutes	30:38 vs. Troy (12-5-22)	34:12 vs. Utah State*, 2-15-22		
10+ Scoring Games	3 times (3-0)	30 times (26-5)		
10+ Rebounding Games	2 time (2-0)	17 times (15-2)		
Double-Doubles	1 time (1-0)	7 times (6-1)		

#33 • AGUEK AROP

	Season	Career		
Points	12 at UNLV*, 12-31-22	14, at Air Force*, 1-22-21		
Rebounds	5 - 2x; last: at UNLV*, 12-31-22 8 - 3x; last: at Colorado State*, 2-4			
Assists	4 vs. Saint Mary's, 12-10-22 2	4 vs. Saint Mary's, 12-10-22		
Steals	3 at Stanford, 11-15-22	4 - 2x; last:: at UNLV*, 1-1-22		
Blocked Shots	1 - 2x; last: vs. Saint Mary's, 12-10-22	2 - 8x; last: at Wyoming* (2-28-22)		
Minutes	28:09 vs. Arkansas, 11-23-22	30:34 vs. Creighton, 3-17-22		
10+ Scoring Games	1 time (1-0)	6 times (5-1)		

* - Mountain West game; ^ - Mountain West Tournament game

MISCELLANEOUS STATISTICS

San Diego State's Record When...

isom447.6West200 (1): 231 min bit 23, 24 min bit 24 months and 253 min bit 24 months and 25 min bit 24 months and 25 min bit 24 months and 25 min bit 24 months and 25 min bit 24 months and 25 min bit 25 months and 26 min bit 25 min and 25 min bit 25 months and 26 min bit 25 min and 25 min bit 25 min and 25 min bit 25 min and 25 min bit 25 min and 25 min bit 25 min and 25 min bit 25 min and 25 min bit 25 min and 25 min bit 25 min and 25 min bit 25 min and 25 min bit 25 min and 25 min bit 25 min bit 25 min and 25 min bit 25 mi		2022-23	Dutcher	SDSU	
Geng 3.6 3.47.1 Win 5 SBUE 3.7.6 heb 23 min bet 37 mag men and 32 Min bet 37 mag men and 32 Min bet 37 mag. Sensing in 3.1 2.7.3 Lat 3 Lat 3 Lat 30 Min bet 37 mag. Sensing in 4.1 9.7.2 Win 4 Sensing in 3 Min 10 Min	Category	Season		Streak	Note
Homit 1.13 1.14 1.14 Non-Toward of the bit \$ \$ prime a munit dis (\$ \$30); the function of the interpret of the point of the interpret of the point of the interpret of the point of the interpret of the point of the interpret of the point of the interpret of the point of the interpret of the point of the interpret of the point of the interpret of the point of the interpret of the point of the interpret of the point of the point of the interpret of the point of the interpret of the point of the interpret of the point of the interpret of the point of the interpret of the point of the interpret of the point of the interpret of the point of					
Opposite Derivation 4.2 4.02 No.3 5000 # 2010 http://dx.intlines.intlintlines.intli					
Opposite Derivation 4.2 4.02 No.3 5000 # 2010 http://dx.intlines.intlintlines.intli					
Indig at Mal Indig At Mal In					
Inding and M 21 1558 Wun 1 S000 is 0.07 k in bit 27 minut by Wun 1 of 45 do use four of 10111 Inding and SOU (A 0.1 125 Wun 2 S000 is 0.01 k in bit 12 minut by Wun 2 (A) w					
Ind al Hold 6.1 1.3 Load T Set 01 4 A in the 14 genes that back mapped is, below mapp					
Long with 500 Left 100 Win 72 al for 327 Left game with streke any park v. Bains (27.11 b); for 100 selfers 144 game with streke at WO (19.10); 72 game with coll-stress 104 (20.12 a); w. Strems 200 selfers 110 b); 72 game with coll stress 110 a); 72 game with coll stress 1					
Intelling and Lett 20 9-31 Wan 1 S000 is 16 A. In the SP (is at one Payming 17-22). In Subject Manage (11-122), A. Future Spin (12-122). A. Future Spin (12		•••		2007.1	
Bed with set with a set of a spin					Won 373 of last 387; 164-game win streak snapped vs. Boise (2-27-16); Last loss before 164-game win streak: at WYO (1-9-10); 37-game streak snapped vs. Creighton (3-17-22)
Bowerin 0.1 2.2 Unit 2 Style 3.42 in its bar 27 in Optication (Figure 2006) Style 3.42 in its bar 27 in Optication (Figure 2006) Style 3.45 in Style 4.45 in its bar 27 in Optication (Figure 2006) Style 3.42 in its bar 27 in Optication (Figure 2006) Style 3.42 in its bar 27 in Optication (Figure 2006) Style 3.45 in Style 4.45 in its bar 27 in Optication (Figure 2006) Style 4.45 in its bar 27 in Optication (Figure 2006) Style 4.45 in its bar 27 in Optication (Figure 2006) Style 3.45 in Style 4.45 in its bar 27 in Optication (Figure 2006) Style 4.45 in its bar 27 in Optication (Figure 2006) Style 4.45 in its bar 27 in Optication (Figure 2006) Style 3.45 in Style 4.45 in its bar 14 in Optication (Figure 2006) Style 4.45 in its bar 14 in Optication (Figure 2006) Style 4.45 in its bar 14 in Optication (Figure 2006) Style 4.45 in its bar 14 in Optication (Figure 2006) Style 4.45 in its bar 14 in Optication (Figure 2006) Style 4.45 in its bar 14 in Optication (Figure 2006) Style 4.45 in its bar 14 in Optication (Figure 2006) Style 4.45 in its bar 14 in Optication (Figure 2006) Style 4.45 in its bar 14 in Optication (Figure 2006) Style 4.45 in its bar 14 in Optication (Figure 2006) Style 4.45 in its bar 14 in Optication (Figure 2006) Style 4.45 in its bar 14 in Optication (Figure 2006) Style 4.45 in its bar 14 in Optication (Figure 2006) Style 4.45 in its bar 14 in Optication (Figure 2006) Style 4.45 in its bar 14 in Optication (Figure 200		3-2			
Sign of Anthermond: Op. 11-1 Yes 1 Wine 6 Sign (is 42 is is bit 32 for 53 is it has 45, 127 is 16 is 152 for 53 is it has 45, 127 is 16 is 152 for 53 is it has 12 for 57 452 is it has 12 for 57 452 is it has 12 for 57 452 is it has 12 for 57 452 is it has 12 for 57 452 is it has 12 for 57 452 is it has 12 for 57 452 is it has 12 for 57 452 is it has 12 for 57 452 is it has 12 for 57 452 is it has 12 for 57 450 is it has 11 for 57 450 is it has 11 for 57 450 is it has 12 for 50 is 12 for 51 has 12 for 50 is 12 for 51 has 12 for 50 is 12 for 51 has 12 for 50 is 12 for 51 has 12 for 50 is 12 for 51 has 12 for 50 is 12 for 51 has 12 for 50 is 12 for 51 has 12 for 50 is 12 for 51 has 12 for 50 is 12 for 51 has 12 for 50 is 12 for 51 has 12 for 50 has 12 for 51 has 12 for 50 has 12 for 50 has 12 fo		0.1			
S031 R. Durbandad 2 20 20 200 Tr is hold 70 if is hold 70 if is hold 70 and hold 70 if is hold 70 and not advanced if a brit or 70 if it is hold 1115 221 Optimum Ferr 10 22 200 if is 17 is in hold 70 and 12 50 in hold 70 and not 50 in hold 70 and not 50 in hold 70 and not 50 in hold 70 and not 50 in hold 70 and not 50 in hold 70 and not 50 and 11 and not 50 and not 50 and 11 and not 50 and 11 and not 50 and 11 and not 50 and 11 and not 50 and 11 and not 50 and 11 and 11 and not 50 and 11 and 11 and not 50 and 11 an	in overtime	U-1	2-2	LOST Z	SUSU IS 23-4 IN ITS 1031 27 IN UT; LOST 1055: VS. AFKANSOS (11-23-22); WON LOST NINE UT NOME games
S031 R. Durbandad 2 20 20 200 Tr is hold 70 if is hold 70 if is hold 70 and hold 70 if is hold 70 and not advanced if a brit or 70 if it is hold 1115 221 Optimum Ferr 10 22 200 if is 17 is in hold 70 and 12 50 in hold 70 and not 50 in hold 70 and not 50 in hold 70 and not 50 in hold 70 and not 50 in hold 70 and not 50 in hold 70 and not 50 and 11 and not 50 and not 50 and 11 and not 50 and 11 and not 50 and 11 and not 50 and 11 and not 50 and 11 and not 50 and 11 and 11 and not 50 and 11 and 11 and not 50 and 11 an	SDSU Outrebounds Opp.	11-1	96-11	Won 6	SDSU is 48-2 in its last 50: 65-3 in its last 68: 127-18 in its last 145 and 237-37 in its last 274 aames
Open Committy Free PD: 2:1 29:2 West 1 State 1:1 For Barry for 1:1 For Barry for Barr					
SDB Meer T Altempt 10-1 8-8 Work 9 2000 (b 5 43 m link bit 5 m link bit 5 m link b	SDSU Commits Fewer TOs	10-2	92-18	Won 6	SDSU is 64-12 in its last 76 and 137-25 in its last 162 when committing fewer turnovers. Last loss: vs. Arkansas (11-23-22)
Ope, More T Attempt 3-2 4-3.3 Wen I Style is 84-61 in is las 124 grame in this category, fast wint with Woming [1-72] Style Is Belter from Ope, Ope, Stores Toler 11-1 11-24 Wen B Style is 84-7 in loss 82, 14-61 in loss 82, 12-24-18 in loss 82, 12-24-18 in loss 92, 12-24, 12-2					
Start Star Start Start					
Ope. Shorts Start and Start 22 19.5 Win 1 Starts Starts are intervented in the start of the starts may of a following in the starts and and a following in the starts and and a following in the starts and and a following in the starts and and a following in the starts and and starts and star	Opp. More FT Attempts	3-2	43-30	Won 1	SDSU is 86-61 in its last 147 games in this category. Last win: at Wyoming (1-7-23)
Ope. Shorts Start and Start 22 19.5 Win 1 Starts Starts are intervented in the start of the starts may of a following in the starts and and a following in the starts and and a following in the starts and and a following in the starts and and a following in the starts and and starts and star	SDSII Shoots Retter than Onn	11.1	112.8	Won 8	SDS11 is 30.2 in last 32. 84.4 in last 88.114.8 in last 122.274.18 in last 292 with higher FG part Last lass vs. Arkansas (11.23.22)
SQS Jones JSW e latter 7.4 5.41 Won 38 70 - game win check support of Liferine (12.4.31). New one 91 - Single have here figst. >= 5.00 pc. (last is:::UUL 12.6.02) SQS Jones Hower 64-955 2.4 66.0 Won 38 200 - State Haver 3.00 State Haver					
SSU3 back between 40 SVS 52 66 20 Win 2 SSU3 back SVS is 153 328 overall model 51 00 thome Opp, South SVS is the H1 21.22 Win 1 SSU3 back SVS is 153 32.2015; SSU3 is 164.93 alone fibre 22.2017; SSU3 is 164.93 alone fibre 22.2017; SSU3 is 164.93 alone fibre 22.2017; SSU3 is 164.93 alone fibre 22.2017; SSU3 is 164.93 alone fibre 22.2017; SSU3 is 164.93 alone fibre 22.2017; SSU3 is 164.93 alone fibre 22.2017; SSU3 is 164.93 alone fibre 22.2017; SSU3 is 164.93 alone fibre 22.217; There lates is in the cargary were of US (2.25-17); SSU3 32.1 is 163.93 apre, car thege detug lock is 12.1 SSU3 back SVS is Less 1.0 4.22 Win 1 Lat lock vs. Solit 16.27.237; SSU 16.12.2.217; SSU3 21.1 is 163.27.2017; SSU3 21.1 is 163.23 apre, car thege detug lock is 12.1 SSU3 back SVS is Less 3.0 4.92 Win 4 SSOB is 62.12 in 16.92.21; And 21.0.4.1 in 15.2018; SSU3 32.1.1 None 2.21.1 SSU3 back SVS is Less 3.0 4.92 Win 4 SSOB is 62.12 in 16.92.21; And 21.0.4.1.1 None 2.21.1 SSU3 back SVS is Less 3.0 4.92 Win 4 SSOB is 62.12 in 16.92.21; And 21.0.4.1.1 None 1.0.1.1 SSU3 back SVS is Less 3.0 4.92 Win 4 SSOB is 62.12 in 16.92.21; And 21.0.4.1.1 None 1.0.1.1 SSU3 back SVS is Less 3.0 4.92					
Ope: Shots SDN is Refere 1 312 Won 1 Lot win: of Wyning (17-23) Ope: Shots SDN is Referen 6.95 5.95 1.66 1.67 2.95 1.67 2.92	SDSU Shoots Between 40-50%	5-2	60-20	Won 2	Since March 3, 2010, SDSU is 155-38 overall and 83-10 at home
Op. State 41 43.22 Won 1 Latel bes: x: Seint Marcy (12-10-22); Lei view: x, for rear (12-22-22) Ops. None 5500 46 Mos SSD10 4-66 has 102 72: S537 min test Seins for react (12-3-22) Ops. None 5500 46 Mos SSD10 4-66 has 102 72: S537 min test Seins for category seen of CSU (2-25: 17); SSD3 3-1 in test 38 genes. SSD1 Sensition 5500 1 46.22 Won 4 SSD10 kes 21 /2 in its bits 74 and 210-44 in its category seen of CSU (2-25: 17); SSD3 3-1 in test 32 genes. SSD3 Sensition 500 2.1 6.4 Last No. 74 and 210-44 in its category seen of CSU (2-25: 17); SSD3 3-1 in test 32.2 No. 74 and 210-41 in test 32 genes. SSD3 Sense Last 60 2.1 Last No. 74 and 210-44 in its bits 47 genes values category seen of CSU (2-2); seen set net of SU (2-2); seen set net in last 33 SUS Success Eleveen 04-9 1 40 Won 2 Test Attack Success Success Set Net SU (2-2); seen set net of SU (2-2); seen set net net of SU (2-2); seen set net of	SDSU Shoots 40% or Less	1-1	21-22	Won 1	SDSU is 164-31 when shooting 38.9 pct. or better (since Jan. 31, 2015); SDSU is 124-8 since Feb. 22, 2012, at home, when shooting at least 38.9 pct.
Op. State 41 43.22 Won 1 Latel bes: x: Seint Marcy (12-10-22); Lei view: x, for rear (12-22-22) Ops. None 5500 46 Mos SSD10 4-66 has 102 72: S537 min test Seins for react (12-3-22) Ops. None 5500 46 Mos SSD10 4-66 has 102 72: S537 min test Seins for category seen of CSU (2-25: 17); SSD3 3-1 in test 38 genes. SSD1 Sensition 5500 1 46.22 Won 4 SSD10 kes 21 /2 in its bits 74 and 210-44 in its category seen of CSU (2-25: 17); SSD3 3-1 in test 32 genes. SSD3 Sensition 500 2.1 6.4 Last No. 74 and 210-44 in its category seen of CSU (2-25: 17); SSD3 3-1 in test 32.2 No. 74 and 210-41 in test 32 genes. SSD3 Sense Last 60 2.1 Last No. 74 and 210-44 in its bits 47 genes values category seen of CSU (2-2); seen set net of SU (2-2); seen set net in last 33 SUS Success Eleveen 04-9 1 40 Won 2 Test Attack Success Success Set Net SU (2-2); seen set net of SU (2-2); seen set net net of SU (2-2); seen set net of	0 CL . COV . D .:		0.10		· · · · · · · · · · · · · · · · · · ·
Op. Start 61 86.9 Win 1 SDDI 6.4.6 fm las 72, 225-39 in las 13.8 imms the opponent the advel part or lex; call loss: v. Ackanase (11-22-22); dop, showis 35% or Less 30 40-2 Win 4 Hed von 35 straight annut its, Bais Start 12-222); Prior Led von 14 due part of loss in the company was or GDI (2-25-17); SDJI 37-1 in las 13.8 gmms. SDJI Banch Outcores Op. 1-2 83-2 Win 4 SDJI is 62-12 in liss 62.7 km las 12.8 km las 12.2 km liss for the log inning of the 2010-11 secon. All social secon. Artises are 178-40 in liss 12.8 gmms. SDJI Sores I Loss Ok I as Loss Than 70 2-14 Last 1 SDJI is 22-44 in liss 61.9 gmms when scraing last me for log parts, text visc 12.2 (by 2), social last me for 2010-11 secon. All social secon. Articles are 178-40 in liss 12.2 gmms. SDJI Sores I Loss Ok I as Loss Than 70 2-3 4-47 Win 1 SDJI is 22-44 in liss 10.3 gmms. Liss 11.4 km last 12.2 (by 2).2 social last me has 12.3 social last 11.2 km last 12.2 km last 12.3 mms. Liss 11.2 km last 12.2 km last 12.3 mms. Liss 11.2 km last 12.2 km last 12.3 mms. Liss 12.2 km last 12.3 km l					
Opp. Shoets 35% or Less 3-0 40-2 Won 4 Hod won 35 streight until vs. Bole State (1-22-22), Prior kat less in the category was at GSU (2-25-17), SSU 37-1 in lest 38 gms. or Weise dating back to 12-3 SDSU Bench Outscrees Opp. 10-2 83-20 Won 4 SDSU lis 62-12 in its lost 74 and 210-41 in this category since the beginning of the 2010-11 sensor. Attent 42-20 Won 3 SDSU lis 62-22 in its lost 74 and 210-44 in this category since the beginning of the 2010-11 sensor. Attent 42-20 Won 3 SDSU lis 62-24 in its lost 64 gams when scating lists (lost 92 mms. List lists 57 gams when scating 270-79, 31 gams with scates Asapped s. Attracen 11-22 221; SD-3 at home in lest 33 SDSU Scares States On 070 2-1 84-17 Won 4 SDSU lis 52-54 in its lost 57 gams when scating 270-79, 31 gams with scates Asapped s. Attracen (11-22-22); SD-3 at home in lest 33 SDSU Scares States On 070 10-40 Won 27 The Artes Isove was 73 straight games when scating triple daght. SDSU lis 4-0 in games when list 30 SDSU Scares Iso 10-40 Won 27 The Artes Isove was 27 straight games when scating triple daght. SDSU lis 4-0 in games when list 30 SDSU Scares Isove States On 50 1-0 1-44 Won 27 The Artes Isove Was 10-122-127 SDSU Isove States 0-122-221 Opp. Scares Isove States Opp. 400-727 Won 4 SDSU Is					
SDS Bench Outscores Op. 10-2 83-20 Wen 4 SDSU is 62-12 in its lost 74 and 210-44 in this category since the beginning of the 2010-11 sesson SDSU serves Loss Them 60 2-16 Leart 1 SDSU is 25-56 in this category since the beginning of the 2010-11 sesson SDSU is 02-26 in this category since the beginning of the 2010-11 sesson SDSU Serves Loss Them 60 2-16 Leart 1 SDSU is 52-56 in this category since the beginning of the 2010-11 sesson SDSU is 52-16 in this category since the beginning of the 2010-11 sesson SDSU Serves Loss Them 60 2-16 Leart 1 SDSU is 52-16 in this 52-15 in this 51 sesson SDSU is 52-16 in this 52-15 in this 51 sesson SDSU is 52-16 in this 52-15 in this 51 sesson SDSU Serves Loss Them 70-79 1-10 Wen 72 The Attec hore wen 27 straight genes whan catego haves RSP apaints. SDSU Serves Loss Them 50 1-10 Wen 72 The Attec hore wen 27 straight genes whan catego haves read to 2016 + 20 in secret 100 + points. Opp. Serves Loss Them 60 -72.7 Wen 6 SDSU is 13-1 in its tal 82 genes in the category. Lear 140 Lin 12-15 yr. Bois 1-22 221 Opp. Serves Loss Them 60 Paint SSSU is 63.1 in a 11 ses 72 genes yr. SSSU is 63.1 in a 11 ses 72 genes yr. Lear 12-1221 SSSU is 63.1 in a 11 ses 72 genes wen 25 strain is 16 at 61 ses 70 fees 70.1					3030 is 0+0 in 103777, 253-57 in 1031-344 milles inte opportent nos sind +0 ptc. or ress, tost inos, vs. Atkalisos (17-25-22) Had wan 35 strainbit unit) vs. Rajos Strainbit (1-27-22) Prior Led Loss in the orthoprov ware at S(11/2-75-17). Isold 38 ams, at Vieins dating hark to 12-18-15 (GCII)
Opp. Bench Outscores SDSU 3-1 46 422 Won 3 SDSU is 102 56 in this category since the beginning of the 2010-11 secon SDSU scores Lass Than 60 2-16 Last 1 SDSU is 25.4 in its lost 67 grams, when scoring less fon 40 grams is Last wire. State (3-10-22), snapped 9-grame losing streak. SDSU scores A Lances R0-80 2-18 Air 7 Won 1 SDSU is 25.4 in its box 127 grams, cate scores in Sum (5-10-22), SO-3 of home in lost 53 SDSU scores A Lances R0-80 2-31 Men 7 SDSU is 52.5 in its box 17 grams schem scores in Sum (5-210-22) SO-3 are 1.4 Won 27 The Attrice home was 29 straight grams, schem scores in SUS SUS 01 is 4-0 in genes when reaching triple dights. SDSU is 4-0 in genes when reaching triple dight. SDSU is 16.4 in genes when reaching triple dight. SDSU is 16.4 in genes when reaching triple dight. SDSU is 16.4 in genes when reaching triple dight. SDSU is 16.2 in score 10.0 + points since the 1999 2000 season. Opp. Scores Lass Than 50 1-0 Won 3 SDSU is 18.1 in lost 19.6 /1 in lost 71 in this category Last lost vs. Bools State 1.2 22.21 SDSU is 55.1 in lost 00 grames when reaching triple dight. SDSU is 16.0 in lost 00 grames winh reaching triple dight. SDSU is 16.0 in lost 00 grams in the category wire in the category wire in the category wire in the category wire in the category wire in the category wire in the category wire in the category wire in the category wire in the category wire in the category wire in the category wire in the category wire in the category wire in the category wire in the category wire	Opp. 500013 0570 01 2033		10 2	WOIL 1	
Starts Starts<	SDSU Bench Outscores Opp.	10-2	83-20	Won 4	SDSU is 62-12 in its last 74 and 210-44 in this category since the beginning of the 2010-11 season; Aztecs are 178-40 in last 218 games
SDSU Sores ALLetes d0 & Letss Them 70 2-1 36-17 Wen 1 SDSU is 52-16 in the 132 genues, Let less's, Sard May (12): (4-2): (4-3): genue wish reads, storaged vs. Articone (11-22-22); (5-3): genue hist for 53 SDSU Sores Beween 80-89 50 31.3 Wen 4 SDSU is 52-5 in the J0 57 J2-15 in its bit 127 genues wish reads and storage J0-2 paint. SDSU Sores Beween 80-89 1-0 44.4 Wen 2 The Attacts how von 29 straight genues win reads and train 19-2 gaint. SDSU is 52-5 in the J0-2 paint. SDSU Sores 100+ 1-0 14.1 Wen 2 The Attacts how von 29 straight genues win reads and train 19-2 gaint. SDSU is 12-11 in the strain 19-2 gaint. SDSU is	Opp. Bench Outscores SDSU	3-1	46-22	Won 3	
SDSU Scress Patteen 60 & Less Them 70 21 36-17 Won 1 SDSU is 52 - 511 bits 12 genume, Lot less's, Samt March 15, 2019 1 1 SDSU Scress Patteen 70-79 52 48-7 Won 4 SDSU is 52-5 in the Jot 37 genume, Lot less's, Samt March 12 genume win streek strapped vs. Artizone (11-22-22); 50-3 at home in less 53 SDSU Scress Patteen 80-89 1-0 44-0 Wen 29 The Attacts how von 29 strapping genume and are 39-2 sincin 1990- points SDSU Scress Patteen 80-89 1-0 44-0 Wen 29 The Attacts how von 29 strapping genum kan reading triple digits. SDSU is 14-0 in games where it has scored 100-e points since the 1999-2000 sesson. Opp, Scress Less Than 50 1-0 14-1 Won 3 SDSU is 18-1 in less 19, 67-4 in less 71 in this category (Losses: at UW, 12-714, vs. Wyn., 31-415; Lint less 04, 11-21-15; vs. Boise 1-22-22) Opp, Scress Earcen 60 6-0 72-7 Won 4 SDSU is 18-16 the less 42 genus is 19-53 in less 106 do paints or less (Los less: vs. Boise State (Los less: vs. Boise State (Los less: vs. Boise State (Los less: vs. Boise State, 1-22-22) Opp, Scress Earcen 60-69 4-1 40-9 Won 2 SDSU is 35-3 in lis les 64 genus wind Indoving between 70-79 sonits Opp, Scress Earcen 70-79 3-1 19-13 Won 1 SDSU is 35-3 in lis les 64 gen					
SDSI Sores Between 70-79 5-2 48-7 Wm A SDSI b 50-7 in los 27, 13-15 in its bot 152 miss corring 70-79, 31-game win struck scapped vs. Arizona (11-22-22); 50-3 at home in lost 53 SDSI Sores Between 90-99 1-0 14-0 Won 29 The Aztresc hore won 29 struight games and are 39-2 since 1999-2000 when scaring 90+p points SDSI Sores Between 90-99 1-0 14-1 Won 3 SDSI is 52-5 in lost 50 SDSI is 51-5 in lost 50 SDSI is 55-5 SDSI is 51-5 in lost 50 SDSI is 55-5 SDSI is 55-5 Non 2 SDSI is 55-5 SDSI is 51-5 in lost 50 SDSI is 55-5 Non 2 SDSI is 55-5 SDSI is 55-5 SDSI is 55-5 Non 2 SDSI is 55-5 SDSI is 55-5 SDSI is 55-5 Non 2 SDSI is 55-5 Non 2 SDSI is 25-5 Non 2 SDSI i		0.1			
SDSI Scress Between 80-89 5-0 31.3 Won 24 SDSI is 25-5 in the lot 52 games when screing between 80-89 points SDSI Scress Between 90-99 1-0 14-0 Won 27 The Artes have won 27 stroight games and are 39-2 since 19P-2000 when scoring 90-points SDSI Scress Between 90-99 1-0 14-0 Won 27 The Artes have won 27 stroight games when reaching triple digits. SDSU is 4-0 in games where it has scored 100-+ points since the 1999-2000 season. Opp. Scores Less Than 60 6-0 72.7 Won 6 SDSU is 18-1 in lest 19, 67-4 in lest 71 in this category (losses: at UW, 12-7-14; vs. Wyo., 3-14-15; Linfle Rock, 11-22-22) Opp. Scores Between 90-99 4-0 55-5 Won 4 SDSU is 55-5 in the lot 10 Anong games when holding the opponent to 60 points or loss (loss loss: vs. Boies State, 1-22-22) Opp. Scores Between 90-99 4-1 4-0 Won 1 SDSU is 35-34 in its lest 69 games and 5-31 in lest 10 games sind the is category. Opp. Scores Between 90-99 0-3 Lis 3 SDSU is 35-34 in its lest 69 games when allowing between 70-79 points Opp. Scores Between 90-99 0-3 Lis 3 SDSU is 32-44 in its bat 69 games when allowing between 70-79 points Opp. Scores Between 90-99 0-3 Lis 3 SDSU is 32-44 in its bat 74 in the bolck winf					
SDSI Sores Between 90-99 1-0 14-0 Wen 72 The Attess have won 72 straight games where reaching triple digits. SDSU is 4-0 in games where it has scored 100+ points since the 1999-2000 seson. Opp. Scores Less Than 50 1-0 14-1 Won 3 SDSU is 18-1 in last 19; 67-4 in last 57 1 in this category (Losses: at UW, 12-7-14; vs. Wyo., 3-14-15; vs. Boise 1-22-22) Opp. Scores Less Than 60 6-0 7.2 Won 6 SDSU is 18-1 in last 19; 67-4 in last 57 1 in this category (Losses: at UW, 12-7-14; vs. Wyo., 3-14-15; vs. Boise 1-22-22) Opp. Scores Less Than 60 6-0 7.2 Won 6 SDSU is 18-1 in last 89 games; 95-31 in this category (Losses: at UW, 12-7-14; vs. Wyo., 3-14-15; vs. Boise 1-22-22) Opp. Scores Between 50-59 4-0 55.5 Won 2 SDSU is 73-3 in last 26 games; 95-31 in this category since the start of 2010-11. Opp. Scores Between 70-79 3-1 19-11 Last 5 SDSU is 3-34 since the 30-games; 95-31 in this category since the 1999-2000 secon. Opp. Scores Between 90-99 0-3 Last 3 SDSU is 3-34 since the 30-games; yas an the 1999-2000 secon. Wearing Allenck 2-1 42-27 Won 2 SDSU is 28-10 in last 38 and 85-58 in its last 14 3 in the block uniforms; Last won at home: vs. Air Force (2-12-22) Wearing Allenck Block (Red Writring)					
SDSU Scress 100+ 1-0 Wen 27 The Aztess have won 27 straight games: when reaching triple digits. SDSU is 4-0 in games. where it has scored 100+ points since the 1999-2000 sesson. Opp. Scores Less Than 50 1-0 14-1 Won 3 SDSU is 18-1 in last 19; 67-4 in last 71 in this category (losses: at UW, 12-7-14; vs. Wyo., 3-14-15; Utile Rock, 11-21-15; vs. Boise 1-22-22) Opp. Scores Estreen 50-59 4-0 55-5 Won 4 SDSU is 55-5 in is lest 60 games and 95-13 in hot 100 games in this category. Opp. Scores Between 70-79 3-1 19-13 Won 1 SDSU is 35-4 in lest 76 games when folding the opgramme to 40 points in the category. Opp. Scores Between 70-79 3-1 19-13 Won 1 SDSU is 35-4 in lest 76 games when alloting the category. Exect Sect Sect Sect Sect Sect Sect Sect S					
Opp. Sores Less Than 50 1-0 14-1 Won 3 SDSU is 18-1 in lest 19; 67-4 in lest 71 in this category (losses at UW, 12-7-14; vs. Wyo, 3-14-15; Little Rack, 11-21-15; vs. Boise 1-22-22) Opp. Sores Less Than 60 6-0 72-7 Won 6 SDSU is 18-1 in lest 19; 67-4 in lest 71 in this category (losses at UW, 12-7-14; vs. Wyo, 3-14-15; Little Rack, 11-22-22) Opp. Sores Entween 50-59 4-0 55-5 Won 4 SDSU is 53-5 In lest 108 games in this category inceme is this category Opp. Sores Entween 60-69 4-1 40-9 Won 2 SDSU is 53-4 in ls tot 50 games when allowing between 07-9 points Opp. Sores Entween 70-79 3-1 19-13 Won 1 SDSU is 53-4 in ls tot 50 games when allowing between 70-79 points Opp. Sores Entween 70-9 0-3 Lost 3 SDSU is 53-4 in ls tot 50 games is that category winning of the 2010-11 SOSU is SDSU is 53-6 in ls tot 41 stot test 2010 winning of the 2010-11 Opp. Sores Entween 70-9 0-3 Lost 3 SDSU is 53-6 winn 48-528 in its lest 143 in the black winforms; Lost worn at home: vs. Air Force (2-12-22) Wearing Miter 2-1 Won 2 SDSU is 52-10 in lost 32 wind 85-58 in its lest 143 in the black winforms; Lost worn at home: vs. Air Force (2-12-22) Wearing Ride 2-0 Won 3 Aa					The Azters have won 27 straight games when reaching triple digits. SDSU is 4-0 in games where it has scored 100+ points since the 1999-2000 season.
Opp. Scores Less Than 60 6-0 72-7 Won 6 SDSU is 613-/i in is bad 88 games in the collegary. Last Sex: 8. bises State (3-12-22) Opp. Scores Between 50-59 4-0 55-5 Won 4 SDSU is 13.64. the last 140 home games when holding the opponent to 60 points or less: (ust loss: vs. 8 bise State, 1-22-22) Opp. Scores Between 60-69 4-1 40-9 Won 2 SDSU is 23.3 in its 154 50 dog games and 95-13 in lest 70 games when following between 70-79 Opp. Scores Between 70-79 3-1 19-13 Won 1 SDSU is 23.54 in its 154 50 games when allowing between 70-79 points Opp. Scores Between 70-79 0-3 Lost 3 SDSU is 32.4 in its 164 since the beginning of the 2010-11 sesson in this ortegory. Opp. Scores Between 70-79 0-3 Lost 3 SDSU is 28-10 in lost 38 and 85-58 in its last 143 in the black uniforms; Last worn at home: vs. Air Force (2-12-22) Wearing Marcine Black (Red Writing) 14-4 Lost 1 Worn 3 Son Disgo, vs. Creighton, at CSU, us USU, at WO, at fraces State, us UNU, at NEY, at ASU, vs. SMC Wearing Ref Write 10-1 Res to a 10 sin State 160 sin State (1-12-32); Lost eventrix vs. Arkanson (1-12-32); Lost eventrix vs. Revado (1-18-20) Wearing Ref Write 10-1 Won 2 SDSU is 10-10 sin 27.3 (SDSU (1-12-32); Lost eventrix vs. Revado (1-18-20) <td></td> <td></td> <td></td> <td></td> <td></td>					
SDSU Is 136-4 the test 140 home games when holding the exponent to 60 points or less (test loss: vs. Boies Stote, 1-22-22) Opp. Scores Between 60-59 4-0 55-5 Won 1 SDSU Is 55-5 in its lost 60 games and 95-13 in lost 100 games in this category: Opp. Scores Between 70-79 3-1 19-13 Won 1 SDSU Is 53-3 in list 126 of 9 games when holding the exponent to 60 points roles; Opp. Scores Between 80-89 O-1 1-11 Lost 5 SDSU Is 3-16 wint is lost 60 games; SDSU Is 23-31 in lost 20 games; More 21 More 21 SDSU Is 3-54 in list lost 60 games; SDSU Is 23-30 in lost 20 games; More 21 More 20 More 21 SDSU Is 3-54 in list lost 60 games and 95-13 in lost 100 games and 10/wing between 70-79 points Opp. Scores Between 80-89 O-3 Lost 3 SDSU Is anopped a 24-game losing streak in the category ince the 1999-7000 secon. Upp. Scores Between 80-49 O-3 Lost 3 SDSU Is 28-10 in lost 38 and 85-58 in its lost 143 in the lost 20 UNI, and the worth row at lown: vs. Air Force (2-12-22) Wearing Alternate Black (Red Writing) 14-4 Lost 1 Wort and Son Diago, vs. Creighton, at CSU, at USU, at WOD, at fraces on 17-5 in their lost 22 when wearing red since the stort of 2010-11, Lost wort: vs. Air Force (2-12-22) Wearing Alternate Black (Red Writing the 32-10 Wine Vs. Colorido Stote (1-4-21) Wearing Retro White 3-1 <td></td> <td></td> <td></td> <td></td> <td></td>					
Opp. Scores Between 50-59 4.0 55.5 Won 4 SDSU is 55.5 in its lost 60 games and 95-13 in last 108 games in this category Dpp. Scores Between 06-69 4.1 40.9 Won 2 SDSU is 23.3 in last 26 games, 95.31 in the category since the start of 2010-11. Dpp. Scores Between 70.79 3.1 19.13 Won 1 SDSU is 3.16 is inte 64 9 games, 49.31 in last 108 games, 49.31 in last 48 games, 49.31 in last 48 games, 59.31 in last 49.31 in last 108 games, 49.31 in last 48 games, 49.31 in last 48 games, 49.31 in last 48 games, 49.31 in last 48 games, 49.31 in last 48 games, 49.31 in last 48 games, 49.31 in last 48 games,	Opp. Scores Less Than 60	6-0	72-7	Won 6	
Opp. Scores Between 60-69 4-1 40.9 Won 2 SDSU is 23-3 in last 26 games; 95-31 in the category since the start of 2010-11. Opp. Scores Between 70-79 3-1 19-13 Won 1 SDSU is 35-34 in its lost 64 games when allowing between 70-79 points Opp. Scores Between 80-89 0-1 1-11 Lost 3 SDSU is 3-63 sine the beginning of the 2010-11 iseson in this category. Opp. Scores Between 90-99 0-3 Lost 3 SDSU is 20-90 in lest 38 and 85-58 in its lest 143 in the black uniforms; Last worn at home: vs. Air Force (2-12-22) Wearing Black 2-1 42.27 Won 2 SDSU is 20-10 in lest 38 and 85-58 in its lest 143 in the black uniforms; Last worn at home: vs. Air Force (2-12-22) Wearing Red 2-0 Won 3 Aztes are 0-3 in this category since the 1997-2000 season. Wearing Red 10-1 82-15 Won 6 53-6 in lest 59; Last worn on the root of 2010-11; Last worn: vs. Newoda (1-18-20) Wearing Ketro White 3-1 Won 2 Ware vs. USD and vs. New /23 Kanses in 2015-16; vs. Alabames State, ut/Wymoning, Air Force in 2016-17; vs. Georgia and Californin, USU, USU in 2017-18 Wearing Ketro White 3-1 Won 2 Under vs. USD and vs. New /23 Kanses in 2015-16; vs. Alabame State, Wymoning, Air Force in 2016-17; vs. Georgia and Californin, USU, USU i	Onn. Secure Between EO EO	4.0		Wan A	
Opp. Scores Between 70-79 3-1 19-13 Won 1 SDSU is 35.34 in its last 69 games when allowing between 70-79 points Opp. Scores Between 80-89 0-1 1-11 Last 3 SDSU is 316 since the beginning of the 2010-11 secon in this category. Opp. Scores Between 80-99 0-3 Last 3 SDSU is 316 since the beginning of the 2010-11 secon in this category. Opp. Scores Between 70-79 0-3 Last 3 SDSU is 316 since the beginning of the 2010-11 secon inthis category. Opp. Scores Between 70-99 0-3 Last 3 The Aztecs are 0-3 in this category since the 1999-2000 season. Wearing Alternate Black (Red Writing) 14-4 Last 1 Worn of Son Diego, vs. Creighton, and CSU, at USU, at WWO, at Freson State, at UNU, at UNU, at UNU, at VIV, at SU, vs. SMC Wearing Mite 10-1 82-15 Won 6 S3-6 in last 59; Last wards in last 59; Last extrats, vs. Akonses (11-32-2); Last extrats, vs. Akonses (11-32-2); Last extrats, vs. Akonses (11-32-2); Last extrats, vs. Akonses (11-32-2); Last extrats, vs. Akonses (11-32-3); Last extrats, VS. Akonses (11-32-3); Last extrats, vs. Akonses (11-32-3); Last extrats, VS. Gaveriag Alter White Shorts 7-0 Won 7 Deckuted vs. Clorado State (1-4-2)) Wearing Retro White 3-1 Won 2 Uniforms made its debut vs. USO Akonses in 2015-16; vs. Akonses (11-32-3); Last extras, vs. Gave					
Opp. Scores Between 80-89 0-1 1-11 Lost 3 SDSU is 3-16 since the beginning of the 2010-11 season in this category. Opp. Scores Between 90-99 0-3 Lost 3 SDSU snapped a 24-game losing strek in the category by winning at TCU (3-3-12) Opp. Scores 100+ Lost 9 The Aztecs are 0-3 in this category since the 1999-2000 season. Wearing Black 2-1 42-27 Won 2 SDSU is 28-10 in last 38 and 85-58 in is last 143 in the black uniforms; Last worn at home: vs. Air Force (2-12-22) Wearing Ref 2-0 Won 3 Aztecs are 17-5 in their last 22 when wearing red since the start of 2010-11; Last worn: vs. Nevada (1-18-20) Wearing Ref 2-0 Won 3 Aztecs are 17-5 in their last 22 when wearing red since the start of 2010-11; Last worn: vs. Nevada (1-18-20) Wearing Ref row Mhite 10-1 82-15 Won 6 S54 in last 59; Last worn on the road of 350nford (11-13-22); Last neutral: vs. Arkanses (11-23-22); L5-game win streek ended vs. Uteh State (3-7-20) Wearing Ref row Mhite 3-1 Won 2 Wore vs. USD and Ave. No. 2/3 Kansas in 2015-16; vs. Alabamo State, Wyoming, Air Force in 2016-17; vs. Georgin and California, USU, CSU in 2017-18 Wearing Ref row Mhite Shorts 7-0 Won 7 Debuted vs. Colorado State (1-2-11); Aso vs. SD Califortia (11-18-12); Ks C29-13), BSU (3-13-13) Wearing Ref row Mhite Shorts <					
Opp. Scores Between 90-99 0-3 Lost 3 SDSU snapped a 24-game losing streak in the category by winning at TCU (3-3-12) Opp. Scores 100+ Lost 9 The Aztes ore 0-3 in this category since the 1999-2000 season. Wearing Alemate Black (Red Writing) 14-4 Lost 1 Worn at San Diego, vs. Creighton, or CSU, ard USU, at WTO, at France State, at UNUX, at UNUX, at AFA at Basie State, vs. UNUX at NEV, at ASU, vs. SMC Wearing Red 2-0 Worn 3 Aztes core 1-7: in their last 122 when weating red since the stort of 2010-11; Lost worn: vs. Newood (1-18-20) Wearing Retro White 10-1 82-15 Won 6 53-6 in last 59; Last worn on the road at Stanford (11-15-22); Last meutral: vs. Akransas (11-23-22); 15-game win streak ended vs. Utah State (3-7-20) Wearing Retro White 3-1 Worn 2 Worn vs. No. 2/ Kansas in 2015-16; vs. Alabama State, Wyaming, Air Force in 2016-17; vs. Georgia and California, USU, CSU in 2017-18 Wearing Retro White 3-1 Worn 2 Uniforms mode its debut vs. Sub Condo State (1-4-21) Wearing Retro White Storts 7-0 Worn 7 Debuted vs. Colorado State (1-4-21) Wearing Retro White Storts 7-0 Won 7 Debuted vs. Colorado State (1-2-21) Wearing Retro White Storts 7-0 Won 7 Debuted vs. Colorado State (1-4-2					
Wearing Black 2-1 42-27 Won 2 SDSU is 28-10 in last 38 and 85-58 in its last 143 in the black uniforms; Last worn at home: vs. Air Force (2-12-22) Wearing Alernate Black (Red Writing) 14-4 Lost 1 Worn at San Diego, vs. Creighton, at CSU, at USU, at WOV, at Fresso State, at UNUX at UNM, at AFA at Boise State, vs. UNUX at NEV, at ASU, vs. SMC Wearing Red 2-0 Won 3 Aztess are 17-5 in their last 22 when wearing red since the start of 2010-11; Lost worn: vs. Nevada (1-18-20) Wearing Retro White 10-1 82-15 Won 6 53-6 in last 59; Lost worn on the road at Stanford (11-15-22); Last neutral: vs. Arkansas (11-23-22); 15-game win streak ended vs. Utah State (3-7-20) Wearing Retro White 3-1 Won 2 Wor 23 Kansas in 2015-16; vs. Alabama State, Wyoning, Air Force (2-19-22) Wearing Retro White 3-1 Won 2 Wor 23 Kansas in 2015-16; vs. Alabama State, Wyoning, Air Force (1-18-20) Wearing Retro White 3-1 Won 2 Uniforms mode its debuty vs. USD (12-15-12); Xs worn against UNU (1-16-13), FS (2-9-13), BSU (3-13-13) Wearing Retro White 1-1 6-1 Lost 1 Made its debut vs. Bakersfield (11-20-14); Als vs. SD Christian (11-18-15), vs. Savannah 51. (11-27-17), vs. Jackson 51. (11-27-18), vs. Tennessee State (11-27-19), vs. UC Irvine (11-29-21), vs. UC Irvine (11-29-22), vs. Saint Mary's (12-10-22) On Monday 4-0 11-1			0-3	Lost 3	
Wearing Alternate Black (Red Writing)14.4Lost 1Worn at San Diego, vs. Greighton, at CSU, at USU, at WYO, at Fresno State, at UNLY, at UNM, at AFA at Boise State, vs. UNLY, at ASU, vs. SMCWearing Red2-0Won 3Aztecs are 17-5 in their last 32 when wearing red since the start of 2010-11; Last worn: vs. Nevada (1-18-20)Wearing White10-182-15Won 653-6 in last 59; Last worn on the road at Stanford (11-15-22); Last neutral: vs. Arkanasa (11-23-22); 15-game win streak ended vs. Utch State (37-20)Wearing Retro White3-1Won 2Wore vs. USD and vs. No. 270 Kansas in 2015-16; vs. Alabama State, Wyoming, Air Force in 2016-17; vs. Georgia and California, USU, CSU in 2017-18Wearing Retro White Shorts7-0Won 7Debuted vs. Colorado State (1-4-21)Wearing Pewter GrayWon 2Uniforms made its debut vs. USD (12-15-12); Also worn against UNLY (1-16-13), F5 (2-9-13), BSU (3-13-13)Wearing Pewter GrayWon 2Uniforms made its debut vs. USD (12-15-12); Also worn against UNLY (1-16-13), F5 (2-9-13), BSU (3-13-13)Wearing Turquoise1-16-1Lost 1Mode its debut vs. USD (12-15-12); Also worn against UNLY (1-16-13), F5 (2-9-13), BSU (3-13-13)Wearing Turquoise1-16-1Lost 1Mode its debut vs. USD (1-20-14); Also vs. SD Christian (11-18-15), vs. Savannah St. (11-29-16), vs. Savannah St. (11-29-2), vs. Ut Irvine (11-29-2), vs. Ut Irvine (11-29-2), vs. Ut Irvine (11-29-2), vs. Ut Irvine (11-29-22), vs. Saint Mary's (12-10-22)On Monday4-011-1Won 10Aztecs are 23-3 on Monday since the beginning of 2010-11. Last loss: vs. (1/1) Duke (11-19-18)On Inusday1-123-7Won 3 <td>Opp. Scores 100+</td> <td></td> <td></td> <td>Lost 9</td> <td>The Aztecs are 0-3 in this category since the 1999-2000 season.</td>	Opp. Scores 100+			Lost 9	The Aztecs are 0-3 in this category since the 1999-2000 season.
Wearing Alternate Black (Red Writing)14.4Lost 1Worn at San Diego, vs. Greighton, at CSU, at USU, at WYO, at Fresno State, at UNLY, at UNM, at AFA at Boise State, vs. UNLY, at ASU, vs. SMCWearing Red2-0Won 3Aztecs are 17-5 in their last 32 when wearing red since the start of 2010-11; Last worn: vs. Nevada (1-18-20)Wearing White10-182-15Won 653-6 in last 59; Last worn on the road at Stanford (11-15-22); Last neutral: vs. Arkanasa (11-23-22); 15-game win streak ended vs. Utch State (37-20)Wearing Retro White3-1Won 2Wore vs. USD and vs. No. 270 Kansas in 2015-16; vs. Alabama State, Wyoming, Air Force in 2016-17; vs. Georgia and California, USU, CSU in 2017-18Wearing Retro White Shorts7-0Won 7Debuted vs. Colorado State (1-4-21)Wearing Pewter GrayWon 2Uniforms made its debut vs. USD (12-15-12); Also worn against UNLY (1-16-13), F5 (2-9-13), BSU (3-13-13)Wearing Pewter GrayWon 2Uniforms made its debut vs. USD (12-15-12); Also worn against UNLY (1-16-13), F5 (2-9-13), BSU (3-13-13)Wearing Turquoise1-16-1Lost 1Mode its debut vs. USD (12-15-12); Also worn against UNLY (1-16-13), F5 (2-9-13), BSU (3-13-13)Wearing Turquoise1-16-1Lost 1Mode its debut vs. USD (1-20-14); Also vs. SD Christian (11-18-15), vs. Savannah St. (11-29-16), vs. Savannah St. (11-29-2), vs. Ut Irvine (11-29-2), vs. Ut Irvine (11-29-2), vs. Ut Irvine (11-29-2), vs. Ut Irvine (11-29-22), vs. Saint Mary's (12-10-22)On Monday4-011-1Won 10Aztecs are 23-3 on Monday since the beginning of 2010-11. Last loss: vs. (1/1) Duke (11-19-18)On Inusday1-123-7Won 3 <td>w · ni i</td> <td>0.1</td> <td>40.07</td> <td></td> <td></td>	w · ni i	0.1	40.07		
Wearing Red 2-0 Won 3 Aztes are 17-5 in their last 22 when wearing red since the start of 2010-11; Last worn: vs. Nevada (1-18-20) Wearing White 10-1 82-15 Won 6 53-6 in last 59; Last worn on the road at Stanford (11-15-22); Last neutral: vs. Arkansas (11-23-22); 15-game win streak ended vs. Utah State (3-7-20) Wearing Retro White 3-1 Won 2 Wore vs. USD and vs. No. 2/3 Kensas in 2015-16; vs. Alabama State, Wyoming, Air Force in 2016-17; vs. Georgia and California, USU, CSU in 2017-18 Wearing Retro White Shorts 7-0 Won 7 Debuted vs. Colorado State (1-4-21) Wearing Retro Gray Won 2 Uniforms made its debut vs. USD (12-15-12); Also worn against UNLV (1-16-13), FS (2-9-13), BSU (3-13-13) Wearing Turquoise 1-1 6-1 Lost 1 Made its debut vs. Bakersfield (11-20-14); Also vs. SD Christian (11-18-15), vs. Savannah St. (11-28-16), vs. McNeese (11-17-17), vs. Jackson St. (11-27-18), vs. Tennessee State (11-25-19), vs. UC Irvine (11-27-20), vs. UT Arlington (11-20-21), vs. UC Irvine (11-29-22), vs. Saint Mary's (12-10-22) On Monday 4-0 11-1 Won 10 Aztes are 23-3 on Monday since the beginning of 2010-11. Last loss: vs. (1/1) Duke (11-19-18) On Tuesday 4-1 23-7 Won 3 SDSU is 55-14 in its last 69 games played on Tuesday. Last loss: vs. Arizona (11-22-22) On Mednesday 1-1 22-7 Won 3					
Wearing White 10-1 82-15 Won 6 53-6 in last 59; Last worn on the road at Stanford (11-15-22); Last neutral: vs. Arkansas (11-23-22); 15-game win streak ended vs. Utah State (3-7-20) Wearing Retro White 3-1 Won 2 Wore vs. USD and vs. No. 2/3 Kansas in 2015-16; vs. Alabama State, Wyoming, Air Force in 2016-17; vs. Georgia and California, USU, CSU in 2017-18 Wearing Retro White Shorts 7-0 Won 7 Debuted vs. Colorado State (1-4-21) Wearing Retro White Shorts 7-0 Won 7 Debuted vs. UsD (25 yranuse (11-11-12) Wearing Pewter Gray Won 2 Uniforms made its debut vs. USD (12-15-12); Also worn against UNLV (1-16-13), FS (2-9-13), BSU (3-13-13) Wearing Turquoise 1-1 6-1 Lost 1 Made its debut vs. Bokersfield (11-20-14); Also vs. SD Christian (11-18-15), vs. Savannah St. (11-28-16), vs. McNeese (11-17-17), vs. Jackson St. (11-27-18), vs. Tennessee State (11-25-19), vs. UC Irvine (11-27-20), vs. UC Irvine (11-29-22). vs. Saint Mary's (12-10-22) On Monday 4-0 11-1 Won 10 Aztecs are 23-3 on Monday since the beginning of 2010-11. Last loss: vs. (1/1) Duke (11-19-18) On Tuesday 4-1 23-7 Won 3 SDSU is 55-14 in its lost 69 games played on Tuesday. Last loss: vs. Arizona (11-22-22) On Mednesday 1-1 2-7 Won 1 SDSU is 32-11 in last 48 of 19 games played on Tuesday. Last loss: vs. Sain		y/			
Wearing Retro White3-1Won 2Wore vs. USD and vs. No. 2/3 Kansas in 2015-16; vs. Alabama State, Wyoming, Air Force in 2016-17; vs. Georgia and California, USU, CSU in 2017-18Wearing Retro White Shorts7-0Won 7Debuted vs. Colorado State (1-4-21)Wearing CamouflageLost 1SDSU lost to No. 9/9 Syracuse (11-11-12)Wearing Pewter GrayWon 2Uniforms made its debut vs. USD (12-15-12); Also worn against UNLV (1-16-13), FS (2-9-13), BSU (3-13-13)Wearing Turquoise1-16-1Lost 1Monday4-011-1Won 10Aztecs are 23-3 on Monday since the beginning of 2010-11, Last loss: vs. (1/1) Duke (11-19-18)On Tuesday4-123-7Won 3SDSU is is to soft in its last 69 games played on Tuesday. Last loss: vs. Arizona (11-22-22)On Wednesday1-122-7Won 4SDSU is 35-14 in its last 69 games played on Tuesday. Last loss: vs. Arizona (11-22-22)On Tuesday2-016-5Won 4SDSU is 35-14 in its last 69 games played on WednesdayOn Friday2-016-5Won 4SDSU is 38-10 in its last 48 and 67-19 in its last 86 games played on WednesdayOn Friday2-136-19Won 7The Aztecs played just 48 games played on the dayOn Sunday7-1Won 7November5-230-8NonSDSU is 64-17 in November since the beginning of the 2010-11 campaignIn December6-124-8Von 1SDSU is 64-17 in their last 85 games played in December. Last loss: vs. Saint Mary's (12-10-22)	U	10-1			
Wearing Camouflage Lost 1 SDSU lost to No. 9/9 Syracuse (11-11-12) Wearing Pewter Gray Won 2 Uniforms made its debut vs. USD (12-15-12); Also worn against UNLV (1-16-13), FS (2-9-13), BSU (3-13-13) Wearing Turquoise 1-1 6-1 Lost 1 Made its debut vs. Bakersfield (11-20-14); Also vs. SD Christian (11-18-15), vs. Savannah St. (11-28-16), vs. McNeese (11-17-17), vs. Jackson St. (11-27-18), vs. Tennessee State (11-25-19), vs. UC Irvine (11-27-20), vs. UT Arlington (11-20-21), vs. UC Irvine (11-29-22). vs. Saint Mary's (12-10-22) On Monday 4-0 11-1 Won 10 Aztecs are 23-3 on Monday since the beginning of 2010-11. Last loss: vs. (1/1) Duke (11-19-18) On Tuesday 4-1 23-7 Won 3 SDSU is 55-14 in its lost 69 games played on Tuesday. Last loss: vs. Arizona (11-22-22) On Wednesday 1-1 22-7 Won 1 SDSU is 37-11 in last 48 and 67-19 in its last 86 games played on Wednesday On Triday 2-0 16-5 Won 4 SDSU is 38-10 in its last 48 games played on the day On Saturday 2-1 36-19 Won 2 SDSU is 90-43 in its last 133 games played on Sturday. Seven-game win streak snapped vs. UNLV (2-22-20) On Sunday 7-1 Won 7 The Aztecs have played only 28 Sunday games since the beginning of the 2010-11 campaign (20-8)					
Wearing Pewter Gray Won 2 Uniforms made its debut vs. USD (12-15-12); Also worn against UNLV (1-16-13), FS (2-9-13), BSU (3-13-13) Wearing Turquoise 1-1 6-1 Lost 1 Made its debut vs. USD (12-15-12); Also worn against UNLV (1-16-13), FS (2-9-13), BSU (3-13-13) Vearing Turquoise 1-1 6-1 Lost 1 Made its debut vs. Bakersfield (11-20-14); Also vs. SD Christian (11-18-15), vs. Savannah St. (11-28-16), vs. McNeese (11-17-17), vs. Jackson St. (11-27-18), vs. Tennessee State (11-25-19), vs. UC Irvine (11-27-20), vs. UT Arlington (11-20-21), vs. UC Irvine (11-29-22). vs. Saint Mary's (12-10-22) On Monday 4-0 11-1 Won 10 Aztecs are 23-3 on Monday since the beginning of 2010-11. Last loss: vs. (1/1) Duke (11-19-18) On Tuesday 4-1 23-7 Won 3 SDSU is 55-14 in its lost 69 games played on Tuesday. Last loss: vs. (1/1) Duke (11-19-18) On Wednesday 1-1 22-7 Won 1 SDSU is 37-11 in lost 48 and 67-19 in its lost 86 games played on Wednesday On Thursday 1-1 22-7 Won 4 SDSU is 37-11 in lost 48 and 67-19 in its lost 86 games played on Wednesday On Friday 2-0 16-5 Won 4 SDSU is 38-10 in its lost 48 games played on Staturday. Seven-game win streak snapped vs. UNLV (2-22-20) On Sunday 7-1 Won 7 The Aztecs have played only 28 Sunday games since the beginni	Wearing Retro White Shorts		7-0	Won 7	Debuted vs. Colorado State (1-4-21)
Wearing Turquoise 1-1 6-1 Lost 1 Made its debut vs. Bakersfield (11-20-14); Also vs. SD Christian (11-18-15), vs. Savannah St. (11-28-16), vs. McNeese (11-17-17), vs. Jackson St. (11-27-18), vs. Tennessee State (11-25-19), vs. UC Irvine (11-27-20), vs. UT Arlington (11-20-21), vs. UC Irvine (11-29-22). vs. Saint Mary's (12-10-22) On Monday 4-0 11-1 Won 10 Aztecs are 23-3 on Monday since the beginning of 2010-11. Last loss: vs. (1/1) Duke (11-19-18) On Tuesday 4-1 23-7 Won 3 SDSU is 55-14 in its last 69 games played on Tuesday. Last loss: vs. Arizona (11-22-22) On Wednesday 1-1 22-7 Won 1 SDSU is 37-11 in lost 48 and 67-19 in its last 86 games played on Wednesday On Thursday 17-3 Lost 1 Aztecs played just 42 Thursday games since the start of the 2010-11 season. On Friday 2-0 16-5 Won 4 SDSU is 38-10 in its last 48 games played on Sturday. Seven-game win streak snapped vs. UNLV (2-22-20) On Sunday 7-1 Won 7 The Aztecs have played only 28 Sunday games since the beginning of the 2010-11 campaign (20-8) In November 5-2 30-8 Won 1 SDSU is 64-17 in November since the beginning of the 2010-11 campaign (20-8) In December 6-1 24-8 Won 4 The Aztecs are 68-17 in their last 85 games played in December. Last loss: vs. Saint Mar				Lost 1	
vs. Tennessee State (11-25-19), vs. UC Irvine (11-27-20), vs. UT Arlington (11-20-21), vs. UC Irvine (11-29-22). vs. Saint Mary's (12-10-22) On Monday 4-0 11-1 Won 10 Aztecs are 23-3 on Monday since the beginning of 2010-11. Last loss: vs. (1/1) Duke (11-19-18) On Tuesday 4-1 23-7 Won 3 SDSU is 55-14 in its last 69 games played on Tuesday. Last loss: vs. Arizona (11-22-22) On Wednesday 1-1 22-7 Won 1 SDSU is 37-11 in last 48 games played on Tuesday. Last loss: vs. Arizona (11-22-22) On Thursday 17-3 Lost 1 Aztecs played just 42 Thursday games since the start of the 2010-11 season. On Friday 2-0 16-5 Won 4 SDSU is 38-10 in its last 48 games played on Sturday. Seven-game win streak snapped vs. UNLV (2-22-20) On Sunday 7-1 Won 7 The Aztecs have played only 28 Sunday games since the beginning of the 2010-11 campaign (20-8) In November 5-2 30-8 Won 1 SDSU is 64-17 in November since the beginning of the 2010-11 campaign In December 6-1 24-8 Won 4 The Aztecs are 68-17 in their last 85 games played in December. Last loss: vs. Saint Mary's (12-10-22)					
On Monday 4-0 11-1 Won 10 Aztecs are 23-3 on Monday since the beginning of 2010-11. Last loss: vs. (1/1) Duke (11-19-18) On Tuesday 4-1 23-7 Won 3 SDSU is 55-14 in its last 69 games played on Tuesday. Last loss: vs. (1/1) Duke (11-19-18) On Wednesday 1-1 22-7 Won 1 SDSU is 37-11 in last 48 and 67-19 in its last 86 games played on Wednesday On Thursday 17-3 Lost 1 Aztecs played just 42 Thursday games since the start of the 2010-11 season. On Friday 2-0 16-5 Won 4 SDSU is 38-10 in its last 48 games played on the day On Saturday 2-1 36-19 Won 2 SDSU is 90-43 in its last 133 games played on Saturday. Seven-game win streak snapped vs. UNLV (2-22-20) On Sunday 7-1 Won 7 The Aztecs have played only 28 Sunday games since the beginning of the 2010-11 campaign (20-8) In November 5-2 30-8 Won 1 SDSU is 64-17 in November since the beginning of the 2010-11 campaign In December 6-1 24-8 Won 4 The Aztecs are 68-17 in their last 85 games played in December. Last loss: vs. Saint Mary's (12-10-22)	Wearing Turquoise	1-1	6-1	Lost 1	
On Tuesday 4-1 23-7 Won 3 SDSU is 55-14 in its last 69 games played on Tuesday. Last loss: vs. Arizona (11-22-22) On Wednesday 1-1 22-7 Won 1 SDSU is 37-11 in last 48 and 67-19 in its last 86 games played on Wednesday On Thursday 17-3 Lost 1 Aztecs played just 42 Thursday games since the start of the 2010-11 season. On Friday 2-0 16-5 Won 4 SDSU is 38-10 in its last 48 games played on the day On Saturday 2-1 36-19 Won 2 SDSU is 90-43 in its last 133 games played on Saturday. Seven-game win streak snapped vs. UNLV (2-22-20) On Sunday 7-1 Won 7 The Aztecs have played only 28 Sunday games since the beginning of the 2010-11 campaign (20-8) In November 5-2 30-8 Won 1 SDSU is 64-17 in November since the beginning of the 2010-11 campaign In December 6-1 24-8 Won 4 The Aztecs are 68-17 in their last 85 games played in December. Last loss: vs. Saint Mary's (12-10-22)					vs. tennessee State (11-25-19), vs. UL trvine (11-27-20), vs. UL Arington (11-20-21), vs. UL trvine (11-29-22). vs. Saint Mary's (12-10-22)
On Tuesday 4-1 23-7 Won 3 SDSU is 55-14 in its last 69 games played on Tuesday. Last loss: vs. Arizona (11-22-22) On Wednesday 1-1 22-7 Won 1 SDSU is 37-11 in last 48 and 67-19 in its last 86 games played on Wednesday On Thursday 17-3 Lost 1 Aztecs played just 42 Thursday games since the start of the 2010-11 season. On Friday 2-0 16-5 Won 4 SDSU is 38-10 in its last 48 games played on the day On Saturday 2-1 36-19 Won 2 SDSU is 90-43 in its last 133 games played on Saturday. Seven-game win streak snapped vs. UNLV (2-22-20) On Sunday 7-1 Won 7 The Aztecs have played only 28 Sunday games since the beginning of the 2010-11 campaign (20-8) In November 5-2 30-8 Won 1 SDSU is 64-17 in November since the beginning of the 2010-11 campaign In December 6-1 24-8 Won 4 The Aztecs are 68-17 in their last 85 games played in December. Last loss: vs. Saint Mary's (12-10-22)	On Monday	4-0	11-1	Won 10	Azters are 23-3 on Monday since the beginning of 2010-11. Last loss: vs. (1/1) Duke (11-19-18)
On Wednesday 1-1 22-7 Won 1 SDSU is 37-11 in last 48 and 67-19 in its last 86 games played on Wednesday On Thursday 17-3 Lost 1 Aztecs played just 42 Thursday games since the start of the 2010-11 season. On Friday 2-0 16-5 Won 4 SDSU is 38-10 in its last 48 games played on the day On Saturday 2-1 36-19 Won 2 SDSU is 90-43 in its last 133 games played on Saturday. Seven-game win streek snapped vs. UNLV (2-22-20) On Sunday 7-1 Won 7 The Aztecs have played only 28 Sunday games since the beginning of the 2010-11 campaign (20-8) In November 5-2 30-8 Won 1 SDSU is 64-17 in November since the beginning of the 2010-11 campaign In December 6-1 24-8 Won 4 The Aztecs are 68-17 in their last 85 games played in December. Last loss: vs. Saint Mary's (12-10-22)	/				
On Thursday 17-3 Lost 1 Aztecs played just 42 Thursday games since the start of the 2010-11 season. On Friday 2-0 16-5 Won 4 SDSU is 38-10 in its last 48 games played on the day On Saturday 2-1 36-19 Won 2 SDSU is 90-43 in its last 133 games played on Saturday. Seven-game win streak snapped vs. UNLV (2-22-20) On Sunday 7-1 Won 7 The Aztecs have played only 28 Sunday games since the beginning of the 2010-11 campaign (20-8) In November 5-2 30-8 Won 1 SDSU is 64-17 in November since the beginning of the 2010-11 campaign (12-10-22) In December 6-1 24-8 Won 4 The Aztecs are 68-17 in their last 85 games played in December. Last loss: vs. Saint Mary's (12-10-22)					
On Saturday 2-1 36-19 Won 2 SDSU is 90-43 in its last 133 games played on Saturday. Seven-game win streak snapped vs. UNLV (2-22-20) On Sunday 7-1 Won 7 The Aztecs have played only 28 Sunday games since the beginning of the 2010-11 campaign (20-8) In November 5-2 30-8 Won 1 SDSU is 64-17 in November since the beginning of the 2010-11 campaign In December 6-1 24-8 Won 4 The Aztecs are 68-17 in their last 85 games played in December. Last loss: vs. Saint Mary's (12-10-22)	On Thursday		17-3	Lost 1	Aztecs played just 42 Thursday games since the start of the 2010-11 season.
On Sunday 7-1 Won 7 The Aztecs have played only 28 Sunday games since the beginning of the 2010-11 campaign (20-8) In November 5-2 30-8 Won 1 SDSU is 64-17 in November since the beginning of the 2010-11 campaign In December 6-1 24-8 Won 4 The Aztecs are 68-17 in their last 85 games played in December. Last loss: vs. Saint Mary's (12-10-22)					
In November 5-2 30-8 Won 1 SDSU is 64-17 in November since the beginning of the 2010-11 campaign In December 6-1 24-8 Won 4 The Aztecs are 68-17 in their last 85 games played in December. Last loss: vs. Saint Mary's (12-10-22)		2-1			
In December 6-1 24-8 Won 4 The Aztecs are 68-17 in their last 85 games played in December. Last loss: vs. Saint Mary's (12-10-22)	Un Sunday		7-1	Won 7	The Aztecs have played only 28 Sunday games since the beginning ot the 2010-11 campaign (20-8)
In December 6-1 24-8 Won 4 The Aztecs are 68-17 in their last 85 games played in December. Last loss: vs. Saint Mary's (12-10-22)	In November	5_9	3U^8	Won 1	SDSII is 64-17 in November since the beginning of the 2010-11 company
					The Azters are 68-17 in their last 85 aames played in December, Last loss: vs. Saint Marv's (12-10-22)
in january Z-U 3U-1 Z Won 3 SUSU is 58-19 in last // and /4-23 in last 9/ January games	In January	2-0	30-12	Won 3	SDSU is 58-19 in last 77 and 74-23 in last 97 January games
In February 31-7 Won 2 SDSU is 58-20 in its last 78 games played during the month	In February		31-7	Won 2	SDSU is 58-20 in its last 78 games played during the month
In March 17-8 Lost 2 The Aztecs are 63-25 in their last 88 March games	In March		17-8	Lost 2	The Aztecs are 63-25 in their last 88 March games