SAN DIEGO STATE BASKETBALL

15 NCAA Tournament Appearances (10 times in last 14 years) • Record 16-Time Mountain West Conference Champion

Contact: Richard Stern, Assistant Athletic Director - Media Relations (e-mail: rstern@sdsu.edu)

LIVE COVERAGE

TV/Stream: CBS Sports Network

Jordan Kent (play-by-play) Avery Johnson & Darren Collison (analysts) Jason Lewis (producer)



Aztec Radio Network: San Diego Sports 760

(pregame starts at 5 p.m. PT)
Ted Leitner (play-by-play)
Jon Schaeffer (pre, half, post)



Live Stats: GoAztecs.com

SiriusXM: Channel 383 SiriusXM App: Channel 973

SCHEDULE / RESULTS

Record: 18-6 | Home: 11-0, Away: 4-6, Neutral: 3-0 MW Record: 7-4 | Home: 5-0, Away: 2-4

IATAA L	recor a	. / -4	nome. 5-0, Away. 2-4	
<u>Date</u>	SDSU	Орр.	Opponent (TV/Stream)	Time/Results
N.6	17/15		CAL STATE FULLERTON (FS1)	W, 83-57
<u>N.10</u>	17/15		at Brigham Young (ESPN+)	L, 65-74
<u>N.14</u>	rv/rv		LONG BEACH STATE (YurView)	
<u>N.17</u>	rv/rv	rv/rv	^vs. Saint Mary's (ESPN+)	
<u>N.19</u>			_	
N.25	rv/rv		#vs. California (MWN)	ot-W, 76-67
<u>N.27</u>	rv/rv		POINT LOMA NAZARENE (YurView)	W, 71-51
<u>D.1</u>	rv/rv		at UC San Diego (ESPN+)	W, 63-62
D.5	25/rv		at Grand Canyon (ESPNU)	
D.9	25/rv		UC IRVINE (FS1)	W, 63-62
D.19	rv/rv		SAINT KATHERINE (YurView)	
D.21	rv/rv		STANFORD (CBSSN)	W, 74-60
D.29			at Gonzaga (ESPN2)	
J.3				
J.6	rv/rv			W, 72-61
<u>J.9</u>			*at San Jose State (CBSSN)	W, 81-78
<u>J.13</u>	19/19	/rv	*at New Mexico (CBS)	L, 70-88
<u>J.17</u>	rv/24	rv/rv	*NEVADA (CBSSN)	W, 71-59
J.20	rv/24	rv/	*at Boise State (CBS)	L, 66-67
J.23	rv/rv		*WYOMING (CBSSN)	W, 81-65
J.30	rv/rv	rv/rv	*at Colorado State (CBSSN)	L, 71-79
F.3	rv/rv	17/17	*UTAH STATE (Fox)	W, 81-67
F.6	24/24		*at Air Force (FS1)	W, 77-64
F.9	24/24		*at Nevada (CBSSN)	
F.13	rv/rv	rv/25	*COLORADO STATE (CBSSN)	6 p.m. PT
F.16			*NEW MEXICO (FS1)	
F.20			*at Utah State (CBSSN)	7 p.m. MT
F.24			*at Fresno State (CBSSN)	7 p.m. PT
F.27			*SAN JOSE STATE (CBSSN)	8 p.m. PT
M.5			*at UNLV (CBSSN)	8 p.m. PT
M.8			*BOISE STATE (FS1)	7 p.m. PT
<u>M.14</u>			+MWT Quarterfinal (CBSSN)	TBA
M.15			+MWT Semifinal (CBSSN)	TBA
M.16	. 15		+MWT Championship (CBS)	TBA

- ^ Continental Tires Main Event (Las Vegas, Nev.) # - SoCal Showcase (San Juan Capistrano, Calif.)
- # Socal Showcase (Sain Jouri Capishano, Cain.) * - Mountain West Game. + - MW Tournament (Thomas & Mack Center. Las Veaas Nev.)

GAME 25

rv/rv SAN DIEGO STATE AZTECS (18-6, 7-4 MW) vs. No. rv/25 COLORADO STATE RAMS (19-5, 7-4 MW)

Tuesday, February 13 ● 6 p.m. PT/6:05 p.m. PT (tip) ● Steve Fisher Court at Viejas Arena ● San Diego, Calif.



SAN DIEGO STATE

Head Coach: Brian Dutcher Career Record: 169-53 (7th Season) Record at San Diego State: Same Record vs. Colorado State: 11-3



COLORADO STATE

SERIES INFORMATION

Home (Viejas Arena).

Away (Moby Arena) ..

MWC Era.

Dutcher vs. CSU..

Series: San Diego State leads, 51-44

Neutral (Thomas & Mack Center).

Head Coach: Niko Medved Career Record: 190-156 (10th season) Record at CSU: 111-69 (6th season) Record vs. San Diego State: 3-9

SDSU as Top 25 Team... 10-1 (H: 6-0, A: 2-1, N: 2-0)

vs. Top 25 CSU Team 2-1 (H: 1-0, A: 0-1, N: 1-0)

30-14 (20-4)

. 15-28 (15-28)

San Diego State leads, 39-17

... 11-3 (H: 5-1, A: 4-2, N: 2-0)

. 6-2 (5-2)

OFF THE BOUNCE (through the games of February 10)

- Looking to bounce back from a loss at Nevada on Feb. 9, San Diego State is at home at Viejas Arena to take on Colorado State on Tuesday at 6 p.m. PT with the contest being broadcast on CBS Sports Network.
- The Aztecs and Rams are meeting for the 96th time, with SDSU sitting on a 51-44
 advantage in the all-time series. In the Mountain West era, SDSU has a 39-17
 lead in the series, and at Viejas Arena is 20-4 against Colorado State. (complete
 results between San Diego State and Colorado State are listed in the columns on
 page 4 and 5)
- San Diego State lost 71-79 at Colorado State on Jan. 30 and has only been swept in
 a regular-season series against the Rams once since the start of the 2007-08 season. In the 2016-17 campaign, CSU won both its regular
 season games against the Aztecs (78-77 in Viejas on Jan. 28, 2017 & 56-55 at Moby on Feb. 25, 2017.
- In its last 29 games immediately following a loss, the Aztecs are 26-3. In situations where a loss is followed immediately by a home
 contest, San Diego State has won 33 consecutive games.
- San Diego State owns a 126-29 record (81.3 percent) since the start of the 2019-20 campaign. That is the third best record in the nation trailing only Gonzaga (139-19, 88.0 percent) and Houston (137-25, 84.6 percent).
- Once again San Diego State is one of the elite teams when it comes to challenging itself. According to Kenpom, the Aztecs have the No. 11
 strength of schedule rating, including the No. 9 rated non-conference schedule. SDSU has faced the No. 11 rated schedule in opponents
 adjusted offensive efficiency and the No. 20 rated schedule in opponents adjusted defensive efficiency.
- Since the start of the 2013-14 season, when the current slate of MW members was finalized, SDSU has an 85-11 (.885) record in Mountain West HOME games, the best mark in the conference. Boise State has the second-best record 76-20 (.792).
- Since the start of the 2013-14 season, when the current slate of MW members was finalized, SDSU has an 58-34 (.630) record in Mountain West ROAD games, the best mark in the conference. Boise State has the second-best record 48-47 (.505). Colorado State is 39-54 (.419) which is the sixth-best record in Mountain West road contests since the start of 2013-14.
- The Aztecs are among the elite programs in the country and that includes winning on their opponent's floor. Since the beginning of the 2009-10 campaign, SDSU has the seventh best road record in the nation, 105-65 (61.8 percent). Since the start of the 2019-20 campaign, SDSU has lost just 15 times in 49 road games (34-15, 69.4 percent), which are the FOURTH fewest road losses in the nation trailing only Gonzaga (6 losses), Saint Mary's (12 losses) and Baylor (13 losses) and its 69.4 winning percentage in road games in that time frame is the THIRD best in the nation trailing only Gonzaga (33-6, 84.6 percent) with one of the Zags' six losses coming at the hands of the Aztecs, 84-74 on Dec. 29, 2023, and Saint Mary's (28-12, 70.0 percent).
- The Aztecs metrics rank among the best in the nation. Through the games of February 10, the Aztecs were ranked No. 19 in the NET, No. 20 in Kenpom, No. 26 in T-Rank, No. 20 in KPI and No. 37 in BPI. San Diego State's NET strength of record is No. 14.
- San Diego State enters the Colorado State game with a 7-6 record in Quad 1 & 2 games this season, including a 3-6 record in Quad 1
 games. Its six losses have been on the road at some of the toughest venues to play in for an opposing team. The Aztecs lost at Brigham
 Young (65-74) in front of its second largest crowd of the season, at Grand Canyon (73-79) in front of its largest crowd, at New Mexico

A UNICORN

Below is a list of men's basketball players who, in the history of the NCAA Tournament, with his team trailing, have scored a game-winning basket in the Final Four.

Rk.	Player	Yr.	Time Left
1.	Lamont Butler	2023	0.0 secs

MW HOME RECORDS

Below are the records in MW home games, since 2013-14, when the current slate of league members was established.

Rk.	Team	W	L	Pct.
1.	San Diego State	85	-11	.885
2.	Boise State	76	20	.792
3.	Nevada	70	25	.737
4.	Utah State	69	27	.719
5.	New Mexico	57	29	.663
6.	Colorado State	63	33	.656
7.	Fresno State	58	37	.611
8.	UNLV	55	40	.579
9.	Wyoming	51	42	.548
10.	Air Force	37	60	.381
11.	San Jose State	21	67	.237

UNDEFEATED AT HOME

Below is a look at the 10 programs that are undefeated at home and are in the top 20 of the NET as of Feb. 11.

₹k	Team	W	L	NET
1.	Iowa State	14	0	No. 9
2.	Houston	13	0	No. 1
	Connecticut	13	0	No. 4
	Kansas	13	0	No. 12
5.	Purdue	12	0	No. 2
	Arizona	12	0	No. 3
	Auburn	12	0	No. 7
8.	Dayton	- 11	0	No. 18
	San Diego State	- 11	0	No. 19
	Indiana State	- 11	0	No. 20

San Diego State Aztecs:

16-Time MW Champions, 15 Postseason Berths in Last 17 Years

- SDSU has won at least 19 games in 18 straight seasons SDSU has advanced to the postseason in 15 of the last 17 seasons in which a champion was crowned (2006 NCAA, 2007-09 NIT, 2010-15 NCAA, 2016 NIT, 2018, 2021-23 NCAA)
- SDSU has won 75 of last 80 gms. when leading at the half
- SDSU has won its last 110-of-118 when having a higher FG

- SDSU is 5th nationally in winning percentage (.742) since the beginning of the 2005-06 season.
 Since its founding in 1999, no men's basketball program has
- won more Mountain West championships (regular-season and tournament) than San Diego State's 16.
- Since 2006, SDSU's 14 appearances in its conference champi onship game are tied for second most in Division I.

	mpionsy 15 1 0313043011 Doiling in East 17	10415		pct.	15 WOII II	3 IU31 I I	0 01 110 1	illoll liu
2	Cade Alger Forward, 6-9, 196, SrSQ Oakdale, Calif. (Ripon Christian HS/Seattle U)	2023-24 MW Career Hi Saint Kathe	• –	- , ,				,
3	Micah Parrish Forward, 6-6, 195, Sr1L Detroit, Mich. (River Rouge HS/Oakland Univ.)	2023-24 MW Career Hi 3x, last: W.						
4	Jay Pal Forward, 6-9, 185, SrTR Omaha, Neb. (Omaha Central HS/Campbell)	2023-24 MW Career Hi Radford (2	• –	- ,				_ ′
	Lamont Butler	2023-24	PPG 9.3	RPG 2.2	APG 3.2	FG .439	3FG .313	.500

FG 4.1 1.8 .419 .324 3.8 1.5 .413 .264 s: 20, 3x, last: Wright St. (3-3-22) | Rebs: 12, (11-9-21) | Asts: 4. 8x. last: Nevada (2-9-24)

<u> 1st double double as an Aztec (15 pts, 10 rebs) at UCSD (12-1-23) - 5th of career...</u> Multiple steals in 46 games (120 total - 2.6/g)... 5+ rebs 63 times in 122 career games, incl. 7 games in double digits... 21-4 at SDSU w/ 2+ 3FGM... One t/o or less in 46 SDSU games (37-9)... Shot .400+ in 69-of-122 games... Equaled CH w/ 5-3-ptrs vs. CS Fullerton (11-6-23)... 2021-22 Horizon League All-Def. Team

Awarded a scholarship prior to the season after three years as a non-scholarship play

er... After breaking his nose, made season debut vs. PLNU... Played in a career-high 9

games in 2022-23 all off the bench... Sank his first two career 3-point FGs vs. CSF (11

7-22) & Occidental (12-2-22)... A career 47.4 percent FG shooter (9-of-19)... Averages

20.0 points, 5.2 rebounds and 1.7 steals per 40 minutes played.

> SH 16 pts vs. Utah State (2/3) on 5-of-5 FG, incl. 2-of-2 3FGs & SH 7 rebs, his lone start in his Aztec career... Has 2 or more blocks in a game 27 times (17-10) in his career, incl. 8 times at SDSU (7-1)... SDSU is 6-0 when he knocks down at least one 3-pointer or grabs at least 5 rebounds... No. 3 in blocks & rebounding in Big South last year... Averaged 12.3 pts (58.0% FG) & 6.9 rebs in 2022-23.

Guard, 6-2, 205, Sr.-3L Moreno Valley, Calif. (Riverside Poly HS)

2.2 3.2 .439 .313 .500 2.8 10.9 2.4 .500 .333 .625 Career Highs: Pts: 23, 2x, last: Wyoming (1-23-24) | Rebs: 7, UNLV (2-11-23) | Asts: 7, 2x, last Cal State Fullerton (11-6-23)

023 NCAA All-Tournament Team... 2023 NCAA South Reg <u> 2023-24 Preseason All-MW... 2x MW All-Def. Team... Only player in Final Four history</u> w/a game-winning bucket w/team trailing (vs. FAU, 4-1-23)... SDSU is 30-6 when he has 10+ pts... Matched CH w/ 7 assts vs. CS Fullerton (11-6-23)... SDSU is 51-8 when he has 3+ assists & 30-6 when he has 4+... Is avg. a CH 3.2 assists/gm. this season.

CH 5 pts vs. St. Katherine (12/19)... A 4-star recruit ranked No. 17 PG in the nation

by 247Sports.com... Completed HS career with more than 1,400 pts, 500 rebs & 400

assits... As a senior averaged 18.4 pts, 5.8 rebs, 4.4 assists & 1.9 steals... Sac-Joaquin

Section Division I champs, named a California All-State third-team honoree, Sac-Joa

quin Section co-MVP, and *Sacramento Bee* Player of the Year as a senior.

BJ Davis

Guard, 6-2, 160, Fr.-HS Modesto, Calif. (Modesto Christian HS)

PPG RPG APG FG 3FG FT 1/10 2023-24 0.5 0.1 1/12 5/7 10 MW 0.5 1.0 0.0 0/2 0/1 1/3

Career Highs: Pts: 5, St. Katherine (12-19-23) | Rebs: 2, 2x, Fresno State (1-3-24), | Asts: 1, St. Katherine (12-19-23)

Demarshay Johnson Jr. PPG RPG FG 2023-24 0.5 1.2 0.1 3/6 0/30.4 0.0 0.0 1/2 Forward, 6-9, 205, So.-SQ Career Highs: Pts: 8, Occidental (12-2-22) | Rebs: 8, Saint Richmond, Calif. (Salesian College Prep) Katherine (12-19-23) | Asts: 1, 2x; last: UC Irvine (12-9-23)

Set CHs in pts (8) vs Occidental (12-2-22), rebs (8) vs. St. Katherine (12/19)... 3-star recruit ranked the No. 27 center in the nation by 247Sports.com... Was 101-12 in his HS career, including a 37-0 record in Tri-County Athletic League contests... Was back-to-back (Fr. & So. yr) CIF North Coast Section Division III champion... In first three HS yrs, Salesian HS finished ranked No. 16, No. 14 & No. 31 nationally, respectively.

Darrion Trammel

(DAIRY-on TRAH-mel) Guard, 5-10, 175, Sr.-1L Marin City, Calif. (Saint Ignatius HS/CCSF/Seattle U)

PPG RPG APG FG 3FG FT 2023-24 25 8.0 22 391 296 792 8.4 2.6 2.4 .437 .296 14/17 Career Highs: Pts: 39, Abilene Christian (3-11-22) | Rebs: 8, Utah Valley (1-12-22) | Asts: 13, Portland (12-30-20)

A Tourney South Region Most Outsanding Player... 11.2 pts (38.9 FG%), 3.8 rebs 1023 NCAA Tourney... Hit GW FT vs. Creighton to send SDSU to Final Four... Has scored in double figures in 9 of last 15 games (incl. SH 17 at Gonzaga) after not getting there in first 7 games this year... In 114 career gms: 10+ point gms: 76; 20+ point gms 26... 3+ assists in 75 of 114 ams (53-22 record)... SDSU is 14-0 when he scores a 3-pti

laedon LeDee

(JAY-din) Forward, 6-9, 240, Sr.-1L Houston, Texas (The Kinkaid School/Ohio State/TCU)

RPG APG 2023-24 20.0 86 15 549 387 739 3/10 MW 18.4 7.9 1.5 .535 .716 Career Highs: Pts: 34, Washington (11-19-23) | Rebs: 17, Washington (11-19-23) | Asts: 4, New Mexico (1-13-24)

FG 3FG FT

FT

FT

FT

PPG

PPG RPG APG

PPG RPG APG

PPG RPG APG

2.3 2.3

2023-24

No. 27 scorer in the nation (20.0 ppg)... 34 10+pts gms at SDSU (62 gms) vs. 8 in 79 games at OSU & TCU... Main Event MVP & 4 National Player of the Week honors (11/20)... Shot .500+ in 71 career games/39 as an Aztec... One turnover or less in 116-of-141 gms... 35-8 at SDSU when he has 5+ rebs... 11 career double double, all w/SDSU & 9 in 23 games of the year... No. 1 scorer & No. 3 rebounder in MW.

Reese Waters

Guard, 6-6, 212, Jr.-TR Long Beach, Calif. (St. Bernard HS/Southern Calif.)

PPG RPG APG 2023-24 11.6 3.8 1.3 .439 .430 927 .405 .405 8/11 8.5 3.5 0.8 Career Highs: Pts: 24, California (11-25-23) | Rebs: 12, UC Irvine (12-9-23) | Asts: 4, 2x, last: Utah (1-14-23)

Posted first career double double (11 pts, 12 rebs) vs. UCI (12/9)... 2nd Aztec w/ 12 rebs in a game w/o an off board since 1999-00... 31 career 10+ pt gms (22-9 overall & 11-4 at SDSU)... Double figure scoring in 15-of-24 gms w/ SDSU... 22 starts at SDSU are a career high... 16-6 record when he hits multiple 3-ptrs (9-2 at SDSU)...<u>2022-23</u> Pac-12 Sixth Player of the Year.

Miles Byrd

Guard, 6-7, 185, So.-SQ Stockton, Calif. (Lincoln HS)

2023-24 4.2 2.5 0.7 367 .260 17/20 .390 8/24 9/10 MW 4.5 2.4 0.5 Career Highs: Pts: 13, New Mexico (1-13-24) | Rebs: 6, Saint Katherine (12-19-23) | Asts: 6, Occidental (12-2-22)

CHs 13 pts at NM (1/13), 6 assts vs. Occidental (12/2/22) equal 2nd most for Frosh in the Dutcher/Fisher era (Chase Tapley 9 assists on 12/31/09)... CH 6 boards vs. St. Katherine (12/19)... Played 4 games last season & 21 so far this year... 4-star prospect <u>rated No. 89 nationally, No. 20 shooting guard & No. 10 overall in Calif.</u>... 1st team All-NorCal, all-state CalHiSports, SacHiSports PoY & Tri-City AL MVP & PoY.

Eliiah Saunders

Forward, 6-8, 225, So.-SQ (ee-LIE-zha SAWN-ders) Phoenix, Ariz. (Sunnyslope HS)

2023-24 .304 23/24 6.2 4.0 1.0 .419 .303 5.1 3.2 0.9 .396 8/8 Career Highs: Pts: 16, Washington (11-19-23) | Rebs: 8, 2x, last. Washington (11-19-23) | Asts: 3, 3x, last: Saint Katherine (12-19-23)

FG 3FG

FG 3FG CH 21 starts this year.... 4 blocks vs. SMC are a team-high & most since Nathan Mensah swatted five vs. Ala. in the Sweet 16... 1st 10+ scoring gms (3 in total) have come this season... SDSU is 10-0 when he grabs 5+ rebs... 4-star prospect, 1,000-pt scorer 8 McDonald's All-American nominee... As a HS Jr. & Sr., earned back-to-back Conference 6A Player of the Year, 6A Southwest Section Player of the Year.

Miles Heide

Forward, 6-10, 224, Fr.-HS

(HIGH-dee) North Bend, Wash. (Mount Si HS)

4/11 0.0 11/13 0/1 1.5 Career Highs: Pts: 6, at Air Force (2-6-24) | Rebs: 9, St. Katherine (12-19-23) | Asts: 2, Long Beach State (11-14-23)

0.1 .658

1st career start vs. UCI (12/9)... No. 46 nationally in off reb/40 mins (5.4/g)... No. 32 power forward in the nation by 247Sports.com... 2022-23 4A KingCo Player of the Year... As a sr. averaged 17.4 pts (.687 FG), 13.4 rebs, 2.0 blks... In 3 varsity seasons (not including 2020-21 due to COVID-19 pandemic) was 76-9, incl. 44-1 in league play & won 3 4A KingCo titles... State champs in 2020, runner up in 2022 & 4th in 2023.

7th vear Head Coach / 169-53 • 25th season at SDSU / 35th seasons overall

The only first year coach in the country to guide his team to the NCAA tournament in 2017-18 season.

0/3 5/15

- At least 21 victories in each of his first 6 seasons as HC. A member of all of SDSU's record 16 MW championships. Helped Michigan to 3 NCAA national championship game
- appearances, incl. the program's first national title in 1989 His teams are 138-11 when owning a higher FG. Pct.
 - His teams are 106-11 when the opponent shoots 40 pct. or less from the floor.
 - His teams are 94-10 at home & 67-5 in its last 72 hm gms.

SCHE	DULE/RESULTS		
Date	Opponent (Television/Strea	m)	Note
Oct. 30	CSU SAN MARCOS (exhibition)	W, 81-50	» The Aztecs and Cougars met for the first time despite being only 31 miles apart, and SDSU won its 30th consecutive exhibition game.
Nov. 6	CAL STATE FULLERTON (FS1)	W, 83-57	» San Diego State is 24-10 all-time against CSF; on its home floor SDSU is 15-4 against the Titans, incl. an 80-57 victory last season.
Nov. 10	at Brigham Young (ESPN+)	L, 65-74	» San Diego State is 4-31 in games at the Marriott Center; overall Coach Dutcher is 3-3 vs. the Cougars.
Nov. 14	LONG BEACH STATE (YurView)	W, 88-76	» SDSU is 22-10 at home against the Beach, including wins in 10-of-the last 11 at home since 1978 & are 8-0 in the Dutcher/Fisher Era vs. LBSU.
Nov. 17	^vs. Saint Mary's (ESPN+)	W, 79-54	» Aztecs are one of two teams since the start of 2010-11 to hand Saint Mary's multiple 23 point or worse losses (also: Gonzaga)
Nov. 19	^vs. Washington (ESPN2)	ot-W, 100-97	» SDSU & Washington are tied 3-3 in the all-time series, and the Aztecs move to 2-0 in the program's last two meetings.
Nov. 25	#vs. California (MWN)	ot-W, 76-67	» The Aztecs are 8-6 vs. California all-time incl. three neutral site wins.
Nov. 27	POINT LOMA NAZARENE (YurView)	W, 71-51	» San Diego State is 10-5 all-time vs. PNLU, but 9-1 at home against the Sea Lions. Since moving to DI, SDSU is 3-0 w/ a 19-pt win margin vs. PNLU.
Dec. 1	at UC San Diego (ESPN+)	W, 63-62	» SDSU leads 14-0 in the all-time series and is 3-0 w/ UCSD as a Division I opponents, including 1-0 at UC San Diego.
Dec. 5	at Grand Canyon (ESPNU)	L, 73-79	» Return game from 2019; Aztecs trail 1-4 in the series incl. losses of 74-79 (12-7-16) & 73-79 (12-5-23) in appearances at GCU.
Dec. 9	UC IRVINE (FS1)	W, 63-62	» SDSU is 13-7 all-time & 9-3 in home games vs. the Anteaters, but have met only three since 1997, all Aztec victories.
Dec. 19	SAINT KATHERINE (YurView)	W, 91-57	» SDSU is 3-0 vs. the Firebirds and and has won those games by an average of 53.0 points.
Dec. 21	STANFORD (CBSSN)	W, 74-60	» SDSU is 2-4 vs. the Cardinal with the Aztecs winning both matchups against Stanford in the two games played since 1997.
Dec. 29	at Gonzaga (ESPN2)	W, 84-74	» SDSU leads the series 3-2 w/ the Aztecs going 2-1 in games in Spokane. SDSU is 2-0 in its last two meetings, both w/ Gonzaga nationlly ranked.
Jan. 3	*FRESNO STATE (FS1)	W, 74-47	» SDSU leads 71-56 in the all-time series; 27-point win is the 2nd-highest in the series for SDSU which has won nine straight vs. FS
Jan. 6	*UNLV (CBS)	W, 72-61	» Aztecs are 9-1 in the last 10 vs. UNLV in VA; Had gone 342 days w/o a loss & had a 26-game win streak snapped by UNLV in Viejas (2-22-20).
Jan. 9	*at San Jose State (CBSSN)	W, 81-78	» SDSU has won 12 straight (regardless of location), and is 6-4 at The Event Center, but just 14-26 in San Jose against the Spartans.
<u>Jan. 13</u>	*at New Mexico (CBS)	L, 70-88	» Aztecs' last 3 games at NM; a 28-point win (85-57 on 1-29-20), SDSU's largest in The Pit in 43 games & Butler's buzzer-beater last year & this season.
<u>Jan. 17</u>	*NEVADA (CBSSN)	W, 71-59	» SDSU is 12-0 vs. Nevada in Viejas Arena in the MW era and is 14-1 all-time at home vs. the Wolf Pack.
<u>Jan. 20</u>	*at Boise State (CBS)	L, 66-67	» SDSU is 4-8 all-time in Boise w/ seven of the 12 meetings have been decided by 6 points or less.
<u>Jan. 23</u>	*WYOMING (CBSSN)	W, 81-65	» Aztecs are 32-11 vs. the Cowboys in San Diego incl. 19-5 in VA. SDSU has won 16 straight in VA and has not lost at home since 2007 vs. Wyoming.
Jan. 30	*at Colorado State (CBSSN)	L, 71-79	» SDSU is 12-6 in its last 18 at CSU incl. a 4-2 record in Moby Arena in the last six & 3 of those 4 Aztec wins have been by double digits.
<u>Feb. 3</u>	*UTAH STATE (Fox)	W, 81-67	» SDSU is 10-0 vs. Utah State at home since the Aggies joined the MW in '13-14 & eight of those 10 wins are by double digits.
Feb. 6	*at Air Force (FS1)	W, 77-64	» The Aztecs are 25-17 all-time at USAFA; Aztecs are 9-2 in the last nine visits to Clune Arena, including wins in its last five, all by double digits.
Feb. 9	*at Nevada (cBSSN)	ot-L, 60-77	» Overall SDSU is 7-7 in games in Reno & 6-6 in Lawlor Events Center, which included losses in its last two appearances in the facility.
Feb. 13	*COLORADO STATE (CBSSN)	6 p.m. PT	» SDSU has won 11 of the last 13 regardless of location & swept (3-0) last season's meetings; 20-4 vs. Colorado State all-time in Viejas Arena .
Feb. 16	*NEW MEXICO (FS1)	7 p.m. PT	» The Aztecs 19.4 average margin of victory since 2019-20 is largest by any opponent in at least 25 years; 7-2 in last nine vs. UNM at home.
Feb. 20	*at Utah State (CBSSN)	7 p.m. MT	» SDSU is 5-4 at USU in the MW era & snapped the Aggies 3-game win streak in Logan, its longest losing streak on the USU home floor.
Feb. 24	*at Fresno State (CBSSN)	7 p.m. PT	» SDSU is 10-4 in Save Mart Center and has won the last five including a 45-43 rock fight-win last year in Fresno.
Feb. 27	*SAN JOSE STATE (CBSSN)	8 p.m. PT	» The Aztecs are 32-8 all-time vs. SJSU at home incl. 12-0 at VA and are 18-1 in their last 19 regardless of location, including 11 in a row.
March 5	*at UNLV (CBSSN)	8 p.m. PT	» Aztecs 21-2 in last 23 vs. UNLV (any location); SDSU 13-1 in its last 14 games vs. UNLV at Thomas & Mack Center
March 8	*BOISE STATE (FS1)	7 p.m. PT	» San Diego State is 8-3 all-time at home against the Broncos & its 20-pt loss at VA last year, is its second worst MW road loss since 2013-14.
Mountai	n West Championship (Thoma	s & Mack Center	
March 13	First Round (MWN)	TBA	» The Aztecs will be in search of their eighth Mountain West tournament championship.
March 14	Quarterfinal (CBSSN)	TBA	» San Diego State has won tourney titles in 2002, 2006, 2010, 2011, 2018, 2021 & 2023.
March 15	Semifinal (CBSSN)	TBA	» SDSU is 40-16 (.714) all-time at the MW Championship, representing the best overall record in league history.
March 16	Championship (CBS)	TBA	» San Diego State has won a Mountain West-high 16 conference crowns (regular season, tournament).

^{^ -} Continental Tires Main Event (Las Vegas, Nev.). # - SoCal Showdown (San Juan Capistrano, Calif.). * - Mountain West game. MW bye dates are Saturday, January 27 and March 2. SDSU will play single MW games vs. Wyoming and at Air Force. All times local to the site. Games and times are subject to change.

(70-88) in front of the largest crowd it has had since the 2009 season, at Boise State (66-67) in front to its second biggest home crowd this year, at Colorado State (71-79) in front of its largest home crowd of the year and at Nevada (66-70 in overtime) in front of its largest home crowd of the season

- Senior Jaedon LeDee surpassed the 1,000-career point milestone at Colorado State (Jan. 30) and enters tonight's game with 1,061 points,
 769 of which have come in 62 games with the Azters while in his first 79 games at both Ohio State and TCU he totaled 292 points.
- San Diego State, which won both the 2022-23 Mountain West regular season and tournament titles and reached the league tournament championship game for the sixth time in head coach Brian Dutcher's six seasons, looks for its unprecedented 17th Mountain West men's basketball title. Entering the 2023-24 season, San Diego State has won nine regular season and seven Mountain West tournament titles.
- After shooting a season-best 72.7 percent (8-of-11) from the bonus distance at Air Force (2-6-24), SDSU was a season-worst 15.8 percent
 3-of-19 from beyond the arc at Nevada (2-9-24). It is the eighth time since the start of the 2009-10 season, the Aztecs, in a minimum of 19
 attempts, have shot 15.8 percent or less in a Mountain West game.
- At Nevada, senior forward Jaedon LeDee scored in double figures for the 23rd time in as many appearances this season and the 12th time
 he has scored at least 20 points in the 2023-24 campaign. He led the team in scoring for the 16th time this season, but the Aztecs lost for the
 first time this season (7-1) when he goes to the line at least 10 times (12-of-14 from the free throw line at Nevada).
- Senior guard Darrion Trammell, at Nevada, scored at least 10 points for the ninth time this year, all in the last 15 games, and for the 79
 time in his collegiate career. In addition, he led the team in assists for the eighth time in 2023-24 & 75th time as a Division I player.
- Micah Parrish, a senior wing, grabbed 10 rebounds at Nevada, reaching double figure boards for the second time this season and seventh
 time in his college career. In addition, he led the team in assists for the fourth time in 2023-24 and eighth time as a collegiate player.
- Brian Dutcher is in his seventh season as San Diego State's head coach and his 25th season on the Aztec sidelines. In his six-plus seasons
 as head coach, he has led the Aztecs to five conference titles, six Mountain West championship game appearances, a 169-53 (.761) overall
 record, the 2023 NCAA national championship game, has been named the national coach of the year, and twice the Mountain West Conference
 Coach of the Year.

MEDIA RELATIONS

MEDIA RELATIONS OFFICE

Fowler Athletics Center 5302 55th Street, Suite 3014 San Diego, CA 92182 Office: 619.594.5547 Fax: 619.582.6541

RICHARD STERN

Assistant Athletic Director - Media Relations

Coaching Staff & Player Interviews E-Mail: rstern@sdsu.edu Office: 619.594.4348

STAY CONNECTED

- Athletics Website: goaztecs.com
- Twitter:@GoAztecs / @Aztec MBB
- Facebook: facebook.com/goaztecs / AztecMBB
- Instagram: @goaztecs / aztec_mbb
- YouTube: youtube.com/goaztecscom

SERIES VS. COLORADO STATE

	Diego State leads, 51-4		
	ejas Arena)		
	oby Arena)		
Neutral (Thomas & Mack Center))	6-2 (5-2)
SDSU as To	op 25 Team	10-1 (H: 6-0,	A: 2-1, N: 2-0)
vs. Top 25	CSU Team	2-1 (H: 1-0.	A: 0-1, N: 1-0)
MWC Era		San Diego Sta	te leads, 39-17
Dutcher vs	. Colorado State	11-2 (H· 5-1	Δ· 4-2 N· 2-0)
	CS Location	11 2 (11. 5 1,	Score
D.30.61	San Diego (PG)	(KI) L	57-72
J.13.79	*Fort Collins	L	76-82
F.9.79	*San Diego (SA)		
J.3.80	*San Diego (SA)		
F.2.80	*Fort Collins	<u>L</u>	66-68
J.5.81	*San Diego (SA)) W W	
F.5.81 J.23.82	*Fort Collins *Fort Collins	W W	
M.4.82	*San Diego (SA)		
J.27.83	*San Diego (PG) W	59-45
F.28.83	*Fort Collins	, " L	55-70
F.4.84	*Fort Collins	Ĺ	
F.29.84	*San Diego (PG	<u> </u>	59-61
F.7.85	*San Diego (SA)) W	
F.23.85	*Fort Collins	L	72-78
J.4.86	*San Diego (SA)		
J.30.86	*Fort Collins	<u>L</u>	72-75
J.10.87	*Fort Collins *San Diego (SA)	L) L	79-84 62-64
F.5.87 J.22.88	*Fort Collins	<u> </u>	<u>02-04</u> 54-78
M.3.88	*San Diego (SA)	_	59-76
J.5.89	*San Diego (SA)) W	
F.2.89	*Fort Collins	L	
F.18.90	*San Diego (SA)	L	57-64
M.3.90	*Fort Collins	L	
J.12.91	*Fort Collins	L	51-61
F.14.91	*San Diego (SA)		
J.30.92	*Fort Collins	L	63-76
F.22.92 J.9.93	*San Diego (SA) *Fort Collins (d)		66-74 67-82
F.27.93	*San Diego (PG	_	78-79
J.8.94	*San Diego (PG) L	60-74
F.24.94	*Fort Collins	Ĺ	83-98
J.4.95	*Fort Collins	L	64-80
M.4.95	*San Diego (PG		75-58
J.2.96	*San Diego (SA)		87-67
F.29.96	*Fort Collins	<u> </u>	
J.18.97	*San Diego (PG		90-93
F.13.97 J.27.00	*Fort Collins *Fort Collins	<u>L</u>	<u>74-87</u> 67-75
F.12.00	*San Diego (CA)	_	46-74
F.5.01	*Fort Collins	, L	56-77
M.3.01	*San Diego (CA)		78-73
J.19.02	*San Diego (CA)		81-69
F.16.02	*Fort Collins	W	75-63
F.1.03	*San Diego (CA)		69-72
M.3.03	*Fort Collins	L	89-102
J.24.04	*Fort Collins	2ot-L	82-92
F.23.04	*San Diego (CA)		72-64
J.24.05 <u>F.19.05</u>	*San Diego (CA) *Fort Collins		84-77 88-93
J.4.06	*San Diego (CA)	<u>ot-L</u>) W	83-75
F.4.06	*Fort Collins	, ,, W	
M.9.06	^N-Denver (QF		
J.13.07	*San Diego (CA)		81-76
F.10.07	*Fort Collins (d)		81-66
M.8.07	^N-Las Vegas (64-69
J.29.08	*Fort Collins (:2		
M.1.08	*San Diego (CA)		
J.31.09	*Fort Collins	W	78-59
M.4.09	*San Diego (CA)) W	68-59

BIG NOTES

- San Diego State is 58-35 (.624) in Mountain West road games & 85-11 (.885) in league home games since the start of the 2013-14 season (when the current configuration of the league started), which are the best records in the league in both categories in that time frame.
- San Diego State stands at 148-143 in Mountain West road games since the start of the conference (1999-00) and remains the only
 program in legace history with a winning road record in conference play.
- With its win against Utah State, San Diego State improved to 26-3 in its last 29 games immediately following a loss and wins its 33rd
 consecutive game when a loss is immediately followed by a home game.
- San Diego State committed just two turnovers against Wyoming. The two turnovers are the fewest in program history, the fewest in Viejas
 Arena history, equaled the second fewest in Mountain West history (all games including league games) and is tied for the second fewest
 in a Division I game this season.
- Jaedon LeDee now has three career games with at least 20 points, 10 rebounds and 3 steals, which is tied with Jamaal Franklin for the
 most by an Aztec since the 2005-06 season. The complete list of Aztecs with at least 20 points, 10 rebounds and 3 steals in a game since
 2005-06: Jaedon LeDee 3. Jamaal Franklin 3. Kawhi Leonard 1. Jalen McDaniels 1. Chase Tapley 1. Billy White 1.
- Jaedon LeDee is the fifth player in the country this year with at least 20 points, 10 rebounds and 3 steals, while attempting nine or less field goals (vs. Nevada).
- Senior guard Darrion Trammell passed 1,500-career points at New Mexico and is one of two active players who stand 5-11 or less to have reached the milestone (also: California's Jalen Cone).
- Forward Jaedon LeDee recorded his second game of at least 30 points and at least 10 rebounds of the season (also: vs. Washington —
 11/19/23) at San Jose State and is one of four players in the country who have accomplished the feat twice this season (also: Kansas'
 Hunter Dickinson, Purdue's Zach Edey & New Hampshire's Clarence Daniels).
- At San Jose State, Jaedon LeDee had San Diego State's eighth game of at least 30 points and at least 10 rebounds since the start of the 1996-97 campaign. LeDee and Jamaal Franklin have done it twice (Franklin did it on 2/25/12 vs. Colorado State and on 3/3/12 vs. TCI)
- San Diego State's 27-point win against Fresno State was its largest margin of victory of the season against a Division I opponent and largest since a 34-point triumph over Kennesaw State on Dec. 12. 2022 (W. 88-54).
- The Aztecs snapped Gonzaga's 59-game home winning streak against non-conference opponents (last loss was a 71-66 setback against
 UCLA on Dec. 12. 2015). At the time. SDSU handed Gonzaga its second home loss in its last 92 games (90-2) (since Jan. 27. 2018).
- The Aztecs handed Gonzaga their largest home loss since an 11-point setback on Dec. 8, 2012 vs. No. 13 Illinois.
- Gonzaga had gone 173 straight home games without losing by 10 or more points prior to the Aztecs 84-74 win, which was the second-longest active streak in the country since at least the 1996-97 season.
- San Diego State is 12-9 (.571) under Brian Dutcher against AP Top-25 teams. The Aztecs were 29-98 (.228) against AP Top-25 teams prior
 to Dutcher taking over as head coach in 2017-18.
- San Diego State has won 67 of its 72 home games (67-5) since the start of the 2019-20 season, and its five home losses are tied for the
 third fewest in the nation in that time frame.
- The 14-point victory over Stanford is the Aztecs largest over a Pac-12 opponent since beating No. 20 UCLA by 15 points (73-58) on Nov.
- San Diego State committed just seven turnovers in the game against Stanford. In its three games against Pac-12 opponents this season,
 SDSU had only 20 turnovers (6.7 per game) while its three Pac-12 opponents had 43 (14.3 per game).
- Micah Parrish (15 points, 10 rebounds) and Jaedon LeDee (13 points, 10 rebounds) finished the UC San Diego game with double doubles. It marked the 54 time since 1979 that two Aztecs had a double double in the same game and first since Winston Shepard (20 points, 10 rebounds) and Malik Pope (10 points, 12 rebounds) did it against Washington on March 21, 2016, in the second round of the 2016 NIT.
- Reese Waters was named the SoCal Showcase MVP; scored a career-high 24 points and grabbed a career-best seven rebounds while also
 going 10-of-10 from the charity stripe vs. California.
- Against Washington, Jaedon LeDee became the first Aztec since at least 1996-97 to have at least 34 points and 17 rebounds in a game
 and is the only player in Mountain West history to do it and shoot at least 50.0 percent.
- Following the Washington game, Jaedon LeDee was the second Division I player over the last 10 seasons to score 20+ points on at least 55.0 percent shooting in the first five games of a season, joining Obi Toppin in 2019-20 enroute to the Wooden Award.
- Jaedon LeDee was named the Tournament MVP and along with Micah Parrish were selected for the all-tournament team at the
 Continental Tire Main Event.

HOME FLOOR DOMINANCE IN THE MOUNTAIN WEST

- The 10 teams in the Mountain West had a combined home court record of 101-33 (.754) following the games of Feb. 10.
- In a rare instance, the road teams won the majority of games on Feb. 6 (4-of-5). It was the first time since the league schedule started
 that the road team won the majority of games on a day.
- In conference home games, two teams have yet to suffer a loss: San Diego State (5-0) and Colorado State (6-0).
- In all games, Eight of the 10 programs have a .500 or better mark on its home floor, with Air Force (4-9) and San Jose State (5-6) the
 lone teams with losing records.
- Colorado State (13 wins), Nevada (12), San Diego State (11), Utah State (11) and New Mexico (11) have won the most games on their home floor this season.
- San Diego State (11-0) is the only Mountain West program that hasn't lost on its home floor in 2023-24.

HOME COURT ADVANTAGE

San Diego State has advanced to the NCAA tournament 10 of the last 12 seasons in which a national championship has been crowned, and has an NIT national semifinalist appearance during that span as well. One reason for the success is that Viejas Arena is a very tough place for opponents. Since the start of the 2009-10 campaign, San Diego State has the sixth-highest winning percentage in the country, amassing a 210-25 home record, winning 89.4 percent of its home games during that span.

In the midst of the 2023-24 season, here are a few of the categories to keep an eye on.

- In its last 246 home games, San Diego State has compiled a 220-26 mark (89.4 percent), including a 114-12 record (90.5 percent) in its last 126 home games gaginst non-conference competition.
- Since the start of the 2002-03 season. San Diego State has a 150-30 (83.3 percent) home record against conference apponents.
- Since the start of the 2012-13 campaign, the Aztecs are 165-21 (88.7 percent) at home, including a 73-9 (89.0 percent) record in non-conference home contests during that stretch and 71-7 (91.0 percent) against non-top 25 non-conference foes.
- The Aztecs are 82-11 (88.2 percent) in their last 93 conference home games and 79-9 (89.8 percent) in their last 88 non-conference home games.

MORE HOME COOKING

- In the last 70 home games, San Diego State is 65-5 (.929), with an average scoring margin of +16.9 points in those victories. In 51 of
 those 65 home wins, the game was decided in the Aztecs' favor by at least nine points.
- The Aztecs are 52-5 (91.2 percent) in their 57 Mountain West Conference home games since January 24, 2018.
- San Diego State is 76-6 (92.7 percent) in its last 82 home games dating back to January 1, 2019.
- The Aztecs current 19-game non-conference home court win streak, started on November 9, 2021, against UC Riverside, and is the second-longest in school history, trailing a 27-game win streak from Nov. 22, 2008 to Nov. 30, 2011.

San Diego State is currently 11-0 in Viejas Arena this year but has never had an undefeated home season slate as a Division I program. The last time the Aztecs made it through the home portion of the schedule unscathed was 1966-67. That season, San Diego State went 16-0 at home enroute to a 24-5 record. In the Division I era, SDSU has ended the home portion of its schedule with a single loss on nine occasions (1977-78, 2009-10. 2010-11. 2012-13. 2013-14. 2014-15. 2019-20. 2021-22 and 2022-23).

TOP GUNS AT AIR FORCE

At Air Force, San Diego State had its sharp shooters out in the first half and they were on target.

- The Aztecs were an eye popping 14-of-20 (70.0 percent) from the field in the first 20 minutes. It was the second time in the Mountain West
 era that SDSU shot it at an at least 70.0 percent clip in a first half (also: 70.4 percent on Jan. 22, 2021 at Air Force)
- Overall, since the start of the 1999-00 campaign, San Diego State has shot at least 70 percent from the field in a half on four occasions, the previously mentioned two times and twice in the second half of a game; 70.8 percent vs. UNLV on Jan. 26, 2019 and 77.8 percent at Fresno State on Feb. 20, 2021.
- SDSU was even better from the bonus distance, knocking down 8-of-11 triples (72.7 percent) in the first half. Was the third time versus a
 Division I opponent the Aztecs have hit at least 72.7 percent from beyond the arc since the start of the 1999-00 season. (also: 75.0 percent
 at Nevada on March 9, 2019 and 72.7 percent vs. Wyoming on Jan. 28, 2021)

HOW WE WIN

For San Diego State, defense is the calling card. Following the games of Feb. 10, SDSU is rated No. 19 in KenPom's Adjusted Defensive Efficiency.

- San Diego State has won 109 of its last 118 games (108-9; 92.4 percent) when holding its opponent to less than 60 points.
- San Diego State is 92-6 (93.9 percent) the last 98 times it has outrebounded its opponent.
- San Diego State has won 201 of its last 231 games (201-30; 87.0 percent) when it limits its opponent to 30.0 percent or less from 3-point range.
- In its last 424 games in which it has forced at least 10 turnovers, San Diego State has won 337 times (337-87; 79.5 percent).
- San Diego State is 70-12 (85.4 percent) in its last 82 games in which it had blocked at least three shots.
- San Diego State has won 32 of its last 36 games (32-4; 88.9 percent) when it limits its opponent to five or fewer offensive rebounds.
- San Diego State is 71-19 (78.9 percent) in its last 90 games in which it has at least five steals.
- San Diego State is 36-5 (87.8 percent) when Lamont Butler has multiple steals in a game.
- San Diego State is 21-5 (80.8 percent) when Jaedon LeDee has at least five defensive rebounds.

CLOSING OUT GAMES

San Diego State is one of the elite teams when it comes to closing out opponents and chalking up the wins.

- SDSU is 16-0 this year, 152-10 under Brian Dutcher and 405-14 in its last 419 games in which it has a lead with five minutes to play.
- The Aztecs are 13-2 in their last 15 games that have been decided by one possession or which have gone into overtime.
- Since Brian Dutcher took control of the program (since the start of the 2017-18 season), San Diego State has won 23-of-37 games (23-14) which have been decided by one possession or which have gone into overtime.

KEYS TO VICTORY

- San Diego State is 17-0 this season when leading at the half. (SDSU is 208-24 (.897) in the last 232)
- San Diego State is 16-0 this season when leading with five minutes to play. (SDSU is 405-14 (.967) in the last 419)
- San Diego State 8-2 this season when scoring first. (SDSU is 230-58 (.799) in the last 288)
- San Diego State is 13-2 this season when it outrebounds its opponent. (SDSU is 264-40 (.868) in the last 304)
- San Diego State is 14-0 this season when it attempts more free throws than its opponent. (SDSU is 249-33 (.883) in the last 282)
- San Diego State is 14-2 this season when it shoots a higher field goal percentage. (SDSU is 300-20 (.938) in the last 320)
- San Diego State is 8-1 this season when its opponent shoots 40% or lower. (SDSU is 314-40 (.887) in the last 354)
- San Diego State is 6-0 this season when it holds its opponent to under 60 points. (SDSU is 97-7 (.933) in the last 104)
- San Diego State is 13-2 this season when it commits fewer turnovers than its opponent. (SDSU is 161-29 (.847) in the last 190)

LEDEE PICKS UP LATE SEASON WATCH LIST ACKNOWLEDGEMENTS

- Senior forward Jaedon LeDee has earned inclusion on Naismith Basketball Hall of Fame's 2024 Karl Malone Award Top-10 and the John
 R. Wooden Award Late Season Top 20.
- LeDee is one of the top 10 candidates for the Karl Malone Award, an annual honor, in its 10th year, which recognizes the top power forward
 in Division I men's college basketball.
- The John R. Wooden Award, presented by Principal and announced by the Los Angeles Athletic Club, is chosen by a poll of national college
 basketball experts based on their performances during the 2023-24 season thus far, the list comprises of 20 student-athletes who are
 front-runners for the sport's most prestigious honor.
- A list of all the honors Aztecs have garnered are listed in the column on page 8.

10-PLUS POINT HALFTIME LEAD UNDER BRIAN DUTCHER...LOCK IT IN

- Under Brian Dutcher's leadership, since the start of the 2017-18 season, the Aztecs have played 221 games and in 75 of them, SDSU has
 taken a 10-plus point lead into halftime.
- The Aztecs have a 96.0 percent winning percentage (72-3) when they lead by double digits at the intermission.
- SDSU has taken a 10-point or greater lead into the break in Mountain West games 45 times and has closed out its opponent 42 times (42-3; 93.3 percent)

SFRIE	ςv	s (n	LORADO STATE (c	ontinued)	
J.30.10	. J	J. CO	*Fort Collins	W	64-52
M.3.10			*San Dieao (VA)	W	68-55
M.11.10			^N-Las Vegas (QF) (d)	W	72-71
F.2.11	7		*Fort Collins (:01.8)	W	56-54
M.5.11	9		*San Diego (VA)	W	66-48
J.28.12	13		*Fort Collins (d)	ï	60-77
F.25.12	24		*San Diego (VA)	W	74-66
M.9.12	18		^N-Las Vegas (SF)	W	79-69
J.12.13	16		*San Diego (VA)	ot-W	79-72
F.13.13		24	*Fort Collins	L	60-66
J.1.14	21		*Fort Collins	W	71-61
F.1.14	5		*San Diego (VA) (d)	W	65-56
J.24.15			*Fort Collins	Ĺ	73-79
F.14.15			*San Diego (VA)	W	72-63
M.13.15			^N-Las Vegas (SF)	W	56-43
J.13.16			*Fort Collins	W	69-62
F.2.16			*San Diego (VA)	W	69-67
J.28.17			*San Diego (:03.8) (VA)	(d) L	77-78
F.25.17			*Fort Collins (:04.1)	L	55-56
M.10.17			^N-Las Vegas (SF)	L	63-71
J.2.18			*Fort Collins	W	77-68
J.24.18			*San Diego (VA)	W	97-78
F.12.19			*Fort Collins	W	71-60
D.4.19			*Fort Collins	W	79-57
F.25.20	5		*San Diego (VA)	W	66-60
J.2.21			*San Diego (VA)	L	67-70
J.4.21			*San Diego (VA)	W	78-65
J.8.22		20	*San Diego (VA) (d)	W	79-49
F.4.22			*Fort Collins	L	57-58
M.11.22		23	^N-Las Vegas (SF)	W	63-58
J.18.23			*Fort Collins	ot-W	82-76
F.21.23	20		*San Diego (VA)	W	77-58
M.9.23	18		^N-Las Vegas (QF)	W	64-61
J.30.24			*Fort Collins	L	71-79

d - day; N - neutral site; PG - Peterson Gym; SA - Sports Arena; CA - Cox Arena; VA - Viejas Arena; QF - Quarterfinal; SF - Semifinal; KI - San Diego Kiwanis Christmas Tournament; *- conference game; ^- conference tournament; 0:00 — Time remaining when winning shot was made in the final 10 seconds; The number under the team's initials is its AP ranking at game time.

MOUNTAIN WEST HOME RECORDS

Below are the home records in MW games since the start of the 2009-10 campaign, or since a current member school joined the conference. (through the games of Feb. 10)

Rk.	Team	W	L	Pct.
1.	San Diego State	112	15	.882
2.	Boise State ('11-12)	85	26	.766
3.	Utah State (*13-14)	69	27	.719
4.	New Mexico	83	34	.709
5.	Nevada (*12-13)	72	31	.699
6.	Colorado State	86	41	.677
7.	UNLV	80	46	.635
8.	Fresno State ('12-13)	61	42	.592
9.	Wyoming	64	60	.516
10.	Air Force	50	78	.391
11.	San Jose State ('13-14)	21	67	.239

2023-24 MW STANDINGS (through Feb. 10)

	Co	nferen	ce	Ove	erall	
	W	L	Pct.	W	L	Pct
Utah State (rv/rv)	8	3	.727	20	4	.833
Colorado State (rv/25)	7	4	.636	19	5	.792
New Mexico (rv/rv)	7	4	.636	19	5	.792
San Diego State (rv/rv)	7	4	.636	18	6	.750
Boise State	7	4	.636	16	8	.667
Nevada (rv/)	6	4	.600	19	5	.792
UNLV	6	4	.600	13	9	.591
Wyoming	5	5	.500	12	11	.522
Fresno State	4	7	.364	11	13	.458
Air Force	1	10	.091	8	15	.348
San Jose State	1	10	.091	8	16	.333

AZTECS VS. MOUNTAIN WEST

vs. CURRENT MEMBERSHIP

Record: 436-316 (H: 252-91, A: 144-204, N: 39-21)

Streak: L1 (last: F.9.24 at Nevada)

	Overall W-L	Home W-L	Away W-L	Neu. W-L	Strk
Air Force	65-24	35-6	25-17	5-1	W9
Boise State	18-12	10-3	4-8	4-1	L2
Colorado State	51-44	30-14	15-28	6-2	Ll
Fresno State	71-56	41-20	26-33	3-3	W9
Nevada	26-8	14-1	7-7	5-0	L1
New Mexico	44-50	28-14	13-31	3-5	L1
San Jose State	48-35	32-8	14-26	2-1	W11
UNLV	43-37	20-13	22-22	1-2	W6
Utah State	19-9	10-1	5-5	4-3	W5
Wyoming	51-41	32-11	13-27	6-3	W11
TOTAL	436-316	252-91	144-204	39-21	

MOUNTAIN WEST PLAYER OF THE WEEK

moon must	
Nov. 13	Kenan Blackshear, Gr., G, Nevada
	(Freshman) Cam Manyawu, F, Wyoming
Nov. 20	Jaedon LeDee, Sr., F, San Diego State
	(Freshman) JT Toppin, F, New Mexico
Nov. 27	Isaiah Stevens, Gr., G, Colorado State
	(Freshman) JT Toppin, F, New Mexico
Dec. 4	Isaiah Stevens, Gr., G, Colorado State
	(Freshman) Tru Washington, G, New Mexico
Dec. 11	Donovan Dent, So., G, New Mexico
	(Freshman) JT Toppin, F, New Mexico
Dec. 18	Ian Martinez, Sr., G, Utah State
	(Freshman) Dedan Thomas Jr., G, UNLV
Dec. 26	Jarod Lucas, Sr., G, Nevada
	(Freshman) JT Toppin, F, New Mexico
Jan. 2	
Jan. 8	Grest Osobor, Jr., F, Utah State
	(Freshman) Mason Falslev, G, Utah State
Jan. 15	Grest Osobor, Jr., F, Utah State
	(Freshman) JT Toppin, F, New Mexico
Jan. 22	Sam Griffin, Sr., G, Wyoming
	(Freshman) JT Toppin, F, New Mexico
Jan. 29	Jaden House, Sr., G, New Mexico
	(Freshman) JT Toppin, F, New Mexico
Feb. 5	Max Rice, Sr., G, Boise State
	(Freshman) Dedan Thomas Jr., G, UNLV

In games at Steve Fisher Court at Viejas Arena when San Diego State takes at least a 10-point advantage into the break in the Dutcher
era, the team is 49-0.

STREAKS ON THE LINE FOR THE AZTECS ON TUESDAY

When the Aztecs play Colorado State on Tuesday here are the streaks that are on the line for SDSU:

- 45-game win streak when shooting 50 percent or better.
- 38-game win streak when attempting more free throws than its opponent.
- 33-game win streak when scoring between 80 and 89 points.
- 26-game win streak when wearing white uniforms.
- 23-game win streak when leading with five minutes to play.
- 23-game win streak when leading at the half.
- 22-game win streak when holding its opponent to under 60 points.
- 17-game win streak when limiting its opponent to shooting 35 percent of less from the floor.
- 9-game win streak when committing fewer turnovers than its opponent.
- 3-game win streak in games played at Viejas Arena against Colorado State.

RESUME BUILDING

If there is anything that represents a good loss, then the Aztecs have got six of them.

- San Diego State has lost six times this year and each of the losses have come on the road and have been Quad 1 games.
- The Aztecs losses are at Brigham Young (65-74, Nov. 10), Grand Canyon (73-79 on Dec. 5), at New Mexico (70-88 on Jan. 13), at Boise State (66-67 on Jan. 20), at Colorado State (71-79 on Jan. 30) 7 at Nevada (66-70 in overtime on Feb. 9).
- Among teams in the top 20 of the NET, through the games of Feb. 10, that have played at least nine Quad 1 games, San Diego State's six
 losses are tied with Alabama for the fifth fewest behind Purdue & Connecticut with two Quad 1 losses, Houston, Kansas, & Arizona with
 three Quad 1 losses, Baylor, North Carolina & Marquette with four Quad 1 losses & Tennessee with five Quad 1 setbacks.
- Among the teams in the top 20 of the NET after Feb. 10, San Diego State is one of six teams which has not lost a Quad 2, 3, 4 or non-DI
 game (also: Houston, Purdue, Dayton, Connecticut & Indiana State).
- Through the games of Feb. 10, San Diego State has the No. 14 NET strength of schedule.

NON-CONFERENCE RECAP

Here is a brief look at the Aztecs non-conference slate:

- San Diego State finished the non-conference schedule with a 6-0 home record and owns a 98-10 mark in non-conference home games since the start of the 2002-10 season.
- Since the start of the 2019-20 campaign, San Diego State is 27-1 in non-conference home games and, including this season, has not lost
 a non-conference home contest in four of the last five seasons. It's lone non-conference home loss since the start of the 2019-20 was a
 62-72 defeat at the hands of Brigham Young on Dec. 18, 2020.
- San Diego State finished the non-conference slate 4-2 in Quad 1 & Quad 2 games, with both its losses coming in Quad 1 road games (at Brigham Young and Grand Canyon) and a Quad 1 win at Gonzaga.
- The Aztecs went 3-0 in neutral site games and won the 2023 Continental Tire Main Event in Las Vegas after defeating Saint Mary's 79-54
 and Washington 100-97. They then played California in the SoCal Showcase in San Juan Capistrano, Calif., and beat the Golden Bears
 76-67 to win that event.
- Three of San Diego State's four true road games were Quad 1 games and SDSU went 2-2 on the road in those games including 1-2 in Quad 1 contests.
- Senior forward Jaedon LeDee, following the Continental Tire Main Event, was named Mountain West Player of the Week, NCAA March
 Madness National Player of the Week, Lute Olson Award National Player of the Week, ESPN National Player of the Week, Oscar Robertson
 Award National Player of the Week, and Continental Tire Main Event Most Valuable Player.
- Junior wing Reese Waters was named the SoCal Showcase Most Valuable Player.

TRAMMELL PLAYS BEAT THE CLOCK...AND WINS

If the Aztecs need a bucket in the last seconds of the first half Darrion Trammell is the man they call on. The senior guard has made five shots in the last three seconds of the first half, the first three of which came in three successive games.

- Three of Trammell's last second shots broke a tie and sent the Aztecs into the intermission with a lead while the other two increased an
 Aztec lead.
- Versus Washington (Nov. 19) Trammell splashed a 3-pointer with two seconds on the clock to send the Aztec to a 43-40 lead at the break
 and SDSU went on to win the game and the Continental Tire Main Event with a 100-97 victory in overtime
- Versus California (Nov. 25) Trammell sank a jumper in the paint with three seconds on the clock to push the Aztecs advantage to 39-34 en
 route to a 76-67 overtime win in the SoCal Showcase.
- Against Point Loma Nazarene (Nov. 27) Trammell nailed a driving layup, was fouled and completed the old school 3-point play with no time left on the clock to give the Aztecs a 41-26 lead on the way to a 71-51 decision.
- Against Stanford (Dec. 21) Trammell drove into the paint and hit a jumper, with no time on the clock, to send San Diego State to the locker room with a 34-32 advantage. SDSU would go on to win the game 74-60.
- Against Wyoming (Jan. 23), Trammell hit a fall-away in the lane with https://doi.org/10.10/ Against Wyoming (Jan. 23), Trammell hit a fall-away in the lane with https://doi.org/10.15/ Against Wyoming (Jan. 23), Trammell hit a fall-away in the lane with https://doi.org/10.15/ Against Wyoming (Jan. 23), Trammell hit a fall-away in the lane with https://doi.org/10.15/ Against Wyoming (Jan. 23), Trammell hit a fall-away in the lane with https://doi.org/10.15/ Against Wyoming (Jan. 23), Trammell hit a fall-away in the lane with https://doi.org/10.15/ Against Wyoming (Jan. 23), Trammell hit a fall-away in the lane with https://doi.org/10.15/ Against Wyoming (Jan. 23), Trammell hit a fall-away in the lane with https://doi.org/10.15/ Against Wyoming (Jan. 23), Trammell hit a fall-away in the lane with https://doi.org/10.15/ Against Wyoming (Jan. 23), Trammell hit a fall-away in the lane with https://doi.org/10.15/ Against Wyoming (Jan. 23), Trammell hit a fall-away in the lane with https://doi.org/10.15/ Against Wyoming (Jan. 23), Trammell hit a fall-away in the lane with https://doi.org/10.15/ Against Wyoming (Jan. 23), Trammell hit a fall-away in the lane with https://doi.org/10.15/ Against Wyoming (Jan. 23), Trammell hit a fall-away in the lane with https://doi.org/10.15/ Against Wyoming (Jan. 23), Trammell hit a fall-away in the lane with https://doi.org/10.15/ Again with https://doi.org/10.15/ Again with <a href="h

SERIES HISTORY VS. COLORADO STATE

This will be the 96th meeting between Colorado State and San Diego State with the Aztecs owning a 51-44 advantage in the series, including a 39-17 lead in the Mountain West era.

- The Aztecs once trailed the series, 12-29, (SDSU is 39-15 since that time) and the last time the series was last tied was in 2017-18

 (41-41).
- The Aztecs are 30-14 at home against the Rams, including 20-4 in Viejas Arena, and have a 17-2 home record against CSU since the start of the 2002-03 season.
- SDSU has won 28 of the last 36 regular-season matchups and 20 of the last 24 in Viejas Arena, since the inception of the Mountain West.
- In Fort Collins, San Diego State boasts a 13-11 record since the inception of the Mountain West (since the start of the 1999-00 season).

- In its 13 victories at Colorado State since the start of MW play, SDSU has won by an average of 10.0 points and is shooting 49.3
 percent from the floor (358-of-726).
- SDSU has won four of the last six in Moby Arena, 6 of the last 10 and 12 of the last 18 games played on the Rams home floor.
- In eight Mountain West tournament games, San Diego State has won six games (6-2) with three of the Aztecs six wins coming by 10
 or more points. SDSU has shot 43.8 percent from the field (192-of-445) and has a 3.9 point per game advantage.
- San Diego State's two longest winning streaks against Colorado State are a nine-game run from Jan. 29, 2008 to March 5, 2011 & a
 five-game streak which started on Jan. 2, 2018 and was snapped on Jan. 2, 2021.
- Twenty one of the last 27 meetings between the teams have been decided by 11 points or less (the outliers came in 2015 in Las Vegas when the game was decided by 13 points, SDSU's 19-point win at home in 2017-18, the Aztecs 22-point victory on Dec. 4, 2019, a 13-point triumph on Jan. 4, 2021, a 30-point dismantling on Jan. 8, 2022 and a 19- point victory on Feb. 21, 2023).
- SDSU has held Colorado State below 50.0 percent from the field in 37 of its last 38 encounters (CSU shot 53.8 percent on Jan. 30, 2024 & prior to that, the last time it shot 50.0 percent or better against SDSU was 50.9 percent on March 8, 2007).
- When SDSU shot 55.6 percent from the field on Jan. 24, 2018, 51.9 percent on Feb. 12, 2019 and 55.8 percent on Jan. 4, 2021, as well as CSU's 53.8 on Jan. 30, 2024, it marked the only times either team shot 50 percent or better from the field in any of the last 30 meetings.
- In the last 38 meetings (29 of which have been won by SDSU), Colorado State has shot 41.3 percent from the field (869-of-2,105).
- San Diego State has 10 turnovers or less in 14 of the last 29 meetings (310 total; 10.7/g).
- The Aztecs have hosted Colorado State five times in its Mountain West home opener and are 4-1 in those games. (81-69 on Jan. 19, 2002, 83-75 on Jan. 4, 2006, 79-72 in overtime on Jan. 12, 2013, 67-70 on Jan. 2, 2021 & 79-49 on Jan. 8, 2022).
- All-time series meetings against Colorado State can be found in the columns on page four and five.
- Career stats of current San Diego State student-athletes against the Rams are located below.

Player	Record	GP	GS	MinAvg.	FG-A	Pct.	3FG-A	Pct.	FT-A	Pct.	OR	DR	TR	RPG	Ast.	TO	Blk.	Stl.	Pts.	PPG
WATERS, Reese	1-1	2	1	49-24.5	10-16	.625	4-5	.800	3-4	.750	3	4	7	3.5	2	4	0	0	27	13.5
PARRISH, Micah	1 3-1	4	1	93-23.3	12-26	.462	9-20	.450	9-12	.750	4	10	14	3.5	2	2	2	6	42	10.5
BUTLER, Lamon	t 6-3	9	7	212-23.6	32-77	.416	10-26	.385	19-21	.905	9	19	28	3.1	19	15	1	17	93	10.3
LEDEE, Jaedon	3-1	4	1	86-21.5	15-27	.556	0-1	.000	11-16	.688	13	14	27	6.8	7	9	3	3	41	10.3
BYRD, Miles	0-1	1	0	23-23.0	4-6	.667	1-2	.500	0-0	.000	0	2	2	2.0	2	0	1	1	9	9.0
TRAMMELL, Darr	rion 3-1	4	3	102-25.5	9-32	.281	2-14	.143	5-8	.625	3	10	13	3.3	17	9	1	4	25	6.3
PAL, Jay	0-1	-1	0	9-9.0	0-0	.000	0-0	.000	2-2	1.000	0	0	0	0.0	1	0	0	0	2	2.0
SAUNDERS, Elijo	ah 1-1	2	1	20-10.0	1-3	.333	0-2	.000	0-0	.000	4	0	4	2.0	1	4	0	2	2	1.0
HEIDE, Miles	0-1	-1	0	17-17.0	0-0	.000	0-0	.000	0-0	.000	0	1	- 1	1.0	0	1	1	0	0	0.0
ALGER, Cade	1-0	-1	0	2-2.0	0-0	.000	0-0	.000	0-0	.000	0	1	- 1	1.0	0	0	0	0	0	0.0
JOHNSON JR., I	D. 1-0	1	0	1-1.0	0-0	.000	0-0	.000	0-0	.000	0	0	0	0.0	0	0	0	0	0	0.0

LAST TIME VS. COLORADO STATE

Colorado State 79, San Diego State71

Jan. 30, 2023 | Moby Arena | Fort Collins, Colo. | Attn: 8,093

FORT COLLINS, Colo. - Isaiah Stevens and Nique Clifford each scored 20 points as Colorado State knocked off San Diego State 79-71 at Moby Arena on Tuesday evening.

After trailing by as many as 14 points, San Diego State came all the way back to take the lead at 61-60 with seven minutes and change remaining in the game. However, Colorado State came back with a 19-10 run to close out an eight-point win.

"We have to execute. They executed," said SDSU Head Coach Brian Dutcher following the defeat. "They did enough to win, and 15 turnovers is too many after two last game. They had 10. They shot 54 percent. They're a good team. I mean, this was a ranked team a week ago, on their home court."

Clifford added ten rebounds for the Rams (16-5, 4-4 Mountain West Conference). Stevens tacked on six rebounds to lead CSU. Joel Scott (15 points) and Isaiah Strong (10 points) also finished in double figures for Colorado State.

The Aztecs (16-5, 5-3) were led by Reese Waters, who scored 17 points on 7-of-9 shooting while making all three of his three-point attempts. Lamont Butler added 16 points, five rebounds and four assists just a game after matching a career-high with 23 points. Jaedon LeDee posted 13 points and seven rebounds to continue his streak of ten or more points in every game this season. LeDee's first basket of the night made him a member of the 1,000-point club, with 708 of those points coming over his past two seasons in the Scarlet and Black.

SDSU outshot Colorado State from beyond the arc (43.5 percent-33.3 percent) and the free throw line (100.0 percent-72.7 percent) but the Rams were better from the field (53.8 percent-45.0 percent). San Diego State had three more rebounds (31-28).

San Diego State returns to Viejas Arena to play No. 17-ranked Utah State on Saturday, February 3 at 12:30 p.m. The game will be broadcast on FOX and San Diego Sports 760.

SAN DIEGO STATE VS. THE MOUNTAIN WEST CONFERENCE

- San Diego State is 436-316 (.580) overall against current members of the Mountain West Conference. (H: 253-91, A: 144-204, N: 39-21)
- The Aztecs are 157-44 (.781) all-time at home against all members of the Mountain West (since the start of the 1999-00 season). Of those 157 victories, 96 have come by 10 or more points.
- SDSU has won 28 of its last 30 (28-2; 93.3 percent) league games at Steve Fisher Court and has outscored its opponents by 16.5 points
 per game in those contests.
- San Diego State is 99-99 all-time in road contests against all members of the Mountain West (since the start of the 1999-00 season). Of those 99 victories, 49 have come by 10 or more points.
- Historically, in league contests, against all members of the Mountain West, San Diego State has a 256-143 (.642) record.

SEEING DOUBLES

Through its first 24 games, three Aztecs have combined to record 11 double doubles.

- San Diego State's 11 double doubles in 2023-24 are the most in a season since the 2018-19 squad totaled 13.
- If SDSU maintains its current pace of a double double every 0.5 games, it will finish the regular season with 16, tied for seventh most since
 the start of the 1975-76 season.
- The Aztecs' record for double doubles in a season since the start of 1975-76 is 36 in 2010-11, followed by 30 in 1983-84 and 1975-76.
- The most players in a single season to achieve a double double since the start of the 1975-76 campaign is seven in the 1976-77 season.
- Senior forward Jaedon LeDee leads the team with nine double doubles in 23 appearances, Reese Waters and Micah Parrish have one each.

AZTEC COACHING STAFF

HEAD COACH

BRIAN DUTCHER

- Seventh season as head coach (169-53 record)
- 25th year at San Diego State
- 1989 NCAA Champion
- 4 NCAA title game appearances
- 20 NCAA tournament appearances
- 16-time Mountain West champion
- 2020 USA Today National Coach of the Year
- 2020 &2021 MW Coach of the Year (coaches & media)
- 2020 & 2021 NABC District 17 Coach of the Year
- 2020 USBWA District IX Coach of the Year

ASSISTANT COACH

DAVE VELASQUEZ

- 22nd season at San Diego State / 11th as AC
- Started as a student manager in 2002-03, then head manager, walk-on, scholarship athlete, director of player development and now AC

ASSISTANT COACH

CHRIS ACKER

- 5th season with San Diego State
- 9th year as a Division I AC
- Was 92-9 in six years as HC at Citrus College in Los Angeles
- Won a state title w/Citrus College in 2008
- Played professionally both internationally and domestically

ASSISTANT COACH

JAYDEE LUSTER

- 3rd season with San Diego State
- 8th as a Division I AC

ELITE LEADERS

Through his first six-plus seasons, head coach Brian Dutcher has led the Aztecs to 169 wins, the most by any SDSU coach in the 102+ seasons of basketball on The Mesa and the fifth most by any head coach since the start of the 2017-18 campaign.

Since the start of the 2017-18 season only two first time head coaches who were hired that year, have amassed at least 150 victories:

- 1. Brian Dutcher, San Diego State (169)
- 2. Bob Richey, Furman (152)

AP APPEARANCES (since 2010-11)

California schools ranked by total number of appearances.

Rk.	Team	No.
1.	San Diego State	105
2.	UCLA	86
3.	Saint Mary's	54
4.	USC	38
5.	California	11

AZTECS IN THE MOUNTAIN WEST (through games of Feb. 10)

TEAM RANKINGS

Scoring Offense (No. 5)	75.83/g
Scoring Defense (No. 2)	67.29/q
Scoring Margin (No. 6)	+8.54/g
Field Goal Percentage (No. 10)	450
Field Goal Percentage Defense (No. 2)	411
Three-Point Field Goals Made (No. 6)	7.21/g
Three-Point Field Goal Percentage (No. 10)	326
Three-Point Field Goal Percentage Defense (No. 3)	304
Free Throw Percentage (No. 3)	
Rebounding Offense (No. 3)	36.83/g
Rebounding Defense (No. 5)	33.21/g
Rebounding Margin (No. 4)	+3.63/g
Offensive Rebounds per Game (No. 3)	10.97/g
Defensive Rebounds per Game (No. 3)	26.04/g
Assists (No. 9)	12.54/g
Assist-to-Turnover Ratio (No. 8)	1.12: <u>1</u>
Turnover Margin (No. 5)	+1.88/g
Steals (No. 2)	7.54/g
Blocked Shots (No. 7)	3.58/g

PLAYER RANKINGS Lamont Butler (Guard)

Assist-to-Turnover Ratio (No. 8)	2.30:1
Steals (No. 9)	1.42/g
Assists (No. 11)	3.17/g
Jaedon LeDee (Forward)	
Scoring (No. 1)	20.00/q
Offensive Rebounds (No. 2)	
Rebounding (No. 3)	8.57/a
Defensive Rebounds (No. 4)	
Field Goal Percentage (No. 6)	

	Jay Pal (Forward)	
Blocks (No.	10) 0	.92/g

Reese Waters (Wing)	
Three-Point Field Goals (No. 14)	/a

2023-24 PLAYER HONORS

Jaedon LeDee

Karl Malone Award Top-10 (Feb. 1)
John R. Wooden Award Late Season Watch List (Jan. 31)
Mountain West Player of the Week (Nov. 20)

Lute Olson Award Mid-Season Watch List (Jan. 10)
John R. Wooden Award Mid-Season Watch List (Jan. 10)
NCAA March Madness National Player of the Week (Nov. 20)
Lute Olson Award National Player of the Week (Nov. 20)
ESPN National Player of the Week (Nov. 20)
Oscar Robertson Award National Player of the Week (Nov. 21)

Oscar Robertson Award National Player of the Week (Nov. 21 Continental Tire Main Event Most Valuable Player Continental Tire Main Event All-Tournament Team

Micah Parrish

Continental Tire Main Event All-Tournament Team

Lamont Butler

Preseason All-Mountain West

Reese Waters

Mountain West Player of the Week (Jan. 2)

Oscar Robertson Award National Player of the Week (Jan. 3) SoCal Showcase Most Valuable Player

Preseason Mountain West Newcomer of the Year

Purple - denotes in-season Mountain West honors

Black - denoted in-season honors Red - denotes preseason honors

- The last Aztec to record 10 or more double doubles in a season was Jalen McDaniels in the 2018-19 campaign when he accomplished it
 11 times
- The record for consecutive games with a double double in a single season, since the start of 1975-76, is eight by Michael Cage in 1983-84...
- The most consecutive double doubles for the program are Michael Cage's nine, which covered the final game of 1982-83 and the first eight of 1983-84.

DUTCHER KEEPS THE PARTY GOING

Brian Dutcher has been on The Mesa for now 25 seasons, 18 of them as the top man on San Diego State Hall of Fame Head Coach Steve Fisher's bench. In that time, he's experienced 555 victories, 16 Mountain West titles and helped the Aztecs to 17 postseason tournaments, including 12 NCAA appearances, a three of Sweet 16 berths (2011, 2014, 20223) and last season past the Sweet 16, to the Elite 8, Final Four and 2023 national championship game.

- Since his ascension to the top job, prior to the 2017-18 season, he has captured six Mountain West crowns and guided his team to the championship game in the league tournament each of his six years.
- In his inaugural campaign, in 2017-18, he was the only first-year Division I head coach to guide his team to the NCAA Tournament.
- He is the only head coach in program history to win at least 21 games in each of his first six seasons.
- His 151 wins in his first six seasons are a program record for victories in a coach's first six campaigns.
- His 169 wins to date are the most of any head coach who started at his current institution at the start of the 2017-18 season.
- His .761-career winning percentage (169-53) is the seventh best in the nation since the start of the 2017-18 season.
- At the start of the 2023-24 season, in a minimum of 100 games coached, Brian Dutcher ranked No. 4 among winningest head coaches nationally with a .763 winning percentage.
- Dutcher is the No. 24-ranked head coach in the nation according to CBSSport.com top-25 and 1 coaches' rating.

TO 1,000-CAREER POINTS AND BEYOND

At New Mexico, senior guard Darrion Trammell, who finished the game 12 points, eclipsed the 1,500-career point milestone and enters the Colorado State game with 1,560-career points.

- Trammell is one of two active players, who stand 5-11 or less, that has scored at least 1,560 points since the start of the 2020-21 season
 (also: California's Jalen Cone).
- When the Aztecs played at Grand Canyon on Dec. 5, senior wing Micah Parrish started the game with 996-career points, scored 10 in the
 game to pass the 1.000-point milestone and enters the Colorado State matchup with 1.153-career points.
- Senior forward Jaedon LeDee entered the Colorado State game with 998-career points, got to 1,000 on his first shot, finished the game with 13 points and enters the Colorado State game with 1,061 career points.
- Parrish and LeDee are the fifth and sixth players, respectively, to reach 1,000-career points while wearing an Aztec kit, since the start of the 2019-20 season. (also: Malachi Flynn & Matt Mitchell in 2019-20, Jordan Schakel in 2020-21 and Matt Bradley in 2022-23). Note: Flynn scored 564 of his 1,355-career points while at SDSU, Bradley, who scored 2,322-career points, had 1,033 at San Diego State and 1,289 at California, Parrish has scored 536 in Scarlet and Black & 617 at Oakland, and LeDee totaled 292 points in 79 games at Ohio State and TCU and 769 in the 62 games he has competed in for SDSU.
- Senior guard Lamont Butler comes into the game against the Rams with 886-career points and would need to average 14.3 points
 per game in the remaining eight games guaranteed to the Aztecs (31 regular season games & its first game in the 2024 Mountain West
 Tournament) to reach 1,000-career points.

ROAD (AND NEUTRAL) WARRIORS

San Diego State will play three neutral site and 13 true road games during the 2023-24 regular season and here are some road and neutral site facts about SDSU:

- Since the start of the 2009-10 season, San Diego State's 105-65 (.618) record in road games is the seventh best in the nation.
- Since the start of the 2009-10 season, San Diego State's 67-32 (.677) record in neutral site games (min. 95 games) is the sixth best in the notion
- Since the start of the 2009-10 season, in a minimum of 250 games, San Diego State's 172-97 (.639) record in road/neutral games is
 the sixth best in the nation.
- Since the start of the 2009-10 season, San Diego State's 75-49 (.605) record in road games against the Mountain West, leads the conference.

LAST TIME OUT

Nevada 70, No. 24 San Diego State 66 - Overtime

Feb. 9, 2024 | Lawlor Events Center | Reno, Nev. | Attn: 11,394

RENO, Nev. - After trailing for the majority of the game, No. 24-ranked San Diego State came back to take a late lead but ran out of steam in overtime. falling 70-66 at Nevada on Friday evening.

San Diego State (18-6, 7-4 Mountain West) was led by Jaedon LeDee, who scored 20 points and grabbed seven rebounds. Darrion Trammell totaled nine points for the Aztecs while Micah Parrish neared a double-double with nine points and ten rebounds. Parrish and Trammell also combined for eight of SDSU's ten assists.

For the Wolf Pack (19-5, 6-4), Kenan Blackshear scored 22 points including eight of the team's ten points in overtime. Jarod Lucas scored 15 and Nick Davidson tacked on 14.

Nevada led from the first possession of the game until there was 6:46 remaining in regulation, when SDSU evened the score at 46. The Aztecs claimed their first lead on a three-point play by Jay Pal with 3:47. The game remained close, with Nick Davidson making a layup with five seconds remaining to force overtime. San Diego State had a chance to win in regulation but Trammell was unable to get a shot off.

When asked about the final play of regulation, Aztec coach Brian Dutcher responded: "Obviously, Darrion made some stepbacks and some pull ups and that's what he tried to go to instead of pressing the issue to the rim where they might get a foul, so he's got to make them if he takes them. He's got to draw a foul or make a basket. That's basketball. You have to make important plays if you're going to win, and we didn't make enough of them."

In the overtime period, SDSU started out by scoring the first four points before the Wolf Pack responded with six unanswered to take a two-point lead. San Diego State tied things up with a pair of free throws before Tre Coleman scored a go-ahead layup with 12 seconds remaining. Trammell missed a three at the end for SDSU before a Nevada rebound and pair of free throws ended the game.

In a very physical game, San Diego State finished with 27 fouls and Nevada had 25 while both teams had a starter foul out (Lamont Butler, SDSU; K.J. Hymes, Nevada). A defensive battle, each team turned the ball over 16 times and struggled from deep, hitting just three 3-pointers each (all in the first half) despite the first three baskets of the game coming from beyond the arc.

"There were two good really good teams playing against each other and the difference between the first and the second game was almost identical," said Dutcher following the game. "Their ability to get second chance opportunities won them the game. We got initial stops, but they got offensive rebounds and chances to put back and we missed shots and did not get putbacks at the end."

As Dutcher alluded to, Nevada outscored SDSU 15-6 on second chance points. The Aztecs outshot the Wolf Pack from the bonus stripe (85.2%-46.2%) but Nevada was better from the field (46.2%-40.8%) and long range (23.1%-15.8%).

San Diego State returns home to Viejas Arena for a pair of big Mountain West matchups next week. SDSU hosts Colorado State at 6 p.m. PT on Tuesday evening and No. 25-ranked New Mexico at 7 p.m. PT on Friday night. Tuesday's game will be televised on CBS Sports Network with a radio broadcast on San Diego Sports 760.

LEDEE GARNERS INCLUSION ON MID-SEASON NATIONAL PLAYER OF THE YEAR WATCH LISTS

Senior forward Jaedon LeDee received national recognition when both the Lute Olson and John R. Wooden Awards released their mid-season watch lists and LeDee earned inclusion on both.

A senior out of Houston, when he received the honor, LeDee was the nation's fifth leading scorer, averaging 22.0 points per game, and ranked in the top-20 nationally in six additional statistical categories, including No. 9 in free throw attempts (128), No. 12 in points (330), free throws (94) and double doubles (8). In addition, he is No. 17 in field goals (113), and No. 19 in offensive rebounds per game (3.60).

LeDee has scored in double figures in each of his 23 appearances this season, reached 20 points in 12 of those contests, and totaled 30-plus points twice. He is one of four players in the nation who have multiple 30-plus point, 10-plus rebound games (also: Kansas' Hunter Dickinson, Purdue's Zach Edey & New Hampshire's Clarence Daniels). He has led the Aztecs in scoring in 16 games, in rebounding 18 times and in assists twice.

Sponsored by the Los Angeles Athletic Club and chosen by a poll of national college basketball experts based on their performances during the 2023-24 season thus far, the list comprises 25 student-athletes who are front-runners for the sport's most prestigious honor, the John R. Wooden Award. The winner of the Award will be announced following the NCAA Tournament in April.

The Lute Olson Award is named in honor of Hall of Fame coach Lute Olson, who won 776 games in 34 seasons, and was enshrined in the Naismith Memorial Basketball Hall of Fame in 2002. The recipient of the award is determined by a 10-member voting committee, which consists of current and former head coaches, as well as two senior staff members of collegeinsider.com. The Lute Olson Award winner will be announced at the 2024 Final Four in Phoenix, Ariz.

BECAUSE YOU CAN NEVER HAVE ENOUGH LEDEE INFO

- Nationally Jaedon LeDee: No. 27 in scoring (20.0/g) & in the top-15 of two other statistical categories.
- One of four players in the nation w/ two games of at least 30 points and at least 10 rebounds this season, who shot 50.0 percent or better
 in each game (also: Kansas' Hunter Dickinson, Purdue's Zach Edey & New Hampshire's Clarence Daniels).
- Through Feb. 10 Is one of two players in the nation to average at least 20.0 pts and 8.6 rebs while shooting at least 54.9 percent from the floor (also: Purdue's Zach Edey).
- Only player in the nation who is averaging at least 20.0 points and 8.6 rebounds while also have hit 12 3-pointers.
- The first Aztec since at least 1996-97 to have at least 34 points and 17 rebounds in a game (vs. Washington) and is the only player in Mountain West history to do it and shoot at least 50.0 percent.
- The first Aztecs to score 34 points in a game since Aerick Sanders vs. Portland on Dec. 31, 2003.
- The second Division I player over the last 10 seasons to score 20+ points on at least 55.0 percent shooting in the first five games of a season, joining Obi Toppin in 2019-20 who did it en route to the Wooden Award.

THE WATERS LINE

Junior wing Reese Waters began the season a perfect 40-of-40 from the free throw line through the 12th game of the year.

- At Gonzaga, Waters pushed the streak to 43-of-43, but with 23 seconds to play saw his final attempt rim out.
- Nationally, through the games of Feb. 10, he has made 51-of-55 attempts (92.7 percent) from the charity stripe which, if he met the
 minimum of 2.5 made per game, would be the seventh best percentage in the nation.
- The Aztecs single-season free throw percentage leader at San Diego State is Kim Goetz who was 74-of-82 (90.2 percent) from the charity stripe in the 1978-79 campaign.

CALIFORNIA DREAMIN' FOR SDSU...CALIFORNIA NIGHTMARE FOR IN-STATE OPPONENTS

- Since the start of the Coach Dutcher/Fisher era (1999-2000), the Aztecs are 142-35 (.802) against 24 of the other 25 current Division I schools in California (SDSU has not played Cal Baptist), and have a winning record against all but four of those 24 opponents.
- In the last 103 home games against those 24 opponents, San Diego State is 92-11 (.893).
- In program history against the 24 schools, the Aztecs are 476-325 (.594) overall.

San Diego State is 9-0 against in-state competition this year, having already defeated Cal State Fullerton, Long Beach State, Saint Mary's, California, UC San Diego, UC Irvine, Stanford, Fresno State, at San Jose State, with games at Fresno State (2/24) and vs. San Jose State (2/27) to come.

SOCAL SHOWCASE

On its 76-67 overtime victory over California on Saturday, Nov. 25 in San Juan Capistrano, Calif., SDSU won the inaugural SoCal Showcase.

- With the win, SDSU has won each of its three regular-season neutral site games in the 2023-24 season.
- The Aztecs complete a regular season sweep of its neutral site games, a minimum of three games played, for the fifth time in the Dutcher/ Fisher era (also: 2019-20, 3-0; 2016-17, 3-0; 2011-12, 3-0; 2010-11, 5-0)
- Junior wing Reese Waters was named the game's inaugural Most Valuable Player, finishing with career-highs with 24 points and seven rebounds.
- In combination with its 100-97 overtime win against Washington at the Continental Tire Main Event, San Diego State has played in backto-back overtime games for the first time since Feb. 12, 2005 vs. UNLV & Feb. 19, 2005 at Colorado State.
- San Diego State won back-to-back overtime games for the first time since Dec. 21, 1993 vs. CSUN & Dec. 23, 1993 at Loyola Marymount.

BEST OF THE BEST...OF THE BEST

Below is a look at the best records since the start of the 2009-10 campaign. (through Feb. 10)

Rk.	Team	W	L	Pct.
_1.	Gonzaga	443	75	.855
2.	Kansas	434	97	.817
3.	Duke	414	108	.793
4.	Kentucky	403	120	.771
5.	Saint Mary's	375	119	.759
6.	San Diego State	382	122	.758
_7.	Arizona	382	125	.753
8.	Belmont	356	128	.736
9.	Virginia	360	130	.735
10.	Villanova	371	134	.735

BEST HOME RECORDS

Below is a look at the best home records in the nation since the start of the 2009-10 campaign. (through Feb. 10)

Rk.	Team	W	L	Pct.
1.	Kansas	235	13	.948
2.	Gonzaga	218	16	.932
3.	Duke	221	23	.906
4.	Belmont	181	19	.905
5.	Kentucky	230	25	.902
6.	San Diego State	210	25	.894
_7.	South Dakota State	179	22	.891
8.	Arizona	219	29	.883
9.	Saint Mary's	224	34	.868
10.	Akron	199	31	.865

BEST ROAD RECORDS

Below is a look at the best road records in the nation since the start of the 2009-10 campaign. (through Feb. 10)

Rk.	Team	W	L	Pct.
_1.	Gonzaga	116	27	.811
2.	Saint Mary's	105	44	.705
3.	Wichita State	109	53	.673
_4.	Kansas	100	54	.649
5.	Vermont	143	84	.630
_ 6.	VCU	104	62	.627
7.	San Diego State	105	65	.618
8.	Belmont	139	89	.610
9.	Arizona	96	62	.608
10.	Villanova	108	70	.607

BEST NEUTRAL SITE RECORDS

Below is a look at the best neutral site records (min. 95 games) in the nation since the start of the 2009-10 campaign. (through Feb. 10)

Rk.	Team	W	L	Pct.
1.	Duke	108	25	.812
2.	Gonzaga	109	32	.773
3.	Kansas	99	30	.767
4.	Villanova	81	30	.730
5.	Kentucky	84	35	.706
6.	San Diego State	67	32	.677
_7.	Connecticut	66	32	.673
8.	Michigan	73	37	.664
9.	Arizona	67	34	.663
10.	Baylor	66	34	.660

SDSU AS A	NATIO	NALLY-RA	ANKED	TEAM		
Date*	AP	Pts.	CO	Rcrd.	V	/ks.
2010-11 season -	19 weeks	Highest Ran	ık: 4 Find	ıl Rank: 6		
Oct. 28, 2010	25	158		0-0	PS	1
Nov. 15, 2010	25	162		1-0		2
Nov. 22, 2010	18	567	22	4-0		3
Nov. 29, 2010 Dec. 6, 2010	17 14	594 759	19 15	6-0 8-0		4 5
Dec. 13, 2010	11	914	10	10-0		6
Dec. 13, 2010 Dec. 20, 2010	7	1,134	7	12-0		7
Dec. 27, 2010	7	1,157	7	14-0		8
Jan. 3, 2011	6	1,198	6	15-0		9
Jan. 10, 2011	6	1,249	6	17-0		10
Jan. 17, 2011	6	1,294	6	19-0		11
Jan. 24, 2011	4	1,386	4	20-0		12
Jan. 31, 2011	7	1,218	7	21-1		13
Feb. 7, 2011	6	1,259	6	23-1		14
Feb. 14, 2011	6	1,256	6	25-1		15
Feb. 21, 2011	6 9	1,327	4 9	27-1 27-2		16 17
Feb. 28, 2011 Mar. 7, 2011	7	1,151 1,197	6	27-2 29-2		18
Mar. 14, 2011	6	1,322	5	32-2	F	19
Mui. 14, 2011	U	1,322	J	JL-L		17
2011-12 season -	12 weeks I	Highest Ran	k: 13 Fii	nal Rank: 2	22	
Dec. 26, 2011	25	119		11-2		1
Jan. 2, 2012	24	196	25	12-2		2
Jan. 9, 2012	22	313	22	13-2		3
Jan. 16, 2012	16	621	16	15-2		4
Jan. 23, 2012	13	832	12	17-2		5
Jan. 30, 2012	17	566	17	18-3		6
Feb. 6, 2012	13	728	14	20-3		7
Feb. 13, 2012	13 24	688 176	15 25	20-4		8 9
Feb. 20, 2012 Feb. 27, 2012	24 21	304	23	20-6 22-6		10
Mar. 5, 2012	18	441	21	24-6		11
Mar. 12, 2012	22	223	23	26-7	F	12
,					-	
2012-13 season -	12 weeks	Highest Ran	k: 15			
Oct. 26, 2012	20	463	20	0-0	PS	13
Nov. 12, 2012	25	128	23	0-1		14
Nov. 19, 2012	25	98	25	2-1		15
Nov. 26, 2012	23	182	21	4-1		16
Dec. 3, 2012	17	410	15	5-1 7-1		17
Dec. 10, 2012	18 10	491 493	15			18 19
Dec. 17, 2012 Dec. 24, 2012	18 17	473 557	15 16	8-1 11-1		20
Dec. 31, 2012	19	437	17	11-2		21
Jan. 7, 2013	16	591	15	12-2		22
Jan. 14, 2013	15	704	14	14-2		23
Jan. 28, 2013	22	302	20	16-4		1
2013-14 season -			k: 5 Find		}	
Dec. 2, 2013	24	150		5-1		1
Dec. 9, 2013	25	159	24	7-1		2
Dec. 16, 2013	24	176	23	7-1		3
Dec. 23, 2013 Dec. 30, 2013	20 21	378 371	20 19	9-1 10-1		4 5
Jan. 6, 2014	13	823	15	12-1		6
Jan. 13, 2014	10	1,020	11	14-1		7
Jan, 20, 2014	7	1,211	7	16-1		8
Jan. 27, 2014	5	1,337	5	18-1		9
Feb. 3, 2014	5	1,370	5	19-1		10
Feb. 10, 2014	5	1,373	5	21-1		11
Feb. 17, 2014	6	1,232	7	22-2		12
Feb. 24, 2014	13	886	13	23-3		13
Mar. 3, 2014	10	995	10	25-3		14
Mar. 10, 2014	8 12	1,143 800	7 11	27-3 20 4	Е	15
Mar. 17, 2014	13	890	11	29-4	F	16

^{* -} indicates date of poll. PS - preseason ranking. F - final ranking. Continued in the column on the next page.

OVERTIME GAMES

When San Diego State went to overtime in its 66-70 loss at Nevada, the Aztecs mark in overtime games this season moved to 2-1.

- Its overtime record stands at 42-44 since it went to the Division I level prior to the 1970-71 season.
- In the Nevada game loss, the Aztecs saw their three-game overtime win streak snapped and since the 2005-06 season SDSU is 26-5 (.839) in overtime games.
- In neutral site games which have gone into overtime, San Diego State is 6-2 since the start of the 2005-06 campaign.
- Since the start of the 1970-71 season, the Aztecs are 5-4 in double overtime contests and 0-2 in triple overtime games.

CONTINENTAL TIRE MAIN EVENT

With its 100-97 win in overtime against Washington on Nov. 19, San Diego State won the Continental Tire Main Event at T-Mobile Arena in Las Veaas.

- With the win, SDSU has emerged the champion in three of its four MTEs (Multi-Team Event) played in Las Vegas 2010 Las Vegas Holiday
 Hoops Classic, 2019 Continental Tire Las Vegas Invitational & 2023 Continental Tire Main Event & was the runner-up at the 2015 Continental Tire Las Vegas Invitational.
- Jaedon LeDee, in two games, averaged 29.5 points, 12.5 rebounds and 2.5 assists while adding three steals and a block. LeDee shot 54.1
 percent from the floor (20-of-37), 33.3 percent from the bonus distance (1-of-3) and 78.3 percent from the line (18-of-23). Among his
 25 boards, 12 were on the offensive glass and he drew 19 fouls.
- LeDee was named the Most Valuable Player for the event and earned inclusion on the all-tournament team.
- Micah Parrish was named to the all-tournament team after averaging 13.0 points, 3.5 assists, 3.0 rebounds and added seven assists, three steals and a block. Parrish shot 42.9 percent from both the floor and 3-point range, knocking down 6-of-14 shots from the field and 3-of-7 from distance, and 91.7 percent from the line (11-of-12).

WATERS MW PLAYER OF THE WEEK & ON OSCAR ROBERTSON NATIONAL TEAM OF THE WEEK

For leading all scorers with 22 points with five rebounds, two assists and two steals without committing a turnover or foul in the Aztecs' 84-74 victory at No. 13/16 Gonzaga on Dec. 29, junior wing Reese Waters was named the Mountain West Men's Basketball Player of the Week and was included on the USBWA's Oscar Robertson National Team of the Week.

- Waters went 8-of-11 from the floor (.727), including hitting 3-of-5 three-pointers (.600) and was 3-of-4 (.750) from the free throw line
 in a team-high 35:28 of action.
- Scored 15 of his 22 points in the second half, including nine points in an 18-3 run over 3:40 (from 17:0- to-13:26), which gave SDSU its largest lead of the game, 15-points at 62-47.
- Four of his eight buckets came with the scored tied or SDSU up or down by three points, including a 3-pointer with 6:03 to play and the Zags within three, 68-65.
- He became just the second Aztec under Brian Dutcher to record at least 20 points, two assists, two steals and zero turnovers in a game (also Malichi Flynn at UNLV on Jan. 26, 2020).

JAEDON LEDEE GARNERS FOUR NATIONAL PLAYER OF THE WEEK AWARDS

On the heels of his Continental Tire Main Event Most Valuable Player honor and the Mountain West Player of the Week Award, senior forward Jaedon LeDee received four the national awards listed below:

- NCAA March Madness National Player of the Week (Nov. 20)
- Lute Olson Award National Player of the Week (Nov. 20)
- Oscar Robertson National Player of the Week (Nov. 21)
- ESPN National Player of the Week (Nov. 20)
- LeDee is the first Aztec to receive national player of the week recognition since Matt Bradley was honored by ESPN and NCAA March Madness on March 7, 2022.

JAEDON LEDEE NAMED MW PLAYER OF THE WEEK

Senior forward Jaedon LeDee was named the Mountain West Conference Player of the Week for the week ending Sunday, November 19. The announcement was made for the conference office in Colorado Springs, Colorado on Monday, Nov. 20.

The Houston, Texas native, led the Aztecs to a 3-0 record while averaging 28.7 points, 12.0 rebounds, 2.3 assists, 2.0 steals and added a block. In three games he shot 57.1 percent from the floor (28-of-39), including 50.0 percent from the bonus distance (2-of-4) and 84.8 percent from the line (28-of-33). In addition, he dished out seven assists, had six steals and a block.

After wins over Saint Mary's on Friday night and Washington on Sunday evening at the Continental Tire Main Event in Las Vegas, LeDee earned inclusion on the all-tournament team and was honored as the tournament MVP.

In the championship game, a 100-97 overtime thriller against Washington on Sunday evening, he became the first Aztec since at least the start of the 1996-97 season to total at least 34 points and 17 rebounds in a game and is the only player in Mountain West history to do it and shoot at least 50.0 percent from the field. It was his second double double of the week. He shot 50.0 percent from the field (10-of-20), and 77.8 percent from the charity stripe (14-of-18), with three assists, a steal and a block.

His 34 points against the Huskies marked the first time that an Aztec had scored 34 points in a game since Aerick Sanders versus Portland on Dec. 31, 2003.

To start the week, LeDee equaled his career-high with 27 points against Long Beach State where he was 8-of-12 (66.7 percent) from the field, including 1-of-1 from beyond the arc, and 10-of-10 from the line with eight rebounds, three steals and two assists.

In the opener of the Continental Tire Main Event against Saint Mary's, LeDee went for 25 points on 10-of-17 shooting (58.8 percent), including 1-of-2 from distance (50.0 percent) and 4-of-5 from the line (80.0 percent). He had eight boards, two assists and two steals.

LeDee is the second Division I player over the last 10 seasons to score 20+ points on at least 55.0 percent shooting in the first five games of a season, joining Obi Toppin in 2019-20 en route to the Wooden Award.

This is LeDee's first Mountain West Player of the Week award of the year and his career and the first for an Aztec this season.

JAEDON LEDEE NAMED CONTINENTAL TIRE MAIN EVENT MVP: PARRISH HONORED

For averaging 29.5 points, 12.5 rebounds, 2.5 assists while adding five steals and a block in wins over Saint Mary's, 79-54, and Washington, 100-97 in overtime, Jaedon LeDee was named the Most Valuable Player of the tournament and was included on the all-tournament team. He totaled 77 minutes and committed just three turnovers while drawing 19 fouls.

Micah Parrish scored at a 13.0 points per game clip at the tournament while dishing out 3.5 assists and grabbing 3.0 rebounds to go

along with three steals and a block to garner all-tournament team honors.

PLAYER TIDBITS

Senior Forward Jaedon LeDee

2023-24: 20.0 points, 8.6 rebounds, 1.5 assists, 54.9 FG%, 38.7 3FG%, 73.9 FT%

MW: 18.4 points, 7.9 rebounds, 1.5 assists, 53.5 FG%, 30.0 3FG%, 71.6 FT%

Career: 7.5 points, 4.4 rebounds, 0.6 assists, 51.5 FG%, 25.5 3FG%, 72.9 FT%

2023-24 - Mountain West Player of the Week (Nov. 20), Karl Malone Power Forward of the Year Mid-Season Top-10 (Feb. 1), John R. Wooden Award Late Season Top-20 (Jan. 30), John R. Wooden Award Mid-Season Watch List (Jan. 10), Lute Olson Award Mid-Season Watch List (Jan. 10), Continental Tire Main Event MVP & All-Tournament Team, NCAA March Madness National Player of the Week (Nov. 20), Oscar Robertson Award National Player of the Week (Nov. 20), Lute Olson National Player of the Week (Nov. 20), ESPN National Player of the Week (Nov. 20) 2022-23 - Mountain West All-Tournament Team

- Nationally: No. 28 in scoring (20.0/g) & in the top-15 of two other statistical categories.
- As of Feb. 10 Is one of two players in the nation to average at least 20.0 pts and 8.6 rebs while shooting at least 54.9 percent from the floor (also: Purdue's Zach Edey).
- Only player in the nation who is averaging at least 20.0 points and 8.6 rebounds while also have hit 12 3-pointers.
- Has three of SDSU's four games with at least 20 points, 10 rebounds and 3 steals in the last 10-plus seasons (since 2013-14) (Jan. 17 vs. Nevada, Jan. 6 vs. UNLV and Nov. 14 vs. Long Beach State), joining Jalen McDaniels (Jan. 26, 2019 vs. UNLV).
- The first Aztec since at least 1996-97 to have at least 34 points and 17 rebounds in a game (vs. Washington) and is the only player in Mountain West history to do it and shoot at least 50.0 percent.
- The second Division 1 player over the last 10 seasons to score 20+ points on at least 55.0 percent shooting in the first five games of a season, joining Obi Toppin in 2019-20 who did it en route to the Wooden Award.
- The first Mountain West player ever to average 25.0+ points and 10.0+ rebounds over his first five games of a season.
- Became the seventh Aziec since 1996-97 with at least 27 points and 10 rebounds & repeated it two games later (10th & 11th occasions
 overall for the Aziecs) and the first since Jalen McDaniels had 30 and 13 vs. UNIV on Jan. 26, 2019.
- One of two players nationally in 2022-23 to compete in at least 30 games with no more than one start, who shot at least 48.0 percent from
 the field, grabbed at least 200 rebounds and averaged at least 7.9 points per game.
- In six NCAA Tournament games, averaged 7.8 points, shooting 43.5 percent (20-of-46) from the field, and 6.0 rebounds per game.
- Has nine double doubles in 23 games this year and all 11 of his career double doubles have come in the 62 games of his Aztec career.
- First player in the Dutcher/Fisher era to score at least 20 points in each of the opening five games of a season.
- Averaged 5.1 pts & 3.6 rebs in his first three seasons, in his last 23 games he is averaging 20.0 points and 8.6 rebounds.
- Is the second Aztec to grab at least 12 boards and score two or fewer points in a game since the start of the 1996-97 season (also: Josh Davis vs. Fresno State - January 15, 2014, 13 rebounds, 0 points).
- One of 11 Aztecs, since the start of the Dutcher/Fisher era (1999-00), to have a game with at least 11 free throw attempts in which he shot at least .900 from the line.
- At Stanford (11/15/22), shot 75.0 percent (6-of-8 FG) and scored 14 points. It was the first time in his career he shot at least 75
 percent on a minimum of 8 FGAs.
- In 61 career games in which he grabs at least 5 rebounds, his team has a 46-15 record, and he is 35-8 as an Aztec when he does it.
- In 34 of his 42-career double digit scoring games have come in 62 games as an Aztec, incl. a career-high 34 vs. Washington (11/19).
- Totaled five double figure scoring contests in 53 games at TCU & three in 26 games at Ohio State. Has 34 in his 62 SDSU contests.

Junior Guard Reese Waters

2023-24: 11.6 points, 3.8 rebounds, 1.3 assists, 43.9 FG%, 43.0 3FG%, 92.7 FT%

MW: 8.5 points, 3.5 rebounds, 0.8 assists, 40.5 FG%, 40.5 3FG%, 72.7 FT%

Career: 7.6 points, 2.6 rebounds, 0.8 assists, 43.6 FG%, 38.3 3FG%, 84.7 FT%

2023-24 - SoCal Showcase Most Valuable Player, Oscar Robertson Award National Player of the Week (Jan. 3), Mountain West Player of the Week (Jan. 2), Preseason Mountain West Newcomer of the Year 2022-23 - Pac-12 Sixth Player of the Year

- Has scored in double figures in 17 of the last 26 games, including 15-of-24 to start his Aztec career.
- Recorded his first collegiate double double with 11 points & 12 rebounds vs. UC Irvine (12/9).
- Each of Waters' 12 boards vs. UC Irvine came on the defensive glass and he joined Trey Kell (March 1, 2017 vs. Air Force) as the only Aztecs
 in the Dutcher/Fisher era to have a game of at least 12 rebounds without at least one coming on the offensive glass.
- If he met the minimum of 2.5 free throws per game, would rank No. 7 in free throw percentage (.927; 51-of-55) in the nation and attempted more free throws (43) without a miss to start the season than any player in the country.
- A starter in 22-of-24 games as an Aztec, a career best & his current run of nine starts in a row is his career-high.
- One of four players in the nation in the past two seasons to have shot at least .439 from the field, .359 from the distance, and .809 from
 the line while playing in at least 62 games and starting no more than eight times.
- With 24 points, including 10-of-10 from the line, vs. California, becomes the eighth Aztec to score at least 20 points in a game and be
 perfect from the line with a minimum of 10 free throw attempts in the Dutcher/Fisher era.
- In his last 31 games (seven as a Trojan), has averaged 11.6 points on 44.4 percent shooting from the floor, including 43.5 percent from
 the bonus distance, 3.9 rebounds and 1.2 assists.
- Shot 40.0 percent or better in 15-of-29 appearances in 2022-23 and 12-of-23 games as an Aztec.
- Has knocked down multiple 3-pointers in 25 college games and his team is 19-6 when he does, including 9-3 as an Aztec.
- In the 23 career games (19-4) in which he records at least two assists, he is averaging 11.4 points, 2.8 rebounds and 2.3 assists.
- In his first 45 career games, averaged 4.0 points, 1.6 rebounds & 0.4 assists vs. the last 51 games in which those numbers have gone up to 10.7 points, 3.5 rebounds & 1.2 assists, which includes 11.6 points, 3.8 rebounds and 1.3 assists in 24 games as an Aztec.
- Among 24 players in the Pac-12 last year who played in at least 29 games w/no more than 8 starts, his 9.8 pts ranked No. 1 in the league.

Senior Guard Micah Parrish

2023-24: 10.3 points, 4.1 rebounds, 1.8 assists, 41.9 FG%, 32.4 3FG%, 73.0 FT%

MW: 10.4 points, 3.8 rebounds, 1.2 assists, 41.3 FG%, 26.4 3FG%, 88.9 FT%

Career: 9.5 points, 4.8 rebounds, 1.2 assists, 43.9 FG%, 34.5 3FG%, 75.6 FT%

2023-24 - Continental Tire Main Event All-tournament Team

SDSU AS A NATIONALLY RANKED TEAM (continued)						
Date*	AP	Pts.	CO	Rcrd.	٧	/ks.
2014-15 season	- 7 weeks H	lighest Ran	k: 13			
Oct. 31, 2014	16	560	17	0-0	PS	17
Nov. 17, 2014	16	564	16	1-0		18
Nov. 24, 2014	15	736	15	3-0		19
Dec. 1, 2014	13	784	14	5-1		20
Dec. 8, 2014	18	390	16	6-2		21
Dec. 15, 2014	19	424	17	7-2		22
Feb. 23, 2015	24	117	22	22-6		1
2019-20 season -	- 15 weeks l	Hinhest Rn	nk: 4 Find	ıl Rank: 6		
Dec. 9, 2019	25	197	24	10-0		1
Dec. 16, 2019	20	431	20	10-0		2
Dec. 23, 2019	15	763	14	12-0		3
Dec. 30, 2019	13	780	12	13-0		4
Jan. 6, 2020	7	1,130	7	15-0		5
Jan. 13, 2020	7	1,266	6	17-0		6
Jan. 20, 2020	4	1,422	4	19-0		7
Jan. 27, 2020	4	1,408	4	21-0		8
Feb. 3, 2020	4	1,447	4	23-0		9
Feb. 10, 2020	4	1,422	4	24-0		10
Feb. 17, 2020	4	1,404	4	26-0		11
Feb. 24, 2020	5	1,287	5	26-1		12
March 2, 2020	5	1,375	5	28-1		13
March 9, 2020	6	1,261	6	30-2		14
March 18, 2020	6	1,279	6	30-2	F	15
Multil 10, 2020	O	1,2/7	0	30-2	Г	13
2020-21 season		•	k: 16			
Dec. 7, 2020	24	123		4-0		1
Dec. 14, 2020	18	455	20	5-0		2
Dec. 28, 2020			23	6-1		1
Feb. 15, 2021	25	75		15-4		1
Feb. 22, 2021	22	222	25	17-4		2
March 1, 2021	19	406	21	19-4		3
March 8, 2021	19	462	19	20-4		4
March 15, 2021	16	521	18	23-4	F	5
2022-23 season -	- 13 weeks I	Hiahest Ra	nk: 17			
Oct. 17, 2022	19	394	20	0-0	PS	1
Nov. 14, 2022	17	524	19	2-0		2
Nov. 21, 2022	17	601	19	4-0		3
Nov. 28, 2022	24	189	24	4-2		4
Dec. 5, 2022	22	265	22	6-2		5
Jan. 9, 2023	23	222	25	12-3		1
Jan. 30, 2023	22	170		17-4		1
Feb. 6, 2023	25	96	23	18-5		2
Feb. 13, 2023	21	271	20	20-5		3
Feb. 20, 2023	22	336	20	21-5		4
Feb. 27, 2023	18	552	19	23-5		5
March 6, 2023	20	370	20	24-6		6
March 13, 2023	18	550	18	27-6	F	7
April 4, 2023			2	32-7	F	·
2022 24	E modes 1.1	Jinhort De	l. 17			
2023-24 season				0.0	DC	1
Oct. 16, 2023	17	529 140	15	0-0 7 1	PS	1
Dec. 4, 2023	25	168	 10	7-1		1
Jan. 8, 2024	19	386	19 24	13-2		1
Jan. 15, 2024	24	 1/11	24	14-3		2
Feb. 5, 2024	24	141	24	17-5		1

* - indicates date of poll. PS - preseason ranking. F - final ranking.

TO 1.000-POINTS & BEYOND

Below is the list of current Aztecs who have scored 700 or more points in their college careers.

Rk.	Player	Points (at SDSU)
1.	Darrion Trammell	1,560 (550)
2.	Micah Parrish	1,153 (536)
3.	Jaedon LeDee	1,061 (769)
4.	Lamont Butler	886 (886)
5.	Jay Pal	735 (122)

AZTEC SINGLE-SEASON DOUBLE DOUBLES

Below is the list of the most Aztec single-season double doubles since the start of the 1975-76 season.

Rk.	Player	Year	No.
1.	Kawhi Leonard (So.)	2010-11	23 23
	Michael Cage (Sr.)	1983-84	23
11.	Jalen McDaniels (So.)	2018-19	11
	Gerald Murray (Sr.)	1986-87	11
13.	Marcus Slaughter	2004-05	10
	Roy Kruiswyk (Sr.)	1997-98	10
	Keith Smith (Jr.)	1981-82	10
	Michael Cage (So.)	1981-82	10
	Michael Cage (Fr.)	1980-81	10
	Eddy Gordon (So.)	1979-80	10
	Jaedon LeDee (Sr.)	2023-24	9

AZTECS IN THE NCAA TOP-100 (through Feb. 11)

TEAM RANKINGS

Three-Point Percentage Defense (No. 33)	
W/L Percentage (No. 36)	
Free Throws Made per Game (No. 39)	16.4
Field Goal Percentage Defense (No. 49)	411
Free Throw Attempts per Game (No. 53)	22.2
Scoring Margin (No. 62)	+8.5
Scoring Defense (No. 62)	67.3
Turnover Margin (No. 74)	
Rebound Margin (No. 81)	+3.6/g
Steals per Game (No. 88)	
Turnovers Forced per Game (No. 92)	13.08
Free throw Percentages (No. 92)	
•	

PLAYER RANKINGS Lamont Butler (Guard)

Assist-to-Turnover Ratio (No. 91).....2.30:1 Jaedon LeDee (Forward) Points per Game (No. 28) 20.0 Offensive Rebounds per Game (No. 32) 3.22

2021-22 - Horizon League All-Defensive Team

- In the GCU game passed the 1,000-career point milestone (1,153 total entering the Colorado State game).
- Is one of six active players, who began their career in 2020-21, with at least 1,150 points, 585 rebounds and 155 steals in their careers.
- At UCSD (12/1) recorded first double double as an Aztec (15 pts, 10 rebs) & the fifth of his career, but it was the first in a winning effort.
- Averaged 6.3 points and 5.0 rebounds per game in the NCAA Tournament with shooting splits of 29.3 pct. FG (12-of-41), 29.3 pct. 3PFG (7-of-26) and 70.0 pct. FT (7-of-10).
- In 10 true road games last year, averaged 8.2 pts on 44.8 percent shooting, including 50.0 percent from the bonus distance.
- Five 3-pointers vs. Cal State Fullerton (11/6) matches a single game career-high.
- Hit the game-winner against UC Irvine (11/29/22) when he drained a 3-pointer from the corner with 2.4 seconds left, putting the Aztecs up 71-69 to seal a 72-69 victory & a game-winning layup vs. the Anteaters (12/9/23) with 11 seconds to play in a 63-62 victory.
- In 25 games as an Aztec in which he's hit multiple 3-pointers, the team is 21-4 and he is shooting 49.0 percent from the floor (101-of-206) and .488 (60-of-123) from beyond the arc.
- In the 33 games in which he has grabbed at least four rebounds, the Aztecs are 27-6.

Senior Guard Lamont Butler

2023-24: 9.3 points, 2.2 rebounds, 3.2 assists, 43.9 FG%, 31.3 FG%, 50.0 FT%

MW: 10.9 points, 2.4 rebounds, 2.8 assists, 50.0 FG%, 33.3 3FG%, 62.5 FT%

Career: 7.5 points, 2.2 rebounds, 2.6 assists, 41.5 FG%, 32.6 3FG%, 66.2 FT%

2023-24 - Preseason All-Mountain West

2023 - NCAA All-Tournament Team, NCAA South Regional All-Tournament Team, Mountain West All-Defensive Team, Third-team All-Mountain West

2021-22 - Mountain West All-Defensive Team, Paycom Wooden Legacy All-Tournament Team

- . Knocked down two game-winning buzzer-beaters in 2022-23: at New Mexico & vs. Florida Atlantic to send the Aztecs to the national
- The only player in Final Four history to hit a game-winning buzzer beater, when his team was trailing.
- In eight career NCAA tournament games, has 67 points (8.4 ppg), 28 rebounds (3.5 rpg) and 24 assists (3.0 apg) in 24.5 minutes.
- In his first two seasons, 55 total games, had 12 double figure scoring games, versus 25 in his last 63 games.
- Recorded career-highs in rebounds (7) and assists (7) vs. UNLV (Feb. 11, 2023).
- The team is 92-26 in games in which he has played and is 69-20 in his starts.
- In MW games last year, he averaged 8.6 pts. on 56-of-142 (39.4percent) from the field, 20-of-59 (33.9 percent) from beyond the arc and 23-of-28 (82.1 percent) from the line.
- With 23 points without a turnover vs. Wyoming (1/7/22 & 1/23/24), is the sixth Aztec, since the inception of the Mountain West, to score at least 23 points without turning the ball over and is the third Aztec to do it multiple times (also: Xavier Thames & Aerick Sanders).
- Since the start of the Dutcher/Fisher era (1999-00) he is just the second Aztec to have four steals and a 6:1 assist-to-turnover ratio in a game (also Deandre Moore vs. Wyoming on March 1, 2001). He did it in the season opener vs. Cal State Fullerton (11/7).
- Dished out six assists without a turnover at Stanford (11/15/22) & at Grand Canyon (12/5/23).
- When he totals at least four assists and one or fewer turnovers, the team is 15-1 and all those wins have come when he starts.
- In games in which he has one or fewer turnovers San Diego State has a 51-10 record & in games in which he has started and recorded one or fewer turnovers, SDSU is 33-8.
- Has 17 games of three or more steals and in those contests San Diego State has an 16-1 record.
- SDSU has won 24 of its last 26 games in which Butler has shot at least 50.0 percent and for his career the Aztecs are 40-6 when he makes at least half of his field goal attempts.
- Was the only Aztec true freshman (2020-21) to start back-to-back games since Nathan Mensah on March 15 & 16, 2019 and is just the third freshman in the last five seasons to start a game for SDSU (Matt Mitchell & Nathan Mensah).
- Scored a then-best 16 points (6-of-6 FG & 3-of-3 3FG) vs. Georgetown in the semifinal of the Paycom Wooden Legacy (the first SDSU player in 26 seasons to post a perfect night shooting from the field with at least six field goal attempts and at least three 3-point field goal attempts).

Senior Guard Darrion Trammell

2023-24: 8.0 points, 2.2 rebs, 2.5 assists, 39.1 FG%, 29.6 3FG%, 79.2 FT%

MW: 8.4 points, 2.6 rebounds, 2.4 assists, 43.7 FG%, 29.6 3FG%, 82.4 FT%

Career: 13.7 points, 3.0 rebounds, 3.9 assists, 39.3 FG%, 32.9 3FG%, 81.5 FT%

2023 - South Region Most Outstanding Player, NCAA South Regional All-Tournament Team, MW Player of the Week

2021-22 - 1st-team NABC All District 6, 1st-team All-WAC, WAC All-Defensive Team, WAC All-Tournament Team

- Is the only active player to have scored at least 1,560 points, dished out at least 445 assists, had 195 steals, and committed no more than 255 turnovers since the start of the 2020-21 season.
- When he totals at least four assists in a game, his team is 50-16, but as an Aztec he is 21-4 when he does it.
- In four games in the South Regional, averaged 12.8 points, 4.0 rebounds w/a .413 shooting percentage, including .381 from the bonus distance & hit the game winning FT to send SDSU to the Final Four.
- Can play both point and shooting guard, score from all three levels & in 114 career games, has 76 in which he has scored at least 10 points and his team is 52-24 in those contests.
- In six NCAA Tournament games last year, averaged 11.5 points, 3.7 rebounds and 0.8 assist per game.
 Scored 19 points (6.3 avg.) with 8 rebounds (2.7 avg.) in the Mountain West Tournament (3 games).
- Versus Cal State Fullerton (11/7/22) became the first Aztec to shoot at least .857 (6-of-7 FG), with a minimum six made field goals, in an SDSU debut since the start of the 1996-97 season.
- The only player in the MW with at least 110 assists, at least 46 steals, and no more than 59 turnovers in 2022-23.
- One of eight active players in Division I, since the start of the 2020-21 campaign, who has shot at least 81.5 percent from the line with a minimum of 495 attempts.
- Only active player in the nation to score at least 1,560 points, while shooting at least 39.0 percent, getting 195 steals and dishing out at least 445 assists since the start of 2020-21.
- Only active player under 5' 11" in the nation, who since the start of 2020-21 has at least 445 assists, 195 steals and 16 blocked shots.
- One of four players in Division I who totaled at least 539 points, dished out at least 157 assists and had a 1.73:1 assist-to-turnover ratio and if you add his 5-10 height to the mix, he is the only player to accomplish those statistics in 2021-22.

2023	-24 SAN DIEGO	STATE	ALPHAB	ETICAL R	OSTER					
Most R	ecent Division I Se	ason								
No.	Name	Pos.	Ht.	Wt.	Yr.	Exp.	PPG	RPG	APG	Hometown (High School/Previous School)
2	Cade Alger	F	6-9	196	*Sr.	SQ	7.4	3.6	0.6	Oakdale, Calif. (Ripon Christian High/Seattle U)
5	Lamont Butler	G	6-2	205	Sr.	3L	8.7	2.7	3.2	Moreno Valley, Calif. (Riverside Poly High)
21	Miles Byrd	G	6-7	185	So.	SQ	4.3	0.5	1.5	Stockton, Calif. (Lincoln High)
10	B.J. Davis	G	6-2	165	Fr.	HS				Modesto, Calif. (Modesto Christian High)
0	Magoon Gwath	F	7-0	190	Fr.	HS				Euless, Texas (Veritas Prep (Ca.))
40	Miles Heide	F	6-10	224	Fr.	HS				North Bend, Wash. (Mount Si High)
11	Demarshay Johnson	Jr. F	6-10	205	So.	SQ	0.9	0.6	0.1	Oakland, Calif. (Salesian College Prep)
8	Cameron Lawin	G	6-3	180	R-Fr.	RS				Chicago, Ill. (Orr Academy)
13	Jaedon LeDee	F	6-9	240	*Sr.	1L	7.9	5.3	0.9	Houston, Texas (The Kincaid School/Ohio State/TCU)
32	Desai Lopez	G	6-3	195	Jr.	TR				Fremont, Calif. (Saint Francis High/College of San Mateo)
4	Jay Pal	F	6-9	185	*Sr.	TR	^12.3	6.9	1.4	Omaha, Neb. (Omaha Central High/Jacksonville State/Campbell)
3	Micah Parrish	G/F	6-6	195	Sr.	1L	7.4	3.6	0.6	Detroit, Mich. (River Rouge High/Oakland University)
42	Ryan Raad	G	6-5	190	Fr.	HS				La Crescenta, Calif. (Crescenta Valley High)
25	Elijah Saunders	F	6-8	225	So.	SQ	0.9	1.1	0.5	Phoenix, Ariz. (Sunnyslope High)
24	Ryan Schwarz	G	6-1	175	Jr.	HS				Orinda, Calif. (Miramonte High)
12	Darrion Trammell	G	5-10	175	*Sr.	1L	9.8	2.4	2.9	Marin City, Calif. (St. Ignatius High/CCSF/Seattle U)

^{3.2} ^ - Stats from the final full season at his previous Division I institution. * - utilizing the extra year of eligibility offered by the NCAA due to COVID-19. + - Will sit out the 2021-22 season due to NCAA transfer rules

1.1

Long Beach, Calif. (St. Bernard High/Southern California)

2023-24 SAN DIEGO STATE NUMERICAL ROSTER

G

6-6

Reese Waters

212

Sr.

Most R	ecent Division I Se	ason								
No.	Name	Pos.	Ht.	Wt.	Yr.	Exp.	PPG	RPG	APG	Hometown (High School/Previous School)
0	Magoon Gwath	F	7-0	190	Fr.	HS				Euless, Texas (Veritas Prep (Ca.))
2	Cade Alger	F	6-9	196	*Sr.	SQ	0.7	0.2	0.0	Oakdale, Calif. (Ripon Christian High/Seattle U)
3	Micah Parrish	G/F	6-6	195	Sr.	1L	7.4	3.6	0.6	Detroit, Mich. (River Rouge High/Oakland University)
4	Jay Pal	F	6-9	185	*Sr.	TR	^12.3	6.9	1.4	Omaha, Neb. (Omaha Central High/Jacksonville State/Campbell)
5	Lamont Butler	G	6-2	205	Sr.	3L	8.7	2.7	3.2	Moreno Valley, Calif. (Riverside Poly High)
8	Cameron Lawin	G	6-3	180	R-Fr.	RS				Chicago, Ill. (Orr Academy)
10	B.J. Davis	G	6-2	165	Fr.	HS				Modesto, Calif. (Modesto Christian High)
11	Demarshay Johnson	ı Jr. F	6-10	205	So.	SQ	0.9	0.6	0.1	Oakland, Calif. (Salesian College Prep)
12	Darrion Trammel	l G	5-10	175	*Sr.	1L	9.8	2.4	2.9	Marin City, Calif. (St. Ignatius High/City College of San Francisco/Seattle U)
13	Jaedon LeDee	F	6-9	240	*Sr.	1L	7.9	5.3	0.9	Houston, Texas (The Kincaid School/Ohio State/TCU)
14	Reese Waters	G	6-6	212	Sr.	TR	^9.8	3.2	1.1	Long Beach, Calif. (St. Bernard High/Southern California)
21	Miles Byrd	G	6-7	185	So.	SQ	4.3	0.5	1.5	Stockton, Calif. (Lincoln High)
24	Ryan Schwarz	G	6-1	175	Jr.	HS				Orinda, Calif. (Miramonte High)
25	Elijah Saunders	F	6-8	225	So.	SQ	0.9	1.1	0.5	Phoenix, Ariz. (Sunnyslope High)
32	Desai Lopez	G	6-3	195	Jr.	TR				Fremont, Calif. (Saint Francis High/College of San Mateo)
40	Miles Heide	F	6-10	224	Fr.	HS				North Bend, Wash. (Mount Si High)
42	Ryan Raad	G	6-5	190	Fr.	HS				La Crescenta, Calif. (Crescenta Valley High)

^{^ -} Stats from the final full season of competition at previous Division I institution * - Utilizing extra year of eligibility offered by the NCAA due to COVID-19

Head Coach: Brian Dutcher (Minnesota, 1982), Seventh Season (25th Season Overall at SDSU)

Assistant Coaches: David Velasquez (San Diego State, 2007), 11th Season (22nd Season Overall at SDSU)

Chris Acker (Chaminade, 2004), Fifth Season (Fifth Season Overall at SDSU) JayDee Luster (Wyoming, 2011) Third Season (Third Season Overall at SDSU) Mark Fisher (Michigan, 2001), 11th Season (22nd Season Overall at SDSU) Matt Soria (San Diego State, 2002), 17th Season (24th Season Overall at SDSU) Aguek Arop (San Diego State, 2022), First Season (First Season Overall at SDSU) Ali Tavakol (San Diego State, 2022) Second Season (Second Season Overall at SDSU)

Graduate Assistant: Assistant Director of Athletic Medicine: Sergio Ibarra (Alfred University, 2006), Eighth Season (Eighth Season Overall at SDSU) **Assistant Director of Strength & Conditioning:** Daniel Marshall (Arizona, 2008), First Season (First Season Overall at SDSU)

Assistant A.D. - Director of Operations:

PRONUNCIATIONS

Assistant to the Head Coach:

Director of Player Development:

Cade Alger Miles Heide Jaedon LeDee Micah Parrish Elijah Saunders **Darrion Trammell** AL-jer (like Alger Hiss) HIGH-dee JAY-den LUH-dee MIKE-uh ee-LIE-zhah SAWN-ders DAIRY-on truh-MEL

Magoon Gwath Ryan Raad Cam Lawin Desai Lopez Ryan Schwarz MAH-goon GA-wath lah-WEEN DEH-sigh SH-war-zz

SDSU BROADCAST ROSTER

San Diego State vs. Colorado State | Steve Fisher Court at Viejas Arena | San Diego, Calif. | Feb. 13, 2024



0 Magoon Gwath

Forward 7-0. 190. Freshman - HS Euless, Texas Veritas Prep (Calif.)

PPG: - RPG: - APG: FG%: - 3FG: - FT%:



2 Cade Alaer

Forward 6-9, 196, Senior - SQ Ripon, Calif. Ripon Christian High/Seattle U


PPG: **0.5** RPG: **0.5** APG: **0.3** FG%: 0.0 3FG%: 0.0 FT%: 100



3 Micah Parrish

Guard 6-6, 195, Senior - 1L Detroit, Mich. River Rogue High/Oakland

PPG: 10.3 RPG: 4.1 APG: 1.8 FG%: 41.9 3FG%: 32.4 FT%: 73.0



4 Jay Pal

Forward 6-9, 185, Senior - TR Omaha, Neb. Omaha Central High/Campbell

PPG: **5.1** RPG: **3.5** APG: **0.7** FG%: **49.3** 3FG%: **39.1** FT%: **76.5**



5 Lamont Butler

Guard 6-2, 205, Senior - 3L Moreno Valley, Calif. Riverside Poly High

PPG: 9.3 RPG: 2.2 APG: 3.2 FG%: **43.9** 3FG%: **31.3** FT%: **50.0**



10 **BJ Davis**

Guard 6-2, 165, Freshman - HS Modesto, Calif. Modesto Christian High

PPG: 1.0 RPG: 0.5 APG: 0.1 FG%: **8.3** 3FG%: **10.0** FT%: **71.4**



#11 Demarshay Johnson Jr.

6-10, 205, Sophomore - SQ Oakland, Calif. Salesian College Prep

PPG: **0.5** RPG: **1.2** APG: **0.1** FG%: **50.0** 3FG%: - FT%: **0.0**



12 Darrion Trammell

5-10, 175, Senior - 1L Marin City, Calif. Saint Ignatius High/Seattle U

PPG: **8.0** RPG: **2.2** APG: **2.5** FG%: **39.1** 3FG%: **29.6** FT%: **79.2**



13 Jaedon LeDee

Forward 6-9, 240, Senior - 1L Houston, Texas The Kinkaid School/Ohio State/TCU

PPG: 20.0 RPG: 8.6 APG: 1.5 FG%: **54.9** 3FG%: **38.7** FT%: **73.9**



14 Reese Waters

Guard 6-6, 212, Junior - TR Long Beach, Calif. St. Bernard High/Southern California PPG: 11.6 RPG: 3.8 APG: 1.3 FG%: 43.9 3FG%: 43.0 FT%: 92.7



21 Miles Byrd

Guard 6-7, 185, Sophomore - SQ Stockton, Calif. Lincoln High

PPG: 4.2 RPG: 2.5 APG: 0.7 FG%: **36.7** 3FG%: **26.0** FT%: **85.0**



25 Elijah Saunders

Forward 6-8, 225, Sophomore - SQ Phoenix, Ariz. Sunnyslope High


PPG: 6.2 RPG: 4.0 APG: 1.0 FG%: 41.9 3FG%: 30.4 FT%: 95.8



40 Miles Heide

Forward 6-10. 224. Freshman - HS North Bend, Wash. Mount Si High

PPG: 2.3 RPG: 2.3 BPG: 0.1 FG%: **65.8** 3FG%: **0.0** FT%: **33.3**



Head Coach

Brian Dutcher 7th season (169-53, 88-29 MW)

USA Today National Coach of the Year 2x NABC Division I District 17 Coach of the Year USBWA District IX Coach of the Year 2x MW Coach of the Year Naismith Coach of the Year Finalist



Assistant Coach

Chris Acker 5th season (126-29, 66-15 MW) Offensive emphasis

9th season as a Division 1 AC In 6 seasons as HC at Citrus College (92-9), and led Citrus to a California state title



Assistant Coach

JavDee Luster 3rd season (73-22, 35-11 MW) Recruiting emphasis 8th season as a Division I AC




Assistant Coach

Dave Velasquez

11th season (274-91, 143-46 MW) Defensive emphasis 22nd season overall at SDSU

In 2002-03 was a student manager, then head manager, walk-on, scholarship athlete, director of player development and





BRIAN DUTCHER

Head Coach Seventh Season ◆ 25th Season Overall at SDSU ◆ Minnesota, 1982

Brian Dutcher enters his seventh season as head coach after leading the Aztecs to six Mountain West title games, their conference-high 11th, 12th, 13th, 14th, 15th and 16th Mountain West titles and four trips to the NCAA tournament, including a run to the 2023 national championship game.

Dutcher, who ascended to head coach following Steve Fisher's retirement announcement on April 11, 2017, was on The Mesa for all of Fisher's 18 seasons. He held the title of associate head coach/head coach in waiting for six years and is the program's 15th head coach.

Over the course of his 24 years at San Diego State, Dutcher has helped the Aztecs reach the postseason 17 times, including 12 trips to the NCAA tournament, win a conference-best 16 Mountain West titles and record 18 seasons of at least 20 victories. He is the only coach in the 102-year history of San Diego State men's basketball to win at least 20 games in each of his first six seasons and his 151 victories are the most of any first-time Division I head coach who began at their current institution since the start of the 2017-18 season.

His .763-win percentage (151-47) entering the 2023-24 season is the best in program history, as is his .550-win percentage (11-9) against top-25 opposition.

In 2017-18, Dutcher's first roster as head coach featured a pair of seniors, Trey Kell and Malik Pope, that had won multiple league titles and had NCAA tournament experience. The Aztecs won six consecutive games to end the regular season and captured the program's 11th crown, the Mountain West tournament title, and returned to the NCAA tournament. Dutcher was the only first-year head coach to guide his team to the 2018 NCAA tourney and one of six to have won at least 20 games. SDSU finished the campaign with a 22-11 record, with the 22 wins representing the most by a first-year Aztec men's basketball head coach and the second-most among first-year coaches that season.

The 2018-19 season saw the Aztecs return to the Mountain West championship game after twice defeating nationally ranked Nevada, including a 65-56 victory over the Wolf Pack in the semifinal of the MW tournament. The team was 21-13, the 13th consecutive season with at least 19 victories.

In 2019-20, his squad ripped off a program-record 26 straight wins to open the season and peaked, for eight weeks, at No. 4 in both the AP and Coaches top-25 polls, before finishing the regular season at No. 6. The Aztecs went 30-2 on the year, including 17-1 in Mountain West play and Dutcher earned USA Today National Coach of the Year, Mountain West Coach of the Year (in both the coaches and media polls), NABC Division I District 17 Coach of the Year and USBWA District IX Coach of the Year. In addition, he was a finalists for the 2020 Werner Ladder Naismith Men's College Coach of the Year Award.

In program history, the team's 30 wins are the fifth most and its two defeats are the fewest. SDSU's 17 wins in MW play are the most in program history. Its one loss in league action is the fewest in the Aztecs' Division I era and equals the fewest since 1926-27, when it moved from junior college to the National Association of Intercollegiate Athletics (NAIA). San Diego State opened the 2019-20 league slate with a 15-game winning streak also which set a Mountain West record.

Led by junior guard and consensus All-American Malachi Flynn, who would be a first-round selection of the NBA Toronto Raptors, the team won the Continental Tires Las Vegas Invitational with a blowout victory over Creighton and a 16-point comeback win against Iowa in the championship game. In addition, the Aztecs handed Utah a 28-point loss in the Basketball Hall of Fame Classic, three days after the Utes beat No. 6 Kentucky.

In the COVID-affected season of 2020-21, the Aztecs were once again the cream of the Mountain West crop posting a 23-5 record, including a 14-3 mark in league play. San Diego State earned the league's regular season and tournament crowns an in the NCAA tournament were a 6-seed. For the second consecutive campaign, Dutcher was named Coach of the Year of both the Mountain West and NABC Division I District 17.

The Aztecs opened 2020-21 with a win over No. 22 UCLA and later won at No. 23 Arizona State. The team reached the MW title game for the fourth straight season earning a measure of revenge in the championship game, defeating Utah State, 68-57, which had had knocked them off in the previous two league title games.

The team was led by seniors Matt Mitchell and Jordan Schakel, who became the 34th and 35th players in program history, respectively, to score 1,000 points in their careers. Mitchell was named an honorable-mention AP All-American honors, Mountain West Player of the Year, first-team All-Mountain West, Mountain West All-Defensive Team, NABC first-team All-District 17, USBWA first-team All-District IX, Basketball Times West Coast All-District Team, Mountain West Tournament Most Valuable Player, Mountain West All-Tournament Team and was the sixth player, and first Aztec, in Mountain West history to earn Player of the Year & Tournament MVP in the same year. Schakel was second-team All-Mountain West, NABC second-team All-District 17 and a Mountain West All-Tournament Team honoree.

The 2021-22 campaign demonstrated that despite losing its top three scorers from the previous

season, the Aztecs reload while other programs rebuild. For the fifth consecutive year, Dutcher guided the Aztecs to 20-plus wins (23-9), and a bid to the NCAA tournament, the third since taking the helm of the program. If not for the cancellation of the 2020 NCAA tournament, SDSU, which was projected to be a No. 1 or No. 2 seed with a 30-2 record, the 2021-22 season would have marked the program's third straight, and fourth overall, NCAA appearance under Dutcher.

San Diego State authored a 79-49 dismantling of No. 20 Colorado State at Viejas Arena, the worst beating SDSU has ever handed to a ranked opponent, and a 63-58 win over the No. 23 Rams in the semifinal of the Mountain West Championship. Entering 2022-23, Dutcher was 5-0 against top-25 opponents in Viejas Arena and 9-6 overall against ranked teams.

Matt Bradley, a transfer from California, slipped seamlessly into the Aztecs offense, led the team in scoring, 16.9 points per game, and was named the Mountain West Newcomer of the Year, first-team All-Mountain West, second team NABC All-District 17 and earned both ESPN and NCAA March Madness National Player of the Week honors. In addition, sophomore guard Lamont Butler was a Mountain West All-Defensive Team designee and Chad Baker was the league's sixth man of the year.

The years leading to 2022-23 set the stage for men's basketball history. Following its 15th and 16th Mountain West Crowns, San Diego State earned a No. 5-seed in the NCAA Tournament and began the most epic run in program history. In its 10th appearance in the last 13 NCAA Tournaments, the Aztecs ended five multi-game win streaks in snapping the College of Charleston's 10-game win streak in the NCAA First Round and Furman's seven-game win streak in the second round. It then ended No. 1/2 Alabama's five-game win streak in the Sweet 16, Creighton's three-game win streak in the Elite 8 and Florida Atlantic's 11-game win streak in the Final Four.

Brian Dutcher Year-By-Year (Division I Only)

34-Season Career Totals

			rall	Confe	erence	
Year	School (Position)	W-L	Pct.	W-L	Pct.	Postseason/Championships
10 Seasons	at Michigan (AC)	233-98	.704	111-67	.624	8 NCAAs, 10 Postseason Appearances, NCAA Champion (1989), NCAA Runner Up (1992, 93)

		Ove	rall	Confe	rence	
Year	School (Position)	W-L	Pct.	W-L	Pct.	Postseason/Championships
1999-00	SDSU (Asst. HC)	5-23	.179	0-14	.000	
2000-01	SDSU (Asst. HC)	14-14	.500	4-10	.286	
2001-02	SDSU (Asst. HC)	21-12	.636	7-7	.500	NCAA 1st round; MW Tournament
2002-03	SDSU (Asst. HC)	16-14	.533	6-8	.429	NIT second round
2003-04	SDSU (Asst. HC)	14-16	.467	5-9	.357	
2004-05	SDSU (Asst. HC)	11-18	.379	4-10	.286	
2005-06	SDSU (Asst. HC)	24-9	.727	13-3	.813	NCAA 1st Round; MW RS, Tournament
2006-07	SDSU (Asst. HC)	22-11	.667	10-6	.625	NIT 2nd Round
2007-08	SDSU (Asst. HC)	20-13	.606	9-7	.563	NIT 1st Round
2008-09	SDSU (Asst. HC)	26-10	.722	11-5	.688	NIT Semifinals
2009-10	SDSU (Asst. HC)	25-9	.735	11-5	.688	NCAA 1st Round; MW Tournament
2010-11	SDSU (Asst. HC)	34-3	.919	14-2	.875	NCAA Sweet 16; MW RS, Tournament
2011-12	SDSU (HCIW)	26-8	.765	10-4	.714	NCAA 2nd Round; MW RS
2012-13	SDSU (HCIW)	23-11	.676	9-7	.563	NCAA 3rd Round
2013-14	SDSU (HCIW)	31-5	.861	16-2	.889	NCAA Sweet 16; MW RS
2014-15	SDSU (HCIW)	27-9	.750	14-4	.778	NCAA 3rd Round; MW Co-RS
2015-16	SDSU (HCIW)	28-10	.737	16-2	.889	NIT Semifinals; MW RS
2016-17	SDSU (HCIW)	19-14	.576	9-9	.500	
18 Seasons	as Asst. Coach	386-209	.648	168-114	.596	8 NCAAs, 13 Postseason Appearances
2017-18	SDSU (HC)	22-11	.667	11-7	.611	NCAA 1st Round; MW Tournament
2018-19	SDSU (HC)	21-13	.617	11-7	.611	
2019-20	SDSU (HC)	30-2	.966	17-1	.944	MW Regular Season (postseason canceled)
2020-21	SDSU (HC)	23-5	.821	14-3	.824	NCAA 1st Round, MW RS & Tournament
2021-22	SDSU (HC)	23-9	.719	13-4	.765	NCAA 1st Round
2022-23	SDSU (HC)	32-7	.821	15-3	.833	NCAA title game, MW RS & Tournament
2023-24	SDSU (HC)	18-6	.750	7-4	.636	
6+ Seasons	as SDSU HC	169-53	.761	88-29	.759	4 NCAA, 6 MW Titles
24 Seasons	at SDSU	555-262	.679	256-143	.642	12 NCAAs, 17 Postseason Appearances
		Overall		Confe	rence	
		W-L	Pct.	W-L	Pct.	Postseason

21 NCAAs, 27 Postseason Appearances

Points

2 vs. Saint Katherine (12/19/23) Season 6 vs. Wyoming (1/30/21) Career

Rebounds 8 4 1

2 vs. Saint Katherine (12/19/23) 2 vs. Saint Katherine (12/19/23) Career 2 vs. Occidental (12/2/22) 2 at Air Force (1/24/21)

Assists

1 vs. Saint Katherine (12/19/23) Season 1 vs. Saint Katherine (12/19/23) Career

Field Goals

Career

2 vs. Wyoming (1/30/21) 2 at Air Force (1/24/21)

Field Goals Attempted

5 vs. Saint Katherine (12/19/23) 5 vs. Saint Katherine (12/19/23) Career

Three-Point Field Goals

Season

1 vs. Occidental (12/2/22) Career

1 vs. Cal State Fullerton (11/7/22)

Three-Point FG Attempted

2 vs. Saint Katherine (12/19/23) 2 vs. Saint Katherine (12/19/23)

> 2 vs. Occidental (12/2/22) 2 vs. Long Beach State (11/30/21)

Free Throws

2 vs. Saint Katherine (12/19/23) 2 vs. Saint Katherine (12/19/23) Career

2 vs. Wyoming (1/30/21)

Free Throws Attempted

2 vs. Saint Katherine (12/19/23) 2 vs. Saint Katherine (12/19/23) Career 2 vs. Wyoming (1/30/21)

2 at Air Force (1/24/21)

Steals

Season Career 1 vs. Long Beach State (11/30/21)

1 vs. Georgetown (11/25/21)

Blocked Shots

Season Career

1 vs. UNLV (1/24/22)

Minutes Played

7:50 vs. Saint Katherine (12/19/23) Season 7:50 vs. Saint Katherine (12/19/23) Career



2 • CADE ALGER (AL-ier)

FORWARD • 6-9 • 196 • SENIOR - SQ OAKDALE, CALIF. (RIPON CHRISTIAN HIGH/SEATTLE U)

SDSU Record: 27-2 (.931) MW Record: 14-0 (1.000)

Quick Hits

- Earned a scholarship prior to 2023-24 after three years (24 appearances in the last three seasons) as a non-scholarship player.
- Utilizing the NCAA's offer of an additional year of eligibility due to the COVID-19 pandemic.
- His .833 field goal percentage (5-of-6), without minimums applied, was the highest on the squad in 2020-21.

As a Senior (2023-24 Season)

- Made his season debut vs. Saint Mary's (11/17).
- Logged a season-high two minutes against Point Loma Nazarene (11/27).
- Scored his first points of the season and recorded his first career assist vs. Saint Katherine (12/19).
- Played for two minutes against Fresno State (1/3).
- Appeared for one minute at Air Force (2/6).

As a Junior (2022-23 Season)

- Appeared in a career-high nine contests.
- Knocked down his first career 3-pointer vs. Cal State Fullerton (11/7).
- Scored his second career 3-pointer vs. Occidental, and hauled in 2 rebounds vs. Occidental (12/2).
- Was on the floor for a career-high 5:08 vs. Occidental.
- Attempted one shot vs. UConn (4/3) in the NCAA national championship game.

As a Sophomore (2021-22 Season)

- Appeared in seven games and played a total of 15 minutes, all of the bench.
- Sank 2-of-8 field goal attempts.
- Set single-season bests with a block vs. UNLV (1/24) and two steals, one each vs. Georgetown (11/25) and Long Beach State (11/30).
- Attempted the first three 3-pointers of his career, including a single-game high two vs. Long Beach

As a Redshirt Freshman (2020-21 Season)

- Made his collegiate debut vs. UC Irvine (11/27).
- Saw a season-high 3:44 of action vs. St. Katherine (12/2).
- Recorded his first collegiate points at Air Force (1/22).
- Scored four points and grabbed the first two rebounds of his career at Air Force (1/24).
- Went 2-of-2 from the floor & the line against Wyoming (1/30) to set a career-high w/ 6 pts.
- Scored in back-to-back games (at Air Force 1/22 & 1/24) for the first time in his college career.
- Five consecutive appearances (Jan. 22 at Air Force-to-Feb. 8 vs. San Jose State) are a career-high.

As a Freshman at Seattle U (2019-20 Season)

Utilized his redshirt season.

High School

- A graduate of Ripon (Calif.) Christian High School.
- As a senior averaged 18.0 points, 13.2 rebounds and 3.0 assists (according to MaxPreps.com) and finished his career with more than 1,000 points.
- Led his team to a 20-11 record, 10-2 in Trans Valley League (TVL) play, and a berth in the CIF state tournament in 2018-19 and a two-time first-team All-TVL selection.
- In his senior year (2018-19) was named a first-team Front Row Preps All-Region and CalHiSports.com All-State performer as well as D5 Scholar Athlete of the Year.
- As a junior, led team to the CIF Sac-Joaquin Division 6 Section championship, was named Modesto Bee All-District Team and earned the CIF Sac-Joaquin Sportsmanship Award.
- Named team MVP as a sophomore and senior.

	2023	-24 t	AM	E-R A-	GAN	IF 214	1121	IC2				
Opponent	GS	MP	FG	3FG	FT	O-D-R	PF	TP	Α	TO	S	В
CAL STATE FULLERTON		INJ										
at Brigham Young		INJ										_
LONG BEACH STATE		DNP										
vs. Saint Mary's		1	0-0	0-0	0-0	0-0-0	0	0	0	1	0	0
vs. Washington		DNP										_
vs. California		DNP										
POINT LOMA NAZARENE		2	0-0	0-0	0-0	0-0-0	1	0	0	0	0	0
at UC San Diego		DNP										_
at Grand Canyon		DNP										
UC IRVINE		INJ							_			_
SAINT KATHERINE		8	0-5	0-2	2-2	1-1-2	0	2	_1_	0	0	0
STANFORD		DNP							_			_
at Gonzaga		DNP										_
FRESNO STATE		2	0-0	0-0	0-0	0-0-0	0	0	0	0	0	0
UNLV		DNP										_
at San Jose State		DNP							_			_
at New Mexico		DNP							_			_
NEVADA		DNP										_
at Boise State		DNP										_
WYOMING		DNP										_
at Colorado State		DNT										_
UTAH STATE		DNP							_		_	_
at Air Force			0-0	0-0	0-0	0-0-0	0	0	0	0	0	0
at Nevada		DNP										_
COLORADO STATE									_			_
NEW MEXICO at Utah State												_
									_			_
at Fresno State									_			_
SAN JOSE STATE												—
at UNLV BOISE STATE									_		_	—
DUISE STATE									_		_	—

2022 24 CAME DV CAME CTATICTICS

MISCELLANEOUS STATS/SAN DIEGO STATE RECORD

2023-	24 Season		Career	
Category	Games	SDSU W/L	Games	SDSU W/L
Double-Figure Scoring	0	0-0	0	0-0
15-Point Games	0	0-0	0	0-0
Led SDSU in Scoring	0	0-0	0	0-0
Led SDSU in Rebounding	0	0-0	0	0-0
Led SDSU in Assists	0	0-0	0	0-0
Multiple Three-Pointers	0	0-0	0	0-0
One Turnover or Less	5	5-0	29	27-2

Consecutive Games	Current	Long
Consecutive Games Played	-	5
Without Fouling Out	29	29*
Scoring A Point	-	3
At Least One Three-Pointer	-	2
One Turnover or Less	29	29*

HONORS

2020-21

Academic All-Mountain West

ALGER CAREER STATISTICS

/11-	17 41 711																		
Year	G-GS	MinAvg.	FG-FGA	Pct.	3P-3PA	Pct.	FT-FTA	Pct.	OR	DR	Reb	Avg.	PF-D	AT	TO	BS	ST	Pts	Avg.
20-21	8-0	17-2.1	5-6	.833	0-0	.000	3-5	.600	2	0	2	0.3	1-0	0	1	0	0	13	1.6
21-22	7-0	15-2.1	2-8	.250	0-3	.000	0-0	.000	0	2	2	0.3	1-0	0	1	1	2	4	0.6
22-23	9-0	18-2.0	2-5	.400	2-5	.400	0-0	.000	0	2	2	0.2	2-0	0	0	0	0	6	0.7
23-24	5-0	14-2.8	0-5	.000	0-2	.000	2-2	1.000	1	1	2	0.4	1-0	1	2	0	0	2	0.4
TOTAL	29-0	60-2.1	9-24	.375	2-10	.200	5-7	.714	3	5	8	0.3	5-0	1	4	1	2	25	0.9

Season 17 vs. Cal State Fullerton (11/6/23) 20 at Wright State (3/3/22) 20 vs. Cleveland State (2/26/22)* 20 at Northern Kentucky (2/4/22)*

Rebounds

10 at Nevada (2/9/24) 10 at UC San Diego (12/1/23) Career 12 at West Virginia (11/9/21)* 12 at Milwaukee (2/20/21)*

12 vs. Cleveland State (2/5/21)*

Assists

4 at Nevada (2/9/24) 4 vs. Point Loma Nazarene (11/27/23) 4 vs. Saint Mary's (11/17/23) 4 at Nevada (2/9/24)

Career 4 vs. Point Loma Nazarene (11/27/23) 4 vs. Saint Mary's (11/17/23)

4 at Robert Morris (2/11/22)* 4 vs. Michigan Dearborn (1/24/22)* 4 vs. Ohio Christian (1/7/22)*

4 vs. Cleveland State (3/9/21)* 4 vs. Northern Kentucky (3/8/21)*

Field Goals

6 at UC San Diego (12/1/23) 6 vs. Cal State Fullerton (11/6/23) Career 8 vs. Kennesaw State (12/12/22)

Field Goals Attempted
Season 12 at UC San Diego (12/1/23)
Career 14 vs. Purdue Fort Wayne (2/24/22)*
14 at Northern Kentucky (2/4/22)*

Three-Point Field Goals
Season 5 vs. Cal State Fullerton (11/6/23)
Career 5 vs. Cal State Fullerton (11/6/23) 5 vs. Wright State (2/18/22)*

Three-Point FG Attempted
Season 8 at Colorado State (1/30/24)
Career 10 vs. IUPUI (3/1/22)*

Free Throws

6 vs. Saint Mary's (11/17/23) 11 at Robert Morris (2/13/21)* Season Career

Free Throws Attempted

vs. Saint Mary's (11/17/23) 15 at Robert Morris (2/13/21)*

Steals

4 at Grand Canyon (12/5/23) 4 vs. Cal State Fullerton (11/6/23) Season 4 - 9x; last: at GCU (12/5/23) Career

2 vs. Utah State (2/3/24) 2 vs. Wyoming (1/23/24) 2 vs. Long Beach State (11/14/23) Career 2 - 10x; last vs. Utah State (2/3/24)

Minutes Played
Season 37:52 at Nevada (2/9/24) 48 at Milwaukee (2/20/21)* Career - at Oakland

HONORS

2023-24

Continental Tire Main Event All-Tournament Team

2021-22

Horizon League All-Defensive Team

Horizon League All-Freshman Team Three-Time Horizon League Freshman of the Week



MICAH PARRISH

GUARD/FORWARD • 6-6 • 195 • SENIOR - 1L ROCHESTER, MICH. (RIVER ROUGE HIGH/OAKLAND UNIVERSITY)

SDSU Record: 50-13 (.794) MW Record: 22-7 (.759)

Quick Hits

- First name pronounced MIKE-uh.
- A wing who can score from three levels, plays Aztec-level def. and is an accomplished
- Has two years of eligibility available.

- As a Senior (2023-24 Season)

 Scored in double figures & matched a career high w/ 2 blocks against Long Beach State
- Against Saint Mary's (11/17) recorded four assists for the first time as an Aztec.
- Versus Washington (11/19) reached double figure scoring for the fourth time in five
- Put together his first double-double as an Aztec at UC San Diego (12/1)
- Made the game winning shot with 11 seconds left to beat UC Irvine (12/9).
- Reached double figures for the seventh time in nine games at San Jose State (1/9).
- Matched a career-high with two blocks against Wyoming (1/23) and Utah State (2/3).
- Scored 14 points in consecutive games against Utah State (2/3) and at Air Force (2/6).

- As a Junior (2022-23 Season)

 Hit the game-winner against UC Irvine (11/29) when he drained a 3-pointer from the corner with 2 seconds left, putting the Aztecs up 71-69 to seal the win.
- Set season-best in points (19), field goals (8) and matched a season-high with 13 field goal attempts (13) vs. Kennesaw State (12/12).
- Is the second Aztec (also: Winston Shepard) since at least 1999-00 to go scoreless from the floor, but be successful on at least 7 free throws without a miss (at Air Force, 1/21).
- Scored 1'6 points (6-for-11 FG, 2-for-5 3PFG) with 6 rebounds off the bench vs. Furman in the NCAA Second Round, including 14 in the first half.

As a Sophomore at Oakland (2021-22 Season)

<u>Horizon League Rankings:</u> No. 6 in steals per game, No. 7 in free-throw percentage, No. 8 in steals, No. 8 in minutes per game, No. 9 in free throws, No. 15 in minutes

- NCAA Rankings: No. 105 in steals per game, No. 115 in steals, No. 122 in minutes per game, No. 154 in free-throw percentage, No. 285 in free throws, No. 314 in minutes

 Reached double figure scoring in 19 games, including three times reaching a career high 20 points at Northern Kentucky (2/4), Cleveland State (2/26) and at Wright State
- Recorded two double doubles 10 points and 12 rebounds at West Virginia (11/9) and 15 points and 11 rebounds at Bowling Green (12/7).
- Shot at least 40.0 percent in 17 contests and 50.0 percent or better in 12 games.
- His 179 rebounds were the second most on the squad.
- Grabbed at least five boards in 20 games and the Golden Grizzlies were 14-6 in those contests.
- Among 13 games with multiple assists, Oakland was 11-2 in those contests.
- Would have been the fourth player in the MW in 2021-22 to have scored 363 points, dished out 43 assists, and totaled 51 steals. Add in his 179 rebounds and he is one of two and the only one who will compete in the Mountain West in 2022-23.

	2023	-24 (JAMI	c-R.I-	GAN	VE 219	1121	IC2				
Opponent	GS	MP	FG	3FG	FT	O-D-R	PF	TP	Α	TO	S	ı
CAL STATE FULLERTON	*	21	6-8	5-6	0-2	0-6-6	4	17	3	-1	4	-
at Brigham Young	*	27	2-4	1-3	0-1	0-6-6	5	5	1	4	1	
LONG BEACH STATE	*	36	5-10	1-4	2-4	0-5-5	1	13	2	0	2	
vs. Saint Mary's	*	31	2-7	1-3	6-7	0-5-5	1	11	4	1	1	_
vs. Washington	*	37	4-7	2-4	5-5	0-1-1	3	15	3	2	2	- (
vs. California	*	34	3-9	1-1	1-3	0-3-3	3	8	1	0	2	
POINT LOMA NAZAREN		25	2-6	1-3	0-0	1-4-5	3	5	4	1	0	_(
at UC San Diego	*	36	6-12	2-5	1-1	5-5-10	2	15	1	2	2	_(
at Grand Canyon	*	31	3-10	3-7	1-4	1-2-3	4	10	1	0	4	
UC IRVINE	*	34	4-9	2-5	4-5	1-4-5	3	14	3	1	1	- (
SAINT KATHERINE	*	18	3-9	0-4	1-1	0-2-2	2	7	1	2	1	
STANFORD	*	30	4-9	1-4	1-3	2-3-5	4	10	3	0	2	_(
at Gonzaga	*	16	1-6	0-3	0-0	0-1-1	2	2	1	0	0	
FRESNO STATE	*	28	5-9	1-4	0-0	1-6-7	2	_11_	2	_1_	0	_(
UNLV	*	25	5-8	2-5	2-2	1-1-2	2	14	0	1	3	- (
at San Jose State	*	27	5-9	1-4	2-4	0-1-1	4	13	3	0	1	
at New Mexico	*	17	2-7	0-3	2-2	2-3-5	5	6	1	2	0	_(
NEVADA	*	26	2-8	1-5	3-4	2-1-3	3	8	2	_1_	2	_(
at Boise State	*	30	3-7	1-4	0-0	2-3-5	5	7	0	_1_	0	
WYOMING	*	30	3-8	1-5	2-2	0-3-3	2	9	2	0	1	_ :
at Colorado State	*	20	2-8	2-8	3-3	0-3-3	3	9	0	0	0	_ (
UTAH STATE		21	5-11	2-5	2-2	1-1-2	4	14	0	0	1_	
at Air Force	*	27	4-6	2-3	4-4	0-1-1	3	14	2	3	1_	_(
at Nevada	*	38	2-11	1-7	4-4	1-9-10	3	9	4	_1_	0	_(
COLORADO STATE												
NEW MEXICO												
at Utah State												
at Fresno State												
SAN JOSE STATE												
at UNLV												
BOISE STATE												

2022 24 CAME DV CAME STATISTICS

MISCELLANFOUS STATS/SAN DIEGO STATE-OAKLAND RECORD

2023-	24 Season		Career	
Category	Games	SDSU W/L	Games	SDSU/OAK W/L
Double-Figure Scoring	13	12-1	55	36-19
15-Point Games	3	3-0	23	14-9
10-Rebound Games	2	1-1	7	1-6
Double Doubles	1	1-0	5	1-4
Led TEAM in Scoring	1	1-0	7	6-1
Led TEAM in Rebounding	3	2-1	17	6-11
Led TEAM in Assists	4	3-1	8	6-2
Multiple Three-Pointers	9	7-2	43	30-13
One Turnover or Less	18	14-4	79	52-27

Consecutive Games	Current	Lon
Consecutive Games Played	82	82
Scoring A Point	24	5
One Turnover or Less	1	11
-		

As a Freshman at Oakland (2020-21 Season)

Horizon League Rankings: No. 1 in steals, No. 3 in steals per game, No. 9 in minutes, No. 10 in offensive rebounds, No. 11 in rebounds, No. 14 in double doubles NCAA Rankings: No. 34 in steals, No. 82 in steals per game, No. 137 in offensive rebounds, No. 186 in rebounds, No. 212 in minutes, No. 333 in double doubles

Made his college debut at Xavier (11/25) grabbing eight rebounds, dishing out an assist and having three steals with two points.

- Shot over 40.0 percent in 21 games, over 50.0 percent in 19, over 60.0 percent in 15 and 70.0 percent or higher in nine.

Trending

- In home games this season, he is averaging 11.1 points on 46.3% shooting (44-of-95), 4.1 rebounds and 2.0 assists per game.
- In Mountain West games this season, he is averaging 10.4 points, 3.8 rebounds and 1.5 assists per game.
- In 25 games as an Aztec in which he's hit multiple 3-pointers, the team is 21-4 and he is shooting 49.0% from the floor (101-of-206) and 48.8% (60-of-123) from beyond the arc.
- In the 33 games in which he has grabbed at least four rebounds, the Aztecs are 27-6.
- At UCSD (12/1) recorded first double double as an Aztec (15 pts, 10 rebs) & the fifth of his career, but it was the first in a winning effort.

 Is the only active player with at least 1,000 points, 500 rebounds, 130 made 3-pointers and 150 steals in their career in less than 3,500 minutes.

 In road games this season, he is averaging 9.0 points, 4.5 rebounds and 1.4 assists per game.

<u>Pari</u>	RISH C	<u>areer sta</u>	<u> </u>														* - a	t Oakland	
Year	G-GS	MinAvg.	FG-FGA	Pct.	3P-3PA	Pct.	FT-FTA	Pct.	OR	DR	Reb	Avg.	PF-D	ΑT	TO	BS	ST	Pts	Avg.
20-21*	29-27	842-29.0	93-169	.550	15-43	.349	53-75	.707	69	98	167	5.8	79-3	33	32	15	50	254	8.8
21-22*	30-30	1030-34.3	114-259	.440	47-133	.353	88-110	.800	50	129	179	6.0	74-3	43	56	7	51	363	12.1
22-23	39-1	838-21.5	93-246	.378	49-139	.353	55-72	.764	33	108	141	3.6	81-1	25	40	12	27	290	7.4
23-24	24-23	666-27.8	83-198	.419	34-105	.324	46-63	.730	20	79	99	4.1	73-3	44	24	10	31	246	10.3
TOTAL	122-81	3,369-27.6	383-872	.439	145-420	.345	242-320	.756	172	414	586	4.8	307-10	145	152	44	159	1,153	9.5

16 vs. Utah State (2/3/24) Season Career 26 vs. UNC Asheville (3/5/23)*

Rebounds

10 vs. Nevada (1/17/24) eason 12 at Radford (2/25/23)* Career

Assists

3 vs. Long Beach State (11/14/23) Season 5 vs. Tennessee State (1/14/21)+ Career

Field Goals

5 vs. Utah State (2/3/24) Season 11 vs. UNC Asheville (3/5/23)* Career

Field Goals Attempted

6 at San Jose State (1/9/24) Season 6 vs. UC Irvine (12/9/23) 18 vs. UNC Asheville (3/5/23)* Career

Three-Point Field Goals

2 vs. Utah State (2/3/24) 2 vs. Stanford (12/21/23) 2 vs. UC Irvine (12/9/23) 3 vs. Charleston Southern (2/15/23)* Career 3 at Longwood (2/4/23)*

Three-Point FG Attempted

3 vs. Wyoming (1/23/24) 3 vs. UC Irvine (12/9/23) 7 vs. UNC Asheville (3/5/23)* Career 7 at Longwood (2/4/23)* 7 vs. UNC Asheville (1/28/23)*

Free Throws

7 vs. UNLV (1/6/24) 8 vs. Presbyterian (3/1/23)*

Free Throws Attempted

8 vs. UNLV (1/6/24) Season Career 10 vs. Presbyterian (3/1/23)*

<u>Steals</u>

1 at Nevada (2/9/24) 1 at Air Force (2/6/24) 1 vs. Utah State (2/3/24) 1 vs. Wyoming (1/23/24) 1 at Boise State (1/20/24)

1 at Brigham Young (11/10/23) Career 4 vs. Jacksonville (11/23/22)*

Blocked Shots

3 at Air Force (2/6/24) Season 4 vs. Jacksonville (11/23/22)* Career 4 vs. St. Augustine's College (11/7/22)*

Minutes Played

26:07 at Gonzaga (12/29/23) Season 40 at Charleston Southern (1/21/23)* Career

* - at Campbell

+ - at Jacksonville State

FORWARD • 6-9 • 185 • SENIOR - TR OMAHA, NEBRASKA (OMAHA CENTRAL HIGH/JACKSONVILLE STATE/CAMPBELL)

SDSU Record: 18-6 (.750) MW Record: 7-4 (.636)

Quick Hits

- The prototypical Aztec wing with strength, speed and the ability to play above and finish at the rim. In 2022-23 was the only player in Division I who on a minimum of 250 field goal attempts shot at least 58.0 percent from the field and at least 32.5 percent from the bonus distance in a minimum of 75 3-point shot attempts.
- Utilizing the NCAA's offer of an additional year of eligibility due to the COVID-19 pandemic.

As a Senior (2023-24 Season)

- Recorded a game-high two blocks in his first game as an Aztec vs. Cal State Fullerton (11/6).
- Set a season high with three assists while matching a season high with two rebounds against Long Beach State (11/14).
- Set a season-high and led the team with 15 points against UC Irvine (12/9).
- Blocked multiple shots and scored in double figures each for the second time as an Aztec vs. Saint Katherine (12/19).
- Made his most free throws as an Aztec (7) while grabbing six rebounds for the second straight game against UNLV (1/6).
- Grabbed his most rebounds as an Aztec (10) vs. Nevada (1/17).
- Logged steals in consecutive games at Boise State (1/20) and against Wyoming (1/23) after only having one in his first 18 games as an Aztec.
- Scored a season-high 16 points on 100% shooting (5-of-5, 2-of-2 from deep) while grabbing seven rebounds against Utah State (2/3).
- Made a defensive impact, making a season-high three blocks at Air Force (2/6).

As a Senior at Campbell (2022-23 Season)

Big South Rankings: No. 3 in blocks, No. 3 in defensive rebounding, No. 5 in rebounding, No. 8 in offensive rebounding, No. 16 in scoring

NCAA Rankings: No. 59 in blocks per game, No. 63 in blocks, No. 107 in double doubles, No. 175 in rebounds per game, No. 178 in detensive rebounds per game, No. 186 in rebounds, No. 279 in offensive rebounds per game

- A starter in all 32 games in which he appeared.
- Averaged 12.3 points and 6.9 rebounds in 31.1 minutes per game. Shot 58.0 percent (149-of-257) from the floor, including 32.9 percent (26-of-79) from the bonus distance, and 73.4 percent (69-of-94) from the line.
- More than doubled his steals (13-to-30) and quadrupled his blocks (12-to-48) from 2021-22 to
- Shot at least 40.0 percent 30-of-31 games in which he attempted at least one field goal.
- Scored in double figures in 23 games and among them recorded seven double doubles.

As a Junior at Jacksonville State (2021-22 Season)

- Appeared in 28 games including one start for the ASUN regular-season champs.

 Averaged 2.9 points and 2.5 rebounds in 11.4 minutes per game.

 Shot 29-of-57 (50.9 percent) from the field, including 8-of-13 (61.5 percent) in the final nine games of the campaign.
- The team finished 21-11 overall, 13-3 in the ASUN and played 2-seed Auburn in the NCAA Tour-

As a Sophomore at Jacksonville State (2020-21 Season)

NCAA Rankinas: No. 318 in blocks

- Appeared in 27 games, earning starting assignments in 21.
- Averaged 5.2 points, 4.4 rebounds and 1.7 assists in 24.3 minutes per game.

 Shot 52-of-126 (41.3 percent) from the floor, including 16-of-62 (25.8 percent) from three-point range, and 20-of-31 (64.5 percent) from the line.
- Played at least 20 minutes in 23-of-27 appearances, including a season-high 36 at Morehead State

 One Tumover or Less
 Denotes an active streak

				-	<u> </u>							
Opponent	GS	MP	FG	3FG	FT	O-D-R	PF	TP	Α	TO	S	В
CAL STATE FULLERTON		12	1-3	0-2	1-1	0-1-1	1	3	1	0	0	2
at Brigham Young		15	1-3	0-1	0-1	0-2-2	2	2	1	0	1	0
LONG BEACH STATE		10	1-1	0-0	0-0	0-2-2	3	2	3	1	0	0
vs. Saint Mary's		4	1-3	0-0	0-0	1-1-2	0	2	0	0	0	0
vs. Washington		8	2-5	0-0	1-2	1-0-1	1	5	1	0	0	0
vs. California		-11	0-1	0-0	2-2	3-0-3	1	2	0	2	0	0
POINT LOMA NAZARENI		14	3-4	0-0	0-0	0-3-3	1	6	1	-1	0	0
at UC San Diego		8	0-1	0-0	0-0	1-1-2	1	0	0	1	0	_1
at Grand Canyon		- 11	1-1	0-0	0-0	1-1-2	3	2	1	0	0	_1
UC IRVINE .		24	4-6	2-3	5-7	1-3-4	1	15	2	1	0	0
SAINT KATHERINE		18	3-5	0-0	4-4	1-2-3	3	10	0	1	0	2
STANFORD		12	2-2	2-2	0-0	0-2-2	3	6	0	3	0	0
at Gonzaga		26	2-4	0-1	0-0	2-2-4	2	4	0	0	0	_1
FRESNO STATE		19	2-2	1-1	1-2	2-4-6	2	6	2	5	0	2
UNLV		20	0-2	0-1	7-8	2-4-6	3	7	0	3	0	0
at San Jose State		22	3-6	1-1	3-3	3-6-9	4	10	0	0	0	2
at New Mexico		17	1-4	0-2	2-3	0-4-4	1	4	0	2	0	_1
NEVADA		21	3-5	1-2	1-2	3-7-10	2	8	0	3	0	0
at Boise State		15	1-3	0-1	4-4	1-2-3	3	6	0	2	1	_1
WYOMING		10	0-5	0-3	0-0	0-1-1	1	0	1	2	1	2
at Colorado State		9	0-0	0-0	2-2	0-0-0	0	2	1	0	0	0
UTAH STATE	*	26	5-5	2-2	4-6	2-5-7	1	16	0	-1	1	_1
at Air Force		20	0-2	0-1	1-3	1-4-5	1	- 1	2	0	1	3
at Nevada		24	1-2	0-0	1-1	0-2-2	4	3	0	_1_	1	2
COLORADO STATE												
NEW MEXICO												
at Utah State												
at Fresno State												_
SAN JOSE STATE												
at UNLV												_
BOISE STATE												

2023-24 GAME-BY-GAME STATISTICS

MISCELLANEOUS STATS/SDSU-CAMPBELL-JACKSONVILLE ST.

2023-2	4 Season		Career	
Category	Games	SDSU W/L	Games	SDSU/CU/JSU W/L
Double-Figure Scoring	4	4-0	31	18-13
15-Point Games	2	2-0	15	9-6
Double-Figure Rebounding	1	1-0	9	5-4
Double Doubles	0	0-0	7	3-4
Led Team in Scoring	2	2-0	- 11	7-4
Led Team in Rebounding	0	0-0	22	10-12
Led Team in Assists	0	0-0	3	1-2
Multiple Blocks	7	6-1	26	16-10
One Turnover or Less	16	12-4	72	48-24

	Consecutive Games	Current	Long
	Consecutive Games Played	39	39*
t	Scoring A Point	4	39
	Scoring in Double Digits	-	8
	One Turnover or Less	4	17

As a Freshman at Clarendon (Texas) College (2019-20 Season)

- Appeared in 16 games, including nine starts, averaging 10.3 points and 5.6 rebounds. Shot 59.0 percent from the field, including 55.3 percent from distance.
- Helped lead the program to a 29-3 record and a top-10 National Junior College Athletic Association (NJCAA) ranking.

Trending

- In home games this season, he is averaging 7.2 points on 60.0% shooting (24-of-40), 4.1 rebounds and 0.9 assists per game.
- In Mountain West games this season, he is averaging 5.7 points, 4.8 rebounds and 0.5 assists per game. In the last 42 games in which he has attempted at least one field goal, he's shot 50.0 percent from the floor in 29 contests.
- In the 26 career games in which he has at least two blocked shots, he is averaging 10.2 points (51.6 FG%) and grabs 6.8 boards.
- In 70 career games in which he has committed one or fewer turnovers, his teams are 48-24, but as an Aztec when he does it he is 12-4.
- In road games this season, he is averaging 3.4 points, 3.3 rebounds and 0.5 assists per game.

PAL (<u>CAREER</u>	<u>R STATISTI</u>	CS												+ - at Jac	ksonville St	ate *- at	Campbell	
Year	G-GS	MinAvg.	FG-FGA	Pct.	3P-3PA	Pct.	FT-FTA	Pct.	OR	DR	Reb	Avg.	PF-D	ΑT	TO	BS	ST	Pts	Avg.
20-21+	27-21	655-24.3	52-126	.413	16-62	.258	20-31	.645	34	86	120	4.4	56-2	46	39	18	17	140	5.2
21-22+	28-1	320-11.4	29-57	.509	4-21	.190	18-32	.563	20	51	71	2.5	15-0	18	13	12	13	80	2.9
22-23*	32-32	994-31.1	149-257	.580	26-79	.329	69-94	.734	65	156	221	6.9	88-7	45	57	48	30	393	12.3
23-24	24-1	376-15.7	37-75	.493	9-23	.391	39-51	.765	25	59	84	3.5	44-0	16	29	21	6	122	5.1
TOTAL	111-55	2,345-21.1	267-515	.518	55-185	.297	146-208	.702	144	352	496	4.5	203-9	125	138	99	66	735	6.6

23 vs. Wyoming (1/23/24) 23 vs. Wyoming (1/23/24) 23 at Wyoming (1/7/23) Season Career

Rebounds

5 at Colorado State (1/30/24) 5 vs. Wyoming (1/23/24) 7 vs. UNLV (2/11/23) Career

Assists Season

7 vs. Cal State Fullerton (11/6/23) Career 7 vs. Cal State Fullerton (11/6/23) 7 vs. UNLV (2/11/23)

Field Goals

10 vs. Wyoming (1/23/24) 10 vs. Wyoming (1/23/24) Season

Field Goals Attempted
Season 15 at Colorado State (1/30/24)
Career 15 at Colorado State (1/30/24) 15 at Wyoming (1/7/23)

Three-Point Field Goals
Season 3 at Colorado State (1/30/24)
3 vs. Stanford (12/21/23) Career 5 at Wyoming (1/7/23)

Three-Point FG Attempted Season 6 vs. Wyoming (1/2

6 vs. Wyoming (1/23/24) 6 vs. Stanford (12/21/23) 6 vs. Long Beach State (11/14/23) 11 at Wyoming (1/7/23) Career

Free Throws

3 vs. Utah State (2/3/24) 3 at New Mexico (1/13/24) 3 vs. UNLV (1/6/24) 5 vs. Colorado State (2/21/23) Career

5 vs. Saint Mary's (12/10/22) 5 vs. UC Riverside (11/9/21) 5 vs. Nevada (3/12/21)

Free Throws Attempted
Season 6 vs. Nevada (1/17/24)

6 at New Mexico (1/13/24) 8 vs. Saint Mary's (12/10/22) Caree

Steals Season 5 vs. Washington (11/19/23) Career 6 vs. Brigham Young (11/11/22)

Blocked Shots

1 vs. Stanford (12/21/23) 1 vs. Vashington (11/19/23) 1 vs. Long Beach State (11/14/23) 1 vs. Cal State Fullerton (11/6/23) 1 - 13x: last vs. Stanford (12/21/23)

Caree

 Minutes
 Played

 Season
 34:48 vs. Nevada (1/17/24)

 Career
 35:12 at Utah State (2/8/23)
 Season Career

HONORS

2023-24

Preseason All-Mountain West

2022-23

NCAA All-Tournament Team NCAA All-South Regional Team Mountain West All-Defensive Team Third Team All-Mountain West

2021-22

Mountain West All-Defensive Team

Paycom Wooden Legacy All-Tournament Team Academic All-Mountain West

2020-21

Mountain West Scholar-Athlete Academic All-Mountain West

5 • LAMONT BUTLER

GUARD • 6-2 • 205 • SENIOR - 3L MORENO VALLEY, CALIF. (RIVERSIDE POLY HIGH)

SDSU Record: 92-26 (.780) MW Record: 48-14 (.774)

Quick Hits

- A physical guard who can score from all three levels and is an elite defender.
- Had two game-winning shots at the buzzer (no time left) in 2022-23, including in the Final Four vs. Florida Atlantic on April 1 and at New Mexico on Feb. 25.
- Completed his high school career as the leading scorer in Riverside Poly history, passing NBA Hallof-Fame inductee Reggie Miller.
- Was the only Aztec true freshman (2020-21) to start back-to-back games since Nathan Mensah on March 15 & 16, 2019 and is just the third freshman in the last five seasons to start a game for SDSU (Matt Mitchell & Nathan Mensah).
- Since the start of the Dutcher/Fisher era (1999-00) is just the second Aztec to have four steals & a 6:1 assist-to-turnover ratio in a game (also Deandre Moore vs. Wyoming on March 1, 2001). He did it in the 2022-23 season opener vs. Cal State Fullerton (11/7).

As a Senior (2023-24 Season)

- Matched his single-game high with 7 assists vs. Cal State Fullerton (11/6).
- Recorded five steals against Washington (11/19), a season-high and one shy of a career-high.
- Scored in double figures in consecutive games against Point Loma Nazarene (11/27) and at UC
- Reached double figures for the fifth time in his last ten games at San Jose State (1/9).
- Matched a career-high with 23 points on a career-best ten field goals vs. Wyoming (1/24).
- Led the Aztecs with four assists and finished second with 16 points at Colorado State (1/30).

As a Junior (2022-23 Season)

MW Rankings: No. 7 in steals, No. 10 in assists-to-turnover ratio, No. 12 in assists NCAA Rankings: No. 82 in steals, No. 141 in assists, No. 199 in steals per game, No. 209 in assist-to-turnover ratio, No. 179 in assists per game.

- Scored game-winning jumper as time expired in Aztec win over Florida Atlantic (4/1) in Final Four, making the first buzzer beater in an NCAA Final Four game when trailing.
- Set a career-high with 23 points at Wyoming (1/7) with a career-best five 3-pointers and overall eight made field goals.
- Hit the game-winning three at New Mexico (2/25) to secure at least a share of the MW RS title.
- Became the second Aztec to record at least 12 points, 6 rebounds and 6 assists in an NCAA Tournament game against Furman (3/18), joining Richie Williams vs. Indiana on March 16, 2006.

As a Sophomore (2021-22 Season)

MW Rankings: No. 2 in steals

NCAA Rankings: No. 104 in steals per game, No. 191 in steals

- In the first seven games, averaged 9.7 points on 45.8 percent shooting (22-of-48), 47.1 percent from distance (8-of-17) and 72.7 percent from the line (16-of-22), 2.1 rebounds and 2.0 assists, before a wrist injury sidelined him for 40 days.
- Scored a then CH 16 points (6-of-6 FG & 3-of-3 3FG) vs. Georgetown in the SF of the Paycom Wooden Legacy (the first SDSU player in 26 seasons to post a perfect night shooting from the field with at least six field goal attempts and at least three 3-point field goal attempts).

As A Freshman (2020-21 Season)

- Is the only player, regardless of class, to compile at least 13 points & five steals off the bench (a Utah State on 1/16/21) for SDSU in the last 26 years.
- Combine his 13 pts & 5 steals at Utah State & he is just the third San Diego State true freshman to have at least that many points and steals in a game since the start of the 1996-97 season (Kyle Spain & Richie Williams in 2005-06).
- His 13 pts at Utah State (1/16) are the most by a San Diego State true freshman since Matt Mitchell scored 17 points at Air Force on Feb. 21, 2018.

2023-24 GAME-BY-GAME STATISTICS FG 3FG FT O-D-R PF Opponent CAL STATE FULLERTON 3-9 0-3 2-2 0-4-4 32 3-11 2-4 1-2 0-0-0 at Brigham Young LONG BEACH STATE 34 5-10 vs. Saint Mary's 3-8 0-0 2-5 2-1-3 1 0 vs. Washington 3-7 1-3 0-3 1-2-3 vs. California 18 0-5 0-1 1-2 POINT LOMA NAZARENE 4-9 1-4 1-3 1-2-3 at UC San Diego 33 4-11 2-4 0-0 0-2-2 at Grand Canvon 27 3-6 0-2 0-4 0-1-1 UC IRVINE 1-7 0-1 0-0 0-1-1 SAINT KATHERINE 15 3-6 0-2 0-0 0-1-1 STANFORD 32 7-13 3-6 1-4 0-0-0 11 2-4 0-1 0-0 0-2-2 at Gonzaga FRESNO STATE 24 4-8 1-4 2-2 UNLV 1-3 0-1 3-4 0-0-0 at San Jose State 30 6-10 2-4 2-3 0-2-2 16 at New Mexico 0-1 3-6 27 2-5 0-0-0 NEVADA 4-9 0-2 2-6 1-3-4 10 at Boise State 29 3-6 1-4 2-2 2-2-4 9 30 10-14 2-6 1-2 23 WYOMING 0-5-5 4 0 3 at Colorado State 30 6-15 3-5 1-1 2-3-5 16 **UTAH STATE** 2-7 0-1 3-4 1-1-2 at Air Force 24 5-8 0-0 1-2 0-3-3 11 20 2-5 1-2 0-0 0-0-0 at Nevada COLORADO STATE NEW MEXICO at Utah State at Fresno State SAN JOSE STATE at UNLV **BOISE STATE**

MISCELLANEOUS STATS/SAN DIEGO STATE RECORD

2023-	24 Season		Career	
Category	Games	SDSU W/L	Games	SDSU W/L
Double-Figure Scoring	10	9-1	36	30-6
15-Point Games	4	3-1	12	10-2
Led SDSU in Scoring	2	2-0	8	7-1
Led SDSU in Rebounding	0	0-0	0	0-0
Led SDSU in Assists	16	11-5	41	33-8
Multiple Three-Pointers	7	5-2	24	18-6
Multiple Steals	6	5-1	41	36-5
One Turnover or Less	15	12-3	61	51-10

ıt	Consecutive Games	Current	Lone
	Consecutive Games Played	83	83
_	Scoring A Point	33	34
0	One Turnover or Less	1	
e	* *		

Trending

- In home games this season, he is averaging 10.4 points on 46.3% shooting (44-of-95), 2.1 rebounds and 3.6 assists.
- In Mountain West games this season, he is averaging 10.9 points on 50.0% shooting (45-of-90), 2.4 rebounds and 2.8 assists per game.
- As an Aztec is 92-26 in games in which he has played, and is 69-20 in his starts.
- In 36 career games with at least 10 points, SDSU has a 30-6 record.
- In games in which he has one or fewer turnovers San Diego State has a 51-10 record & in games in which he has started and recorded one or fewer turnovers, SDSU is 33-8.
- Has 18 career games of three or more steals and in those contests San Diego State has an 16-2 record.
- One of seven players in the nation who will compete in 2023-24, that last season shot at least 42.0 percent from the field, 34.0 percent from distance (min. 115 attempts), had 126
- In six 2023 NCAA Tourney games, averaged 10.5 pts, 3.3 rebs, and 3.3 assists. while shooting 50.0 percent (25-of-50) from the floor, incl. 38.9 percent (7-of-18) from distance.
- In road games this season, he is averaging 9.3 points, 1.9 rebounds, and 2.8 assists per game.

BUTLER CAREER STATISTICS

<u> </u>	IEIV AVI	KEEK SIAI	151145																
Year	G-GS	MinAvg.	FG-FGA	Pct.	3P-3PA	Pct.	FT-FTA	Pct.	OR	DR	Reb	Avg.	PF-D	AT	TO	BS	ST	Pts	Avg.
20-21	28-2	349-12.4	40-101	.396	9-31	.290	32-48	.667	5	43	48	1.7	49-1	43	35	1	24	121	4.3
21-22	27-25	685-25.4	70-179	.391	23-70	.329	34-44	.773	11	46	57	2.1	67-1	57	53	4	46	197	7.3
22-23	39-38	1010-25.9	128-304	.421	40-117	.342	49-67	.731	17	88	105	2.7	106-1	126	79	4	57	345	8.8
23-24	24-24	646-26.9	86-196	.439	21-67	.313	30-60	.500	- 11	41	52	2.2	56-2	76	33	4	34	223	9.3
TOTAL	118-89	2,689-22.8	324-780	.415	93-285	.326	145-219	.662	44	218	262	2.2	278-5	302	200	13	161	886	7.5

6 vs. Saint Katherine (12/19/23)

Rebounds Season

1 vs. Fresno State (1/3/24)

Assists

1 vs. Cal State Fullerton (11/6/23) Season

Field Goals

2 vs. Saint Katherine (12/19/23)

Field Goals Attempted

Season 4 vs. Saint Katherine (12/19/23)

Three-Point Field Goals

1 vs. Saint Katherine (12/19/23) Season

Three-Point FG Attempted

2 vs. Saint Katherine (12/19/23)

Free Throws

1 vs. Saint Katherine (12/19/23)

Free Throws Attempted

2 vs. Saint Katherine (12/19/23)

Steals

Season

Blocked Shots

Season

Minutes Played

6:29 vs. Saint Katherine (12/19/23)



8 - CAM LAWIN (lah-WEEN)

GUARD • 6-3 • 180 • REDSHIRT-FRESHMAN - HS CHICAGO, ILL. (ORR ACADEMY)

SDSU Record: 5-0 (1.000) MW Record: 1-0 (1.000)

Quick Hits

A non-scholarship player who is in his second season as an Aztec and has appeared in five contests.

As a Sophomore (2023-24 Season)

- Made his college debut vs. Cal State Fullerton (11/6), where he had an assist.
- Played a career-high 2:03 against Point Loma Nazarene (11/27).
- Scored the first points of his collegiate careeer vs. Saint Katherine (12/19).
- Grabbed his first career rebound against Fresno State (1/3).

As a Freshman (2022-23 Season)

Utilized his redshirt season.

High School

- A 2022 graduate of Orr High School in Chicago, Ill.
- As a senior was a fourth-team Chicago Sun-Times All-City Team performer.
- Chose to attend San Diego State after offers from De Paul and Detroit Mercy.

2	023	-24 C	AMI	E-BY-	GAN	NE STA	IISI	ICS				
Opponent	GS	MP	FG	3FG	FT	O-D-R	PF	TP	Α	TO	s	В
CAL STATE FULLERTON		2	0-1	0-1	0-0	0-0-0	0	0	1	0	0	0
at Brigham Young		DNP										
LONG BEACH STATE		DNP										
vs. Saint Mary's		l_	0-0	0-0	0-0	0-0-0	0	0	0	0	0	0
vs. Washington		DNP										
vs. California		DNP										
POINT LOMA NAZARENE		2	0-0	0-0	0-0	0-0-0	0	0	0	0	0	0
at UC San Diego		DNP										
at Grand Canyon		DNP										
UC IRVINE		DNP										
SAINT KATHERINE		6	2-4	1-2	1-2	0-0-0	0	6	0	0	0	0
STANFORD		DNP										
at Gonzaga		DNP										_
FRESNO STATE		4_	0-1	0-1	0-0	0-1-1	0	0	0	0	0	0
UNLV		DND										_
at San Jose State		DNT										
at New Mexico		DNT										
NEVADA		DNP										
at Boise State		DNT										_
WYOMING		DNP										_
at Colorado State		DNP										
UTAH STATE		DNP										
at Air Force		DNT										
at Nevada		DNT										
COLORADO STATE												_
NEW MEXICO												
at Utah State												
at Fresno State												
SAN JOSE STATE												
at UNLV												_
BOISE STATE												

2023-	24 Season		Career	
Category	Games	SDSU W/L	Games	SDSU W/I
Double-Figure Scoring	0	0-0	0	0-0
15-Point Games	0	0-0	0	0-0
Led SDSU in Scoring	0	0-0	0	0-0
Led SDSU in Rebounding	0	0-0	0	0-0
Led SDSU in Assists	0	0-0	0	0-0
Multiple Three-Pointers	0	0-0	0	0-0
One Turnover or Less	5	5-0	5	5-0
Led SDSU in Assists Multiple Three-Pointers	0 0 5	0-0	0	0
Consecutive Games	Current	Long		
Consecutive Games Played		1		

Consecutive Games	Current	Long
Consecutive Games Played	-	ī
Without Fouling Out	5	5*
Scoring A Point	-	1
At Least One Three-Pointer	-	1
One Turnover or Less	5	5*

^{* -} Denotes an active streak

I AW	/IN C	AREER S	TATI	POITS

	IIA AVIIA	FEIL SIVII	J 1 1 4 5																
Year	G-GS	MinAvg.	FG-FGA	Pct.	3P-3PA	Pct.	FT-FTA	Pct.	OR	DR	Reb	Avg.	PF-D	AT	TO	BS	ST	Pts	Avg.
23-24	5-0	15-3.0	2-6	.333	1-4	.250	1-2	.500	0	1	1	0.2	0-0	1	0	0	0	6	1.2

SEASON HIGHS

5 vs. Saint Katherine (12/19/23) Season

Rebounds

2 vs. Fresno State (1/3/24) Season

2 vs. Saint Katherine (12/19/23)

<u>Assists</u>

1 vs. Saint Katherine (12/19/23)

Field Goals Season

1 vs. Saint Katherine (12/19/23)

Field Goals Attempted

4 vs. Cal State Fullerton (11/6/23)

Three-Point Field Goals

1 vs. Saint Katherine (12/19/23)

Three-Point FG Attempted

4 vs. Cal State Fullerton (11/6/23)

Free Throws

2 vs. Saint Katherine (12/19/23) Season

2 vs. Point Loma Nazarene (11/27/23)

Free Throws Attempted

2 vs. Fresno State (1/3/24) 2 vs. Saint Katherine (12/19/23)

2 vs. Point Loma Nazarene (11/27/23)

Steals

Season 2 vs. Point Loma Nazarene (11/27/23)

Blocked Shots

1 vs. Fresno State (1/3/24) Season

Minutes Played

13:38 vs. Cal State Fullerton (11/6/23) Season



GUARD • 6-2 • 165 • FRESHMAN - HS MODESTO, CALIF. (MODESTO CHRISTIAN HIGH)

SDSU Record: 7-1 (.875) MW Record: 2-0 (1.000)

Quick Hits

A four-star prospect according to 247Sports.com who was rated, at the time of his signing, the No. 122 recruit nationally, the No. 17 point guard and No. 18 overall in California.

As a Freshman (2023-24 Season)

- Made his college debut in 14 minutes of action vs. Cal State Fullerton (11/6).
- Recorded the first two points and first two steals of his college career against Point Loma Nazarene
- Made his first career field goal and had his first rebounds and assists vs. Saint Katherine (12/19).
- Blocked a shot for the first time in his career against Fresno State (1/3).
- Saw three minutes of action at Air Force (2/6).

High School

- A 2023 graduate of Modesto (Calif.) High School.
- In his senior campaign he averaged 18.4 points, 5.8 rebounds, 4.4 assists, and 1.9 steals, while shooting 44.8 percent from the field, 43.9 percent from distance and 82.4 percent from the line according to MaxPreps.
- In leading the Crusaders to a Sac-Joaquin Section Division I championship and the NorCal Regional Open Division final, was named a California All-State third-team honoree, the Sac-Joaquin Section co-MVP, and the Sacramento Bee's Player of the Year in his senior campaign.
- In two varsity seasons, according to MaxPreps, his teams went 57-13, including 23-1 in Tri-City Athletic League (TCAL) action.
- Completed his high school career with over 1,400 points, 500 rebounds and 400 assists.
- Chose San Diego State over the likes of Washington, Ole Miss, Washington State as well as Boise State, Fresno State, Wyoming and San Francisco among others.

2	2023	-24 (BAMI	E-BY-	GAN	NE STA	TIST	ICS				
Opponent	GS	MP	FG	3FG	FT	O-D-R	PF	TP	Α	TO	S	В
CAL STATE FULLERTON		14	0-4	0-4	0-0	0-0-0	3	0	0	- 1	0	0
at Brigham Young		4	0-0	0-0	0-0	0-0-0	0	0	0	0	0	0
LONG BEACH STATE		4	0-1	0-0	0-0	0-0-0	0	0	0	- 1	0	0
vs. Saint Mary's		1	0-0	0-0	0-0	0-0-0	0	0	0	0	0	0
vs. Washington		DNP										
vs. California		DNP										
POINT LOMA NAZARENE		7	0-2	0-2	2-2	0-0-0	2	2	0	_1_	2	0
at UC San Diego		DNP										
at Grand Canyon		DNP										
UC IRVINE		DNP										
SAINT KATHERINE		13	1-3	1-3	2-2	0-2-2	2	5	1	0	0	0
STANFORD		DNP										
at Gonzaga		DNP										_
FRESNO STATE		10	0-2	0-1	1-2	0-2-2	2	1	0	0	0	_1
UNLV		DNP										
at San Jose State		DNP										_
at New Mexico		DNP										
NEVADA		DNP										
at Boise State		DNP										
WYOMING		DNP										_
at Colorado State		DNP										
UTAH STATE		DNP										
at Air Force		3	0-0	0-0	0-1	0-0-0	_1_	0	0	0	0	0
at Nevada		DNP										
COLORADO STATE												
NEW MEXICO												_
at Utah State												
at Fresno State												_
SAN JOSE STATE												
at UNLV												
BOISE STATE												_

MISCELLANEOUS	STATS/SA	IN DIEGO STAT	TE RECORD	
2023-	24 Season Games	SDSU W/L	Career Games	SDSU W/L
Double-Figure Scoring	0	0-0	0	0-0
15-Point Games	0	0-0	0	0-0
Led SDSU in Scoring Led SDSU in Rebounding	0	0-0 0-0	0	<u>0-0</u> 0-0
Led SDSU in Assists	0	0-0	0	0-0
Multiple Three-Pointers One Turnover or Less	0 7	0-0 6-1	0 7	0-0 6-1

Consecutive Games	Current	Lond
Consecutive Games Played	-	7
Without Fouling Out	7	7°
Scoring A Point	-	- 2
At Least One Three-Pointer	-	1
One Turnover or Less	7	7'

* - Denotes an active streak

DAVIS CARFER STATISTICS

PACIO WARLER VIIIII III																			
Year	G-GS	MinAvg.	FG-FGA	Pct.	3P-3PA	Pct.	FT-FTA	Pct.	OR	DR	Reb	Avg.	PF-D	ΑT	TO	BS	ST	Pts	Avg.
23-24	8-0	55-6.9	1-12	.083	1-10	.100	5-7	.714	0	4	4	0.5	10-0	1	3	1	2	8	1.0

2 vs. Wyoming (1/23/24) 2 vs. Saint Katherine (12/19/23) Season 2 vs. IIC Irvine (12/9/23)

Career 8 vs. Occidental (12/2/22)

Rebounds

Season 8 vs. Saint Katherine (12/19/23) Career 8 vs. Saint Katherine (12/19/23)

Assists

1 vs. UC Irvine (12/9/23) Season 1 vs. UC Irvine (12/9/23) Career 1 vs. Occidental (12/2/22)

Field Goals

1 vs. Wyoming (1/23/24) 1 vs. Saint Katherine (12/19/23) 1 vs. UC Irvine (12/9/23) Career 3 vs. Occidental (12/2/22)

Field Goals Attempted

2 vs. UC Irvine (12/9/23) 5 vs. Occidental (12/2/22)

Three-Point Field Goals

Season Career

Three-Point FG Attempted

Career

Free Throws

Season Career

2 vs. Occidental (12/2/22)

Free Throws Attempted

2 vs. Point Loma Nazarene (11/27/23) Season Career 2 vs. Point Loma Nazarene (11/27/23) 2 vs. Occidental (12/2/22)

Steals

2 vs. Saint Katherine (12/19/23) Season Career 2 vs. Saint Katherine (12/19/23)

Blocked Shots

2 vs. Saint Katherine (12/19/23) Season 2 vs. Saint Katherine (12/19/23)

16:39 vs. UC Irvine (12/9/23) Season 16:39 vs. UC Irvine (12/9/23) Career



DEMARSHAY JOHNSON JR.

FORWARD • 6-10 • 205 • SOPHOMORE - SQ OAKLAND, CALIF. (SALESIAN COLLEGE PREP)

SDSU Record: 17-3 (.850) MW Record: 7-1 (.875)

Quick Hits

In four high school seasons, led his team to a 101-12 record, including a 37-0 mark in Tri-County Athletic League (TCAL) play.

As a Sophomore (2023-24 Season)

- Played seven minutes, grabbing two rebounds and one steal vs. Cal State Fullerton (11/6).
- Played five minutes and grabbed a rebound against Point Loma Nazarene (11/27).
- Matched a season-high with two rebounds at Grand Canyon (12/5).
- Recorded his first two points and first rebound of the season vs. UC Irvine (12/9).
- Blocked multiple shots for the first time in his career and reached a career-high with eight rebounds against Saint Katherine (12/19).
- Appeared in a career-high fourth straight game vs. Stanford (12/21).
- Had a dunk on an alley-oop from Miles Byrd against Wyoming (1/23).
- Saw three minutes of action at Air Force (2/6).

As A Redshirt Freshman (2022-23 Season)

- Appeared in his first game as an Aztec playing 4 minutes vs. Cal State Fullerton (11/7).
- Scored a season-high eight points in the win over Occidental (12/2), also added three rebounds, a block and an assist in a career-high 13:54 of court time.
- In total, saw time in nine games.

As A Freshman (2021-22 Season)

Utilized his redshirt season.

High School

- A 2021 graduate of Salesian College Prep in Richmond, California.
- A three-star recruit according to Rivals and 247Sports, who also had him rated as the No. 27 center in the nation.
- The program won three TCAL championships and back-to-back (2017-18 & 2018-19) CIF North Coast Section Division III titles.
- As a sophomore earned honorable mention All-TCAL distinction as Salesian went 31-1, including 10-0 in league play.
- As a junior (2019-20) Salesian posted a 25-7 record, were TCAL champions with a 10-0 mark, and reached the semifinals of the CIF North Coast Section Open Division playoffs.
- In each of his first three years, Salesian finished the season nationally ranked No. 16 (2017-18), No. 14 (2018-19) and No. 31 (2019-20) according to maxpreps.com.
- Selected San Diego State among offers from UNLY, Pepperdine, and Cal Poly among others.

2	023-2	24 C	JAM	E-BY-	GAN	NE STA	IISI	ICS				
Opponent	GS	MP	FG	3FG	FT	O-D-R	PF	TP	Α	TO	s	В
CAL STATE FULLERTON		7	0-0	0-0	0-1	1-1-2	2	0	0	0	1	0
at Brigham Young		INJ										_
LONG BEACH STATE		INJ										_
vs. Saint Mary's		INJ										
vs. Washington		INJ										
vs. California		DNP										_
POINT LOMA NAZARENE		5	0-0	0-0	0-2	0-1-1	0	0	0	0	0	0
at UC San Diego		DNP										_
at Grand Canyon		3	0-1	0-0	0-0	1-1-2	0	0	0	0	0	0
UC IRVINE		17	1-2	0-0	0-0	0-0-0	4	2	1	2	0	0
SAINT KATHERINE		15	1-1	0-0	0-0	3-5-8	3	2	0	1	2	2
STANFORD		2	0-0	0-0	0-0	0-0-0	0	0	0	0	0	0
at Gonzaga		DNP										_
FRESNO STATE		6	0-0	0-0	0-0	0-0-0	0	0	0	0	0	_1
UNLV		3	0-0	0-0	0-0	0-0-0	0	0	0	0	0	0
at San Jose State		DNP										
at New Mexico		DNP										_
NEVADA		DNP										_
at Boise State		1	0-0	0-0	0-0	0-0-0	0	0	0	0	0	0
WYOMING		3	1-1	0-0	0-0	0-0-0	1	2	0	0	0	0
at Colorado State		DNP										
UTAH STATE		DNP										_
at Air Force		3	0-1	0-0	0-0	0-0-0	0	0	0	0	0	0
at Nevada		DNP										_
COLORADO STATE												_
NEW MEXICO												
at Utah State												_
at Fresno State												_
SAN JOSE STATE												_
at UNLV												
BOISE STATE												

MISCELLANEOUS STATS/SAN DIEGO STATE RECORD

2023-	24 Season		Career	
Category	Games	SDSU W/L	Games	SDSU W/L
Double-Figure Scoring	0	0-0	0	0-0
15-Point Games	0	0-0	0	0-0
Double Figure Rebounds	0	0-0	0	0-0
Led SDSU in Scoring	0	0-0	0	0-0
Led SDSU in Rebounding	0	0-0	0	0-0
Led SDSU in Assists	0	0-0	0	0-0
Multiple Blocked Shots	1	1-0	1	1-0
One Turnover or Less	10	8-2	18	15-3

Consecutive Games	Current	Lon
Consecutive Games Played	-	
Without Fouling Out	20	20
Scoring A Point	-	
One Turnover or Less	7	7

* - Denotes an active streat

JOHNSON JR. CAREER STATISTICS

30111		III SAILEE	I SIMIIS	1145															
Year	G-GS	MinAvg.	FG-FGA	Pct.	3P-3PA	Pct.	FT-FTA	Pct.	OR	DR	Reb	Avg.	PF-D	AT	TO	BS	ST	Pts	Avg.
22-23	9-0	28-3.1	3-5	.600	0-0	.000	2-2	1.000	1	4	5	0.6	1-0	1	4	1	0	8	0.9
23-24	11-0	65-5.9	3-6	.500	0-0	.000	0-3	.000	5	8	13	1.2	10-0	1	3	3	3	6	0.5
TOTAL	20-0	93-4.7	6-11	.545	0-0	.000	2-5	.400	6	12	18	0.9	11-0	2	7	4	3	14	0.7

17 at Gonzaga (12/29/23) Season 39 vs. Abilene Christian (3/11/22)* Career

Rebounds

6 at Boise State (1/20/24) Season 8 vs. Utah Valley (1/12/22)* Career

Assists Season Career

6 vs. Long Beach State (11/14/23) 13 vs. Portland (12/30/20)*

Field Goals

7 at Gonzaga (12/29/23) Season 12 vs. UC San Diego (12/12/21)* Career

Field Goals Attempted

13 at Gonzaga (12/29/23) Season Career 24 at Long Beach State (12/6/20)*

Three-Point Field Goals

3 at Gonzaga (12/29/23) Season 5 at California Baptist (3/5/21)* 5 at Dixie State (2/6/21)* 5 at Long Beach State (12/6/20)*

Three-Point FG Attempted

7 at Gonzaga (12/29/23) 12 at California Baptist (3/5/21) * Career

Free Throws

5 vs. Utah State (2/3/24) Season 17 vs. Abilene Christian (3/11/22)*

Free Throws Attempted

6 vs. Utah State (2/3/24) Season 20 vs. Abilene Christian (3/11/22)*

Steals

3 vs. Point Loma Nazarene (11/27/23) Season 6 vs. UC San Diego (12/12/21)* Career

6 vs. McNeese (12/1/21)*

Blocked Shots

1 at Air Force (2/6/24) 1 vs. Utah State (2/3/24) 1 at Gonzaga (12/29/23) 2 vs. UNLV (2/11/23) Career 2 vs. CSUN (11/30/20)*

Minutes Played

40:50 at Nevada (2/9/24) Season 42 at California Baptist (1/17/22) *

- at Seattle II

HONORS

2022-23

NCAA South Regional Most Outstanding Player **All-South Regional Team**

Mountain West Player of the Week (Nov. 14)

NABC First Team All-District 6 First Team All-Western Athletic Conference (WAC) WAC All-Defensive Team **WAC All-Tournament Team**

2020-21

NABC First Team All-District 6 First-Team All-WAC WAC All-Newcomer Team **WAC All-Tournament Team** Two-Time WAC Player of the Week



DARRION TRAMMELL

Opponent
CAL STATE FULLERTON

at Brigham Young

LONG BEACH STATE

TP A TO S

GUARD ● 5-10 ● 175 ● SENIOR - 1L MARIN CITY, CALIF. (ST. IGNATIUS HIGH/CITY COLLEGE OF SAN FRANCISCO/SEATTLE U)

SDSU Record: 47-13 (.783) MW Record: 21-7 (.750)

Quick Hits

Can play both point and shooting guard & scores from all three levels.

Utilizing the NCAA's offer of an additional year of eligibility due to the COVID-19 pandemic.

One of four players in Division I who totaled at least 539 points, dished out at least 1,57 assists and had a 1.73:1 assist-to-turnover ratio and if you add his 5-10 height to the mix, he is the only player to accomplish those statistics in 2021-22.

As a Senior (2023-24 Season)

- Led the team with a season-best six assists against Long Beach State (11/14).
- Has led the team in assists in games from Long Beach State to Washington.
- Scored in double figures for the first time this season at Grand Canyon (12/5) with 11 points.
- Scored at least ten points for the third straight game against Saint Katherine (12/19).

 Scored a season-high 17 points including 15 on 6-of-9 shooting in the first half at Gonzaga (12/29).

 Reached double figures for the sixth time in his last nine games at New Mexico (1/13).

- Grabbed a season-high six rebounds at Boise State (1/20).

 Reached double figures on efficient 83.3% (5-of-6) shooting against Wyoming (1/23).

 Made a season-high five free throws to reach 12 points vs. Utah State (2/3).
- Recorded blocks in consecutive games against Utah State (2/3) and at Air Force (2/6).

As a Senior (2022-23 Season)

<u>MW rankings:</u> No. 1 in field goal percentage, No. 1 in 3-point field goal percentage, No. 1 in 3-point field goals made, No. 5 in points scored, No. 6 in steals NCA<u>A Rankings:</u> No. 38 in field goal percentage

- Made his Aztec debut vs. Cal State Fullerton (11/7) & totaled a team-high 18 pts on 6-of-7 shoot ing, incl. 4-of-5 from behind the arc.
- Is the first Aztec to shoot at least .857 (6-of-7 FG) with a minimum 6 made field goals in an SDS debut since the start of the 1996-97 season.

As a Junior at Seattle U (2021-22 Season)

<u>WAC Rankings:</u> No. 1 in assists, No. 1 in assists per game, No. 1 in steals, No. 1 in steals per game, No 2 in free throws, No. 3 in free throw attempts, No. 5 in points, No. 5 in free-throw percentage, No. in points per game, No. 6 in field goal attempts, No. 6 in minutes per game, No. 7 in field goals, No. 7 in field-goal percentage, No. 8 in assist-to-turnover ratio, No. 8 in minutes, No. 9 in 3-point field goal attempts

NCAA Rankings: No. 5 in steals, No. 5 in steals per game, No. 19 in free throws, No. 33 in free throw attempts, No. 39 in assists per game, No. 45 in assists, No. 96 in points per game, No. 110 in points, No. 116 in free-throw percentage, No. 143 in field goal attempts, No. 177 in assist-to-turnover ratio

Ranked as the 5th most productive pick and roll scorer in the nation (6.9 ppg) according to Synergy.

- In the 21 games in which he made a minimum of four field goals, the team was 15-6, and in the 16 games in which he shot at least 40.0 percent from the floor, the Redhawks were 11-5.
- Reached double figure scoring in 28-of-31 games averaging 17.3 ppg (No. 5 in the WAC).
- Led the WAC in steals (78), assists (155) and assists per game.
- In 20 games recorded at least five assists and the Redhawks has a 16-4 record in those contests.

As a Sophomore at Seattle U (2020-21 Season)

WAC Rankings: No. 1 in points, No. 1 in points per game, No. 1 in field goal attempts, No. 1 in field goals, No. 1 in steals, No. 1 in steals per game, No. 1 in 3-point field goals, No. 1 in free throw attempts, No. 1 in free throw, No. 1 in free throw percentage, No. 1 in minutes, No. 2 in assists, No. 2 in assists per game, No. 2 in 3-point field goals per game, No.

minutes per game, No. 3 in assist-to-turnover ratio, No. 6 in field goal percentage

NCAA Rankings: No. 17 in free throws, No. 19 in points per game, No. 33 in assists per game, No. No. 43 in points, No. 47 in assists, No. 47 in minutes per game, No. 51 in steals, No. 56 in field goal attempts, No. 115 in field goals

Multiple Steals

One Turnover or Less

Trending

In Mountain West games this season, he is averaging 8.4 points, 2.6 rebounds and 2.4 assists per game. Has 76 career games scoring at least 10 points and his team is 52-24 in those contests, but when he does it as an Aztec he is 20-7.

Knocked down at least one FG in the first 56 games of his collegiate career, a streak broken at Stanford (11/15/22).

When he totals at least four assists in a game, his team is 50-16, but as an Aztec he is 21-4 when he does it.

Has made at least one 3-pointer in 45 of his 60 games as an Aztec and the team is 35-10, when he knocks down a minimum of one trey in a game.

Is the only active player to have scored at least 1,500 points, dished out at least 410 assists, recoreded at least 150 steals and committed no more than 255 turnovers

	LONG BLACII JIAIL			1-0	1-7	1-4	1-1-2						
	vs. Saint Mary's		19	1-4	1-2	1-3	0-2-2	1	4	4	0	0	0
	vs. Washington		20	1-5	1-4	0-0	0-3-3	1	3	4	1	0	0
	vs. California		31	2-7	1-5	0-0	0-3-3	0	9	1	1	2	0
	POINT LOMA NAZARENE		25	3-8	1-3	1-1	1-2-3	0	8	5	1	3	0
	at UC San Diego	*	33	1-11	0-4	2-3	0-3-3	1	4	5	0	0	0
	at Grand Canyon		20	3-7	1-4	4-4	0-1-1	1	11	1	2	1	0
	UC IRVINE		23	2-8	2-6	4-4	1-1-2	0	10	1	3	1	0
).	SAINT KATHERINE		17	3-4	1-2	3-4	0-0-0	2	10	0	1	1	0
١.	STANFORD		25	1-4	0-3	4-4	0-1-1	2	6	2	0	0	0
	at Gonzaga		33	7-13	3-7	0-0	0-1-1	1	17	1	1	0	_1
	FRESNO STATE		28	4-9	0-2	1-1	2-2-4	0	9	0	0	1	0
	UNLV	*	29	3-10	1-3	3-3	1-1-2	2	10	1	1	2	0
	at San Jose State		20	0-3	0-1	0-0	0-0-0	3	0	2	0	0	0
	at New Mexico		31	5-11	1-5	1-2	1-1-2	2	12	3	2	2	0
	NEVADA		INJ										_
	at Boise State		25	4-8	1-5	0-0	1-5-6	1	9	2	0	0	0
	WYOMING		27	5-6	1-1	1-1	0-3-3	3	12	1	0	1	0
	at Colorado State		21	1-8	1-3	0-0	2-1-3	2	3	4	2	0	0
	UTAH STATE	*	30	3-5	1-2	5-6	0-2-2	3	12	3	2	1	_1
	at Air Force	*	31	2-4	2-2	0-0	0-2-2	2	6	4	0	2	_1
t-	at Nevada	*	41	4-7	0-3	3-4	0-2-2	1	11	4	3	1_	0
•	COLORADO STATE												
U	NEW MEXICO												
U	at Utah State												
	at Fresno State												_
	SAN JOSE STATE												_
	at UNLV												_
0.	BOISE STATE												
5													
0.													
υ. ΙΙ	MISCELLANFOLIS	ST	ΔΤς	/SAN	DIF	<u> </u>	TATF-S	FΛΊ	TIF	II R	?FC	NR	n

2023-24 GAME-BY-GAME STATISTICS

3-6 1-2 0-1

1-3 1-2 1-4

22

0-1-1

1-1-2

MISCELLAME	, 3 INI 3/ 3h	IN DIEGO SIAI	L SLAIIL	O KECOKD						
	·24 Season		Career							
Category	Games	SDSU W/L	Games	SDSU/SU W/L						
Double-Figure Scoring	9	6-3	76	52-24						
15-Point Games	1	1-0	46	31-15						
Double-Figure Assists	0	0-0	1	1-0						
Double Doubles	0	0-0	1	1-0						
Led TEAM in Scoring	0	0-0	32	20-12						
Led TEAM in Rebounding	0	0-0	6	3-3						
Led TEAM in Assists	8	5-3	75	50-25						

Consecutive Games	Current	Long
Consecutive Games Played	6	31
Scoring A Point	30	77
One Turnover or Less	-	6

). Z III	OHE INTHOVEL OF LESS					
	* - Denotes an active streak					
. 34 in	free throw attempts,	No. 36 in free-	throw percentag	e, No.	. 38 in steals	per game

•	Led the WAL (No. 19 nationally) in scoring at 20.5 ppg, reaching double figure scoring 21 times, including 11 games of 20 or more and three games of 30 or more points.
	Made at least three buckets in every contest, led by a single-game best 11 field goals at Dixie State (2/6) and also knocked down 10 baskets at Long Beach State (12/6) and at Dixie
	State (2/5). The two Dixie State games marked the sixth time since the start of the 2008-09 season that a Redhawk made 10 or more buckets in back-to-back games

•	Þ	In home	games t	his season,	he is	averaging	9.0	points,	, 2.1	rebounds o	and 2.1	assists	per g

Is one of three active players to have made at least 400 free throws, shoot 81.0% or better from the line and have attempted fewer than 495 free throws since the 2020-21 season.

In road games this season, he is averaging 8.0 points, 2.1 rebounds and 2.6 assists per game.

TRAMMELL CAREER STATISTICS *-at													- at Seattle	<u>U</u>					
Year	G-GS	MinAvg.	FG-FGA	Pct.	3P-3PA	Pct.	FT-FTA	Pct.	OR	DR	Reb	Avg.	PF-D	AT	TO	BS	ST	Pts	Avg.
20-21*	23-18	820-35.7	148-359	.412	46-132	.348	129-149	.866	14	73	87	3.8	57-2	123	79	6	45	471	20.5
21-22*	31-31	1036-33.5	162-403	.402	54-158	.342	161-196	.821	15	102	117	3.8	70-1	157	91	4	80	539	17.4
22-23	38-37	1033-27.2	123-340	.362	50-159	.314	77-104	.740	11	80	91	2.4	60-0	112	61	4	50	373	9.8
23-24	22-5	572-26.0	59-151	.391	21-71	.296	38-48	.792	10	38	48	2.2	30-0	54	24	3	21	177	8.0
TOTAL	114-91	3,459-30.3	492-1,253	.393	171-520	.329	405-497	.815	50	293	343	3.0	217-3	446	255	17	196	1,560	13.7

Points

34 vs. Washington (11/19/23) 34 vs. Washington (11/19/23) Season Career

Rebounds

17 vs. Washington (11/19/23) Season 17 vs. Washington (11/19/23) Career

Assists

4 at New Mexico (1/13/24) Season Career 4 at New Mexico (1/13/24)

Field Goals

10 vs. Washington (11/19/23) Season 10 vs. Saint Mary's (11/17/23) 10 vs. Washington (11/19/23) Career 10 vs. Saint Mary's (11/17/23)

Field Goals Attempted

20 vs. Washington (11/19/23) 20 vs. Washington (11/17/23) Season Career

Three-Point Field Goals

2 at Grand Canyon (12/5/23) 2 at Grand Canyon (12/5/23)

Three-Point FG Attempted

3 at Grand Canyon (12/5/23) 3 at Brigham Young (11/10/23) 3 vs. Cal State Fullerton (11/6/23) 3 at Grand Canyon (12/5/23) Career 3 at Brigham Young (11/10/23) 3 vs. Cal State Fullerton (11/6/23)

Free Throws

14 at San Jose State (1/9/24) 14 vs. Washington (11/19/23) 14 at San Jose State (1/9/24) Career 14 vs. Washington (11/19/23)

Free Throws Attempted

19 at San Jose State (1/9/24) Career 19 at San Jose State (1/9/24)

Steals

3 vs. Nevada (1/17/24) Season 3 vs. UNLV (1/6/24) 3 vs. Long Beach State (11/14/23) 3 vs. Nevada (1/17/24) Career

3 vs. UNLV (1/6/24) 3 vs. Long Beach State (11/14/23) 3 vs. Arizona (11/22/22)

3 vs. UC Irvine (11/21/19)*

Blocked Shots

2 at UC San Diego (12/1/23) 4 vs. Purdue Ft. Wayne (11/11/18)+

Minutes Played
Season 42:22 vs. California (11/25/23) 42:22 vs. California (11/25/23) * - at TCU + - at Ohio State

HONORS

2023-24

MW Player of the Week (11/20)

NCAA March Madness National POW (11/20) Oscar Robertson Award National POW (11/20) ESPN National POW (11/20) Lute Olson National POW (11/20)

2022-23

Arthur Ashe Jr. Sports Scholar

2021-22

Mountain West Scholar-Athlete

13 • JAEDON LEDEE (JAY-den luh-DEE)

FORWARD • 6-9 • 240 • SENIOR - 1L HOUSTON, TEXAS (THE KINKAID SCHOOL/OHIO STATE/TCU)

SDSU Record: 49-13 (.790) MW Record: 22-7 (.759)

Quick Hits

- Name is pronounced JAY-den luh-DEE.
- Is the second Division I player over the last 10 seasons to score 20+ points on at least 55.0 percent <u>shooting in the first five games of a season, joining Obi Toppin in 2019-20 en route to the Wooden</u>
- Utilizing the NCAA's offer of an additional year of eligibility due to the COVID-19 pandemic.
- Nationally: No. 28 in scoring (20.0/g) & in the top-40 of five other statistical categories.

As a Senior (2023-24 Season)

- a Senior (2023-24 Season)

 Became the seventh Aztec since 1996-97 with at least 27 points and 10 rebounds (against Cal State Fullerton (11/6)) and the first since Jolen McDaniels had 30 and 13 vs. UNIV on Jan. 26, 2019 & repeated it two games later (10th & 11th occasions overall).

 Set career highs against Washington (11/19) in points (34), free throws (14), free throw attempts
- (18), rebs (17), off. rebs (9), assists (3), field goals (10) and minutes (40:56).
- His 34 pts vs. Washington marked the first time since Aerick Sanders vs. Portland on Dec. 31, 2003 that an Aztec finished a game with that point total.
- Scored at least 15 points in seven straight games to start the season & double figures in all games. Finished with his fifth double-double of the season on the game winner at UC San Diego (12/1).
- Logged a double-double including his first career game with multiple 3-pointers at GCU (12/5).
- Led the team with 21 points on season-high 75.0& shooting (9-of-12) vs. Fresno State (1/3).
- Posted the eighth 30 point, ten rebound performance by an Aztec since 1996-97 at SJSU (1/9).

As a Senior (2022-23 Season)

MW Rankings: No. 6 in assists-to-turnover ratio, No. 11 in assists

- One of two players nationally in 2022-23 to compete in at least 30 games with no more than one start, who shot at least 48.0 percent from the field, grab at least 200 rebounds and average at <u>least 7.9 points per game.</u>
- In three years before competing for SDSU (79 games) scored in double figures 8 times (4-4 record), vs. in 2022-23 (39 games) he did it 11 times and SDSU was 11-0 in those contests.
- Led SDSU in rebounds 13 times and in those games the Aztecs went 11-2.
- In games in which he grabs at least 5 rebounds, the Aztecs went 20-2.
- Committed one or fewer turnovers in 28 games (SDSU was 25-3 in those contests).
- First two career-double doubles came vs. Utah State & at the time all four 10+ rebounding games MISCELLANEOUS STATS/SDSU-OHIO STATE-ICU RECORD have come at SDSU.

As a Senior (2021-22 Season)

Utilized his redshirt season

- As a Junior at TCU (2020-21 Season)
 Played in 23 games, including his first start for the Horned Frogs vs. Providence (12/9).
- Ranked No. 5 on the team in points per game (5.8) despite playing fewer minutes than any of the top-9 regular players.

As a Sophomore at TCU (2019-20 Season)

- Made his TCU debut vs. Air Force (11/18) after transferring from Ohio State.
- His. 523 field goal percentage (23-of-44) ranked No. 2 on the squad. 2.9 rebounds per game was 5th best on the team and tops among non-starters.

As a Freshman at Ohio State (2018-19 Season)

- Made his collegiate debut vs. Purdue Fort Wayne (11/11) and played in 26 games w/ two starts.

 Reached double-figure scoring three times, including season-highs of 16 points vs. Purdue Fort Wayne (11/11) and at Purdue (3/2).

- Irending
 In home games this season, he is averaging 19.8 points on 61.6% shooting (69-of-112), 8.4 rebounds and 1.0 assist per game.
- In Mountain West games this season, he is averaging 18.4 points on 53.5% shooting (68-of-127), 7.9 rebounds and 1.5 assists per game.
- Is one of only two players in the nation to average at least 20.0 points and 8.6 rebounds while shooting at least 54.0% (Purdue's Zach Edey) and when you factor in his 12
- Is the first Aztec to average 25.0 ppg over six games to open a season since at least the start of the 1996-97 campaign.

 Is the first Aztec since at least 1996-97 to have at least 34 pts and 17 rebs in a game and is the only player in Mountain West history to do it and shoot at least 50.0 percent.
- First player in Mountain West history to average 25.0+ points and 10.0+ rebounds over his first five games of a season. In games in which he grabs at least 5 rebounds in his career, his team is 46-15 & when he has done it as an Aztec, SDSU is 35-8.
- Averaged 5.1 ppg scorer & 3.6 rebounder in his first three seasons, in his last 24 games he is averaging 19.5 points (54.8 FG%) and 8.4 rebounds.
- Started his career 0-of-18 from the bonus distance, but snapped the streak w/ his first collegiate triple vs. Cal State Fullerton (11/6/23). In road games this season, he is averaging 18.4 points, 8.1 rebounds and 1.8 assists per game while shooting 45.5% from bonus distance (5-of-11).

LEDEE CAREER STATISTICS + - at Ohio State *- at TCU Pct. G-GS Min.-Avg. FG-FGA Pct. 3P-3PA Pct. FT-FTA OR DR Reb Avg. PF-D ΑT TO BS ST Pts Year Avg. 18-47 18-19+26-2 171-6.6 383 0-3 .000 41-55 .745 18 27 45 1.7 27-0 12 3 77 3.0 6 6 19-20* 30-0 348-11.6 23-44 .523 0-0 .000 36-51 .706 45 41 86 2.9 75-2 3 14 12 13 82 2.7 350-15.2 40 20-213 23-1 49-91 .538 0-4.000 35-50 .700 50 90 3.9 48-0 12 3 7 133 5.8 6 109-223 .489 0-9 91-125 .728 80 125 205 75-1 37 39 19 309 7.9 22-23 39-1 706-18.1 .000 5.3 14 23-24 23-23 749-32.6 156-284 .549 12-31 .387 136-184 .739 74 123 197 8.6 51-0 35 58 12 28 460 20.0 141-27 2,320-16.5 .255 339-465 257 276-3 87 47 1,061 TOTAL 355-689 .515 12-47 .729 366 623 4.4 135 70

	2023	-24	GAM	-BY-	GAMI	E STATI	STIC	CS				
Opponent	GS	MP	FG	3FG	FT	O-D-R	PF	TP	Α	TO	S	В
CAL STATE FULLERTON	*	34	8-12	1-3	10-15	4-6-10	1	27	1	2	1	1
at Brigham Young	*	32	9-16	0-3	3-5	3-4-7	1	21	1	3	1	1
LONG BEACH STATE	*	34	8-12	1-1	10-10	4-7-11	3	27	2	4	3	0
vs. Saint Mary's	*	36	10-17	1-2	4-5	3-5-8	2	25	2	1	2	0
vs. Washington	*	41	10-20	0-1	14-18	9-8-17	3	34	3	2	1	1
vs. California	*	42	6-13	0-2	7-10	2-5-7	3	19	2	0	1	_1
POINT LOMA NAZAREN		29	5-8	1-2	4-5	4-9-13	2	15	0	4	1	1
at UC San Diego	*	30	6-12	1-1	0-0	3-7-10	2	13	2	1	0	2
at Grand Canyon	*	35	9-16	2-3	4-6	6-4-10	2	24	0	2	1_	0
UC IRVINE		INJ										_
SAINT KATHERINE	*	15	7-11	1-1	2-2	3-3-6	0	17	0	_1_	1	0
STANFORD	*	22	5-8	0-1	6-8	0-4-4	3	16	2	0	1	_1
at Gonzaga	*	33	5-12	1-1	9-12	2-5-7	3	20	3	3	0	0
FRESNO STATE	*	25	9-12	0-1	3-4	0-1-1	2	21	2	0	1	_1
UNLV	*	33	8-14	0-1	4-9	4-7-11	3	20	0	4	3	0
at San Jose State	*	36	8-14	1-2	14-19	7-3-10	3	31	2	3	0	0
at New Mexico	*	36	6-15	0-0	3-3	1-5-6	1	15	4	4	0	0
NEVADA	*	37	7-9	0-0	8-12	5-7-12	2	22	0	5	3	_1
at Boise State	*	38	4-9	0-1	5-7	2-6-8	3	13	1	4	0	_1
WYOMING	*	36	6-13	1-3	4-7	1-6-7	1	17	1	0	2	_1
at Colorado State	*	33	6-11	0-0	1-1	4-3-7	1	13	2	3	2	0
UTAH STATE	*	35	6-13	1-2	3-4	1-8-9	3	16	2	5	2	0
at Air Force	*	25	4-9	0-0	6-8	4-5-9	3	14	2	0	1	0
at Nevada	*	33	4-8	0-0	12-14	2-5-7	4	20	1	7	1	0
COLORADO STATE												_
NEW MEXICO												_
at Utah State												
at Fresno State												
SAN JOSE STATE												
at UNLV												_
BOISE STATE												_

2023-2	24 Season		Career	SDSU/TCU/OSU
Category	Games	SDSU W/L	Games	W/L
Double-Figure Scoring	23	17-6	42	32-10
15-Point Games	19	15-4	24	18-6
Double Figure Rebounding	9	8-1	13	12-1
Double Doubles	9	8-1	11	10-1
Led TEAM in Scoring	16	11-5	24	17-7
Led TEAM in Rebounding	18	14-4	37	27-10
Led TEAM in Assists	2	2-0	3	3-0
Multiple Blocked Shots	1	1-0	8	8-0
Multiple Steals	7	6-1	14	11-3
0 . Ť	•	0.0	100	/7.20

Consecutive Games	Current	Long
Consecutive Games Played	14	71
Without Fouling Out	34	60
Scoring A Point	45	45*
One Turnover or Less	-	23
* December on author storals		

24 vs. California (11/25/23) Season 24 vs. California (11/25/23) Career

Rebounds

12 vs. UC Irvine (12/9/23) Career 12 vs. UC Irvine (12/9/23)

Assists

Career

Season 3 vs. Washington (11/19/23) 3 vs. Cal State Fullerton (11/6/23)

4 vs. Long Beach State (12/14/22)*

4 vs. Utah (1/14/23)*

Field Goals

8 at Gonzaga (12/29/23) 8 at Gonzaga (12/29/23)

8 vs. Long Beach State (12/14/22)*

Field Goals Attempted

13 vs. Cal State Fullerton (11/6/23) Career 15 vs. Arizona (3/2/23)*

Three-Point Field Goals

5 at Air Force (2/6/24) Season Career 5 at Air Force (2/6/24)

Three-Point FG Attempted

8 at Air Force (2/6/24) Season Career 8 at Air Force (2/6/24)

Free Throws

10 vs. Callifornia (11/25/23) 10 vs. California (11/25/23)

Free Throws Attempted

10 vs. California (11/25/23) Season 10 vs. California (11/25/23) Career

Steals Season

2 at Gonzaga (1/30/23) 2 vs. California (11/25/23) 2 at Brigham Young (11/10/23) 2 vs. Cal State Fullerton (11/6/23) Career 3 at Washington State (12/4/21)* 3 vs. Saint Joseph's (11/25/21)*

2 at Nevada (2/9/24)

Blocked Shots

2 at Brigham Young (11/10/23) 2 at Brigham Young (11/10/23) 2 vs. Utah (1/14/23)*

2 vs. Colorado (1/12/23)* 2 vs. Long Beach State (12/14/22)* 2 vs. Tennessee (11/24/22)*

Minutes Played

39:55 vs. California (11/25/23) Career 40 vs. Tennessee (11/24/22)* - at Southern California

HONORS

Oscar Robertson Award National POW (12/31) SoCal Showcase Most Valuable Player Mountain West Newcomer of the Year Blue Ribbon Yearbook - Newcomer of the Year

Pac-12 Sixth Player of the Year



4 • REESE WATERS

GUARD • 6-6 • 212 • JUNIOR - TR LONG BEACH, CALIF. (ST. BERNARD HIGH/SOUTHERN CALIFORNIA)

SDSU Record: 18-6 (.750) MW Record: 7-4 (.636)

Quick Hits

- A transfer who is immediately available and has two years of eligibility remaining.
- Reigning Pac-12 Sixth Player of the Year.
- 2023 SoCal Showcase Most Valuable Player

As a Junior (2023-24 Season)

- Vs. Long Beach State (11/14), recorded 15 points for the third consecutive game.
- Set career-highs in points (24) and rebounds (7) vs. California (11/25).
- Grabbed a career-high 12 rebounds and had his first double-double with 11 points vs. UCI (12/9).
- Finished with 22 points while matching a career-high with eight field goals at Gonzaga (12/19).
- Led the Aztecs with 17 points on 7-of-9 shooting (3-of-3 from three) at Colorado State (1/30).
- Set a career-high with five three-pointers at Air Force (2/6).

As a Sophomore (2022-23 Season)

- Earned his first career start in the season opener, vs. Florida Gulf Coast (11/7), and then started the next six contests, as well as the team's regular-season finale vs. Arizona State (3/4).
- Averaged 9.8 points and 3.2 rebounds in 25.3 minutes per game.
- Added 33 assists, 21 steals and 12 blocks in 734 minutes
- Shot 102-of-233 (43.8 percent), 24-of-81 from distance (29.6 percent), & 55-of-71 from the line
- Scored in double figures in 13 times, including a career-high 20 vs. Long Beach State (12/14).
- Shot 40.0 percent or better in 15 contests, including a 7-of-7 effort at No. 10 UCLA (1/5).
- Established a career-high when he made three 3-pointers vs. Alabama State (11/10).
- In four games pulled down a career-best six rebounds at California (11/30), vs. Utah (1/14), at Utah (2/25) and vs No. 8 Arizona (3/2).
- Dished out a season-best four assists vs. Long Beach State and Utah among 10 multi-assist games, including a season-high two assists vs. Mount Saint Mary's (11/18), Cal State Fullerton (12/7), Long Beach State, No. 19 Auburn (12/18), Washington State (12/2) and Stanford.
- Set and then equaled a career-best two blocks vs. No. 22 Tennessee (11/24), Long Beach State, Colorado (1/12) and Utah.
- Saw a career-high 40 minutes of action vs. Tennessee.

As a Freshman (2021-22 Season)

- Appeared in 33 of the team's 34 games, all off the bench.
- Averaged 4.8 points and 1.8 rebounds in 13.8 minutes per game.
- Led the Trojans in both three-point (46.0 percent) and free throw shooting (86.4 percent on 38-
- In games in which he attempted multiple field goals, the team went 20-5 and he shot 46.2 percent (49-of-106).
- When he grabbed at least three rebounds, the team posted an 11-2 mark.

- his first shot attempt, a 3-pointer, and grabbing a rebound while scoring five points in five minutes.
- Played a season-best 10 minutes vs. Stanford (3/3), where he arabbed a season-high two rebounds.

As a Freshman (2020-21 Season)

Joined the team in midseason and made his collegiate debut against Santa Clara (12/29) hitting

	Consecutive Games Played	31	31
	Without Fouling Out	57	57
3	Scoring A Point	10	4
	One Turnover or Less	1	1

Trending

- In home games this season, he is averaging 9.9 points, 3.5 rebounds and 1.5 assists per game while shooting 90.9% from the line (20-of-22).
- In Mountain West games this season, he is averaging 8.5 points, 3.5 rebounds and 0.8 assists per game.
- In his last 31 games (seven as a Trojan), has averaged 11.6 points on 122-of-275 shooting from the floor (44.4 percent), including 50-of-115 from the bonus distance (43.5 percent), 3.9 rebounds and 1.2 assists.
- Has knocked down multiple 3-pointers in 25 college games and his team is 19-6 when he does and in those games he is hitting treys at a 58.8 percent clip (60-of102).
- In the 22 career games (18-4) in which he records at least two assists, he is averaging 11.4 points, 2.8 rebounds and 2.3 assists.
- In his first 45 career games, averaged 4.0 points, 1.6 rebounds & 0.4 assists vs. the last 50 games in which those numbers have gone up to 10.6 points, 3.5 rebounds & 1.3 assists, which includes 11.6 points, 3.8 rebounds and 1.3 assists in 23 games as an Aztec.
- Has scored in double figures in 17 of the last 26 games, including 15-of-24 to start his Aztec career.
- Attempted more free throws (43) without a miss to start the season than any player in the country.
- In road games this season, he is averaging 11.4 points, 4.1 rebounds and 1.0 assist per game.

WATERS' CAREER STATISTICS *- at Southern California G-GS FG-FGA 3P-3PA FT-FTA OR PF-D Year Min.-Avg. Pct. Pct. Pct. DR Reb Avg. ΑT TO ST Pts Avg. 20-21* 10-0 33-3.3 2-8 .250 1-6 .167 0-0 .000 2 4 6 0.6 6-0 0 2 n 5 0.5 21-22* 33-0 454-13.8 49-111 .441 23-50 .496 38-44 .864 21 38 59 1.8 45-2 18 21 13 159 4.8 6 29-8 734-25.3 102-233 .438 24-81 .296 55-71 .775 22 71 93 3.2 62-0 33 12 21 283 9.8 22-23* 55 680-28.3 40-93 91 34-0 279 <u>23-24</u> 24-22 94-214 .439 .430<u>51-55</u> .927 84 3.8 30 21 6 18 11.6 TOTAL 96-30 1,901-19.8 247-566 88-230 .383 144-170 .847 52 197 249 2.6 147-2 25 52 726 .436 7.6

	2023	-24 (GAMI	E-BY-	GAN	AE STA	TIST	ICS				
Opponent	GS	MP	FG	3FG	FT	O-D-R	PF	TP	Α	TO	s	В
CAL STATE FULLERTON	*	34	5-13	2-5	3-3	0-3-3	0	15	3	1	2	0
at Brigham Young	*	36	5-11	1-3	4-4	0-4-4	3	15	2	2	2	2
LONG BEACH STATE	*	22	5-10	3-6	2-2	1-1-2	4	15	1	_1_	0	0
vs. Saint Mary's	*	32	7-9	3-4	2-2	0-4-4	1	19	2	1	1	0
vs. Washington	*	37	3-11	1-5	6-6	0-0-0	3	13	2	0	0	_1
vs. California	*	40	6-11	2-31	0-10	0-7-7	0	24	0	1	2	0
POINT LOMA NAZARENI	E *	23	4-9	3-6	3-3	0-4-4	2	14	2	3	1	0
at UC San Diego		17	2-7	0-2	0-0	0-4-4	1	4	0	1	0	_1
at Grand Canyon	*	34	2-9	1-4	6-6	0-4-4	2	11	1	0	1	0
UC IRVINE	*	35	3-7	1-1	4-4	0-12-12	0	11	1	1	1	0
SAINT KATHERINE	*	15	6-10	3-3	0-0	0-1-1	0	15	2	0	1	0
STANFORD	*	33	4-12	0-4	0-0	0-3-3	1	8	3	1	0	0
at Gonzaga	*	35	8-11	3-5	3-4	1-4-5	0	22	2	0	2	0
FRESNO STATE	*	10	0-3	0-2	0-0	0-2-2	_1_	0	0	1	0	0
UNLV		22	2-6	0-1	0-0	0-3-3	1	4	2	3	0	0
at San Jose State	*	34	3-8	1-3	0-0	0-1-1	_1_	7	1	0	0	_1
at New Mexico	*	26	2-8	2-5	0-1	0-9-9	3	6	0	0	1	0
NEVADA	*	33	3-10	2-6	6-8	3-4-7	3	14	1	0	0	0
at Boise State	*	26	4-8	2-3	0-0	0-3-3	0	10	1	2	0	0
WYOMING	*	27	3-7	0-3	0-0	0-0-0	1	6	0	0	0	0
at Colorado State	*	30	7-9	3-3	0-0	1-3-4	2	17	0	1	0	0
UTAH STATE	*	25	2-8	1-4	2-2	1-1-2	0	7	1	0	1	0
at Air Force	*	27	5-8	5-8	0-0	0-4-4	2	15	2	2	1	0
at Nevada	*	29	3-9	1-4	0-0	0-3-3	3	7	1	0	2	_1
COLORADO STATE												
NEW MEXICO												
at Utah State												_
at Fresno State												_
SAN JOSE STATE												
at UNLV												
BOISE STATE												

MISCELLANEOUS STATS/SDSU-SOUTHERN CALIFORNIA RECORD

2023-	24 Season		Career	SDSU/USC
Category	Games	SDSU W/L	Games	W/L
Double-Figure Scoring	15	11-4	31	22-9
15-Point Games	9	7-2	16	10-6
Led TEAM in Scoring	4	3-1	8	5-3
Led TEAM in Rebounding	3	2-1	3	2-1
Led TEAM in Assists	0	0-0	1	1-0
Multiple Steals	5	3-2	14	12-2
One Turnover or Less	19	15-4	69	54-15

Consecutive Games	Current	Long
Consecutive Games Played	31	31*
Without Fouling Out	57	57°
Scoring A Point	10	48
One Turnover or Less	1	19

<u>SEASON HIGHS</u>

Points

Season 13 at New Mexico (1/13/24)
Career 13 at New Mexico (1/13/24)

Rebounds

Season 6 vs. Saint Katherine (12/19/23) Career 6 vs. Saint Katherine (12/19/23)

<u>Assists</u>

Season 4 vs. Saint Mary's (11/7/23) Career 6 vs. Occidental (12/2/22)

Field Goals

Season 5 at New Mexico (1/13/24) Career 5 at New Mexico (1/13/24)

Field Goals Attempted

Season 9 at New Mexico (1/13/24) Career 9 at New Mexico (1/13/24) 9 vs. Occidental (12/2/22)

Three-Point Field Goals

Season 3 at New Mexico (1/13/24) Career 3 at New Mexico (1/13/24)

Three-Point FG Attempted

Season 5 at Air Force (2/6/24) Career 7 vs. Occidental (12/2/22)

Free Throws

Season 4 at Boise State (1/20/24) 4 vs. California (11/25/23) Career 4 at Boise State (1/20/24) 4 vs. California (11/25/23)

Free Throws Attempted

Season 4 at Boise State (1/20/24) 4 vs. California (11/25/23) Career 4 at Boise State (1/20/24) 4 vs. California (11/25/23)

Steals

Season 2 at New Mexico (1/13/24) 2 vs. Stanford (12/21/23) 2 vs. UC Irvine (12/9/23) 2 at Grand Canyon (12/5/23) Career 2 at New Mexico (1/13/24) 2 vs. Stanford (12/21/23) 2 vs. UC Irvine (12/9/23)

2 at Grand Canyon (12/5/23)

Blocked Shots

Season 2 vs. Nevada (1/17/24) Career 2 vs. Nevada (1/17/24)

Minutes Played

Season 22:57 at Gonzaga (12/29/23) Career 22:57 at Gonzaga (12/29/23)



21 • MILES BYRD

GUARD ● 6-7 ● 185 ● SOPHOMORE - SQ STOCKTON, CALIF. (LINCOLN HIGH)

SDSU Record: 20-5 (.800) MW Record: 7-4 (.636)

Quick Hits

 A four-star prospect according to 247Sports.com who was rated, at the time of his signing, the No. 89 recruit nationally, the No. 20 shooting guard and No. 10 overall in California.

As a Sophomore (2023-24 Season)

- Pulled down a career-best three rebounds vs. Cal State Fullerton (11/6).
- Tied for the team lead with four assists vs. Saint Mary's (11/17), a career best.
- Scored a season-best five points against Washington (11/19), incl. his first trey of the campaign.
- Set a career high for free throws (4) while matching a career high for rebounds (3) vs. California (11/25).
- Recorded multiple steals for the first time in his career while matching a career-high with three rebounds at Grand Canyon (12/5).
- Logged multiple steals for the second consecutive game against UC Irvine (12/9).
- Grabbed a career-high six rebounds vs. Saint Katherine (12/19).
- Set a career-high with nine points at Gonzaga (12/29).
- Made a 3-pointer for a career-high third straight game against Fresno State (1/3).
- Extended career-long streaks in games played, games without fouling out, games scoring a point, games making a 3-pointer and games without multiple turnovers vs. UNLV (1/6).
- Scored a career-high 13 points at New Mexico (1/13).
- Logged multiple blocks for the first time in his career against Nevada (1/17).
- Matched a career-high by going 4-of-4 from the free throw line at Boise State (1/20).
- Scored nine points on efficient 4-of-6 shooting at Colorado State (1/30).

• As a Freshman (2022-23)

- Collegiate debut came vs Cal State Fullerton (11/7) where he knocked down his first FG attempt.
- Scored a season-high eight points, incl. a season-best two 3-pointers, and dished out a season-high six assists vs. Occidental (12/2).
- Was 3-of-3 vs. Kennesaw State (12/12), the second game, out of three appearances, where he is
 perfect from the floor (also: vs. Cal State Fullerton).
- Appeared in back-to-back games (vs. Kennesaw State & UC San Diego) for the first time in his
 college career.

High School

- A 2022 graduate of Lincoln High School in Stockton, California.
- A four-star prospect according to 247Sports.com who was rated, at the time of his signing, the No. 89 recruit nationally, the No. 20 shooting guard and No. 10 overall in California.
- In his senior campaign he averaged 17.2 points, 5.2 rebounds, 3.3 assists, 2.8 steals and 1.2 blocks according to MaxPreps.
- As a senior was a McDonald's All-American nominee, named first team All-Northern California by MaxPreps, first-team all-state by CalHiSports and the SacHiSports Winter Player of the Year, TCAL co-Most Valuable Player of the Year.
- In three varsity seasons, according to MaxPreps, his teams went 58-11, including 26-4 in Tri-City
 Athletic League (TCAL) action and, as a senior, won the TCAL title for the first time since 2018 and
 its first playoff game since 2013.
- He led the program to the state playoffs for the first time since 1982.
- In the classroom, earned inclusion on the West team of the All-Academic All-America Game as a senior and was an honor roll designee in six of his eight high school semesters
- In a shortened junior campaign, due to COVID, he averaged 16.8 points, 6.8 rebounds 3.5 assists, 3.5 steals and 2.2 blocks
- Chose San Diego State over the likes of Villanova, Washington, Minnesota, Saint Mary's, and Colorado State among others.

Trending

- In home games this season, he is averaging 3.7 points, 2.6 rebounds and 0.7 assists per game.
- In Mountain West games this season, he is averaging 4.5 points and 2.4 rebounds per game.
- When he hits multiple field goals, the team is 7-2 and he is knocking down shots at a 51.9 percent rate (28-of-54).
- When he dishes out at least two assists in a game, the team is 5-1.
- In road games this season, he is averaging 5.0 points and 2.4 rebounds per game.

Opponent CAL STATE FULLERTON FG 3FG FT O-D-R PF TP A TO S 19 0-3 0-3 1-2 0-3-3 2 at Briaham Youna INJ LONG BEACH STATE vs. Saint Mary's 1-3 0-2 0-0 0-2-2 vs. Washinaton 2-3 1-2 0-1 1-1-2 0 0-4 0-4 4-4 0-3-3 vs. California POINT LOMA NAZARENE 1-3 1-3 0-0 at UC San Diego 1-4 0-2 0-0 at Grand Canyon UC IRVINE 9 0-1 0-1 2-2 0-0-0 SAINT KATHERINE 1-3 0-1 1-1 STANFORD 3-6 2-4 0-0 0-2-2 at Gonzaga 4-8 1-4 0-0 0-4-4 FRESNO STATE 8 1-1 1-1 0-0 0-2-2 UNLV 1-2 2-2 at San Jose State 13 0-1 0-0 0-0 0-3-3 at New Mexico 19 5-9 3-4 0-1 0-3-3 at Boise State 0-4 0-3 4-4 0-1-1 WYOMING 1-2 0-1 1-1 0-1-1 at Colorado State 4-6 1-2 0-0 0-2-2 UTAH STATE 0-0 0-0 at Air Force 1-5 1-5 0-0 1-0-1 at Nevada 15 0-2 0-2 0-0 0-2-2 COLORADO STATE NEW MEXICO at Utah State at Fresno State BOISE STATE

2023-24 GAME-BY-GAME STATISTICS

MISCELLANEOUS STATS/SAN DIEGO STATE RECORD

2023-	24 Season		Career	
Category	Games	SDSU W/L	Games	SDSU W/L
Double-Figure Scoring	1	0-1	1	0-1
15-Point Games	0	0-0	0	0-0
Led SDSU in Scoring	0	0-0	0	0-0
Led SDSU in Rebounding	0	0-0	0	0-0
Led SDSU in Assists	11	1-0	11	1-0
Multiple Three-Pointers	2	1-1	3	2-1
One Turnover or Less	18	14-4	21	17-4

Consecutive Games	Current	Long
Consecutive Games Played	16	16*
Without Fouling Out	25	25*
Scoring A Point	-	2
At Least One Three-Pointer	1	4
One Turnover or Less	5	13

^{* -} Denotes an active streak

RYRD CARFFR STATISTICS

- : : : :	41111		1145																
Year	G-GS	MinAvg.	FG-FGA	Pct.	3P-3PA	Pct.	FT-FTA	Pct.	OR	DR	Reb	Avg.	PF-D	AT	TO	BS	ST	Pts	Avg.
22-23	4-0	40-10.0	7-13	.538	2-7	.286	1-2	.500	0	2	2	0.5	3-0	6	4	0	2	17	4.3
23-24	21-0	292-13.9	29-79	.367	13-50	.260	17-20	.850	6	46	52	2.5	32-0	14	17	8	18	88	4.2
TOTAL	25-0	332-13.3	36-92	.391	15-57	.263	18-22	.818	6	48	54	2.2	35-0	20	21	8	20	105	4.2

SEASON/CAREER HIGHS Season Rebounds 1 at Air Force (2/6/24) nozna? 1 vs. Saint Katherine (12/19/23) <u>Assists</u> Field Goals Field Goals Attempted 2 vs. Saint Katherine (12/19/23) **Three-Point Field Goals Three-Point FG Attempted** 3 vs. Saint Katherine (12/19/23) **Free Throws** Season **Free Throws Attempted** <u>Steals</u> **Blocked Shots**

Minutes Played

8:59 vs. Saint Katherine (12/19/23)



24 • RYAN SCHWARZ

GUARD ● 6-1 ● 175 ● JUNIOR - HS ORINDA, CALIF. (MIRAMONTE HIGH)

SDSU Record: 4-0 (1.000) MW Record: 2-0 (1.000)

Quick Hits

 A non-scholarship player who has been a member of the program since the start of the 2021-22 season as a student manager.

As a Junior (2023-24 Season)

- Made his college debut in two minutes of action vs. Cal State Fullerton (11/6).
- Grabbed his first career rebound in nine minutes against Saint Katherine (12/19).
- Played for two minutes vs. Fresno State (1/3).
- Grabbed a rebound in a minute of action at Air Force (2/6).

High School

- A 2021 graduate of Miramonte High School in Orinda, Calif.
- A three-year letterwinner who, as a senior, earned first-team All-Diablo Athletic League (DAL)
 honors and was named the team's most inspirational player.
- In his junior season, he garnered the squads most improved player award and second-team All-DAL
 designation.
- In each of his four years at Miramonte High, he participated in Boys Team Charity, a volunteer service organization dedicated to developing an altruistic spirit in young men through active participation in philanthropic projects in their communities.
- Chose San Diego State over UC Santa Cruz and Cal Lutheran among others.

ZUZ3-Z4 GAME-BI-GAME SIAIISIICS													
Opponent	GS	MP	FG	3FG	FT	O-D-R	PF	TP	Α	TO	S	В	
CAL STATE FULLERTON		2	0-0	0-0	0-0	0-0-0	0	0	0	0	0	0	
at Brigham Young		DNP										_	
LONG BEACH STATE		INJ											
vs. Saint Mary's		INJ											
vs. Washington		INJ											
vs. California		INJ											
POINT LOMA NAZARENE		INJ											
at UC San Diego		INJ										_	
at Grand Canyon		DNP										_	
UC IRVINE		DNP											
SAINT KATHERINE		9	0-3	0-2	0-0	0-1-1	0	0	0	3	0	0	
STANFORD		DNP											
at Gonzaga		DNP										_	
FRESNO STATE		2	0-0	0-0	0-0	0-0-0	0	0	0	0	0	0	
UNLV		DNP											
at San Jose State		DNP										_	
at New Mexico		DNP										_	
NEVADA		DNP										_	
at Boise State		DNP										_	
WYOMING		DNP										_	
at Colorado State		DNP										_	
UTAH STATE		DNP										_	
at Air Force		1	0-1	0-1	0-0	0-1-1	0	0	0	0	0	0	
at Nevada		DNT										_	
COLORADO STATE												_	
NEW MEXICO												_	
at Utah State													
at Fresno State												_	
SAN JOSE STATE												_	
at UNLV												_	
BOISE STATE												_	

2023-24 GAME-RY-GAME STATISTICS

MISCELLANEOUS STATS/SAN DIEGO STATE RECORD 2023-24 Senson Career SDSU W/L SDSU W/L Category Double-Figure Scoring 0-0 0-0 0-0 Led SDSU in Scoring 0-0 0-0 Led SDSU in Rebounding 0-0 0-0 Led SDSU in Assists 0-0 0-0 0-0 **Multiple Three-Pointers** 0-0 One Turnover or Less

Consecutive Games	Current	Long
Consecutive Games Played	-	ĩ
Without Fouling Out	4	4*
Scoring A Point	-	
At Least One Three-Pointer	-	
One Turnover or Less	2	2*

One Turnover or Less
* - Denotes an active streak

V	C CC	44+ A	EC ECA	n .	20 204	n .	ET ETA	D /	ΔD.		D /	A .	חב ח	AT	TO	D.C.	CT	D.	-
tear	G-G3	MinAvg.	rG-rGA	ra.	3P-3PA	rcı.	FI-FIA	rcı.	UK	VΚ	Keb	Avg.	ע-זץ	AI	10	BS	31	PTS	Avg.
23-24	4-0	14-3.5	0-4	000	0-3	.000	0-0	000	0	2	2	0.5	0-0	0	3	0	0	0	0.0
20 2 .		110.5	٠.	.000	• •	.000	0.0	.000	•	-	-	0.5	• •	•	•	•	•	•	0.0

SEASON HIGHS

Points

Season 16 vs. Washington (11/19/23) Career 16 vs. Washington (11/19/23)

Rebounds

Season 8 vs. Washington (11/19/23)
Career 8 vs. Washington (11/9/23)
8 vs. Occidental (12/2/22)

Assists

Season 3 vs. Saint Katherine (12/19/23)
Career 3 vs. Saint Katherine (12/19/23)
3 vs. Kennesaw State (12/12/22)

3 vs. Occidental (12/2/22)

Field Goals

Season 5 at UC San Diego (12/1/23) Career 5 at UC San Diego (12/1/23)

Field Goals Attempted

Season 9 vs. Wyoming (1/23/24) Career 9 vs. Wyoming (1/23/24)

Three-Point Field Goals

Season 3 vs. Wyoming (1/23/24) 3 at UC San Diego (12/1/23)

3 vs. Washington (11/19/23)
Career 3 vs. Wyoming (1/23/24)
3 at UC San Diego (12/1/23)

3 vs. Washington (11/19/23)

Three-Point FG Attempted

Season 8 vs. Wyoming (1/23/24) Career 8 vs. Wyoming (1/23/24)

Free Throws

Season 6 vs. Long Beach State (11/14/23) Career 6 vs. Long Beach State (11/14/23)

Free Throws Attempted

Season 6 vs. Washington (11/19/23) 6 vs. Long Beach State (11/14/23) Career 6 vs. Washington (11/19/23)

6 vs. Long Beach State (11/14/23)

Steals

Season 4 at Brigham Young (11/10/23) Career 4 at Brigham Young (11/10/23)

Blocked Shots

Season 4 vs. Saint Mary's (11/17/23) Career 4 vs. Saint Mary's (11/17/23)

Minutes Played

Season 35:23 vs. Washington (11/19/23) Career 35:23 vs. Washington (11/19/23)



25 • ELIJAH SAUNDERS

FORWARD • 6-8 • 225 • SOPHOMORE - SQ PHOENIX, ARIZ. (SUNNYSLOPE HIGH)

SDSU Record: 31-9 (.775) MW Record: 13-5 (.722)

Quick Hits

A four-star prospect by 247Sports.com who was ranked No. 115 at his position nationally and No.
 23 at power forward and No. 8 in Arizona at the time of his signing.

As a Sophomore (2023-24 Season)

- First career start vs. Cal State Fullerton (11/6) & established a then career-high w/ 9 points.
- Played a CH 25 minutes at Brigham Young (11/10) while dishing out a season-best two dimes.
- Versus Long Beach State (11/14) reached double figures for the first time w/11 points while setting a career high going 6-of-6 from the line.
- Recorded a career high four blocks vs. Saint Mary's (11/17).
- Dropped a career high 16 points against Washington (11/19).
- Set career-highs in made baskets (5) and made 3-pointers (3) at UC San Diego (12/1).
- Matched a season-high with two assists vs. UC Irvine (12/9).
- Tied a career-high with three assists against Saint Katherine (12/19).
- Finished second on the team with five rebounds vs. Stanford (12/21).
- Grabbed five rebounds for the second straight game at Gonzaga (12/29).
- Scored seven points for the first time in his last four games against Fresno State (1/3).
- Led the team with two steals at San Jose State (1/9).
- Matched a career-high with three 3-pointers vs. Wyoming (1/23).

As a Freshman (2022-23)

- Made his collegiate debut vs. Cal State Fullerton (11/7) playing nine minutes.
- Scored his first collegiate points vs. Occidental (12/2), also hauled in a game-best eight rebounds and recorded three assists.
- In hitting his first two 3-ptrs of the year, set a season-best w/ 6 points vs. Kennesaw State (12/12).

High Schoo

- A 2022 graduate of Sunnyslope High School in Phoenix, Arizona.
- As a senior, averaged 22.3 points, 8.4 rebounds, and 2.4 assists per game according to MaxPreps and had 11 double doubles.
- Physically is ready to play immediately and can score from all three levels.
- In three seasons at Sunnyslope, according to MaxPreps, his teams went 69-10, including 23-3 in league play & never finished worse than second place and won the 2021 6A state championship and 2021-22 6A Southwest title finishing ranked No. 6 in the state.
- The Arizona Republic honored him with inclusion on its All-Arizona team following both his junior and senior campaigns.
- Chose San Diego State over the likes of Miami, Notre Dame, South Carolina, St. John's and Virginia, and multiple teams in the Mountain West.

Trending

- In home games this season, he is averaging 6.2 points, 3.7 rebounds and 1.2 assists per game while shooting 100% from the free throw line (10-of-10).
- In Mountain West games this season, he is averaging 5.1 points, 3.2 rebounds and 0.9 assists per game.
- Collected five of his eight career blocks in two games (vs. Saint Mary's & Washington), including a career-high 4 vs. Saint Mary's (11/17).
- In 21 starts this season, is averaging 6.0 points, 4.3 rebounds while shooting 40.4 percent (46-of-114) vs. 0.9 points, 1.1 rebounds while shooting 27.8 percent (5-of-18) in 16 aames last season.
- 25 consecutive appearances, from vs. Connecticut-to-at Nevada, is the longest such streak of his career.
- In a small sample size, when he grabs at least four rebounds, the team is 14-3.
- In road games this season, he is averaging 5.3 points, 3.7 rebounds and 0.9 assists per game.

Opponent MP FG 3FG FT O-D-R PF TP A TO S CAL STATE FULLERTON 4-8 1-4 0-0 at Brigham Young 3-7 0-2 0-0 1-3-4 LONG BEACH STATE 2-7 1-4 6-6 2-4-6 vs. Saint Marv's 2-3 0-1 0-0 2-3-5 vs. Washington 4-8 3-3 5-6 3-5-8 vs. California 2-6 1-3 2-2 1-4-5 POINT LOMA NAZARENE 2-6 0-2 0-0 2-2-4 at UC San Diego 5-6 3-4 0-0 at Grand Canyon 2-7 1-3 0-0 1-1-2 UC IRVINE 3-6 1-3 0-0 1-3-4 SAINT KATHERINE 1-3 0-1 2-2 STANFORD 1-4 0-3 0-0 0-5-5 at Gonzaaa 15 2-5 0-3 0-0 0-5-5 FRESNO STATE 21 3-7 1-4 0-0 1-3-4 1-2 1-2 at San Jose State 1-5 0-3 0-0 0-5-5 at New Mexico 2-4 1-2 0-0 1-3-4 NEVADA 1-5 0-2 0-0 2-0-2 at Boise State 1-3 0-0 0-4-4 WYOMING 3-9 3-8 0-0 3-2-5 at Colorado State 18 1-3 0-2 0-0 3-0-3 UTAH STATE 3-5 2-4 0-0 0-1-1 at Air Force 1-2 1-2 4-4 2-0-2 at Nevada 2-3 0-1 2-2 1-2-3 COLORADO STATE

2023-24 GAME-BY-GAME STATISTICS

ui i i cono onuic		
SAN JOSE STATE		
at UNLV		
BOISE STATE		

at Utah State

MISCELLANEOUS STATS/SAN DIEGO STATE RECORD

2023-	24 Season		Career	
Category	Games	SDSU W/L	Games	SDSU W/L
Double-Figure Scoring	3	3-0	3	3-0
15-Point Games	1	1-0	1	1-0
Led SDSU in Scoring	0	0-0	0	0-0
Led SDSU in Rebounding	0	0-0	1	1-0
Led SDSU in Assists	2	2-0	2	2-0
Multiple Three-Pointers	4	4-0	5	5-0
One Turnover or Less	17	12-5	32	24-8

Consecutive Games	Current	Lone
Consecutive Games Played	25	25
Without Fouling Out	41	41
Scoring A Point	24	24
At Least One Three-Pointer	-	:
One Turnover or Less	3	15

^{* -} Denotes an active streak

SAUNDERS CAREER STATISTICS

JAUI	IDEILS	CANLLIN	IAIIJIIC	_															
Year	G-GS	MinAvg.	FG-FGA	Pct.	3P-3PA	Pct.	FT-FTA	Pct.	OR	DR	Reb	Avg.	PF-D	AT	TO	BS	ST	Pts	Avg.
22-23	16-0	92-6.1	5-18	.278	2-11	.182	2-6	.333	5	12	17	1.1	3-0	8	8	1	1	14	0.9
23-24	24-21	496-20.7	52-124	.419	21-69	.304	23-24	.958	31	65	96	4.0	47-0	25	22	7	15	148	6.2
TOTAL	40-21	585-14.6	57-142	.401	23-80	.288	25-30	.833	36	77	113	2.8	50-0	33	30	8	16	162	4.1

SEASON HIGHS Season Rebounds 1 vs. Saint Katherine (12/19/23) Season **Assists** Field Goals Season Field Goals Attempted 1 vs. Saint Katherine (12/19/23) **Three-Point Field Goals** Season **Three-Point FG Attempted Free Throws** Season **Free Throws Attempted** <u>Steals</u> **Blocked Shots** Season **Minutes Played**

Season 4:52 vs. Saint Katherine (12/19/23)



32 • DESAI LOPEZ (DEH-sigh)

GUARD ◆ 6-3 ◆ 195 ◆ JUNIOR - TR FREMONT, CALIF. (SAINT FRANCIS HIGH/COLLEGE OF SAN MATEO)

SDSU Record: 2-0 (1.000) MW Record: 0-0

Quick Hits

A non-scholarship player who is in his first year as an Aztec.

As a Junior (2023-24 Season)

- Made his college debut in two minutes of action vs. Point Loma Nazarene (11/27).
- Grabbed his first collegiate rebound in five minutes against Saint Katherine (12/19).

College of San Mateo (2021-22 season)

- A starter in 19 of 26 appearances.
- Averaged 6.5 points, 4.4 rebounds, 2.0 assists and 0.8 steals per game for a team that posted a 20-9 record.

High School

- A 2019 graduate of Saint Francis High School in Mountain View, Calif.
- A two-year letterwinner.

7	2023-24 (JAM	F-R J-	GAN	VE 214	1121	IC2				
Opponent	GS MP	FG	3FG	FT	O-D-R	PF	TP	Α	TO	S	В
CAL STATE FULLERTON	DNP										
at Brigham Young	DNT										_
LONG BEACH STATE	DNP										_
vs. Saint Mary's	DNT										_
vs. Washington	DNT										_
vs. California	DNT										_
POINT LOMA NAZARENE	2	0-0	0-0	0-0	0-0-0	0	0	0	0	0	0
at UC San Diego	DND										_
at Grand Canyon	DNT										_
<u>UC IRVINE</u>	DNP										_
SAINT KATHERINE	5	0-1	0-0	0-0	0-1-1	0	0	0	1	0	0
STANFORD	DNP										_
at Gonzaga	DNT										_
FRESNO STATE	DND										_
UNLV	DND										_
at San Jose State	DNT										_
at New Mexico	DNT										_
NEVADA	DNP										_
at Boise State	DNP										_
WYOMING	DNP										_
at Colorado State	DNT										_
UTAH STATE	DNP										_
at Air Force	DNT										_
at Nevada	DNT										_
COLORADO STATE NEW MEXICO											_
at Utah State								_		_	—
at Fresno State											—
SAN JOSE STATE								_		_	—
at UNLV								_		_	_
BOISE STATE											—
DUISE STATE											_

2022 24 CAME BY CAME CTATISTICS

2023-	24 Season		Career	
Category	Games	SDSU W/L	Games	SDSU W/L
Double-Figure Scoring	0	0-0	0	0-0
15-Point Games	0	0-0	0	0-0
Led SDSU in Scoring	0	0-0	0	0-0
Led SDSU in Rebounding	0	0-0	0	0-0
Led SDSU in Assists	0	0-0	0	0-0
Multiple Three-Pointers	0	0-0	0	0-0
One Turnover or Less	2	2-0	2	2-0

Consecutive Games	Current	Lone
Consecutive Games Played	-	
Without Fouling Out	2	2
Scoring A Point	-	
At Least One Three-Pointer	-	
One Turnover or Less	2	2

One Turnover or Less

-	п	 -				F A 7	- 1	
	•	 	1			. /		
LO			M I	EEK	.	-		TCS

			<u> </u>																
Year	G-GS	MinAvg.	FG-FGA	Pct.	3P-3PA	Pct.	FT-FTA	Pct.	OR	DR	Reb	Avg.	PF-D	AT	TO	BS	ST	Pts	Avg.
23-24	2-0	7-3.5	0-1	.000	0-0	.000	0-0	.000	0	1	1	0.5	0-0	0	1	0	0	0	0.0

Points

Season 6 at Air Force (2/6/24)

Rebounds

Season 9 vs. Saint Katherine (12/19/23)

Assists

Season 2 vs. Long Beach State (11/14/23)

Field Goals

Season 3 at Air Force (2/6/24)

Field Goals Attempted

eason 4 vs. Saint Katherine (12/19/23)

4 vs. Long Beach State (11/14/23)

Three-Point Field Goals

Season

Three-Point FG Attempted

eason 1 vs. Fresno State (1/3/24) 1 at UC San Diego (12/1/23) 1 vs. Long Beach State (11/14/23)

Free Throws

Season 1 at Nevada (2/9/24) 1 vs. Utah State (2/3/24)

1 at Boise State (1/20/24) 1 vs. Fresno State (1/3/24)

1 vs. Cal State Fullerton (11/6/23)

Free Throws Attempted

Season 4 vs. Utah State (2/3/24)

<u>Steals</u>

Season 3 vs. Long Beach State (11/14/23)

Blocked Shots

Season 3 vs. UC Irvine (12/9/23)

Minutes Played

Season 16:44 vs. Colorado State (1/30/24)



40 • MILES HEIDE (HIGH-dee)

FORWARD • 6-10 • 224 • FRESHMAN - HS NORTH BEND, WASH. (MOUNT SI HIGH)

SDSU Record: 18-6 (.750) MW Record: 7-4 (.636)

Quick Hits

- Last name pronounced HIGH-dee
- A three-star prospect by 247Sports.com who was ranked No. 218 nationally and No. 32 at power forward and No. 3 in Washington.

As a Freshman (2023-24 Season)

- Made his college debut vs. Cal State Fullerton (11/6) w/ three points and five boards.
- Notched his first career assists (2) and set season-high with 3 steals vs. Long Beach State (11/14).
- Set a season-high four points while getting his first college block vs. Saint Mary's (11/17).
- Made his only attempt in a win over California (11/25).
- Put together his first career multi-block game against Point Loma Nazarene (11/27).
- Made multiple shots for the third time in his career at UC San Diego (12/1).
- Made his first career start and set a career-high with three blocks vs. UC Irvine (12/9).
- Grabbed a career-high nine rebounds against Saint Katherine (12/19).
- Led San Diego State with seven rebounds vs. Stanford (12/21).
- Set a career-high with five points against Fresno State (1/3).
- Matched a career-high with five points at Boise State (1/20).
- Blocked a shot in consecutive games for the first time in his career at Boise State (1/20), vs. Wyoming (1/23), and at Colorado State (1/30).
- Scored a career-high six points on 3-of-3 shooting at Air Force (2/6).

High School

- A 2023 graduate of Mount Si High School in Snogualmie, Washington.
- As a senior, averaged 17.4 points (shooting 68.7 percent), 13.4 rebounds, 2.7 assists and 2.0 blocks per game according to MaxPreps and had 26 double doubles in 29 games.
- Named the 2022-23 4A KingCo Player of the Year.
- In three seasons at Mount Si (not including 2020-21 due to the COVID-19 pandemic), according
 to MaxPreps, his teams went 76-9, including 44-1 in league play & won three 4A KingCo
 championships and won the 2020 4A state championship and was the state runner-up in 2022
 and finished fourth in 2023.
- Chose San Diego State over offers from Brigham Young, Iowa, Washington State, and multiple teams in the Mountain West among others.

Trending

- In home games this season, he is averaging 1.7 points and 3.5 rebounds.
- In Mountain West games this season, he is averaging 2.4 points on 84.6% shooting (11-of-13) and 1.5 rebounds per game.
- Has scored in 17 of his first 24 games as an Aztec.
- In his last 21 games is shooting 69.7 percent (23-of-33) from the field, scoring 2.4 points & grabbing 2.2 boards.
- Ranks 46th in the nation in offensive rebounds per forty minutes with 5.4.
- Has shot 100% from the field in ten of the 17 games that he has scored in.
- In road games this season, he is averaging 2.8 points on 86.7% shooting (13-of-15) and 1.1 rebounds.

	2023	-24 G	AMI	E-BY-	GAN	NE STA	IISI	ICS				
Opponent	GS	MP	FG	3FG	FT	O-D-R	PF	TP	Α	TO	s	В
CAL STATE FULLERTON		9	1-1	0-0	1-2	3-2-5	1	3	0	2	0	0
at Brigham Young		8	0-0	0-0	0-0	0-1-1	2	0	0	1	1	0
LONG BEACH STATE		- 11	1-4	0-1	0-1	2-0-2	-1	2	2	1	3	0
vs. Saint Mary's		16	2-2	0-0	0-1	2-2-4	2	4	0	0	0	_1
vs. Washington		6	1-3	0-0	0-0	2-0-2	1	2	0	0	0	0
vs. California		6	1-1	0-0	0-0	0-0-0	0	2	0	0	0	0
POINT LOMA NAZARENE		9	2-2	0-0	0-0	0-1-1	2	4	0	_1_	0	2
at UC San Diego		13	2-3	0-1	0-0	0-1-1	0	4	1	0	0	0
at Grand Canyon		7	1-1	0-0	0-0	1-0-1	0	2	0	0	0	0
UC IRVINE	*	13	0-1	0-0	0-0	1-2-3	4	0	0	2	0	3
SAINT KATHERINE		12	2-4	0-0	0-0	5-4-9	0	4	0	0	0	0
STANFORD		17	0-2	0-0	0-0	4-3-7	_1_	0	0	0	0	_1
at Gonzaga		7	1-1	0-0	0-0	1-1-2	_1_	2	0	_1_	0	0
FRESNO STATE		13	2-3	0-1	1-1	2-2-4	2	5	0	0	0	0
UNLV		5	0-0	0-0	0-0	1-1-2	2	0	0	0	1	_1
at San Jose State		4	1-1	0-0	0-0	1-0-1	1	2	0	1	0	0
at New Mexico		4	1-1	0-0	0-2	1-1-2	_1_	2	0	0	0	0
NEVADA		6	0-0	0-0	0-0	0-0-0	1	0	0	0	0	0
at Boise State		7	2-3	0-0	1-2	0-0-0	1	5	0	0	0	_1
WYOMING		5	0-0	0-0	0-0	0-1-1	4	0	0	0	0	_1
at Colorado State		17	0-0	0-0	0-0	0-1-1	3	0	0	1	0	_1
UTAH STATE		5	0-0	0-0	1-4	2-2-4	0	_1_	0	0	0	0
at Air Force		12	3-3	0-0	0-0	0-0-0	1	6	0	0	0	0
at Nevada		12	2-2	0-0	1-2	2-0-2	3	5	0	2	0	0
COLORADO STATE												
NEW MEXICO												
at Utah State												_
at Fresno State												_
SAN JOSE STATE												_
at UNLV												
BOISE STATE												

OOOO OA CAME DV CAME CTATICTICS

MISCELLANEOUS	STATS/SA	in diego stat	E RECORD	
2023-2	24 Season		Career	
Category	Games	SDSU W/L	Games	SDSU W/L
Double-Figure Scoring	0	0-0	0	0-0
15-Point Games	0	0-0	0	0-0
Led SDSU in Scoring	0	0-0	0	0-0
Led SDSU in Rebounding	2	2-0	2	2-0
Led SDSU in Assists	0	0-0	0	0-0
Multiple Three-Pointers	0	0-0	0	0-0
One Turnover or Less	20	16-4	20	16-4

Consecutive Games	Current	Lon
Consecutive Games Played	23	23
Without Fouling Out	23	23
Scoring A Point	3	
At Least One Three-Pointer	-	
One Turnover or Less	-	1

* - Denotes an active streat

HFIDE CARFER STATISTICS

IILID	LVANL	<u>iln Jiaiij</u>	11172																
Year	G-GS	MinAvg.	FG-FGA	Pct.	3P-3PA	Pct.	FT-FTA	Pct.	OR	DR	Reb	Avg.	PF-D	ΑT	TO	BS	ST	Pts	Avg.
23-24	24-1	223-9.3	25-38	.658	0-3	.000	5-15	.333	30	25	55	2.3	34-0	3	12	11	5	55	2.3



No. 17 San Diego State 83 Cal State Fullerton 57

Nov. 6, 2023 | San Diego, Calif Viejas Arena | Att: 12,414

SAN DIEGO - Jaedon LeDee scored six of his career-high 27 points in the first three minutes of the second half and No. 17 San Diego State broke open a close game to beat Cal State Fullerton 83-57 in their season opener Monday night.

LeDee also pulled down 10 rebounds for SDSU, runner-up for last season's national title. Before the game, the school unveiled banners for being an NCAA finalist and for winning the Mountain West regular-season and tournament crowns. The Aztecs reached their first Final Four, beat Florida Atlantic 72-71 on Lamont Butler's buzzer-beater and then lost to UConn 76-59 in the championship game.

"It's great. I'm going to look at it every day and then go to work," coach Brian Dutcher said. "Step onto Steve Fisher Court and look at a Final Four banner. A lot of good stuff's happened here. And the crowd tonight, come on. The energy in the building was incredible. We feed off that. It's a fun place to play and a fun place to come watch a game. It was exciting."

Micah Parrish had five 3-pointers and scored 17 for SDSU, while newcomer Reese Waters added 15.

The Aztecs went on a 15-4 run after the Titans closed to 39-38 on Grayson Carper's 3 early in the second half. The spurt started when LeDee scored six straight points, including a coast-to-coast dunk and a 3-point play. Elijah Saunders had a steal and dunk, Parrish hit a 3 and Butler sank a jumper to make it 54-42.

The Aztecs say it's time to move on from last year's thrilling run through March Madness.

Dominic Brewton scored 13 for the Titans. Max Jones had 11 points and Donovan Oday added 10.

San Diego State lost five key players from last season's team, including leading scorer Matt Bradley and leading rebounder Nathan Mensah. Aztecs guard Darrion Trammell, the leading returning scorer, has been sidelined with a shoulder injury since early October.

SDSU is at former league rival BYU on Friday night, where the Aztecs are 4-30 overall but have split the last two games there.

					_	-					_	
Cal State F	<u>ulle</u>		3FG	FT_	R 4	<u>F</u>	TP_	_ A_	TO	<u>S</u>	<u>B</u>	MP
Lee	*	4-4	0-0	1-1	3	4	9	0	1	0	0	12
Square	*	0-0	0-0	2-2				0	0		0	11
Jones	*	4-18	3-9	0-0	8	3	11		6_		0	30
Brewton	*	4-15	1-5	4-6	2	1	13	6	2	4	0	34
Carper	_	2-5	1-4	0-0	9	2	<u>5</u>	0	1	0	1	23
<u>Kabamba</u>	_	1-3	0-0	1-3	4	3_		1	2	0_	0	24
<u>Oday</u>	_	3-9	0-2	4-6	2	2	10	0	3	2	0	21
De Luna		1-1	0-0	0-0	2	<u> </u>	2	0	_1_	0	1	14
Cooper		1-3	0-1	0-0	4	4	2	0		0	0	15
Robinson		0-3	0-3	0-0	0	0	0	_1_	_1_	0	0	13
Shipp		0-0	0-0	0-0	_1_	0_	0	0	0	0	0	2
Williams	_	0-0	0-0	0-0	0	0	0	0	0	0	0	2
TEAM					3				0			
Totals		20-61	5-24	12-18	42	22	57	9	18	7	2	200
Can Diana	۲.,	EC	250	ET	D		TD		τo		D	AAD
San Diego	Sto		3FG	FT_02	R	F	TP 17	A 2	TO	S	B	MP
Parrish		6-8	5-6	0-2	6	4	17	3	1	4	0	21
Parrish LeDee	*	6-8 8-12	5-6 1-3	0-2 10-15	6 10	4	17 27	3 1	1 2	4	0	21 34
Parrish LeDee Saunders	*	6-8 8-12 4-8	5-6 1-3 1-4	0-2 10-15 0-0	6 10 5	1 3	17 27 9	3 1 1	1 2 2	1 2	0 1 0	21 34 18
Parrish LeDee Saunders Butler	*	6-8 8-12 4-8 3-9	5-6 1-3 1-4 0-3	0-2 10-15 0-0 2-2	6 10 5 4	4 1 3 4	17 27 9	3 1 1 7	1 2 2 2	4 1 2	0 1 0 1	21 34 18 28
Parrish LeDee Saunders Butler Waters	* * *	6-8 8-12 4-8 3-9 5-13	5-6 1-3 1-4 0-3 2-5	0-2 10-15 0-0 2-2 3-3	6 10 5 4 3	4 1 3 4 0	17 27 9 8	3 1 1 7 3	1 2 2 2 1	4 1 2 1 2	0 1 0 1	21 34 18 28 34
Parrish LeDee Saunders Butler Waters Byrd	* * *	6-8 8-12 4-8 3-9 5-13 0-3	5-6 1-3 1-4 0-3 2-5 0-3	0-2 10-15 0-0 2-2 3-3 1-2	6 10 5 4 3	4 1 3 4 0 2	17 27 9 8 15	3 1 1 7 3 2	1 2 2 2 1 3	4 1 2 1 2 1	0 1 0 1 0	21 34 18 28 34 19
Parrish LeDee Saunders Butler Waters Byrd Davis	* * *	6-8 8-12 4-8 3-9 5-13 0-3 0-4	5-6 1-3 1-4 0-3 2-5 0-3 0-4	0-2 10-15 0-0 2-2 3-3 1-2 0-0	6 10 5 4 3 3	4 1 3 4 0 2 3	17 27 9 8 15 1	3 1 1 7 3 2 0	1 2 2 2 1 3 1	4 1 2 1 2 1 0	0 1 0 1 0	21 34 18 28 34 19
Parrish LeDee Saunders Butler Waters Byrd Davis Pal	* * *	6-8 8-12 4-8 3-9 5-13 0-3 0-4 1-3	5-6 1-3 1-4 0-3 2-5 0-3 0-4 0-2	0-2 10-15 0-0 2-2 3-3 1-2 0-0	6 10 5 4 3 3 0	4 1 3 4 0 2 3	17 27 9 8 15 1 0	3 1 7 3 2 0	1 2 2 2 1 3 1	4 1 2 1 2 1 0	0 1 0 1 0 1 0 2	21 34 18 28 34 19 14
Parrish LeDee Saunders Butler Waters Byrd Davis Pal Heide	* * *	6-8 8-12 4-8 3-9 5-13 0-3 0-4 1-3 1-1	5-6 1-3 1-4 0-3 2-5 0-3 0-4 0-2 0-0	0-2 10-15 0-0 2-2 3-3 1-2 0-0 1-1 1-2	6 10 5 4 3 3 0 1	4 1 3 4 0 2 3 1	17 27 9 8 15 1 0 3	3 1 7 3 2 0 1	1 2 2 2 1 3 1 0	4 1 2 1 2 1 0 0	0 1 0 1 0 1 0 2	21 34 18 28 34 19 14 12 9
Parrish LeDee Saunders Butler Waters Byrd Davis Pal Heide Johnson Jr.	* * *	6-8 8-12 4-8 3-9 5-13 0-3 0-4 1-3 1-1 0-0	5-6 1-3 1-4 0-3 2-5 0-3 0-4 0-2 0-0	0-2 10-15 0-0 2-2 3-3 1-2 0-0 1-1 1-2 0-1	6 10 5 4 3 3 0 1 5	4 1 3 4 0 2 3 1 1	17 27 9 8 15 1 0 3	3 1 7 3 2 0 1	1 2 2 2 1 3 1 0 2	4 1 2 1 2 1 0 0	0 1 0 1 0 1 0 2	21 34 18 28 34 19 14 12 9
Parrish LeDee Saunders Butler Waters Byrd Davis Pal Heide Johnson Jr. Schwarz	* * *	6-8 8-12 4-8 3-9 5-13 0-3 0-4 1-3 1-1 0-0	5-6 1-3 1-4 0-3 2-5 0-3 0-4 0-2 0-0 0-0	0-2 10-15 0-0 2-2 3-3 1-2 0-0 1-1 1-2 0-1	6 10 5 4 3 3 0 1 5 2	4 1 3 4 0 2 3 1 1 2	17 27 9 8 15 1 0 3 3 0	3 1 7 3 2 0 1 0	1 2 2 2 1 3 1 0 2 0	4 1 2 1 2 1 0 0 0	0 1 0 1 0 1 0 2 0 0	21 34 18 28 34 19 14 12 9 7
Parrish LeDee Saunders Butler Waters Byrd Davis Pal Heide Johnson Jr.	* * *	6-8 8-12 4-8 3-9 5-13 0-3 0-4 1-3 1-1 0-0	5-6 1-3 1-4 0-3 2-5 0-3 0-4 0-2 0-0	0-2 10-15 0-0 2-2 3-3 1-2 0-0 1-1 1-2 0-1	6 10 5 4 3 3 0 1 5	4 1 3 4 0 2 3 1 1	17 27 9 8 15 1 0 3	3 1 7 3 2 0 1	1 2 2 2 1 3 1 0 2	4 1 2 1 2 1 0 0	0 1 0 1 0 1 0 2	21 34 18 28 34 19 14 12 9

Halftime: San Diego State 37, Cal State Fullerton 35. FG%: San Diego State 45.1, Cal State Fullerton 32.8. 3FG%: San Diego State 29.0, Cal State Fullerton 20.8. FT%: Cal State Fullerton 66.7, San Diego State 64.2. Officials: Bill Vinovich, Frank Harvey III, Janetta Graham. Technicals: Cooper, Cal State Fullerton.



GAME 2

Brigham Young 74 No. 17 San Diego State 65

Nov. 10, 2023 | Provo, Utah Marriott Center | Att.: 15,689

PROVO, Utah - Dallin Hall scored 16 of his 18 points in the second half to lead BYU to a 74-65 victory over No. 17 San Diego State on Friday night.

Jaxson Robinson, Richie Saunders and Fousseyni Traore each finished with 12 points for the Cougars and Traore grabbed a teamhigh eight rebounds as BYU earned just its fifth victory over an AP Top 25 opponent in coach Mark Pope's tenure.

Hall and Trevin Knell combined for three 3-pointers to fuel a 9-0 run that gave BYU a 57-50 lead with 5:30 left.

Micah Parrish cut the deficit to two on back-to-back baskets, but the Aztecs were unable to draw closer. Hall made a pair of free throws and followed with a pair of baskets to help boost BYU's lead to 66-57 with 2:34 remaining.

Hall, who is working his way back from a knee injury, played for 25 minutes.

Jaedon LeDee led San Diego State with 21 points and seven rebounds and Reese Waters chipped in 15 points.

Keeping BYU off the glass proved to be a chore for the Aztecs. The Cougars outrebounded San Diego State 42-32.

The Cougars missed 13 of their first 17 shots as they struggled to create a consistent rhythm against a stifling Aztec defense.

Once Robinson got going, however, San Diego State struggled to cool off the Cougars.

BYU took its first lead midway through the half, going up 17-15 on Robinson's 3-pointer that capped a 7-0 run. Robinson then made back-to-back baskets to fuel a 10-0 run that put the Cougars up 29-20.

The Aztecs went 5 1/2 minutes without making a basket late in the first half. They missed seven straight shots and committed four turnovers in that stretch.

BYU outscored San Diego 42-9 in bench points. Hall, Robinson, and Saunders — three of the Cougars' top four scorers — did not start. Hall and Robinson combined for six of BYU's 10 3-pointers.

The Aztecs were thin on bench depth because of injuries to rotation players Miles Byrd and Demarshay Johnson, Jr.

San Diego State: Prolonged scoring droughts and a lack of depth put the Aztecs in a tough position. San Diego State has some work to do to reach a similar level it enjoyed a season ago when it reached the national championship game.

San Diego State: Hosts Long Beach State on Tuesday.

San Diego Stat	e FG	3FG	FT	R	F	TP	Α	TO	S	В	MP
Parrish *	2-4	1-3	0-1	6	5	5	1	4	1	0	27
LeDee *	9-16	0-3	3-5	7	1	21	1	3	1	1	32
Saunders *	3-7	0-2	0-0	4	4	6	2	- 1	4	0	25
Butler *	3-11	2-4	1-2	0	1	9	3	1	0	0	32
Waters *	5-11	1-3	4-4	4	3	15	2	2	2	2	36
Heide	0-0	0-0	0-0	1	2	0	0	- 1	1	0	8
Pal	1-3	0-1	0-1	2	2	2	1	0	1	0	15
Trammell	3-6	1-2	0-0	1	0	7	0	1	1	0	22
Davis	0-0	0-0	0-0	0	0	0	0	0	0	0	4
TEAM				7				0			
Totals	26-58	5-18	8-13	32	18	65	10	13	11	3	200
Brigham Youn			FT	R	F	TP	A	TO.	S	В	MP
Waterman *	0-3		0-0	5	5	0	1	1	0	0	18
Traore *	5-9	0-0	2-2	8	1	12	4	2	0	1	30
Stewart *	1-4	1-3	0-0	2	2	3	0	3	0	0	15
Johnson *	4-11	2-5	0-2	7	2	10	2	2	0	0	33
Knell *	2-7	1-4	2-3	4	2	7	- 1	0	2	0	30
Hall	6-13	4-8	2-3	2	2	18	3	4	1	0	25
Khalifa	0-0	0-0	0-0	0	2	0	0	0	0	0	5
							-		-	٠,	21
Robinson	5-10	2-5	0-0	4	_1_	12	_1_	1_	1	_1_	
Robinson Saunders	5-10 3-4	2-5 0-1	0-0 6-6	4 3	<u>l</u> 1	12 12	1 1	0	<u> </u> 	0	22
Saunders	3-4	0-1	6-6	3	i	12	1	Ö	i	0	22

Halftime: Brigham Young 33, San Diego State 28. FG%: San Diego State 44.8, Brigham Young 42.6. 3FG%: Brigham Young 37.0, San Diego State 27.8. FT%: Brigham Young 75.0, San Diego State 61.5. Officials: Kipp Kissinger, Keith Kimble, Brooks Wells. Technicals: None.



GAME 3 San Diego State 88

Nov. 14, 2023 | San Diego, Calif. Vieigs Arena | Att.: 12.414

Long Beach State 76

SAN DIEGO - Senior forward Jaedon LeDee matched his career-high with 27 points to lead the San Diego State Aztecs in an 88-76 win over Long Beach State on Tuesday evening at Steve Fisher Court at Viejas Arena.

LeDee also contributed 11 rebounds and three steals for the Aztecs who improve to 2-1 on the year. Reese Waters scored 15 points for the third time in as many games while shooting 5-of-10, including 3-of-6 from beyond the arc. Lamont Butler had 14 points and shot 5-for-10 (2-of- 6 from 3-point range) and 2-of 3-from the free throw line. Micah Parrish added 13 points also on 5-of-10 from the floor and Elijah Saunders set a career-best with 11 points and pulled down six rebounds. Each of the aforementioned five players started the game and the contest marked the first time all five SDSU starters reached double digits in the scoring column since Feb. 16, 2020, when the Aztecs won 72-55 at Boise State.

SDSU won its 36th straight game against a current Big West school. In addition, SDSU defeated Long Beach State for the 16th time in the last 17 meeting between these programs, regardless of location, and for the eighth straight time.

San Diego State got the first bucket of the contest, a LeDee layup just 16 second in, and never trailed in the game for the second time in three games this season. SDSU used a 10-0 run over 2:08 of the first half to turn a 15-12 lead into a 25-12 advantage with 10:36 to play before intermission and took a 47-39 lead into the break.

The Beach (1-2) which were led in scoring by Marcus Tsohonis, who finished with 17 points, cut the lead to three twice early in the second half. But the Aztecs put together a 12-2 run midway through the half to go up 78-63 and never looked back in the 12 point victory.

San Diego State returns to action on Friday, when it plays Saint Mary's College in it's opening game at the Continental Tire Main Event in Las Vegas.

L. Traore	*	3-6	0-0	0-0	4	5	6	0	1_	0	0	21
A. Traore	*	4-4	0-0	6-9	6	4	14	8	3	1	2	30
Tsohonis	*	7-17	3-7	0-0	5	4	17	0	3	1	0	33
Silva	*	0-1	0-0	2-3	- 1	1	2	2	- 1	2	0	20
Jones	*	3-6	2-5	2-3	- 1	5	10	0	2	2	2	16
Stroud		1-1	1-1	0-0	2	3	2	0	3	1	0	21
Thompson		3-7	0-3	0-0	0	1	6	0	3	3	0	24
George		5-10	0-0	5-5	3	1	15	0	1	1	0	29
Lewis		1-1	1-1	0-0	0	1	3	0	- 1	- 1	0	7
TEAM					2				0			
Totals		27-54	7-17	15-20	24	25	76	10	18	12	4	200
San Diego	Sto	ate FG	3FG	FT	R	F	TP	Α	TO	S	В	MP
San Diego Parrish	Sto *	ste FG 5-10	3FG	FT 2-4	R 5		TP 13	A 2	TO	S 2	B 2	MP 36
Parrish	*	5-10	1-4	2-4	5	1	13	2	0	2	2	36
Parrish LeDee	*	5-10 8-12	1-4 1-1	2-4 10-10	5	1	13 27	2	0	2	2	36 34
Parrish LeDee Saunders	*	5-10 8-12 2-7	1-4 1-1 1-4	2-4 10-10 6-6	5 11 6	3	13 27 11	2 2	0 4 1	2	2	36 34 25
Parrish LeDee Saunders Butler	* * *	5-10 8-12 2-7 5-10	1-4 1-1 1-4 2-6	2-4 10-10 6-6 2-3	5 11 6 2	3 3 2	13 27 11 14	2 2	0 4 1	2 3 0	2 0 0	36 34 25 34
Parrish LeDee Saunders Butler Waters	* * *	5-10 8-12 2-7 5-10 5-10	1-4 1-1 1-4 2-6 3-6	2-4 10-10 6-6 2-3 2-2	5 11 6 2	1 3 3 2 4	13 27 11 14 15	2 2 0 4	0 4 1 3	2 3 0 1	2 0 0 1	36 34 25 34 22
Parrish LeDee Saunders Butler Waters Trammell	* * *	5-10 8-12 2-7 5-10 5-10	1-4 1-1 1-4 2-6 3-6 1-2	2-4 10-10 6-6 2-3 2-2 1-4	5 11 6 2 2	1 3 3 2 4 2	13 27 11 14 15 4	2 2 0 4 1 6	0 4 1 3	2 3 0 1 0 2	2 0 0 1 0	36 34 25 34 22 22 24
Parrish LeDee Saunders Butler Waters Trammell Pal	* * *	5-10 8-12 2-7 5-10 5-10 1-3	1-4 1-1 1-4 2-6 3-6 1-2 0-0	2-4 10-10 6-6 2-3 2-2 1-4 0-0	5 11 6 2 2 2 2	1 3 3 2 4 2 3	13 27 11 14 15 4	2 2 0 4 1 6	0 4 1 3	2 3 0 1 0 2	2 0 0 1 0 0	36 34 25 34 22 24 10
Parrish LeDee Saunders Butler Waters Trammell Pal Heide	* * *	5-10 8-12 2-7 5-10 5-10 1-3 1-1	1-4 1-1 1-4 2-6 3-6 1-2 0-0	2-4 10-10 6-6 2-3 2-2 1-4 0-0 0-1	5 11 6 2 2 2 2 2	1 3 3 2 4 2 3	13 27 11 14 15 4 2	2 2 0 4 1 6 3	0 4 1 3	2 3 0 1 0 2 0 3	2 0 0 1 0 0 0	36 34 25 34 22 24 10

TP

A TO S

Halftime: San Diego State 47, Long Beach State 35. FG%: Long Beach State 50.0, San Diego State 48.3. 3FG%: Long Beach State 41.2, San Diego State 37.5. FT%: San Diego State 76.7, Long Beach State 75.0. Officials: Eric Curry, Robert Lehigh, De Selle Dean. Technicals: None.



San Diego State 79 Saint Mary's 54

Nov. 17, 2023 | Las Vegas, Nev. T-Mobile Arena | Att.: 2.307

LAS VEGAS - Jaedon LeDee scored 25 points as San Diego State beat Saint Mary's 79-54 in the Main Event at T-Mobile Arena on Friday niaht.

LeDee added eight rebounds for the Aztecs (3-1). Reese Waters shot 7 for 9, including 3 for 4 from beyond the arc to add 19 points. Micah Parrish shot 2 for 7 (1 for 3 from 3-point range) and 6 of 7 from the free throw line to finish with 11 points.

Mitchell Saxen led the Gaels (2-2) in scoring, finishing with 16 points, eight rebounds and two blocks. Joshua Jefferson added 12 points and four assists. Aidan Mahaney also had eight points.



GAME 5

San Diego State 100 Washington 97 (OT)

Nov. 19. 2023 | Las Vegas. Nev. T-Mobile Arena | Att.: 2,064

LAS VEGAS - Jaedon LeDee scored a career-high 34 points - 10 after regulation - and grabbed 17 rebounds to help San Diego State beat Washington 100-97 in overtime Sunday night and win the Continental Tire Main Event championship.

Elijah Saunders made 3 of 3 from 3-point range and scored 16 points for San Diego State (4-1). Micah Parrish added 15 points and

Keion Brooks Jr. scored eight of his 22 points in overtime, Sahvir Wheeler finished with 19 points and six assists, and Moses Wood added 18 points for Washington (3-2). Paul Mulcahy had 11 points and tied his career-high with 13 of the Huskies' 27 assists - their most since recording 30 against California on February 10, 2011.

LeDee made two free throws with 1:17 to play and hit layup with 36 seconds left gave the Aztecs the lead for good at 98-97. Waters made two free throws to cap the scoring with 9 seconds left and Moses Wood missed a potential tying 3-point shot as time expired.

Wheeler made a layup with 50 seconds left in regulation, Mulcahy also made a layup and Wheeler followed with a third that trimmed Washington's deficit to 85-84 with 7 seconds left. After a tie-up on the inbounds, Washington gained possession, threw the ball in to Mulcahy, who drove into the lane and drew a foul on a fadeaway with 1.0 seconds left. The grad transfer from Rutgers missed the first of two free throws but made the second to force overtime.

San Diego State plays California at the SoCal Showcase on Saturday and Washington is off until the Huskies play host to UC San Diego on Nov. 28.



GAME 6 San Diego State 76 California 67 (OT)

Nov. 25. 2023 | San Juan Capistano, Calif. The Pavilion | Att.: 2.293

SAN JUAN CAPISTRANO, Calif. - Jaedon Ledee knocked down a pair of jumpers and Reese Waters was 4-for-4 from the line in overtime and San Diego State hit 9-of-10 free-throw attempts in overtime as the Aztecs beat California 76-67 in the SoCal Showcase Saturday in San Juan Capistrano.

San Diego State is now 8-6 all-time against the Golden Bears and 3-0 in games played on a neutral court this season. The Aztecs (5-1) entered the game after winning the 2023 Continental Main Event tournament while Cal (2-5) lost both of its games at the SoCal Classic tournament.

Ledee hit two free throws with 6:15 left to take a 63-54 lead but did not score again in regulation. Rodney Brown Jr. hit back-to-back 3-pointers and Fardaws Aimag hit 3 of 4 from the line to tie the game with 1:42 left and force overtime.

Waters hit 6 of 11 from the field, including 2 of 3 from long range, and was 10-for-10 from the line to lead the Aztecs with 24 points. Ledee added 19 points, going 7 of 10 from the line. The Aztecs collectively were 31 of 37 from the line (83.8%).

Jaylon Tyson hit 9 of 21 from the field, including 2 of 10 from distance, to lead the Golden Bears with 23 points before fouling out of the game. Aimag had a double-double, scoring 14 points and grabbing 18 rebounds.

San Diego State plays host to Point Loma Nazarene Monday. Cal will look to snap a four-game losing streak when it plays host to Santa Clara December 2.

Saint Marv	r's	FG	3FG	FT	R	F	TP	Α	TO	s	В	MP
Jefferson	*	5-11	0-4	2-2	5	3	12	4	3	1	1	23
Saxen	*	7-13	0-0	2-5	8	3	16	0	0	1	2	30
Marciulionis	*	0-5	0-3	0-0	2	1	0	0	1	0	0	17
Mahaney	*	3-12	2-5	0-1	- 1	3	8	1	0	0	0	37
Ducas	*	2-7	2-5	1-2	4	2	7	- 1	0	0	0	26
Wessels		0-1	0-0	0-0	0	2	0	0	1	0	0	8
Forbes		0-1	0-0	0-2	3	1	0	0	1	0	0	10
Barrett		2-4	1-2	0-0	4	1	5	0	0	0	0	21
Howell		0-4	0-3	1-2	0	1	1	2	1	0	0	14
Ross		1-1	0-0	0-0	2	0	2	1	1	1	0	9
Bennett		0-1	0-1	0-0	0	0	0	1	0	0	0	3
Hawke		1-1	1-1	0-0	0	0	3	0	0	0	0	1
TEAM					4				2			
Totals		21-61	6-24	6-14	33	17	54	10	10	3	3	200
San Diego	Sto	ıte FG	3FG	FT	R	F	TP	A	TO	s	В	MP
San Diego Parrish	Sto	ıte FG 2-7	3FG	FT 6-7	R	F	TP	A	TO	S	B	MP 31
Parrish	*	2-7	1-3	6-7	5	1	11	4	1	1	1	31
Parrish LeDee	*	2-7 10-17	1-3 1-2	6-7 4-5	5	1 2	11 25	4	1	1 2	1	31 36
Parrish LeDee Saunders	*	2-7 10-17 2-3	1-3 1-2 0-1	6-7 4-5 0-0	5 8 5	2	11 25 4	2 0	1 2	2	0	31 36 24
Parrish LeDee Saunders Butler	* * *	2-7 10-17 2-3 3-8	1-3 1-2 0-1 0-0	6-7 4-5 0-0 2-5	5 8 5 3	1 2 3 2 1	11 25 4 8	4 2 0 3	1 1 2	1 2 0 0	1 0 4 0	31 36 24 23
Parrish LeDee Saunders Butler Waters	* * *	2-7 10-17 2-3 3-8 7-9	1-3 1-2 0-1 0-0 3-4	6-7 4-5 0-0 2-5 2-2	5 8 5 3 4	1 2 3 2	11 25 4 8	4 2 0 3 4	1 1 2 1 0	1 2 0 0	1 0 4 0	31 36 24 23 32
Parrish LeDee Saunders Butler Waters Trammell	* * *	2-7 10-17 2-3 3-8 7-9 1-4	1-3 1-2 0-1 0-0 3-4 1-2	6-7 4-5 0-0 2-5 2-2 1-3	5 8 5 3 4 2	1 2 3 2 1	11 25 4 8 4 4	4 2 0 3 4 4	1 1 2 1 0	1 2 0 0 0	1 0 4 0 0	31 36 24 23 32 19
Parrish LeDee Saunders Butler Waters Trammell Heide	* * *	2-7 10-17 2-3 3-8 7-9 1-4 2-2	1-3 1-2 0-1 0-0 3-4 1-2 0-0	6-7 4-5 0-0 2-5 2-2 1-3 0-1	5 8 5 3 4 2 4	1 2 3 2 1 1 2	11 25 4 8 4 4 4	4 2 0 3 4 4	1 1 2 1 0 0	1 2 0 0 0 0	1 0 4 0 0	31 36 24 23 32 19
Parrish LeDee Saunders Butler Waters Trammell Heide Pal	* * *	2-7 10-17 2-3 3-8 7-9 1-4 2-2 1-3	1-3 1-2 0-1 0-0 3-4 1-2 0-0	6-7 4-5 0-0 2-5 2-2 1-3 0-1	5 8 5 3 4 2 4 2	1 2 3 2 1 1 2 0	11 25 4 8 4 4 4 2	4 2 0 3 4 4 0	1 1 2 1 0 0	1 2 0 0 0 0 0	0 4 0 0 0	31 36 24 23 32 19 16 4
Parrish LeDee Saunders Butler Waters Trammell Heide Pal Byrd	* * *	2-7 10-17 2-3 3-8 7-9 1-4 2-2 1-3 1-3	1-3 1-2 0-1 0-0 3-4 1-2 0-0 0-0	6-7 4-5 0-0 2-5 2-2 1-3 0-1 0-0	5 8 5 3 4 2 4 2 2	1 2 3 2 1 1 2 0 2	11 25 4 8 4 4 4 2	4 2 0 3 4 4 0 0	1 1 2 1 0 0 0	1 2 0 0 0 0 0	1 0 4 0 0 0 1	31 36 24 23 32 19 16 4 11
Parrish LeDee Saunders Butler Waters Trammell Heide Pal Byrd Alger	* * *	2-7 10-17 2-3 3-8 7-9 1-4 2-2 1-3 0-0	1-3 1-2 0-1 0-0 3-4 1-2 0-0 0-0 0-2	6-7 4-5 0-0 2-5 2-2 1-3 0-1 0-0 0-0	5 8 5 3 4 2 4 2 2 0 0	1 2 3 2 1 1 2 0 2	11 25 4 8 4 4 4 2 2	4 2 0 3 4 4 0 0 0	1 1 2 1 0 0 0 0 0	1 2 0 0 0 0 0 0	1 0 4 0 0 0 0	31 36 24 23 32 19 16 4
Parrish LeDee Saunders Butler Waters Trammell Heide Pal Byrd Alger Lawin	* * *	2-7 10-17 2-3 3-8 7-9 1-4 2-2 1-3 1-3 0-0	1-3 1-2 0-1 0-0 3-4 1-2 0-0 0-0 0-2 0-0	6-7 4-5 0-0 2-5 2-2 1-3 0-1 0-0 0-0 0-0	5 8 5 3 4 2 4 2 2 0	1 2 3 2 1 1 2 0 2 0	11 25 4 8 4 4 4 2 2 0	4 2 0 3 4 4 0 0 0 4	1 1 2 1 0 0 0 0	1 2 0 0 0 0 0 0	1 0 4 0 0 0 1 0	31 36 24 23 32 19 16 4 11

Halftime: San Diego State 34, Saint Mary's 33. FG%: San Diego State 51.8, Saint Mary's 34.4. 3FG%: San Diego State 42.9, Saint Mary's 25.0. FT%: San Diego State 65.2, Saint Mary's 42.9.
Officials: Tony Padilla, Ray Natili, Michael Irving. Technicals: Heide, San Diego State; Waters,

Washington	n	FG	3FG	FT	R	F	TP	A	TO	S	В	MP
Brooks Jr.	*	9-15	1-4	3-3	6	2	22	3	4	0	0	41
Wood	*	7-15	4-11	0-0	4	4	18	- 1	2	0	0	36
Kepnana	*	4-6	0-0	2-2	8	5	10	0	1	0	0	23
Wheeler	*	8-13	2-5	1-1	2	3	19	6	4	4	0	42
Mulcahy	*	3-9	0-0	5-8	4	3	- 11	13	- 1	3	1	39
Johnson		3-8	0-3	3-3	- 1	2	9	4	0	0	- 1	19
Meah		2-2	0-0	4-4	4	5	8	0	1	0	0	14
Holland		0-0	0-0	0-0	0	1	0	0	0	0	0	4
Breidenbach	1	0-0	0-0	0-0	2	2	0	0	0	0	0	7
TEAM					4				0			
Totals		36-68	7-23	18-21	35	27	97	27	13	7	2	225
C D:	۲.	FC	250		ь		TD		τ0		ь	MD
San Diego	Sto		3FG	FT	R	F	TP	A	TO	S	B	<u>MP</u>
Parrish	*	4-7	2-4	5-5	1	3	15	3	2	2	0	37
Parrish LeDee	*	4-7 10-20	2-4 0-1	5-5 14-18	1 17	3	15 34	3	2	2	0	37 41
Parrish LeDee Saunders	*	4-7 10-20 4-8	2-4 0-1 3-3	5-5 14-18 5-6	1 17 8	3 3 2	15 34 16	3 3 1	2	1	0	37 41 35
Parrish LeDee Saunders Butler	* * *	4-7 10-20 4-8 3-7	2-4 0-1 3-3 1-3	5-5 14-18 5-6 0-3	1 17 8 3	3 3 2 3	15 34 16 7	3 3 1 4	2 2 1	2 1 1 5	0 1 1	37 41 35 32
Parrish LeDee Saunders Butler Waters	*	4-7 10-20 4-8 3-7 3-11	2-4 0-1 3-3 1-3 1-5	5-5 14-18 5-6 0-3 6-6	1 17 8 3 0	3 3 2 3 3	15 34 16 7 13	3 3 1 4 2	2 2 1 1 0	2 1 1 5 0	0 1 1 1	37 41 35 32 37
Parrish LeDee Saunders Butler Waters Pal	* * *	4-7 10-20 4-8 3-7 3-11 2-5	2-4 0-1 3-3 1-3 1-5 0-0	5-5 14-18 5-6 0-3 6-6 1-2	1 17 8 3 0	3 3 2 3 3	15 34 16 7 13 5	3 3 1 4 2 1	2 2 1 1 0	2 1 1 5 0	0 1 1 1 1 0	37 41 35 32 37 8
Parrish LeDee Saunders Butler Waters	* * *	4-7 10-20 4-8 3-7 3-11	2-4 0-1 3-3 1-3 1-5	5-5 14-18 5-6 0-3 6-6	1 17 8 3 0	3 3 2 3 3	15 34 16 7 13	3 3 1 4 2	2 2 1 1 0	2 1 1 5 0	0 1 1 1	37 41 35 32 37
Parrish LeDee Saunders Butler Waters Pal	* * *	4-7 10-20 4-8 3-7 3-11 2-5	2-4 0-1 3-3 1-3 1-5 0-0	5-5 14-18 5-6 0-3 6-6 1-2	1 17 8 3 0	3 3 2 3 3	15 34 16 7 13 5	3 3 1 4 2 1	2 2 1 1 0	2 1 1 5 0	0 1 1 1 1 0	37 41 35 32 37 8
Parrish LeDee Saunders Butler Waters Pal Trammell	* * *	4-7 10-20 4-8 3-7 3-11 2-5 1-5	2-4 0-1 3-3 1-3 1-5 0-0 1-4	5-5 14-18 5-6 0-3 6-6 1-2 0-0	1 17 8 3 0 1 3	3 3 2 3 3 1	15 34 16 7 13 5	3 3 1 4 2 1 4	2 2 1 1 0 0	2 1 1 5 0 0	0 1 1 1 1 0	37 41 35 32 37 8 20
Parrish LeDee Saunders Butler Waters Pal Trammell Byrd	* * *	4-7 10-20 4-8 3-7 3-11 2-5 1-5 2-3	2-4 0-1 3-3 1-3 1-5 0-0 1-4 1-2	5-5 14-18 5-6 0-3 6-6 1-2 0-0 0-1	1 17 8 3 0 1 3 2	3 3 2 3 3 1 1 2	15 34 16 7 13 5 3	3 3 1 4 2 1 4	2 2 1 1 0 0 0	2 1 1 5 0 0 0	0 1 1 1 1 0 0	37 41 35 32 37 8 20 9

Halftime: San Diego State 43, Washington 40. FG%: Washington 52.9, San Diego State 43.5. 3FG%: San Diego State 40.9, Washington 30.4. FT%: Washington 85.7, San Diego State 75.6. Officials: Tony Padilla, Ray Natili, Michael Irving. Technicals: None.

California		FG	3FG	FT	R	F	TP	Α	TO	s	В	MP
Bowser	*	0-2	0-2	0-0	6	i	0	0	0	0	0	17
Newell	*	4-12	2-7	1-2	8	3	11	0	4	1	0	34
Aimag	*	4-11	1-1	5-9	18	3	14	1	1	0	1	39
Cone	*	2-14	1-9	3-3	6	2	8	5	2	1	0	42
Tyson	*	9-21	2-10	3-4	5	5	23	1	4	0	0	41
Brown Jr.		3-4	3-3	0-0	3	2	9	0	1	1	0	25
Larson		1-4	0-2	0-0	3	4	2	0	0	0	0	11
Pavlovic		0-0	0-0	0-0	0	1	0	0	0	0	0	1
Okafor		0-0	0-0	0-0	0	2	0	0	0	0	0	6
Robinson		0-4	0-4	0-0	2	2	0	0	0	0	0	9
TEAM					1				2			
Totals		23-72	9-38	12-18	52	26	67	7	14	3	1	225
San Diego	Sta	te FG	3FG	FT	R	F	TP	A	TO	s	В	MP
Parrish	*	3-9	1-1	1-3	3	3	8	- 1	0	2	0	34
LeDee	*	6-13	0-2	7-10	7	3	19	2	0	1	1	42
Saunders	*	2-6	1-3	2-2	5	4	7	2	0	0	0	30
n. d.		ο -	1	1.0		_			_		_	10

San Diego	Stat	te FG	3FG	H	ĸ	- 1	1P	Α	10	5	В	MP
Parrish	*	3-9	1-1	1-3	3	3	8	1	0	2	0	34
LeDee	*	6-13	0-2	7-10	7	3	19	2	0	1	- 1	42
Saunders	*	2-6	1-3	2-2	5	4	7	2	0	0	0	30
Butler	*	0-5	0-1	1-2	4	3	1	1	0	1	0	18
Waters	*	6-11	2-3	10-10	7	0	24	0	1	2	0	40
Trammell		2-7	1-5	4-4	3	0	9	- 1	1	2	0	31
Byrd		0-4	0-4	4-4	3	- 1	4	0	1	0	0	13
Pal		0-1	0-0	2-2	3	1	2	0	2	0	0	11
<u>Heide</u>		1-1	0-0	0-0	0	0	2	0	0	0	0	6
TEAM					3				0			
Totals		20-57	5-19	31-37	38	15	76	7	5	8	- 1	225

Halftime: San Diego State 39, California 34. FG%: San Diego State 35.1, California 31.9. 3FG%: San Diego State 26.3, California 23.7. FT%: San Diego State 83.8, California 66.7. Offi cials: Michael Littlewood, Deron White, Larry Spaulding. Technicals: California Coach 2nd 9:24.



San Diego State 71 Point Loma Nazarene 51

Nov. 27, 2023 | San Diego, Calif. Viejas Arena | Att.: 12,240

SAN DIEGO - Three Aztecs scored in double figures led by senior forward Jaedon LeDee's 15 points, 13 rebound double double, his fourth in seven games this season, as San Diego State beat Point Loma Nazarene 71-51 on Monday evening at Steve Fisher Court at Viejas Arena.

"That was a good game for us" Aztec head men's basketball coach Brian Dutcher said. "Point Loma is a ranked Division II program. They played us without their best player tonight. They stretch the floor, they shoot threes, and they provide a whole different challenge than we have faced this year. We've played teams where we're not even guarding certain players because they can't shoot, and we're trying to over-help, and this is a game where you really can't help off anybody because they shoot the ball so well. They do a good job spreading the floor, they run a good offense, and they have a good team. We played a pretty good first half, even though we got down, we had 15 baskets, and 13 of them assisted. We shot 51% from the field, made a lot of threes, and we played good offensive basketball."

Junior wing Reese Waters shot 4-of-9 from the floor, including 3-of-6 from 3-point range, and was 3-of-3 from the free throw line for 14 points and added four rebounds, two assists and a steal. Lamont Butler, a senior guard, had 10 points shooting 4-of-9 from the field with three rebounds, three assists and a steal. Senior guard Darrion Trammell finished with game-highs of five assists and three steals while totaling eight points.

Point Loma Nazarene hit two early 3-pointers to forge a 6-2 lead, but the Aztecs (6-1) responded with a 14-0 run over the next 3:38 of game time to turn that four-point deficit into a 16-6 advantage and never looked back. SDSU led by 15 at the half on its way to a 20-point victory.

San Diego State shot 45.6 percent for the game (26-of-57) while limiting the Sea Lions (4-3) to just 29.3 percent (17-of-58). It is SDSU's 15th straight win when holding its opponent to under 35 percent and the team improved to 50-2 in Brian Dutcher era when holding its opponent to less than 35 percent.

Luke Smith led the way for the Sea Lions with 19 points. Zack Paulsen added 13 points, six rebounds and two steals.

Paulsen	ac	ided 13	3 poir	ıts, six	rebo	ound	s and	two	steals	i.		
Pt Loma No	ıza	rene FG	3FG	FT	R	F	TP	Α	TO	S	В	MP
Smith	*	6-11	5-7	2-2	4	2	19	0	1	0	0	34
Brown	*	2-6	0-1	0-1	4	4	4	3	2	1	_1_	24
T. Paulsen	*	2-8	1-5	0-0	_1_	2	5	_1_	_1_	0	2	30
Barnes	*	0-12	0-8	2-2	1	1	2	4	3	0	0	29
Z. Paulsen	*	5-11	3-8	0-0	6	4	13	_1_	2	2	0	36
Davis		0-0	0-0	0-0	2	0	0	0	0	0	0	7
<u>Matingou</u>		0-7	0-3	2-2	2	3	2	2	3	_1_	0	19
Dhal		2-2	0-0	2-2	4	0	6	0	0	2	0	15
Carlson		0-1	0-1	0-0	0	0	0	0	0	0	0	3 3
<u>Watkins</u>		0-0	0-0	0-0	0	0	0	0	0	0	0	3
TEAM					7				0			
Totals		17-58	9-33	8-9	31	17	51	11	12	6	3	200
C D:	٠.		250	FT		F	TP		τ0		В	
San Diego Parrish	*	ate FG 2-6	3FG 1-3	0-0	R 5	<u>r_</u>	<u> 1P</u>	A 4	<u>TO</u>	S 0	B 0	MP 25
LeDee	*	<u>Z-6</u> 5-8	1-3	4-5	13	2	15	0	4	1	1	29
Saunders	*	2-6	0-2	0-0	4	0	4	2	0	0	0	22
Saunaers Butler	*	4-9	1-4	1-3	3	U_	10	3	2	1	0	28
Waters	*	4-9	3-6	3-3	<u>3</u> 4	2	14	2	3	-	0	23
Pal		3-4	0-0	0-0	3	1	6	1		0	0	14
Trammell		3-8	1-3	1-1	3	0	8	5	i	3	0	25
Byrd		1-3	1-3	0-0	1	1	3	0	0	0	0	7
Heide		2-2	0-0	0-0			4	0	1	0	2	9
Davis		0-2	0-2	2-2	0	2	2	0	i	2	0	
Johnson Jr.		0-2	0-0	0-2	ì	0	0	0	0	0	0	
Alger		0-0	0-0	0-0	Ö	0	0	0	0	0	0	2
Lawin		0-0	0-0	0-0	0	0	0	0	0	0	0	2
Lopez		0-0	0-0	0-0	0	0	0	0	0	0	0	2
TEAM		- 00	- 0 0	- 00	7				0			
Totals		26-57	8-25	11-16	45	15	71	17	14	8	3	200

Halftime: San Diego State 41, Point Loma Nazarene 26. FG%: San Diego State 45.6, Point Loma Nazarene 29.3. 3FG%: San Diego State 32.0, Point Lomo Nazarene 27.3. FT%: Point Loma Nazarene 88.9. San Diego State 68.8. Officials: Bill Vinovich, Tommy Nunez, Frank Harvey III. Technicals: Nane



GAME 8

San Diego State 63 UC San Diego 62

Dec. 1, 2023 | La Jolla, Calif. LionTree Arena | Att.: 4,000

LA JOLLA, Calif. - Four Aztecs reached double figures highlighted by double-doubles from Micah Parrish and Jaedon LeDee as San Diego State beat UC San Diego at the buzzer 63-62 on Friday night in LionTree Arena in La Jolla, California.

LeDee had a layup with 38 seconds left to play to pull the Aztecs (7-1) within 62-61. Bryce Pope missed a 3-pointer with 10 seconds to go and LeDee grabbed the rebound. Lamont Butler misfired from beyond the arc at the other end with two seconds remaining, but LeDee was there to grab the miss and score the winning basket.

Parrish topped San Diego State with 15 points and 10 rebounds. LeDee and Elijah Saunders scored 13 apiece with LeDee adding 10 boards. Butler scored 10 with five assists.

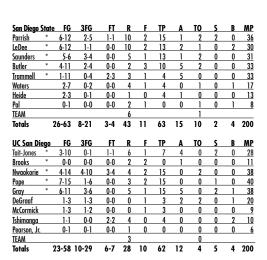
Francis Nwaokorie, Hayden Gray and Pope all finished with 15 points for the Tritons (4-4). Gray added five assists.

Prior to LeDee's game winner, San Diego State only led for 28 seconds at the beginning of the second half. With 7:36 remaining in the game, the Aztecs trailed 57-43 following a 10-0 Triton run. The Aztecs did not lose faith, going on a 13-0 run to bring the score to 57-56 with just over two minutes to go.

"We've got to weather the storm." Parrish said on the team's attitude when they trailed by 14. "We knew they were going to come in here and play hard. They had a great environment tonight. They have a great team. We knew we had to come in and step it up. We knew that we had to get stops and rely on defense getting stops and getting stops. We got three stops in a row at the end of the game. We knew we were going to go down and score. We just needed to get stops."

The Scarlet and Black outshot UC San Diego 41.3 percent (26-of-63) to 39.7 percent (23-of-58) from the field and 38.1 percent (8-of-21) to 34.5 percent (10-of-29) from beyond the arc. The biggest Aztec advantage came in rebounds, where SDSU led by a 43-28 margin overall and 14-5 on the offensive glass.

San Diego State faces a tough road test in its next matchup, when it travels to Phoenix to face the Grand Canyon Antelopes at 7 p.m. MT on Tuesday night. The game will be broadcast by ESPNU on television and San Diego Sports 760 on radio.



Halftime: UC San Diego 31, San Diego State 30. FG%: San Diego State 41.3, UC San Diego 39.7.
3FG%: San Diego State 38.1, UC San Diego 34.5. FT%: UC San Diego 85.7, San Diego State
75.0. Officials: Randy McCall. Mike Reed. Michael Kashirsky. Technicals: None.



GAME 9

Grand Canyon 79 No. 25 San Diego State 73

Dec. 5, 2023 | Phoenix, Ariz. GCU Arena | Att.: 7,282

PHOENIX - Jadeon LeDee recorded his sixth double double in nine games, 24 points and 10 rebounds and Micah Parrish passed the 1,000-point milestone for his career, but No. 25 San Diego State fell to Grand Canyon at GCU Arena 79-73 on Tuesday night.

"We didn't make enough plays to win a game like this," Aztecs coach Brian Dutcher said. "We played well in the second half. We shot 48% and scored one more basket than them. They beat us at the foul line. We both made eight threes. Rebounding was a little difference, but we had 13 offensive and they had 10. The difference was that they scored on theirs and we didn't score on ours."

Joining LeDee in double figure scoring were Reese Waters and Darrion Trammell, each with 11 points, and the aforementioned Parrish who finished the game the 10 points.

The game started as a defensive struggle and turned into an offensive outburst to start the second half.

The Antelopes (7-1) got hot and didn't stop until late, using a 17-4 run to take a 13-point lead with 4 1/2 minutes left. Grand Canyon kept the Aztecs at bay from there despite not hitting a field goal over the final 4:27 to win its first game in 10 tries against ranked opponents.

Tyon Grant-Foster added 18 points for the Antelopes, off to their best start since joining Division I in 2013-14.

The Aztecs made shots early in the second half but faded during a key stretch, going more than four minutes without a field goal while the Antelopes revved up the crowd even more.

San Diego State has been one of the nation's best defensive teams, a hard-nosed identity that took the Aztecs to last season's national championship.

Grand Canyon collapsed in the lane to force difficult shots and the Aztecs missed several open 3s. San Diego State missed 13 of its first 16 shots and went scoreless over the final 2:54 of the first half.

McGlothian scored the final four points of a closing 9-0 run that put Grand Canyon up 35-28.

The teams switched gears to start the second half, trading baskets and leads until GCU went on an 17-4 run to go up 69-56.

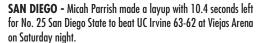
	1 0	21
		31
S * 27 12 00 2 2 5 0 0 (0	35
Saunders 2-7 1-3 0-0 2 3 3 0 0 0) 0	23
Butler * 3-6 0-2 0-4 1 5 6 6 1 1	0	27
Waters * 2-9 1-4 6-6 4 2 11 1 0 1	0	34
Johnson Jr. 0-1 0-0 0-0 2 0 0 0 0) 0	3
Trammell 3-7 1-4 4-4 1 1 11 1 2 1	0	20
Pal 1-1 0-0 0-0 2 3 2 1 0 () 1	- 11
Byrd 1-4 0-2 0-0 3 2 2 0 1 2	2 0	9
Heide 1-1 0-0 0-0 1 0 2 0 0 0) 0	7
TEAM 3 0		
Totals 25-62 8-25 15-24 32 22 73 10 6 10) 1	200
Grand Canvon FG 3FG FT R F TP A TO S	В	MP
		<u>MP</u> 27
)]	
Brennan * 2-2 0-0 1-2 3 3 5 2 0 C McGlothan * 4-7 1-3 6-6 13 3 15 2 3 1)]	27 37
Brennan * 2-2 0-0 1-2 3 3 5 2 0 (McGlothan * 4-7 1-3 6-6 13 3 15 2 3 1 Harrison * 6-11 2-6 9-10 8 3 23 1 3 1	1 0	27 37 34
Brennan * 2-2 0-0 1-2 3 3 5 2 0 (McGlothan * 4-7 1-3 6-6 13 3 15 2 3 1 Harrison * 6-11 2-6 9-10 8 3 23 1 3 1	0 1 0 2 2	27 37
Brennan * 2-2 0-0 1-2 3 3 5 2 0 C McGlothan * 4-7 1-3 6-6 13 3 15 2 3 1 Harrison * 6-11 2-6 9-10 8 3 23 1 3 1 Grunt-Foster * 5-15 2-8 6-9 5 1 18 5 3 2	0 1 0 2 2	27 37 34 36
Brennan * 2-2 0-0 1-2 3 3 5 2 0 0 McGlothan * 4-7 1-3 6-6 13 3 15 2 3 1 Horrison * 6-11 2-6 9-10 8 3 23 1 3 1 Grount-Foster * 5-15 2-8 6-9 5 1 18 5 3 2 Moore * 6-12 3-7 0-0 5 4 15 3 1	0 1 1 1 0 2 2 1 1 0	27 37 34 36 30
Brennan * 2-2 0-0 1-2 3 3 5 2 0 C McGlothan * 4-7 1-3 6-6 13 3 15 2 3 1 Horrison * 6-11 2-6 9-10 8 3 23 1 3 1 Grant-Foster * 5-15 2-8 6-9 5 1 18 5 3 2 Moore * 6-12 3-7 0-0 5 4 15 3 1 Curry 1-2 0-0 0-2 3 2 2 0 1	0 1 1 0 2 2 1 1 0 0 0 0	27 37 34 36 30 13
Brennan * 2.2 0.0 1.2 3 3 5 2 0 C McGlothan * 4.7 1.3 6.6 13 3 15 2 3 1 Harrison * 6.11 2.6 9.10 8 3 23 1 3 1 3 1 3 1 3 1 3 1 3 1 3 1 1 8 5 3 1 3 1 1 8 5 3 1 1 8 3 2 1 1 8 3 2 1 3 1 1 8 3 2 1 3 1 1 8 3 2 1 1 8 3 2 1 1 8 3 3 1 1 1 4 1 3 1 1 1 3 1 1 1 </td <td>1 1 0 2 2 1 1 0 0 0 0 0 0 0</td> <td>27 37 34 36 30 13 9</td>	1 1 0 2 2 1 1 0 0 0 0 0 0 0	27 37 34 36 30 13 9
Brennan * 2-2 0-0 1-2 3 3 5 2 0 (McGlothan 4-7 1-3 6-6 13 3 15 2 3 1 Horrison 6-11 2-6 9-10 8 3 23 1 3 1 Ground-Foster 5-15 2-8 6-9 5 1 18 5 3 2 Moore 6-12 3-7 0-0 5 4 15 3 1 1 Curry 1-2 0-0 0-2 3 2 2 0 1 1 Show 0-1 0-1 1-2 1 3 1 0 0 1	1 1 0 2 2 1 1 0 0 0 0 0 0 0	27 37 34 36 30 13 9

Halftime: Grand Canyon 35, San Diego State 28. FG%: Grand Canyon 48.0, San Diego State 40.3. 3FG%: San Diego State 32.0, Grand Canyon 32.0. FT%: Grand Canyon 74.2, San Diego State 62.5. Officials: Michael Irving, Brooks Wells, Mike Littlewood. Technicals: None.



GAME 10 San Diego State 63 UC Irvine 62

Dec. 9, 2023 | San Diego, Calif. Viejas Arena | Att.: 12,414



Darrion Trammell missed a 3-pointer, Jay Pal rebounded and fed Parrish, who made the bucket and drew a foul. He missed the free throw, UC Irvine rebounded and Justin Hohn missed a 3-pointer with about four seconds left.

The Aztecs (8-2) were playing without leading scorer Jaedon LeDee. Reese Waters recorded his first career double-double with 11 points and 12 rebounds. Pal scored 15 points, his most while playing with San Diego State. Trammell chipped in 10 points of his own.

Hohn banked in a 3-pointer with 58.4 seconds left for a 62-57 lead but missed two free throws with 41.5 seconds to go. Pal made a free throw and Trammell hit a 3-pointer with 30.5 seconds to pull the Aztecs within one before Parrish's winning shot.

Hohn had 16 and Derin Saran 14 for UC Irvine (6-4), which lost its third straight game. Prior to that, the Anteaters had won six straight, including a 10-point upset win at then-No. 16 Southern California on Nov. 14.

SDSU beat the Anteaters on a Parrish shot for the second straight season.

The Aztecs led 42-26 with 16:40 left before the Anteaters came racing back behind Saran to tie it at 50-50. The Anteaters then took the lead on a 3-pointer by Hohn.

LeDee, the nation's sixth-leading scorer with an average of 22.8 points, sprained his right elbow in a 79-73 loss at Grand Canyon on Tuesday night.

SDSU hosts Saint Katherine on Dec. 19.



GAME 11

San Diego State 91 Saint Katherine 57

Dec. 19, 2023 | San Diego, Calif. Viejas Arena | Att.: 11,932

SAN DIEGO - Four Aztecs scored in double figures highlighted by Jaedon LeDee's 17 points as San Diego State cruised by Saint Katherine 91-57 on Tuesday evening at Viejas Arena.

Reese Waters dropped 15 points and Jay Pal and Darrion Trammell each scored 10 to join him in double figures.

Saint Katherine was led by Maur Tablada's 23 points and Xavier Cooper's 13 points.

True to their name, the Firebirds (9-3) started out hot, making their first four attempts, including a trio of 3-pointers, to take an 11-7 lead. Their shots went cold as they finished the first half 4-of-21. The Aztecs (9-2) led by 30 at halftime, the 13th time that they have accomplished the feat since 1996-97, and coasted the rest of the way.

Miles Heide and Demarshay Johnson Jr. each set a career-high with nine and eight rebounds, respectively.

San Diego State's younger players earned more experience with Cade Alger scoring his first points of the season and BJ Davis and Cam Lawin both making their first collegiate baskets.

The Aztecs outshot Saint Katherine from the field: 45.8 percent (33-72) to 32.8 percent (19-58). The Firebirds shot better from deep: 35.7 percent (10-28) to 30.4 percent (7-23) and from the line: 100 percent (9-9) to 90 percent (18-20). SDSU led in most other fascets of the game: 42-4 in bench points, 46-12 in the paint, 33-2 off turnovers and 19-2 on second chance points. San Diego State had twice as many rebounds as Saint Katherine 50 (19 offensive. 31 defensive) to 25 (five offensive. 20 defensive).

San Diego State does not have a lot of time to prepare for its next game with a home matchup against the Stanford Cardinal set for 6 p.m. on Thursday night at Viejas Arena. The game will be broadcast on CBS Sports Network and San Diego Sports 760.



GAME 12 San Diego State 74 Stanford 60

Dec. 21, 2023 | San Diego, Calif. Viejas Arena | Att.: 12,414

SAN DIEGO - San Diego State opened the second half on a 15-3 scoring run to pull away from Stanford, defeating the Cardinal 74-60 on Thursday night.

The Aztecs (10-2) started the game on just 2-of-9 shooting but rallied to end the half with four makes on their final five attempts. Darrion Trammell sent SDSU into the break with a two-point lead, hitting a floater at the buzzer to make it 34-32 at half.

SDSU carried that momentum into the second half, increasing their lead to double digits within the first three and a half minutes. From that point on, Stanford (5-5) never brought it back to a single-digit game the rest of the night.

Lamont Butler led all scorers with 18 points on 7-of-13 shooting. He also led the game with four assists on the night. Jaedon LeDee put up 16 points despite playing just 1:34 in the first half after being called for two quick fouls out of the gate. Micah Parrish also finished in double-figures with 10 points to go along with five rebounds and three assists.

The Aztecs outshot Stanford 45% to 41% on the back of a 53.8% shooting effort in the second half. They were 8-of-27 (30%) from beyond the arc compared to the Cardinal's 3-of-20 (15%). The Scarlet and Black also held the advantage in bench points (20-10), points off forced turnovers (15-6), and second chance points (10-4).

San Diego State will end the calendar year and their non-conference slate on the road at No. 15 Gonzaga on Friday, December 29.

UC Irvine		FG	3FG	FT	R	F	TP	A	то	s	В	MP
H. Welling	*	0-2	0-0	1-2	5	0	1	0	0	0	0	14
C. Welling	*	1-4	0-1	1-1	1	2	3	0	1	0	1	18
Hohn	*	6-13	4-10	0-2	2	4	16	2	2	0	0	20
Crockrell II	*	5-11	0-0	0-0	2	2	10	3	3	0	0	27
Henry	*	2-6	2-3	0-1	7	1	6	2	0	0	0	32
Redfield		0-3	0-3	0-0	1	_1_	0	0	1	1_	0	14
Saran		6-10	1-3	1-1	6	1	14	0	2	4	0	22
<u>Ujadughele</u>		1-3	0-0	2-2	5	2	4	_1_	0	1_	0	24
Keeler		1-3	0-0	0-2	4	4	2	1	1	0	0	22
<u>Thoerner</u>		1-2	0-1	4-4	_1_	2	6	0	_1_	0	0	7
TEAM					0				- 1			
Totals		23-57	7-21	9-15	34	19	62	9	12	6	1	200
	Sta		7-21 3FG	9-15 FT	34 R	19 F	62 TP	9 A	12 TO	6 S	1 B	200 MP
Totals San Diego Parrish	Sta *							-		-	•	
San Diego		te FG	3FG	FT	R	F	TP	A		s	В	MP
San Diego Parrish	*	te FG 4-9	3FG 2-5	FT 4-5	R	F	TP	A	TO	S	B	MP 34
San Diego Parrish Saunders	*	te FG 4-9 3-6	3FG 2-5 1-3	FT 4-5 0-0	R 5	F 3	TP 14	A 3 2	10 1 2	S 1 0	B 0	MP 34 20
San Diego Parrish Saunders Heide	*	4-9 3-6 0-1	3FG 2-5 1-3 0-0	FT 4-5 0-0 0-0	R 5 4 3	F 3 3	TP 14 7 0	A 3 2	1 2 2	\$ 1 0	0 0 3	MP 34 20 13
San Diego Parrish Saunders Heide Butler	* * *	4-9 3-6 0-1 1-7	3FG 2-5 1-3 0-0 0-1	FT 4-5 0-0 0-0 0-0	R 5 4 3 1	F 3 3 4 3	TP 14 7 0	A 3 2	1 2 2 0	\$ 1 0 0	B 0 0 3	MP 34 20 13 25
San Diego Parrish Saunders Heide Butler Waters	* * *	4-9 3-6 0-1 1-7 3-7	3FG 2-5 1-3 0-0 0-1 1-1	FT 4-5 0-0 0-0 0-0 4-4	R 5 4 3 1	F 3 3 4 3 0	TP 14 7 0 2	A 3 2 0	1 2 2 0	\$ 1 0 0 1 1 1	B 0 0 3 0	MP 34 20 13 25 35
San Diego Parrish Saunders Heide Butler Waters Pal	* * *	4-9 3-6 0-1 1-7 3-7 4-6	3FG 2-5 1-3 0-0 0-1 1-1 2-3	FT 4-5 0-0 0-0 0-0 4-4 5-7	R 5 4 3 1 12 4	F 3 3 4 3 0	TP 14 7 0 2 11 15	A 3 2 0 1 1 2	1 2 2 0	\$ 1 0 0 1 1 1 0 0	B 0 0 3 0 0	MP 34 20 13 25 35 24
San Diego Parrish Saunders Heide Butler Waters Pal Trammell	* * *	4-9 3-6 0-1 1-7 3-7 4-6 2-8	3FG 2-5 1-3 0-0 0-1 1-1 2-3 2-6	FT 4-5 0-0 0-0 0-0 4-4 5-7 4-4	R 5 4 3 1 12 4 2	F 3 3 4 3 0 1 0	TP 14 7 0 2 11 15	A 3 2 0 1 1 2	1 2 2 0 1 1 3	\$ 1 0 0 1 1 0 0 1	B 0 0 3 0 0	MP 34 20 13 25 35 24 23

Halftime: San Diego State 33, UC Irvine 24. FG%: UC Irvine 40.4, San Diego State 38.3. 3FG%: San Diego State 40.0, UC Irvine 33.3. FF%: San Diego State 86.4, UC Irvine 60.0. Officials: Bill Vinovich, Justin Shamion, Mike O'Neill. Technicals: Hohn, UC Irvine (2nd, 17:09); Parrish, San Diego State (2nd, 17:09); Johnson Jr., San Diego State (2nd, 13:41).

18-47 8-20 19-22 31 20 63 11 13 6 3 200

Totals

Saint Katheri	ne FG	3FG	FT	R	F	TP	Α	TO	S	В	MP
Scott IV *	2-4	2-3	0-0	4	_1_	6	3	1_	_1_	0	23
<u>Tablada</u> *	8-17	5-10	2-2	3	_1_	23	_1_	4	_1_	0	29
Gallegos *	2-5	0-0	4-4	2	3	8	3	2	_1_	0	26
Harris *	1-7	1-2	0-0	3	_1_	3	1	0	0	1	29
Cooper *	5-13	2-9	1-1	3	3	13	2	3	0	0	26
Turner	0-2	0-0	0-0	_1_	0	0	0	_1_	0	0	8
<u>Odinigwe</u>	0-2	0-0	0-0	1	0	0	0	0	0	_1_	12
<u>Phillips</u>	0-1	0-1	2-2	_1_	2	2	0	0	_1_	0	18
Harper	0-2	0-2	0-0	_1_	2	0	0	6	0	0	7
<u>Parker</u>	1-2	0-1	0-0	2	2	2	0	0	0	0	11
<u>Amador</u>	0-1	0-0	0-0	0	0	0	0	0	0	0	6
McManus	0-0	0-0	0-0	0	0	0	0	0	0	0	2
Amiot	0-0	0-0	0-0	0	0	0	0	0	0	0	1
Swanson	0-0	0-0	0-0	0	1	0	0	0	0	0	1
TEAM				3				1			
Totals	19-58	10-28	9-9	25	16	57	10	18	4	2	200
San Diego Sto		3FG	FT	R	_F_	TP	A_	TO	S	В	MP
Parrish *	3-9	0-4	1-1	2	2	7	1	2	_1_	0	18
<u>LeDee</u> *	7-11	1-1	2-2	6	0	17	0	_1_	1	0	15
Saunders *	1-3	0-1	2-2	3	0	4	3	0	_1_	0	13
Butler *	3-6	0-2	0-0	1	_1_	6	3	1_	_1_	0	15
Waters *	6-10	3-3	0-0	_1_	0	14	2	0	_1_	0	15
<u>Pal</u>	3-5	0-0	4-4	3	3	10	0	1	0	2	18
<u>Trammell</u>	3-4	1-2	3-4	0	2	10	0	1_	1_	0	17
Byrd	1-3	0-1	1-1	6	1	3	1	- 1	0	0	21
U-:J-											
<u>Heide</u>	2-4	0-0	0-0	9	0	4	0	0	0	0	12
Davis	1-3	0-0 1-3	2-2	2	2	5	1	0	0	0	13
Davis Johnson Jr.	1-3 1-1	0-0 1-3 0-0	2-2 0-0	2	2	5	1 0	0	0	0	13 15
Davis Johnson Jr. Schwarz	1-3 1-1 0-3	0-0 1-3 0-0 0-2	2-2 0-0 0-0	2 8 1	2 3 0	5 2 0	1 0 0	0 1 3	0 2 0	0 2 0	13 15 9
Davis Johnson Jr. Schwarz Alger	1-3 1-1 0-3 0-5	0-0 1-3 0-0 0-2 0-2	2-2 0-0 0-0 2-2	2 8 1 2	2 3 0 0	5 2 0 2	1 0 0	0 1 3 0	0 2 0 0	0 2 0 0	13 15 9 8
Davis Johnson Jr. Schwarz	1-3 1-1 0-3 0-5 2-4	0-0 1-3 0-0 0-2 0-2 1-2	2-2 0-0 0-0 2-2 1-2	2 8 1 2 0	2 3 0 0	5 2 0 2 6	1 0 0 1	0 1 3 0	0 2 0 0	0 2 0 0	13 15 9 8 6
Davis Johnson Jr. Schwarz Alger Lawin Lopez	1-3 1-1 0-3 0-5	0-0 1-3 0-0 0-2 0-2	2-2 0-0 0-0 2-2	2 8 1 2 0	2 3 0 0	5 2 0 2	1 0 0	0 1 3 0 0	0 2 0 0	0 2 0 0	13 15 9 8
Davis Johnson Jr. Schwarz Alger Lawin	1-3 1-1 0-3 0-5 2-4	0-0 1-3 0-0 0-2 0-2 1-2 0-0	2-2 0-0 0-0 2-2 1-2	2 8 1 2 0	2 3 0 0	5 2 0 2 6	1 0 0 1	0 1 3 0	0 2 0 0	0 2 0 0	13 15 9 8 6

Halftime: San Diego State 52, Saint Katherine 22. FG%: San Diego State 45.8, Saint Katherine 32.8. 3FG%: Saint Katherine 35.7, San Diego State 30.4. FT%: Saint Katherine 100.0, San Diego State 90.0. Officials: Verne Harris, Michaael Mojica, Randy Richardson. Technicals: Saint Katherine team (2nd. 1:29)

Stanford		FG	3FG	FT	R	F	TP	Α	TO	S	В	MP
Angel	*	3-5	1-2	3-3	6	3	10	2	1	0	0	33
Raynaud	*	6-9	0-1	3-3	7	3	15	- 1	2	1	0	32
Bynum	*	1-6	1-3	2-2	2	3	5	3	3	0	0	26
Stojakovic	*	2-9	0-3	2-2	3	0	6	1	3	0	0	21
M. Jones	*	4-6	0-2	6-7	2	0	14	3	1	1	0	34
Carlyle		1-7	0-5	0-0	3	_1_	2	0	2	0	_1_	17
Gealer		3-7	1-4	0-0	4	4	7	_1_	_1_	1	0	22
Murrell		0-0	0-0	0-0	2	2	0	0	0	0	1	11
Keefe		0-0	0-0	1-2	1	0	1	0	0	0	0	4
Thompson		0-0	0-0	0-0	0	1	0	0	0	0	0	1
TEAM					2				3			
Totals		20-49	3-20	17-19	32	17	60	11	16	3	2	200
San Diego	Sta	te FG	3FG	FT	R	F	TP	A	TO	s	В	MP
San Diego Parrish	Sta *	te FG 4-9	3FG	FT	R	F	TP	A	TO	S 2	B	MP 30
Parrish	*	4-9	1-4	1-3	5	4	10	3	0	2	0	30
Parrish LeDee	*	4-9 5-8	1-4 0-1	1-3 6-8	5 4	4	10 16	3	0	2	0	30 22
Parrish LeDee Saunders	*	4-9 5-8 1-4	1-4 0-1 0-3	1-3 6-8 0-0	5 4 5	3 2	10 16 2	3 2 0	0 0	2 1 0	0 1 0	30 22 20
Parrish LeDee Saunders Butler	* * *	4-9 5-8 1-4 7-13	1-4 0-1 0-3 3-6	1-3 6-8 0-0 1-4	5 4 5 0	4 3 2	10 16 2 18	3 2 0 4	0 0 0	2 1 0 4	0 1 0	30 22 20 32
Parrish LeDee Saunders Butler Waters	* * *	4-9 5-8 1-4 7-13 4-12	1-4 0-1 0-3 3-6 0-4	1-3 6-8 0-0 1-4 0-0	5 4 5 0	4 3 2 1	10 16 2 18 8	3 2 0 4 3	0 0 0 1	2 1 0 4 0	0 1 0 1	30 22 20 32 33
Parrish LeDee Saunders Butler Waters Heide	* * *	4-9 5-8 1-4 7-13 4-12 0-2	1-4 0-1 0-3 3-6 0-4 0-0	1-3 6-8 0-0 1-4 0-0 0-0	5 4 5 0 3 7	4 3 2 1 1	10 16 2 18 8 0	3 2 0 4 3 0	0 0 0 1 1	2 1 0 4 0	0 1 0 1 0	30 22 20 32 33 17
Parrish LeDee Saunders Butler Waters Heide Pal	* * *	4-9 5-8 1-4 7-13 4-12 0-2 2-2	1-4 0-1 0-3 3-6 0-4 0-0 2-2	1-3 6-8 0-0 1-4 0-0 0-0	5 4 5 0 3 7 2	4 3 2 1 1 1 3	10 16 2 18 8 0 6	3 2 0 4 3 0	0 0 0 1 1 0 3	2 1 0 4 0 0	0 1 0 1 0 1	30 22 20 32 33 17 12
Parrish LeDee Saunders Butler Waters Heide Pal Trammell	* * *	4-9 5-8 1-4 7-13 4-12 0-2 2-2 1-4	1-4 0-1 0-3 3-6 0-4 0-0 2-2 0-3	1-3 6-8 0-0 1-4 0-0 0-0 0-0 4-4	5 4 5 0 3 7 2	4 3 2 1 1 1 3 2	10 16 2 18 8 0 6	3 2 0 4 3 0 0	0 0 0 1 1 0 3	2 1 0 4 0 0	0 1 0 1 0 1 0	30 22 20 32 33 17 12 25
Parrish LeDee Saunders Butler Waters Heide Pal Trammell Byrd	* * *	4-9 5-8 1-4 7-13 4-12 0-2 2-2 1-4 3-6	1-4 0-1 0-3 3-6 0-4 0-0 2-2 0-3 2-4	1-3 6-8 0-0 1-4 0-0 0-0 0-0 4-4 0-0	5 4 5 0 3 7 2 1	4 3 2 1 1 1 3 2	10 16 2 18 8 0 6 6	3 2 0 4 3 0 0	0 0 0 1 1 0 3 0	2 1 0 4 0 0 0	0 1 0 1 0 1 0 0	30 22 20 32 33 17 12 25

Halftime: San Diego State 34, Stanford 32. FG%: San Diego State 45.0, Stanford 40.8. 3FG%: San Diego State 29.6, Stanford 15.0. FT%: Stanford 89.5, San Diego State 63.2. Officials: Paul Szelc, Deron White, Glen Mayberry. Technicals: None.



San Diego State 84 No. 13 Gonzaga 74

Dec. 29, 2023 | Spokane, Wash. McCarthey Athletic Center | Att.: 6,000

SPOKANE, Wash. - Reese Waters scored 15 of his 22 points in the second half, Jaedon LeDee added 20 points, and San Diego State used a big second half to beat No. 13 Gonzaga 84-74 on Friday night.

The Aztecs (11-2) won their fourth straight and dominated long stretches late in the first half and early in the second half to take the nonconference matchup between two of the better programs on the West Coast.

"We're definitely happy. We came into a hostile environment, a team that's really good, ranked high and we came out and did what we were supposed to do," Waters said. "I think we're a really good team. We had two losses unfortunately but I don't think that defines who we are as a team."

San Diego State handed Gonzaga (9-4) its first nonconference loss on its home floor since falling to UCLA on Dec. 12, 2015. It was just the third home loss overall for the Zags since the start of the 2017 season and their first double-digit home loss since falling to Illinois 85-74 in December 2012.

"I thought we fought and hung in there and battled and played with great spirit, but we didn't play smart enough during this whole game," Gonzaga coach Mark Few said. "They deserve a lot of credit to come on the road and they played great."

After reaching the national title game last season, the Aztecs played a difficult nonconference schedule and lost road games at No. 14 BYU and at Grand Canyon. Winning at Gonzaga will likely be significant for San Diego State's NCAA tournament resume come March.

"We challenged ourselves. Most teams play a lot of these games at neutral sites and we decided we were going to go to Grand Canyon, we were going to go to BYU, we were going to go to Gonzaga and challenge ourselves," San Diego State head coach Brian Dutcher said.

Darrion Trammell added a season-high 17 points, including 15 in the first half and kept the Aztecs hanging around through some early struggles. But it was the end of the first half and start of the second half where the Aztecs took control and built a big enough lead to withstand Gonzaga's late rally.

San Diego S	State	e FG	3FG	FT	R	F	TP	A	TO	S	В	MP
Parrish	*	1-6	0-3	0-0	- 1	2	2	1	0	0	1	16
LeDee	*	5-12	1-1	9-12	7	3	20	3	3	0	0	33
Saunders	*	2-5	0-3	0-0	5	3	4	1	1	1	0	15
Butler	*	2-4	0-1	0-0	2	4	4	1	3	1	0	- 11
Waters	*	8-11	3-5	3-4	5	0	22	2	0	2	0	35
Pal		2-4	0-1	0-0	4	2	4	0	0	0	1	26
Trammell		7-13	3-7	0-0	1	1	17	1	1	0	1	33
Byrd		4-8	1-4	0-0	4	1	9	0	1	1	0	23
Heide		1-1	0-0	0-0	2	1	2	0	1	0	0	7
TEAM					2				- 1			
Totals		32-64	8-25	12-16	33	17	84	9	11	5	3	200
								-		-		
Gonzaga		FG	3FG	FT	R	F	TP	A	TO	s	В	MP
Gonzaga Ike	*	FG 8-13	3FG 0-0	FT 4-6		F 2	TP 20	0		2	B	
	*				R				TO			MP
Ike		8-13	0-0	4-6	R	2	20	0	TO 3	2	0	MP 31
<u>Ike</u> Watson	*	8-13 6-10	0-0 1-1	4-6 3-5	10 4	2	20 16	0 3	TO 3	2	0	MP 31 40
lke Watson Nembhard	*	8-13 6-10 5-14	0-0 1-1 0-5	4-6 3-5 5-7	10 4 5	2 4 2	20 16 15	0 3 9	TO 3 1 5	3	0	MP 31 40 40
Ike Watson Nembhard Stromer	*	8-13 6-10 5-14 1-3	0-0 1-1 0-5 1-2	4-6 3-5 5-7 2-2	R 10 4 5	2 4 2	20 16 15 5	0 3 9	3 1 5	2 3 1 0	0 0 0	MP 31 40 40 21
Ike Watson Nembhard Stromer Hickman	*	8-13 6-10 5-14 1-3 2-9	0-0 1-1 0-5 1-2 2-4	4-6 3-5 5-7 2-2 1-1	R 10 4 5 4	2 4 2 1	20 16 15 5 7	0 3 9 1	3 1 5 1 2	2 3 1 0	0 0 0 0	MP 31 40 40 21 39
Ike Watson Nembhard Stromer Hickman Gregg	*	8-13 6-10 5-14 1-3 2-9 2-6	0-0 1-1 0-5 1-2 2-4 1-5	4-6 3-5 5-7 2-2 1-1 4-4	R 10 4 5 4 4 2	2 4 2 1 1 3	20 16 15 5 7 9	0 3 9 1 1 0	10 3 1 5 1 2	2 3 1 0 1	0 0 0 0 0	MP 31 40 40 21 39 20
Ike Watson Nembhard Stromer Hickman Gregg Huff	*	8-13 6-10 5-14 1-3 2-9 2-6 1-4	0-0 1-1 0-5 1-2 2-4 1-5 0-2	4-6 3-5 5-7 2-2 1-1 4-4 0-0	R 10 4 5 4 4 2	2 4 2 1 1 3 0	20 16 15 5 7 9	0 3 9 1 1 0	3 1 5 1 2 1	2 3 1 0 1 0	0 0 0 0 0	MP 31 40 40 21 39 20

Halftime: San Diego State 38, Gonzaga 37. FG%: San Diego State 50.0, Gonzaga 42.4. 3FG%: San Diego State 32.0, Gonzaga 26.3. FT%: Gonzaga 76.0, San Diego State 75.0. Officials: Mike Reed, Michael Irving, Doug Shows. Technicals: Stromer, Gonzaga (2nd, 15.09), Pal, San Diego State (2nd, 0:05).



GAME 14

San Diego State 74 Fresno State 47

Jan. 3, 2024 | San Diego, Calif. Viejas Arena | Att.: 12,414

SAN DIEGO - San Diego State opened Mountain West play with a commanding 74-47 win over Fresno State on Wednesday night. The 27-point victory is the second-largest margin of victory for the Aztecs in series history.

The Aztecs (12-2, 1-0 Mountain West) had three scorers in double-figures led by Jaedon LeDee's 21, his eighth 20-point game this season. Micah Parrish and Lamont Butler each added 11 points in the victory. Parrish also pulled down a game high seven rebounds while Butler dished out a game high four assists.

As a team, SDSU shot 53% from the field while holding Fresno State to 35% shooting. The Aztecs also dominated the glass, 39-28 with 31 coming on the defensive end.

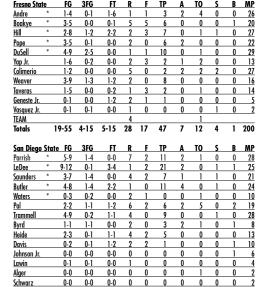
Fresno State (7-7, 0-1 MW) put points on the board first, but the Scarlet and Black responded with a 9-0 run to put them in front by eight. From there, SDSU never looked back taking a 13-point lead into halftime.

Similar to how the night started, the Bulldogs scored first coming out of the break, but the Aztecs responded with another huge scoring run to give themselves a 20-point advantage by the first media timeout of the second half.

The lead never dropped below 20 the rest of the night as the Aztecs cruised to a 74-47 win for their ninth consecutive victory over Fresno State.

It also marks the largest margin of victory over the Bulldogs since Jan 6, 1940, the second-ever meeting between the two proarams.

Up next for San Diego State is UNLV on Saturday. Tip-off from Steve Fisher Court at Vieias Arena will be at 1 p.m. on CBS.



Halftime: San Diego State 39, Fresno State 26. FG%: San Diego State 52.6, Fresno State 34.5. 3FG%: Fresno State 26.7, San Diego State 22.7. FT%: San Diego State 75.0, Fresno State 33.3. Officials: Gregory Nixon, DG Nelson, Mike Littlewood. Technicals: None.

74 13 12

30-57 5-22 9-12 39 13

TEAM

Totals



GAME 15 San Diego State 72 UNLV 61

Jan. 6, 2024 | San Diego, Calif. Viejas Arena | Att.: 12,414

SAN DIEGO — San Diego State took control from the opening tip and never looked back in a 72-61 victory over UNLV on Saturday afternoon.

Jaedon LeDee led the game with 20 points and 11 rebounds for his seventh double-double of the season. The senior forward nearly had the double-double in the first half alone with 11 points and eight boards at the half.

Micah Parrish and Darrion Trammell each reached double-figures as well with 14 and 10, respectively.

The Aztecs (13-2, 2-0 Mountain West) jumped out to a commanding 15-point lead through the first seven minutes of the contest. In that stretch, they shot 6-of-9 (66.7%) from the field while the defense held the Rebels (7-6, 0-1 MW) to a measly 1-of-11 (9.1%). At the break, the SDSU defense was holding UNLV to just 14% shooting from the field leading to a 10-point advantage for the Scarlet and Black.

UNLV came out of halftime with a 13-6 scoring run to shrink the Aztec lead to six points, but that is the closest they would get as San Diego State took their advantage back into double-digits and cruised the rest of the way for the 71-61 victory.

Up next for San Diego State is their first road competition of Mountain West play as they head to San Jose State for a matchup with the Spartans. Tip will be at 8 p.m. on CBS Sports Network.

UNLV		FG	3FG	FT	R	F	TP	Α	TO.	S	В	MP
Hill	*	3-5	0-1	0-0	2	1	6	1	1	1	0	14
Ka. Boone	*	3-5	0-0	2-2	_1_	3	8	2	4	_1_	_1_	27
Webster	*	3-10	3-8	0-0	2	3	9	2	_1_	0	0	31
Thomas Jr.	*	6-15	1-6	0-4	3	2	13	5	1	2	0	38
Rodriguez	*	5-13	3-8	0-0	5	5	13	0	1	1	1	32
Cottrell		0-0	0-0	0-0	0	1	0	0	0	0	0	3
Ke. Boone		1-4	1-4	3-4	6	5	6	0	2	0	0	21
Johnson III		0-3	0-3	0-0	0	0	0	0	0	0	0	13
Whaley Jr.		2-3	0-0	2-2	5	4	6	0	2	2	1	18
Nowell		0-0	0-0	0-0	2	0	0	0	0	0	0	2
TEAM					2				2			
Totals		23-58	8-30	7-12	28	24	61	10	14	7	3	200
San Diego	Sto	ite FG	3FG	FT	R	F	TP	A	TO	S	В	MP
San Diego Parrish	Sto *	<u>ite FG</u> 5-8	3FG 2-5	FT 2-2	R	F 2	TP	A	TO	S	B	MP 25
Parrish LeDee	*				2			0	1	3		
Parrish LeDee Saunders	*	5-8 8-14 1-2	2-5	2-2 4-9 2-2	2	2 3 1	14	0 0 2	1	3 3 0	0 0 1	25 33 20
Parrish LeDee	*	5-8 8-14	2-5 0-1 1-2 0-1	2-2 4-9	2 11 2 0	2 3 1 3	14 20 5 5	0	1	3 3 0	0	25 33 20 28
Parrish LeDee Saunders Butler Trammell	*	5-8 8-14 1-2	2-5 0-1 1-2	2-2 4-9 2-2	2 11 2 0 2	2 3 1 3 2	14 20 5 5	0 0 2	1 4 2	3 3 0 0 2	0 0 1 0	25 33 20 28 29
Parrish LeDee Saunders Butler	* * *	5-8 8-14 1-2 1-3	2-5 0-1 1-2 0-1	2-2 4-9 2-2 3-4	2 11 2 0	2 3 1 3	14 20 5 5	0 0 2	1 4 2 1	3 3 0	0 0 1 0	25 33 20 28
Parrish LeDee Saunders Butler Trammell Waters Byrd	* * *	5-8 8-14 1-2 1-3 3-10	2-5 0-1 1-2 0-1 1-3	2-2 4-9 2-2 3-4 3-3	2 11 2 0 2	2 3 1 3 2 2 0	14 20 5 5 10 10	0 0 2 3 1 1	1 4 2 1 1 1	3 3 0 0 2	0 0 1 0	25 33 20 28 29 22 16
Parrish LeDee Saunders Butler Trammell Waters	* * *	5-8 8-14 1-2 1-3 3-10 2-6	2-5 0-1 1-2 0-1 1-3 0-1	2-2 4-9 2-2 3-4 3-3 3-3	2 11 2 0 2	2 3 1 3 2 2	14 20 5 5 10	0 0 2 3 1	1 4 2 1 1	3 3 0 0 2 2	0 0 1 0 0	25 33 20 28 29 22
Parrish LeDee Saunders Butler Trammell Waters Byrd	* * *	5-8 8-14 1-2 1-3 3-10 2-6 2-3	2-5 0-1 1-2 0-1 1-3 0-1 1-2	2-2 4-9 2-2 3-4 3-3 3-3 2-2	2 11 2 0 2 2 2	2 3 1 3 2 2 0	14 20 5 5 10 10	0 0 2 3 1 1	1 4 2 1 1 1	3 0 0 2 2 2	0 0 1 0 0 0	25 33 20 28 29 22 16 20 5
Parrish LeDee Saunders Butler Trammell Waters Byrd Pal Heide Johnson Jr.	* * *	5-8 8-14 1-2 1-3 3-10 2-6 2-3 0-2	2-5 0-1 1-2 0-1 1-3 0-1 1-2 0-1	2-2 4-9 2-2 3-4 3-3 3-3 2-2 7-8	2 11 2 0 2 2 2 4 6	2 3 1 3 2 2 2 0 3	14 20 5 5 10 10 7	0 0 2 3 1 1 0	1 4 2 1 1 1 1 3	3 0 0 2 2 2 0	0 0 1 0 0 0	25 33 20 28 29 22 16 20
Parrish LeDee Saunders Butler Trammell Waters Byrd Pal Heide	* * *	5-8 8-14 1-2 1-3 3-10 2-6 2-3 0-2	2-5 0-1 1-2 0-1 1-3 0-1 1-2 0-1 0-0	2-2 4-9 2-2 3-4 3-3 3-3 2-2 7-8 0-0	2 11 2 0 2 2 2 4 6	2 3 1 3 2 2 0 3 2	14 20 5 5 10 10 7 7	0 0 2 3 1 1 0 0	1 4 2 1 1 1 1 3 0	3 0 0 2 2 2 0 0	0 0 1 0 0 0 0	25 33 20 28 29 22 16 20 5

Halftime: San Diego State 35, UNLV 25. FG%: San Diego State 45.8, UNLV 39.7. 3FG%: San Diego State 31.3, UNLV 26.7. FT%: San Diego State 76.7, UNLV 58.3. Officials: Michael Reed, Eric Curry, Kristyne Esparza. Technicals: None.



GAME 16 No. 19 San Diego State 81 San Jose State 78

Jan. 9, 2024 | San Jose, Calif. The Event Center | Att.: 4.299

SAN JOSE, Calif. - Jaedon LeDee had 31 points and 10 rebounds, and No. 19 San Diego State held off San Jose State 81-78 on Tuesday night for its seventh straight win.

LeDee, the Mountain West's leading scorer at 21.4 points per game, has scored at least 20 in four straight games.

"Just credit to the work and my God-given ability," LeDee said. "Coaches put me in great positions to be successful, and credit to them as well."

Lamont Butler added 16 points and Micah Parrish had 13 for the Aztecs (14-2, 3-0 Mountain West).

Jay Pal scored 10 points and blocked a potential tying layup by Trey Anderson with three seconds remaining to secure the victory for San Diego State.

"He went from goat, and I'm not saying greatest of all-time, to hero," Aztecs coach Brian Dutcher joked. "He basically messed the (defensive) switch up. ... To his credit, he kept playing and made a timely block."

Alvaro Cardenas led the Spartans (7-9, 0-3) with 21 points and six assists, but San Jose State lost its third in a row.

Myron Amey Jr. added 20 points and Tibet Gorener had 15.

San Jose State forced a shot clock violation with 13.6 seconds remaining to get the ball trailing 80-78. Cardenas found Anderson inside, but Pal swatted away his layup attempt and Butler recovered the loose ball for the Aztecs.

Butler was fouled and made one of two free throws. Diogo Seixas attempted a full-court heave for the tie but missed wide left.

"As crazy as it may sound, this is exactly how I thought the game would go," Dutcher said. "They're dynamic offensively. ... Tim Miles has got a good team this year. They just have not won the close game. And that's the difference between having the year we're having and the year they're having."

San Diego State won the rebound battle 37-28 and outscored San Jose State 38-24 in the paint.

The game featured 15 lead changes and 14 ties.

The Aztecs have won 12 in a row against the Spartans and 18 of 19 since San Jose State joined the Mountain West in 2013.

The Aztecs survived a scare to keep a couple of streaks alive. They've won 19 straight games when leading at halftime and 19 in a row when leading with five minutes remaining. San Diego State led 42-41 at the half and 70-67 with five minutes left.

San Diego Sta	te FG	3FG	FT	R	F	TP	A	TO_	S	В	MP
Parrish *	5-9	1-4	2-4	1	4	13	3	0	1	1	27
LeDee *	8-14	1-2	14-19	10	3	31	2	3	0	0	36
Saunders *	1-5	0-3	0-0	5	_1_	2	1_	2	2	0	13
Butler *	6-10	2-4	2-3	2	0	16	_1_	_1_	_1_	0	30
Waters *	3-8	1-3	0-0	_1_	_1_	7	_1_	0	0	_1_	34
<u>Pal</u>	3-6	1-1	3-3	9	4	10	0	0	0	2	22
Trammell	0-3	0-1	0-0	0	3	0	2	0	0	0	20
Byrd	0-1	0-0	0-0	3	2	0	0	0	0	0	13
Heide	1-1	0-0	0-0	1	1	2	0	- 1	0	0	4
TEAM				5				- 1			
Totals	27-57	6-18	21-29	37	19	81	10	8	4	4	200
San Jose Sta	te FG	3FG	FT	R	F	TP	A	TO	s	В	MP
San Jose Star Gorener *	te FG	3FG 4-8	FT 3-5	R			A	TO	S	B	MP 35
					F	TP					
Gorener *	4-9	4-8	3-5	2	F	TP	0	1	0	0	35
Gorener * T. Anderson *	4-9 3-11	4-8 0-3	3-5 5-5	2 6	F 3 3	TP 15	0 3	1	0	0	35 36
Gorener * T. Anderson * Diongue *	4-9 3-11 1-1	4-8 0-3 0-0	3-5 5-5 0-0	2 6 4	F 3 3 5	TP 15 11 2	0 3 0	0	0 1 0	0	35 36 13
Gorener * T. Anderson * Diongue * Amey Jr. *	4-9 3-11 1-1 5-12	4-8 0-3 0-0 2-7	3-5 5-5 0-0 8-8	2 6 4 3	F 3 3 5	TP 15 11 2 20	0 3 0 2	1 0 1 3	0 1 0 2	0 0 0 0	35 36 13 36
Gorener * T. Anderson * Diongue * Amey Jr. * Cardenas *	4-9 3-11 1-1 5-12 6-13	4-8 0-3 0-0 2-7 3-7	3-5 5-5 0-0 8-8 6-6	2 6 4 3 4	F 3 3 5 2 2	TP 15 11 2 20 21	0 3 0 2 6	1 0 1 3	0 1 0 2 0	0 0 0 0	35 36 13 36 39
Gorener * T. Anderson * Diongue * Amey Jr. * Cardenas * Humer	4-9 3-11 1-1 5-12 6-13 0-0	4-8 0-3 0-0 2-7 3-7 0-0	3-5 5-5 0-0 8-8 6-6 0-0	2 6 4 3 4	F 3 3 5 2 2 4	TP 15 11 2 20 21 0	0 3 0 2 6 0	1 0 1 3 2	0 1 0 2 0	0 0 0 0 0	35 36 13 36 39 12
Gorener * T. Anderson * Diongue * Amey Jr. * Cardenas * Humer G. Anderson	4-9 3-11 1-1 5-12 6-13 0-0 2-2	4-8 0-3 0-0 2-7 3-7 0-0 0-0	3-5 5-5 0-0 8-8 6-6 0-0	2 6 4 3 4 1 0	F 3 3 5 2 2 4 0	TP 15 11 2 20 21 0 4	0 3 0 2 6 0	1 0 1 3 2 1 0	0 1 0 2 0 0	0 0 0 0 0	35 36 13 36 39 12
Gorener * T. Anderson * Diongue * Amey Jr. * Cardenas * Humer G. Anderson Seixas	4-9 3-11 1-1 5-12 6-13 0-0 2-2 2-6	4-8 0-3 0-0 2-7 3-7 0-0 0-0	3-5 5-5 0-0 8-8 6-6 0-0 0-0	2 6 4 3 4 1 0 2	F 3 3 5 2 2 4 0 3	TP 15 11 2 20 21 0 4	0 3 0 2 6 0 0	1 0 1 3 2 1 0	0 1 0 2 0 0 0	0 0 0 0 0 0	35 36 13 36 39 12 9

Halftime: San Diego State 42, San Jose State 41. FG%: San Diego State 47.4, San Jose State 42.6. 3FG%: San Diego State 33.3, San Jose State 33.3. FT%: San Jose State 92.0, San Diego State 72.4 Officials: Verne Harris, Courtney Holmes, Frank Harvey. Technicals: Trammell, San Diego State (1st, 11:32).



GAME 17

New Mexico 88 No. 19 San Diego State 70

Jan. 13, 2024 | Albuquerque, N.M. The Pit | Att.: 15,437

ALBUQUERQUE, N.M. - Jaelen House scored 26 points as New Mexico beat No. 19 San Diego State 88-70 Saturday, ending the Aztecs' seven-game winning streak.

"Hats off to the Lobos. They've done what they're supposed to do. They held home court in the Mountain West," said Head Coach Brian Dutcher following the game. "We're going to have an NBA mentality. We're going to learn from up, we're going to put it behind us. We'll get ready for Nevada and our next game."

Jamal Mashburn Jr. added 19 for New Mexico (14-3, 2-2) and JT Toppin had 17 points and 16 rebounds.

Jaedon LeDee led the Aztecs (14-3, 3-1) with 15 points while Miles Byrd scored a career-high 13 points and Darrion Trammell chipped in 12.

The difference in the game was at the foul line, where the Lobos made 21 of 31 attempts. San Diego State was 11 of 20.

The Aztecs struggled with foul issues throughout the game, with starters Lamont Butler, Reese Waters and Micah Parrish spending significant time on the bench.

"I mean, obviously, we saw a couple guys I haven't seen, but it's a hard job. Officiating is a hard job," added Dutcher. "They do the best they can and sometimes the environment affects them too. Sometimes it doesn't, but I thought they did as good a job as they could. Obviously, we're wishing we got to the foul line more in the first half. Especially Jaedon [LeDee], he draws a lot of contact and just because you're big and strong doesn't mean you're not getting fouled. They just don't want to call as much when you're big and strong. Hopefully he'll get some more calls in our next game."

The game turned with five minutes remaining in the first half when New Mexico went on a 17-0 run, reversing a 35-23 San Diego State lead that was built on two 8-2 runs.

Trailing 40-37 at the half, the Aztecs never got any closer after the break. The Lobos took control with an 11-1 run seven minutes into the half and their advantage never fell below double digits.

San Diego State hosts Nevada at 8 p.m. PT on Wednesday night at Viejas Arena. There will be a halftime ceremony to hang the jerseys of Michael Cage, Milky Phelps and Judy Porter in the rafters of Viejas Arena next to Kawhi Leonard's #15 jersey. The game will be broadcast on CBS Sports Network and San Diego Sports 760.

San Diego Stat	e FG	3FG	FT	R	F	TP	Α	TO	S	В	MP
Parrish *	2-7	0-3	2-2	5	5	6	1	2	0	0	17
LeDee *	6-15	0-0	3-3	6	1	15	4	4	0	0	36
Saunders *	2-4	1-2	0-0	4	1	5	2	0	0	0	23
Butler *	2-5	0-1	3-6	0	4	7	5	2	1	0	27
Waters *	2-8	2-5	0-1	9	3	6	0	0	1	0	26
Trammell	5-11	1-5	1-2	2	2	12	3	2	2	0	31
Pal	1-4	0-2	2-3	4	- 1	4	0	2	0	- 1	17
Byrd	5-9	3-4	0-1	3	4	13	0	0	2	0	19
Heide	1-1	0-0	0-2	2	_1_	2	0	0	0	0	4
TEAM				2				1			
Totals	26-64	7-22	11-20	37	22	70	15	13	6	1	200
New Mexico	FG	3FG	FT	R	F	TP	A	TO.	S	В	MP
Toppin *	8-15	0-1	1-10	16	3	17	- 1	- 1	2	5	31
Jr. Joseph *	1-3	0-0	0-0	8	4	2	0	0	1	5	26
Dent *	1-8	0-3	4-4	4	1	6	4	2	0	1	34
Mashburn Jr. *	7-17	1-6	4-4	4	2	19	2	3	0	0	30
House *	7-16	4-9	8-8	6	3	26	5	1	3	1	33
<u>Washington</u>	2-4	0-2	0-0	3	2	4	0	_1_	2	_1_	17
<u>Amzil</u>	3-4	2-3	4-5	4	3	12	0	2	0	1	19
Baker Jr.	0-0	0-0	0-0	0	0	0	0	0	0	0	4
Mushila	0-0	0-0	0-0	0	0	0	0	0	0	0	1
Forsling	1-1	0-0	0-0	0	0	2	0	0	0	0	4
Webb	0-0	0-0	0-0	0	0	0	0	0	0	0	
TEAM				2				0			
Totals	30-68	7-24	21-31	47	18	88	12	10	8	14	200

Halftime: New Mexico 40, San Diego State 37. FG%: New Mexico 44.1, San Diego State 40.6. 3FG%: San Diego State 31.8, New Mexico 29.2. FT%: New Mexico 67.7, San Diego State 55.0 Officials: Mike Littlewood, Chance Moore, Tommy Johnson. Technicals: Amzil, New Mexico (2nd, 11:52); House, New Mexico (2nd, 2:00); Parrish, San Diego State (2nd, 2:00).



GAME 18

San Diego State 71 Nevada 59

Jan. 17, 2024 | San Diego, Calif. Viejas Arena | Att.: 12,414

SAN DIEGO — San Diego State topped Nevada 71-59 on Wednesday night to move to a perfect 12-0 against the Wolf Pack in Viejas Arena during the Mountain West era.

The Aztecs (15-3, 4-1 Mountain West) dominated the glass, outrebounding the Wolf Pack (15-3, 2-2 MW) 44-25 including a 20-7 advantage on the offensive end. San Diego State also owned a 15-2 advantage in fast break points and made 22 free throws compared to Nevada's seven from the stripe.

The game started with a Nevada score on the first possession of the night, but the Aztecs responded with 10 unanswered points to take control early. They would have a hot hand for the entirety of the first half, shooting 52.0% (13-of-25) from the field while holding the Wolf Pack to 37.5% (9-of-24) including 0-of-10 from beyond the arc. It led to a 14-point SDSU advantage heading into halftime.

However, Nevada came out of the break red hot, hitting 10 of their first 13 shots in the second half to tie the game with 11 minutes remaining.

In need of a momentum change, Lamont Butler managed a strip steal and fastbreak the other direction for a layup to end the SDSU scoring drought immediately followed by a Reese Waters three-pointer from to force a Nevada timeout.

The Wolf Pack came out of their personal timeout and scored five straight points of their own to even the score once again. After the under-eight media timeout, Jaedon LeDee took over with a 6-0 scoring run by himself to put the Aztecs back in front for good.

San Diego State wrapped up the night on a 18-6 scoring run to polish off their 71-59 triumph for their fourth win in Mountain West play.

LeDee recorded his ninth double-double of the year, leading the game with 22 points and 12 rebounds. It is his sixth game this season with at least 20 points and 10 rebounds.

Waters and Jay Pal nearly recorded double-doubles of their own in the win. Waters finished the night with 14 points and seven rebounds while Pal had eight points and 10 rebounds.

The Aztecs are back on the road for their next game heading into Idaho for a matchup against Boise State. Tipoff will be at 10 a.m. PT on CBS.

Nevada		FG	3FG	FT	R	F	TP	Α	TO	S	В	MP
Coleman	*	6-10	4-7	0-2	4	1	16	0	1	1	-1	32
Davidson	*	1-4	0-2	0-0	2	3	2	1	1	0	0	25
Hymes	*	3-3	0-0	2-6	3	5	8	0	1	0	0	15
Lucas	*	3-10	1-6	2-2	4	4	9	0	1	2	0	33
Blackshear	*	6-12	0-1	2-5	5	4	14	7	3	3	0	32
Foster		1-3	1-3	0-0	3	4	3	2	1	1	-1	23
McIntosh		0-2	0-1	1-2	- 1	2	1	1	2	0	0	20
Gardner		2-3	0-1	0-0	2	0	4	0	1	0	1	- 11
Pope		0-0	0-0	0-0	0	2	0	0	0	0	0	2
Rolison		1-4	0-2	0-0	0	0	2	0	1	1	0	6
TEAM					1				2			
Totals		23-51	6-23	7-17	25	25	59	11	14	8	3	200
San Diego	Sta	te FG	3FG	FT	R	F	TP	A	TO	s	В	MP
San Diego Parrish	Sta *	te FG 2-8	3FG	FT 3-4	R	F	TP	A 2	TO	S	B	<u>MP</u>
	Sta *								TO 1 5			
Parrish	*	2-8	1-5	3-4	3	3	8	2	1	2		26
Parrish LeDee	*	2-8 7-9	1-5 0-0	3-4 8-12	3	3	8 22	2	1	2	0	26 37
Parrish LeDee Saunders	*	2-8 7-9 1-5	1-5 0-0 0-2	3-4 8-12 0-0	3 12 2	3 2 2	8 22 2	2 0 0	1 5 0	2 3 0	0 1 0	26 37 22
Parrish LeDee Saunders Butler	* * *	2-8 7-9 1-5 4-9	1-5 0-0 0-2 0-2	3-4 8-12 0-0 2-6	3 12 2 4	3 2 2 2 3	8 22 2 10	2 0 0 3	1 5 0	2 3 0 2	0 1 0	26 37 22 35
Parrish LeDee Saunders Butler Waters	* * *	2-8 7-9 1-5 4-9 3-10	1-5 0-0 0-2 0-2 2-6	3-4 8-12 0-0 2-6 6-8	3 12 2 4 7	3 2 2 3 3	8 22 2 10 14	2 0 0 3	1 5 0 0	2 3 0 2 0	0 1 0 0	26 37 22 35 33
Parrish LeDee Saunders Butler Waters Pal	* * *	2-8 7-9 1-5 4-9 3-10 3-5	1-5 0-0 0-2 0-2 2-6 1-2	3-4 8-12 0-0 2-6 6-8 1-2	3 12 2 4 7	3 2 2 3 3	8 22 2 10 14 8	2 0 0 3 1	1 5 0 0 0 3	2 3 0 2 0	0 1 0 0 0	26 37 22 35 33 21
Parrish LeDee Saunders Butler Waters Pal Heide	* * *	2-8 7-9 1-5 4-9 3-10 3-5 0-0	1-5 0-0 0-2 0-2 2-6 1-2 0-0	3-4 8-12 0-0 2-6 6-8 1-2 0-0	3 12 2 4 7 10	3 2 2 3 3 2	8 22 2 10 14 8	2 0 0 3 1 0	1 5 0 0 0 3	2 3 0 2 0 0	0 1 0 0 0	26 37 22 35 33 21 6

Halftime: San Diego State 38, Nevada 24. FG%: Nevada 45.1, San Diego State 41.5. 3FG%: Nevada 26.1, San Diego State 23.8. FT%: San Diego State 64.7, Nevada 41.2. Officials: Gregory Nixon, Paul Szelc, Deron White. Technicals: None.



GAME 19 Boise State 67 San Diego State 66

Jan. 20, 2024 | Boise, Idaho ExtraMile Arena | Att.: 11,705

BOISE, Idaho - O'Mar Stanley's 17 points helped Boise State defeat San Diego State 67-66 at ExtraMile Arena on Saturday.

Boise State survived a late game comeback by SDSU. The Aztecs went on a 12-4 run over the final two minutes but ran out of time, falling by one. San Diego State's defense held the Broncos to just one made field goal over the final 5:30 of the game.

"Basketball is a game of runs," said Head Men's Basketball Coach Brian Dutcher following the game. "Like I said, we didn't get the stops we needed down the stretch, and they did. We have to get stops. It's a hard thing to do. It's easy to say it's a hard thing to do. We need to get timely stops in close games. I don't want to put down our defense like it wasn't good. It was good. It wasn't good with the game on the line. It wasn't what it needed to be to win on the road."

Stanley added seven rebounds for the Broncos (13-5, 4-1 Mountain West Conference). Roddie Anderson III scored 14 points while going 5 of 15 from the floor, including 1 for 4 from 3-point range, and 3 for 4 from the line. Chibuzo Agbo was 2 of 6 shooting, including 1 for 5 from 3-point range, and went 6 for 8 from the line to finish with 11 points.

The Aztecs (15-4, 4-2) were led by Jaedon LeDee, who recorded 13 points and eight rebounds. Reese Waters added 10 points for San Diego State. In addition, Darrion Trammell had nine points and six rebounds.

Boise State went into the half leading San Diego State 34-31 due to ten points from Stanley in the first half. The game featured ten lead changes but San Diego State only led for three minutes. The Aztecs outscored the Broncos 16-3 on fast breaks and 24-10 off the bench but it was not enough.

SDSU outshot Boise State from the field (43.1 percent-39.3 percent) and the free throw line (84.2 percent-70.0 percent) but the Broncos were better from deep (37.5 percent-25.0 percent). San Diego State had two more rebounds (34-32).

Next up for the Aztecs is a home game against Wyoming at Viejas Arena on Tuesday, January 23 at 6 p.m. The game will be broadcast on CBS Sports Network and San Diego Sports 760.

San Diego Sta	te FG	3FG	FT	R	F	TP	Α	TO	s	В	MP
Parrish *		1-4	0-0	5	5	7	0	1	0	1	30
LeDee *	4-9	0-1	5-7	8	3	13	1	4	0	1	38
Saunders *	1-3	1-3	0-0	4	1	3	0	0	1	0	18
Butler *	3-6	1-4	2-2	4	3	9	2	2	1_	0	29
Waters *	4-8	2-3	0-0	3	0	10	1	2	0	0	26
Trammell	4-8	1-5	0-0	6	_1_	9	2	0	0	0	25
<u>Pal</u>	1-3	0-1	4-4	3	3	6	0	2	_1_	_1_	15
Byrd	0-4	0-3	4-4	_1_	2	4	0	2	_1_	0	- 11
<u>Heide</u>	2-3	0-0	1-2	0	1	5	0	0	0	1	7
Johnson Jr	0-0	0-0	0-0	0	0	0	0	0	0	0	1
TEAM				0				0			
Totals	22-51	6-24	16-19	34	19	66	6	13	4	4	200
			10 17	37	17	00	·	13	7	7	200
Boise State	FG	3FG	FT	R	17 F	TP	A	TO	s	В	
Boise State Stanley *	FG						-		-	-	
	FG	3FG	FT	R	F	TP	A	TO	s	В	MP
Stanley *	FG 6-10	3FG 3-3	FT 2-2	R 7	F	TP	A	TO 4	S	B	MP 33
Stanley * Degenhart *	FG 6-10 5-9 5-15	3FG 3-3 0-1	FT 2-2 1-2	R 7 4	F 3	TP 17	A 1 0	TO 4 0	S	B	MP 33 33
Stanley * Degenhart * Anderson III *	FG 6-10 5-9 5-15 2-6	3FG 3-3 0-1 1-4	FT 2-2 1-2 3-4	7 4 0	F 3 1 3	TP 17 11 14	A 1 0 2	TO 4 0 3	S	1 0 0	MP 33 33 32
Stanley * Degenhart * Anderson III * Agbo *	FG 6-10 5-9 5-15 2-6	3FG 3-3 0-1 1-4 1-5	2-2 1-2 3-4 6-8	R 7 4 0 6	F 3 1 3	TP 17 11 14	1 0 2	TO 4 0 3 2	S	B 1 0 0	MP 33 33 32 33
Stanley * Degenhart * Anderson III * Agbo * Rice *	FG 6-10 5-9 5-15 2-6 1-8	3FG 3-3 0-1 1-4 1-5 1-6	2-2 1-2 3-4 6-8 1-2	R 7 4 0 6 7	F 3 1 3 3 4	TP 17 11 14 11 4	A 1 0 2 1 3	TO 4 0 3 2 1	\$ 1 1 1 1 1 1 1	B 1 0 0	MP 33 33 32 33 33
Stanley * Degenhart * Anderson III * Agbo * Rice * Martin *	FG 6-10 5-9 5-15 2-6 1-8 1-2	3FG 3-3 0-1 1-4 1-5 1-6 1-1	2-2 1-2 3-4 6-8 1-2 1-2	R 7 4 0 6 7 3	F 3 1 3 3 4 1	TP 17 11 14 11 4 4	A 1 0 2 1 3	10 4 0 3 2 1	\$ 1 1 1 1 1 1 1 1 1	B 1 0 0 0	MP 33 33 32 33 33 14
Stanley * Degenhart * Anderson III * Agbo * Rice * Martin Whiting	FG 6-10 5-9 5-15 2-6 1-8 1-2 1-4	3FG 3-3 0-1 1-4 1-5 1-6 1-1	FT 2-2 1-2 3-4 6-8 1-2 1-2 0-0	R 7 4 0 6 7 3	F 3 1 3 3 4 1 2	TP 17 11 14 11 4 4	A 1 0 2 1 3 2	TO 4 0 3 2 1 0 0 1	\$ 1 1 1 1 1 1 0	B 1 0 0 0 0	MP 33 33 32 33 33 14

Halftime: Boise State 34, San Diego State 31. FG%: San Diego State 43.1, Boise State 39.3.
3FG%: Boise State 37.5, San Diego State 25.0. FT%: San Diego State 84.2, Boise State 70.0
Officials: Randy McCall, Eric Curry, Gerry Pollard. Technicals: LeDee, San Diego State (1st, 9:11).



GAME 20 San Diego State 81

San Diego State 8 Wyoming 65

Jan. 23, 2024 | San Diego, Calif. Viejas Arena | Att.: 12,414

SAN DIEGO — San Diego State put together a dominant second half en route to an 81-65 victory over Wyoming at Steve Fisher Court at Vieigs Arena on Tuesday night.

After shooting 36.8 percent from the field through the first 20 minutes of play, the Aztecs (16-4, 5-2 Mountain West) shot a blistering 18-of-27 (66.7 percent) in the second half. San Diego State also forced Wyoming (10-9, 3-3 MW) to make 15 turnovers on the night leading to a 19-0 points off turnover advantage.

The night started as a back-and-forth battle as the first half saw 12 lead changes and seven ties. Ultimately, the Aztecs went into the break with a two-point lead, scoring six unanswered to close the half capped off by another Darrion Trammell halftime buzzer beater.

"These guys are veterans. You don't have to say a whole lot at halftime," said Head Coach Brian Dutcher following the win. "We just give them a few adjustments. There's no rah-rah pep talk, they're ready to go. They play hard. They know they play the right way. The ball started going, and Darrion Trammell came in and was dynamic offensively. Lamont tied a career-high tonight with 23 points. These guys are hard to guard. They're very good players, so it's not for me to motivate them, it's for me to put them in positions to be successful."

Reese Waters made the first shot of the second half but Wyoming responded with a 9-0 run on three consecutive three-pointers. However, the Aztecs immediately answered with a 9-0 scoring run of their own to reclaim the lead and never looked back. Outscoring the Cowboys by 21 across the final 17:53 of the game, SDSU cruised to their 81-65 victory.

Lamont Butler recorded his second career game with 20-plus points, leading all scorers and matching his career-high with 23. It is the second time this season he has led the Aztecs in scoring with SDSU winning both contests. He filled out the stat sheet with five rebounds, four assists, and three steals.

Jaedon LeDee scored 17 points in the win, his 17th game this season with 15-plus points this season and had a team-high seven rebounds. Trammell also reached double-figures with 12 points on 5-of-6 shooting from the field.

The Aztecs will have the rest of the week and weekend off from game action as they get ready for a trip to Colorado State next Tuesday, Jan. 30. Tip from Fort Collins will be at 7 p.m. MT (6 p.m. PT).

Wyoming		FG	3FG	FT	R	F	TP	Α	TO	S	В	MP
Walters	*	7-15	0-2	4-4	5	4	18	2	3	0	0	31
Powell	*	1-3	0-0	0-0	4	4	2	1	1	0	0	19
Wenzel	*	0-8	0-6	5-6	8	3	5	0	3	0	0	38
Griffin	*	8-16	5-8	1-1	5	0	22	3	3	0	0	40
Kot	*	6-14	4-9	0-0	4	2	16	0	1_	0	1	40
Kojenets		0-0	0-0	0-0	1	0	0	1	1	0	0	11
Manyawu		1-1	0-0	0-0	5	1	2	1	2	1	0	20
Combs		0-0	0-0	0-0	_1_	0	0	0	0	0	0	2
TEAM					6				1			
Totals		23-57	9-25	10-11	39	14	65	8	15	1	1	200
San Diego	Sto	ate FG	3FG	FT	R	F	TP	A	TO	S	В	MP
Parrish	*	3-8	1-5	2-2	3	2	9	2	0	1	2	30
<u>Le Dee</u>	*	6-13	1-3	4-7		1	17	1	0	2	1	36
Saunders	*	3-9	3-8	0-0	5	0	9	2	0	1	0	22
Butler	*	10-14	2-6	1-2	5	2	23	4	0	3	0	30
Waters	*	3-7	0-3	0-0	0	1	6	0	0	0	0	27
Pal		0-5	0-3	0-0	_1_	1_	0	1_	2	_1_	2	10
Trammell		5-6	1-1	1-1	3	3	12	1_	0	_1_	0	27
Byrd		1-2	0-1	1-1	_1_	0	3	2	0	_1_	0	11
<u>Heide</u>		0-0	0-0	0-0	1	4	0	0	0	0	1	5
Johnson Jr.		1-1	0-0	0-0	0	1	2	0	0	0	0	3
TEAM					3				0			
Totals		32-65	8-30	9-13	29	15	81	13	2	10	6	200

Halftime: San Diego State 34, Wyoming 32. FG%: San Diego State 49.2, Wyoming 40.4. 3FG%: Wyoming 36.0, San Diego State 26.7. FT%: Wyoming 90.9, San Diego State 69.2. Officials: Tony Padilla, Verne Harris, Doug Shows. Technicals: None.



GAME 21

San Diego State 71 Colorado State 79

Jan. 30, 2024 | Fort Collins, Colo. Moby Arena | Att.: 8,093

FORT COLLINS, Colo. - Isaiah Stevens and Nique Clifford each scored 20 points as Colorado State knocked off San Diego State 79-71 at Moby Arena on Tuesday evening.

After trailing by as many as 14 points, San Diego State came all the way back to take the lead at 61-60 with seven minutes and change remaining in the game. However, Colorado State came back with a 19-10 run to close out an eight point win.

"We have to execute. They executed," said SDSU Head Coach Brian Dutcher following the defeat. "They did enough to win and 15 turnovers is too many after two last game. They had 10. They shot 54 percent. They're a good team. I mean, this was a ranked team a week ago, on their home court."

Clifford added ten rebounds for the Rams (16-5, 4-4 Mountain West Conference). Stevens tacked on six rebounds to lead CSU. Joel Scott (15 points) and Isaiah Strong (10 points) also finished in double figures for Colorado State.

The Aztecs (16-5, 5-3) were led by Reese Waters, who scored 17 points on 7-of-9 shooting while making all three of his three point attempts. Lamont Butler added 16 points, five rebounds and four assists just a game after matching a career-high with 23 points. Jaedon LeDee posted 13 points and seven rebounds to continue his streak of ten or more points in every game this season. LeDee's first basket of the night made him a member of the 1,000 point club, with 708 of those points coming over his past two seasons in the Scarlet and Black.

SDSU outshot Colorado State from beyond the arc (43.5 percent-33.3 percent) and the free throw line (100.0 percent-72.7 percent) but the Rams were better from the field (53.8 percent-45.0 percent). San Diego State had three more rebounds (31-28).

San Diego State returns to Viejas Arena to play No. 17-ranked Utah State on Saturday, February 3 at 12:30 p.m. The game will be broadcast on FOX and San Diego Sports 760.

San Diego	State	e FG	3FG	FT	R	F	TP	Α	TO	S	В	MP
Parrish	*	2-8	2-8	3-3	3	3	9	0	0	0	0	20
<u>LeDee</u>	*	6-11	0-0	1-1	7	_1_	13	2	3	2	0	33
Saunders	*	1-3	0-2	0-0	3	2	2	_1_	4	1	0	18
Butler	*	6-15	3-5	1-1	5	_1_	16	4	4	4	0	30
Waters	*	7-9	3-3	0-0	4	2	17	0	1_	0	0	30
Pal		0-0	0-0	2-2	0	0	2	1	0	0	0	9
Trammell		1-8	1-3	0-0	3	2	3	4	2	0	0	21
Byrd		4-6	1-2	0-0	2	2	9	2	0	1	1	23
Heide		0-0	0-0	0-0	1	3	0	0	1	0	1	17
TEAM					3				0			
Totals		27-60	10-23	7-7	31	16	71	14	15	8	2	200
<u>Colorado</u>	State	e FG	3FG	FT	R	F	TP	A	TO	S	В	MP
Scott	*	4-7	2-3	5-10	3	2	15	2	2	_1_	0	30
<u>Cartier</u>	*	2-5	0-2	2-2	2	0	6	2	0	_1_	_1_	29
Strong	*	3-6	0-3	4-4	3	0	10	2	0	_1_	_1_	32
Stevens	*	8-14	3-6	1-1	3	2	20	6	3	3	0	37
<u>Clifford</u>	*	8-11	2-4	2-3	10	4	20	5	2	4	_1_	30
Lake		2-3	0-1	0-0	_1_	_1_	4	_1_	2	0	0	15
<u>Palmer</u>		1-5	0-1	0-0	2	0	2	0	0	1	0	10
Mbemba		0-0	0-0	0-0	_1_	2	0	0	1_	0	0	11
Evans		0-0	0-0	2-2	0	0	2	0	0	0	0	4
<u>Johnson</u>		0-1	0-1	0-0	0	0	0	0	0	0	0	3
TEAM					3				0			
Totals		28-52	7-21	16-22	28	11	79	18	10	11	3	200

Halftime: Colorado State 37, San Diego State 29. FG%: Colorado State 53.8, San Diego State 45.0. 3FG%: San Diego State 43.5, Colorado State 33.3. FT%: San Diego State 100.0, Colorado State 72.7 Officials: Randy Richardson. Michael Reed. Michael Irvina. Technicals: None.



GAME 22

San Diego State 81 No. 17 Utah State 67

Feb. 3, 2024 | San Diego, Calif. Vieias Arena | Att.: 12.414

SAN DIEGO - Jaedon LeDee had 16 points and nine rebounds to lead San Diego State to an 81-67 win against Great Osobor and No.

17 Utah State on Saturday to pull the defending Mountain West champion Aztecs within one game of the first-place Aggies.

LeDee scored nine points in the second half of the showdown between the conference's top two scorers and rebounders. Osobor had 17 points and seven rebounds for the surprise conference leaders, who were picked ninth in the preseason media poll.

The Aztecs (17-5, 6-3 Mountain West) beat the Aggies (19-3, 7-2) for the fifth straight time. That streak includes a win in the conference tournament championship game, and the Aztecs went on to reach their first Final Four, where they lost to UConn in the national championship game.

Jay Pal scored a season-high 16 points to go with seven rebounds for the Aztecs while Micah Parrish added 14 and Darrion Trammell had 12.

SDSU has won 33 straight games when a loss is followed by a home game.

Mason Falslev scored 16 and Darius Brown II had 13 for Utah State.

SDSU took a 42-36 halftime lead on Reese Waters' corner 3-pointer with four seconds left.

LeDee took over by scoring nine points in the first 4 1/2 minutes of the second half, including a 3-pointer, to help the Aztecs take a 54.44 lend

The Aggies pulled within seven points with seven minutes to go before Elijah Saunders made consecutive shots for the Aztecs, including a 3-pointer that pushed the lead to 70-58.

While the big matchup was LeDee vs. Osobor, Dutcher shook up his lineup by starting Pal and Trammell over Parrish and Saunders.

The Aztecs improved to 10-0 at home against Utah State since it joined the Mountain West in 2013-14. Eight have been by double digits.

San Diego State held a 39-30 rebounding margin in the game. The Aztecs outshot the Aggies from the field (47.3%-41.0%) and from deep (45.0%-26.1%) while USU was better from the free throw line (84.6%-71.4%).

Next up for San Diego State is a road game at Air Force on Tuesday night, February 6, at 8:30 p.m. MT/7:30 p.m. PT. The game will be broadcast on FS1 and San Diego Sports 760.

Utah State		FG	3FG	FT	R	F	TP	Α	TO	S	В	MP
Osobor .	*	8-14	0-2	1-1	7	4	17	1	0	3	0	37
Johnson	*	3-8	1-4	0-0	1	3	7	1	1	0	1	26
Martinez	*	1-7	1-4	5-7	3	1	8	5	4	0	0	36
Brown II	*	4-14	2-7	3-3	8	- 1	13	5	3	3	- 1	40
Falslev	*	7-11	2-3	0-0	5	5	16	1	1	1	0	26
Uduje		1-4	0-1	0-0	1	3	2	0	1	1	0	16
Templin		1-1	0-0	2-2	0	2	4	0	0	0	2	9
Jackson		0-2	0-2	0-0	0	0	0	1	2	0	0	4
Sakho		0-0	0-0	0-0	- 1	2	0	- 1	0	0	0	5
TEAM					4				0			
Totals		25-61	6-23	11-13	30	21	67	15	12	8	4	200
San Diego			3FG	FT	R	F	TP	A	TO.	S	В	MP
Pal	*	5-5	2-2	4-6	7	_1_	16	0	1_	_1_	_1_	26
<u>LeDee</u>	*	6-13	1-2	3-4	9	3	16	2	5	2	0	35
<u>Butler</u>	*	2-7	0-1	3-4	2	0	7	4	1_	2	0	30
Trammell	*	3-5	1-2	5-6	2	3	12	3	2	1	1	30
Waters	*	2-8	1-4	2-2	2	0	7	1	0	1	0	25
<u>Parrish</u>		5-11	2-5	2-2	2	4	14	0	0	_1_	2	21
Byrd		0-1	0-0	0-0	4	_1_	0	0	1_	0	_1_	14
Saunders		3-5	2-4	0-0	_1_	_1_	8	0	0	0	0	14
Heide		0-0	0-0	1-4	4	0	1	0	0	0	0	5
TEAM					6				1			
Totals		26-55	9-20	20-28	30	13	81	10	11	8	- 5	200

Halftime: San Diego State 42, Utah State 36. FG%: San Diego State 47.3, Utah State 41.0. 3FG%: San Diego State 45.0, Utah State 26.1. FT%: Utah State 84.6, San Diego State 71.4. Officials: Deron White, Eric Curry, Jason Garretson. Technicals: None.



GAME 23

No. 24 San Diego State 77 Air Force 64

Feb. 6, 2024 | USAFA, Colo. Clune Areng | Att.: 1,556

AIR FORCE ACADEMY, Colo. - Reese Waters scored 15 points, making five of San Diego State's season-high 11 3-pointers, and the 24th-ranked Aztecs cruised to a 77-64 win over Air Force on Tuesday night.

The Aztecs (18-5, 7-3 Mountain West) took 5 1/2 minutes to settle in and grab their first lead, but once they did they never looked back. They broke open the game with a 13-0 first-half run and eventually led by 25 in winning their ninth straight over the Falcons (8-14, 1-9).

San Diego State moved into a four-way tie for first place in the conference standings, joining No. 25 New Mexico, No. 22 Utah State and Boise State.

The physical presence of Jaedon LeDee down low proved too much for Air Force to handle as he finished with 14 points and nine rebounds. San Diego State played hounding defense, too, and forced 14 turnovers - including three shot-clock infractions.

Beau Becker and Jeffrey Mills both had 15 points to lead Air Force. Two of the Falcons' top scorers, Rytis Petraitis and Ethan Taylor, were held to a combined 10 points. Petraitis got into foul trouble trying to help contain LeDee.

Micah Parrish added 14 points and Lamont Butler tacked on 11 for the Aztecs. Waters' five 3-pointers were a career-high and the most by an Aztec since the first game of the season on November 6.

San Diego State was dominant in the first half, leading 45-20 at the break. It was the second time since 1996-97 that the Aztecs led a Division One team on the road by that much at halftime. To build that lead, SDSU shot 70.0% from the field, 72.7% from beyond the arc and 75.0% from the free throw line while Air Force turned the ball over 11 times.

The Aztecs outshot the Falcons from the field (51.0%-45.7%) and from the free throw line (72.7%-57.1%) while both teams made half of their three point attempts. San Diego State had more rebounds (29-25) and fewer turnovers (9-14).

San Diego State heads to Reno, Nevada, to face the Wolf Pack on Friday, February 9, at 5 p.m. PT. The game will be broadcast on CBS Sports Network and San Diego Sports 760.

San Diego S	tate	FG	3FG	FT	R	F	TP	Α	TO	S	В	MP
Parrish	*	4-6	2-3	4-4	1	3	14	2	3	1	0	27
LeDee	*	4-9	0-0	6-8	9	3	14	2	0	1	0	25
Butler	*	5-8	0-0	1-2	3	2	-11	_1_	3	_1_	0	24
<u>Trammell</u>	*	2-4	2-2	0-0	2	2	6	4	0	2	1	31
Waters	*	5-8	5-8	0-0	4	2	15	2	2	1	0	27
Pal		0-2	0-1	1-3	5	- 1	1	2	0	1	3	20
Heide		3-3	0-0	0-0	0	- 1	6	0	0	0	0	12
Byrd		1-5	1-5	0-0	1	1	3	0	0	1	0	14
Saunders		1-2	1-2	4-4	2	3	7	1	- 1	0	- 1	12
Davis		0-0	0-0	0-1	0	1	0	0	0	0	0	3
Johnson Jr.		0-1	0-0	0-0	0	0	0	0	0	0	0	3
Alger		0-0	0-0	0-0	0	0	0	0	0	0	0	
Schwarz		0-1	0-1	0-0	- 1	0	0	0	0	0	0	_1
TEAM					- 1				0			
	_								_	_	-	
Totals	2	5-49	11-22	16-22	29	19	77	14	9	8	5	200
	2								-	-		
Air Force		FG	3FG	FT	R	F	TP	A	TO	s	В	MP
Air Force Becker	*	FG 5-6	3FG 4-4	FT 1-2	R	<u>F</u>	TP	A	TO	S	B	MP 29
Air Force Becker Petraitis	*	FG 5-6 0-6	3FG 4-4 0-0	FT 1-2 4-8	R 4 8	F 1 5	TP 15	A 2 3	TO	S 1 2	B 0	MP 29 30
Air Force Becker Petraitis Taylor	* *	FG 5-6 0-6 3-12	3FG 4-4 0-0 0-5	1-2 4-8 0-0	R 4 8 4	F 1 5	TP 15 4 6	A 2 3 2	1 3 0	\$ 1 2	B 0 0 0	MP 29 30 34
Air Force Becker Petraitis Taylor Brown	* * * * *	FG 5-6 0-6 3-12 3-5	3FG 4-4 0-0 0-5 0-0	1-2 4-8 0-0 3-3	R 4 8 4 3	F 1 5 2 3	TP 15 4 6 9	A 2 3 2 0	1 3 0 2	\$ 1 2 1 0	0 0 0 2	MP 29 30 34 36
Air Force Becker Petraitis Taylor Brown Mills	* *	5-6 0-6 3-12 3-5 5-9	3FG 4-4 0-0 0-5 0-0 3-7	FT 1-2 4-8 0-0 3-3 2-2	R 4 8 4 3 0	F 1 5 2 3 2	TP 15 4 6 9	A 2 3 2 0 3	TO 1 3 0 2 2 2	\$ 1 2 1 0 1	0 0 0 2	MP 29 30 34 36 36
Air Force Becker Petraitis Taylor Brown Mills Boylan	* * * * *	FG 5-6 0-6 3-12 3-5 5-9 1-3	3FG 4-4 0-0 0-5 0-0 3-7 0-1	1-2 4-8 0-0 3-3 2-2 0-0	R 4 8 4 3 0	F 1 5 2 3 2 2	TP 15 4 6 9 15	A 2 3 2 0 3 0	10 1 3 0 2 2 2	\$ 1 2 1 0 0 1 0 0	B 0 0 0 2 0	MP 29 30 34 36 36
Air Force Becker Petraitis Taylor Brown Mills Boylan Beasley	* * * * *	FG 5-6 0-6 3-12 3-5 5-9 1-3 0-0	3FG 4-4 0-0 0-5 0-0 3-7 0-1 0-0	1-2 4-8 0-0 3-3 2-2 0-0 0-0	R 4 8 4 3 0 0	F 1 5 2 3 2 2 2	TP 15 4 6 9 15 2	A 2 3 2 0 0 3 0 0	10 1 3 0 2 2 2 0	\$ 1 2 1 0 1 0 1 1	B 0 0 0 2 0 0	MP 29 30 34 36 36 7
Air Force Becker Petraitis Taylor Brown Mills Boylan Beasley Kerney	* * * * *	FG 5-6 0-6 3-12 3-5 5-9 1-3 0-0 2-2	3FG 4-4 0-0 0-5 0-0 3-7 0-1 0-0 2-2	FT 1-2 4-8 0-0 3-3 2-2 0-0 0-0 1-2	R 4 8 4 3 0 0	F 1 5 2 3 2 2 2 1	TP 15 4 6 9 15 2 0 7	A 2 3 2 0 3 0 0 0 0	TO 1 3 0 2 2 0 1 1 1	\$ 1 2 1 0 1 0 1 1 1	B 0 0 0 2 0 0 0	MP 29 30 34 36 36 7 9
Air Force Becker Petraitis Taylor Brown Mills Boylan Beasley Kerney Giles	* * * * *	FG 5-6 0-6 3-12 3-5 5-9 1-3 0-0 2-2 2-3	3FG 4-4 0-0 0-5 0-0 3-7 0-1 0-0 2-2 1-1	FT 1-2 4-8 0-0 3-3 2-2 0-0 0-0 1-2 1-2	R 4 8 4 3 0 0 0 1 3	F 1 5 2 3 2 2 2 2 1	TP 15 4 6 9 15 2 0 7	2 3 2 0 3 0 0 0	TO 1 3 0 2 2 0 1 1 1 1	\$ 1 2 1 0 1 0 1 1 0 0 0 0 0 0 0 0 0 0 0 0	B 0 0 0 2 0 0 0 0	MP 29 30 34 36 36 7 9 10 8
Air Force Becker Petraitis Taylor Brown Mills Boylan Beasley Kerney Giles Ruggles	* * * * *	FG 5-6 0-6 3-12 3-5 5-9 1-3 0-0 2-2 2-3 0-0	3FG 4-4 0-0 0-5 0-0 3-7 0-1 0-0 2-2 1-1 0-0	FT 1-2 4-8 0-0 3-3 2-2 0-0 0-0 1-2 1-2 0-0	R 4 8 4 3 0 0 0 1 3 0	F 1 5 2 3 2 2 2 2 1 1	TP 15 4 6 9 15 2 0 7 6	2 3 2 0 3 0 0 0 0	TO 1 3 0 2 2 0 1 1 1 0	\$ 1 2 1 0 1 0 1 0 0 0 0 0	B 0 0 0 2 0 0 0 0 0	MP 29 30 34 36 36 7 9 10 8
Air Force Becker Petraitis Taylor Brown Mills Boylan Beasley Kerney Giles Ruggles Celichowski	* * * * *	FG 5-6 0-6 3-12 3-5 5-9 1-3 0-0 2-2 2-3	3FG 4-4 0-0 0-5 0-0 3-7 0-1 0-0 2-2 1-1	FT 1-2 4-8 0-0 3-3 2-2 0-0 0-0 1-2 1-2	R 4 8 4 3 0 0 0 1 3 0	F 1 5 2 3 2 2 2 2 1	TP 15 4 6 9 15 2 0 7	2 3 2 0 3 0 0 0	10 1 3 0 2 2 2 0 1 1 1 0	\$ 1 2 1 0 1 0 1 1 0 0 0 0 0 0 0 0 0 0 0 0	B 0 0 0 2 0 0 0 0	MP 29 30 34 36 36 7 9 10 8
Air Force Becker Petraitis Taylor Brown Mills Boylan Beasley Kerney Giles Ruggles	* * * * * * *	FG 5-6 0-6 3-12 3-5 5-9 1-3 0-0 2-2 2-3 0-0 0-0	3FG 4-4 0-0 0-5 0-0 3-7 0-1 0-0 2-2 1-1 0-0	FT 1-2 4-8 0-0 3-3 2-2 0-0 0-0 1-2 1-2 0-0	R 4 8 4 3 0 0 0 1 3 0	F 1 5 2 3 2 2 2 2 1 1	TP 15 4 6 9 15 2 0 7 6	2 3 2 0 3 0 0 0 0	TO 1 3 0 2 2 0 1 1 1 0	\$ 1 2 1 0 1 0 1 0 0 0 0 0	B 0 0 0 2 0 0 0 0 0	MP 29 30 34 36 36 7 9 10 8

Halftime: San Diego State 45, Air Force 20. FG%: San Diego State 51.0, Air Force 45.7. 3FG%: San Diego State 50.0, Air Force 50.0. FT%: San Diego State 72.7, Air Force 57.1 Officials: Randy McCall, Shawn Lehigh, Chuck Jones. Technicals: None.



GAME 24

Nevada 70 No. 24 San Diego State 66

Feb. 9, 2024 | Reno, Nev. Lawlor Events Center | Att.: 11,394

RENO, Nev. - After trailing for the majority of the game, No. 24-ranked San Diego State came back to take a late lead but ran out of steam in overtime, falling 70-66 at Nevada on Friday evenina.

San Diego State (18-6, 7-4 Mountain West) was led by Jaedon LeDee, who scored 20 points and grabbed seven rebounds. Darrion Trammell totaled nine points for the Aztecs while Micah Parrish neared a double-double with nine points and ten rebounds. Parrish and Trammell also combined for eight of SDSU's ten assists.

For the Wolf Pack (19-5, 6-4), Kenan Blackshear scored 22 points including eight of the team's ten points in overtime. Jarod Lucas scored 15 and Nick Davidson tacked on 14.

Nevada led from the first possession of the game until there was 6:46 remaining in regulation, when SDSU evened the score at 46. The Aztecs claimed their first lead on a three-point play by Jay Pal with 3:47. The game remained close, with Nick Davidson making a layup with five seconds remaining to force overtime. San Diego State had a chance to win in regulation but Trammell was unable to get a shot off.

In the overtime period, SDSU started out by scoring the first four points before the Wolf Pack responded with six unanswered to take a two point lead. San Diego State tied things up with a pair of free throws before Tre Coleman scored a go-ahead layup with 12 seconds remaining. Trammell missed a three at the end for SDSU before a Nevada rebound and pair of free throws ended the game.

In a very physical game, San Diego State finished with 27 fouls and Nevada had 25 while both team had a starter foul out (Lamont Butler, SDSU; K.J. Hymes, Nevada). A defensive battle, each team turned the ball over 16 times and struggled from deep, hitting just three 3-pointers each (all in the first half) despite the first three baskets of the game coming from beyond the arc.

As Dutcher alluded to, Nevada outscored SDSU 15-6 on second chance points. The Aztecs outshot the Wolf Pack from the bonus stripe (85.2%-46.2%) but Nevada was better from the field (46.2%-40.8%) and long range (23.1%-15.8%).

San Diego State returns home to Viejas Arena for a pair of big Mountain West matchups next week. SDSU hosts Colorado State at 6 p.m. PT on Tuesday evening and No. 25-ranked New Mexico at 7 p.m. PT on Friday night. Tuesday's game will be televised on CBS Sports Network with a radio broadcast on San Diego Sports 760.

Rolison McIntosh Gardner TEAM Totals		2-3 1-2 1-1 24-52	0-0 0-1 0-0	0-0 0-0 0-2	1 6 34	1 0	2 2	0 0	1 0 0	0 0	0 0	9 4
Rolison McIntosh Gardner		1-2	0-1	0-0	1	1	2	0		0	0	9
Rolison McIntosh							2		i			
		2-3	<u>U-U</u>	<u>U-U</u>					<u> </u>			
			0.0	0.0	2	2	4	2	1	2	0	18
Foster		0-1	0-0	2-2	6	2	2	4	1	0	0	32
Blackshear	*	8-15	0-0	6-12	4	4	22	1	6	2	0	33
Lucas	*	4-9	2-4	5-6	5	4	15	2	1	1	0	39
Hymes	*	0-1	0-0	2-4	_1_	5	2	0	0	0	1	15
Davidson	*	6-10	0-2	2-4	5	4	14	1	3	1	0	35
Coleman	*	2-10	1-6	2-2	3	3	7	4	3	2	0	40
Nevada		FG	3FG	FT	R	F	TP	A	TO	s	В	MP
Totals		20-49	3-19	23-27	32	27	66	10	16	7	3	220
TEAM					1				1			
Heide		2-2	0-0	1-2	2	3	5	0	2	0	0	12
Saunders		2-3	0-1	2-2	3	2	6	0	0	0	0	13
Byrd		0-2	0-2	0-0	2	2	0	0	0	1	0	15
Pal		1-2	0-0	1-1	2	4	3	0	1	1	2	24
Waters	*	3-9	1-4	0-0	3	3	7	1	0	2	1	29
Trammell	*	4-7	0-3	3-4	2	1	11	4	3	1	0	41
Butler	*	2-5	1-2	0-0	0	5	5	0	1	1	0	20
LeDee	*	4-8	0-0	12-14	7	4	20	1	7	ī	0	33
	*	2-11	1-7	4-4	10	3	9	4	1	0	0	38
Parrish												

Halftime: Nevada 30, San Diega State 27. FG%: Nevada 46.2, San Diega State 40.8. 3FG%: Nevada 23.1, San Diega State 15.8. FT%: San Diega State 85.2, Nevada 59.4. Officials: Gregory Nixon. Maraues Petitiarew. Deldre Carr. Technicals: None.

SAN DIEGO STATE SCHEDULE/RESULTS

Record: 18-6 (Home: 11-0, Away: 4-6, Neutral: 3-0) **Mountain West: 7-4** (Home: 5-0, Away: 2-4)

Date No. Openoment		SDSU								San Diego State High		
Nov. 14	Date	NR	Opponent	SDSU	Result	W-L	Record	MW	Scorer	Rebounder	Assists	Attendance
Nov. 14	Nov. 6	17/15	CAL STATE FULLERTON	W	83-57	W1	1-0		LeDee - 27	LeDee - 10	Butler - 7	12,414
No. 17 V/V V	Nov. 10	17/15	at Brigham Young	L	65-74	Ll	1-1		LeDee - 21	LeDee - 7	Butler - 3	15,689
No. 25 V/V Fvs. Markington ol-W 100-97 W3 4-1 LeBee - 34 LeBee - 17 Buller, Tranmell - 4 2,046 No. 25 V/V Vrs. California ol-W 76-67 W4 5-1 Motors - 27 LeBee, Waters - 7 12,240 Dec. 1 V/V POINT LOMA NAZARNE W 71-51 W5 6-1 LeBee - 15 LeBee - 13 Tranmell - 5 12,240 Dec. 2 V/V POINT LOMA NAZARNE W 71-51 W5 6-1 LeBee - 15 LeBee, Parish - 10 Buller, Tranmell - 5 4,000 Dec. 5 25/V of Grand Carryon L 73-79 L1 7-2 LeBee - 24 LeBee - 10 Buller - 6 7,282 Dec. 9 25/V UKINIME W 63-62 W1 8-2 Parish - 15 Waters - 12 Parrish - 12 Buller - 4 12,414 Dec. 19 V/V SAINT KATHERINE W 91-57 W2 9-2 LeBee - 17 Heide - 9 Buller, Sounders - 3 11,932 Dec. 29 V/V SAINT KATHERINE W 91-57 W2 9-2 LeBee - 17 Heide - 9 Buller - 4 12,414 Dec. 29 V/V VIND W 74-61 W6 W3 10-2 Waters - 24 LeBee - 7 LeBee - 3 6,000 Dec. 5 V/V VIND W 72-61 W6 13-2 2-0 LeBee - 20 LeBee - 10 Buller - 4 12,414 Dec. 9 V/V VIND W 72-61 W6 13-2 2-0 LeBee - 20 LeBee - 11 Buller - 3 12,414 Dec. 9 V/V VIND W 72-61 W6 13-2 2-0 LeBee - 20 LeBee - 11 Buller - 3 12,414 Dec. 9 V/V VIND W 72-61 W6 13-2 3-0 LeBee - 31 LeBee - 10 Buller - 3 12,414 Dec. 9 V/V VIND W 72-61 W6 13-2 X-10 LeBee - 31 LeBee - 10 Buller - 3 12,414 Dec. 9 V/V VIND W 72-61 W6 13-2 X-10 LeBee - 31 LeBee - 10 Buller - 3 12,414 Dec. 9 V/V VIND W 72-61 W6 13-2 X-10 LeBee - 31 LeBee - 10 Buller - 3 12,414 Dec. 10 V/V VIND W V/V	Nov. 14	rv/rv	LONG BEACH STATE	W	88-76	W1	2-1		LeDee - 27	LeDee - 11	Trammell - 6	12,414
Nov. 25	Nov. 17	rv/rv	#vs. Saint Mary's	W	79-54	W2	3-1		LeDee - 25	LeDee - 8	Byrd, Parish, Trammell - 4	2,307
Nov. 27 Nov. 77 No. 1	Nov. 19	rv/rv	#vs. Washington	ot-W	100-97	W3	4-1		LeDee - 34	LeDee - 17	Butler, Trammell - 4	2,064
Dec. 1 V/V Or Or Or Or Or Or Or O	Nov. 25	rv/rv	^vs. California	ot-W	76-67	W4	5-1		Waters - 27	LeDee, Waters - 7	LeDee, Saunders - 2	2,293
Dec. 5 25/rv af Grand Canyon L 73.79 L1 7.2 LeDec - 24 LeDec - 10 Butler - 6 7,282 Dec. 9 25/rv ULRVINE W 63.62 W1 8.2 Pal - 15 Waters - 12 Parrish - 3 12,414 Dec. 19 rv/rv SAIN KAITERINE W 91.57 W2 9.2 LeDec - 17 Heide - 9 Butler - 6 12,414 Dec. 29 rv/rv STAINFORD W 74.60 W3 10.2 Butler - 18 Heide - 7 Butler - 4 12,414 Dec. 29 rv/rv Garage W 84.74 W4 11.2 Waters - 24 LeDec - 17 LeDec - 3 6,000 Jan. 3 rv/rv FRESNO STATE W 74.47 W5 12.2 1.0 LeDec - 12 Parrish - 7 Butler - 4 12,414 Jan. 9 19/19 *at San Jose State W 81.78 W7 14.2 3.0 LeDec - 31 LeDec - 10 Parrish - 3 4,299 Jan. 13 19/19 *at San Jose State W 81.78 W7 14.2 3.0 LeDec - 31 LeDec - 10 Parrish - 3 4,299 Jan. 13 19/19 *at San Jose State W 81.78 W7 14.2 3.0 LeDec - 31 LeDec - 10 Parrish - 3 4,299 Jan. 13 19/19 *at San Jose State W 81.78 W7 14.2 3.0 LeDec - 31 LeDec - 10 Parrish - 3 4,299 Jan. 13 rv/rv *WIVALA W 71.59 W1 15.3 4.1 LeDec - 15 Waters - 9 Butler - 5 15,437 Jan. 20 rv/24 *at Baies State L 66.67 L1 15.4 4.2 LeDec - 13 LeDec - 12 Butler - 3 12,414 Jan. 20 rv/24 *at Baies State L 66.67 L1 15.4 4.2 LeDec - 13 LeDec - 18 Butler - 4 12,414 Jan. 30 rv/rv *WIVALINE W 81.65 W1 16.4 5.2 Butler - 3 LeDec - 7 Butler - 4 12,414 Feb. 6 24/24 *at Air Force W 77.64 W2 18.5 7.3 Waters - 15 LeDec - 9 Butler - 4 12,414 Feb. 6 3/47 *at Inforce W 77.64 W2 18.5 7.3 Waters - 15 LeDec - 9 Butler - 4 12,414 Feb. 16 *NEW MEXICO *at Inforce V 77.64 W2 18.5 7.3 Waters - 15 LeDec - 9 Butler - 4 12,414 Feb. 16 *NEW MEXICO *at Inforce V 77.64 W2 18.5 7.3 Waters - 15 LeDec - 9 Butler - 5 Butler - 7 Butler - 7 March 14 Wate	Nov. 27	rv/rv	POINT LOMA NAZARENE	W	71-51	W5	6-1		LeDee - 15	LeDee - 13	Trammell - 5	12,240
Dec. 9 25/rv UC IRVINE W 63-62 W1 8-2 Pal - 15 Waters - 12 Parrish - 3 12,414 Dec. 19	Dec. 1	rv/rv	at UC San Diego	W	63-62	W6	7-1		Parrish - 15	LeDee, Parrish - 10	Butler, Trammell - 5	4,000
Dec. 19 rv/rv SAINT KATHERINE W 91-57 W2 9-2 LeDee - 17 Heide - 9 Buller, Sounders - 3 11,932	Dec. 5	25/rv	at Grand Canyon	L	73-79	Ll	7-2		LeDee - 24	LeDee - 10	Butler - 6	7,282
Dec. 21 rv/rv STANFORD W 74-60 W3 10-2 Burler - 18 Heide- 7 Burler - 4 12,414 Dec. 29 rv/rv or Gorzaga W 84-74 W4 11-2 Waters - 24 LeDee - 7 LeDee - 3 6,000 Jan. 3 rv/rv FRESNO STATE W 74-47 W5 12-2 1-0 LeDee - 20 LeDee - 21 Burler - 3 12,414 Jan. 6 rv/rv WINLY W 72-61 W6 M3-2 2-0 LeDee - 20 LeDee - 11 Burler - 3 12,414 Jan. 9 19/19 "at Son Jose State W 81-78 W7 14-2 3-0 LeDee - 31 LeDee - 10 Parrish - 3 4,299 Jan. 13 19/19 "at New Mexico L 88-70 L1 14-3 3-1 LeDee - 15 Waters - 9 Burler - 5 15,437 Jan. 17 rv/24 "NEVADA W 71-59 W1 15-3 4-1 LeDee - 22 LeDee - 12 Burler - 3 12,414 Jan. 20 rv/rv "WYOMING W 81-65 L1 15-4 4-2 LeDee - 13 LeDee - 18 Burler - 3 14,414 Jan. 30 rv/rv "at Colorado State L 71-79 L1 16-5 5-3 Waters - 17 LeDee - 7 Burler - 4 12,414 Jan. 30 rv/rv "at Colorado State L 71-79 L1 16-5 5-3 Waters - 17 LeDee - 7 Burler - 4 12,414 Jan. 30 rv/rv "at Colorado State L 71-79 L1 16-5 5-3 Waters - 17 LeDee - 7 Burler - 4 12,414 Jan. 30 rv/rv "at Colorado State L 71-79 L1 16-5 5-3 Waters - 17 LeDee - 7 Burler - 4 12,414 Jan. 30 rv/rv "at Colorado State L 71-79 L1 16-5 5-3 Waters - 17 LeDee - 7 Burler - 4 12,414 Jan. 30 rv/rv "at Newde Jan. 18-6 7-4 LeDee - 10 Parrish - 10 Parrish - 10 Parrish - 10 Jan. 30 rv/rv "at Newde Jan. 18-6 7-4 LeDee - 10 Parrish - 10 Parrish - 10 Parrish - 10 Jan. 30 rv/rv "at Newde Jan. 18-6 7-4 LeDee - 20 Parrish - 10 Parrish - 10 Parrish - 10 Jan. 30 rv/rv "at Newde Jan. 18-6 7-4 LeDee - 20 Parrish - 10 Parrish - 10 Parrish - 10 Jan. 30 rv/rv "at Newde Jan. 18-6 7-4 LeDee - 20 Parrish - 10 Parrish - 10 Parrish - 10 Jan. 30 rv/rv "at Newde Jan.	Dec. 9	25/rv	UC IRVINE	W	63-62	W1	8-2		Pal - 15	Waters- 12	Parrish - 3	12,414
Dec. 29 rv/rv at Gonzaga W 84-74 W4 11-2 Waters - 24 LeDee - 7 LeDee - 3 6,000 Jan. 3 rv/rv *FRESNO STATE W 74-47 W5 12-2 1-0 LeDee - 21 Parrish - 7 Burler - 4 12,414 Jan. 6 rv/rv *UNLV W 72-61 W6 13-2 2-0 LeDee - 20 LeDee - 11 Burler - 3 12,414 Jan. 9 19/19 *at San Jose State W 81-78 W7 14-2 3-0 LeDee - 31 LeDee - 10 Parrish - 3 4,299 Jan. 13 19/19 *at New Mexico L 88-70 L1 14-3 3-1 LeDee - 15 Waters - 9 Burler - 5 15,437 Jan. 17 rv/24 *NEVADA W 71-59 W1 15-3 4-1 LeDee - 22 LeDee - 12 Burler - 3 12,414 Jan. 20 rv/rv *at Boise State L 66-67 L1 15-4 4-2 LeDee - 13 LeDee - 8 Burler/Trammell - 2 11,705 Jan. 23 rv/rv *WYOMING W 81-65 W1 16-4 5-2 Burler - 23 LeDee - 7 Burler - 4 12,414 Jan. 30 rv/rv *WYOMING W 81-65 W1 16-5 5-3 Burler - 23 LeDee - 7 Burler - 4 12,414 Feb. 6 24/24 *at Air Force W 81-67 W1 17-5 6-3 LeDee - 9 Burler - 4 12,414 Feb. 6 24/24 *at Air Force W 77-64 W2 18-5 7-3 Waters - 15 LeDee - 9 Burler - 4 12,414 Feb. 10 *at Invended *at Inv	Dec. 19	rv/rv	SAINT KATHERINE	W	91-57	W2	9-2		LeDee - 17	Heide - 9	Butler, Saunders - 3	11,932
Jan. 3 rv/rv *FRESNO STATE W 74-47 W5 12-2 1-0 LeDee - 21 Parrish - 7 Burler - 4 12,414 Jan. 6 rv/rv *UNUV W 72-61 W6 13-2 2-0 LeDee - 20 LeDee - 11 Burler - 3 12,414 Jan. 9 19/19 *at San Jose State W 81-78 W7 14-2 3-0 LeDee - 31 LeDee - 10 Parrish - 3 4,299 Jan. 13 19/19 *at New Mexico L 88-70 L1 14-3 3-1 LeDee - 15 Waters - 9 Burler - 5 15,437 Jan. 17 rv/24 *NEVADA W 71-59 W1 15-3 4-1 LeDee - 22 LeDee - 12 Burler - 3 12,414 Jan. 20 rv/v *at Boise State L 66-67 L1 15-4 4-2 LeDee - 13 LeDee - 8 Burler/Trammell - 2 11,705 Jan. 23 rv/rv *WYOMING W 81-65 W1 16-4 5-2 Burler - 23 LeDee - 7 Burler - 4 12,414 Jan. 30 rv/rv *at Colorado State L 71-79 L1 16-5 5-3 Waters - 17 LeDee - 7 Burler - 14 12,414 Feb. 3 rv/rv *at Colorado State L 71-79 L1 16-5 5-3 Waters - 17 LeDee - 7 Burler - 4 12,414 Feb. 6 24/24 *at Nevada ot-1 66-70 L1 18-6 7-4 LeDee - 20 Parrish - 10 Parrish, Trammell - 4 11,394 Feb. 13 rv/rv *at Nevada ot-1 66-70 L1 18-6 7-4 LeDee - 20 Parrish - 10 Parrish, Trammell - 4 11,394 Feb. 24 *at Nevada ot-1 66-70 L1 18-6 7-4 LeDee - 20 Parrish - 10 Parrish, Trammell - 4 11,394 Feb. 25 rat Unb State Feb. 26 rat Unb State Feb. 27 Rat Unb State Feb. 27 Rat Unb State Feb. 28 Feb. 29 Feb. 28 Feb. 29 Feb. 29 Feb. 29 Feb. 29 Feb. 29 Feb. 20 Feb. 29 Feb. 20 Feb. 20	Dec. 21	rv/rv	STANFORD	W	74-60	W3	10-2		Butler - 18	Heide- 7	Butler - 4	12,414
Jan. 6 rv/rv *UNLV W 72-61 W6 13-2 2-0 LeDee - 20 LeDee - 11 Burler - 3 12,414 Jan. 9 19/19 *at San Jose State W 81-78 W7 14-2 3-0 LeDee - 31 LeDee - 10 Parrish - 3 4,299 Jan. 13 19/19 *at New Mexico L 88-70 L1 14-3 3-1 LeDee - 15 Waters - 9 Burler - 5 15,437 Jan. 17 rv/24 *NEVADA W 71-59 W1 15-3 4-1 LeDee - 12 Burler - 3 12,414 Jan. 20 rv/rv *at Boise State L 66-67 L1 15-4 4-2 LeDee - 13 LeDee - 8 Burler/Tammell - 2 11,705 Jan. 20 rv/rv *wYOMING W 81-65 W1 16-4 5-2 Burler - 23 LeDee - 7 Burler - 4 12,414 Jan. 30 rv/rv *at Colorado State L 71-79 L1 16-5 5-3 Waters - 17 LeDee - 7 Burler, Trammell - 4 8,093 Feb. 3 rv/rv *UTAH STATE W 81-67 W1 17-5 6-3 LeDee, Pal - 16 LeDee - 9 Burler - 4 12,414 Feb. 6 24/24 *at Nevada at Ir Gree W 77-64 W2 18-5 7-3 Waters - 15 LeDee - 9 Burler - 4 1,556 Feb. 10 **At Ir Gree W 77-64 W2 18-5 7-3 Waters - 15 LeDee - 9 Parrish, Trammell - 4 1,556 Feb. 10 **At Ir Gree W 77-64 W2 18-5 7-3 Waters - 15 LeDee - 9 Parrish, Trammell - 4 1,556 Feb. 20 **at Utah State **At Ivan Waters - 15 LeDee - 20 Parrish - 10 Parrish, Trammell - 4 1,556 Feb. 20 **at Utah State **At Ivan Waters - 15 LeDee - 20 Parrish - 10 Parrish, Trammell - 4 1,556 Feb. 20 **at Utah State **At Ivan Waters - 15 LeDee - 20 Parrish - 10 Parrish, Trammell - 4 1,556 Feb. 20 **at Utah State **At Ivan Waters - 15 LeDee - 20 Parrish - 10 Parrish, Trammell - 4 1,556 Feb. 20 **at Utah State **At Ivan Waters - 15 LeDee - 20 Parrish - 10 Parrish, Trammell - 4 1,556 Feb. 20 **at Utah State **At Ivan Waters - 15 LeDee - 20 Parrish - 10 Parrish, Trammell - 4 1,556 Feb. 20 **at Utah State **At Ivan Waters - 15 LeDee - 20 Parrish - 10 Parrish - 10 Parri	Dec. 29	rv/rv	at Gonzaga	W	84-74	W4	11-2		Waters - 24	LeDee - 7	LeDee - 3	6,000
Jan. 9 19/19 "at San Jose State W 81-78 W7 14-2 3-0 LeDee -31 LeDee -10 Parrish - 3 4,299 Jan. 13 19/19 "at New Mexico L 88-70 L1 14-3 3-1 LeDee -15 Waters - 9 Butler - 5 15,437 Jan. 17 rv/24 "NEVADA W 71-59 W1 15-3 4-1 LeDee - 22 LeDee - 12 Butler - 3 12,414 Jan. 20 rv/74 "at Boise State L 66-67 L1 15-4 4-2 LeDee - 13 LeDee - 8 Butler/Trammell - 2 11,705 Jan. 23 rv/rv "WYOMING W 81-65 W1 16-4 5-2 Butler - 23 LeDee - 7 Butler - 4 12,414 Jan. 30 rv/rv "at Colorado State L 71-79 L1 16-5 5-3 Waters - 17 LeDee - 7 Butler, Trammell - 4 8,093 Feb. 3 rv/rv "UTAH STATE W 81-67 W1 17-5 6-3 LeDee, Pal - 16 LeDee - 9 Butler, Trammell - 4 12,414 Feb. 6 24/24 "at Nevada of-L 66-70 L1 18-6 7-4 LeDee - 20 Parrish - 10 Parrish, Trammell - 4 11,394 Feb. 13 "COLORADO STATE Feb. 20 "at Utlah State Trammell - 4 Feb. 27 "SAN JOSE STATE March 4 HMW Quarterfinal HMW Semifinal San June State San June S	Jan. 3	rv/rv	*FRESNO STATE	W	74-47	W5	12-2	1-0	LeDee - 21	Parrish - 7	Butler - 4	12,414
Jan. 13 19/19 *** of New Mexico L 88-70 L1 14-3 3-1 LeDec - 15 Waters - 9 Butler - 5 15,437 Jan. 17 17/24 *** NEVADA W 71-59 W1 15-3 4-1 LeDec - 22 LeDec - 12 Butler - 3 12,414 Jan. 20 17/24 *** at Boise State L 66-67 L1 15-4 4-2 LeDec - 13 LeDec - 8 Butler - 7 Butler - 7 Jan. 23 17/27 *** WYYOMING W 81-65 W1 16-4 5-2 Butler - 23 LeDec - 7 Butler - 4 12,414 Jan. 30 17/27 *** at Colorado State L 71-79 L1 16-5 5-3 Waters - 17 LeDec - 7 Butler, Irammell - 4 8,093 Feb. 3 17/27 *** at Air Force W 77-64 W2 18-5 7-3 Waters - 15 LeDec - 9 Butler - 4 1,556 Feb. 9 24/24 *** at Newada 01-L 66-70 L1 18-6 7-4 LeDec - 20 Parrish - 10 Parrish, Trammell - 4 1,556 Feb. 16 *** NEW MEXICO Feb. 20 *** at Utlu's State ***	Jan. 6	rv/rv	*UNLV	W	72-61	W6	13-2	2-0	LeDee - 20	LeDee - 11	Butler - 3	12,414
Jan. 17 rv/24 *NEVADA W 71-59 W1 15-3 4-1 LeDee - 22 LeDee - 12 Butler - 3 12,414 Jan. 20 rv/24 *at Boise State L 66-67 L1 15-4 4-2 LeDee - 13 LeDee - 8 Butler/Trammell - 2 11,705 Jan. 23 rv/rv *WYOMING W 81-65 W1 16-4 5-2 Butler - 23 LeDee - 7 Butler - 4 12,414 Jan. 30 rv/rv *at Colorado State L 71-79 L1 16-5 5-3 Waters - 17 LeDee - 7 Butler, Trammell - 4 8,093 Feb. 3 rv/rv *UTAH STATE W 81-67 W1 17-5 6-3 LeDee, Pal - 16 LeDee - 9 Butler - 4 12,414 Feb. 6 24/24 *at Air Force W 77-64 W2 18-5 7-3 Waters - 15 LeDee - 9 Trammell - 4 1,556 Feb. 13 *COLORADO STATE *** Feb. 14 **** Feb. 15 **** Feb. 27 **** Feb. 28 **** Feb. 27 **** Feb. 28 **** Feb. 27 **** Feb. 27 **** Feb. 27 **** Feb. 28 **** Feb. 29 **** Feb. 20 **** Feb. 21 **** Feb. 22 **** Feb. 23 **** Feb. 24 **** Feb. 25 **** Feb. 27 **** Feb. 27 **** Feb. 28 **** Feb. 29 **** Feb. 29 **** Feb. 29 **** Feb. 20 **** Feb	Jan. 9	19/19	*at San Jose State	W	81-78	W7	14-2	3-0	LeDee - 31	LeDee - 10	Parrish - 3	4,299
Jan. 20	Jan. 13	19/19	*at New Mexico	L	88-70	Ll	14-3	3-1	LeDee - 15	Waters - 9	Butler - 5	15,437
Jan. 23	Jan. 17	rv/24	*NEVADA	W	71-59	W1	15-3	4-1	LeDee - 22	LeDee - 12	Butler - 3	12,414
Name	Jan. 20	rv/24	*at Boise State	L	66-67	Ll	15-4	4-2	LeDee - 13	LeDee - 8	Butler/Trammell - 2	11,705
Feb. 3 rv/rv *UTAH STATE W 81-67 W1 17-5 6-3 LeDee, Pol - 16 LeDee - 9 Butler - 4 12,414 Feb. 6 24/24 *at I Force W 77-64 W2 18-5 7-3 Waters - 15 LeDee - 9 Trammell - 4 1,556 Feb. 9 24/24 *at Nevada ot-1 66-70 L1 18-6 7-4 LeDee - 20 Parrish - 10 Parrish, Trammell - 4 11,394 Feb. 13 **COLORADO STATE **NEW MEXICO **Tersno State **Tersno State <t< td=""><td>Jan. 23</td><td>rv/rv</td><td>*WYOMING</td><td>W</td><td>81-65</td><td>W1</td><td>16-4</td><td>5-2</td><td></td><td>LeDee - 7</td><td>Butler - 4</td><td>12,414</td></t<>	Jan. 23	rv/rv	*WYOMING	W	81-65	W1	16-4	5-2		LeDee - 7	Butler - 4	12,414
Feb. 6 24/24 *at Air Force W 77-64 W2 18-5 7-3 Waters - 15 LeDee - 9 Trammell - 4 1,556 Feb. 9 24/24 *at Newada ot-L 66-70 L1 18-6 7-4 LeDee - 20 Parrish - 10 Parrish, Trammell - 4 11,394 Feb. 13 *COLORADO STATE *NEW MEXICO **** **** **** **** **** **** **** **** **** **** **** **** ***	Jan. 30	rv/rv	*at Colorado State	L	71-79	Ll	16-5	5-3	Waters - 17	LeDee - 7	Butler, Trammell - 4	8,093
Feb. 9 24/24 *at Nevada ot-L 66-70 L1 18-6 7-4 LeDee - 20 Parrish - 10 Parrish, Trammell - 4 11,394 Feb. 13 *COLORADO STATE *NEW MEXICO ***** **** **** **** **** </td <td>Feb. 3</td> <td>rv/rv</td> <td>*UTAH STATE</td> <td>W</td> <td>81-67</td> <td>W1</td> <td>17-5</td> <td>6-3</td> <td>LeDee, Pal - 16</td> <td>LeDee - 9</td> <td>Butler - 4</td> <td>12,414</td>	Feb. 3	rv/rv	*UTAH STATE	W	81-67	W1	17-5	6-3	LeDee, Pal - 16	LeDee - 9	Butler - 4	12,414
Feb. 13 *COLORADO STATE Feb. 16 *NEW MEXICO Feb. 20 *at Utah State Feb. 24 *at Fresno State Feb. 27 *SAN JOSE STATE March 5 *at UNLV March 9 *BOISE STATE March 14 +MW Quarterfinal March 15 +MW Semifinal	Feb. 6	24/24	*at Air Force	W	77-64	W2	18-5	7-3	Waters - 15	LeDee - 9	Trammell - 4	1,556
Feb. 16 *NEW MEXICO Feb. 20 *at Utah State Feb. 24 *at Fresno State Feb. 27 *SAN JOSE STATE March 5 *at UNLV March 9 *BOISE STATE March 14 +MW Quarterfinal March 15 +MW Semifinal	Feb. 9	24/24	*at Nevada	ot-L	66-70	Ll	18-6	7-4	LeDee - 20	Parrish - 10	Parrish, Trammell - 4	11,394
Feb. 20 *at Utah State Feb. 24 *at Fresno State Feb. 27 *SAN JOSE STATE March 5 *at UNLV March 9 *BOISE STATE March 14 +MW Quarterfinal March 15 +MW Semifinal	Feb. 13		*COLORADO STATE									
Feb. 24 *at Fresno State Feb. 27 *SAN JOSE STATE March 5 *at UNLV March 9 *BOISE STATE March 14 +MW Quarterfinal March 15 +MW Semifinal			*NEW MEXICO									
Feb. 27 *SAN JOSE STATE March 5 *at UNLV March 9 *BOISE STATE March 14 +MW Quarterfinal March 15 +MW Semifinal	Feb. 20		*at Utah State									
March 5 *at UNLV March 9 *BOISE STATE March 14 +MW Quarterfinal March 15 +MW Semifinal	Feb. 24		*at Fresno State									
March 9 *BOISE STATE March 14 +MW Quarterfinal March 15 +MW Semifinal	Feb. 27		*SAN JOSE STATE									
March 14 +MW Quarterfinal March 15 +MW Semifinal	March 5		*at UNLV									
March 15 +MW Semifinal	March 9		*BOISE STATE									
	March 14		+MW Quarterfinal									
March 16 +MW Championship	March 15		+MW Semifinal									
	March 16		+MW Championship									

Caps denotes home game. # - Continental Tires Main Event (Las Vegas, Maui). ^ - SoCal Showcase (San Juan Capistrano, Calif.). * — Mountain West Game. + - Mountain West Men's Basketball Championship (Thomas & Mack Center; Las Vegas, Nevada). SDSU NR - San Diego State national ranking (Associated Press and USA Today coaches polls at game time). Time to the right of opponent name indicates time remaining on a game-winning shot. D - Indicates game played during the afternoon.

Record/Attendance Summary

	G	W-L	Total	Average	High
Home	11	11-0	135,898	12,354	12,414 - 9 times; last: vs. Utah State (Feb. 3)
Mountain West	5	5-0	62,070	12,414	12,414 - 5 times, last vs. Utah State (Feb. 3)
Away	10	4-6	85,455	8,546	15,689 at Brigham Young (Nov. 10)
Mountain West	6	2-4	52,484	8,747	15,437 at New Mexico (Jan. 13)
Neutral	3	3-0	6,664	2,221	2,307 vs. Saint Mary's (Nov. 17)
Total	24	18-6	227,462	9,478	15,689 at Brigham Young (Nov. 10)
Mountain West	11	7.4	114 209	10 383	15.437 at New Mexico (Jan. 13)

Win/Loss Marain

/	,		- J																										
	1	2	3	4	5	6	7	8	9	10	11	12	13	14	15	16	17	18	19	20	21	22	25	26	27	34	=<3	=<5	=<10
Win	2		2						1	1	1	2	1	2		1				1			1	1	1	1	4	4	6
Loss	1			1		1		1	1									- 1									1	2	5

SEASON STATISTICS

OPPONENTS

SAN DIEGO STATE

OPPONENTS

766

399

345

405

390

823

Record: 18-6 (Home: 11-0, Away: 4-6, Neutral: 3-0)

							TOTAL			3-PTS						REBO	UNDS									
No.	Player	GP	GS	Min	Avg	FG	FGA	Pct	3FG	FGA	Pct	FT	FTA	Pct	Off	Def	Tot	Avg	PF	FO	Α	TO	Blk	Stl	Pts	Avg
13	LEDEE, Jaedon	23	23	749	32.6	156	284	.549	12	31	.387	136	184	.739	74	123	197	8.6	51	0	35	58	12	28	460	20.0
14	WATERS, Reese	24	22	681	28.4	94	214	.439	40	93	.430	51	55	.927	7	84	91	3.8	34	0	30	21	6	18	279	11.6
03	PARRISH, Micah	24	23	670	27.9	83	198	.419	34	105	.324	46	63	.730	20	79	99	4.1	73	3	44	24	10	31	246	10.3
05	BUTLER, Lamont	24	24	648	27.0	86	196	.439	21	67	.313	30	60	.500	11	41	52	2.2	56	2	76	33	4	34	223	9.3
12	TRAMMELL, Darrion	22	5	570	25.9	59	151	.391	21	71	.296	38	48	.792	10	38	48	2.2	30	0	54	24	2	21	177	8.0
25	SAUNDERS, Elijah	24	21	499	20.8	52	124	.419	21	69	.304	23	24	.958	31	65	96	4.0	47	0	25	22	7	15	148	6.2
04	PAL, Jay	24	1	371	15.5	37	75	.493	9	23	.391	39	51	.765	25	59	84	3.5	44	0	16	29	22	6	122	5.1
21	BYRD, Miles	21	0	291	13.9	29	79	.367	13	50	.260	17	20	.850	6	46	52	2.5	32	0	14	17	8	18	88	4.2
40	HEIDE, Miles	24	1	225	9.4	25	38	.658	0	3	.000	5	15	.333	30	25	55	2.3	34	0	3	12	11	5	55	2.3
08	LAWIN, Cam	5	0	15	3.0	2	6	.333	1	4	.250	1	2	.500	0	1	1	0.2	0	0	1	0	0	0	6	1.2
10	DAVIS, BJ	8	0	56	7.0	1	12	.083	1	10	.100	5	7	.714	0	4	4	0.5	10	0	1_	3	1	2	8	1.0
11	JOHNSON, Demarshay	_11_	0	64	5.8	3	6	.500	0	0	.000	0	3	.000	5	8	13	1.2	10	0	1_	3	3	3	6	0.5
02	ALGER, Cade	5	0	15	3.0	0	5	.000	0	2	.000	2	2	1.000	1	1	2	0.4	1	0	1	2	0	0	2	0.4
24	SCHWARZ, Ryan	4	0	14	3.5	0	4	.000	0	3	.000	0	0	.000	0	2	2	0.5	0	0	0	3	0	0	0	0.0
32	LOPEZ, Desai	2	0	7	3.5	0	1	.000	0	0	.000	0	0	.000	0	1	1	0.5	0	0	0	1_	0	0	0	0.0
	TEAM														39	48	87	3.6	0			17			0	
SAN	DIEGO STATE	24				627	1393	.450	173	531	.326	393	534	.736	259	625	884	36.8	422	5	301	269	86	181	1820	75.8
OPP	ONENTS	24				565	1376	.411	174	573	.304	311	441	.705	234	563	797	33.2	462	14	285	314	66	146	1615	67.3
	DE DV DEDIGDS							.																		
	RE BY PERIODS:		1st		2nd		<u>OT</u>	<u>Total</u>																		
SAN	DIEGO STATE		883		903		34	-1,820																		

Mountain West: 7-4 (Home: 5-0, Away: 2-4)

-1,615

-810

-745

10

26

							TOTAL		REBO	OUNDS																
No.	Player	GP	GS	Min	Avg	FG	FGA	Pct	3FG	FGA	Pct	FT	FTA	Pct	Off	Def	Tot	Avg	PF	FO	Α	TO	Blk	Stl	Pts	Avg
13	LEDEE, Jaedon	-11	11	368	33.5	68	127	.535	3	10	.300	63	88	.716	31	56	87	7.9	26	0	17	35	4	15	202	18.4
05	BUTLER, Lamont	-11	11	308	28.0	45	90	.500	10	30	.333	20	32	.625	6	20	26	2.4	23	1	31	15	0	17	120	10.9
03	PARRISH, Micah	11	10	291	26.5	38	92	.413	14	53	.264	24	27	.889	10	32	42	3.8	36	2	16	10	6	9	114	10.4
14	WATERS, Reese	-11	10	288	26.2	34	84	.405	17	42	.405	8	- 11	.727	5	33	38	3.5	17	0	9	9	2	5	93	8.5
12	TRAMMELL, Darrion	10	4	282	28.2	31	71	.437	8	27	.296	14	17	.824	7	19	26	2.6	19	0	24	10	1	10	84	8.4
04	PAL, Jay	-11	1	201	18.3	16	36	.444	5	14	.357	26	34	.765	14	39	53	4.8	22	0	6	19	15	5	63	5.7
25	SAUNDERS, Elijah	-11	8	197	17.9	19	48	.396	10	33	.303	8	8	1.000	14	21	35	3.2	16	0	10	10	2	6	56	5.1
21	BYRD, Miles	-11	0	161	14.6	16	41	.390	8	24	.333	9	10	.900	3	23	26	2.4	15	0	6	8	6	8	49	4.5
40	HEIDE, Miles	-11	0	90	8.2	- 11	13	.846	0	1	.000	4	- 11	.364	9	8	17	1.5	19	0	0	4	4	1	26	2.4
10	DAVIS, BJ	2	0	13	6.5	0	2	.000	0	1	.000	1	3	.333	0	2	2	1.0	3	0	0	0	1	0	1	0.5
11	JOHNSON, Demarshay	5	0	16	3.2	1	2	.500	0	0	.000	0	0	.000	0	0	0	0.0	1	0	0	0	1	0	2	0.4
24	SCHWARZ, Ryan	2	0	3	1.5	0	1	.000	0	1	.000	0	0	.000	0	1	1	0.5	0	0	0	0	0	0	0	0.0
08	LAWIN, Cam	1	0	4	4.0	0	1	.000	0	1	.000	0	0	.000	0	1	1	1.0	0	0	0	0	0	0	0	0.0
02	ALGER, Cade	2	0	3	1.5	0	0	.000	0	0	.000	0	0	.000	0	0	0	0.0	0	0	0	1	0	0	0	0.0
	TEAM														14	21	35	3.2	0			7			0	
SAN	DIEGO STATE	11				279	608	.459	75	237	.316	177	241	.734	113	276	389	35.4	197	3	119	128	42	76	810	73.6
OPP	ONENTS	11				261	610	.428	78	245	.318	145	219	.662	105	239	344	31.3	214	8	129	139	33	71	745	67.7
SCO	RE BY PERIODS:		<u>1st</u>		2nd		<u>0T</u>	<u>Total</u>																		

HOME/AWAY STATISTICS

Home: 11-0

							TOTAL			3-PTS						REBO	UNDS									
No.	Player	GP	GS M	in	Avg	FG	FGA	Pct	3FG	FGA	Pct	FT	FTA	Pct	Off	Def	Tot	Avg	PF	FO	Α	TO	Blk	Stl	Pts	Avg
13	LEDEE, Jaedon	10	10 2	99	29.9	69	112	.616	6	15	.400	54	76	.711	26	58	84	8.4	20	0	10	25	6	18	198	19.8
03	PARRISH, Micah	-11	10 3	00	27.3	44	95	.463	17	50	.340	17	25	.680	9	36	45	4.1	30	0	22	8	6	17	122	11.1
05	BUTLER, Lamont	11	11 3	10	28.2	44	95	.463	9	36	.250	17	30	.567	3	20	23	2.1	20	0	40	- 11	3	17	114	10.4
14	WATERS, Reese	11	10 2	79	25.4	37	95	.389	15	41	.366	20	22	.909	5	34	39	3.5	13	0	16	11	0	6	109	9.9
12	TRAMMELL, Darrion	9	2 2	24	24.9	25	57	.439	8	24	.333	23	28	.821	6	13	19	2.1	14	0	19	- 11	0	12	81	9.0
04	PAL, Jay	11	1 18	33	16.6	24	40	.600	8	16	.500	23	30	.767	11	34	45	4.1	21	0	10	21	10	2	79	7.2
25	SAUNDERS, Elijah	-11	10 2	18	19.8	24	62	.387	10	37	.270	10	10	1.000	14	27	41	3.7	17	0	13	8	1	5	68	6.2
21	BYRD, Miles	10	0 1	31	13.1	- 11	30	.367	6	20	.300	9	10	.900	3	23	26	2.6	- 11	0	7	12	6	7	37	3.7
40	HEIDE, Miles	-11	1 10)5	9.5	8	17	.471	0	2	.000	3	8	.375	20	18	38	3.5	18	0	2	6	8	4	19	1.7
10	DAVIS, BJ	5	0	48	9.6	1	12	.083	1	10	.100	5	6	.833	0	4	4	0.8	9	0	1	3	1	2	8	1.6
08	LAWIN, Cam	4	0	14	3.5	2	6	.333	1	4	.250	1	2	.500	0	1	1	0.3	0	0	1	0	0	0	6	1.5
11	JOHNSON JR., Demarsh	ay 8	0 .	57	7.1	3	4	.750	0	0	.000	0	3	.000	4	7	- 11	1.4	10	0	1	3	3	3	6	0.8
02	ALGER, Cade	3	0	12	4.0	0	5	.000	0	2	.000	2	2	1.000	1	1	2	0.7	1	0	1	1	0	0	2	0.7
24	SCHWARZ, Ryan	3	0	13	4.3	0	3	.000	0	2	.000	0	0	.000	0	1	1	0.3	0	0	0	3	0	0	0	0.0
32	LOPEZ, Desai	2	0	7	3.5	0	1	.000	0	0	.000	0	0	.000	0	1	1	0.5	0	0	0	1	0	0	0	0.0
	TEAM														22	22	44	4.0	0			9			0	
SAN	DIEGO STATE	11				292	634	.461	81	259	.313	184	252	.730	124	300	424	38.5	184	0	143	133	44	93	849	77.2
OPP	ONENTS	11				239	619	.386	74	259	.286	110	158	.696	93	245	338	30.7	217	7	111	161	26	66	662	60.2

 SCORE BY PERIODS:
 1st
 2nd
 Total

 SAN DIEGO STATE
 432
 417
 -849

 OPPONENTS
 321
 341
 -662

SAN DIEGO STATE

OPPONENTS

Away/Neutral: 7-6 (Away: 4-6, Neutral: 3-0)

							TOTAL			3-PTS						REBO	UNDS									
No.	Player	GP	GS	Min	Avg	FG	FGA	Pct	3FG	FGA	Pct	FT	FTA	Pct	Off	Def	Tot	Avg	PF	FO	Α	TO	Blk	Stl	Pts	Avg
13	LEDEE, Jaedon	13	13	450	34.6	87	172	.506	6	16	.375	82	108	.759	48	65	113	8.7	31	0	25	33	6	10	262	20.2
14	WATERS, Reese	13	12	402	30.9	57	119	.479	25	52	.481	31	33	.939	2	50	52	4.0	21	0	14	10	6	12	170	13.1
03	PARRISH, Micah	13	13	370	28.5	39	103	.379	17	55	.309	29	38	.763	11	43	54	4.2	43	3	22	16	4	14	124	9.5
05	BUTLER, Lamont	13	13	338	26.0	42	101	.416	12	31	.387	13	30	.433	8	21	29	2.2	36	2	36	22	1	17	109	8.4
12	TRAMMELL, Darrion	13	3	346	26.6	34	94	.362	13	47	.277	15	20	.750	4	25	29	2.2	16	0	35	13	2	9	96	7.4
25	SAUNDERS, Elijah	13	11	281	21.6	28	62	.452	11	32	.344	13	14	.929	17	38	55	4.2	30	0	12	14	6	10	80	6.2
21	BYRD, Miles	11	0	160	14.5	18	49	.367	7	30	.233	8	10	.800	3	23	26	2.4	21	0	7	5	2	11	51	4.6
04	PAL, Jay	13	0	188	14.5	13	35	.371	1	7	.143	16	21	.762	14	25	39	3.0	23	0	6	8	12	4	43	3.3
40	HEIDE, Miles	13	0	120	9.2	17	21	.810	0	1	.000	2	7	.286	10	7	17	1.3	16	0	1	6	3	1	36	2.8
08	LAWIN, Cam	1	0	1	1.0	0	0	.000	0	0	.000	0	0	.000	0	0	0	0.0	0	0	0	0	0	0	0	0.0
11	JOHNSON, Demarshay	3	0	7	2.3	0	2	.000	0	0	.000	0	0	.000	1	1	2	0.7	0	0	0	0	0	0	0	0.0
02	ALGER, Cade	2	0	3	1.5	0	0	.000	0	0	.000	0	0	.000	0	0	0	0.0	0	0	0	1	0	0	0	0.0
24	SCHWARZ, Ryan	1	0	1	1.0	0	1	.000	0	1	.000	0	0	.000	0	1	1	1.0	0	0	0	0	0	0	0	0.0
10	DAVIS, BJ	3	0	8	2.7	0	0	.000	0	0	.000	0	1	.000	0	0	0	0.0	1	0	0	0	0	0	0	0.0
	TEAM														17	26	43	3.3	0			8			0	
SAN	DIEGO STATE	13				335	759	.441	92	272	.338	209	282	.741	135	325	460	35.4	238	5	158	136	42	88	971	74.7
OPP	ONENTS	13				326	757	.431	100	314	.318	201	283	.710	141	318	459	35.3	245	7	174	153	40	80	953	73.3
SCO	RE BY PERIODS:		<u>1st</u>		<u>2nd</u>		<u> </u>	<u>Total</u>	ļ																	

34

-971

-953

451

445

486

482

WIN/LOSS STATISTICS

OPPONENTS

209

10

-457

Wins: 18

							TOTAL			3-PTS						REBO	UNDS									
No.	Player	GP	GS	Min	Avg	FG	FGA	Pct	3FG	FGA	Pct	FT	FTA	Pct	Off	Def	Tot	Avg	PF	FO	Α	TO	Blk	Stl	Pts	Avg
13	LEDEE, Jaedon	17	17	541	31.8	118	209	.565	10	24	.417	108	148	.730	56	96	152	8.9	39	0	26	35	10	23	354	20.8
14	WATERS, Reese	18	16	502	27.9	71	160	.444	30	71	.423	41	44	.932	6	58	64	3.6	21	0	25	16	3	12	213	11.8
03	PARRISH, Micah	18	17	508	28.2	69	151	.457	26	73	.356	36	49	.735	14	53	67	3.7	48	0	37	16	9	26	200	11.1
05	BUTLER, Lamont	18	18	479	26.6	67	148	.453	14	49	.286	23	45	.511	7	35	42	2.3	37	0	56	22	4	26	171	9.5
12	TRAMMELL, Darrion	16	4	411	25.7	39	104	.375	16	49	.327	30	38	.789	6	27	33	2.1	23	0	40	14	2	16	124	7.8
25	SAUNDERS, Elijah	18	16	380	21.1	41	97	.423	18	56	.321	21	22	.955	24	52	76	4.2	34	0	20	17	7	9	121	6.7
04	PAL, Jay	18	1	282	15.7	32	62	.516	9	19	.474	30	40	.750	23	48	71	3.9	31	0	13	24	17	3	103	5.7
21	BYRD, Miles	16	0	214	13.4	19	54	.352	9	37	.243	13	15	.867	5	36	41	2.6	20	0	12	14	7	11	60	3.8
40	HEIDE, Miles	18	1	170	9.4	19	31	.613	0	3	.000	3	9	.333	26	22	48	2.7	24	0	3	8	9	4	41	2.3
08	LAWIN, Cam	5	0	15	3.0	2	6	.333	1	4	.250	1	2	.500	0	1	1	0.2	0	0	1	0	0	0	6	1.2
10	DAVIS, BJ	7	0	52	7.4	1	12	.083	1	10	.100	5	7	.714	0	4	4	0.6	10	0	1	3	1	2	8	1.1
11	JOHNSON JR., Demarsho	ıy 9	0	60	6.7	3	5	.600	0	0	.000	0	3	.000	4	7	- 11	1.2	10	0	1	3	3	3	6	0.7
02	ALGER, Cade	5	0	15	3.0	0	5	.000	0	2	.000	2	2	1.000	1	1	2	0.4	1	0	1	2	0	0	2	0.4
24	SCHWARZ, Ryan	4	0	14	3.5	0	4	.000	0	3	.000	0	0	.000	0	2	2	0.5	0	0	0	3	0	0	0	0.0
32	LOPEZ, Desai	2	0	7	3.5	0	1	.000	0	0	.000	0	0	.000	0	1	1	0.5	0	0	0	1	0	0	0	0.0
	TEAM														33	38	71	3.9	0			15			0	
SAN	DIEGO STATE	18				481	1049	.459	134	400	.335	313	424	.738	205	481	686	38.1	298	0	236	193	72	135	1409	78.3
OPP	ONENTS	18				411	1037	.396	130	439	.296	206	289	.713	170	404	574	31.9	351	12	204	239	40	101	1158	64.3
	RE BY PERIODS:		<u>l st</u>		<u>2nd</u>		<u>0T</u>	<u>Total</u>																		
	DIEGO STATE		703		678		28	-1,409																		
OPPO	NENTS		557		585		16	-1,158																		

Losses: 6

							TOTAL			3-PTS						REBO	UNDS									
No.	Player	GP	GS	Min	Avg	FG	FGA	Pct	3FG	FGA	Pct	FT	FTA	Pct	Off	Def	Tot	Avg	PF	FO	Α	TO	Blk	Stl	Pts	Avg
13	LEDEE, Jaedon	6	6	208	34.7	38	75	.507	2	7	.286	28	36	.778	18	27	45	7.5	12	0	9	23	2	5	106	17.7
14	WATERS, Reese	6	6	179	29.8	23	54	.426	10	22	.455	10	11	.909	1	26	27	4.5	13	0	5	5	3	6	66	11.0
12	TRAMMELL, Darrion	6	1	159	26.5	20	47	.426	5	22	.227	8	10	.800	4	- 11	15	2.5	7	0	14	10	0	5	53	8.8
05	BUTLER, Lamont	6	6	169	28.2	19	48	.396	7	18	.389	7	15	.467	4	6	10	1.7	19	2	20	-11	0	8	52	8.7
03	PARRISH, Micah	6	6	162	27.0	14	47	.298	8	32	.250	10	14	.714	6	26	32	5.3	25	3	7	8	1	5	46	7.7
21	BYRD, Miles	5	0	77	15.4	10	25	.400	4	13	.308	4	5	.800	1	10	- 11	2.2	12	0	2	3	1	7	28	5.6
25	SAUNDERS, Elijah	6	5	119	19.8	11	27	.407	3	13	.231	2	2	1.000	7	13	20	3.3	13	0	5	5	0	6	27	4.5
04	PAL, Jay	6	0	89	14.8	5	13	.385	0	4	.000	9	11	.818	2	11	13	2.2	13	0	3	5	5	3	19	3.2
40	HEIDE, Miles	6	0	55	9.2	6	7	.857	0	0	.000	2	6	.333	4	3	7	1.2	10	0	0	4	2	11	14	2.3
11	JOHNSON, Demarshay	2	0	4	2.0	0	1	.000	0	0	.000	0	0	.000	1	1	2	1.0	0	0	0	0	0	0	0	0.0
10	DAVIS, BJ	1	0	4	4.0	0	0	.000	0	0	.000	0	0	.000	0	0	0	0.0	0	0	0	0	0	0	0	0.0
	TEAM														6	10	16	2.7	0			2			0	
SAN	DIEGO STATE	6				146	344	.424	39	131	.298	80	110	.727	54	144	198	33.0	124	5	65	76	14	46	411	68.5
OPP	ONENTS	6				154	339	.454	44	134	.328	105	152	.691	64	159	223	37.2	111	2	81	75	26	45	457	76.2
SCO	RE BY PERIODS:		1 st		2nd		ОТ	Total																		
SAN I	DIEGO STATE		180		225		6	-411																		

2023 CONTINENTAL TIRE MAIN EVENT

Record: 2-0 (Neutral: 2-0)

							TOTAL			3-PTS						REBO	UNDS									
No.	Player	GP	GS	Min	Avg	FG	FGA	Pct	3FG	FGA	Pct	FT	FTA	Pct	Off	Def	Tot	Avg	PF	FO	Α	TO	Blk	Stl	Pts	Avg
13	LEDEE, Jaedon	2	2	77	38.5	20	37	.541	1	3	.333	18	23	.783	12	13	25	12.5	5	0	5	3	1	3	59	29.5
14	WATERS, Reese	2	2	70	35.0	10	20	.500	4	9	.444	8	8	1.000	0	4	4	2.0	4	0	4	1	1	1	32	16.0
03	PARRISH, Micah	2	2	68	34.0	6	14	.429	3	7	.429	- 11	12	.917	0	6	6	3.0	4	0	7	3	1	3	26	13.0
25	SAUNDERS, Elijah	2	2	59	29.5	6	- 11	.545	3	4	.750	5	6	.833	5	8	13	6.5	5	0	1	3	5	1	20	10.0
05	BUTLER, Lamont	2	2	54	27.0	6	15	.400	1	3	.333	2	8	.250	3	3	6	3.0	5	0	7	2	1	5	15	7.5
04	PAL, Jay	2	0	12	6.0	3	8	.375	0	0	.000	1	2	.500	2	1	3	1.5	1	0	1	0	0	0	7	3.5
21	BYRD, Miles	2	0	21	10.5	3	6	.500	1	4	.250	0	1	.000	1	3	4	2.0	4	0	5	0	1	2	7	3.5
12	TRAMMELL, Darrion	2	0	39	19.5	2	9	.222	2	6	.333	1	3	.333	0	5	5	2.5	2	0	8	1	0	0	7	3.5
40	HEIDE, Miles	2	0	21	10.5	3	5	.600	0	0	.000	0	1	.000	4	2	6	3.0	3	0	0	0	1	0	6	3.0
10	DAVIS, BJ	1	0	1	1.0	0	0	.000	0	0	.000	0	0	.000	0	0	0	0.0	0	0	0	0	0	0	0	0.0
08	LAWIN, Cam	1	0	1	1.0	0	0	.000	0	0	.000	0	0	.000	0	0	0	0.0	0	0	0	0	0	0	0	0.0
02	ALGER, Cade	1	0	2	2.0	0	0	.000	0	0	.000	0	0	.000	0	0	0	0.0	0	0	0	1	0	0	0	0.0
	TEAM														3	7	10	5.0	0			3			0	
SAN	DIEGO STATE	2				59	125	.472	15	36	.417	46	64	.719	30	52	82	41.0	33	0	38	17	11	15	179	89.5
OPP	ONENTS	2				57	129	.442	13	47	.277	24	35	.686	24	44	68	34.0	44	2	37	23	5	10	151	75.5

 SCORE BY PERIODS:
 1st
 2nd
 OT
 Total

 SAN DIEGO STATE
 77
 87
 15
 -179

 OPPONENTS
 73
 66
 12
 -151

2023 SOCAL SHOWCASE

Record: 1-0 (Neutral: 1-0)

						TOTAL			3-PTS						REBO	UNDS									
No.	Player	GP GS	Min	Avg	FG	FGA	Pct	3FG	FGA	Pct	FT	FTA	Pct	Off	Def	Tot	Avg	PF	FO	Α	TO	Blk	Stl	Pts	Avg
14	WATERS, Reese	1 1	40	40.0	6	- 11	.545	2	3	.667	10	10	1.000	0	7	7	7.0	0	0	0	1	0	2	24	24.0
13	L <u>E</u> DEE, Jaedon	1 1	42	42.0	6	13	.462	0	2	.000	7	10	.700	2	5	7	7.0	3	0	2	0	1	1	19	19.0
12	TRAMMELL, Darrion	1 0	30	30.0	2	7	.286	1	5	.200	4	4	1.000	0	3	3	3.0	0	0	1	1	0	2	9	9.0
03	PARRISH, Micah	1 1	34	34.0	3	9	.333	1	1	1.000	1	3	.333	0	3	3	3.0	3	0	1	0	0	2	8	8.0
25	SAUNDERS, Elijah	1 1	30	30.0	2	6	.333	1	3	.333	2	2	1.000	1	4	5	5.0	4	0	2	0	0	0	7	7.0
21	BYRD, Miles	1 0	13	13.0	0	4	.000	0	4	.000	4	4	1.000	0	3	3	3.0	1	0	0	1	0	0	4	4.0
04	PAL, Jay	1 0	- 11	11.0	0	1	.000	0	0	.000	2	2	1.000	3	0	3	3.0	1	0	0	2	0	0	2	2.0
40	HEIDE, Miles	1 0	7	7.0	1	1	1.000	0	0	.000	0	0	.000	0	0	0	0.0	0	0	0	0	0	0	2	2.0
05	BUTLER, Lamont	1 1	18	18.0	0	5	.000	0	1_	.000	1	2	.500	1	3	4	4.0	3	0	1	0	0	1	1	1.0
	TEAM													0	3	3	3.0	0			0			0	
SAN	DIEGO STATE	1			20	57	.351	5	19	.263	31	37	.838	7	31	38	38.0	15	0	7	5	1	8	76	76.0
<u>OPP</u>	ONENTS	1			23	72	.319	9	38	.237	12	18	.667	21	31	52	52.0	25	_1_	7	14	_1_	3	67	<u>67.0</u>

 SCORE BY PERIODS:
 1st
 2nd
 OT
 Total

 SAN DIEGO STATE
 39
 24
 13
 -76

 OPPONENTS
 34
 29
 4
 -67

QUADRANT 1 & 2 GAMES

Record: 7-6 (Home: 3-0, Away: 2-6, Neutral: 2-0)

							TOTAL			3-PTS						REBO	UNDS									
No.	Player	GP	GS	Min	Avg	FG	FGA	Pct	3FG	FGA	Pct	FT	FTA	Pct	Off	Def	Tot	Avg	PF	FO	Α	TO	Blk	Stl	Pts	Avg
13	LEDEE, Jaedon	12	12	419	34.9	82	158	.519	6	14	.429	66	87	.759	41	67	108	9.0	27	0	21	40	6	13	236	19.7
14	WATERS, Reese	13	12	394	30.3	51	117	.436	21	49	.429	33	37	.892	6	55	61	4.7	21	0	14	8	5	-11	156	12.0
03	PARRISH, Micah	13	12	366	28.2	38	107	.355	18	62	.290	31	38	.816	15	44	59	4.5	43	3	21	15	5	14	125	9.6
12	TRAMMELL, Darrion	12	3	317	26.4	35	93	.376	13	47	.277	20	26	.769	5	23	28	2.3	14	0	32	17	1	7	103	8.6
05	BUTLER, Lamont	13	13	357	27.5	38	101	.376	10	30	.333	14	33	.424	9	18	27	2.1	37	2	41	19	1	19	100	7.7
25	SAUNDERS, Elijah	13	11	281	21.6	31	65	.477	12	33	.364	7	8	.875	17	33	50	3.8	28	0	10	13	5	8	81	6.2
04	PAL, Jay	13	1	205	15.8	22	42	.524	5	12	.417	20	28	.714	13	30	43	3.3	21	0	6	- 11	9	4	69	5.3
21	BYRD, Miles	11	0	163	14.8	19	48	.396	7	26	.269	8	10	.800	4	22	26	2.4	21	0	7	9	5	13	53	4.8
40	HEIDE, Miles	13	1	120	9.2	12	17	.706	0	1	.000	3	- 11	.273	12	11	23	1.8	19	0	1	7	6	1	27	2.1
11	JOHNSON, Demarshay	3	0	20	6.7	1	3	.333	0	0	.000	0	0	.000	1	1	2	0.7	4	0	1	2	0	0	2	0.7
08	LAWIN, Cam	1	0	1	1.0	0	0	.000	0	0	.000	0	0	.000	0	0	0	0.0	0	0	0	0	0	0	0	0.0
02	ALGER, Cade	1	0	2	2.0	0	0	.000	0	0	.000	0	0	.000	0	0	0	0.0	0	0	0	1	0	0	0	0.0
10	DAVIS, BJ	2	0	5	2.5	0	0	.000	0	0	.000	0	0	.000	0	0	0	0.0	0	0	0	0	0	0	0	0.0
	TEAM														20	23	43	3.3	0			8			0	
SAN	DIEGO STATE	13				329	751	.438	92	274	.336	202	278	.727	143	327	470	36.2	235	5	154	150	43	90	952	73.2
OPP	ONENTS	13				330	754	.438	91	296	.307	181	264	.686	131	312	443	34.1	243	6	179	153	45	89	932	71.7

SCOKE BY PERIODS:	l st	2nd	OI	lotal
SAN DIEGO STATE	438	493	21	-952
OPPONENTS	434	476	22	-932

TEAM GAME-BY-GAME

at (17/15) SDSU	12 5 7 2 11 3 6 2 11 3 12 4 5 7 3 3	28-37 65 33-41 74 47-41 88 39-37 76 34-45 79 33-21 54 43-42-15 100
at Brigham Young 11/10 26-61 .426 10-27 .370 12-16 .750 12-30 42 19 13 14 at (rv/rv) SDSU H 28-58 .483 9-24 .375 23-30 .767 12-22 34 19 20 18 Long Beach State 11/14 27-54 .500 7-17 .412 15-20 .750 3-21 24 25 10 18 (rv/rv) SDSU N 29-56 .518 6-14 .429 15-23 .652 13-27 40 14 19 9 vs. (rv/rv) Saint Mary's 11/17 21-61 .344 6-24 .250 6-14 .429 16-17 33 17 10 10 (rv/rv) SDSU N 30-69 .435 9-22 .409 31-41 .756 17-25 42 19 19 8 vs. Washington 11/19 36-68 .529 7-23 .304 18-21 .857 8-27 35 27 27 13	6 2 11 3 12 4 5 7 3 3 10 4 7 2	33-41 74 47-41 88 39-37 76 34-45 79 33-21 54 43-42-15 100
Long Beach State 11/14 27-54 .500 7-17 .412 15-20 .750 3-21 24 25 10 18 (rv/rv) SDSU N 29-56 .518 6-14 .429 15-23 .652 13-27 40 14 19 9 vs. (rv/rv) Saint Mary's 11/17 21-61 .344 6-24 .250 6-14 .429 16-17 33 17 10 10 (rv/rv) SDSU N 30-69 .435 9-22 .409 31-41 .756 17-25 42 19 19 8 vs. Washington 11/19 36-68 .529 7-23 .304 18-21 .857 8-27 35 27 27 13 (rv/rv) SDSU N 20-57 .351 5-19 .263 31-37 .838 7-31 38 15 7 5	12 4 5 7 3 3 10 4 7 2	39-37 76 34-45 79 33-21 54 43-42-15 100
vs. (rv/rv) Saint Mary's 11/17 21-61 .344 6-24 .250 6-14 .429 16-17 33 17 10 10 (rv/rv) SDSU N 30-69 .435 9-22 .409 31-41 .756 17-25 42 19 19 8 vs. Washington 11/19 36-68 .529 7-23 .304 18-21 .857 8-27 35 27 27 13 (rv/rv) SDSU N 20-57 .351 5-19 .263 31-37 .838 7-31 38 15 7 5	3 3 10 4 7 2	33-21 54 43-42-15 100
vs. Washington 11/19 36-68 .529 7-23 .304 18-21 .857 8-27 35 27 27 13 (rv/rv) SDSU N 20-57 .351 5-19 .263 31-37 .838 7-31 38 15 7 5	7 2	
		40-45-12 97
• • • • • • • • • • • • • • • • • • •	8 1 3 1	39-24-13 76 34-29-4 67
at (rv/rv) SDSU H 26-57 .456 8-25 .320 11-16 .688 12-33 45 15 17 14 Point Loma Nazarene 11/27 17-58 .293 9-33 .273 8-9 .889 9-22 31 17 11 12	8 3 6 3	41-30 71 26-25 51
(rv/rv) SDSU A 26-63 .413 8-21 .381 3-4 .750 14-29 43 11 15 10 at UC San Diego 12/1 23-58 .397 10-29 .345 6-7 .857 5-23 28 10 12 4	2 4 5 4	30-33 63 31-31 62
(25/rv) SDSU A 25-62 .403 8-25 .320 15-24 .625 13-19 32 22 10 6 at Grand Canyon 12/5 24-50 .480 8-25 .320 23-31 .742 10-30 40 21 13 13	10 1 6 5	28-45 73 35-44 79
at (25/rv) SDSU H 18-47 .383 8-20 .400 19-22 .864 5-26 31 20 11 13 UC Irvine 12/9 23-57 .404 7-21 .333 9-15 .600 10-24 34 19 9 12	6 3 6 1	33-30 63 24-38 62
at (rv/rv) SDSU H 33-72 .458 7-23 .304 18-20 .900 19-31 50 14 12 13 Saint Katherine 12/19 19-58 .328 10-28 .357 9-9 1.000 5-20 25 16 10 18	8 4 4 2	52-39 91 22-35 57
at (rv/rv) SDSU H 27-60 .450 8-27 .296 12-19 .632 8-25 33 20 14 7 Stanford 12/21 20-49 .408 3-20 .150 17-19 .895 6-26 32 17 11 16	9 3 3 2	34-40 74 32-24 60
(rv/rv) SDSU A 32-64 .500 8-25 .320 12-16 .750 8-25 33 17 9 11 at (13/16) Gonzaga 12/29 25-59 .424 5-19 .263 19-25 .760 11-24 35 13 14 13	5 3 7 2	38-46 84 37-37 74
at (rv/rv) SDSU H 30-57 .526 5-22 .227 9-12 .750 8-31 39 13 13 12 Fresno State 1/3 19-55 .345 4-15 .267 5-15 .333 9-19 28 17 7 12	4 6 4 1	39-35 74 26-21 47
at (rv/rv) SDSU H 22-48 .458 5-16 .313 23-30 .767 11-27 38 17 8 17 UNLV 1/6 23-58 .397 8-30 .267 7-12 .583 11-17 28 24 10 14	9 3 7 3	35-37 72 25-36 61
(19/19) SDSU A 27-57 .474 6-18 .333 21-29 .724 13-24 37 19 10 8 at San Jose State 1/9 23-54 .426 9-27 .333 23-25 .920 8-20 28 23 13 10	4 4 3 0	42-39 81 41-37 78
(19/19) SDSU A 26-64 .406 7-22 .318 11-20 .550 8-29 37 22 15 13 at (rv/rv) New Mexico 1/13 30-68 .441 7-24 .292 21-31 .677 14-33 47 18 12 10	6 1 8 14	37-33 70 40-48 88
at (rv/24) SDSU H 22-53 .415 5-21 .238 22-34 .647 20-24 44 17 6 12 (rv/rv) Nevada 1/17 23-51 .451 6-23 .261 7-17 .412 7-18 25 25 11 14	8 3 8 3	38-33 71 24-35 59
(rv/24) SDSU A 22-51 .431 6-24 .250 16-19 .842 8-26 34 19 6 13 at (rv/) Boise State 1/20 22-56 .393 9-24 .375 14-20 .700 10-22 32 17 11 12	4 4 6 1	31-35 66 34-33 67
at (rv/rv) SDSU H 32-65 .492 8-30 .267 9-13 .692 6-23 29 15 13 2 Wyoming 1/23 23-57 .404 9-25 .360 10-11 .909 10-29 39 14 8 15	10 6 1 1	34-47 81 32-33 65
(rv/rv) SDSU A 27-60 .450 10-23 .435 7-7 1.000 12-19 31 16 14 15 at (rv/rv) Colorado State 1/30 28-52 .538 7-21 .333 16-22 .727 7-21 28 11 18 10	8 2 11 3	29-42 71 37-42 79

TEAM GAME-BY-GAME

Opponent	Site/Date	FG-FGA	Pct	3P-3PA	Pct	FT-FTA	Pct	Off-Def	Tot	PF	AT	TO	ST	BS	1st-2nd	Pts
at (rv/rv) SDSU	H	26-55	.473	9-20	.450	20-28	.714	12-27	39	13	10	11	8	5	42-39	81
(17/17) Utah State	2/3	25-61	.410	6-23	.261	11-13	.846	10-20	30	21	15	12		4	36-31	67
(24/24) SDSU	A	25-49	.510	11-22	.500	16-22	.727	9-20	29	19	14	9	8	5	45-32	77
at Air Force	2/6	21-46	457	10-20	.500	12-21	.571	8-17	25	19	10	14	7	2	20-44	64
(24/24) SDSU	A	20-49	.408	3-19	.158	23-27	.852	6-26	32	27	10	16	7	3	27-33-6	66
at Nevada	2/9	24-52	.462	3-13	.231	19-32	.594	11-23	34	25	14	16	8	1	30-30-10	70

INDIVIDUAL GAME-BY-GAME (POINTS/REBOUNDS/ASSISTS)

	0 Manaan	2 Cade	3 Micah	4 Jay	5 Lamout	8 Cam	10 BJ	11 Demarshav	12 Darrion	13 Jaedon	14 Reese	21 Miles	24 Rvan	25 Eliigh	32 Desai	40 Miles	42 Page
Opponent	Magoon Gwath	Alger	Parrish	Pal	Lamont Butler	Lawin	Davis	Johnson Jr.	Trammell	LeDee	Waters	Byrd	Schwarz	Saunders	Lopez	Heide	Ryan Radd
CAL STATE FULLERTON	INJ	INJ	17/6/3	3/1/1	8/4/7	0/0/1	0/0/0	0/2/0	INJ	27/10/1	15/3/3	1/3/2	0/0/0	9/5/1	DNP	3/5/0	DNP
at Brigham Young	DNT	DNT	5/6/1	2/2/1	9/0/3	DNP	0/0/0	INJ	7/1/0	21/7/1	15/4/2	INJ	DNP	6/4/2	DNT	0/1/0	DNT
LONG BEACH STATE	INJ	INJ	13/5/2	2/2/3	14/2/4	DNP	0/0/0	INJ	4/2/6	27/11/2	15/2/1	INJ	INJ	11/6/0	DNP	2/2/2	DNP
#vs. Saint Mary's	DNT	0/0/0	11/5/4	2/2/0	8/3/3	0/0/0	0/0/0	INJ	4/2/4	25/8/2	19/4/2	2/2/4	DNT	4/5/0	DNT	4/4/0	DNT
#vs. Washington	DNT	DNP	15/1/3	5/1/1	7/3/4	DNP	DNP	INJ	3/3/4	34/17/3	13/0/2	5/2/1	DNT	16/8/1	DNT	2/2/0	DNT
^vs. California	INJ	DNP	8/3/1	2/3/0	1/4/1	DNP	DNP	DNP	9/3/1	19/7/2	24/7/0	4/3/0	INJ	7/5/2	DNT	2/0/0	DNT
POINT LOMA NAZARENE	INJ	0/0/0	5/5/4	6/3/1	10/3/3	0/0/0	2/0/0	0/1/0	8/3/5	15/13/0	14/4/2	3/1/0	INJ	4/4/2	0/0/0	4/1/0	DNP
at UC San Diego	INJ	DNP	15/10/1	0/2/0	10/2/5	DNP	DNP	DNP	4/3/5	13/10/2	4/4/0	INJ	DNP	13/5/1	DNP	4/1/1	DNP
at Grand Canyon	INJ	DNT	10/3/1	2/2/1	6/1/6	DNP	DNP	0/2/0	11/1/1	24/10/0	11/4/1	2/3/0	DNP	5/2/0	DNT	2/1/0	DNT
UC IRVINE	INJ	INJ	14/5/3	15/4/2	2/1/2	DNP	DNP	2/0/1	10/2/1	INJ	11/12/1	2/0/0	DNP	7/4/2	DNP	0/3/0	DNP
SAINT KATHERINE	INJ	2/2/1	7/2/1	10/3/0	6/1/3	6/0/0	5/2/1	2/8/0	10/0/0	17/6/0	15/1/2	3/6/1	0/1/0	4/3/3	0/1/0	4/9/0	DNP
STANFORD	INJ	DNP	10/5/3	6/2/0	18/0/4	DNP	DNP	0/0/0	6/1/2	16/4/2	8/3/3	8/2/0	DNP	2/5/0	DNP	0/7/0	DNP
at Gonzaga	INJ	DNP	2/1/1	4/4/0	4/2/1	DNP	DNP	DNP	17/1/1	20/7/3	22/5/2	9/4/0	DNP	4/5/1	DNT	2/2/0	DNT
*FRESNO STATE	INJ	0/0/0	11/7/2	6/6/2	11/1/4	0/1/0	1/2/0	0/0/0	9/4/0	21/1/2	0/2/0	3/2/2	0/0/0	7/4/1	DNP	5/4/0	DNP
*UNLV	DND	DNP	14/2/0	7/6/0	5/0/3	DND	DNP	0/0/0	10/2/1	20/11/0	4/3/2	7/4/0	DNP	5/2/2	DNP	0/2/0	DNP
*at San Jose State	DND	DNP	13/1/3	10/9/0	16/2/1	DNT	DNP	DNP	0/0/2	31/10/2	7/1/1	0/3/0	DNP	2/5/1	DND	2/1/0	DNT
*at New Mexico	DND	DNP	6/5/1	4/4/0	7/0/5	DNT	DNP	DNP	12/2/3	15/6/4	6/9/0	13/3/0	DNT	5/4/2	DNT	2/2/0	DNT
*NEVADA	DND	DNP	8/3/2	8/10/0	10/4/3	DNP	DNP	DNP	DND	22/12/0	14/7/1	7/3/0	DNP	2/2/0	DNP	0/0/0	DNP
*at Boise State	DND	DNP	7/5/0	6/3/0	9/4/2	DNT	DNP	0/0/0	9/6/2	13/8/1	10/3/1	4/1/0	DNP	3/4/0	DNT	5/0/0	DNT
*WYOMING	DND	DNP	9/3/2	0/1/1	23/5/4	DNP	DNP	2/0/0	12/3/1	17/7/1	6/0/0	3/1/2	DNP	9/5/2	DNP	0/1/0	DND
*at Colorado State	DND	DNT	9/3/0	2/0/1	16/5/4	DNP	DNP	DNP	3/3/4	13/7/2	17/4/0	9/2/2	DNP	2/3/1	DNT	0/1/0	DNT
*UTAH STATE	DND	DNP	14/2/0	16/7/0	7/2/4	DNP	DNP	DNP	12/2/3	16/9/2	7/2/1	0/4/0	DNP	8/1/0	DNP	1/4/0	DND
*at Air Force	DND	DNP	14/1/2	1/5/2	11/3/1	DNT	0/0/0	0/0/0	6/2/4	17/9/2	15/4/2	3/1/0	0/1/0	7/2/1	DNT	6/0/0	DNT
*at Nevada	DNT	DNP	9/10/4	3/2/0	5/0/0	DNT	DNP	DNP	11/2/4	20/7/1	7/3/1	0/2/0	DNT	6/3/0	DNT	5/2/0	DNT
*COLORADO STATE																	

*NEW MEXICO

*at Utah State

*at Fresno State

*SAN JOSE STATE

*at UNLV

*BOISE STATE

+vs. (MWC-QF)

+vs. MWC-SF)

+vs. (MWC-CH)

Red indicates players started. CD — Did Not Play-Coach's Decision. DND - Did Not Dress. DNT - Did Not Travel. INJ — Did Not Play-Injured. SUSP - Suspension. Caps denotes home game. # - Continental Tires Main Event (T-Mobile Arena; Las Vegas, Nev.). ^ - SoCal Showcase (The Pavillion; San Juan Capistrano, Calif.). * - Mountain West Game. + - Mountain West Men's Basketball Championship (Thomas & Mack Center; Las Vegas, Nevada).

STARTING LINEUPS

F	F	G	G	G	W-L	Record As SDSU Starter	Season	Career*
LeDee	Saunders	Waters	Parrish	Butler	13-5	Lamont Butler	18-6	69-20
LeDee	Saunders	Trammell	Parrish	Butler	2-0	Miles Heide	1-0	1-0
Heide	Saunders	Waters	Parrish	Butler	1-0	Jaedon LeDee	17-6	18-6
LeDee	Pal	Waters	Trammell	Butler	1-0	Jay Pal	1-0	1-0
LeDee	Parrish	Waters	Trammell	Butler	1-1	Micah Parrish	17-6	18-6
						Elijah Saunders	16-5	16-5
						Darrion Trammell	3-1	34-9
						Reese Waters	16-6	16-6

^{* -} Aztec career

INDIVIDUAL SUPERLATIVES

Category	San Diego State	Opponent
Points Scored	34, Jaedon LeDee vs. Washington (11-19-23)	26, Jalen House, New Mexico* (1-13-24)
Field Goals	10 - 3x; last: Lamont Butler vs. Wyoming* (1-23-24)	9 - 2x; last: Jaylon Tyson, California (11-25-23)
Field Goals Attempted	20, Jaedon LeDee vs. Washington (11-19-23)	21, Jaylon Tyson, California (11-25-23)
Highest FG Percentage (min. 5 made)	1.000 (5-of-5), Jay Pal vs. Utah State* (2-3-24)	.833 (5-of-6), Beau Becker, Air Force* (2-6-24)
Highest FG Percentage (min. 10 made)	.714 (10-14), Lamont Butler vs. Wyoming* (1-23-24)	
3-Point Field Goals Made	5 - 2x; last: Reese Waters at Air Force* (2-6-24)	5 -3x; last: Sam Griffin, vs. Wyoming* (1-23-24)
3-Point Field Goals Attempted	8 - 3x; last: Reese Waters at Air Force* (2-6-24)	11, Moses Wood, Washington (11-19-23)
3-Point Field Goal Percentage (min. 4 made)	.833 (5-of-6), Micah Parrish vs. Cal State Fullerton (11-6-23)	1.000 (4-of-4), Beau Becker, Air Force* (2-6-24)
3-Point Field Goal Percentage (min. 5 made)	.833 (5-of-6), Micah Parrish vs. Cal State Fullerton (11-6-23)	.714 (5-of-7), Luke Smith, Point Loma Nazarene (11-27-23)
Free Throws	14 - 2x; last: Jaedon LeDee at San Jose State (1-9-24)	9, Ray Harrison, Grand Canyon (12-5-23)
Free Throws Attempted	19, Jaedon LeDee at San Jose State (1-9-24)	12, Kenan Blackshear, Nevada* (2-9-24)
Free Throw Percentage (min. 7 made)	1.000 (10-of-10) - 2x; last: Reese Waters vs. California (11-25-23)	1.000 (8-of-8) - 2x; last: Jalen House, New Mexico* (1-13-24)
Free Throw Percentage (min. 10 made)	1.000 (10-of-10) - 2x; last: Reese Waters vs. California (11-25-23)	
Offensive Rebounds	9, Jaedon LeDee vs. Washington (11-19-23)	9, JT Toppin, New Mexico* (1-13-24)
Defensive Rebounds	12, Reese Waters vs. UC Irvine (12-9-23)	10, Fardaws Aimaq, California (11-25-23)
Total Rebounds	17, Jaedon LeDee vs. Washington (11-19-23)	18, Fardaws Aimaq, California (11-25-23)
Assists	7, Lamont Butler vs. Cal State Fullerton (11-6-23)	13, Paul Mulcahy, Washington (11-19-23)
Blocked Shots	4, Elijah Saunders vs. Saint Mary's (11-17-23)	5 - 2x; last: JT Toppin, Nelly Joseph, New Mexico* (1-13-24)
Steals	5, Lamont Butler vs. Washington (11-19-23)	4 - 4x; last: Nique Clifford, Colorado State* (1-30-24)
Minutes Played	42:22, Jaedon LeDee vs. California (11-25-23)	42:28, Sahvir Wheeler, Washington (11-19-23)

TEAM SUPERLATIVES

		_		
SDSU High	SDSU Low	Category	Opponent High	Opponent Low
100, vs. Washington (11-19-23)	63 - 2x; last: vs. UC Irvine (12-9-23)	Points Scored	97, Washington (11-19-23)	47, Fresno State* (1-3-24)
33, vs. Saint Katherine (12-19-23)	18, vs. UC Irvine (12-9-23)	Field Goals	36, Washington (11-19-23)	17, Point Loma Nazarene (11-27-23)
72, vs. Saint Katherine (12-19-23)	47, vs. UC Irvine (12-9-23)	Field Goals Attempted	72, California (11-25-23)	46, Air Force* (2-6-24)
.526, vs. Fresno State* (1-3-24)	.351, vs. California (11-25-23)	FG Percentage	.538, Colorado State* (1-30-24)	.293, Point Loma Nazarene (11-27-23)
11, at Air Force* (2-6-24)	3, at Nevada* (2-9-24)	3-Point Field Goals Made	10 - 4x; last: Air Force* (2-6-24)	3 - 2x; last: Nevada* (2-9-24)
31, vs. Cal State Fullerton (11-6-23)	14, vs. Saint Mary's (11-17-23)	3-Point Field Goals Attempted	38, California (11-25-23)	13, Nevada* (2-9-24)
.500, at Air Force* (2-6-24)	.158, at Nevada* (2-9-24)	3-Point Field Goal Percentage	.500, Air Force* (2-6-24)	.150, Stanford (12-21-23)
31 - 2x; last: vs. California (11-25-23)	3, at UC San Diego (12-1-23)	Free Throws Made	23- 2x; last: San Jose State* (1-9-24)	5, Fresno State* (1-3-24)
41, vs. Washington (11-19-23)	4, at UC San Diego (12-1-23)	Free Throws Attempted	32, Nevada* (2-9-24)	7, UC San Diego (12-1-23)
1.000, at Colorado State* (1-30-24)	.550, at New Mexico* (1-13-24)	Free Throw Percentage	1.000, Saint Katherine (12-19-23)	.333, Fresno State* (1-3-24)
20, vs. Nevada* (1-17-24)	5, vs. UC Irvine (12-9-23)	Offensive Rebounds	21, California (11-25-23)	3, Long Beach State (11-14-23)
33, vs. Point Loma Nazarene (11-27-23)	20, at Air Force* (2-6-24)	Defensive Rebounds	33, New Mexico* (1-13-24)	17 - 3x; last: Air Force* (2-6-24)
50, vs. Saint Katherine (12-19-23)	29 - 2x; last: at Air Force* (2-6-24)	Total Rebounds	52, California (11-25-23)	24, Long Beach State (11-14-23)
27,at Nevada* (2-9-24)	11, at UC San Diego (12-1-23)	Fouls	27, Washington (11-19-23)	10, UC San Diego (12-1-23)
1 - 5x; last: at Nevada* (2-9-24)	0 - 19x; last: at Air Force* (2-6-24)	Fouled Out	2 - 3x; last: UNLV* (1-6-24)	0 - 12x; last: Colorado State* (1-30-24)
20, vs. Long Beach State (11-14-23)	6 - 2x; last: at Boise State* (1-20-24)	Assists	27, Washington (11-19-23)	7 - 2x; last: Fresno State* (1-3-24)
18, vs. Long Beach State (11-14-23)	2, vs. Wyoming* (1-23-24)	Turnovers	18 - 3x; last: Saint Katherine (12-19-23)	4, UC San Diego (12-1-23)
7, vs. Saint Mary's (11-17-23)	1 - 3x; last: at New Mexico* (1-13-24)	Blocked Shots	14, New Mexico* (1-13-24)	O, San Jose State* (1-9-24)
12, vs. Cal State Fullerton (11-6-23)	2, at UC San Diego (12-1-23)	Steals	12, Long Beach State (11-14-23)	3 - 4x; last: San Jose State* (1-9-24)
	•		· · ·	
52 (1st), vs. Saint Katherine (12-19-23)	24 (1st), vs. California (11-25-23)	Points/Half	48 (2nd), New Mexico* (1-13-24)	21 - 2x: last: (2nd), Fresno State* (1-3-24)
.700 (1st), at Air Force* (2-6-24)	.222 (2nd), vs. California (11-25-23)	FG Percentage/Half	.600 (2nd), Grand Canyon (12-5-23)	.241 (1st), Point Loma Nazarene (11-27-23)
5, vs. Long Beach State (11-14-23)	2 - 4x; last: at Nevada* (2-9-24)	Double-Figure Scorers	5 - 2x; last: Washington (11-19-23)	1, Fresno State* (1-3-24)
+25, vs. Saint Katherine (12-19-23)	-14, vs. California (11-25-23)	Rebound Margin	+14, California (11-25-23)	-25, Saint Katherine (12-19-23)
+30, vs. Saint Katherine (12-19-23)	-8, at Colorado State* (1-30-24)	Halftime Scoring Margin	8, Colorado State* (1-30-24)	-30, Saint Katherine (12-19-23)

BIGGEST LEADS/TIME IN LEAD/SPECIALTY STATISTICS

				SDSU Big	Opp Big			SDSU in	Opp in		Po	iint	Off	TOs	2nd	l Ch.	Be	nch
Date	Opponent	SDS	SU Result	Lead	Lead	Ties	LC	Lead	Lead	Tied	SD	Орр	SD	Орр	SD	Орр	SD	Орр
Nov. 6	CAL STATE FULLERTON	W	83-57	27	0	1	0	! 39:18	0:00	0:42	36	30	22	16	7	12	7	17
Nov. 10	at Brigham Young	L	65-74	7	11	6	9	16:49	20:07	3:04	22	26	10	11	8	6	9	42
Nov. 14	LONG BEACH STATE	W	88-76	16	0	1	0	! 38:19	0:00	1:41	38	34	19	20	13	5	8	27
Nov. 17	#vs. Saint Mary's	W	79-54	28	6	6	8	22:38	14:01	3:21	44	30	11	11	12	11	12	11
Nov. 19	#vs. Washington	ot-W	100-97	12	7	11	13	22:45	15:46	6:29	28	46	22	13	17	12	15	17
Nov. 25	^vs. California	ot-W	76-67	12	5	7	5	35:34	2:58	6:28	14	26	15	8	7	8	17	11
Nov. 27	POINT LOMA NAZARENE	W	71-51	26	4	0	1	! 35:30	3:06	1:24	36	14	14	4	4	5	23	8
Dec. 1	at UC San Diego	W	63-62	2	14	6	3	0:28	35:38	3:54	32	18	10	13	13	0	8	10
Dec. 5	at Grand Canyon	L	73-79	3	13	7	10	4:17	32:58	2:45	20	26	11	5	9	16	17	3
Dec. 9	UC IRVINE	W	63-62	16	6	4	5	24:05	13:10	2:45	18	30	10	13	9	20	29	26
Dec. 19	SAINT KATHERINE	W	91-57	37	7	1	1	34:15	4:34	1:11	46	12	33	2	19	2	42	4
Dec. 21	STANFORD	W	74-60	15	5	9	10	22:52	11:16	5:52	32	28	15	6	10	4	20	10
Dec. 29	at Gonzaga	W	84-74	15	8	8	6	! 24:11	12:49	3:00	40	36	21	19	10	11	32	11
Jan. 3	*FRESNO STATE	W	74-47	31	2	0	3	! 38:33	0:39	0:48	38	30	18	12	9	9	24	15
Jan. 6	*UNLV	W	72-61	16	0	0	0	! 39:11	0:00	0:49	28	28	13	19	10	11	18	12
Jan. 9	*at San Jose State	W	81-78	8	3	14	15	23:08	8:42	8:10	38	24	14	6	18	9	12	9
Jan.13	*at New Mexico	L	70-88	12	22	1	3	13:16	25:00	11:44	32	38	11	16	12	15	31	18
Jan. 17	*NEVADA	W	71-58	16	2	2	1	! 36:22	1:57	1:41	30	28	19	12	18	15	15	10
Jan. 20	*at Boise State	L	66-67	3	10	4	10	3:01	34:47	2:12	24	22	12	11	8	8	24	10
Jan. 23	*WYOMING	W	81-65	18	5	7	14	25:47	8:31	5:42	34	22	19	0	3	9	17	2
Jan. 30	*at Colorado State	L	71-79	1	14	0	2	0:16	39:00	0:44	22	30	13	14	13	10	14	8
Feb. 3	*UTAH STATE	W	81-67	15	7	4	4	! 26:10	11:02	2:38	22	32	15	11	13	8	23	6
Feb. 6	*at Air Force	W	77-64	25	3	3	1	! 34:33	2:48	2:39	26	22	18	6	8	8	17	15
Feb. 9	*at Nevada	ot-L	66-70	4	7	8	2	4:50	35:14	4:56	22	30	11	12	6	15	14	10

Caps denotes home game. ! - Game in which San Diego State never trailed in the second half. D - Game what was played during the day (tip prior to 5 p.m. local time). # - Continental Tire Main Event (T-Mobile Arena; Las Vegas, Nev.). ^ - SoCal Showcase (The Pavillion; San Juan Capistrano, Calif.). * — Mountain West Game. + - Mountain West Men's Basketball Championship (Thomas & Mack Center; Las Vegas, Nevada).

LARGEST LEADS/DEFICITS

LEADS AND DEFICITS	SEASON	MOUNTAIN WEST GAME	
SDSU Biggest Halftime Lead	30, vs. Saint Katherine (12-19-23)	25, at Air Force (2-6-24)	
SDSU Biggest Halftime Lead Lost	9, vs. UC Irvine (12-9-23)	14, vs. Nevada (1-17-24)	
SDSU Biggest Halftime Lead Lost in a Loss			
SDSU Biggest Halftime Deficit	8, at Colorado State (1-30-24)	8, at Colorado State (1-30-24)	
SDSU Biggest Halftime Deficit Overcome	8, at Colorado State (1-30-24)	8, at Colorado State (1-30-24)	
SDSU Biggest Halftime Deficit Overcome for Victory	1, at UC San Diego (12-1-23)		
SDSU Biggest Lead	37, vs. Saint Katherine (12-19-23)	31, vs. Fresno State (1-3-24)	
SDSU Biggest Lead Lost	16, vs. UC Irvine (12-9-23)	14, vs. Nevada (1-17-24)	
SDSU Biggest Lead Lost in a Loss	12, at New Mexico (1-13-24)	12, at New Mexico (1-13-24)	
SDSU Biggest Deficit	14, at UC San Diego (12-1-23)	22, at New Mexico (1-13-24)	
SDSU Biggest Deficit Overcome	14, at UC San Diego (12-1-23)	14, at Colorado State (1-30-24)	
SDSU Biggest Deficit Overcome in a Victory	14, at UC San Diego (12-1-23)	7 vs. Utah State (2-3-24)	

LARGEST SAN DIEGO STATE RUNS (runs of at least 10-0)

					SDSU First	Opponent	SDSU	SDSU	SDSU	Opp.	Opp.	Opp.	San Diego State
Date	Opponent	Run	H Tin	ne Elapsed	Scored	Scored	FGM-A	3FG-A	FTM-A	FGM-A	3FG-A	FTM-A	Points By:
Nov. 6	CAL STATE FULLERTON	14-0	1st	4:42	19:18	14:36	5-8	2-4	2-3	0-9	0-5	0-0	LeDee 6, Saunders, 5, Waters 3
Nov 14	LONG BEACH STATE	10-0	1st	1:56	12:14	10:18	4-4	2-2	0-1	0-2	0-0	0-0	Butler 5, Parrish 3, Pal 2
Nov. 17	#vs. Saint Mary's	11-0	2nd	3:28	16:38	13:10	4-5	1-1	2-2	0-4	0-3	0-1	LeDee 8, Waters 3
		14-0	2nd	3:47	6:49	3:02	5-5	1-1	0-0	0-7	0-4	0-0	LeDee 5, Trammell 3, Butler 2,
													Saunders 2, Waters 2
Nov. 27	POINT LOMA NAZARENE	14-0	1st	3:59	17:35	13:36	6-7	4-4	0-0	0-6	0-5	0-0	Waters 8, LeDee 5, Butler 3
		10-0	2nd	6:22	11:29	5:07	4-11	4-7	0-0	0-10	0-5	0-0	Trammell 5, Waters 3, Butler 2
Dec. 1	at UC San Diego	13-0	2nd	5:13	6:57	1:46	5-7	2-3	1-1	0-8	0-4	0-0	Butler 8, Parrish 3, LeDee 2
Dec. 9	UC IRVINE	11-0	1st/2nd	4:26	1:27/1st	17:01/2nd	3-6	1-2	2-2	0-8	0-5	0-0	Saunders 7, Johnson Jr. 2, Trammell 2
Dec. 19	SAINT KATHERINE	20-0	1st	6:54	11:22	4:28	9-18	2-6	0-0	0-9	0-6	0-0	Waters 8, Heide 4, Pal 4, LeDee 2,
													Saunders 2
		12-0	1st/2nd	5:01	3:10/1st	18:09/2nd	3-6	0-1	6-7	0-5	0-1	0-0	Waters 4, Butler 2, Pal 2, Saunders 2,
													Trammell 2
Dec. 21	STANFORD	11-0	2nd	4:16	18:37	14:21	5-8	0-2	1-2	0-5	0-3	0-0	LeDee 5, Waters 4, Butler 2
Dec. 29	at Gonzaga	10-0	1st	2:17	13:22	11:05	3-4	2-2	2-2	0-2	0-1	0-0	Trammell 6, LeDee 2, Parrish 2
	•	11-0	1st/2nd	2:55	1:25/1st	18:30/2nd	5-7	1-3	0-0	0-4	0-2	0-0	Butler 4, Trammell 3, Saunders 2,
													Waters 2
Jan. 3	*FRESNO STATE	12-0	2nd	3:50	18:08	14:18	5-5	1-1	1-1	0-6	0-2	0-0	Butler 7, LeDee 5
Jan. 6	*UNLV	10-0	1st	4:01	16:36	12:35	3-5	1-2	3-3	0-7	0-4	0-0	LeDee 4, Butler 3, Byrd 3
Jan. 17	*NEVADA	10-0	1st	5:17	19:06	13:49	4-7	1-1	1-2	0-6	0-6	0-0	Parrish 6, Butler 2, LeDee 2
Jan. 30	*at Colorado State	10-0	1st	1:31	9:29	7:58	4-4	2-2	0-0	0-2	0-1	0-0	Waters 5, Trammell 3, Byrd 2
Feb. 6	*at Air Force	10-0	1st	2:22	14:54	12:32	3-4	1-1	3-3	0-1	0-0	0-0	Parrish 3, Trammell 3, Heide 2,
			•••			,_				• .			Saunders 2
		13-0	1st	4:58	10:07	5:09	5-6	1-2	2-3	0-6	0-1	0-0	LeDee 6, Butler 4, Waters 3

Caps denotes home game. D - Game what was played during the day. # - Continental Tires Main Event (T-Mobile Arena; Las Vegas, Nev.). ^ - SoCal Showcase (The Pavillion; San Juan Capistrano, Calif.). * — Mountain West Game. + - Mountain West Men's Basketball Championship (Thomas & Mack Center; Las Vegas, Nevada).

MISCELLANEOUS STATISTICS

	SDSU Team	Leader		Games With					Double-Doubles-	
SEASON	Points	Rebounds	Assists	10+ Pts	20+Pts	30+Pts	10+Rebs	10+Ast	Point/Reb.	Point/Ast.
ALGER, Cade										
BUTLER, Lamont	2		15	10	1					
BYRD, Miles			1	1						
DAVIS, BJ										
GWATH, Magoon										
HEIDE, Miles		2								
JOHNSON JR., Demarshay										
LAWIN, Cam										
LEDEE, Jaedon	16	18	2	23	12	2	9		9	
PAL, Jay	2			4			1			
PARRISH, Micah	1	3	4	13			2		1	
RAAD, Ryan										
SAUNDERS, Elijah			2	3						
SCHWARZ, Ryan										
TRAMMELL, Darrion			9	9						
WATERS, Reese	4	3	<u> </u>	15	2	<u> </u>	1		1	

440000	SDSU/Team	n Leader		Games With -					Double-Doubles-	
CAREER	Points	Rebounds	Assists	10+ Pts	20+Pts	30+Pts	10+Rebs	10+Ast	Point/Reb.	Point/Ast.
ALGER, Cade										
BUTLER, Lamont	8		37	36	2					
BYRD, Miles			1	1						
DAVIS, BJ										
GWATH, Magoon										
HEIDE, Miles		2								
JOHNSON JR., Demarshay										
LAWIN, Cam										
LEDEE, Jaedon	21	31	3	42	15	2	13		11	
PAL, Jay	11	22	3	31	3		9		7	
PARRISH, Micah	3	5	5	55	3		7		5	
RAAD, Ryan										
SAUNDERS, Elijah		1	2	3						
SCHWARZ, Ryan							·			
TRAMMELL, Darrion	6		27	76	26	5	·	1		
WATERS, Reese	8	3	1	31	3		1		1	

Reese Wateres vs. UC Irvine (12-9-23).

SEASON BESTS

DUNKS	Season	Gm. High
Jaedon LeDee		2
Jay Pal	8	3
Elijah Saunders	6	2
Lamont Butler	5	2
Miles Heide	5	2
Micah Parrish	3	2
Reese Waters	2	1
Demarshay Johnson Jr.	2	1
Miles Byrd'		1
TOTAL	44	3
TOP SCORING PERFORMANCES		0.4
Jaedon LeDee vs. Washington (11-19-23)		34
Jaedon LeDee at San Jose State (1-9-24) Jaedon LeDee vs. Long Beach State (11-14-23)		31
Jaedon LeDee vs. Long Beach State (11-14-23)		2/
Jaedon LeDee vs. Cal State Fullerton (11-6-23)		27
Jaedon LeDee vs. Saint Mary's (11-17-23)		25
Jaedon LeDee at Grand Canyon (12-5-23)		24
Reeese Waters vs. California (11-25-23)		24
Lamont Burtler vs. *Wyoming (1-23-24)		23
Jaedon LeDee vs. *Nevada (1-17-23)		22
Reese Waters at Gonzaga (12-29-23)		22
Jaedon LeDee vs. *Fresno State (1-3-24)		21
Jaedon LeDee at Brigham Young (11-10-23)		21
Jaedon LeDee at *Nevada (2-9-24)		20
Jaedon LeDee vs. *UNLV (1-6-24)		20
Jaedon LeDee vs. *UNLV (1-6-24) Jaedon LeDee at Gonzaga (12-29-23)		20
TOD DEBOUNDING DEDECOMANCES		
TOP REBOUNDING PERFORMANCES Jaedon LeDee vs. Washington (11-19-23)		17
Judan La Dague Paint Laws Marsung (11 97 9		1/
Jaedon LeDee vs. Point Loma Nazarene (11-27-2 Jaedon LeDee vs. *Nevada (1-17-24)		13
Juedon Levee vs. Nevada (1-17-24)	•••••	12

Keese Wateres vs. Ut Irvine (12-9-23)12
Jaedon LeDee vs. *UNLV (1-6-24)
Jaedon LeDee vs. Long Beach State (11-14-23)11
Micah Parrish at *Nevada (2-9-24)10
Inv Pal vs *Nevada (1-17-24) 10
Jaedon LeDee at *San Jose State (1-9-24)
Jaedon LeDee at Grand Canyon (12-5-23)
Jaedon LeDee at UC San Dieao (12-1-23)
Micah Parrish at UC San Diego (12-1-23)
Jaedon LeDee vs. Cal State Fullerton (11-6-23)10
Jaedon LeDee at *Air Force (2-6-24)9
Jaedon LeDee vs. *Utah State (2-3-24)9
Reese Waters at *New Mexico (1-13-24)9
Jav Pal at *San Jose State (1-9-24)9
Miles Heide vs. Saint Katherine (12-19-23)9
TOP ASSISTS PERFORMANCES
Lamont Butler vs. Cal State Fullerton (11-6-23)7
Lamont Butler at Grand Canyon (12-5-23)6
Darrion Trammell vs. Long Beach State (11-14-23)6
Lamont Butler at *New Mexico (1-13-24)5
Lamont Butler at UC San Diego (12-1-23)5
Darrion Trammell at UC San Diego (12-1-23)5
Darrion Trammell vs. Point Loma Nazarene (11-27-23)5
TOP 3-POINT FG PERFORMANCES Reese Waters at *Air Force (2-6-24)
Reese Waters at *Air Force (2-6-24)5
Micah Parrish vs. Cal State Fullerton (11-6-23)5
Lamont Butler at *Colorado State (1-30-24)3
Reese Waters at *Colorado State (1-30-24)
Elijah Saunders vs. *Wyoming (1-23-24)3
Miles Byrd at *New Mexico (1-13-24)
Reese Waters at Gonzaga (12-29-23)3
• • • • • • • • • • • • • • • • • • • •

Darrion Trammell at Gonzaga (12-29-23)	3
Lamont Butler vs. Stanford (12-21-23)	
Reese Waters vs. Saint Katherine (12-19-23)	3
Elijah Saunders at UC San Diego (12-1-23)	3
Elijah Saunders vs. Washington (11-19-23)	3
Reese Waters vs. Point Loma Nazarene (11-27-23)	3
Reese Waters vs. Saint Mary's (11-17-23)	3
Reese Waters vs. Long Beach State (11-14-23)	

TOP STEALS PERFORMANCES Lamont Butler vs. Washington (11-19-23) Lamont Butler at *Colorado State (1-30-24). Lamont Butler vs. Stanford (12-21-23).... Micah Parrish at Grand Canyon (12-5-23) Micah Parrish at Grand Canyon (12-5-23) Micah Parrish vs. Cal State Fullerton (11-6-23) Ligiah Saunders at Brigham Young (11-10-23) Lamont Butler vs. *Wyoming (1-23-24) Jaedon LeDee vs. *UNLV (1-6-24) Micah Parrish vs. *UNLV (1-6-24) Darrion Trammell vs. Point Loma Nazarene (11-27-23)

Miles Heide vs. Long Beach State (11-14-23). Jaedon LeDee vs. *Nevada (1-17-24) Jaedon LeDee vs. Long Beach State (11-14-23)

GAMES MISSED

CAMES MISSED	
Magoon Gwath	13
Rvan Schwarz	8
Cade Alger	6
Demarshay Johnson Jr.	4
Miles Byrd	
Darrion Trammoll	2

* - conference game. ^ - conference tournament game. red - career high

SEASON/CAREER HIGHS

#2 • CADE ALGER

	Season	Career
Points	2 vs. Saint Katherine, 12-19-23	6 vs. Wyoming*, 1-30-21
Rebounds	2 vs. Saint Katherine, 12-19-23	2 - 3x; last: vs. Saint Katherine, 12-19-23
Assists	1 vs. Saint Katherine, 12-19-23	1 vs. Saint Katherine, 12-19-23
Steals		1 - 2x; last: vs. Long Beach State, 11-30-21
Blocked Shots		1 vs. UNLV*, 1-24-22
Minutes	7:50 vs. Saint Katherine, 12-19-23	7:50 vs. Saint Katherine, 12-19-23
10+ Scoring Games		

#3 • MICAH PARRISH (+ - at Oakland)

	Season	Career
Points	17 vs. Cal State Fullerton, 11-6-23	20 - 3x; last Wright State+, 3-3-22
Rebounds	10 - 2x; last: at Nevada*, 2-9-24	12 - 3x; last: at West Virginia+, 11-9-21
Assists	4 - 3x; last: at Nevada*, 2-9-24	4 - 8x; last: at Nevada*, 2-9-24
Steals	4 - 3x; last: at Grand Canyon, 12-5-23	4 - 10x; last: at Grand Canyon, 12-5-23
Blocked Shots	2 - 3x; last: vs. Utah State*, 2-3-24	2 - 9x; last: vs. Wyoming*, 1-23-24
Minutes	37:52 at Nevada*, 2-9-24	48:09 at Milwaukee+, 2-20-21
20+ Scoring Games		3 times (1-2)
10+ Scoring Games	13 times (12-1)	55 times (36-19)
10+ Rebounding Games	2 times (1-1)	7 times (1-6)
Double Doubles	1 time (1-0)	5 times (1-4)

#4 • JAY PAL (+- at Campbell. ^ - at Jacksonville State)

	Season	Career
Points	16 vs. Utah State*, 2-3-24	26 vs. UNC Ashville+, 3-5-23
Rebounds	10 vs. Nevada*, 1-17-24	12 at Radford+, 2-25-23
Assists	3 vs. Long Beach State, 11-14-23	5 vs. Tennessee State^, 1-14-21
Steals	1 - 4x; last: at Nevada*, 2-9-24	4 vs. Jacksonville+, 11-23-22
Blocked Shots	3 at Air Force*, 2-6-24	4 - 2x: last: vs. Jacksonville+, 11-23-22
Minutes	26:07 at Gonzaga, 12-29-23	41 vs. Charleston Southern+, 1-21-23
20+ Scoring Games	-	3 times (2-1)
10+ Scoring Games	3 times (3-0)	30 times (17-13)
10+ Rebounding Games	1 time (1-0)	9 times (5-4)
Double Doubles		7 times (3-4)

#5 • LAMONT BUTLER

	Season	Career
Points	23 vs. Wyoming*, 1-23-24	23 - 2x; last: vs. Wyoming*, 1-23-24
Rebounds	5 - 2x; last: at Colorado State*, 1-30-24	7 vs. UNLV*, 2-11-23
Assists	7 vs. Cal State Fullerton, 11-6-23	7 - 2x; last: vs. Cal State Fullerton, 11-6-23
Steals	5 vs. Washington, 11-19-23	6 vs. Brigham Young, 11-11-22
Blocked Shots	1 - 3x; last: vs. Washington, 11-19-23	1 - 11x; last: vs. Long Beach State, 11-14-23
Minutes	34:48 vs. Nevada*, 1-17-24	36:12 at Utah State*, 2-8-23
20+ Scoring Games	-	1 time (1-0)
10+ Scoring Games	10 times (9-1)	36 times (30-6)
20+ Scoring Games	1 time (1-0)	2 times (2-0)

#8 • CAM LAWIN

	Season	Career
Points	6 vs. Saint Katherine, 12-19-23	6 vs. Saint Katherine, 12-19-23
Rebounds	1 vs. Fresno State*, 1-3-24	1 vs. Fresno State*, 1-3-24
Assists	1 vs. Cal State Fullerton, 11-6-23	1 vs. Cal State Fullerton, 11-6-23
Steals	·	·
Blocked Shots		
Minutes	6:29 vs. Saint Katherine, 12-19-23	6:29 vs. Saint Katherine, 12-19-23
10 Cooring Camoo	•	•

#10 • BJ DAVIS

	Season	Career
Points	5 vs. Saint Katherine, 12-19-23	5 vs. Saint Katherine, 12-19-23
Rebounds	2 - 2x; last: vs. Fresno State*, 1-3-24	2 - 2x; last: vs. Fresno State*, 1-3-24
Assists	1 vs. Saint Katherine, 12-19-23	1 vs. Saint Katherine, 12-19-23
Steals	2 vs. Point Loma Nazarene, 11-27-23	2 vs. Point Loma Nazarene, 11-27-23
Blocked Shots	1 vs. Fresno State*, 1-3-24	1 vs. Fresno State*, 1-3-24
Minutes	13:38 vs. Cal State Fullerton, 11-6-23	13:38 vs. Cal State Fullerton, 11-6-23
10+ Scoring Games	·	·

#11 • DEMARSHAY JOHNSON JR.

	Season	Career
Points	2 - 3x; last: vs. Wyoming*, 1-23-24	8 vs. Occidental, 12-2-22
Rebounds	8 vs. Saint Katherine, 12-19-23	8 vs. Saint Katherine, 12-19-23
Assists	1 vs. UC Irvine, 12-9-23	1 - 2x; last: vs. UC Irvine, 12-9-23
Steals	2 vs. Saint Katherine, 12-19-23	2 vs. Saint Katherine, 12-19-23
Blocked Shots	2 vs. Saint Katherine, 12-19-23	2 vs. Saint Katherine, 12-19-23
Minutes	16:39 vs. UC Irvine, 12-9-23	16:39 vs. UC Irvine, 12-9-23
10+ Scoring Games	•	·

#12 • DARRION TRAMMELL (+ - at Seattle U)

	Season	Career
Points	17 at Gonzaga, 12-29-23	39 vs. Abilene Christian+, 3-11-22
Rebounds	6 at Boise State*, 1-20-24	8 vs. Utah Valley+, 1-12-22
Assists	6 vs. Long Beach State, 11-14-23	13 vs. Portland+, 12-30-20
Steals	3 vs. Point Loma Nazarene, 11-27-23	6 - 3x; last: at Stanford, 11-15-22
Blocked Shots	1 - 3x; last: at Air Force*, 2-6-24	2 - 2x; last: vs. UNLV*, 2-11-23
Minutes	40:50 at Nevada*, 2-9-24	41 at Cal Baptist+, 1-17-22
30+ Scoring Games		5 times (2-3)
20+ Scoring Games		26 times (15-11)
10+ Scoring Games	9 times (6-3)	76 times (52-24)
10+ Assist Games		1 time (1-0)
Double Doubles		1 time (1-0)

#13 • JAEDON LeDEE (+- at Ohio State)

	Season	Career
Points	34 vs. Washington, 11-19-23	34 vs. Washington, 11-19-23
Rebounds	17 vs. Washington, 11-19-23	17 vs. Washington, 11-19-23
Assists	4 at New Mexico*, 1-13-24	4, at New Mexico*, 1-13-24
Steals	3 - 3x; last: vs. Nevada*, 1-17-24	3 - 5x; last: vs. Nevada*, 1-17-24
Blocked Shots	2 at UC San Diego, 12-1-23	4 vs. Purdue Fort Wayne+, 11-11-18
Minutes	42:22 vs. California, 11-25-23	40:56 vs. Washington, 11-19-23
30+ Scoring Games	2 times (2-0)	2 times (2-0)
20+ Scoring Games	12 times (9-3)	15 times (11-4)
10+ Scoring Games	23 times (17-6)	42 times (32-10)
10+ Rebounding Games	9 times (8-1)	13 times (12-1)
Double Doubles	9 times (8-1)	11 times (10-1)

#14 • REESE WATERS (+- at Southern California)

	Season	Career
Points	24 vs. California, 11-25-23	24 vs. California, 11-25-23
Rebounds	12 vs. UC Irvine, 12-9-23	12 vs. UC Irvine, 12-9-23
Assists	3 - 2x; last: vs. Stanford, 12-21-23	4 - 2x; last: vs. Utah+, 1-14-23
Steals	2 - 5x; last: at Nevada*, 2-9-24	3 - 2x; last: at Washington State+, 12-4-21
Blocked Shots	2 at Brigham Young, 11-10-23	2 - 5x; last: at Brigham Young, 11-10-23
Minutes	39:55 vs. California, 11-25-23	40 vs. Tennessee+, 11-24-22
20+ Scoring Games	2 time (2-0)	3 times (3-0)
10+ Scoring Games	15 times (11-4)	31 times (22-9)
10+ Rebounding Games	1 time (1-0)	1 time (1-0)
Double Doubles	1 time (1-0)	1 time (1-0)

#21 • MILES BYRD

	Season	Career
Points	13 at New Mexico*, 1-13-24	13 at New Mexico*, 1-13-24
Rebounds	6 vs. Saint Katherine, 12-19-23	6 vs. Saint Katherine, 12-19-23
Assists	4 vs. Saint Mary's, 11-17-23	6 vs. Occidental, 12-2-22
Steals	2 - 4x; last: at New Mexico*, 1-13-24	2 - 4x; last: at New Mexico*, 1-13-24
Blocked Shots	2 vs. Nevada*, 1-17-24	2 vs. Nevada*, 1-17-24
Minutes	22:57 at Gonzaga, 12-29-23	22:57 at Gonzaga, 12-29-23
10+ Scoring Games	1 time (0-1)	1 time (0-1)

#24 • RYAN SCHWARZ

	Season	Career
Points		
Rebounds	1 - 2x; last: at Air Force*, 2-6-24	1 - 2x; last: at Air Force*, 2-6-24
Assists		
Steals		
Blocked Shots		
Minutes	8:59 vs. Saint Katherine, 12-19-23	8:59 vs. Saint Katherine, 12-19-23
10+ Scoring Games	·	·

 $^{^*}$ - Mountain West game; $^\wedge$ - Mountain West Tournament game.

SEASON/CAREER HIGHS

#25 • ELIJAH SAUNDERS

	Season	Career
Points	16 vs. Washington, 11-19-23	16 vs. Washington, 11-19-23
Rebounds	8 vs. Washington, 11-19-23	8 - 2x; last: vs. Washington, 11-19-23
Assists	3 vs. Saint Katherine, 12-19-23	3 - 3x; last: vs. Saint Katherine, 12-19-23
Steals	4 at Brigham Young, 11-10-23	4 at Brigham Young, 11-10-23
Blocked Shots	4 vs. Saint Mary's, 11-17-23	4 vs. Saint Mary's, 11-17-23
Minutes	35:23 vs. Washington, 11-19-23	35:23 vs. Washington, 11-19-23
10+ Scoring Games	3 times (3-0)	3 times (3-0)

#40 • MILES HEIDE

	Season	Career
Points	6 at Air Force*, 2-6-24	6 at Air Force*, 2-6-24
Rebounds	9 vs. Saint Katherine, 12-19-23	9 vs. Saint Katherine, 12-19-23
Assists	2 vs. Long Beach State, 11-14-23	2 vs. Long Beach State, 11-14-23
Steals	3 vs. Long Beach State, 11-14-23	3 vs. Long Beach State, 11-14-23
Blocked Shots	3 vs. UC Irvine, 12-9-23	3 vs. UC Irvine, 12-9-23
Minutes	16:44 at Colorado State*, 1-30-24	16:44 at Colorado State*, 1-30-24
10+ Scoring Games		·

^{* -} Mountain West game; ^ - Mountain West Tournament game.

MISCELLANEOUS STATISTICS

San Diego State's Record When...

	2023-24	Dutcher	SDSU	
Category Home	Season 11-0	Era 94-10	Streak Won 17	Note SDSU is 48-2 in its last 50, 66-5 in its last 71 and 75-6 in its last 81 home games; 16-game homecourt win streak snapped vs. New Mexico (1-14-23)
Away	4-6	43-29	Lost 1	SDSU is 40-2 in its last 50 road games and 98-58 in its last 156 road games; Aztecs are 95-48 in last 143 road games vs. non-AP top 25 teams.
Neutral	3-0	32-14	Won 3	Aztecs have won 65 of the last 96 games at neutral sites (65-31); 8-game win streak snapped by Connecticut (4-3-23); Won six of last 12 meetings with AP Top 25 teams
Scoring First	8-2	112-22	Won 2	SDSU is 230-58 in its last 288 games in which it has scored first. Last loss: at New Mexico, 1-13-24
Opponent Scores First	10-4	57-29	Lost 1	SDSU is 46-17 in its last 63 and 128-55 in its last 183 games in which the opponent has scored first
Leading at Half Trailing at Half	17-0 1-6	152-16 22-34	Won 23 Lost 5	SDSU is 83-5 in its last 88; 121-8 in its last 129 and 215-24 in its last 239 games when ahead at half; 159-8 in last 167 at home when leading at half SDSU is 27-46 the last 73 times trailing at the half and 53-75 since the start of '10-11
Tied at Half	1-0	1-3	Lost 1	SDSU is 8.6 in last 14 games that have been tied at half
100 01 11011			2031 1	
Leading with 5:00 Left	16-0	152-10	Won 23	Won 405 of last 419; 164-game win streak snapped vs. Boise (2-27-16); Last loss before 164-game win streak: at WYO (1-9-10); 37-game streak snapped vs. Creighton (3-17-22)
Trailing with 5:00 Left	2-6	13-39	Lost 5	SDSU is 20-82 in its last 102; 2023-24 wins: at UC San Diego (12-1-23), vs. UC Irvine (12-9-23)
Tied with 5:00 Left	2-0	4-4 5-2	Won 1	SDSU is 7-7 in last 14 outings SDSU is 26-3 in its last 29 in OT: Last loss: vs. Arkansas (11-23-22): Won last nine OT home games
In Overtime	Z-U	3-2	Won 3	SUSU IS 20-3 IN ITS 10ST 29 IN UI; LOST 10SS: VS. AFKONSOS (11-23-22); WON 10ST NINE UT NOME games
SDSU Outrebounds Opp.	13-2	123-14	Won 2	SDSU is 75-5 in its last 80; 92-6 in its last 98; 154-21 in its last 175 and 264-40 in its last 304 games
SDSU is Outrebounded	3-4	38-39	Lost 1	SDSU is 28-24 in its last 52 and 78-69 in its last 147 games when outrebounded; Last win: vs. Wyoming (1-23-24)
SDSU Commits Fewer TOs	12-2	118-28	Won 9	SDSU is 89-16 in its last 105 and 162-29 in its last 191 when committing fewer turnovers. Last loss: at Grand Canyon (12-5-23)
Opp. Commits Fewer TOs	3-3	38-27	Lost 3	SDSU is 101-61 in its last 162 games when committing more turnovers; Last win: vs. UNLV (1-6-24)
SDSU More FT Attempts	13-0	115-8	Won 35	SDSU is 86-3 in its last 89 and 253-33 in its last 286 games in the category. Last loss: vs. Arizona (11-22-22)
Opp. More FT Attempts	3-6	50-39	Lost 4	SDSU is 93-70 in its last 163 games in this category. Last win: vs. Fresno State (1-3-24)
SDSU Shoots Better than Opp.	14-2	137-10	Won 3	SDSU is 56-4 in last 60; 110-6 in last 116; 140-10 in last 150; 300-20 in last 320 with higher FG pct. Last loss: at Boise State (1-20-24)
Opp. Shoots Better than SDSU	4-4	32-43	Lost 2	SDSU is 64-91 since the start of '10-11 when the opponent has a higher FG pct.; Last win: vs. Nevada (1-17-24)
SDSU Shoots 50% or Better	4-0	57-1	Won 45	70-game win streak snapped at California (12-8-18). Have won 97 straight at home when FG pct. >= 50.0 pct. (last loss: UNLY, 1-26-02)
SDSU Shoots Between 40-50%	12-6	80-29	Lost 1	Since March 3, 2010, SDSU is 176-47 overall and 96-11 at home
SDSU Shoots 40% or Less	1-0	31-23	Won 1	SDSU is 165-32 when shooting 38.9 pct. or better (since Jan. 31, 2015); SDSU is 124-9 since Feb. 22, 2012, at home, when shooting at least 38.9 pct.
Opp. Shoots 50% or Better	2-1	5-14	Lost 1	Last win: vs. Washinaton (11-19-23)
Opp. Shoots Between 40-50%	7-4	58-29	Lost 1	Last loss: at Nevada (2-9-24); Last win: at Air Force (2-6-24)
Opp. Shoots 40% or Less	8-1	106-10	Lost 1	SDSU is 82-7 in last 89; 315-40 in last 355 times the opponent has shot 40 pct. or less; Last loss: at Boise State (1-20-24)
Opp. Shoots 35% or Less	6-0	53-2	Won 17	Had won 35 straight until vs. Boise State (1-22-22); Prior last loss in the category was at CSU (2-25-17); SDSU 43-1 in last 44 gms. at Viejas dating back to 12-18-15 (GCU)
SDSU Bench Outscores Opp.	13-5	114-27	Lost 1	SDSU is 92-20 in its last 112 and 240-52 in this category since the beginning of the 2010-11 season; Aztecs are 208-48 in last 256 games
Opp. Bench Outscores SDSU	4-1	51-25	Won 3	SDSU is 107-58 in this category since the beginning of the 2010-11 season
SDSU Scores Less Than 60		4-17	Lost 1	SDSU is 27-45 in its last 72 games when scoring less than 60 pts; Last wins: vs. Creighton (3-26-23), at Fresno St. (2/15/23), vs. Fresno St. (3-10-22) - snapped 9-gm losing streak
SDSU Scores At Least 60 & Less Than 70	0 2-3	44-23	Lost 2	SDSU is 100-46 in its last 146 games. Last loss: at Nevada (2-9-24); 18-4 since March 15, 2019 at home
SDSU Scores Between 70-79	8-3	64-10	Won 1	SDSU is 66-10 in last 76, 153-18 in its last 171 when scoring 70-79; 31-game win streak snapped vs. Arizona (11-22-22); 110-8 at home in last 118
SDSU Scores Between 80-89	6-0	40-3	Won 33	SDSU is 61-5 in its last 66 games when scoring between 80-89 points
SDSU Scores Between 90-99	1-0	15-0	Won 28	The Azters have won 30 straight games and are 35-2 since 1999-2000 when scoring 90+ points
SDSU Scores 100+	1-0	2-0	Won 28	The Azters have won 28 straight games when reaching triple digits. SDSU is 5-0 in games where it has scored 100+ points since the 1999-2000 season
Opp. Scores Less Than 50	2-0	18-1	Won 7	SDSU is 22-1 in last 23; 86-5 in last 91 in this category (losses: at UW, 12-7-14; vs. Wyo., 3-14-15; Little Rock, 11-21-15; vs. Boise 1-22-22)
Opp. Scores Less Than 60	5-0	88-7	Won 22	SDSU is 95-8 in its last 103 games in the category; Last loss: vs. Boise State (3-12-22)
				SDSU is 176-7 the last 183 & has won 19 straight home games when holding the opponent to 60 points or less (last loss: vs. Boise State, 1-22-22)
Opp. Scores Between 50-59	5-0	68-5	Won 18	SDSU is 83-8 in its last 91 games and 164-18 in last 182 games in this category
Opp. Scores Between 60-69	7-1 3-4	52-11	Won 3	SDSU is 35-5 in last 40 games; 107-33 in the category since the start of 2010-11 & 175-69 in the Dutcher/Fisher era.
Opp. Scores Between 70-79 Opp. Scores Between 80-89	0-1	27-19 1-13	Lost 2 Lost 6	SDSU is 44-41 in its last 88 games when allowing between 70-79 points SDSU is 3-17 since the beginning of the 2010-11 season in this category.
Opp. Scores Between 90-99	1-0	1-3	Won 1	SDSU snapped a 24-game losing streak in the category by winning at TCU (3-3-12); Last win: vs. Washington (11-19-23)
Opp. Scores 100+			Lost 9	The Aztecs are 0-3 in this category since the 1999-00 season.
Wearing Black	4-6	52-35	Lost 1	SDSU is 38-18 in last 56 and 95-66 in its last 161 in the black uniforms; Last worn at home: vs. Air Force (2-12-22)
Wearing Alternate Black (Red Writing Wearing Red	ng)	19-6 2-0	Lost 1 Won 3	Worn for first time of season at Colorado St. (1-18-23; Last loss vs. Connecticut (4-3-23) Aztecs are 17-5 in their last 22 when wearing red since the start of 2010-11; Last worn: vs. Nevada (1-18-20)
Wearing White	13-0	108-16	Won 26	Aztecs are 78-7 in last 85; Last worn on the road at Stanford (11-15-22); Last neutral: vs. California (11-25-23); 15-game win streak ended vs. Utah State (3-7-20)
Wearing Retro White	100	3-1	Won 2	Wore vs. USD and vs. No. 2/3 Kansas in 2015-16; vs. Alabama State, Wyoming, Air Force in 2016-17; vs. Georgia and California, USU, CSU in 2017-18
Wearing Retro White Shorts		7-0	Won 7	Debuted vs. Colorado State (1-4-21)
Wearing Camouflage			Lost 1	SDSU lost to No. 9/9 Syracuse (11-11-12)
Wearing Pewter Gray	1.0	7.1	Won 2	Uniforms made its debut vs. USD (12-15-12); Also worn against UNLV (1-16-13), FS (2-9-13), BSU (3-13-13)
Wearing Turquoise	1-0	7-1	Won 1	Made its debut vs. Bakersfield (11-20-14); Also vs. SD Christian (11-18-15), vs. Savannah St. (11-28-16), vs. McNeese (11-17-17), vs. Jackson St. (11-27-18), vs. Tennessee State (11-25-19), vs. UC Irvine (11-27-20), vs. UT Arlington (11-20-21), vs. UC Irvine (11-29-22), vs. Saint Mary's (12-10-22), vs. Long Beach State (11-14-23)
				15. Tellinessee Julie (11-27-17), 75. OC II VIIIe (11-27-20), 75. OT AI IIII (11-20-21), 75. OC II VIIIe (11-27-22), 75. JUIIII MILIY S (12-10-22), 75. LOIII) Beduti Julie (11-17-20)
On Monday	2-0	12-2	Won 2	Aztecs are 24-4 on Monday since the beginning of 2010-11. Last loss: vs. Connecticut (4-3-23) which snapped a 10-game win streak on the day
On Tuesday	5-2	29-11	Won 1	SDSU is 61-18 in its last 79 games played on Tuesday. Last loss: at Colorado State (1-30-24)
On Wednesday	2-0	28-7	Won 7	SDSU is 43-11 in last 54 and 73-19 in its last 92 games played on Wednesday
On Thursday	1-0	20-3	Won 3	Aztecs played just 45 Thursday games since the start of the 2010-11 season and only once this regular season (12-21-23 vs. Stanford)
On Friday On Saturday	3-2 4-2	22-7 48-22	Lost 1 Won 1	SDSU is 44-12 in its last 56 games played on the day SDSU is 102-46 in its last 148 games played on Saturday
On Sunday	1-0	9-1	Won 9	The Aztecs have played only 32 Sunday games since the beginning of the 2010-11 campaign (22-8)
,				
In November	6-1	36-9	Won 5	SDSU is 70-18 in November since the beginning of the 2010-11 campaign
In December	5-1	29-9	Won 4	The Aztecs are 73-18 in their last 91 games played in December. Last loss: at Grand Canyon (12-5-23)
In January	5-3	39-17	Lost 1	SDSU is 67-24 in last 91 and 83-28 in last 111 January games
In February In March	2-1	39-9 25-8	Lost 1 Won 8	SDSU is 66-22 in its last 88 games played during the month The Aztecs are 71-25 in their last 96 March games
In April			Lost 1	SDSU beat Florida Atlantic (4-1-23) in first-ever April game, but lost to Connecticut (4-3-23) in the national championship game
pro			E031 I	guine