SAN DIEGO STATE BASKETBALL

14 NCAA Tournament Appearances (9 times in last 13 years) • Record 14-Time Mountain West Conference Champion Contacts: Richard Stern, Assistant Athletic Director - Media Relations (e-mail: rstern@sdsu.edu) • Michael Abbott, Assistant Media Relations Director (e-mail: mjabbott@sdsu.edu)

LIVE COVERAGE

TV/Stream: CBS Rich Waltz (play-by-play) Clark Kellogg (commentary) Kimani Morales (producer)



Aztec Radio Network: San Diego Sports 760

(pregame starts at 12:30 p.m. PT) Ted Leitner (play-by-play) Jon Schaeffer (pre-half-post)



Live Stats: GoAztecs.com

SiriusXM: Channel 383 SiriusXM App: Channel 973

SCHEDULE / RESULTS

Record: 11-3 | Home: 8-0, Away: 2-0, Neutral: 1-3 MW Record: 2-0 | Home: 1-0, Away: 1-0

Date	SDSU	Opp.	Opponent (TV/Stream)	Time/Results
<u>N.7</u>	19/20		CAL STATE FULLERTON (YurView)	W, 80-57
<u>N.11</u>	19/20		BRIGHAM YOUNG (YurView)	W, 82-75
<u>N.15</u>	17/19		at Stanford (Pac-12 Network)	W, 74-62
<u>N.21</u>	17/19		^vs. Ohio State (ESPN2)	<u>W, 88-77</u>
<u>N.22</u>	17/19	14/12	^vs. Arizona (ESPN)	L, 70-87
<u>N.23</u>	17/19	9/9	vs. Arkansas (ESPN2)	ot-L, 74-78
<u>N.29</u>	24/24		UC IRVINE (YurView)	W, 72-69
<u>D.2</u>	24/24		OCCIDENTAL (YurView)	W, 95-57
D.5	22/22		TROY (YurView)	W, 60-55
D.10	22/22		#vs. Saint Mary's (ESPN+)	L, 61-68
D.12	rv/rv		KENNESAW STATE (YurView)	
D.20	rv/rv		UC SAN DIEGO (FS1)	W, 62-46
D.28	rv/rv		*AIR FORCE (FS1)	W, 71-55
D.31	rv/rv		*at UNLV (CBS)	W, 76-67
J.7	rv/rv		*at Wyoming (CBS)	
J.10			*NEVADA (CBSSN)	
J.14			*NEW MEXICO (CBSSN)	
J.18			*at Colorado State (FS1)	•
<u>J.21</u>			*at Air Force (CBSSN)	8 p.m. MT
<u>J.25</u>			*UTAH STATE (CBSSN)	8 p.m. PT
<u>J.28</u>			*SAN JOSE STATE (FS1)	6 p.m. PT
J.31			*at Nevada (CBSSN)	8 p.m. PT
F.3			*BOISE STATE (FS1)	
F.8			*at Utah State (CBSSN)	8 p.m. MT
E.11			*UNLV (FOX)	<u>1 p.m. PT</u>
F.15			*at Fresno State (CBSSN)	8 p.m. PT
F.21			*COLORADO STATE (CBSSN)	8 p.m. PT
F.25			*at New Mexico (CBSSN)	8 p.m. MT
F.28			*at Boise State (CBSSN)	7 p.m. MT
M.4			*WYOMING (CBSSN)	•
M.9			+MWT Quarterfinal (CBSSN)	TBA
M.10			+MWT Semifinal (CBSSN)	
M.11			+MWT Championship (CBS)	
	lim Maui In	vitational	(Lahaina, Maui)	

- Jerry Colangelo Classic (Phoenix, Ariz.)

* - Mountain West Game. + - MW Tournament (Thomas & Mack Center, Las Vegas Nev.)

GAME 15

No. rv/rv SAN DIEGO STATE AZTECS (11-3, 2-0 MW) vs. WYOMING COWBOYS (5-9, 0-2 MW)

Sat., January 7 • 2 p.m. MT/2:10 p.m. MT (tip) • Arena-Auditorium • Laramie, Wyo.



Head Coach: Brian Dutcher Career Record: 130-43 (6th Season) Record at San Diego State: Same

WYOMING

CEDIEC INEODMATION

Head Coach: Jeff Linder Career Record: 124-79 (7th season) Record at WYO: 44-29 (3rd season) Record vs. San Diego State: 0-4

OFF THE BOUNCE (through games of Wednesday, January 4)

SAN DIEGO STATE

Record vs. Wyoming: 8-1

- After its New Year's Eve win at UNLV at Thomas & Mack Center moving to 18-4 since the start of the 2008-09 season, the San Diego State men's basketball team heads to one of the toughest places to play, Laramie, Wyo., to take on the Cowboys on Saturday afternoon.
- San Diego State, when it plays at Wyoming on Saturday, will be playing just its third true road game of the season; the first was a 74-62 victory at Stanford on Nov. 15, 2022 and last Saturday at UNLY, a 76-67 triumph for SDSU.
- San Diego State has won 11 of its last 12 Mountain West games including a 5-1
 mark in conference road contests and has wins in each of its last eight games
 against the Cowboys overall and four of its last five at the Arena-Auditorium,
 including last year, when its handed Wyoming its only home loss.

SERIES INFORMATI	UN
Series: San Diego State le	ads, 48-41 / SDSU won 8 strt.
Home (Viejas Arena)	
Away (Arena-Auditoriu	m) 12-27 (12-23)
Neutral (Thomas & Ma	ck)6-3 (3-1)
SDSU as Top 25 Team	7-2 (H: 3-0, A: 3-2, N: 1-0)
vs. Top 25 WYO Team.	1-2 (A: 1-1, N: 0-1)
MWC Era	. San Diego State leads, 30-17
Dutcher vs. Wyoming	8-1 (H: 5-0, A: 2-1, N: 1-0)

- San Diego State, the dominant force in the Mountain West for the majority of the league's existence, enter Saturday's game with a 2-0
 record to start conference action. It is just the 12th time in the now 24 years of the Mountain West's existence that SDSU has won its first
 two league games.
- Since the beginning of the 2019-20 campaign, San Diego State's 87-19 record is the eighth best in the nation (see box on page 8).
- The last time out, San Diego State defeated UNLY, 76-67, at Thomas & Mack Center. The victory was the team's fifth straight over the Rebels at Thomas & Mack and its ninth in the last 10 in the venue.
- With its win, SDSU is 41-4 in its last 45 Mountain West home games since January 24, 2018.
- SDSU is 83-4 the last 87 times it has shot better than its opponent and the Aztecs improved to 125-18 the last 143 games when out rebounding its opponent, both of which it did at UNLY.
- San Diego State and Wyoming will meet for the 90th time Saturday afternoon, with the Aztecs owning a 48-41 series advantage. The
 Aztecs have won the last eight games played between the teams and are 11-1 in the last 12 encounters.
- The Aztecs have struggled in Laramie, owning just a 12-27 all-time record in games played at Wyoming (12-23 in Arena-Auditorium).
- The Aztecs enter Saturday's game winners of 11 of its last 12 regular season Mountain West contests, including its last six in a row.
- San Diego State's calling card is defense, and it is playing it at an elite level, according to Kenpom, which has the Aztecs ranked No. 13
 nationally in adjusted defense. In addition, the SDSU offense, which ended the 2021-22 campaign ranked No. 167 in adjusted offense,
 slots in at No. 54 so far this year and SDSU is No. 21 in adjusted efficiency margin.
- According to Kenpom, through the games of Jan. 4, San Diego State (11-3) has the No. 19-ranked strength of schedule. The only teams
 currently ranked in the AP Top 25 with a stronger strength of schedule are No. 7 Alabama (9th) and No. 9 Gonzaga (8th).
- San Diego State, receiving votes in this week's AP poll, has appeared in the top 25 for 93 weeks since the start of 2010-11 season. SDSU's 93 weeks in the top 25 are the 18th most nationally and are the most for any California school in that time frame (see graphic on page 5).
- SDSU enters today's game with a 11-3 record, with its losses coming against then No. 5 Arizona and No. 9 Arkansas at the 2022 Maui Jim Maui Invitational and Saint Mary's at the Jerry Colangelo Classic. All three are Quad 1 games played on a neutral court, and all three rank among the top-15 in Kenpom rankings. In addition, the Aztecs victory over Ohio State, No. 11 in Kenpom and No. 24 in the AP Poll,

CAREER BLOCKS

AZTEC METRICS

Nathan Mensah, 2021-22 MW Defensive E Player of the Year, is one of 10 Aztecs with r 100 career blocked shots.

Rk.	Player, Seasons	GP	Blks.
1.	Skylar Spencer, 13-14-15-16	144	303
2.	Leonard Allen, 82-83-84-85	116	214
3.	Nathan Mensah, 19-20-21-22-23	121	195
4.	Malcolm Thomas, 10-11	71	127
5.	Michael Cage, 81-82-83-84	112	118
6.	Joe McNaull, 91-92-93	86	114
7.	Malik Pope, 15-16-17-18	125	113
8.	Aerick Sanders, 01-02-03-04	109	105
9.	Billy White, 08-09-10-11	134	102
10.	Marcelo Correa, 97-98-99-00-01	112	100

							rankings	in
major	me	etr	ics, as	s of	Jan	. 5.		

Metric	Rank
NET	22
KenPom	21
BPI	28
Sagarin	27
KPI	19
T-Rank	12
NET SOS	16
RPI SOS	4

BEST	OF	THE	MW	
	а т			

Below are the best records in Mountain West games among current members of the conference, since the start of 1999-00.

Rk.	Team	W	L	Pct.
1.	San Diego State	236	136	.634
2.	Boise State	119	77	.607
3.	Nevada	103	77	.572
4.	UNLV	211	163	.564
5.	Utah State	92	73	.558
6.	Fresno State	98	84	.538
7.	New Mexico	197	176	.528
8.	Colorado State	169	206	.451
9.	Wyoming	159	213	.427
10.	Air Force	129	247	.343
11.	San Jose State	23	140	.141

at Wyoming Jan. 7, 2023	2022-23 Record	iego State Azi 11-3 (H: 8-0; A: 2-0; N: 1-3) 2-0 MW ampions, 13 Postseason Berths in Last 15	NIT, 2010-15 NCAA, 2016 NIT, 2018, 2021 SDSU has won 44 of last 47 ams. when lead	of the last 16 sea- Since its Founding in 1999, no men's basketball program has 16 NCAA, 2007-09 won more Mountain West championships (regular-season and 2022 NCAA). tournament) than San Diego State's 14. ing at the half. Since 2006, SDSU's 13 appearances in its conference champi- g a higher F6 pct. onship game are tied for second most in Division I.
at Wyc Arena-Auditorium Laramie, Wyo. Jan. 7,	0	Keshad Johnson Forward, 6-7, 225, Sr3L Oakland, Calif. (San Leandro HS)	PPG RPG APG FG 3FG FT 2022-23 6.9 4.0 0.7 .537 3/17 .618 MW 4.5 3.0 0.5 3/8 0/2 3/5 Career Highs: Pis: 15, Wyoming (1-30-21) Rebs: 13, San Jose State (2-8-21) Asts: 4, UC San Diego (12-22-21) 4 Control of the same same same same same same same sam	Scored in double figures in 9 of his last 26 games (did it 3 times in his first 52) Last 9 gms: 7.0 ppg, 4.3 rpg, 23-of-42 FGs (54.8 pct) Shot .500+ FG pct. in 48 career games & SDSU is 42-6 in those games SDSU is 14-2 when he scores 10+ Has made 8-of-30 3FGA overall after opening 2021-22 1-for-20 Has played in 63 straight games (2nd most among active players who started their career at SDSU).
m Larami	2	Adam Seiko Guard, 6-3, 210 Sr4L Boston, Mass. (Sierra Canyon HS (Calif.))	PPG RPG APG FG 3FG FT 2022-23 6.2 1.8 0.5 .481 .463 11/16 MW 6.5 2.0 0.0 4/9 4/7 1/4 Career Highs: Pis: 20, Occidental (12-2-22) Rebs: 7, at UNLV (1-1-22) Asts: 5, 2x, last: San Jose State (2-8-21) 1 1	Last 6 gms.: 7.0 ppg, 13-28 3F6s (46.4 pct.), 14-of-34 FG (41.2 pct.) 30 career gms. w/multiple treys (26-4) (H 6 3s vs. Occidental (12/2) <u>Made 10 straight 3s from</u> <u>CSF (12-8-21) to UCSD (12-22-21)</u> 79 TOs in 2,206 career mins. (1 TO every 27.9 mins.) 76.6 pct. of career FGs are threes (118-of-154) Career 1.34:1 A/TO ratio Competed for the Ugandan NT in AfroBasket 2021 Know for "3 & D" 6th yr. Aztec
-Auditoriu	3	Micah Parrish Forward, 6-6, 200, JrTR Detroit, Mich. (River Rouge HS/Oakland Univ.)	PPG RPG APG FG 3FG FT 2022-23 7.8 2.7 0.5 .424 .377 17/23 MW 5.0 3.0 0.5 3/8 1/5 3/3 Career Highs: Pis: 20, 3x, last at Wright St. (3-322) Rebs: 12, 3x, last at W. Virginia (11-9-21) Ads: 4, 5x, last vs. N. Kentudky (3-8-21)	2021-22 Horizon League All-Def. Team Hit game-winning 3 w/ 2.4 secs. to play vs. UC Irivne Last 4 gms.: 8.5 ppg (48.1 FG%, 33.33FG%), 3.5 rpg, 1.3 spg Has multiple steals in 35 games (92 total - 2.6/g) Has grabbed 5+ rebounds 42 times, incl. 5 games w/double digit boards One t/o or less in 40-of-73 career games Shot .400+ from field in 45 games, a cumulative 57.9 FG% in those games.
Arena	5	Lamont Butler Guard, 6-2, 195, Jr21. Moreno Valley, Calif. (Riverside Poly HS)	PPG RPG APG FG 3FG FT 2022-23 8.2 2.0 2.9 .455 .32.4 14/23 MW 7.5 1.0 1.0 7/11 1/3 - Career Highs: Pts: 16, 2x, last: vs. Boise St. (3-12-22) Rebs: 6, 3x, last: vs. Greighton (3-17-22) Asts: 6, 3x, last: at Stanford (11-15-22)	2021-22 MW All-Def. Team 16 pts (tied CH), 5-6 FG, 3-3 3FG vs. Boise St. in 2022 MW title game Last 5 gms.: 8.0 ppg. 1.8 rpg, 2.0 apg, 2.0 spg 20 assists in his last 8 games & 43 in his last 16 games 1st Aztec in last 26 yrs w/ a perfect shooting night (6-of-6 FG & 3-of-3 3FG vs. Georgetown, 11-25-21) w/ those minimums 2nd Aztec w/ 6:1 a-to-t/o ratio & 4 stls in a game vs. CS Fullerton (11-7-22) since 1999-00.
TES	11	Demarshay Johnson Jr. Forward, 6-9, 225, R-FrHS Richmond, Calif. (Salesian College Prep)	PPG RPG APG FG 3FG FT 2022-23 2.7 1.3 0.3 3/5 - 2/2 MW -	Set CHs in points (8), rebounds (3) assists & blocks (1) vs Occidental 3-star recruit out of HS & ranked the No. 27 center in the nation by 247Sports.com Was 101-12 in his HS career, including a 37-0 record in Tri-County Athletic League contests Was back-to-back (Fr. & So. yr) CIF North Coast Section Division III champion In first three HS yrs, Salesian HS finished ranked No. 16, No. 14 & No. 31 nationally, respectively.
NOTES	12	Darrion Trammell Guard, 5-10, 175, SrTR (DAIRY-on TRAH-mel) Marin City, Calif. (Saint Ignatius HS/CCSF/Seattle U)	PPG RPG APG FG 3FG FT 2022-23 13.2 2.8 3.8 .381 .371 .825 MW 13.5 3.0 5.0 6-16 5/10 10/13 Career Highs: Pis: 39, Abilene Christian (3-11-22) Rebs: 8, Utah Valley (1-12-22) Asts: 13, Portland (12-30-20)	2022-23 MW Preseason Newcomer of the Year MW Player of the Week (11/14) 2021-22 1st team NABC District 6, 1st team All-WAC, WAC All-Def. Team Ranked 5th most productive pick & roll scorer in the nation (6.9 ppg) according to Synergy Sports in 20221-22 Last 9 gms.: 13.4 ppg, 2.9 rpg, 3.9 apg, 1.7 spg In 67 career games: 10+ point gms: 57; 20+ point gms: 25 3+ assists in 56 of 67 college games.
YER	13	Jaedon LeDee Forward, 6-9, 240, SrTR (JAY-din) Houston, Texas (The Kinkaid School/Ohio State/TCU)	PPG RPG APG FG 3FG FT 2022-23 7.3 5.0 1.1 .429 0/4 .766 MW 3.0 5.0 0.0 2/6 - 2/3 Career Highs: Pis: 23, vs. BYU (11-11-21) Rebs: 12, vs. UC San Diego (12-20-22) Asts: 3, 3x, last: UC San Diego (12-20-22)	Four 10+pts games at SDSU (14 total gms)/8 in 79 games at OSU & TCU Hit .500+ FG in 38 career games 23 pts (career high), 8-16 FG, 7-11 FT, 6 rebs vs. BYU (11/11) One turnover or less in 78 of 93 career games In his first start as an Azter, vs. UC San Diego, grabbed a career-high 12 rebounds <u>Career per 40 mins.</u> played avg. 14.0 pts, 10.4 rebs, 1.1 assists, 1.2 steals, 0.9 blocks, 47.5 FG%.
	20	Matt Bradley Guard, 6-4, 220, Sr1L San Bernardino, Calif. (Wasatch Academy/Cal)	PPG RPG APG FG 3FG FT 2022-23 12.9 4.1 1.8 .419 .371 .829 MW 25.0 3.5 1.0 .577 11/17 9/13 Career Highs: Pis: 30, at Wyoming (2-28-22) Rebs: 10, 4x, last: Fresno State (3-3-22) Asts: 8, Occidental (12-2-22)	Preseason All-MW Jerry West Award Watch List In 19 MW gms.: 20.3 ppg, 5.5 rpg, 2.6 apg, 128-of-266 FG (48.1 pct.), 53-of-104 3FG (51.0 pct.) Has a trey in 28 of last 36 gms (72 total) Multiple treys in 14 of last 31 gms (58 total) 104 rebs. in last 22 gms. (4.7 rpg) Multiple assists in 72 career gms (226 total) <u>131 career gms</u> : 10+ points: 104 times; 20+ points: 38 times 1-of-8 active players w/2,000-career pts
H	21	Miles Byrd Guard, 6-7, 175, FrHS Stockton, Calif. (Lincoln HS)	PPG RPG APG FG 3FG FT 2022-23 4.3 0.5 1.5 7/13 2/7 1/2 MW - <t< th=""><th>Set CHs in pts (8) & assts (6) vs Occidental 6 assts equals 2nd most for Frosh in the Dutcher/Fisher era (Chase Tapley 9 on 12/31/09) 53.8 F6% this year <u>4-star</u> prospect rated No. 89 nationally, No. 20 shooting guard & No. 10 overall in Calif Sr. yr. avg 17.2 pts, 5.2 rebs, 3.3 assists, 2.8 steals and 1.2 blocks 1st tm All-Nor Cal, first-team all-state CalHiSports, SacHiSports PoY & Tri-City AL MVP & PoY.</th></t<>	Set CHs in pts (8) & assts (6) vs Occidental 6 assts equals 2nd most for Frosh in the Dutcher/Fisher era (Chase Tapley 9 on 12/31/09) 53.8 F6% this year <u>4-star</u> prospect rated No. 89 nationally, No. 20 shooting guard & No. 10 overall in Calif Sr. yr. avg 17.2 pts, 5.2 rebs, 3.3 assists, 2.8 steals and 1.2 blocks 1st tm All-Nor Cal, first-team all-state CalHiSports, SacHiSports PoY & Tri-City AL MVP & PoY.
STA	25	Elijah Saunders Forward, 6-8, 240, FrHS (ee-LIE-zha SAWN-ders) Phoenix, Ariz. (Sunnyslope HS)	PPG RPG APG FG 3FG FT 2022-23 1.5 1.6 0.9 4/15 2/9 2/5 MW 0.0 0.5 0.0 - - - - Career Highs: Pis: 6, Kennesaw St. (12-12-22) <u>Rebs:</u> 8, Occidental (12-2-22) <u>Asts:</u> 3, 2x, last: Kennesaw St. (12-12-22)	Set career highs in rebs (8) assts (3) vs Occidental & pts (6) vs. Kennesaw St <u>4-star</u> prospect, 1,000-pt scorer & McDonald's All-American nominee As a Jr. & Sr., earned back-to-back Conference 6A Player of the Year, 6A Southwest Section Player of the Year, and Arizona Republic All-Arizona Team honors In his final 2 seasons, was 46-4 and 14-0 in Conference 6A play & won a state championship.
09	31	Nathan Mensah Forward, 6-10, 230, Sr4L Labadi, Accra, Ghana (Findlay Prep (Nev.))	PPG RPG APG FG 3FG FT 2022-23 6.4 6.4 0.4 .515 1/1 .690 MW 2.5 9.0 0.5 1/9 - .3/4 Career Highs: Pis: 19, UC San Diego (12-22-21) Rebs: 15, at Arizona State (12-10-20) Asts: 4, san Jose State (3-12-19)	2021-22 MW Def. PoY/2nd team All-MW No. 3 on SDSU career blocks list (195) Had a 4-block, 5-steal gm. vs. UNM (1-31-22), the 1st Aztec to do that in the Dutcher/ <u>Fisher era</u> Shot 50.0 percent or better from the field in 18 of his last 29 games (74-134 FG, 55.2 pct.) When he shoots at least 50.0 pct., SDSU is 58-16 <u>A block</u> in 50 of last 55 games & multiple blocks in 30 (84 total - 2.8/g) of those 50 games.
0	33	Aguek Arop Forward, 6-7, 225, Sr4L (ah-GWUK ah-ROPE) Omaha, Neb. (Omaha South HS)	PPG RPG APG FG 3FG FT 2022-23 4.8 2.5 1.0 .750 0/2 3/8 MW 6.0 3.0 0.5 6/7 - - - Career Highs: Pis: 14, at Air Force (11-22-21) Rebs: 8, 3x, last: at Colorado St. (2-4-22) Asts: 4, vs. Saint Mary's (12-10-22)	Avg. 12.4 pts. and 6.5 rebs. per 40 minutes played this year 6-of-7 FGs at UNLV & season-best 12 pts Avg. a career-high 15.6 mins in 2022-23 111-of-211 rebs since 2019-20 are on off. glass Multiple offensive rebounds in 19 of the last 49 games he has played Avg. 4.2 off. rebounds per 40 mins. last season When he grabs at least 2 off. boards, SDSU is 30-9 Has a 7-foot wingspan Good mid-range game.
SAN DIEGO STATE PI	RED indicates probable starter,	Brian Dutcher 6th year Head Coac 24th season at SDSU / 34th seas BLACK indicates reserve, GOLD indicates player is injured and is not ex		 His teams are 111-8 when owning a higher FG. Pct. easons as HC. His teams are 84-10 when the opponent shoots 40 pct. or less from the floor. His teams are 75-9 at home & 49-4 in its last 53 hm gms.

SCH	EDULE/RESULTS		
Date	Opponent (Television/Stree	um)	Note
N.1	SAN DIEGO CHRISTIAN (exhibition)	W, 102-52	» The Aztecs are 10-0 vs. San Diego Christian; SDSU has outscored SDCC 864-to-500 in the series, an average of 86.4-to-50.0 points per game.
N.7	CAL STATE FULLERTON (YurView)	W, 80-57	» San Diego State is 23-10 all-time against the Titans including wins in each of the last four; On its home floor SDSU is 14-4 against the Titans.
<u>N.11</u>	BRIGHAM YOUNG (YurView)	W, 82-75	» The Aztecs improve to 8-9 against the Cougars in Viejas Arena & have wins in five of the last seven games against Brigham Young.
<u>N.15</u>	at Stanford (Pac-12 Network)	W, 74-62	» In its first game agaisnt Stanford since the 1997-98 season, SDSU (1-4) wins its first game in the series.
N.21	^vs. Ohio State (ESPN2)	W, 88-77	» San Diego State is 3-1 vs. the Buckeyes, including back-to-back wins in the quarterfinal round of the Maui Jim Maui Invitational.
<u>N.22</u>	^vs. Arizona (ESPN)	L, 70-87	» Arizona has won 25-of-32 all-time, including the last two matchups, both in the Maui Invitational.
N.23	^vs. Arkansas (ESPN)	ot-L, 74-78	» The Aztecs are 0-3 vs. Arkansas and the last matchup prior to this year's Maui Invitational coming on 12/3/85.
N.29	UC IRVINE (YurView)	W, 72-69	» SDSU has won 12 of the 19 games in the series, including the last four straight, the longest win streak in the series.
<u>D.2</u>	OCCIDENTAL (YurView)	W, 95-57	» Overall SDSU is 26-8 in a series which began in 1927, incl. wins in the last 11 straight.
D.5	TROY (YurView)	W, 60-55	» SDSU ties series w/ victory (1-1); 6 FGs allowed in the 2nd half are the 3rd fewest in a half since the start of 1999-00 (5 FG - 11 times, 3 FG - 2 times)
D.10	#vs. Saint Mary's (ESPN+)	L, 61-68	» The Aztecs & Gaels are 7-7 all-time & SDSU is 2-3 on a neutral court
D.12	KENNESAW STATE (YurView)	W, 88-54	» SDSU is 1-0 in the all-times series and its 34-point margin of victory is the worst the Owls have suffered since a 35-point loss to No. 9 Creighton (12/4/20
D.20	UC SAN DIEGO (FS1)	W, 62-46	» Aztecs are 13-0 vs. UC San Diego. SDSU has handed the Tritons to its two lowest scoring games (40 & 46 pts) since 11/21/04.
D.28	*AIR FORCE (FS1)	W, 71-55	» SDSU is 35-6 vs. Air Force in games played in San Diego; Aztecs are 16-0 in Viejas against the Falcons since the 2005 season.
<u>D.31</u>	*at UNLV (CBS)	W, 76-67	» Aztecs 20-2 in last 22 vs. UNLV (any location); SDSU 13-1 in its last 14 games vs. UNLV at Thomas & Mack Center.
<u>J.7</u>	*at Wyoming (CBS)	2 p.m. MT	» SDSU is 10-1 in last 11 games vs. Cowboys regardless of location; The Aztecs were the only visitor to win in the Arena-Auditorium last year.
<u>J.10</u>	*NEVADA (CBSSN)	8 p.m. PT	» SDSU is 10-0 vs. Nevada at home in the MW era and is 12-1 all-time at home vs. the Wolf Pack.
<u>J.14</u>	*NEW MEXICO (CBSSN)	6 p.m. PT	» The Aztecs 25.4 average margin of victory since 2019-20 is largest by any opponent in at least 24 years; 7-1 in last eight vs. UNM at home.
<u>J.18</u>	*at Colorado State (FS1)	8:30 p.m. PT	» SDSU is 11-5 in its last 16 at CSU. Two of the last three times CSU lost by double digits in Moby Arena, it has been at the hands of the Aztecs.
<u>J.21</u>	*at Air Force (CBSSN)	8 p.m. MT	» The Aztecs are 23-17 all-time in games played at USAFA; Aztecs are 6-2 in last eight visits to the Academy, including wins in its last three in a row.
<u>J.25</u>	*UTAH STATE (CBSSN)	8 p.m. PT	» SDSU is 8-0 vs. Utah State at home since Aggies joined the league in '13-14 & seven of those eight wins are by double digits.
<u>J.28</u>	*SAN JOSE STATE (FS1)	6 p.m. PT	» The Aztecs are 31-8 all-time vs. SJSU at home and 13-1 in their last 14, including 10 in a row.
J.31	*at Nevada (cbssn)	8 p.m. PT	» SDSU snapped Nevada's 20-game home MW winning streak on 2/29/20, its last game in Reno before a 79-78 win to cap last year's regular season.
F.3	*BOISE STATE (FS1)	6 p.m. PT	» San Diego State is 7-3 all-time at home against the Broncos & had a five-game win streak snapped last year in a 37-42 loss.
F.8	*at Utah State (CBSSN)	8 p.m. MT	» SDSU is 4-4 at USU in the MW era & has dropped the last three in Logan, equaling its longest losing streak on the Aggies home floor.
<u>F.11</u>	*UNLV (fox)	1 p.m. PT	» SDSU had gone 342 days without a loss & had a 26-game win streak snapped the last time UNLV was in Viejas (2-22-20). SDSU is 7-1 in the last 8 in VA.
<u>F.15</u>	*at Fresno State (CBSSN)	8 p.m. PT	» Dating back to 1941, SDSU is 25-33 in Fresno, but in the 13 games since the Save Mart Center opened the Aztecs are 9-4.
F.21	*COLORADO STATE (CBSSN)	8 p.m. PT	» SDSU has won eight of the last 10 meetings regardless of location; 19-4 vs. Colorado State all-time in Viejas Arena.
F.25	*at New Mexico (CBSSN)	8 p.m. MT	» The 28-point win (85-57 on 1-29-20) in its last game at New Mexico is SDSU's largest in The Pit in 42 all-time games.
F.28	*at Boise State (CBSSN)	7 p.m. MT	» SDSU is 4-6 all-time in Boise; the Aztecs were swept in the season series last year for just the second time since the series started in 1976-77.
<u>M.</u> 4	*WYOMING (CBSSN)	7 p.m. PT	» San Diego State closes the regular season against Wyoming for the first time in the MW era & is 30-11 vs. the Cowboys in SD.
Mounta	iin West Championship (Thoma	ıs & Mack Cente	r; Las Vegas, Nev.)
<u>M.8</u>	First Round (MWN)	TBA	» The Aztecs will be in search of their seventh Mountain West tournament championship.
<u>M.9</u>	Quarterfinal (CBSSN)	TBA	» San Diego State has won tourney titles in 2002, 2006, 2010, 2011, 2018, and 2021.
<u>M.10</u>	Semifinal (CBSSN)	TBA	» SDSU is 37-16 all-time at the MW Championship, representing the best overall record in the event in league history.
<u>M.11</u>	Championship (CBS)	TBA	» San Diego State has won a Mountain West-high 14 conference crowns (regular season, tournament).

^ - Maui Jim Maui Invitational, Lahaina Civic Center, Lahaina, Maui; # - Jerry Colangelo Classic, Footprint Center, Phoenix, Ariz.; * - Mountain West game. All times local to the site. Games and times are subject to change.

is also a Quad 1 game. Those four games and the team's win at UNLV are Quad 1 games.

 San Diego State, which in 2021-22 reached the Mountain West championship game for the fifth time in head coach Brian Dutcher's five seasons, looks for its unprecedented 15th Mountain West men's basketball title. Entering the 2022-23 season, San Diego State, the most successful program in conference history, has won eight regular season and six Mountain West tournament titles.

 San Diego State owns an 87-19 record (82.1 percent) since the start of the 2019-20 campaign. That is the fifth best record in the nation, trailing only Gonzaga (102-10), Baylor (91-17), Houston (97-19) and Kansas (96-19).

Senior Matt Bradley led the Aztecs with 23 points, including 14 in the first half in SDSU's 76-67 win at UNLV on December 31. He scored
in double figures for the seventh time this season and 104th of his career. In totaling 23 points Bradley became the eighth active player to
surpass the 2,000-career point plateau. When Bradley scores at least 20 points in a game, SDSU is 12-3.

Brian Dutcher is now in his sixth season as San Diego State's head coach and his 2⁴th season on the Aztec sidelines. In his five-plus seasons
as head coach, he has led the Aztecs to four conference titles, five Mountain West championship game appearances, a 130-43 overall record,
and has been named the national coach of the year and twice the Mountain West Conference Coach of the Year.

BRADLEY NAMED MW PLAYER OF THE WEEK

Senior Matt Bradley was named the Mountain West men's basketball Player of the Week, for the week ending on Sunday January 1.

- A native of San Bernardino, Calif., Bradley shot 57.7 percent from the field (15-of-26), 64.7 percent from beyond the arc (11-of-17) and sank 69.2 percent of his free throws (9-of-13) in a home win over Air Force and a road victory at UNLV last week. In addition, he averaged 3.4 rebounds, 2.0 steals and 1.0 assists in 33 minutes of action per game.
- Last Wednesday, the 6-4 guard opened the 2022-23 MW slate with a season-high 27 points against Air Force. He was 9-of-12 (75.0 percent) from the floor, including 6-of-7 (85.7 percent) from distance, and 3-of-5 from the line without turning the ball over once. In doing so, he became the eighth Aztec since at least the 1996-97, the ninth time overall, to score at least 25 points without committing a turnover. Out of those eight players and nine occasions, he accomplished it in the fewest minutes, 31.

MEDIA RELATIONS

MEDIA RELATIONS OFFICE

Fowler Athletics Center 5302 55th Street, Suite 3014 San Diego, CA 92182 Office: 619.594.5547 Fax: 619.582.6541

RICHARD STERN

Assistant Athletic Director - Media Relations Coaching Staff & Student-Athlete Interviews E-Mail: rstern@sdsu.edu Office: 619.594.5548 Cell: 408.318.8111

MICHAEL ABBOTT

Assistant Media Relations Director E-Mail: mjabbott@sdsu.edu Office: 619.594.5242 Cell: 949.241.9243

SERIES VS. WYOMING

Series: San Diego State leads, 40-37 Home (Vieija Arena)				YOMING		
Away (Thoms & Mack Center)	Series:	San Dieg	jo Sto Arony	ite leads, 40-37		18 12 (15 7)
Neutral	Awav	(Thoma	Arend is & N	Aack Center)		10-13 (15-7)
vs. Top 25 UNLV Team San Diego State leads, 36-20 Dutcher vs. UNLV 8-2 (H: 3-1, A: 5-1) Date SD WY Location Score 18.66 San Diego (SA) W 6-50 112.79 *Laramie 1 71.78 15.80 *San Diego (SA) W 65.57 13.180 *Laramie 1 58.79 12.81 *San Diego (SA) W 64.57 12.81 *Laramie (d) 1 51.69 12.81 *Laramie (d) 1 54.64 12.82 *Laramie (d) 1 56.66 12.83 *San Diego (SA) W 64.57 12.84 *Laramie ort-L 73.83 M.1.84 *San Diego (SA) W 69.70 12.78.6 *San Diego (SA) W 79.70 12.78.6 *San Diego (SA) L 70.79 12.85 *San Diego (SA) L 70.79 12.86 *Laramie 1 73.83	Neutr	al				1-2
NWC Era Son Diego State leads, 36-20 Darte SD WY Location Score 1.8.66 San Diego (FG) W 91-62 1.12.79 *Laramie 1 71-78 F10.79 *San Diego (SA) W 65-57 1.3.80 *Laramie 1 58-79 1.2.81 *San Diego (SA) L 51-69 F7.81 *Laramie (I) 1.57-102 54-69 1.2.82 *San Diego (SA) W 64-57 1.2.83 *San Diego (SA) W 64-53 1.2.84 *Laramie 0-1 73-83 M.1.84 *San Diego (SA) W 69-57 1.2.83 *Laramie W 60-57 1.2.84 *San Diego (SA) W 79-79 1.2.84 *San Diego (SA) L 70-79 1.9.87 *Laramie 1 71-89 1.2.84 *San Diego (SA) L 56-57 1.9.87 *Laramie L	SDSU a	s Top 2	5 Te	am	9-3 7 (11, 2 2	(H: 3-2, A: 6-1)
Dutcher vs. UNLV 8-2 (H: 3-1, A: 5-1) Date SD WY Location Score 18.66 San Diego (PG) W 91-62 112.79 *Laramie L 71-78 112.79 *Laramie L 71-78 51-69 71-71 13.180 *Laramie L 58-79 121-64 51-69 12.181 *Laramie L 64-77 73-83 53-00 64-65 12.9.83 *San Diego (SA) U 64-65 64-65 64-65 64-65 64-65 13.85 *Laramie U 73-83 64-65 13.85 *Laramie 0+1. 73-83 12.7.86 *San Diego (SA) W 68-57 12.88 *Laramie 1. 74-79 12.7.86 *San Diego (SA) U 70-79 1. 72-70 1. 72-70 12.7.86 *San Diego (SA) L 76-57 75-70 72-70 1. 72-70 12.7.86 *San Diego (SA) <t< td=""><td>WWC E</td><td>23 UN 19</td><td></td><td>eam2- San</td><td>/ (11: 2-2 Dieao St</td><td>, A: 0-3, N: 0-2) ate leads. 36-20</td></t<>	WWC E	23 UN 19		e am 2- San	/ (11: 2-2 Dieao St	, A: 0-3, N: 0-2) ate leads. 36-20
J.8.66 San Diego (PG) W 91-62 J.12.79 *Laramie L 71-78 E10.79 *San Diego (SA) W 65-57 J.31.80 *Laramie L 58-79 J.2.81 *San Diego (SA) L 51-69 F.7.81 *Laramie (d) L 67-7102 J.21.82 *Laramie (d) L 64-77 M.6.82 *San Diego (SA) W 64-57 E.24.83 *Laramie L 64-65 J.23.85 *Laramie Ot-L 73-83 M.1.84 *San Diego (SA) L 64-65 J.33.85 *Laramie T-73-83 16-66 F.6.84 *Laramie L 73-83 J.22.87 *San Diego (SA) W 88-82 J.23.85 *Laramie L 70-79 L.28.8 *San Diego (SA) L 56-57 Z.78.8 16 *Laramie L 67-61 J.20.90 *San Diego (SA)<						
J.12.79 *Laramie L 71-78 E10.79 *San Diego (SA) (d) W 79-71 J.5.80 *San Diego (SA) L S5-57 J.2.81 *San Diego (SA) L S1-69 F.7.81 *Laramie (d) L S7-102 J.21.82 *Laramie (d) L 64-66 K.6.82 *San Diego (SA) W 64-57 J.29.83 *San Diego (SA) W 64-57 F.24.83 *Laramie L 56-66 F.6.84 *Laramie O-L 73-83 M.1.84 *San Diego (SA) W 60-57 F.9.85 *San Diego (SA) W 79-70 J.27.86 *San Diego (SA) W 79-70 J.27.87 *San Diego (SA) L 70-79 F.27.88 16 *Laramie 1 71-78 J.27.86 *San Diego (SA) L 56-57 F.27.88 16 *Laramie 56-57 J.27.88 16 *Laramie 64-52 J.28.9 *Laramie		SD \	NΥ			
F10.79 *San Diego (SA) (d) W 79-71 J.5.80 *San Diego (SA) W 65-57 J.21.81 *San Diego (SA) L 58-79 J.2.81 *Laramie (d) L 57-102 J.21.82 *Laramie (d) L 57-102 J.21.82 *Laramie (d) L 64-77 M.6.82 *San Diego (SA) W 64-57 Z24.83 *Laramie of-L 73-83 M.1.84 *San Diego (SA) L 64-65 J.3.85 *Laramie W 60-57 59.85 *San Diego (SA) W 88-82 E13.86 *Laramie L 71-89 J.22.87 *San Diego (SA) L 70-79 J.22.87 *San Diego (SA) L 56-57 527.88 16 *Laramie C 7-71 J.1.80 *Laramie (d) L 59.85 J.30.89 *San Diego (SA) W 69-61 J.30.89 *San Diego (SA) W 69.45 57.71 J.11.90 *La	-					
J.5.80 *San Diego (SA) W 65-57 J.31.80 *Laramie L 58-79 J.2.81 *San Diego (SA) L 51-69 Z.7.81 *Laramie (d) L 57-60 J.21.82 *Laramie (d) L 64-67 M.6.82 *San Diego (SA) ot-L 64-66 J.29.83 *San Diego (SA) W 64-57 Z24.83 *Laramie L 56-66 F.8.85 *San Diego (SA) L 64-65 J.3.85 *Laramie W 60-57 F.9.85 *San Diego (SA) L 70-79 F.9.85 *San Diego (SA) L 70-79 F.9.87 *Laramie L 73-85 J.22.87 *San Diego (SA) L 56-57 F.27.88 16 *Laramie C 7-71 J.1.84 *San Diego (SA) W 69-61 13.0.89 *San Diego (SA) W 69-61 J.30.89 *San Diego (SA) L 67-71 J.1.90 *Laramie G 7-71					-	
J.2.81 *San Diego (SA) L 51-69 F.7.81 *Laramie (d) L 57-102 J.21.82 *Laramie L 64-77 M.6.82 *San Diego (SA) W 64-57 J.29.83 *San Diego (SA) W 64-57 F.24.83 *Laramie L 56-66 F.6.84 *Laramie Ot-L 73-83 M.1.84 *San Diego (SA) W 64-57 S.3.85 *Laramie W 60-57 F.9.85 *San Diego (SA) W 88-82 F13.86 *Laramie L 71-89 J.22.87 *San Diego (SA) L 56-57 F27.88 16 *Laramie C 71-89 J.30.89 *San Diego (SA) W 69-61 130.90 *San Diego (SA) W 69-59 F3.91 *San Diego (SA) L 72-83 16 14aramie G-76 J.30.90 *San Diego (SA) L 72-85 13.30.90 *San Diego (SA) C 72-85 F3.91 *San D					W	
E7.81 *Laramie (d) L 57-102 J.21.82 *Laramie L 64-77 M.6.82 *San Diego (SA) ot-L 64-66 J.29.83 *San Diego (SA) W 64-57 F.24.83 *Laramie L 56-66 F.6.84 *Laramie ot-L 73-83 M.1.84 *San Diego (SA) L 64-65 J.3.85 *Laramie W 60-57 E9.85 *San Diego (SA) W 88-82 E13.86 *Laramie L 71-89 J.22.87 *San Diego (SA) L 56-57 F27.88 16 *Laramie (d) L 59-85 M.10.88 14 ^N-Provo (DF) L 76-83 J.30.89 *San Diego (SA) W 69-61 J.30.90 *San Diego (SA) W 68-59 F3.91 *San Diego (SA) L 72-85 J.9.92 *San Diego (SA) W 78-84 F2.9.3 <td></td> <td></td> <td></td> <td></td> <td></td> <td></td>						
J.21.82 *Loramie L 64-77 M.6.82 *San Diego (SA) ot-L 64-66 J.29.83 *San Diego (SA) W 64-57 F.24.83 *Laramie ot-L 73-83 M.1.84 *San Diego (SA) L 64-65 J.3.85 *Laramie W 60-57 F.9.85 *San Diego (SA) W 88-82 I.3.86 *Laramie L 71-89 J.27.86 *San Diego (SA) U 86-82 J.28.8 *San Diego (SA) L 70-79 E13.86 *Laramie L 73-83 J.28.88 *San Diego (SA) L 56-57 F.27.88 16 *Laramie L 67-683 J.30.89 *San Diego (SA) W 69-61 130.90 *San Diego (SA) W 68-59 S.3.91 *San Diego (SA) L 66-72 130.90 *San Diego (SA) L 72-85 F.13.92 *Laramie L 54-71 11.11.90 *Laramie 64-52 J.29.92 <					-	
J.29.83 *San Diego (SA) W 64-57 E24.83 *Laramie L 56-66 F.6.84 *Laramie ot-L 73-83 M.1.84 *San Diego (SA) L 64-65 Sas *San Diego (SA) W 79-70 J.27.86 *San Diego (SA) W 88-82 E13.86 *Laramie L 71-89 J.22.87 *San Diego (SA) L 56-57 F27.88 16 *Laramie (d) L 59-85 J.28.88 *San Diego (SA) L 66-57 F27.88 16 *Laramie (d) L 59-85 M.10.88 14 ^N-Prova (DF) L 76-83 J.30.89 *San Diego (SA) W 68-59 F3.91 *San Diego (SA) L 72-83 J.9.92 *San Diego (SA) L 72-83 J.9.92 *San Diego (SA) L 72-83 J.9.92 *San Diego (SA) L 72-85 J.9.92 *San Diego (SA) L 72-83 J.9.9						
E24.83 *Laramie L 56-66 K.0.1.84 *San Diego (SA) L 64-65 J.3.85 *Laramie W 60-57 S.85 *San Diego (SA) W 79-70 J.27.86 *San Diego (SA) W 88-82 E13.86 *Laramie L 71-89 J.22.87 *San Diego (SA) L 70-79 E19.87 *Laramie L 73-85 J.28.88 *San Diego (SA) L 56-57 K.10.88 14 ~N-Provo (QF) L 76-83 J.30.89 *San Diego (SA) W 69-61 E18.89 *Laramie L 60-76 J.30.90 *San Diego (SA) W 68-59 S.3.91 *San Diego (SA) L 72-85 E13.92 *Laramie W 55-83 J.9.92 *San Diego (SA) L 72-85 E13.91 *Laramie K 64-62 J.7.93 *Laramie				*San Diego (SA)		
F.6.84 *Loramie ot-L 73-83 M.1.84 *San Diego (SA) L 64-65 J.3.85 *Laramie W 60-57 F.9.85 *San Diego (SA) W 79-70 J.27.86 *San Diego (SA) W 88-82 F.13.86 *Laramie L 71-89 J.22.87 *San Diego (SA) L 70-79 E19.87 *Laramie L 73-83 J.28.88 *San Diego (SA) L 56-57 F.27.88 16 *Laramie (d) L 57-683 J.30.89 *San Diego (SA) W 69-61 F.18.89 *Laramie L 67-71 J.11.90 *Laramie W 68-59 S.3.91 *San Diego (SA) V 68-92 J.7.93 *Laramie L 64-92 J.7.93 *Laramie L 64-92 J.7.93 *Laramie L 73-71 F.25.93 *San Diego (PG) W 64-61 M.10.93 -Na-Sah Lake City (IR) W				*San Diego (SA) *Lanamia		
M.1.84 *San Diego (SA) L 64-65 J.3.85 *Laramie W 60-57 E9.85 *San Diego (SA) W 79-70 J.27.86 *San Diego (SA) W 88-82 E13.86 *Laramie L 71-89 J.22.87 *San Diego (SA) L 70-79 E19.87 *Laramie L 38.5 J.28.88 *San Diego (SA) L 56-57 E27.88 16 *Laramie L 67-83 J.30.89 *San Diego (SA) W 69-61 J.30.89 J.11.90 *Laramie L 67-71 J.11.90 *Laramie W 95-83 J.9.92 *San Diego (SA) W 68-59 E13.92 Laramie L 66-92 J.7.93 *Laramie L 64-92 J.7.93 J.1aramie L 54-77 J.10.94 *San Diego (PG) W 54-51 J.2.95 *Laramie L 70-82	-					
F9.85 * San Diego (SA) W 79-70 J.27.86 * San Diego (SA) W 88-82 F13.86 * Laramie L 71-89 J.22.87 * San Diego (SA) L 70-79 F19.87 * Laramie L 73-85 J.28.88 * San Diego (SA) L 56-57 F27.88 16 * Laramie (d) L 59-85 M.10.88 14 ^ N-Provo (QF) L 76-83 J.30.89 * San Diego (SA) W 69-61 F18.89 * Laramie L 60-76 J.30.90 * San Diego (SA) W 68-59 F3.91 * San Diego (SA) L 72-85 F13.92 * Laramie L 66-92 J.7.93 * Laramie L 54-77 F26.94 * Laramie (CFG) W 73-71 F26.94 * Laramie (CFG) W 73-71 J.2.95 * Laramie (CFG) W 52-51 <td< td=""><td></td><td></td><td></td><td></td><td></td><td></td></td<>						
J.27.86 *San Diego (SA) W 88-82 F13.86 *Laramie I 71-89 J.22.87 *San Diego (SA) L 70-79 E19.87 *Laramie (L 73-85 J.28.88 *San Diego (SA) L 56-57 F.27.88 16 *Laramie (d) L 59-85 J.30.89 *San Diego (SA) W 69-61 F.18.89 *Laramie L 60-76 J.30.90 *San Diego (SA) W 68-59 F.3.91 *San Diego (SA) L 72-85 F.3.92 *Laramie W 95-83 J.9.92 *San Diego (SA) L 72-85 F.3.91 *Laramie K 95-83 J.9.92 *Laramie L 64-62 M.10.93 ^N-Sah Diego (PG) W 64-62 M.10.93 ^N-Sah Lake City (1R) W 54-51 J.2.95 *Laramie (d) L 70-85 J.10.94 *San Diego (PG) <td></td> <td></td> <td></td> <td></td> <td></td> <td></td>						
F13.86 *Laramie 1 71-89 J.22.87 *San Diego (SA) L 70-79 F19.87 *Laramie L 73-85 J.28.88 *San Diego (SA) L 56-57 F.27.88 16 *Laramie (d) L 59-85 M.10.88 14 ^N.Provo (QF) L 76-83 J.30.89 *San Diego (SA) W 69-61 F.18.89 *Laramie L 60-76 J.30.90 *San Diego (SA) W 68-59 F.3.91 *San Diego (SA) L 72-85 F.3.91 *San Diego (SA) L 72-85 J.9.92 *San Diego (SA) L 72-85 J.7.93 *Laramie L 54-77 F.25.93 *San Diego (PG) W 64-62 M.10.93 ^N.Salt Lake City (1R) W 59-57 J.10.94 *San Diego (PG) W 73-71 F.26.94 *Laramie (d) L 70-85 M.2.95 *San Diego (SA) W 82-75 J.4.96				*San Diego (SA) *San Diego (SA)		
J.22.87 *San Diego (SA) L 70-79 F19.87 *Laramie L 73-85 J.28.88 *San Diego (SA) L 56-57 F.27.88 16 *Laramie (d) L 59-85 M.10.88 14 ^N-Provo (QF) L 76-83 J.30.89 *San Diego (SA) W 69-61 F.18.89 *Laramie L 67-71 J.11.90 *Laramie L 60-76 J.30.90 *San Diego (SA) W 68-59 F.3.91 *San Diego (SA) L 72-85 F.13.92 *Laramie W 95-83 J.9.92 *San Diego (SA) L 72-85 F.13.92 *Laramie L 64-92 J.7.93 *Laramie L 54-77 J.10.94 *San Diego (PG) W 64-62 M.10.93 ^N-Salt Lake City (1R) Y 59-57 J.10.94 *San Diego (PG) W 52-51 J.2.95 *Laramie (d) L 66-64 M.2.96 *Larami				*Laramie		
J.28.88 *San Diego (SA) L 56-57 F27.88 16 *Laramie (d) L 59-85 M.10.88 14 ^N-Provo (QF) L 76-83 J.30.89 *San Diego (SA) W 69-61 F18.89 *Laramie L 60-76 J.30.90 *San Diego (SA) W 68-59 F.3.91 *San Diego (SA) Zot-W 87-84 F23.91 *Laramie W 95-83 J.9.92 *San Diego (SA) L 72-85 F13.92 *Laramie L 66-92 J.7.93 *Laramie L 54-77 F25.93 *San Diego (PG) W 64-62 M.10.93 ^N-Sah Lake City (1R) W 59-57 J.10.94 *San Diego (PG) W 73-71 F26.94 *Laramie (d) L 70-85 M.2.95 *San Diego (FA) W 52-51 J.4.96 *San Diego (SA) W 82-75 F15.97 *Laramie (d) L 50-67 J.29.00 <t< td=""><td></td><td></td><td></td><td>*San Diego (SA)</td><td>-</td><td>70-79</td></t<>				*San Diego (SA)	-	70-79
F.27.88 16 *Laramie (d) L 59.85 M.10.88 14 ^N-Provo (QF) L 76-83 J.30.89 *San Diego (SA) W 69-61 F.18.89 *Laramie L 67-71 J.11.90 *Laramie L 60.76 J.30.99 *San Diego (SA) W 68-59 F.3.91 *San Diego (SA) 2ot-W 87-84 F.23.91 *Laramie W 95-83 J.9.92 *San Diego (SA) L 72-85 F.13.92 *Laramie L 66-92 J.7.93 *Laramie L 54-77 F.25.93 *San Diego (PG) W 64-62 M.10.93 ^N-Salt Lake City (1R) W 59-57 J.10.94 *San Diego (PG) W 73-71 F.26.94 *Laramie (d) L 70-85 M.2.95 *Laramie (c) K 68-64 M.2.95 *San Diego (SA) W 82-75 F.15.97 *Laramie (15) (d) L 68-64 M.2.96 <						
M.10.88 14 ^N-Provo (QF) L 76-83 J.30.89 *San Diego (SA) W 69-61 F18.89 *Laramie L 67-71 J.11.90 *Laramie L 60-76 J.30.90 *San Diego (SA) W 68-59 F3.91 *San Diego (SA) L 72-85 F13.92 *Laramie W 95-83 J.9.92 *San Diego (SA) L 72-85 F13.92 *Laramie L 64-92 J.7.93 *Laramie L 54-77 F25.93 *San Diego (PG) W 73-71 F26.94 *Laramie L 70-85 M.10.93 ^N-Salt Lake City (1R) W 54-51 J.2.95 *Laramie (d) L 70-85 M.9.94 *N-Salt Lake City (1R) W 52-51 J.4.96 *San Diego (SA) W 82-75 F15.97 *Laramie (15) (d) L 68-69 J.16.97 <td< td=""><td></td><td></td><td>16</td><td>•</td><td></td><td></td></td<>			16	•		
F18.89 *Laramie L 67-71 J.11.90 *Laramie L 60-76 J.30.90 *San Diego (SA) W 68-59 F.3.91 *San Diego (SA) L 72.85 J.9.92 *San Diego (SA) L 72.85 F.13.92 *Laramie L 66-92 J.7.93 *Laramie L 54.77 F.25.93 *San Diego (PG) W 64-62 M.10.93 ^N-Salt Lake City (IR) W 59-57 J.10.94 *San Diego (PG) W 73-71 F26.94 *Laramie (d) L 70-85 M.9.94 ^N-Salt Lake City (IR) W 54-51 J.2.95 *Laramie (d) L 56-64 M.2.95 *San Diego (SA) W 80-77 M.2.96 *Laramie (15) (d) L 68-69 J.16.97 *San Diego (SA) W 82-75 F.15.97 *Laramie (15) (d) L 50-67 M.3.98 N				^N-Provo (QF)	-	
J.11.90 *Laramie L 60-76 J.30.90 *San Diego (SA) W 68-59 F.3.91 *San Diego (SA) 2ot-W 87-84 F.23.91 *Laramie W 95-83 J.9.92 *San Diego (SA) L 72-85 F.13.92 *Laramie L 66-92 J.7.93 *Laramie L 54-77 F.25.93 *San Diego (PG) W 64-62 M.10.93 ^N-Salt Lake City (IR) W 59-57 J.10.94 *San Diego (PG) W 73-71 J.2.95 *Laramie (d) L 70-85 M.9.94 ^N-Salt Lake City (IR) W 54-51 J.2.95 *Laramie (d) L 66-64 M.2.95 *San Diego (SA) W 80-77 M.2.96 *Laramie (15) (d) L 68-69 J.16.97 *San Diego (SA) W 82-75 I.5.97 *Laramie (15) (d) L 68-69 J.29.00 *Laramie (d) L 50-67 M.3.01 *Laramie (d)						
J.30.90 *San Diego (SA) W 68-59 F.3.91 *San Diego (SA) 2ot-W 87-84 F.23.91 *Laramie W 95-83 J.9.92 *San Diego (SA) L 72-85 F.13.92 *Laramie L 66-92 J.7.93 *Laramie L 54-77 F.25.93 *San Diego (PG) W 64-62 M.10.93 ^N-N-Salt Lake City (1R) W 59-57 J.10.94 *San Diego (PG) W 73-71 F.26.94 *Laramie (d) L 70-85 M.2.95 *Laramie (d) L 70-85 M.2.95 *San Diego (PG) W 52-51 J.4.96 *San Diego (SA) W 80-77 M.2.96 *Laramie (15) (d) L 68-69 J.16.97 *San Diego (SA) W 82-75 J.29.00 *Laramie (d) L 50-67 M.3.98 ^N-Las Vegas (1R) ot-W 60-57 J.20.00						
F.3.91 *San Diego (SA) 2ot-W 87-84 F.23.91 *Laramie W 95-83 J.9.92 *San Diego (SA) L 72-85 F.13.92 *Laramie L 66-92 J.7.93 *Laramie L 54-77 F.25.93 *San Diego (PG) W 64-62 M.10.93 ^N-Salt Lake City (IR) W 59-57 J.10.94 *San Diego (PG) W 73-71 F.26.94 *Laramie (d) L 70-85 M.9.94 ^N-Salt Lake City (IR) W 54-51 J.2.95 *Laramie (l) L 66-64 M.2.95 *San Diego (SA) W 80-77 M.2.96 *Laramie (l) L 60-67 J.16.97 *San Diego (SA) W 82-75 F.15.97 *Laramie (l) L 50-67 M.3.98 ^N-Las Vegas (IR) ot-W 60-57 J.29.00 *Laramie (d) L 62-69 J.10.1 *San Diego (CA) (d) 57-71 F.3.01 *Laramie (d) L 62-1					-	
J.9.92 *San Diego (SA) L 72-85 F13.92 *Laramie L 66-92 J.7.93 *Laramie L 54-77 F25.93 *San Diego (PG) W 64-62 M.10.93 ^N-Salt Lake City (1R) W 59-57 J.10.94 *San Diego (PG) W 73-71 F26.94 *Laramie (d) L 70-85 M.9.94 ^N-Salt Lake City (1R) W 54-51 J.2.95 *Laramie (d) L 66-64 M.2.95 *San Diego (SA) W 80-77 M.2.96 *Laramie (15) (d) L 68-69 J.16.97 *San Diego (SA) W 82-75 J.29.00 *Laramie (d) L 50-67 M.3.98 ^N-Las Vegas (1R) ot-W 60-57 J.29.00 *Laramie (d) L 64-6101 M.1.01 *San Diego (CA) L 62-69 M.3.01 ^N-Las Vegas (QF) L 58-73 J.21.02 *San Diego (CA) K 68-64 M.8.02 ^N-Las V				*San Diego (SA)	2ot-W	
F.13.92 *Laramie L 66-92 J.7.93 *Laramie L 54-77 F.25.93 *San Diego (PG) W 64-62 M.10.93 ^N-Salt Lake City (1R) W 59-57 J.10.94 *San Diego (PG) W 73-71 F26.94 *Laramie (d) L 70-85 M.9.94 ^N-Salt Lake City (1R) W 54-51 J.2.95 *Laramie L 56-64 M.2.96 *San Diego (PG) W 52-51 J.4.96 *San Diego (SA) W 80-77 M.2.96 *Laramie (15) (d) L 68-69 J.16.97 *San Diego (SA) W 82-75 F.15.97 *Laramie (1) L 50-67 M.3.98 ^N-Las Vegas (1R) ot-W 60-57 J.29.00 *Laramie (d) L 62-69 M.101 *San Diego (CA) L 62-69 M.8.01 ^N-Las Vegas (QF) L 58-73 J.21.02	-					
J.7.93 *Laramie L 54-77 F.25.93 *San Diego (PG) W 64-62 M.10.93 ^N-Salt Lake City (1R) W 59-57 J.10.94 *San Diego (PG) W 73-71 F.26.94 *Laramie (d) L 70-85 M.9.94 ^N-Salt Lake City (1R) W 54-51 J.2.95 *Laramie L 56-64 M.2.95 *San Diego (PG) W 52-51 J.4.96 *San Diego (SA) W 80-77 M.2.96 *Laramie (:15) (d) L 68-69 J.16.97 *San Diego (SA) W 82-75 F.15.97 *Laramie (d) L 50-67 M.3.98 ^N-Las Vegas (1R) ot-W 60-57 J.29.00 *Laramie (d) L 66-101 M.1.01 *San Diego (CA) L 62-69 M.8.01 ^N-Las Vegas (QF) L 58-88 F.18.02 *Laramie (d) L 68-64 M.8.02 ^N-Las Vegas (SF) W 70-69 F.3.03 *San						
M.10.93 ^N-Salt Lake City (1R) W 59-57 J.10.94 *San Diego (PG) W 73-71 F.26.94 *Laramie (d) L 70-85 M.9.94 ^N-Salt Lake City (1R) W 54-51 J.2.95 *Laramie L 56-64 M.2.95 *San Diego (PG) W 52-51 J.4.96 *San Diego (SA) W 80-77 M.2.96 *Laramie (15) (d) L 68-69 J.16.97 *San Diego (SA) W 82-75 F15.97 *Laramie (d) L 50-67 M.3.98 ^N-Las Vegas (1R) ot-W 60-57 J.29.00 *Laramie (d) L 87-71 F.3.01 *Laramie (d) L 66-101 M.1.01 *San Diego (CA) L 62-69 M.8.01 ^N-Las Vegas (QF) L 58-73 J.21.02 *San Diego (CA) ot-L 85-88 F.18.02 *Laramie W 86-64 M.8.02 <td></td> <td></td> <td></td> <td></td> <td></td> <td></td>						
J.10.94 *San Diego (PG) W 73-71 F.26.94 *Laramie (d) L 70-85 M.9.94 ^N-Salt Lake City (1R) W 54-51 J.2.95 *Laramie L 56-64 M.2.95 *San Diego (PG) W 52-51 J.4.96 *San Diego (SA) W 80-77 M.2.96 *Laramie (15) (d) L 68-69 J.16.97 *San Diego (SA) W 82-75 F15.97 *Laramie (d) L 50-67 M.3.98 ^N-Las Vegas (1R) ot-W 60-57 J.29.00 *Laramie (d) L 87-93 F19.00 *San Diego (CA) (d) L 57-71 F.3.01 *Laramie (d) L 62-69 M.8.01 ^N-Las Vegas (QF) L 58-73 J.21.02 *San Diego (CA) ot-L 85-88 F18.02 *Laramie (d) W 86-73 J.21.02 *San Diego (CA) W 86-73 J.26.04 <td></td> <td></td> <td></td> <td></td> <td></td> <td></td>						
F.26.94 *Laramie (d) L 70.85 M.9.94 ^N-Salt Lake City (1R) W 54-51 J.2.95 *Laramie L 56-64 M.2.95 *San Diego (PG) W 52-51 J.4.96 *San Diego (SA) W 80-77 M.2.96 *Laramie (:15) (d) L 68-69 J.16.97 *San Diego (SA) W 82-75 F.15.97 *Laramie (d) L 50-67 M.3.98 ^N-Las Vegas (1R) ot-W 60-57 J.29.00 *Laramie (d) L 87-93 F.19.00 *San Diego (CA) (d) L 57-71 F.3.01 *Laramie (d) L 66-60 M.1.01 *San Diego (CA) L 62-69 M.8.01 ^N-Las Vegas (QF) L 58-73 J.21.02 *San Diego (CA) t 68-64 M.8.02 ^N-Las Vegas (SF) W 70-69 F.3.03 *San Diego (CA) W 86-73 J.26.04 *Laramie (d) W 86-73 J.26.04 *Lar				<u>^N-Salt Lake City (1R)</u>		
M.9.94 ^N-Salt Lake City (1R) W 54-51 J.2.95 *Laramie L 56-64 M.2.95 *San Diego (PG) W 52-51 J.4.96 *San Diego (SA) W 80-77 M.2.96 *Laramie (:15) (d) L 68-69 J.16.97 *San Diego (SA) W 82-75 F.15.97 *Laramie (d) L 50-67 M.3.98 ^N-Las Vegas (1R) ot-W 60-57 J.29.00 *Laramie (d) L 57-71 F.3.01 *Laramie (d) L 66-10 M.1.01 *San Diego (CA) L 62-69 M.8.01 ^N-Las Vegas (QF) L 58-73 J.21.02 *San Diego (CA) ot-L 85-88 F18.02 *Laramie W 68-64 M.8.02 ^N-Las Vegas (SF) W 70-69 F.3.03 *San Diego (CA) W 86-73 J.26.04 *Laramie L 71-79 F.21.05						
M.2.95 *San Diego (PG) W 52-51 J.4.96 *San Diego (SA) W 80-77 M.2.96 *Laramie (:15) (d) L 68-69 J.16.97 *San Diego (SA) W 82-75 E15.97 *Laramie (d) L 50-67 M.3.98 ^N-Las Vegas (1R) ot-W 60-57 J.29.00 *Laramie L 87-93 E19.00 *San Diego (CA) (d) L 57-71 F.3.01 *Laramie (d) L 66-101 M.1.01 *San Diego (CA) L 62-69 M.1.01 *San Diego (CA) L 62-69 M.1.01 *San Diego (CA) L 62-69 M.1.02 *San Diego (CA) V 68-64 M.8.02 ^N-Las Vegas (SF) W 70-69 F.3.03 *San Diego (CA) W 86-73 J.26.04 *Laramie (d) W 86-73 J.26.04 *Laramie (d) W 74-66 J.28.06	<u>M.9.94</u>			^N-Salt Lake City (1R)	W	
J.4.96 *San Diego (SA) W 80-77 M.2.96 *Laramie (:15) (d) L 68-69 J.16.97 *San Diego (SA) W 82-75 F.15.97 *Laramie (d) L 50-67 M.3.98 ^N-Las Vegas (1R) ot-W 60-57 J.29.00 *Laramie L 87-93 F.19.00 *San Diego (CA) (d) L 57-71 F.3.01 *Laramie (d) L 66-101 M.1.01 *San Diego (CA) L 62-67 J.21.02 *San Diego (CA) L 62-873 J.21.02 *San Diego (CA) ot-L 85-88 F18.02 *Laramie W 68-64 M.8.02 ^N-Las Vegas (SF) W 70-69 F.3.03 *San Diego (CA) W 80-70 M.1.03 *Laramie (d) W 86-73 J.26.04 *Laramie (d) W 74-66 J.21.05 *San Diego (CA) W 74-66 J.22.05 *San Diego (CA) W 74-66 J.28.06 *Laramie (*Laramie		
M.2.96 *Laramie (:15) (d) L 68-69 J.16.97 *San Diego (SA) W 82-75 F.15.97 *Laramie (d) L 50-67 M.3.98 ^N-Las Vegas (1R) ot-W 60-57 J.29.00 *Laramie L 87-93 F.19.00 *San Diego (CA) (d) L 57-71 F.3.01 *Laramie (d) L 66-101 M.1.01 *San Diego (CA) L 62-69 M.8.01 ^N-Las Vegas (QF) L 58-73 J.21.02 *San Diego (CA) ot-L 85-88 F.18.02 *Laramie W 68-64 M.8.02 ^N-Las Vegas (SF) W 70-69 F.3.03 *San Diego (CA) W 80-70 M.1.03 *Laramie (d) W 86-73 J.26.04 *Laramie (d) W 74-66 J.22.05 *San Diego (CA) W 74-71 F.21.04 *San Diego (CA) W 74-72 J.28.06				*San Diego (PG) *San Diego (SA)		
J.16.97 *San Diego (SA) W 82-75 F.15.97 *Laramie (d) L 50-67 M.3.98 ^N-Las Vegas (1R) ot-W 60-57 J.29.00 *Laramie L 87-93 F.19.00 *San Diego (CA) (d) L 57-71 F.3.01 *Laramie (d) L 66-101 M.1.01 *San Diego (CA) L 62-69 M.8.01 ^N-Las Vegas (QF) L 58-73 J.21.02 *San Diego (CA) ot-L 85-88 F.18.02 *Laramie W 68-64 M.8.02 ^N-Las Vegas (SF) W 70-69 F.3.03 *San Diego (CA) W 80-70 M.1.03 *Laramie (d) W 86-73 J.26.04 *Laramie (d) W 74-66 J.22.05 *San Diego (CA) W 74-66 J.22.05 *San Diego (CA) W 74-72 J.21.05 *Laramie L 65-60 J.28.06 <t< td=""><td></td><td></td><td></td><td></td><td></td><td></td></t<>						
M.3.98 ^N-Las Vegas (1R) ot-W 60-57 J.29.00 *Laramie L 87-93 F19.00 *San Diego (CA) (d) L 57-71 F.3.01 *Laramie (d) L 66-101 M.1.01 *San Diego (CA) L 62-69 M.8.01 ^N-Las Vegas (QF) L 58-73 J.21.02 *San Diego (CA) ot-L 85-88 F18.02 *Laramie W 68-64 M.8.02 ^N-Las Vegas (SF) W 70-69 F.3.03 *San Diego (CA) W 80-70 M.1.03 *Laramie (d) W 86-73 J.26.04 *Laramie (d) W 74-66 J.22.05 *San Diego (CA) W 74-66 J.22.05 *San Diego (CA) W 74-77 F.21.05 *Laramie L 71-79 J.28.06 *Laramie (d) (:00.3) ot-W 78-77 M.1.06 *San Diego (CA) W 91-72 M.1.06	J.16.97			*San Diego (SA)		82-75
J.29.00 *Laramie L 87-93 F.19.00 *San Diego (CA) (d) L 57-71 F.3.01 *Laramie (d) L 66-101 M.1.01 *San Diego (CA) L 62-69 M.8.01 ^N-Las Vegas (QF) L 58-73 J.21.02 *San Diego (CA) ot-L 85-88 F.18.02 *Laramie W 68-64 M.8.02 ^N-Las Vegas (SF) W 70-69 F.3.03 *San Diego (CA) W 80-70 M.1.03 *Laramie (d) W 86-73 J.26.04 *Laramie (L) W 74-66 J.22.05 *San Diego (CA) W 74-66 J.22.05 *San Diego (CA) W 74-79 F.21.05 *Laramie L 65-69 J.28.06 *Laramie (d) (:00.3) ot-L 81-88 J.28.06 *Laramie (d) (:00.3) ot-W 79-72 M.1.06 *San Diego (CA) W 91-72 M.1.06 <td></td> <td></td> <td></td> <td></td> <td></td> <td></td>						
F.19.00 *San Diego (CA) (d) L 57-71 F.3.01 *Laramie (d) L 66-101 M.1.01 *San Diego (CA) L 62-69 M.8.01 ^N-Las Vegas (QF) L 58-73 J.21.02 *San Diego (CA) ot-L 85-88 F.18.02 *Laramie W 68-64 M.8.02 ^N-Las Vegas (SF) W 70-69 F.3.03 *San Diego (CA) W 80-70 M.1.03 *Laramie (d) W 86-73 J.26.04 *Laramie (d) W 86-73 J.22.05 *San Diego (CA) W 74-66 J.22.05 *San Diego (CA) W 78-77 J.20.06 *Laramie (d) (:00.3) ot-L 81-88 F.21.05 *Laramie (d) (:00.3) ot-W 78-77 M.1.06 *San Diego (CA) W 91-72 M.1.06 *San Diego (CA) W 91-72 M.1.06 *San Diego (CA) W 92-64 <						
M.1.01 *San Diego (CA) L 62-69 M.8.01 ^N-Las Vegas (QF) L 58-73 J.21.02 *San Diego (CA) ot-L 85-88 F18.02 *Laramie W 68-64 M.8.02 ^N-Las Vegas (SF) W 70-69 F.3.03 *San Diego (CA) W 80-70 M.1.03 *Laramie (d) W 86-73 J.26.04 *Laramie (d) W 86-73 J.26.04 *Laramie (CA) W 74-66 J.22.05 *San Diego (CA) ot-L 81-88 F21.05 *Laramie (Laramie (Laramie) L 71-79 J.28.06 *Laramie (d) (:00.3) ot-W 78-77 M.1.06 *San Diego (CA) W 91-72 M.11.06 ^N-Denver (CH) ot-W 69-64 J.3.07 *San Diego (CA) (:04.9) L 65-66 F17.07 *Laramie (d) L 71-80 J.19.08 *San Diego (CA) W 70-43	<u>F.19.00</u>					
M.8.01 ^N-Las Vegas (QF) L 58-73 J.21.02 *San Diego (CA) ot-L 85-88 F.18.02 *Laramie W 68-64 M.8.02 ^N-Las Vegas (SF) W 70-69 F.3.03 *San Diego (CA) W 80-70 M.1.03 *Laramie (d) W 86-73 J.26.04 *Laramie (l) W 86-73 J.26.04 *Laramie (l) W 74-66 J.22.05 *San Diego (CA) W 74-66 J.22.05 *San Diego (CA) ot-L 81-88 F.21.05 *Laramie L 65-69 J.28.06 *Laramie (d) (:00.3) ot-W 78-77 M.106 *San Diego (CA) W 91-72 M.11.06 ^N-Denver (CH) ot-W 69-64 J.3.07 *San Diego (CA) (:04.9) L 65-66 F17.07 *Laramie (d) L 71-80 J.19.08 *San Diego (CA) W 70-43						
J.21.02 *San Diego (CA) ot-L 85-88 F.18.02 *Laramie W 68-64 M.8.02 ^N-Las Vegas (SF) W 70-69 F.3.03 *San Diego (CA) W 80-70 M.1.03 *Laramie (d) W 86-73 J.26.04 *Laramie (d) W 86-73 J.21.04 *San Diego (CA) W 74-66 J.22.05 *San Diego (CA) W 74-66 J.22.05 *San Diego (CA) W 74-79 L21.05 *Laramie L 65-69 J.28.06 *Laramie (d) (:00.3) ot-W 78-77 M.1.06 *San Diego (CA) W 91-72 M.11.06 ^N-Denver (CH) ot-W 69-64 J.3.07 *San Diego (CA) (:04.9) L 65-66 F17.07 *Laramie (d) 1 71-80 J.19.08 *San Diego (CA) W 70-43				~San Diego (CA) ^N-Las Venas (OF)		
M.8.02 ^N-Las Vegas (SF) W 70-69 F.3.03 *San Diego (CA) W 80-70 M.1.03 *Laramie (d) W 86-73 J.26.04 *Laramie (L 71-79 F.21.04 *San Diego (CA) W 74-66 J.22.05 *San Diego (CA) ot-L 81-88 F.21.05 *Laramie L 65-69 J.28.06 *Laramie (d) (:00.3) ot-W 78-77 M.1.06 *San Diego (CA) W 91-72 M.1.06 ^N-Denver (CH) ot-W 69-64 J.3.07 *San Diego (CA) (:04.9) L 65-66 F17.07 *Laramie (d) L 71-80 J.19.08 *San Diego (CA) W 70-43						
F.3.03 *San Diego (CA) W 80-70 M.1.03 *Laramie (d) W 86-73 J.26.04 *Laramie (d) W 86-73 J.26.04 *Laramie (L 71-79 F.21.04 *San Diego (CA) W 74-66 J.22.05 *San Diego (CA) ot-L 81-88 F.21.05 *Laramie (d) (:00.3) ot-L 81-88 F.21.05 *Laramie (d) (:00.3) ot-W 78-77 M.1.06 *San Diego (CA) W 91-72 M.1.06 ^N-Denver (CH) ot-W 69-64 J.3.07 *San Diego (CA) (:04.9) L 65-66 F17.07 *Laramie (d) L 71-80 J.19.08 *San Diego (CA) W 70-43						
M.1.03 *Laramie W 86-73 J.26.04 *Laramie L 71-79 F.21.04 *San Diego (CA) W 74-66 J.22.05 *San Diego (CA) ot-L 81-88 F.21.05 *Laramie L 65-69 J.28.06 *Laramie (d) (:00.3) ot-W 78-77 M.1.06 *San Diego (CA) W 91-72 M.11.06 ^N-Denver (CH) ot-W 69-64 J.3.07 *San Diego (CA) (:04.9) L 65-66 F17.07 *Laramie (d) L 71-80 J.19.08 *San Diego (CA) W 70-43						
J.26.04 *Laramie L 71-79 F.21.04 *San Diego (CA) W 74-66 J.22.05 *San Diego (CA) ot-L 81-88 F.21.05 *Laramie L 65-69 J.28.06 *Laramie (d) (:00.3) ot-W 78-77 M.1.06 *San Diego (CA) W 91-72 M.11.06 ^N-Denver (CH) ot-W 69-64 J.3.07 *San Diego (CA) (:04.9) L 65-66 F17.07 *Laramie (d) L 71-80 J.19.08 *San Diego (CA) W 70-43						
J.22.05 *San Diego (CA) ot-L 81-88 F.21.05 *Laramie L 65-69 J.28.06 *Laramie (d) (:00.3) ot-W 78-77 M.1.06 *San Diego (CA) W 91-72 M.11.06 ^N-Denver (CH) ot-W 69-64 J.3.07 *San Diego (CA) (:04.9) L 65-66 F17.07 *Laramie (d) L 71-80 J.19.08 *San Diego (CA) W 70-43	J.26.04			*Laramie	L	71-79
F.21.05 *Laramie L 65-69 J.28.06 *Laramie (d) (:00.3) ot-W 78-77 M.1.06 *San Diego (CA) W 91-72 M.11.06 ^N-Denver (CH) ot-W 69-64 J.3.07 *San Diego (CA) (:04.9) L 65-66 F17.07 *Laramie (d) L 71-80 J.19.08 *San Diego (CA) W 70-43	<u>F.21.04</u>					
J.28.06 *Laramie (d) (:00.3) ot-W 78-77 M.1.06 *San Diego (CA) W 91-72 M.11.06 ^N-Denver (CH) ot-W 69-64 J.3.07 *San Diego (CA) (:04.9) L 65-66 F17.07 *Laramie (d) L 71-80 J.19.08 *San Diego (CA) W 70-43						
M.1.06 *San Diego (CA) W 91-72 M.11.06 ^N-Denver (CH) ot-W 69-64 J.3.07 *San Diego (CA) (:04.9) L 65-66 F17.07 *Laramie (d) L 71-80 J.19.08 *San Diego (CA) W 70-43						
J.3.07 *San Diego (CA) (:04.9) L 65-66 F.17.07 *Laramie (d) L 71-80 J.19.08 *San Diego (CA) W 70-43	M.1.06			*San Diego (CA)	W	91-72
<u>F.17.07 *Laramie (d) L 71-80</u> J.19.08 *San Diego (CA) W 70-43						
J.19.08 *San Diego (CA) W 70-43						
					-	
					W	79-68

- With 23 points in a 76-67 victory at UNLV last Saturday, Bradley became the eighth active player in Division 1 to surpass 2,000 career points.
- He finished the game shooting a comparatively pedestrian 6-of-14 from the floor (42.9 percent), including 5-of-10 from long range (50.0 percent) and was successful on 6-of-8 free throws (75.0 percent). He added four rebounds, three steals and an assist in the 76-67 win at Thomas & Mack Center.

WHAT HAPPENS IN LAS VEGAS... IS USUALLY GOOD FOR SAN DIEGO STATE

- Overall, San Diego State has a 42-37 lead in the all-time series with UNLV. At one time, the Aztecs trailed 26-6 in the series, but is 36-11 in the last 47 meetings between the teams.
- Since the start of the 2008-09 campaign, San Diego State has 42 victories at Thomas & Mack Center. That is the most victories by any
 school in the nation in any venue in which they have not played a home game during that span. In second place is Villanova in Madison
 Square Garden with 34 victories.
- San Diego State is 13-1 in its last 14 games at UNLV (games played at Thomas & Mack Center).
- San Diego State is 20-2 in the last 22 games played between the Aztecs and Rebels.
- Brian Dutcher has been on the sidelines for 37 of San Diego State's 41 victories in the series. While Dutcher has been on the Aztec sidelines
 for the 36 series wins, the victories have come against nine different UNLV head coaches (Bill Bayno, Max Good, Charlie Spoonhour, Jay
 Spoonhour, Lon Kruger, Dave Rice, Todd Simon, Marvin Menzies, T.J. Otzelberger and Kevin Kruger).

ROAD (AND NEUTRAL) WARRIORS

With San Diego State having played 6-of-14 regular season road/neutral contests, here are some road and neutral site facts about SDSU:

- Since the start of the 2009-10 season, San Diego State's 95-57 (.625) record in road games is the eighth best in the nation.
- Since the start of the 2009-10 season, San Diego State's 151-88 (.632) record in road/neutral games is the 10th best in the nation.
 Since the start of the 2009-10 season, among teams that have played at least 80 neutral site games, San Diego State's 56-31 (.645) record is the 12th best in the nation.
- Since the start of the 2009-10 season, San Diego State's 73-43 (.629) record in road games against the Mountain West leads the conference.

MOUNTAIN WEST OPENERS

With its 71-55 victory over Air Force in its 2022-23 Mountain West Conference opener on Wednesday, here is some San Diego State Mountain West opener info:

- In its 24 openers to Mountain West play, the Aztecs have a 16-8 record.
- San Diego State is 8-5 when its league opener is at home.
- San Diego State head coach Brian Dutcher is 3-3 in league openers, with only two of those games played at Steve Fisher Court at Viejas Arena.
- San Diego State and Air Force have played in a Mountain West opener four times, in 2002-03 & 2008-09 in Clune Arena, SDSU defeated the Falcons 63-48 and 61-44, respectively, and in Viejas Arena in 2014-15, 53-49, and on Wednesday, 71-55.

BRADLEY PASSES HEAT CHECK

Senior Matt Bradley is one of the nation's elite scoring guards. In 2021-22 he was one of six players in the nation to average 16.9 points and 5.4 rebounds, while shooting 43.8 percent from the floor, 40.1 percent from the bonus distance, 77.9 percent from the line. In addition, he was one of two players, who in a minimum of 15 home games, averaged 18.2 points while shooting at least 48.2 percent from the floor (with a minimum of 195 shot attempts) and 46.4 percent (on a minimum of 69 3-point attempts)....and is the only Division I player who has returned in 2022-23 with those stats.

- In the team's first five games he averaged 8.8 points on 15-of-52 FG (28.8 percent), with 3.4 rebounds and 1.0 assist.
- Since then, in the last eight games, he is averaging 15.2 points on 47-of-96 FG (49.0 percent), with 4.6 rebounds and 2.2 assists.
- For his career, Bradley is a 15.4 points per game scorer on 43.4 percent shooting with 4.6 rebounds and 2.0 assists per game.

MORE ON BRADLEY

Senior Matt Bradley finished the team's game against Air Force with a season-high 27 points on 9-of-12 shooting, including 6-of-7 from beyond the arc, 3-of-5 from the charity stripe and added three rebounds, an assist, a steal and did not turn the ball over in 31 minutes of action. He is the eighth Aztec, since at least the start of the 1996-97 season, to enjoy a game of at least 25 points without a turnover and is the first to do is since Jeremey Hemsley (2016-19) scored 30 points in 33 minutes at Nevada without a turnover on January 4, 2017. The other Aztecs to accomplish those minimums are:

- Xavier Thames (January 25, 2014 at Utah State) 31 points, zero turnovers in 39 minutes.
- Xavier Thames (January 15, 2014 vs. Fresno State) 28 points, zero turnovers in 34 minutes.
- Chase Tapley (December 22, 2012 vs. San Francisco) 33 points, zero turnovers in 35 minutes.
- Brandon Heath (January 24, 2004 vs. Colorado State) 26 points, zero turnovers in 43 minutes.
- Aerick Sanders (December 31, 2003 vs. Portland) 34 points, zero turnovers in 40 minutes.
- Evan Burns (February 24, 2003 vs. New Mexico) 31 points, zero turnovers in 34 minutes.
- Jason Richey (December 2, 1997 vs. Oregon) 25 points, zero turnovers in 38 minutes.

2,000 POINTS AND COUNTING

Bradley emerged from the UNLV game the eighth active player in Division I to score 2,000 career points. He joined the following active player who have totaled 2,000 career points (through December 31):

- Anotine Davis (Detroit) 3,103 points
- Taevion Kinsey (Marshall) 2,242 points
- Darius McGhee (Liberty) 2,175 points
- Jayden Gardner (Virginia) 2,143 points
- Souley Boum (Xavier) 2,105 points
- Max Abmas (Oral Roberts) 2,096 points
- Sam Sessoms (Coppin State) 2,085 points
- Matt Bradley (San Diego State) 2012 points

KEYS TO VICTORY

- San Diego State is 9-1 this season when leading at the half. (SDSU is 176-22 (.889) in the last 198)
- San Diego State is 9-1 this season when leading with five minutes to play. (SDSU is 372-14 (.964) in the last 386)
- San Diego State 8-1 this season when scoring first. (SDSU is 208-55. (.791) in the last 263)
- San Diego State is 9-1 this season when it has outrebounded its opponent. (SDSU is 235-37 (.864) in the last 272)
- San Diego State is 10-1 this season when it shoots a higher field goal percentage. (SDSU is 273-18 (.938) in the last 291)
- San Diego State is 5-1 this season when its opponent shoots 40% or lower. (SDSU is 294-39 (.883) in the last 333)
- San Diego State is 6-0 this season when it holds its opponent to under 60 points. (SDSU is 136-4 (.971) in the last 140 at home)
- San Diego State is 9-2 this season when it commits fewer turnovers than its opponent. (SDSU is 136-25 (.845) in the last 161)

OFF THE BENCH

San Diego State's bench scored 53 of the team's 95 points (55.8 percent) vs. Occidental (12/2), and this group of reserves may be the program's best since the start of the Dutcher/Fisher era (1999-00 season).

- The Azters bench is averaging 27.9 points per game, 5.0 more than the 22.9 of the 2020-21 team's bench, the highest since the start of the 1999-00 season.
- SDSU's 12.8 rebounds from the bench are 1.2 more than the average of the 2015-16 reserves, the best in the Dutcher/Fisher era.
- In addition, the 2022-23 bench's 3.1 three-pointers, 3.0 steals, 8.9 defensive rebounds, 9.8 field goals, 20.4 field goal attempts, 5.2 free throws are all single-season bests.
- The 8.1 three-point attempts, 70.2 free throw percentage, and 7.4 free throw attempts rank second for the bench since the start of the Dutcher/Fisher era.
- The Aztec bench has outscored its opponents bench 390-to-276 (27.9-to-19.7 points per game).
- Since Brian Dutcher assumed control of the program, the 2022-23 bench is trending as the best in his now sixth season as head coach.

STREAKS ON THE LINE FOR THE AZTECS ON SATURDAY

When the Aztecs play Wyoming on Saturday here are some of the streaks that are on the line for SDSU:

- 36-game win streak when shooting 50 percent or better.
- 23-game win streak in games in which it scores between 80-89 points.
- 8-game win streak against Wyoming regardless of location.
- 7-game win streak when outshooting its opponent.
- 6-game win streak when leading at the half.
- 4-game win streak in true road games.
- 2-game win streak against Wyoming in Laramie.

SERIES HISTORY VS. WYOMING

This is the 90th meeting between the schools with San Diego State winning each of the last eight matchups and overall holding a 48-41 advantage in the all-time series.

- In Laramie, SDSU is 12-27. San Diego State has won the regular-season series (home-and-home) in six of the last seven seasons in which the teams played at both home locations.
- Last season San Diego State defeated the Cowboys in Laramie, 73-66, on Feb. 28, 2021. It was the only loss Wyoming suffered on its home aloor in 2021-22.
- The series started in 1979 with the programs splitting the first four games. Wyoming then won 15 of the next 21 games from 1981 to 1990. As the series progressed, San Diego State took 11 of the next 18, before a five game winning streak for the Cowboys. Starting in the 2001-02 season, the Aztecs have earned wins in 30 of the last 42 meetings. In the same time frame, from 2001-02 to 2021-22, San Diego State, on its home court, is 17-3 against Wyoming.
- All-time series meetings against Wyoming can be found in the columns on page four and five.
- Current San Diego State player stats against Wyoming are listed below.

Player	Record	GP	GS	MinAvg.	FG-A	Pct.	3FG-A	Pct.	FT-A	Pct.	OR	DR	TR	RPG	Ast.	TO	Bik.	Stl.	Pts.	PPG
Matt Bradley	1-0	1	1	33-33.0	10-20	.500	5-9	.556	5-7	.714	0	5	5	5.0	4	4	0	0	30	30.0
Lamont Butler	4-0	4	1	73-18.3	13-25	.520	4-8	.500	8-12	.667	3	8	11	2.8	12	7	0	4	38	9.5
Jaedon LeDee	1-0	1	0	12-12.0	3-4	.750	0-0	.000	2-3	.667	2	3	5	5.0	0	0	0	1	8	8.0
Adam Seiko	7-0	7	0	139-19.9	14-29	.483	9-19	.474	3-4	.750	0	8	8	1.1	6	2	0	1	40	5.7
Keshad Johnsoi	n 6-0	6	1	78-13.0	12-19	.632	6-9	.667	4-5	.800	2	16	18	3.0	4	0	1	1	37	5.7
Nathan Mensah	ı 5-0	5	5	108-21.6	8-17	.471	0-0	.000	7-8	.875	3	23	26	5.2	4	4	4	0	23	4.6
Cade Alger	2-0	2	0	4-2.0	2-2	1.000	0-0	.000	2-2	1.000	0	0	0	0.0	0	0	0	0	6	3.0
Aguek Arop	3-0	3	0	46-15.3	1-5	.200	0-0	.000	0-0	.000	2	6	8	2.7	2	3	2	3	2	0.7
Jared Barnett	3-0	3	0	5-1.7	1-1	1.000	0-0	.000	0-0	.000	0	0	0	0.0	1	0	0	1	2	0.7
Triston Brought	on 2-0	2	0	1-0.5	0-0	.000	0-0	.000	0-0	.000	0	0	0	0.0	0	0	0	0	0	0.0
Tyler Broughtor	1 2-0	2	0	1-0.5	0-1	.000	0-0	.000	0-0	.000	0	0	0	0.0	0	0	0	0	0	0.0

LAST TIME VS. WYOMING

San Diego State 73, Wyoming 66

December 28, 2022 | Árena-Auditorium | Laramie, Wyo. | Attn: 5,438

LARAMIE, Wyo. – Matt Bradley matched his career-best with five 3-pointers and totaled 30 points, a career-best, to lead the San Diego State men's basketball team to a 73-66 victory at the Arena-Auditorium on Monday night.

With the victory, the Aztecs are in a three-way tie in the loss column for second place in Mountain West Conference play, but now hold the tiebreaker over the Cowboys and split its series with Colorado State, the two teams with which it is tied. In addition, SDSU is the only team to defeat the Cowboys on their home court in its last 14 games this year (13-1), and snaps Wyoming's 14 home game win streak which was tied for 13th best nationally. The Cowboys had not lost a home game since March 6, 2021.

The Aztecs (19-7, 11-4 Mountain West) have won at least 19 games for the 17th straight season. SDSU is tied for the third longest active Division I streak for consecutive seasons with at least 19 victories, trailing only Kansas (35 seasons) and Gonzaga (25 seasons) and tied with Belmont and Brigham Young with 17. All five schools on the list have reached at least 19 wins this season.

Bradley was 10-of-20 from the field, matching his single game best for field goals, including 5-of-9 from distance, hit 5-of-7 free throws,

F.14.09 *San Diego (CA) W J.9.10 *Laramie (d) (:04.9) L F.10.10 *San Diego (VA) W J.29.11 4 *San Diego (VA) W M.1.11 9 *Laramie W M J.24.12 13 *Laramie W M F.22.12 24 *San Diego (VA) ot-W	79-83 71-60 83-85 88-57 96-57 85-58 52-42 67-58
J.9.10 *Laramie (d) (:04.9) L F10.10 *San Diego (VA) W J.29.11 4 *San Diego (VA) W M.1.11 9 *Laramie W Height (A) J.24.12 13 *Laramie W Height (A) F.22.12 24 *San Diego (VA) Ot Height (A)	83-85 <u>88-57</u> 96-57 <u>85-58</u> 52-42 67-58
F.10.10 *San Diego (VA) W	88-57 96-57 85-58 52-42 67-58
J.29.11 4 *San Diego (VA) W M.1.11 9 *Laramie W J.24.12 13 *Laramie W F.22.12 24 *San Diego (VA) ot-W	96-57 <u>85-58</u> 52-42 67-58
M.1.11 9 *Laramie W H J.24.12 13 *Laramie W H H F.22.12 24 *San Diego (VA) ot-W H H	<u>85-58</u> 52-42 67-58
J.24.12 13 *Laramie W F.22.12 24 *San Diego (VA) ot-W	52-42 67-58
F.22.12 24 *San Diego (VA) ot-W	67-58
J.19.13 15 *Laramie L 4	45-58
F.19.13 *San Diego (VA) W	<u>79-51</u>
F.11.14 5 *Laramie L	<u>62-68</u>
J.14.15 25 *Laramie W	60-52
F.11.15 *San Diego (VA) W	67-41
M.14.15 ^N-Las Vegas (CH) (d) L	<u>43-45</u>
D.30.15 *San Diego (VA) W	67-55
F.24.16 *Laramie W	73-61
J.31.17 *San Diego (VA) W	<u>77-68</u>
D.27.17 *Laramie L	69-82
F.14.18 *San Diego (VA) W	<u>87-77</u>
J.8.19 *San Diego (VA) W	<u>84-54</u>
J.8.20 7 *Laramie W	72-52
J.21.20 4 *San Diego (VA) W	<u>72-55</u>
J.28.21 *San Diego (VA) W	87-57
J.30.21 *San Diego (VA) W	98-71
M.11.21 19 ^N-Las Vegas (QF) (d) W	<u>69-66</u>
	73-66

d - day; N - neutral site; PG - Peterson Gym; SA - Sports Arena; CA - Cox Arena; VA - Viejas Arena; CH - Championship; SF - Semifinal; QF - Quarterfinal; 1R - First Round; * - conference game; ^ - conference tournament; 0:00 — Time remaining when winning shot was made in the final 10 seconds; The number under the team's initials is its AP ranking at game time.

ELITE LEADERS

Through his first five seasons, head coach Brian Dutcher has led the Aztecs to 130 wins, the most by any SDSU coach in the 101 seasons of basketball on The Mesa.

Since the start of the 2017-18, the wo first time head coaches who were hired that year that have the most victories are:

1. Brian Dutcher, San Diego State (130)

2. Bob Richey, Furman (121)

AP APPEARANCES (since 2010-11)

Califo	rnia schools ranked by total number of appearances.	
<u>Rk.</u>	Team	No.
1.	San Diego State	93
2.	UCLA	75
3.	Saint Mary's	44
4.	USC	35
5.	California	11

STAY CONNECTED

- Athletics Website: goaztecs.com
- Twitter:@GoAztecs / @Aztec_MBB
- Facebook: facebook.com/goaztecs / AztecMBB
- Instagram: @goaztecs / aztec_mbb
- YouTube: youtube.com/goaztecscom

2022-23 MW STANDINGS (through the games of Jan. 4)

	Conference		(Overall		
	W	L	Pct.	W	L	Pct
Nevada	3	0	1.000	13	3	.812
Utah State	2	0	1.000	13	2	.867
San Diego St. (rv/rv)	2	0	1.000	11	3	.786
New Mexico (21/22)	2	1	.667	14	1	.933
San Jose State	2	1	.667	11	5	.688
Fresno State	2	1	.667	6	8	.429
Boise State	1	1	.500	11	4	.733
UNLV	0	2	.000	11	3	.786
Wyoming	0	2	.000	5	9	.357
Air Force	0	3	.000	9	7	.562
Colorado State	0	3	.000	8	8	.500

2022-23 MW PREDICTED ORDER OF FINISH

Place	Team	Points (1st place votes)
1.	San Diego State	216 (16)
2.	Wyoming	204 (4)
3.	Boise State	166
4.	Colorado State	156
5.	New Mexico	136
6.	UNLV	110
7.	Fresno State	101
8.	Utah State	96
9.	Nevada	73
10.	San Jose State	35
11.	Air Force	27

2022-23 MW PRESEASON AWARDS

Preseason All-Conference Team

Matt Bradley, Sr., G, San Diego State Isaiah Stevens, Sr., G, Colorado State Jamal Mashburn Jr., Jr., G, New Mexico Graham Ike, Jr., F, Wyoming Hunter Maldonado, Sr., G, Wyoming

Preseason Player of the Year

Graham Ike, Jr., F, Wyoming

<u>Preseason Newcomer of the Year</u> Darrion Trammell, Sr., G, San Diego State

<u>Preseason Freshman of the Year</u> Joseph Hunter, G, Fresno State

2022-23 MW PLAYERS OF THE WEEK

Date	Player
Nov. 14	Darrion Trammell, Sr., G, San Diego State
	(Freshman) Darrion Williams, F, Nevada
Nov. 21	Ed Harkless, Sr., G, UNLV
	(Freshman) Darrion Williams, F, Nevada
Nov. 28	Maurice Udeze, Sr., F, New Mexico
	(Freshman) Corbin Green, F, Air Force
Dec. 5	Max Rice, Sr., G, Boise State
	(Freshman) Donavan Dent, G, New Mexico
Dec. 12	Noah Reynolds, So., G, Wyoming
	(Freshman) Rytis Petraitis, F, Air Force
Dec. 19	Isiah Stevens, Sr., G, Colorado State
	(Freshman) Rytis Petraitis, F, Air Force
Dec. 26	Will Baker, Jr., C, Nevada
	(Freshman) Rytis Petraitis, F, Air Force
Jan. 2	Matt Bradley, Sr., G, San Diego State
	(Freshman) Rytis Petraitis, F, Air Force

grabbed five rebounds and led the team with four assists. It was the fifth time in the last nine games that Bradley had made at least four three-pointers. Also reaching double figures, for the second game in a row, was Trey Pulliam, who was 6-of-11 from the floor and knocked down 2-of-5 from the bonus distance, had five boards and three assists. In the last two games, Pulliam is 10-of-18 from the field, 55.6 percent, which includes 3-of-6 from long range and has made all four of his free throw attempts.

Both teams came out firing, shooting a combined 28-of-56 (50.0 percent) in the first 20 minutes. Eighteen of the 28 field goals came from beyond the arc with the Aztecs hitting 10 of the 18. SDSU equaled the team's season-high for threes in a game, nine, in the first 16:16 and finished the period with 10. Ultimately, San Diego State had 12 threes for the game.

Bradley started off red hot, connecting on his first five shots, including his first four from distance, and was in double figures with 7:08 to play in the half. Adam Seiko was equally hot to open the game, going 3-of-3 from beyond the arc and finishing with nine points. It is the eighth time this season and 23rd time in his college career the Boston native has made multiple threes in a game and San Diego State is 19-4 in those contests.

Pulliam added two triples, the first game since Nov. 30, 2021 against UT Arlington that he has made multiple threes in a game and Keshad Johnson knocked down both his attempts from long range. The Oakland, Calif. native, was 0-of-19 from distance to open the season but has at least one trey in three of the last four games and is 4-of-7 from beyond the arc in that time frame. For the half, SDSU was 10-of-14 (71.4 percent) from distance.

At the break, San Diego State was shooting 53.6 percent from the field (15-of-28) and held a 16-to-12 advantage on the boards. Wyoming (23-6, 12-4 Mountain West) was nearly as accurate from the floor, connecting 13-of-28 shots (46.7 percent) and 8-of-17 three-pointers (47.1 percent). Despite the Cowboys hot shooting and a raucous crowd to cheer them on, SDSU led by as many as 10 points before taking a 44-37 lead into the intermission. San Diego State is now 18-1 this season when leading at the half and 32-1 in its last 33 when it has led at the break.

In the second half, the team's shooting cooled off, but the Aztecs never relinquished the lead. San Diego State took its largest advantage of the game, 11 points at 50-39, with 17:45 to play and still held a nine-point lead, 58-49, with 9:14 remaining. But back-to-back Wyoming buckets, including a 3-pointer, trimmed the lead to four points, 58-54, at the 8:07 mark.

Every time Wyoming made inroads into the Aztecs' advantage, SDSU responded to keep the Cowboys at bay. A pair of Bradley free throws with 5:56 left on the clock put San Diego State up 62-57 and after a Bradley bucket with 4:49 made it a seven-point game, the Aztecs' 33 game win streak with a lead with five minutes to play was on the line.

Wyoming trimmed its deficit to a single point with 2:14 to go, 65-64, but Nathan Mensah answered with a pair of free throws. The Cowboys again got the lead down to one with 1:20 to go, but Pulliam took over. He hit a floater in the paint and after an empty possession by the Cowboys, drove and scored on a layup to put SDSU up 71-66 with 15 seconds to go.

Mensah finished with a team-high nine boards, six points and had two blocks. It is the 17th time this year Mensah has blocked multiple shots in a game. The senior out of Accra, Ghana did not make a shot from the floor but was 6-of-6 from the line and hit four critical foul shots in the final two minutes to help ice the victory.

The Aztec defense held the Cowboys to 39.7 shooting for the game. They are the fourth straight opponent, and 18th this season, SDSU has held to less than 40.0 percent shooting. San Diego State also owned the boards, with a 40-to-33 advantage and has won five straight and 34 of its last 35 when outrebounding its opponent.

LAST TIME OUT

San Diego State 76, UNLV 67

December 31, 2022 | Thomas & Mack Center | Las Vegas, Nev. | Attn: 7,249

LAS VEGAS – Matt Bradley surpassed 2,000 career points and the Aztecs had another strong offensive performance on Saturday afternoon, en-route to a 76-67 win over UNLV at the Thomas and Mack Center.

The Aztecs (11-3, 2-0 MW) and Rebels (11-3, 0-2 MW) traded buckets early on, with Bradley and Lamont Butler scoring five early points each, before UNLV used an 8-0 run to take a 17-10 lead with just over 12 minutes to play in the first half.

Aguek Arop ended the Rebels' run with a dunk off a nice feed from Darrion Trammell to make it a 17-12 game. Trammell would get on the scoresheet himself a few minutes later, connecting on a tough three pointer, making it a two point UNLV lead, 19-17, with 10 minutes to go in the half.

Arop would tie the game at 21-21 and then give the Aztecs the lead 23-21 when he scored on two straight possessions before Trammell made another three to give the Aztecs a 26-23 lead with 7:02 left in the first half. Bradley then sank his second triple of the game to give the Aztecs a 31-23 lead, which capped a 14-2 San Diego State run to retake control of the game. That three gave Bradley 2,000 career points for his career, making him the eighth active player to reach that milestone.

San Diego State would end the half on a 34-16 run over the final 12 minutes to take a 44-33 lead at the halftime break. Bradley finished the half with 14 points, while Arop was a perfect 5-5 from the field for 10 points.

Both teams would find scoring hard to come by to begin the second half, with only the Rebels able to sink a basket in the opening four minutes of the half. Arop then came through again, for his sixth bucket of the game, this one a monster slam to get the Aztecs on the board in the half, and still lead 48-36.

UNLV would then go on a 7-0 run to make it a 48-43 game with 12:30 left, before Bradley and Trammell would answer with a run of their own, sinking back-to-back threes, extending the Aztecs lead to 57-43.

The Rebels would go on another run to make it a five point game, 59-54, with 4:08 left before Bradley made two free throws to bring the SDSU lead back to seven, 61-54. Trammell would then ice the game with another three with 1:40 to go to make it a 66-57 game. UNLV would resort to fouling for the remainder of the game, but the Aztecs made their free throws to secure the 76-67 win.

Bradley finished with 23 points on 6-14 shooting from the field, including 5-10 from bonus distance, while Trammell scored 21 points on 4-5 shooting from behind the arc, and 9-11 from the charity stripe.

DUTCHER KEEPS THE BALL ROLLING...AND ROLLING

Brian Dutcher has on The Mesa in now his 24th season, 18 of them as the top man on San Diego State Hall of Fame Head Coach Steve Fisher's bench. In that time, he's experienced 516 victories, 14 Mountain West titles and helped the Aztecs to 15 postseason tournaments, including 10 NCAA appearances and a pair of Sweet 16 berths (2011, 2014).

- Since his ascension to the top job, prior to the 2017-18 season, he has captured four Mountain West crowns and guided his team to the championship game in the league tournament each of his five years.
- In his inaugural campaign, in 2017-18, he was the only first-year Division I head coach to guide his team to the NCAA Tournament.
- He is the only head coach in program history to win at least 21 games in each of his first five seasons.
- His 119 wins in his first five seasons are a program record for victories in a coach's first five campaigns.
- His 130 wins to date are the most of any head coach who started at his current institution at the start of the 2017-18 season.

PLAYER TIDBITS

Senior Guard Darrion Trammell

2022-23: 13.2 points, 2.8 rebs, 3.8 assists, 1.7 steals, 38.1 FG%, 37.13FG%, 82.5 FT%

Career: 17.6 points, 4.9 assists, 3.6 rebounds, 2.2 steals, 40.3 FG%, 34.9 3FG%, 83.8 FT%

2022-23 - Preseason Mountain West Newcomer of the Year, <u>MW Player of the Week (Nov. 14)</u>

2021-22 - 1st-team NABC All District 6, 1st-team All-WAC, WAC All-Defensive Team, WAC All-Tournament Team

- Can play both point and shooting guard, score from all three levels & among 67 career games, has 57 scoring at least 10 points and his team is 38-19 in those contests.
- Versus Cal State Fullerton (11/7) became the first Aztec to shoot at least .857 (6-of-7 FG), with a minimum six made field goals, in an SDSU debut since the start of the 1996-97 season.
- As an Aztec in Viejas Arena, is averaging 14.0 pts on 32-of-73 shooting (43.8 percent), incl. 16-of-37 from distance (43.2 percent) & 18-of-21 from the line (85.7 percent) with 3.9 assists, 2.7 rebs., & 1.9 steals.
- Is the only player in the MW with at least 50 assists, no more than 21 turnovers and at least 20 steals.
- One of two active players in Division I, since the start of the 2020-21 campaign, who has shot at least 83.8 percent from the line with a
 minimum of 400 attempts.
- Is 1-of-4 active players in the nation to score at least 1,000 points, while shooting at least 40.0 percent from the floor, and dish out 300
 assists since the start of the 2020-21 season.
- For his career, he has a 1.73:1 assist-to-turnover ratio on 330 dimes in 67 career games (5.9 per game).
- Tallied 44 points (14.7 ppg.) over three games at the Maui Jim Maui Invitational.
- In two games in week one, averaged 19.5 pts, 2.5 rebs, 2.5 assists, 2.0 steals vs. Cal State Fullerton & Brigham Young & earned <u>MW</u> Player of the Week.
- One of four players in Division I who totaled at least 539 points, dished out at least 157 assists and had a 1.73:1 assist-to-turnover ratio and if you add his 5-10 height to the mix, he is the only player to accomplish those statistics in 2021-22.
- Left Seattle U ranked No. 2 in free throw percentage (.840), No. 2 in steals average (2.3/g), No. 3 in assists average (5.1), No. 9 in steals (123) and No. 10 in scoring average (18.7 ppg) on its career lists.
- Ranked as the 5th most productive pick and roll scorer in the nation (6.9 ppg) according to Synergy Sports.
- In the 21 games in 2021-22 in which he made a minimum of four field goals, his team was 15-6, and in the 16 games in which he shot at least 40.0 percent from the floor, the Redhawks were 11-5.
- Reached double figure scoring in 28-of-31 games averaging 17.3 ppg (No. 5 in the WAC) in his final season at Seattle U.
- Led the WAC in steals (78), assists (155) and assists per game.

Senior Guard Matt Bradley

2022-23: 12.9 points, 4.1 rebounds, 1.8 assists, 41.9 FG%, 37.1 3FG%, 82.9 FT%

Career: 15.4 points, 4.6 rebounds, 2.0 assists, 43.4 FG%, 39.9 3FG%, 81.9 FT%

2022-23 - Preseason All-Mountain West, Mountain West Player of the Week (Jan. 2) 2021-22 - 2nd-team NABC All District 17, MW Newcomer of the Year, 1st-team All-Mountain West At UNLV (12/31), became the eighth active player in Division I to surpass 2,000-career points.

- Ar over (12/31), became me eight across pays in private in priva
- Is one of two active players with 2,000 career points, 600 rebounds and 250 assists (also: Taevion Kinsey of Marshall).
- Is utilizing the extra year of eligibility offered by the NCAA due to the COVID-19 pandemic.
- The only active player in Division 1, whose first collegiate season was in 2018-19, who has at least 2,000 points, 600 rebounds and has shot at least .434 from both the field and at least .399 from 3-point range.
- As an Aztec, when he shoots at least .400 from the floor, overall SDSU is 23-3 and when he does it at home, SDSU is 17-0.
- In his last nine games is averaging 15.2 points, 47-of-96 FG (49.0 percent), 4.6 rebounds and 2.2 assists, compared to 8.8 points, 15-of-52 FG (28.8 percent) 3.4 rebounds and 1.0 assists in his first five games of the campaign.
- In 25 career games with at least four FTA without a miss, his team is 16-9.
- With 27 points & zero turnovers against Air Force, he is the eighth Aztec since at least the start of the 1996-97 season to total at least 25 points without suffering a turnover in a game.
- One of three Aztecs to start all 32 games and played at least 30 minutes in 23 contests last year.
- In 2021-22, was one of nine players in the nation and the second Aztec since the start of the 1996-97 season, to shoot at least 43.8 percent from the field (minimum 425 shots attempts), 40.1 percent from the bonus distance (minimum 142 shot attempts).
- Led the team in scoring 18 times (14-4), in assists 13 times (8-5) & rebounds nine times (7-2) in 2021-22.
- One of six players in the nation to average 16.9 points and 5.4 rebounds, while shooting 43.8 percent from the floor, 40.1 percent from the bonus distance, 77.9 percent from the line in 2021-22.
- Became the 37th Aztec to score at least 30 points in a game when he totaled 30 at Wyoming (2/28/22).
- One of two players in the nation, who in a minimum of 15 home games, averaged 18.2 points while shooting at least 48.2 percent from
 the floor (with a minimum of 195 shot attempts) and 46.4 percent (on a minimum of 69 3-point attempts)... and is the only Division I
 player returning in 2022-23 with those stats.
- Won 23 games in 2021-22, matching the win total from his last two years at Cal combined (2019-20 & 2020-21).
- In 2020-21, was one of just five players in Division I to average 18.0 points per game, while shooting at least .455 from the field, .364 from the bonus distance, a minimum of .821 from the line, and grabbing 4.6 rebounds per game.

Senior Forward Nathan Mensah

2022-23: 6.4 points, 6.4 rebounds, 1.6 blocks, 51.5 FG%, 100.0 3FG%, 69.0 FT%

Career: 6.8 points, 6.2 rebounds, 1.6 blocks, 53.7 FG%, 25.0 3FG%, 62.0 FT%

- 2021-22 Mountain West Defensive Player of the Year, Mountain West All-Defensive Team, Third-Team All-MW

 Is utilizing the extra year of eligibility offered by the NCAA due to the COVID-19 pandemic.
- Is 5 blocks from becoming the second player in program history to achieve 800 points, 700 rebounds and 200 blocked shots (also: Leonard Allen - 1982-85).
- Only Aztec, since the start of the 1996-97 season, to shoot 100 percent with a minimum 3 FGA and grab 7 rebounds in a game. Has done
 it three times, including vs. Arizona (11/21).
- One of two active Division I players who have amassed at least 821 points, 756 rebounds, 195 blocks and hit two 3-pointers & the only one
 playing for the school where he started his college career.
- Ranks No. 3 on the program's list for career blocked shots (195) and has averaged 1.6 blocks per game in his 121 career games. At that

AZTECS VS. MOUNTAIN WEST

vs. CURRENT MEMBERSHIP

Record: 413-309 (H: 241-90, A: 136-198, N: 36-21) Streak: W9 (last: D.31.22 at UNLV)

	Overall W-L	Home W-L	Away W-L	Neu. W-L	Strk
Air Force	63-24	35-6	23-17	5-1	W7
Boise State	17-10	9-3	4-6	4-1	L3
Colorado State	e 48-43	29-14	14-27	5-2	W1
Fresno State	69-56	41-20	25-33	3-3	W7
Nevada	24-6	12-1	7-5	5-0	W8
New Mexico	43-48	28-13	12-30	3-5	W3
San Jose State	45-35	31-8	13-26	1-1	W9
UNLV	41-37	18-13	22-22	1-2	W4
Utah State	15-9	8-1	4-5	3-3	W1
Wyoming	48-41	30-11	12-27	6-3	W8
TOTAL	413-309	241-90	136-198	36-21	

30-WIN SEASONS IN CALIFORNIA (since 2010-11)

California schools that have compiled 30 win seasons since the start of the 2010-11 campaign.

San Diego State (3) 34-3 (2010-11) 31-5 (2013-14) 30-2 (2019-20) Saint Mary's (1) 30-6 (2017-18) UCLA (1) 31-5 (2016-17)

CHASING AZTEC HISTORY

Senior Nathan Mensah entered the 2022-23 season on the precipice of Aztec history.

He has the opportunity to become just the second player in program history to amass at least 800 points, 700 rebounds and 200 blocked shots in the course of a career.

At the start of this season, Mensah had 732 points, has added 89 more in the first 14 games, and has reached the 800 point plateau (821).

The Accra, Ghana native, has grabbed 89 rebounds since the start of the season to eclipse the 700-rebound milestone. He surpassed 700 boards vs. No. 14 Arizona in the Maui Invitational, and currently sits at 756 (No. 5 in program history) entering the Wyoming game. He starts today's game with 195 blocks (No. 3 in program history), five shy of 200 for his career.

If he achieves all three marks, Mensah will join **Leonard Allen** (1982-85) as the only Aztec to compile those combined numbers in their careers. Allen ranks No. 32 in points (1,019), and No. 7 in rebounds (716) and No. 2 in blocks (214).

BEST OF THE BEST...OF THE BEST

Below is a look at the best records since the start of the 2009-10 campaign. (through the games of Jan. 4)

<u>Rk.</u>	Team	W	L	Pct.
1.	Gonzaga	406	66	.860
2.	Kansas	400	85	.825
3.	Duke	380	98	.795
4.	Kentucky	375	105	.781
5.	Saint Mary's	341	109	.758
6.	Wichita State	341	110	.756
7.	Villanova	350	113	.756
8.	San Diego State	343	112	.754
9.	Arizona	348	114	.753
10.	Belmont	331	112	.747

BEST HOME RECORDS

Below is a look at the best home records in the nation since the start of the 2009-10 campaign. (through the games of Jan. 4)

Rk.	Team	W	L	Pct.
1.	Kansas	215	12	.947
2.	Gonzaga	200	13	.939
3.	Kentucky	215	17	.927
4.	Belmont	165	16	.912
5.	Duke	201	21	.905
6.	South Dakota State	164	18	.901
7.	San Diego State	192	24	.889
8.	Arizona	200	27	.881
9.	Stephen F. Austin	181	25	.879
10.	Murray State	176	25	.876

BEST ROAD RECORDS

Below is a look at the best road records in the nation since the start of the 2009-10 campaign. (through the games of Jan. 4)

Rk.	Team	W	L	Pct.
1.	Gonzaga	105	24	.814
2.	Wichita State	102	44	.699
3.	Saint Mary's	92	42	.687
4.	Kansas	93	46	.669
5.	Villanova	103	58	.640
6.	Belmont	131	78	.627
	Vermont	131	78	.627
8.	San Diego State	95	57	.625
9.	Murray State	109	67	.619
10.	Stephen F. Austin	106	66	.616

BEST ROAD & NEUTRAL RECORDS

Below is a look at the best road and neutral records in the nation since the start of the 2009-10 campaign. (through the games of Jan. 4)

Rk.	Team	W	L	Pct.
1.	Gonzaga	206	53	.795
2.	Kansas	185	73	.717
3.	Duke	179	77	.699
4.	Villanova	180	86	.677
5.	Wichita State	151	80	.654
6.	Kentucky	160	88	.645
_7.	Virginia	142	82	.634
8.	Saint Mary's	135	78	.634
9.	Belmont	166	96	.634
<u>10.</u>	San Diego State	151	88	.632

pace, he can pass Leonard Allen (1982-85), who is No. 2 with 214 blocks, in four games. The program leader in career blocked shots is Skylar Spencer who swatted 303 shots in his Aztec career (2013-16).

- Last season, he was one of five players nationally who are 6-10 or taller to block at least 71 shots and make at least one 3-pointer.
- In his last 24 games has totaled 49 blocked shots (2.0 per game).
- Has shot at least 50.0 percent in 10-of-14 games this season & for his career, when he shoots at least 40.0 percent, SDSU is 67-21.
- Has at least one block in 50 of his last 55 games, including two or more in 30 of those 50 outings.
- Among seven double-digit scoring games in 2021-22, he established a career-high vs. UC San Diego (12/22) with 19 points.
- Six of his 16 career double-digit rebounding games came in 2021-22 led by a pair of 13 rebound efforts: vs. Saint Mary's (12/17) and vs. San Jose State (2/25).
- Equaled a career-high with seven offensive boards vs. Boise State (3/12/22) in the championship game of the Mountain West tournament.
- Has recorded a block in 33 of his last 35 appearances & had at least two blocks in 23 contests (SDSU is 17-6 in those games).
- In games in which he had a minimum of three blocks, the Aztecs are 11-3 since the start of the 2021-22 season (34 games).
- He became the first Aztec player in at least 25 seasons to produce a game with at least 18 points, 13 rebounds and six blocked shots (vs. Saint Mary's on 12/22/20). He was one of just two players to do it in Division I basketball that season (also: Charles Bassey, Western Kentucky).

Junior Guard Lamont Butler

2022-23: 8.2 points, 2.0 rebounds, 2.9 assists, 45.5 FG%, 32.4 3FG%, 60.9 FT%

Career: 6.3 points, 1.9 rebounds, 2.0 assists, 1.4 steals, 40.9 FG%, 31.9 3FG%, 69.6 FT%

- 2021-22 Mountain West All-Defensive Team, Paycom Wooden Legacy All-Tournament Team
- A physical guard who can score from all three levels and is an elite defender.
- The team is 53-16 in games in which he has played and is 31-10 in his starts where he is averaging 7.6 points, 2.2 rebounds & 2.5 assists.
- His 10 assists in the first two games of 2022-23, and again in games two & three equals the best two game total in his collegiate career.
 Has begun 2022-23 with a career-best 1.48:1 assist-to-turnover & 1.00:1 steals-to-turnover ratios.
- Since the start of the Dutcher/Fisher era (1999-00) he is just the second Aztec to have four steals and a 6:1 assist-to-turnover ratio in a game (also Deandre Moore vs. Wyoming on March 1, 2001). He did it in the season opener vs. Cal State Fullerton (11/7).
- Dished out six assists without a turnover at Stanford (11/15).
- Has totaled 12 games of three or more steals and in those contests San Diego State has an 11-1 record.
- SDSU is undefeated in the eight games this season (8-0) in which he has shot at least 50.0 percent and for his career the Aztecs are 24-4
 when he makes at least half of his field goal attempts.
- In his last 8 home games is shooting 45.3 percent from the field (24-of-53) while averaging 7.0 points, 2.6 rebs., 3.5 assists and 2.8 steals.
- A starter in 39 of his last 41 appearances.
- Was the only Aztec true freshman (2020-21) to start back-to-back games since Nathan Mensah on March 15 & 16, 2019 and is just the third freshman in the last five seasons to start a game for SDSU (Matt Mitchell & Nathan Mensah).
- Led the team and was second in the Mountain West in steals (46) in his sophomore campaign.
- Recorded multiple steals in 15 contests last season with the Aztecs, going 13-2 in those games, and when he had a minimum of three steals San Diego State was 6-0.
- Scored a career-best 16 points (6-of-6 FG & 3-of-3 3FG) vs. Georgetown in the semifinal of the Paycom Wooden Legacy (the first SDSU player in 26 seasons to post a perfect night shooting from the field with at least six field goal attempts and at least three 3-point field goal attempts).
- In 2021-22, shot 50.0 percent or better in nine games (6-3) and 40.0 percent or better in 13 games (9-4).

Junior Guard Micah Parrish

2022-23: 7.8 points, 2.7 rebounds, 0.5 assists, 1.0 steals, 42.4 FG%, 37.7 3FG%, 73.9 FT%

Career: 9.9 points, 5.3 rebounds, 1.6 steals, 1.1 assists, 47.4 FG%, 35.8 3FG%, 76.0 FT%

- 2021-22 Horizon League All-Defensive Team
- A wing who can score from all three levels, plays Aztec-level defense and is an accomplished rebounder.
- Hit the game-winner against UC Irvine (11/29) when he drained a 3-pointer from the corner with 2.4 seconds left, putting the Aztecs up 71-69 to seal a 72-69 victory.
- In his last nine true road games, is averaging 10.8 pts on .425 shooting (31-of-73), with 5.6 rebs and 1.2 assists.
- Streak of 57 consecutive starts halted vs. Cal State Fullerton (11/7) and failed to grab at least one rebound for just the second time in his collegiate career (70 games).
- Versus Troy (12/5) failed to score a point for just the third time in his college career (70 games) and the first time as an Aztec.
- Has scored in double digits in four of his last 11 appearances.
- In his last four games, is averaging 8.5 pts on .481 shooting (13-of-27), 3.5 rebounds and 1.3 steals.
- A starter in his last 57 appearances at Oakland, including all 30 last season.
- In 2021-22, reached double figure scoring in 19 games, including three times reaching a career high 20 points at Northern Kentucky (2/4), Cleveland State (2/26) and at Wright State (3/3).
- Recorded two double doubles 10 points and 12 rebounds at West Virginia (11/9) and 15 points and 11 rebounds at Bowling Green (12/7) last season.
- Shot at least 40.0 percent in 17 contests and 50.0 percent or better in 12 games as a sophomore.
- Would have been the fourth player in the MW in 2021-22 to have scored 363 points, dished out 43 assists, and totaled 51 steals. Add in his 179 rebounds and he is one of two and the only one who will compete in the Mountain West in 2022-23.

Senior Forward Jaedon LeDee

2022-23: 7.3 points, 5.0 rebounds, 1.1 assists, 0.7 steals, 42.9 FG%, 76.6 FT%

<u>Career:</u> 4.2 points, 3.1 rebounds, 0.3 steals, 0.3 assists, 47.5 FG%, 72.9 FT%

- Sat out the 2021-22 season due to NCAA transfer rules.
- Reached double figure scoring in three consecutive games (Cal State Fullerton to Stanford) for the first time in his career.
- A career 3.1 rebound per game player, in his last five contests, is averaging 7.4 boards and set a career-high with 12 vs. UC San Diego (12/20).
- Set a career-best with 12 rebounds vs. UC San Diego (12/20) and is the second Aztec two grab at least 12 boards and score two or fewer

points in a game since the start of the 1996-97 season (also: Josh Davis vs. Fresno State - January 15, 2014, 13 rebounds, 0 points). In eight home games this year is averaging 8.4 points (44.4 FG%), 5.6 rebs, 1.6 assists and SDSU is 8-0, compared to 3.0 points (45.5 FG%), 2.5 rebs & 0.3 assists & his team was 28-17 in home games at both Ohio State and TCU.

- One of 11 Aztecs, since the start of the Dutcher/Fisher era (1999-00), to have a game with at least 11 free throw attempts in which he shot at least .900 from the line.
- At Stanford, shot 75.0 percent (6-of-8 FG) and scored 14 points. It was the first time in his career he shot at least 75 percent on a minimum of 8 FGAs.
- In 25 games in which he grabs at least five rebounds, he averages 7.5 points on 59-of-110 shooting (.536) and 6.4 rebounds and is 6-1 as an Aztec when he does it.
- For his career, averages 14.0 points (47.5 FG percentage), 10.4 rebounds, 1.2 steals, 1.1 assists and 0.9 blocks per 40 minutes played.
- Three of his 11 career double digit scoring games have come in his first three as an Aztec, incl. a career-high 23 vs. Brigham Young.
- In his last year of competition, 2020-21, played in 23 of the team's 26 games, including his first start for TCU vs. Providence (12/9/20).
- Set career-highs in points, points per game, assists, rebounds, minutes, field goals, field goal attempts and field goal percentage in 2020-21, his last season at TCU.
- Totaled five double figure scoring contests in 53 games at TCU & three in 26 games at Ohio State. Has three in his 10 SDSU contests.
- As a junior, ranked No. 5 on the Horned Frogs in points per game (5.8) despite playing fewer minutes than any of the top-9 regular players.
- Twice, at Iowa (2/9/21) & at Vest Virginia (3/4/21) equaled a career-best with 8 rebounds, among 10 games of 5+ rebounds.
- His 3.9 rebounds per game ranked No. 3 on the team & his 40 offensive boards were the second most among the Horned Frogs in 2020-21.

Senior Forward Keshad Johnson

•

2022-23: 6.9 points, 4.0 rebounds, 0.7 assists, 53.7 FG%, 17.6 FG%, 61.8 FT% <u>Career:</u> 5.2 points, 3.6 rebounds, 0.7 assists, 50.8 FG%, 22.5 3FG%, 58.9 FT% 2021-22 - Mountain West Player of the Week (Jan. 3)

- The prototypical Aztec wing with strength, speed and the ability to play above and finish at the rim.
- His 63 consecutive games played for SDSU rank No. 2 on the team among active players (No. 1 Nathan Mensah, 74 games).
- In his career, when he grabs at least 4 rebounds in a game the Aztecs are 33-8, and he averages 7.5 points, 5.8 rebounds and 1.0 assists in those aames.
- Shot 50.0 percent or better from the floor in 12 of the final 13 games of the 2021-22 season and 22 of his last 27 overall where he is 75-of-128 (58.6 percent) from the floor and SDSU is 21-6.
- In the last nine games is averaging 7.0 pts. on 54.8 percent shooting, is grabbing 4.3 rebounds with six assists, four steals and five blocked shots.
- Has one or fewer turnovers in 71-of-88 career games and in those 71 games San Diego State has a 57-14 record.
- In the 29 career games in which he has grabbed multiple offensive boards, SDSU is 22-7.
- A starter in all 46 games since the start of 2021-22 after coming off the bench in the first 42 of his career.
- Averaged 7.2 points, 4.5 rebounds & 1.0 assists in 23.8 minutes per game last year.
- Shot a career-best 88-of-159 (55.3 percent) from the field, including 6-of-33 (18.2 percent) from beyond the arc, but was 5-of-11 (54.6 percent) in the final 10 games of the 2021-22 season.
- In his junior campaign, established career-best in nearly every statistical category, including field goal percentage.
- Reached double figure scoring 10 times last season after achieving the mark twice in his first two seasons.
- Recorded his first double double (10 points & 11 rebounds) vs. UNLV (1/1/22) and collected his first MW Player of the Week honor.
- Second double double (14 points, 10 rebounds) came against New Mexico (1/31/22).

Senior Guard Adam Seiko

2022-23: 6.2 points, 1.8 rebounds, 0.5 assists, 48.1 FG%, 46.3 3FG%, 68.8 FT%

- <u>Career:</u> 3.8 points, 1.5 rebounds, 0.8 assists, 0.4 steals, 41.0 FG%, 38.8 3FG%, 73.5 FT%
- Utilizing the extra year of eligibility offered by the NCAA due to the COVID-19 pandemic.
- One of six players in program history to earn 100-career victories and can set the program record if SDSU wins 10 more games by the end of the season.
- His calling card is "3 and D"... 3-pointers and defense.
- 118-of-154 career buckets (76.6 percent) have been from distance and 304-of-376 shots (80.9) percent) have come from beyond the three-point line.
- Competed for the Ugandan National Team in AfroBasket 2021 & in 5 games, averaged 13.0 points (.488 FG%, .469 3FG% & 1.000 FT%), 3.4 rebounds, 2.5 assists & 1.2 steals.
- Made 10 consecutive 3-pointers over the course of three games (from Cal State Fullerton (12/22/21) to UC San Diego (12/28/21). In
 available information, was the only player to reach double-digit consecutive made 3-pointers in 2021-22 and the first to do it since Kyle
 Guy (Virginia) made 11 in a row in the 2018-19 season.
- Has 30 career games with multiple 3-pointers & the Aztecs are 26-4 in those games and have won 19 of the last 20.
- His 4-of-4 shooting from beyond the arc vs. Saint Mary's (12/17/22) marked the ninth time in the Dutcher/Fisher era that an SDSU player has been perfect from three-point range, minimum four attempts, in a game.
- San Diego State is 53-13 (.812) in games in which Seiko has at least one 3-pointer and is 53-11 (.828) when he shoots at least 40.0 percent from the field.
- One of four Aztecs, since 1999-00, to record multiple seasons of shooting at least 41.0 percent from both the field and beyond the 3-point line with a minimum of 25 3-point attempts (also: Al Faux, John Sharper & Jordan Schakel).
- Is the 21st Aztec to reach the 100 career 3-point milestone and is No. 8 on the career 3-point percentage list (minimum 100 makes).

Senior Forward Aguek Arop

2022-23: 4.8 points, 2.5 rebounds, 1.0 assists, 0.7 steals, 75.0 FG%, 37.5 FT%

- <u>Career:</u> 3.6 points, 2.6 rebounds, 0.7 assists, 0.7 steals, 50.3 FG%, 17.8 3FG%, 51.5 FT%
- Is utilizing the extra year of eligibility offered by the NCAA due to the COVID-19 pandemic.
- Generally does not practice, to limit wear and tear on his body.
- When he grabs at least one offensive rebound, the Aztecs are 56-22, and when he has two or more offensive boards, SDSU has a 30-9 record.
- Has shot .500 or better in 10-of-13 appearances this season and in 55 career games is 44-11 when he shoots at least .500 from the field.

For his career, per 40 minutes played, averages 10.5 points, 7.7 rebounds, 2.0 assists, 1.9 steals and 0.9 blocks.

AZTEC COACHING STAFF

HEAD COACH

BRIAN DUTCHER

- Sixth season as head coach (130-43 record, 68-22 MW)
- 24th year at San Diego State
- 1989 NCAA Champion
- 3 NCAA title game appearances
- 19 NCAA tournament appearances
- 14-time Mountain West champion
- 2020 USA Today National Coach of the Year
- 2020 & 2021 MW Coach of the Year (coaches & media)
- 2020 & 2021 NABC District 17 Coach of the Year
- 2020 USBWA District IX Coach of the Year

ASSISTANT COACH

DAVE VELASQUEZ

- 10th season as assistant coach (235-81 record, 123-39 MW)
- 21st season at San Diego State / 10th as AC
- Started as a student manager in 2002-03, then head manager, walk-on, scholarship athlete, director of player development and now AC

ASSISTANT COACH

CHRIS ACKER

- 4th season with San Diego State (87-19 record, 46-8 MW)
- 8th year as a Division I AC
- Was 92-9 in six years as HC at Citrus College in Los Angeles
- Won a state title w/Citrus College in 2008
- Played professionally both internationally and domestically

ASSISTANT COACH

JAYDEE LUSTER

- 2nd season with San Diego State (34-12 record, 15-4 MW)
- 7th as a Division I AC

AZTECS IN THE TOP-100 NATIONALLY (through Jan. 4)

TEAM RANKINGS

Winning Percentage (No. 36)	
Bench Points per Game (No. 37)	
Steals per Game (No. 40)	8.9
Turnovers Forced per Game (No. 41)	
Free Throws Made per Game (No. 57)	
Turnover Margin (No. 62)	+2.8/g
Scoring Margin (No. 63)	+10.4/g
3-Point Percentage Defense (No. 64)	
Free Throw Attempts per Game (No. 65)	
Scoring Defense (No. 76)	64.8/g
3-Point Percentage (No. 93)	
Rebound Margin (No. 99)	+4.0/g

PLAYER RANKINGS

Lamont Butler (Guard)

Nathan Mon	sah (Forward)
Steals (No. 92)	
Steals per Game (No. 80)	

Blocks per Game (No. 53).....

Blocks (No. 54)

Darrion Trammell (Guard) Assist-to-Turnover Ratio (No. 63).....

AZTECS IN THE MOUNTAIN WEST (through Jan. 4)

TEAM RANKINGS

Scoring Offense (No. 4)	
Scoring Defense (No. 5)	
Scoring Margin (No. 5)	
Field Goal Percentage (No. 6)	
Field Goal Percentage Defense (No. 8)	
Three-Point Field Goals Made (No. 7)	
Three-Point Field Goal Percentage (No. 5)	
Three-Point Field Goal Percentage Defense (No. 3)	
Free Throw Percentage (No. 6)	
Rebounding Offense (No. 6)	
Rebounding Defense (No. 3)	31.64/g
Rebounding Margin (No. 5)	+4.00/g
Offensive Rebounds per Game (No. 4)	10.00/g
Defensive Rebounds per Game (No. 6)	25.64/0
Assists (No. 7)	13.57/g
Assist-to-Turnover Ratio (No. 8)	1.02:1
Turnover Margin (No. 3)	+2.79/g
Steals (No. 2)	
Rlocked Shots (No. 8)	3 14/0

PLAYER RANKINGS

Matt Bradley (Guard) 3-Point Field Goals (No. 13)	
Lamont Butler (Guard)	n /
Steals (No. 4)	3/g
Keshad Johnson (Forward) Offensive Rebounds (No. 15) 1.50	0/g
<u>Jaedon LeDee (Forward)</u>	
Offensive Rebounds (No. 10) 1.86	6/g
Free Throw Percentage (No. 12)	
Rebounding (No. 18))/g
<u>Nathan Mensah (Forward)</u>	
Blocked Shots (No. 3)	l/g
Rebounding (No. 7)	
Offensive Rebounds (No. 9)	3/a

Rebounding (No. 7) 6.36/g Offensive Rebounds (No. 9) 1.93/g Defensive Rebounds (No. 9) 4.43/g

Darrion Trammell (Guard)

Assist-to-Turnover Ratio (No. 4)	
Steals (No. 5)	
Free Throw Percentage (No. 6)	
Assists (No. 6)	
3-Point Field Goals (No. 9)	
Scoring (No. 13)	13.23/g

- In 64-of-111 career games, his defensive boards are fewer than or equal to his offensive rebounds.
- When he totals more offensive than defensive boards in a game (35 times), SDSU is 28-7 and in games where his offensive rebounds are
 greater than or equal his defensive numbers (64 times) SDSU is 51-13.
- Grabbed 95 offensive rebounds in 869 minutes in the last three seasons, an average of 4.4 offensive boards per 40 minutes played.
- Since the start of the 2019-20 season has pulled down more offensive boards (111) than defensive (100).
- Does all the little things that don't end up in the box score but are needed to win games.
- Pound-for-pound the strongest player on the team who can play from the three to the five and can guard any position.
- 6-7 tall with a 7-1 wingspan.

SWEET HOME CALIFORNIA

In the first 14 games of the campaign, from Cal State Fullerton (11/7) to at UNLV (12/31), the Aztecs have played and won each of its nine contests in the state of California. Here is how important that is:

- Since the start of the 2010-11 season, San Diego State is 209-35 (.857) in games played in the state of California.
- Since the start of the 2010-11 season, San Diego State is 178-23 (.885) in games played in Viejas Arena.

HOME COURT ADVANTAGE

San Diego State has advanced to the NCAA tournament 10 of the last 12 seasons in which a national championship has been crowned, and has an NIT national semifinalist appearance during that span as well. One reason for the success is that Viejas Arena is a very tough place for opponents. Since the start of the 2009-10 campaign, and after eight home games this season, San Diego State has the seventh-highest winning percentage in the country, amassing a 192-24 home record, winning 88.9 percent of its home games during that span. With the 2022-23 season underway, here are a few of the categories to keep an eye on.

- In its last 226 home games, San Diego State has compiled a 201-25 mark, including a 108-12 record against non-conference competition at Viejas Arena.
- Since the start of the 2002-03 season, San Diego State has a 138-29 (82.5 percent) home record against conference opponents.
- Since the start of the 2012-13 campaign, the Aztecs are 147-20 at home, including a 67-9 record in non-conference home contests during
 that stretch (64-7 against non-top 25 non-conference foes).
- The Aztecs are 71-10 in their last 81 conference home games and 71-9 in their last 80 non-conference home games.

MORE HOME COOKING

.1.71

2.38:1

- In the last 51 home games, San Diego State is 47-4, with an average scoring margin of +17.1 points in those victories. Thirty four of those
 47 home wins were decided in the Aztecs' favor by at least nine points.
- The Aztecs current 13-game non-conference home court win streak, started on November 11, 2021, against UC Riverside, equals the sixth-longest in school history; a win streak that began on December 16, 2000 and ran to November 23, 2002.
- San Diego State is 58-5 in its last 63 home games dating back to January 1, 2019.
- The Aztecs are 40-4 in their 44 Mountain West Conference home games since Jan. 24, 2018.
- San Diego State has never had an undefeated home season as a Division I program. The last time the Aztecs made it through the home
 portion of the schedule unscathed was 1966-67. That season, San Diego State went 16-0 at home en route to a 24-5 record. In the Division
 I era, SDSU has ended the home portion of its schedule with a single loss on seven occasions (1977-78, 2009-10, 2010-11, 2012-13,
 2013-14, 2014-15 and 2019-20).

RECORDS SET VS. OCCIDENTAL

San Diego State set or equaled team and individual and team records in its 95-57 win over Occidental on December 2.

- The Aztecs knocked down 19 three-pointers, setting the program record, and matching the Viejas Arena record which was established by Troy on Nov. 30, 2003, the team it faced on December 5.
- SDSU committed just four personal fouls which are the fewest for the team since at least the start of the 1996-97, bettering the previous low of seven fouls vs. Boise State on Feb. 16, 2020, vs. St. Katherine on Dec. 27, 2013, and vs. Southern California on Nov. 17, 2011. Only six teams have had fewer fouls in a Division I game since at least the 1996-97 season.
- Senior Adam Seiko hit a career-record six 3-pointers and scored a career-high 20 points off the bench.
- Senior Matt Bradley had a career-best eight assists.
- Freshman Miles Byrd set career-highs in points (8), assists (6), rebounds (1) and steals (1). <u>His six assists are the most by an Aztec</u> true freshman since Chase Tapley recorded nine vs. Pomona-Pitzer on Dec. 31, 2009 and equals Jeremey Hemsley vs. East Carolina (11/23/15) and Lamont Butler vs. Wyoming on Jan. 28, 2021 among those who have competed in the Dutcher/Fisher era.
- Freshman Demarshay Johnson Jr. set career-highs in points (8), rebounds (2), assists (1) and blocks (1).
- Freshman Elijah Saunders set career-highs in points (4), rebounds (8), assists (1) and blocks (1).

SAN DIEGO STATE FINISHES IN FOURTH PLACE IN THE MAUI INVITATIONAL

In 2022 San Diego State participated in the Maui Invitational for the fourth time.

- With its 78-74 defeat versus Arkansas on Wednesday, the Aztecs went 1-2 in the 2022 edition of the Maui Invitational, have a 6-6 overall
 record, and in its four trips to Maui have second, third, fourth and sixth place finishes.
- In 2003, the team went 2-1, defeated Ohio State 83-61 in the quarterfinal, then lost to Dayton 76-71 before winning the tournament's third-place game 75-67 over host Chaminade.
- The 2014 edition also saw No. 15 SDSU post a 2-1 record. The team opened with a double-overtime victory against Brigham Young, 92-87, and followed that up with a 74-57 win against Pittsburgh. In the championship game, the No. 3 Arizona Wildcats got the better of the Scarlet and Black 61-59.
- The last time the Aztecs competed in the Maui Invitational prior to 2022 was in 2018, opening against No. 1 Duke, which resulted in a 90-64 loss. The team bounced back against Xavier with a 79-74 victory, but Iowa State handed SDSU another lopsided loss, 87-57.
- Three current Aztecs Aguek Arop, Nathan Mensah and Adam Seiko, were on the squad which competed in 2018 and are the largest number
 of players who are on the same team to have competed twice in the Maui Invitational.

TOP-25 FACTS

San Diego State opened the 2022-23 season ranked No. 19 in the Associated Press Top 25 Poll. It is the fourth time that SDSU has been
included in the AP's preseason poll; all coming during the Dutcher/Fisher era, and is the second highest ranking for the program in the

initial poll of a year.

- The previous three occasions when San Diego State was ranked in the preseason poll by the AP voters was prior to the 2010-11 season
 when the Aztecs were initially No. 25; prior to the 2012-13 campaign, when SDSU was No. 20; and the most recent appearance before this
 year, was 2014-15 when the Scarlet and Black was No. 16, the program's highest ranking in the preseason poll.
- How important is the preseason ranking or what does it portend? The three previous Aztec teams which were ranked in the preseason AP
 poll, finished a combined 84-23, including a 44-3 mark in Viejas Arena. Each squad made at least the round of 32 in the NCAA tournament
 with the 2010-11 team reaching the Sweet 16 and finishing the season with a 34-3 record.
- San Diego State's longest consecutive streak of weeks ranked in the AP Top-25 is 22 straight (Dec. 2, 2013 to Dec. 15, 2014).
- Entering this season, the Aztecs had appeared in the AP Poll for 88 weeks, and all have come since the start of the 2010-11 campaign.
- As of the Monday, Dec. 19 poll, San Diego State's 93 appearances since the start of the 2010-11 campaign, are the most of any school in California. (See box in the left column of page 5)
- Prior to this season's ranking, the last time the Aztecs appeared in the AP poll was March 15, 2021, the final poll of the 2020-21 season, and the Aztecs were ranked No. 16.
- Since the start of the 2019-20 season San Diego State has appeared in the USA Today Coaches Poll 21 times, including this year's preseason
 ranking of No. 20 and each successive week this year.

AZTECS NO. 22 IN THE ASSOCIATED PRESS & COACHES POLLS

Despite falling to a pair of teams ranked in the top-15, No. 9 Arkansas and No. 14 Arizona, at the 2022 Maui Invitational, the San Diego State men's basketball team remained in the Associated Press Top 25 and USA Today Coaches Polls, slotting in at No. 24 in each organization's rankings. SDSU totaled 189 points in the AP poll and 126 in the Coaches poll and continues to be the only Mountain West program to be ranked in either.

- This marks the 93rd week San Diego State has been ranked in the AP Top 25 since the start of the 2010-11 season, the most of any
 program in the state of California in that time frame.
- San Diego State is ranked No. 22 for the fifth time in school history. SDSU has appeared in every position in the poll between No. 4 and No. 25, except for No. 12.
- Today's poll ranking, released on Dec. 5, marks the fifth time SDSU has appeared in the AP Top 25 on this date.
- Dec. 5, 2010 No. 17
- Dec. 5, 2012 No. 17
- Dec. 5, 2013 No. 24
- Dec. 5, 2014 No. 13

TRAMMELL EARNS MOUNTAIN WEST PLAYER OF THE WEEK

Darrion Trammell, a senior guard, is the Mountain West men's basketball Player of the Week, for the week ending Sunday, Nov. 13. The announcement was made Monday morning at the league office in Colorado Springs, Colo.

- The Marin City, Calif., native, shot 60.0 percent from the floor (12-of-20), 70.0 percent from distance (7-of-10), and sank 80.0 percent of his free throws (8-of-10) in wins over Cal State Fullerton and Brigham Young, a pair of 2022 NCAA tournament teams.
- Trammell opened the 2022-23 season, his first as an Aztec, with 18 points against Cal State Fullerton. Trammell was 6-of-7 from the field, including 4-of-5 five from beyond the arc, and knocked down both his free throw attempts. He added three steals, two rebounds, and an assist in 24 minutes of action.
- Trammell hit his first two shots against CSF, a 3-pointer, 13 seconds in to stake the Aztecs to a 3-0 lead, and just before the first media timeout, a jumper to extend the advantage to five points, 9-4. His next shot was off the mark, but for the rest of the contest he did not miss in SDSU's 80-57 win over the Titans.
- Against Brigham Young, Trammell totaled 21 points, hitting 6-of-13 shot attempts from the floor (46.2 percent), 3-of-5 from the bonus distance (60.0 percent), and 6-of-8 from the line (75.0 percent), with four assists, three rebounds and a steal in a team-high 35 minutes on the floor.
- Trailing 60-58 with 8:23 to play, Trammell hit a jumper in the paint and was fouled. He sank the free throw to give SDSU its first lead, 61-60, since a 20-18 advantage with 11:55 to play in the first half.
- The Cougars jumped back in front 67-61, but Trammell hit a three and followed that with a free throw to bring SDSU back to within a bucket. He dished out assists on the team's next two possessions and with 3:48 left, helped put the Aztecs up 71-68.
- With 2:03 to go in the contest and the score 73-70 in San Diego State's favor, Trammell nailed a baseline three as the shot clock expired to extend the Aztecs' cushion to six points. Down the stretch he sank each of his four free throw attempts to secure the 82-75 victory over the program's longtime rival.
- This is the first Mountain West men's basketball Player of the Week award in Trammell's career and the first for an Aztec this season.

SDSU INKS TWO IN EARLY SIGNING PERIOD

San Diego State's men's basketball program bolstered its roster on Thursday signing guard B.J. Davis and forward Miles Heide to National Letters of Intent. The pair will compete for the Scarlet and Black beginning in the 2023-24 school year.

Davis, a 6-1, 170-pound point guard, will graduate in May from Modesto (Calif.) Christian High School. He is a three-star prospect who is ranked as the No. 137 recruit in the country, including a No. 22 national ranking at his position, and a No. 20 ranking overall within the state of California according to 247Sports.com.

Davis is a lanky ball handler whose athletic ability and crafty playing style make him explosive on both ends of the court. He possesses an impressive offensive skill set; able to create shots for both him and his teammates, as well as knocking down spot-up opportunities at an efficient rate. Defensively, Davis has proven to have great hands, finding ways to get into passing lanes and poke balls free consistently. He is an exciting and explosive addition for the Aztecs, who already have a strong backcourt coming back next year.

Davis, a team captain, led Modesto Christian as the primary ball handler in the 2021-22 campaign, averaging 17.0 points, 6.5 rebounds, 4.5 assists, and 2.6 steals per game, according to Maxpreps. He was very efficient offensively, completing the season shooting 52.4 percent from the field, 41.7 percent from the bonus distance, 88.6 percent from the line, and a 2.18:1 assist-to-turnover ratio.

He led Modesto Christian to a second-place finish at the 2022 CIF State Finals Open Division and an overall record of 30-6. Highlighting the playoff run was a 28-point performance in routing touted San Jose's Archbishop Mitty, 77-55, to reach the tournament's semifinals and was named to the All-Northern California basketball team in his junior year as well as the first-team All-Tri City Athletic League.

Davis chose the Aztecs over offers from 15 other schools including Washington and Ole Miss as well as Mountain West programs Wyoming, Boise State, and Fresno State.

Heide is a 6-9, 225-pound forward who is set to graduate from Mount Si High School in Snoqualmie, Washington, at the conclusion of the

SDSU AS A NATIONALLY-RANKED TEAM

SDSU AS A				IEAM		-
Date*	AP	Pts.	CO	Rcrd.	N	/ks.
2010-11 season - Oct. 28, 2010	- 19 weeks 25	Highest Kar 158		1 Kank: 6 0-0	PS	1
Nov. 15, 2010	25	162		1-0	٢J	2
Nov. 13, 2010 Nov. 22, 2010	18	567	22	4-0		3
Nov. 22, 2010 Nov. 29, 2010	17	594	19	6-0		4
Dec. 6, 2010	14	759	15	8-0		5
Dec. 13, 2010	11	914	10	10-0		6
Dec. 20, 2010	7	1,134	7	12-0		7
Dec. 27, 2010	7	1,157	7	14-0		8
Jan. 3, 2011	6	1,198	6	15-0		9
Jan. 10, 2011	6	1,249	6	17-0		10
Jan. 17, 2011	6	1,294	6	19-0		11
Jan. 24, 2011	4	1,386	4	20-0		12
Jan. 31, 2011	7	1,218	7	21-1		13
Feb. 7, 2011	6	1,259	6	23-1		14
Feb. 14, 2011	6	1,256	6	25-1		15
Feb. 21, 2011	6	1,327	4	27-1		16
Feb. 28, 2011	9	1,151	9	27-2		17
Mar. 7, 2011	7	1,197	6	29-2	-	18
Mar. 14, 2011	6	1,322	5	32-2	F	19
2011-12 season -	12 wooks I	Highort Par		al Pank: 2	n	
Dec. 26, 2011	- 12 weeks 25	119 119	к. тэ тш 	11-2	2	1
Jan. 2, 2012	24	196	25	12-2		2
Jan. 9, 2012	22	313	22	13-2		3
Jan. 16, 2012	16	621	16	15-2		4
Jan. 23, 2012	13	832	12	17-2		5
Jan. 30, 2012	17	566	17	18-3		6
Feb. 6, 2012	13	728	14	20-3		7
Feb. 13, 2012	13	688	15	20-4		8
Feb. 20, 2012	24	176	25	20-6		9
Feb. 27, 2012	21	304	23	22-6		10
Mar. 5, 2012	18	441	21	24-6		11
Mar. 12, 2012	22	223	23	26-7	F	12
0010 10	10 1 1	ue Li un	1.10			
2012-13 season				0.0	пс	10
Oct. 26, 2012	20 25	463	20 23	0-0	PS	13 14
Nov. 12, 2012 Nov. 19, 2012	25	128 98	25	0-1 2-1		14
Nov. 19, 2012 Nov. 26, 2012	23	182	21	4-1		16
Dec. 3, 2012	17	410	15	5-1		17
Dec. 10, 2012	18	491	15	7-1		18
Dec. 17, 2012	18	493	15	8-1		19
Dec. 24, 2012	17	557	16	11-1		20
Dec. 31, 2012	19	437	17	11-2		21
Jan. 7, 2013	16	591	15	12-2		22
Jan. 14, 2013	15	704	14	14-2		23
Jan. 28, 2013	22	302	20	16-4		1
2013-14 season						
Dec. 2, 2013	24	150		5-1		1
Dec. 9, 2013	25	159	24	7-1		2
Dec. 16, 2013	24	176	23	7-1		3
Dec. 23, 2013	20	378	20	9-1		4
Dec. 30, 2013 Jan. 6, 2014	21 13	371 823	19 15	10-1 12-1		5 6
Jan. 13, 2014	10	1,020	11	14-1		7
Jan, 20, 2014	7	1,211	7	16-1		8
Jan. 27, 2014	5	1,337	5	18-1		9
Feb. 3, 2014	5	1,370	5	19-1		10
Feb. 10, 2014	5	1,373	5	21-1		11
Feb. 17, 2014	6	1,232	7	22-2		12
Feb. 24, 2014	13	886	13	23-3		13
Mar. 3, 2014	10	995	10	25-3		14
Mar. 10, 2014	8	1,143	7	27-3		15
Mar. 17, 2014	13	890	11	29-4	F	16

* - indicates date of poll. PS - preseason ranking. F - final ranking. Continued in the column on the next page.

SDSU AS A	NATIO	NALLY	RANKED	TEAM	(continu	ued)
Date*	AP	Pts.	CO	Rcrd.	V	/ks.
2014-15 season -	7 weeks I	Highest Ro	ınk: 13			
Oct. 31, 2014	16	560	17	0-0	PS	17
Nov. 17, 2014	16	564	16	1-0		18
Nov. 24, 2014	15	736	15	3-0		19
Dec. 1, 2014	13	784	14	5-1		20
Dec. 8, 2014	18	390	16	6-2		21
Dec. 15, 2014	19	424	17	7-2		22
Feb. 23, 2015	24	117	22	22-6		1
2019-20 season -	15 wooks l	Highest F	ank: 1 Fin	al Rank: A		
Dec. 9, 2019	25	197	24	10-0		1
Dec. 16, 2019	20	431	20	10-0		2
Dec. 23, 2019	15	763	14	12-0		3
Dec. 23, 2017 Dec. 30, 2019	13	780	12	13-0		4
Jan. 6, 2020	7	1,130	7	15-0		5
Jan. 13, 2020	7	1,266	6	17-0		6
Jan. 20, 2020 Jan. 20, 2020	4	1,422	4	19-0		7
Jan. 20, 2020 Jan. 27, 2020	4	1,422	4	21-0		8
Feb. 3, 2020	4	1,400	4	23-0		9
Feb. 10, 2020	4	1,447	4	23-0		10
Feb. 17, 2020	4	1,404	4	26-0		11
	5	1,404	4	26-0		12
Feb. 24, 2020 March 2, 2020	5	1,207	5	20-1 28-1		12
March 9, 2020 March 9, 2020	6	1,373	6	30-2		14
	-	,	6		F	14
March 18, 2020	6	1,279	0	30-2	F	15
2020-21 season -	7 weeks I	Highest Ro	ınk: 16			
Dec. 7, 2020	24	123		4-0		1
Dec. 14, 2020	18	455	20	5-0		2
Dec. 28, 2020			23	6-1		1
Feb. 15, 2021	25	75		15-4		1
Feb. 22, 2021	22	222	25	17-4		2
March 1, 2021	19	406	21	19-4		3
March 8, 2021	19	462	19	20-4		4
March 15, 2021	16	521	18	23-4	F	5
2022-23 season -	5 weeks	Hiahest Rr	ınk: 17			
Oct. 17, 2022	19	394	20	0-0	PS	1
Nov. 14, 2022	17	524	19	2-0		2
Nov. 21, 2022	17	601	19	4-0		3
Nov. 28, 2022 Nov. 28, 2022	24	189	24	4-2		4
Dec. 5, 2022	22	265	22	6-2		5
500. J, LULL	~~~	205	~~~	9 2		,

* - indicates date of poll. PS - preseason ranking. F - final ranking.

school year. He is a three-star recruit who ranks No. 274 player in the nation according to PrepHoops, the No. 30 rated center in the country, and the No. 3 recruit out of the state of Washington, according to 247 Sports.

Heide is a lean big man who is a skilled interior player. His athleticism allows him to swallow up rebounds on both ends of the court, and his efficient offensive close to the basket is elite. Heide's defensive presence shows up in his block statistics, 2.3 per outing. He is a skilled big who can run the floor and contribute to the Aztecs fast-paced offense.

Heide's most productive year is his most recent, finishing his junior campaign averaging 14.5 points, 10.1 rebounds, and 2.3 blocks per game according to Maxpreps. He led Mount Si to an impressive 25-1 record on the year, including a 16-0 mark in 4A KingCo District play. Perhaps most impressive from Heide, apart from his double-double average, is his efficiency scoring the ball, shooting 71.0 percent from the field. Even more, the big man improved from his offensive totals as a sophomore significantly, more than doubling his point production which suggests he will continue to grow as a scorer within the Aztecs offense.

Heide chose the Aztecs over 13 other programs, including BYU, Iowa, and Loyola Chicago, as well as Mountain West programs Fresno State and New Mexico.

SEASON OPENERS

- With its 80-57 victory over Cal State Fullerton on November 7, San Diego State improved its record to 69-33 (.676) in season opening aames, reaardless of location.
- In its now 53rd season of Division I basketball, San Diego State is 34-19 (.642) in DI season-opening games.
- San Diego State has won its last 18 home openers, regardless of whether the game was the season opener.
- The Aztecs have won 10 consecutive season openers, regardless of location.

AZTECS PREDICTED TO FINISH FIRST IN MOUNTAIN WEST PRESEASON MEDIA POLL

- San Diego State has won an unprecedented 14 Mountain West titles in men's basketball (eight regular season & six tournament), six more than any other Mountain West program, and despite not winning either the regular season and tournament crowns in 2021-22, but returning four starters, has been predicted to finish in first by a poll of the media that regularly cover the conference.
- SDSU has been predicted to finish either first or second in the Mountain West media's preseason poll in each of the last nine years.
- It is also the 14th time in the last 18 years that San Diego State has been picked first or second in the Mountain West's preseason poll.
- San Diego State received 16 of a possible 20 first place votes.
- The Aztecs have garnered at least one first-place vote in the preseason poll in eight of the last nine years.
- Complete Mountain West media preseason predicted order of finish is located in the column on page 4.

BRADLEY AND TRAMMELL EARN PRESEASON MOUNTAIN WEST HONORS

In addition to SDSU being predicted to win its Mountain West-record 15th league title in 2022-23, a pair of Aztec players. Matt Bradley and Darrion Trammell, were included on the conference's list of preseason honors. Bradley was included on the All-MW Team and Trammell was named the Newcomer of the Year by the media who regularly cover the Mountain West.

- Last season, Bradley was second-team NABC All-District 17. Mountain West Newcomer of the Year (coaches & media), first-team All-MW (coaches), second-team All-MW (media), MW All-Tournament Team, Two-Time MW Player of the Week & ESPN National Player of the Week (March 7), NCAA March Madness Player of the Week (Match 7).
- Bradley's 542 points in 2021-22, are the 14th most in a single season in the program's Division I era (since the start of the 1970-71 campaign) and he led the team in points, was second in assists (85), and rebounds (174) and third in steals (33).
- Bradley is the second Aztec to be named to the preseason All-Mountain West in the last three seasons, joining Matt Mitchell who was named to the team prior to the 2020-21 campaign. Mitchell went on to be named the Mountain West Player of the Year and a first-team performer following that season.
- In 2021-22, Bradley was one of nine players in the nation and the second Aztec since the start of the 1996-97 season, to shoot at least 43.8 percent from the field (minimum 425 shots attempts) & 40.1 percent from the bonus distance (minimum 142 shot attempts).
- Trammell is one of four players in Division I who totaled at least 539 points, dished out at least 157 assists and had a 1.73:1 assist-to-turnover ratio last season, and if you add his 5-10 height to the mix, he is the only player to accomplish those statistics in 2021-22.
- Trammell ranked as the 5th most productive pick and roll scorer in the nation (6.9 ppg) according to Synergy Sports.
- Joining Malachi Flynn (2019-20) and Matt Bradley (2021-22), Trammell becomes the third Aztec in the last four seasons to be recognized by the media as the preseason Newcomer of the Year. Both Flynn and Bradley proved the prognosticators correct by earning the award when the season was complete.
- Complete Mountain West media preseason awards are located in the column on page 6.

CALIFORNIA DREAMIN' FOR SDSU...CALIFORNIA NIGHTMARE FOR IN-STATE OPPONENTS

- Since the start of the Coach Dutcher/Fisher era (1999-2000), the Aztecs are 129-35 (.787) against 24 of the other 25 current Division I schools in California (SDSU has not played Cal Baptist), and have a winning record against all but four of those 24 opponents.
 - In the last 96 home games against those same 24 opponents, and also starting in 1999-2000, San Diego State is 85-11 (.885).
- In program history against the 24 schools, the Aztecs are 463-325 (.588) overall.

San Diego State opened the 2022-23 season hosting an in-state foe in Cal State Fullerton and improved to 23-10 against the Titans in the all-time series. The Aztecs won at Stanford on Nov. 15, 74-62, to capture its first win against the Cardinal in five tries and downed UC Irvine 72-69 on Nov. 29. After a 16-68 defeat against Saint Mary's in the Jerry Colangelo Classic at Phoenix, SDSU has three games remaining on the schedule against in-state Division I opponents, including a game against UC San Diego on Dec. 20 at Steve Fisher Court at Viejas Arena.

2022-23 SAN DIEGO STATE ALPHABETICAL ROSTER

Most Recent Division I Season										
No.	Name	Pos.	Ht.	Wt.	Yr.	Exp.	PPG	RPG	APG	Hometown (High School/Previous School)
14	Cade Alger	F	6-9	195	Jr.	SQ	0.6	0.3	0.0	Oakdale, Calif. (Ripon Christian High/Seattle U)
33	Aguek Arop	F	6-7	225	*Sr.	4L	3.5	3.3	0.5	Omaha, Neb. (Omaha South High)
4	Jared Barnett	G	6-1	155	Sr.	1L	0.5	0.3	0.1	Los Angeles, Calif. (Westchester High)
20	Matt Bradley	G	6-4	220	*Sr.	1L	16.9	5.4	2.6	San Bernardino, Calif. (Wasatch Academy (Utah)/California)
42	Triston Broughton	G	6-4	190	Jr.	SQ	0.0	0.3	0.3	Ladera Ranch, Calif. (Tesoro High)
24	Tyler Broughton	G	6-4	190	Jr.	SQ	0.0	0.8	0.2	Ladera Ranch, Calif. (Tesoro High)
5	Lamont Butler	G	6-2	195	Jr.	2L	7.3	2.1	2.1	Moreno Valley, Calif. (Riverside Poly High)
21	Miles Byrd	G	6-7	175	Fr.	HS				Stockton, Calif. (Lincoln High)
11	Demarshay Johnson	Jr. F	6-10	235	R-Fr.	HS				Oakland, Calif. (Salesian College Prep)
0	Keshad Johnson	F	6-7	225	Sr.	3L	7.2	4.5	1.0	Oakland, Calif. (San Leandro High)
10	Cam Lawin	G	6-3	175	Fr.	HS				Chicago, Ill. (Orr Academy)
13	Jaedon LeDee^	F	6-9	240	Sr.	TR	5.8	3.9	0.3	Houston, Texas (The Kincaid School/Ohio State/TCU)
31	Nathan Mensah	F	6-10	230	*Sr.	4L	7.0	6.9	0.6	Labadi, Accra, Ghana (Findlay Prep (Nev.))
3	Micah Parrish^	G/F	6-6	200	Jr.	TR	12.1	6.0	1.4	Detroit, Mich. (River Rouge High/Oakland University)
25	Elijah Saunders	F	6-8	240	Fr.	HS				Phoenix, Ariz. (Sunnyslope High)
2	Adam Seiko	G	6-3	210	*Sr.	4L	5.3	2.0	0.9	Boston, Mass. (Sierra Canyon High (Calif.))
12	Darrion Trammell	^ G	5-10	175	Sr.	TR	17.4	3.8	5.1	Marin City, Calif. (St. Ignatius High/City College of San Francisco/Seattle U)

^ - Stats from the final full season at his previous Division I institution. * - utilizing the extra year of eligibility offered by the NCAA due to COVID-19. + - Will sit out the 2021-22 season due to NCAA transfer rules

2021-22 SAN DIEGO STATE NUMERICAL ROSTER

Most Recent Division Season										
No.	Name	Pos.	Ht.	Wt.	Yr.	Exp.	PPG	RPG	APG	Hometown (High School/Previous School)
0	Keshad Johnson	F	6-7	225	Sr.	3L	7.2	4.5	1.0	Oakland, Calif. (San Leandro High)
2	Adam Seiko	G	6-3	210	*Sr.	4L	5.3	2.0	0.9	Boston, Mass. (Sierra Canyon High (Calif.))
3	Micah Parrish	G/F	6-6	200	Jr.	TR	12.1	6.0	1.4	Detroit, Mich. (River Rouge High/Oakland University)
4	Jared Barnett	G	6-1	155	Sr.	11	0.5	0.3	0.1	Los Angeles, Calif. (Westchester High)
5	Lamont Butler	G	6-2	195	Jr.	2L	7.3	2.1	2.1	Moreno Valley, Calif. (Riverside Poly High)
10	Cam Lawin	G	6-3	175	Fr.	HS				Chicago, Ill. (Orr Academy)
11	Demarshay Johnson	Jr. F	6-10	235	R-Fr.	HS				Oakland, Calif. (Salesian College Prep)
12	Darrion Trammell	G	5-10	175	Sr.	TR	17.4	3.8	5.1	Marin City, Calif. (St. Ignatius High/City College of San Francisco/Seattle U)
13	Jaedon LeDee	F	6-9	240	Sr.	TR	5.8	3.9	0.3	Houston, Texas (The Kincaid School/Ohio State/TCU)
14	Cade Alger	F	6-9	195	Jr.	SQ	0.6	0.3	0.0	Oakdale, Calif. (Ripon Christian High/Seattle U)
20	Matt Bradley	G	6-4	220	Sr.	11	16.9	5.4	2.6	San Bernardino, Calif. (Wasatch Academy (Utah)/California)
21	Miles Byrd	G	6-7	175	Fr.	HS				Stockton, Calif. (Lincoln High)
24	Tyler Broughton	G	6-4	190	Jr.	SQ	0.0	0.8	0.2	Ladera Ranch, Calif. (Tesoro High)
25	Elijah Saunders	F	6-8	240	Fr.	HS				Phoenix, Ariz. (Sunnyslope High)
31	Nathan Mensah	F	6-10	230	*Sr.	4L	7.0	6.9	0.6	Labadi, Accra, Ghana (Findlay Prep (Nev.))
33	Aguek Arop	F	6-7	225	*Sr.	4L	3.5	3.3	0.5	Omaha, Neb. (Omaha South High)
42	Triston Broughton	G	6-4	190	Jr.	SQ	0.0	0.3	0.3	Ladera Ranch, Calif. (Tesoro High)

^ - Stats from the final full season of competition at previous Division I institution

* - Utilizing extra year of eligibility offered by the NCAA due to COVID-19

Head Coach: Assistant Coaches:

Assistant to the Head Coach: Assistant A.D. - Director of Operations: Director of Player Development: Graduate Assistant: Brian Dutcher (Minnesota, 1982), Sixth Season (24th Season Overall at SDSU) David Velasquez (San Diego State, 2007), 10th Season (21st Season Overall at SDSU) Chris Acker (Chaminade, 2004), Fourth Season (Fourth Season Overall at SDSU) JayDee Luster (Wyoming, 2011) Second Season (Second Season Overall at SDSU) Mark Fisher (Michigan, 2001), 10th Season (21st Season Overall at SDSU) Matt Soria (San Diego State, 2002), 16th Season (23rd Season Overall at SDSU) JD Pollock (Kennesaw State, 2009), Sixth Season (Sixth Season Overall at SDSU) Ali Tavakol (San Diego State, 2022) First Season (First Season Overall at SDSU)

PRONUNCIATIONS

Cade **Alger** AL-jer (like Alger Hiss)

Aguek Arop uh-GWUK uh-ROPE BROUGHT-in Keshad Johnson

KEY-shawd

Triston & Tyler Broughton

Jaedon LeDee JAY-den

Nathan Mensah

MEN-suh

Jaedon LeDee JAY-den Nathan **Mensah**

MEN-suh

Micah Parrish MIKE-uh

Elijah Saunders ee-LIE-zhah SAWN-ders Adam **Seiko** SAY-ko

Darrion Trammell DAIRY-on truh-MEL

SDSU BROADCAST ROSTER San Diego State at Wyoming | Arena-Auditorium | Laramie, Wyo. | January 7, 2023

2

Guard

Adam Seiko

6-3, 210, Senior - 4L

Sierra Canyon High (Calif.)

PPG: 6.2 RPG: 1.8 APG: 0.5

FG%: 48.1 3FG%: 46.3 FT%: 68.8

Boston, Mass.



0 Keshad Johnson Forward 6-7, 225, Senior - 3L Oakland, Calif. San Leandro High PPG: 6.9 RPG: 4.0 APG: 0.7 FG%: 53.7 3FG: 17.6 FT%: 61.8



#4 Jared Barnett Guard 6-1, 155, Senior - SQ Los Angeles, Calif. Westchester High PPG: 1.0 RPG: 1.0 APG: 1.0 FG%: 20.0 3FG%: 50.0 FT%:



#12 Darrion Trammell Guard 5-10, 175, Senior - TR Marin City, Calif. Saint Ignatius High/Seattle U

PPG: 13.2 RPG: 2.8 APG: 3.8 FG%: 38.1 3FG%: 37.1 FT%: 82.5



20 Matt Bradley Guard

6-4, 220, Senior - TR San Bernardino, Calif. Wasatch Academy/California PPG: 12.9 RPG: 4.1 APG: 1.8 FG%: 41.9 3FG%: 37.1 FT%: 82.9





Forward 6-10, 230, Senior - 4L Labadi, Accra, Ghana Findley Prep (Nev.) PPG: 6.4 RPG: 6.4 BPG: 1.6 FG%: 51.5 3FG%:100.0 FT%: 69.0



Assistant Coach Dave Velasquez 10th season (235-81, 123-39 MW) **Defensive emphasis**

21st season overall at SDSU In 2002-03 was a student manager, then head manager, walk-on, scholarship athlete, director of player development and now AC



#5

Lamont Butler Guard 6-2, 195, Junior - 2L Moreno Valley, Calif. **Riverside Poly High**

PPG: 8.2 RPG: 2.0 APG: 2.9 FG%: 45.5 3FG%: 32.4 FT%: 60.9

#13 Jaedon LeDee

Forward 6-9, 240, Senior - TR Houston, Texas The Kinkaid School/Ohio State/TCU PPG: 7.3 RPG: 5.0 APG: 1.1 FG%: 42.9 3FG%: 0.0 FT%: 76.6

21 Miles Byrd Guard 6-7,175, Freshman - HS Stockton, Calif. Lincoln Hiah PPG: 4.3 RPG: 0.5 APG: 1.5 FG%: 53.8 3FG%: 28.6 FT%: 50.0

33 Aquek Arop Forward 6-6, 220, Senior - 4L Omaha, Neb. Omaha South High PPG: 4.8 RPG: 2.5 APG: 1.0 FG%: 75.0 3FG%: 0.0 FT%: 37.5


Assistant Coach Chris Acker 4th season (87-19, 46-8 MW) Offensive emphasis 8th season as a Division 1 AC In 6 seasons as HC at Citrus College (92-9), and led Citrus to a California state title in 2008













#3

Micah Parrish Guard

6-6, 200, Junior - TR Detroit, Mich. River Rogue High/Oakland PPG: 7.8 RPG: 2.7 APG: 0.5 FG%: 42.4 3FG%: 37.7 FT%: 73.9

#11

Demarshay Johnson Jr. Forward 6-10, 235, Redshirt Freshman - HS Oakland, Calif. Salesian College Prep PPG: 2.7 RPG: 1.3 APG: 0.3 FG%: 60.0 3FG%: - FT%:100.0

#14

Cade Alaer Forward 6-9, 195, Junior - SQ Ripon, Calif. Ripon Christian High/Seattle U PPG: 2.0 RPG: 0.7 APG: 0.0 FG%: **50.0** 3FG%: **50.0** FT%:

25 Elijah Saunders Forward 6-8, 240, Freshman - HS Phoenix, Ariz. Sunnyslope High PPG: 1.5 RPG: 1.6 APG: 0.9 FG%: 26.7 3FG%: 22.2 FT%: 40.0

Head Coach

Brian Dutcher 6th season (130-43, 68-22 MW) Honors USA Today National Coach of the Year 2x NABC Division I District 17 Coach of the Year IISBWA District IX Couch of the Year 2x MW Coach of the Year Naismith Coach of the Year Finalist

Assistant Coach

JayDee Luster 2nd season (34-12, 15-4 MW) **Recruiting emphasis** 7th season as a Division I AC





BRIAN DUTCHER

Head Coach Sixth Season • 24th Season Overall at SDSU • Minnesota, 1982

Brian Dutcher enters his sixth season as San Diego State head men's basketball coach, building on the previous five years in which he led the Aztecs to five title games in Mountain West tournament, its conference-record 11th, 12th, 13th & 14th Mountain West crowns, and to a bid to the NCAA tournament three times. He is the only coach in the 101-year history of San Diego State men's basketball to win at least 20 games in each of his first five seasons. His 119 victories in five seasons (119-40) are the most for any Division I head coach whose first year guiding his current program was 2017-18 and the accompanying win percentage, 74.8 percent, is the highest for any head basketball coach in San Diego State history.

Dutcher has been recognized twice, following the 2019-20 and 2020-21 seasons, with Mountain West Coach of the Year honors and was the National Association of Basketball Coaches (NABC) Division I District 17 Coach of the Year in both those years as well. In addition, Dutcher earned USA Today National Coach of the Year and United States Basketball Writers Association (USBWA) District IX Coach of the Year distinction following the 2019-20 campaign and was one of five finalists for the 2020 Werner Ladder Naismith Men's College Coach of the Year Award.

His teams have faced top-25 ranked opponents on 15 occasions and posted a 9-6 record (60.0 percent) and includes wins over Gonzaga, UCLA and Arizona State as well as Nevada (four times) and Colorado State (twice). Since the start of the 2018-19 season, his Aztecs are 4-2 against Pac-12 opponents and 8-4 in multi-team events in season. Since the start of the 2017-18 season, SDSU has the 14th best home win percentage in the nation (88.3 percent), and in the last three years, San Diego State has posted a 91.1-win percentage (41-4) in Viejas Arena, the ninth best in the nation.

The team's success on the court is reflected in the honors his players have earned under his tutelage. In 2020 Malachi Flynn was a consensus All-American, the third Aztecs to earn that honor and the following season Matt Mitchell was recognized by the Associated Press with the All-American moniker.

San Diego State put a player on the USBWA's All-District IX first team in 2020 (Flynn) and 2021 (Mitchell). The NABC has bestowed its All-District 17 honors seven times to an Aztec in the last five years. In 2019, Jalen McDaniels earned first team designation. Flynn, Yanni Wetzell were first team and Mitchell was second team in 2020. In 2021, Mitchell and Jordan Schakel earned first team and second team honors, respectively and in 2022 Matt Bradley was a second team performer.

Within the Mountain West, Flynn was named the 2020 Mountain West Male Athlete of the Year, Player of the Year, Defensive Player of the Year, Newcomer of the Year and a member of the All-Defensive Team. In the same season, KJ Feagin was named to the all-defensive team and one year prior, Jeremy Hemsley was included on the league's all-defensive team. In 2021, Mitchell earned Mountain West Player of the Year, first team All-Mountain West and inclusion on the all-defensive team along with Nathan Mensah. In 2022, Mensah was the Mountain West Defensive Player of the Year and a member of the all-defensive team. Stadley was the Newcomer of the Year. Chad Baker-Mazara was named the Sixth Man of the Year and Lamont Butler garnered all-defensive team honors.

His players have earned 14 all-Mountain West designations and 15 player of the week honors. Two Aztecs, Trey Kell in 2018 and Mitchell in 2021, were named Mountain West tournament MVP among 10 SDSU players who have been included on the league's all-tournament team. In his five seasons, his charges have garnered 14 league all-academic team distinctions with Flynn being named to the 2020 NABC Honors Court.

The 2021-22 campaign featured a 23-9 record and SDSU's second straight appearance in the NCAA tournament and its second consecutive single-digit seed, No. 8. Six of its nine losses were by 6 points or less and after Dec. 8, 2021, five of the team's six defeats were by six points or less. Twice during that stretch, the Aztecs defeated nationally ranked Colorado State.

The team's No. 2 ranking in KenPom's adjusted defensive efficiency was the best for a Dutcher coached team and matched the program's best rating since the start of the 2006-07 season (the team was No. 2 following the 2010-11 campaign). Among its national rankings, SDSU was No. 2 in scoring defense, No. 4 in field goal percentage defense, No. 25 in 3-point field goal percentage defense and No. 32 in blocks per game.

The defensive success was in part due to Mountain West Defensive Player of the Year Nathan Mensah. The Acrra, Ghana native averaged 2.2 blocks per game to lead the Mountain West, totaled a career-high 71 blocks for the season, and was No. 5 in offensive rebounds, No. 7 in total rebounds and No. 13 in defensive boards.

Offensively, the team was led by first year player Matt Bradley, who transfered into the program in the summer of 2021. The Mountain West Newcomer of the Year and first-team all-league designee, led the team in virtually every offensive statistical category, including points (542), field goals (186), 3-pointers (57) and free throws (113).

In 2020-21, he guided San Diego State to the Mountain West regular-season and tournament crowns and earned a No. 6-seed in the NCAA tournament. The Aztecs went 23-5 and finished the regular season ranked No. 7 in field goal percentage defense (.387), No. 8 in scoring defense (60.6), No. 12 in scoring margin (+13.5), No. 14 in total steals (233), and No. 16 in turnover margin (+3.9) nationally. Among the Mountain West teams, San Diego State led the league in turnovers forced (15.15), steals per game (8.19), assist-to-turnover ratio (1.25:1), three-point field goal percentage (.381), field goal percentage defense, scoring defense, scoring margin, turnover margin and total steals. The team posted a 14-game win streak, which is the fourth longest in school history and is the third of at least nine games under Dutcher.

The 2019-20 squad ripped off a program-record 26-straight wins to open the season and peaked, for eight weeks, at a No. 4 ranking in both national polls, before finishing the regular season at No. 6. The Aztecs went 30-2, including 17-1 in Mountain West play.

In program history, his team's 30 wins in 2019-20 are the third most in a season and its two defeats are the fewest. SDSU's 17 wins in conference play are the most in program history, and its one loss is the fewest in the Aztecs' Division I era and equals the fewest since 1926-27, when it moved from junior college competition to the National Association of Intercollegiate Athletics (NAIA). San Diego State opened the 2019-20 league slate with a 15-game

winning streak, which set a new Mountain West record.

Led by junior guard and consensus second-team All-American Malachi Flynn, the team won the Continental Tires Las Vegas Invitational with a blowout victory over Creighton and a 16-point comeback win against Iowa in the championship game. A month later, three days after Utah defeated then No. 6 Kentucky, the Aztecs handed the Utes a 28-point drubbing in the Basketball Hall of Fame Classic.

With the expected return for the postseason of forward Nathan Mensah, who had been sidelined for the final 19 games of the year, San Diego State was poised for a deep run in the NCAA Tournament. The Aztecs were projected to be either a No. 1 or No. 2 seed and some felt were a Final Four team, but the corona virus pandemic put an end to the postseason and fans were left to wonder what could have been.

In 2017-18, his first season as head coach, he was the only Division I coach to guide his team to the NCAA Tournament after going 22-10 in the regular season, including winning the 2018 Mountain West Tournament championship.

Over the course of his 23 years at San Diego State, Dutcher has helped the Aztecs reach the postseason 16 times, including 11 trips to the NCAA tournament, win a conference-best 14 Mountain West titles and record 17 seasons of at least 20 victories.


Since 2008-09, SDSU has twice advanced to the NCAA Sweet 16 (2011, 2014) and NIT semifinal (2009, 2016), won at least 25 games eight times and captured 11 MW championships (seven regular season, four tournament).

In his first year on The Mesa (1999-00) the Aztecs won only five games, but improved upon their win total from the season before. After that, San Diego State posted a 14-14 record in 2000-01, before winning the 2002 MW Championship, earning an NCAA tournament bid, and finishing with a 21-12 record. The 2002-03 campaign saw SDSU receive an NIT invitation, which culminated in the program's first Division I postseason victory.

After helping attract the program's first McDonald's All-American to the 2002-03 squad, Dutcher assisted in securing the signatures of future starters and all-league performers Brandon Heath and Marcus Slaughter. The duo started their first two seasons on The Mesa, leading to the 2005-06 campaign that produced the school's first MW regular-season and tournament title sweep. The Aztecs advanced to the NCAA tournament and ultimately won a then-school-record 24 games. That appearance led to a string of 10 consecutive postseason berths.

Brian Dutcher Year-By-Year (Division I Only)

			-			1.	
		Ove	rall	Confe	erence		
Year	School (Position)	W-L	Pct.	W-L	Pct.	Postseason/Championships	
10 Seasons	at Michigan (AC)	233-98	.704	111-67	.624	8 NCAAs, 10 Postseason Appearances,	
						NCAA Champion (1989), NCAA Runne	
						Up (1992, 93)	
		Ove	rall	Confe	erence		
Year	School (Position)	W-L	Pct.	W-L	Pct.	Postseason/Championships	
1999-00	SDSU (Asst. HC)	5-23	.179	0-14	.000		
2000-01	SDSU (Asst. HC)	14-14	.500	4-10	.286		
2001-02	SDSU (Asst. HC)	21-12	.636	7-7	.500	NCAA 1st round; MW Tournament	
2002-03	SDSU (Asst. HC)	16-14	.533	6-8	.429	NIT second round	
2003-04	SDSU (Asst. HC)	14-16	.467	5-9	.357		
2004-05	SDSU (Asst. HC)	11-18	.379	4-10	.286		
2005-06	SDSU (Asst. HC)	24-9	.727	13-3	.813	NCAA 1st Round; MW RS, Tournament	
2006-07	SDSU (Asst. HC)	22-11	.667	10-6	.625	NIT 2nd Round	
2007-08	SDSU (Asst. HC)	20-13	.606	9-7	.563	NIT 1st Round	
2008-09	SDSU (Asst. HC)	26-10	.722	11-5	.688	NIT Semifinals	
2009-10	SDSU (Asst. HC)	25-9	.735	11-5	.688	NCAA 1st Round; MW Tournament	
2010-11	SDSU (Asst. HC)	34-3	.919	14-2	.875	NCAA Sweet 16; MW RS, Tournament	
2011-12	SDSU (HCIW)	26-8	.765	10-4	.714	NCAA 2nd Round; MW RS	
2012-13	SDSU (HCIW)	23-11	.676	9-7	.563	NCAA 3rd Round	
2013-14	SDSU (HCIW)	31-5	.861	16-2	.889	NCAA Sweet 16; MW RS	
2014-15	SDSU (HCIW)	27-9	.750	14-4	.778	NCAA 3rd Round; MW Co-RS	
2015-16	SDSU (HCIW)	28-10	.737	16-2	.889	NIT Semifinals; MW RS	
2016-17	SDSU (HCIW)	19-14	.576	9-9	.500		
18 Seasons	as Asst. Coach	386-209	.648	168-114	.596	8 NCAAs, 13 Postseason Appearances	
2017-18	SDSU (HC)	22-11	.667	11-7	.611	NCAA 1st Round; MW Tournament	
2018-19	SDSU (HC)	21-13	.617	11-7	.611		
2019-20	SDSU (HC)	30-2	.966	17-1	.944	MW Regular Season (postseason canceled	
2020-21	SDSU (HC)	23-5	.821	14-3	.824	NCAA 1st Round, MW RS & Tourname	
2021-22	SDSU (HC)	23-9	.719	13-4	.765	NCAA 1st Round	
2022-23	SDSU (HC)	11-3	.786	2-0	1.000		
5+ Season	as SDSU HC	130-43	.751	68-22	.756	3 NCAA, 4 MW Titles	
23+ Seaso	ns at SDSU	516-252	.672	236-136	.634	11 NCAAs, 16 Postseason Appearance	
		Ove	rall	Conference			
		W-L	Pct.	W-L	Pct.	Postseason	
33 - Souco	n Career Totals	749-350	.682	347-203	.631	19 NCAAs, 26 Postseason Appearance	



-		F		i.
μ	n	٢	TT.	ł
	u	L	ш	L

Season	12 vs. Saint Mary's (12/10/22)
Career	15 vs. Wyoming (1/30/21)

Rebounds

Season	7 vs. Arkansas (11/23/22)
Career	13 vs. San Jose State (2/8/21)

Accist

NJJIJIJ	
Season	2 vs. Kennesaw State (12/12/22)
	2 vs. UC Irvine (11/29/22)
	2 vs. Ohio State (11/21/22)
	2 vs. Cal State Fullerton (11/7/22)
Career	4 vs. UC San Diego (12/22/21)

Field Goals

Season	5 vs. Saint Mary's (12/10/22)
	5 at Stanford (11/15/22)
Career	6 at Fresno State (2/19/22)
	6 vs. New Mexico (1/31/22)
	6 vs. UC San Diego (12/22/21)
	6 vs. Wyoming (1/30/21)

Field Goals Attempted

Season	9 vs. UC San Diego (12/20/22)
Career	12 vs. Texas Southern (11/5/19)

Three-Point Field Goals

1 vs. Saint Mary's (12/10/22)
1 vs. UC Irvine (11/29/22)
1 at Stanford (11/15/22)
3 vs. UC Irvine (11/27/20)

Three-Point FG Attempted

Season	3 vs. UC Irvine (1	i1/29/22)
	3 at Stanford (11	1/15/22)
Career	7 vs. Texas South	nern (11/5/19)

Free Throws

Season	3 vs. Air Force (12/28/22)
	3 vs. UC San Diego (12/20/22)
	3 vs. Kennesaw State (12/12/22)
	3 vs. UC Irvine (11/29/22)
Career	6 vs. San Jose State (2/25/22)

Free Throws Attempted

Season Career	6 vs. UC Irvine (11/29/22) 6 vs. UC Irvine (11/29/22) 6 vs. San Jose State (2/25/22) 6 vs. Colorado State (1/8/22)
Steals	
Season	1 vs. Air Force (12/28/22)
	1 vs. UC San Diego (12/20/22)
	1 vs. Saint Mary's (12/10/22)
	1 vs. UC Irvine (11/29/22)
	1 at Stanford (11/15/22)
Career	3 at Colorado State (2/4/22)
	3 vs. Texas Southern (11/5/19)

Rlocked Shot

Season	1 vs. Air Force (12/28/22)
	1 vs. UC San Diego (12/20/22)
	1 vs. Occidental (12/2/22)
	1 vs. UC Irvine (11/29/22)
	1 vs. Arkansas (11/23/22)
Career	3 at Nevada (3/5/22)
	3 vs. UC San Diego (12/22/21)

Minutes Played

Season	35:16 vs. Arkansas (11/23/22)
Career	42:06 vs. Fresno State (3/3/22)

- His 63 consecutive games played for SDSU rank No. 2 on the team among active players (No. 1 Nathan Mensah, 74 games).
 - As starter in the last 46 games after coming off the bench in his first 42 games as an Aztec.

INTINGAN CAREER CTATICTICS

JUHI	<u>i nuci</u>	<u>LAKEEK SI</u>	<u>AIISIICS</u>																
Year	G-GS	MinAvg.	FG-FGA	Pct.	3P-3PA	Pct.	FT-FTA	Pct.	OR	DR	Reb	Avg.	PF-D	AT	TO	BS	ST	Pts	Avg.
19-20	18-0	107-5.9	12-34	.353	4-18	.222	6-16	.375	12	18	30	1.7	12-0	4	8	1	5	34	1.9
20-21	24-0	321-13.4	33-73	.452	7-21	.333	22-40	.550	25	61	86	3.6	26-1	16	12	13	6	95	4.0
21-22	32-32	762-23.8	88-159	.553	6-33	.182	47-73	.644	43	101	144	4.5	39-0	32	37	20	21	229	7.2
<u>22-23</u>	14-14	275-19.6	36-67	.537	3-17	.176	21-34	.618	21	35	56	4.0	23-1	10	15	4	5	96	6.9
TOTAL	88-46	1,465-16.6	169-333	.508	20-89	.225	96-163	.589	101	215	316	3.6	100-2	62	72	38	37	454	5.2



range, and 22-of-40 (55.0 percent) from the line.

As a Sophomore (2020-21 Season)

his career to that point.

in a loss to BYU (12/18).

points and 10 rebounds.

(12/18)

Trending

14 points vs. UC Irvine (11/27).

As a Freshman (2019-20 Season)

•

.

Quick Hits

• **KESHAD JOHNSON** (KEY-shawd)

FORWARD • 6-7 • 225 • SENIOR - 3L OAKLAND, CALIF. (SAN LEANDRO HIGH)

Second double double (14 points, 10 rebounds) came against New Mexico (1/31).

Appeared in 24 games, all off the bench, averaging 4.0 points and 3.6 rebounds.

Appeared in 18 games, all off the bench, averaging 1.9 points and 1.7 rebounds.

Appeared in the first five games of the season, the longest streak of the year for him. • Launched a season-high 12 shots, including seven three pointers against Texas Southern. Committed more than one turnover in only 1-of-18 games in which he played. Twice, against Texas Southern and at New Mexico, hit a season-best three field goals.

Played double digit minutes in 18-of-24 contests, with a career-high 22 vs. Wyoming (1/30). Appeared in the last 17 games of the season, the longest streak of consecutive games played in

Enjoyed his first two double-digit scoring games - a career-high 15 points vs. Wyoming (1/30) and

Totaled six games of multiple offensive rebounds and 10 games of four or more defensive boards. • In his first 22 career games, went 22-0, at the time the third longest streak in the nation, snapped

Made his collegiate debut against Texas Southern on Nov. 5, 2019, recording season-highs of seven

Played at least 12 minutes in a contest three times, with a season-high 21 vs. San Diego Christian

2021-22 Mountain West Player of the Week (Jan. 3)

2022-23 GAME-BY-GAME STATISTICS

The prototypical Aztec wing with strength, speed and the ability to play above and finish at the rim.	Opponent	GS	MP	FG	3FG	FT	O-D-R	PF	TP	Α	TO S	5 B
Has a 71-17 record in his college career.	CAL STATE FULLERTON	*	17	1-4	0-1	2-4	0-3-3	1	4	2	10) ()
	BRIGHAM YOUNG	*	7	2-3	0-0	0-0	1-1-2	2	4	0	0 0) ()
In the 27 career games in which he has grabbed multiple offensive boards, SDSU is 22-7.	at Stanford	*	24	5-8	1-3	0-1	0-2-2	0	11	0	1 1	0
	vs. Ohio State	*	22	2-4	0-1	2-3	1-4-5	1	6	2	0 0) ()
is a Senior (2022-23 Season)	<u>vs. Arizona</u>	*	16	3-6	0-0	2-3	4-1-5	2	8	0	10	<u>) (</u>
	<u>vs. Arkansas</u>	*	35	4-6	0-1	2-3	1-6-7	5	10	1	1 0) 1
<u>IW Rankings:</u> No. 15 in offensive rebounds	UC IRVINE	*	26	3-5	1-3	3-6	1-3-4	3	10	1	2 1	1
Recorded his first double-digit scoring game of the season and 13th of his career, 11 points, at	OCCIDENTAL	*	15	3-3	0-0	0-0	4-1-5	1	6	1	10) 1
Stanford (11/15).	TROY	*	14	0-3			0-2-2	0	0	0	2 0) ()
	<u>vs. Saint Mary's</u>	*	20	5-6	1-2	1-1	1-3-4	0	12	0	0 1	0
Totaled 10 points vs. Arkansas in a season-high 35 minutes and has shot .500+ FG% in the last	KENNESAW STATE	*	20	2-2	0-0	3-4	3-3-6	1		2	00) ()
five games.	UC SAN DIEGO	*	20	3-9	0-2		3-2-5	2	9	0	1 1	1
Tallied 10 points vs. UC Irvine, his second consecutive game with 10 points.	AIR FORCE	*	24		0-1	3-5	2-3-5	2	9	1	1 1	1
	at UNLV	*	12	0-2	0-1	0-0	0-1-1	3	0	0	4 0) ()
Season-high 12 points vs. SMC (12/10), where he knocked down a season-best 5 FGs.	at Wyoming											
	NEVADA											
ıs a Junior (2021-22 Season)	NEW MEXICO											
	at Colorado State											
<u>IW Rankings:</u> No. 15 in blocks	at Air Force											
A starter in all 32 games after coming off the bench in the first 42 of his career.	UTAH STATE											
Averaged 7.2 points, 4.5 rebounds & 1.0 assists in 23.8 minutes per game.	SAN JOSE STATE											
	<u>at Nevada</u>											
Shot a career-best 88-of-159 (55.3 percent) from the field, including 6-of-33 (18.2 percent) from	BOISE STATE											
beyond the arc, but was 5-of-11 (54.6 percent) in the final 10 games of the season.	<u>at Utah State</u>											
Established career-best in nearly every statistical category, including field goal percentage.	UNLV											
	at Fresno State											
Reached double figure scoring 10 times after achieving the mark twice in his first two seasons.	COLORADO STATE											
Recorded his first double double (10 points & 11 rebounds) vs. UNLV (1/1) and in doing so collected	at New Mexico											
his first MW Player of the Week honor.	at Boise State											
Second double double (14 noints, 10 rehounds) came against New Mexico (1/31)	WYOMING											

Shot 33-of-73 (45.2 percent) from the floor, including 7-of-21 (33.3 percent) from three-point MISCELLANEOUS STATS/SAN DIEGO STATE RECORD

2022-2	3 Season		Career	
Category	Games	SDSU W/L	Games	SDSU W/L
Double-Figure Scoring	4	2-2	16	14-2
15-Point Games	0	0-0	1	1-0
Double-Figure Rebounding	0	0-0	4	4-0
Dobuble Doubles	0	0-0	2	2-0
Led SDSU in Scoring	0	0-0	1	1-0
Led SDSU in Rebounding	2]-]	12	9-3
Led SDSU in Assists	0	0-0	2	2-0
Multiple Steals	0	0-0	8	7-1
One Turnover or Less	11	8-3	71	57-14

Consecutive Games	Current	Long
Consecutive Games Played	63	63*
Scoring A Point	-	21
Scoring in Double Digits	-	3
One Turnover or Less	-	27

In his career,	when he grabs at least	4 rebounds in a game the Azte	cs are 33-8, and he aver	ages 7.5 points, 5.8 rebou	nds and 1.0 assists in those games.
CL . FO O		fi , 10 f. 1 fr 110	00 1000 1.1		

- Shot 50.0 percent or better from the floor in 12 of the final 13 games of the 2021-22 season and 22 of his last 27 overall where he is 75-of-128 (58.6 percent) from the floor and SDSU is 21-6.
- In the last nine games is averaging 7.0 pts. on 54.8 percent shooting, is grabbing 4.3 rebounds with six assists, four steals and five blocked shots.
- Has one or fewer turnovers in 71-of-88 career games and in those 71 games San Diego State has a 57-14 record.

Points	
Season	20 vs. Occidental (12/2/22)
Career	20 vs. Occidental (12/2/22)
Rebound	ls
Season	5 vs. Ohio State (11/21/22)
Career	7 at UNLV (1/1/22)
Assists	
Season	1 vs. Occidental (12/2/22)
	1 vs. UC Irvine (11/29/22)
	1 vs. Arkansas (11/23/22)
	1 at Stanford (11/15/22)
	1 vs. Brigham Young (11/11/22)

	1 vs. Cal State Fullerton (11/7/22)
Career	5 vs. San Jose State (2/8/21)
	5 at Air Force (1/22/21)

Quick Hits

row in the 2018-19 season.

attempts, in a game.

As a Senior in 2022-23

Stanford (11/15).

Maui Invitational

As a Senior in 2021-22

the bonus distance.

minutes of action vs. Occidental (12/2).

total of double digit games (from 3 to 9).

3-pointers vs. UC San Diego (12/22).

•

Field Goals

 Season
 7 vs. Occidental (12/2/22)

 Career
 7 vs. Occidental (12/2/22)

Field Goals Attempted

 Season
 11 vs. Occidental (12/2/22)

 Career
 11 vs. Occidental (12/2/22)

Three-Point Field Goals

Season 6 vs. Occidental (12/2/22) Career 6 vs. Occidental (12/2/22)

Three-Point FG Attempted

Season 9 vs. Occidental (12/2/22) Career 9 vs. Occidental (12/2/22)

- ---

 Free Throws

 Season
 3 vs. Cal State Fullerton (11/7/22)

 Career
 6 vs. Pepperdine (12/6/20)

Free Throws Attempted

Season	4 at UNLV (12	2/31/22)
Career	8 - 2x; last: vs	. Colorado St. (3/11/22)

Steals Season 2 vs. Troy (12/5/22)

Career 3 vs. Jackson State (11/27/18)

Blocked Shots

Career 1 at New Mexico (2/5/19)

Minutes Played

 Season
 24:54 vs. Air Force (12/28/22)

 Career
 38:06 at UNLV (1/1/22)

IN THE SDSU RECORD BOOK

CAREER

 Conference Victories

 No. 3 - 53

 Victories

 No. 6 - 100

 3-Point Field Goal Percentage

 No. 7 - .3881

 Games

 No. 9 - 130

 3-Point Field Goals

 No. 16 - 118

SINGLE SEASON

<u>3-Point Field Goal Percentage</u>

No. 19 - .4042 (2021-22) Victories

No. 29 - 27 (2019-20)

SEIKO CAREER STATISTICS

JEIK	<u>u cari</u>	<u>CER DIAII</u>																	
Year	G-GS	MinAvg.	FG-FGA	Pct.	3P-3PA	Pct.	FT-FTA	Pct.	OR	DR	Reb	Avg.	PF-D	AT	TO	BS	ST	Pts	Avg.
18-19	32-0	389-12.2	17-40	.425	14-33	.424	21-28	.750	3	28	31	1.0	27-0	20	19	1	9	69	2.2
19-20	29-0	359-12.4	28-65	.431	20-54	.370	7-9	.778	4	26	30	1.0	27-0	16	10	0	10	83	2.9
20-21	27-7	542-20.1	34-98	.347	27-82	.329	18-23	.783	6	48	54	2.0	39-0	37	19	0	15	113	4.2
21-22	29-7	681-23.5	50-121	.413	38-94	.404	15-22	.682	7	50	57	2.0	29-0	27	24	0	15	153	5.3
<u>22-23</u>	13-0	244-18.8	25-52	.481	19-41	.463	11-16	.688	5	19	24	1.8	11-0	6	7	0	6	80	6.2
TOTAL	130-14	2,215-17.0	154-376	.410	118-304	.388	72-98	.735	25	171	196	1.5	133-0	106	79	1	55	498	3.8



Utilizing the extra year of eligibility offered by the NCAA due to the COVID-19 pandemic.

Made 10 consecutive 3-pointers over the course of three games (from Cal State Fullerton (12/22/21) to UC San Diego (12/28/21). At the time, the only player to reach double-digit con-

secutive made 3-pointers in 2021-22 and the first to do it since Kyle Guy (Virginia) made 11 in a

118-of-154 career buckets (76.6 percent) have been from distance and 304-of-376 shots (80.9)

Competed for the Ugandan National Team in AfroBasket 2021 & in 5 games, averaged 13.0 points

His 4-of-4 shooting from beyond the arc vs. Saint Mary's (12/17/21) marks the ninth time in the

Dutcher/Fisher era that an SDSU player has been perfect from three-point range, minimum four

Totaled a then season-best 8 points, including his first game of the year with multiple triples, at

Shot 66.7 percent (6-of-9) from the floor, 40.0 percent (2-of-5) from distance, w/ 8 rebs at 2022

Scored a career-high 20 points and shot 66.7 percent (6-of-9) from bonus distance in just 18

Went 50-of-121 (41.3 percent) from the field, including 38-of-94 (a team-best 40.4 percent) from

Reached double-digit scoring six times and the Aztecs were 6-0 in those games, tripling his career

Made seven starts in 29 total appearances, playing a career-high 23.5 minutes per game.

(.488 FG%, .469 3FG% & 1.000 FT%), 3.4 rebounds, 2.5 assists & 1.2 steals.

Hit a 3-pointer & was 3-of-3 from the charity stripe vs. Cal State Fullerton (11/7).

Equaled a then career-high with 14 points vs. Ohio State (11/21).

Averaged 5.3 points, 2.0 rebounds and 0.9 assists per game.

His calling card is "3 and D"... 3-pointers and defense.

percent) have come from beyond the three-point line.

GUARD • 6-3 • 210 • SENIOR - 4L Boston, Mass. (Sierra Canyon High (Calif.))

2022-23 GAME-BY-GAME STATISTICS

	Opponent	GS	MP	FG	3FG	FT	O-D-R	PF	TP	A	то	s	B
	CAL STATE FULLERTON		16	1-1	1-1	3-3	0-1-1	2	6	1	0	0	0
	BRIGHAM YOUNG		16	0-1	0-1	0-0	1-1-2	3	0	1	0	0	0
	at Stanford		22	2-3	2-3	2-2	1-2-3	1	8	1	1	0	0
	vs. Ohio State		22	5-6	2-3	2-2	0-5-5	1	14	0	1	0	0
	vs. Arizona		21	1-2	0-1	0-0	0-1-1	0	2	0	0	1	0
	vs. Arkansas		16	0-1	0-1	2-2	0-2-2	1	2	1	3	1	0
	UC IRVINE		17	2-4	1-3	1-2	0-0-0	0	6	1	0	1	0
	OCCIDENTAL		18	7-11	6-9	0-0	1-0-1	0	20	1	0	0	0
	TROY		19	1-6	1-5	0-0	1-1-2	0	3	0	0	2	0
,	vs. Saint Mary's		16	0-2	0-2	0-1	0-1-1	2	0	0	1	0	0
	KENNESAW STATE		INJ										
	UC SAN DIEGO		17	2-6	2-5	0-0	0-2-2	1	6	0	0	0	0
	AIR FORCE		25	3-7	3-5	0-0	1-3-4	1	9	0	1	1	0
	at UNLV		20	1-2	1-2	1-4	0-0-0	0	4	0	0	0	0
	at Wyoming												
	NEVADA												
	NEW MEXICO												
	at Colorado State												
	at Air Force												
	UTAH STATE												
	SAN JOSE STATE												
	at Nevada												
	BOISE STATE												
	at Utah State												
	UNLV												
	at Fresno State												
	COLORADO STATE												
	at New Mexico												
	at Boise State												
	WYOMING												

MISCELLANEOUS STATS/SAN DIEGO STATE RECORD

2022-	23 Season		Career	
	Games	SDSU W/L	Games	SDSU W/L
Double-Figure Scoring	2	2-0	12	10-1
15-Point Games	1	1-0	1	1-0
Led SDSU in Scoring	1	1-0	2	2-0
Led SDSU in Rebounding	1	1-0	2	2-0
Led SDSU in Assists	0	0-0	3	2-1
Multiple Steals	1	1-0	10	9-1
One Turnover or Less	12	10-2	112	88-24

Consecutive Games	Current	Long
Consecutive Games Played	32	36
Scoring A Point	3	26
One Turnover or Less	7	22
At Least One Three-Pointer	3	5
* - Denotes an active streak		

One of two players in the Mountain West to have at least 76 percent of his total field goals coming $\frac{Do}{15}$ from beyond the arc (minimum: 50 field goals). Three consecutive double digit scoring games, the longest of his career, started with three straight Lea

As a Junior in 2020-21

- Appeared in 27 games and earned the first start of his career vs. Colorado State (1/2).
- Set career-highs with 14 pts and five assists at Air Force (1/22).
- Hit a career-high 26 3-pointers & had seven games in which he hit multiple threes.

As a Sophomore in 2019-20

- Appeared in 29 games off the bench, including a career-high 23 straight from Nov. 22-to-Feb. 22.
- A team high 71.4 percent of his field goals were from the bonus distance (20-of-28).

As a Redshirt Freshman in 2018-19

- Made his collegiate debut vs. Arkansas-Pine Bluff on Nov. 6, 2018, scoring two points in 11 minutes.
- Scored 13 points off the bench in the 3 games (most points off the bench for SDSU) at the Maui Jim Maui Invitational (MJMI), including going 3-for-5 (.600) from three-point range.

Trending

- Has 30 career games with multiple 3-pointers & the Aztecs are 26-4 in those games and have won 19 of the last 20.
 - For his career, he averages 0.6 turnovers per game & has a 1.34:1 assist-to-turnover ratio.
- San Diego State is 56-13 (.812) in games in which Seiko has at least one 3-pointer and is 53-11 (.828) when he shoots at least 40.0 percent from the field.
- One of four Aztecs, since 1999-00, to record multiple seasons of shooting at least 41.0 percent from both the field and beyond the 3-point line with a minimum of 25 3-point attempts
 (also: Al Faux, John Sharper & Jordan Schakel).
 - One of six players in program history to earn 100-career victories and can set the program record if SDSU wins 10 more games by the end of the season.

μ	Π.
	ш

19 vs. Kennesaw State (12/12/22)
20 at Wright State (3/3/22)*
20 vs. Cleveland State (2/26/22)*
20 at Northern Kentucky (2/4/22)

Rebounds

Season 6 vs. UC San Diego (12/20/22) Career 12 at West Virginia (11/9/21)* 12 at Milwaukee (2/20/21)* 12 vs. Cleveland State (2/5/21)*

<u>Assists</u>

2 vs. Brigham Young (11/11/22) Season 2 vs. Cal State Fullerton (11/7/22) Career 4 at Robert Morris (2/11/22)* 4 vs. Michigan Dearborn (1/24/22)* 4 vs. Ohio Christian (1/7/22)* 4 vs. Cleveland State (3/9/21)* 4 vs. Northern Kentucky (3/8/21)*

Field Goals

8 vs. Kennesaw State (12/12/22) Season 8 vs. Kennesaw State (12/12/22) Career

Field Goals Attempted

13 vs. Kennesaw State (12/12/22) Season Career 14 vs. Purdue Fort Wayne (2/24/22) 14 at Northern Kentucky (2/4/22)*

Three-Point Field Goals

4 vs. Occidental (12/2/22) Season 5 vs. Wright State (2/18/22)* Career

Three-Point FG Attemptor

THECC	
Season	9 vs. Occidental (12/2/22)
Career	10 vs. IUPUI (3/1/22)*

Free Throws

7 vs. Brigham Young (11/11/22) Season 11 at Robert Morris (2/13/21)* Career

Free Throws Attempted

Career	15 at Robert Morris (2/13/21)*
<u>Steals</u>	
Season	3 vs. Brigham Young (11/11/22)
Career	4 vs. IUPUI (3/1/22)*
	4 vs. Purdue Fort Wayne (2/24/22)*
	4 vs. Northern Kentucky (2/20/22)*

4 vs. Michigan Dearborn (1/24/22)* 4 vs. Youngstown State (3/2/21)* 4 at Robert Morris (2/13/21)* 4 vs. Detroit (2/23/21)*

Blocked Shots

Season	2 vs. UC San Diego (12/20/22)
Career	2 vs. UC San Diego (12/20/22)
	2 vs. Cleveland State (3/9/21)*
	2 at Milwaukee (2/20/21)*
	2 vs. Youngstown State (1/16/21)*
	2 vs. Wright State (1/2/21)*
	-

Minutes Played

Season	28:1	0 vs. Arkansas (11/23/22)
Career	48 c	ıt Milwaukee (2/20/21)*

* - at Oakland

Quick Hits

MICAH PARRISH (MIKE-uh)

GUARD/FORWARD • 6-6 • 200 • JUNIOR - TR ROCHESTER, MICH, (RIVER ROUGE HIGH/OAKLAND UNIVERSITY)

2021-22 Horizon League All-Defensive Team 2020-21

Horizon League All-Freshman Team, Three-Time Horizon League Freshman of the Week

Quick Hits		2022	-23	GAM	F-RY-	GAN	ie stat	'ISTI(S			
 First name pronounced MIKE-uh. 			20	or an		0/11/						
• A wing who can score from all three levels, plays Aztec-level defense and is an accomplished re-	Opponent	GS	MP	FG	3FG	FT	O-D-R		TP	A TO	S	B
bounder.	CAL STATE FULLERTON		21	1-3	1-1	2-2	0-0-0	0		2 1	1	_0_
	BRIGHAM YOUNG at Stanford		<u>19</u> 18	0-3		<u>7-8</u> 1-1	0-2-2		_/	2 1	3	_0_
 A starter in his last 57 appearances at Oakland. 	vs. Ohio State		23	<u> </u>	3-5		0-2-2	4	- 9	1 (
	vs. Arizona		25	<u>0-0</u> 4-7	<u>3-5</u> 2-5		0-3-3	<u> </u>	10	<u> </u>	<u> </u>	
As a Junior (2022-23 Season)	vs. Arkansas		28	0-4		2-2	0-1-1	2	2	1 1		_0
Debuted as an Aztec vs. Cal State Fullerton (11/7) and finished with 5 points, two assists and a	UC IRVINE		20	3-7	2-3		2-3-5	1	9	0 7		0
steal in just shy of 21 minutes.	OCCIDENTAL	*	25	5-11		0-1	0-2-2	0	14	0 7	1	0
	TROY		14	0-4	0-2	0-0	0-2-2	1	0	0 7	2 1	0
• Scored 9 points at Stanford (11/15), where he knocked down multiple threes for the first time as	vs. Saint Mary's		18	1-4	1-2	1-2	0-1-1	1	4	0 1	0	0
an Aztec, and for the 19th time in his collegiate career.	KENNESAW STATE		26	8-13	3-7	0-1	0-2-2	4	19	0 0	2	0
• Has a sthen eason-best 15 pts. vs. Ohio State (11/21) on 6-of-8 FG (75.0 percent), the eighth	UC SAN DIEGO		21	2-6	1-3	0-0	2-4-6	2	5	0 1	1	2
time he has shot at least 75 percent with a minimum of four FGA & the first as an Aztec.	AIR FORCE		12	1-3			0-1-1	2	6	0 2	0	0
	<u>at UNLV</u>		18	2-5	0-2	0-0	2-3-5	1	4	1 2	2	_1
• Hit the game-winner against UC Irvine (11/29) when he drained a 3-pointer from the corner with	at Wyoming											
2 seconds left, putting the Aztecs up 71-69 to seal the win.	NEVADA New Mexico											
• In his first start as an Aztec, reached double figure scoring, 14 pts vs. Occidental (12/2), for the	at Colorado State											
third time in the last five games.	at Air Force											—
 Set season-best in points (19), field goals (8) and matched a season-high with 13 field goal 	UTAH STATE											_
	SAN JOSE STATE											
attempts (13) vs. Kennesaw State (12/12).	at Nevada											_
	BOISE STATE											_
As a Sophomore at Oakland (2021-22 Season)	at Utah State											_
Horizon League Rankings: No. 6 in steals per game, No. 7 in free-throw percentage, No. 8 in steals,	UNLV											
	at Fresno State											
No. 8 in minutes per game, No. 9 in free throws, No. 15 in minutes	COLORADO STATE											
<u>NCAA Rankings:</u> No. 105 in steals per game, No. 115 in steals, No. 122 in minutes per game, No. 154	at New Mexico											_
in free-throw percentage, No. 285 in free throws, No. 314 in minutes	at Boise State											_
• A starter in each of his 30 annearances	WYOMING											

MISCELLANEOUS STATS/SAN DIEGO STATE & OAKLAND RECORD

2022-	23 Season		Career	
Category	Games	OAK W/L	Games	SDSU/OAK W/L
Double-Figure Scoring	4	3-1	37	20-17
15-Point Games	2	2-0	18	9-9
10-Rebound Games	0	0-0	5	0-5
Double Doubles	0	0-0	4	0-4
Led TEAM in Scoring	1	1-0	5	4-1
Led TEAM in Rebounding	1	1-0	13	3-10
Led TEAM in Assists	0	0-0	3	2-1
Multiple Three-Pointers	6	5-1	24	14-10
One Turnover or Less	6	5-1	39	20-19

.

Consecutive Games	Current	Long
Consecutive Games Played	33	33*
Scoring A Point	5	58
One Turnover or Less	-	5
* - Denotes an active streak		

As a Freshman at Oakland (2020-21 Season)

Horizon League Rankings: No. 1 in steals, No. 3 in steals per game, No. 9 in minutes, No. 10 in offensive rebounds, No. 11 in rebounds, No. 14 in double doubles NCAA Rankings: No. 34 in steals, No. 82 in steals per game, No. 137 in offensive rebounds, No. 186 in rebounds, No. 212 in minutes, No. 333 in double doubles Made his college debut at Xavier (11/25) grabbing eight rebounds, dishing out an assist and having three steals with two points.

- Among 29 appearances, earned a starting assignment in each of the last 27 games.
- Shot over 40.0 percent in 21 games, over 50.0 percent in 19, over 60.0 percent in 15 and 70.0 percent or higher in nine.
- Reached double figure scoring in 14 games, including a season-high 18 points on two occasions: at Detroit (12/26) and at Robert Morris (2/13).
- Nabbed multiple rebounds in 28 games with a season-high 12 coming vs. Cleveland State (2/5) and then matched at Milwaukee (2/20). .

Trending

.

- Streak of 57 consecutive starts halted vs. Cal State Fullerton (11/7) and failed to grab at least one rebound for just the second time in his collegiate career (73 games) •
- In his last four games, is averaging 8.5 pts on .481 shooting (13-of-27), 3.5 rebounds and 1.3 steals.
 - In six games as an Aztec, in which he's hit multiple 3-pointers, the team is 5-1.
- Versus Troy (12/5) failed to score a point for just the third time in his college career (73 games) and the first time as an Aztec. ٠
- In two true road games this season, is averaging 6.5 points, 3.5 rebounds and 0.5 assists, while shooting 41.7 percent from the floor in those games.
- Has scored in double digits in four games this season.

PARRISH CAREER	STATISTICS
----------------	------------

<u>FARR</u>	<u>(ірп с</u>	AREER JIA															^ - at	Uakland	
Year	G-GS	MinAvg.	FG-FGA	Pct.	3P-3PA	Pct.	FT-FTA	Pct.	OR	DR	Reb	Avg.	PF-D	AT	TO	BS	ST	Pts	Avg.
20-21*	29-27	842-29.0	93-169	.550	15-43	.349	53-75	.707	69	98	167	5.8	79-3	33	32	15	50	254	8.8
21-22*	30-30	1030-34.3	114-259	.440	47-133	.353	88-110	.800	50	129	179	6.0	74-3	43	56	7	51	363	12.1
22-23	14-1	292-20.9	36-85	.424	20-53	.377	17-23	.739	6	32	38	2.7	21-0	7	18	3	14	109	7.8
TOTAL	73-58	2,158-29.6	243-513	.474	82-229	.358	158-208	.760	125	259	384	5.3	174-6	83	106	25	115	726	9.9

2022	-23	GAM	-BY-	GAM	E	STAT	ISTI	C

. (00)	 Recorded two double doubles 10 points and 12 rebounds at West Virginia (11/9) and 15 points and 11 rebounds at Bowling Green (12/7).
1/22) 2/21)*	 Shot at least 40.0 percent in 17 contests and 50.0 percent or better in 12 games.
/ 21]	 His 179 rebounds were the second most on the squad.
	• Totaled double digit rebounds in three contests: matching his career-high with 12 at West Virginia
/22)	(11/9) and 11 each at Bowling Green (12/7) and at Wright State (2/5).
1/ 22]	• Grabbed at least five boards in 20 games and the Golden Grizzlies were 14-6 in those contests.
/24/22)*	 No. 3 among Golden Grizzlies in steals (51) and assists (43).

A starter in each of his 30 appearances.

- (43)
- Among 13 games with multiple assists, Oakland was 11-2 in those contests.
- His 1.15:1 steal to turnover ratio, would have ranked No. 2 on the 2021-22 Aztecs.
- Would have been the fourth player in the MW in 2021-22 to have scored 363 points, dished out 43 assists, and totaled 51 steals. Add in his 179 rebounds and he is one of two and the only one who will compete in the Mountain West in 2022-23.

Reached double figure scoring in 19 games, including three times reaching a career high 20

points at Northern Kentucky (2/4), Cleveland State (2/26) and at Wright State (3/3).

• In games in which he had multiple steals, Oakland was 12-5, and he averaged 2.6 thefts per outina.

Olie Intionel of Less	0	
Consecutive Games	Current	Lo
Consecutive Games Played	33	3
Scoring A Point	5	
0 T		

Dointe	
POINTS	

3 vs. Occidental (12/2/22) Season 3 vs. Occidental (12/2/22) Career

Rebounds Season

2 vs. Occidental (12/2/22) 2 vs. Occidental (12/2/22) Career

Assists

2 vs. Kennesaw State (12/12/22) Season 2 vs. Kennesaw State (12/12/22) Career

Field Goals

1 vs. Occidental (12/2/22) Season Career 1 vs. Occidental (12/2/22) 1 vs. New Mexico (1/31/22) 1 vs. UNLV (1/24/22) 1 vs. San Jose State (2/8/21) 1 vs. Wyoming (1/28/21) 1 vs. Texas Southern (11/5/19)

Field Goals Attempted

4 vs. Occidental (12/2/22) Season 4 vs. Occidental (12/2/22) Career

Three-Point Field Goals

1 vs. Occidental (12/2/22) Season Career 1 vs. Occidental (12/2/22)

Three-Point FG Attempted

2 vs. Occidental (12/2/22) Season 2 vs. Occidental (12/2/22) Career

Free Throws

Season	
Career	1 vs. Cal Poly (12/28/19)

Free Throws Attempted

Season	
Career	2 vs. Cal Poly (12/28/19)

Storls

Season	1 vs. Occidental (12/2/22)
Career	1 vs. Occidental (12/2/22)
	1 vs. UNLV (1/24/22)
	1 vs. San Jose State (2/8/21)
	1 vs. Wyoming (1/30/21)
	1 at Air Force (1/22/21)
	1 vs. Texas Southern (11/5/19)

Blocked Shots

Season Career

Minutes Played

Season	11:13 vs. Occidental (12/2/22)
Career	11:13 vs. Occidental (12/2/22)



JARED BARNETT

GUARD • 6-1 • 155 • SENIOR - SQ PLAYA VISTA, CALIF. (WESTCHESTER HIGH)

Quick Hits

A non-scholarship player who has appeared in 29 games (28-1) in his three seasons as an Aztec.

As A Senior (2022-23 Season)

• Had a rebound and an assist, both matching a career-high, vs. Cal State Fullerton (11/7).

4

- Sank a 3-pointer and grabbed two rebounds in a career-high 11 minutes vs. Occidental (12/2). •
- Dished out a career-high two assists vs. Kennesaw State (12/12). •

As A Junior (2021-22 Season)

- Made eight appearances all off the bench, with his season debut coming vs. Georgetown (11/25). •
- Saw a career-high 18 minutes of action, including a season-high 3:13 vs. New Mexico (1/31). •
- Scored buckets against UNLV (1/24) and New Mexico (1/31) matching a career high.
- Snatched his first offensive board vs. UNLV (1/24) and had a defensive rebound vs. Colorado . State (1/8).
- Lone assists came vs. New Mexico (1/31) and had a steal vs. UNLV (1/34). .

As A Sophomore (2020-21 Season)

- Made his season debut vs. UC Irvine (11/27) and grabbed his first collegiate rebound.
- In a season-high 3:44 of action vs. St. Katherine (12/2) picked up his first assist and attempted his first shot of the season.
- Grabbed his first steal of the year at Air Force (1/22).
- Sank his first bucket of the season vs. Wyoming (1/28).
- Had an assist & a steal vs. Wyoming (1/30).
- Scored his second bucket of the year vs. San Jose State (2/8) and added a steal and rebound in the game.
- Totaled one assist vs. Syracuse in the NCAA Tournament (3/19).

As A Freshman (2019-20 Season)

- Made his collegiate debut vs. Texas Southern (11/5).
- Averaged 0.3 points, 0.2 assists, 0.1 steals in 1.6 minutes per game. .
- Went 1-of-6 from the floor (16.7 percent) and 1-of-2 from the free throw line (50.0 percent). .
 - Bucket came vs. Texas Southern where he also picked up his steal.
- Free throw was hit against Cal Poly (12/28), where he also recorded his first collegiate assist. •
- Second assist came versus New Mexico (2/11).
- . Saw a season-high four minutes of floor time against San Diego Christian (12/18).
- Appeared in a season-high three consecutive games, from 12/18 (vs. San Diego Christian) to . 12/28 (vs. Cal Poly).

High School

- A 2019 graduate of Westchester High School in Los Angeles, Calif.
- Earned second-team All-Western League honors as a senior after averaging 13.0 points, 6.0 assists and 3.0 rebounds per game.
- Helped guide the Comets to a 24-5 record and a berth in the Los Angeles City Section finals in 2018-19.
- Was named to the academic honor roll in each of his four years.
- Also competed in track and field.

2020-21 Mountain West Scholar-Athlete, Academic All-Mountain West

	2022-23	GAM	E-BY	GAN	ie stat	ISTI	CS				
Opponent	GS MP	FG	3FG	FT	O-D-R	PF	TP	A	TO	s	B
CAL STATE FULLERTON	4	0-0	0-0	0-0	0-1-1	0	0	1	2	0	0
BRIGHAM YOUNG	DNF										_
at Stanford	DNF)									
<u>vs. Ohio State</u>	DNF	•									
vs. Arizona	DNF)									
<u>vs. Arkansas</u>	DNF										_
UC IRVINE	DNF										
OCCIDENTAL	11	1-4	1-2	0-0	1-1-2	1	3	0	1	1	0
TROY	DNF										_
<u>vs. Saint Mary's</u>	DNF										
KENNESAW STATE	5		0-0	0-0	0-0-0	1	0	2	1	0	0
UC SAN DIEGO	DNF										
AIR FORCE	DNF										_
at UNLV	DND										_
at Wyoming											_
NEVADA											
NEW MEXICO											
at Colorado State											
at Air Force											_
UTAH STATE											_
SAN JOSE STATE											
at Nevada											_
BOISE STATE											
at Utah State											
UNLV											
at Fresno State											_
COLORADO STATE											
at New Mexico											_
at Boise State											_
WYOMING											

MISCELLANEOUS STATS/SAN DIEGO STATE RECORD

2022-	23 Season		Career	
Category	Games	SDSU W/L	Games	SDSU W/L
Double-Figure Scoring	0	0-0	0	0-0
15-Point Games	0	0-0	0	0-0
Led SDSU in Scoring	0	0-0	0	0-0
Led SDSU in Rebounding	0	0-0	0	0-0
Led SDSU in Assists	0	0-0	0	0-0
Multiple Three-Pointers	0	0-0	0	0-0
One Turnover or Less	2	2-0	28	27-1

Consecutive Games	Current	Long
Consecutive Games Played	-	5
Without Fouling Out	29	29*
Scoring A Point	-	2
At Least One Three-Pointer	-	1
One Turnover or Less	2	26
* - Denotes an active streak		

RARNETT CAREER STATISTICS

DANT		ANLLN JIP																	
Year	G-GS	MinAvg.	FG-FGA	Pct.	3P-3PA	Pct.	FT-FTA	Pct.	OR	DR	Reb	Avg.	PF-D	AT	TO	BS	ST	Pts	Avg.
19-20	10-0	16-1.6	1-6	.167	0-1	.000	1-2	.500	0	0	0	0.0	5-0	2	2	0	1	3	0.3
20-21	8-0	17-2.1	2-3	.667	0-0	.000	0-0	.000	0	2	2	0.3	1-0	4	3	0	3	4	0.5
21-22	8-0	18-2.3	2-4	.500	0-0	.000	0-0	.000	1	1	2	0.3	0-0	1	1	0	1	4	0.5
22-23	3-0	20-6.7	1-5	.200	1-2	.500	0-0	.000	1	2	3	1.0	2-0	3	4	0	1	3	1.0
TOTAL	29-0	71-2.4	6-18	.333	1-3	.333	1-2	.500	2	5	7	0.2	8-0	10	10	0	6	14	0.5

		٠			
Р	ጉ	П	п	t	c

r UIII S	
Season	15 vs. Ohio State (11/21/22)
Career	16 vs. Boise State (3/12/22)
	16 vs. Georgetown (11/25/21)

VCDOOID	49
Season	4 vs. Occidental (12/2/22)
	4 vs. UC Irvine (11/29/22)
Career	6 vs. Creighton (3/17/22)
	6 vs. New Mexico (1/31/22)
	6 vs. Colorado State (1/8/22)

<u>Assists</u>

Season	6 at Stanford (11/15/22)
	6 vs. Cal State Fullerton (11/7/22)
Career	6 at Stanford (11/15/22)
	6 vs. Cal State Fullerton (11/7/22)
	6 vs. Wyoming (1/28/21)

Field Goals

Season	6 vs. Ohio State (11/21/22)
Career	6 vs. Ohio State (11/21/22)
	6 vs. Georgetown (11/25/21)
	6 at Utah State (1/16/21)

Field Goals Attempted

12 vs. Ohio State (11/21/22) Season 14 vs. Southern California (11/26/21) Career

Three-Point Field Goals

2 vs. Occidental (12/2/22) Season 2 at Stanford (11/15/22)) 3 vs. Boise State (3/12/22) Career 3 vs. Georgetown (11/25/21)

Three-Point FG Attempted

Season	4 vs. Troy (12/5/22)
	4 vs. Cal State Fullerton (11/7/22)
Career	6 vs. Arizona State (11/18/21)

Free Throws

Season	5 vs. Saint Mary's (12/10/22)
Career	5 vs. Saint Mary's (12/10/22)
	5 vs. UC Riverside (11/9/21)
	5 vs. Nevada (3/12/21)

Free Throws Attempted

Steals


6 vs. Brigham Young (11/11/22) Season 6 vs. Brigham Young (11/11/22) Career

Blocked Shots

Season	1 vs. UC Irvine (11/29/22)
	1 at Stanford (11/15/22)
Career	1 vs. UC Irvine (11/29/22)
	1 at Stanford (11/15/22)
	1 at Utah State (1/26/22)
	1 vs. Boise State (1/22/22)
	1 vs. Colorado State (1/8/22)
	1 vs. Long Beach State (11/30/21)
	1 vs. Pepperdine (12/6/20)
	••

Minutes Played

Season	31:20 vs. Ohio State (11/21/22)
Career	35:16 at San Jose State (2/9/22)



As a Sophomore (2021-22 Season)

As A Freshman (2020-21 Season)

NCAA Rankings: No. 104 in steals per game, No. 191 in steals

Utah State on 1/16/21) for SDSU in the last 26 years.

(Kyle Spain & Richie Williams in 2005-06).

• Led the team and was second in the Mountain West in steals (46).

before a wrist injury sidelined him for 40 days.

<u>MW Rankings:</u> No. 2 in steals

MW Rankinas: No. 4 in steals

A physical guard who can score from all three levels and is an elite defender.

 In the first seven games, averaged 9.7 points on 45.8 percent shooting (22-of-48), 47.1 percent from distance (8-of-17) and 72.7 percent from the line (16-of-22), 2.1 rebounds and 2.0 assists,

Scored a career-best 16 points (6-of-6 FG & 3-of-3 3FG) vs. Georgetown in the semifinal of the Paycom Wooden Legacy (the first SDSU player in 26 seasons to post a perfect night shooting from the field with at least six field goal attempts and at least three 3-point field goal attempts).

Is the only player, regardless of class, to compile at least 13 points & five steals off the bench (at

Combine his 13 pts & 5 steals at Utah State & he is just the third San Diego State true freshman

to have at least that many points and steals in a game since the start of the 1996-97 season

Quick Hits

•

LAMONT BUTLER

GUARD • 6-2 • 195 • JUNIOR - 2L MORENO VALLEY, CALIF. (RIVERSIDE POLY HIGH)

2021-22 Mountain West All-Defensive Team Paycom Wooden Legacy All-Tournament Team 2020-21

Mountain West Scholar-Athlete, Academic All-Mountain West

2022-23 GAME-BY-GAME STATISTICS

	A physical guard who can score from all three levels and is an elite detender.												_
	Was the only Aztec true freshman (2020-21) to start back-to-back games since Nathan Mensah	Opponent	GS	MP	FG	3FG	FT	O-D-R	PF	TP	A TO	S	B
		CAL STATE FULLERTON	*	23	5-10		0-0	0-3-3	3	11	6 1	4	0
	on March 15 & 16, 2019 and is just the third freshman in the last five seasons to start a game for	BRIGHAM YOUNG	*	23	2-4		0-0	0-2-2	4	5	4 4	6	0
	SDSU (Matt Mitchell & Nathan Mensah).	at Stanford	*	28	3-5	2-3		0-0-0	1	11	60	1	1
	Is the 25th Aztec since the start of the 1999-00 season to finish a game with a 6:1 assists-to-turn-	<u>vs. Ohio State</u>	*	31	6-12		2-2	0-2-2	2	15	30	1	0
·	•	<u>vs. Arizona</u>	*	25	2-8		0-0	0-0-0	4	4	1 5	1	0
	over ratio (vs. Cal State Fullerton - 11/7/22) and if you include his 4 steals, he is one of two	vs. Arkansas	*	22	3-9		3-5	0-2-2	2	9	0 3	1	0
	SDSU players, and the first since Deandre Moore vs. Wyoming on 3/1/01.	UC IRVINE	*	30	3-7		0-0	0-4-4	4	6	4 1	3	1
	Since the start of the Dutcher/Fisher era (1999-00) is just the second Aztec to have four steals &	OCCIDENTAL	*	17	3-5	2-3		1-3-4	0	9	3 1	0	0
		TROY	*	22	0-6		0-0	0-2-2	3	5	3 2	2	0
	a 6:1 assist-to-turnover ratio in a game (also Deandre Moore vs. Wyoming on March 1, 2001). He	<u>vs. Saint Mary's</u>	*	30	3-7		5-8	0-3-3	2	11	2 0	1	0
	did it in the season opener vs. Cal State Fullerton (11/7).	KENNESAW STATE	*	23	4-7		0-2	0-1-1	4	9	3 2	4	0
		UC SAN DIEGO	*	24	2-8		0-0	0-3-3	3	5	3 2		0
		AIR FORCE	*	21	3-6		0-0	0-2-2	2	6	2 4	2	0
ls	a Junior (2022-23 Season)	at UNLV	*	15	4-5	1-1	0-0	0-0-0	4	9	0 2	0	0
٨V	N Rankings: No. 4 in steals	at Wyoming											-
		NEWADA											_
IL.	<u>AA Rankings:</u> No. 80 in steals per game, No. 92 in steals	NEW MEXICO at Colorado State											_
•	Scored 11 pts vs. Cal State Fullerton (11/7) with three boards and a game-high 6 assists & 1												-
	turnover and four steals. Since the start of the Dutcher/Fisher era (1999-00) he is just the second	at Air Force UTAH STATE											_
		SAN JOSE STATE											-
	Aztec to have four steals and a 6:1 assist-to-turnover ratio in a game (also Deandre Moore vs.	at Nevada											-
	Wyoming on March 1, 2001).	BOISE STATE											_
	Back-to-back double digit scoring games for the first time this season, at Stanford (11/15) & vs.	at Utah State											-
·		UNLV											-
	Ohio State (11/21), incl. a season-best 15 pts. vs. Ohio State, where he matched a career-high	at Fresno State											
	six FG.	COLORADO STATE											-
		at New Mexico											_
'	Reached double digit scoring vs. Saint Mary's (12/10), 11 pts., and attempted and made career	at Boise State											-
	highs in FTs & FTAs.	WYOMING											-
	-	<u>m romino</u>											-

MISCELLANEOUS STATS/SAN DIEGO STATE RECORD

2022-	23 Season		Career	
Category	Games	SDSU W/L	Games	SDSU W/L
Double-Figure Scoring	4	3-1	16	12-4
Led SDSU in Scoring	0	0-0	2	1-1
Led SDSU in Rebounding	0	0-0	0	0-0
Led SDSU in Assists	2	2-0	10	9-1
Multiple Three-Pointers	2	2-0	9	6-3
Multiple Steals	5	5-0	25	22-3
One Turnover or Less	6	5-1	38	31-7

<u>35</u> 32

onsecutive Games	Current	
onsecutive Games Played	34	
coring A Point	19	
ne Turnover or Less	-	
Donotos an activo stroak		

- Made his collegiate debut in the season opener vs. No. 22/21 UCLA (11/25). • Was the only freshman on the roster to appear in all 28 games and earned his first two starts at
 - Air Force (1/22 & 1/24).
- His 13 pts at Utah State (1/16) are the most by a San Diego State true freshman since Matt Mitchell scored 17 points at Air Force on Feb. 21, 2018.

Trendina

•

- The team is 53-16 in games in which he has played, and is 31-10 in his starts where he is averaging 7.6 points, 2.2 rebounds & 2.5 assists.
- His 10 assists in the first two games of 2022-23 equals the best two game total in his collegiate career and equaled it in the second and third games of the campaign.
- Has beaun 2022-23 with a career-best 1.48:1 assist-to-turnover & 1.00:1 steals-to-turnover ratios.
- Two of his three career-high six assist games have come in 2022-23.
- In games this season in which he has one or fewer turnovers his assist to turnover ratio is at 8:1. .
- Has totaled 12 games of three or more steals and in those contests San Diego State has an 11-1 record. • •
- In his first two seasons, scored in double figures one out of nearly every five games (12-of-55), this season he has done it one out of every 3.5 games (4-of-14).
- SDSU is undefeated in the seven games this season (8-0) in which he has shot at least 50.0 percent and for his career the Aztecs are 24-4 when he makes at least half of his field . goal attempts.

RIITIFR CARFFR STATISTICS

DOIL		NEEN JIAI																	
Year	G-GS	MinAvg.	FG-FGA	Pct.	3P-3PA	Pct.	FT-FTA	Pct.	OR	DR	Reb	Avg.	PF-D	AT	TO	BS	ST	Pts	Avg.
20-21	28-2	349-12.4	40-101	.396	9-31	.290	32-48	.667	5	43	48	1.7	49-1	43	35	1	24	121	4.3
21-22	27-25	685-25.4	70-179	.391	23-70	.329	34-44	.773	11	46	57	2.1	67-1	57	53	4	46	197	7.3
<u>22-23</u>	14-14	333-23.8	45-99	.455	11-34	.324	14-23	.609	1	27	28	2.0	38-0	40	27	2	27	115	8.2
TOTAL	69-41	1,366-19.8	155-379	.409	43-135	.319	80-115	.696	17	116	133	1.9	154-2	140	115	7	97	433	6.3

Points 8 vs. Occidental (12/2/22) Season Rebounds 3 vs. Occidental (12/2/22) Season

Assists 1 vs. Occidental (12/2/22) Season

Field Goals 3 vs. Occidental (12/2/22) Season

Field Goals Attempted 5 vs. Occidental (12/2/22) Season

Three-Point Field Goals Season

Three-Point FG Attempted Season

Free Throws 2 vs. Occidental (12/2/22) Season

Free Throws Attempted 2 vs. Occidental (12/2/22) Season

Steals Season

Blocked Shots

1 vs. Occidental (12/2/22) Season

Minutes Played

Season 13:54 vs. Occidental (12/2/22)



DEMARSHAY JOHNSON JR. 11

FORWARD • 6-10 • 235 • REDSHIRT FRESHMAN - HS OAKLAND, CALIF. (SALESIAN COLLEGE PREP)

Quick Hits

In four high school seasons, led his team to a 101-12 record, including a 37-0 mark in Tri-County Athletic League (TCAL) play.

As A Sophomore (2022-23 Season)

• Appeared in his first game as an Aztec playing 4 minutes vs. Cal State Fullerton (11/7). • Scored a season-high eight points in the win over Occidental (12/2), also added 3 rebs, a block

As A Freshman (2021-22 Season)

Utilized his redshirt season.

High School

and an assist.

- A 2021 graduate of Salesian College Prep in Richmond, California.
- A three-star recruit according to Rivals and 247Sports, who also had him rated as the No. 27 center in the nation. •
- The program won three TCAL championships and back-to-back (2017-18 & 2018-19) CIF North Coast Section Division III titles.
- As a sophomore earned honorable mention All-TCAL distinction as Salesian went 31-1, including 10-0 in league play.
- As a junior (2019-20) Salesian posted a 25-7 record, were TCAL champions with a 10-0 mark, • and reached the semifinals of the CIF North Coast Section Open Division playoffs.
- In each of his first three years, Salesian finished the season nationally ranked No. 16 (2017-18), • No. 14 (2018-19) and No. 31 (2019-20) according to maxpreps.com.
- Selected San Diego State among offers from UNLV, Pepperdine, and Cal Poly among others.

2022-23 GAME-BY-GAME STATISTICS

Opponent	GS	MP	FG	3FG	FT	O-D-R	PF	TP	A	TO	s	В
CAL STATE FULLERTON		4	0-0	0-0	0-0	0-0-0	1	0	0	0	0	0
BRIGHAM YOUNG		DNP										
at Stanford		DNP										
<u>vs. Ohio State</u>		DNP										
vs. Arizona		DNP										
<u>vs. Arkansas</u>		DNP										
UC IRVINE		DNP										
OCCIDENTAL		14	3-5	0-0	2-2	1-2-3	0	8	1	1	0	1
TROY		DNP										
<u>vs. Saint Mary's</u>		DNP										
KENNESAW STATE		6	0-0	0-0	0-0	0-1-1	0	0	0	2	0	0
UC SAN DIEGO		DNP										
AIR FORCE		DNP										
<u>at UNLV</u>		DNP										
at Wyoming												
NEVADA												
NEW MEXICO												
at Colorado State												
at Air Force												
UTAH STATE												
SAN JOSE STATE												
<u>at Nevada</u>												
BOISE STATE												
<u>at Utah State</u>												
UNLV												
at Fresno State												
COLORADO STATE												
at New Mexico												
at Boise State												
WYOMING												

MISCELLANEOUS STATS/SAN DIEGO STATE RECORD

2022-	23 Season		Career	
Category	Games	SDSU W/L	Games	SDSU W/L
Double-Figure Scoring	0	0-0	0	0-0
15-Point Games	0	0-0	0	0-0
Double Figure Rebounds	0	0-0	0	0-0
Led SDSU in Scoring	0	0-0	0	0-0
Led SDSU in Rebounding	0	0-0	0	0-0
Led SDSU in Assists	0	0-0	0	0-0
Multiple Blocked Shots	0	0-0	0	0-0
One Turnover or Less	2	2-0	2	2-0

Consecutive Games	Current	Long
Consecutive Games Played	-	ĩ
Without Fouling Out	3	3*
Scoring A Point	-	1
At Least One Three-Pointer	-	-
One Turnover or Less	-	1
* Demotes an active stands		

notes an active strea

JOHI	NSON J	JR. CAREE	R STATIS	FICS															
Year	G-GS	MinAvg.	FG-FGA	Pct.	3P-3PA	Pct.	FT-FTA	Pct.	OR	DR	Reb	Avg.	PF-D	AT	TO	BS	ST	Pts	Avg.
22-23	3-0	24-8.0	3-5	.600	0-0	.000	2-2	1.000	1	3	4	1.3	1-0	1	3	1	0	8	2.7

<u>Points</u>	
Season	21 at UNLV (12/31/22)
	21 vs. Arizona (11/22/22)
	21 vs. Brigham Young (11/11/22)
Career	39 vs. Abilene Christian (3/11/22)

Rebounds

Season 6 at UNLV (12/31/22) Career 8 vs. Utah Valley (1/12/22)*
--

Assists

6 at Stanford (11/15/22) Season 13 vs. Portland (12/30/20)* Career

Field Goals

6 vs. UC San Diego (12/20/22) Season 6 vs. Arizona (11/22/22) 6 vs. Brigham Young (11/11/22) 6 vs. Cal State Fullerton (11/7/22) Career 12 vs. UC San Diego (12/12/21)*

Field Goals Attempted

16 vs. Arizona (11/22/22) Season Career 24 at Long Beach State (12/6/20)*

Throo-Point Field Goals

Season	4 at UNLV (12/31/22)
	4 vs. UC San Diego (12/20/22)
	4 vs. Cal State Fullerton (11/7/22)
Career	5 at California Baptist (3/5/21)*
	5 at Dixie State (2/6/21)*
	5 at Long Beach State (12/6/20)*

Three-Point FG Attempted

Season	7 vs. Kennesaw State (12/12/22)
	7 vs. Arizona (11/22/22)
Career	12 at California Baptist (3/5/21) *

Free Throws

Season	9 at UNLV (12/31/22)
Career	17 vs. Abilene Christian (3/11/22)*

Free Throws Attempted

		u_{11} u
Season	11 at UNLV (12/31/22)	No. 116 in free-throw percentage, No. 143 in field goal attempts, No. 177 in assist-to-turnover ratio
Career	20 vs. Abilene Christian (3/11/22)*	 Ranked as the 5th most productive pick and roll scorer in the nation (6.9 ppg) according to Synergy Sector
Steals		 Sports. In the 21 games in which he made a minimum of four field goals, the team was 15-6, and in the 16
Season	4 at Stanford (11/15/22)	games in which he shot at least 40.0 percent from the floor, the Redhawks were 11-5.
Career	6 vs. UC San Diego (12/12/21)*	 Reached double figure scoring in 28-of-31 games averaging 17.3 ppg (No. 5 in the WAC).
	6 vs. McNeese (12/1/21)*	 Led the WAC in steals (78), assists (155) and assists per game.
<u>Blocked</u>		As a Sophomore at Seattle U (2020-21 Season)
Season	1 vs. Air Force (12/28/22)	<u>WAC Rankings:</u> No. 1 in points, No. 1 in points per game, No. 1 in field goal attempts, No. 1 in field
Career	2 vs. CSUN (11/30/20)*	goals, No. 1 in steals, No. 1 in steals per game, No. 1 in 3-point field goals, No. 1 in 3-point field goal
Minutes	s Played	attempts, No. 1 in free throw attempts, No. 1 in free throws, No. 1 in free-throw percentage, No. 1
Season	35:46 vs. Troy (12/5/22)	in minutes, No. 2 in assists, No. 2 in assists per game, No. 2 in 3-point field goals per game, No. 2 in
Career	42 at California Baptist (1/17/22) *	minutes per game, No. 3 in assist-to-turnover ratio, No. 6 in field goal percentage NCAA Rankings: No. 17 in free throws, No. 19 in points per game, No. 33 in assists per game, No. 34
		in free throw attempts, No. 36 in free-throw percentage, No. 38 in steals per game, No. 43 in points,
* - at Sea	ıttle U	No. 47 in assists, No. 47 in minutes per game, No. 51 in steals, No. 56 in field goal attempts, No. 115
		in field goals
		 Led the WAC (No. 19 nationally) in scoring at 20.5 ppg, reaching double figure scoring 21 times, in
		 Made at least three buckets in every contest, led by a single-game best 11 field goals at Dixie State
		State (2/5). The two Dixie State games marked the sixth time since the start of the 2008-09 seaso
		 Ranked No. 33 nationally and No. 3 in the WAC in assists (5.3/g).
		• Led the conference and was No. 36 nationally with a 86.6 percent shooting mark from the line.



12 • DARRION TRAMMELL (DAIRY-on trah-MEL)

GUARD • 5-10 • 175 • SENIOR - TR

MARIN CITY, CALIF. (ST. IGNATIUS HIGH/CITY COLLEGE OF SAN FRANCISCO/SEATTLE U)

NABC First Team All-District 6, First Team All-Western Athletic Conference (WAC), WAC All-Defensive Team, WAC All-Tournament Team 2020-21

NABC First Team All-District 6, First-Team All-WAC, WAC All-Newcomer Team, WAC All-Tournament Team, Two-Time WAC Player of the Week

Opponent CAL STATE FULLERTON

Quick Hits

- Can play both point and shooting guard & score from all three levels.
- One of four players in Division I who totaled at least 539 points, dished out at least 157 assists and had a 1.73:1 assist-to-turnover ratio and if you add his 5-10 height to the mix, he is the only player to accomplish those statistics in 2021-22.
- Left Seattle U ranked on its career lists, No. 2 in free throw percentage (.840), No. 2 in steal average (2.3/g), No. 3 in assists average (5.1), No. 9 in steals (123) and No. 10 in scoring average (18.7 ppg).
- Mountain West Player of the Week (Nov. 14)

As a Senior (2022-23 Season)

- Made his Aztec debut vs. Cal State Fullerton (11/7) & totaled a team-high 18 pts on 6-of-7 shoot ing, incl. 4-of-5 from behind the arc.
- Is the first Aztec to shoot at least .857 (6-of-7 FG) with a minimum 6 made field goals in his SDS debut since at least the start of the 1996-97 season.

7 in field-goal percentage, No. 8 in assist-to-turnover ratio, No. 8 in minutes, No. 9 in 3-point field

attempts, No. 39 in assists per game, No. 45 in assists, No. 96 in points per game, No. 110 in points,

- Led the team with six assists and four steals at Stanford (11/15). •
- Matched a season-best w/ 21 pts. vs. Arizona (11/22).
- . Tallied 44 points (14.7 ppg.) over three games at the Maui Jim Maui Invitational.
- Set a season-best w/ 5 rebs. & 4 3FGs vs. UC San Diego (12/20)

As a Junior at Seattle U (2021-22 Season) WAC Rankings: No. 1 in assists, No. 1 in assists per game, No. 1 in steals, No. 1 in steals per game, No

	······································	BRIGHAM YOUNG	-	35	6-13	3-5	6-ð	1-2-3		21	4	1 1	0
	to accomplish those statistics in 2021-22.	at Stanford	*	29	0-5	0-2	6-7	0-3-3	3	6	6	14	0
•	Left Seattle U ranked on its career lists, No. 2 in free throw percentage (.840), No. 2 in steals	vs. Ohio State	*	23	1-8	0-3	4-6	0-2-2	1	6	4	11	0
	average (2.3/g), No. 3 in assists average (5.1), No. 9 in steals (123) and No. 10 in scoring	vs. Arizona	*	30	6-16	1-7	8-9	0-2-2	4	21	2	1 3	0
	average (18.7 ppg).	vs. Arkansas	*	34	5-13	1-4	2-2	0-2-2	0	13	2	2 2	0
_		UC IRVINE	*	31	3-8	1-3	0-0	0-1-1	3	7	5	3 1	0
•	Mountain West Player of the Week (Nov. 14)	OCCIDENTAL		INJ									
		TROY	*		4-13	1-6	5-5	0-4-4	4	14	4	2 2	0
As	a Senior (2022-23 Season)	vs. Saint Mary's	*		3-11	1-4	0-1	0-2-2	3	7	4	2 0	0
MV	V rankings: No. 4 in assist-to-turnover ratio, No. 5 in steals, No. 6 in free throw percentage, No. 6	KENNESAW STATE	*		5-13	2-7	2-2	2-2-4	2	14	4	0 2	0
	assists, No. 9 in 3-point field goals, No. 13 in scoring	UC SAN DIEGO	*	28	6-11	4-6	2-2	0-5-5	0	18	4	1 3	0
		AIR FORCE	*	31	2-8	1-5	1-2	0-0-0		6	5	2 1	
	AA Rankings: No. 63 in assist-to-turnover ratio	at UNLV	*	34	4-8	4-5	9-11	2-4-6	0	21	5	3	0
•	Made his Aztec debut vs. Cal State Fullerton (11/7) & totaled a team-high 18 pts on 6-of-7 shoot-	at Wyoming											
	ing, incl. 4-of-5 from behind the arc.	NEVADA NEW MEXICO											
•	Is the first Aztec to shoot at least .857 (6-of-7 FG) with a minimum 6 made field goals in his SDSU	at Colorado State											
	debut since at least the start of the 1996-97 season.	at Air Force											
_		UTAH STATE											
	Led the team with six assists and four steals at Stanford (11/15).	SAN JOSE STATE											
•	Matched a season-best w/ 21 pts. vs. Arizona (11/22).	at Nevada											
•	Tallied 44 points (14.7 ppg.) over three games at the Maui Jim Maui Invitational.	BOISE STATE											
	Set a season-best w/ 5 rebs. & 4 3FGs vs. UC San Diego (12/20)	at Utah State											_
	301 a 30a301 ab31 w/ 3 10a3. a 1 0103 13. o c 3an 510g0 (12, 23)	UNLV											
		at Fresno State											
-	a Junior at Seattle U (2021-22 Season)	COLORADO STATE											
	<u>IC Rankings:</u> No. 1 in assists, No. 1 in assists per game, No. 1 in steals, No. 1 in steals per game, No.	at New Mexico											
2 i	n free throws, No. 3 in free throw attempts, No. 5 in points, No. 5 in free-throw percentage, No. 5	at Boise State											
	points per aame. No. 6 in field goal attempts. No. 6 in minutes per aame. No. 7 in field goals. No.	WYOMING											

2022-23 GAME-BY-GAME STATISTICS

MP FG 3FG FT O-D-R PF TP A TO S

24 6-7 4-5 2-2 0-2-2 1 18 1 2 3 0

2021-22

NCAA Rankings: No. 5 in steals, No. 5 in steals per game, No. 19 in free throws, No. 33 in free throw MISCELLANEOUS STATS/SAN DIEGO STATE & SEATTLE U RECORD

	2022-	23 Season		Career	
	Category	Games	SDSU W/L	Games	SDSU/SU W/L
	Double-Figure Scoring	8	6-2	57	38-19
	15-Point Games	5	4-1	42	27-15
	Double-Figure Assists	0	0-0	1	1-0
	Double Doubles	0	0-0	1	1-0
	Led TEAM in Scoring	3	2-1	29	17-12
	Led TEAM in Rebounding	0	0-0	6	3-3
	Led TEAM in Assists	12	9-3	60	39-21
,	Multiple Steals	7	5-2	40	24-16
1	One Turnover or Less	6	5-1	14	12-2

. . ..

Consecutive Games	Current	Lona
Consecutive Games Played	6	26
Scoring A Point	67	67*
One Turnover or Less		4
* - Denotes an active streak		

- Led the WAC (No. 19 nationally) in scoring at 20.5 ppg, reaching double figure scoring 21 times, including 11 games of 20 or more and three games of 30 or more points. Made at least three buckets in every contest, led by a single-game best 11 field goals at Dixie State (2/6) and also knocked down 10 baskets at Long Beach State (12/6) and at Dixie
- State (2/5). The two Dixie State games marked the sixth time since the start of the 2008-09 season that a Redhawk made 10 or more buckets in back-to-back games Ranked No. 33 nationally and No. 3 in the WAC in assists (5.3/g).
- Led the conference and was No. 36 nationally with a 86.6 percent shooting mark from the line.

Trending

goal attempts

- In 67 career games, has 57 in which he has scored at least 10 points and his team is 38-19 in those contests.
- Knocked down at least one FG in the first 56 games of his collegiate career, a streak broken at Stanford (11/15).
- For his career, he has a 1.73:1 assist-to-turnover ratio on 330 dimes in 67 career games (5.9 per game).
- Is the fourth active player in the nation to score at least 1,000 points, while shooting at least 40.0 percent from the floor, and dish out 300 assists since the start of the 2020-21 season. .
 - One of two active players in Division I, since the start of the 2020-21 campaign, who has shot at least 83.8 percent from the line with a minimum of 402 attempts. (also: Kendric . Davis of Memphis)
 - The only player in the MW with at least 50 assists, no more than 21 turnovers and at least 20 steals.

TDAMAMELI CADEED CTATICTICS

IKAN	<u> ////ELL</u>	<u>LAKEEK 3</u>	<u> </u>	.)													*.	<u>· at Seattle L</u>	J
Year	G-GS	MinAvg.	FG-FGA	Pct.	3P-3PA	Pct.	FT-FTA	Pct.	OR	DR	Reb	Avg.	PF-D	AT	το	BS	ST	Pts	Avg.
20-21*	23-18	820-35.7	148-359	.412	46-132	.348	129-149	.866	14	73	87	3.8	57-2	123	79	6	45	471	20.5
21-22*	31-31	1036-33.5	162-403	.402	54-158	.342	161-196	.821	15	102	117	3.8	70-1	157	91	4	80	539	17.4
<u>22-23</u>	13-13	385-29.6	51-134	.381	23-62	.371	47-57	.825	5	31	36	2.8	23-0	50	21	1	24	172	13.2
TOTAL	67-62	2,242-33.5	361-896	.403	123-352	.349	337-402	.838	34	206	234	3.6	150-3	330	191	11	149	1,182	17.6

n		•		÷	
	n	п		т	C
	•	L	-	ш	-

Points	
Season	23 vs. Brigham Young (11/11/22)
Career	23 vs. Brigham Young (11/11/22)
Rebound	s
Season	12 vs. UC San Diego (12/20/22)

Season	12 vs. UC San Diego (12/20/22)
Career	12 vs. UC San Diego (12/20/22)

Assists

Season	3 vs. UC San Diego (12/20/22)
	3 vs. UC Irvine (11/29/22)
	3 vs. Cal State Fullerton (11/7/22)
Career	3 vs. UC San Diego (12/20/22)
	3 vs. UC Irvine (11/29/22)
	3 vs. Cal State Fullerton (11/7/22)

Field Goals

Season	8 vs. Brigham Young (11/11/22)
Career	8 vs. Brigham Young (11/11/22)

Field Goals Attempted

16 vs. Brigham Young (11/11/22) Season 16 vs. Brigham Young (11/11/22) Career

Three-Point Field Goals Season

Career

Three-Point FG Attempted

Season	2 vs. Brigham Young (11/11/22)
Career	2 vs. Brigham Young (11/11/22)
	2 vs. Northwestern State (12/2/20)*

Free Throws

10 vs. Kennesaw State (12/12/22) Season 12 vs. Purdue Ft. Wayne (11/11/18)+ Career

Free Throws Attempted

Season	11 vs. Kennesaw State (12/12/22)
	11 vs. Brigham Young (11/11/22)
Career	14 vs. Purdue Ft. Wayne (11/11/18)-

Steals

Season	3 vs. Arizona (11/22/22)
Career	3 vs. Arizona (11/22/22)
	3 vs. UC Irvine (11/21/19)*

Blocked Shots

Season	1 vs. Air Force (12/28/22)
	1 vs. Ohio State (11/21/22)
	1 vs. Brigham Young (11/11/22)
Career	4 vs. Purdue Ft. Wayne (11/11/18)+

Minutes Played

28:35 vs. Brigham Young (11/11/22) Season 28:35 vs. Brigham Young (11/11/22) Career

* - at TCU

+ - at Ohio State



13 • JAEDON LEDEE (JAY-den)

FORWARD \bullet 6-9 \bullet 240 \bullet SENIOR - TR HOUSTON, TEXAS (THE KINKAID SCHOOL/OHIO STATE/TCU)

Quick Hits • First name is pronounced JAY-den.

Sat out the 2021-22 season due to NCAA transfer rules.

As a Senior (2022-23 Season)

<u>MW Rankings:</u> No. 10 in offensive rebounds, No. 12 in free throw percentage, No. 18 in rebounding Scored 11 points and dished out a career-best 3 assists vs. Cal State Fullerton (11/7), in his first

- career game as an Aztec.
- Totaled 23 points vs. Brigham Young, a career-high, on 8-of-16 FGs, both also career-bests.
- Was an efficient 6-of-8 (.750) from the floor in a 14-point effort at Stanford (11/15), his third straight double digit scoring effort to start his Aztec career.
- Grabbed a then career-high matching and season-best 8 rebounds vs. Saint Mary's (12/10).
- In his first start as an Aztec, pulled down a career-high 12 rebounds, equaling a career-best w/ 5 offensive boards and three assists.

As a Senior (2021-22 Season)

- Utilized his redshirt season
- As a Junior at TCU (2020-21 Season) Played in 23 of the team's 26 games, including his first start for the Horned Frogs vs. Providence
- (12/9).Set career-highs in points, points per game, assists, rebounds, minutes, field goals, field goal at-
- tempts and field goal percentage.
- Totaled three double figure scoring games including a career-high 20 points at West Virginia (3/4). Ranked No. 5 on the team in points per game (5.8) despite playing fewer minutes than any of the
- top-9 regular players.
- Twice, at Iowa (2/9) & at Vest Virginia (3/4) equaled a career-best with 8 rebounds, among nine MISCELLANEOUS STATS/OHIO STATE-TCU RECORD games of 5+ rebounds.
- 3.9 rebounds per game ranked No. 3 on the team & his 40 offensive boards were the second most amona the Horned Froas.
- In his most productive college game, went 7-of-10 from the floor, and 6-of-8 from the line with 8 rebounds in 19 minutes at West Virginia.

As a Sophomore at TCU (2019-20 Season)

Played in all 30 games for the Horned Frogs.

- Made his TCU debut vs. Air Force (11/18) after transferring from Ohio State.
- His .523 field goal percentage (23-of-44) ranked No. 2 on the squad.
- 2.9 rebounds per game was 5th best on the team and tops among non-starters.
- Twice scored a season-high 11 points vs. Winthrop (12/11) & at Oklahoma (1/18). •
- Had seven games of 5+ rebounds, including equaling his career-best 8 at Kansas (3/4).
- Attempted a season-high 10 free throws vs. Winthrop and sank a season-best 7 at Oklahoma.

As a Freshman at Ohio State (2018-19 Season)

- Made his collegiate debut vs. Purdue Fort Wayne (11/11) and played in 26 games, making two starts
- Reached double-figure scoring three times, including season-highs of 16 points vs. Purdue Fort Wayne (11/11) and at Purdue (3/2). •

Trending

.

- Reached double figure scoring in three consecutive games (Cal State Fullerton to Stanford) for the first time in his career.
- In 25 games in which he grabs at least 5 rebounds, he averages 7.5 points on 59-of-110 shooting (.536) and 6.4 rebounds and is 6-1 as an Aztec when he does it.
- For his career, averages 14.0 points (47.5 FG percentage), 10.4 rebounds, 1.2 steals, 1.1 assists and 0.9 blocks per 40 minutes played.
- A career 3.1 rebound per game player, in his last five contests, is averaging 7.4 boards and set a career-high with 12 vs. UC San Diego (12/20).
- One of 11 Aztecs, since the start of the Dutcher/Fisher era (1999-00), to have a game with at least 11 free throw attempts in which he shot at least .900 from the line (vs. Kennesaw State - 12/12).

I-DEE CADEED CTATICTICS

LEVEE		EK SIAIIS															+ - at Ol	hio State	<u>*- at TCU</u>
Year	G-GS	MinAvg.	FG-FGA	Pct.	3P-3PA	Pct.	FT-FTA	Pct.	OR	DR	Reb	Avg.	PF-D	AT	TO	BS	ST	Pts	Avg.
18-19+	26-2	171-6.6	18-47	.383	0-3	.000	41-55	.745	18	27	45	1.7	27-0	6	12	6	3	77	3.0
19-20*	30-0	348-11.6	23-44	.523	0-0	.000	36-51	.706	45	41	86	2.9	75-2	3	14	12	13	82	2.7
20-21*	23-1	350-15.2	49-91	.538	0-4	.000	35-50	.700	40	50	90	3.9	48-0	6	12	3	7	133	5.8
<u>22-23</u>	14-1	253-18.1	33-77	.429	0-4	.000	36-47	.766	26	44	70	5.0	28-0	16	16	3	10	102	7.3
TOTAL	93-4	1,122-12.1	123-259	.475	0-11	.000	148-203	.729	129	162	291	3.1	178-2	31	54	24	33	394	4.2

	2022	-23	GAM	E-BY	-GAN	ie stat	ISTI	CS				
Opponent	GS	MP	FG	3FG	FT	O-D-R	PF	TP	A	T0	S	B
CAL STATE FULLERTON		18	4-9	0-1	3-6	1-3-4	1	11	3	1	1	0
BRIGHAM YOUNG		29	8-16	0-2	7-11	3-3-6	3	23	0	3	1	1
at Stanford		22	6-8	0-0	2-2	0-4-4	2	14	0	1	0	0
vs. Ohio State		21	2-6	0-0	2-2	1-4-5	2	6	1	1	0	1
vs. Arizona		15	1-7	0-0	3-4	1-2-3	2	5	1	1	3	0
<u>vs. Arkansas</u>		15	2-4	0-0	2-2	0-1-1	3	6	0	0	0	0
UC IRVINE		13	0-2	0-1	0-0	1-2-3	0	0	3	0	0	0
OCCIDENTAL		17	2-4	0-0	3-4	3-2-5	1	7	2	0	0	0
TROY		11	1-1	0-0	2-2	1-1-2	2	4	0	2	0	0
<u>vs. Saint Mary's</u>		18	2-4	0-0	0-0	3-5-8	2	4	1	2	0	0
KENNESAW STATE		17	2-3	0-0	10-11	2-5-7	3	14	2	1	2	0
UC SAN DIEGO	*	23	1-7	0-0	0-0	5-7-12	3	2	3	2	1	0
AIR FORCE		22	2-3	0-0	2-3	3-3-6	2	6	0	2	1	1
at UNLV		13	0-3	0-0	0-0	2-2-4	2	0	0	0	1	0
at Wyoming												_
NEVADA												
NEW MEXICO												
at Colorado State												
at Air Force												
UTAH STATE												_
SAN JOSE STATE												
<u>at Nevada</u>												
BOISE STATE												
<u>at Utah State</u>												
UNLV												
at Fresno State												
COLORADO STATE												
at New Mexico												
at Boise State												
WYOMING												

t 2022	-23 Season		Career	SDSU/TCU/OSU
Category	Games	SDSU W/L	Games	W/L
Double-Figure Scoring	4	4-0	12	8-4
15-Point Games	1	1-0	4	2-2
Led TEAM in Scoring	2	2-0	4	2-2
Led TEAM in Rebounding	3	2-1	9	4-5
Led TEAM in Assists	0	0-0	0	0-0
Multiple Blocked Shots	0	0-0	4	4-0
Multiple Steals	2	1-1	6	5-1
One Turnover or Less	9	7-2	78	41-37

Consecutive Games	Current	Long
Consecutive Games Played	37	37*
Vithout Fouling Out	45	45*
coring A Point	-	22
At Least One Three-Pointer	-	
One Turnover or Less	1	23
- Denotes an active streak		

Point

3 vs. Occidental (12/2/22)
3 vs. Cal State Fullerton (11/7/22)
6 vs. Wyoming (1/30/21)

Rebounds

2 vs. Occidental (12/2/22) Season 2 vs. Occidental (12/2/22) Career 2 at Air Force (1/24/21)

Assists Season

Career

Field Goals

1 vs. Occidental (12/2/22) Season 1 vs. Cal State Fullerton (11/7/22) Career 2 vs. Wyoming (1/30/21) 2 at Air Force (1/24/21)

Field Goals Attempted

2 vs. Occidental (12/2/22) Career 3 vs. Long Beach State (11/30/21) 3 at Air Force (1/24/21)

Three-Point Field Goals

Season	1 vs. Occidental (12/2/22)
	1 vs. Cal State Fullerton (11/7/22)
Career	1 vs. Occidental (12/2/22)
	1 vs. Cal State Fullerton (11/7/22)

Three-Point FG Attempted

2 vs. Occidental (12/2/22)
2 vs. Occidental (12/2/22)
2 vs. Long Beach State (11/30/21)

Free Throws Season

Career 2 vs. Wyoming (1/30/21)

Free Throws Attempted

beason	
Career	2 vs. Wyoming (1/30/21)
	2 at Air Force (1/24/21)

Steals

Seasor Career 1 vs. Long Beach State (11/30/21) 1 vs. Georgetown (11/25/21)

Blocked Shots

euson			
Career	1 vs.	UNLV	(1/24/22

Minutes Played

Season	5:08 vs. Occidental (12/2/22)
Career	5:08 vs. Occidental (12/2/22)



14 • CADE ALGER (AL-ier)

Opponent CAL STATE FULLERTON

BRIGHAM YOUNG

at Stanford

vs. Arizona

vs. Arkansas

vs. Ohio State

FORWARD \bullet 6-9 \bullet 195 \bullet JUNIOR - SQ OAKDALE, CALIF. (RIPON CHRISTIAN HIGH/SEATTLE U)

Quick Hits

 A non-scholarship player who has appeared in 18 games (17-1) in his three seasons as an Aztec. • His .833 field goal percentage (5-of-6), without minimums applied, was the highest on the squad in 2020-21.

As a Junior (2022-23 Season)

- Knocked down his first career 3-pointer vs. Cal State Fullerton (11/7).
- Scored his second career 3-pointer vs. Occidental, and hauled in 2 rebounds vs. Occidental (12/2).

As a Sophomore (2021-22 Season)

- Appeared in seven games and played a total of 15 minutes, all of the bench.
- Sank 2-of-8 field goal attempts.
- Set single-season bests with a block vs. UNLV (1/24) and two steals, one each vs. Georgetown (11/25) and Long Beach State (11/30).
- Attempted the first three 3-pointers of his career, including a single-game high two vs. Long Beach State.

As a Redshirt Freshman (2020-21 Season)

- Made his collegiate debut vs. UC Irvine (11/27).
- Saw a season-high 3:44 of action vs. St. Katherine (12/2). •
 - Recorded his first collegiate points at Air Force (1/22).
- Scored four points and grabbed the first two rebounds of his career at Air Force (1/24).
- Went 2-of-2 from the floor & the line against Wyoming (1/30) to set a career-high w/ 6 pts. •
- Scored in back-to-back games (at Air Force 1/22 & 1/24) for the first time in his college career. . .
- Five consecutive appearances (Jan. 22 at Air Force-to-Feb. 8 vs. San Jose State) are a career-high.

As a Freshman at Seattle U (2019-20 Season)

Utilized his redshirt season.

High School

- A graduate of Ripon (Calif.) Christian High School.
- As a senior averaged 18.0 points, 13.2 rebounds and 3.0 assists (according to MaxPreps.com) and finished his career with more than 1,000 points.
- Led his team to a 20-11 record, 10-2 in Trans Valley League (TVL) play, and a berth in the CIF state • tournament in 2018-19 and a two-time first-team All-TVL selection.
- In his senior year (2018-19) was named a first-team Front Row Preps All-Region and CalHiSports. com All-State performer as well as D5 Scholar Athlete of the Year.
- As a junior, led team to the CIF Sac-Joaquin Division 6 Section championship, was named Modesto Bee All-District Team and earned the CIF Sac-Joaquin Sportsmanship Award.
- Named team MVP as a sophomore and senior.

INI INJ INJ IN. 1-2 0-0

1-1 1-1 0-0 0-0-0 0

FG 3FG FT O-D-R PF TP A TO S

2022-23 GAME-BY-GAME STATISTICS

MP GS

DNF

DNP

2

2020-21

Academic All-Mountain West

3 0 0 0

VS. AIKUIISUS	INJ										
UC IRVINE	INJ										_
OCCIDENTAL	5	1-2	1-2	0-0	0-2-2	1	3	0	0	0	0
TROY	DNP										_
vs. Saint Mary's	DNP										_
KENNESAW STATE	4	0-1	0-1	0-0	0-0-0	0	0	0	0	0	0
UC SAN DIEGO	DNP										
AIR FORCE	DNP										
at UNLV	DNP										_
at Wyoming											
NEVADA											_
NEW MEXICO											
at Colorado State											_
at Air Force											_
UTAH STATE											
SAN JOSE STATE											_
<u>at Nevada</u>											
BOISE STATE											_
<u>at Utah State</u>											_
UNLV											
at Fresno State											
COLORADO STATE											
at New Mexico											_
at Boise State											
WYOMING											_

MISCELLANEOUS STATS/SAN DIEGO STATE RECORD

2022-	23 Season		Career	
Category	Games	SDSU W/L	Games	SDSU W/L
Double-Figure Scoring	0	0-0	0	0-0
15-Point Games	0	0-0	0	0-0
Led SDSU in Scoring	0	0-0	0	0-0
Led SDSU in Rebounding	0	0-0	0	0-0
Led SDSU in Assists	0	0-0	0	0-0
Multiple Three-Pointers	0	0-0	0	0-0
One Turnover or Less	3	3-0	18	17-1

Consecutive Games	Current	Long
Consecutive Games Played	-	5
Without Fouling Out	18	18*
Scoring A Point	-	3
At Least One Three-Pointer	-	2
One Turnover or Less	18	18*
* - Denotes an active streak		

ALGER CAREER STATISTICS Min.-Avg. Avg. Avg. G-GS FG-FGA Pct. 3P-3PA Pct. FT-FTA Pct. OR DR PF-D TO BS Pts Year Reb ΔT ST 20-21 8-0 17-2.1 .833 0-0 .000 2 0 0.3 0 13 5-6 3-5 .600 2 1-0 1 0 0 1.6 21-22 7-0 15-21 2-8 .250 0-3 .000 0-0 .000 0 2 2 0.3 1-0 0 1 1 2 4 0.6 22-23 3-0 11-3.7 .500 .500 0-0 .000 1-0 2-4 2-4 0 2 0.7 0 0 0 2.0 2 0 6 TOTAL 18-0 43-2.4 9-18 .500 2-7 .286 3-5 .600 2 4 0.3 3-0 ٥ 2 1 2 23 1.3

Points

Season	27 vs. Air Force (12/28/22)
Career	30 at Wyoming (2/28/22)

Rebounds

7 vs. Arkansas (11/23/22) Season 10 - 4x; last vs. Fresno State (3/3/22) Career

Assists

8 vs. Occidental (12/2/22) Season 8 vs. Occidental (12/2/22) Career

Field Goals

9 vs. Air Force (12/28/22) Season 9 vs. Arkansas (11/23/22) Caree 10 - 4x; last at Wyoming (2/28/22)

Field Goals Attempted

20 vs. Arkansas (11/23/22) Season 21 vs. Arizona State (12/3/20)* Career

Three-Point Field Goals

6 vs. Air Force (12/28/22) Season Career 6 vs. Air Force (12/28/22)

Three-Point FG Attempted

10 at UNIV (12/31/22) Season Career 10 at UNLV (12/31/22)

Free Throws

Season 6 at UNLV (12/31/22 2) Career 11 - 2x; last at Nevada (3/5/22)

Free Throws Attempted

8 at UNLV (12/31/22 Season Career 12 at Nevada (3/5/22)

Steals

3 at UNLV (12/31/22 Seasor 3 vs. Arkansas (11/23/22) 4 vs. Colorado (3/13/19)* Career

Blocked Shots

2 vs. UC San Diego (12/20/22) Season Career 2 - 3x; last vs. UC San Diego (12/20/22)

Minutes Played

35:29 - 2x; last at UNLV (12/31/22) Season 42 vs. Washington (2/27/20)* Career

IN THE SDSU RECORD BOOK

CAREER

Free Throw Percentage No. 12 - .7903

SINGLE SEASON

Field Goal Attempts No. 14 - 425 (2021-22)

Points No. 15 - 542 (2021-22)

Points, Rebounds & Assists No. 18 - 801 (2021-22)

Field Goals

No. 21 - 186 (2021-22) **3-Point Field Goals**

No. 21 - 57 (2021-22)

3-Point Field Goal Percentage No. 21 - .401 (2021-22)

NDANIEV CAREER CTATICTICS

BKA	BRADLEY CAREER STATISTICS *- at California																		
Year	G-GS	MinAvg.	FG-FGA	Pct.	3P-3PA	Pct.	FT-FTA	Pct.	OR	DR	Reb	Avg.	PF-D	AT	TO	BS	ST	Pts	Avg.
18-19*	31-19	879-28.0	109-264	.412	50-106	.472	69-87	.763	28	84	112	3.4	84-3	63	58	11	27	337	10.4
19-20*	32-30	1062-33.2	181-414	.437	66-172	.384	131-151	.868	22	136	158	4.9	89-3	49	75	7	15	559	17.5
20-21*	22-19	665-30.2	130-286	.455	40-110	.364	96-117	.821	23	79	102	4.6	59-2	37	61	4	8	396	18.0
21-22	32-32	1007-31.5	186-425	.438	57-142	.401	113-145	.779	28	146	174	5.4	74-0	84	85	7	33	542	16.9
<u>22-23</u>	14-14	370-26.4	62-148	.419	23-62	.371	34-41	.829	9	49	58	4.1	24-1	25	27	3	12	181	12.9
TOTAL	131-114	3,986-30.4	667-1,536	.434	236-592	.399	442-540	.819	110	494	604	4.6	330-9	259	306	32	95	2,012	15.4



0 • MATT BRADLEY

GUARD • 6-4 • 220 • SENIOR - 1L SAN BERNARDINO, CALIF. (WASATCH ACADEMY (UTAH)/CALIFORNIA)

2021-22 Second-Team NABC All-District 17

Mountain West Newcomer of the Year (coaches & media), First-Team All-MW (coaches) Second-Team All-MW (media), MW All-Tournament Team, Two-Time MW Player of the Week ESPN National Player of the Week (March 7), NCAA March Madness Player of the Week (Match 7)

2022-23 GAME-RY-GAME STATISTICS

Quick Hits

- Is utilizing the extra year of eligibility offered by the NCAA due to the COVID-19 pandemic.
- In 2021-22, was one of nine in the nation and the second Aztec, since the start of the 1996-97 season, to shoot at least 43.8 percent from the field (minimum 425 shots attempts), 40.1 percent from the bonus distance (minimum 142 shot attempts).
- In 2020-21, was one of just five players in Division I to average 18.0 points per game, while shooting at least .455 from the field, .364 from the bonus distance, a minimum of .821 from the line, and grab 4.6 rebounds per game.
- At UNLV (12/31), became the eighth active player in Division I to surpass 2,000-career points.
- Mountain West Player of the Week (Jan. 2)

As a Senior (2022-23 Season)

MW Rankings: No. 13 in 3-point field goals, No. 17 in scoring

- Was 4-of-4 FTs vs. Cal State Fullerton (11/7), the 23rd time in his career he was perfect from the • line with a minimum of four attempts.
- Totaled a season-beset 27 points vs. Air Force (12/28) & became 1-of-8 Aztecs to have a game w/ at least 25 points without a turnover since at least 1996-97.

As a Senior (2021-22 Season)

MW Rankings: No. 6 in free throw percentage, No. 8 in 3-point field goals, No. 9 in scoring, No. 11 in field goal percentage, No. 12 in defensive rebounding, No. 14 in rebounding NCAA Rankings (top-150): No. 104 in points per game, No. 105 in field goal attempts, No. 107 in points, No. 124 in free throws, No. 129 in field goals, No. 132 in free throw attempts

- One of three Aztecs to start all 32 games and played at least 30 minutes in 23 contests.
- Became the 37th Aztec to score at least 30 points in a game when he totaled 30 at Wyoming (2/28).
- Led the team in scoring 18 times (14-4), in assists 13 times (8-5) & rebounds nine times (7-2).
- One of six players in the nation to average 16.9 points and 5.4 rebounds, while shooting 43.8 percent from the floor, 40.1 percent from the bonus distance, 77.9 percent from the line.
- One of two players in the nation, who in a minimum of 15 home games, averaged 18.2 points MISCELLANEOUS STATS/CAL & SAN DIEGO STATE RECORD while shooting at least 48.2 percent from the floor (with a minimum of 195 shot attempts) and 46.4 percent (on a minimum of 69 3-point attempts)... and is the only Division I player returning in 2022-23 with those stats.

As a Junior at California (2020-21 Season)

Pac-12 Rankings: No. 3 in scoring, No. 8 in free throw percentage, No. 9 in 3-point field goals, No. 24 in 3-point field goal percentage

NCAA Rankings (top-100): No. 66 in points per game, No. 78 in free throws

As a Sophomore at California (2019-20 Season)

Pac-12 Rankings: No. 2 in free throw percentage, No. 5 in scoring, No. 7 in 3-point field goals, No. 8 in minutes, No. 10 in 3-point field goal percentage NCAA Rankings (top-100): No. 81 in points, No. 84 in free throws, No. 98 in points per game

As a Freshman at California (2018-19 Season)

Pac-12 Rankings: No. 1 in 3-point field goal percentage, No. 10 in free throw percentage

Trending

- The only active player in Division I, whose first collegiate season was in 2018-19, who has at least
 - 2,000 points, 600 rebounds and has shot at least .434 from both the field and at least .399 from 3-point range.
- As an Aztec, when he shoots at least .400 from the floor, overall SDSU is 23-3 and when he does it at home, SDSU is 17-0.
 - His 81 points in three aames from Feb. 4-9. 2022 are the most in a three-aame stretch for an Aztec since Jamaal Franklin scored 84 from Feb. 25-to-March 3. 2012.
 - In 25 career games with at least four FTA without a miss, his team is 16-9.
- Is one of two active Division I players to score at least 2,000 points, grab 600 rebounds and dish out 250 assists (also: Taevion Kinsey of Marshall). •
 - Starts MW play averaging a league-best 25.0 points on 57.7 percent shooting (15-of-26), including 64.7 percent from distance (11-of-17), and has made 9-of-13 free throws.
- Is shooting 50.0 percent (30-of-60) and 43.3 percent from long range (13-of-30) in the last six games vs. 36.4 percent (32-of-88), including 31.3 percent from distance (10-of-32) in the season's first eight contests.

		2022	-23	GAM	E-BI-	GAN	ie stat	1211	US .				
,	Opponent	GS	MP	FG	3FG	FT	O-D-R	PF	TP	A	TO	s	B
	CAL STATE FULLERTON	*	23	2-7	0-2	4-4	2-2-4	2	8	2	1	1	0
ł.	BRIGHAM YOUNG	*	29	3-16	0-1	0-0	1-3-4	2	6	2	0	0	0
	at Stanford	*	22	3-10	1-5	0-0	0-5-5	4	7	0	2	0	1
	vs. Ohio State	*	18	6-11	4-6	2-2	1-0-1	5	18	1	2	0	0
,	vs. Arizona	*	22	1-8	0-2	3-4	0-3-3	2	5	0	2	0	0
;	vs. Arkansas	*	35	9-20	1-7	4-5	0-7-7	1	23	1	1	3	0
	UC IRVINE	*	24	5-12	1-3	3-4	2-4-6	1	14	2	4	1	0
	OCCIDENTAL	*	24	3-4	3-4	0-0	0-4-4	0	9	8	1	1	0
	TROY	*	30	7-10	1-3	4-4	1-3-4	1	19	2	2	0	0
	vs. Saint Mary's	*	30	4-13	0-4	5-5	1-4-5	2	13	0	3	0	0
	KENNESAW STATE	*	22	2-7	0-3	0-0	0-2-2	1	4	4	3	1	0
	UC SAN DIEGO	*	23	2-4	1-3	0-0	0-6-6	0	5	1	2	1	2
	AIR FORCE	*	31	9-12	6-7	3-5	1-2-3	1	27	1	0	1	0
	at UNLV	*	35	6-14	5-10	6-8	0-4-4	2	23	1	4	3	0
,	at Wyoming												
	NEVADA												
,	NEW MEXICO												
	at Colorado State												
	at Air Force												
	UTAH STATE												
	SAN JOSE STATE												
	at Nevada												
1	BOISE STATE												
	at Utah State												
	UNLV												
1	at Fresno State												
	COLORADO STATE												
	at New Mexico												
	at Boise State												
	WYOMINC												

2022-	23 Season		Career	
Category	Games	SDSU W/L	Games	SDSU/Cal W/L
Double-Figure Scoring	7	5-2	104	50-54
15-Point Games	5	4-1	67	36-31
Double-Figure Rebounds	0	0-0	4	2-2
Double Dobules	0	0-0	4	2-2
Led TEAM in Scoring	6	4-2	68	33-35
Led TEAM in Rebounding	2	1-1	22	12-10
Led TEAM in Assists	2	2-0	32	19-13
Multiple Three-Pointers	4	4-0	69	35-34
Multiple Assists	5	5-0	71	39-32
Multiple Steals	2	1-1	19	10-9
One Turnover or Less	5	4-1	43	19-24

Consecutive Games	Current	Long
Consecutive Games Played	58	70
Without Fouling Out	10	35
Scoring A Point	112	112*
At Least One Three-Pointer	3	20
* - Denotes an active streak		

WYOMING

SEASON HIGHS

 Points

 Season
 8 vs. Occidental (12/2/22)

 Rebounds

 Season
 1 vs. UC San Diego (12/20/2)

Season 1 vs. UC San Diego (12/20/22) 1 vs. Occidental (12/2/22)

Assists Season 6 vs. Occidental (12/2/22)

Field Goals Season 3 vs. Kennesaw State (12/12/22)

3 vs. Occidental (12/2/22)

Field Goals Attempted Season 9 vs. Occidental (12/2/22)

Three-Point Field Goals Season 2 vs. Occidental (12/2/22)

Three-Point FG Attempted Season 7 vs. Occidental (12/2/22)

Free Throws

Season 1 vs. Kennesaw State (12/12/22)

 Free Throws Attempted

 Season
 2 vs. Kennesaw State (12/12/22)

Season 1 vs. Kennesaw State (12/12/22) 1 vs. Occidental (12/2/22)

Blocked Shots

Season

Minutes Played Season 19:35 vs. Occidental (12/2/22)



21 • MILES BYRD

GUARD • 6-7 • 175 • FRESHMAN - HS STOCKTON, CALIF. (LINCOLN HIGH)

Quick Hits

 A four-star prospect according to 247Sports.com who was rated, at the time of his signing, the No. 89 recruit nationally, the No. 20 shooting guard and No. 10 overall in California.

<u>As a Freshman (2022-23)</u>

- Collegiate debut came vs Cal State Fullerton (11/7) where he knocked down his first FG attempt.
 Scored a season-high eight points, incl. a season-best two 3-pointers, and dished out a season-high six assists vs. Occidental (12/2).
- Was 3-of-3 vs. Kennesaw State (12/12), the second game, out of three appearances, where he is
 perfect from the floor (also: vs. Cal State Fullerton).
- Appeared in back-to-back games (vs. Kennesaw State & UC San Diego) for the first time in his college career.

High School

- A 2022 graduate of Lincoln High School in Stockton, California.
- A four-star prospect according to 247Sports.com who was rated, at the time of his signing, the No. 89 recruit nationally, the No. 20 shooting guard and No. 10 overall in California.
- In his senior campaign he averaged 17.2 points, 5.2 rebounds, 3.3 assists, 2.8 steals and 1.2 blocks according to MaxPreps.
- As a senior was a McDonald's All-American nominee, named first team All-Northern California by MaxPreps, first-team all-state by CalHiSports and the SacHiSports Winter Player of the Year, TCAL co-Most Valuable Player of the Year.
- In three varsity seasons, according to MaxPreps, his teams went 58-11, including 26-4 in Tri-City Athletic League (TCAL) action and, as a senior, won the TCAL title for the first time since 2018 and its first playoff game since 2013.
- He led the program to the state playoffs for the first time since 1982.
- In the classroom, earned inclusion on the West team of the All-Academic All-America Game as a senior and was an honor roll designee in six of his eight high school semesters
- In a shortened junior campaign, due to COVID, he averaged 16.8 points, 6.8 rebounds 3.5 assists, 3.5 steals and 2.2 blocks
- Chose San Diego State over the likes of Villanova, Washington, Minnesota, Saint Mary's, and Colorado State among others.

Trending

In his last three appearances, is averaging 152.3 minutes, 5.0 points on 6-of-12 shooting (50.0 percent) and is dishing out 2.0 assists.

	2022-23	GAM	E-BY-	GAN	ne stat	ISTI	CS				
Opponent	GS MP	FG	3FG	FT	O-D-R	PF	TP	A	TO	s	B
CAL STATE FULLERTON	3	1-1	0-0	0-0	0-0-0	0	2	0	0	0	0
BRIGHAM YOUNG	DNP										
at Stanford	DNP										
<u>vs. Ohio State</u>	INJ										
vs. Arizona	INJ										
<u>vs. Arkansas</u>	INJ										
UC IRVINE	INJ										
OCCIDENTAL	20	3-9	2-7	0-0	0-1-1	0	8	6	3	1	0
TROY	DNP										
<u>vs. Saint Mary's</u>	DNP										
KENNESAW STATE	11	3-3	0-0	1-2	0-0-0	2	7	0	0	1	0
UC SAN DIEGO	6	0-0	0-0	0-0	0-1-1	1	0	0	1	0	0
AIR FORCE	INJ										
at UNLV	DNP										
at Wyoming											
NEVADA											
NEW MEXICO											
at Colorado State											
at Air Force											
UTAH STATE											
SAN JOSE STATE											
<u>at Nevada</u>											
BOISE STATE											
<u>at Utah State</u>											
UNLV											
at Fresno State											
COLORADO STATE											
at New Mexico											
at Boise State											
WYOMING											

0000 00 CAME DV CAME CTATICTICS

MISCELLANEOUS STATS/SAN DIEGO STATE RECORD

2022-5	23 Season		Career	
Category	Games	SDSU W/L	Games	SDSU W/L
Double-Figure Scoring	0	0-0	0	0-0
15-Point Games	0	0-0	0	0-0
Led SDSU in Scoring	0	0-0	0	0-0
Led SDSU in Rebounding	0	0-0	0	0-0
Led SDSU in Assists	0	0-0	0	0-0
Multiple Three-Pointers	1	1-0	1	1-0
One Turnover or Less	3	3-0	3	3-0

Consecutive Games	Current	Long
Consecutive Games Played	2	2*
Without Fouling Out	4	4*
Scoring A Point	-	3
At Least One Three-Pointer	-	1
One Turnover or Less	2	2*
* - Denotes an active streak		

BYRD CAREER STATISTICS

Year	G-GS	MinAvg.	FG-FGA	Pct.	3P-3PA	Pct.	FT-FTA	Pct.	OR	DR	Reb	Avg.	PF-D	AT	TO	BS	ST	Pts	Avg.
22-23	4-0	40-10.0	7-13	.538	2-7	.286	1-2	.500	0	2	2	0.5	3-0	6	4	0	2	17	4.3

SEASON HIGHS

		٠	E.
	n		Ŀ.

Season 6 vs. Kennesaw State (12/12/22)

Rebounds Season 8 vs. Occidental (12/2/22)

Assists Season 3 vs. Kennesaw State (12/12/22) 3 vs. Occidental (12/2/22)

Field Goals

 Season
 2 vs. Kennesaw State (12/12/22)

 2 vs. Occidental (12/2/22)

Field Goals Attempted

Season 5 vs. Kennesaw State (12/12/22) 5 vs. Occidental (12/2/22)

Three-Point Field Goals Season 2 vs. Kennesaw State (12/12/22)

Three-Point FG Attempted Season 4 vs. Kennesaw State (12/12/22)

Free Throws

Season 2 vs. UC San Diego (12/20/22)

Free Throws Attempted

2 vs. UC San Diego (12/20/22) 2 vs. Occidental (12/2/22)

Steals Season

Season

Blocked Shots

Season 1 vs. Occidental (12/2/22)

Minutes Played Season 24:58 vs. Occidental (12/2/22)



25 • ELIJAH SAUNDERS

FORWARD • 6-8 • 240 • FRESHMAN - HS Phoenix, Ariz. (Sunnyslope High)

Quick Hits

 A four-star prospect by 247Sports.com who was ranked No. 115 at his position nationally and No. 23 at power forward and No. 8 in Arizona.

<u>As a Freshman (2022-23)</u>

- Made his collegiate debut vs. Cal State Fullerton (11/7) playing nine minutes.
 Scored his first collegiate points vs. Occidental (12/2), also hauled in a game-best eight rebounds
- and recorded three assists.
- In hitting his first two 3-ptrs of the year, set a season-best w/ 6 points vs. Kennesaw State (12/12).

<u>High School</u>

- A 2022 graduate of Sunnyslope High School in Phoenix, Arizona.
- As a senior, averaged 22.3 points, 8.4 rebounds, and 2.4 assists per game according to MaxPreps and had 11 double doubles.
- Physically is ready to play immediately and can score from all three levels.
- In three seasons at Sunnyslope, according to MaxPreps, his teams went 69-10, including 23-3 in league play & never finished worse than second place and won the 2021 6A state championship and 2021-22 6A Southwest title finishing ranked No. 6 in the state.
- The Arizona Republic honored him with inclusion on its All-Arizona team following both his junior and senior campaigns.
- Chose San Diego State over the likes of Miami, Notre Dame, South Carolina, St. John's and Virginia, and multiple teams in the Mountain West.

<u>Trending</u>

- Has appeared in the last four games, the longest such streak of his career.
- In the games against Kennesaw State & UC San Diego, averaged 4.0 points on 33.3 percent shooting (2-of-6) from the floor, 40.0 percent (2-of-5) from the bonus distance, with 1.5 rebounds and 2.0 assists.

2022-23 GAME-BY-GAME STATISTICS

Opponent	GS	MP	FG	3FG	FT	O-D-R	PF	TP	A	TO	s	B
CAL STATE FULLERTON		9	0-2	0-2	0-0	0-0-0	1	0	0	1	0	0
BRIGHAM YOUNG		DNP										
at Stanford		DNP										_
<u>vs. Ohio State</u>		DNP										
vs. Arizona		4	0-2	0-1	0-0	0-0-0	1	0	0	0	0	0
<u>vs. Arkansas</u>		DNP										
UC IRVINE		DNP										
OCCIDENTAL		25	2-5	0-1	0-2	3-5-8	0	4	3	2	0	1
TROY		3	0-0	0-0	0-0	0-1-1	0	0	0	1	0	0
<u>vs. Saint Mary's</u>		DNP										
KENNESAW STATE		15	2-5	2-4	0-1	1-2-3	0	6	3	1	0	0
UC SAN DIEGO		10	0-1	0-1	2-2	0-0-0	0	2	1	1	0	0
AIR FORCE		6	0-0	0-0	0-0	0-1-1	0	0	0	0	0	0
at UNLV		3	0-0	0-0	0-0	0-0-0	0	0	0	1	0	0
at Wyoming												
NEVADA												
NEW MEXICO												
at Colorado State												
at Air Force												_
UTAH STATE												_
SAN JOSE STATE												
at Nevada												_
BOISE STATE												_
<u>at Utah State</u>												_
UNLV												_
at Fresno State												
COLORADO STATE												
at New Mexico												_
at Boise State												_
WYOMING												

MISCELLANEOUS STATS/SAN DIEGO STATE RECORD

2022-	23 Season		Career	
Category	Games	SDSU W/L	Games	SDSU W/L
Double-Figure Scoring	0	0-0	0	0-0
15-Point Games	0	0-0	0	0-0
Led SDSU in Scoring	0	0-0	0	0-0
Led SDSU in Rebounding	1	1-0	1	1-0
Led SDSU in Assists	0	0-0	0	0-0
Multiple Three-Pointers	1	1-0	1	1-0
One Turnover or Less	7	6-1	7	6-1

Consecutive Games	Current	Long
Consecutive Games Played	4	4*
Without Fouling Out	8	8*
Scoring A Point	-	2*
At Least One Three-Pointer	-	1
One Turnover or Less	5	5*
* - Denotes an active streak		

SAUNDERS CAREER STATISTICS Min.-Avg. 3P-3PA G-GS FG-FGA Pct. Pct. FT-FTA OR DR PF-D TO BS Pts Avg. Year Pct. Reb Avg. AT ST 22-23 8-0 75-9.4 4-15 .267 2-9 .222 2-5 .400 4 9 13 1.6 2-0 7 7 1 0 12 1.5

Point:

18 vs. UC Irvine (11/29/22) Season 19 vs. UC San Diego (12/22/21) Career Rebounds

11 at UNLV (12/31/22 Season 15 at Arizona State (12/10/20) Career

Assists 2 vs. Troy (12/5/22) Season 4 vs. San José State (3/2/19) Career

Field Goals

7 vs. UC Irvine (11/29/22) Season Career 9 vs. UC San Diego (12/22/21)

Field Goals Attempted

11 vs. UC Irvine (11/29/22) Season 14 at UNLV (1/1/22) Career

Three-Point Field Goals

1 vs. UC San Diego (12/20/22) Season 1 - 2x, last: vs. UC San Diego (12/20/22) Career

<u> Three-Point FG Attempted</u>

1 vs. UC San Diego (12/20/22) Season 2 at Arizona State (12/10/20) Career

Free Throws

6 vs. Brigham Young (11/11/22) Season 8 vs. Nevada (1/7/21) Career

Free Throws Attempted

8 vs. Brigham Young (11/11/22) Season 12 at Brigham Young (11/12/21) Career

Steals

4 vs. Brigham Young (11/11/22) Season 5 vs. New Mexico (1/31/22) Career

Blocked Shots

4 vs. Ohio State (11/21/22) Season Career 6 vs. Saint Mary's (12/22/20)

Minutes Played

Season	30:38 vs. Troy (12/5/22)
Career	34:12 vs. Utah State (2/15/22)

IN THE SDSU RECORD BOOK

CAREER

Blocked Shots No. 3 - 195

Field Goal Percentage

- No. 10 .5365
- Rebounds
- No. 5 756

Victories No. 10 - 91

Conference Victories

No. 14 - 42

Starts No. 10 - 105

Games

No. 15 - 121

SINGLE SEASON

Blocked Shots

No. 6 - 71 (2021-22)

Field Goal Percentage

No. 13 - .578 (2020-21)

MACNICALL CADEED CTATICTICS

IVIEN		AREER DIA																	
Year	G-GS	MinAvg.	FG-FGA	Pct.	3P-3PA	Pct.	FT-FTA	Pct.	OR	DR	Reb	Avg.	PF-D	AT	TO	BS	ST	Pts	Avg.
18-19	34-20	642-18.9	72-133	.541	0-0	.000	46-65	.708	80	107	187	5.5	94-4	20	22	39	9	190	5.6
19-20	13-13	263-20.2	37-60	.617	0-0	.000	16-25	.640	27	62	89	6.8	30-0	4	14	22	10	90	6.9
20-21	28-27	600-21.4	88-152	.579	0-3	.000	51-85	.600	56	114	170	6.1	75-2	16	32	39	16	227	8.1
21-22	32-32	791-24.7	92-191	.482	1-4	.250	40-75	.533	76	145	221	6.9	89-4	20	40	71	27	225	7.0
<u>22-23</u>	14-13	296-21.1	34-66	.515]-]	1.000	20-29	.690	27	62	89	6.4	27-2	6	18	24	13	89	6.4
TOTAL	121-105	2,593-21.4	323-602	.537	2-8	.250	173-279	.620	266	490	756	6.2	315-12	66	126	195	75	821	6.8



NATHAN MENSAH (MEN-suh)

Opponent CAL STATE FULLERTON

BRIGHAM YOUNG

at Stanford

vs. Arizona

vs. Arkansas

UC IRVINE

TROY

OCCIDENTAL

AIR FORCE

at Wyoming

NEW MEXICO

at Air Force

UTAH STATE

<u>at Nevada</u> BOISE STATE

at Utah State

at Fresno State

WYOMING

UNLV

SAN JOSE STAT

at Colorado State

NEVADA

at UNLV

vs. Ohio State

FORWARD • 6-10 • 230 • SENIOR - 4L

LABADI, ACCRA, GHANA (FINDLEY PREP (NEV.))

Mountain West Defensive Player of the Year. Mountain West All-Defensive Team. Third-Team All-Mountain West 2020-21

Honorable Mention All-Mountain West, Mountain West All-Defensive Team, Dr. Jim Malik Academic Achievement

GS

MP

23

28

22 1-2 0-0 0-1

23

24 3-3 0-0 3-4

11

31

18

19

17

4-6

1-3 0-0 0-0

2022-23 GAME-BY-GAME STATISTICS

1-2 0-0 0-0

3-5 0-0 1-2

2-4 0-0 0-0

2-7 1-1 1-2

18 1-4 0-0 0-0 2-5-7

9 2-4 0-0 0-0 1-1-2

2-4 0-0 2-2 1-8-9

0-5 0-0 3-4 4-7-11

26 7-11 0-0 4-6

FG 3FG FT O-D-R PF

0-0 6-8 4-6-10

1-5-6

2-3-5

3-4-7

1-3-4

1-5-6

4-5-9

2-2-4

0-3-3

5-6 0-0 0-0 1-5-6

2021-22

Award, Aztec Scholar-Athlete

A TO S

0

TP

10 0 0

14

18 0

> 4 0

0 1 0

0 0

0 2 0

0 0 0

0 4

0 1

Quick Hits

- Utilizing the extra year of eligibility offered by the NCAA due to the COVID-19 pandemic.
- Entered the season with 171 career blocks (No. 3 on the program's career list), currently at 195. Is 5 blocks from becoming the second player in program history to achieve 800 points, 700 rebounds and 200 blocked shots (also: Leonard Allen - 1982-85) in his career.

One of two active Division I players who have amassed at least 821 points, 756 rebounds, 195 blocks and hit two 3-pointers & the only one playing for the school where he started his college career

As a Senior (2022-23 Season)

MW Rankings: No. 3 in blocks, No. 7 in rebounds, No. 9 in offensive rebounds, No. 9 in defensive vs. Saint Mary's KENNESAW STATE rebounds UC SAN DIEGO

NCAA Rankings: No. 53 in blocks per game, No. 54 in blocks

- Totaled 10 points, on 5-of-6 from the floor, and grabbed 6 rebounds vs. Cal State Fullerton (11/7).
- 14-point, 10 rebound double double vs. Brigham Young (11/11) is his first of the campaign and seventh of his career
- Posted a season-high 18 points off of 7-11 (63.6%) shooting from the floor in the win over UC Irvine (11/29)
- Knocked down his first 3-point attempts on the year, vs. UC San Diego (12/20).

As a Senior (2021-22 Season)

MW Rankings: No. 1 in blocks, No. 5 in offensive rebs, No. 7 in rebounds, No. 11 in defensive rebounds, No. 15 in steals.

NCAA Rankings: No. 26 in blocks, No. 30 in blocks per game, No. 146 in offensive rebounds per COLORADO STATE game, No. 166 in rebounds, No. 168 in rebounds per game, No. 304 in defensive rebounds per game at New Mexico Was one of five players nationally who are 6-10 or taller to block at least 71 shots and make at at Boise State

- least one 3-pointer. Against Long Beach State (11/30) grabbed 11 rebounds without scoring a point and became the only Aztec to grab double digit boards without appearing in the scoring column, since the start of the 1996-97 season.
 - Recorded a block in 30-of-32 appearances & had at least two blocks in 22 contests.

As a Junior (2020-21 Season)

MW Rankings: 3rd in blocks, 9th in offensive rebounds, 9th in rebounds, 14th in defensive rebounds NCAA Rankings: 64th in blocks, 97th in blocks per game, 170th in rebounds, 251st in offensive rebounds per game, 314th in rebounds per game, 333rd in double doubles

- Led the team in field goal percentage, offensive, defensive and overall rebounds, and blocks. .
- Recorded his fifth and sixth career double doubles.
- Was one of three players in Div. I, to record at least 18 points, 13 rebounds and 6 blocks in a game and had the best shooting .889 (8-of-9 FGs) & free throw percentage 1.000 (2-of-2).
- Had nine games with multiple blocks including a career-high six vs. Saint Mary's (12/22).

As A Sophomore (2019-20 Season)

- Despite the limited number of games his 22 blocks would have still ranked ninth in the MW and extrapolated out to 32 games, he would have led the league with 54.
- Shot a team-leading 61.7 percent (37-of-60), regardless of the number of games played.

<u>As a Freshman (2018-19 Season)</u>

- MW Rankings: 5th in blocks, 10th in offensive rebounds, 16th in rebounds.
- 187 rebounds and a team-leading 39 blocks rank eighth and fourth, respectively, in SDSU's Division I freshman record book.
- Shot a team-high .541 (72-of-133) from the floor; the only player to shoot over .500 with a minimum of 100 shot attempts.
- Scored a season-high 16 points on 7-of-7 shooting against New Mexico, equaling a Mountain West & Viejas Arena single-game field goal percentage record.

Trending

- Only Aztec, since 1996-97, to shoot 100 percent with a minimum 3 FGA and 7 rebounds in a game. Has done it three times including vs. Arizona (11/21). .
 - Has at least one block in 50 of his last 55 games, including two or more in 30 of those 50 outings.
- Has shot at least 50.0 percent in 10-of-14 games this season & for his career, when he shoots at least 40.0 percent, SDSU is 67-21. • •
 - In seven career double doubles, averages 13.9 points on 65.5 percent shooting (38-of-58) and 11.7 boards, and the Aztecs are 6-1 in those contests.
 - After a medical issue in 2019-20 that cost him 19 games of the season, has played in 73 straight, the most among active Aztecs who have only played for SDSU in his career.
 - His 1.611 blocks per game rank fourth in program history, ahead of the likes of SDSU HoF player Michael Cage (1.053/game).

MISCELLANEOUS STATS/SAN DIEGO STATE RECORD

2022-23 Season		Career		
Category	Games	SDSU W/L	Games	SDSU W/L
Double-Figure Scoring	3	3-0	30	25-5
15-Point Games	1	1-0	8	7-1
10-Rebound Games	2	2-0	17	15-2
Double-Doubles	1	1-0	7	6-1
Led SDSU in Scoring	1	1-0	9	5-4
Led SDSU in Rebounding	10	9-1	51	40-11
Led SDSU in Assists	0	0-0	1	1-0
One Turnover or Less	9	8-1	89	65-24
Consecutive Games	Current	long		

Consecutive Games	Current	Long
Double-Figure Scoring	2	4
Double-Figure Rebounding	-	2
Consecutive Games Played	74	74*
Without Fouling Out	4	24
Scoring A Point	14	33
With A Block	8	24
One Turnover or Less	2	15

Points

Season	12 at UNLV (12/31/22)
Career	14 at Air Force (1/22/21)

Rebounds

Season	5 at UNLV (12/31/22)
	5 vs. Troy (12/5/22)
Career	8 at Colorado State (2/4/22)
	8 vs. Colorado State (1/8/22)
	8 at UNLV (1/1/22)

Assists

Season	4 vs. Saint Mary's (12/10/22)
Career	4 vs. Saint Mary's (12/10/22)

Field Goal

Season	6 at UNLV (12/31/22)
Career	6 at UNLV (12/31/22)

Field Goals Attempted

Season	7 at UNLV (12/31/22)
Career	9 vs. UCLA (11/25/20)
	9 at Brigham Young (11/9/19)

Three-Point Field Goals

Season 1 - 8x; last: vs. Colorado St. (3/11/22) Career

Three-Point FG Attempted

Season	1 vs. Arizona (11/22/22)
	1 vs. Brigham Young (11/11/22)
Career	3 vs. Pepperdine (12/6/20)

Free Throws

Season	2 vs. Ohio State (11/21/22)
Career	4 at Air Force (1/22/21)
curcor	4 vs. UC Irvine (11/27/20)
	4 vs. Brown (12/29/18)

Free Throws Attempted

Season	2 vs. Arkansas (11/23/22)
	2 vs. Ohio State (11/21/22)
	2 vs. Brigham Young (11/11/22)
	2 vs. Cal State Fullerton (11/7/22)
Career	8 vs. UC Irvine (11/27/20)

Steals

3 at Stanford (11/15/22) Season 4 at UNLV (1/1/22) Career 4 at Colorado State (2/12/19)

Blocked Shots

1 vs. Saint Mary's (12/10/22) Season 1 vs. Arkansas (11/23/22) 2 - 8x; last: at Wyoming (2/28/22) Caree

Minutes Played

Season	28:09 vs. Arkansas (11/23/22)
Career	30:34 vs. Creighton (3/17/22)

IN THE SDSU RECORD BOOK

<u>CAREER</u>	
Victories	
<u>Victories</u> No. 15 - 81	
Conference Victories	
No. 14 - 42	

AROP CARFER STATISTICS

ANU																			
Year	G-GS	MinAvg.	FG-FGA	Pct.	3P-3PA	Pct.	FT-FTA	Pct.	OR	DR	Reb	Avg.	PF-D	AT	TO	BS	ST	Pts	Avg.
18-19	31-0	453-14.6	37-83	.446	3-15	.200	19-31	.613	34	49	83	2.7	48-1	30	26	18	17	96	3.1
19-20	22-0	218-9.9	32-64	.500	0-6	.000	5-8	.625	26	24	50	2.3	23-0	8	13	5	8	69	3.1
20-21	20-7	278-13.9	33-68	.485	2-13	.154	15-31	.484	30	16	46	2.3	45-0	13	18	3	14	83	4.2
21-22	25-0	375-15.0	37-81	.457	3-9	.333	11-25	.440	39	43	82	3.3	36-0	13	21	7	25	88	3.5
<u>22-23</u>	13-0	201-15.5	30-40	.750	0-2	.000	3-8	.375	16	17	33	2.5	25-0	13	10	2	9	63	4.8
TOTAL	111-7	1,525-13.7	169-336	.503	8-45	.178	53-103	.515	145	149	294	2.6	177-1	77	88	35	73	399	3.6



33 • AGUEK AROP (ah-GWOOK ah-ROPE)

Opponent

CAL STATE FULLERTON

BRIGHAM YOUNG

FORWARD \bullet 6-6 \bullet 220 \bullet SENIOR - 4L OMAHA, NEB. (OMAHA SOUTH HIGH)

Quick Hits

- Is utilizing the extra year of eligibility offered by the NCAA due to the COVID-19 pandemic. Generally does not practice, to limit wear and tear on his body.
- In 64-of-111 career games, his defensive boards are fewer than or equal to his offensive rebounds.
- When he totals more offensive than defensive boards in a game (35 times), SDSU is 28-7 and in
- games where his offensive rebounds are greater than or equal his defensive numbers (64 times) SDSU is 51-13.
- Grabbed 95 offensive rebounds in 869 minutes in the previous three seasons, an average of 4.4 offensive boards per 40 minutes played.
- In the previous three years has pulled down more offensive (95) than defensive rebounds (83).
- Does all the little things that don't end up in the box score, but are needed to win games. .

As a Senior (2022-23 Season)

- In 10 minutes vs. Cal State Fullerton (11/7) scored 2 pts, grabbed a rebound & had a steal.
- Against Brigham Young, became the third Aztec on the roster to play in at least 100 career games for SDSU.
- Picked up a then season-best six points on 3-of-3 shooting from the floor vs. Stanford (11/15). • Against Arkansas (11/23) scored 7 pts, the 5th time (4-1) in his career where he shot 100 percent in a game w/ a minimum of 3 FGA.
- Dished out a career-high 4 assists vs. Saint Mary's (12/10).

As a Senior (2021-22 Season)

- MW Rankings: No. 10 in offensive rebounds
- Appeared in 24 games, the most since he played in 31 as a freshman.
- Matched single-season bests for field goals (37) and 3-pointers (3) and set a new career-high with 25 steals
- Snatched 39 offensive boards, a single-season high, and his 82 total rebounds was one off his career-best.
- Set a career-high at UNLV (1/1) with 8 rebounds and then matched it vs. Colorado State (1/8), & at Colorado State (2/4).
- Was 6-of-7 at UNLV w/ a season-best 12 points, and matched a season best with five rebounds.

As a Junior (2020-21 Season)

- Limited to 20 games, including earning his first seven career starts.
- In 9-of-20 games, totaled more offensive than defensive boards, including a season and career-high five offensive boards vs. San Jose State (2/8).
- For the second consecutive season grabbed more offensive (30) than defensive rebounds (16).
- Scored a career-high 14 points at Air Force (1/22) where he went 5-of-5 from the floor and 4-of-6 from the line.

As a Sophomore (2019-20 Season

- Due to injury was limited to 22 games, all off the bench.
- The only Aztec to record more offensive rebounds (26) than defensive boards (24).
- In 11-of-22 games he had either more offensive than defensive rebounds or the two stats were equal.

As a Freshman (2018-19 Season)

- Had at least one offensive rebound in 10-of-11 games to finish the season.
- Enjoyed two games in double figure scoring; vs. Brown (11 pts.) and vs. New Mexico (10 pts.)
- Had 83 rebounds in just 453 minutes this season (7.3 rebounds per 40 minutes).

Trending

- When he grabs at least one offensive rebound, the Aztecs are 56-22, and when he has two or more offensive boards, SDSU has a 30-9 record. ٠
- Has shot .500 or better in 11-of-13 appearances this season and in 55 career games is 44-11 when he shoots at least .500 from the field.
- . Is playing a career-high 15.6 minutes per game in 2022-23.
 - For his career, per 40 minutes played, averages 10.5 points, 7.7 rebounds, 2.0 assists, 1.9 steals and 0.9 blocks.
- In four of the last six games has more offensive boards than defensive with 145 of his 294 career rebounds coming on the offensive glass.

0-0 0-0 at Stanford 3-3 0-0-0 vs. Ohio State 17 2-3 0-0 2-2 1-3-4 vs. Arizona 18 3-4 0-1 0-0 1-2-3 vs. Arkansas 3-3 0-0 1-2 28 1-2-3 UC IRVINE 12 1-2 0-0 0-0 1-2-3 OCCIDENTAL DNP 4-5 0-0 0-0 TROY 20 3-2-5 vs. Saint Mary's 21 3-5 0-0 0-0 3-0-3 **KENNESAW STATE** 5 1-2 0-0 0-0 0-0-0 UC SAN DIEGO 10 2-2 0-0 0-0 1-0-1 AIR FORCE 0-0 0-0 0-0 0-1-1 11 0 at UNLV 23 6-7 0-0 0-0 4-1-5 at Wyomin NEVADA NEW MEXICO at Colorado State at Air Force UTAH STATE SAN JOSE STATE at Nevada BOISE STATE at Utah State IINIV at Fresno State COLORADO STATE at New Mexico at Boise State

2022-23 GAME-BY-GAME STATISTICS

1-3 0-1 0-2

MP

10

16

GS

FG 3FG FT O-D-R

1-1 0-0 0-2 0-1-1

PF

1-3-4

MISCELLANEOUS STATS/SAN DIEGO STATE RECORD

2022-	23 Season		Career	
Category	Games	SDSU W/L	Games	SDSU W/L
Double-Figure Scoring	1	1-0	6	5-1
15-Point Games	0	0-0	0	0-0
Led SDSU in Scoring	0	0-0	0	0-0
Led SDSU in Rebounding	1	1-0	5	3-2
Led SDSU in Assists	1	0-1	4	2-2
Multiple Steals	1	1-0	14	8-6
One Turnover or Less	11	8-3	88	63-25

onsecutive Games	Current	Long
onsecutive Games Played	6	17
/ithout Fouling Out	108	108*
coring A Point	1	16
ne Turnover or Less	-	12
- Denotes an active streak		

W

WYOMING





GAME 1 No. 19 San Diego State 80 Cal State Fullerton 57

Nov. 7, 2022 | San Diego, Calif. Steve Fisher Court at Viejas Arena | Att: 11,923

SAN DIEGO - Darrion Trammell hit three 3-pointers during a 29-10 run to open the second half and finished with 18 points for No. 19 San Diego State, which beat Cal State Fullerton 80-57 Monday night to begin one of the most eagerly anticipated seasons in school history.

Fellow newcomer Jaedon LeDee and Lamont Butler scored 11 points apiece and Nathan Mensah had 10 for the Aztecs, who won their 10th straight opener and their 17th in 18 seasons.

Vincent Lee scored 11 and Jalen Harris 10 for the Titans, the defending Big West Conference champions.

SDSU was the preseason pick to win the Mountain West Conference and Trammell was selected preseason newcomer of the year.

"I just play basketball," Trammell said. "All the accolades are nice but I came here to win. I have bigger things on my mind, tournament dreams. I'm all about the team."

Trammell made a 3-pointer to open the game. The Titans stayed close throughout the first half and the Aztecs made only two shots in the last five minutes to lead 32-25 at halftime.

But SDSU came to life in the opening minutes of the second half. Trammell hit a 3 and Keshad Johnson and Matt Bradley had slam dunks for a 44-29 lead that prompted the Titans to call a timeout. SDSU continued to pour it on with two more 3-pointers from Trammell and 3s from Butler and Micah Parrish. The Aztecs pushed the lead to 61-35 with 11:25 to go.

"We can wear teams down," Trammell said. "We've got a very deep team. Everyone has their own thing that they do. That's definitely going to carry us deep all year."

San Diego State coach Brian Dutcher said the Aztecs had too many turnovers in the first half so he called more set plays in the second half to get them into a pattern.

"I don't want to do that. I want to run, I want to play free and I want them to make better decisions on the break," Dutcher said. "I think that will come as the season goes on.

Cal State Ful		3FG	FT	R	F	TP	A	TO	S	B	MP
Lee *	3-5	0-0	5-6	5	3	11	2	1	0	1	27
<u>Harris</u> *	5-11	0-2	0-1	0	3	10	1	4	1	0	26
Jones *	2-8	2-5	3-3	2	3	9	0	4	0	0	31
<u>Wrightsell Jr. *</u>	3-10	0-6	2-2	3	2	8	1	5	0	0	28
<u>San Antonio</u> *	1-2	0-0	0-0	3	5	2	1	1	0	0	27
Eaton	2-4	0-1	0-0	3	1	4	1	1	1	0	14
Wade	1-4	0-2	1-1	7	1	3	0	1	0	2	22
Bastian	1-1	0-0	1-2	1	1	3	0	0	2	0	9
Doumbia	0-0	0-0	1-2	1	1	1	0	1	1	0	4
Carper	2-6	2-6	0-0	1	0	6	0	0	1	0	<u>9</u> 3
Blackmore	0-0	0-0	0-0	0	0	0	0	0	0	0	3
TEAM				5				0			
Totals	20-51	4-22	13-17	31	20	57	6	18	6	3	200
San Diego St	ate FG	3FG	FT	R	F	TP	A	TO	s	В	MP
Johnson *	1-4	0-1	2-4	3	1	4	2	1	0	0	17
Mensah *	5-6	0-0	0-0	6	3	10	0	0	1	1	23
Butler *	5-10	1-4	0-0	3	3	11	6	1	4	0	23
Trammell *	6-7	4-5	2-2	2	1	18	1	2	3	0	24
Bradley *	2-7	0-2	4-4	4	2	8	2	1	1	0	23
LeDee	4-9	0-1	3-6	4	1	11	3	1	1	0	18
Seiko	1-1	1-1	3-3	1	1	6	1	0	0	0	16
Parrish	1-3	1-1	2-2	0	0	5	2	1	1	0	21
Arop	1-1	0-0	0-2	1	2	2	0	1	1	0	10
Saunders	0-2	0-2	0-0	0	1	0	0	1	0	0	9
Byrd	1-1	0-0	0-0	0	0	2	0	0	0	0	<u>9</u> 3
Barnett	0-0	0-0	0-0	1	0	0	1	2	0	0	4
Johnson Jr.	0-0	0-0	0-0	0	1	0	0	0	0	0	
Alger	1-1	1-1	0-0	0	0	3	0	0	0	0	2
Ty. Broughton	0-0	0-0	0-0	0	0	0	0	1	0	0	4 2 2 2 2
Tr. Broughton	0-0	0-0	0-0	0	0	0	0	0	0	0	2
TEAM				5				0			
Totals	28-52	8-18	16-23	30	16	80	18	12	12	1	200

Halftime: San Diego State 32, Cal State Fullerton 25. FG%: San Diego State 42.3, Cal State Fullerton 40.7. 3FG%: San Diego State 25.0, Cal State Fullerton 0.0. FT%: Cal State Fullerton 100, San Diego State 66.7. Officials: John Higgins, Mike Reed, Tommy Johnson. Technicals: none.



GAME 2 No. 19 San Diego State 82 Brigham Young 75

Nov. 11, 2022 | San Diego, Calif. Steve Fisher Court at Viejas Arena | Att.: 12,414

SAN DIEGO - Jaedon LaDee scored 26 points and Darrion Trammell added 21 to help No. 19 San Diego State beat rival BYU 82-75 on Friday night.

San Diego State led by two with 2 minutes left when Trammell hit a 3-pointer with the shot clock winding down to almost zero. BYU then respond to get back within two with 83 seconds left.

LaDee sealed the game with a layup that gave the Aztecs a fivepoint lead.

Spencer Johnson scored 17 points and Rudi Williams added 15 for BYU.

After a lackluster opening half, the Aztecs turned up their offense in the back-and-forth second half, but were unable to solve BYU's aggressive defense until the final minutes.

"I don't know if it was poetry, but it was hard-fought basketball," said Aztecs coach Brian Dutcher. "We've worn teams down in the first couple of games. We continue to play hard, even though we don't play great all the time. We just made enough plays to get a win today."

For BYU, San Diego State proved to be "a different animal" than Idaho State, the Cougars' season-opening opponent last Monday, reflecting Pope's post-game warning to his team after that tight five-point win.

Last Monday, when San Diego State opened its season with a convincing 80-57 win at home over Cal State Fullerton, 14 of its roster players saw action. That wasn't the case against BYU, as Dutcher went with his core starting lineup, with only four subs coming off the bench.

The Aztecs more than lived up to their preseason billing as a Top 20 team, which gave their raucous 2,500-strong student cheering section known as "The Show" plenty to cheer and jeer about.

Despite the loss, the Cougars retain a 50-26 overall advantage against SDSU. A year from now, the two teams are scheduled to meet in a non-conference game after BYU's move to the Big 12, ending 11 seasons in the WCC.

Friday night's first half ended with BYU holding a 4-point lead, 40-36 lead.

BIG PICTURE

San Diego State: The Aztecs are widely favored to win the league title again under sixth-year coach Brian Dutcher.

Brigham Yo	unq	FG	3FG	FT	R	F	TP	Α	TO	S	В	MP
George	*	4-7	2-3	1-1	6	4	11	2	2	1	0	30
	*	5-6	0-0	4-4	4	4	14	1	2	0	1	24
Robinson	*	2-10	1-7	0-0	3	5	5	0	1	0	1	20
Williams	*	6-12	1-5	2-4	4	1	15	3	8	3	0	29
Johnson	*	7-11	3-5	0-0	7	2	17	1	2	0	0	33
Waterman		0-1	0-0	1-2	1	3	1	0	0	0	0	10
Ally Atiki		1-5	0-0	1-3	4	2	3	0	0	0	2	16
Stewart		1-6	1-5	1-2	1	3	4	1	1	1	0	12
Hall		1-2	0-0	0-0	1	2	2	2	4	0	0	15
Saunders		1-1	1-1	0-0	3	0	3	0	0	0	0	11
TEAM					3				0			
Totals	2	8-61	9-26	10-16	37	26	75	10	20	5	4	200
San Diego S	tate	FG	3FG	FT	R	F	TP	A	TO	s	В	MP
Johnson	*	2-3	0-0	0-0	2	2	4	0	0	0	0	7
Mensah	*	4-6	0-0	6-8	10	2	14	1	1	4	3	28
Butler	*	2-4	1-2	0-0	2	4	5	4	4	6	0	23
Trammell	*	6-13	3-5	6-8	3	1	21	4	1	1	0	35
	*	3-16	0-1	0-0	4	2	6	2	0	0	0	29
Seiko		0-1	0-1	0-0	2	3	0	1	0	0	0	16
LeDee		8-16	0-2	7-11	6	3	23	0	3	1	1	29
Parrish		0-3	0-2	7-8	2	0	7	2	1	3	0	19
Arop		1-3	0-1	0-2	4	2	2	1	0	1	0	16
TEAM			_		4	_			0		_	
Totals	2	6-65	4-14	26-37	39	19	82	15	10	16	4	200

Halftime: Brigham Young 40, San Diego State 36. FG%: Brigham Young 45.9, San Diego State 40.0. 3FG%: Brigham Young 34.6, San Diego State 28.6. FT%: San Diego State 70.3, Brigham Young 62.5. Officials: David Hall, Randy McCall, Verne Harris. Technicals: none.



GAME 3 No. 17 San Diego State 74 Stanford 62

Nov. 15, 2022 | Stanford, Calif. Maples Pavilion | Att.: 3,945

STANFORD, Calif. — Jaedon LeDee scored 10 of his 14 points in the first half and No. 17 San Diego State beat Stanford for the first time, 74-62 on Tuesday night.

The Aztecs (3-0) never trailed to improve to 1-4 in the series. "We play pretty hard against anybody we play," San Diego State coach Brian Dutcher said. "I told them that we're on a really hard five-game stretch — BYU at home, Stanford at home and then three in Maui. Let's see how we do, if we're ready for that kind of challenge."

Lamont Butler had 11 points and six assists and Keshad Johnson added 11 points for the Aztecs.

Spencer Jones led Stanford (1-2) with 15 points, six rebounds and three blocks. Harrison Ingram had 11 points.

"We knew coming in it would be a battle and we'd have to play our A game to be able to get there," Stanford coach Jerod Haase said. "I don't think we played our A game but I also think that they certainly deserve a lot of credit for playing really well."

San Diego State had a 10-0 run early to open a 17-5 advantage and led by 17 in the first half.

Stanford closed the half on a 6-0 spurt to cut it to 41-30. The Cardinal later had a 10-2 run to get within six with 10:10 remaining, but the Aztecs answered with a 16-6 surge to put it out of reach.

"We kind of jumped on them in that first half a little bit and then they kind of fought back, as I thought," LeDee said. "We knew that they were going to fight back. They're at home. They're talented. It's just a little adversity for us. But we just kept wearing them down."


San Diego State scored 21 points off 17 Stanford turnovers. The Aztecs shot 51% from the field, making 8 of 21 3-point attempts. "I was most pleased that our point guards had 12 assists and one turnover," Dutcher said. "That kind of play from the point guard position will get you wins."

BIG PICTURE

The Aztecs were victorious in their first road game of the season, fighting off every Stanford run in the second half. San Diego State displayed its depth and balance offensively, along with its usual tenacious defense. The Aztecs showed why they were picked first in the preseason Mountain West poll.

San Diego	Sto	nte FG	3FG	FT	R	F	TP	A	TO	S	B	MP
Johnson	*	5-8	1-3	0-1	2	1	11	0	1	1	0	24
Mensah	*	1-2	0-0	0-1	6	2	2	0	3	0	0	22
Butler	*	3-5	2-3	3-4	0	3	11	6	0	1	1	28
Trammell	*	0-5	0-2	6-7	3	6	6	6	1	4	0	29
Bradley	*	3-10	1-5	0-0	5	4	7	0	2	0	1	22
Seiko		2-3	2-3	2-2	3	1	8	1	1	0	0	22
Parrish		3-7	2-5	1-1	2	4	9	0	0	0	0	18
LeDee		6-8	0-0	2-2	4	2	14	0	1	0	0	22
Arop		3-3	0-0	0-0	0	4	6	2	1	3	0	12
TEAM					2				1			
Totals		26-51	8-21	14-18	27	21	74	15	11	9	2	200
<u>Stanford</u>		FG	3FG	FT	R	F	TP	A	TO	s	B	MP
Keefe	*	3-5	0-0	3-5	4	2	9	0	2	0	0	24
	*							0 1	2 3		-	24 28
Keefe		3-5	0-0	3-5	4	2	9	0	2	0	0	24
Keefe Angel	*	3-5 3-5	0-0 0-2	3-5 3-4	4	2	9 9	0 1	2 3	0	0	24 28
<u>Keefe</u> Angel Ingram	*	3-5 3-5 4-9	0-0 0-2 1-3	3-5 3-4 2-2	4 4 4	2 2 5 4 3	9 9 11	0 1 2	2 3 3	0 0 0	0	24 28 32
<u>Keefe</u> Angel Ingram O'Connell	*	3-5 3-5 4-9 0-2	0-0 0-2 1-3 0-2	3-5 3-4 2-2 1-2	4 4 4 2	2 2 5 4	9 9 11 1	0 1 2 1	2 3 3 2	0 0 0 1	0 0 1 0	24 28 32 22
Keefe Angel Ingram O'Connell Jones	*	3-5 3-5 4-9 0-2 0-4	0-0 0-2 1-3 0-2 0-1	3-5 3-4 2-2 1-2 0-1	4 4 2 3	2 2 5 4 3	9 9 11 1 0	0 1 2 1 3	2 3 3 2 2	0 0 0 1 1	0 0 1 0 0	24 28 32 22 27
Keefe Angel Ingram O'Connell Jones Silva	*	3-5 3-5 4-9 0-2 0-4 2-5	0-0 0-2 1-3 0-2 0-1 0-1	3-5 3-4 2-2 1-2 0-1 1-1	4 4 2 3 0	2 2 5 4 3 3	9 9 11 1 0 5	0 1 2 1 3 2	2 3 3 2 2 2 2	0 0 1 1 0	0 0 1 0 0 0	24 28 32 22 27 16
Keefe Angel Ingram O'Connell Jones Silva Jones	*	3-5 3-5 4-9 0-2 0-4 2-5 4-15	0-0 0-2 1-3 0-2 0-1 0-1 2-7	3-5 3-4 2-2 1-2 0-1 1-1 5-7	4 4 2 3 0 6	2 2 5 4 3 3 1	9 9 11 1 0 5 15	0 1 2 1 3 2 1	2 3 2 2 2 2 0	0 0 1 1 0 1	0 0 1 0 0 0 3	24 28 32 22 27 16 26
Keefe Angel Ingram O'Connell Jones Silva Jones Raynaud	*	3-5 3-5 4-9 0-2 0-4 2-5 4-15 3-5	0-0 0-2 1-3 0-2 0-1 0-1 2-7 0-1	3-5 3-4 2-2 1-2 0-1 1-1 5-7 1-2	4 4 2 3 0 6 3	2 2 5 4 3 3 1 1	9 9 11 1 0 5 15 7	0 1 2 1 3 2 1 0	2 3 2 2 2 2 0 1	0 0 1 1 0 1 0	0 0 1 0 0 0 3 0	24 28 32 22 27 16 26 15

Halftime: San Diego State 41, Stanford 30. FG%: San Diego State 59.3, Stanford 40.7. 3FG%: San Diego State 40.0, Stanford 22.2. FT%: San Diego State 100.0, Stanford 85.7. Officials: Tony Padilla, Mike Reed, Gregory Nixon. Technicals: none.





GAME 4 No. 17 San Diego State 88 Ohio State 77

Nov. 21, 2022 | Lahaina, Maui Lahaina Civic Center| Att.: 2,400

LAHAINA, Maui – Matt Bradley scored 18 points before fouling out in the final minutes and helped No. 17 San Diego State rally from a slow start to beat Ohio State 88-77 Monday night in the first round of the Maui Invitational.

Lamont Butler and Micah Parrish had 15 points apiece and Adam Seiko added 14 for the Aztecs (4-0).

Sean McNeil scored 20 of his 22 points in the second half for Ohio State (3-1), which was playing away from Columbus for the first time this season. Brice Sensabuagh scored 17 and Bruce Thornton 13.

Ohio State threatened to turn the momentum three times in the final minutes but the Aztecs answered each time.

Tanner Holden made a dunk and was fouled by Bradley, which was determined to be flagrant. He made both free throws to pull the Buckeyes to 80-72. Sensabaugh made one of two free throws for the Buckeyes before Parrish drained a 3 to give the Aztecs a double-digit lead.

Bradley fouled out with 2:53 left and Thornton made both free throws to pull the Buckeyes to 83-75.

Darrion Trammell of SDSU then made two free throws with 1:49 left.

In a crazy sequence with more than 13 minutes left, the Buckeyes closed within four points but then saw SDSU extend the lead back to double digits. Sensabaugh made a 3-pointer and there was a foul away from the play allowing the Buckeyes to keep the ball, and McNeil made a jumper to pull OSU to 51-47.

But the Aztecs came back to score eight points in less than a minute to jump ahead 59-47. Parrish had consecutive 3s and Butler had a steal and fed Aguek Arop for a layup. The Aztecs extended the run to 17-5 on a 3-pointer by Seiko.

Bradley made 4 of 6 3-pointers, including one to start the second half for a 40-26 lead. He scored 10 points in the first half, when the Aztecs missed their first eight shots and fell behind 5-0 before Seiko made a jumper about five minutes in to get SDSU on the board. Bradley began to heat up, including hitting two 3-pointers.

Seiko and Lamont Butler also hit big 3s to help the Aztecs to a 37-26 halftime lead.

Ohio Stat	е	FG	3FG	FT	R	F	TP	A	TO	S	B	MP
Sueing	*	3-11	0-1	0-0	6	2	6	1	1	1	1	23
Key	*	3-8	0-0	1-1	3	4	7	1	0	0	1	21
Thorton	*	4-8	2-5	3-3	3	5	13	3	1	2	0	25
McNeil	*	9-14	3-7	1-1	2	3	22	1	1	0	0	31
Likekele	*	0-5	0-1	2-2	5	1	2	1	3	0	0	29
Sensabaug	h	5-10	2-4	5-6	5	1	17	0	1	0	1	24
Holden		1-3	0-1	2-2	3	1	4	1	0	0	0	23
Gayle Jr.		1-5	0-3	0-0	0	1	1	2	1	1	0	11
Okpara		2-2	0-0	0-0	2	0	4	0	1	0	1	12
TEAM					5				0			
Totals		28-66	7-22	14-15	34	20	77	9	8	4	4	200
San Diego			3FG	FT	R	F	TP	A	TO	s	B	MP
<u>San Diega</u> Johnson	Sta *	te FG 2-4	3FG 0-1	FT 2-3	R 5	F	6	A 2	TO 0	S 0	B 0	<u>MP</u> 21
					5 5	1		2		-		
Johnson Mensah Butler	* * *	2-4	0-1	2-3	5 5 2	1	6	2		0	0	21
Johnson Mensah	*	2-4 1-3	0-1 0-0	2-3 0-0	5 5	1	6 2	2	0	0	0	21 23
Johnson Mensah Butler	* * *	2-4 1-3 6-12	0-1 0-0 1-3	2-3 0-0 2-2	5 5 2	1 2 2	6 2 15	2 0 3	0	0 0 1	0 4 0	21 23 31
Johnson Mensah Butler Trammell	* * *	2-4 1-3 6-12 1-8	0-1 0-0 1-3 0-3	2-3 0-0 2-2 4-6	5 5 2 2	1 2 2 1	6 2 15 6	2 0 3 4	0 1 0 1	0 0 1 1	0 4 0 0	21 23 31 23
Johnson Mensah Butler Trammell Bradley	* * *	2-4 1-3 6-12 1-8 6-11	0-1 0-0 1-3 0-3 4-6	2-3 0-0 2-2 4-6 2-2	5 5 2 2 1	1 2 2 1 5	6 2 15 6 18	2 0 3 4 1	0 1 0 1 2	0 0 1 1 0	0 4 0 0 0	21 23 31 23 18
Johnson Mensah Butler Trammell Bradley Seiko	* * *	2-4 1-3 6-12 1-8 6-11 5-6	0-1 0-0 1-3 0-3 4-6 2-3	2-3 0-0 2-2 4-6 2-2 2-2	5 5 2 2 1 5	1 2 2 1 5	6 2 15 6 18 14	2 0 3 4 1	0 1 0 1 2 1	0 0 1 1 0 0	0 4 0 0 0 0 0	21 23 31 23 18 21
Johnson Mensah Butler Trammell Bradley Seiko Parrish	* * *	2-4 1-3 6-12 1-8 6-11 5-6 6-8	0-1 0-0 1-3 0-3 4-6 2-3 3-5	2-3 0-0 2-2 4-6 2-2 2-2 2-2 0-1	5 5 2 2 1 5 5	1 2 2 1 5 1 1	6 2 15 6 18 14 15	2 0 3 4 1 0 1	0 1 0 1 2 1 0	0 0 1 1 0 0 0	0 4 0 0 0 0 0	21 23 31 23 18 21 22
Johnson Mensah Butler Trammell Bradley Seiko Parrish LeDee	* * *	2-4 1-3 6-12 1-8 6-11 5-6 6-8 2-6	0-1 0-0 1-3 0-3 4-6 2-3 3-5 0-0	2-3 0-0 2-2 4-6 2-2 2-2 2-2 0-1 2-2	5 5 2 2 1 5 5 5 5	1 2 2 1 5 1 1 2	6 2 15 6 18 14 15 6	2 0 3 4 1 0 1 1	0 1 0 1 2 1 0 1	0 0 1 1 0 0 0 0	0 4 0 0 0 0 0 0 1	21 23 31 23 18 21 22 20
Johnson Mensah Butler Trammell Bradley Seiko Parrish LeDee Arop	* * * *	2-4 1-3 6-12 1-8 6-11 5-6 6-8 2-6 2-3	0-1 0-0 1-3 0-3 4-6 2-3 3-5 0-0	2-3 0-0 2-2 4-6 2-2 2-2 2-2 0-1 2-2	5 5 2 2 1 5 5 5 4	1 2 2 1 5 1 1 2	6 2 15 6 18 14 15 6	2 0 3 4 1 0 1 1	0 1 2 1 0 1 1 1	0 0 1 1 0 0 0 0	0 4 0 0 0 0 0 0 1	21 23 31 23 18 21 22 20

Halftime: San Diego State 37, Ohio State 26. FG%: San Diego State 50.8, Ohio State 42.4. 3FG%: San Diego State 47.6, Ohio State 42.4. FT%: Ohio State 93.3, San Diego State 80.0. Officials: Jeff Clark, Lee Cassell, Tommy Morissey. Technicals: none.



GAME 5 No. 14 Arizona 87 No. 17 San Diego State 70

Nov. 22, 2022 | Lahaina, Maui Lahaina Civic Center| Att.: 2,400

LAHAINA, Maui – Courtney Ramey and Kerr Kriisa scored 21 points apiece and No. 14 Arizona pulled away in the second half to beat 17th-ranked San Diego State 87-70 on Tuesday night in the semifinals of the Maui Invitational.

Arizona (5-0) will play No. 10 Creighton in Wednesday's championship game. San Diego State will take on No. 9 Arkansas in the consolation finals.

Azuola Tubelis had all 14 of his points in the first half and Ramey scored 12 for Arizona. A twisting layup by Tubelis on an alley-oop pass gave the Wildccats a 31-15 lead at 5:06 before intermission. Darrion Trammell hit a 3-pointer for San Diego State and turned two steals into layups to help the Aztecs close out the half on an 18-6 run to get within 37-33.

Keshad Johnson had two rebound baskets and a three-point play dunk and San Diego State used a 9-3 spurt to grab a 42-40 lead just 2:40 into the second half. It was the Aztecs first and only lead of the game.

Pelle Larsson sank a 3-pointer, Trammell missed a 3 and Oumar Ballo followed with a three-point play to put Arizona up 46-42. The Wildcats upped their lead to 10 on a Ballo free throw with 11:43 remaining and pushed it to 71-56 on a Cedric Henderson jumper with 6:58 left to play.

Ramey, a graduate transfer from the University of Texas, hit all five of his 3-point shots in his second game with Arizona. Kerr added five assists. Ballo finished with 12 points and nine rebounds before fouling out. Henderson scored 10.

Trammell topped San Diego State with 21 points. Micah Parrish scored 10.

Arizona, which came in leading the nation shooting 62.9% from the floor, shot 58.6% against the Aztecs and made 9 of 20 from beyond the arc. SDSU shot 38% overall and made only 3 of 19 from distance. GAME 6 No. 9 Arkansas 78 No. 17 San Diego State 74

> Nov. 23, 2022 | Lahaina, Maui Lahaina Civic Center| Att.: 2,400

LAHAINA, Maui - Trevon Brazile had 20 points and nine rebounds off the bench, Ricky Council scored 19 points, and No. 9 Arkansas defeated No. 17 San Diego State 78-74 in overtime on Wednesday night to take third place at the Maui Invitational.

Kamani Johnson's two-handed follow of a missed layup tied the game as time ran out in regulation. In overtime, a 3-pointer by Darrion Trammell gave the Aztecs a 70-69 lead with 3:56 left but Council countered with a jumper that gave the Razorbacks a lead they would not surrender. In the final seconds, the Aztecs' Matt Bradley missed a potential tying layup with 3 seconds left and Johnson made a pair of free throws to seal the win.

San Diego State had a couple of chances to wrap up a win in the final minute or so of regulation. Bradley's reverse layup gave the Aztecs a 65-63 lead with 1:02 remaining and Adam Seiko added two free throws for a 67-63 lead with 17 seconds left. But the Aztecs' Lamont Butler fouled Anthony Black, who made both free throws, then the Razorbacks trapped the inbounds pass and Brazile came up with a steal. A few seconds later, Johnson followed a miss by Black and the game went to overtime.

Bradley scored 23 points, making 9 of 20 shots and grabbing seven rebounds for the Aztecs (4-2). Trammell scored 13 points and Keshad Johnson added 10 points with seven rebounds.

Black finished with 15 points for Arkansas (5-1).

The teams combined to miss their first 17 3-point attempts before Brazile hit one for Arkansas with 19:41 left in the game. Arkansas finished 3 for 17 from distance and San Diego State made 2 of 18.

Despite the rough 3-point shooting, Arkansas managed to shoot 40% from the field and San Diego State finished at 43.5%.

San Diego	o Sta	te FG	3FG	FT	R	F	TP	A	TO	S	В	MP
Johnson	*	3-6	0-0	2-3	5	2	8	0	1	0	0	16
Mensah	*	3-3	0-0	3-4	7	2	9	0	0	2	1	24
Butler	*	2-8	0-2	0-0	0	4	4	1	5	1	0	25
Trammell	*	6-16	1-7	8-9	2	4	21	2	1	3	0	30
Bradley	*	1-8	0-2	3-4	3	2	5	0	2	0	0	22
Seiko		1-2	0-1	0-0	1	0	2	0	0	1	0	21
Parrish		4-7	2-5	0-0	4	2	10	0	2	1	0	24
LeDee		1-7	0-0	3-4	3	2	5	1	1	3	0	14
Arop		3-4	0-1	0-0	3	1	6	0	1	0	0	18
Saunders		0-2	0-1	0-0	0	1	0	0	0	0	0	4
TEAM					3				0			
Totals		24-63	3-19	19-24	30	20	22	70	4	11	1	200

Arizona		FG	3FG	FT	R	F	TP	Α	TO	S	В	MP
Tuebelus	*	6-8	0-0	2-2	7	4	14	1	4	0	2	27
Ballo	*	5-6	0-0	2-5	9	5	12	2	2	2	1	29
Ramey	*	8-12	5-5	0-0	6	4	21	1	1	1	0	27
Larrson	*	3-6	1-3	0-0	5	3	7	3	3	0	0	31
Krissa	*	6-14	3-10	6-6	4	0	21	5	5	1	0	32
Henderson		5-9	0-2	0-1	2	2	10	2	1	0	0	27
Bal		0-1	0-0	0-0	3	2	0	2	2	1	1	14
Veesaar		1-2	0-0	0-0	1	1	2	0	0	1	0	10
Boswell		0-0	0-0	0-0	0	1	0	1	0	0	0	3
TEAM					4	_	_	_	0	_	_	
Totals		34-58	9-20	10-14	41	22	87	16	19	6	4	200

Halftime: Arizona 37, San Diego State 33. FG%: Arizona 58.6, San Diego State 38.1.

3FG%: Arizona 45.0, San Diego State 15.8. FT%: San Diego State 79.2, Arizona 71.4. Officials: Jeff Clark, Rob Riley, Jeb Hartness. Technicals: none.

San Diego	o Stat	e FG	3FG	E	R	- F	TP	A	10	S	В	MP
Johnson	*	4-6	0-1	2-3	7	5	10	1	1	0	1	35
Mensah	*	1-2	0-0	0-0	4	5	2	1	2	1	0	11
Butler	*	3-9	0-1	3-5	2	2	9	0	3	1	0	21
Trammell	*	5-13	1-4	2-2	2	0	13	2	2	2	0	33
Bradley	*	9-20	1-7	4-5	7	1	23	1	1	3	0	35
LeDee		2-4	0-0	2-2	1	3	6	0	0	0	0	15
Seiko		0-1	0-1	2-2	2	1	2	1	3	1	0	16
Parrish		0-4	0-4	2-2	1	2	2	1	2	1	0	28
Arop		3-3	0-0	1-2	3	4	7	1	0	0	1	28
TEAM					4				1			
Totals	2	27-62	2-18	18-23	34	23	74	8	15	9	2	225

Arkansas		FG	3FG	FT	R	F	TP	Α	TO	S	B	MP
Walsh	*	3-7	0-2	1-2	5	4	7	2	1	0	1	33
Mitchell	*	0-0	0-0	2-2	3	1	2	0	0	1	0	11
Black	*	3-11	0-2	9-10	5	2	15	1	4	1	0	39
Council IV	*	6-19	0-3	7-11	3	3	19	4	3	2	0	41
Davis	*	1-4	0-2	0-0	2	0	2	1	1	0	0	17
Brazile		6-14	3-8	5-8	9	3	20	0	1	2	0	40
Mitchell		3-3	0-0	0-0	3	3	6	0	1	0	2	14
Graham		0-0	0-0	0-0	0	0	0	0	0	0	0	2
Dunning Jr.		0-0	0-0	0-0	0	1	0	0	1	1	0	8
Johnson		2-2	0-0	3-5	7	3	7	0	1	2	0	19
TEAM					3				3			
Totals		24-60	3-17	27-38	40	20	78	8	16	9	3	225

Halftime: San Diego State 35, Arkansas 26. FG%: San Diego State 43.5, Arkansas 40.0. 3FG%: Arkansas 17.6, San Diego State 11.1. FT%: San Diego State 78.3, Arkansas 71.1. Officials: Terry Oglesby, Byron Jarrett, Jeb Hartness. Technicals: Matt Bradley (San Diego State)



GAME 7 No. 24 San Diego State 72 UC Irvine 69

Nov. 29, 2022 | San Diego, Calif. Steve Fisher Court at Viejas Arena | Att.: 12,414

SAN DIEGO — Micah Parrish hit a 3-pointer from the left corner with 2.4 seconds left to give host No. 24 San Diego State a comefrom-behind 72-69 win over UC Irvine on Tuesday night.

"I knew it was good," Parrish said of his winning shot. "As soon as it left my hand, I looked away. I looked back and I saw it was in."

Nathan Mensah scored 18 points to lead the Aztecs (5-2), who came into the game looking to rebound after consecutive defeats to Arizona and Arkansas at the Maui Invitational last week.

"Players are just tired from the flight. It is a long trip," Mensah said of the journey back from Hawaii and having to face a tough Anteaters squad. "It was not just a hangover from Maui but also we played good competition in UC Irvine."

DJ Davis scored 28 points to lead the Anteaters (6-2), who had a three-game winning streak snapped.

"UC Irvine's guards are dynamic," San Diego State coach Brian Dutcher said. "You go out there to take away the three away, you can't give him (Davis) the three."

Davis was 4-for-6 on threes despite the attempt by the Aztecs defense to limit his perimeter shots.

"He shot so far away I couldn't believe it," Dutcher said of Davis. "So you are going to give him angles. You are guarding him 30 feet from the hoop and he is going to get by you."

It was a tight game throughout, especially in the second half when the lead see-sawed between the teams. San Diego State maintained a small advantage throughout the first half and lead 32-30 at the break.

"The first game after Hawaii is always tough. I have been around long enough to know that. It's super tough when you schedule a team that is 6-1 and playing really good basketball," Dutcher said. "We made a lot of mistakes in the first half. Offensively too careless with the ball."

Matt Bradley had 14 points for the Aztecs and had the crucial assist to Parrish for the game-winner.

"Matt is one of the best passers on the team. I know last year he led the team in assists and he doesn't get enough credit for that," Parrish said. "He is a brilliant passer when he doesn't have a shot." San Diego State shot 6-for-21 for three-point shooting but hit several huge threes in the final minutes, which clinched the win.

UC Irvine		FG	3FG	FT	R	F	TP	Α	TO	S	B	MP
Tillis	*	3-6	1-2	0-0	8	1	7	1	2	3	0	21
Leuchten	*	0-2	0-1	0-0	5	3	0	0	1	0	0	20
Baker	*	6-11	2-4	0-0	1	4	14	0	2	1	0	23
Crockrell II	*	2-5	0-0	0-0	1	1	4	2	1	0	0	23
Davis	*	9-17	4-6	6-7	2	2	28	2	4	2	0	31
Keeler		3-4	0-0	2-2	2	2	8	0	0	0	1	16
McBirney-Grif	fin	0-0	0-0	0-0	0	0	0	1	0	0	0	5
Butler		0-2	0-1	0-0	1	0	0	1	0	0	0	12
Hohn		0-4	0-1	4-5	5	1	4	4	3	1	0	17
Hutchison		1-1	0-0	0-0	2	2	0	0	0	0	0	7
Henry		1-3	0-1	0-0	1	1	2	2	1	0	0	14
Ujadughele		0-1	0-1	0-0	0	2	0	0	0	0	0	12
TĖAM					3				2			
Totals	2	5-56	7-17	12-14	31	19	69	13	16	7	1	200
San Dieao S	tat	e FG	3FG	FT	R	F	TP	Α	TO	s	В	MP
<u>San Diego S</u> Johnson	tat *	e FG 3-5	3FG 1-3	FT 3-6	R 4	F 3	TP 10	A	<u>то</u> 2	s	B	<u>MP</u> 26
Johnson										-		<u>MP</u> 26 26
Johnson Mensah	*	3-5	1-3	3-6	4	3	10 18	1	2	1	1	26 26
Johnson Mensah Butler	*	3-5 7-11	1-3 0-0	3-6 4-6	4	3	10	1 0	2 2	1	1	26 26 30
Johnson Mensah Butler Trammell	* * *	3-5 7-11 3-7	1-3 0-0 0-3	3-6 4-6 0-0	4 6 4	3 2 4	10 18 6	1 0 4	2 2 1	1 1 3	1	26 26 30 31
Johnson Mensah Butler Trammell	* * *	3-5 7-11 3-7 3-8	1-3 0-0 0-3 1-3	3-6 4-6 0-0 0-0	4 6 4 1	3 2 4 3	10 18 6 7	1 0 4 5	2 2 1 3	1 1 3 1	1 1 1 0	26 26 30
Johnson Mensah Butler Trammell Bradley	* * *	3-5 7-11 3-7 3-8 5-12	1-3 0-0 0-3 1-3 1-5	3-6 4-6 0-0 0-0 3-4	4 6 4 1 6	3 2 4 3 1	10 18 6 7 14	1 0 4 5 2	2 2 1 3 4	1 1 3 1	1 1 1 0 0	26 26 30 31 24
Johnson Mensah Butler Trammell Bradley Parrish LeDee	* * *	3-5 7-11 3-7 3-8 5-12 3-7	1-3 0-0 0-3 1-3 1-5 2-3	3-6 4-6 0-0 0-0 3-4 1-2	4 6 4 1 6 5	3 2 4 3 1	10 18 6 7 14 9	1 0 4 5 2 0	2 2 1 3 4 2	1 1 3 1 1	1 1 0 0 0	26 26 30 31 24 21 13
Johnson Mensah Butler Trammell Bradley Parrish	* * *	3-5 7-11 3-7 3-8 5-12 3-7 0-2	1-3 0-0 0-3 1-3 1-5 2-3 0-1	3-6 4-6 0-0 0-0 3-4 1-2 0-0	4 6 4 1 6 5 3	3 2 4 3 1 1 0	10 18 6 7 14 9 0	1 0 4 5 2 0 3	2 2 1 3 4 2 0	1 1 3 1 1 1 0	1 1 0 0 0 0	26 26 30 31 24 21
Johnson Mensah Butler Trammell Bradley Parrish LeDee Arop	* * *	3-5 7-11 3-7 3-8 5-12 3-7 0-2 1-2	1-3 0-0 0-3 1-3 1-5 2-3 0-1 0-0	3-6 4-6 0-0 0-0 3-4 1-2 0-0 0-0	4 6 4 1 6 5 3 3 3	3 2 4 3 1 1 0 1	10 18 6 7 14 9 0 2	1 0 4 5 2 0 3 0	2 2 1 3 4 2 0 0	1 3 1 1 1 0 0	1 1 0 0 0 0 0	26 26 30 31 24 21 13 12

Halftime: San Diego State 32, UC Irvine 30. FG%: UC Irvine 43.5, San Diego State 38.7. 3FG%: UC Irvine 50.0, San Diego State 21.4. FT%: UC Irvine 75.0, San Diego State 55.6. Officials: Gerry Pollard, Keith Kimble, Larry Spaulding. Technicals: DJ Davis, Pierre Cockrell II (UC Irvine)



GAME 8 No. 24 San Diego State 95 Occidental 57

Dec. 2, 2022 | San Diego, Calif. Steve Fisher Court at Viejas Arena | Att.: 12,115

SAN DIEGO - Adam Seiko scored 20 points, including six 3s, to lead No. 24 San Diego State over Division III Occidental 95-57 on Friday night.

The Aztecs (6-2) hit 19 of 37 shots from 3-point range. They won their second in a row after consecutive defeats to Arizona and Arkansas at the Maui Invitational.

"We found our mission, we were moving the ball around. It was good to see it go in for everybody," Seiko said. "We put that (Maui Invitational losses) behind us. ...We want to just get better from here on out."

San Diego State did not use regulars Aguek Arup (knee) and Darrion Trammell (hamstring).

"We sat them intentionally, they could have both played if we needed them," coach Brian Dutcher said. "We tried to get them extra rest leading into Monday because Monday will be a difficult game (hosting Troy)."

Occidental (2-3) trailed 30-18 with 7:40 left in the first half. The Aztecs then broke loose and led 59-29 at the break.

"It was the first zone we have seen all year," Dutcher said. "So that is good because Troy plays some zone and they will zone us on Monday."

Seven players for the Aztecs hit 3s, including four for Micah Parrish. Dutcher said his team needs to hit seven 3s a game in the Mountain West Conference on average.

Against Occidental, the Aztecs were hitting 3s in bunches, including 13 for 22 in the first half.

"It's fun to see the basketball go in and to make 19 3s, I think it was an arena record ... 26 assists, everybody that played scored a basket," Dutcher said. "I thought Matt Bradley was absolutely sensational."

Bradley had nine points and dished out eight assists.

"Matt moved it freely, he got everybody sharing the ball," Dutcher said. "He is by far our best playmaker so when he is playing like that everybody gets involved."

Aiden Williams scored 14 points for the overmatched Tigers.

Occidental		FG	3FG	FT	R	F	TP	A	TO	s	В	MP
Hollerich	*	6-10	0-2	0-0	5	1	12	3	4	0	1	27
Hakl	*	2-4	0-0	0-0	2	2	4	1	3	3	0	22
Cassidy	*	1-2	0-0	0-0	1	0	2	2	1	1	1	16
Shipp	*	5-11	1-3	0-0	2	2	11	6	2	1	0	34
Waldman	*	3-9	1-3	0-0	5	1	7	1	1	0	0	28
Williams		5-11	4-8	0-0	5	2	14	1	3	1	0	26
Nolet		0-2	0-1	0-0	1	1	0	0	1	0	0	9
Koretz		0-2	0-1	0-0	0	2	0	1	1	1	0	15
Clotfelter		2-3	1-2	2-2	0	2	7	0	0	0	0	9
Ellis		0-0	0-0	0-0	1	0	0	0	0	0	0	3
Wilson		0-1	0-0	0-0	1	1	0	0	0	0	0	3
Miller		0-2	0-0	0-0	2	0	0	0	0	0	0	3
Cheung		0-0	0-0	0-0	0	0	0	0	0	0	0	3
Preston		0-0	0-0	0-0	0	0	0	0	0	0	0	1
Amsler		0-0	0-0	0-0	0	0	0	0	0	0	0	1
TEAM									1			
IEAM					1							
Totals		24-57	7-21	2-2	26	14	57	15	17	7	2	200
Totals	Sta			2-2 FT	· ·	14 F			17	-	2 B	
Totals San Diego	Sta *	te FG	3FG	FT	26 R		TP	15 A		s	-	MP
Totals San Diego Johnson		te FG 3-3			26	F		A	17 TO	-	В	<u>MP</u> 15
Totals San Diego	*	te FG	3FG 0-0	FT	26 R 5	F	<u>TP</u>	A	17 10	S 0	B	MP
Totals San Diego Johnson Parrish	*	te FG <u>3-3</u> 5-11	3FG 0-0 4-9	FT 0-0 0-1	26 R 5 2	F	TP 6	A 1 0	17 10 1 2	S 0	B 1	<u>MP</u> 15 25
Totals San Diego Johnson Parrish Mensah	* * *	te FG 3-3 5-11 2-4	3FG 0-0 4-9 0-0	FT 0-0 0-1 0-0	26 R 5 2 2	F 1 0	TP 6 14 4	A 1 0 1	17 TO 1 2 0	S 0 1	B 1 0	<u>MP</u> 15 25 9
Totals San Diego Johnson Parrish Mensah Butler	* * *	te FG 3-3 5-11 2-4 3-5	3FG 0-0 4-9 0-0 2-3	FT 0-0 0-1 0-0 1-2	26 R 5 2 2 2 4	F 1 0 0	TP 6 14 4 9	A 1 0 1 3	17 10 1 2 0 1	S 0 1 1 0	B 1 0 1	MP 15 25 9 17 24
Totals San Diego Johnson Parrish Mensah Butler Bradley	* * *	te FG 3-3 5-11 2-4 3-5 3-4	3FG 0-0 4-9 0-0 2-3 3-4	FT 0-0 0-1 0-0 1-2 0-0	26 R 5 2 2 2 4 4	F 1 0 0 0	TP 6 14 4 9 9	A 1 0 1 3 8	17 10 1 2 0 1 1	S 0 1 1 0	B 1 0 1 0 0	<u>MP</u> 15 25 9 17
Totals San Diego Johnson Parrish Mensah Butler Bradley Seiko	* * *	te FG 3-3 5-11 2-4 3-5 3-4 7-11	3FG 0-0 4-9 0-0 2-3 3-4 6-9	FT 0-0 0-1 0-0 1-2 0-0 0-0	26 R 5 2 2 2 4 4 1	F 1 0 0 0 0	TP 6 14 4 9 9 20	A 1 0 1 3 8 1	17 10 1 2 0 1 1 1 0	S 0 1 1 0 1 0	B 1 0 1 0 0 0	<u>MP</u> <u>15</u> <u>25</u> <u>9</u> <u>17</u> <u>24</u> <u>18</u>
Totals San Diego Johnson Parrish Mensah Butler Bradley Seiko LeDee	* * *	te FG 3-3 5-11 2-4 3-5 3-4 7-11 2-4	3FG 0-0 4-9 0-0 2-3 3-4 6-9 0-0	FT 0-0 0-1 0-0 1-2 0-0 0-0 3-4	26 R 5 2 2 2 4 4 1 5	F 1 0 0 0 0 0	TP 6 14 4 9 9 20 7	A 1 0 1 3 8 1 2	17 10 1 2 0 1 1 1 0 0	S 0 1 1 0 1 0 0	B 1 0 1 0 0 0 0	<u>MP</u> <u>15</u> <u>25</u> 9 <u>17</u> <u>24</u> <u>18</u> <u>17</u>
Totals San Diego Johnson Parrish Mensah Butler Bradley Seiko LeDee Saunders	* * *	te FG 3-3 5-11 2-4 3-5 3-4 7-11 2-4 2-5	3FG 0-0 4-9 0-0 2-3 3-4 6-9 0-0 0-1	FT 0-0 0-1 0-0 1-2 0-0 0-0 3-4 0-2	26 R 5 2 2 4 4 1 5 8	F 1 0 0 0 0 0 1 0	TP 6 14 4 9 9 20 7 4	A 1 0 1 3 8 1 2 3	17 10 1 2 0 1 1 1 0 0 2	S 0 1 1 0 1 0 0 0	B 1 0 1 0 0 0 0 0	<u>MP</u> <u>15</u> <u>25</u> <u>9</u> <u>17</u> <u>24</u> <u>18</u> <u>17</u> <u>25</u>
Totals San Diego Johnson Parrish Mensah Butler Bradley Seiko LeDee Saunders Byrd	* * *	te FG 3-3 5-11 2-4 3-5 3-4 7-11 2-4 2-5 3-9	3FG 0-0 4-9 0-0 2-3 3-4 6-9 0-0 0-1 2-4	FT 0-0 0-1 0-0 1-2 0-0 0-0 3-4 0-2 0-0	26 R 5 2 2 4 4 1 5 8 1	F 1 0 0 0 0 0 1 0 0	TP 6 14 4 9 9 20 7 4 8	A 1 0 1 3 8 1 2 3 6	17 10 1 2 0 1 1 1 0 0 2 3	S 0 1 0 1 0 0 0 0 0 0	B 1 0 1 0 0 0 0 0 1 0	MP 15 25 9 17 24 18 17 25 20
Totals San Diego Johnson Parrish Mensah Butler Bradley Seiko LeDee Saunders Byrd Johnson Jr.	* * *	te FG 3-3 5-11 2-4 3-5 3-4 7-11 2-4 2-5 3-9 3-5	3FG 0-0 4-9 0-0 2-3 3-4 6-9 0-0 0-1 2-4 0-0	FT 0-0 0-1 0-0 1-2 0-0 0-0 3-4 0-2 0-0 2-2	26 R 5 2 2 4 4 1 5 8 1 3	F 1 0 0 0 0 0 0 1 0 0 0 0 0 0	TP 6 14 4 9 9 9 20 7 4 8 8 8	A 1 0 1 3 8 1 2 3 6 1	17 10 1 2 0 1 1 1 0 0 2 3 1	S 0 1 0 1 0 0 0 0 0 1 0	B 1 0 1 0 0 0 0 0 1 0 1 0	MP 15 25 9 17 24 18 17 25 20 14
Totals San Diego Johnson Parrish Mensah Butler Bradley Seiko LeDee Saunders Byrd Johnson Jr. Barnett	* * *	te FG 3-3 5-11 2-4 3-5 3-4 7-11 2-4 2-5 3-9 3-5 1-4	3FG 0-0 4-9 0-0 2-3 3-4 6-9 0-0 0-1 2-4 0-0 1-2	FT 0-0 0-1 0-0 1-2 0-0 0-0 3-4 0-2 0-0 2-2 0-0	26 R 5 2 2 4 4 1 5 8 1 3 2	F 1 0 0 0 0 0 0 1 0 0 0 1	TP 6 14 4 9 9 20 7 4 8 8 8 3	A 1 0 1 3 8 1 2 3 6 1 0	17 10 1 2 0 1 1 0 0 2 3 1 1 1	S 0 1 1 0 1 0 0 0 0 1 0 1	B 1 0 0 0 0 0 0 1 0 1 0	MP 15 25 9 17 24 18 17 25 20 14 11

Halftime: San Diego State 59, Occidental 29. FG%: San Diego State 52.2, Occidental 42.1.

Start Digg State 57, Octidental 23.3, FT%- Octidental 10.0, San Diego State 54.5 Officials: John Higgins, Paul Szelc, Ryan Holmes. Technicals: none.



Dec. 5, 2022 | San Diego, Calif. Steve Fisher Court at Viejas Arena | Att.: 12,038

SAN DIEGO - Matt Bradley scored 19 points and No. 22 San Diego State beat Troy 60-55 on Monday night.

Darrion Trammell made a layup in traffic, converted two free throws and forced a key steal in the final three minutes to seal the win for the Aztecs (7-2).

"Another hard-fought game," San Diego State coach Brian Dutcher said. "The schedule has been tough on us, there is no question about that. We knew Troy was good, they had our full attention."

Aamer Muhammad scored 21 points for the Trojans (6-4). "Muhammad was dynamic," Dutcher said. "He created space and shoots it. Whether we had a guard or a big on him, you weren't doing anything about that."

Both teams had been averaging about 80 points per game. Troy relied on a pesky defense to limit the Aztecs to 4-for-22 shooting on 3-pointers.

"Troy took away all of our entries, they do a great job denying," Dutcher said. "We were 12 of 13 from the line, that is really good free throw shooting in a close game so that was part of the win."

San Diego State's defense limited the Trojans to 32.8% shooting for the game. The Aztecs shot 41.5% from the floor.

"The key to the game is Troy hit seven 3s in the first half and if they would have made seven in the second half they would have won, but they only made two," Dutcher said. "We guarded like crazy tonight.... Our defense won the game."

Troy played without guard Duke Miles and forward Nate Tshimanga, who were both in concussion protocol. Additionally, forward Lydell Geffrard left the game with an apparent right knee injury after playing only two minutes in the first half.

"We are grinding games out -- we have had a hard schedule. We have played a lot of great teams," Trammell said. "But we are a tough group of guys, so it is going to pay off."

The Aztecs won points in the paint versus Troy, 30-16, allowing them to get just enough offense to win.

"We our pulling out a lot of tough games," Bradley said. "It's been tough but I'm happy with our record and where we sit right now."

Troy		FG	3FG	FT	R	F	TP	Α	TO	S	B	MP
Williams	*	3-9	0-1	2-2	6	4	8	1	3	1	1	30
Turner	*	1-4	0-0	1-3	4	2	3	1	2	2	0	31
Punter	*	1-7	1-5	0-0	7	1	3	0	1	1	0	27
McNeill	*	0-1	0-0	0-0	1	1	0	1	2	0	1	17
Phillips	*	3-9	1-6	0-0	5	2	7	2	2	0	0	26
Muhammad		6-17	4-10	5-6	1	3	21	2	0	2	0	26
Eugene		4-8	2-4	0-0	1	2	10	3	4	1	0	29
Fields		1-3	1-2	0-0	1	1	3	0	1	0	0	12
Geffrard		0-0	0-0	0-0	0	0	0	0	1	0	0	2
TEAM					6				1			
Totals		19-58	9-28	8-11	32	16	55	10	17	1	2	200
San Diego	Sto	ite FG	3FG	FT	R	F	TP	A	TO	s	В	MP
Johnson	*	0-3	0-2	0-0	2	0	0	0	2	0	0	14
Mensah	*	3-5	0-0	1-2	9	0	7	2	1	1	1	31
Butler	*	2-6	1-4	0-0	2	3	5	3	2	2	0	22
Trammell	*	4-13	1-6	5-5	4	4	14	4	2	2	0	36
Bradley	*	7-10	1-3	4-4	4	1	19	2	2	0	0	30
Arop		4-5	0-0	0-0	5	2	8	1	1	1	0	20
Parrish		0-4	0-2	0-0	2	1	0	0	2	1	0	14
Seiko		1-6	1-5	0-0	2	0	3	0	0	2	0	19
					2	2	4	0	2	0	0	
LeDee		1-1	0-0	2-2			- 4	0	7	0	0	11
<u>LeDee</u> Saunders		1-1 0-0	<u>0-0</u> 0-0	<u>2-2</u> 0-0	1	0	0	0	1	0	0	3
											-	

Halftime: Troy 33, San Diego State 29. FG%: San Diego State 41.5, Troy 32.8. 3FG%: Troy, 32.1, San Diego State 18.2. FT%: San Diego State 92.3, Troy 72.7. Officials: Verne Harris, May Bonner, Marcus Hicks. Technicals: Parrish (San Diego State), Williams (Troy).

2022-23 RECAPS AND BOX SCORES



<u>GAME 10</u> Saint Mary's 68 No. 22 San Diego State 61

Dec. 10, 2022 | Phoenix, Ariz. Footprint Center | Att.: 4,781

PHOENIX – Aidan Mahaney scored 20 points, Alex Ducas added 17 and Saint Mary's knocked off No. 22 San Diego State 68-61 in the Jerry Colangelo Classic on Saturday.

Two of the nation's best defensive teams got offensive early at the home of the NBA's Phoenix Suns before the Gaels (8-3) tightened up to take a nine-point second-half lead.

The Aztecs (7-3) took their turn clamping down to pull within 59-56, but Saint Mary's quickly pushed the lead back to seven. Saint Mary's hit 7 of 8 free throws down the stretch to knock off the Aztecs a week after playing a close game again top-ranked Houston.

Matt Bradley had 13 points and Keshad Johnson added 12 to lead San Diego State, which shot 3 of 15 from the 3-point arc.

Saint Mary's arrived in the desert No. 8 in defensive efficiency according to KenPom.com, and San Diego State was No. 18.

So, of course, the game turned into an offensive showdown.

Ducas scored in a variety of ways, putting up 10 points in the first 7 1/2 minutes and 14 by halftime. Johnson took his turn next, scoring eight quick points, and the Gaels shot 13 of 24 in the first half.

San Diego State made 13 of 26 shots in the first half, the last Micah Parrish's 3-point half-court heave at the buzzer to tie the game at 35-all.

Saint Mary's started clamping down defensively in the second half, holding San Diego State scoreless for more than five minutes to build a five-point lead. The Aztecs finally hit a shot, but went on another scoreless drought of nearly four minutes, falling behind 59-50 on a 3-pointer by Ducas.

San Diego State tried to fight back, but the Gaels pushed them away to pull out a key nonconference win.

Saint Mar	y's	FG	3FG	FT	R	F	TP	A	TO	S	B	MP
Bowen	*	1-4	1-3	0-0	5	5	3	0	0	0	0	33
Saxen	*	3-6	0-0	0-0	9	4	6	3	0	2	3	31
Johnson	*	6-12	0-3	3-5	6	4	15	2	2	4	0	34
Mahaney	*	6-9	2-3	6-6	1	4	20	1	4	0	0	33
Ducas	*	6-13	2-5	3-3	4	4	17	0	1	2	0	38
Wessels]-]	0-0	1-2	3	1	3	1	0	0	0	9
Marciulionis		1-3	1-3	0-1	0	2	3	1	0	0	0	12
Jefferson		0-1	0-1	0-0	0	0	0	0	0	0	0	5
Howell		0-0	0-0	1-2	1	0	1	0	1	1	0	6
TEAM					3				3			
Totals		24-49	6-18	14-20	32	24	68	8	11	9	3	200
								-		-	-	200
<u>San Diego</u>	Sta	te FG	3FG	FT	R	F	TP	A	то	s	В	MP
<u>San Diego</u> Johnson	*	te FG 5-6	3FG 1-2	FT	4	0	TP 12	A	TO	S	B	
						-			TO	-	-	MP
Johnson	*	5-6	1-2	1-1	4	0	12	0	TO	1	0	<u>MP</u> 20
<u>Johnson</u> Mensah	*	5-6 2-4	1-2 0-0	1-1 0-0	4	0	12	0	TO 0 2 0 2	1	0	<u>MP</u> 20 18
Johnson Mensah Butler	* *	5-6 2-4 3-7	1-2 0-0 0-1	1-1 0-0 5-8	4 4 3	0 5 2	12 4 11	0 0 2	TO 0 2 0	1 0 1	0 1 0	<u>MP</u> 20 18 30
Johnson Mensah Butler Trammell	* * *	5-6 2-4 3-7 3-11	1-2 0-0 0-1 1-4	1-1 0-0 5-8 0-1	4 4 3 2	0 5 2 3	12 4 11 7	0 0 2 4	TO 0 2 0 2	1 0 1 0	0 1 0 0	MP 20 18 30 27
Johnson Mensah Butler Trammell Bradley	* * *	5-6 2-4 3-7 3-11 4-13	1-2 0-0 0-1 1-4 0-4	1-1 0-0 5-8 0-1 5-5	4 4 3 2 5	0 5 2 3 2	12 4 11 7 13	0 0 2 4 0	TO 0 2 0 2 3	1 0 1 0 0	0 1 0 0 0	MP 20 18 30 27 30
Johnson Mensah Butler Trammell Bradley Seiko	* * *	5-6 2-4 3-7 3-11 4-13 0-2	1-2 0-0 0-1 1-4 0-4 0-2	1-1 0-0 5-8 0-1 5-5 0-1	4 4 3 2 5 1	0 5 2 3 2 2 2	12 4 11 7 13 0	0 0 2 4 0 0	TO 0 2 0 2 3 1	1 0 1 0 0 0	0 1 0 0 0 0	MP 20 18 30 27 30 16
Johnson Mensah Butler Trammell Bradley Seiko LeDee	* * *	5-6 2-4 3-7 3-11 4-13 0-2 2-4	1-2 0-0 0-1 1-4 0-4 0-2 0-0	1-1 0-0 5-8 0-1 5-5 0-1 0-0	4 4 3 2 5 1 8	0 5 2 3 2 2 2 2 2	12 4 11 7 13 0 4	0 0 2 4 0 0 1	TO 0 2 0 2 3 1 2	1 0 1 0 0 0 0	0 1 0 0 0 0 0	MP 20 18 30 27 30 16 18
Johnson Mensah Butler Trammell Bradley Seiko LeDee Parrish	* * *	5-6 2-4 3-7 3-11 4-13 0-2 2-4 1-4	1-2 0-0 0-1 1-4 0-4 0-2 0-0 1-2	1-1 0-0 5-8 0-1 5-5 0-1 0-0 1-2	4 4 3 2 5 1 8 1	0 5 2 3 2 2 2 2 2 1	12 4 11 7 13 0 4 4	0 0 2 4 0 0 1 0	TO 0 2 0 2 3 1 2 1 2 1	1 0 1 0 0 0 0 0 0	0 1 0 0 0 0 0 0 0	MP 20 18 30 27 30 16 18 18

Halftime: San Diego State 25, Saint Mary's 35. FG%: Saint Mary's 49.0, San Diego State 41.1. 3FG%: Saint Mary's 33.3, San Diego State 20.0. FT%: Saint Mary's 70.0, San Diego State 66.7. Officials: Nate Harris, Justin Sharrion, Tom Nunez. Technicals: none.



<u>GAME 11</u>

San Diego State 88 Kennesaw State 54

Dec. 12, 2022 | San Diego, Calif. Steve Fisher Court at Viejas Arena | Att.: 11,532

SAN DIEGO – San Diego State's men's basketball team, led by a game-high 19 points off the bench from Micah Parrish, defeated Kennesaw State 88-54 on Monday night at Steve Fisher Court at Viejas Arena.

"Well, it felt great to be back in Viejas, we had a great crowd," Aztec head coach Brian Dutcher said. "They brought the energy and that's what I put on the board: we have to bring energy. It feels like we're playing every other night, but we've had a pretty good schedule. It's balanced out. Sometimes it just feels like you're playing every other night and so I was concerned about this game. I knew Kennesaw had a week off before us. We played a tough game against Saint Mary's in Phoenix, [had a] one day prep, but we did a really good job on that one day."

The 34-point loss was the Owls worst since a 35-point loss to No. 9-ranked Creighton in the 2020-21 season.

Parrish's 19 points are a season-high and one off his career-high, 20 points, which he achieved three times at Oakland.

Leading 39-25 at the intermission, SDSU shot 65.2 percent in the second half (15-of-23), finished the game at 50.8 percent (31of-61) and had 21 assists on their 31 made buckets.

Joining Parrish in double-digits were Darrion Trammell and Jaedon LeDee, who each finished with 14 points. LeDee was 10-for-11 from the free throw line and pulled down seven rebounds.

Up 18-14 with 11:03 to play in the first half, SDSU went on an 11-0 run over the succeeding 3:30 to take its first double digit lead, 29-14 and had at 14-point advantage going into the half.

The Aztecs put together another double-digit scoring run in the second half, 10-0, led by eight points from LeDee. San Diego State pushed its lead to 40 points with 5:11 to play before earning the 34-point win.

SDSU used a size advantage to outscore the Owls 40-to-16 in the paint and 14-2 in second chance points

SDSU outrebounded the Owls 39-28 with Nathan Mensah pulling down a game-high nine boards and added three blocked shots.

Kennesaw State was led by Kasen Jennings' 17 points.

Kennesaw St	ate FG	3FG	FT	R	F	TP	Α	TO	S	В	MP
<u>Robinson</u> *	1-5	0-0	1-2	2	1	3	2	1	1	0	18
<u>Burden *</u>	2-8	0-2	2-2	2	2	6	3	2	1	0	24
Youngblood *	2-3	2-2	0-0	1	3	6	1	5	0	0	20
<u>Stroud</u> *	0-7	0-4	0-0	5	1	0	0	1	1	0	22
<u>Jennings</u> *	4-9	4-8	5-6	2	2	17	2	1	3	0	28
Peterson	2-2	0-0	1-2	1	4	5	1	1	0	0	7
<u>Rodgers</u>	2-4	1-2	0-0	4	1	5	1	2	2	0	25
<u>Ademokoya</u>	1-2	1-2	1-3	2	3	4	1	1	0	0	18
Cottle	3-6	0-2	2-3	1	4	8	0	4	1	1	19
LaRue	0-2	0-1	0-0	2	4	0	1	2	0	1	2
Nkomba	0-1	0-0	0-2	1	0	0	0	0	0	0	4
<u>Harris</u>	0-0	0-0	0-0	0	0	0	0	0	0	0	4
TEAM				5				1			
Totals	17-49	8-23	12-20	28	25	54	12	21	9	2	200
San Diego St		3FG	FT	R	F	TP	A	TO	S	B	MP
<u>Johnson</u> *	2-2	0-0	3-4	6	1	7	2	0	0	0	20
<u>Mensah</u> *	2-4	0-0	2-2	9	1	6	0	0	0	3	19
<u>Butler</u> *	4-7	1-2	0-2	1	4	9	3	2	4	0	23
<u>Trammell</u> *	5-13	2-7	2-2	4	2	14	4	0	2	0	24
<u>Bradley</u> *	2-7	0-3	0-0	2	1	4	4	3	1	0	22
Parrish	8-13	3-7	0-1	2	4	19	0	0	2	0	26
LeDee	2-3	0-0	10-11	7	3	14	2	1	2	0	17
Arop	1-2	0-0	0-0	0	2	2	1	1	0	0	5
Saunders	2-5	2-4	0-1	3	0	6	3	1	0	0	15
Byrd	3-3	0-0	1-2	0	2	7	0	0	1	0	11
Johnson Jr.	0-0	0-0	0-0	1	0	0	0	2	0	0	6
Barnett	0-1	0-0	0-0	0	1	0	2	1	0	0	5
Alger	0-1	0-1	0-0	0	0	0	0	0	0	0	4
Broughton, Ty.	0-0	0-0	0-0	1	0	0	0	1	1	0	3
TEAM				3				0			
Totals	31-61	8-24	18-25	39	21	88	21	12	13	3	200

Halftime: San Diego State 39, Kennesaw State 25. FG%: San Diego State 50.8, Kennesaw State 34.7. 3FG%: Kennesaw State 34.8, San Diego State 33.3. FT%: San Diego State 72.0, Kennesaw State 60.0. Officials: David Hall, Kelly Pfeifer, Chad Shepherd. Technicals: none.



GAME 12 San Diego State 62 UC San Diego 46

Dec. 20, 2022 | San Diego, Calif. Steve Fisher Court at Viejas Arena | Att.: 12,414

SAN DIEGO – San Diego State wrapped up non-conference play Tuesday with a 62-46 triumph over UC San Diego at Viejas Arena.

With the victory, the Aztecs remain unbeaten in 13 all-time meetings against the Tritons.

Darrion Trammell was the lone player to reach double figures for SDSU (9-3), finishing with 18 points on 6-of-11 from the floor, including a 4-of-6 from beyond the arc, while Jaedon LeDee grabbed a career-high 12 rebounds.

However, both teams witnessed their share of offensive struggles, with the Aztecs shooting 36.1 percent from the floor (22-61) compared to the Tritons' 31.6 percent pace (18-57).

SDSU connected on 10-of-24 tries from three-point range (41.7 percent), while UCSD (5-7) was just 5-for-28 (17.9 percent) on its long-range attempts.

In addition, the Scarlet and Black maintained a sizeable 47-31 advantage in rebounds and a 17-10 edge in points off turnovers to help fuel their win.

The Aztecs never trailed, opening a 11-0 lead through the first five-plus minutes, capped by a Keshad Johnson dunk.

SDSU limited the Tritons to 22.2 percent shooting (6-27) in the first half, including draining just 2-of-15 from three-point range (13.3 percent).

Conversely, Trammell shouldered much of the Aztecs' offensive burden, nailing triples on three consecutive possessions late in the half to give the hosts a commanding 35-16 lead by intermission.

SDSU missed its first nine shots of the second period; however, UCSD could draw no closer than 13 points after Justin DeGraaf's layup cut the margin to 35-22 with 15 minutes remaining.

Unfazed, the Aztecs responded with a 16-3 blitz to quash any Triton comeback hopes. Nathan Mensah scored all six of his points during the run, including his first trey of the season at the 10:05 mark to give SDSU its largest lead of the night at 51-26.

In addition to Trammell's production, which included four assists, the Aztecs received nine points from Johnson, while Matt Bradley and Micah Parrish pulled down six rebounds apiece, with the latter notching a collegiate best.

After a slow start, UCSD's Bryce Pope scored 16 of his game-high 20 points on 7-of-11 shooting in the second half, while Francis Nwaokorie totaled nine points and seven boards for the Tritons in the loss.

UC San Diego	FG	3FG	FT	R	F	TP	Α	TO	S	B	MP
Nwaokorie *	3-11	0-3	3-5	7	3	9	1	2	0	1	36
Tshimanga *	1-4	0-0	2-2	6	4	4	0	3	0	0	20
Anderson III *	1-6	0-3	0-0	2	3	2	0	4	1	1	20
Pope *	9-17	2-8	0-1	4	0	20	0	1	5	0	34
Roquemore *	1-5	1-2	0-0	5	0	3	0	2	5	0	34
Kosakowski	1-7	1-6	0-0	1	0	3	1	0	0	0	17
DeGraff	1-1	0-0	0-0	1	2	2	0	2	0	0	11
Patterson	0-3	0-3	0-0	0	1	0	1	0	0	0	14
Vulikic	1-3	1-3	0-0	1	1	3	1	1	1	0	14
TEAM				4				1			
Totals	18-57	5-28	5-8	31	14	46	4	16	12	2	200
San Diego Sta	ite FG	3FG	FT	R	F	TP	A	TO	S	B	MP
Johnson *	3-9	0-2	3-4	5	2	9	0	1	1	1	20
LeDee *	1-7	0-0	0-0	12	3	2	3	2	1	0	23
<u>Butler *</u>	2-8	1-3	0-0	3	3	5	3	2	1	0	24
<u>Trammell *</u>	6-11	4-6	2-2	5	0	18	4	1	3	0	28
<u>Bradley *</u>	2-4	1-3	0-0	6	0	5	1	2	1	2	23
<u>Seiko</u>	2-6	2-5	0-0	2	1	6	0	0	0	0	17
Parrish	2-6	1-3	0-0	6	4	5	0	1	1	2	21
Mensah	2-7	1-1	1-2	3	1	6	0	4	1	2	17
Arop	2-2	0-0	0-0	1	0	4	0	0	0	0	10
Saunders	0-1	0-1	2-2	0	0	2	1	1	0	0	10
Byrd	0-0	0-0	0-0	1	1	0	0	1	0	0	6
TEAM				3				0			
Totals	22-61	10-24	8-10	47	13	62	12	15	9	7	200

Halftime: San Diego State 35, UC San Diego 16. FG%: San Diego State 36.1, UC San Diego 31.6. 3FG%: San Diego State 41.7, UC San Diego 17.9. FT%: San Diego State 80.0, UC San Diego 62.5. Officials: Tony Padilla, Keith Kimble, Rick Batsell. Technicals: none.



GAME 13 San Diego State 71 Air Force 55

Dec. 28, 2022 | San Diego, Calif. Viejas Arena | Att.: 12,414

SAN DIEGO - Senior guard Matt Bradley scored a season-high 27 points as the San Diego State Aztecs leaned on his strong shooting night to beat Air Force 71-55 on Thursday night at Steve Fisher Court at Viejas Arena.

The win was SDSU's 15th straight at Steve Fisher Court, the eighth longest streak in program history, and improved to 31-1 in its last 31 games played at home. In addition, the Aztecs have defeated Air Force for the 16th consecutive time In Viejas Arena and overall is 20-3 in the venue against the Falcons.

Bradley finished the game 9-of-12 from the field, including 6-of-7 from the bonus distance and 3-of-5 from the line. He added three rebounds and an assist and a steal without turning the ball over. He the eighth Aztec, since at least the 1996-97 season, to score at least 25 points without committing a turnover. Of those eight, he played the fewest minutes (31).

The Aztecs (10-3, 1-0 Mountain West) started the game knocking down five of its first six shots to take a 12-2 lead capped off by a Bradley first of a career-high six 3-pointers. With just over 12 minutes left in the half, Bradley continued his hot start when he drove into the lane, beat the first defender, and then acrobatically put the ball in the basket to extend the Aztecs lead to 21-9.

Air Force (9-5, 0-1 Mountain West) would respond with an 11-4 run of its own to cut its defecit to five points with six minutes to go before the half. Bradley would again respond with another triple, his third of the half, to push the Aztecs' advantage to 28-20. After a Jaedon LeDee bucket on the next possession the lead back to double digits, 30-20. Adam Seiko would hit the Aztecs fifth triple of the half, and SDSU took a 36-23 advantage into the break.

Both teams would find buckets hard to come by to begin the second half, but Bradley put the Aztecs offense into high gear again. He sank a 3-pointer on back-to-back possessions to push the lead to a game-high 19 points, 44-25, with 15:13 left in the game.

The teams would trade buckets over the next few minutes, and each time Air Force would close the gap, SDSU would respond with a triple. First it was Micah Parrish nailing a corner three, before Seiko re-established the 19-point advantage on his second trey of the night to put the Aztecs up 59-40 with 7:58 remaining.

Bradley would sink his sixth and final three with just over four minutes to play, putting SDSU out front 66-47 and from there the Aztecs finished the game with a 71-55 victory.

Air Force		FG	3FG	FT	R	F	TP	A	TO	S	B	MP
Green	*	1-5	0-0	0-0	3	2	2	1	0	0	0	22
Heidbreder	*	2-9	2-7	0-0	4	0	6	0	3	0	0	26
Taylor	*	3-6	3-5	0-0	2	3	9	1	2	1	0	24
Mills	*	4-6	2-3	0-0	0	2	10	2	2	2	0	27
Vander Zwaa	g*	1-4	0-2	0-0	0	0	2	1	0	0	0	15
Murphy	-	2-5	1-3	2-2	1	2	7	2	1	1	0	19
Petraitis		2-7	0-1	2-2	4	2	6	5	3	2	1	25
McCreary		3-4	0-1	0-0	3	1	6	3	3	1	0	22
Becker		3-3	0-0	1-1	0	4	7	0	0	0	1	18
Murphy		0-0	0-0	0-0	0	0	0	0	0	0	0	2
TEAM					3				1			
					20	16	55	15	15	7	2	200
Totals		21-49	8-22	5-5	20	10	22	13	13	'	4	200
										-	-	
San Diego	Sta	te FG	3FG	FT	R	F	TP	A	TO	s	B	MP
San Diego Johnson	Sta *	te FG 3-6	3FG 0-1	FT 3-5	R 5	F	TP 9	A	TO	S	B	<u>MP</u> 24
<mark>San Diego</mark> Johnson Mensah	Sta *	<u>te</u> FG 3-6 1-4	3FG 0-1 0-0	FT 3-5 0-0	R 5 7	F 2	TP 9	A 1	TO	S 1	B 1 2	<u>MP</u> 24 18
<mark>San Diego</mark> Johnson Mensah Butler	Sta *	te FG 3-6	3FG 0-1	FT 3-5	R 5 7 2	F	TP 9	A 1 0 2	TO 1 1 4	S	B	<u>MP</u> 24 18 21
<mark>San Diego</mark> Johnson Mensah	Sta *	<u>te</u> FG 3-6 1-4	3FG 0-1 0-0	FT 3-5 0-0	R 5 7	F 2	TP 9	A 1	TO	S 1	B 1 2	<u>MP</u> 24 18
<mark>San Diego</mark> Johnson Mensah Butler	Sta *	te FG 3-6 1-4 3-6	3FG 0-1 0-0 0-2	FT 3-5 0-0 0-0	R 5 7 2	F 2 1 2	TP 9 2 6	A 1 0 2	TO 1 1 4	S 1 0 2	B 1 2 0	<u>MP</u> 24 18 21
<mark>San Diego</mark> Johnson Mensah Butler Trammell	<u>Sta</u> * *	te FG 3-6 1-4 3-6 2-8	3FG 0-1 0-0 0-2 1-5	FT 3-5 0-0 0-0 1-2	R 5 7 2 0	F 2 1 2 1	TP 9 2 6 6	A 1 0 2 5	TO 1 1 4 2	S 1 0 2 1	B 1 2 0	MP 24 18 21 31
<mark>San Diego</mark> Johnson Mensah Butler Trammell Bradley	<u>Sta</u> * *	te FG 3-6 1-4 3-6 2-8 9-12	3FG 0-1 0-0 0-2 1-5 6-7	FT 3-5 0-0 0-0 1-2 3-5	R 5 7 2 0 3	F 2 1 2 1	TP 9 2 6 6 27	A 1 0 2 5 1	TO 1 1 4 2 0	S 1 0 2 1	B 1 2 0	MP 24 18 21 31 31
San Diego Johnson Mensah Butler Trammell Bradley LeDee	<u>Sta</u> * *	te FG 3-6 1-4 3-6 2-8 9-12 2-3	3FG 0-1 0-0 0-2 1-5 6-7 0-0	FT 3-5 0-0 0-0 1-2 3-5 2-3	R 5 7 2 0 3 6	F 2 1 2 1 1 2	TP 9 2 6 6 6 27 6	A 1 0 2 5 1 0	TO 1 1 4 2 0 2	S 1 0 2 1 1 1	B 1 2 0 1 0 1	MP 24 18 21 31 31 22
San Diego Johnson Mensah Butler Trammell Bradley LeDee Parrish	<u>Sta</u> * *	te FG 3-6 1-4 3-6 2-8 9-12 2-3 1-3	3FG 0-1 0-0 0-2 1-5 6-7 0-0 1-3	FT 3-5 0-0 0-0 1-2 3-5 2-3 3-3	R 5 7 2 0 3 6 1	F 2 1 2 1 1 2 2 2	TP 9 2 6 6 6 27 6 6	A 1 2 5 1 0 0	TO 1 1 4 2 0 2 2 2	S 1 0 2 1 1 1 1 0	B 1 2 0 1 0 1 0	MP 24 18 21 31 31 22 12
San Diego Johnson Mensah Butler Trammell Bradley LeDee Parrish Seiko	<u>Sta</u> * *	te FG 3-6 1-4 3-6 2-8 9-12 2-3 1-3 3-7	3FG 0-1 0-0 0-2 1-5 6-7 0-0 1-3 3-5	FT 3-5 0-0 1-2 3-5 2-3 3-3 0-0	R 5 7 2 0 3 6 1 4	F 2 1 2 1 1 2 2 2 1	TP 9 2 6 6 27 6 6 6 9	A 1 2 5 1 0 0 0	TO 1 1 4 2 0 2 2 1	S 1 2 1 1 1 0 1	B 1 2 0 1 0 1 0 1 0 0	MP 24 18 21 31 31 31 22 12 25
San Diego Johnson Mensah Butler Trammell Bradley LeDee Parrish Seiko Saunders	<u>Sta</u> * *	te FG 3-6 1-4 3-6 2-8 9-12 2-3 1-3 3-7 0-0	3FG 0-1 0-0 1-5 6-7 0-0 1-3 3-5 0-0	FT 3-5 0-0 1-2 3-5 2-3 3-3 0-0 0-0	R 5 7 2 0 3 6 1 4	F 2 1 2 1 1 2 2 2 1 0	TP 9 2 6 6 6 27 6 6 6 9 9	A 1 0 2 5 1 0 0 0 0 0	TO 1 1 4 2 0 2 2 1 0	S 1 2 1 1 1 0 1 0	B 1 2 0 1 0 1 0 0 0 0	MP 24 18 21 31 31 31 22 12 25 6

Halftime: San Diego State 36, Air Force 33. FG%: San Diego State 49.0, Air Force 42.9. 3FG%: San Diego State 47.8, Air Force 36.4. FT%: Air Force 100.0, San Diego State 66.7. Officials: Gregory Nixon, Randy Richardson, Deron White. Technicals: none.



GAME 14 San Diego State 76 UNLV 67

Dec. 31, 2022 | Las Vegas, Nev. Thomas & Mack Center | Att.: 7,249

LAS VEGAS — Matt Bradley surpassed 2,000 career points and the Aztecs had another strong offensive performance on Saturday afternoon, en-route to a 76-67 win over UNLV at the Thomas and Mack Center.

The Aztecs (11-3, 2-0 MW) and Rebels (11-3, 0-2 MW) traded buckets early on, with Bradley and Lamont Butler scoring five early points each, before UNLV used an 8-0 run to take a 17-10 lead with just over 12 minutes to play in the first half.

Aguek Arop ended the Rebels run with a dunk off a nice feed from Darrion Trammell to make it a 17-12 game. Trammell would get on the scoresheet himself a few minutes later, connecting on a tough three pointer, making it a two point UNLV lead, 19-17, with 10 minutes to go in the half.

Arop would tie the game at 21-21 and then give the Aztecs the lead 23-21 when he scored on two straight possessions before Trammell made another three to give the Aztecs a 26-23 lead with 7:02 left in the first half. Bradley then sank his second triple of the game to give the Aztecs a 31-23 lead, which capped a 14-2 San Diego State run to retake control of the game. That three gave Bradley 2,000 career points for his career, making him the eighth active player to reach that milestone.

San Diego State would end the half on a 34-16 run over the final 12 minutes to take a 44-33 lead at the halftime break. Bradley finished the half with 14 points, while Arop was a perfect 5-5 from the field for 10 points.

Both teams would find scoring hard to come by to begin the second half, with only the Rebels able to sink a basket in the opening four minutes of the half. Arop then came through again, for his sixth bucket of the game, this one a monster slam to get the Aztecs on the board in the half, and still lead 48-36.

UNLV would then go on a 7-0 run to make it a 48-43 game with 12:30 left, before Bradley and Trammell would answer with a run of their own, sinking back-to-back threes, extending the Aztecs lead to 57-43.

The Rebels would go on another run to make it a five point game, 59-54, with 4:08 left before Bradley made two free throws to bring the SDSU lead back to seven, 61-54. Trammell would then ice the game with another three with 1:40 to go to make it a 66-57 game. UNLV would result to fouling for the remainder of the game, but the Aztecs made their free throws to secure the 76-67 win.

San Diego	Ste	nte FG	3FG	FT	R	F	TP	Α	TO	S	В	MP
Johnson	*	0-2	0-1	0-0	1	3	0	0	4	0	0	12
Mensah	*	0-5	0-0	3-4	11	3	3	1	1	1	3	26
Butler	*	4-5	1-1	0-0	0	4	9	0	2	0	0	15
Trammell	*	4-8	4-5	9-11	6	0	21	5	3	1	0	34
Bradley	*	6-14	5-10	6-8	4	2	23	1	4	3	0	35
Seiko		1-2	1-2	1-4	0	0	4	0	0	0	0	20
LeDee		0-3	0-0	0-0	4	2	0	0	0	1	0	13
Arop		6-7	0-0	0-0	5	3	12	0	3	0	0	23
Parrish		2-5	0-2	0-0	5	1	4	1	2	2	1	18
Saunders		0-0	0-0	0-0	0	0	0	0	1	0	0	3
TEAM					3				2			
Totals		23-51	11-21	19-27	39	16	76	8	22	8	4	200
UNLV		FG	3FG	FT	R	F	TP	A	то	s	В	MP
Muoka	*	3-5	0-0	0-0	5	3	6	0	1	0	1	18
Webster	*	3-9	3-9	1-1	0	2	10	0	1	1	0	36
Gilbert	*	0-4	0-3	1-3	2	3	1	3	6	2	0	28
Rodriguez	*	8-14	4-8	4-4	6	5	24	1	0	2	1	36
	*	6-19	2-10	4-4	3	4	18	8	4	2	0	37
Harkless					6	3	4	0	2	0	1	22
<u>Harkless</u> Iwuakor		1-2	0-0	2-2	0							
		1-2 1-6	<u>0-0</u> 1-6	<u>2-2</u> 1-1	3	5	4	3	0	1	0	20
lwuakor					-	-		3 0	0	1	0	<u>20</u> 4
lwuakor McCabe		1-6	1-6]-]	3	5	4	-			-	

Halftime: San Diego State 44, UNLV 33. FG%: San Diego State 45.1, UNLV 36.7. 3FG%: San Diego State 52.4, UNLV 27.8. FT%: UNLV 86.7, San Diego State 70.4. Officials: Tony Padilla, Larry Scirotto, Rick O'Neil. Technicals: Bradley, Parrish (San Diego State).

SAN DIEGO STATE SCHEDULE/RESULTS

Record: 11-3 (Home: 8-0, Away: 2-0, Neutral: 1-3) Mountain West: 2-0 (Home: 1-0, Away: 1-0)

Nov. 7 19/20 CAL SINTE FULLERION W 80-57 W1 1-0 Trammell - 18 Mensch - 6 Burler - 6 11,934 Nov. 11 17/20 RIGHAM YOUNG W 82-75 W2 2-0 Labes - 14 Mensch - 6 Burler, Trammell - 4 12,414 Nov. 12 17/19 af Staffer GUILERION W 88-77 W4 4-0 Bradley - 18 four players - 5 Trammell - 4 2,400 Nov. 21 17/19 árs. Mansas -1 74-78 L1 4-1 Trammell - 2 2,400 Nov. 22 17/19 árs. Mansas -1 74-78 L2 4-2 Bradley - 18 Bradley, Mansah - 6 Trammell - 2 2,400 Nov. 23 17/19 árs. Mansas -1 74-78 L2 4-2 Bradley - 68 12,141 Dec. 2 24/24 OCCIDBITAL W 95-57 W2 6-2 Sourdey - 8 Bradley, Mansah - 6 Trammell - 4 12,183 Dec. 5 24/24 NCIDBITAL <th></th> <th>SDSU</th> <th></th> <th></th> <th>_</th> <th></th> <th></th> <th></th> <th></th> <th>San Diego State High</th> <th></th> <th>_</th>		SDSU			_					San Diego State High		_
Nov. 11 19/20 BRIGHAM YOUNG W 82.75 W2 2.0 Labes - 23 Maerah - 10 Burle, Trannell - 4 12,414 Nov. 12 17/19 xf. Stanford W Y - 42 W3 3.0 Labes - 13 Maerah - 6 Burle, Trannell - 6 3,754 Nov. 21 17/19 xf. M(2 Larizone L 70-87 UL 4.0 Bradley - 18 four piezyes -5 Trannell - 6 3,754 Nov. 22 17/19 xf. M(2 Larizone L 70-87 UL 4.1 Trannell - 2 0,400 Nov. 22 17/19 xf. M(2 Larizone L 74-78 L2 4.2 Bradley - 13 Bradl	Date	NR	Opponent			W-L	Record	MW	Scorer	Rebounder	Assists	Attendance
Nov. 15 17/19 at Stenford W 74-42 W3 3-0 LaDee -14 Menzah - 6 Burler, Trammell - 6 3,954 Nov. 21 17/19 #rs. Otio State (D) W 88-77 W4 4-0 Brodley -18 four players - 5 Trammell - 4 2,000 Nov. 22 17/19 #rs. Alfy Zhrianan L 70-97 L1 4-1 Trammell - 2 2,400 Nov. 23 17/19 #rs. Sign Zhrianan L 70-97 L1 4-1 Trammell - 2 2,400 Nov. 23 17/19 #rs. Sign Zhrianan L 70-97 L1 4-1 Trammell - 2 2,400 Nov. 23 17/19 #rs. Sign Zhrianan W 75-77 W2 A Brodley - 23 Brodley, Mensch - 6 Trammell - 5 12,414 Dec. 2 24/24 UCINTRL W 95-57 W2 4-2 Selo13 LaDee - 6 Arop, Trammell - 4 12,038 Dec. 12 rrXrv KIMary's (D) L 61-55 W3 7-2 Brodley - 13 LaDee - 12 Trammell - 4 12,312												
New. 21 17/19 #vs. Ohio State (D) W 88-77 W4 4-0 Bradley - 18 four players - 5 Tranmell - 4 2,400 New. 22 17/19 #vs. 14/12 Artanan L 70-87 L1 4-1 Tranmell - 2 Anasah - 7 Tranmell - 2 2,400 New. 23 17/19 #vs. 19/4 Artanasa ot 1 74-78 L2 42 Bradley, Johsan - 7 Tranmell - 2 2,400 New. 29 24/24 UC IRVINE W 72-69 W1 5-2 Mensah - 8 Bradley, Johsan - 7 Tranmell - 5 12,414 Dec. 2 24/24 UC IRVINE W 95-57 W2 6-2 Saito - 20 Saunders - 8 Bradley, Beradley, 19 Masah - 9 Tranmell - 4 12,015 Dec. 12 24/24 VIC W W 60-55 W3 7.2 Bradley - 13 Labe - 8 Arop, Tranmell - 4 12,035 Dec. 12 rrv/r WIRSM SATE W 88-54 W1 8-3 Parahs - 19 Masah - 9 Bradley, Tammell - 4 12,014 Dec. 20 rrv/r VIRMESAW SATE <td< td=""><td></td><td></td><td></td><td></td><td>82-75</td><td>W2</td><td></td><td></td><td></td><td></td><td>•</td><td>12,414</td></td<>					82-75	W2					•	12,414
Nev. 22 17/19 #vs. 14/12 Artizona L 70-87 L1 4-1 Trammel - 21 Mersiah - 7 Trammel - 2 2,400 Nov. 23 17/19 #vs. 5/9 Arkonasca oth 74.78 L2 4.2 Bradley, Jonson - 7 Trammel - 2 2,400 Nov. 29 24/24 UCIWIE W 72-69 W1 5.2 Mansch - 6 Trammel - 4 12,414 Dec. 2 24/24 OCIDENTAL W 95-57 W2 6-2 Sako - 20 Saunders - 8 Bradley, -8 12,115 Dec. 10 22/22 rks. Sint Mary's (D) L 61-68 L1 7.3 Bradley, -19 Monsch - 9 Bradley, 11,532 Dec. 10 ry/rv KEMIESAW STATE W 88-54 W1 8-3 Parrish - 19 Monsch - 9 Bradley, Trammel - 4 12,532 Dec. 20 rv/rv KEMIESAW STATE W 88-54 W1 8-3 Parrish - 19 Monsch - 7 Trammel - 4 12,544 Dec. 20 rv/rv <td></td>												
Nov. 23 17/19 #vs. 9/9 Arkansas ot. 1 74.78 1.2 4.2 Bradley. 23 Bradley. Johnson - 7 Trammell - 2 2,400 Nov. 29 24/24 UCRWINE W 72.49 W1 5-2 Marsach - 18 Bradley. Menzach - 6 Trammell - 5 12,414 Dec. 2 24/24 UCCDENTAL W 95-57 W2 6-2 Sako - 20 Saunders - 8 Bradley. Menzach - 6 Trammell - 4 12,038 Dec. 10 22/22 TROY W 60-55 W3 7.2 Bradley19 Marsach - 9 Trammell - 4 12,038 Dec. 10 27/27 vs. Snint Marry 5 (D) L 61-68 L1 7.3 Bradley19 Marsach -9 Bradley. Trammell - 4 12,038 Dec. 20 rv/rv VLGSM DISE0 W 62-64 W2 9.3 Trammell - 18 Labee -12 Trammell - 4 12,414 Dec. 28 rv/rv VAIR PORCE W 76-64 W4 11-3 2-0 Bradley23 Marsach -11 Trammell - 4 12,414 Dec. 3 rv/rv <td< td=""><td></td><td></td><td>#vs. Ohio State (D)</td><td>W</td><td></td><td>W4</td><td></td><td></td><td></td><td></td><td></td><td></td></td<>			#vs. Ohio State (D)	W		W4						
Nov. 29 24/24 UC IRVINE W 72-69 W1 5-2 Monsch - 18 Bradley, Mensch - 6 Trammel - 5 12,414 Dec. 2 24/24 OC CIDENTAL W 95-57 W2 6-2 Seiko - 20 Saunders - 8 Bradley - 19 Monsch - 9 Trammel - 4 12,038 Dec. 10 22/22 TROY W 60-55 W3 7-2 Bradley - 19 Monsch - 9 Trammel - 4 12,038 Dec. 10 22/27 ^vrs. Soint Mary's (D) L 61-68 L1 7.3 Bradley - 19 Monsch - 9 Trammel - 4 12,038 Dec. 12 rv/rv KEMNESAW STATE W 88-54 W1 8-3 Parrish - 19 Monsch - 9 Bradley, Trammel - 4 11,532 Dec. 28 rv/rv VC SAN DIEGO W 62-65 W2 9.3 Trammel - 18 LaDee - 12 Trammel - 4 12,414 Dec. 28 rv/rv VAR FORE W 76-67 W4 11.3 2.0 Bradley - 27 Monsch - 7 Trammel - 5 7,249 Jan. 10 rWARADC <				L								
Dec. 2 24/24 OCCIDENTAL W 95-57 W2 6-2 Seiko - 20 Saunders - 8 Bradley - 8 12,115 Dec. 2 22/22 Nrck Saim Marry's (D) L 61-68 L1 7.3 Bradley - 19 Mansch - 9 Trammell - 4 12,038 Dec. 10 22/22 Nrck Saim Marry's (D) L 61-68 L1 7.3 Bradley - 19 Mansch - 9 Bradley. Tammell - 4 4,781 Dec. 12 rv/rv KBINESAN STATE W 86-54 W2 9.3 Trammell - 18 LaDee - 12 Trammell - 4 12,144 Dec. 20 rv/rv VAIK FORCE W 62-64 W2 9.3 Trammell - 18 LaDee - 12 Trammell - 5 12,414 Dec. 30 rv/rv * 41K FORCE W 76-67 W4 11-3 2-0 Bradley - 27 Mansch - 11 Trammell - 5 7,249 Jan. 14 ** WEVADA ** 41 11-3 2-0 Bradley - 23 Mansch - 11 Trammell - 5 7,249 Jan. 14 ** MEVADA ** 41 11-3 2-0 Bradley - 23 <td>Nov. 23</td> <td>17/19</td> <td>#vs. 9/9 Arkansas</td> <td>ot-L</td> <td>74-78</td> <td>L2</td> <td>4-2</td> <td></td> <td>Bradley - 23</td> <td>Bradley, Johnson - 7</td> <td>Trammell - 2</td> <td>2,400</td>	Nov. 23	17/19	#vs. 9/9 Arkansas	ot-L	74-78	L2	4-2		Bradley - 23	Bradley, Johnson - 7	Trammell - 2	2,400
Dec. 5 22/22 TROY W 60.55 W3 7.2 Bradley - 19 Mensch - 9 Trammell - 4 12,038 Dec. 10 27/22 rvs. Seint Mary's (D) L 61-68 L1 7.3 Bradley - 13 Labee - 8 Arop, Trammell - 4 4,781 Dec. 12 rv/rv KENNESAW STATE W 88-54 W1 8-3 Parrish - 19 Mensch - 9 Bradley, Trammell - 4 4,781 Dec. 20 rv/rv KENNESAW STATE W 86-26 W2 9.3 Trammell - 18 Labee - 12 Trammell - 5 12,414 Dec. 28 rv/rv * MR FORCE W 71-55 W3 10-3 1-0 Bradley - 27 Mensch - 7 Trammell - 5 7,249 Jan. 7 * of Wyoning (D) W 76-67 W4 11-3 2-0 Bradley - 23 Mensch - 11 Trammell - 5 7,249 Jan. 10 * for Wyoning (D) W 76-67 W4 11-3 2-0 Bradley - 23 Mensch - 11 Trammell - 5 7,249 Jan. 14 * for Wyoning (D) W 76-67	Nov. 29	24/24	UC IRVINE	W	7 2-69	W1	5-2		Mensah - 18	Bradley, Mensah - 6	Trammell - 5	12,414
Dec. 10 22/22 ^vs. Saint Mary's (D) L 61-68 L1 7-3 Bradley - 13 Labee - 8 Arop, Trammell - 4 4,781 Dec. 12 rv/rv KCNMESAW STATE W 88-54 W1 8-3 Parrish - 19 Mansch - 9 Bradley, Trammell - 4 11,532 Dec. 20 rv/rv UC SAN DIEGO W 62-46 W2 9-3 Trammell - 18 Labee - 12 Trammell - 4 12,414 Dec. 28 rv/rv UC SAN DIEGO W 72-55 W3 10-3 1-0 Bradley - 27 Mansch - 7 Trammell - 5 12,414 Dec. 31 rv/rv 'ar UNUV (D) W 76-67 W4 11-3 2-0 Bradley - 23 Mansch - 11 Trammell - 5 7,249 Jan. 7 'ar Wyoming (D) W 76-67 W4 11-3 2-0 Bradley - 23 Mansch - 11 Trammell - 5 7,249 Jan. 14 'NEW MEXICO	Dec. 2	24/24	OCCIDENTAL	W	95-57	W2	6-2		Seiko - 20	Saunders - 8	Bradley - 8	12,115
Dec. 12 rv/rv KENNESAW STATE W 88-54 W1 8-3 Parrish - 19 Mensch - 9 Bradley, Trammell - 4 11,532 Dec. 20 rv/rv UC SAN DIEGO W 62-46 W2 9-3 Trammell - 18 Labee - 12 Trammell - 4 12,414 Dec. 28 rv/rv *AIR FORCE W 71-55 W3 10-3 1-0 Bradley - 27 Mensch - 7 Trammell - 5 12,414 Dec. 31 rv/rv *at Wyoming (D) W 76-67 W4 11-3 2-0 Bradley - 23 Mensch - 11 Trammell - 5 7,249 Jan. 7 *at Wyoming (D) W 76-67 W4 11-3 2-0 Bradley - 23 Mensch - 11 Trammell - 5 7,249 Jan. 10 *NEW MEXICO V <t< td=""><td>Dec. 5</td><td>22/22</td><td>TROY</td><td>W</td><td>60-55</td><td>W3</td><td>7-2</td><td></td><td>Bradley - 19</td><td>Mensah - 9</td><td>Trammell - 4</td><td>12,038</td></t<>	Dec. 5	22/22	TROY	W	60-55	W3	7-2		Bradley - 19	Mensah - 9	Trammell - 4	12,038
Dec. 20 rv/rv UC SAN DIEGO W 62-46 W2 9-3 Trammell - 18 LaDeo - 12 Trammell - 4 12,414 Dec. 28 rv/rv *AIR FORCE W 71-55 W3 10-3 1-0 Bradley - 27 Mensah - 7 Trammell - 5 12,414 Dec. 28 rv/rv *tat UNU (D) W 76-67 W4 11-3 2-0 Bradley - 23 Mensah - 7 Trammell - 5 7,249 Jan. 7 *tat Wyoming (D) W 76-67 W4 11-3 2-0 Bradley - 23 Mensah - 11 Trammell - 5 7,249 Jan. 7 *tat Wyoming (D) W 76-67 W4 11-3 2-0 Bradley - 23 Mensah - 11 Trammell - 5 7,249 Jan. 7 *tat Wyoming (D) W 76-67 W4 11-3 2-0 Bradley - 23 Mensah - 11 Trammell - 5 7,249 Jan. 14 *NEW MEXICO	Dec. 10	22/22	^vs. Saint Mary's (D)	L	61-68	LI	7-3		Bradley - 13	LeDee - 8	Arop, Trammell - 4	4,781
Dec. 28 rv/rv *AIR FORCE W 71-55 W3 10-3 1-0 Bradley - 27 Mensah - 7 Trammell - 5 12,414 Dec. 31 rv/rv *at Wyoning (D) W 76-67 W4 11-3 2-0 Bradley - 23 Mensah - 11 Trammell - 5 7,249 Jan. 7 *at Wyoning (D) W 76-67 W4 11-3 2-0 Bradley - 23 Mensah - 11 Trammell - 5 7,249 Jan. 10 *NEVADA Jan. 14 *NEW MEXICO Jan. 14 *NEW MEXICO Jan. 14 *NEW MEXICO Jan. 14 *NEW MEXICO Jan. 21 *at Air Force Jan. 21 *at Air Force Jan. 21 *at Air Force Jan. 21 *at Nevada Jan. 21 *at Nevada Jan. 21 *at Nevada Jan. 23 *at Nevada Jan. 24 *at Nevada Jan. 24 *at Nevada Jan. 24 Yat Nevada Jan. 24 Jan. 26 Yat Nevada Jan	Dec. 12	rv/rv	KENNESAW STATE	W	88-54	W1	8-3		Parrish - 19	Mensah - 9	Bradley, Trammell - 4	11,532
Dec. 31 rv/rv *art UNLV (D) W 76-67 W4 11-3 2-0 Bradley - 23 Mensah - 11 Trammell - 5 7,249 Jan. 7 *art Wyoming (D) March 1 Trammell - 5 7,249 7,249 Jan. 7 *art Wyoming (D) March 10 Mersah - 11 Trammell - 5 7,249 Jan. 10 *MERADA *art Karton State Stat	Dec. 20	rv/rv	UC SAN DIEGO	W	62-46	W2	9-3		Trammell - 18	LeDee - 12	Trammell - 4	12,414
Jan. 7*rt Wyoning (D)Jan. 10*NEVADAJan. 14*NEW MEXICOJan. 18*rt Colorado StateJan. 21*trt Air ForceJan. 22*UTAH STATEJan. 23*SAN JOSE STATEJan. 31*trt NovadaFeb. 3*BOISE STATEFeb. 11*UNLYFeb. 15*tr Frasno StateFeb. 21*COLORADO STATEFeb. 25*tr Now MexicoFeb. 26*tr Frasno StateFeb. 27*tr Now MexicoFeb. 28*tr Now MexicoFeb. 28*tr Boise StateMarch 4*WOMINGMarch 9+MW QuarterfinalMarch 10+MW Semifinal	Dec. 28	rv/rv	*AIR FORCE	W	71-55	W3	10-3	1-0	Bradley - 27	Mensah - 7	Trammell - 5	12,414
Jan. 7*at Wyoning (D)Jan. 10*NEVADAJan. 14*NEW MEXICOJan. 18*at Colorado StateJan. 21*at Air ForceJan. 22*UTAH STATEJan. 23*SAN JOSE STATEJan. 31*at NevadaFeb. 3*BOISE STATEFeb. 11*UILVFeb. 15*at Frasno StateFeb. 21*COLORADO STATEFeb. 25*at NewaicoFeb. 26*at Resso StateFeb. 27*at NewaicoFeb. 28*at NewaicoFeb. 28*at Boise StateFeb. 28*at Boise StateFeb. 28*at Boise StateFeb. 29*at New MexicoFeb. 29*at New MexicoFeb. 28*at Boise StateMarch 4*WOMINGMarch 9+MW QuarterfinalMarch 10+MW Semifinal	Dec. 31	rv/rv	*at UNLV (D)	W	76-67	W4	11-3	2-0	Bradley - 23	Mensah - 11	Trammell - 5	7,249
Jan. 14*NEW MEXICOJan. 18*at Colorado StateJan. 21*at Air ForceJan. 25*UTAH STATEJan. 28*SAN JOSE STATEJan. 31*at NevadaFeb. 3*BOISE STATEFeb. 8*at Unity StateFeb. 11*UNLVFeb. 15*forson StateFeb. 21*cOLORADO STATEFeb. 25*at New MoxicoFeb. 26*at New MoxicoFeb. 28*at Dise StateMarch 4*WYOMINGMarch 10+NW Quarterfinal	Jan. 7		*at Wyoming (D)						-			
Jan. 18*tr Colorado StateJan. 21*tr Air ForceJan. 25*UTAH STATEJan. 28*SAN JOSE STATEJan. 31*tr NevadaFob. 3*BOISE STATEFob. 8*tr Utah StateFob. 11*UNIVFob. 15*ta Fresno StateFob. 21*cOLORADO STATEFob. 25*tr New MexicoFob. 25*tr New MexicoFob. 26*tr Airos StateMarch 4*WYOMINGMarch 10+MW Quarterfinal	Jan. 10		*NEVADA									
Jan. 21*t Air ForceJan. 25*UTAH STATEJan. 28*SAN JOSE STATEJan. 31*ta NevadaFeb. 3*BOISE STATEFeb. 4*tu Utah StateFeb. 11*UNLVFeb. 15*ta Fresso StateFeb. 21*COLORADO STATEFeb. 25*ta NevacioFeb. 28*ta Boise StateFeb. 29*ta NevacioFeb. 29*ta NevacioFeb. 29*ta NevacioFeb. 29*ta NevacioFeb. 29*ta Boise StateMarch 4*WYOMINGMarch 9+MW QuarterfinalMarch 10+MW Semifinal	Jan. 14		*NEW MEXICO									
Jan. 25*UTAH STATEJan. 28*SAN JOSE STATEJan. 31*ut NevadaFeb. 3*BOISE STATEFeb. 4*ut Utah StateFeb. 11*UNLVFeb. 15*ut Fresno StateFeb. 21*COLORADO STATEFeb. 25*ut NewtooFeb. 28*ut Boise StateMarch 4*WYOMINGMarch 10+MW Quarterfinal	Jan. 18		*at Colorado State									
Jan. 28*SAN JOSE STATEJan. 31*at NevadaFeb. 3*BOISE STATEFeb. 4*at Utah StateFeb. 11*UNLVFeb. 15*at Fresno StateFeb. 21*COLORADO STATEFeb. 25*at New MexicoFeb. 28*at Boise StateMarch 4*WYOMINGMarch 9+MW QuarterfinalMarch 10+MW Semifinal	Jan. 21		*at Air Force									
Jan. 31*at NevadaFeb. 3*BOISE STATEFeb. 4*at Utah StateFeb. 11*UNLVFeb. 15*at Fresno StateFeb. 21*COLORADO STATEFeb. 25*at New MexicoFeb. 28*at Boise StateMarch 4*WYOMINGMarch 9+MW QuarterfinalMarch 10+MW Semifinal	Jan. 25		*UTAH STATE									
Feb. 3*BOISE STATEFeb. 3*at Utah StateFeb. 11*UNLVFeb. 15*at Fresno StateFeb. 21*COLORADO STATEFeb. 25*at New MexicoFeb. 28*at Boise StateMarch 4*WYOMINGMarch 9+MW QuarterfinalMarch 10+MW Semifinal	Jan. 28		*SAN JOSE STATE									
Feb. 8*at Utah StateFeb. 11*UNLVFeb. 15*at Fresno StateFeb. 21*COLORADO STATEFeb. 25*at New MexicoFeb. 28*at Boise StateMarch 4*WYOMINGMarch 9+MW QuarterfinalMarch 10+MW Semifinal	Jan. 31		*at Nevada									
Feb. 11 *UNLV Feb. 15 *at Fresno State Feb. 21 *COLORADO STATE Feb. 25 *at New Mexico Feb. 28 *at Boise State March 4 *WYOMING March 9 +MW Quarterfinal March 10 +MW Semifinal	Feb. 3		*BOISE STATE									
Feb. 15*at Fresno StateFeb. 21*COLORADO STATEFeb. 25*at New MexicoFeb. 28*at Boise StateMarch 4*WYOMINGMarch 9+MW QuarterfinalMarch 10+MW Semifinal	Feb. 8		*at Utah State									
Feb. 15*at Fresno StateFeb. 21*COLORADO STATEFeb. 25*at New MexicoFeb. 28*at Boise StateMarch 4*WYOMINGMarch 9+MW QuarterfinalMarch 10+MW Semifinal	Feb. 11		*UNLV									
Feb. 21 *COLORADO STATE Feb. 25 *at New Mexico Feb. 28 *at Boise State March 4 *WYOMING March 9 +MW Quarterfinal March 10 +MW Semifinal			*at Fresno State									
Feb. 25 *at New Mexico Feb. 28 *at Boise State March 4 *WYOMING March 9 +MW Quarterfinal March 10 +MW Semifinal	Feb. 21		*COLORADO STATE									
Feb. 28 *at Boise State March 4 *WYOMING March 9 +MW Quarterfinal March 10 +MW Semifinal			*at New Mexico									
March 4 *WYOMING March 9 +MW Quarterfinal March 10 +MW Semifinal			*at Boise State									
March 9 +MW Quarterfinal March 10 +MW Semifinal												
March 10 +MW Semifinal												
	March 11		+MW Championship									

Caps denotes home game. # - Maui Jim Maui Invitational (Lahaina, Maui). ^ - Jerry Colangelo Classic (Phoenix, Ariz.). * – Mountain West Game. + - Mountain West Men's Basketball Championship (Thomas & Mack Center; Las Vegas, Nevada). SDSU NR - San Diego State national ranking (Associated Press and USA Today coaches polls at game time). Time to the right of opponent name indicates time remaining on a game-winning shot. D - Indicates game played during the afternoon.

Record/Attendance Summary

	G	W-L	Total	Average	High	
Home	8	8-0	97,275	12,159	12,414 vs. Brigham Young (Nov. 11), UC Irvine (Nov. 29), UC San Diego (Dec. 20), Air Force (Dec. 28)	
Mountain West	1	1-0	12,414	12,414	12,414 vs. Air Force (Dec. 28)	
Away	2	2-0	3,945	5,597	7,249 at UNLV (Dec. 31)	
Mountain West	1	1-0	7,249	7,249	7,249 at UNLV (Dec. 31)	
Neutral	4	1-3	11,981	2,995	4,781 vs. Saint Mary's (Dec. 10)	
Total	14	11-3	120,450	8,604	12,414 vs. Brigham Young (Nov. 11), UC Irvine (Nov. 29), UC San Diego (Dec. 20), Air Force (Dec. 28)	
Mountain West	2	2-0	19,663	9,832	12,414 vs. Air Force (Dec. 28)	

Win/	'Loss	: Ma	rgin																								=<3		
	1	2	3	4	5	6	7	8	9	10	11	12	13	14	15	16	17	18	19	20	21	22	23	25	34	38	=<3	=<5	=<10
Win			1		1		1		1		1	1				2							1		1	1	1	2	4
Loss				1			1										1											1	2

SEASON STATISTICS

Record: 11-3 (Home: 8-0, Away: 2-0, Neutral: 1-3)

							TOTAL			3-PTS						REBO	UNDS									
No.	Player	GP	GS	Min	Avg	FG	FGA	Pct	3FG	FGA	Pct	FT	FTA	Pct	Off	Def	Tot	Avg	PF	FO	Α	TO	Blk	Stl	Pts	Avg
12	TRAMMELL, Darrion	13	13	385	29.6	51	134	.381	23	62	.371	47	57	.825	5	31	36	2.8	23	0	50	21	1	24	172	13.2
20	BRADLEY, Matt	14	14	370	26.4	62	148	.419	23	62	.371	34	41	.829	9	49	58	4.1	24	1	25	27	3	12	181	12.9
05	BUTLER, Lamont	14	14	333	23.8	45	99	.455	11	34	.324	14	23	.609	1	27	28	2.0	38	0	40	27	2	27	115	8.2
03	PARRISH, Micah	14	1	292	20.9	36	85	.424	20	53	.377	17	23	.739	6	32	38	2.7	21	0	7	18	3	14	109	7.8
13	LEDEE, Jaedon	14	1	253	18.1	33	77	.429	0	4	.000	36	47	.766	26	44	70	5.0	28	0	16	16	3	10	102	7.3
00	JOHNSON, Keshad	14	14	275	19.6	36	67	.537	3	17	.176	21	34	.618	21	35	56	4.0	23	1	10	15	4	5	96	6.9
31	MENSAH, Nathan	14	13	296	21.1	34	66	.515	1	1	1.000	20	29	.690	27	62	89	6.4	27	2	6	18	24	13	89	6.4
02	SEIKO, Adam	13	0	244	18.8	25	52	.481	19	41	.463	11	16	.688	5	19	24	1.8	11	0	6	7	0	6	80	6.2
33	AROP, Aguek	13	0	201	15.5	30	40	.750	0	2	.000	3	8	.375	16	17	33	2.5	25	0	13	10	2	9	63	4.8
21	BYRD, Miles	4	0	40	10.0	7	13	.538	2	7	.286	1	2	.500	0	2	2	0.5	3	0	6	4	0	2	17	4.3
11	JOHNSON JR, Demarsha	3	0	24	8.0	3	5	.600	0	0	.000	2	2	1.000	1	3	4	1.3	1	0	1	3	1	0	8	2.7
14	ALGER, Cade	3	0	11	3.7	2	4	.500	2	4	.500	0	0	.000	0	2	2	0.7	1	0	0	0	0	0	6	2.0
25	SAUNDERS, Elijah	8	0	75	9.4	4	15	.267	2	9	.222	2	5	.400	4	9	13	1.6	2	0	7	7	1	0	12	1.5
04	BARNETT, Jared	3	0	20	6.7	1	5	.200	1	2	.500	0	0	.000	1	2	3	1.0	2	0	3	4	0	1	3	1.0
42	BROUGHTON, Triston	1	0	2	2.0	0	0	.000	0	0	.000	0	0	.000	0	0	0	0.0	0	0	0	0	0	0	0	0.0
24	BROUGHTON, Tyler	2	0	4	2.0	0	0	.000	0	0	.000	0	0	.000	0	1	1	0.5	0	0	0	2	0	1	0	0.0
	TEAM														18	24	42	3.0	0			8			0	
SAN	DIEGO STATE	14				369	810	.456	107	298	.359	208	287	.725	140	359	499	35.6	229	4	190	187	44	124	1053	75.2
OPP	ONENTS	14				325	783	.415	96	318	.302	161	219	.735	118	325	443	31.6	281	7	151	226	39	99	907	64.8
			1.4		01		AT	Tetel																		
	RE BY PERIODS:		<u>1st</u>		<u>2nd</u>		<u>0T</u>	<u>Total</u>																		
	DIEGO STATE		523		523		7	-1,053																		
OPPO	DNENTS		408		488		11	-907																		

Mountain West: 2-0 (Home: 1-0, Away: 1-0)

							TOTAL			3-PTS						REBO	UNDS									
No.	Player	GP (GS	Min	Avg	FG	FGA	Pct	3FG	FGA	Pct	FT	FTA	Pct	Off	Def	Tot	Avg	PF	FO	A	TO	Blk	Stl	Pts	Avg
20	BRADLEY, Matt	2	2	66	33.0	15	26	.577	11	17	.647	9	13	.692	1	6	7	3.5	3	0	2	4	0	4	50	25.0
12	TRAMMELL, Darrion	2	2	65	32.5	6	16	.375	5	10	.500	10	13	.769	2	4	6	3.0	1	0	10	5	1	2	27	13.5
05	BUTLER, Lamont	2	2	37	18.5	7	11	.636	1	3	.333	0	0	.000	0	2	2	1.0	6	0	2	6	0	2	15	7.5
02	SEIKO, Adam	2	0	44	22.0	4	9	.444	4	7	.571	1	4	.250	1	3	4	2.0	1	0	0	1	0	1	13	6.5
33	AROP, Aguek	2	0	34	17.0	6	7	.857	0	0	.000	0	0	.000	4	2	6	3.0	4	0	1	3	0	1	12	6.0
03	PARRISH, Micah	2	0	30	15.0	3	8	.375	1	5	.200	3	3	1.000	2	4	6	3.0	3	0	1	4	1	2	10	5.0
00	JOHNSON, Keshad	2	2	36	18.0	3	8	.375	0	2	.000	3	5	.600	2	4	6	3.0	5	0	1	5	1	1	9	4.5
13	LEDEE, Jaedon	2	0	35	17.5	2	6	.333	0	0	.000	2	3	.667	5	5	10	5.0	4	0	0	2	1	2	6	3.0
31	MENSAH, Nathan	2	2	44	22.0	1	9	.111	0	0	.000	3	4	.750	6	12	18	9.0	2	0	1	2	5	1	5	2.5
25	SAUNDERS, Elijah	2	0	9	4.5	0	0	.000	0	0	.000	0	0	.000	0	1	1	0.5	0	0	0	1	0	0	0	0.0
	TEAM														0	3	3	1.5	0			3			0	
SAN	DIEGO STATE	2				47	100	.470	22	44	.500	31	45	.689	23	46	69	34.5	29	0	18	36	9	16	147	73.5
OPP	ONENTS	2				43	109	.394	18	58	.310	18	20	.900	19	29	48	24.0	42	2	30	30	5	15	122	61.0

SCORE BY PERIODS:	<u>1 st</u>	2nd	<u>Total</u>
SAN DIEGO STATE	80	67	-147
OPPONENTS	56	66	-122

HOME/AWAY STATISTICS

Home: 8-0

							TOTAL			3-PTS						REBC	UNDS									
No.	Player	GP	GS	Min	Avg	FG	FGA	Pct	3FG	FGA	Pct	FT	FTA	Pct	Off	Def	Tot	Avg	PF	FO	A	TO	Bik	Stl	Pts	Avg
12	TRAMMELL, Darrion	7	7	208	29.7	32	73	.438	16	37	.432	18	21	.857	3	16	19	2.7	12	0	27	11	1	13	98	14.0
20	BRADLEY, Matt	8	8	207	25.9	33	72	.458	12	28	.429	14	17	.824	7	26	33	4.1	8	0	22	13	2	6	92	11.5
13	LEDEE, Jaedon	8	1	150	18.8	20	45	.444	0	4	.000	27	37	.730	19	26	45	5.6	15	0	13	11	2	6	67	8.4
31	MENSAH, Nathan	8	7	170	21.3	26	47	.553	1	1	1.000	14	20	.700	14	38	52	6.5	10	0	4	9	15	9	67	8.4
03	PARRISH, Micah	8	1	161	20.1	20	50	.400	12	30	.400	13	17	.765	4	16	20	2.5	10	0	4	11	2	10	65	8.1
02	SEIKO, Adam	7	0	127	18.1	16	36	.444	14	29	.483	4	5	.800	4	8	12	1.7	6	0	4	1	0	4	50	7.1
05	BUTLER, Lamont	8	8	183	22.9	24	53	.453	7	23	.304	1	4	.250	1	20	21	2.6	23	0	28	17	1	22	56	7.0
00	JOHNSON, Keshad	8	8	143	17.9	17	35	.486	1	9	.111	14	23	.609	14	18	32	4.0	12	0	7	8	3	3	49	6.1
21	BYRD, Miles	4	0	40	10.0	7	13	.538	2	7	.286	1	2	.500	0	2	2	0.5	3	0	6	4	0	2	17	4.3
33	AROP, Aguek	7	0	82	11.7	10	15	.667	0	1	.000	0	4	.000	6	9	15	2.1	10	0	4	3	0	4	20	2.9
<u>11</u>	JOHNSON Jr, Demarshay	3	0	24	8.0	3	5	.600	0	0	.000	2	2	1.000	1	3	4	1.3	1	0	1	3	1	0	8	2.7
25	SAUNDERS, Elijah	6	0	68	11.3	4	13	.308	2	8	.250	2	5	.400	4	9	13	2.2	1	0	7	6	1	0	12	2.0
14	ALGER, Cade	3	0	11	3.7	2	4	.500	2	4	.500	0	0	.000	0	2	2	0.7	1	0	0	0	0	0	6	2.0
04	BARNETT, Jared	3	0	20	6.7	1	5	.200	1	2	.500	0	0	.000	1	2	3	1.0	2	0	3	4	0	1	3	1.0
42	BROUGHTON, Triston	1	0	2	2.0	0	0	.000	0	0	.000	0	0	.000	0	0	0	0.0	0	0	0	0	0	0	0	0.0
24	BROUGHTON, Tyler	2	0	4	2.0	0	0	.000	0	0	.000	0	0	.000	0	1	1	0.5	0	0	0	2	0	1	0	0.0
	TEAM														8	15	23	2.9	0			3			0	
SAN	DIEGO STATE	8				215	466	.461	70	183	.383	110	157	.701	86	211	297	37.1	114	0	130	106	28	81	610	76.2
OPP	ONENTS	8				172	438	.393	57	187	.305	67	93	.720	61	175	236	29.5	150	2	85	140	18	60	468	58.5
500			1		0	т	اسد																			
-	RE BY PERIODS:		<u>1st</u>		2nd		tal																			
	DIEGO STATE		298		312		510																			
OPPO	INENTS		221		247	-4	168																			

Away/Neutral: 3-3 (Away: 2-0, Neutral: 1-3)

							TOTAL			3-PTS						REBO	UNDS									
No.	Player	GP	GS	Min	Avg	FG	FGA	Pct	3FG	FGA	Pct	FT	FTA	Pct	Off	Def	Tot	Avg	PF	FO	Α	TO	Blk	Stl	Pts	Avg
20	BRADLEY, Matt	6	6	163	27.2	29	76	.382	11	34	.324	20	24	.833	2	23	25	4.2	16	1	3	14	1	6	89	14.8
12	TRAMMELL, Darrion	6	6	177	29.5	19	61	.311	7	25	.280	29	36	.806	2	15	17	2.8	11	0	23	10	0	11	74	12.3
05	BUTLER, Lamont	6	6	150	25.0	21	46	.457	4	11	.364	13	19	.684	0	7	7	1.2	15	0	12	10	1	5	59	9.8
00	JOHNSON, Keshad	6	6	132	22.0	19	32	.594	2	8	.250	7	11	.636	7	17	24	4.0	11	1	3	7	1	2	47	7.8
03	PARRISH, Micah	6	0	131	21.8	16	35	.457	8	23	.348	4	6	.667	2	16	18	3.0	11	0	3	7	1	4	44	7.3
33	AROP, Aguek	6	0	119	19.8	20	25	.800	0	1	.000	3	4	.750	10	8	18	3.0	15	0	9	7	2	5	43	7.2
13	LEDEE, Jaedon	6	0	103	17.2	13	32	.406	0	0	.000	9	10	.900	7	18	25	4.2	13	0	3	5	1	4	35	5.8
02	SEIKO, Adam	6	0	117	19.5	9	16	.563	5	12	.417	7	11	.636	1	11	12	2.0	5	0	2	6	0	2	30	5.0
31	MENSAH, Nathan	6	6	126	21.0	8	19	.421	0	0	.000	6	9	.667	13	24	37	6.2	17	2	2	9	9	4	22	3.7
25	SAUNDERS, Elijah	2	0	7	3.5	0	2	.000	0	1	.000	0	0	.000	0	0	0	0.0	1	0	0	1	0	0	0	0.0
	TEAM														10	9	19	3.2	0			5			0	
SAN	DIEGO STATE	6				154	344	.448	37	115	.322	98	130	.754	54	148	202	33.7	115	4	60	81	16	43	443	73.8
OPP	ONENTS	6				153	345	.443	39	131	.298	94	126	.746	57	150	207	34.5	131	5	66	86	21	39	439	73.2
	<u>RE BY PERIODS:</u>		<u>1 st</u>		<u>2nd</u>		<u>0T</u>	<u>Total</u>																		
	DIEGO STATE		225		211		7	-443																		
OPPO	INENTS		187		241		11	-439																		

WIN/LOSS STATISTICS

Wins: 11

							TOTAL			3-PTS						REBO	OUNDS									
No.	Player	GP	GS	Min	Avg	FG	FGA	Pct	3FG	FGA	Pct	FT	FTA	Pct	Off	Def	Tot	Avg	PF	FO	A	TO	Blk	Stİ	Pts	Avg
12	TRAMMELL, Darrion	10	10	294	29.4	37	94	.394	20	47	.426	37	45	.822	5	25	30	3.0	16	0	42	16	1	19	131	13.1
20	BRADLEY, Matt	11	11	283	25.7	48	107	.449	22	49	.449	22	27	.815	8	35	43	3.9	19	1	24	21	3	9	140	12.7
03	PARRISH, Micah	11	1	220	20.0	31	70	.443	17	42	.405	14	19	.737	6	26	32	2.9	16	0	6	13	3	12	93	8.5
05	BUTLER, Lamont	11	11	257	23.4	37	75	.493	11	30	.367	6	10	.600	1	22	23	2.1	30	0	37	19	2	24	91	8.3
13	LEDEE, Jaedon	11	1	206	18.7	28	62	.452	0	4	.000	31	41	.756	22	36	58	5.3	21	0	14	13	3	7	87	7.9
02	SEIKO, Adam	10	0	191	19.1	24	47	.511	19	37	.514	9	13	.692	5	15	20	2.0	8	0	5	3	0	4	76	7.6
31	MENSAH, Nathan	11	10	241	21.9	28	57	.491	1	1	1.000	17	25	.680	21	53	74	6.7	15	0	5	14	22	10	74	6.7
00	JOHNSON, Keshad	11	11	202	18.4	24	49	.490	2	14	.143	16	27	.593	15	25	40	3.6	16	0	9	13	3	4	66	6.0
<u>33</u>	AROP, Aguek	10	0	134	13.4	21	28	.750	0	1	.000	2	6	.333	11	13	24	2.4	18	0	8	8	0	8	44	4.4
21	BYRD, Miles	4	0	40	10.0	7	13	.538	2	7	.286	1	2	.500	0	2	2	0.5	3	0	6	4	0	2	17	4.3
11	JOHNSON JR, Demarsha	3	0	24	8.0	3	5	.600	0	0	.000	2	2	1.000	1	3	4	1.3	1	0	1	3	1	0	8	2.7
14	ALGER, Cade	3	0	11	3.7	2	4	.500	2	4	.500	0	0	.000	0	2	2	0.7	1	0	0	0	0	0	6	2.0
25	SAUNDERS, Elijah	7	0	71	10.1	4	13	.308	2	8	.250	2	5	.400	4	9	13	1.9	1	0	7	7	1	0	12	1.7
04	BARNETT, Jared	3	0	20	6.7	1	5	.200	1	2	.500	0	0	.000	1	2	3	1.0	2	0	3	4	0	1	3	1.0
42	BROUGHTON, Triston	1	0	2	2.0	0	0	.000	0	0	.000	0	0	.000	0	0	0	0.0	0	0	0	0	0	0	0	0.0
24	BROUGHTON, Tyler	2	0	4	2.0	0	0	.000	0	0	.000	0	0	.000	0	1	1	0.5	0	0	0	2	0	1	0	0.0
	TEAM														10	21	31	2.8	0			6			0	
SAN	DIEGO STATE	11				295	629	.469	99	246	.402	159	222	.716	110	290	400	36.4	167	1	167	146	39	101	848	77.1
OPP	ONENTS	11				243	616	.394	78	263	.297	110	147	.748	94	236	330	30.0	215	5	119	180	29	75	674	61.3
					0 1	-																				
	RE BY PERIODS:		<u>1 st</u>		2nd		tal																			
	DIEGO STATE		420		428		848																			
OPPO	INENTS		310		364	-6	574																			

Losses: 3

				TOTAL			3-PTS						REBO	UNDS									
No. Player	GP GS	Min A	Avg FC	G FGA	Pct	3FG	FGA	Pct	FT	FTA	Pct	Off	Def	Tot	Avg	PF	FO	Α	TO	Blk	Stl	Pts	Avg
20 BRADLEY, Matt	3 3	87 2	9.0 1	4 41	.341	1	13	.077	12	14	.857	1	14	15	5.0	5	0	1	6	0	3	41	13.7
12 TRAMMELL, Darric	on <u>33</u>	91 3	0.3 1	4 40	.350	3	15	.200	10	12	.833	0	6	6	2.0	7	0	8	5	0	5	41	13.7
00 JOHNSON, Keshaa	3 3	73 2	4.3 1	2 18	.667	1	3	.333	5	7	.714	6	10	16	5.3	7	1	1	2	1	1	30	10.0
05 BUTLER, Lamont	3 3	76 2	5.3	8 24	.333	0	4	.000	8	13	.615	0	5	5	1.7	8	0	3	8	0	3	24	8.0
33 AROP, Aguek	3 0	67 2	2.3	9 12	.750	0	1	.000	1	2	.500	5	4	9	3.0	7	0	5	2	2	1	19	6.3
03 PARRISH, Micah	30	72 2	4.0	5 15	.333	3	11	.273	3	4	.750	0	6	6	2.0	5	0	1	5	0	2	16	5.3
31 MENSAH, Nathan	3 3	55 1	8.3	69	.667	0	0	.000	3	4	.750	6	9	15	5.0	12	2	1	4	2	3	15	5.0
13 LEDEE, Jaedon	30	47 1	5.7	5 15	.333	0	0	.000	5	6	.833	4	8	12	4.0	7	0	2	3	0	3	15	5.0
02 SEIKO, Adam	30	53 1	7.7	15	.200	0	4	.000	2	3	.667	0	4	4	1.3	3	0	1	4	0	2	4	1.3
25 SAUNDERS, Elijah	1 0	4	4.0	0 2	.000	0	1	.000	0	0	.000	0	0	0	0.0	1	0	0	0	0	0	0	0.0
TEAM												8	3	11	3.7	0			2			0	
SAN DIEGO STATE	3		74	4 181	.409	8	52	.154	49	65	.754	30	69	99	33.0	62	3	23	41	5	23	205	<u>68.3</u>
OPPONENTS	3		8	2 167	.491	18	55	.327	51	72	.708	24	89	113	37.7	66	2	32	46	10	24	233	77.7
				07																			
SCORE BY PERIODS:	<u>1st</u>	_	nd	<u>0</u>	_	otal																	
SAN DIEGO STATE	103		95	1		205																	
OPPONENTS	98	12	24	11	-	233																	

2022 MAUI JIM MAUI INVITATIONAL TOURNAMENT

Record: 1-2 (Neutral: 1-2)

						TOTAL			3-PTS						REBO	UNDS									
No.	Player	GP GS	Min	Avg	FG	FGA	Pct	3FG	FGA	Pct	FT	FTA	Pct	Off	Def	Tot	Avg	PF	FO	A	TO	Blk	Stl	Pts	Avg
20	BRADLEY, Matt	33	76	25.3	16	39	.410	5	15	.333	9	11	.818	1	10	11	3.7	8	1	2	5	0	3	46	15.3
12	TRAMMELL, Darrion	3 3	87	29.0	12	37	.324	2	14	.143	14	17	.824	0	6	6	2.0	5	0	8	4	0	6	40	13.3
05	BUTLER, Lamont	3 3	77	25.7	11	29	.379	1	6	.167	5	7	.714	0	4	4	1.3	8	0	4	8	0	3	28	9.3
03	PARRISH, Micah	30	76	25.3	10	19	.526	5	14	.357	2	3	.667	0	10	10	3.3	5	0	2	4	0	2	27	9.0
00	JOHNSON, Keshad	3 3	74	24.7	9	16	.563	0	2	.000	6	9	.667	6	11	17	5.7	8	1	3	2	1	0	24	8.0
33	AROP, Aguek	30	63	21.0	8	10	.800	0	1	.000	3	4	.750	3	7	10	3.3	6	0	3	2	1	1	19	6.3
02	SEIKO, Adam	30	59	19.7	6	9	.667	2	5	.400	4	4	1.000	0	8	8	2.7	2	0	1	4	0	2	18	6.0
13	LEDEE, Jaedon	30	50	16.7	5	17	.294	0	0	.000	7	8	.875	2	7	9	3.0	7	0	2	2	1	3	17	5.7
31	MENSAH, Nathan	33	59	19.7	5	8	.625	0	0	.000	3	4	.750	6	10	16	5.3	9	1	1	3	5	3	13	4.3
25	SAUNDERS, Elijah	10	4	4.0	0	2	.000	0	1	.000	0	0	.000	0	0	0	0.0	1	0	0	0	0	0	0	0.0
	TEAM													7	3	10	3.3	0			1			0	
SAN	DIEGO STATE	3			82	186	.441	15	58	.259	53	67	.791	25	76	101	33.7	59	3	26	35	8	23	232	77.3
OPP	ONENTS	3			86	184	.467	19	59	.322	51	67	.761	27	88	115	38.3	62	2	33	43	11	19	242	80.7
		_					_																		
	RE BY PERIODS:	<u>1 st</u>		<u>2nd</u>		OT	Tot																		
SAN	DIEGO STATE	105		120		7	-23	32																	
OPPC	INENTS	89		142		11	-24	42																	

JERRY COLANGELO CLASSIC

Record: 0-1 (Neutral: 0-1)

							TOTAL			3-PTS						REBO	UNDS									
No.	Player	GP	GS	Min	Avg	FG	FGA	Pct	3FG	FGA	Pct	FT	FTA	Pct	Off	Def	Tot	Avg	PF	FO	A	TO	Blk	Stl	Pts	Avg
20	BRADLEY, Matt	1	1	29	29.0	4	13	.308	0	4	.000	5	5	1.000	1	4	5	5.0	2	0	0	3	0	0	13	13.0
00	JOHNSON, Keshad	1	1	21	21.0	5	6	.833	1	2	.500	1	1	1.000	1	3	4	4.0	0	0	0	0	0	1	12	12.0
05	BUTLER, Lamont	1	1	30	30.0	3	7	.429	0	1	.000	5	8	.625	0	3	3	3.0	2	0	2	0	0	1	11	11.0
12	TRAMMELL, Darrion	1	1	27	27.0	3	11	.273	1	4	.250	0	1	.000	0	2	2	2.0	3	0	4	2	0	0	7	7.0
33	AROP, Aguek	1	0	21	21.0	3	5	.600	0	0	.000	0	0	.000	3	0	3	3.0	2	0	4	1	1	1	6	6.0
31	MENSAH, Nathan	1	1	19	19.0	2	4	.500	0	0	.000	0	0	.000	2	2	4	4.0	5	1	0	2	1	0	4	4.0
03	PARRISH, Micah	1	0	19	19.0	1	4	.250	1	2	.500	1	2	.500	0	1	1	1.0	1	0	0	1	0	0	4	4.0
13	LEDEE, Jaedon	1	0	18	18.0	2	4	.500	0	0	.000	0	0	.000	3	5	8	8.0	2	0	1	2	0	0	4	4.0
02	SEIKO, Adam	1	0	16	16.0	0	2	.000	0	2	.000	0	1	.000	0	1	1	1.0	2	0	0	1	0	0	0	0.0
	TEAM														2	2	4	4.0	0			1			0	
SAN	DIEGO STATE	1				23	56	.411	3	15	.200	12	18	.667	12	23	35	35.0	19	1	11	13	2	3	61	61.0
OPP	ONENTS	1				24	49	.490	6	18	.333	14	20	.700	5	27	32	32.0	24	1	8	11	3	9	68	68.0

SCORE BY PERIODS:	1 st	2nd	Total
SAN DIEGO STATE	35	26	-61
OPPONENTS	35	33	-68

QUADRANT 1 & 2 GAMES

Record: 3-3 (Home: 0-0, Away: 2-0, Neutral: 1-3)

							TOTAL			3-PTS						REBO	UNDS									
No.	Player	GP	GS	Min	Avg	FG	FGA	Pct	3FG	FGA	Pct	FT	FTA	Pct	Off	Def	Tot	Avg	PF	FO	Α	TO	Blk	Stl	Pts	Avg
20	BRADLEY, Matt	6	6	163	27.2	29	76	.382	11	34	.324	20	24	.833	2	23	25	4.2	16	1	3	14	1	6	89	14.8
12	TRAMMELL, Darrion	6	6	177	29.5	19	61	.311	7	25	.280	29	36	.806	2	15	17	2.8	11	0	23	10	0	11	74	12.3
05	BUTLER, Lamont	6	6	150	25.0	21	46	.457	4	11	.364	13	19	.684	0	7	7	1.2	15	0	12	10	1	5	59	9.8
00	JOHNSON, Keshad	6	6	132	22.0	19	32	.594	2	8	.250	7	11	.636	7	17	24	4.0	11	1	3	7	1	2	47	7.8
03	PARRISH, Micah	6	0	131	21.8	16	35	.457	8	23	.348	4	6	.667	2	16	18	3.0	11	0	3	7	1	4	44	7.3
33	AROP, Aguek	6	0	119	19.8	20	25	.800	0	1	.000	3	4	.750	10	8	18	3.0	15	0	9	7	2	5	43	7.2
13	LEDEE, Jaedon	6	0	103	17.2	13	32	.406	0	0	.000	9	10	.900	7	18	25	4.2	13	0	3	5	1	4	35	5.8
02	SEIKO, Adam	6	0	117	19.5	9	16	.563	5	12	.417	7	11	.636	1	11	12	2.0	5	0	2	6	0	2	30	5.0
31	MENSAH, Nathan	6	6	126	21.0	8	19	.421	0	0	.000	6	9	.667	13	24	37	6.2	17	2	2	9	9	4	22	3.7
25	SAUNDERS, Elijah	2	0	7	3.5	0	2	.000	0	1	.000	0	0	.000	0	0	0	0.0	1	0	0	1	0	0	0	0.0
	TEAM														10	9	19	3.2	0			5			0	
SAN	DIEGO STATE	6				154	344	.448	37	115	.322	98	130	.754	54	148	202	33.7	115	4	60	81	16	43	443	73.8
OPP	ONENTS	6				153	345	.443	39	131	.298	94	126	.746	57	150	207	34.5	131	5	66	86	21	39	439	73.2

SCORE BY PERIODS:	1 st	2nd	OT	Total
SAN DIEGO STATE	225	211	7	-443
OPPONENTS	187	241	11	-439

TEAM GAME-BY-GAME

Opponent	Site/Date	FG-FGA	Pct	3P-3PA	Pct	FT-FTA	Pct	Off-Def	Tot	PF	AT	TO	ST	BS	1st-2nd	Pts
at (19/20) SDSU	H	28-52	.538	8-18	.444	16-23	.696	5-25	30	16	18	12	12	1	32-48	80
Cal State Fullerton	11/7	20-51	.392	4-22	.182	13-17	.765	8-23	31	20	6	18	6	3	25-32	57
at (19/20) SDSU	H	26-65	.400	4-14	.286	26-37	.703	14-25	39	19	15	10	16	4	36-46	82
Brigham Young	11/11	28-61	.459	9-26	.346	10-16	.625	10-27	37	26	10	20	5	4	40-35	75
(17/19) SDSU	A	26-51	.510	8-21	.381	14-18	.778	3-24	27	21	15	11	9	2	41-33	74
at Stanford	11/15	21-52	.404	4-18	.222	16-24	.667	12-20	32	19	10	17	3	4	30-32	62
(17/19) SDSU	N	31-61	.508	10-21	.476	16-20	.800	7-30	37	16	14	7	3	5	37-51	88
vs. Ohio State	11/21	28-66	.424	7-22	.318	14-15	.933	8-26	34	20	9	8	4	4	26-51	77
(17/19) SDSU	N	24-63	.381	3-19	.158	19-24	.792	11-19	30	20	4	13	11	1	33-37	70
vs. (14/12) Arizona	11/22	34-58	.586	9-20	.450	10-14	.714	9-32	41	22	16	19	6	4	37-50	87
(17/19) SDSU	N	27-63	.435	2-18	.111	18-23	.783	7-27	34	23	8	15	9	2	35-32-7	74
vs. (9/9) Arkansas	11/23	24-60	.400	3-17	.176	27-38	.711	10-30	40	20	8	16	9	3	26-41-11	78
at (24/24) SDSU	H	27-58	.466	6-21	.286	12-20	.600	10-24	34	15	16	14	9	3	32-40	72
UC Irvine	11/29	25-56	.446	7-17	.412	12-14	.857	7-24	31	19	13	16	7	1	30-39	69
at (24/24) SDSU	H	35-67	.522	19-37	.514	6-11	.545	15-26	41	4	26	12	5	4	59-36	95
Occidental	12/2	24-57	.421	7-21	.333	2-2	1.000	5-21	26	14	15	17	7	2	29-28	57
at (22/22) SDSU	H	22-53	.415	4-22	.182	12-13	.923	11-26	37	13	12	17	9	1	29-31	60
Troy	12/5	19-58	.328	9-28	.321	8-11	.727	13-19	32	16	10	17	7	2	33-22	55
(22/22) SDSU	N	23-56	.411	3-15	.200	12-18	.667	12-23	35	19	11	13	3	2	35-26	61
vs. Saint Mary's	12/10	24-49	.490	6-18	.333	14-20	.700	5-27	32	24	8	11	9	3	35-33	68
at (rv/rv) SDSU	H	31-61	.508	8-24	.333	18-25	.720	9-30	39	21	21	22	13	3	39-49	88
Kennesaw State	12/12	17-49	.347	8-23	.348	12-20	.600	6-22	28	25	12	21	9	2	25-29	54
at (rv/rv) SDSU	H	22-61	.361	10-24	.417	8-10	.800	13-34	47	13	12	15	9	7	35-27	62
UC San Diego	12/20	18-57	.316	5-28	.179	5-8	.625	6-25	31	14	4	16	12	2	16-30	46
at (rv/rv) SDSU	H	24-49	.490	11-23	.478	12-18	.667	9-21	30	13	10	14	8	5	36-35	71
Air Force	12/28	21-49	.429	8-22	.364	5-5	1.000	6-14	20	16	15	15	7	2	23-32	55
(rv/rv) SDSU	A	23-51	.451	11-21	.524	19-27	.704	14-25	39	16	8	22	8	4	44-32	76
at UNLV	12/31	22-60	.367	10-36	.278	13-15	.867	13-15	28	26	15	15	8	3	33-34	67

INDIVIDUAL GAME-BY-GAME (POINTS/REBOUNDS/ASSISTS)

	0	2	3	. 4	5	11	12	13	14	20	21	24	25	31	33	42
Opponent	Keshad Johnson	Adam Seiko	Micah Parrish	Jared Barnett	Lamont Butler	Demarshay Johnson Jr.		Jaedon LeDee	Cade Alger	Matt Bradley	Miles Byrd	Tyler Broughton	Elijah Savnders	Nathan Mensah	Aguek Arop	Triston Broughton
CAL STATE FULLERTON	4/3/2	6/1/1	5/0/2	0/1/1	11/3/6	0/0/0	18/2/1	11/4/3	3/0/0	8/4/2	2/0/0	0/0/0	0/0/0	10/6/0	2/1/0	0/0/0
BRIGHAM YOUNG	4/2/0	0/2/1	7/2/2	CD	5/2/4	CD	21/3/4	23/6/0	CD	6/4/2	CD	CD	CD	14/10/1	2/4/1	CD
at Stanford	11/2/0	8/3/1	9/2/0	CD	11/0/6	CD	6/3/6	14/4/0	CD	7/5/0	CD	DNT	CD	2/6/0	6/0/2	DNT
#vs. Ohio State	6/5/2	14/5/0	15/5/1	CD	15/2/3	CD	6/2/4	6/5/1	INJ	18/1/1	INJ	DNT	CD	2/5/0	5/4/2	DNT
#vs. Arizona	8/5/0	2/1/0	10/4/0	CD	4/0/1	CD	21/2/2	5/3/1	INJ	5/3/0	INJ	DNT	0/0/0	9/7/0	6/3/0	DNT
#vs. Arkansas	10/7/1	2/2/1	2/1/1	CD	9/2/0	CD	13/2/2	6/1/0	INJ	23/7/1	INJ	DNT	CD	2/4/1	7/3/1	DNT
UC IRVINE	10/4/1	6/0/1	9/5/0	CD	6/4/4	CD	7/1/5	0/3/0	INJ	14/6/2	INJ	INJ	CD	18/6/0	2/3/0	INJ
OCCIDENTAL	6/5/1	20/1/1	14/2/0	3/2/0	9/4/3	8/3/1	INJ	7/5/2	3/2/0	9/4/8	8/1/6	INJ	4/8/3	4/2/1	INJ	INJ
TROY	0/2/0	3/2/0	0/2/0	CD	5/2/3	CD	14/4/4	4/2/0	CD	19/4/2	CD	CD	0/1/0	7/9/2	8/5/1	CD
^vs. Saint Mary's	12/4/0	0/1/0	4/1/0	CD	11/3/2	CD	7/2/4	4/8/1	CD	13/5/0	CD	DNT	CD	4/4/0	6/3/4	DNT
KENNESAW STATE	7/6/2	INJ	19/2/0	0/0/2	9/1/3	0/1/0	14/4/4	14/7/2	0/0/0	4/2/4	7/0/0	0/1/0	6/3/3	6/9/0	2/0/1	INJ
UC SAN DIEGO	9/5/0	6/2/0	5/6/0	CD	5/3/3	CD	18/5/4	2/12/3	CD	5/6/1	0/1/0	CD	2/0/1	6/3/0	4/1/0	CD
*AIR FORCE	9/5/1	9/4/0	6/1/0	CD	6/2/2	CD	6/0/5	6/6/0	CD	27/3/1	INJ	CD	0/1/0	2/7/0	0/1/1	CD
*at UNLV	0/1/0	4/0/0	4/5/1	CD	9/0/0	CD	21/6/5	0/4/0	CD	23/4/1	CD	DNT	0/0/0	3/11/1	12/5/0	DNT
*at Wyoming																
*NEVADA																
*NEW MEXICO																
*at Colorado State																
*at Air Force																
*UTAH STATE																
*SAN JOSE STATE																
*at Nevada																
*BOISE STATE																
*at Utah State																
*UNLV																
*at Fresno State																
*COLORADO STATE																
*at New Mexico																
*at Boise State																
*WYOMING																
+vs. (MWC-QF)																
+vs. MWC-SF)																
+vs. (MWC-CH)																

Red indicates players started. CD — Did Not Play-Coach's Decision. DND - Did Not Dress. DNT - Did Not Travel. INJ — Did Not Play-Injured. SUSP - Suspension. Caps denotes home game. # - Lahaina Civic Center (Lahaina, Maui). ^ - Footprint Center, (Phoenix, Ariz.). * - Mountain West Game. + - Mountain West Man's Basketball Championship (Thomas & Mack Center; Las Vegas, Nevada).

STARTING LINEUPS

F	F	G	G	G	W-L	Record As SDSU Starter	Season	Career*
Johnson	Mensah	Bradley	Butler	Trammell	9-3	Matt Bradley	11-3	34-12
Johnson	Mensah	Bradley	Butler	Parrish	1-0	Lamont Butler	11-3	31-10
Johnson	LeDee	Bradley	Butler	Trammell	1-0	Keshad Johnson	11-3	34-12
						Jaedon LeDee	1-0	1-0
						Nathan Mensah	11-3	81-24

* - Aztec career

Darrion Trammell

Micah Parrish

1-0

10-3

1-0

10-3

INDIVIDUAL SUPERLATIVES

Carbonnous	San Diana State	O menunt
Category	San Diego State	Opponent
Points Scored	27, Matt Bradley vs. Air Force* (12-28-22)	28, DJ Davis, UC Irvine (11-29-22)
Field Goals	9 - two times, last: Matt Bradley vs. Air Force* (12-28-22)	9 - three times, last: Bryce Pope, UC San Diego (12-20-22)
Field Goals Attempted	20, Matt Bradley vs. Arkansas (11-23-22)	19 - two times, last: Elijah Harkless, UNLV*, (12-31-22)
Highest FG Percentage (min. 5 made)	.857 (6-7), two times, last: Aguek Arop at UNLV* (12-31-22)	.833 (5-6) - two times, last: Oumar Ballo, Arizona (11-22-22)
Highest FG Percentage (min. 10 made)		
3-Point Field Goals Made	6 - two times, last: - two times, last: Matt Bradley vs. Air Force* (12-28-22)	5, Courtney Ramey, Arizona (11-22-22)
3-Point Field Goals Attempted	10, Matt Bradley at UNLV* (12-31-22)	10 - three times, last: Elijah Harkless, UNLV*, (12-31-22)
3-Point Field Goal Percentage (min. 4 made)	.857 (6-7), two times, last: Matt Bradley vs. Air Force* (12-28-22)	1.000 (5-5), Courtney Ramey, Arizona (11-22-22)
3-Point Field Goal Percentage (min. 5 made)	.857 (6-7), two times, last: Matt Bradley vs. Air Force* (12-28-22)	1.000 (5-5), Courtney Ramey, Arizona (11-22-22)
Free Throws	10, Jaedon LeDee vs. Kennesaw State (12-12-22)	9, Anthony Black, Arkansas (11-23-22)
Free Throws Attempted	11 - three times, last: Darrion Trammell at UNLV* (12-31-22)	11, Ricky Council IV, Arkansas (11-23-22)
Free Throw Percentage (min. 7 made)	.909 (10-11), Jaedon LeDee vs. Kennesaw State (12-12-22)	.900 (9-10), Anthony Black, Arkansas (11-23-22)
Free Throw Percentage (min. 10 made)	.909 (10-11), Jaedon LeDee vs. Kennesaw State (12-12-22)	
Offensive Rebounds	5, Jaedon LeDee, vs. UC San Diego (12-20-22)	4 - two times, last: Kamani Johnson, Arkansas (11-23-22)
Defensive Rebounds	8, Nathan Mensah, vs. Kennesaw State (12-12-22)	9 - two times, last: Trevon Brazile, Arkansas (11-23-22)
Total Rebounds	12, Jaedon LeDee, vs. UC San Diego (12-20-22)	9 - three times, last: Mitchell Saxen, Saint Mary's (12-10-22)
Assists	8, Matt Bradley vs. Occidental (12-2-22)	8, Elijah Harkless, UNLV*, (12-31-22)
Blocked Shots	4, Nathan Mensah vs. Ohio State (11-21-22)	3, Spencer Jones, Stanford (11-15-22)
Steals	6, Lamont Butler vs. Brigham Young (11-11-22)	5 - two times, last: Bryce Pope & Jace Roquemore, UC San Diego (12-20-22)
Minutes Played	35:46, Darrion Trammell vs. Troy (12-5-22)	41:03, Ricky Council IV, Arkansas (11-23-22)

* - Mountian West game

TEAM SUPERLATIVES

SDSU High	SDSU Low	Category	Onnonont High	Opponent Lour
95. vs. Occidental (12-2-22)		Points Scored	Opponent High	Opponent Low
35, vs. Occidental (12-2-22)	60, vs. Troy (12-5-22)		87, Arizona (11-22-22)	46, UC San Diego (12-20-22)
	22 - two times, last: vs. UC San Diego (1		34, Arizona (11-22-22)	17, Kennesaw State (12-12-22)
<u>67, vs. Occidental (12-2-22)</u>	49, vs. Air Force* (12-28-22)	Field Goals Attempted	66, Ohio State (11-21-22)	49 - three times, last: Air Force* (12-28-22)
.538, vs. Cal State Fullerton (11-7-22)	.361, vs. UC San Diego (12-20-22)	FG Percentage	.586, Arizona (11-22-22)	.316, UC San Diego (12-20-22)
19, vs. Occidental (12-2-22)	2, vs. Arkansas (11-23-22)	3-Point Field Goals Made	10, UNLV* (12-31-22)	3, Arkansas (11-23-22)
37, vs. Occidental (12-2-22)	14, vs. Brigham Young (11-11-22)	3-Point Field Goals Attempted	36, UNLV* (12-31-22)	17 - two times, last: UC Irvine (11-29-22)
<u>.524, at UNLV* (12-31-22)</u>	.111, vs. Arkansas (11-23-22)	3-Point Field Goal Percentage	.450, Arizona (11-22-22)	.176, Arkansas (11-23-22)
26, vs. Brigham Young (11-11-22)	6, vs. Occidental (12-2-22)	Free Throws Made	27, Arkansas (11-23-22)	2, Occidental (12-2-22)
37, vs. Brigham Young (11-11-22)	10, vs. UC San Diego (12-20-22)	Free Throws Attempted	38, Arkansas (11-23-22)	2, Occidental (12-2-22)
.923, vs. Troy (12-5-22)	.545, vs. Occidental (12-2-22)	Free Throw Percentage	1.000 - two times, last: Air Force* (12-28-22)	.600, Kennesaw State (12-12-22)
15, vs. Occidental (12-2-22)	3, at Stanford (11-15-22)	Offensive Rebounds	13 - two times, last: UNLV* (12-31-22)	5 - two times, last: Saint Mary's (12-10-22)
34, vs. UC San Diego (12-20-22)	19, vs. Arizona (11-22-22)	Defensive Rebounds	32, Arizona (11-22-22)	14, vs. Air Force* (12-28-22)
47, vs. UC San Diego (12-20-22)	27, at Stanford (11-15-22)	Total Rebounds	41, Arizona (11-22-22)	20, vs. Air Force* (12-28-22)
23, vs. Arkansas (11-23-22)	4, vs. Occidental (12-2-22)	Fouls	26 - two times, last: UNLV* (12-31-22)	14 - two times, last: UC San Diego (12-20-22)
2, vs. Arkansas (11-23-22)	0 - 11 times, last: at UNLV* (12-31-22)	Fouled Out	2, UNLV* (12-31-22)	0 - eight times, last: Air Force* (12-28-22)
26, vs. Occidental (12-2-22)	4, vs. Arizona (11-22-22)	Assists	16, Arizona (11-22-22)	4, UC San Diego (12-20-22)
22, at UNLV* (12-31-22)	7, vs. Ohio State (11-21-22)	Turnovers	21, Kennesaw State (12-12-22)	8, Ohio State (11-21-22)
7, vs. UC San Diego (12-20-22)	1 - three times, last: vs. Troy (12-5-22)	Blocked Shots	4 - four times, last: Arizona (11-22-22)	1, UC Irvine (11-29-22)
16, vs. Brigham Young (11-11-22)	3 - two times, last: vs. Saint Mary's (12-	10-22) Steals	12, UC San Diego (12-20-22)	3, Stanford (11-15-22)
	, <u>, , , , , , , , , , , , , , , , , , </u>		· • • •	, <u> </u>
59 (1st), vs. Occidental (12-2-22)	26 (2nd), vs. Saint Mary's (12-10-22)	Points/Half	51 (2nd), Ohio State (11-21-22)	16 (1st), UC San Diego (12-20-22)
.654 (2nd), vs. Cal State Fullerton (11-7-22)	.286 (2nd), at UNLV* (12-31-22)	FG Percentage/Half	.677 (2nd), Arizona (11-22-22)	.207 (2nd), Troy (12-5-22)
4 - two times, last vs. Ohio State (11-21-22)	1 - two times, last: vs. Air Force* (12-28	-22) Double-Figure Scorers	5, Arizona (11-22-22)	1 - three times, last: Air Force (12-28-22)
+16, vs. UC San Diego (12-20-22)	-11, vs. Arizona (11-22-22)	Rebound Margin	+11, Arizona (11-22-22)	-16, UC San Diego (12-20-22)
+30, vs. Occidental (12-2-22)	-4 - three times, last: vs. Troy (12-5-22)	U	+4 - three times, last: Troy (12-5-22)	-30, Occidental (12-2-22)
		J_J_		,, _,, _

* - Mountian West game

BIGGEST LEADS/TIME IN LEAD/SPECIALTY STATISTICS

				SDSU Big	Opp Big			SDSU in	Opp in		Po	aint	Off	TOs	2nd	Ch.	Be	ench
Date	Opponent	SDS	U Result	Lead	Lead	Ties	LC	Lead	Lead	Tied	SD	Орр	SD	Орр	SD	Орр	SD	Орр
Nov. 7	CAL STATE FULLERTON	W	80-57	28	0	0	0	! 39:47	0:00	0:13	32	24	22	12	7	9	29	17
Nov. 11	BRIGHAM YOUNG	W	82-75	9	10	5	8	5:46	30:54	3:20	36	34	17	9	19	14	32	13
Nov. 15	at Stanford	W	74-62	17	0	0	0	! 39:35	0:00	0:25	26	34	21	7	0	11	37	32
Nov. 21	#vs. Ohio State	W	88-77	16	5	0	1	32:37	5:07	2:16	28	26	9	8	9	9	41	27
Nov. 22	#vs. Arizona	L	87-70	2	21	1	2	0:15	38:59	0:46	28	36	23	14	13	10	23	12
Nov. 23	#vs. Arkansas	ot-L	78-74	13	4	5	10	33:47	8:52	2:21	34	32	16	16	4	11	17	33
Nov. 29	UC IRVINE	W	72-69	9	4	3	8	29:08	8:27	2:25	32	30	9	16	5	8	17	16
Dec. 2	OCCIDENTAL	W	95-57	43	2	1	3	! 36:05	2:22	1:33	30	24	15	10	19	2	53	21
Dec. 5	TROY	W	60-55	8	8	6	4	15:50	18:47	5:23	30	16	14	7	15	5	15	34
Dec. 10	^vs. Saint Mary's	L	61-68	4	9	11	9	7:37	25:04	7:19	36	28	11	14	13	2	14	7
Dec. 12	KENNESAW STATE	W	88-54	40	3	2	6	! 35:03	4:14	0:43	40	16	19	17	14	2	48	22
Dec. 20	UC SAN DIEGO	W	62-46	26	0	0	0	! 38:18	0:00	1:42	18	16	17	10	8	10	23	8
Dec. 28	*AIR FORCE	W	71-55	19	0	1	0	! 38:57	0:00	1:03	20	22	26	8	17	7	21	26
Dec. 31	*at UNIV	W	76-67	14	7	2	5	131:10	7:03	1:47	18	20	16	18	12	17	20	8

Caps denotes home game. !- Game in which San Diego State never trailed in the second half. D - Game what was played during the day (tip prior to 5 p.m. local time). # - Maui Jim Maui Invitational (Lahaina Civic Center; Lahaina, Maui). ^ - Jerry Colangelo Classic (Footprint Center; Phoenix, Ariz.). * – Mountain West Game. + - Mountain West Men's Basketball Championship (Thomas & Mack Center; Las Vegas, Nevada).

LARGEST SAN DIEGO STATE RUNS (runs of at least 10-0)

					SDSU First	Opponent	SDSU	SDSU	SDSU	Opp.	Opp.	Opp.	San Diego State
Date	Opponent	Run	H 1	ime Elapsed	Scored	Scored	FGM-A	3FG-A	FTM-A	FGM-A	3FG-A	FTM-A	Points By:
Nov. 7	CAL STATE FULLERTON	13-0	2nd	3:43	18:44	15:01	5-8	2-3	1-2	0-3	0-3	0-0	Butler 5, Johnson 3, Trammell 3, Bradley 2
Nov. 11	BRIGHAM YOUNG	12-0	1 st	2:46	14:32	11:46	3-6	1-3	5-5	0-2	0-0	0-0	Parrish 5, LeDee 4, Trammell 3
Nov. 15	at Stanford	10-0	1 st	1:56	14:22	12:26	3-3	3-3	1-1	0-5	0-0	0-0	Parrish 4, Johnson 3, Butler 3
Nov. 23	#vs. Arkansas	11-0	1 st	5:03	9:47	5:44	3-5	0-1	5-7	0-6	0-3	0-0	Bradley 4, LeDee 4, Butler 3
Dec. 2	OCCIDENTAL	13-0	1st/2nd	3:35	0:59/1st	17:19/2nd	5-8	3-3	0-0	0-5	0-1	0-0	Bradley 6, Byrd 3, Johnson 2, Mensah 2
Dec. 5	TROY	11-0	2nd	6:14	10:24	4:10	4-8	2-3	1-1	0-9	0-1	0-0	Butler 3, Seiko 3, Arop 2, Bradley 2,
													Trammell 1
Dec. 12	KENNESAW STATE	11-0	1 st	3:30	11:03	7:33	4-9	1-7	2-2	0-5	0-2	0-0	Butler 5, Bradley 2, Johnson 2, Mensah 2
		10-0	2nd	2:36	14:16	11:40	2-2	0-0	6-6	0-4	0-2	0-0	LeDee 8, Trammell 2
Dec. 20	UC SAN DIEGO	11-0	1 st	4:23	18:18	13:55	5-7	1-2	0-0	0-4	0-2	0-0	Johnson 4, Buter 3, Bradley 2, Trammell 2
Dec. 28	*AIR FORCE	13-0	1 st	4:05	18:23	14:18	5-7	2-4	1-1	0-4	0-1	0-0	Johnson 5, Bradley 3, Trammell 2,
													Mensah 2

Caps denotes home game. D - Game what was played during the day. # - Maui Jim Maui Invitational (Lahaina, Maui). @ - Jerry Colangelo Classic (Phoenix, Ariz.). * — Mountain West Game. + - Mountain West Men's Basketball Championship (Thomas & Mack Center; Las Vegas, Nevada).

LARGEST LEADS/DEFICITS

LEADS AND DEFICITS	SEASON	MOUNTAIN WEST GAME	
SDSU Biggest Halftime Lead	30, vs. Occidental (12-2-22)	13, vs. Air Force (12-28-22)	
SDSU Biggest Halftime Lead Lost	9, vs. Arkansas (11-23-22)		
SDSU Biggest Halftime Lead Lost in a Loss	9, vs. Arkansas (11-23-22)		
SDSU Biggest Halftime Deficit	4 - three times, last: vs. Troy (12-5-22)		
SDSU Biggest Halftime Deficit Overcome	4 - three times, last: vs. Troy (12-5-22)		
SDSU Biggest Halftime Deficit Overcome for Victory	4 - two times, last: vs. Troy (12-5-22)		
SDSU Biggest Lead	43, vs. Occidental (12-2-22)	19, vs. Air Force (12-28-22)	
SDSU Biggest Lead Lost	13, vs. Arkansas (11-23-22)	4, at UNLV (12-31-22)	
SDSU Biggest Lead Lost in a Loss	13, vs. Arkansas (11-23-22)		
SDSU Biggest Deficit	21 vs. Arizona (11-22-22)	7, at UNLV (12-31-22)	
SDSU Biggest Deficit Overcome	16 vs. Arizona (11-22-22)	7, at UNLV (12-31-22)	
SDSU Biggest Deficit Overcome in a Victory	10 vs. Brigham Young (11-11-22)	7, at UNLV (12-31-22)	

MISCELLANEOUS STATISTICS

	SDSU Team	Leader		Games With					Double-Doubles-	
SEASON	Points	Rebounds	Assists	10+ Pts	20+Pts	30+Pts	10+Rebs	10+Ast	Point/Reb.	Point/Ast.
Cade Alger										
Aguek Arop			1							
Jared Barnett										
Matt Bradley	6	2	2	7	3					
Triston Broughton										
Tyler Broughton										
Lamont Butler			3	4						
Miles Byrd										
Demarshay Johnson Jr.										
Keshad Johnson		2		4						
Cam Lawin										
Jaedon LeDee	2	3		4	1		1			
Nathan Mensah	1	10		3			2		1	
Micah Parrish	1	1		4						
Elijah Saunders		1								
Adam Seiko	1	1		2	1					
Darrion Trammell	3		12	8	3					
	SDSU Team	Leader		Games With					Double-Doubles-	
CAREER	Points	Rebounds	Assists	10+ Pts	20+Pts	30+Pts	10+Rebs	10+Ast	Point/Reb.	Point/Ast.
Cade Alger										
Aguek Arop		4	4	4						
Jared Barnett										
Matt Bradley	25	17	15	104	38	1	4		4	
Triston Broughton										
T N										
Tyler Broughton										
Lamont Butler	2		7	16						
	2		7	16						
Lamont Butler	2		7	16						
Lamont Butler Miles Byrd	2	8	7	16			2		2	
Lamont Butler Miles Byrd Demarshay Johnson Jr.	2	8					2		2	
Lamont Butler Miles Byrd Demarshay Johnson Jr. Keshad Johnson	2	8			2		2		2	
Lamont Butler Miles Byrd Demarshay Johnson Jr. Keshad Johnson Cam Lawin	1			16	2				2	
Lamont Butler Miles Byrd Demarshay Johnson Jr. Keshad Johnson Cam Lawin Jaedon LeDee	1	3		16	2		1			
Lamont Butler Miles Byrd Demarshay Johnson Jr. Keshad Johnson Cam Lawin Jaedon LeDee Nathan Mensah	1	3		16 12 30			1 17		7	
Lamont Butler Miles Byrd Demarshay Johnson Jr. Keshad Johnson Cam Lawin Jaedon LeDee Nathan Mensah Micah Parrish	1	3 46 1		16 12 30			1 17		7	

SEASON BESTS

DUNKS	Season	Gm. High
Keshad Johnson	12	2
Nathan Mensah		3
Aguek Arop	7	3
Jaedon LeDee		2
Demarshay Johnson Jr		2
Elijah Saunders		2
Miles Byrd		ī
Lamont Butler	ī	i
Matt Bradley		i
TOTAL	42	3

Matt Bradley vs. *Air Force (12-28-22) 27 Matt Bradley at *UNLV (12-31-22) 23 23 23
Matt Bradley at *UNLV (12-31-22)
Matt Bradley vs. Arkansas (11-23-22)
Jaedon LeDee vs. Brigham Young (11-11-22)
Darrion Trammell at *UNLV* (12-31-22)
Darrion Trammell vs. Arizona (11-22-22)
Darrion Trammell vs. Brigham Young (11-11-22)
Adam Seiko vs. Occidental (12-2-22)
Micah Parrish vs. Kennesaw State (12-12-22)
Matt Bradley vs. Troy (12-5-22)
Darrion Trammell vs. UC San Diego (12-20-22)
Nathan Mensah vs. UC Irvine (11-29-22)
Matt Bradley vs. Ohio State (11-21-22)
Darrion Trammell vs. Cal State Fullerton (11-7-22)
Lamont Butler vs. Ohio State (11-21-22)
Micah Parrish vs. Ohio State (11-21-22)15

TOP REBOUNDING PERFORMANCES	
Jaedon LeDee vs. UC San Diego (12-20-22)	12
Nathan Mensah at *UNLV (12-31-22)	11
Nathan Mensah vs. Brigham Young (11-11-22)	10
Nathan Mensah vs. Kennesaw State (12-12-22)	9
Nathan Mensah vs. Troy (12-5-22)	9
Jaedon LeDee vs. Saint Mary's (12-10-22)	
Elijah Saunders vs. Occidental (12-2-22)	8
Nathan Mensah vs. *Air Force (12-28-22)	7
Jaedon LeDee vs. Kennesaw State (12-12-22)	7
Matt Bradley vs. Arkansas (11-23-22)	7
Keshad Johnson vs. Arkansas (11-23-22)	7
Nathan Mensah vs. Arizona (11-22-22)	7

TOP ASSISTS PERFORMANCES	
Matt Bradley vs. Occidental (12-2-22)	8
Miles Byrd vs. Occidental (12-2-22)	6
Lamont Butler at Stanford (11-15-22)	6
Darrion Trammell at Stanford (11-15-22)	6
Lamont Butler vs. Cal State Fullerton (11-7-22)	6
Darrion Trammell at *UNLV (12-31-22)	5
Darrion Trammell vs. *Air Force (12-28-22)	5
Darrion Trammell vs. UC Irvine (11-29-22)	5

TOP 3-POINT FG PERFORMANCES

TOP 3-POINT FG PERFORMANCES	
Matt Bradley vs. *Air Force (12-28-22)	6
Adam Seiko vs. Occidental (12-2-22)	6
Matt Bradley at *UNLV (12-31-22)	5
Darrion Trammell at *UNLV (12-31-22)	4

Darrion Trammell vs. UC San Diego (12-20-22) Matt Bradley vs. Ohio State (11-21-22) Darrion Trammell vs. Cal State Fullerton (11-7-22)	4
TOP STEALS PERFORMANCES	
Lamont Butler vs. Brigham Young (11-11-22)	6
Lamont Butler vs. Kennesaw State (12-12-22)	
Darrion Trammell at Stanford (11-15-22)	
Nathan Mensah vs. Brigham Young (11-11-22)	
Lamont Butler vs. Cal State Fullerton (11-7-22)	
Darrion Trammell at *UNLV (12-31-22)	
Darrion Trammell vs. UC San Diego (12-20-22)	
Lamont Butler vs. UC Irvine (11-29-22)	
Matt Bradley vs. Arkansas (11-23-22)	
Jaedon LeDee vs. Arizona (11-22-22)	
Darrion Trammell (11-22-22)	
Aquek Arop at Stanford (11-15-22)	
Micah Parrish vs. Brigham Young (11-11-22)	
Darrion Trammell vs. Cal State Fullerton (11-7-22)	3
GAMES MISSED	
Cada Alaor	1

GAMES MISSED	
Cade Alger	4
Miles Byrd	5
Triston Broughton	
Tyler Broughton	
Águek Arop	
Darrion Trammell	1
Jared Barnett	1
*f	

- conference game. ^ - conference tournament game. red - career high

SEASON/CAREER HIGHS

#0 • KESHAD JOHNSON

	Season	Career
Points	12 vs. Saint Mary's, 12-10-22	15 vs. Wyoming*, 1-30-21
Rebounds	7 vs. Arkansas, 11-23-22	13 vs. San Jose State*, 2-8-21
Assists	2 - 3x; last: vs. Kennesaw St., 12-12-22	4 vs. UC San Diego, 12-22-21
Steals	1 - 5x; last: vs. Air Force*, 12-28-22	3 - 2x; last: at Colorado State*, 2-4-22
Blocked Shots	1 - 5x; last: vs. Air Force*, 12-28-22	3 - 2x; last: at Nevada*, 3-5-22
Minutes	35:16 vs. Arkansas, 11-23-22	42:06 vs. Fresno State*, 3-3-22
10+ Scoring Games	4 times (2-2)	16 times (14-2)
10+ Rebounding Games		4 times (4-0)
Double-Doubles		2 times (2-0)

#2 • ADAM SEIKO

	Season	Career
Points	20 vs. Occidental, 12-2-22	20 vs. Occidental, 12-2-22
Rebounds	5 vs. Ohio State, 11-21-22	7 at UNLV*, 1-1-22
Assists	1 - 6x; last: vs. Occidental, 12-2-22	5 - 2x; last: vs. San Jose State*, 2-8-21
Steals	2 vs. Troy (12-5-22)	3 vs. Jackson State, 11-27-18
Blocked Shots		1 at New Mexico*, 2-5-19
Minutes	24:54 vs. Air Force*, 12-28-22	38:06 at UNLV*, 1-1-22
20+ Scoring Games	1 time (1-0)	
10+ Scoring Games	2 time (2-0)	11 times (10-1)

#3 • MICAH PARRISH

	Season	Career
Points	19 vs. Kennesaw State, 12-12-22	20 - 3x; last Wright State#, 3-3-22
Rebounds	6 vs. UC San Diego, 12-20-22	12 - 3x; last: at West Virginia#, 11-9-21
Assists	2 - 2x; last: vs. Brigham Young, 11-11-22	4 - 5x; last: at Robert Morris#, 2-11-22
Steals	3 vs. Brigham Young, 11-11-22	4 - 7x; last: vs. IUPUI#, 3-1-22
Blocked Shots	2 vs. UC San Diego, 12-20-22	2 - 5x; last: vs. UC San Diego, 12-20-22
Minutes	28:10 vs. Arkansas, 11-23-22	48:09 at Milwaukee#, 2-20-21
20+ Scoring Games		3 times (1-2)
10+ Scoring Games	4 times (3-1)	37 times (20-17)
10+ Rebounding Games		5 times (0-5)
Double-Doubles		4 times (0-4)

#4 • JARED BARNETT

	Season	Career
Points	3 vs. Occidental, 12-2-22	3 vs. Occidental, 12-2-22
Rebounds	2 vs. Occidental, 12-2-22	2 vs. Occidental, 12-2-22
Assists	2 vs. Kennesaw State, 12-12-22	vs. Kennesaw State, 12-12-22
Steals	1 vs. Occidental, 12-2-22	1 - 6x; last: vs. Occidental, 12-2-22
Blocked Shots		
Minutes	11:13 vs. Occidental, 12-2-22	11:13 vs. Occidental, 12-2-22

#5 • LAMONT BUTLER

	Season	Career
Points	15 vs. Ohio State, 11-21-22	16 - 2x; last vs. Boise State, 3-12-22
Rebounds	4 - 2x; last: vs. Occidental, 12-2-22	6 - 3x; last: vs. Creighton, 3-17-22
Assists	6 - 2x; last: at Stanford, 11-15-22	6 - 3x; last: at Stanford, 11-15-22
Steals	6 vs. Brigham Young, 11-11-22	6 vs. Brigham Young, 11-11-22
Blocked Shots	1 - 2x; last: vs. UC Irvine, 11-29-22	1 - 7x; last: vs. UC Irvine, 11-29-22
Minutes	31:20 vs. Ohio State, 11-21-22	35:16 at San Jose State*, 2-9-22
10+ Scoring Games	4 times (3-1)	16 times (12-4)

#11 • DEMARSHAY JOHNSON JR.

	Season	Career
Points	8 vs. Occidental, 12-2-22	8 vs. Occidental, 12-2-22
Rebounds	3 vs. Occidental, 12-2-22	3 vs. Occidental, 12-2-22
Assists	1 vs. Occidental, 12-2-22	1 vs. Occidental, 12-2-22
Steals		
Blocked Shots	1 vs. Occidental, 12-2-22	1 vs. Occidental, 12-2-22
Minutes	13:54 vs. Occidental, 12-2-22	13:54 vs. Occidental, 12-2-22
10+ Scoring Games		

#12 • DARRION TRAMMELL

	Season	Career
Points	21 - 3x; last: at UNLV*, 12-31-22	39 vs. Abilene Christian+, 3-11-22
Rebounds	6 at UNLV*, 12-31-22	8 vs. Utah Valley+, 1-12-22
Assists	6 at Stanford, 11-15-22	13 vs. Portland+, 12-30-20
Steals	4 at Stanford, 11-15-22	6 - 3x; last: at Stanford, 11-15-22
Blocked Shots	1 vs. Air Force*, 12-28-22	2 vs. CSUN+, 11-30-20
Minutes	35:46 vs. Troy (12-5-22)	41 at Cal Baptist+, 1-17-22
20+ Scoring Games	3 times (2-1)	25 times (14-11)
10+ Scoring Games	8 times (6-2)	57 times (38-19)
10+ Assist Games		1 time (1-0)
Double-Doubles		1 time (1-0)

#13 • JAEDON LeDEE

	Season	Career
Points	23 vs. Brigham Young, 11-11-22	23 vs. Brigham Young, 11-11-22
Rebounds	12 vs. UC San Diego, 12-20-22	12 vs. UC San Diego, 12-20-22
Assists	3 - 3x; last: vs. UC San Diego, 12-20-22	3 - 3x; last: vs. UC San Diego, 12-20-22
Steals	3 vs. Arizona, 11-22-22	3 - 2x; last: vs. Arizona, 11-22-22
Blocked Shots	1 - 3x; last: vs. Air Force*, 12-28-22	4 vs. Purdue Fort Wayne@, 11-11-18
Minutes	28:35 vs. Brigham Young, 11-11-22	24 vs. UC Irvine&, 11-21-19
20+ Scoring Games	1 time (1-0)	2 times (1-1)
10+ Scoring Games	4 times (4-0)	12 times (8-4)
10+ Rebounding Games	1 time (1-0)	1 time (1-0)

#14 • CADE ALGER

	Season	Career
Points	3 - 2x; last: vs. Occidental, 12-2-22	6 vs. Wyoming, 1-30-21
Rebounds	2 vs. Occidental, 12-2-22	2 - 2x; last: vs. Occidental, 12-2-22
Assists		
Steals		1 - 2x; last: vs. Long Beach State, 11-30-21
Blocked Shots		1 vs. UNLV, 1-24-22
Minutes	5:08 vs. Occidental, 12-2-22	5:08 vs. Occidental, 12-2-22
10+ Scoring Games		

#20 • MATT BRADLEY

	Season	Career
Points	27 vs. Air Force*, 12-28-22	30 at Wyoming*, (2-28-22)
Rebounds	7 vs. Arkansas, 11-23-22	10 - 4x; last: vs. Fresno State*, 3-3-22
Assists	8 vs. Occidental, 12-2-22	8 vs. Occidental, 12-2-22
Steals	3 - 2x; last: at UNLV*, 12-31-22	4 vs. Colorado~, 3-13-19
Blocked Shots	2 vs. UC San Diego, 12-20-22	2 - 3x; last: vs. UC San Diego, 12-20-22
Minutes	35:29 - 2x; last: at UNLV*, 12-31-22	42 vs. Washington~, 1-11-20
20+ Scoring Games	3 times (2-1)	38 times (21-17)
10+ Scoring Games	7 times (5-2)	104 times (50-54)
10+ Rebounding Games		4 times (2-2)
Double-Doubles		4 times (2-2)

#21 • MILES BYRD

	Season	Career
Points	8 vs. Occidental, 12-2-22	8 vs. Occidental, 12-2-22
Rebounds	1 - 2x; last: vs. UC San Diego, 12-20-22	1 - 2x; last: vs. UC San Diego, 12-20-22
Assists	6 vs. Occidental, 12-2-22	6 vs. Occidental, 12-2-22
Steals	1 - 2x; last: vs. Kennesaw St., 12-12-22	1 - 2x; last: vs. Kennesaw St., 12-12-2
Blocked Shots		
Minutes	19:35 vs. Occidental, 12-2-22	19:35 vs. Occidental, 12-2-22
10+ Scoring Games		

#25 • ELIJAH SAUNDERS

	Season	Career 6 vs. Kennesaw State, 12-12-22	
Points	6 vs. Kennesaw State, 12-12-22		
Rebounds	8 vs. Occidental, 12-2-22	8 vs. Occidental, 12-2-22	
Assists	3 - 2x; last: vs. Kennesaw St., 12-12-22	3 - 2x; last: vs. Kennesaw St., 12-12-22	
Steals			
Blocked Shots	1 vs. Occidental, 12-2-22	1 vs. Occidental, 12-2-22	
Minutes	24:58 vs. Occidental, 12-2-22	24:58 vs. Occidental, 12-2-22	
10+ Scoring Games	· · · · · · · · · · · · · · · · · · ·		

* - Mountain West game; ^ - Mountain West Tournament game; ~ - at California; # - at Oakland; @ - at Ohio State; + - at Seattle U; & - at TCU

SEASON/CAREER HIGHS

#31 • NATHAN MENSAH

	Season	Career	
Points	18 vs. UC Irvine, 11-29-22	19 vs. UC San Diego, 12-22-21	
Rebounds	11 at UNLV*, 12-31-22	15 at Arizona State, 12-10-20	
Assists	2 vs. Troy (12-5-22)	4 vs. San Jose State*, 3-2-19	
Steals	4 vs. Brigham Young, 11-11-22	5 vs. New Mexico*, 1-31-22	
Blocked Shots	4 vs. Ohio State, 11-21-22	6 vs. Saint Mary's, 12-22-20	
Minutes	30:38 vs. Troy (12-5-22)	34:12 vs. Utah State*, 2-15-22	
10+ Scoring Games	3 times (3-0)	30 times (26-5)	
10+ Rebounding Games 2 time (2-0)		17 times (15-2)	
Double-Doubles 1 time (1-0)		7 times (6-1)	

#33 • AGUEK AROP

	Season	Career 14, at Air Force*, 1-22-21	
Points	12 at UNLV*, 12-31-22		
Rebounds	5 - 2x; last: at UNLV*, 12-31-22	8 - 3x; last: at Colorado State*, 2-4-22	
Assists	4 vs. Saint Mary's, 12-10-22 2	4 vs. Saint Mary's, 12-10-22	
Steals	3 at Stanford, 11-15-22	4 - 2x; last:: at UNLV*, 1-1-22	
Blocked Shots	1 - 2x; last: vs. Saint Mary's, 12-10-22	2 - 8x; last: at Wyoming* (2-28-22)	
Minutes	28:09 vs. Arkansas, 11-23-22	30:34 vs. Creighton, 3-17-22	
10+ Scoring Games	1 time (1-0)	6 times (5-1)	

* - Mountain West game; ^ - Mountain West Tournament game

MISCELLANEOUS STATISTICS

San Diego State's Record When...

Category	2022-23 Season	Dutcher Era	SDSU Streak	Note
lome	Season 8-0	75-9	Won 15	Note SDSU is 31-1 in its last 32, 49-4 in its last 53 and 58-5 in its last 63 home games; 16-game homecourt win streak snapped vs. Boise State (1-22-22)
way	2-0	33-21	Won 4	SDSU is 25-7 in its last 22 road games and 88-50 in its last 138 roading games, rts game human mean mean subar solution (rts 142 147) SDSU is 25-7 in its last 2 road games and 88-50 in its last 138 roading games, zet so and solution (rts 142 147)
leutral	1-3	21-13	Lost 3	Aztecs have won 54 of the last 84 games at neutral sites (54-30); Won four of last nine meetings with AP Top 25 teams
anning First	0.1	01.01	W 0	CDCII 1: 200 EE 1:: 12 Jun 242 manue 1: which to have seen J from 1 and 1 and 1 and 1 and 1 and 2 and 200
coring First pponent Scores First	8-1 3-2	91-21 39-22	Won 3 Won 2	SDSU is 208-55 in its last 263 games in which it has scored first. Last loss: vs. Saint Mary's (12-10-22) SDSU is 28-10 in its last 38 and 110-48 in its last 158 games in which the opponent has scored first
eading at Half	9-1	113-14	Won 6	SDSU is 26-10 m its last 30 and 170-40 m its last 130 games in which the opponent has scored its is SDSU is 44-3 in its last 47; 82-6 in its last 88 and 176-22 in its last 198 games when ahead at half; 142-9 in last 151 at home when leading at half
railing at Half	2-1	15-26	Won 1	SDSU is 20-37 the last 57 times trailing at the half and 45-66 since the start of 10-11
ied at Half	0-1	1-3	Lost 1	SDSU is 8-6 in last 14 games that have been tied at half
		110.0		
.eading with 5:00 Left railing with 5:00 Left	9-1 2-2	<u>119-9</u> 8-31	Won 6 Lost 1	Won 372 of last 386; 164-game win streak snapped vs. Boise (2-27-16); Last loss before 164-game win streak: at WYO (1-9-10); 37-game streak snapped vs. Creighton (3-17-2 SDSU is 15-74 in its last 9; Last wins: vs. UC Irvine (11-29-22), vs. Brigham Young (11-11-22), vs. Fresno State (3-4-22), vs. Arizona State (11-18-21)
lied with 5:00 Left	2-2	3-3	Lost 2	SDSU is 15-74 in its tast 7, Last withs, vs. OC it vite (11-27-22), vs. originalit roong (11-11-22), vs. rrestio state (3-4-22), vs. Arizona state (11-10-21) SDSU is 6-6 in last 12 outinas
n Overtime	0-1	2-2	Lost 2	SDSU is 23-4 in its last 27 in 07; Last loss: vs. Arkansas (11-23-22); Won last nine OT home games
DSU Outrebounds Opp.	9-1	94-11	Won 4	SDSU is 46-2 in its last 48; 63-3 in its last 66; 125-18 in its last 143 and 235-37 in its last 272 games
SU is Outrebounded	2-2	30-32	Lost 2	SDSU is 20-17 in its last 37 and 70-62 in its last 132 games when outrebounded; Last win: at Stanford (11-15-22)
ISU Commits Fewer TOs	<u>9-2</u> 1-1	91-18 27-22	Won 5 Won 1	SDSU is 63-12 in its last 75 and 136-25 in its last 161 when committing fewer turnovers. Last loss: vs. Arkansas (11-23-22) SDSU is 90-56 in its last 146 games when committing more turnovers; Last win: at UNLV (12-31-22)
DSU More FT Attempts	9-1	84-8	Won 7	SDSU is 50-30 in its last 140 guines when commining more controvers, cast with an over (12-31-22) SDSU is 55-3 in its last 58 and 222-33 in its last 257 games in the category. Last loss: vs. Arizona (11-22-22)
pp. More FT Attempts	2-2	42-30	Lost 2	SDSU is 85-61 in its last 146 games in this category. Last win: vs. 0 lios State (11-21-22)
rr				
DSU Shoots Better than Opp.	10-1	111-8	Won 7	SDSU is 29-2 in last 31; 83-4 in last 87; 113-8 in last 121; 273-18 in last 291 with higher FG pct. Last loss: vs. Arkansas (11-23-22)
pp. Shoots Better than SDSU	1-2	18-35	Lost 2	SDSU is 52-83 since the start of '10-11 when the opponent has a higher FG pct.; Last win: vs. Brigham Young (11-11-22)
DSU Shoots 50% or Better	5-0	48-1	Won 36	70-game win streak snapped at California (12-8-18). Have won 93 straight at home when FG pct. >= 50.0 pct. (last loss: UNLV, 1-26-02)
DSU Shoots Between 40-50% DSU Shoots 40% or Less	5-2	60-20 21-22	Won 2	Since March 3, 2010, SDSU is 155-38 overall and 83-10 at home SDSU is 164-31 when shooting 38.9 pct. or better (since Jan. 31, 2015); SDSU is 124-8 since Feb. 22, 2012, at home, when shooting at least 38.9 pct.
DSU Shoots 40% or Less	1-1	21-22	Won 1	SUSU is 104-31 when shooting 38.9 pct. or better (since Jan. 31, 2015); SUSU is 124-8 since Feb. 22, 2012, at home, when shooting at least 38.9 pct.
pp. Shoots 50% or Better	0-1	2-12	Lost 2	Last win: at Air Force (1-22-21)
pp. Shoots Between 40-50%	6-1	43-22	Won 1	Last loss: vs. Saint Mary's (12-10-22); Last win: vs. Air Force (12-28-22)
pp. Shoots 40% or Less	5-1	85-9	Won 4	SDSU is 63-6 in last 69; 294-39 in last 333 times the opponent has shot 40 pct. or less; Last loss: vs. Arkansas (11-23-22)
Opp. Shoots 35% or Less	3-0	40-2	Won 4	Had won 35 straight until vs. Boise State (1-22-22); Prior last loss in the category was at CSU (2-25-17); SDSU 37-1 in last 38 gms. at Viejas dating back to 12-18-15 (GCU)
CU Barah Ordenna Ora	0.0	00.00	W 0	CDCU :: (1.10 :: :). Let 70
OSU Bench Outscores Opp pp. Bench Outscores SDSU	<u>9-2</u> 2-1	82-20 45-22	Won 3 Won 2	SDSU is 61-12 in its last 73 and 209-44 in this category since the beginning of the 2010-11 season; Aztecs are 177-40 in last 217 games SDSU is 101-56 in this category since the beginning of the 2010-11 season
	2-1	TJ-LL	WOII Z	Jobo is tot-so in this kuregory since the beginning of the 2010-11 season
DSU Scores Less Than 60		2-16	Lost 1	SDSU is 25-44 in its last 69 games when scoring less than 60 points; Last win: vs. Fresno State (3-10-22), snapped 9-game losing streak
OSU Scores At Least 60 & Less Than 70	2-1	36-17	Won 1	SDSU is 92-40 in its last 132 games. Last loss:vs. Saint Mary's (12-10-22); 69-3 since March 15, 2019
DSU Scores Between 70-79	4-2	47-7	Won 3	SDSU is 49-7 in last 56, 136-15 in its last 151 when scoring 70-79; 31-game win streak snapped vs. Arizona (11-22-22); 49-3 at home in last 52
DSU Scores Between 80-89	4-0	30-3	Won 23	SDSU is 51-5 in its last 56 games when scoring between 80-89 points
DSU Scores Between 90-99	1-0	14-0	Won 29	The Azters have won 29 straight games and are 39-2 since 1999-2000 when scoring 90+ points
DSU Scores 100+		1-0	Won 27	The Aztecs have won 27 straight games when reaching triple digits. SDSU is 4-0 in games where it has scored 100+ points since the 1999-2000 season.
pp. Scores Less Than 50	1-0	14-1	Won 3	SDSU is 18-1 in last 19; 67-4 in last 71 in this category (losses: at UW, 12-7-14; vs. Wyo., 3-14-15; Little Rock, 11-21-15; vs. Boise 1-22-22)
pp. Scores Less Than 60	6-0	72-7	Won 6	SDSU is 81-7 in its lost 88 games in the category: Last loss: vs. Boise State (3-12-22)
				SDSU is 136-4 the last 140 home games when holding the opponent to 60 points or less (last loss: vs. Boise State, 1-22-22)
pp. Scores Between 50-59	4-0	55-5	Won 4	SDSU is 55-5 in its last 60 games and 95-13 in last 108 games in this category
pp. Scores Between 60-69	3-1	39-9	Won 1	SDSU is 22-3 in last 25 games; 94-31 in the category since the start of 2010-11.
pp. Scores Between 70-79	2-1	18-13	Lost 1	SDSU is 34-34 in its last 68 games when allowing between 70-79 points
pp. Scores Between 80-89	0-1	1-11	Lost 5	SDSU is 3-16 since the beginning of the 2010-11 season in this category.
pp. Scores Between 90-99 pp. Scores 100+		0-3	Lost 3 Lost 9	SDSU snapped a 24-game losing streak in the category by winning at TCU (3-3-12) The Aztecs are 0-3 in this category since the 1999-2000 season.
pp. stores 100+			LUSI 7	The Aziets are 0-3 in this tanegory since the 1777-2000 season.
/earing Black	1-1	41-27	Won 1	SDSU is 27-10 in last 37 and 84-58 in its last 142 in the black uniforms; Last worn at home: vs. Air Force (2-12-22)
Wearing Alternate Black (Red Writin	g)	14-4	Lost 1	Worn at San Diego, vs. Greighton, at GSU, at USU, at WYO, at Fresno State, at UNLY, at UNM, at AFA at Boise State, vs. UNLY, at NEV, at ASU, vs. SMC
learing Red		2-0	Won 3	Aztecs are 17-5 in their last 22 when wearing red since the start of 2010-11; Last worn: vs. Nevada (1-18-20)
learing White	9-1	81-15	Won 5	52-6 in last 58; Last worn on the road at Stanford (11-15-22); Last neutral: vs. Arkansas (11-23-22); 15-game win streak ended vs. Utah State (3-7-20)
Wearing Retro White		3-1	Won 2	Wore vs. USD and vs. No. 2/3 Kansas in 2015-16; vs. Alabama State, Wyoming, Air Force in 2016-17; vs. Georgia and California, USU, CSU in 2017-18
Wearing Retro White Shorts		7-0	Won 7	Debuted vs. Colorado State (1-4-21) SDSU lost to No. 9/9 Syracuse (11-11-12)
/earing Camouflage /earing Pewter Gray			Lost 1 Won 2	Uniforms made its debut vs. USD (12-15-12); Also worn against UNLV (1-16-13), FS (2-9-13), BSU (3-13-13)
learing Turquoise	1-1	6-1	Lost 1	Made its debut vs. Bakersfield (11-20-14); Also vs. SD Christian (11-18-15), vs. Savannah St. (11-28-16), vs. McNeese (11-17-17), vs. Jackson St. (11-27-18),
			2051 1	vs. Tennessee State (11-25-19), vs. UC Ivine (11-27-20), vs. UT Arlington (11-20-21), vs. UC Ivine (11-29-22), vs. Saint Marry's (12-10-22)
n Monday	4-0	11-1	Won 10	Aztecs are 23-3 on Monday since the beginning of 2010-11. Last loss: vs. (1/1) Duke (11-19-18)
n Tuesday	3-1	22-7	Won 2	SDSU is 54-14 in its last 68 games played on Tuesday. Last loss: vs. Arizona (11-22-22)
n Wednesday	1-1	22-7	Won 1	SDSU is 37-11 in last 48 and 67-19 in its last 86 games played on Wednesday
n Thursday n Friday	2-0	17-3 16-5	Lost 1 Won 4	Aztecs played just 42 Thursday games since the start of the 2010-11 season. SDSU is 38-10 in its last 48 games played on the day
n Friday n Saturday	1-1	35-19	Won 4 Won 1	SDSU is 38-10 in its last 18 games played on the day SDSU is 89-43 in its last 132 games played on Saturday. Seven-game win streak snapped vs. UNLV (2-22-20)
n Sunday	1-1	7-1	Won 7	The Aztecs have played only 28 Sunday games since the beginning of the 2010-11 campaign (20-8)
				, por por esta da construir de la c
n November	5-2	30-8	Won 1	SDSU is 64-17 in November since the beginning of the 2010-11 campaign
1 December	6-1	24-8	Won 4	The Aztecs are 68-17 in their last 85 games played in December. Last loss: vs. Saint Mary's (12-10-22)
1 January		28-12	Won 1	SDSU is 56-19 in last 74 and 72-23 in last 95 January games
n February		31-7	Won 2	SDSU is 58-20 in its last 78 games played during the month
n March		17-8	Lost 2	The Aztecs are 63-25 in their last 88 March games