NEVADA WOLF PACK

2022-23 MEN'S BASKETBALL GAME NOTES

9 NCAA TOURNAMENT APPEARANCES **22 CONFERENCE CHAMPIONSHIPS** 16 NBA DRAFT PICKS | 6 ALL-AMERICANS

SCHEDULE (14-3, 4-0 MW)

GAME 18

W, 78-60

Wednesday, Jan. 10 - 8:00 p.m. • Viejas Arena - San Diego, Calif.

NOVEMBER

Utah Tech 7 W, 84-71 **Grand Canyon** W, 59-46 12 15 William Jessup W, 98-54 18 at UT Arlington W, 62-43 W, 75-66 21 # vs. Tulane 22 # vs. Kansas State L, 87-96 (OT) # vs. Akron W, 62-58 23

broadcaster John Ramey.

NEVADA WOLF PACK

14-3 | 4-0 Mountain West

RENO, Nev. - The University of Nevada Men's Basketball team will put their current six-game win streak and unblemished conference record on the line Tuesday evening, as they will travel to face San

Diego State at 8 p.m. Tuesday's contest will be broadcast on CBS Sports. The game will also be carried over the airwaves in Reno on ESPN Radio 94.5

FM and online through the Varsity Network app, featuring the radio call of play-by-play

ALL-TIME SERIES

Series......6-19 Current Streak..... Last Meeting.....L, 78-79 (3/5/2022)Reno, Nev.

SAN DIEGO STATE AZTECS

12-3 | 3-0 Mountain West

STAT COMPARISON	NEV	SDSU
Points per game	73.3	75.5
Points per game allowed	63.9	65.5
Scoring margin	+9.4	+10.1
FG percentage	43.9	45.9
FG percentage allowed	39.7	42.4
3FG percentage	34.8	36.7
3FG percentage allowed	31.8	31.2
FT percentage	79.4	72.9
Rebounds per game	35.1	35.2
Rebounding margin	+0.9	+4.1
Assists per game	13.9	13.6
Assist/Turnover ratio	1.3	1.0
Steals per game	5.9	8.8
Current streak	W6	W5

DECEMBER

Sam Houston

28

3	at Loyola Marymount	L, 52-64
6	at Pepperdine	W, 85-77
10	at Oregon	L, 65-78
14	UC San Diego	W, 64-56
21	Norfolk State	W, 78-66
28	* Boise State	W, 74-72
31	* at Air Force	W, 75-69

JANUARY

	_		
4	*	Colorado State	W, 80-69
7	*	at San Jose State	W, 67-40
		at San Diego State	8 p.m.
		Utah State	8 p.m.
17	*	at Boise State	6 p.m.
		New Mexico	6 p.m.
28	*	at UNLV	7 p.m.
31	*	San Diego State	8 p.m.

FEBRUARY

	_		
3	*	Air Force	8 p.m.
7	*	at New Mexico	8:30 p.m.
10	*	Fresno State	8 p.m.
18	*	at Utah State	5 p.m.
21	*	San Jose State	7 p.m.
24	*	at Fresno State	8 p.m.
27	*	at Wyoming	6 p.m.

MARCH

• **	UNLV		∠ p.n
		 _	

at Mountain West Tournament

Home games in **bold**; All times listed in Pacific * Mountain West contest # Cayman Island Classic (Grand Cayman Island)

PROJ	ECT	ED ST	IAR	$\Pi \ni $	PS
------	-----	-------	------------	------------	----



Jarod Lucas Sr. | 6-4 | G GP/GS PPG **RPG** S 5 17/17 17.0 2.4



Kenan Blackshear Sr. | 6-6 | G

GP/GS PPG **RPG** S В 14.1 24 17/17 4.8



Darrion Williams Fr. | 6-6 | F

GP/GS PPG **RPG** S В 17/14 6.9 7.3 45 26



Tré Coleman Jr. | 6-7 | F

GP/GS PPG **RPG** S В 6.4 3.5 41 17/17 13 14



Will Baker R-Jr. | 7-0 | C

GP/GS PPG **RPG** S Α В 16/16 12.6 4.9 13 6 11

MEDIA COVERAGE

TV	CBSSN Network
Radio	
PxP/Analyst	John Ramey

20	2022-23 NEVADA MEN'S BASKETBALL ROSTER							
#	Name	Yr.	Pos.	Ht.	Wt.	Hometown/Last School		
0	Hunter McIntosh	G	Sr.	6-2	180	Snellville, Ga. (Elon/Greater Atlanta Christian)		
1	Tyler Powell	G/F	So.	6-5	220	Los Angeles, Calif. (Seton Hall/Ribbet Academy)		
2	Jarod Lucas	G	Sr.	6-4	195	Hacienda Heights, Calif. (Oregon State/Los Altos)		
3	Trey Pettigrew	G	Fr.	6-3	175	Chicago, Ill. (Kenwood Academy)		
5	Darrion Williams	F	Fr.	6-6	210	Sacramento, Calif. (Bishop Gorman HS)		
10	Snookey Wigington	G	Fr.	5-8	140	Los Angeles, Calif. (Ribbet Academy)		
11	Nick Davidson	F	R-Fr.	6-9	215	Mission Viejo, Calif. (Mater Dei High School)		
13	Kenan Blackshear	G	Sr.	6-6	215	Orlando, Fla. (FAU/Jones HS)		
14	Tre Coleman	F	Jr.	6-7	185	Jeffersonville, Ind. (Jeffersonville HS)		
20	Daniel Foster	G	Jr.	6-6	215	Melbourne, Australia (Golden State Preparatory School)		
23	Michael Folarin	C	So.	6-11	210 Lond	lon, England (Bella Vista College Preparatory School/Eastern		
						Washington)		
34	John Flannigan	F	Fr.	6-8	175	Concord, Calif. (De La Salle)		
42	K.J. Hymes	F	Sr.	6-10	210	Phoenix, Ariz. (Hillcrest Prep)		
50	Will Baker	C	R-Jr.	7-0	245	Austin, Texas (Texas/Westlake HS)		

NEVADA MEN'S BASKETBALL COACHING STAFF

Head Coach: Steve Alford (Indiana, 1987) - Fourth season at Nevada, 32nd overall

Associate Head Coach: Craig Neal (Georgia Tech, 1988) – Fourth season

Assistant Coach: Kory Barnett (Indiana, 2012) – Fourth season **Assistant Coach:** Bil Duany (Indiana, 2009) – Fourth season

Director of Player Development: Justin Hawkins (UNLV, 2013) – First season **Director of Operations:** Aubrie Warkentien (Arizona, 2012) – Fourth season **Video Coordinator:** Michael Furlong (Hillsdale College, 2015) - First Season

Strength & Conditioning Coach: Matt Eck (Kansas State, 2008 - Nevada, 2010) – 22nd season

Pronunciation Guide

Kenan Blackshear KEE-nin Tré Coleman TRAY K.J. Hymes Hime-zz

Nevada neh-VA-duh (NOT: Neh-VAH-duh; and not UNR or Nevada, Reno for athletics)

PROPER BRANDING

For the purpose of athletics branding, please **<u>DO NOT</u>** refer to the team as Reno, Nevada Reno, or UNR; it is simply "Nevada." When using an abbreviation please use either NV or NEV. The team mascot should be two words, Wolf Pack. Also, pronunciation of the state should be pronounced in the following way: neh-VA-duh.

QUICK FACTS

ABOUT NEVADA
LocationReno, Nev.
Reno/Sparks Population273,516
Enrollment21,657
NicknameWolf Pack (two words)
ColorsNavy Blue and Silver
ConferenceMountain West (MW)
PresidentBrian Sandoval
Athletics Director Stephanie Rempe
SWACasey Stangel
Athletic Dept. Phone775-784-6900
Ticket Office Phone775-348-PACK
WebsiteNevadaWolfPack.com
WebsiteNevadawoiir ack.com
MEN'S BASKETBALL STAFF
Head CoachSteve Alford
Alma MaterIndiana '87
Record at Nevada60-41 (Fourth year)
Career Record
Assoc. Head CoachCraig Neal (Georgia Tech '88)
Asst. Coach Kory Barnett (Indiana '12)
Asst. CoachBil Duany (Indiana '09)
Dir. of Player Development Justin Hawkins (UNLV '13)
Director of Operations Aubrie Warkentien (Arizona'12)
Video CoordinatorMichael Furlong(Hillsdale
College, '15)
COMMUNICATIONS
MBB ContactTrevor Marbut
Emailtmarbut@unr.edu
Cell(843) 422-4752
PROGRAM HISTORY
First Season1913
All-Time Record1,418-1,223
All-Time Conference Record655-521
Conference Tournament Record48-40
NCAA Tournament Appearances 9 (last in 2019)
NCAA Tournament Record6-9
NIT Appearances 5 (last in 2012)
NIT Record5-5
CBI Appearances 3 (last in 2016)
CBI Record5-3
PLAYING IN RENO
ArenaLawlor Events Center
Capacity11,536
Year Built1983
First year for MBB1983-84
Press Row Phone775-784-4404
TEAM INFORMATION
2022-23 Overall Record14-3
2022-23 MW Record4-0
Letterwinners Returning/Lost6/7
Starters Returning/Lost
Newcomers
0

PREVIEW

The Aztecs are the only other unbeaten team in Mountain West play, as sole possession of first place in the conference standings will be on the line Tuesday evening.

The Pack enters Tuesday's contest on a six-game winning streak after earning a dominant 67-40 victory over San José State this past Saturday.

After falling behind 15-7 in the first nine minutes of the contest, Nevada put on a sensational display of basketball for the remainder of the game, completely shutting down the Spartans on defense, as the Pack dominated all aspects of the game over the final 31 minutes of play.

Nick Davidson had arguably the best performance of his young career, scoring a game-high 15 points on 6-12 shooting from the field, in addition to pulling down a career-high nine rebounds, seven of which came on the offensive glass. Davidson logged a career-high 27 minutes of action, and the redshirt freshman finished the contest with a game-high plus/minus of +36.

Davidson earned Mountain West Freshman of the Week honors for his stellar play this past week, after averaging 13.5 points per game on 52.9 percent shooting from the field and 87.5 percent at the free throw line, as well as 6.0 rebounds and 1.0 steals per game across Nevada's wins over Colorado State and San José State.

Fellow freshman Darrion Williams also had an outstanding performance in the Pack's win over the Spartans, scoring nine points and pulling down a game-high 10 rebounds, while also dishing out a game-high four assists and recording two steals.

Williams has now reached double figures in rebounding in six games this season, and he has led Nevada in rebounding in 11 of 17 contests this year. Williams currently ranks fourth in the Mountain West in total rebounds this season (124) and fifth in rebounds per game (7.3 RPG). Williams also ranks eighth in the league in steals per game, averaging 1.5 per contest.

Kenan Blackshear had another all-around superb performance, scoring 11 points, pulling down five rebounds, dishing out three assists, and recording a game-high three steals. The senior has now reached double figures in scoring in eight straight contests, and he has tallied at least three assists in 16 of 17 games this year.

Blackshear continues to rank in the top-15 of the Mountain West in an abundance of statistical categories this season. He is currently second in total assists (81) and assists per game (4.8), eighth in free throw percentage (80.4%), 10th in steals per game (1.4 SPG), and 11th in points per game (14.1 PPG) and minutes per game (31.5 MPG).

Jarod Lucas also reached double figures in scoring for the Pack, putting up 12 points, while hitting two 3-pointers in the contest. The senior guard has reached double figures in scoring in 15 straight games, and in 16 of 17 contests this season for Nevada. Lucas has also hit multiple 3-pointers in 15 games this year.

Lucas continues to pace the Wolf Pack offense in scoring, and he ranks second in the Mountain West in total scoring (289 points), and points per game (17.9 PPG). Lucas is also second in made 3-point field goals (47), third in free throw percentage (86.7%), and fourth in 3-point field goal percentage (38.2%).

MEDIA INFORMATION

SOCIAL MEDIA

Nevada Wolf Pack Athletics Twitter: @NevadaWolfPack Facebook.com/NevadaWolfPack Instagram: NevadaWolfPack

Nevada Men's Basketball Twitter: @NevadaHoops Facebook.com/NevadaMBB Instagram: nevadahoops

ON THE AIR

Head coach Steve Alford will make appearances on the Wolf Pack Coaches Show throughout the season. The show airs live from Legend's Bay Casino in Sparks on ESPN 94.5 FM from 6-7 p.m.

University of Nevada athletics are also featured each week on "Wolf Pack All Access" on KRNV Channel 4 every Sunday night. The show generally airs at 6:30 p.m. (check listings weekly) and is also available later in the week.

POSTGAME INTERVIEWS

Nevada's locker room is closed to the media. Interview requests should be directed to director of communications Trevor Marbut. Head coach Steve Alford and selected players will be available to the media following a 10-minute cooling off period.

For home contests, Nevada will be returning to in-person, postgame press conferences, located in the Lawlor Media Room.

For road contests, postgame pressers will be held virtually, on Zoom. This will remain subject to change, based on mandate and policy updates.

BRAND USAGE

For the purpose of athletics branding, please do not refer to the team as Reno, Nevada Reno or UNR. Also, pronunciation of the state should be stated in the following way: neh-VA-duh. Nevada's bench had one of their best outings of the season in the win over San José State, outscoring the Spartans bench, 27-18. Outside of Davidson, freshman guard Trey Pettigrew and junior guard Daniel Foster also had strong showings.

Pettigrew scored five points on 2-3 shooting from the field in 15 minutes off the bench for the Pack, while finishing the game with a phenomenal plus/minus of +26.

Foster had one his best games of the season, scoring four points, grabbing two rebounds, dishing out two assists, and recording two steals in 19 minutes of playing time.

After limiting the Spartans to just 40 points on an abysmal 33.3 percent shooting from the field and 25 percent from behind the arc, marking one of their best defensive performances of the season, the Pack's defense continues to rank in the top-five of the league in a multitude of categories.

As a team, Nevada ranks second in opponent field goal percentage (39.7%), third in opponent points per game (63.8 PPG), fifth in opponent 3-point field goal percentage (31.8%), fifth in defensive rebounding (27.2 per game), and fifth in turnovers forced (234).

The Pack will face arguably their toughest challenge yet, as they will take on the number 23 ranked team in the country in San Diego State on the road, seeking to earn their seventh consecutive victory, which would mark Nevada's longest winning streak since the 2018-19 season.

Scouting San Diego State

The Aztecs enter Tuesday's contest with an overall record of 12-3, earning marguee victories over Stanford, Ohio State, and UNLV this season.

SDSU is coming off of a road victory over Wyoming, and they are currently on a five-game winning streak.

Their three losses this season have come to Arizona, Arkansas, and Saint Mary's at neutral sites.

The Aztecs have been impressive on both ends of the court this year, as they currently rank fourth in the conference in scoring (75.5 PPG) and sixth in opponent points per game (65.5 PPG). San Diego State has scored the ball at an efficient rate, as they are shooting 45.9 percent from the field and 36.7 percent from behind the arc, while limiting their opponents to just 40 percent shooting from the field and 31.2 percent from three.

The Aztecs have been incredibly dangerous on the offensive glass this season, as they rank fourth in the conference, averaging 10.1 offensive rebounds per game this year.

Individually, San Diego State has eight different players scoring at least 6.1 points per game, as they have an abundance of contributors on offense.

Senior Matt Bradley has led the way for the Aztecs' offense, scoring 13.3 points per game on 37.9 percent shooting from behind the arc, while also pulling down 4.0 rebounds per game.

Fellow senior Darrion Trammell has also been at the forefront of the San Diego State offense, averaging 12.6 points per game on 37.5 percent shooting from

three this season.

Nevada will need to keep the backcourt duo of Bradley and Trammell in check, while having another strong performance on defense and on the glass if they hope to come away with their first victory at Viejas Arena since 1998 on Tuesday night.

DAVIDSON EARNS MOUNTAIN WEST FOTW HONORS

Following a sensational week of play in Nevada's wins over Colorado State and San José State, University of Nevada Men's Basketball player Nick Davidson has been named the Mountain West Freshman of the Week, the league announced Monday.

Davidson averaged 13.5 points per game on 52.9 percent shooting from the field and 87.5 percent from the free throw line, in addition to pulling down 6.0 rebounds per game and tallying 1.0 steals per contest across Nevada's 2-0 week.

In the Pack's 80-69 win over Colorado State, Davidson scored 12 points on 3-5 shooting from the field and 6-7 at the free throw line, pulled down three rebounds, and tallied one steal. 10 of Davidson's 12 points came in the first half, which helped the Pack build a ninepoint halftime advantage. The redshirt freshman forward finished the game with a plus/minus of +9 in 17 minutes of action.

In Nevada's dominant 67-40 road win against San José State, Davidson scored a game-high 15 points on 6-12 shooting from the field, 2-5 from behind the arc, and 1-1 at the free throw line. Davidson also pulled down a career-high nine rebounds, seven of which came on the offensive glass, and he finished the contest with an outstanding plus/minus of +36 in 28 minutes of playing time.

LUCAS AT THE TOP OF THE MW IN SCORING

Jarod Lucas currently ranks seconds in the Mountain West in total points scored and second overall in points per game, averaging 17.0 per contest.

The senior guard is knocking down 38.8 percent of his 3-point attempts and 88.4 percent of his free throw attempts. Both marks are good for third-best in the Mountain West this season.

After scoring 16 points in Nevada's win over Colorado State, the senior has now managed to reach double-figures in scoring in 15 of 16 games this season, and he has made multiple 3-pointers in all but two games this year, including making three or more in 9 contests.

Lucas also ranks first in the conference in both minutes per game (35.1 MPG) and in turnover rate.



Through November 19							
School	MW	Pct.	Overall	Pct.Sti	reak		
Nevada	4-0	1.000	14-3	.824	W6		
San Diego State	3-0	1.000	12-3	.800	W5		
Utah State	2-1	.667	13-3	.812	L1		
Boise State	2-1	.667	12-4	.750	W2		
New Mexico	2-2	.500	14-2	.875	L2		
San José State	2-2	.500	11-6	.647	L2		
Fresno State	2-2	.500	6-9	.400	L1		
UNLV	1-2	.333	12-3	.800	W1		
Colorado State	1-3	.250	9-8	.529	W1		
Air Force	0-3	.000	9-7	.562	L3		
Wyoming	0-3	.000	5-10	.333	L5		

AROUND THE MOUNTAIN WEST (times in PST)

Tuesday, January 10

Air Force vs Colorado State6 p.m.Fresno State vs San José State6 p.m.Wyoming vs Utah State8:30 p.m.

Wednesday, January 11

Boise State vs UNLV 8 p.m.

2022-23 STATISTICAL RANKINGS Actual MW NCAA

	Actual	141 44	INCAA
Scoring Offense	73.2	6	151
Scoring Defense	63.8	3	51
Field Goal Pct.	43.9	10	213
Field Goal Pct. Defense	39.7	2	38
3-Pt FG Pct.	34.8	6	136
3-Pt FG Pct. Defense	31.8	5	118
Free Throw Pct.	79.4	1	7
Rebounds per game	35.1	7	202
Assists per game	13.9	6	143
Steals per game	5.9	6	248
Turnover Margin	+2.3	5	74

NEVADA WHEN...

	2022-23	MW	Under
			Alford
Playing at HOME	8-0	0-0	37-12
Playing on the ROAD	4-2	0-0	14-25
Playing on a NEUTRAL court	2-1	0-0	12-5
Leading at halftime	9-1	0-0	47-12
Trailing at halftime	4-1	0-0	14-28
Tied at halftime	1-1	0-0	1-2
the Wolf Pack			
Shoots 50% or higher	3-1	0-0	22-5
Shoots less than 50%	9-2	0-0	38-37
Shoots better than opponent	9-0	0-0	53-8
Shoots worse than opponent	2-3	0-0	6-33
Shoots same as opponent	0-0	0-0	0-0
shoots sume as opponent			0 0
the opponent			
Shoots 50% or higher	0.1	0.0	1 11
Shoots less than 50%	0-1 14-2	0-0	1-14 61-28
Shoots less than 50%	14-2	0-0	61-28
the Wolf Pack scores			
Under 70 points	5-2	0-0	11-25
70-79 points	5-0	0-0	23-14
80-89 points	3-1	0-0	19-2
90-99 points	1-0	0-0	8-1
100+ points	0-0	0-0	1-0
More bench pts than opp.	6-2	0-0	29-19
Fewer or same bench pts than opp.	8-1	0-0	33-23
rewer or same bench pts than opp.	0-1	0-0	33-23
14 - 1 11			
the Wolf Pack allows			
Under 70 points	11-1	0-0	40-9
70-79 points	3-1	0-0	19-19
80-89 points	0-0	0-0	3-8
90-99 points	0-1	0-0	0-5
100+ points	0-0	0-0	0-1
reor points			٠.
Game decided			
By five points or less	2-0	0-0	12-13
	4-1	0-0	
By 10 points or less			14-13
By 19 points or less	6-2	0-0	26-8
By 20 points or more	2-0	0-0	10-8
In overtime	0-1	0-0	1-1
Making more FGs than opponent	9-0	0-0	53-10
Making fewer FGs than opponent	: 5-3	0-0	7-30
FGs are equal	0-0	0-0	2-2
Making more 3s than opponent	8-2	0-0	35-15
Making fewer 3s than opponent	5-1	0-0	25-22
3s are equal	1-0	0-0	2-5
Making more FTs than opponent	13-2	0-0	38-14
Making fewer FTs than opponent		0-0	24-23
FTs are equal	0-1	0-0	0-5
Out-rebounding opponent	10-0	0-0	44-11
Out-rebounded	3-3	0-0	16-29
Rebounds are even	1-0	0-0	2-2
Committing fewer turnovers	9-3	0-0	32-16
Committing more turnovers	4-0	0-0	26-22
Turnovers are even	1-0	0-0	4-4
Playing in the month of			
November	7-1	0-0	19-8
December	5-2	0-0	14-8
January	2-0	0-0	14-12
February	0-0	0-0	12-10
March	0-0	0-0	3-4
march	J U	0 0	J 7

PACK AT THE TOP OF THE COUNTRY IN FREE THROW PERCENTAGE

Nevada has been phenomenal at the free throw line all season, and they currently rank first in the conference and seventh in the country in free throw percentage (79.4%).

The Pack have four different players that hold a clip of 80 percent or better from the line this season, and seven different players who are shooting 70 percent or better.

Nevada also ranks second in the nation in total free throw makes and 13th in total attempts.

BLACKSHEAR THRIVING AT POINT GUARD

Senior guard Kenan Blackshear made the full-time transition to point guard ahead of this season, and has excelled in the role thus far.

Blackshear scored 20 points on 7-9 shooting against Boise State, including scoring the game-winning layup with three seconds remaining.

Blackshear had another strong performance against Air Force by scoring 14 points, pulling down four rebonds, dishing out four assists, and tallying two steals.

Earlier this season, Blackshear recorded the first triple-double by a Nevada player since 1979, and just the 6th triple-double in program history earlier this year against William Jessup.

Blackshear currently ranks second in the conference total assists and assists per game.

Blackshear also ranks second on the team in scoring at 14.1 points per game, and second in both rebounding (4.8 rpg) and steals (1.4 spg).

WILLIAMS CONTINUES TO DOMINATE THE GLASS

Freshman forward Darrion Williams has been outstanding on the glass all season for Nevada, as he currently ranks sixth in the entire Mountain West in rebounds per game (7.1 RPG) and third in total rebounds.

Williams has reached double figures in rebounding in 6 of 13 games this season, and has led Nevada in rebounding in 11 of 17 contests this year.

Williams ranks first out of all freshmen in the conference in rebounds and steals per game.


TV/RADIO ROSTER













































HEAD COACH STEVE ALFORD



STEVE ALFORD FOURTH SEASON

Head Coach

Hometown: New Castle, Ind.

Birthdate: Nov. 23, 1964 in Franklin, Ind.

Family: Wife – Tanya

Sons – Kory & Bryce Daughter – Kayla

Education: Indiana, 1987

Playing Career:

1983-87 – Indiana University

1987-91 - NBA (Dallas, Golden State)

Honors:

2009, 2010, 2013 Mountain West Coach of the Year 1993, 1994, 1995 Heartland Conference Coach of the Year

NCAA Champion, All-American, and Olympic Gold Medalist Steve Alford enters his fourth season leading the Wolf Pack in 2022-23, and his 32nd season overall as a head coach, boasting a career record of 635-338 (.653).

Over his three seasons at the Wolf Pack helm, Alford has mentored two Mountain West Newcomers of the Year (Jalen Harris, 2019-20; Grant Sherfield, 2020-21), a Mountain West Sixth Man of the Year (Nisré Zouzoua, 2019-20), and six All-Mountain West selections, including first-teamers Harris and Sherfield.

Alford has also bolstered Lawlor Events Center's reputation as one of the most formidable arenas in the country, with records of 29-12 overall, and 21-8 against Mountain West competition, in Reno.

The 2020-21 campaign showcased Alford's ability to tap the full potential of his roster. Entering the season returning just 20 percent of the scoring output from the previous year's team, Alford's young Wolf Pack squad opened up by capturing the Golden Window Classic title, highlighted by a last-second victory over Nebraska on the Cornhuskers' home court.

Nevada would navigate the challenges and turns of a season operating under the increased safety protocols as a result of the COVID-19 pandemic, going 16-10 overall and reaching the Mountain West Championship semifinals.

Sherfield, an offseason transfer from Wichita State, was named the season's Mountain West Newcomer of the Year as well as to the All-Mountain West First Team, while fellow guard Desmond Cambridge, Jr., in his debut season with the Pack after transferring from Brown, earned a spot on the Third Team.

Sherfield paced the Mountain West in assists (158 total and 6.08 apg) and steals (42 total and 1.62 per game), while finishing second in scoring (18.6 ppg) and assist-to-turnover ratio (2.16), and third in free-throw percentage (85.5 percent). He was also in the conference's top 10 in field-goal percentage (43.3 percent, eighth).

Cambridge, Jr. scored in double figures in 20 of 26 games, including eight 20-point performances and a season-high 31 points in the Mountain West Tournament guarterfinal win over Boise State.

He averaged 16.4 points a game, fifth-best in the Mountain West, and also ranked in the top 10 in 3-point field-goal percentage (34.8, fourth), 3-pointers made (69, third), and field-goal percentage (40.9, 10th).

The 2019-20 campaign was highlighted by Alford winning his 600th-career game Jan. 25, 2020, when Nevada defeated New Mexico 96-74 at Lawlor Events Center. The win made him, at the time, the 16th active NCAA Division I coach to reach the 600-win mark.

Alford became the first coach to win two Paradise Jam titles as the Pack swept the field, winning all three games by double figures in the U.S. Virgin Islands. In 2012, he led his New Mexico squad to the title. Junior Jalen Harris was the MVP and was joined on the All-Tournment Team by

Jazz Johnson.

Four members of Alford's first Nevada team garnered postseason honors led by Harris. Harris was named to the NABC and USBWA all-district teams after leading the Mountain West in scoring at 21.6 points per game. He was also a Mountain West coaches and media first team selection. Three times he was named the Mountain West Player of the Week, and on Feb. 9 was the Oscar Robertson Player of the Week. He scored 30 or more points six times including becoming the first Pack player with four-consecutive games of 30 or more points.

Johnson was named to the Mountain West coaches second team and media third team. Senior Nizre Zouzoua was the Mountain West Sixth Man of the Year as selected by the coaches and media. Johnson earned the Sixth Man of the Year honor in 2019. Another of the Pack seniors, Lindsey Drew, was named the Mountain West All-Defensive team for the second time in his career and was an honorable mention pick by the coaches and media. He was named the Mountain West Player of the Week the first week of the season.

On April 11, 2019 University of Nevada director of athletics Doug Knuth announced the hiring of Alford as the head coach of the nationally-ranked Wolf Pack men's basketball program.

Alford, a highly successful coach with 11 NCAA Tournament berths and four Sweet 16 appearances, signed a 10-year deal to lead Nevada.

Alford is the 19th coach in the history of the Nevada program. Alford has a career record of 635-337 (.655) in 30-plus seasons as a collegiate head coach and is 557-307 (.647) in 27-plus seasons as a Division I head coach. Over his 26 previous seasons as a Division I head coach, Alford's teams have averaged 21 wins per year with only two losing seasons.

Alford is no stranger to the Mountain West, having coached New Mexico to four Mountain West regular season titles and two Mountain West Tournament championships, with six postseason appearances in his six seasons in Albuquerque. With Alford now coaching the Wolf Pack, seven of the last 13 Mountain West championships have been won by Nevada, or Nevada's current coach.

Alford joined the Wolf Pack after five-plus seasons at UCLA, where he led the Bruins to four NCAA Tournament appearances, three Sweet 16s (2014, 2015 and 2017), and the 2014 Pac-12 Tournament title. During his tenure at UCLA, he posted a record of 124-63.

Nevada is Alford's fifth Division I head coaching job after making stops at Missouri State (1995-1999), Iowa (1999-2007), New Mexico (2007-2013), and UCLA (2013-2018). He began his collegiate coaching career at Division III Manchester College (1991-1995) and led the team to a runner-up national finish in 1995 as the squad ended the year 31-1.

In each of his previous coaching jobs he led his teams to NCAA Tournament victories, making 14 tournament appearances overall (11 at the Division I level, three at Division III). In addition to leading UCLA to three Sweet 16 appearances, he guided Missouri State to its first Sweet

HEAD COACH STEVE ALFORD

16 in 1999. Seven times he has led squads to the National Invitation Tournament.

A proven winner, Alford's teams have won eight conference tournaments: the Big 10 twice (2001, 2006), the Mountain West twice (2012, 2013), Pac-12 (2014) and the Indiana Collegiate Conference (1993, 1994, 1995) thrice during his time at Manchester.

No stranger to the Mountain West, Alford led New Mexico to four regular season and two tournament titles in six seasons as the Lobos head coach. In 2009, 2010 and 2013 he was named the Mountain West Coach of the Year. He posted a record of 155-52 at New Mexico and was 68-26 in conference play. Three of his New Mexico players; JR Giddens (2008), Darington Hobson (2010) and Kendal Williams (2013) were named Mountain West Player of the Year. The Lobos 30 wins in 2012 and 29 in 2013 are the two highest win totals in program history. The 2012 and 2013 teams secured No. 3 seeds in the NCAA Tournament, which tied New Mexico's record for highest-seeded team.

In 15 seasons he has led his teams to 20 or more wins, and thrice to 30 or more victories. His 2016-17 UCLA squad posted a 31-5 record with the 28 regular-season victories tying the Bruins' record for wins.

During his UCLA tenure he coached 11 NBA Draft picks, including seven first-rounders: Zach Lavine, Jordan Adams, and Kyle Anderson (2014), Kevon Looney (2015), Lonzo Ball and TJ Leaf (2017), and Aaron Holiday (2018). While at New Mexico, JR Giddens and Tony Snell were first-round NBA picks.

At Manchester College, Alford earned conference coach of the year honors three times. The 1994-95 team was inducted into the school's hall of fame and in 1999 Alford was inducted into the Manchester Hall of Fame.

As a college senior Alford led Indiana to the 1987 NCAA Championship. Playing his Hoosier career under legendary head coach Bob Knight, the 1983 Indiana Mr. Basketball was a two-time consensus NCAA All-American (1986-87), a three-time selection to the All-Big Ten First Team, and the Big Ten MVP in 1987. He ended his collegiate career as Indiana's all-time leading scorer, with 2,438 points, and ranks second in the Hoosier record book through the 2020-21 season.

At the 1984 Olympic Games in Los Angeles, Alford earned gold with the United States team coached by Knight, which was also the last United States' amateur team to win Olympic Gold.

Against France Aug. 3, 1984, Alford set the USA Basketball Olympic single-game record for field-goal percentage, going a perfect 8-for-8 from the field.

In 1997 he was inducted into the Indiana University Hall of Fame and in 2001 was one 15 players named to Indiana's All-Century team.

Following his career at Indiana he was selected 26th overall in 1987 NBA Draft by the Dallas Mavericks. He played four years from 1987-1991 in the NBA for Dallas and Golden State.

He is married to the former Tanya Frost. The couple has two sons Kory and Bryce and a daughter Kayla.

Collegiate Coach	ing Record			
College	Year	Overall Record	Conference Record/Finish	Postseason
Manchester	1991-92	4-16	3-11 (Heartland-T6th)	
Manchester	1992-93	20-8	7-5 (Heartland-T2nd)	NCAA III Trny - First Round (0-1)
Manchester	1993-94	23-4	10-2 (Heartland-1st)	NCAA III Trny - First Round (0-1)
Manchester	1994-95	31-1	12-0 (Heartland-1st)	NCAA III Trny - Runner-up (5-1)
Missouri State	1995-96	16-12	11-7 (Missouri Valley-4th)	
Missouri State	1996-97	24-9	12-6 (Missouri Valley-T2nd)	NIT First Round (0-1)
Missouri State	1997-98	16-16	11-7 (Missouri Valley-T3rd)	
Missouri State	1998-99	22-11	11-7 (Missouri Valley-T2nd)	NCAA Sweet 16 (2-1)
lowa	1999-00	14-16	6-10 (Big Ten-T7th)	
lowa	2000-01	23-12	7-9 (Big Ten-T6th/Big Ten Trny Champs)	NCAA Second Round (1-1)
lowa	2001-02	19-16	5-11 (Big Ten-T8th)	NIT First Round (0-1)
lowa	2002-03	17-14	7-9 (Big Ten-T8th)	NIT Second Round (2-1)
lowa	2003-04	16-13	9-7 (Big Ten-4th)	NIT First Round (0-1)
lowa	2004-05	21-12	7-9 (Big Ten-7th)	NCAA First Round (0-1)
lowa	2005-06	25-9	11-5 (Big Ten-T2nd/Big Ten Trny Champs)	NCAA First Round (0-1)
lowa	2006-07	17-14	9-7 (Big Ten-4th)	
New Mexico	2007-08	24-9	11-5 (Mountain West-3rd)	NIT First Round (0-1)
New Mexico	2008-09	22-12	12-4 (Mountain West-T1st)	NIT Second Round (1-1)
New Mexico	2009-10	30-5	14-2 (Mountain West-1st)	NCAA Second Round (1-1)
New Mexico	2010-11	22-13	8-8 (Mountain West-5th)	NIT Second Round (1-1)
New Mexico	2011-12	28-7	10-4 (Mountain West-T1st/MW Trny Champs)	NCAA Second Round (1-1)
New Mexico	2012-13	29-6	13-3 (Mountain West-1st/MW Trny Champs)	NCAA First Round (0-1)
UCLA	2013-14	28-9	12-6 (Pac-12-2nd/Pac-12 Trny Champs)	NCAA Sweet 16 (2-1)
UCLA	2014-15	22-14	11-7 (Pac-12-4th)	NCAA Sweet 16 (2-1)
UCLA	2015-16	15-17	6-12 (Pac-12-10th)	
UCLA	2016-17	31-5	15-3 (Pac-12-3rd)	NCAA Sweet 16 (2-1)
UCLA	2017-18	21-12	11-7 (Pac-12-T3rd)	NCAA First Round (0-1)
UCLA	2018	7-6	n/a	
Nevada	2019-20	19-12	12-6 (Mountain West -T2nd)	
Nevada	2020-21	16-10	10-7 (Mountain West - 5th)	
Nevada	2021-22	13-18	6-12 (Mountain West - 8th)	
Nevada	2022-23	14-3	4-0	
Totals (32 years)	1991-Pres.	657-341	293-198	14 NCAA Tournaments (11 at NCAA I level)

WINNINGEST ACTIVE DI COACHES

ACTIVE I Rank	OIVISION I COACHES WIN TOTALS Coach	Current School	Overall Record
1	Jim Boeheim	Syracuse	1,005-430
2	Bob Huggins	West Virginia	925-400
3	Cliff Ellis	Coastal Carolina	899-554
4	John Calipari	Kentucky	775-241
5	Bill Self	Kansas	765-229
6	Rick Barnes	Tennessee	763-396
7	Dana Altman	Oregon	715-373
8	Kelvin Sampson	Houston	708-342
9	Jim Larranaga	Miami	706-476
10	Rick Pitino	lona	690-284
11	Tom Izzo	Michigan State	673-272
12	Mark Few	Gonzaga	666-132
13	Greg Kampe	Oakland	659-506
14	Steve Alford	Nevada	656-341
15	Bruce Pearl	Auburn	636-244

Hunter McIntosh Senior | 6-2 | 180 | G | Snellville, GA.



2022-23 SEASON HIGHS

Points	-
FG Made	-
FG Att.	-
3Pt. FG Made	-
3Pt. FG Att.	-
FT Made	-
FT Att.	-
Rebounds	-
Assists	-
Steals	-
Blocks	-
Minutes	-

CAREER HIGHS Points 30, at UD (1/31/21) FG Made 9, at UD (1/31/21) FG Att. 22, vs UD (2/17/22) **3Pt. FG Made** 6, 5x, last vs JMU (1/17/22) 3Pt. FG Att. 12, 2x, last at W&M (1/29/22) FT Made 9, at JMU (03/07/21) FT Att. 11, at JMU (03/07/21) 9, at JMU (03/07/21) Rebounds Assists 10, vs. JMU (01/25/20) **Steals** 3, 4x, last at CofC (01/09/22) Blocks 1, vs Campbell (12/16/20) Minutes 39, at JMU (12/15/21)

PLAYER NOTES

Transferred from Elon after appearing in and starting 85 games across three seasons for the Phoenix. Holds career averages of 13.2 points, 3.0 rebounds, and 2.8 assists per game on 38 percent shooting behind the arc and 81.4 percent from the free-throw line. In 2021-22, he started all 32 games for Elon, amassing season averages of 13.3 points, 2.8 assists, and 2.6 rebounds. In the 2020-21 season, he earned Second Team All-CAA honors in addition to being named to the CAA All-Tournament Team. He was also named the CAA Rookie of The Year his freshman season.

McIntosh's Career Statistics

				Field G	oals	3-Point		F-Throws			Rebo	unds			Scoring					
SEASON	TEAM	GP-GS	MIN/AVG	FG-FGA	FG%	3FG-3FGA	3FG%	FT-FTA	FT%	OFF	DEF	TOT	AVG	PF-FO	Α	то	BLK	STL	PTS	AVG
2019-20	Elon	34-34	1091/32.1	131-314	.417	80-198	.404	57-75	.760	13	99	112	3.3	92-5	103	62	0	26	399	11.7
2020-21	Elon	19-19	628/33.1	97-248	.391	52-147	.354	52-58	.897	13	48	61	3.2	43-3	44	40	1	13	298	15.7
2021-22	Elon	32-32	1057/33.0	145-378	.384	87-231	.377	49-61	.803	7	77	84	2.6	82-2	90	78	0	20	426	13.3
TOTAL FOR	Nevada	0-0	0/0.0	0-0	.000	0-0	.000	0-0	.000	0	0	0	0.0	0-0	0	0	0	0	0	0.0

Tyler Powell Sophomore | 6-5 | 220 | G/F | Los Angeles, Calif.



2022-23 SEASON HIGHS

Points	10, vs Pepperdine (12/6/22)
FG Made	4, vs Pepperdine (12/6/22)
FG Att.	4, 2x, last vs Pepperdine (12/6/22)
3Pt. FG Made	2, 2x, last vs Boise St. (12/28/22)
3Pt. FG Att.	4, vs Boise St. (12/28/22)
FT Made	2, vs Kansas State (11/22/22)
FT Att.	2, 2x, last vs Kansas St. (11/22/22)
Rebounds	6, vs Pepperdine (12/6/22)
Assists	2, vs Norfolk State (12/21/22)
Steals	2, vs Utah Tech (11/7/22)
Blocks	1, vs UT Arlington (11/18/22)
Minutes	21, vs Utah Tech (11/7/22)

Points	10, vs Pepperdine (12/6/22)
FG Made	4, vs Pepperdine (12/6/22)
FG Att.	4, 2x, last vs Pepperdine (12/6/22)
3Pt. FG Made	2, 2x, last vs Boise St. (12/28/22)
3Pt. FG Att.	4, vs Boise St. (12/28/22)
FT Made	2, vs Kansas State (11/22/22)
FT Att.	2, 2x, last vs Kansas St. (11/22/22)
Rebounds	6, vs Pepperdine (12/6/22)
Assists	2. vs Norfolk State (12/21/22)

2, vs Utah Tech (11/7/22) 1, 2x, last vs UT Arlington (11/18/22)

21, vs Utah Tech (11/7/22)

CAREER HIGHS

Steals

Blocks Minutes

PLAYER NOTES

Transferred to Nevada after playing his freshman season at Seton Hall. Appeared in eight games for the Pirates throughout the 2021-22 season. He scored three points and recorded one steal in his first collegiate appearance. He played a season-high eight minutes in Seton Hall's NCAA Tournament game against TCU, grabbing two rebounds and collecting one block.

#1 POWELL, Tyler

				Tot	al	3-Point	ers	Free th	irows	!	Rebo	und	8							
Opponent	Date	GS	MIN	FG-FGA	PCT	3FG-3FGA	PCT	FT-FTA	PCT	OFF	DEF	TOT	AVG	PF	Α	TO	BLK	STL	PTS	AVG
Utah Tech	11/07/2022		21:13	0-2	.000	0-1	.000	0-0	.000	0	1	1	1.0	1	1	0	0	2	0	0.0
Grand Canyon	11/12/2022		05:51	0-1	.000	0-1	.000	0-0	.000	0	2	2	1.5	0	0	0	0	0	0	0.0
William Jessup	11/15/2022		15:24	1-4	.250	0-1	.000	0-0	.000	1	0	1	1.3	2	1	0	0	0	2	0.7
at UT Arlington	11/18/2022		14:29	1-3	.333	1-2	.500	0-0	.000	1	1	2	1.5	1	1	0	1	0	3	1.3
vs Tulane	11/21/2022		06:05	0-1	.000	0-1	.000	1-2	.500	0	1	1	1.4	1	0	1	0	0	1	1.2
vs Kansas St.	11/22/2022		10:49	2-2	1.000	1-1	1.000	2-2	1.000	2	0	2	1.5	1	0	0	0	0	7	2.2
vs Akron	11/23/2022		08:10	0-1	.000	0-1	.000	0-0	.000	0	0	0	1.3	1	0	0	0	0	0	1.9
Sam Houston	11/28/2022		12:33	0-2	.000	0-1	.000	0-0	.000	0	0	0	1.1	3	0	2	0	0	0	1.6
at LMU (CA)	12/03/2022		08:01	1-2	.500	1-1	1.000	0-0	.000	0	0	0	1.0	1	0	0	0	0	3	1.8
at Pepperdine	12/06/2022		11:54	4-4	1.000	2-2	1.000	0-1	.000	1	5	6	1.5	1	0	0	0	0	10	2.6
at Oregon	12/10/2022		11:43	1-4	.250	1-3	.333	0-0	.000	0	0	0	1.4	1	0	0	0	0	3	2.6
UC San Diego	12/14/2022		18:20	0-2	.000	0-1	.000	0-2	.000	0	1	1	1.3	2	0	1	0	1	0	2.4
Norfolk St.	12/21/2022		11:27	0-2	.000	0-2	.000	0-0	.000	0	1	1	1.3	0	2	1	0	0	0	2.2
Boise St.	12/28/2022		10:23	3-5	.600	2-4	.500	0-0	.000	0	0	0	1.2	1	0	0	0	0	8	2.6
at Air Force	12/31/2022		07:56	0-1	.000	0-1	.000	0-0	.000	0	2	2	1.3	2	1	2	0	0	0	2.5
Colorado St.	01/04/2023		11:11	2-2	1.000	1-1	1.000	0-0	.000	0	3	3	1.4	2	1	0	0	0	5	2.6
at San Jose St.	01/07/2023		06:27	1-5	.200	1-3	.333	0-0	.000	1	1	2	1.4	0	1	0	0	0	3	2.6
Totals		0	191:57	16-43	.372	10-27	.370	3-7	.429	6	18	24	1.4	20	8	7	1	3	45	2.6

Mayer Average:

Games Played	Minutes/ game	Points/ game	FG Pct	3FG Pct	FT Pct	Rebounds/ game	Assists/ game	Turnovers/ game	Assist/Turnover ratio	Steals/ game	Blocks/ game
17	11.3	2.6	37.2	97.8	42.9	14	ā. 5	0.4	1.1	0.2	0.1

Powell's Career Statistics

				Field G	ioals	3-Poi	nt	F-Thr	ows	ı	Rebo	unds	3						Sco	ring
SEASON	TEAM	GP-GS	MIN/AVG	FG-FGA	FG%	3FG-3FGA	3FG%	FT-FTA	FT%	OFF	DEF	тот	AVG	PF-FO	A ·	ГО В	BLK S	STL	PTS	AVG
2021-22	SHU	12-0	45/3.8	2-4	.500	2-4	.500	0-0	.000	0	8	8	0.7	3-0	1	1	1	1	6	0.5
2022-23	Nevada	17-0	192/11.3	16-43	.372	10-27	.370	3-7	.429	6	18	24	1.4	20-0	8	7	1	3	45	2.6
TOTAL FO	R Nevada	17-0	192/11.3	16-43	.372	10-27	.370	3-7	.429	6	18	24	1.4	20-0	8	7	1	3	45	2.6
TOT	ΓAL	29-0	237/8.2	18-47	.383	12-31	.387	3-7	.429	6	26	32	1.1	23-0	9	8	2	4	51	1.8

ر

Jarod Lucas Senior | 6-4 | 195 | G | Hacienda Heights, Calif.



2022-23 SEASON HIGHS

Points	28, vs Air Force (12/31/22)
FG Made	7, 2x, last vs Air Force (12/31/22)
FG Att.	17, vs Utah Tech (11/7/22)
3Pt. FG Made	5, vs William Jessup (11/15/22)
3Pt. FG Att.	13, vs Norfolk State (12/21/22)
FT Made	11, 2x, last vs Air Force (12/31/22)
FT Att.	12, 2x, last vs Air Force (12/31/22)
Rebounds	6, vs Tulane (11/21/22)
Assists	4, vs Colorado State (1/4/23)
Steals	1, 3x, last vs Pepperdine (12/6/22)
Blocks	-
Minutes	39, vs Kansas State (11/22/22)

CAREER HIGHS

Points	28, vs Air Force (12/31/22)
FG Made	9, at USC (01/13/22)
FG Att.	17, vs Utah Tech (11/7/22)
3Pt. FG Made	6, at USC (01/13/22)
3Pt. FG Att.	13, vs Norfolk State (12/21/22)
FT Made	11, 2x, last vs Air Force (12/31/22)
FT Att.	12, 2x, last vs Air Force (12/31/22)
Rebounds	6, 9x, last vs Tulane (11/21/22)
Assists	4, 3x, last vs Colorado State (1/4/23)
Steals	3, 5x, last vs Stanford (02/12/22)
Blocks	1, vs Portland State (12/22/20)
Minutes	43, vs Wash. State (02/28/22)

PLAYER NOTES

Transferred to Nevada this past offseason following three stellar years playing for Oregon State. Appeared in 95 games with 54 starts across three seasons with the Beavers, amassing career averages of 10.3 points, and 1.8 rebounds on 38 percent shooting from three and 88.2 percent from the free-throw line. Averaged a career-high 13.5 points on 41.5 percent shooting from the field and 38.6 percent from three. Was the second leading scorer during Oregon State's run to the Elite Eight in 2020-21.

#2 LUCAS, Jarod

				Tota	al	3-Pointe	ers	Free t	hrows		Rebo	unds	S							
Opponent	Date	GS	MIN	FG-FGA	PCT	3FG-3FGA	PCT	FT-FTA	PCT	OFF	DEF	тот	AVG	PF	Α	то	BLK	STL	PTS	AVG
Utah Tech	11/07/2022	*	37:09	4-17	.235	2-9	.222	7-7	1.000	0	1	1	1.0	0	3	1	0	0	17	17.0
Grand Canyon	11/12/2022	*	33:00	2-9	.222	1-3	.333	4-4	1.000	0	3	3	2.0	1	1	0	0	0	9	13.0
William Jessup	11/15/2022	*	28:30	6-12	.500	5-10	.500	2-2	1.000	0	2	2	2.0	0	1	1	0	0	19	15.0
at UT Arlington	11/18/2022	*	33:53	7-16	.438	2-7	.286	2-5	.400	0	4	4	2.5	1	2	3	0	0	18	15.8
vs Tulane	11/21/2022	*	36:09	4-13	.308	3-7	.429	11-12	.917	0	6	6	3.2	0	3	0	0	0	22	17.0
vs Kansas St.	11/22/2022	*	38:35	6-12	.500	4-9	.444	4-5	.800	0	2	2	3.0	1	1	1	0	0	20	17.5
vs Akron	11/23/2022	*	32:51	5-15	.333	4-9	.444	2-2	1.000	0	1	1	2.7	1	1	1	0	0	16	17.3
Sam Houston	11/28/2022	*	38:33	4-7	.571	2-3	.667	6-6	1.000	0	2	2	2.6	0	1	0	0	1	16	17.1
at LMU (CA)	12/03/2022	*	34:50	6-12	.500	4-7	.571	2-3	.667	0	2	2	2.6	2	0	1	0	1	18	17.2
at Pepperdine	12/06/2022	*	37:15	5-10	.500	2-6	.333	6-6	1.000	0	2	2	2.5	1	0	0	0	1	18	17.3
at Oregon	12/10/2022	*	36:17	5-13	.385	3-8	.375	3-3	1.000	0	1	1	2.4	1	1	0	0	0	16	17.2
UC San Diego	12/14/2022	*	37:30	4-11	.364	1-7	.143	4-5	.800	1	2	3	2.4	2	1	0	0	0	13	16.8
Norfolk St.	12/21/2022	*	33:07	5-14	.357	4-13	.308	3-4	.750	0	0	0	2.2	1	1	1	0	1	17	16.8
Boise St.	12/28/2022	*	34:43	3-13	.231	3-6	.500	5-6	.833	1	3	4	2.4	3	2	5	0	0	14	16.6
at Air Force	12/31/2022	*	34:48	7-10	.700	3-5	.600	11-12	.917	1	2	3	2.4	2	2	1	0	0	28	17.4
Colorado St.	01/04/2023	*	34:17	5-11	.455	2-7	.286	4-5	.800	0	1	1	2.3	0	4	1	0	0	16	17.3
at San Jose St.	01/07/2023	*	26:48	4-13	.308	2-7	.286	2-3	.667	0	3	3	2.4	2	0	0	0	1	12	17.0
Totals		17	588:15	82-208	.394	47-123	.382	78-90	.867	3	37	40	2.4	18	24	16	0	5	289	17.0

Player Averages

Player #	werages										
Games Played	Minutes/ game	Points/ game	FG Pct	3FG Pct	FT Pct	Rebounds/ game	Assists/ game	Turnovers/ game	Assist/Turnover ratio	Steals/ game	Blocks/ game
17	34.6	17.0	39.4	38.2	86.7	2.4	1.4	0.9	1.5	0.3	0.0

Lucas' Career Statistics

	-			Field G	oals	3-Poir	nt	F-Thro	ws		Rebo	unds	;						Sco	ring
SEASON	TEAM	GP-GS	MIN/AVG	FG-FGA	FG%	3FG-3FGA	3FG%	FT-FTA	FT%	OFF	DEF	TOT	AVG	PF-FO	Α	TO	BLK	STL	PTS	AVG
2019-20	OSU	31-0	411/13.2	34-97	.351	27-79	.342	47-54	.870	11	17	28	0.9	23-0	12	12	0	9	142	4.6
2020-21	OSU	33-23	965/29.2	120-316	.380	77-198	.389	103-115	.896	11	64	75	2.3	39-0	38	28	1	22	420	12.7
2021-22	OSU	31-31	1047/33.8	136-328	.415	73-189	.386	74-85	.871	18	53	71	2.3	43-0	37	35	0	25	419	13.5
2022-23	Nevada	17-17	588/34.6	82-208	.394	47-123	.382	78-90	.867	3	37	40	2.4	18-0	24	16	0	5	289	17.0
TOTAL FO	R Nevada	17-17	588/34.6	82-208	.394	47-123	.382	78-90	.867	3	37	40	2.4	18-0	24	16	0	5	289	17.0
тот	ΓAL	112-71	3011/26.9	372-949	.392	224-589	.380	302-344	.878	43	171	214	1.9	123-0	111	91	1	61	1270	11.3

Trey Pettigrew Freshman | 6-3 | 175 | G | Chicago, Ill.



2022-23 SEASON HIGHS

Points	12, vs William Jessup (11/15/22)
FG Made	3, 2x, last vs Pepperdine (12/6/22)
FG Att.	8, vs William Jessup (11/15/22)
3Pt. FG Made	2, 2x last vs Norfolk State(12/21/22)
3Pt. FG Att.	5, vs William Jessup (11/15/22)
FT Made	4, vs William Jessup (11/15/22)
FT Att.	4, vs William Jessup (11/15/22)
Rebounds	5, vs Pepperdine (12/6/22)
Assists	2, 2x, last vs Norfolk State (12/21/22)
Steals	1, vs Grand Canyon (11/12/22)
Blocks	2, vs Akron (11/23/22)
Minutes	23, vs William Jessup (11/15/22)

CAREER L	HIGHS
Points	12, vs William Jessup (11/15/22)
FG Made	3, 2x, last vs Pepperdine (12/6/22)
FG Att.	2, vs William Jessup (11/15/22)
3Pt. FG Made	2, 2x last vs Norfolk State(12/21/22)
3Pt. FG Att.	5, vs William Jessup (11/15/22)
FT Made	4, vs William Jessup (11/15/22)
FT Att.	4, vs William Jessup (11/15/22)
Rebounds	5, vs Pepperdine (12/6/22)
Assists	2, 2x, last vs Norfolk State (12/21/22)
Steals	1, vs Grand Canyon (11/12/22)
Blocks	2, vs Akron (11/23/22)
Minutes	23, vs William Jessup (11/15/22)

PLAYER NOTES

Rated a three-star recruit and within the top-150 players in the nation by both 247 sports and Rivals coming out of Kenwood Academy in Chicago. Was also ranked among the top-five prospects in the state of Illinois for the class of 2022. Averaged 20.5 points, 5.4 assists, 3.3 rebounds, and 2.0 steals per game his senior year, helping lead Kenwood Academy to a 25-9 overall record.

#3 PETTIGREW, Trey

				Tota	al	3-Pointe	ers	Free t	nrows		Rebo	unds	5							
Opponent	Date	GS	MIN	FG-FGA	PCT	3FG-3FGA	PCT	FT-FTA	PCT	OFF	DEF	тот	AVG	PF	Α	то	BLK	STL	PTS	AVG
Grand Canyon	11/12/2022		09:01	2-4	.500	1-2	.500	0-0	.000	0	2	2	2.0	1	0	0	1	1	5	5.0
William Jessup	11/15/2022		22:32	3-8	.375	2-5	.400	4-4	1.000	1	3	4	3.0	3	2	1	0	0	12	8.5
at UT Arlington	11/18/2022		13:29	1-3	.333	0-1	.000	0-1	.000	0	2	2	2.7	3	0	2	0	0	2	6.3
vs Tulane	11/21/2022		18:22	1-4	.250	1-4	.250	3-4	.750	1	1	2	2.5	1	0	0	1	1	6	6.3
vs Kansas St.	11/22/2022		17:41	0-5	.000	0-2	.000	0-0	.000	0	2	2	2.4	4	1	0	0	0	0	5.0
vs Akron	11/23/2022		10:30	1-4	.250	0-0	.000	0-0	.000	1	1	2	2.3	1	0	1	2	0	2	4.5
Sam Houston	11/28/2022		15:60	0-2	.000	0-2	.000	0-0	.000	0	1	1	2.1	3	1	3	1	0	0	3.9
at LMU (CA)	12/03/2022		09:43	2-3	.667	0-0	.000	0-0	.000	0	0	0	1.9	1	1	0	0	0	4	3.9
at Pepperdine	12/06/2022		14:42	3-5	.600	0-1	.000	1-1	1.000	0	5	5	2.2	3	0	0	0	0	7	4.2
at Oregon	12/10/2022		09:21	1-6	.167	1-3	.333	0-0	.000	1	1	2	2.2	1	0	0	0	0	3	4.1
UC San Diego	12/14/2022		05:25	0-1	.000	0-0	.000	0-0	.000	0	0	0	2.0	1	0	0	0	0	0	3.7
Norfolk St.	12/21/2022		19:36	2-4	.500	2-4	.500	0-0	.000	0	1	1	1.9	2	2	1	0	0	6	3.9
Boise St.	12/28/2022		04:20	0-1	.000	0-0	.000	1-2	.500	0	3	3	2.0	0	0	0	0	0	1	3.7
at Air Force	12/31/2022		12:58	0-3	.000	0-1	.000	2-2	1.000	0	0	0	1.9	1	0	0	0	0	2	3.6
Colorado St.	01/04/2023		07:00	0-1	.000	0-1	.000	0-0	.000	0	2	2	1.9	1	0	2	0	0	0	3.3
at San Jose St.	01/07/2023		15:11	2-3	.667	0-1	.000	1-1	1.000	0	0	0	1.8	0	0	0	0	1	5	3.4
Totals		0	205:50	18-57	.316	7-27	.259	12-15	.800	4	24	28	1.8	26	7	10	5	3	55	3.4

Player Averages

riayei A	werayes										
Games Plaved	Minutes/ game	Points/ game	FG Pct	3FG Pct	FT Pct	Rebounds/ game	Assists/ game	Turnovers/ game	Assist/Turnover ratio	Steals/ game	Blocks/ game
. luycu	guine	guine				guine	game	guine	iutio	guine	guine
16	12.9	3.4	31.6	25.9	80.0	1.8	0.4	0.6	0.7	0.2	0.3

Pettigrew's Career Statistics

			Field G	ioals	3-Poir	nt	F-Thr	ows	R	ebo	unds							Sco	ring
SEASON TEAM	GP-GS	MIN/AVG	FG-FGA	FG%	3FG-3FGA	3FG%	FT-FTA	FT%	OFF [DEF	TOT	AVG	PF-FO	Α	то	BLK	STL	PTS	AVG
2022-23 Nevada	16-0	206/12.9	18-57	.316	7-27	.259	12-15	.800	4	24	28	1.8	26-0	7	10	5	3	55	3.4
TOTAL	16-0	206/12.9	18-57	.316	7-27	.259	12-15	.800	4	24	28	1.8	26-0	7	10	5	3	55	3.4

F

Darrion Williams Freshman | 6-6 | 210 | F | Sacramento, Calif.



2022-23 SEASON HIGHS

Points	15, vs Utah Tech (11/7/22)
FG Made	5, vs Utah Tech (11/7/22)
FG Att.	11, vs Oregon (12/10/22)
3Pt. FG Made	3, vs Utah Tech (11/7/22)
3Pt. FG Att.	5, 2x, last vs Norfolk State (12/21/22)
FT Made	3, vs Akron (11/23/22)
FT Att.	3, 2x, last vs Akron (11/23/22)
Rebounds	11, 2x, last vs Norfolk St (12/21/22)
Assists	5, vs Sam Houston (11/28/22)
Steals	3, 2x, last vs Pepperdine (12/6/22)
Blocks	2, vs Tulane (11/21/22)
Minutes	37, vs Akron (11/23/22)

CAREER I	HIGHS
Points	15, vs Utah Tech (11/7/22)
FG Made	5, vs Utah Tech (11/7/22)
FG Att.	11, vs Oregon (12/10/22)
3Pt. FG Made	3, vs Utah Tech (11/7/22)
3Pt. FG Att.	5, 2x, last vs Norfolk State (12/21/22)
FT Made	3, vs Akron (11/23/22)
FT Att.	3, 2x, last vs Akron (11/23/22)
Rebounds	11, 2x, last vs Norfolk St (12/21/22)
Assists	5, vs Sam Houston (11/28/22)
Steals	3, 2x, last vs Pepperdine (12/6/22)
Blocks	2, vs Tulane (11/21/22)
Minutes	37, vs Akron (11/23/22)

PLAYER NOTES

Athletic forward who can play 1-4, and was rated as a four-star recruit acccording to ESPN, coming out of powerhouse Bishop Gorman High School in Las Vegas. Was named the 2022 Nevada Gatorade Player of the Year and the Southern 5A Co-Player of the Year after averaging 15.2 points, 10.1 rebounds, and 4.0 steals per game, helping lead Bishop Gorman to a 30-1 overall record and the NIAA 5A Championship Game.

#5 WILLIAMS, Darrion

				Tota	al	3-Point	ers	Free t	nrows		Rebo	unds	;							
Opponent	Date	GS	MIN	FG-FGA	PCT	3FG-3FGA	PCT	FT-FTA	PCT	OFF	DEF	TOT	AVG	PF	Α	то	BLK	STL	PTS	AVG
Utah Tech	11/07/2022		19:18	5-7	.714	3-4	.750	2-2	1.000	2	7	9	9.0	2	3	0	1	1	15	15.0
Grand Canyon	11/12/2022		18:04	2-4	.500	0-1	.000	2-3	.667	0	5	5	7.0	1	0	0	1	1	6	10.5
William Jessup	11/15/2022		21:58	3-5	.600	1-1	1.000	0-0	.000	1	10	11	8.3	2	3	0	0	2	7	9.3
at UT Arlington	11/18/2022	*	23:41	3-6	.500	0-2	.000	1-1	1.000	1	7	8	8.3	4	0	2	0	3	7	8.8
vs Tulane	11/21/2022	*	24:35	3-4	.750	1-2	.500	0-0	.000	1	5	6	7.8	4	3	2	2	0	7	8.4
vs Kansas St.	11/22/2022	*	26:55	3-4	.750	2-3	.667	2-2	1.000	1	1	2	6.8	5	1	0	0	2	10	8.7
vs Akron	11/23/2022	*	36:58	1-6	.167	1-3	.333	3-3	1.000	3	7	10	7.3	2	4	0	0	2	6	8.3
Sam Houston	11/28/2022	*	34:16	3-8	.375	2-5	.400	1-2	.500	3	7	10	7.6	1	5	1	0	2	9	8.4
at LMU (CA)	12/03/2022	*	33:10	2-8	.250	1-4	.250	0-0	.000	2	5	7	7.6	1	4	1	0	1	5	8.0
at Pepperdine	12/06/2022	*	28:52	1-8	.125	0-2	.000	0-0	.000	1	1	2	7.0	3	2	1	1	3	2	7.4
at Oregon	12/10/2022	*	30:12	3-11	.273	0-5	.000	0-0	.000	0	6	6	6.9	2	5	0	0	1	6	7.3
UC San Diego	12/14/2022	*	33:37	0-5	.000	0-2	.000	2-2	1.000	0	10	10	7.2	0	3	2	0	1	2	6.8
Norfolk St.	12/21/2022	*	30:40	3-8	.375	1-5	.200	0-1	.000	3	8	11	7.5	3	2	0	0	1	7	6.8
Boise St.	12/28/2022	*	29:52	1-4	.250	1-4	.250	0-0	.000	1	3	4	7.2	4	1	3	0	1	3	6.6
at Air Force	12/31/2022	*	28:04	3-6	.500	0-1	.000	0-0	.000	1	5	6	7.1	4	3	0	0	1	6	6.5
Colorado St.	01/04/2023	*	32:22	3-7	.429	1-3	.333	3-3	1.000	2	5	7	7.1	3	2	2	1	2	10	6.8
at San Jose St.	01/07/2023	*	30:48	3-8	.375	2-5	.400	1-2	.500	2	8	10	7.3	2	4	2	0	2	9	6.9
Totals		14	483:22	42-109	.385	16-52	.308	17-21	.810	24	100	124	7.3	43	45	16	6	26	117	6.9

Player Averages

riayei <i>F</i>	werayes										
Games Played	Minutes/ game	Points/ game	FG Pct	3FG Pct	FT Pct	Rebounds/ game	Assists/ game	Turnovers/ game	Assist/Turnover ratio	Steals/ game	Blocks/ game
17	28.4	6.9	38.5	30.8	81.0	7.3	2.6	0.9	2.8	1.5	0.4

Williams' Career Statistics

				Field G	ioals	3-Poi	nt	F-Thr	ows		Rebo	unds	3						Scor	ing
SEASON	TEAM	GP-GS	MIN/AVG	FG-FGA	FG%	3FG-3FGA	3FG%	FT-FTA	FT%	OFF	DEF	TOT	AVG	PF-FO	A	то	BLK	STL	PTS	AVG
2022-23	Nevada	17-14	483/28.4	42-109	.385	16-52	.308	17-21	.810	24	100	124	7.3	43-1	45	16	6	26	117	6.9
ТОТ	TOTAL		483/28.4	42-109	.385	16-52	.308	17-21	.810	24	100	124	7.3	43-1	45	16	6	26	117	6.9

Snookey Wigington Freshman | 5-8 | 140 | G | Los Angeles, Calif.



2022-23 SEASON HIGHS

Points	2, vs Norfolk State (12/21/22)
FG Made	-
FG Att.	-
3Pt. FG Made	-
3Pt. FG Att.	-
FT Made	2, vs Norfolk State (12/21/22)
FT Att.	2, vs Norfolk State (12/21/22)
Rebounds	1, vs San Jose State (1/7/23)
Assists	1, at San Jose State (1/7/23)
Steals	-
Blocks	-
Minutes	2, 2x, last at San Jose St. (1/7/23)

CAREER HIGHS

Points	2, vs Norfolk State (12/21/22)
FG Made	-
FG Att.	-
3Pt. FG Made	-
3Pt. FG Att.	-
FT Made	2, vs Norfolk State (12/21/22)
FT Att.	2, vs Norfolk State (12/21/22)
Rebounds	1, at San Jose State (1/7/23)
Assists	-
Steals	-
Blocks	-
Minutes	2, 2x, last at San Jose St. (1/7/23)

PLAYER NOTES

Played high school basketball for Ribet Academy where he won a state championship in his junior season, and helped lead Ribet to a 30-3 record and No. 6 national ranking in his senior season.

#10 WIGINGTON, Snookey

				Tota	al	3-Point	ers	Free t	hrows	1	Rebo	unds	5							
Opponent	Date	GS	MIN	FG-FGA	PCT	3FG-3FGA	PCT	FT-FTA	PCT	OFF	DEF	тот	AVG	PF	A	то	BLK	STL	PTS	AVG
Norfolk St.	12/21/2022		01:36	0-0	.000	0-0	.000	2-2	1.000	0	0	0	0.0	1	0	0	0	0	2	2.0
at San Jose St.	01/07/2023		01:59	0-0	.000	0-0	.000	0-0	.000	0	1	1	0.5	1	0	0	0	0	0	1.0
Totals		0	03:35	0-0	.000	0-0	.000	2-2	1.000	0	1	1	0.5	2	0	0	0	0	2	1.0

Player Averages

. luye. A	ive.uges										
Games Played	Minutes/ game	Points/ game	FG Pct	3FG Pct	FT Pct	Rebounds/ game	Assists/ game	Turnovers/ game	Assist/Turnover ratio	Steals/ game	Blocks/ game
2	1.8	1.0	0.0	0.0	100.0	0.5	0.0	0.0	0.0	0.0	0.0

Wigington's Career Statistics

				Field C	oals	3-Poir	nt	F-Thr	ows	R	Rebo	unds	5					Scori	ng
SEASON	TEAM	GP-GS	MIN/AVG	FG-FGA	FG%	3FG-3FGA	3FG%	FT-FTA	FT%	OFF	DEF	TOT	AVG	PF-FO	Α	то	BLK STL	PTS A	VG
2022-23	Nevada	2-0	4/1.8	0-0	.000	0-0	.000	2-2	1.000	0	1	1	0.5	2-0	0	0	0 0	2 1	1.0
TOT	AL	2-0	4/1.8	0-0	.000	0-0	.000	2-2	1.000	0	1	1	0.5	2-0	0	0	0 0	2 1	0

П

Nick Davidson R-Freshman | 6-9 | 215 | F | Mission Viejo, Calif.



2022-23 SEASON HIGHS

Points	18, vs William Jessup (11/15/22)
FG Made	6, at San José State (1/7/23)
FG Att.	12, at San José State (1/7/23)
3Pt. FG Made	3, vs Sam Houston St. (11/28/22)
3Pt. FG Att.	4, vs Sam Houston St. (11/28/22)
FT Made	8, vs William Jessup (11/15/22)
FT Att.	9, vs William Jessup (11/15/22)
Rebounds	9, at San José State (1/7/23)
Assists	3, at Oregon (12/10/22)
Steals	2, at Pepperdine (12/6/22)
Blocks	2, 2x, last at LMU (12/3/22)
Minutes	27, vs San José State (1/7/23)

CAREER HIGHSPoints 18, vs William Jessup (11/15/22)

FG Made	6, at San José State (1/7/23)
FG Att.	12, at San José State (1/7/23)
3Pt. FG Made	3, vs Sam Houston St. (11/28/22)
3Pt. FG Att.	4, vs Sam Houston St. (11/28/22)
FT Made	8, vs William Jessup (11/15/22)
FT Att.	9, vs William Jessup (11/15/22)
Rebounds	9, at San José State (1/7/23)
Assists	3, at Oregon (12/10/22)
Steals	2, at Pepperdine (12/6/22)
Blocks	2, 2x, last at LMU (12/3/22)
Minutes	27, at San José State (1/7/23)

PLAYER NOTES

Redshirted his first year with the program. Prepped at powerhouse Mater Dei High School in Southern California ... Named to All-CIF Southern Section Open Division Team as a senior ... Averaged 16.3 points and 7.3 rebounds a game, while hitting 33 3-pointers ... Has direct ties to the Wolf Pack, as his father, Kirk, was a center for the Wolf Pack basketball team and his mother, Kelly (Martin), played volleyball at Nevada.

#11 DAVIDSON, Nick

				Tot	al	3-Pointers		Free throws												
Opponent	Date	GS	MIN	FG-FGA	PCT	3FG-3FGA	PCT	FT-FTA	PCT	OFF	DEF	тот	AVG	PF	Α	то	BLK	STL	PTS	AVG
Utah Tech	11/07/2022		17:43	4-6	.667	1-3	.333	2-3	.667	2	2	4	4.0	2	0	0	0	0	11	11.0
Grand Canyon	11/12/2022		16:42	0-2	.000	0-1	.000	2-2	1.000	1	4	5	4.5	1	0	1	1	0	2	6.5
William Jessup	11/15/2022		18:30	4-5	.800	2-2	1.000	8-9	.889	2	2	4	4.3	2	0	1	0	0	18	10.3
at UT Arlington	11/18/2022		21:15	0-6	.000	0-3	.000	0-0	.000	1	5	6	4.8	3	0	2	0	0	0	7.8
vs Tulane	11/21/2022		20:34	2-2	1.000	1-1	1.000	2-4	.500	1	3	4	4.6	3	0	2	0	1	7	7.6
vs Kansas St.	11/22/2022		14:09	1-2	.500	0-0	.000	2-3	.667	1	2	3	4.3	4	0	2	2	0	4	7.0
vs Akron	11/23/2022		16:29	1-5	.200	1-3	.333	0-0	.000	0	2	2	4.0	3	0	2	0	0	3	6.4
Sam Houston	11/28/2022		24:27	4-6	.667	3-4	.750	2-2	1.000	1	5	6	4.3	4	0	0	0	0	13	7.3
at LMU (CA)	12/03/2022		21:18	2-3	.667	1-2	.500	6-6	1.000	0	3	3	4.1	2	0	2	2	1	11	7.7
at Pepperdine	12/06/2022		25:36	4-8	.500	1-4	.250	0-0	.000	4	4	8	4.5	3	0	1	1	2	9	7.8
at Oregon	12/10/2022		19:09	2-5	.400	1-3	.333	0-0	.000	0	4	4	4.5	3	3	0	0	1	5	7.5
UC San Diego	12/14/2022		10:35	1-4	.250	1-2	.500	1-4	.250	3	0	3	4.3	5	0	2	0	1	4	7.3
Norfolk St.	12/21/2022		12:04	2-4	.500	0-1	.000	5-7	.714	1	1	2	4.2	1	0	2	0	1	9	7.4
Boise St.	12/28/2022		20:27	3-4	.750	2-2	1.000	0-0	.000	0	1	1	3.9	2	0	1	0	0	8	7.4
at Air Force	12/31/2022		14:24	2-3	.667	1-2	.500	1-1	1.000	0	3	3	3.9	2	0	1	1	0	6	7.3
Colorado St.	01/04/2023		16:30	3-5	.600	0-2	.000	6-7	.857	2	1	3	3.8	2	1	1	0	1	12	7.6
at San Jose St.	01/07/2023		27:09	6-12	.500	2-5	.400	1-1	1.000	7	2	9	4.1	3	0	1	0	1	15	8.1
Totals		0	316:60	41-82	.500	17-40	.425	38-49	.776	26	44	70	4.1	45	4	21	7	9	137	8.1

Player Averages

Games Played	Minutes/ game	Points/ game	FG Pct	3FG Pct	FT Pct	Rebounds/ game	Assists/ game	Turnovers/ game	Assist/Turnover ratio	Steals/ game	Blocks/ game
17	18.6	8.1	50.0	42.5	77.6	4.1	0.2	1.2	0.2	0.5	0.4

Davidson's Career Statistics

			Field G	nt	F-Thr	Rebounds					Sco	ring							
SEASON TEAM	GP-GS	MIN/AVG	FG-FGA	FG%	3FG-3FGA	3FG%	FT-FTA	FT%	OFF	DEF	TOT A	١VG	PF-FO	Α	то	BLK	STL	PTS	AVG
2022-23 Nevada	17-0	317/18.6	41-82	.500	17-40	.425	38-49	.776	26	44	70	4.1	45-1	4	21	7	9	137	8.1
TOTAL	17-0	317/18.6	41-82	.500	17-40	.425	38-49	.776	26	44	70	4.1	45-1	4	21	7	9	137	8.1

KENAN BLACKSHEAR Senior | 6-6 | 215 | G | Orlando, Fla.



2022-23 SEASON HIGHS

Points	22, vs Pepperdine (12/6/22)
FG Made	8, vs Grand Canyon (11/12/22)
FG Att.	16, vs Grand Canyon (11/12/22)
3Pt. FG Made	2, vs Pepperdine (12/6/22)
3Pt. FG Att.	5, vs Grand Canyon (11/12/22)
FT Made	10, vs Oregon (12/10/22)
FT Att.	10, 2x, last vs Oregon (12/10/22)
Rebounds	10, 2x, last vs Tulane (11/21/22)
Assists	10, 2x, last vs Kansas St. (11/22/22)
Steals	4, vs Utah Tech (11/7/22)
Blocks	1, 2x, last vs Sam Houston (11/28/22)
Minutes	43, vs Kansas St. (11/22/22)

CAREER I	HIGHS
Points	22, vs Pepperdine (12/6/22)
FG Made	8, vs Grand Canyon (11/12/22)
FG Att.	16, vs Grand Canyon (11/12/22)
3Pt. FG Made	3, 3x, last vs Wyoming (01/17/22)
3Pt. FG Att.	8, vs Wyoming (01/17/22)
FT Made	10, vs Oregon (12/10/22)
FT Att.	10, 2x, last vs Oregon (12/10/22)
Rebounds	11, vs Minn. Duluth (12/15/21)
Assists	10, 2x, last vs Kansas St. (11/22/22)
Steals	4, 3x, lastly vs Utah Tech (11/7/22)
Blocks	2, vs Utah St. (01/29/22)
Minutes	43, vs Kansas St. (11/22/22)

PLAYER NOTES

Versatile guard who is an exceptional on ball defender. Played in all 31 games, making 24 starts last season. Posted averages of 8.1 points, 4.5 rebounds, and 3.46 assists over 28.5 minutes per contest. Shot 40.1 percent from the field, 34.1 percent from three, and 75 percent from the free-throw line throughout the season. Scored a season-high 17 points at UNLV on 5-11 shooting and 5-5 from the free-throw line. Pulled down a career-high 11 rebounds in Nevada's win over Minnesota Duluth. Played the first two seasons of his career at FAU, appearing in 51 games, and posting averages of 5.9 points, 3.5 rebounds, and 1.2 assists.

#13 BLACKSHEAR, Kenan

				Tota	al	3-Pointe	ers	Free t	hrows		Rebo	und	S							
Opponent	Date	GS	MIN	FG-FGA	PCT	3FG-3FGA	PCT	FT-FTA	PCT	OFF	DEF	тот	AVG	PF	Α	то	BLK	STL	PTS	AVG
Utah Tech	11/07/2022	*	29:26	3-6	.500	0-1	.000	3-4	.750	0	4	4	4.0	3	7	3	0	4	9	9.0
Grand Canyon	11/12/2022	*	36:44	8-16	.500	1-5	.200	3-4	.750	0	6	6	5.0	2	5	1	0	1	20	14.5
William Jessup	11/15/2022	*	28:50	3-6	.500	1-2	.500	5-6	.833	1	9	10	6.7	1	10	2	0	2	12	13.7
at UT Arlington	11/18/2022	*	23:04	2-3	.667	0-1	.000	3-4	.750	1	6	7	6.8	5	4	3	0	1	7	12.0
vs Tulane	11/21/2022	*	37:51	2-7	.286	0-2	.000	7-8	.875	2	8	10	7.4	4	5	8	0	0	11	11.8
vs Kansas St.	11/22/2022	*	42:42	4-9	.444	0-2	.000	9-10	.900	1	3	4	6.8	5	10	4	1	2	17	12.7
vs Akron	11/23/2022	*	31:08	3-7	.429	1-2	.500	3-4	.750	0	5	5	6.6	2	4	2	0	0	10	12.3
Sam Houston	11/28/2022	*	21:21	4-10	.400	1-2	.500	7-11	.636	2	1	3	6.1	4	4	1	1	0	16	12.8
at LMU (CA)	12/03/2022	*	32:20	2-12	.167	0-2	.000	1-2	.500	0	4	4	5.9	2	3	4	0	0	5	11.9
at Pepperdine	12/06/2022	*	33:52	7-15	.467	2-4	.500	6-7	.857	0	3	3	5.6	3	4	4	0	0	22	12.9
at Oregon	12/10/2022	*	36:29	5-14	.357	0-1	.000	10-10	1.000	0	5	5	5.5	4	2	5	0	3	20	13.5
UC San Diego	12/14/2022	*	34:13	7-9	.778	1-2	.500	4-6	.667	0	5	5	5.5	2	4	3	2	2	19	14.0
Norfolk St.	12/21/2022	*	32:22	5-9	.556	0-2	.000	2-2	1.000	0	3	3	5.3	3	4	1	0	0	12	13.8
Boise St.	12/28/2022	*	27:21	7-12	.583	0-1	.000	6-7	.857	0	2	2	5.1	4	5	0	0	2	20	14.3
at Air Force	12/31/2022	*	34:25	3-10	.300	1-2	.500	7-9	.778	0	4	4	5.0	3	4	4	0	2	14	14.3
Colorado St.	01/04/2023	*	26:56	6-10	.600	1-3	.333	2-2	1.000	2	0	2	4.8	3	3	6	0	2	15	14.3
at San Jose St.	01/07/2023	*	29:46	5-11	.455	1-2	.500	0-1	.000	0	5	5	4.8	1	3	3	0	3	11	14.1
Totals		17	538:49	76-166	.458	10-36	.278	78-97	.804	9	73	82	4.8	51	81	54	4	24	240	14.1

Player Averages

Games Played	Minutes/ game	Points/ game	FG Pct	3FG Pct	FT Pct	Rebounds/ game	Assists/ game	Turnovers/ game	Assist/Turnover ratio	Steals/ game	Blocks/ game
17	31.7	14.1	45.8	27.8	80.4	4.8	4.8	3.2	1.5	1.4	0.2

Blackshear's Career Statistics

				Field G	oals	3-Poir	nt	F-Thro	ws		Rebo	unds							Sco	ring
SEASON	TEAM	GP-GS	MIN/AVG	FG-FGA	FG%	3FG-3FGA	3FG%	FT-FTA	FT%	OFF	DEF	TOT	AVG	PF-FO	Α	то	BLK	STL	PTS	AVG
2019-20	FAU	31-10	495/16.0	31-92	.337	3-24	.125	37-56	.661	29	60	89	2.9	46-0	27	33	2	14	102	3.3
2020-21	FAU	23-21	548/23.8	69-150	.460	20-63	.317	59-79	.747	30	69	99	4.3	63-1	40	45	2	34	217	9.4
2021-22	Nevada	31-24	884/28.5	83-207	.401	28-82	.341	56-75	.747	17	123	140	4.5	89-2	83	58	11	39	250	8.1
2022-23	Nevada	17-17	539/31.7	76-166	.458	10-36	.278	78-97	.804	9	73	82	4.8	51-2	81	54	4	24	240	14.1
TOTAL FO	R Nevada	48-41	1423/29.6	159-373	.426	38-118	.322	134-172	.779	26	196	222	4.6	140-4	164	112	15	63	490	10.2
тот	AL	102-72	2466/24.2	259-615	.421	61-205	.298	230-307	.749	85	325	410	4.0	249-5	231	190	19	111	809	7.9

Tré Coleman Junior | 6-7 | 185 | F | Jeffersonville, Ind.



2022-23 SEASON HIGHS

Points	13, vs Tulane (11/21/22)
FG Made	4, 2x, last vs Kansas St. (11/22/22)
FG Att.	7, vs Kansas St. (11/22/22)
3Pt. FG Made	4, vs Tulane (11/21/22)
3Pt. FG Att.	5, vs Kansas St. (11/22/22)
FT Made	4, vs LMU (12/3/22)
FT Att.	6, vs Pepperdine (12/6/22)
Rebounds	7, vs Boise St. (12/28/22)
Assists	8, vs Norfolk State (12/21/22)
Steals	3, vs Norfolk State (12/21/22)
Blocks	3, vs William Jessup (11/15/22)
Minutes	41, vs Kansas St. (11/22/22)

CAREER I	HIGHS
Points	14, at SJSU (02/17/22)
FG Made	5, 3, last at UNLV (02/01/22)
FG Att.	10, at Wyoming (01/22/21)
3Pt. FG Made	4, 2x, last vs Tulane (11/21/22)
3Pt. FG Att.	7, at Wyoming (01/22/21)
FT Made	8, vs New Mexico (12/31/20)
FT Att.	8, vs New Mexico (12/31/20)
Rebounds	8, at SDSU (02/06/22)
Assists	8, vs Norfolk State (12/21/22)
Steals	3, vs Norfolk State (12/21/22)
Blocks	3, vs William Jessup (11/15/22)
Minutes	41, vs Kansas State (11/22/22)

PLAYER NOTES

Athletic forward that is a teriffic defender and has continued to improve his offensive game each year. Played in all 31 games during his sophmore season, making 22 starts. Posted season averages of 4.8 points and 2.9 rebounds, with 33 steals. In his freshman season he played in all 26 games, making 22 starts ... averaged 5.5 points, 3.0 rebounds per game while shooting 41.7 percent from the field and making 26 3-pointers.

#14 COLEMAN, Tre

				Tota	al	3-Pointe	ers	Free t	hrows	1	Rebo	und	3							
Opponent	Date	GS	MIN	FG-FGA	PCT	3FG-3FGA	PCT	FT-FTA	PCT	OFF	DEF	тот	AVG	PF	Α	то	BLK	STL	PTS	AVG
Utah Tech	11/07/2022	*	19:54	3-5	.600	0-1	.000	2-2	1.000	2	0	2	2.0	4	3	0	1	0	8	8.0
Grand Canyon	11/12/2022	*	32:08	1-2	.500	1-2	.500	2-2	1.000	0	2	2	2.0	2	2	0	0	0	5	6.5
William Jessup	11/15/2022	*	22:55	2-4	.500	1-3	.333	1-2	.500	0	4	4	2.7	1	2	1	3	1	6	6.3
at UT Arlington	11/18/2022	*	23:06	3-5	.600	0-1	.000	0-0	.000	1	2	3	2.8	5	2	3	0	1	6	6.3
vs Tulane	11/21/2022	*	31:53	4-6	.667	4-5	.800	1-2	.500	0	2	2	2.6	4	0	1	2	0	13	7.6
vs Kansas St.	11/22/2022	*	41:21	4-7	.571	2-3	.667	0-2	.000	0	0	0	2.2	2	1	1	0	2	10	8.0
vs Akron	11/23/2022	*	32:35	2-5	.400	1-2	.500	0-0	.000	2	2	4	2.4	3	2	0	0	0	5	7.6
Sam Houston	11/28/2022	*	28:40	3-8	.375	1-5	.200	3-4	.750	0	2	2	2.4	4	4	2	1	1	10	7.9
at LMU (CA)	12/03/2022	*	32:30	0-3	.000	0-1	.000	4-4	1.000	1	5	6	2.8	3	1	1	0	1	4	7.4
at Pepperdine	12/06/2022	*	28:34	2-5	.400	0-2	.000	4-6	.667	1	4	5	3.0	3	2	1	1	0	8	7.5
at Oregon	12/10/2022	*	34:16	3-6	.500	1-4	.250	0-0	.000	0	3	3	3.0	2	2	1	0	0	7	7.5
UC San Diego	12/14/2022	*	34:38	4-7	.571	1-3	.333	0-0	.000	1	5	6	3.3	1	4	0	0	1	9	7.6
Norfolk St.	12/21/2022	*	29:45	0-3	.000	0-2	.000	2-2	1.000	1	3	4	3.3	2	8	1	2	3	2	7.2
Boise St.	12/28/2022	*	35:20	2-4	.500	2-4	.500	1-2	.500	0	7	7	3.6	1	4	1	1	0	7	7.1
at Air Force	12/31/2022	*	34:12	1-5	.200	1-2	.500	0-0	.000	1	3	4	3.6	0	2	1	1	2	3	6.9
Colorado St.	01/04/2023	*	34:58	2-4	.500	0-1	.000	2-2	1.000	0	2	2	3.5	1	1	0	0	2	6	6.8
at San Jose St.	01/07/2023	*	28:46	0-2	.000	0-1	.000	0-0	.000	2	1	3	3.5	1	1	1	1	0	0	6.4
Totals		17	525:31	36-81	.444	15-42	.357	22-30	.733	12	47	59	3.5	39	41	15	13	14	109	6.4

Player Averages

Gar Pla	mes yed	Minutes/ game	Points/ game	FG Pct	3FG Pct	FT Pct	Rebounds/ game	Assists/ game	Turnovers/ game	Assist/Turnover ratio	Steals/ game	Blocks/ game
	17	30.9	6.4	44.4	35.7	73.3	3.5	2.4	0.9	2.7	0.8	0.8

Coleman's Career Statistics

				Field G	oals	3-Poii	nt	F-Thro	ows		Rebo	unds	5						Sco	ring
SEASON	TEAM	GP-GS	MIN/AVG	FG-FGA	FG%	3FG-3FGA	3FG%	FT-FTA	FT%	OFF	DEF	TOT	AVG	PF-FO	Α	то	BLK	STL	PTS	AVG
2020-21	Nevada	26-22	674/25.9	45-108	.417	26-72	.361	27-42	.643	17	61	78	3.0	59-0	46	31	9	21	143	5.5
2021-22	Nevada	31-22	870/28.1	50-149	.336	18-70	.257	30-41	.732	20	70	90	2.9	68-4	35	31	11	33	148	4.8
2022-23	Nevada	17-17	526/30.9	36-81	.444	15-42	.357	22-30	.733	12	47	59	3.5	39-1	41	15	13	14	109	6.4
TO	ΓAL	74-61	2070/28.0	131-338	.388	59-184	.321	79-113	.699	49	178	227	3.1	166-5	122	77	33	68	400	5.4

DANIEL FOSTER Junior | 6-6 | 215 | G | Melbourne, Australia



2022-23 SEASON HIGHS

Points	6, vs William Jessup (11/15/22)
FG Made	3, vs William Jessup (11/15/22)
FG Att.	3, vs William Jessup (11/15/22)
3Pt. FG Made	-
3Pt. FG Att.	2, vs Grand Canyon (11/12/22)
FT Made	1, vs Utah Tech (11/7/22)
FT Att.	2, 2x, last vs William Jessup (11/15/22)
Rebounds	4, vs Grand Canyon (11/12/22)
Assists	2, 5x, last vs San Jose St. (1/7/23)
Steals	2, at San Jose State (1/7/23)
Blocks	1, 2x, last vs Grand Canyon (11/12/22)
Minutes	18, 2x, last vs San Jose St (1/7/23)

CAREER I	HIGHS
Points	10, at Utah State (02/28/21)
FG Made	4, at Utah State (02/28/21)
FG Att.	6, 3x, last vs Colorado State (02/08/22)
3Pt. FG Made	1, 11x, last vs SDSU (3/05/22)
3Pt. FG Att.	3, 4x, last vs SDSU (3/05/22)
FT Made	8, at Air Force (01/15/22)
FT Att.	10, at Air Force (01/15/22)
Rebounds	8, vs SDSU (03/12/21)
Assists	5, at Air Force (01/15/22)
Steals	2, 7x, last at San Jose St. (1/7/23)
Blocks	2, vs SDSU (03/12/21)
Minutes	31, at UNLV (02/01/22)

PLAYER NOTES

Junior guard with a lengthy frame that has consistently been a solid defender and has continued to improve his offensive game. Appeared in all 31 games last season, posting averages of 2.5 points and 2.8 rebounds per game. In his freshman season, he was limited to 11 games throughout the season due to injury. Averaged 4.3 points and 3.1 rebounds per game.

#20 FOSTER, Daniel

				Tot	al	3-Pointe	ers	Free th	irows		Rebo	unds	5	G PF A TOBL						
Opponent	Date	GS	MIN	FG-FGA	PCT	3FG-3FGA	PCT	FT-FTA	PCT	OFF	DEF	тот	AVG	PF	Α	то	BLK	STL	PTS	AVG
Utah Tech	11/07/2022	*	15:17	1-2	.500	0-0	.000	1-2	.500	0	3	3	3.0	4	2	2	1	0	3	3.0
Grand Canyon	11/12/2022	*	14:15	0-4	.000	0-2	.000	0-0	.000	2	2	4	3.5	1	0	2	1	1	0	1.5
William Jessup	11/15/2022	*	18:01	3-3	1.000	0-0	.000	0-2	.000	0	3	3	3.3	2	2	0	0	0	6	3.0
at UT Arlington	11/18/2022		07:03	0-1	.000	0-1	.000	0-0	.000	1	1	2	3.0	0	1	0	0	1	0	2.3
at LMU (CA)	12/03/2022		08:29	0-2	.000	0-1	.000	0-0	.000	0	0	0	2.4	2	0	0	0	1	0	1.8
Boise St.	12/28/2022		14:12	0-0	.000	0-0	.000	0-0	.000	0	2	2	2.3	1	2	1	0	0	0	1.5
at Air Force	12/31/2022		07:22	0-0	.000	0-0	.000	0-0	.000	1	1	2	2.3	4	0	1	0	0	0	1.3
Colorado St.	01/04/2023		13:16	0-0	.000	0-0	.000	0-0	.000	1	1	2	2.3	2	2	1	0	0	0	1.1
at San Jose St.	01/07/2023		18:16	2-2	1.000	0-0	.000	0-0	.000	0	2	2	2.2	1	2	2	0	2	4	1.4
Totals		3	116:11	6-14	.429	0-4	.000	1-4	.250	5	15	20	2.2	17	11	9	2	5	13	1.4

Player Averages

Games Played	Minutes/ game	Points/ game	FG Pct	3FG Pct	FT Pct	Rebounds/ game	Assists/ game	Turnovers/ game	Assist/Turnover ratio	Steals/ game	Blocks/ game
9	12.9	1.4	42.9	0.0	25.0	2.2	1.2	1.0	1.2	0.6	0.2

ŀ	oster's Career Statistics																				
					Field G	oals	3-Point		F-Throws		Rebounds					Scoring					
	SEASON	TEAM	GP-GS	MIN/AVG	FG-FGA	FG%	3FG-3FGA	3FG%	FT-FTA	FT%	OFF	DEF	TOT	AVG	PF-FO	Α	то	BLK	STL	PTS	AVG
	2020-21	Nevada	11-8	258/23.5	18-37	.486	5-11	.455	6-12	.500	7	27	34	3.1	38-4	15	18	2	6	47	4.3
	2021-22	Nevada	31-4	613/19.8	19-62	.306	6-28	.214	33-44	.750	33	54	87	2.8	78-3	44	38	5	20	77	2.5
	2022-23	Nevada	9-3	116/12.9	6-14	.429	0-4	.000	1-4	.250	5	15	20	2.2	17-0	11	9	2	5	13	1.4
	тот	ΓAL	51-15	987/19.4	43-113	.381	11-43	.256	40-60	.667	45	96	141	2.8	133-7	70	65	9	31	137	2.7

MICHAEL FOLARIN Sophomore | 6-11 | 210 | C | London, England



2022-23 SEASON HIGHS

Points	-
FG Made	-
FG Att.	-
3Pt. FG Made	-
3Pt. FG Att.	-
FT Made	-
FT Att.	-
Rebounds	-
Assists	-
Steals	-
Blocks	-
Minutes	-

CAREER I	HIGHS
Points	7, vs Multnomah (12/15/21)
FG Made	3, vs Multnomah (12/15/21)
FG Att.	6, vs Multnomah (12/15/21)
3Pt. FG Made	-
3Pt. FG Att.	-
FT Made	3, vs Multnomah (12/15/21)
FT Att.	9, vs Multnomah (12/15/21)
Rebounds	7, vs Multnomah (12/15/21)
Assists	2, vs Multnomah (12/15/21)
Steals	-
Blocks	-
Minutes	-

PLAYER NOTES

Transferred to Nevada this past offseason after playing his freshman year for Eastern Washington. Played in nine games during his debut season with the Eagles, averaging 4.6 minutes per contest off of the bench. Scored a career-high seven points twice against Walla Walla (Nov. 15) and Multnomah (Dec. 15). Also grabbed a season-high seven rebounds against Multnomah . Averaged 2.0 points, 1.4 rebounds and 0.2 assists per game ... Shot 46.7 percent (7-15) from the fold

Folarin's Career Statistics

				Field G	ioals	3-Point		F-Throws		Rebounds					Scoring					
SEASON	TEAM	GP-GS	MIN/AVG	FG-FGA	FG%	3FG-3FGA	3FG%	FT-FTA	FT%	OFF	DEF	тот	AVG	PF-FO	Α	то	BLK	STL	PTS	AVG
2021-22	EWU	9-0	42/4.6	7-15	.467	0-0	.000	4-11	.364	0	13	13	1.4	8-0	2	3	0	0	18	2.0
TOTAL FOR	Nevada	0-0	0/0.0	0-0	.000	0-0	.000	0-0	.000	0	0	0	0.0	0-0	0	0	0	0	0	0.0
TOTA	TOTAL		42/4.6	7-15	.467	0-0	.000	4-11	.364	0	13	13	1.4	8-0	2	3	0	0	18	2.0

JOHN FLANNIGAN Freshman | 6-8 | 175 | F | Concord, Calif.



2022-23 SEASON HIGHS

Points	-
FG Made	-
FG Att.	2, vs William Jessup (11/15/22)
3Pt. FG Made	-
3Pt. FG Att.	1, vs William Jessup (11/15/22)
FT Made	-
FT Att.	-
Rebounds	-
Assists	1, vs William Jessup (11/15/22)
Steals	1, at San Jose State (1/7/23)
Blocks	-
Minutes	2, vs William Jessup (11/15/22)

CAREER I	HIGHS
Points	-
FG Made	-
FG Att.	2, vs William Jessup (11/15/22)
3Pt. FG Made	-
3Pt. FG Att.	1, vs William Jessup (11/15/22)
FT Made	-
FT Att.	-
Rebounds	1, at San Jose State (1/7/23)
Assists	1, vs William Jessup (11/15/22)
Steals	-
Blocks	-
Minutes	2, vs William Jessup (11/15/22)

PLAYER NOTES

Prepped at well-renowned De La Salle High School in Concord, Calif.. Averaged eight points and six rebounds per game, helping lead the De La Salle to an overall record of 22-6, inlcuding a mark of 7-2 in league play.

#34 FLANNIGAN, John

			Tota	al	3-Pointers		Free throws		Rebounds											
Opponent	Date	GS	MIN	FG-FGA	PCT	3FG-3FGA	PCT	FT-FTA	PCT	OFF	DEF	тот	AVG	PF	A	то	BLK	STL	PTS	AVG
William Jessup	11/15/2022		01:50	0-2	.000	0-1	.000	0-0	.000	0	0	0	0.0	0	1	1	0	0	0	0.0
at LMU (CA)	12/03/2022		00:57	0-0	.000	0-0	.000	0-0	.000	0	0	0	0.0	0	0	0	0	0	0	0.0
Norfolk St.	12/21/2022		01:27	0-0	.000	0-0	.000	0-0	.000	0	0	0	0.0	0	0	0	0	0	0	0.0
at San Jose St.	01/07/2023		01:59	0-0	.000	0-0	.000	0-0	.000	0	1	1	0.3	0	0	0	0	0	0	0.0
Totals		0	06:13	0-2	.000	0-1	.000	0-0	.000	0	1	1	0.3	0	1	1	0	0	0	0.0

Player Averages

Ī	Games	Minutes/	Points/	FG	3FG	FT	Rebounds/	Assists/	Turnovers/	Assist/Turnover	Steals/	Blocks/
	Played	game	game	Pct	Pct	Pct	game	game	game	ratio	game	game
ĺ	4	1.6	0.0	0.0	0.0	0.0	0.3	0.3	0.3	1.0	0.0	0.0

Flannigan's Career Statistics Field Goals 3-Point F-Throws Rebounds **Scoring** SEASON TEAM GP-GS MIN/AVG FG-FGA FG% 3FG-3FGA 3FG% FT-FTA FT% OFF DEF TOT AVG PF-FO A TO BLK STL PTS AVG 0-0 1 1 2022-23 Nevada 4-0 6/1.6 0-2 .000 0-1 .000 0-0 .000 0 1 1 0.3 0 0 0.0 TOTAL 4-0 6/1.6 0-2 .000 0-1 .000 0-0 .000 0 1 0.3 0-0 1 1 0 0.0

K.J. HYMES RS Senior | 6-10 | 210 | F | Phoenix, Ariz.



2022-23 SEASON HIGHS

Points	16, vs William Jessup (11/15/22)
FG Made	6, vs William Jessup (11/15/22)
FG Att.	10, vs William Jessup (11/15/22)
3Pt. FG Made	2, vs William Jessup (11/15/22)
3Pt. FG Att.	2, vs William Jessup (11/15/22)
FT Made	3, 2x, last vs UT Arlington (11/18/22)
FT Att.	7, vs UT Arlington (11/18/22)
Rebounds	5, 2x, last Grand Canyon (11/12/22)
Assists	1, 2x, last vs William Jessup (11/15/22)
Steals	1, vs William Jessup (11/15/22)
Blocks	5, 2x, last vs UT Arlington (11/18/22)
Minutes	22, vs William Jessup (11/15/22)

CAREER I	HIGHS
Points	17, vs. Boise State (2/5/21)
FG Made	7, vs. Boise State (2/5/21)
FG Att.	9, at San Diego State (1/9/21)
3Pt. FG Made	2, 2x, last vs William Jessup (11/15/22)
3Pt. FG Att.	3, vs. Pacific (11/30/20)
FT Made	6, vs. Texas Southern (12/18/19)
FT Att.	8, at Wyoming (1/24/21)
Rebounds	8, 2x, last at Nebraska (11/26/20)
Assists	3, vs. San Diego State (2/29/20)
Steals	2, vs. UNLV (1/31/21)
Blocks	5, 2x, last vs UT Arlington (11/18/22)
Minutes	24, at Utah State (2/26/21)

PLAYER NOTES

Versatile big who can step out and hit from behind the arc. Limited to 22 games, last season due to injury. Finished the season with averages of 3.1 points and 2.3 rebounds a game, and eight blocks, over 11.7 minutes per contest. Played in all 26 games in 2020-21, making five starts ... Led the team with 24 blocks, and averaged 6.4 points and 3.4 rebounds over 15.9 minutes a game while shooting 52.2 percent from the field.

#42 HYMES, K.J.

				Tota	al	3-Pointers		Free throws		Rebounds										
Opponent	Date	GS	MIN	FG-FGA	PCT	3FG-3FGA	PCT	FT-FTA	PCT	OFF	DEF	тот	AVG	PF	A	то	BLK	STL	PTS	AVG
Utah Tech	11/07/2022		16:34	3-4	.750	0-0	.000	2-3	.667	2	3	5	5.0	2	1	0	5	0	8	8.0
Grand Canyon	11/12/2022		12:05	0-0	.000	0-0	.000	3-5	.600	3	2	5	5.0	3	0	0	1	0	3	5.5
William Jessup	11/15/2022	*	21:30	6-10	.600	2-2	1.000	2-4	.500	2	2	4	4.7	3	1	2	1	1	16	9.0
at UT Arlington	11/18/2022		15:17	3-4	.750	0-0	.000	3-7	.429	0	4	4	4.5	4	0	0	5	0	9	9.0
Totals		1	65:26	12-18	.667	2-2	1.000	10-19	.526	7	11	18	4.5	12	2	2	12	1	36	9.0

Player Averages

Games Played	Minutes/ game	Points/ game	FG Pct	3FG Pct	FT Pct	Rebounds/ game	Assists/ game	Turnovers/ game	Assist/Turnover ratio	Steals/ game	Blocks/ game
4	16.4	9.0	66.7	100.0	52.6	4.5	0.5	0.5	1.0	0.3	3.0

Hymes' Career Statistics

	-			Field G	oals	3-Poi	nt	F-Throws		Rebounds									Scoring	
SEASON	TEAM	GP-GS	MIN/AVG	FG-FGA	FG%	3FG-3FGA	3FG%	FT-FTA	FT%	OFF	DEF	TOT	AVG	PF-FO	Α	то	BLK	STL	PTS	AVG
2019-20	Nevada	31-1	430/13.9	41-77	.532	2-6	.333	43-67	.642	39	57	96	3.1	101-4	15	35	31	6	127	4.1
2020-21	Nevada	26-5	414/15.9	59-113	.522	7-20	.350	42-61	.689	22	66	88	3.4	86-7	12	30	24	6	167	6.4
2021-22	Nevada	22-0	257/11.7	22-43	.512	0-6	.000	25-45	.556	15	36	51	2.3	45-2	4	12	8	4	69	3.1
2022-23	Nevada	4-1	65/16.4	12-18	.667	2-2	1.000	10-19	.526	7	11	18	4.5	12-0	2	2	12	1	36	9.0
TOT	ΓAL	83-7	1167/14.1	134-251	.534	11-34	.324	120-192	.625	83	170	253	3.0	244-13	33	79	75	17	399	4.8

WILL BAKER RS Junior | 7-0 | 245 | F | Austin, Texas



2022-23 SEASON HIGHS

Points	23, vs Norfolk State (12/21/22)
FG Made	9, vs Norfolk State (12/21/22)
FG Att.	14, vs Akron (11/23/22)
3Pt. FG Made	3, vs Grand Canyon (11/12/22)
3Pt. FG Att.	4, vs Grand Canyon (11/12/22)
FT Made	6, vs Tulane (11/21/22)
FT Att.	6, vs Tulane (11/21/22)
Rebounds	8, 2x, last vs Air Force (12/31/22)
Assists	2, 4x, last vs Norfolk State (12/21/22)
Steals	3, vs Utah Tech (11/7/22)
Blocks	2, vs Sam Houston (11/28/22)
Minutes	33, vs Kansas St. (11/22/22)

CAREER I	HIGHS
Points	24, at San Francisco (11/18/21)
FG Made	11, vs. San Jose State (2/15/22)
FG Att.	15, at UNLV (2/1/22)
3Pt. FG Made	4, vs. TCU (2/19/20)
3Pt. FG Att.	6, vs. TCU (2/19/20)
FT Made	6, vs Tulane (11/21/22)
FT Att.	6, 3x, last vs. Tulane (11/21/22)
Rebounds	11, vs. New Mexico (1/1/22)
Assists	2, 8x, last vs. Sam Houston (11/28/22)
Steals	4, at Santa Clara (11/16/21)
Blocks	2, vs Sam Houston (11/28/22)
Minutes	33, vs Kansas St. (11/22/22)

PLAYER NOTES

As a redshirt-sophomore, he played in all 31 games, making 27 starts. Posted averages of 11.5 points and 4.9 rebounds per game, with FG/3FG/FT percentages of 54.6/39.4/67.9/ Posted double-digit scoring performances in 15 of 18 Mountain West contests. Transferred to Nevada in January 2021 after spending the 2019-20 campaign at Texas, where he appeared in 23 games as a freshman ... Averaged 2.1 points and 1.9 rebounds over 8.3 minutes a game for the Longhorns.

#50 BAKER, Will

				Tot	al	3-Point	ers	Free t	hrows	Rebounds			5							
Opponent	Date	GS	MIN	FG-FGA	PCT	3FG-3FGA	PCT	FT-FTA	PCT	OFF	DEF	тот	AVG	PF	Α	то	BLK	STL	PTS	AVG
Utah Tech	11/07/2022	*	23:26	6-9	.667	0-1	.000	1-3	.333	1	3	4	4.0	3	1	6	1	3	13	13.0
Grand Canyon	11/12/2022	*	22:10	3-9	.333	3-4	.750	0-0	.000	0	2	2	3.0	1	0	2	0	0	9	11.0
at UT Arlington	11/18/2022	*	24:43	3-5	.600	0-1	.000	4-4	1.000	1	4	5	3.7	1	1	0	0	0	10	10.7
vs Tulane	11/21/2022	*	24:31	1-7	.143	0-2	.000	6-6	1.000	2	5	7	4.5	3	0	2	0	1	8	10.0
vs Kansas St.	11/22/2022	*	32:48	8-13	.615	0-2	.000	3-3	1.000	1	4	5	4.6	5	2	3	1	0	19	11.8
vs Akron	11/23/2022	*	31:19	8-14	.571	1-1	1.000	3-4	.750	2	4	6	4.8	1	2	3	1	1	20	13.2
Sam Houston	11/28/2022	*	24:10	3-6	.500	1-3	.333	7-9	.778	1	6	7	5.1	1	2	1	2	2	14	13.3
at LMU (CA)	12/03/2022	*	18:42	1-6	.167	0-3	.000	0-0	.000	0	1	1	4.6	3	0	0	0	0	2	11.9
at Pepperdine	12/06/2022	*	19:15	3-6	.500	0-0	.000	3-3	1.000	0	4	4	4.6	1	0	3	0	0	9	11.6
at Oregon	12/10/2022	*	22:33	2-7	.286	0-1	.000	1-1	1.000	2	4	6	4.7	2	1	1	0	1	5	10.9
UC San Diego	12/14/2022	*	25:42	6-10	.600	1-4	.250	4-4	1.000	0	5	5	4.7	3	0	2	0	1	17	11.5
Norfolk St.	12/21/2022	*	27:56	9-9	1.000	1-1	1.000	4-4	1.000	2	6	8	5.0	3	2	0	0	0	23	12.4
Boise St.	12/28/2022	*	23:22	4-7	.571	0-2	.000	5-6	.833	0	2	2	4.8	2	0	1	0	0	13	12.5
at Air Force	12/31/2022	*	25:51	7-13	.538	0-0	.000	2-2	1.000	4	4	8	5.0	4	0	3	0	1	16	12.7
Colorado St.	01/04/2023	*	23:30	5-5	1.000	2-2	1.000	4-4	1.000	0	6	6	5.1	3	1	1	1	0	16	12.9
at San Jose St.	01/07/2023	*	12:51	4-9	.444	0-1	.000	0-1	.000	0	2	2	4.9	3	1	1	0	1	8	12.6
Totals		16	382:50	73-135	.541	9-28	.321	47-54	.870	16	62	78	4.9	39	13	29	6	11	202	12.6

Player Averages

,											
Games Played	Minutes/ game	Points/ game	FG Pct	3FG Pct	FT Pct	Rebounds/ game	Assists/ game	Turnovers/ game	Assist/Turnover ratio	Steals/ game	Blocks/ game
16	23.9	12.6	54.1	32.1	87.0	4.9	0.8	1.8	0.4	0.7	0.4

Baker's Career Statistics

				Field G	oals	3-Poi	nt	F-Thro	ws		Rebo	unds						Scoring		
SEASON	TEAM	GP-GS	MIN/AVG	FG-FGA	FG%	3FG-3FGA	3FG%	FT-FTA	FT%	OFF	DEF	TOT	AVG	PF-FO	Α	то	BLK	STL	PTS	AVG
2019-20	UT	23-0	192/8.3	19-69	.275	6-39	.154	5-15	.333	14	30	44	1.9	29-0	8	20	2	5	49	2.1
2021-22	Nevada	31-27	675/21.8	137-251	.546	26-66	.394	55-81	.679	42	109	151	4.9	64-1	25	63	7	14	355	11.5
2022-23	Nevada	16-16	383/23.9	73-135	.541	9-28	.321	47-54	.870	16	62	78	4.9	39-1	13	29	6	11	202	12.6
TOTAL FO	R Nevada	47-43	1057/22.5	210-386	.544	35-94	.372	102-135	.756	58	171	229	4.9	103-2	38	92	13	25	557	11.9
TO	ΓAL	70-43	1249/17.8	229-455	.503	41-133	.308	107-150	.713	72	201	273	3.9	132-2	46	112	15	30	606	8.7

2022-23 OVERALL STATS



2022-23 Nevada Men's Basketball Combined Team Statistics All games

Page 1/1 as of Jan 10, 2023

Game Records

Record	Overall	Home	Away	Neutral
ALL GAMES	14-3	8-0	4-2	2-1
CONFERENCE	4-0	2-0	2-0	0-0
NON-CONFERENCE	10-3	6-0	2-2	2-1

Score by Periods				
Team	1st	2nd	ОТ	TOT
Nevada	557	681	7	1245
Opponents	482	587	16	1085

Team Box Score

···	III DOX SCOLE										1											
No	Player				Tota	ı	3-Poi	nt	F-Thr	ow		Rebo	ounds									
NO.	riayei	GP-GS	MIN	AVG	FG-FGA	FG%	3FG-3FGA	3FG%	FT-FTA	FT%	OFF	DEF	TOT	AVG	PF	DQ	Α	то	BLK	STL	PTS	AVG
2	LUCAS, Jarod	17-17	588:15	34.6	82-208	.394	47-123	.382	78-90	.867	3	37	40	2.4	18	0	24	16	0	5	289	17.0
13	BLACKSHEAR, Kenan	17-17	538:49	31.7	76-166	.458	10-36	.278	78-97	.804	9	73	82	4.8	51	2	81	54	4	24	240	14.1
50	BAKER, Will	16-16	382:50	23.9	73-135	.541	9-28	.321	47-54	.870	16	62	78	4.9	39	1	13	29	6	11	202	12.6
42	HYMES, K.J.	4-1	65:26	16.4	12-18	.667	2-2	1.000	10-19	.526	7	11	18	4.5	12	0	2	2	12	1	36	9.0
11	DAVIDSON, Nick	17-0	316:60	18.6	41-82	.500	17-40	.425	38-49	.776	26	44	70	4.1	45	1	4	21	7	9	137	8.1
5	WILLIAMS, Darrion	17-14	483:22	28.4	42-109	.385	16-52	.308	17-21	.810	24	100	124	7.3	43	1	45	16	6	26	117	6.9
14	COLEMAN, Tre	17-17	525:31	30.9	36-81	.444	15-42	.357	22-30	.733	12	47	59	3.5	39	1	41	15	13	14	109	6.4
3	PETTIGREW, Trey	16-0	205:50	12.9	18-57	.316	7-27	.259	12-15	.800	4	24	28	1.8	26	0	7	10	5	3	55	3.4
1	POWELL, Tyler	17-0	191:57	11.3	16-43	.372	10-27	.370	3-7	.429	6	18	24	1.4	20	0	8	7	1	3	45	2.6
20	FOSTER, Daniel	9-3	116:11	12.9	6-14	.429	0-4	.000	1-4	.250	5	15	20	2.2	17	0	11	9	2	5	13	1.4
10	WIGINGTON, Snookey	2-0	03:35	1.8	0-0	.000	0-0	.000	2-2	1.000	0	1	1	0.5	2	0	0	0	0	0	2	1.0
34	FLANNIGAN, John	4-0	06:13	1.6	0-2	.000	0-1	.000	0-0	.000	0	1	1	0.3	0	0	1	1	0	0	0	0.0
Tea	m										23	29	52					2				
Tot	al	17	3425		402-915	.439	133-382	.348	308-388	.794	135	462	597	35.1	312	6	237	182	56	101	1245	73.2
Op	ponents	17	3425		379-954	.397	123-387	.318	204-290	.703	159	422	581	34.2	339	4	199	221	37	82	1085	63.8

Team Statistics

	NEVADA	OPF
Scoring	1245	1085
Points per game	73.2	63.8
Scoring margin	+9.4	-
Field goals-att	402-915	379-954
Field goal pct	.439	.397
3 point fg-att	133-382	123-387
3-point FG pct	.348	.318
3-pt FG made per game	7.8	7.2
Free throws-att	308-388	204-290
Free throw pct	.794	.703
F-Throws made per game	18.1	12.0
Rebounds	597	581
Rebounds per game	35.1	34.2
Rebounding margin	+0.9	-
Assists	237	199
Assists per game	13.9	11.7
Turnovers	182	221
Turnovers per game	10.7	13.0
Turnover margin	+2.3	-
Assist/turnover ratio	1.3	0.9
Steals	101	82
Steals per game	5.9	4.8
Blocks	56	37
Blocks per game	3.3	2.2
Winning streak	6	-
Home win streak	8	-
Attendance	42102	13220
Home games-Avg/Game	8-5263	6-2203
Neutral site-Avg/Game	-	3-400

Team Results

Date	Opponent		Score	Att.
11/07/2022	Utah Tech	w	84-71	5407
11/12/2022	Grand Canyon	w	59-46	5705
11/15/2022	William Jessup	w	98-54	4904
11/18/2022	at UT Arlington	W	62-43	1475
11/21/2022	vs Tulane	w	75-66	0
11/22/2022	vs Kansas St.	Lot	87-96	1200
11/23/2022	vs Akron	w	62-58	0
11/28/2022	Sam Houston	w	78-60	0
12/03/2022	at LMU (CA)	L	52-64	1121
12/06/2022	at Pepperdine	w	85-77	633
12/10/2022	at Oregon	L	65-78	5416
12/14/2022	UC San Diego	w	64-56	6693
12/21/2022	Norfolk St.	w	78-66	5380
12/28/2022	Boise St.	W	74-72	7911
12/31/2022	at Air Force	w	75-69	1704
01/04/2023	Colorado St.	w	80-69	6102
01/07/2023	at San Jose St.	W	67-40	2871

2022-23 TEAM STATS



2022-23 Nevada Men's Basketball Overall Team Statistics All games

Page 1/1 as of Jan 10, 2023

Team Statistics

	NEVADA	OPP
Scoring	1245	1085
Points per game	73.2	63.8
Scoring margin	+9.4	-
Field goals-att	402-915	379-954
Field goal pct	.439	.397
3 point fg-att	133-382	123-387
3-point FG pct	.348	.318
3-pt FG made per game	7.8	7.2
Free throws-att	308-388	204-290
Free throw pct	.794	.703
F-Throws made per game	18.1	12.0
Rebounds	597	581
Rebounds per game	35.1	34.2
Rebounding margin	+0.9	-
Assists	237	199
Assists per game	13.9	11.7
Turnovers	182	221
Turnovers per game	10.7	13.0
Turnover margin	+2.3	-
Assist/turnover ratio	1.3	0.9
Steals	101	82
Steals per game	5.9	4.8
Blocks	56	37
Blocks per game	3.3	2.2
Winning streak	6	-
Home win streak	8	-
Attendance	42102	13220
Home games-Avg/Game	8-5263	6-2203
Neutral site-Avg/Game	-	3-400

Score by Periods

Team	1st	2nd	ОТ	ТОТ
Nevada	557	681	7	1245
Opponents	482	587	16	1085

SCHEDULE-RESULTS



2022-23 Nevada Men's Basketball Season Schedule/Results & Leaders All games

Page 1/1 as of Jan 10, 2023

Game Records

Record	Overall	Home	Away	Neutral
ALL GAMES	14-3	8-0	4-2	2-1
CONFERENCE	4-0	2-0	2-0	0-0
NON-CONFERENCE	10-3	6-0	2-2	2-1

Team Results

realli Nesults	•					
Date	Opponent		Score	Att.	High Points	High Rebounds
11/07/2022	Utah Tech	W	84-71	5407	(17) LUCAS, Jarod	(9) WILLIAMS, Darrion
11/12/2022	Grand Canyon	W	59-46	5705	(20) BLACKSHEAR, Kenan	(6) BLACKSHEAR, Kenan
11/15/2022	William Jessup	W	98-54	4904	(19) LUCAS, Jarod	(11) WILLIAMS, Darrion
11/18/2022	at UT Arlington	W	62-43	1475	(18) LUCAS, Jarod	(8) WILLIAMS, Darrion
11/21/2022	vs Tulane	W	75-66	0	(22) LUCAS, Jarod	(10) BLACKSHEAR, Kenan
11/22/2022	vs Kansas St.	Lot	87-96	1200	(20) LUCAS, Jarod	(5) BAKER, Will
11/23/2022	vs Akron	W	62-58	0	(20) BAKER, Will	(10) WILLIAMS, Darrion
11/28/2022	Sam Houston	W	78-60	0	(16) BLACKSHEAR, Kenan	(10) WILLIAMS, Darrion
					(16) LUCAS, Jarod	
12/03/2022			52-64	1121	(18) LUCAS, Jarod	(7) WILLIAMS, Darrion
12/06/2022			85-77	633	(22) BLACKSHEAR, Kenan	(8) DAVIDSON, Nick
12/10/2022	at Oregon	L	65-78	5416	(20) BLACKSHEAR, Kenan	(6) BAKER, Will
						(6) WILLIAMS, Darrion
12/14/2022	UC San Diego	W	64-56	6693	(19) BLACKSHEAR, Kenan	(10) WILLIAMS, Darrion
12/21/2022	Norfolk St.	W	78-66	5380	(23) BAKER, Will	(11) WILLIAMS, Darrion
12/28/2022	Boise St.	W	74-72	7911	(20) BLACKSHEAR, Kenan	(7) COLEMAN, Tre
12/31/2022	at Air Force	W	75-69	1704	(28) LUCAS, Jarod	(8) BAKER, Will
01/04/2023 Colorado St. W		W	80-69	6102	(16) LUCAS, Jarod	(7) WILLIAMS, Darrion
					(16) BAKER, Will	
01/07/2023	at San Jose St.	W	67-40	2871	(15) DAVIDSON, Nick	(10) WILLIAMS, Darrion

Attendance Summary

	Games	Attend	Avg/Game
Home	8	42102	5263
Away	6	13220	2203
Neutral	3	1200	400
Total	17	56522	3325

NEVADA G-B-G 2022-23



2022-23 Nevada Men's Basketball Team Game-by-Game All games

Page 1/1 as of Jan 10, 2023

				Tota	I	3-Pointe	ers	Free th	rows		Rebo	ounds								
Opponent	Date	Score		FG-FGA	PCT	3FG-3FGA	PCT	FT-FTA	PCT	OFF	DEF	TOT	AVG	PF	Α	то	BLK	STL	PTS	AVG
Utah Tech	11/07/2022	84-71	W	29-58	.500	6-20	.300	20-26	.769	9	27	36	36.0	21	21	12	9	10	84	84.0
Grand Canyon	11/12/2022	59-46	W	18-51	.353	7-21	.333	16-20	.800	6	31	37	36.5	13	8	6	5	4	59	71.5
William Jessup	11/15/2022	98-54	W	31-59	.525	14-27	.519	22-29	.759	8	37	45	39.3	16	23	9	4	6	98	80.3
at UT Arlington	11/18/2022	62-43	W	23-52	.442	3-19	.158	13-22	.591	8	36	44	40.5	27	11	17	6	6	62	75.8
vs Tulane	11/21/2022	75-66	W	17-44	.386	10-24	.417	31-38	.816	9	31	40	40.4	20	11	16	5	3	75	75.6
vs Kansas St.	11/22/2022	87-96	Lot	28-54	.519	9-22	.409	22-27	.815	6	16	22	37.3	27	16	11	4	6	87	77.5
vs Akron	11/23/2022	62-58	W	21-57	.368	9-21	.429	11-13	.846	10	23	33	36.7	14	13	9	3	3	62	75.3
Sam Houston	11/28/2022	78-60	W	21-49	.429	10-25	.400	26-34	.765	9	27	36	36.6	20	17	10	5	6	78	75.6
at LMU (CA)	12/03/2022	52-64	L	16-51	.314	7-21	.333	13-15	.867	5	21	26	35.4	17	9	9	2	5	52	73.0
at Pepperdine	12/06/2022	85-77	W	29-61	.475	7-21	.333	20-24	.833	8	31	39	35.8	18	8	10	3	6	85	74.2
at Oregon	12/10/2022	65-78	L	22-66	.333	7-28	.250	14-14	1.000	10	26	36	35.8	16	14	7	0	6	65	73.4
UC San Diego	12/14/2022	64-56	W	22-49	.449	5-21	.238	15-23	.652	5	34	39	36.1	16	12	10	2	7	64	72.6
Norfolk St.	12/21/2022	78-66	W	26-53	.491	8-30	.267	18-22	.818	8	23	31	35.7	16	21	7	2	6	78	73.0
Boise St.	12/28/2022	74-72	W	23-50	.460	10-23	.435	18-23	.783	4	24	28	35.1	18	14	12	1	3	74	73.1
at Air Force	12/31/2022	75-69	W	23-51	.451	6-14	.429	23-26	.885	9	25	34	35.1	22	12	13	2	6	75	73.2
Colorado St.	01/04/2023	80-69	W	26-45	.578	7-20	.350	21-23	.913	7	22	29	34.7	17	15	14	2	7	80	73.6
at San Jose St.	01/07/2023	67-40	W	27-65	.415	8-25	.320	5-9	.556	14	28	42	35.1	14	12	10	1	11	67	73.2
Total		1245		402-915	.439	133-382	.348	308-388	.794	135	462	597	35.1	312	237	182	56	101	1245	73.2
Opponents		1085		379-954	.397	123-387	.318	204-290	.703	159	422	581	34.2	339	199	221	37	82	1085	63.8

Nevada Averages

Games Played	Points/ game	FG Pct	3FG Pct	FT Pct	Rebounds/ game	Assists/ game	Turnovers/ game	Assist/Turnover ratio	Steals/ game	Blocks/ game
17	73.2	43.9	34.8	79.4	35.1	13.9	10.7	1.3	5.9	3.3

2022-23 OPPONENT G-B-G



2022-23 Nevada Men's Basketball Opponents Game-by-Game All games

Page 1/1 as of Jan 10, 2023

				Tota	l	3-Pointe	ers	Free thr	ows		Rebo	unds								
Opponent	Date	Score		FG-FGA	PCT	3FG-3FGA	PCT	FT-FTA	PCT	OFF	DEF	тот	AVG	PF	Α	то	BLK	STL	PTS	AVG
Utah Tech	11/07/2022	84-71	W	22-58	.379	8-22	.364	19-25	.760	12	22	34	34.0	23	12	16	0	7	71	71.0
Grand Canyon	11/12/2022	59-46	W	16-55	.291	5-23	.217	9-12	.750	10	28	38	36.0	18	7	9	1	1	46	58.5
William Jessup	11/15/2022	98-54	W	20-60	.333	8-31	.258	6-13	.462	8	24	32	34.7	20	16	14	0	5	54	57.0
at UT Arlington	11/18/2022	62-43	W	10-56	.179	3-25	.120	20-30	.667	15	25	40	36.0	23	4	14	1	8	43	53.5
vs Tulane	11/21/2022	75-66	W	24-64	.375	7-28	.250	11-16	.688	10	22	32	35.2	27	13	8	3	9	66	56.0
vs Kansas St.	11/22/2022	87-96	Lot	33-60	.550	8-17	.471	22-28	.786	13	23	36	35.3	20	21	15	3	2	96	62.7
vs Akron	11/23/2022	62-58	W	22-51	.431	7-22	.318	7-11	.636	6	27	33	35.0	19	8	14	1	6	58	62.0
Sam Houston	11/28/2022	78-60	W	18-53	.340	5-17	.294	19-26	.731	13	24	37	35.3	24	7	13	1	4	60	61.8
at LMU (CA)	12/03/2022	52-64	L	24-56	.429	6-20	.300	10-16	.625	11	31	42	36.0	17	11	13	5	5	64	62.0
at Pepperdine	12/06/2022	85-77	W	25-65	.385	14-28	.500	13-15	.867	11	26	37	36.1	19	8	13	2	6	77	63.5
at Oregon	12/10/2022	65-78	L	27-59	.458	11-27	.407	13-19	.684	10	34	44	36.8	12	17	11	11	4	78	64.8
UC San Diego	12/14/2022	64-56	W	21-59	.356	7-20	.350	7-8	.875	5	27	32	36.4	18	10	8	1	3	56	64.1
Norfolk St.	12/21/2022	78-66	W	27-55	.491	4-18	.222	8-10	.800	7	21	28	35.8	22	10	12	1	5	66	64.2
Boise St.	12/28/2022	74-72	W	26-55	.473	5-16	.313	15-22	.682	10	28	38	35.9	22	11	13	1	2	72	64.8
at Air Force	12/31/2022	75-69	W	24-52	.462	9-21	.429	12-16	.750	6	20	26	35.3	21	18	13	2	4	69	65.1
Colorado St.	01/04/2023	80-69	W	25-51	.490	10-28	.357	9-13	.692	7	14	21	34.4	19	16	15	2	6	69	65.3
at San Jose St.	01/07/2023	67-40	W	15-45	.333	6-24	.250	4-10	.400	5	26	31	34.2	15	10	20	2	5	40	63.8
Total		1085		379-954	.397	123-387	.318	204-290	.703	159	422	581	34.2	339	199	221	37	82	1085	63.8
Nevada		1245		402-915	.439	133-382	.348	308-388	.794	135	462	597	35.1	312	237	182	56	101	1245	73.2

Opponents Averages

Games	Points/	EG Det	3FG	FT Pct	Rebounds/	Assists/	Turnovers/	Assist/Turnover	Steals/	Blocks/
Played	game	ru PCC	Pct	riret	game	game	game	ratio	game	game

2022-23 PTS-REB-AST



2022-23 Nevada Men's Basketball Points-rebounds-assists All games

Page 1/1 as of Jan 10, 2023

0	D-t-	Score		1	2	3	5	10	11	13	14	20	34	42
Opponent	Date	Score		POWELL,TYL	LUCAS,JARO	PETTIGREW,	WILLIAMS,D	WIGINGTON,	DAVIDSON,N	BLACKSHEAR	COLEMAN,TF	FOSTER,DAN	FLANNIGAN,	HYMES,K.J.
Utah Tech	11/07/2022	84-71	W	0-1-1	17-1-3	DNP	15-9-3	DNP	11-4-0	9-4-7	8-2-3	3-3-2	DNP	8-5-1
Grand Canyon	11/12/2022	59-46	W	0-2-0	9-3-1	5-2-0	6-5-0	DNP	2-5-0	20-6-5	5-2-2	0-4-0	DNP	3-5-0
William Jessup	11/15/2022	98-54	W	2-1-1	19-2-1	12-4-2	7-11-3	DNP	18-4-0	12-10-10	6-4-2	6-3-2	0-0-1	16-4-1
at UT Arlington	11/18/2022	62-43	W	3-2-1	18-4-2	2-2-0	7-8-0	DNP	0-6-0	7-7-4	6-3-2	0-2-1	DNP	9-4-0
vs Tulane	11/21/2022	75-66	W	1-1-0	22-6-3	6-2-0	7-6-3	DNP	7-4-0	11-10-5	13-2-0	DNP	DNP	DNP
vs Kansas St.	11/22/2022	87-96	Lot	7-2-0	20-2-1	0-2-1	10-2-1	DNP	4-3-0	17-4-10	10-0-1	DNP	DNP	DNP
vs Akron	11/23/2022	62-58	W	0-0-0	16-1-1	2-2-0	6-10-4	DNP	3-2-0	10-5-4	5-4-2	DNP	DNP	DNP
Sam Houston	11/28/2022	78-60	W	0-0-0	16-2-1	0-1-1	9-10-5	DNP	13-6-0	16-3-4	10-2-4	DNP	DNP	DNP
at LMU (CA)	12/03/2022	52-64	L	3-0-0	18-2-0	4-0-1	5-7-4	DNP	11-3-0	5-4-3	4-6-1	0-0-0	0-0-0	DNP
at Pepperdine	12/06/2022	85-77	W	10-6-0	18-2-0	7-5-0	2-2-2	DNP	9-8-0	22-3-4	8-5-2	DNP	DNP	DNP
at Oregon	12/10/2022	65-78	L	3-0-0	16-1-1	3-2-0	6-6-5	DNP	5-4-3	20-5-2	7-3-2	DNP	DNP	DNP
UC San Diego	12/14/2022	64-56	W	0-1-0	13-3-1	0-0-0	2-10-3	DNP	4-3-0	19-5-4	9-6-4	DNP	DNP	DNP
Norfolk St.	12/21/2022	78-66	W	0-1-2	17-0-1	6-1-2	7-11-2	2-0-0	9-2-0	12-3-4	2-4-8	DNP	0-0-0	DNP
Boise St.	12/28/2022	74-72	W	8-0-0	14-4-2	1-3-0	3-4-1	DNP	8-1-0	20-2-5	7-7-4	0-2-2	DNP	DNP
at Air Force	12/31/2022	75-69	W	0-2-1	28-3-2	2-0-0	6-6-3	DNP	6-3-0	14-4-4	3-4-2	0-2-0	DNP	DNP
Colorado St.	01/04/2023	80-69	W	5-3-1	16-1-4	0-2-0	10-7-2	DNP	12-3-1	15-2-3	6-2-1	0-2-2	DNP	DNP
at San Jose St.	01/07/2023	67-40	W	3-2-1	12-3-0	5-0-0	9-10-4	0-1-0	15-9-0	11-5-3	0-3-1	4-2-2	0-1-0	DNP

Opponent	Date	Score		50 BAKER,WILL
Utah Tech	11/07/2022	84-71	W	13-4-1
Grand Canyon	11/12/2022	59-46	W	9-2-0
William Jessup	11/15/2022	98-54	W	DNP
at UT Arlington	11/18/2022	62-43	W	10-5-1
vs Tulane	11/21/2022	75-66	W	8-7-0
vs Kansas St.	11/22/2022	87-96	Lot	19-5-2
vs Akron	11/23/2022	62-58	W	20-6-2
Sam Houston	11/28/2022	78-60	W	14-7-2
at LMU (CA)	12/03/2022	52-64	L	2-1-0
at Pepperdine	12/06/2022	85-77	W	9-4-0
at Oregon	12/10/2022	65-78	L	5-6-1
UC San Diego	12/14/2022	64-56	W	17-5-0
Norfolk St.	12/21/2022	78-66	W	23-8-2
Boise St.	12/28/2022	74-72	W	13-2-0
at Air Force	12/31/2022	75-69	W	16-8-0
Colorado St.	01/04/2023	80-69	W	16-6-1
at San Jose St.	01/07/2023	67-40	W	8-2-1

2022-23 PER 40 MIN



2022-23 Nevada Men's Basketball Season Box - Average per 40 Minutes All games

Page 1/1 as of Jan 10, 2023

##	Player	min	fgm	fga	pct	3fgm	3fga	pct	ftm	fta	pct	oreb	dreb	treb	pf	а	to	blk	stl	pts
50	BAKER, Will	40	7.6	14.1	.541	0.9	2.9	.321	4.9	5.6	.870	1.7	6.5	8.1	4.1	1.4	3.0	0.6	1.1	21.1
13	BLACKSHEAR, Kenan	40	5.6	12.3	.458	0.7	2.7	.278	5.8	7.2	.804	0.7	5.4	6.1	3.8	6.0	4.0	0.3	1.8	17.8
14	COLEMAN, Tre	40	2.7	6.2	.444	1.1	3.2	.357	1.7	2.3	.733	0.9	3.6	4.5	3.0	3.1	1.1	1.0	1.1	8.3
11	DAVIDSON, Nick	40	5.2	10.3	.500	2.1	5.0	.425	4.8	6.2	.776	3.3	5.6	8.8	5.7	0.5	2.6	0.9	1.1	17.3
34	FLANNIGAN, John	40	0.0	12.9	.000	0.0	6.4	.000	0.0	0.0	.000	0.0	6.4	6.4	0.0	6.4	6.4	0.0	0.0	0.0
20	FOSTER, Daniel	40	2.1	4.8	.429	0.0	1.4	.000	0.3	1.4	.250	1.7	5.2	6.9	5.9	3.8	3.1	0.7	1.7	4.5
42	HYMES, K.J.	40	7.3	11.0	.667	1.2	1.2	1.000	6.1	11.6	.526	4.3	6.7	11.0	7.3	1.2	1.2	7.3	0.6	22.0
2	LUCAS, Jarod	40	5.6	14.1	.394	3.2	8.4	.382	5.3	6.1	.867	0.2	2.5	2.7	1.2	1.6	1.1	0.0	0.3	19.7
3	PETTIGREW, Trey	40	3.5	11.1	.316	1.4	5.2	.259	2.3	2.9	.800	0.8	4.7	5.4	5.1	1.4	1.9	1.0	0.6	10.7
1	POWELL, Tyler	40	3.3	9.0	.372	2.1	5.6	.370	0.6	1.5	.429	1.3	3.8	5.0	4.2	1.7	1.5	0.2	0.6	9.4
10	WIGINGTON, Snookey	40	0.0	0.0	.000	0.0	0.0	.000	22.3	22.3	1.000	0.0	11.2	11.2	22.3	0.0	0.0	0.0	0.0	22.3
5	WILLIAMS, Darrion	40	3.5	9.0	.385	1.3	4.3	.308	1.4	1.7	.810	2.0	8.3	10.3	3.6	3.7	1.3	0.5	2.2	9.7

Note: All statistics are pro-rated based on an average per 40-minute game.

NC44

Official Basketball Box Score - Final Utah Tech at Nevada

NC44

Official Basketball Box Score - Final **Grand Canyon at Nevada** 11/12/22 Lawlor Events Center, Reno 2022-23 Men's Basketball

Officials: John Higgins, D.G. Nelson, Michael Gre

Jtah	Tech - 71		Re	ecord: 0	1-1													
				FG	3P	FT	Re	bou	nds	Fo	uls	ТР	۸6	то	ет	Blo	cks	+/-
NO.	Name		Min	M-A	M-A	M-A	OR	DR	TOT	PF	FD	11	~3	10	31	BS	BA	+/-
14	Dancell Leter	П	19:03	1-6	0-2	1-1	1	1	2	4	1	3	1	1	0	0	2	-5
22	Frank Staine	F	26:28	3-11	2-5	1-1	2	0	2	2	2	9	2	1	2	0	1	-3
30	Tanner Christensen	F	21:33	2-7	0-0	3-5	4	7	11	4	3	7	1	0	0	0	2	-11
3	Cameron Gooden	G	29:43	5-15	1-6	5-6	0	1	1	1	6	16	1	7	2	0	2	-9
11	loa Gonsalves (32:07	5-7	3-4	0-1	0	8	8	2	1	13	3	2	2	0	1	-8
24	Jacob Nicolds		20:57	2-2	1-1	0-0	1	0	1	3	3	5	2	2	0	0	0	-8
21	Isaiah Pope		24:14	2-7	1-3	5-7	2	2	4	3	3	10	1	3	0	0	1	-12
2	Trey Edmonds		18:27	1-1	0-0	4-4	1	2	3	4	2	6	1	0	0	0	0	-2
23	Hagen Wright	07:28	1-2	0-1	0-0	1	0	1	0	0	2	0	0	1	0	0	-7	
Tear	n		0	1	1			0		0								
Tota	als			22-58	8-22	19-25	12	22	34	23	21	71	12	16	7	0	9	-13
											-	Tech	nica	l Fo	uls:	Lete	2 no	5:5

| Shooting By Period | 11-31 | 35.5% | 3PT% | 6-12 | 50.0% | FT% | 11-13 | 84.6% | 274 | FF% | 2-10 | 20.0% | FT% | 8-12 | 66.7% | 676 | 676 | 8-12 | 66.7% | 676 | 8-12 | 66.7% | 676 | 8-12 | 66.7% | 676 | 8-12 | 66.7% | 676 | 676 | 676 | 676 | 676 | 676 | 676 | 676 | 676 | 676 | 676 | 676 | 676 | 676 | 676 | 676 | 676 | 676 | 676 | 676 | 676 | 676 | 676 | 676 | 676 | 676 | 676 | 676 | 676 | 676 | 676 | 676 | 676 | 676 | 676 | 676 | 676 | 676 | 676 | 676 | 676 | 676 | 676 | 676 | 676 | 676 | 676 | 676 | 676 | 676 | 676 | 676 | 676 | 676 | 676 | 676 | 676 | 676 | 676 | 676 | 676 | 676 | 676 | 676 | 676 | 676 | 676 | 676 | 676 | 676 | 676 | 676 | 676 | 676 | 676 | 676 | 676 | 676 | 676 | 676 | 676 | 676 | 676 | 676 | 676 | 676 | 676 | 676 | 676 | 676 | 676 | 676 | 676 | 676 | 676 | 676 | 676 | 676 | 676 | 676 | 676 | 676 | 676 | 676 | 676 | 676 | 676 | 676 | 676 | 676 | 676 | 676 | 676 | 676 | 676 | 676 | 676 | 676 | 676 | 676 | 676 | 676 | 676 | 676 | 676 | 676 | 676 | 676 | 676 | 676 | 676 | 676 | 676 | 676 | 676 | 676 | 676 | 676 | 676 | 676 | 676 | 676 | 676 | 676 | 676 | 676 | 676 | 676 | 676 | 676 | 676 | 676 | 676 | 676 | 676 | 676 | 676 | 676 | 676 | 676 | 676 | 676 | 676 | 676 | 676 | 676 | 676 | 676 | 676 | 676 | 676 | 676 | 676 | 676 | 676 | 676 | 676 | 676 | 676 | 676 | 676 | 676 | 676 | 676 | 676 | 676 | 676 | 676 | 676 | 676 | 676 | 676 | 676 | 676 | 676 | 676 | 676 | 676 | 676 | 676 | 676 | 676 | 676 | 676 | 676 | 676 | 676 | 676 | 676 | 676 | 676 | 676 | 676 | 676 | 676 | 676 | 676 | 676 | 676 | 676 | 676 | 676 | 676 | 676 | 676 | 676 | 676 | 676 | 676 | 676 | 676 | 676 | 676 | 676 | 676 | 676 | 676 | 676 | 676 | 676 | 676 | 676 | 676 | 676 | 676 | 676 | 676 | 676 | 676 | 676 | 676 | 676 | 676 | 676 | 676 | 676 | 676 | 676 | 676 | 676 | 676 | 676 | 676 | 676 | 676 | 676 | 676 | 676 | 676 | 676 | 676 | 676 | 676 | 676 | 676 | 676 | 676 | 676 | 676 | 676 | 676 | 676 | 676 | 676 | 676 | 676 | 676 | 676 | 676 | 676 | 676 | 676 | 676 | 676 | 676 | 676 | 676 | 676 | 676 | 676 | 676 | 676 | 676 | 676 | 6

Gran	d Canyon - 46		Re	cord: 2	-1													
				FG	3P	FT	Re	bοι	ınds	Fo	uls	ŦΩ	40	то	СТ	Blo	cks	+/-
NO.	Name		Min	M-A	M-A	M-A	OR	DR	TOT	PF	FD	IP	AS	10	31	BS	BA	T/-
24	Yvan Ouedraogo	F	25:53	3-4	0-0	0-1	3	2	5	3	2	6	0	1	0	1	1	-9
30	Gabe McGlothan	F	32:26	1-6	0-3	0-0	1	7	8	2	2	2	1	1	0	0	1	-9
0	Ray Harrison	G	33:18	1-10	0-5	1-2	1	2	3	2	1	3	2	2	0	0	1	-13
10	Jovan Blacksher Jr.	G	36:44	6-14	1-4	3-3	0	1	1	3	3	16	3	3	1	0	0	-19
20	Noah Baumann	G	23:45	1-7	0-4	0-0	0	5	5	1	1	2	0	0	0	0	1	-15
2	Chance McMillian		30:13	3-9	3-4	4-4	1	3	4	3	3	13	1	0	0	0	0	-10
13	Aidan Igiehon		06:27	0-1	0-0	1-2	0	3	3	0	1	1	0	0	0	0	1	4
55	Walter Ellis		08:08	1-4	1-3	0-0	0	3	3	3	0	3	0	0	0	0	0	10
33	Isaiah Shaw		01:39	0-0	0-0	0-0	1	0	1	0	0	0	0	0	0	0	0	-4
21	Logan Landers		01:27	0-0	0-0	0-0	0	0	0	1	0	0	0	0	0	0	0	0
Tear	n						3	2	5			0		2				
Tota	ıls			16-55	5-23	9-12	10	28	38	18	13	46	7	9	1	1	5	-13
													1	ech	nica	ΙFοι	ıls: N	ION
Neva	da - 59		Re	cord: 2	-0													

Shootii	ng By Pe	riod
1st FG%	8-26	30.8%
3PT%	3-12	25.0%
FT%	5-6	83.3%
2 nd FG%	8-29	27.6%
3PT%	2-11	18.2%
FT%	4-6	66.7%
GM FG%	16-55	29.1%
3PT%	5-23	21.7%
FT%	9-12	75.0%

5	-13			
uls: N	ONE			
ooko		Shooti	ng By P	oriod
UCKS	+/-	Olloon		
BA	٠,	Shooti 1st FG%	9-28	32.1%
	_	ADTM/	0.0	05.00

Neva	da - 84		Re	ecord: 1	-0																										
				FG	3P	FT	Rebounds		Rebounds F			Rebounds Fo		Fouls		Fouls T		۸C	то	ет	Blo	cks	+/-								
NO.	Name		Min	M-A	M-A	M-A	OR	DR	TOT	PF	FD	11	~3	10	31	BS	BA	+/-													
14	Tre Coleman	F	19:54	3-5	0-1	2-2	2	0	2	4	1	8	3	0	0	1	0	2													
50	Will Baker	С	23:26	6-9	0-1	1-3	1	3	4	3	3	13	1	6	3	1	0	14													
2	Jarod Lucas	G	37:09	4-17	2-9	7-7	0	1	1	0	6	17	3	1	0	0	0	11													
13	Kenan Blackshear	G	29:26	3-6	0-1	3-4	0	4	4	3	4	9	7	3	4	0	0	15													
20	Daniel Foster	G	15:17	1-2	0-0	1-2	0	3	3	4	3	3	2	2	0	1	0	-6													
5	Darrion Williams		19:18	5-7	3-4	2-2	2	7	9	2	2	15	3	0	1	1	0	15													
42	K.J. Hymes		16:34	3-4	0-0	2-3	2	3	5	2	2	8	1	0	0	5	0	-1													
11	Nick Davidson		17:43	4-6	1-3	2-3	2	2	4	2	2	11	0	0	0	0	0	7													
1	Tyler Powell		21:13	0-2	0-1	0-0	0	1	1	1	0	0	1	0	2	0	0	8													
Tear	Team						0	3	3			0		0																	
Tota	als			29-58	6-20	20-26	9	27	36	21	23	84	21	12	10	9	0	13													
To be to the control of the control																															

Utah T Nevada

 Biggest lead
 6 (1 st 16:17)
 20 (2 nd 4:29)

 Best Scoring Run
 5 (1 st 8:07)
 8 (1 st 3:17)

Lead Changes
Times Tied
Time with Lead 11:18

Shooti	ng By Pe	eriod									
1st FG%	13-26	50.0%									
3PT%	2-9	22.2%									
FT%	16-20	80%									
2nd FG%	16-32	50.0%									
3PT%	4-11	36.4%									
FT%	4-6	66.7%									
GM FG%	29-58	50.0%									
3PT%	6-20	30.0%									
FT%	20-26	76.9%									
Dead Ball Rebounds: 4, 0											

Neva	da - 59		Re	cord: 2	-0													
				FG	3P	FT	Re	ebo	unds	Fo	uls	тр	۸C	то	ет	Blo	ocks	+/-
NO.	Name		Min	M-A	M-A	M-A	OR	DR	TOT	PF	FD	11-	~	10	31	BS	BA	+/-
14	Tre Coleman	F	32:08	1-2	1-2	2-2	0	2	2	2	1	5	2	0	0	0	0	9
50	Will Baker	С	22:10	3-9	3-4	0-0	0	2	2	1	1	9	0	2	0	0	0	4
2	Jarod Lucas	G	33:00	2-9	1-3	4-4	0	3	3	1	5	9	1	0	0	0	0	11
13	Kenan Blacks	hear G	36:44	8-16	1-5	3-4	0	6	6	2	3	20	5	1	1	0	1	19
20	Daniel Foster	G	14:15	0-4	0-2	0-0	2	2	4	1	1	0	0	2	1	1	0	-7
5	Darrion Willian	ns	18:04	2-4	0-1	2-3	0	5	5	1	2	6	0	0	1	1	0	2
42	K.J. Hymes		12:05	0-0	0-0	3-5	3	2	5	3	4	3	0	0	0	1	0	4
11	Nick Davidson	ı	16:42	0-2	0-1	2-2	1	4	5	1	1	2	0	1	0	1	0	10
1	Tyler Powell		05:51	0-1	0-1	0-0	0	2	2	0	0	0	0	0	0	0	0	2
3	Trey Pettigrew	,	09:01	2-4	1-2	0-0	0	2	2	1	0	5	0	0	1	1	0	11
Tear	n						0	1	1			0		0				
Tota	ls			18-51	7-21	16-20	6	31	37	13	18	59	8	6	4	5	1	13
													Т	echr	nical	Fou	ıls: N	ONE
		GCU	NE	V	D-	ints fro	_	_	GCU	ME		_						,
Biac	est lead	7 (2 nd 14:54)	13 /2 N	d 2-44)	-		•••	_		_	v	Per	lod	_			oring	3
		7 (2 14.54)	10 (2	2.44)	ıu	rnover	S		5	9	_			1st	2n	d	TOT	

1	Shooti	ng By Pe	eriod
ı	1st FG%	9-28	32.1%
1	3PT%	2-8	25.0%
L	FT%	4-5	80%
1	2 nd FG%	9-23	39.1%
L	3PT%	5-13	38.5%
1	FT%	12-15	80%
L	GM FG%	18-51	35.3%
1	3PT%	7-21	33.3%
L	FT%	16-20	80.0%
L	Dead	Ball Rebo	ounds: 3, 0
L			

	GCU	NEV
Biggest lead	7 (2 nd 14:54)	13 (2 nd 2:44)
Best Scoring Run	8 (2 nd 16:43)	13 (2 nd 9:41)
Lead Changes	-	3
Times Tied		3
Time with Lead	15:23	20:09

				CCIIII	icai i				
Points from	GCU	NEV	Period by Perio						
Turnovers	5	9		1st	2nc				
Paint	20	18							
Second Chance	4	3	GCU	24	22				
Fast Breaks	2	6	NEV	24	0.5				
Bench	17	16	NEV	24	35				

NC44

Biggest lead

Official Basketball Box Score - Final William Jessup at Nevada 11/15/22 Lawlor Events Center, Reno 2022-23 Men's Basketball

Game Time: 7:00 PM Game Duration: 1:51 Attendance: 4,904

Official Basketball Box Score - Fina Nevada at UT Arlington 11/18/22 College Park Center, Arlingtor 2022-23 Men's Basketball

			FG	3P	FT	Re	bou	nds	Fo	uls					Blo	cks	
NO.	Name	Min	M-A	M-A	M-A		DR	тот		FD	TP	AS	то	ST	BS	BA	+/-
00	Cash Williams	26:45	0-6	0-2	0-0	0	1	1	4	1	0	5	6	1	0	1	-27
1	Jordan Adams	22:27	4-8	3-6	0-2	1	2	3	1	2	11	2	0	1	0	0	-24
11	Myles Corey	25:13	4-11	2-8	0-3	0	3	3	2	5	10	0	5	2	0	1	-37
25	Jayden DeJoseph	22:05	3-5	2-3	0-0	0	3	3	1	1	8	0	0	0	0	0	-20
32	Ashley Verma	13:34	2-4	0-1	1-2	0	2	2	2	1	5	1	0	0	0	0	-11
33	Charlie Garrison	14:19	0-2	0-0	0-0	2	2	4	3	1	0	1	0	0	0	2	-22
5	Nigel McKay	16:10	2-8	1-6	0-0	0	2	2	2	0	5	0	0	0	0	0	-17
10	Ty Artis	17:38	2-5	0-1	0-0	1	0	1	1	0	4	1	0	0	0	0	-19
4	Jahveon Medearis	15:28	2-8	0-3	0-0	1	1	2	1	0	4	2	1	1	0	0	-19
24	King Calhoun	10:53	0-1	0-1	2-2	0	1	1	1	1	2	2	0	0	0	0	-4
21	Luke Sayre	09:21	1-2	0-0	2-2	1	4	5	2	3	4	2	0	0	0	0	-9
30	David McCants	06:07	0-0	0-0	1-2	0	0	0	0	1	1	0	1	0	0	0	-11
ean	n					2	3	5			0		1				
Tota	ls		20-60	8-31	6-13	8	24	32	20	16	54	16	14	5	0	4	-44

. /	Shootii	ng By Pe	eriod	4
-24 -37 -20 -11 -22 -17 -19	1 st FG%	7-31	22.6%	ı
-27	3PT%	4-19	21.1%	ı
-24	FT%	0-1	0%	ı
-37	2 nd FG%	13-29	44.8%	ı
-20	3PT%	4-12	33.3%	I
-11	FT%	6-12	50%	I
-22	GM FG%	20-60	33.3%	I
-17	3PT%	8-31	25.8%	ı
-19	FT%	6-13	46.2%	ı
-19	Dead I	Ball Rebo	unds: 2, 0	I
-4				ı
-9				1

NC44	
Nevada - 62	

February 1.3 Per september 1.3 NO. Name
5 Darrion Williams
14 Tre Coleman
50 Will Baker
2 Jarod Lucas
13 Kenan Blackshear
42 K.J. Hymes
20 Daniel Foster
3 Trey Pettigrew
11 Nick Davidson
1 Tyler Powell
Team 4 3 5 1 1 3 1 3 5 4 4 6 0 1 3 1 3 1 1-3 0-1 0-1 2-7 0-1 0-0 0-1 0-1 0-3 0-1 1-1 0-0 4-4 2-5 3-4 3-7 0-0 0-1 0-0 1 2 1 4 0 4 1 6 0 4 1 1 0 2 1 5 23 62 11 17 6 6 1 19

Shootii	ng By Pe	riod
1 st FG%	10-27	37.0%
3PT%	1-11	9.1%
FT%	5-10	50%
2 nd FG%	13-25	52.0%
3PT%	2-8	25.0%
FT%	8-12	66.7%
GM FG%	23-52	44.2%
3PT%	3-19	15.8%
FT%	13-22	59.1%

														·····	-				
Neva	da - 98		Re	cord: 3-	0														
				FG	3P	FT	Re	bou	ınds	Fo	uls	TP	40	то	ст	Blo	cks	+/-	ı
NO.	Name		Min	M-A	M-A	M-A	OR	DR	TOT	PF	FD	11-	AS	10	31	BS	BA	+/-	ı
14	Tre Coleman	F	22:55	2-4	1-3	1-2	0	4	4	1	1	6	2	1	1	3	0	18	ı
42	K.J. Hymes	F	21:30	6-10	2-2	2-4	2	2	4	3	5	16	1	2	1	1	0	17	ı
2	Jarod Lucas	G	28:30	6-12	5-10	2-2	0	2	2	0	1	19	1	1	0	0	0	36	
13	Kenan Blackshear	G	28:50	3-6	1-2	5-6	1	9	10	1	3	12	10	2	2	0	0	42	ı
20	Daniel Foster	G	18:01	3-3	0-0	0-2	0	3	3	2	3	6	2	0	0	0	0	13	
5	Darrion Williams		21:58	3-5	1-1	0-0	1	10	11	2	0	7	3	0	2	0	0	24	ı
11	Nick Davidson		18:30	4-5	2-2	8-9	2	2	4	2	5	18	0	1	0	0	0	27	ı
3	Trey Pettigrew		22:32	3-8	2-5	4-4	1	3	4	3	2	12	2	1	0	0	0	29	ı
1	Tyler Powell		15:24	1-4	0-1	0-0	1	0	1	2	0	2	1	0	0	0	0	14	
34	John Flannigan		01:50	0-2	0-1	0-0	0	0	0	0	0	0	1	1	0	0	0	0	ı
Tea	m						0	2	2			0		0				•	
Tota	als			31-59	14-27	22-29	8	37	45	16	20	98	23	9	6	4	0	44	ı

Shooti	ng By Pe	riod
1 st FG%	11-27	40.7%
3PT%	7-13	53.8%
FT%	13-18	72.2%
2 nd FG%	20-32	62.5%
3PT%	7-14	50.0%
FT%	9-11	81.8%
GM FG%	31-59	52.5%
3PT%	14-27	51.9%
FT%	22-29	75.9%
Dead	Ball Rebo	unds: 3, 0

UT A	lington - 43		Re	cord: 2-	2													
				FG	3P	FT	Re	bor	nds	Fo	uls	TP	•	то	СТ.	Blo	cks	
NO.	Name		Min	M-A	M-A	M-A	OR	DR	TOT	PF	FD	IP	AS	10	SI	BS	ВА	+/-
22	Shemar Wilson	F	22:11	1-7	0-0	4-6	7	7	14	4	4	6	0	2	0	0	2	-3
00	Aaron Cash	G	20:55	1-5	1-5	0-0	0	2	2	3	1	3	1	4	2	0	0	-11
3	Taj Anderson	G	21:45	1-9	0-6	0-0	0	2	2	1	2	2	1	0	0	0	0	-24
4	Kyron Gibson	G	22:24	0-2	0-0	3-8	0	3	3	3	6	3	0	4	2	0	0	-13
55	Marion Humphrey	G	23:14	1-7	0-1	5-7	1	1	2	3	5	7	1	2	3	0	0	-15
2	Brandon Walker		20:26	1-6	0-1	2-3	3	2	5	1	4	4	0	1	0	0	3	-7
21	Pedro Castro		12:07	1-3	1-3	2-2	1	0	1	1	1	5	0	0	0	0	0	-7
23	Dario Domingos		13:43	1-5	0-0	2-2	0	2	2	2	1	4	0	1	1	0	1	-16
1	Chendall Weaver		22:07	1-3	1-2	0-0	2	4	6	4	1	3	1	0	0	0	0	-4
5	Brandyn Talbot		14:10	1-8	0-7	2-2	0	1	1	0	1	4	0	0	0	0	0	-1
24	Montez Young Jr.		06:58	1-1	0-0	0-0	1	0	1	1	0	2	0	0	0	1	0	6
Tear	n				•		0	1	1			0		0				
Tota	ıls			10-56	3-25	20-30	15	25	40	23	26	43	4	14	8	1	6	-19
													т.	anhn	iool	Earl	la::N	ONE

	Shootii	ng By Pe	eriod
+/-	1st FG%	6-33	18.2%
-3	3PT%	1-13	7.7%
-11	FT%	5-8	62.5%
-24	2 nd FG%	4-23	17.4%
-13	3PT%	2-12	16.7%
-15	FT%	15-22	68.2%
-7	GM FG%	10-56	17.9%
-7	3PT%	3-25	12.0%
-16	FT%	20-30	66.7%
-4	Dead	Ball Rebo	unds: 4,
-1			

Techn	ical	Fouls::N	ONE

							160	illilica	i rouis.
	WJU	NEV	Points from	WJU	NEV				
Biggest lead	2 (1 st 19:37)	46 (2 nd 4:37)	Turnovers	8	17	Period	,		TOT
Best Scoring Run	5(1 st 9:06)	13(1 st 4:39)	Paint	22	30		1st	2nd	
Lead Changes		1	Second Chance		11	WJU	18	36	54
Times Tied		0	Fast Breaks	5	15	NEV	42	56	98
Time with Lead	01:17	38:20	Bench	20	39	NEV	42	26	98

							ıe	cnnica	i Fouis:
	NEV	UTA	Points from	NEV	UTA	Period	L D.	:	
Biggest lead	22 (2 nd 3:04)	0 (1 st 20:00)	Turnovers	17	7	Period	1st	2nd	TOT
Best Scoring Run	9(1st 4:39)	8(1 st 0:54)	Paint	34	10				
Lead Changes	C)	Second Chance	11	12	NEV	26	36	62
Times Tied	C)	Fast Breaks	5	6	UTA	18	25	43
Time with Lead	38:36	00:00	Bench	11	22	UIA	10	25	49

NC44

NO. Name

5 Collin Holloway

24 Kevin Cross

1 Sion James

2 Jadan Coleman

25 Jaylen Forbes

4 Nobal Days

23 R.J. McGee

37 Tylan Pone

33 Tylan Pope 13 Tre' Williams

0 Braelee Albert

Totals

Nevada at Tulane 11/21/22 John Gray Gymnasium, George Town 2022-23 Men's Bask ethal

NC44

fficial Basketball Box Score - Fin **Nevada at Kansas St.** Gray Gymnasium, George Town, C 2022-23 Men's Basketball

Shooting By Period

_																Ott	icials:	Jo
Neva	da - 75	R	ecord: 5	-0														
			FG	3P	FT	Re	eboι	ınds	Fo	uls	тп	AS	то	ст	Blo	cks	+/-	l
NO.	. Name	Min	M-A	M-A	M-A	OR	DR	TOT	PF	FD	11-	AS	10	31	BS	BA	+/-	l
5	Darrion Williams	F 24:35	3-4	1-2	0-0	1	5	6	4	0	7	3	2	0	2	0	19	l
14	Tre Coleman	F 31:53	4-6	4-5	1-2	0	2	2	4	1	13	0	1	0	2	0	14	l
50	Will Baker	24:30	1-7	0-2	6-6	2	5	7	3	4	8	0	2	1	0	0	-2	l
2	Jarod Lucas (36:09	4-13	3-7	11-12	0	6	6	0	6	22	3	0	0	0	0	12	l
13	Kenan Blackshear (37:51	2-7	0-2	7-8	2	8	10	4	8	11	5	8	0	0	2	8	l
3	Trey Pettigrew	18:22	1-4	1-4	3-4	1	1	2	1	4	6	0	0	1	1	0	-10	l
11	Nick Davidson	20:35	2-2	1-1	2-4	1	3	4	3	2	7	0	2	1	0	0	7	l
1	Tyler Powell	06:05	0-1	0-1	1-2	0	1	1	1	1	1	0	1	0	0	1	-3	l
Tea	m					2	0	2			0		0					l
Tota	ale		17-44	10-24	31-38	a	31	40	20	26	75	11	16	3	5	3	۵	1

NEV TUL

Kenan Blackshear	G	37:51	2-7	0-2	7-8	2	8	10	4	8	11	5	8	0	0	2	8	FT%		1
Trey Pettigrew		18:22	1-4	1-4	3-4	1	- 1	2	1	4	6	0	0	1	1	0	-10	GM FG9	6	1
Nick Davidson		20:35	2-2	1-1	2-4	1	3	4	3	2	7	0	2	1	0	0	7	3РТ	%	1
Tyler Powell		06:05	0-1	0-1	1-2	0	- 1	- 1	1	1	1	0	1	0	0	1	-3	FT%	5	3
m						2	0	2			0		0					De	ad B	sa.
als			17-44	10-24	31-38	9	31	40	20	26	75	11	16	3	5	3	9			
												Te	echn	ical	Fou	ls::N	ONE			
ne - 66		Re	cord: 3-	1																
			FG	3P	FT	Re	bou	nds	Fo	uls	TP	40	то	ст	Blo	cks	+/-	Sho	otin	g
. Name		Min	M-A	M-A	M-A	OR	DR	TOT	PF	FD	11-	AS	10	31	BS	ВА	+/-	1 st FG9	6	1
Collin Holloway	F	23:08	4-7	1-1	0-0	1	1	2	3	1	9	0	2	1	0	1	-10	3PT	%	3
Kevin Cross	F	14:00	2-4	0-1	1-2	0	2	2	4	2	5	1	1	0	0	0	-8	FT%		
Sion James	G	35:14	5-8	1-4	4-6	1	2	3	1	6	15	6	1	1	0	0	-13	2 nd FG9	6	1
Jadan Coleman	G	25:20	1-9	1-7	2-3	0	1	1	4	2	5	3	1	0	0	1	-5	3PT	%	
Jaylen Forbes	G	37:08	8-25	4-12	4-4	2	5	7	5	5	24	0	0	5	0	1	0	FT%		
Nobal Days		25:02	1-2	0-0	0-0	0	3	3	1	2	2	1	2	0	2	0	-1	GM FG9	6	2
R.J. McGee		13:28	0-3	0-1	0-0	1	1	2	3	0	0	0	0	1	0	1	-5	3РТ	%	
Tylan Pope		20:33	3-5	0-1	0-1	1	5	6	2	1	6	1	1	1	1	1	5	FT%		1
Tre' Williams		05:35	0-1	0-1	0-0	0	2	2	4	1	0	1	0	0	0	0	-8	De	ad B	la.
Braelee Albert		00:32	0-0	0-0	0-0	0	0	0	0	0	0	0	0	0	0	0	0			
m						4	0	4			0		0							
als			24-64	7-28	11-16	10	22	32	27	20	66	13	8	9	3	5	-9			

Shooti	ng By Pe	eriod
1 st FG%	4-20	20.0%
3PT%	3-9	33.3%
FT%	18-23	78.3%
2 nd FG%	13-24	54.2%
3PT%	7-15	46.7%
FT%	13-15	86.7%
GM FG%	17-44	38.6%
3PT%	10-24	41.7%
FT%	31-38	81.6%

Shooti	ng By Pe	riod
1 st FG%	12-32	37.5%
3PT%	3-15	20.0%
FT%	5-7	71.4%
2 nd FG%	12-32	37.5%
3PT%	4-13	30.8%
FT%	6-9	66.7%
GM FG%	24-64	37.5%
3PT%	7-28	25.0%
FT%	11-16	68.8%

Neva	da - 87																				
				FG	3P	FT	Re	bou	nds	Fo	slu	TP	AS	то	3	Blo	cks	+/-	Shooti	ng By Pe	eriod
NO.	Name		Min	M-A	M-A	M-A	OR	DR	TOT	PF	FD	IP	AS	10	31	BS	BA	+/-	1st FG%	12-21	57.1%
5	Darrion Williams	Ŧ	26:55	3-4	2-3	2-2	1	1	2	5	1	10	1	0	2	0	0	1	3PT%	4-9	44.4%
14	Tre Coleman	F	41:21	4-7	2-3	0-2	0	0	0	2	3	10	1	1	2	0	1	-13	FT%	10-12	83.3%
50	Will Baker	С	32:49	8-13	0-2	3-3	1	4	5	5	3	19	2	3	0	1	0	2	2 nd FG%	14-26	53.8%
2	Jarod Lucas	G	38:35	6-12	4-9	4-5	0	2	2	1	3	20	1	1	0	0	0	-10	3PT%	4-10	40.0%
13	Kenan Blackshear	G	42:41	4-9	0-2	9-10	1	3	4	5	7	17	10	4	2	1	1	-6	FT%	10-13	76.9%
11	Nick Davidson		14:09	1-2	0-0	2-3	1	2	3	4	2	4	0	2	0	2	1	-9	:OT FG%	2-7	28.6%
3	Trey Pettigrew		17:41	0-5	0-2	0-0	0	2	2	4	0	0	1	0	0	0	0	-5	3PT%	1-3	33.3%
1	Tyler Powell		10:49	2-2	1-1	2-2	2	0	2	1	1	7	0	0	0	0	0	-5	FT%	2-2	100%
Tea	m						0	2	2			0		0					GM FG%	28-54	51.9%
Tota	ils			28-54	9-22	22-27	6	16	22	27	20	87	16	11	6	4	3	-9	3PT%	9-22	40.9%
									Te	chn	ical	Foul	eN	ONE	FT%	22-27	81.5%				
																	Dood	Ball Rebo			
															Deau	Dali Neou	ounds: 2, t				
Kans	as St 96		Re	cord: 5-0			_			-						ъ.		_			
				FG	3P	FT			ınds		uls	ΤP	AS	то	ST		ocks	+/-	Shooti	ng By Pe	eriod
NO.	. Name		Min	FG M-A	3P M-A	M-A	OR	DR	тот	PF	FD			-	-	BS	ВА		Shooti	ng By Pe	eriod 51.9%
	Name David N'Guessan	F	Min 26:57	FG M-A 4-6	3P M-A 0-0	M-A 0-2	OR 4	DR 4	тот 8	PF 3	FD 3	8	2	0	0	BS 2	BA	12	Shooti 1 st FG% 3PT%	ng By Pe 14-27 4-10	51.9% 40.0%
NO. 3	Name David N'Guessan Keyontae Johnson	F	Min 26:57 40:28	FG M-A 4-6 8-13	3P M-A 0-0 2-3	M-A 0-2 10-11	0R 4 2	DR 4 7	тот 8 9	PF 3	FD 3 10	8	2	0	0	2 1	0 2	12 7	Shooti 1 st FG% 3PT% FT%	ng By Pe 14-27 4-10 4-4	51.9% 40.0% 100%
NO.	Name David N'Guessan Keyontae Johnson Nae'Qwan Tomlin	F	Min 26:57 40:28 37:34	FG M-A 4-6 8-13 2-6	3P M-A 0-0 2-3 1-2	M-A 0-2 10-11 4-4	0R 4 2 0	DR 4 7 4	8 9 4	9F 3 1	3 10 3	8 28 9	2 1 1	0 5 0	0 1 0	2 1 0	0 2 1	12 7 6	Shooti 1 st FG% 3PT% FT% 2 nd FG%	ng By Pe 14-27 4-10 4-4 14-27	51.9% 40.0% 100% 51.9%
3 11 35 1	Name David N'Guessan Keyontae Johnson Nae'Qwan Tomlin Markquis Nowell	F G	Min 26:57 40:28 37:34 40:44	FG M-A 4-6 8-13 2-6 10-20	3P M-A 0-0 2-3 1-2 2-7	M-A 0-2 10-11 4-4 7-9	0R 4 2 0	DR 4 7 4 2	тот 8 9	PF 3 1 1 4	3 10 3 8	8 28 9 29	2 1 1 11	0 5 0 4	0 1 0 0	2 1 0 0	0 2 1	12 7 6 12	Shooti 1st FG% 3PT% FT% 2nd FG% 3PT%	ng By Pe 14-27 4-10 4-4 14-27 4-7	51.9% 40.0% 100% 51.9% 57.1%
NO. 3 11 35 1 5	Name David N'Guessan Keyontae Johnson Nae'Qwan Tomlin Markquis Nowell Cam Carter	F	Min 26:57 40:28 37:34 40:44 23:53	FG M-A 4-6 8-13 2-6 10-20 2-4	3P M-A 0-0 2-3 1-2 2-7 2-3	M-A 0-2 10-11 4-4 7-9 0-0	0R 4 2 0 0	DR 4 7 4 2 1	8 9 4 2 1	PF 3 1 1 4 3	3 10 3 8 0	8 28 9 29 6	2 1 1 11 11	0 5 0 4 0	0 1 0 0	2 1 0 0	0 2 1 1 0	12 7 6 12 -1	Shooti 1 st FG% 3PT% FT% 2 nd FG% 3PT% FT%	14-27 4-10 4-4 14-27 4-7 12-14	51.9% 40.0% 100% 51.9% 57.1% 85.7%
3 11 35 1	Name David N'Guessan Keyontae Johnson Nae'Qwan Tomlin Markquis Nowell Cam Carter Abayomi Iyiola	F G	Min 26:57 40:28 37:34 40:44 23:53 06:51	FG M-A 4-6 8-13 2-6 10-20 2-4 1-1	3P M-A 0-0 2-3 1-2 2-7 2-3 0-0	M-A 0-2 10-11 4-4 7-9 0-0 0-0	OR 4 2 0 0 0 0 0	PR 4 7 4 2 1 0	8 9 4	PF 3 1 1 4	3 10 3 8	8 28 9 29 6 2	2 1 1 11 1 1	0 5 0 4	0 1 0 0 1	2 1 0 0 0	0 2 1 1 0 0	12 7 6 12 -1 -2	Shooti 1st FG% 3PT% FT% 2nd FG% 3PT% FT% :OT FG%	ng By Pe 14-27 4-10 4-4 14-27 4-7 12-14 5-6	51.9% 40.0% 100% 51.9% 57.1% 85.7% 83.3%
3 11 35 1 5 23 4	Name David N'Guessan Keyontae Johnson Nae'Qwan Tomlin Markquis Nowell Cam Carter Abayomi Iyiola Tykei Greene	F G	Min 26:57 40:28 37:34 40:44 23:53 06:51 10:43	FG M-A 4-6 8-13 2-6 10-20 2-4 1-1 1-2	3P M-A 0-0 2-3 1-2 2-7 2-3 0-0 0-0	M-A 0-2 10-11 4-4 7-9 0-0 0-0 0-1	OR 4 2 0 0 0 0	DR 4 7 4 2 1 0 0	8 9 4 2 1 0	PF 3 1 1 4 3 1 1 1	3 10 3 8 0	8 28 9 29 6 2	2 1 1 11 1 1 1	0 5 0 4 0 2	0 1 0 0 1 0	8S 2 1 0 0 0 0 0 0 0	0 2 1 1 0 0	12 7 6 12 -1 -2 3	Shooti 1st FG% 3PT% FT% 2nd FG% 3PT% FT% :OT FG% 3PT%	ng By Pe 14-27 4-10 4-4 14-27 4-7 12-14 5-6 0-0	51.9% 40.0% 100% 51.9% 57.1% 85.7% 83.3% 0.0%
NO. 3 11 35 1 5 23 4 13	Name David N'Guessan Keyontae Johnson Nae'Qwan Tomlin Markquis Nowell Cam Carter Abayomi Iyiola Tykei Greene Desi Sills	F G	Min 26:57 40:28 37:34 40:44 23:53 06:51 10:43 28:05	FG M-A 4-6 8-13 2-6 10-20 2-4 1-1 1-2 3-5	3P M-A 0-0 2-3 1-2 2-7 2-3 0-0 0-0 0-1	M-A 0-2 10-11 4-4 7-9 0-0 0-0 0-1 1-1	OR 4 2 0 0 0 0 1 1 1	DR 4 7 4 2 1 0 0 3	8 9 4 2 1 0 1 4	PF 3 1 1 4 3 1 1 4 4	3 10 3 8 0	8 28 9 29 6 2 7	2 1 1 11 1 1 1 3	0 5 0 4 0 2 1 3	0 1 0 0 1 0 0 0	8S 2 1 0 0 0 0 0 0 0 0 0	0 2 1 1 0 0 0	12 7 6 12 -1 -2 3 8	Shooti 1st FG% 3PT% FT% 2nd FG% 3PT% FT% :OT FG% 3PT% FT%	ng By Pe 14-27 4-10 4-4 14-27 4-7 12-14 5-6 0-0 6-10	51.9% 40.0% 100% 51.9% 57.1% 85.7% 83.3% 0.0% 60%
NO. 3 11 35 1 5 23 4 13 25	Name David N'Guessan Keyontae Johnson Nae'Qwan Tomlin Markquis Nowell Cam Carter Abayomi I yiola Tykei Greene Desi Sills Ismael Massoud	F G	Min 26:57 40:28 37:34 40:44 23:53 06:51 10:43	FG M-A 4-6 8-13 2-6 10-20 2-4 1-1 1-2	3P M-A 0-0 2-3 1-2 2-7 2-3 0-0 0-0	M-A 0-2 10-11 4-4 7-9 0-0 0-0 0-1	OR 4 2 0 0 0 1 1 1	DR 4 7 4 2 1 0 0 3 1	8 9 4 2 1 0 1 4 2	PF 3 1 1 4 3 1 1 1	3 10 3 8 0	8 28 9 29 6 2 7 5	2 1 1 11 1 1 1	0 5 0 4 0 2 1 3	0 1 0 0 1 0	8S 2 1 0 0 0 0 0 0 0	0 2 1 1 0 0	12 7 6 12 -1 -2 3	Shooti 1st FG% 3PT% FT% 2nd FG% 3PT% FT% :OT FG% 3PT% FT% GM FG%	ng By Pe 14-27 4-10 4-4 14-27 4-7 12-14 5-6 0-0 6-10 33-60	51.9% 40.0% 100% 51.9% 57.1% 85.7% 83.3% 0.0% 60%
NO. 3 11 35 1 5 23 4 13	Name David N'Guessan Keyontae Johnson Nae'Qwan Tomlin Markquis Nowell Cam Carter Abayomi I yiola Tykei Greene Desi Sills Ismael Massoud	F G	Min 26:57 40:28 37:34 40:44 23:53 06:51 10:43 28:05	FG M-A 4-6 8-13 2-6 10-20 2-4 1-1 1-2 3-5 2-3	3P M-A 0-0 2-3 1-2 2-7 2-3 0-0 0-0 0-1 1-1	M-A 0-2 10-11 4-4 7-9 0-0 0-0 0-1 1-1 0-0	OR 4 2 0 0 0 0 1 1 1 1 4	DR 4 7 4 2 1 0 0 3 1 1	8 9 4 2 1 0 1 4 2 5	PF 3 1 1 4 3 1 1 4 2	3 10 3 8 0 0 1 1	8 28 9 29 6 2 7 5	2 1 1 11 1 1 1 3 0	0 5 0 4 0 2 1 3 0	0 1 0 0 1 0 0 0	8S 2 1 0 0 0 0 0 0	0 2 1 1 0 0 0	12 7 6 12 -1 -2 3 8 0	Shooti 1st FG% 3PT% FT% 2nd FG% 3PT% FT% :OT FG% 3PT% FT% GM FG% 3PT%	ng By Pe 14-27 4-10 4-4 14-27 4-7 12-14 5-6 0-0 6-10 33-60 8-17	51.9% 40.0% 100% 51.9% 57.1% 85.7% 83.3% 0.0% 60% 47.1%
NO. 3 11 35 1 5 23 4 13 25	Name David N'Guessan Keyontae Johnson Nae Qwan Tomlin Markquis Nowell Cam Carter Abayomi Iyiota Tykei Greene Desi Sills Ismael Massoud	F G	Min 26:57 40:28 37:34 40:44 23:53 06:51 10:43 28:05	FG M-A 4-6 8-13 2-6 10-20 2-4 1-1 1-2 3-5	3P M-A 0-0 2-3 1-2 2-7 2-3 0-0 0-0 0-1 1-1	M-A 0-2 10-11 4-4 7-9 0-0 0-0 0-1 1-1	OR 4 2 0 0 0 1 1 1	DR 4 7 4 2 1 0 0 3 1	8 9 4 2 1 0 1 4 2	PF 3 1 1 4 3 1 1 4 4	3 10 3 8 0 0 1 1	8 28 9 29 6 2 7 5	2 1 1 11 1 1 1 3	0 5 0 4 0 2 1 3	0 1 0 0 1 0 0 0	8S 2 1 0 0 0 0 0 0 0 0 0	0 2 1 1 0 0 0	12 7 6 12 -1 -2 3 8	Shooti 1st FG% 3PT% FT% 2nd FG% 3PT% FT% :OT FG% 3PT% FT% GM FG% 3PT% FT%	ng By Pe 14-27 4-10 4-4 14-27 4-7 12-14 5-6 0-0 6-10 33-60	51.9% 40.0% 100% 51.9% 57.1% 85.7% 83.3% 0.0% 60% 47.1% 78.6%

	NEV	KSU								
			Points from	NEV	KSU	Perio	d by	/ Peri	od Sc	orino
Biggest lead	7 (2 nd 19:15)	10 (1st OT0:37)	Turnovers	17	14				OT1	
Best Scoring Run	9(2 nd 1:33)	9(2 nd 4:08)	Paint	30	44				_	
Lead Changes		10	Second Chance	9	16	NEV	38	42	7	87
Times Tied		16	Fast Breaks	6	4	KSU	00	44	16	96
Time with Lead	14:30	20:50	Bench	11	16	KSU	36	44	16	90

Time with Lead 24:11 10:32 E

Points from	NEV	TUL	Period	by P	eriod S	coring
Turnovers	4	12		1st	2nd	TOT
Paint	10	26				75
Second Chance	10	8	NEV	29	46	75
Fast Breaks	3	2	T	32	34	66
Bench	14	8	TUL	32	34	99

24-64 | 7-28 | 11-16 | 10 | 22 | 32 | 27 | 20 | 66 | 13 | 8 | 9 | 3 | 5 | -9

NC44

Akron at Nevada 11/23/22 John Gray Gymnasium, George Town, Cayman Islands 2022-23 Men's Basketball

NC44

Official Basketball Box Score - Fina Sam Houston at Nevada

Officials:																		
Akron	ı - 58		Rec	cord: 3-	3													
				FG	3P	FT	Re	bou	ınds	Fo	uls	TP	40	то	ст	Blo	cks	+/-
NO.	Name		Min	M-A	M-A	M-A	OR	DR	TOT	PF	FD	11-	AS	10	31	BS	BA	+/-
11	Sammy Hunter	Т	11:45	0-4	0-2	0-0	0	0	0	1	0	0	0	0	0	0	0	-5
25	Enrique Freeman	F	35:27	4-11	0-0	1-3	2	7	9	3	6	9	2	2	0	1	2	-4
2	Greg Tribble	G	26:32	3-4	0-1	1-1	1	1	2	3	3	7	1	4	1	0	0	-6
4	Trendon Hankerson	G	37:04	3-7	2-5	0-0	0	7	7	3	1	8	0	2	0	0	0	-11
13	Xavier Castaneda	G	31:01	2-10	2-9	5-7	0	3	3	2	4	11	1	1	0	0	0	-5
1	Garvin Clarke		07:58	0-1	0-0	0-0	0	2	2	0	0	0	0	0	0	0	0	1
3	Kobe Mitchell		03:49	0-1	0-1	0-0	0	0	0	0	0	0	0	0	1	0	0	0
34	Nate Johnson		19:18	1-3	0-1	0-0	0	3	3	4	0	2	0	1	2	0	0	0
5	Tavari Johnson		26:26	9-10	3-3	0-0	0	3	3	3	0	21	4	3	2	0	1	8
0	Amani Lyles		00:40	0-0	0-0	0-0	0	0	0	0	0	0	0	0	0	0	0	2
Tear	n						3	1	4			0		1				
Tota	ls			22-51	7-22	7-11	6	27	33	19	14	58	8	14	6	1	3	-4
							_			_			_	_		_	1h	

NIO	Manage	841				Lor			l nr	-n	112	MO	10	31	-	-	+/-	
			FG	3P	FT	R	ebo	unds	Fo	uls	тр	40	то	ст	Blo	cks	+/-	SI
leva	da - 62	Re	cord: 6-	1														
												Т	echn	ical	Fou	ls::N	ONE	
Tota	ils		22-51	7-22	7-11	6	27	33	19	14	58	8	14	6	1	3	-4	
Tear	m					3	1	4			0		1					
0	Amani Lyles	00:40	0-0	0-0	0-0	0	0	0	0	0	0	0	0	0	0	0	2	
5	Tavari Johnson	26:26	9-10	3-3	0-0	0	3	3	3	0	21	4	3	2	0	1	8	
34	Nate Johnson	19:18	1-3	0-1	0-0	0	3	3	4	0	2	0	1	2	0	0	0	F
3	Kobe Mitchell	03:49	0-1	0-1	0-0	0	0	0	0	0	0	0	0	1	0	0	0	38
1	Garvin Clarke	07:58	0-1	0-0	0-0	0	2	2	0	0	0	0	0	0	0	0	1	GM F
13	Xavier Castaneda (31:01	2-10	2-9	5-7	0	3	3	2	4	11	1	1	0	0	0	-5	F
4	Trendon Hankerson (37:04	3-7	2-5	0-0	0	7	7	3	1	8	0	2	0	0	0	-11	31
2	Greg Tribble (26:32	3-4	0-1	1-1	1	1	2	3	3	7	1	4	1	0	0	-6	2 nd F

	Shootii	ng By Pe	eriod
/-	1st FG%	10-26	38.5%
5	3PT%	1-10	10.0%
4	FT%	3-4	75%
6	2 nd FG%	12-25	48.0%
11	3PT%	6-12	50.0%
5	FT%	4-7	57.1%
1	GM FG%	22-51	43.1%
)	3PT%	7-22	31.8%
0	FT%	7-11	63.6%
3	Dead	Ball Rebo	unds: 4, 0
2			

	Shooti	ng By Pe	riod
1st F	G%	10-26	38.5%
3	BPT%	1-10	10.0%
F	-T%	3-4	75%
2 nd F	G%	12-25	48.0%
3	BPT%	6-12	50.0%
F	-T%	4-7	57.1%
GM F	G%	22-51	43.1%
3	BPT%	7-22	31.8%
E	-T%	7-11	63.6%

				FG	3P	FT	Re	bou	nds	Fo	uls	ΤP	•		~=	Blo	cks	1
NO.	Name		Min	M-A	M-A	M-A	OR	DR	TOT	PF	FD	IP	AS	то	SI	BS	ВА	
1	Kaosi Ezeagu	F	16:43	1-3	0-0	1-3	2	4	6	3	3	3	0	2	0	0	0	
12	Tristan Ikpe	F	30:54	4-6	1-2	0-2	2	0	2	3	2	9	0	0	0	0	0	
2	Qua Grant	G	26:13	4-13	1-3	3-3	0	4	4	4	0	12	4	3	1	0	2	
11	Javion May	G	26:35	4-9	1-1	0-0	0	4	4	2	1	9	0	1	1	1	2	
24	Donte Powers	G	23:11	4-7	2-4	2-2	0	4	4	3	3	12	2	0	1	0	0	
40	Kian Scroggins		09:43	0-1	0-0	1-2	0	0	0	2	2	1	0	1	1	0	0	
13	Jaden Ray		19:20	1-4	0-1	8-9	1	1	2	0	3	10	1	3	0	0	0	
3	Lamar Wilkerson		17:56	0-5	0-4	0-0	0	3	3	0	2	0	0	0	0	0	0	
25	Cameron Huefner		09:17	0-2	0-1	4-4	0	2	2	4	2	4	0	2	0	0	0	
10	Damon Nicholas Jr.		04:30	0-1	0-0	0-0	0	0	0	2	0	0	0	0	0	0	0	
33	Giovanni Emejuru		11:16	0-1	0-0	0-1	2	1	3	1	1	0	0	0	0	0	1	
0	Ron Mitchell		01:47	0-1	0-1	0-0	0	0	0	0	0	0	0	0	0	0	0	
4	Anthony Wrzeszcz		02:35	0-0	0-0	0-0	1	0	1	0	0	0	0	0	0	0	0	
Tear	n						5	1	6			0		1				
Tota	ls			18-53	5-17	19-26	13	24	37	24	19	60	7	13	4	1	5	

s	+/-	Ш		Shooti	ng By Pe	eriod
A	+/-	H	st	FG%	10-30	33.3%
)	4	Ш		3PT%	3-11	27.3%
)	-5	Ш		FT%	5-8	62.5%
2	-1	ŀ	2 nd	FG%	8-23	34.8%
2	-4	Ш		3PT%	2-6	33.3%
)	-13	Ш		FT%	14-18	77.8%
)	-17	ı	GM	FG%	18-53	34.0%
)	-12	Ш		3PT%	5-17	29.4%
)	-19	Ш		FT%	19-26	73.1%
)	-11	١.		Dead	Ball Rebo	unds: 2, 0
)	-7					
1	-3					
)	-4					
)	2					

NO.	Name		Min	M-A	M-A	M-A	OR	DR	TOT	PF	FD		_	-	-	BS	BA	
5	Darrion Williams	F	36:58	1-6	1-3	3-3	3	7	10	2	2	6	4	0	2	0	0	7
14	Tre Coleman	F	32:35	2-5	1-2	0-0	2	2	4	3	1	5	2	0	0	0	0	11
50	Will Baker	С	31:19	8-14	1-1	3-4	2	4	6	1	3	20	2	3	1	1	0	10
2	Jarod Lucas	G	32:51	5-15	4-9	2-2	0	1	1	1	3	16	1	1	0	0	1	10
45	Kenan Blackshear	G	31:08	3-7	1-2	3-4	0	5	5	2	10	10	4	2	0	0	0	7
11	Nick Davidson		16:29	1-5	1-3	0-0	0	2	2	3	0	3	0	2	0	0	0	-3
3	Trey Pettigrew		10:30	1-4	0-0	0-0	1	1	2	1	0	2	0	1	0	2	0	-9
1	Tyler Powell		08:10	0-1	0-1	0-0	0	0	0	1	0	0	0	0	0	0	0	-13
Team									3			0		0				
Tota	ls			21-57	9-21	11-13	10	23	33	14	19	62	13	9	3	3	1	4
									To	echn	ical	Fou	ls::N	ONE				

		riod
1st FG%	7-27	25.9%
3PT%	1-8	12.5%
FT%	5-6	83.3%
2 nd FG%	14-30	46.7%
3PT%	8-13	61.5%
FT%	6-7	85.7%
GM FG%	21-57	36.8%
3PT%	9-21	42.9%
FT%	11-13	84.6%

Neva	da - 78		Re	cord: 7-	1														
				FG	3P	FT	Re	bou	ınds	Fo	uls	ΤP	۸.	то	ст	Blo	cks	+/-	ı
NO.	Name		Min	M-A	M-A	M-A	OR	DR	TOT	PF	FD	11-	AS	10	31	BS	BA	+/-	ı
5	Darrion Williams	F	34:16	3-8	2-5	1-2	3	7	10	1	2	9	5	1	2	0	0	18	l
14	Tre Coleman	F	28:40	3-8	1-5	3-4	0	2	2	4	3	10	4	2	1	1	0	14	l
50	Will Baker	С	24:10	3-6	1-3	7-9	1	6	7	1	6	14	2	1	2	2	0	5	l
2	Jarod Lucas	G	38:33	4-7	2-3	6-6	0	2	2	0	2	16	1	0	1	0	0	21	ı
13	Kenan Blackshear	G	21:21	4-10	1-2	7-11	2	1	3	4	6	16	4	1	0	1	0	18	l
3	Trey Pettigrew		16:00	0-2	0-2	0-0	0	1	1	3	2	0	1	3	0	1	0	-1	ı
11	Nick Davidson		24:27	4-6	3-4	2-2	1	5	6	4	2	13	0	0	0	0	1	16	l
1	Tyler Powell		12:33	0-2	0-1	0-0	0	0	0	3	0	0	0	2	0	0	0	-1	l
Tear	n			•	•		2	3	5			0		0					l
Tota	ils			21-49	10-25	26-34	9	27	36	20	23	78	17	10	6	5	1	18	l

.,		Shooti	ng By Pe	eriod
+/-	15	FG%	7-19	36.8%
18	11	3PT%	4-12	33.3%
14	Ш	FT%	11-16	68.8%
5	2 ⁿ	d FG%	14-30	46.7%
21	Ш	3PT%	6-13	46.2%
18		FT%	15-18	83.3%
-1	GI	M FG%	21-49	42.9%
16		3PT%	10-25	40.0%
-1	Ш	FT%	26-34	76.5%
	-	Dead	Ball Rebo	unds: 3, 0
18	1			

	AKR	NEV	Points
Biggest lead	8 (1 st 2·20)	7 (1 st 16:10)	Turnov
Best Scoring Run	7(1 st 11:02)	8(2 ^{rid} 16:37)	Paint
Lead Changes		6	Second
Times Tied		4	Fast Br
Time with Lead	26:10	10:37	Bench

					SCIIIIC	ai roui
ints from	AKR	NEV	Period	by Pe	eriod S	coring
rnovers	13	12		1st	2nd	TOT
int	24	18	AKR	04	0.4	58
cond Chance	8	6	AKH	24	34	58
st Breaks	10	5	NEV	20	42	62
ench	23	5	NEV	20	42	62

Technical Fouls:Blackshear 1st18:50Lucas 1st9:53Pettigrew 1st1:33

	SHSU	NEV								
	31130	INLV	Points from	SHSU	NEV	Period b	v Do	riad C	ooring	
Biggest lead	6 (1st 14:10)	21 (2nd 3:20)	Turnovers	9	47	Feriou D	_			
	- , -,	,	Turnovers	ຶກ	17		1st	2nd	TOT	
Best Scoring Run	11(1 st 15:54)	9(1 st 3:35)	Paint	22	20		-00	-00	-00	
Lead Changes		2	Second Chance	10	10	SHSU	28	32	60	
Times Tied		3	Fast Breaks	11	12	NEV	29	49	78	
Time with Lead	11:02	25:52	Bench	15	13	NEV	29	49	/6	



Official Basketball Box Score - Final

Nevada at LMU

12/03/22 Albert Gersten Pavilion, Los Angeles
2022-23 Men's Basketball

NC44

Official Basketball Box Score - Final Nevada at Pepperdine 12/06/22 Firestone Fieldhouse, Malibu, Calf. 2022-23 Men's Basketball

Officials: Randy McCall, Frank Harvey III, Tommy Nunez

																Offic	ials: V	erne H	larris, Rodrick D	ixon, Randy
Neva	ia - 52		Re	cord: 7-	-2															
				FG	3P	FT	Re	ebou	ınds	Fo	uls	TP	40	то	СТ	Blo	cks	. 1	Shoot	ing By Pe
NO.	Name		Min	M-A	M-A	M-A	OR	DR	TOT	PF	FD	IP	AS	10	51	BS	BA	+/-	1 st FG%	13-29
5	Darrion Williams	F	33:10	2-8	1-4	0-0	2	5	7	1	2	5	4	1	1	0	1	-7	3PT%	5-11
14	Tre Coleman	F	32:30	0-3	0-1	4-4	1	5	6	3	2	4	1	1	1	0	-1	-13	FT%	2-2
50	Will Baker	С	18:42	1-6	0-3	0-0	0	1	1	3	2	2	0	0	0	0	1	-11	2 nd FG%	3-22
2	Jarod Lucas	G	34:50	6-12	4-7	2-3	0	2	2	2	3	18	0	1	1	0	0	-13	3PT%	2-10
13	Kenan Blackshear	G	32:20	2-12	0-2	1-2	0	4	4	2	3	5	3	4	0	0	1	-12	FT%	11-13
11	Nick Davidson		21:18	2-3	1-2	6-6	0	3	3	2	3	11	0	2	1	2	0	-1	GM FG%	16-51
20	Daniel Foster		08:29	0-2	0-1	0-0	0	0	0	2	2	0	0	0	1	0	1	-4	3PT%	7-21
3	Trey Pettigrew		09:43	2-3	0-0	0-0	0	0	0	1	0	4	1	0	0	0	0	-6	FT%	13-15
1	Tyler Powell		08:01	1-2	1-1	0-0	0	0	0	1	0	3	0	0	0	0	0	4	Dead	Ball Rebo
34	John Flannigan		00:57	0-0	0-0	0-0	0	0	0	0	0	0	0	0	0	0	0	3		
Tear	n			•			2	1	3			0		0						
Tota	ls			16-51	7-21	13-15	5	21	26	17	17	52	9	9	5	2	5	-12		

3PT% 5-11 45.5		-7	1	0	1	1	4
FT% 2-2 100		-13	1	0	1	1	1
2 nd FG% 3-22 13.6	2 nd	-11	1	0	0	0	0
3PT% 2-10 20.0		-13	0	0	1	1	0
FT% 11-13 84.6		-12	1	0	0	4	3
GM FG% 16-51 31.4	GM	-1	0	2	1	2	0
3PT% 7-21 33.3		-4	1	0	1	0	0
FT% 13-15 86.7		-6	0	0	0	0	1
Dead Ball Rebounds:		4	0	0	0	0	0
		3	0	0	0	0	0
						0	
		10	-	٥	-	0	0

			FG	3P	FT	Re	bou	ınds	Fo	uls	тп	40	то	ст	Blo	cks	+/-	Г	Shootii	ng By Pe	eriod
NO.	Name	Min	M-A	M-A	M-A	OR	DR	TOT	PF	FD	IP	AS	10	31	BS	BA	+/-	ŀ	1 st FG%	15-34	44.1%
5	Darrion Williams F	28:52	1-8	0-2	0-0	1	1	2	3	0	2	2	1	3	1	2	6		3PT%	3-13	23.1%
14	Tre Coleman F	28:34	2-5	0-2	4-6	1	4	5	3	4	8	2	1	0	1	0	10		FT%	4-7	57.1%
50	Will Baker C	19:15	3-6	0-0	3-3	0	4	4	1	2	9	0	3	0	0	0	-3	:	2 nd FG%	14-27	51.9%
2	Jarod Lucas G	37:15	5-10	2-6	6-6	0	2	2	1	6	18	0	0	1	0	0	10	ı	3PT%	4-8	50.0%
13	Kenan Blackshear G	33:52	7-15	2-4	6-7	0	3	3	3	4	22	4	4	0	0	0	-4	ı	FT%	16-17	94.1%
11	Nick Davidson	25:36	4-8	1-4	0-0	4	4	8	3	0	9	0	1	2	1	0	11	ŀ	GM FG%	29-61	47.5%
3	Trey Pettigrew	14:42	3-5	0-1	1-1	0	5	5	3	2	7	0	0	0	0	0	0		3PT%	7-21	33.3%
1	Tyler Powell	11:54	4-4	2-2	0-1	1	5	6	1	1	10	0	0	0	0	0	10		FT%	20-24	83.3%
Tear	n					1	3	4			0		0						Dead	Ball Rebo	unds: 2, 0
Tota	ıls		29-61	7-21	20-24	8	31	39	18	19	85	8	10	6	3	2	8				
						•						Te	chn	ical	Foul	s::N	ONE				
Pepp	erdine - 77	Re	cord: 5-	3																	
			FG	3P	FT	Re	ebou	ınds	Fo	uls	TD		то	СТ	Blo	cks		Γ	Shootii	ng By Pe	eriod
NO.	Name	Min	M-A	M-A	M-A	OR	DR	TOT	PF	FD	IP	AS	10	31	BS	ВА	+/-	ŀ	1 st FG%	14-28	50.0%

MU	- 64		Re	cord: 7-	3													
				FG	3P	FT	Re	bou	nds	Fo	uls	TP	AS	то	ст	Blo	cks	+/-
NO.	Name		Min	M-A	M-A	M-A	OR	DR	TOT	PF	FD	11-	AS	10	31	BS	BA	+/-
2	Justin Ahrens	F	29:26	3-8	2-7	0-0	0	1	1	3	1	8	2	1	1	0	0	14
34	Keli Leaupepe	F	33:17	4-10	0-2	2-2	1	7	8	2	3	10	0	1	0	1	0	0
22	Rick Issanza	С	14:51	1-1	0-0	0-0	3	2	5	2	1	2	0	1	0	3	0	11
0	Jalin Anderson	G	29:46	4-10	1-4	0-0	0	0	0	2	3	9	5	3	1	0	2	15
20	Cam Shelton	G	33:08	9-17	3-5	3-6	2	5	7	4	4	24	1	2	1	0	0	8
11	Kwane Marble II		14:03	0-0	0-0	2-2	1	3	4	0	1	2	2	1	0	0	0	-3
21	Michael Graham		16:32	3-5	0-0	0-0	2	3	5	1	0	6	0	0	0	0	0	4
23	Alex Merkviladze		22:15	0-4	0-2	3-4	0	4	4	3	3	3	1	1	2	1	0	10
13	Lamaj Lewis		06:42	0-1	0-0	0-2	0	3	3	0	1	0	0	0	0	0	0	1
Tear	n			•	•		2	3	5			0		3				
Tota	ls			24-56	6-20	10-16	11	31	42	17	17	64	11	13	5	5	2	12
													Te	chn	ical	Foul	s::N	ONE

	Shooti	na Bv Pe	eriod
+/-	1 st FG%	14-35	40.0%
14	3PT%	5-14	35.7%
0	FT%	0-0	0%
11	2 nd FG%	10-21	47.6%
15	3PT%	1-6	16.7%
8	FT%	10-16	62.5%
-3	GM FG%	24-56	42.9%
4	3PT%	6-20	30.0%
10	FT%	10-16	62.5%
1	Dead	Ball Rebo	unds: 5, 1
40			

NO.	Name	Min	M-A	M-A	M-A	OR	DR	TOT	PF	FD	115	AS	то	31	BS	BA	+/-	1
14	Jevon Porter	F 20:58	2-7	1-3	2-2	4	6	10	5	2	7	1	1	0	0	0	-1	Н
24	Maxwell Lewis	F 26:58	7-12	4-6	0-0	0	4	4	3	1	18	1	1	1	1	1	-5	Н
11	Carson Basham	C 11:01	0-0	0-0	0-0	0	1	1	1	0	0	2	2	1	0	0	4	12
0	Houston Mallette	G 37:38	5-14	3-7	2-2	0	4	4	2	4	15	1	1	0	0	0	-7	Н
1	Mike Mitchell Jr.	G 32:21	5-13	4-7	4-4	1	3	4	4	2	18	2	4	1	0	0	-7	Н
3	Malik Moore	22:40	2-6	1-2	2-3	0	1	-1	2	3	7	0	1	0	0	0	-7	l
12	Boubacar Coulibaly	28:44	2-7	0-0	3-4	3	5	8	1	5	7	1	3	3	1	1	-11	Н
31	Jan Zidek	18:45	2-6	1-3	0-0	1	0	-1	1	1	5	0	0	0	0	1	-4	Н
5	Jay Yoon	00:55	0-0	0-0	0-0	0	0	0	0	0	0	0	0	0	0	0	-2	-
Tea	m					2	2	4			0		0		•			
Tota	nls		25-65	14-28	13-15	11	26	37	19	18	77	8	13	6	2	3	-8	
												To	echn	ical	Fou	ls::N	ONE	
	NEV	PEP	p -						_									
				Points t	rom	N	IFV	PFP	PP	D		L D		40.		_		

Blo	cks			Shootii	ng By Pe	riod
BS	ВА	+/-	1 st	FG%	14-28	50.0%
0	0	-1		3PT%	7-11	63.6%
1	1	-5		FT%	4-5	80%
0	0	4	2 nd	FG%	11-37	29.7%
0	0	-7		3PT%	7-17	41.2%
0	0	-7		FT%	9-10	90%
0	0	-7	GM	FG%	25-65	38.5%
1	1	-11		зрт%	14-28	50.0%
0	1	-4		FT%	13-15	86.7%
0	0	-2		Dead	Ball Rebo	unds: 0, 0
2	3	-8				
Fou	ls::N	ONE				
orin						

	NEV	LMU
Biggest lead	4 (1st 11:36)	16 (2 nd 5:49)
Best Scoring Run	6(1st 15:44)	9(2 nd 10:03)
Lead Changes		8
Times Tied		7
Time with Lead	09:37	24:53

Points from	NEV	LMU	Period	by Pe	eriod S	coring
Turnovers	12	15		1st	2nd	TOT
Paint	12	30	T			
Second Chance	5	15	NEV	33	19	52
Fast Breaks	12	8	LMU	33	31	64
Bench	18	11	LMU	33	31	64

	NEV	PEPP	Б
Biggest lead	8 (2 nd 0:00)	8 (1 st 16:16)	Ŧ
Best Scoring Run	9(1 st 9:18)	8(1 st 6:56)	P
Lead Changes		5	S
Times Tied		2	F
Time with Lead	08:57	30:20	В

ints from	NEV	PEPP	Period b	y Pe	riod S	coring
rnovers	14	17		1st	2nd	TOT
int	36	20		07		05
cond Chance	8	18	NEV	37	48	85
st Breaks	4	5	PEPP	39	38	77
ench	26	19	PEPP	39	38	//

NC44

Team Totals

Official Basketball Box Score - Final **Nevada at Oregon** 12/10/22 Matthew Knight Arena, Eugene 2022-23 Men's Basketball

Officials: David Hall, Michael Irving, Rob K

NC44

Official Basketball Box Score - Final UC San Diego at Nevada 12/14/22 Lawlor Events Center, Reno 2022-23 Men's Basketball

Neva	da - 65		Re	cord: 8-	3																
				FG	3P	FT	Re	ebou	nds	Fo	uls	тп	40	то	ст	Blo	cks	+/-	Shooti	ing By P	eriod
NO.	Name		Min	M-A	M-A	M-A	OR	DR	TOT	PF	FD	115	AS	10	31	BS	BA	+/-	1 st FG%	10-33	30.39
5	Darrion Williams	F	30:12	3-11	0-5	0-0	0	6	6	2	0	6	5	0	1	0	1	ç	3PT%	3-13	23.19
14	Tre Coleman	F	34:16	3-6	1-4	0-0	0	3	3	2	0	7	2	1	0	0	1	-15	FT%	6-6	1009
50	Will Baker	С	22:33	2-7	0-1	1-1	2	4	6	2	2	5	1	1	1	0	2	-9	2 nd FG%	12-33	36.49
2	Jarod Lucas	G	36:17	5-13	3-8	3-3	0	1	1	1	2	16	1	0	0	0	0	-17	3PT%	4-15	26.79
13	Kenan Blackshear	G	36:29	5-14	0-1	10-10	0	5	5	4	6	20	2	5	3	0	3	-19	FT%	8-8	1009
11	Nick Davidson		19:09	2-5	1-3	0-0	0	4	4	3	1	5	3	0	1	0	1	1	GM FG%	22-66	33.39
3	Trey Pettigrew		09:21	1-6	1-3	0-0	1	1	2	1	1	3	0	0	0	0	2	-5	3PT%	7-28	25.09
1	Tyler Powell		11:43	1-4	1-3	0-0	0	0	0	1	0	3	0	0	0	0	-1	2	FT%	14-14	100.09
Tea	m				•		7	2	9			0		0		•			Dead	Ball Reb	ounds: 0,
Tota	ils			22-66	7-28	14-14	10	26	36	16	12	65	14	7	6	0	11	-13			

Lear	m						7	2	9			0		0					D
Tota	ils			22-66	7-28	14-14	10	26	36	16	12	65	14	7	6	0	11	-13	
													Te	chni	ical	Foul	s::N	ONE	
Orego	on - 78		Re	cord: 5-	5														
				FG	3P	FT	Re	bou	ınds	Fo	uls	TP	AS	то	ст	Blo	cks	+/-	Sh
NO.	Name		Min	M-A	M-A	M-A	OR	DR	TOT	PF	FD	115	AS	10	31	BS	BA	+/-	1 st FG
13	Quincy Guerrier	F	30:20	7-13	5-8	7-8	3	6	9	1	4	26	1	1	0	1	0	10	3P
1	N'Faly Dante	C	24:36	4-8	0-0	3-4	1	4	5	2	4	11	1	1	1	3	0	7	FT
0	Will Richardson	G	40:00	7-12	4-7	1-2	0	10	10	1	2	19	11	4	2	0	0	13	2 nd FG
4	Brennan Rigsby	G	34:59	3-8	1-5	0-0	0	1	-1	1	0	7	1	1	1	0	0	20	3P
11	Rivaldo Soares	G	23:39	2-6	1-2	0-0	1	1	2	4	0	5	1	3	0	1	0	16	FT
10	Kel'el Ware		15:24	1-3	0-1	2-3	1	4	5	2	2	4	1	0	0	4	0	6	GM FG
2	Tyrone Williams		12:31	1-2	0-1	0-2	0	3	3	1	2	2	1	0	0	1	0	-3	3P
15	Lok Wur		16:49	2-7	0-3	0-0	4	3	7	0	2	4	0	0	0	1	0	1	FT
23	Gabe Reichle		01:42	0-0	0-0	0-0	0	0	0	0	0	0	0	1	0	0	0	-5	D
Tear	n		-				0	2	2			0		0		•			

Re	cord: 5-	5																
	FG	3P	FT	Re	bou	ınds	Fo	uls	TP	40	то	ст	Blo	cks	+/-	Shooti	ng By Pe	eriod
n	M-A	M-A	M-A	OR	DR	TOT	PF	FD	11	AS	10	31	BS	BA	+/-	1st FG%	13-28	46.4%
20	7-13	5-8	7-8	3	6	9	1	4	26	1	1	0	1	0	10	3PT%	6-14	42.9%
36	4-8	0-0	3-4	1	4	5	2	4	11	1	1	1	3	0	7	FT%	4-8	50%
00	7-12	4-7	1-2	0	10	10	1	2	19	11	4	2	0	0	13	2 nd FG%	14-31	45.2%
59	3-8	1-5	0-0	0	1	1	1	0	7	1	1	1	0	0	20	3PT%	5-13	38.5%
39	2-6	1-2	0-0	1	1	2	4	0	5	1	3	0	1	0	16	FT%	9-11	81.8%
24	1-3	0-1	2-3	1	4	5	2	2	4	1	0	0	4	0	6	GM FG%	27-59	45.8%
31	1-2	0-1	0-2	0	3	3	1	2	2	1	0	0	1	0	-3	3PT%	11-27	40.7%
19	2-7	0-3	0-0	4	3	7	0	2	4	0	0	0	1	0	1	FT%	13-19	68.4%
12	0-0	0-0	0-0	0	0	0	0	0	0	0	1	0	0	0	-5	Dead	Ball Rebo	unds: 2, 0
				0	2	2			0		0							
	27-59	11-27	13-19	10	34	44	12	16	78	17	11	4	11	0	13			

_																C	fficial	s: Eric	Curry,	Michael G	reenstein,	Dan Church
UC S	an Diego - 56		Red	ord: 4-6	5																	
				FG	3P	FT	Re	ebou	ınds	Fo	uls	ΤP	40	то	ет	Blo	cks	+/-		Shooti	ng By Pe	riod
NO.	Name		Min	M-A	M-A	M-A	OR	DR	TOT	PF	FD	11-	АЗ	10	31	BS	BA	+/-	1 st	FG%	11-31	35.5%
35	Francis Nwaokorie	F	33:15	6-13	0-2	1-1	1	5	6	4	2	13	1	1	1	1	1	-5		3PT%	6-14	42.9%
25	Emmanuel Tshimanga	С	20:43	1-7	0-0	2-3	2	6	8	4	4	4	1	1	1	0	0	-10		FT%	6-6	100%
0	Roddie Anderson III	G	28:01	2-12	1-2	0-0	0	0	0	2	0	5	3	1	0	0	1	-15	2 ^{nc}	FG%	10-28	35.7%
4	Bryce Pope	G	26:55	5-13	4-8	0-0	0	4	4	2	0	14	0	3	0	0	0	-8		3PT%	1-6	16.7%
22	Jace Roquemore	G	33:58	4-5	1-2	0-0	0	4	4	0	3	9	4	1	1	0	0	-8		FT%	1-2	50%
1	Jake Kosakowski		21:46	1-4	1-4	2-2	0	2	2	1	1	5	0	0	0	0	0	-2	GN	IFG%	21-59	35.6%
3	Justin DeGraaf		22:40	2-3	0-0	2-2	1	5	6	4	5	6	0	1	0	0	0	0		3PT%	7-20	35.0%
20	Vuk Vulikic		12:42	0-2	0-2	0-0	0	0	0	1	1	0	1	0	0	0	0	8		FT%	7-8	87.5%
Tear	n					•	1	1	2			0		0		•				Dead	Ball Rebo	unds: 0, 0
Tota	ls			21-59	7-20	7-8	5	27	32	18	16	56	10	8	3	1	2	-8				
													Т	echi	nical	Fou	ls::N	IONE				

													16	ecnn	icai	roui	S::N	ONE			
Neva	da - 64		Re	cord: 9-	3																
				FG	3P	FT	Re	bou	nds	Fo	uls	Ŧ	40	то	от.	Blo	cks	+/-	Shooti	ng By Pe	eriod
NO.	Name		Min	M-A	M-A	M-A	OR	DR	TOT	PF	FD	IP	AS	10	51	BS	BA	+/-	1st FG%	10-24	41.7%
5	Darrion Williams	F	33:37	0-5	0-2	2-2	0	10	10	0	4	2	3	2	1	0	0	11	3PT%	4-12	33.3%
14	Tre Coleman	F	34:38	4-7	1-3	0-0	1	5	6	1	0	9	4	0	1	0	0	6	FT%	5-10	50%
50	Will Baker	С	25:42	6-10	1-4	4-4	0	5	5	3	3	17	0	2	1	0	0	11	2 nd FG%	12-25	48.0%
2	Jarod Lucas	G	37:30	4-11	1-7	4-5	1	2	3	2	4	13	1	0	0	0	0	7	3PT%	1-9	11.1%
13	Kenan Blackshear	G	34:13	7-9	1-2	4-6	0	5	5	2	4	19	4	3	2	2	0	8	FT%	10-13	76.9%
11	Nick Davidson		10:35	1-4	1-2	1-4	3	0	3	5	2	4	0	2	1	0	1	-1	GM FG%	22-49	44.9%
1	Tyler Powell		18:20	0-2	0-1	0-2	0	1	1	2	1	0	0	1	1	0	0	-1	3PT%	5-21	23.8%
3	Trey Pettigrew		05:25	0-1	0-0	0-0	0	0	0	1	0	0	0	0	0	0	0	-1	FT%	15-23	65.2%
Tea	n						0	6	6			0		0		•			Dead	Ball Rebo	ounds: 3, 0
Tota	ls			22-49	5-21	15-23	5	34	39	16	18	64	12	10	7	2	1	8			
					•								Te	chn	ical	Foul	e··Ni	ONE			

50	Will Baker		С	25:42	6-10	1-4	4-4	0	5	5	3	3	17	0	2	1	0	0	11	2 ⁿ	d FG%	12-25	48.0%
2	Jarod Lucas		G	37:30	4-11	1-7	4-5	1	2	3	2	4	13	1	0	0	0	0	7		3PT%	1-9	11.1%
13	Kenan Blacks	hear	G	34:13	7-9	1-2	4-6	0	5	5	2	4	19	4	3	2	2	0	8		FT%	10-13	76.9%
11	Nick Davidson	1		10:35	1-4	1-2	1-4	3	0	3	5	2	4	0	2	1	0	1	-1	GI	M FG%	22-49	44.9%
1	Tyler Powell			18:20	0-2	0-1	0-2	0	1	1	2	1	0	0	1	1	0	0	-1		3PT%	5-21	23.8%
3	Trey Pettigrew	1		05:25	0-1	0-0	0-0	0	0	0	1	0	0	0	0	0	0	0	-1		FT%	15-23	65.2%
						•		0	6	6			0		0					_	Dead	Ball Rebo	unds: 3, 0
Tear	m																						
Tear Tota					22-49	5-21	15-23	5	34	39	16	18	64	12	10	7	2	1	8				
					22-49	5-21	15-23	5	34	39	16	18	64		10 echni	•		1 s::N	-				
		UCS		NEV										Te	echni	ical	Foul	1 s::N	-				
Tota	als	UCS 5 (1st 2:18)	-		Po	ints f	rom	U	cs	NEV			d by	Te Per	iod S	cal	Foul	1 s::N	-				
Tota	als	5 (1 st 2:18)	8 (2 nd 0:0	Po 2) Tu	ints f	rom	U			P	erio	d by	Per	iod S 2nd	Scor	Foul ing	1 s::No	-				
Tota Bigg Best	als gest lead	5 (1 st 2:18) 6(1 st 2:18)	8 (2 nd 0:0	Po 2) Tu 9) Pa	ints f	rom	2	CS 5	NEV 9	P		d by	Per	iod S	cal	Foul ing	1 s::N	-				
Tota Bigg Best Lead	gest lead t Scoring Run	5 (1 st 2:18) 6(1 st 2:18)	8 (i	2 nd 0:0	Po 2) Tu 9) Pa Se	ints f	rom ers Chance	2	CS 5	NEV 9	Pi	erio	d by	Per st :	iod S 2nd	Scor	ing T	1 s::N0	-				

	NEV	ORE
Biggest lead	2 (1 st 19:03)	19 (2 nd 3:53)
Best Scoring Run	6(1st 1:06)	10(1st 10:48)
Lead Changes		1
Times Tied		0
Time with Lead	00:20	38:43

Points from	NEV	ORE	Period	by Pe	eriod S	Scoring
Turnovers	10	8		1st	2nd	TOT
Paint	24	26	NEV	-00	-00	05
Second Chance	5	15	NEV	29	36	65
Fast Breaks	4	12	ORE	36	42	78
Bench	11	10	ORE	36	42	76

NCAA

Official Basketball Box Score - Final Norfolk St. at Nevada 12/21/22 Lawlor Events Center, Reno 2022-23 Men's Basketball

NC44

Official Basketball Box Score - Final Boise St. at Nevada 12/28/22 Lawlor Events Center, Reno 2022-23 Men's Basketball

Officials: Verne Harris, Eric Curry, Shawn LeHigh

																	Offic	ials: D
Norfo	lk St 66		Re	cord: 9-	5													
				FG	3P	FT	Re	bou	ınds	Fo	uls	TP	**	то	СТ	Blo	cks	. 1
NO.	Name		Min	M-A	M-A	M-A	OR	DR	TOT	PF	FD	IP	AS	10	31	BS	BA	+/-
21	Dana Tate	F	28:41	1-5	0-4	0-0	0	6	6	2	0	2	0	2	0	0	0	-19
30	Kris Bankston	F	24:55	4-6	0-0	1-2	0	1	1	1	5	9	0	0	1	0	0	-10
4	Joe Bryant	G	32:42	9-14	3-5	4-4	0	3	3	3	5	25	3	3	1	1	0	-11
13	Daryl Anderson	G	29:04	2-5	1-4	0-0	0	3	3	0	0	5	1	0	0	0	0	-18
31	Cahiem Brown	G	26:45	4-10	0-3	0-0	2	3	5	1	1	8	4	4	1	0	1	-12
2	Terrance Jones		16:44	3-5	0-0	1-1	2	1	3	3	1	7	1	1	1	0	0	-1
32	Chris Ford		13:24	0-0	0-0	0-0	0	1	1	3	0	0	0	0	1	0	0	0
3	Gilbert Brown		03:53	0-0	0-0	2-2	0	0	0	1	2	2	1	1	0	0	0	3
50	Nyzaiah Chambers		07:32	1-2	0-0	0-1	0	1	1	2	1	2	0	0	0	0	0	1
1	George Beale		11:19	3-7	0-2	0-0	0	2	2	2	0	6	0	0	0	0	1	5
22	Andre Bottoms		03:25	0-1	0-0	0-0	0	0	0	3	1	0	0	0	0	0	0	-4
35	Yoro Sidibe		01:36	0-0	0-0	0-0	0	0	0	1	0	0	0	0	0	0	0	6
Tear	n						3	0	3			0		1				
Tota	ls			27-55	4-18	8-10	7	21	28	22	16	66	10	12	5	1	2	-12

| Shooting By Period | 1st FG% | 9-22 | 40.9% | 3PT% | 2-8 | 25.0% | FT% | 3-3 | 100% | 2nd FG% | 10-20.0% | FT% | 2-10 | 20.0% | FT% | 5-7 | 71.4% | GM FG% | 27-55 | 49.1% | 3PT% | 4-18 | 22.2% | FT% | 8-10 | 80.0%

Boise	St 72		Re	cord: 10	-4 (0-1)												
				FG	3P	FT	Re	bοι	ınds	Fo	uls		AS		~=	Blo	cks	,
NO.	Name		Min	M-A	M-A	M-A	OR	DR	TOT	PF	FD	TP	AS	10	SI	BS	ВА	+/-
2	Tyson Degenhart	F	25:48	4-6	2-3	0-0	2	1	3	5	2	10	1	1	0	0	0	0
23	Naje Smith	F	34:03	9-14	0-2	2-4	3	2	5	5	3	20	2	3	1	0	0	2
10	Marcus Shaver Jr.	G	33:49	8-16	0-3	6-6	1	1	2	4	4	22	3	3	0	0	0	10
11	Chibuzo Agbo	G	32:41	4-11	3-3	4-6	1	10	11	2	4	15	2	1	0	0	1	9
12	Max Rice	G	27:06	0-4	0-2	2-2	0	3	3	2	2	2	0	3	1	0	0	-16
15	Jace Whiting		12:12	0-2	0-2	0-0	0	1	1	1	0	0	0	0	0	0	0	-4
25	Lukas Milner		12:15	0-0	0-0	1-4	0	2	2	1	3	1	1	0	0	1	0	-8
3	Kobe Young		12:09	0-1	0-1	0-0	0	3	3	2	0	0	1	0	0	0	0	-4
13	Pavle Kuzmanovic		09:57	1-1	0-0	0-0	0	2	2	0	0	2	1	2	0	0	0	1
Tea	m		•	•	•		3	3	6			0		0		•		
Tota	als			26-55	5-16	15-22	10	28	38	22	18	72	11	13	2	1	1	-2
													Te	echn	ical	Fou	ls::N	IONE
Neva	vada - 74 Record: 11-3 (1-0)																	

Shooting By Period

1st FG% 8-26 30.8%
3PT% 3-11 27.3%
FT% 8-13 61.5%
2nd FG% 18-29 62.1%
3PT% 2-5 40.0%
FT% 7-9 77.8%
GM FG% 26-55 47.3%
3PT% 5-16 31.3%
FT% 15-22 68.2%

Neva	da - 78		Re	cord: 10	-3													
				FG	3P	FT	Re	bou	nds	Fo	uls	ΤP	AS	то	ST	Blo	cks	+/-
NO.	Name		Min	M-A	M-A	M-A	OR	DR	TOT	PF	FD	11-	АЗ	10	31	BS	BA	+/-
5	Darrion Williams	F	30:40	3-8	1-5	0-1	3	8	11	3	1	7	2	0	1	0	0	19
14	Tre Coleman	F	29:45	0-3	0-2	2-2	1	3	4	2	2	2	8	1	3	2	0	12
50	Will Baker	С	27:56	9-9	1-1	4-4	2	6	8	3	3	23	2	0	0	0	0	12
2	Jarod Lucas	G	33:07	5-14	4-13	3-4	0	0	0	1	5	17	1	1	1	0	0	11
13	Kenan Blackshear	G	32:22	5-9	0-2	2-2	0	3	3	3	4	12	4	1	0	0	1	25
1	Tyler Powell		11:27	0-2	0-2	0-0	0	1	1	0	0	0	2	1	0	0	0	-7
11	Nick Davidson		12:04	2-4	0-1	5-7	1	1	2	1	6	9	0	2	1	0	0	0
3	Trey Pettigrew		19:36	2-4	2-4	0-0	0	1	1	2	0	6	2	1	0	0	0	0
10	Snookey Wigington		01:36	0-0	0-0	2-2	0	0	0	1	1	2	0	0	0	0	0	-6
34	John Flannigan		01:27	0-0	0-0	0-0	0	0	0	0	0	0	0	0	0	0	0	-6
Tear	n						1	0	1			0		0				
Tota	ls			26-53	8-30	18-22	8	23	31	16	22	78	21	7	6	2	1	12

Shootii	ng By Pe	riod
1 st FG%	13-28	46.4%
3PT%	6-19	31.6%
FT%	7-9	77.8%
2 nd FG%	13-25	52.0%
3PT%	2-11	18.2%
FT%	11-13	84.6%
GM FG%	26-53	49.1%
3PT%	8-30	26.7%
FT%	18-22	81.8%
Dead	Ball Rebo	unds: 2, I

				FG	-				Fo	uls	тв	AS	то	ст	Blo	cks	+/	
NO.	Name		Mir	M-A	M-A	M-A	OR	DR	TOT	PF	FD	11-	AS	10	31	BS	BA	1
5	Darrion William	ns	F 29:5	2 1-4	1-4	0-0	1	3	4	4	0	3	1	3	1	0	0	3.
14	Tre Coleman		F 35:2	0 2-4	2-4	1-2	0	7	7	1	3	7	4	1	0	1	0	-3
50	Will Baker		C 23:2	2 4-7	0-2	5-6	0	2	2	2	5	13	0	1	0	0	0	1
2	Jarod Lucas		G 34:4	3-13	3-6	5-6	1	3	4	3	4	14	2	5	0	0	0	(
13	Kenan Blacks	hear	G 27:2	1 7-12	0-1	6-7	0	2	2	4	6	20	5	0	2	0	0	-
11	Nick Davidson	n	20:2	7 3-4	2-2	0-0	0	1	1	2	0	8	0	1	0	0	0	-
20	Daniel Foster		14:1	2 0-0	0-0	0-0	0	2	2	1	2	0	2	1	0	0	0	1
1	Tyler Powell		10:2	3 3-5	2-4	0-0	0	0	0	1	1	8	0	0	0	0	0	
3	Trey Pettigrev	/	04:2	0 0-1	0-0	1-2	0	3	3	0	1	1	0	0	0	0	1	
Tear	m						2	1	3			0		0				
Tota	als			23-50	10-23	18-23	4	24	28	19	22	74	14	12	3	1	1	
																		ia
								Te	echni	cal	Fοι	ıls:E	Benci	n 1 st	9:13	Coad	h 1°	9
		BSU	NI	V	Dointo	from				- 1.							_	3
Bigg	gest lead		NI 5 (2 nd		Points		ı	BSU	NE	- 1.			by P	erio	d Sc	orin	g	3
		7 (1 st 7:58)	5 (2 nd	19:41)	Turnov		- 1	BSU	NE ¹	V					d Sc		g	9
Best	t Scoring Run	7 (1 st 7:58) 8(1 st 13:57)	5 (2 nd 11(2 nd	19:41)	Turnov Paint	/ers		12 34	NE ³ 21 16	V		iod	by P	erio	d Sc	orin	g	9
Best Lead	t Scoring Run d Changes	7 (1 st 7:58) 8(1 st 13:57)	5 (2 nd 11(2 nd 10	19:41)	Turnov Paint Second	ers d Chan		12 34 7	21 16	V	Per	iod	by P	erio 2n	d Sc	orin TOT	g	
Best Lead Time	t Scoring Run	7 (1 st 7:58) 8(1 st 13:57)	5 (2 nd 11(2 nd	19:41) 19:41)	Turnov Paint	vers d Chan reaks		12 34	NE ³ 21 16	V	Per	iod I	by P	erio 2n	d Sc	orin TOT	g	

Shooti	ng By Pe	eriod									
1 st FG%	9-24	37.5%									
3PT%	6-15	40.0%									
FT%	6-9	66.7%									
2 nd FG%	14-26	53.8%									
3PT%	4-8	50.0%									
FT%	12-14	85.7%									
GM FG%	23-50	46.0%									
3PT%	10-23	43.5%									
FT%	18-23	78.3%									
Dead Ball Rebounds: 0, 1											

•	NSU	NEV	ı
Biggest lead	0 (1 st 20:00)	24 (2 nd 10:28)	
Best Scoring Run	7(2 nd 0:15)	8(1st 17:34)	
Lead Changes		0	
Times Tied		0	l
Time with Lead	00:00	39:44	

Points from	NSU	NEV	Period	by P	eriod S	coring
Turnovers	12	17		1st	2nd	TOT
Paint	40	32				
Second Chance	6	5	NSU	23	43	66
Fast Breaks	13	4	NEV	39	39	78
Bench	17	17	NEV	39	39	78

Technical Fouls::NONE

oints from	BSU	NEV	Period	by P	eriod S	coring
urnovers	12	21		1st	2nd	TOT
aint	34	16	BSU	27	45	72
econd Chance	7	0	BSU	2/	45	/2
ast Breaks	4	9	NEV	30	44	74
ench	3	17	NEV	30	44	74

NC44

Nevada at Air Force
12/31/22 Clune Arena, U.S. Air Force Academy
2022-23 Men's Basketball

Official Basketball Box Score - Final Colorado St. at Nevada

| Record: 12-3 (2-0) | | Record: Nevada - 75 NO. Name

5 Darrion Williams
14 Tre Coleman
50 Will Baker
2 Jarod Lucas
13 Kenan Blackshear
11 Nick Davidson
1 Tyler Powell
20 Daniel Foster
3 Trey Pettigrew
Team

. ,	Shootii	ng By P	eriod
+/-	1 st FG%	12-30	40.0%
8	3PT%	4-8	50.0%
7	FT%	8-10	80%
9	2 nd FG%	11-21	52.4%
12	3PT%	2-6	33.3%
1	FT%	15-16	93.8%
-6	GM FG%	23-51	45.1%
-7	3PT%	6-14	42.9%
6	FT%	23-26	88.5%
0	Dead	Ball Reb	ounds: 2, 0

	a c						2022	-23 Me	n's Ba	asket	ball							
																Of	ficials:	R
Color	ado St 69	Re	cord: 8-	8 (0-3)														
			FG	3P	FT	Re	bou	nds	Fo	uls	TP	AS	то	ст	Blo	cks	+/-	
NO.	Name	Min	M-A	M-A	M-A	OR	DR	TOT	PF	FD	11-	AS	10	31	BS	BA	+/-	
12	Patrick Cartier F	23:53	7-9	1-2	3-4	2	0	2	3	4	18	2	3	2	0	0	4	
1	John Tonje G	31:39	2-7	1-5	3-4	2	3	5	0	2	8	1	4	0	1	1	-28	ı
4	Isaiah Stevens	35:46	6-12	1-4	3-3	1	4	5	2	4	16	4	1	0	0	1	-12	
5	Baylor Hebb G	08:42	0-1	0-1	0-0	0	0	0	3	0	0	0	1	0	0	0	2	
23	Isaiah Rivera G	21:41	2-8	1-6	0-2	1	0	1	3	3	5	3	2	1	0	0	-8	ı
15	Jalen Lake	29:14	2-5	2-5	0-0	0	1	1	1	1	6	2	1	0	0	0	-10	
2	Taviontae Jackson	24:37	3-4	1-1	0-0	1	2	3	4	3	7	4	1	2	0	0	-5	
10	James Moors	16:07	1-2	1-1	0-0	0	3	3	1	0	3	0	1	0	1	0	-15	
20	Joe Palmer	08:21	2-3	2-3	0-0	0	0	0	2	0	6	0	1	1	0	0	17	ľ
Tear	n					0	1	1			0		0					l
Tota	ls		25-51	10-28	9-13	7	14	21	19	17	69	16	15	6	2	2	-11	l

																Of	ficials:	Randy McCall,	David Hall,	D.G. Nelson
rado St 69		Re	cord: 8-	8 (0-3)																
			FG	3P	FT	Re	bou	nds	Fo	uls	TD	AS	Τ0	СТ	Blo	cks	+/-	Shooti	ing By Pe	riod
. Name		Min	M-A	M-A	M-A	OR	DR	TOT	PF	FD	IP	AS	10	31	BS	ВА	+/-	1st FG%	11-26	42.3%
Patrick Cartier	F	23:53	7-9	1-2	3-4	2	0	2	3	4	18	2	3	2	0	0	4	3PT%	4-14	28.6%
John Tonje	G	31:39	2-7	1-5	3-4	2	3	5	0	2	8	1	4	0	1	1	-28	FT%	5-8	62.5%
Isaiah Stevens	G	35:46	6-12	1-4	3-3	1	4	5	2	4	16	4	1	0	0	1	-12	2 nd FG%	14-25	56.0%
Baylor Hebb	G	08:42	0-1	0-1	0-0	0	0	0	3	0	0	0	1	0	0	0	2	3PT%	6-14	42.9%
Isaiah Rivera	G	21:41	2-8	1-6	0-2	1	0	1	3	3	5	3	2	1	0	0	-8	FT%	4-5	80%
Jalen Lake		29:14	2-5	2-5	0-0	0	1	1	1	1	6	2	1	0	0	0	-10	GM FG%	25-51	49.0%
Taviontae Jackson		24:37	3-4	1-1	0-0	1	2	3	4	3	7	4	1	2	0	0	-5	3PT%	10-28	35.7%
James Moors		16:07	1-2	1-1	0-0	0	3	3	1	0	3	0	1	0	1	0	-15	FT%	9-13	69.2%
Joe Palmer		08:21	2-3	2-3	0-0	0	0	0	2	0	6	0	1	1	0	0	17	Dead	Ball Rebo	unds: 1, 0
m						0	1	1			0		0							
als			25-51	10-28	9-13	7	14	21	19	17	69	16	15	6	2	2	-11			
							Te	chni	cal I	oul	s:To	nje 2	nd17	:140	Cartie	er 2 ⁿ	¹ 8:11			

														eciii	licai	rou	15IV	ONE
Air Fo	orce - 69		Re	cord: 9-	6 (0-2)													
				FG	3P	FT	Re	bou	ınds	Fo	uls	TP	AS	то	ет	Blo	cks	+/-
NO.	Name		Min	M-A	M-A	M-A	OR	DR	TOT	PF	FD		73	١.٠	٥.	BS	BA	T/-
15	Corbin Green	F	09:53	0-2	0-0	0-0	0	0	0	1	1	0	3	2	1	0	0	-9
3	Jake Heidbreder	G	31:52	7-11	5-8	3-3	0	0	0	2	3	22	2	2	0	0	0	-10
5	Ethan Taylor	G	31:08	2-5	1-3	2-2	0	4	4	2	1	7	1	1	0	0	0	-7
24	Jeffrey Mills	G	18:00	1-3	1-1	0-0	2	1	3	2	0	3	1	2	0	0	0	-5
30	Camden Vander Zwaag	G	15:59	2-6	1-3	0-0	1	2	3	0	0	5	2	0	0	0	1	-5
4	Carter Murphy		14:12	2-2	0-0	0-1	1	1	2	4	1	4	2	3	0	0	0	0
14	Beau Becker		22:09	2-4	1-3	3-4	0	5	5	4	4	8	2	0	0	2	0	-1
31	Rytis Petraitis		28:28	6-13	0-2	4-6	1	3	4	2	9	16	3	1	1	0	1	3
42	Marcell McCreary		20:42	1-3	0-1	0-0	0	2	2	3	0	2	1	0	2	0	0	1
22	Nikc Jackson		07:37	1-3	0-0	0-0	0	2	2	1	3	2	1	1	0	0	0	3
Tear	n					1	0	1			0		1					
Tota	ls		24-52	9-21	12-16	6	20	26	21	22	69	18	13	4	2	2	-6	
										_			_	_	_	_		_

Shooti	ng By Pe	eriod
1 st FG%	10-24	41.7%
3PT%	2-8	25.0%
FT%	3-5	60%
2 nd FG%	14-28	50.0%
3PT%	7-13	53.8%
FT%	9-11	81.8%
GM FG%	24-52	46.2%
3PT%	9-21	42.9%
FT%	12-16	75.0%
Dead	Ball Rebo	unds: 1, 0

leva	ia - 80	Re	cord: 13	-3 (3-0)												
			FG	3P	FT	Re	bou	nds	Fo	uls	ΤP	AS	τ0	от.	Blo	cks	+/-
NO.	Name	Min	M-A	M-A	M-A	OR	DR	TOT	PF	FD	IP	AS	10	31	BS	BA	+/-
5	Darrion Williams F	32:22	3-7	1-3	3-3	2	5	7	3	3	10	2	2	2	1	0	11
14	Tre Coleman F	34:58	2-4	0-1	2-2	0	2	2	1	3	6	1	0	2	0	1	18
50	Will Baker C	23:30	5-5	2-2	4-4	0	6	6	3	3	16	1	1	0	1	0	2
2	Jarod Lucas G	34:17	5-11	2-7	4-5	0	1	1	0	3	16	4	1	0	0	0	13
13	Kenan Blackshear G	26:56	6-10	1-3	2-2	2	0	2	3	2	15	3	6	2	0	1	11
20	Daniel Foster	13:16	0-0	0-0	0-0	1	1	2	2	0	0	2	1	0	0	0	-3
1	Tyler Powell	11:11	2-2	1-1	0-0	0	3	3	2	0	5	1	0	0	0	0	-1
11	Nick Davidson	16:30	3-5	0-2	6-7	2	1	3	2	5	12	1	1	1	0	0	9
3	Trey Pettigrew	07:00	0-1	0-1	0-0	0	2	2	1	0	0	0	2	0	0	0	-5
Tear	n					0	1	1			0		0				
Tota	ls		26-45	7-20	21-23	7	22	29	17	19	80	15	14	7	2	2	11
												Τ.	-1			N 14	ONIE

1 st FG% 3PT% FT% 2 nd FG%	14-23 2-8 10-12	60.9% 25.0% 83.3%
FT%		
	10-12	83.3%
and Eco		
	12-22	54.5%
3PT%	5-12	41.7%
FT%	11-11	100%
GM FG%	26-45	57.8%
3PT%	7-20	35.0%
FT%	21-23	91.3%
Dead	Ball Rebo	unds: 0. I

•	NEV	AF
Biggest lead	15 (1st 9:36)	0 (1 st 20:00)
Best Scoring Run	10(1st 13:57)	9(1st 6:27)
Lead Changes	()
Times Tied	()
Time with Lead	39:41	00:00

oints from	NEV	AF	l	Period	by Pe	erio
urnovers	17	17	li		1st	2n
aint	30	26	li			-
econd Chance	13	4		NEV	36	39
ast Breaks	10	13		AF	25	44
lench	8	32		AF	25	44

hnion	LEgulo	:NONE			
линса	rouis.	INONE		CSU	NEV
riod S	coring		Biggest lead	5 (2 nd 6:50)	11 (2 nd 0:41)
2nd	TOT		Best Scoring Run	6(2 nd 11:22)	11(2 nd 4:13)
39	75		Lead Changes		6
55	75		Times Tied		7
44	69		Time with Lead	03:58	31:20

_						re	cnnica	Fours:
_	Points from	CSU	NEV] :	Period	by P	eriod S	coring
1)	Turnovers	23	18	ľ		1st	2nd	TOT
3)	Paint	30	32	1	CSU	31	38	69
	Second Chance	5	12	1	CSU	31	38	69
	Fast Breaks	4	6	ľ	NEV	40	40	80
	Bench	22	17	1	NEV	40	40	80



Official Basketball Box Score - Final

Nevada at San Jose St.

01/07/23 Provident Credit Union Event Center, San Jose, CA
2022-23 Men's Basketball

Game Time: 1:00 Pl Game Duration: 1:4

Attendance. L

Nevada - 67	Record: 14-3 (4-0

	u 01			JUIU. 14														
				FG	3P	FT	Re	ebou	nds	Fo	uls	ΤP	AS	то	ет	Blo	cks	+/-
NO.	Name		Min	M-A	M-A	M-A	OR	DR	TOT	PF	FD	_	ž	10	31	BS	ВА	+/*
5	Darrion Williams	T	30:48	3-8	2-5	1-2	2	8	10	2	1	9	4	2	2	0	0	26
14	Tre Coleman	F	28:46	0-2	0-1	0-0	2	1	3	1	0	0	1	1	0	1	0	10
50	Will Baker	C	12:51	4-9	0-1	0-1	0	2	2	3	2	8	1	1	1	0	0	-9
2	Jarod Lucas	G	26:48	4-13	2-7	2-3	0	3	3	2	2	12	0	0	1	0	0	8
13	Kenan Blackshear	G	29:46	5-11	1-2	0-1	0	5	5	1	4	11	3	3	3	0	2	14
11	Nick Davidson		27:09	6-12	2-5	1-1	7	2	9	3	2	15	0	1	1	0	0	36
20	Daniel Foster		18:16	2-2	0-0	0-0	0	2	2	1	3	4	2	2	2	0	0	19
1	Tyler Powell		06:27	1-5	1-3	0-0	1	1	2	0	0	3	1	0	0	0	0	5
3	Trey Pettigrew		15:11	2-3	0-1	1-1	0	0	0	0	1	5	0	0	1	0	0	26
10	Snookey Wigington		01:59	0-0	0-0	0-0	0	1	1	1	0	0	0	0	0	0	0	0
34	John Flannigan		01:59	0-0	0-0	0-0	0	1	1	0	0	0	0	0	0	0	0	0
Tean	n			•	•		2	2	4			0		0				
Tota	ls			27-65	8-25	5-9	14	28	42	14	15	67	12	10	11	1	2	27
													Т	echr	nical	Foul	s::N	ONE

0	fficial	s: Kevin	Brill, Cha	d Shepher	d, Tom Nali
ks	. ,		Shooti	ng By Pe	riod
ВА	+/-	1 st	FG%	11-36	30.6%
0	26		3PT%	5-18	27.8%
0	10		FT%	5-7	71.4%
0	-9	2 nd	FG%	16-29	55.2%
0	8		3PT%	3-7	42.9%
2	14		FT%	0-2	0%
0	36	GM	FG%	27-65	41.5%
0	19		3PT%	8-25	32.0%
Ω	5		FT%	5.0	55.6%

Dead Ball Rebounds

San Jose St. - 40 Record: 11-6 (2-2)

			FG	3P	FT	Re	bou	nds	Fo	uls	TP	۸0	то	ет	Blo	cks	+/-
NO.	Name	Min	M-A	M-A	M-A	OR	DR	TOT	PF	FD	IP	AS	10	31	BS	BA	+/-
15	Trey Anderson F	22:48	2-6	2-6	0-0	0	2	2	2	1	6	0	3	1	0	0	-10
23	Sage Tolbert F	22:26	1-3	1-2	0-0	0	4	4	2	0	3	1	4	1	0	0	-11
5	Ibrahima Diallo C	19:50	0-4	0-0	3-4	1	7	8	0	3	3	1	0	0	1	0	-10
10	Omari Moore G	36:27	4-8	1-4	1-2	0	5	5	1	2	10	2	6	0	1	1	-24
13	Alvaro Cardenas G	21:37	0-3	0-2	0-0	0	2	2	3	3	0	3	2	1	0	0	-6
22	Robert Vaihola	18:11	3-4	0-0	0-0	0	2	2	2	2	6	0	3	0	0	0	-17
31	Tibet Gorener	17:37	1-6	1-6	0-0	0	0	0	1	0	3	2	1	0	0	0	-19
1	Garrett Anderson	20:11	3-8	1-3	0-0	1	1	2	2	0	7	0	0	2	0	0	-28
4	Leo Torbor	12:57	1-1	0-0	0-4	0	1	1	2	3	2	1	1	0	0	0	-10
20	Kellen King	01:59	0-1	0-0	0-0	0	0	0	0	0	0	0	0	0	0	0	0
21	Nico D'Augusta	01:59	0-0	0-0	0-0	0	1	1	0	0	0	0	0	0	0	0	0
25	Ryen Perry	01:59	0-1	0-1	0-0	0	0	0	0	0	0	0	0	0	0	0	0
33	Kevin Simeth	01:59	0-0	0-0	0-0	0	0	0	0	0	0	0	0	0	0	0	0
Tear	n					3	1	4			0		0				
Tota	ls		15-45	6-24	4-10	5	26	31	15	14	40	10	20	5	2	1	-27

Shooti	ng By Pe	riod
1 st FG%	5-19	26.3%
3PT%	3-12	25.0%
FT%	2-2	100%
2 nd FG%	10-26	38.5%
3PT%	3-12	25.0%
FT%	2-8	25%
GM FG%	15-45	33.3%
3PT%	6-24	25.0%
FT%	4-10	40.0%

Technical Fouls::NONE

	INEV	3030
Biggest lead	28 (2 nd 2:50)	9 (1 st 13:13)
Best Scoring Run	25(1 st 0:06)	5(1st 18:32)
Lead Changes	1	
Times Tied	1	
Time with Lead	25:38	12:05

NEV	SJSU		Period by Period Scoring				
19	6			1st	2nd	TOT	
36	16		NEV	32	35	67	
11	3						
5	4		SJSU	15	25	40	
27	18						
	19 36 11 5	19 6 36 16 11 3 5 4	19 6 36 16 11 3 5 4	19 6 36 16 11 3 5 4	19 6 1st NEV 32 5 4 SISH 15	19 6 36 16 11 3 5 4 SISH 15 25	