

SAN DIEGO STATE BASKETBALL

2017-18 MEN'S BASKETBALL GAME NOTES

Mike May, Senior Associate Athletics Director of Communications and Media Relations 🔶 E-Mail: mmay@mail.sdsu.edu 🔶 Office: 619.594.5547 🔶 Cell: 619.957.8372 Darin Wong, Assistant Athletics Director of Media Relations 🔶 E-Mail: dwong@mail.sdsu.edu 🔶 Office: 619.594.5548 🔶 Cell: 310.489.2378

GAME INFORMATION

Date / Time: Thursday, November 30 / 8 p.m. PT Site: Jenny Craig Pavilion (5,100) / San Diego, Calif. Television: FOX Sports West

Talent: Kevin Barnett (play-by-play), Ryan Hollins (analysis), Michelle Maraaux (sideline)

SDSU Radio: 101.5 KGB, XTRA 1360, FOX Sports IE 1350

Talent: Ted Leitner (play-by-play); Jon Schaeffer (pre, half and post) Live Stats: GoAztecs.com

Series vs. San Diego: San Diego State leads, 30-18

Streak: San Diego State, W1

at SDSU: San Diego State leads, 21-8

at USD: San Diego State leads, 9-8

Neutral: San Diego leads, 2-0

First Meeting: Dec. 8, 1962 - SDSU, 68-49, at San Diego State Last Meeting: Nov. 11, 2016 - SDSU, 69-59, at San Diego State Dutcher vs. San Diego: First Meeting

SCHEDULE / RESULTS

Date	SDSU	Opp.	Opponent (TV/Stream) Ti	ime / Result
N.2			UC San Diego - Exhibition	W, 98-79
N.10			San Diego Christian	W, 91-52
N.14			at Arizona State (Pac-12 Networks)	L, 68-90
N.17			McNeese (FOX Sports SD/Prime Ticket)	W, 83-52
N.20			Eastern Illinois (FOX Sports SD/Prime Ticket) W, 94-63
N.23			#vs. Sacramento State (ESPNU)	W, 89-52
N.24		/rv	#vs. Georgia (ESPN2)	W, 75-68
N.26			#vs. Washington State (ESPN2)	L, 86-93
N.30			at San Diego (FOX Sports West)	8 p.m. PT
D.3			Bradley (MW Network on STADIUM/Facebook)	3 p.m. PT
D.9			California (CBS Sports Network)	2 p.m. PT
D.21			Gonzaga (CBS Sports Network)	7 p.m. PT
D.27			*at Wyoming (ESPN3)	7 p.m. MT
D.30			*Utah State (ESPN3)	7 p.m. PT
J.2			*at Colorado State (CBS Sports Network)	7 p.m. MT
J.9			*San José State (CBS Sports Network)	8 p.m. PT
J.13			*at Boise State (ESPN2)	8 p.m. MT
J.17			*Fresno State (ESPNU/3)	8 p.m. PT
J.20			*at New Mexico (CBS Sports Network)	5 p.m. MT
J.24			*Colorado State (CBS Sports Network)	8 p.m. PT
J.27			*at UNLV (CBS Sports Network)	7 p.m. PT
F.3			*Air Force (espnu/3)	5 p.m. PT
F.6			*at Fresno State (CBS Sports Network)	8 p.m. PT
F.10			*at Nevada (ESPN2)	5 p.m. PT
F.14			*Wyoming (CBS Sports Network)	8 p.m. PT
F.17			*UNLV (CBS Sports Network)	1 p.m. PT
F.21			*at Air Force (CBS Sports Network)	7:30 p.m. MT
F.24			*at San José State (ESPNU/3)	7 p.m. PT
F.27			*Boise State (CBS Sports Network)	8 p.m. PT
M.3			*Nevada (CBS Sports Network)	7 p.m. PT
M.7-10	0		+at MW Championship (TBD)	TBD

- Wooden Legacy (Titan Gym; Fullerton, Calif.); * - Mountain West game; + - Mountain West Championship (Thomas & Mack Center; Las Vegas, Nev.)

GAME 8



SAN DIEGO STATE AZTECS Record: 5-2 (0-0 Mountain West) Head Coach: Brian Dutcher Career Record: 5-2 (1st Season), Record at San Diego State: Same

Career Record: 27-39 (3rd Season), Record at San Diego: Same

SAN DIEGO TOREROS Record: 5-0 (0-0 West Coast)

Head Coach: Lamont Smith

NEWS AND NOTES

- San Diego State continues its four-game stretch away from home on Thursday when it travels west on Interstate 8 to face San Diego inside Jenny Craig Pavilion. The 49th all-time meeting between the schools will air live on FOX Sports West.
- The Aztecs finished a grueling 10-day period where they played five games, including three in four days at the Wooden Legacy in Fullerton, SDSU played its first two games at the Wooden Legacy in a span of 18 hours before competing in the championship game late Sunday night. San Diego State completed the five-games-in-10-days stretch with a 4-1 record.
- SDSU went 2-1 at the Wooden Legacy, defeating Sacramento State (89-52) and Georgia (75-68) before falling short in its bid to become the first repeat champion in the 11-year history of the event, losing to Washington State, 93-86.
- San Diego State was already without the services of junior forward Max Montana due to a hyperextended left knee suffered in the second half of the game at Arizona State and then added Malik Pope (foot) to the injury list in the first half of the Washington State contest. The senior forward, who entered the game as the team's leader in scoring and rebounding, left for the locker room, but returned in the first half. Pope ending up playing 14 minutes (4 points, 1 rebound, 1 blocked shot), but did not return after halftime.
- With two of their six returning letterwinners sidelined, the Aztecs turned to senior guard Trey Kell and junior backcourt teammate Devin Watson, who ranked second and third on the team in scoring, respectively, entering the game. The duo helped SDSU to a nine-point lead with 8:25 left in the second half, but Kell later suffered an ankle injury with the Aztecs up, 75-70 (6:38). Kell ultimately returned, but SDSU found itself trailing, 80-79 (3:58). The Aztecs got to within three points twice in the final 90 seconds, but could not complete the rally.
- Watson led San Diego State at the Wooden Legacy in scoring (17.0) and assists (4.0), and capped the tournament with a 23-point, 4-rebound, 6-assist performance vs. Washington State. For his effort, he was named to the all-tournament team along with Kell, who averaged 14.3 points, 4.7 rebounds, 3.3 assists and 1.7 steals, Kell ended up with 19 points, five rebounds, three assists and four steals against the Cougars.
- SDSU also received solid contributions vs. WSU from redshirt sophomore Nolan Narain and freshmen Jordan Schakel and Matt Mitchell. Narain played 18 minutes and put up a career-high 10 points on 5-of-6 shooting to go with a personal-best seven boards. Mitchell chipped in 12 points and a career-high nine rebounds. Schakel, meanwhile, added six points and enjoyed personal records in rebounding (7) and assists (2).
- The Aztecs will look to respond to Sunday's loss against a San Diego team that is 3-0 at home after wins over Robert Morris, Norfolk State and Little Rock, SDSU, however, is 9-8 all-time at Jenny Craia Pavilion and has won four straight meetings in Linda Vista.
- SDSU is 30-18 overall against the Toreros and has won 10 of its last 11 against USD. In games played indoors, the Aztecs are 10-0 in their last 10 series meetings. The two teams played outdoors at Petco Park, the home of Major League Baseball's San Diego Padres, in December of 2015.
- San Diego State will finally return home on Sunday afternoon when it plays host to Bradley in the Mountain West-Missouri Valley Challenge. It will mark the beginning of a three-game non-conference-ending homestand with California (Dec. 9) and Gonzaga (Dec. 21) set to visit Viejas Arena.

CONSECUTIVE 19-WIN SEASONS

seasons entering 2017-18.

School

Kansas

Duke

Gonzaga

Louisville

Wisconsin

VCU

Akron

North Carolina

Michigan State 13

Below is a list of the longest active 19-win

No. School

Belmont

34

21

20

16

16

15

14

13

No.

12

San Diego State 12

Brigham Young 12

CLASS OF THE MOUNTAIN WEST

Below is a list of the most men's basketball conference championships (regular season and tournament) won by current Mountain West institutions entering 2017-18.

School	No.	School	No.
San Diego Sta	te 10	Colorado State	1
New Mexico	8	Fresno State	1
UNLV	4	San José State	0
Wyoming	3	Utah State	0
Nevada	2		
Air Force	1		
Boise State	1		

BEST RECORD SINCE '10-11

Below is a list of the highest win percentages since the start of '10-11 (through Nov. 27).

School	W-L	Pct.
Gonzaga	217-41	84.1
Kansas	219-45	83.0
Wichita State	212-44	82.8
Kentucky	220-51	81.2
Duke	211-51	80.5
Arizona	207-54	79.3
Louisville	200-57	77.8
North Carolina	207-62	77.0
Saint Mary's	187-57	76.6
San Diego State	193-62	75.7

San Diego 30, 2017	2017-18 Record	biego State Aztecs d: 5-2; 0-0 MW Berths in Last 12 Years, 10-Time MW Champions	 The Aztecs have won at least 19 games 12 straight years, which is tied for the 10th-longest active streak in the nation. San Diego State has advanced to postseason play in 11 of the last 12 seasons (2006 NCAA, 2007-09 NIT, 2010-15 NCAA, 2016 NIT). Trends: Trends: SDSU is 10th nationally in winning percentage since the beginning of 2010-11, trailing Gonzaga, Kansas, Wichita State, Kentucky, Duke, Arizona, Louisville, North Carolina and Saint Mary's. San Diego State has won 60 straight games when shooting 50 percent or better from the field.
at Sc Nov. 3	0	Devin Watson Guard, 6-1, 172, JrTR Oceanside, Calif. (San Francisco)	PPG RPG APG FG 3FG FT Wooden Legacy all-tourney Averaged 20.3 points and 4.9 assists as a sophomore in 2015-16 at San Francisco 2016 all-WCC first team NW - - - - - - - 966 career points 47 career double-figure scoring games 14.2 ca- reer scoring average 258 assists, 160 turnovers in his career (1.61 a/to) 34 asts., 12 T0 this season (2.83 a/to) Game-high 20 pts. and 8 asts. vs. McNeese 23 pts., 6 ast. vs. Washington State.
	2	Adam Seiko Guard, 6-3, 195, FrHS Boston, Mass. (Sierra Canyon HS (Calif.))	PPG RPG APG FG 3FG FT Pronounced SAY-ko Redshirt candidate Three-star signee by Rivals Averaged 10.4 points, 3.2 rebounds, 2.0 assists, 1.6 steals as a senior at Sierro Canyon High Sierro Canyon went 27-3, and was ranked No. 5 in California and No. 15 nationally his senior year Known for defending opposing team's best perimeter player in high school Strong guard who can shoot the three-point shot.
	3	Trey Kell Guard, 6-4, 216, Sr3L San Diego, Calif. (St. Augustine HS)	PPG RPG APG FG 3FG FT Preseason all-MW Wooden Legacy all-tourney Team co-captain 17-18 13.6 4.6 3.3 44.0 42.3 72.0 Scored 1,204 career points 20 of last 25 gms. w/10+ pts Scored MW Career Highs: Points: 27 vs. Fresno State (1-19-16) Rebounds: 12 vs. Air Force (3-1-17) Assists: 7 - three times Particle (1-19-16) Image: Comparison of the state
TES	5	Jalen McDaniels Forward, 6-10, 195, FrRS Federal Way, Wash. (Federal Way HS)	PPG RPG APG FG 3FG FT Wooden Legacy honorable mention Named the preseason MW Co- freshman of the Year last season 4-stars by Scout and 247Sports at the time of his signing No. 98 on Rivals 150 Led his high school to a 29-0 record and a state title, its second stratight, as a senior in 2015-16 17.7 mpg Career-high 8 pts., 13 rebs. vs. Sac State CH 11 pts., 8 rebs. vs. Georgia 7.0 ppg, 7.3 rpg at Wooden Legacy.
PLAYER NOTES	10	Max Montana Forward, 6-9, 210, Jr1L Calabasas, Calif. (Indiana)	PPG RPG APG FG 3FG FT Started 10 of 29 games last year, his first at SDSU 40 3FG in last 21 games played Min. 1 3FG in 24 of 31 games at SDSU 40 3FG. In last 21 games played Min. 1 3FG in 24 of 31 games at SDSU 40 3FG. In last 21 games played Min. 1 3FG in 24 of 31 games at SDSU 40 3FG. In last 21 games played Min. 1 3FG in 24 of 31 games at SDSU 40 3FG. In last 21 games played Min. 1 3FG in 24 of 31 games at SDSU 40 3FG. Has 12 career double-figure scoring games (11 at SDSU) Led the Aztecs in scoring once and in rebounding six times 15 pts. (4-6 3FG; 4-4 3FG in 1st half) at ASU Hyperextended knee at ASU, DNP since injury.
YER	11	Matt Mitchell Foward, 6-6, 230, FrHS Riverside, Calif. (Roosevelt HS)	PPG RPG APG FG 3FG FT Wooden Legacy honorable mention The Press-Enterprise's HS 17-18 11.1 4.7 1.6 36.1 31.6 81.5 Player of the Year in 2016-17 Started six times this season Career Highs: MW - - - - - - rear-high 31 pts. (was fourth most by Div. I freshman this season), (10-14 FG, 7-11 3FG), 6 rebs., 3 ast. vs. Eastern Illinois 11 pts., 3 Rebounds: 9 vs. Wash. St. (11-26-17) rebs. vs. Sac. State 13 pts. vs. Georgia 12 pts., 9 rebs. vs. Wash-ington State 12.0 ppg at Wooden Legacy.
PLA	20	Jordan Schake Guard, 6-6, 195, FrHS Torrance, Calif. (Bishop Montgomery HS)	PPG RPG APG FG 3FG FT 4-star signee by ESPN and Scout No. 137 on the Rivals 150 at the time of his signing Won a school-record 118 games in his prep ca- reer at Bishop Montgomery Scored 1,607 points to rank 10th at BMHS Averaging 18.0 mins. and 1.1 3FGM this season 5 pts., 4 rebs. vs. Sacramento State 3 pts., 3 rebs., 2 charges taken, 15 mins. vs. Georgia 6 pts., career-high 7 rebs., 2 ast. vs. Wash. St.
ΔTE	21	Malik Pope Forward, 6-10, 220, Sr3L Sacramento, Calif. (Laguna Creek HS)	PPG RPG APG FG 3FG FT Wooden Legacy honorable mention Team co-captain SDSU is 24- 17-18 12.4 6.7 0.9 57.8 54.5 50.0 9 when he scores 10+ pts 32 career double-figure scoring games, including a career-high 13 in '16-17 Game-high 20 pts. (9-11 FG) MW -
ST	24	Nolan Narain Forward, 6-10, 226, So1L Hamilton, Ontario, Canada (La Lumiere School (Ind.))	PPG RPG APG FG 3FG FT One of six returners from last season Is a former 4-star high school player by Scott Sixth nationally in FG pct. (.792) among players with at least 20 FGA (through Nov. 26) Averaging 14.0 mins MW - - - - - - Highs: Points: 10 vs. Wash. St. (11-26-17) with at least 20 FGA (through Nov. 26) Averaging 14.0 mins Rebounds: 7 - two times - - - - Has made 14 of 18 FGA this season Had 9 pts., 7 rebs. vs. SD Christian 7 pts. (3-3 FG) vs. ElU 8 pts., in career-high 24 mins. vs. Sacramento State CH 10 pts., 7 rebs. vs. WSU.
09	31	Montaque Gill-Caesar Guard, 6-6, 216, Jr11 Vaughn, Ontario, Canada (Missouri)	PPG RPG APG FG 3FG FT Pronounced MON-take Played in 26 of 33 games last season Av- eraged 12.3 mpg last year Started 2 games in his first season w/SDSU in 2016-17 Had 4 games with at least 10+ pts. last sea- son Has 17 career double-figure scoring games Played in 5 true freshman campaign at Missouri (2014-15) Played in 4 games this season 10.8 mpg this year 9 pts., 5 rebs. vs. Sacramento State.
SAN DIEGO STAT	42	Jeremy Hemsley Guard, 6-3, 200, Jr21 Rancho Cucamonga, Calif. (Damien HS)	PPG RPG APG FG 3FG FT MW honorable mention by the coaches in 2016-17 One of three re- turning starters Started 57 of 76 games in his career Led team in scoring 26 times and in assists 27 times SDSU is 12-2 when he has at least four assists and 25-8 when he has one TO or less Has nine career Career Highs: Points: 30 at Nevada (1-4-17) <u>Rebounds:</u> 7 vs. San José State (11-10-17) <u>Assists:</u> 9 vs. Savannah State (11-28-16) MW Description State (1-10-17) 20-pt. games Double figures in scoring 49 times Multiple assists six times this season 10 pts., 3 rebs. 3 asts. vs. Sac State.
SAN	45	Kameron Rooks Center, 7-1, 266, SrTR San Marcos, Calif. (California)	PPG RPG APG FG 3FG FT Grad transfer from California Has 66 career blocked shots Has 4 ca- reer double-figure scoring games with three coming last year Is a ca- reer double-figure scoring games with three coming last year Is a ca- reer 54.6 percent shooter from the floor Career-high 60.0 percent from the FI line last year Cousin of former SDSU forward and NW champ JJ O'Brien Son of the late Sean Rooks 6 pts., season-high 9 rebs. in 12 mins. vs. Sac State 4 pts., 6 rebs. vs. Georgia. red indicates probable starter, black indicates reserve, gold indicates inactive

SCHEDULE / RESULTS

Date	Opponent (Television/Stream)	Time/Result	Note
N.2	UC San Diego - Exhibition	W, 98-79	► SDSU shoots 60.7 percent from the floor; Six Aztecs reach double figures in scoring; SDSU commits only six turnovers
N.10	San Diego Christian	W, 91-52	▶ Pope: Game-high 20 points (9-11 FG); Hemsley: 10 points, game-high six assists; SDSU shoots 56.1 percent from floor
N.14	at Arizona State (Pac-12 Networks)	L, 68-90	► SDSU rallies from 10-point first-half deficit to lead by six at halftime; ASU shoot 66.7 percent in the second half; Kell: 16 pts., 10 rebs.
N.17	McNeese (FOX Sports San Diego/Prime Ticket)	W, 83-52	▶ Aztecs lead at halftime, 46-19; SDSU shoots 49.3 percent for the game; Watson: 20 points, game-high eight assists, one turnover
N.20	Eastern Illinois (FOX Sports San Diego/Prime Ticket)	W, 94-63	Mitchell scores 26 points in second half en route to 31 points (10-14 FG, 7-11 3FG); SDSU shoots 52.5 percent from floor (.520 3FG)
N.23	#vs. Sacramento State (ESPNU)	W, 89-52	▶ SDSU leads at halftime, 49-14, and by as many as 47 points; All 11 Aztecs scored; Watson: 12 pts.; McDaniels: Career-high 13 rebs.
N.24	#vs. [/rv] Georgia (ESPN2)	W, 75-68	► Aztecs rally from 12-point first-half deficit; Four players score at least 11 points; Last 5 minutes: SDSU 14, Georgia 7
N.26	#vs. Washington State (ESPN2)	L, 86-93	▶ SDSU's 9-point 2nd-half lead gets erased; Pope misses 2nd half due to injury; Kell suffers 2nd-half injury w/SDSU up 5, returns down
N.30	at San Diego (FOX Sports West)	8 p.m. PT	► SDSU has won four straight in the series at Jenny Craig Pavilion; SDSU leads the all-time series, 30-18
D.3	Bradley (Mountain West Network on STADIUM/Facebook)	3 p.m. PT	▶ First meeting between the Aztecs and Braves since Dec. 20, 1967; SDSU is 0-4 all-time vs. Bradley
D.9	California (CBS Sports Network)	2 p.m. PT	► Aztecs have won four straight in series, including last season in Sacramento; SDSU leads series, 7-4
D.21	Gonzaga (CBS Sports Network)	7 p.m. PT	► The conclusion of a home-and-home series that started last season; The teams have split the last two meetings
D.27	*at Wyoming (ESPN3)	7 p.m. MT	▶ First trip to Laramie since 2016; SDSU has won two straight and four of the last six at Arena-Auditorium
D.30	*Utah State (ESPN3)	7 p.m. PT	▶ Only meeting of the season; SDSU has won all four home games vs. USU in the Mountain West era
J.2	*at Colorado State (CBS Sports Network)	7 p.m. MT	▶ SDSU dropped a 56-55 decision last year at Moby Arena; Aztecs are 11-26 in Fort Collins and split last four
J.9	*San José State (CBS Sports Network)	8 p.m. PT	► The Aztecs have won five straight home games vs. SJSU; 18.7 avg. winning margin at home vs. SJSU in MW era
J.13	*at Boise State (ESPN2)	8 p.m. MT	▶ Teams have split six games inside Taco Bell Arena; SDSU lost, 78-68, last season in Boise
J.17	*Fresno State (ESPNU/3)	8 p.m. PT	► San Diego State has won six of the last seven home games vs. Fresno State, but lost last season at Viejas Arena, 63-55
J.20	*at New Mexico (CBS Sports Network)	5 p.m. MT	► SDSU has won two of the last three meetings at The Pit, but fell five points short in last year's season finale
J.24	*Colorado State (CBS Sports Network)	8 p.m. PT	► San Diego State has won 13 of the last 14 home games vs. the Rams, but lost last season, 78-77
J.27	*at UNLV (CBS Sports Network)	7 p.m. PT	► SDSU has won seven straight games vs. UNLV inside Thomas & Mack Center and won both games last year
F.3	*Air Force (espnu/3)	5 p.m. PT	► San Diego State has won 12 consecutive home games vs. Air Force; The Aztecs are 31-6 all-time vs. the Falcons at home
F.6	*at Fresno State (CBS Sports Network)	8 p.m. PT	► The Aztecs snapped a two-game road losing streak at Fresno State last year; SDSU has won five of last seven at FS
F.10	*at Nevada (ESPN2)	5 p.m. PT	► SDSU has won three of the last four games at Nevada; The Aztecs are 5-3 all-time vs. the Wolf Pack in Reno
F.14	*Wyoming (CBS Sports Network)	8 p.m. PT	► San Diego State has won nine straight vs. Wyoming inside Viejas Arena; SDSU is 25-11 all-time vs. the Cowboys at home
F.17	*UNLV (CBS Sports Network)	1 p.m. PT	► SDSU has won four home games in a row and eight of the last nine vs. UNLV; SDSU is 15-12 vs. UNLV at home
F.21	*at Air Force (CBS Sports Network)	7:30 p.m. MT	► The Aztecs have won two of the last three games at Air Force and lost by three points a year ago
F.24	*at San José State (ESPNU/3)	7 p.m. PT	► SDSU has won three of the last four games at SJSU in the Mountain West era; SDSU lost last year, 76-71
F.27	*Boise State (CBS Sports Network)	8 p.m. PT	► San Diego State will welcome Boise State to Viejas Arena for first time since Jan. 16, 2016; SDSU is 4-2 vs. Boise at home
M.3	*Nevada (CBS Sports Network)	7 p.m. PT	▶ Second time in four years SDSU will play Nevada on Senior Night; San Digeo State has won 12 straight Senior Night games
<u>M.7-10</u>	+at Mountain West Championship (TBD)	TBD	► San Diego State has reached the MW championship game seven of the last nine years
# Waa	dan Lannay (Titan Gum; Fullertan, Calif) * Maun	tain West aamo	MW Championship (Thomas & Mask Contar: Las Vogas Nov.)

- Wooden Legacy (Titan Gym; Fullerton, Calif.), * - Mountain West game, + - MW Championship (Thomas & Mack Center; Las Vegas, Nev.)

SERIES HISTORY VS. SAN DIEGO

- The Aztecs are 30-18 all-time vs. the Toreros and have won 10 of the last 11 meetings.
- SDSU is 9-8 all-time in games played at USD and has won four straight road games vs. the Toreros.
- The Aztecs have won 10 straight games vs. San Diego in games played indoors.
- San Diego State is 21-8 vs. USD at home and has won eight in a row at Viejas Arena in the series.

The series has produced some entertaining games as 30 of the 48 all-time meetings have been decided by 10 points or less. Four meetings have also needed overtime, most recently the 2009 get-together at Jenny Craig Pavilion.

SDSU VS. THE WEST COAST CONFERENCE

• The Aztecs have won 14 of their last 16 games vs. the West Coast Conference. This streak only includes games against teams that were in the WCC at game time.

- SDSU has won nine of its last 11 games vs. current members of the West Coast Conference.
- On Dec. 21, the Aztecs will play another WCC school, Gonzaga, at home.

QUICKER TEMPO

• San Diego State is among the top 50 in adjusted tempo, according to KenPom.com, coming in at exactly at No. 50 (through Nov. 27). That number is a huge improvement over the last several seasons when the Aztecs ranked 309th last year (2016-17) and 321st the season before (2015-16). Since 2007-08, SDSU's average ranking in adjusted tempo has been 263rd nationally.

PART OF THE LEGACY

Devin Watson and Trey Kell etched their names in the Wooden Legacy record book with their all-tournament team appointment. Watson in three games averaged a team-best 17.0 points, while adding 3.0 rebounds, 4.0 assists and 1.3 steals. Kell, meanwhile, averaged 14.3 points, 4.7 rebounds, 3.3 assists and 1.7 steals. Combined, they were 20-for-26 from the free-throw line.

= Jalen McDaniels (7.0 ppg, 7.3 rpg), Matt Mitchell (12.0 ppg, 4.7 rpg) and Malik Pope (6.7 ppg, 4.3 rpg) were named to the Wooden Legacy honorable mention list.

QUIETING UGA

SDSU defeated Georgia in the semifinals of the Wooden Legacy and in the process, picked up its first win over a current SEC school

MEDIA RELATIONS

MEDIA RELATIONS OFFICE

Fowler Athletics Center 5302 55th Street, Suite 3014 San Diego, CA 92182 – Office: 619.594.5547

■ Fax: 619.582.6541

MIKE MAY

Senior Associate A.D. of Communications and Media Relations

- Coach Dutcher Interviews
- E-Mail: mmay@mail.sdsu.edu
- Office: 619.594.5547
- Cell: 619.957.8372

DARIN WONG

Assistant A.D. - Media Relations

- Student-Athlete Interviews
- E-Mail: dwong@mail.sdsu.edu
- Office: 619.594.5547
 Cell: 310.489.2378
- Twitter: @dwong_

STAY CONNECTED

- Athletics Website: goaztecs.com
- Twitter: @GoAztecs / @Aztec_MBB
- Facebook: facebook.com/goaztecs
- Instagram: @goaztecs / @aztec_mbb
- YouTube: youtube.com/goaztecscom

SERIES HISTORY VS. SAN DIEGO

SAN DIEGO STATE LEADS, 30-18

Home: 21-8, Away: 9-8, Neutral: 0-2

	8, Away: 9-8, Neutral: 0-2		-
Date	Location		Score
D.8.62	H-Peterson Gym	W	68-49
D.6.63	A-USD Sports Center	W	70-69
J.22.65	H-Peterson Gym	2ot-L	85-89
D.16.65	A-USD Sports Center	L	47-54
D.15.66	H-Peterson Gym	ot-W	55-50
D.9.67	A-USD Sports Center	W	69-59
F.20.69	H-Peterson Gym	L	65-72
F.3.70	A-USD Sports Center	W	70-67
J.26.71	H-Peterson Gym	W	97-82
J.25.72	H-Sports Arena	W	87-69
F.27.73	A-USD Sports Center	L	67-78
F.25.75	A-USD Sports Center	W	84-61
D.19.75	H-Peterson Gym	W	78-62
D.8.76	A-USD Sports Center	L	63-67
D.4.79	H-Sports Arena	ot-W	67-58
D.2.80	H-Sports Arena	W	60-52
D.10.81	H-Sports Arena	W	41-36
D.9.82	H-Sports Arena	Ŵ	47-45
J.5.84	H-Sports Arena	Ŵ	61-47
D.6.84	H-Sports Arena	W	57-53
D.14.85	H-Sports Arena	<u> </u>	64-81
D.11.86	H-Sports Arena	L	67-83
D.19.87	H-Sports Arena	Ĺ	53-76
D.6.89	H-Sports Arena	Ŵ	85-75
N.27.90	H-Sports Arena	L I	74-75
N.22.91	A-Sports Arena (so)		57-60
D.1.92	N-Sports Arena (so)		60-85
D.2.95	A-USD Sports Center (d)		65-69
D.8.96	H-Sports Arena	Ŵ	87-70
D.19.98	H-Cox Arena (:02)	L I	51-52
D.4.99	A-USD Sports Center	L	45-73
D.9.00	H-Cox Arena	L	52-55
D.5.01	A-Jenny Craig Pavilion	L	67-72
J.8.03	H-Cox Arena	Ŵ	78-72
D.3.03	A-Jenny Craig Pavilion	W	66-63
D.1.04	H-Cox Arena	W	83-63
N.30.05	A-Jenny Craig Pavilion	L	80-90
N.29.06	H-Cox Arena	W	79-76
N.19.07	A-Jenny Craig Pavilion	W	69-64
D.6.08	H-Cox Arena	W	57-46
D.0.00 D.2.09	A-Jenny Craig Pavilion	ot-W	69-62
D.11.10	H-Viejas Arena	W	77-49
D.7.11	A-Jenny Craig Pavilion	W	74-62
D.15.12	H-Viejas Arena	W	72-56
D.15.12 D.5.13	A-Jenny Craig Pavilion	W	65-64
D.5.13 D.4.14	H-Viejas Arena	W	<u> </u>
D.6.15	N-Petco Park (d)	L	48-53
N.11.16	H-Viejas Arena	W	69-59

H - Home Game, A - Away Game, N- Neutral Game, d - Day Game, so Season Opener, (x:xx) - Game-winning or Game-Tying Shot

since Dec. 21, 1985, when it beat Florida in Las Vegas.

San Diego State rallied from a 12-point first-half deficit to earn the hard-fought 75-68 victory 18 hours after beating Sacramento State.

The win marked the Aztecs' third vs. a current SEC school. They also defeated Missouri in San Diego on Dec. 21, 1978.

TOURNAMENT SUCCESS

San Diego State, which won the 2016 Hawaiian Airlines Diamond Head Classic last season, has experienced success in 8-team tournament events. SDSU is 15-3 in those type of events since the start of the 2008-09 campaign after going 2-1 at the Wooden Legacy.

During the current run, Aztecs have made the championship game all six times, winning the 2009 Great Alaska Shootout, the 2013 Wooden Legacy and the 2016 Diamond Head Classic. SDSU fell short in the 2012 Diamond Head Classic, the 2014 Maui Invitational and the 2017 Wooden Legacy.

Next season, the Aztecs will be part of the 2018 Maui Invitational field that includes Arizona, Auburn, Duke, Gonzaga, Illinois, Iowa State and Xavier.

NEW TO YOU, BUT NOT TO SDSU

Although new to head coaching at SDSU, Brian Dutcher is no stranger to the university or the program. The 19th-year Aztec coach experienced 386 victories and 10 Mountain West titles while atop Montezuma Mesa in the 18 seasons with Steve Fisher at the wheel.
 In those 18 years, Dutcher also helped the Aztecs to 13 postseason tournaments, including eight NCAA appearances and a pair of Sweet 16 berths (2011, 2014).

LOTS OF HEAD SHAKING

SDSU has made its living on the defensive end and this season the Aztecs have left their opponents shaking their heads after shots. Through seven games, San Diego State is limiting its foes to 38.8-percent shooting. That type of effort would rank in a tie for fourth in SDSU Division I history with the 2016-17 squad.

OPTIONS GALORE

The SDSU roster features versatility and it has given Brian Dutcher options when it comes to his starting lineup. Including the exhibition game, Dutcher used three different lineups in as many outings to begin his coaching career. The constants have been Trey Kell, Malik Pope, Kameron Rooks and Devin Watson. For the fourth slot, Dutcher went with Max Montana (UC San Diego - exhibition), Matt Mitchell (San Diego Christian) and Jeremy Hemsley (at Arizona State).

• With Montana out with an injury, Dutcher repeated a starting unit for the first time, in the third game of the regular season, when he went with Kell, Pope, Rooks, Watson and Mitchell, which was the same lineup he used in the opener vs. San Diego Christian. It was also the lineup he went with vs. Eastern Illinois and all three games at the Wooden Legacy.

With Kell and Pope's status in the air due to injury, Dutcher may have to use yet another lineup.

ALL-AROUND PERFORMANCE

Jeremy Hemsley turned in 10 points, six assists and three steals, while committing just one turnover in 22 minutes vs. San Diego Christian. He is the 11th Aztec to have at least that stat line in a game since at least 1996-97, and the first to do so since Chase Tapley vs. Bryant on Nov. 11, 2011.

• He is the second Aztec to accomplish the feat while playing less than 30 minutes, joining Chad Nelson, who did it on Jan. 25, 1997, in 25 minutes vs. Hawai'i.

STAR-STUDDED COMPANY

Matt Mitchell received the starting nod for Brian Dutcher, making him the first true freshman since Jeremy Hemsley to start in their debut. Hemsley was later named Mountain West Freshman of the Year and is a two-time all-conference selection. Prior to Hemsley, Trey Kell earned the nod in his first game at SDSU and has become a two-time all-MW performer.

Mitchell is just the 15th freshman to start a season-opening game with Dutcher on the bench, dating back to the 1988-89 campaign, and the 10th while Dutcher has been at SDSU. The others are Juwan Howard, Jalen Rose, Chris Webber, Jerod Ward, Albert White, Bradley Jackson, Steve Sir, Brandon Heath, Richie Williams, D.J. Gay, Tim Shelton, Kawhi Leonard, Kell and Hemsley.

BACKCOURT DUO CLOSING IN ON A GRAND

Jeremy Hemsley is quickly closing in on 1,000 points for his career. In 76 career games, the junior has scored 905 points. Once he hits the milestone, he will be the 32nd member of the Aztecs' 1,000-point club and the first since Trey Kell accomplished the feat on Feb. 12, 2017.

Devin Watson is just ahead of Hemsley in the race for 1,000 career points. The guard has 966 points after totaling 869 in 61 games at San Francisco.

HIGH-END EXPERIENCE

The Aztecs welcome six new players to the roster, but two come loaded with high-level experience in Devin Watson and Kameron Rooks. The childhood friends from North San Diego County are eligible after transferring from a pair of Bay Area schools (Watson - San Francisco; Rooks - California).

Watson brought 61 career games, including 47 starts, with him to the table, while Rooks saw action in 83 games (20 starts) and played in the NCAA tournament (2016) and the NIT (2017).

KEEPIN' IT (ALMOST) 100

San Diego State scored 98 points in the exhibition vs. UC San Diego. The Aztecs scored more than that just once last season (100 vs. Savannah State on Nov. 28). Outside of that, SDSU scored more than 80 points just three other times (San Diego Christian, vs. Tulsa, vs. Boise State) in 2016-17.

In the opener vs. San Diego Christian, the Aztecs closed in on 100, but fell nine points short.

Against McNeese, SDSU turned in 83 points on 49.3 percent shooting, but then followed it with 94 points vs. Eastern Illinois and an 89-point performance vs. Sacramento State.

• More recently, the Aztecs put up 86 vs. Washington State.

The last three seasons, the Aztecs have averaged 61.8 points per game in 2014-15, 68.6 in 2015-16, and 68.5 in 2016-17.

The school record for points per game for an entire season is 86.9, which occurred in SDSU's first season as a Division I member (1970-71). San Diego State is currently averaging 83.7 points.

AZTEC STAPLE: DEFENSE

The Aztecs have been one of the elite defensive teams in the nation over the last few seasons and this year they returned six letterwinners off a team that finished eighth in the nation in field-goal percentage defense and 15th in scoring defense. Both were tops in the MW.

According to KenPom.com, SDSU last season ranked eighth nationally in effective field-goal percentaged defense, ninth in two-point field-goal percentage defense and 20th in blocked shot percentage.

- = 2013-14 ranks: 2nd in scoring defense, 6th in scoring margin, 8th in field-goal percentage defense.
- = 2014-15 ranks: 2nd in scoring defense, 7th in field-goal percentage defense, 24th in blocked shots.
- = 2015-16 ranks: 1st in field-goal percentage defense, 3rd in scoring defense, 10th in blocked shots.
- = 2016-17 ranks: 8th in field-goal percentage defense, 15th in scoring defense, 34th in blocked shots.

TOUGH OUT AT HOME

SDSU has been one of the hardest teams to beat at home since the start of the 2005-06 campaign.

BEST HOME RECORDS, SINCE START OF 2005-06 (through Nov. 27)

Rk.	Team	W	L	Pct.
1.	Kansas	204	10	95.3
2.	Duke	189	15	92.6
3.	Gonzaga	168	17	90.8
4.	Kentucky	191	23	89.3
5.	Belmont	140	17	89.2
6.	Brigham Young	176	22	88.9
7.	Stephen F. Austin	160	21	88.4
8.	VCU	165	22	88.2
9.	Notre Dame	191	26	88.0
10.	Michigan State	174	24	87.9
11.	San Diego State	172	24	87.8

TOUGH AWAY FROM HOME

SDSU is 92-49 (65.2 percent) in road/neutral games since March 6, 2010, which is the ninth-best winning percentage nationally.

BEST ROAD/NEUTRAL RECORDS, SINCE MARCH 6, 2010 (through Nov. 24)

Rk.	Team	W	L	Pct.
1.	Gonzaga	114	32	78.1
2.	Wichita State	105	36	74.5
3.	Kansas	107	41	72.3
4.	Duke	108	43	71.5
5.	Kentucky	104	46	69.3
6.	North Carolina	106	53	66.7
7.	Villanova	93	47	66.4
8.	Arizona	92	47	66.2
9.	San Diego State	92	49	65.2
10.	Louisville	81	44	64.8

Included in that stretch are victories at Kansas, at Arizona, at Gonzaga, at New Mexico (four times), at UNLV (nine times), at California, at Utah State (twice), at Utah and at USC. Also included are neutral court victories over UCLA, California (twice), Marquette, Creighton, Georgia, New Mexico, BYU (twice), Oklahoma, Pittsburgh and St. John's.

STREAKING THROUGH CALIFORNIA

SDSU had won 47 straight games vs. teams from the state of California, a streak that dated to Dec. 2, 2009, before falling at Fresno State, 59-57, on Jan. 3, 2015.

The Aztecs are now 64-6 in their last 70 vs. California schools and 52-1 in their last 53 vs. non-league California teams (52-0 in last 52 in games played indoors).

San Diego State has also beaten seven Pac-12 schools during this remarkable run.

The 47-game winning streak vs. California schools was the longest active streak in the country ahead of second-place BYU (22 straight vs. Colorado teams) and Pittsburgh (22 straight vs. Pennsylvania teams).

NICE RUN

San Diego State is a member of the California State University system and it had won 22 straight home games against CSU schools dating to the 2000-01 campaign. The streak ended on Feb. 22, 2017, when Fresno State earned a 63-55 victory. Prior to the defeat, the Aztecs' last loss to a Cal State school at home happened back on Jan. 5, 2000, against Cal State Fullerton.

SDSU has also won 22 consecutive non-conference games vs. its fellow CSU institutions. The Aztecs have not suffered a loss since Nov. 27, 2000, at Fresno State (WAC).

AMONG THE BEST

BEST FOOTBALL AND MEN'S BASKETBALL WINNING PERCENT-AGE SINCE THE BEGINNING OF THE 2010-11 ACADEMIC YEAR (through Nov. 25)

Rk.	Team	W	L	Pct.
1.	Ohio State	273	85	76.3
2.	Louisville	269	89	75.1
3.	Wisconsin	274	91	75.1
4.	Oregon	270	95	74.0
5.	San Diego State	263	93	73.9
6.	Arizona	261	99	72.5
7.	Michigan State	258	103	71.5
8.	Duke	256	103	71.3
9.	North Carolina	262	106	71.2
10.	Kentucky	256	110	69.9

BEST MEN'S BASKETBALL WINNING PERCENTAGE SINCE THE BEGINNING OF THE 2010-11 SEASON (through Nov. 27)

Rk.	Team	W	L	Pct.
1.	Gonzaga	217	41	84.1
2.	Kansas	219	45	83.0
3.	Wichita State	212	44	82.8
4.	Kentucky	220	51	81.2
5.	Duke	211	51	80.5
6.	Arizona	207	54	79.3
7.	Louisville	200	57	77.8
8.	North Carolina	207	62	77.0
9.	Saint Mary's	187	57	76.6
10.	San Diego State	193	62	75.7

PRESEASON MOUNTAIN WEST POLL

Rk.	Team	Points	1P Votes
1.	Nevada	257	19
2.	San Diego State	229	2
3.	Boise State	211	2
4.	Fresno State	188	
5.	Colorado State	154	
6.	UNLV	138	1
7.	Wyoming	133	
8.	Utah State	102	
9.	New Mexico	93	
10.	San José State	41	
11.	Air Force	38	

All-MW Team

Trey Kell, Sr., G, San Diego State
Chandler Hutchison, Sr., G, Boise State
Jordan Caroline, Jr., G/F, Nevada
Koby McEwen, So., G, Utah State
Justin James, Jr., G, Wyoming

Player of the Year: Chandler Hutchison, Sr., G, Boise State Freshman of the Year: Brandon McCoy, F, UNLV Newcomer of the Year: Caleb Martin, Jr., F, Nevada

QUICK FACTS

GENERAL	
Location	San Diego, Calif., 92182
Founded	
Enrollment	
Nickname	Aztecs
Colors	Scarlet and Black
PMS Color	
Arena	
Opened	
Capacity	
Affiliation	NCAA Division I
Conference	Mountain West
President	
Athletics Director	John David Wicker
Alma Mater (Year)	Mississippi State (1992)
Athletic Department Phone	
Ticket Office Phone	
	or 619-283-SDSU

HISTORY

Seasons of Basketball (Entering 2017-18)	97th
First Season of Basketball	. 1921-22
All-Time Record (Entering 2017-18) 1,44	2-1,101-1
NCAA Tournament Appearances	13
Seasons of Div. I Basketball (Entering 2017-18)	48th
First Season of Div. I Basketball	. 1970-71
All-Time Div. I Record (Entering 2017-18)	. 754-656
NCAA Div. I Tournament Appearances	11
Last NCAA Appearance	2015
NIT Appearances	6
Last NIT Appearance	2016

MEDIA RELATIONS

Sr. Assoc. AD/Communications & Media Re	lations Mike May
May Cell Phone	619-957-8372
May E-mail	mmay@mail.sdsu.edu
Asst. AD/Media Relations	Darin Wong
Wong Cell Phone	310-489-2378
Wong E-mail	dwong@mail.sdsu.edu
SID Mailing Address	Aztec Media Relations
-	Fowler Athletics Center
	302 55th Street, Suite 3014
	San Diego State University
	San Diego, CA 92182
SID Main Office Number	
SID Fax Number	

PRETTY GOOD WHEN LOW ON TIME

The Aztecs have been good at preparing when short on time. When there is less than 24 hours to prepare, SDSU is 18-2 in its last 20 regular-season tries.

ATOP THE MOUNTAIN

Since the beginning of the Mountain West in 1999-00, San Diego State has the most men's basketball championships than any other current member of the league, which is a remarkable feat considering the Aztecs went 0-14 in league play the first season (1999-2000) and 4-10 the second year (2000-01). Here is the list of current Mountain West schools with their regular-season championships (includes ties) and tournament championships: 1. San Diego State 10, 2. New Mexico 8, t-3. UNLV 3, t-3. Wyoming 3, 5. Nevada 2, t-6. Air Force 1, t-6. Colorado State 1, t-6. Boise State 1, t-6. Fresno State 1.

MOUNTAIN WEST RECORDS (through 2016-17), SINCE 2010-11 SEASON (includes MW Championship)

Rk.	Team	W	L	Pct.	RS Championships	Tourney Championships
1.	San Diego State	102	36	73.9	5	1
2.	New Mexico	83	49	62.9	2	3
3.	Colorado State	76	56	57.6	0	0
4.	Boise State	61	50	55.0	1	0
5.	Fresno State	53	44	54.6	0	1
6.	UNLV	67	65	50.8	0	0
7.	Nevada	46	50	47.9	1	1
8.	Utah State	35	44	44.3	0	0
9.	Wyoming	52	76	40.6	0	1
10.	Air Force	40	87	31.5	0	0
11.	San José State	12	63	16.0	0	0

AZTECS PICKED SECOND IN MW PRESEASON POLL

SDSU was picked to finish second in the Mountain West media poll. It marked the 13th consecutive year in which San Diego State was picked to finish in the top four of the MW preseason poll and the fourth year in a row that it has been selected either first or second.
 SDSU earned 229 points and two first-place votes and trailed only Nevada (257 points; 19 first-place votes). The Aztecs, however, were ahead of third-place Boise State (211; 2), fourth-place Fresno State (188) and fifth-place Colorado State (154). The remaining first-place tally went to UNLV, which was predicted to finish in sixth (138). The rest of the poll: Wyoming (7th; 133), Utah State (8th; 102), New Mexico (9th; 93), San José State (10th; 41), Air Force (11th; 38).

KELL NAMED PRESEASON ALL-MW

Trey Kell was named a preseason all-Mountain West selection at the conference's media summit in Las Vegas in October. With the recognition, he became just the third Aztec to be named to the preseason team multiple times in MW history, joining Brandon Heath (2005-06, 2006-07) and Winston Shepard (2014-15, 2015-16).

SERIES - SAN DIEGO STATE LEADS, 30-18 (HOME: 21-8; AWAY: 9-8; NEUTRAL: 0-2)

	SDSU	USD								SDSU	SDSU
Date	Rank	Rank		esult	Score	OT Attendance		Tip Time	TV	High Scorer	High Rebounder
N.11.16 ^	-/-	-/-	H - San Diego (Viejas Arena at Aztec Bowl)	W	69-59	12,41		8:05 p.m. PT	ESPNU	Hemsley - 25	Williams - 5
D.6.15	-/-	-/-	N - San Diego (PETCO Park)	L	48-53	10,08		2:08 p.m. PT	FS San Diego	Kell - 14	Chol - 7
D.4.14	13/14	_/-	H - San Diego (Viejas Arena at Aztec Bowl)		57-48	12,41		8:10 p.m. PT	ESPNU	Polee II - 14	Chol - 7
D.5.13	24/	-/-	A - San Diego (Jenny Craig Pavilion)	W	65-64	5,10		8:05 p.m. PT	FS San Diego	Thames - 17	Davis - 15
D.15.12	18/15	-/-	H - San Diego (Viejas Arena at Aztec Bowl)		72-56	12,41		7:05 p.m. PT	4SD	Tapley - 15	Franklin - 8
D.7.11	-/-	-/-	A - San Diego (Jenny Craig Pavilion)	W	74-62	4,70		7:05 p.m. PT	4SD	Tapley - 23	Stephens - 9
D.11.10	14/15	-/-	H - San Diego (Viejas Arena at Aztec Bowl)	'W	77-49	12,41		7:05 p.m. PT	4SD	Thomas - 20	Leonard - 13
D.2.09	/-	-/-	A - San Diego (Jenny Craig Pavilion)	W	69-62	* 4,66		7:05 p.m. PT	4SD	Gay - 22	Thomas - 10
D.6.08	/-	-/-	H - San Diego (Cox Arena at Aztec Bowl)	' W	57-46	9,92		7:05 p.m. PT	The Mtn./4SD	Spain - 16	Shelton - 7
N.19.07	-/-	-/-	A - San Diego (Jenny Craig Pavilion)	W	69-64	5,10		7:05 p.m. PT	4SD	Wade - 14	Williams - 5
N.29.06	-/-	-/-	H - San Diego (Cox Arena at Aztec Bowl)	W	79-76	9,07		7:05 p.m. PT	4SD	Abukar - 22	Abukar - 7
N.30.05	-/-	-/-	A - San Diego (Jenny Craig Pavilion)	L	80-90	5,01		7:05 p.m. PT	4SD	Heath - 24	Camara - 10
D.1.04	/	-/-	H - San Diego (Cox Arena at Aztec Bowl)	' W	83-63	6,13		7:05 p.m. PT	4SD	Heath - 26	Slaughter - 12
D.3.03	-/-	-/-	A - San Diego (Jenny Craig Pavilion)	W	66-63) so	7:05 p.m. PT	4SD	Heath - 27	Sanders - 9
J.8.03	-/-	-/-	H - San Diego (Cox Arena at Aztec Bowl)	'W	78-72	8,07		7:05 p.m. PT	4SD	Bland - 17	Burns - 7
D.5.01	-/-	-/-	A - San Diego (Jenny Craig Pavilion)	L	67-72	5,10		7:35 p.m. PT	4SD	Faux - 25	Holcomb - 10
D.9.00	-/-	-/-	H - San Diego (Cox Arena at Aztec Bowl)	L	52-55	8,18		7:05 p.m. PT	-	Faux/Holcomb - 13	
D.4.99	-/-	-/-	A - San Diego (USD Sports Center)	L	45-73	2,50		7:00 p.m. PT	4SD		Marion - 6
D.19.98	-/-	-/-	H - San Diego (Cox Arena at Aztec Bowl)	L	51-52	3,10		7:00 p.m. PT	4SD	Watts - 18	Correa - 5
D.8.96	-/-	-/-	H - San Diego (Sports Arena)	W	87-70	2,48		7:00 p.m. PT	-	Richey - 27	Kruiswyk - 7
D.2.95	-/-	-/-	A - San Diego (USD Sports Center)	L	65-69	2,50		5:00 p.m. PT	Prime Sports	Nelson - 14	Carter - 9
D.1.92 ^	-/-	-/-	N - San Diego (Sports Arena)	L	60-85	2,90		7:30 p.m. PT	-	Clark - 10	McNaull - 9
N.22.91 ^	-/-	-/-	A - San Diego (Sports Arena)	L	57-60	5,46		8:00 p.m. PT	-	Smith - 16	McNaull - 8
N.27.90	-/-	-/-	H - San Diego (Sports Arena)	L	74-75	4,00		7:30 p.m. PT	-	Massey - 23	Dow - 7
D.6.89	-/-	-/-	H - San Diego (Sports Arena)	W	85-75	3,53	5	7:30 p.m. PT	-	Jamison, Dow - 19	Jamison - 6
D.19.87	-/-	-/-	H - San Diego (Sports Arena)	L	53-76	2,72		7:30 p.m. PT	-	Williams - 13	Rogers - 5
D.11.86	-/-	-/-	H - San Diego (Sports Arena)	L	67-83	3,32		7:30 p.m. PT	-	Dildy - 17	Hawkins - 12
D.14.85	-/-	-/-	H - San Diego (Sports Arena)	L	64-81	2,94		7:30 p.m. PT	-	Martens - 13	Brown - 12
D.6.84	-/-	-/-	H - San Diego (Sports Arena)	W	57-53	5,02		7:30 p.m. PT	-	Cage - 26	Kennedy - 8
J.5.84	-/-	-/-	H - San Diego (Sports Arena)	W	61-47	3,86	6	7:35 p.m. PT	-	Smith - 12	Cage - 18
D.9.82	-/-	-/-	H - San Diego (Sports Arena)	W	47-45	4,05	3	7:35 p.m. PT	-	Allen - 13	Cage - 11
D.10.81	-/-	-/-	H - San Diego (Sports Arena)	W	41-36	3,61	2	7:35 p.m. PT	-	Gordon - 15	Allen - 6
D.2.80	-/-	-/-	H - San Diego (Sports Arena)	W	60-52	3,093	2	7:30 p.m. PT	-	Mendoza - 13	Cage - 12
D.4.79	-/-	-/-	H - San Diego (Sports Arena)	W	67-58	*		-	-		
D.8.76	-/-	-/-	A - San Diego (USD Sports Center)	L	63-67				-		
D.19.75	-/-	-/-	H - San Diego (Peterson Gym)	W	78-62				-		
F.25.75	-/-	-/-	A - San Diego (USD Sports Center)	W	84-61				-		
F.27.73	-/-	-/-	A - San Diego (USD Sports Center)	L	67-78				-		
J.25.72	-/-	-/-	H - San Diego (Sports Arena)	W	87-69				-		
J.26.71	-/-	-/-	H - San Diego (Peterson Gym)	W	97-82				-		
F.3.70	-/-	-/-	A - San Diego (USD Sports Center)	W	70-67				-		
F.20.69	-/-	-/-	H - San Diego (Peterson Gym)	L	65-72				-		
D.9.67	-/-	-/-	A - San Diego (USD Sports Center)	W	69-59				-		
D.15.66	-/-	-/-	H - San Diego (Peterson Gym)	W	55-50	*			-		
D.16.65	-/-	-/-	A - San Diego (USD Sports Center)	L	47-54				-		
J.22.65	-/-	-/-	H - San Diego (Peterson Gym)	L	85-89	**			-		
D.6.63	-/-	-/-	A - San Diego (USD Sports Center)	W	70-69				-		
D.8.62	-/-	-/-	H - San Diego (Peterson Gym)	W	68-49				-		
	, 	/	* - indicates overtime period " - San Diego			aamo ' San Dioaa	Stato no	over trailed in the c	ocond half co inc	licator coll out	

△ - indicates season-opening game. * - indicates overtime period. " - San Diego State never trailed in game. ' - San Diego State never trailed in the second half. so - indicates sell out.

SDSU BROADCAST ROSTER

San Diego State at San Diego | Jenny Craig Pavilion | November 30, 2017

PPG:

FG%:

20



0 DEVIN WATSON

Guard 6-1, 172, Junior-TR Oceanside, Calif. San Francisco

#4

PPG: 13.9 RPG: 3.0 APG: 4.9 FG%: 41.3 3FG: 26.9 FT%: 82.8



2 ADAM SEIKO


Guard 6-3, 195, Freshman-HS Boston, Mass. Sierra Canyon High (Calif.)

RPG:

-- <u>3FG</u>:

APG

-- <u>FT%</u>:



#3 TREY KELL

Guard 6-4, 216, Senior-3L San Diego, Calif. St. Augustine High

PPG: 13.6 RPG: 4.6 APG: 3.3 F6%: 44.0 3FG: 42.3 FT%: 72.0



MICHAEL SOHIKISH Guard 5-9, 160, Junior-HS San Diego, Calif. University City High

PPG: 1.2 RPG: 0.4 APG: 0.2 <u>FG%</u>: **2/4** <u>3FG</u>: **0/1** <u>FT%</u>: 2/2



JALEN MCDANIELS Forward 6-10, 195, Freshman-RS Federal Way, Wash. Federal Way High

PPG: 4.1 RPG: 4.9 APG: 0.3 FG%: 34.6 3FG: 0/5 FT%: 68.8




PPG: 12.0 RPG: 3.0 APG: 0.5 FG%: 50.0 3FG: 45.5 FT%: 5/6



#11 **MATT MITCHELL** Forward 6-6, 230, Freshman-HS Riverside, Calif. **Roosevelt High**

11.1 <u>RPG</u>: 4.7 <u>APG</u>: 1.6 PPG: FG%: 36.1 3FG: 31.6 FT%: 81.5



JORDAN SCHAKEL Guard 6-6, 195, Freshman-HS Torrance, Calif. **Bishop Montgomery High**

PPG: 5.0 RPG: 3.6 APG: 0.7 FG%: 41.4 3FG: 36.4 FT%: 3/4



MALIK POPE
Forward
6-10, 220, Senior-3L
Sacramento, Calif.
Laguna Creek High

12.4 RPG: 6.7 APG: 0.9 PPG: FG%: 57.8 3FG: 54.5 FT%: 50.0



24 **NOLAN NARAIN** Forward 6-10, 226, Sophomore-1L Hamilton, Ontario, Canada La Lumiere School (Ind.)

6.1 <u>RPG</u>: 2.9 <u>APG</u>: PPG: 0.3 FG%: 79.2 3FG: 1/3 FT%: 4/8



31 **MONTAQUE GILL-CAESAR** Guard

6-6, 216, Junior-1L Vaughan, Ontario, Canada Huntington Prep (W.Va.)

4.0 RPG: 2.0 APG: 0.8 PPG: FG%: 35.7 <u>3FG</u>: 2/7 <u>FT%</u>: 4/6



Guard 6-3, 200, Junior-2L Rancho Cucamonga, Calif. Damien Hiah

7.1 <u>RPG</u>: 2.4 <u>APG</u>: 3.1 FG%: 37.5 3FG: 13.3 FT%: 63.2



# 45	# 45												
<u>kan</u>	KAMERON ROOKS												
	266, Se Marcos,		ł										
<u>PPG</u> :	3.7	<u>RPG</u> :	5.0	<u>APG</u> :	0.3 2/4								
<u>PPG</u> :	3.7	<u>RPG</u> :	5.0	<u>apg</u>									
<u>FG%</u> :	60.0	<u>3FG</u> :	0/0	<u>FT%</u>									



HEAD COACH BRIAN DUTCHER

- 1st season as head coach
- 19th year at SDSU
- 1989 NCAA champion
- 3 NCAA title game appearances 16 NCAA tournament appearances
- 10-time Mountain West champion

	# 10 MAX MONTANA
6-11	Forward 6-9, 210, Junior-1L Calabasas, Calif.

2017-18 SAN DIEGO STATE ALPHABETICAL ROSTER

							Most Re	cent Div.	l Season	
No.	Name	Pos.	Ht.	Wt.	Yr.	Exp.	PPG	RPG	APG	Hometown (High School/Previous School)
31	Montaque Gill-Caesar	G	6-6	216	Jr.	1Ĺ	3.3	1.8	0.2	Vaughan, Ontrario, Canada (Huntington Prep (W.Va.)/Missouri)
42	Jeremy Hemsley	G	6-3	200	Jr.	2L	12.9	2.4	2.1	Rancho Cucamonga, Calif. (Damien High)
3	Trey Kell	G	6-4	216	Sr.	3L	13.2	4.9	2.9	San Diego, Calif. (St. Augustine High)
5	Jalen McDaniels	F	6-10	195	Fr.	RS				Federal Way, Wash. (Federal Way High)
11	Matt Mitchell	F	6-6	230	Fr.	HS				Riverside, Calif. (Roosevelt High)
10	Max Montana	F	6-9	210	Jr.	1L	7.7	3.8	0.4	Calabasas, Calif. (Wilbraham & Monson Academy (Mass.)/Indiana)
24	Nolan Narain	F	6-10	226	So.	1L	1.4	1.0	0.0	Hamilton, Ontario, Canada (La Lumiere School (Ind.))
21	Malik Pope	F	6-10	220	Sr.	3L	11.0	6.1	1.5	Sacramento, Calif. (Laguna Creek High)
45	Kameron Rooks	C	7-1	266	Sr.	TR	4.9	4.5	0.3	San Marcos, Calif. (Mission Hills High/California)
20	Jordan Schakel	G	6-6	195	Fr.	HS				Torrance, Calif. (Bishop Montgomery High)
2	Adam Seiko	G	6-3	195	Fr.	HS				Boston, Mass. (Sierra Canyon High (Calif.))
4	Michael Sohikish	G	5-9	160	Jr.	HS				San Diego, Calif. (University City High)
0	Devin Watson	G	6-1	172	Jr.	TR	20.3	2.5	4.9	Oceanside, Calif. (El Camino High/San Francisco)

2017-18 SAN DIEGO STATE NUMERICAL ROSTER

No.	Name	Pos.	Ht.	Wt.	Yr.	Exp.	PPG	RPG	APG	Hometown (High School/Previous School)
0	Devin Watson	G	6-1	172	Jr.	TŔ	20.3	2.5	4.9	Oceanside, Calif. (El Camino High/San Francisco)
2	Adam Seiko	G	6-3	195	Fr.	HS				Boston, Mass. (Sierra Canyon High (Calif.))
3	Trey Kell	G	6-4	216	Sr.	3L	13.2	4.9	2.9	San Diego, Calif. (St. Augustine High)
4	Michael Sohikish	G	5-9	160	Jr.	HS				San Diego, Calif. (University City High)
5	Jalen McDaniels	F	6-10	195	Fr.	RS				Federal Way, Wash. (Federal Way High)
10	Max Montana	F	6-9	210	Jr.	1L	7.7	3.8	0.4	Calabasas, Calif. (Wilbraham & Monson Academy (Mass.)/Indiana)
11	Matt Mitchell	F	6-6	230	Fr.	HS				Riverside, Calif. (Roosevelt High)
20	Jordan Schakel	G	6-6	195	Fr.	HS				Torrance, Calif. (Bishop Montgomery High)
21	Malik Pope	F	6-10	220	Sr.	3L	11.0	6.1	1.5	Sacramento, Calif. (Laguna Creek High)
24	Nolan Narain	F	6-10	226	So.	1L	1.4	1.0	0.0	Hamilton, Ontario, Canada (La Lumiere School (Ind.))
31	Montaque Gill-Caesar	G	6-6	216	Jr.	1L	3.3	1.8	0.2	Vaughan, Ontrario, Canada (Huntington Prep (W.Va.)/Missouri)
42	Jeremy Hemsley	G	6-3	200	Jr.	2L	12.9	2.4	2.1	Rancho Cucamonga, Calif. (Damien High)
45	Kameron Rooks	C	7-1	266	Sr.	TR	4.9	4.5	0.3	San Marcos, Calif. (Mission Hills High/California)

Head Coach: Associate Head Coach: Assistant Coaches:

Assistant Couches: Duvia Velasquez Tim Shelton (San Assistant to the Head Coach: Mark Fisher (Mic Assistant A.D.-Director of Operations: Director of Player Development: JD Pollock (Kenn

Brian Dutcher (Minnesota, 1982), First Season (19th Season Overall at SDSU) Justin Hutson (CSU Bakersfield, 1994), First Season (10th Season Overall at SDSU) David Velasquez (San Diego State, 2007), Fifth Season (16th Season Overall at SDSU) Tim Shelton (San Diego State, 2011), First Season (11th Season Overall at SDSU) Mark Fisher (Michigan, 2001), Fifth Season (16th Season Overall at SDSU) Matt Soria (San Diego State, 2002), 11th Season (18th Season Overall at SDSU) JD Pollock (Kennesaw State, 2009), First Season (First Season Overall at SDSU)

ELIGIBLE IN 2018-19

							Most Re	ecent Div.	l Season	
No.	Name	Pos.	Ht.	Wt.	Yr.	Exp.	PPG	RPG	APG	Hometown (High School/Previous School)
13	Patrick Fisher	G	6-4	200	So.	TŔ	2.0	0.0	0.0	Carlsbad, Calif. (Vermont Academy/Winthrop)

PRONUNCIATIONS

Montaque Gill-Caesar Mahn-take Gill-Caesar

Jordan Schakel Jordan SHACK-kull

Adam Seiko Adam SAY-ko

Michael Sohikish Michael so-HE-kish



BRIAN DUTCHER

Head Coach

1st Season • 19th Season Overall at SDSU • Minnesota, 1982

Brian Dutcher, a long-time San Diego State men's basketball assistant coach, is entering his first season as head coach following Steve Fisher's retirement announcement on April 11, 2017. Dutcher, who was on Montezuma Mesa for all of Fisher's 18 seasons, held the title of associate head coach/head coach in waiting the previous six years and is the program's 15th head coach.

Over the course of his time at San Diego State, Dutcher helped the Aztecs reach the postseason 13 times, including eight trips to the NCAA tournament, win a conference-best 10 Mountain West titles and record 12 seasons of at least 20 victories.

Since 2008-09, Dutcher and SDSU twice advanced to the NCAA Sweet 16 (2011, 2014) and NIT semifinal round (2009, 2016), won at least 25 games seven times and captured seven MW championships (five regular season, two tournament).

Dutcher arrived at SDSU shortly after Fisher was hired on March 26, 1999. In his first year in "America's Finest City," the Aztecs won only five games, but improved upon their win total from the season before. After that, San Diego State posted a 14-14 record in 2000-01, before winning the 2002 MW Championship, earning an NCAA tournament bid and finishing with a 21-12 record. The 2002-03 campaign saw SDSU receive an NIT invitation, which culminated in the program's first Division I postseason victory.

After helping attract the first McDonald's All-American to the 2002-03 squad, Dutcher assisted in securing the signatures of future starters and all-league performers Brandon Heath and Marcus Slaughter. The duo started their first two seasons on The Mesa, leading to the 2005-06 season that produced the school's first Mountain West regular-season and tournament title sweep.

The Aztecs advanced to the NCAA tournament and ultimately won a then-school-record 24 games. That appearance led to a string of 10 consecutive postseason berths.

From the 2006-07 campaign through 2008-09, San Diego State registered 20 or more wins and went to three straight NITs. In 2009, the Aztecs advanced to the NIT semifinals and broke the previous school record with 26 victories.

The run to the NIT semifinals was a springboard to the most successful run in SDSU basketball history. Led by future NBA first-round draft pick and NBA champion Kawhi Leonard, the 2009-10 Aztecs won the MW Championship, advanced to the NCAA tournament and fell four points shy of moving on to the second round before finishing with a 25-9 record.

The NCAA experience from the 2009-10 squad proved fruitful in 2010-11 when it returned all five starters, including Leonard, and a freshman named Jamaal Franklin, who would turn out to be a future MW Player of the Year and NBA draft selection. With Dutcher on staff, SDSU won its first 20 games of the year, shared the MW regular-season title and captured the MW tournament crown. The Aztecs moved on to the NCAA tournament as a No. 2 seed and won the program's first Division I NCAA tournament game. San Diego State, which was ranked as high as No. 4 and received first-place votes at one point in the season, advanced to the Sweet 16 and fell to the eventual national champion, finishing with a school-record 34 wins, a mark that still stands today. The Aztecs' also found themselves in the final top-25 polls, ranking sixth in the AP and 11th in the USA Today Coaches Poll.

Five months after SDSÚ's record-setting 2010-11 campaign, the University elevated Dutcher from associate head coach to associate head coach/head coach in waiting.

In his first season with his new title, Dutcher and the Aztecs advanced to the 2011-12 NCAA tournament as an at-large team and recorded 26 wins. The next season, SDSU was again an at-large selection to the 2013 NCAA tournament, moved on to the round of 32 for the second time in three years and finished with 23 victories.

Another NCAA Sweet 16 run was in the cards in Dutcher's third season as the head coach in waiting. The Aztecs opened the season by winning 21 of their first 22 games, including 20 in a row at one point, and were led by seniors Xavier Thames, who would become an NBA draft pick, and Josh Davis. SDSU won the program's second outright Mountain West regular-season title and later swept through two games in Spokane, Washington, to secure its second Sweet 16 appearance in four seasons. San Diego State compiled 31 wins and finished the season ranked 13th in the AP and 12th in the Coaches after rising to as high as fifth nationally in both polls.

The 2014-15 campaign saw the Aztecs spend their fifth straight season in the top 25. In the process of winning 27 games, San Diego State grabbed its second straight MW regular-season crown and earned an atlarge invitation to the NCAA tournament where they defeated St. John's in the round of 64. One season later, the Aztecs found themselves in the NIT after winning the MW by three games with a 16-2 record. Nevertheless, San Diego State won three games and qualified for the NIT national semifinals, eventually logging 28 victories.

More recently, San Diego State completed the 2016-17 slate with a 19-14 record despite experiencing a rash of injuries. The 2016 Hawaiian Airlines Diamond Head Classic champions will enter 2017-18 as one of 12 teams to have won at least 19 games in 12 consecutive seasons.

Before Dutcher arrived at San Diego State, he served as assistant coach and later associate head coach at Michigan under Fisher. He spent 10 seasons on the Wolverine staff, establishing himself as one of the nation's top assistant coaches. His first year in Ann Arbor was 1989 and resulted in a national title for Michigan as he assisted then-interim head coach Fisher on the bench. The Bloomington, Minn., native led UM's recruiting efforts in 1990-91 when the Wolverines inked Juwan Howard, Ray Jackson, Jimmy King, Jalen Rose and Chris Webber. The "Fab Five" is considered perhaps the best recruiting class in NCAA history. Dutcher helped lead that group to nearly 100 wins, two berths in the NCAA championship game and a regional final over a four-year period. He was also on the Michigan staff for an NIT championship (1997).

Dutcher's recruiting prowess, however, was demonstrated by more than just the "Fab Five" haul. Michigan had the nation's top-ranked recruiting class in 1993-94 and in 1994-95, with a group that included Maurice Taylor and Jerod Ward. The accomplishment marked the first time that a university had the nation's top class in consecutive years, according to recruiting analyst Bob Gibbons.

Dutcher was born Oct. 30, 1959, in Alpena, Mich. He attended Jefferson High School in Bloomington, Minn., and went on to earn a bachelor's degree in physical education from Minnesota in 1982. While an undergraduate, he worked for his father, then-Gopher head coach Jim Dutcher. He then spent one season in the prep ranks at Apple Valley (Minn.) High School before becoming a graduate assistant at Illinois, where he earned his master's degree in physical education and athletic administration.

While in Champaign, Dutcher helped Lou Henson lead the Illini to a Big Ten championship, two appearances in the Sweet 16 and one regional final.

Dutcher's first full-time coaching job came at South Dakota State, where he spent three seasons helping turn around the Division II program before departing in 1988 for Michigan.

His final season in Ann Arbor ended with the Wolverines claiming the first-ever Big Ten Tournament championship.

Brian Dutcher Year-By-Year (Division I Only)

		Overo	ıll	Confer	ence	
Year	School (Position)	W-L	Pct.	W-L	Pct.	Postseason; Championships
1988-89	Michigan (AC)	30-7	.811	12-6	.667	NCAA Champions
1989-90	Michigan (AC)	23-8	.742	12-6	.667	NCAA 2nd Round
1990-91	Michigan (AC)	14-15	.483	7-11	.389	NIT 1st Round
1991-92	Michigan (AC)	25-9	.735	11-7	.611	NCAA Runner-Up
1992-93	Michigan (AC)	31-5	.861	15-3	.833	NCAA Runner-Up
1993-94	Michigan (AC)	24-8	.750	13-5	.722	NCAA Regional Finalist
1994-95	Michigan (AC)	17-14	.548	11-7	.611	NCAA 1st Round
1995-96	Michigan (AC)	20-12	.625	10-8	.556	NCAA 1st Round
1996-97	Michigan (AC)	24-11	.686	9-9	.500	NIT Champions
1997-98	Michigan (AC)	25-9	.735	11-5	.688	NCAA 2nd Round; Big 10 Tournament
10 Seasons	at UM	233-98	.704	111-67	.624	8 NCAAs, 10 Postseason Appearances

		Over	all	Confer	ence	
Year	School (Position)	W-L	Pct.	W-L	Pct.	Postseason; Championships
1999-00	SDSU (Asst. HC)	5-23	.179	0-14	.000	
2000-01	SDSU (Asst. HC)	14-14	.500	4-10	.286	
2001-02	SDSU (Asst. HC)	21-12	.636	7-7	.500	NCAA 1st round; MW Tournament
2002-03	SDSU (Asst. HC)	16-14	.533	6-8	.429	NIT second round
2003-04	SDSU (Asst. HC)	14-16	.467	5-9	.357	
2004-05	SDSU (Asst. HC)	11-18	.379	4-10	.286	
2005-06	SDSU (Asst. HC)	24-9	.727	13-3	.813	NCAA 1st Round; MW RS, Tournament
2006-07	SDSU (Asst. HC)	22-11	.667	10-6	.625	NIT 2nd Round
2007-08	SDSU (Asst. HC)	20-13	.606	9-7	.563	NIT 1st Round
2008-09	SDSU (Asst. HC)	26-10	.722	11-5	.688	NIT Semifinals
2009-10	SDSU (Asst. HC)	25-9	.735	11-5	.688	NCAA 1st Round; MW Tournament
2010-11	SDSU (Asst. HC)	34-3	.919	14-2	.875	NCAA Sweet 16; MW RS,Tournament
2011-12	SDSU (HCIW)	26-8	.765	10-4	.714	NCAA 2nd Round; MW RS
2012-13	SDSU (HCIW)	23-11	.676	9-7	.563	NCAA 3rd Round
2013-14	SDSU (HCIW)	31-5	.861	16-2	.889	NCAA Sweet 16; MW RS
2014-15	SDSU (HCIW)	27-9	.750	14-4	.778	NCAA 3rd Round; MW Co-RS
2015-16	SDSU (HCIW)	28-10	.737	16-2	.889	NIT Semifinals; MW RS
2016-17	SDSU (HCIW)	19-14	.576	9-9	.500	
2017-18	SDSU (HC)	5-2	.714			
19 Seasons at SDSU		391-211	.650	168-114	.596	8 NCAAs, 13 Postseason Appearances
Overall Conference						
		Over				Bastanzan
00 C C T I		W-L	Pct.	W-L	Pct.	Postseason
29-Season Career Totals		624-309	.669	279-181	.607	16 NCAAs, 23 Postseason Appearances

-			
- 14	OIr	its	
	911		

Season	23 vs. Washington State (11-26-17)
Career	33 vs. Pepperdine (3-5-16)
	33 vs. Gonzaga (1-2-16)

Rebounds

Season	4 vs. Washington State (11-26-17)
	4 vs. Georgia (11-24-17)
	4 vs. McNeese (11-17-17)
	4 at Arizona State (11-14-17)
Career	8 vs. Coppin State (12-18-15)

Assists

Season	9 at Arizona State (11-14-17)
Career	9 at Arizona State (11-14-17)

Field Goald

Season	8 vs. Washington State (11-26-17)	
	8 vs. McNeese (11-17-17)	
Career	12 vs. Gonzaga (1-2-16)	

Field Goals Attempted

Season	20 vs. Washington State (11-26-17)
Career	26 vs. Gonzaga (1-2-16)

Three-Point Field Goals

Season	2 vs. Washington State (11-26-17)
	2 vs. Sacramento State (11-23-17)
Career	5 vs. Gonzaga (1-2-16)

Three-Point FG Attempted

Season	7 vs. Washington State (11-26-17)
Career	12 vs. Gonzaga (1-2-16)

Free Throws

Season	5 vs. Washington State (11-26-17)
	5 vs. Georgia (11-24-17)
	5 vs. Eastern Illinois (11-20-17)
Career	14 vs. UC Riverside (11-21-15)

Free Throws Attempted

Season	8 vs. Washington State (11-26-17)
Career	17 at Pacific (2-25-16)

Steals

Season	3 vs. Sacramento State (11-23-17)
	3 vs. SD Christian (11-10-17)
Career	6 at Florida Gulf Coast (11-25-14)

Blocked Shots

Season Career

Minutes Played

Season	37 vs. Washington State (11-26-17)
Career	42 vs. Santa Clara (2-6-16)
	42 vs. Gonzaga (1-2-16)



0 • DEVIN WATSON

GUARD • 6-1 • 172 • JUNIOR - TR OCEANSIDE, CALIF. (SAN FRANCISCO)

Quick Hits

* Named to the Wooden Legacy all-tournament team.

* Has scored in double figures in five straight games and has not scored less than eight points in a game this season.

- * Had seven games of at least 25 points in his career.
- * Has had multiple assists in 16 straight games.

* Has 32 assists and just 10 turnovers in his last six games... Last three games: 12 assists, three turnovers.

Season Highlights

* Posted eight points and a game-high-tying three steals in his SDSU debut vs. San Diego Christian (11-10-17).

* Set a career high with nine assists at Arizona State (11-14-17)... It marked the first time an Aztec has had at least nine helpers against a Pac-12 opponent (or any major non-conference foe) since Wesley Stokes dished out nine assists against Washington (12-27-03). * Put up a game-high 20 points and eight assists vs. McNeese (11-17-17)... Became the fourth Aztec (seventh occurrence) since 1996-97 to record at least 20 points and eight assists in a game, and the first since Brandon Heath (1-11-06).

* Led the team with 12 points and three steals vs. Sacramento State (11-23-17).

* Scored a team-high 16 points to go with four assists and four rebounds vs. Georgia (11-24-17).

* Led the team with a season-high 23 points and a game-high-tying six assists vs. Washington State (11-26-17).

	20	17-18	GAM	E-BY-	GAME S	TATIS	TICS					
Opponent	GS	FG	3FG	FT	O-D-R	PF	TP	A	T0	B	S	MP
San Diego Christian	*	2-5	0-2	4-4	0-2-2	1	8	2	2	0	3	24
at Arizona State	*	4-14	0-2	0-1	1-3-4	1	8	9	2	0	0	36
McNeese	*	8-14	1-3	3-3	0-4-4	1	20	8	1	0	1	27
Eastern Illinois	*	2-6	1-2	5-6	0-2-2	2	10	3	4	0	1	26
vs. Sacramento State	*	4-9	2-6	2-2	1-0-1	1	12	2	1	0	3	23
vs. Georgia	*	5-12	1-4	5-5	0-4-4	0	16	4	1	0	0	36
vs. Washington State	*	8-20	2-7	5-8	2-2-4	4	23	6	1	0	1	37
at San Diego												
Bradley												
California												
Gonzaga												
at Wyoming												
Utah State												
at Colorado State												
San Jose State												
at Boise State												
Fresno State												
at New Mexico												
Colorado State												
at UNLV												
Air Force												
at Fresno State												
at Nevada												
Wyoming												
UNLV												
at Air Force												
at San Jose State												
Boise State												
Nevada												

MISCELLANEOUS STATS / SAN DIEGO STATE RECORD

2017-	18 Season		Career	Caree
Category	Games	SDSU W/L	Games	SDSU W/
Double-Figure Scoring	5	4-1	47	4-
Double-Figure Assists	0	0-0	0	0-
Double-Doubles	0	0-0	0	0-
Led SDSU in Scoring	4	3-1	4	3-
Led SDSU in Rebounding	0	0-0	0	0-
Led SDSU in Assists	3	1-2	3].
15+ Point Games	3	2-1	30	2-
5+ Assist Games	3	1-2	26].
Consecutive Games	Current	Long		
Double-Figure Scoring	5	19		
With At Least 1 Assist	16	37		
Played 30 or More Minutes	2	18		
Consecutive Made FTs	2	N/A		

► WATSON CARFER STATISTICS

► W/	ATSON	CAREER S	TATISTIC	CS														* - San F	rancisco
Year	G-GS	MinAvg.	FG-FGA	Pct.	3P-3PA	Pct.	FT-FTA	Pct.	OR	DR	Reb	Avg.	PF-D	AT	то	BS	ST	Pts	Avg.
14-15*	31-17	732-23.6	82-214	.383	16-64	.250	81-111	.730	13	39	52	1.7	58-2	78	59	0	31	261	8.4
15-16*	30-30	1,041-34.7	192-459	.418	65-186	.349	159-217	.733	9	65	74	2.5	53-2	146	89	0	27	608	20.3
17-18	7-7	209-29.9	33-80	.413	7-26	.269	24-29	.828	4	17	21	3.0	10-0	34	12	0	9	97	13.9
Totals	68-54	1,982-29.1	307-753	.408	88-276	.319	264-357	.739	26	121	147	2.2	121-4	258	160	0	67	966	14.2

CAREER HIGHS

Points Career

Rebounds Career

Assists

Career

Field Goals Career

Field Goals Attempted Career

Three-Point Field Goals Career

Three-Point FG Attempted Career

Free Throws Career

Free Throws Attempted Career

Steals Career

Blocked Shots Career

Minutes Played Career



2 • ADAM SEIKO

GUARD • 6-3 • 195 • FRESHMAN - HS BOSTON, MASS. (SIERRA CANYON HIGH (CALIF.))

Quick Hits

* Rated a three-star player by Rivals at the time of his signing.

* Averaged 10.4 points (.430 3FG), 3.2 rebounds, 2.0 assists and 1.6 steals as a senior, according to MaxPreps.

* Helped SCHS to a 27-3 record (7-0 Gold Coast League), a No. 5 state ranking and a No. 15 national ranking in 2016-17, according to MaxPreps.

					-GAME S							
Opponent	GS	FG	3FG	FT	O-D-R	PF	TP	A	TO	B	S	MP
San Diego Christian				P-Red								
at Arizona State				P-Red								
McNeese				P-Red								
Eastern Illinois				P-Red								
vs. Sacramento State				P-Red								
vs. Georgia				P-Red								
vs. Washington State			DNI	P-Red	shirt							
at San Diego												
Bradley												
California												
Gonzaga												
at Wyoming												
Utah State												
at Colorado State												
San Jose State												
at Boise State												
Fresno State												
at New Mexico												
Colorado State												
at UNLV												
Air Force												
at Fresno State												
at Nevada												
Wyoming												
UNLV												
at Air Force												
at San Jose State												
Boise State												
Nevada												

2017	7-18 Season	
Category	Games	SDSU W/L
Double-Figure Scoring	0	0-0
15-Point Games	0	0-0
Led SDSU in Scoring	0	0-0
Led SDSU in Rebounding	0	0-0
Led SDSU in Assists	0	0-0
Multiple Steals	0	0-0
One Turnover or Less	0	0-0

Current	Long	
0	Ō	
0	0	
0	0	
0	0	
	Current 0 0 0 0	Current Long 0 0 0 0 0 0 0 0 0 0 0 0

SEIKO CAREER STATISTICS

Year G-GS Min.-Avg. 3P-3PA FT-FTA TO ST Pts Avg. FG-FGA Pct. Pct. Pct. OR DR Reb Avg. PF-D AT BS 17-18

Points

Season19 vs. Washington State (11-26-17)Career27 vs. Fresno State (1-19-16)

Rebounds

Season 10 at Arizona State (11-14-17) Career 12 vs. Air Force (3-1-17)

Assists

Season	7 vs. Eastern Illinois (11-20-17)
Career	7 vs. Eastern Illinois (11-20-17)
	7 vs. UNLV (2-19-17)
	7 vs. Savannah State (11-28-16)

Field Goals

 Season
 7 vs. Washington State (11-26-17)

 Career
 9 at UNLV (1-17-17)

 9 vs. Fresno State (1-19-16)

Field Goals Attempted

Season 17 vs. Georgia (11-24-17) Career 17 vs. Georgia (11-24-17) 17 vs. New Mexico (2-6-16) 17 at Colorado State (1-13-16)

Three-Point Field Goals

Season 3 vs. Eastern Ilinois (11-20-17) Career 4 - seven times

Three-Point FG Attempted

Season	6 vs. Washington State (11-26-17
Career	12 vs. Air Force (2-13-16)

Free Throws

Season	5 vs. Eastern Illinois (11-20-17)
Career	9 at Wyoming (1-14-15)

Free Throws Attempted

Season	8 vs. Eastern Ilinois (11-20-17)
Career	12 vs. Fresno State (1-19-16)
	12 vs. St. John's (3-20-15)

Steals

Season 4 vs. Washington State (11-26-17) Career 5 vs. Tulsa (12-23-16) 5 vs. Arizona State (12-10-16)


Blocked Shots

 Season
 1 vs. Washington State (11-26-17) 1 at Arizona State (11-14-17)

 Career
 2 vs. Boise State (3-9-17) 2 vs. San José State (1-10-17) 2 vs. Utah State (3-10-16)

Minutes Played

Season	38 vs. Georgia (11-24-17)
Career	38 vs. Georgia (11-27-17)



3 • TREY KELL

GUARD • 6-4 • 216 • SENIOR - 3L SAN DIEGO, CALIF. (ST. AUGUSTINE HIGH)

Quick Hits

* Named to the Wooden Legacy all-tournament team.

* Has at least one three-pointer in every game this year.

mitting zero turnovers in 38 minutes vs. Georgia (11-24-17).

* Scored in double figures in six straight games and has scored at least nine points in every game this season.

assignments, including 77 of the last 78 after not starting on Senior Night last year.

* Went a perfect 3-for-3 from the field en route to nine points in 18 minutes vs. San Diego

* Led the team with 16 points and 10 rebounds to go with four assists at Arizona State

* Made a trio of three-pointers vs. Eastern Illinois (11-20-17) en route to 14 points and

* Posted 13 points and game-high numbers of nine rebounds and five assists, while com-

* Scored 19 points to go with five rebounds, three assists and a season-high four steals

* Has 17 assists in his last four games.
 * Owns the most starting experience of any Aztec on the roster with 92 career starting

Season Highlights

Christian (11-10-17).

a career-high-tying seven assists.

vs. Washington State (11-26-17).

(11-14-17).

71

2017-18 GAME-BY-GAME STATISTICS GS FG 3FG FT O-D-R PF TP A TO B S MP Opponent San Diego Christian 3-3 2-2 1-2 0-1-1 18 at Arizona State 6-14 2-3 2-2 2-8-10 16 0 33 5-11 1-5 2-2 0-2-2 McNeese 13 0 24 1-4-5 Eastern Illinois 3-8 3-5 5-8 14 0 0 30 2-2 0-0-0 11 14 vs. Sacramento State 4-6 vs. Georgia vs. Washington State 5-17 0-4 3-4 2-7-9 0 13 38 7-16 2-6 3-5 1-4-5 19 at San Diego Bradley California Gonzaga at Wyoming Iltah State at Colorado State San Jose State at Boise State Fresno State at New Mexico Colorado State at UNLV Air Force at Fresno State at Nevada Wyoming UNLV at Air Force at San Jose State **Boise State** Nevada

MISCELLANEOUS STATS / SAN DIEGO STATE RECORD

2017-	18 Season		Career	Caree
Category	Games	SDSU W/L	Games	SDSU W/
Double-Figure Scoring	6	4-2	64	47-12
Double-Figure Assists	0	0-0	0	0-0
Double-Doubles	1	0-1	2	1-1
Led SDSU in Scoring	1	0-1	29	20-9
Led SDSU in Rebounding	2	1-1	10	5-
Led SDSU in Assists	2	2-0	32	22-1
15+ Point Games	2	0-2	34	25-
5+ Assist Games	2	2-0	10	9-
Consecutive Games	Current	Long		
Double-Figure Scoring	6	20		
With At Least 1 Assist	33	33		
Played 30 or More Minutes	4	13		
Consecutive Made FTs	0	17		

► KELL CAREER STATISTICS

-																			
Year	G-GS	MinAvg.	FG-FGA	Pct.	3P-3PA	Pct.	FT-FTA	Pct.	OR	DR	Reb	Avg.	PF-D	AT	TO	BS	ST	Pts	Avg.
14-15	35-15	709-20.3	62-186	.333	15-68	.221	58-91	.637	19	79	98	2.8	33-0	56	38	3	20	197	5.6
15-16	38-38	1,084-28.5	158-390	.405	71-185	.384	90-135	.667	29	113	142	3.7	51-1	54	68	7	30	477	12.6
16-17	33-32	1,050-31.8	143-381	.375	38-142	.268	111-145	.766	17	145	162	4.9	56-2	96	57	14	45	435	13.2
17-18	7-7	192-27.4	33-75	.440	11-26	.423	18-25	.720	6	26	32	4.6	10-0	23	11	2	5	95	13.6
Totals	113-92	3,035-26.9	396-1,032	.384	135-421	.321	277-396	.699	71	363	434	3.8	150-3	229	174	26	100	1,204	10.7

CAREER HIGHS

Points

Career 4 vs. SD Christian (11-10-17)

Rebounds

Career 1 vs. Eastern Illinois (11-20-17) 1 vs. SD Christian (11-10-17)

Assists Career

Field Goals Career 1 vs. SD Christian (11-10-17)

1 vs. Sacramento State (11-23-17)

Field Goals Attempted

Career 1 vs. Eastern Illinois (11-20-17) 1 at Arizona State (11-14-17) 1 vs. SD Christian (11-10-17)

Three-Point Field Goals Career

Three-Point FG Attempted Career

Free Throws Career 2 vs. SD Christian (11-10-17)

Free Throws Attempted Career 2 vs. SD Christian (11-10-17)

Steals

Career 1 vs. Sacramento State (11-23-17)

Blocked Shots Career

Minutes Played Career 6 vs. Sacramento State (11-23-17)



4 • MICHAEL SOHIKISH

GUARD • 5-9 • 160 • JUNIOR - RS SAN DIEGO, CALIF. (UNIVERSITY CITY HIGH)

Quick Hits

* Named team co-captain for the Centurions and was a San Diego Union-Tribune All-Academic Team selection in 2013 and 2014.

* Led University City in scoring his final two seasons.

* During his senior season in 2014, he helped the Centurions to a 15-12 record, which was a seven-win improvement over the year before, while averaging 13.6 points, 5.6 assists and 2.1 steals.

* Played in five of six games so far despite being a walk-on.

Season Highlights

* Finished with four points in three minutes in his SDSU debut vs. San Diego Christian (11-10-17).

* Logged one minute of action in back-to-back games at Arizona State (11-14-17) and against McNeese (11-17-17).

* Grabbed a rebound in three minutes vs. Eastern Illinois (11-20-17).

* Had two points, one assist and one steals in six minutes vs. Sacramento State (11-23-17).

Opponent	GS	FG	3FG	FT	O-D-R	PF	TP	Δ	TO	B	S	MP
San Diego Christian	05	1.1	0-0	2-2	0-1-1	<u>rr</u>	4	A 0	0	0	3	3
at Arizona State		0-1	0-0	0-0	0-0-0	0	4	0	0	0	0	1
McNeese		0-0	0-0	0-0	0-0-0	0	0	0	0	0	0	i
Eastern Illinois		0-0	0-0	0-0	0-0-0	0	0	0	0	0	0	3
vs. Sacramento State		1-1	0-0	0-0	0-0-0	0	2	1	1	0	1	6
vs. Georgia		1-1		DNP-CC		U	2			U	-	0
vs. Washington State				DNP-CC								
at San Diego				DINF-CL	,							
Bradlev												
California												
Gonzaga												
at Wyoming												
Utah State												
at Colorado State												
San Jose State												
at Roise State												
Fresno State												
at New Mexico												
Colorado State												
at UNLV												
Air Force												
at Fresno State												
at Nevada												
Wyoming												
UNLV												
at Air Force												
at San Jose State												
Boise State												
Nevada												

MISCELLANEOUS STATS / SAN DIEGO STATE RECORD

Category	Games	SDSU W/L	
Double-Figure Scoring	0	0-0	
15-Point Games	0	0-0	
Led SDSU in Scoring	0	0-0	
Led SDSU in Rebounding	0	0-0	
Led SDSU in Assists	0	0-0	
Multiple Steals	0	0-0	
One Turnover or Less	5	4-1	
Consecutive Games	Current	Long	
Consecutive Games Played	0	5	
Without Fouling Out	5	5	
Scoring A Point	1	1	
One Turnover or Less	5	5	

SOHIKISH CAREER STATISTICS

Year	G-GS	MinAvg.	FG-FGA	Pct.	3P-3PA	Pct.	FT-FTA	Pct.	OR	DR	Reb	Avg.	PF-D	AT	TO	BS	ST	Pts	Avg.
17-18	5-0	14-2.8	2-4	.500	0-1	.000	2-2	1.000	0	2	2	0.4	1-0	1	1	0	1	6	1.2

CAREER HIGHS

Points Career 11 vs. Georgia (11-24-17)

Rebounds

Career 13 vs. Sacramento State (11-23-17)

Assists Career 2 vs. SD Christian (11-10-17)

Field Goals

Career 2 s. Georgia (11-24-17) 2 vs. Sacramento State (11-23-17) 2 vs. McNeese (11-17-17)

 Field Goals Attempted

 Career
 7 vs. Sacramento State (11-23-17)

Three-Point Field Goals Career

 Three-Point FG Attempted

 Career
 2 vs. Eastern Illinois (11-20-17)

Free Throws Career 7 vs. Georgia (11-24-17)

Free Throws Attempted Career 8 vs. Georgia (11-24-17)

Steals

Career 1 vs. Georgia (11-24-17)

Blocked Shots Career 2 vs. SD Christian (11-10-17)

Minutes Played

Career 28 vs. Sacramento State (11-23-17)



5 • JALEN MCDANIELS

FORWARD • 6-10 • 195 • FRESHMAN - RS FEDERAL WAY, WASH. (FEDERAL WAY HIGH)

Quick Hits

* Averaged 7.3 rebounds in three Wooden Legacy games to rank second among the tournament field.

* Has made 11 of his last 12 free throws after starting his career 0-for-4, covering four games.

Season Highlights

* In his first career game, he had two points, five rebounds, two assists and a game-high two blocked shots vs. San Diego Christian (11-10-17).

* Turned in four points and four rebounds, both season highs at the time, vs. McNeese (11-17-17).

* Had eight points and a career-high 13 rebounds vs. Sacramento State (11-23-17).
 * Posted his first career double-digit game with 11 points to go with eight rebounds vs. Georgia (11-24-17).

. .	00		070				TD		70			
Opponent	GS	FG	3FG	FT	O-D-R	PF	TP	A	TO	B	S	MF
San Diego Christian		1-3	0-1	0-2	0-5-5	0	2	2	1	2	0	20
at Arizona State		0-1	0-0	0-0	0-1-1	0	0	0	0	0	0	9
McNeese		2-4	0-0	0-0	1-3-4	3	4	0	1	1	0	17
Eastern Illinois		1-3	0-2	0-2	0-2-2	0	2	0	0	1	0	10
vs. Sacramento State		2-7	0-1	4-4	5-8-13	4	8	0	2	0	0	28
vs. Georgia		2-6	0-0	7-8	2-6-8	2	11	0	0	0	1	26
vs. Washington State		1-2	0-1	0-0	0-1-1	2	2	0	1	0	0	14
at San Diego												
Bradley												
California												
Gonzaga												
at Wyoming												
Utah State												
at Colorado State												
San Jose State												
at Boise State												
Fresno State												
at New Mexico												
Colorado State												
at UNLV												
Air Force												
at Fresno State												
at Nevada												
Wyoming												
UNLV												
at Air Force												
at San Jose State												

MISCELLANEOUS STATS / SAN DIEGO STATE RECORD

Category	Games	SDSU W/L	
Double-Figure Scoring	J	11-0	
	<u> </u>		
15-Point Games	0	0-0	
Led SDSU in Scoring	0	0-0	
Led SDSU in Rebounding	1	1-0	
Led SDSU in Assists	0	0-0	
Multiple Steals	0	0-0	
One Turnover or Less	6	4-2	
Consecutive Games	Current	Long	
Consecutive Games Played	7	7	
Without Fouling Out	7	7	
Scoring A Point	5	5	
One Turnover or Less	2	4	

MCDANIELS CAREER STATISTICS

Year	G-GS	MinAvg.	FG-FGA	Pct.	3P-3PA	Pct.	FT-FTA	Pct.	OR	DR	Reb	Avg.	PF-D	AT	TO	BS	ST	Pts	Avg.
		124-17.7																	

Points

15 at Arizona State (11-14-17) Season 21 vs. Boise State (3-9-17) Career

Rebounds

4 vs. SD Christian (11-10-17) Season 9 vs. San José State (1-10-17) Career 9 vs. Miss. Valley State (11-14-14)

Assists

1 at Arizona State (11-14-17) Season 2 at Air Force (1-24-17) Career 2 vs. San José State (1-10-17) 2 vs. Georgetown (12-27-14) 2 vs. Savannah State (12-6-14)

Field Goals

5 at Arizona State (11-14-17) Season 7 vs. Boise State (3-9-17) Career

Field Goals Attempted

8 at Arizona State (11-14-17) Season Career 13 at Boise State (1-7-17)

Three-Point Field Goals

4 at Arizona State (11-14-17) Season 5 vs. Boise State (3-9-17) Career 5 at Boise State (1-7-17) 5 at Nevada (1-4-17)

Three-Point FG Attempted

Season	6 at Arizona State (11-14-17)
Career	9 vs. San José State (1-10-17)
	9 at Nevada (1-4-17)
	9 vs. Tulsa (12-23-16)

Free Throws

Season	4 vs. SD Christian (11-10-17)
Career	6 vs. Fresno State (2-22-17)
	6 vs. Alabama State (12-12-16)
	6 vs. Miss. Valley State (11-14-14)

Free Throws Attempted

Season	4 vs. SD Christian (11-10-17)
Career	9 vs. Fresno State (2-22-17)

Steals

2 vs. SD Christian (11-10-17) Season Career 3 at UNLV (1-17-17)

Blocked Shots

Season 1 - 10 times Career

Minutes Played

21 at Arizona State (11-14-17) Season Career 34 at Boise State (1-7-17)



10 • MAX MONTANA

FORWARD • 6-9 • 210 • JUNIOR - 1L CALABASAS, CALIF. (INDIANA)

Quick Hits

* Made 52 three-pointers, just four behind the team leader last season, despite missing four games due to injury.

* Is one of five returners to have started at least one game in 2016-17.

* Ranked fifth on the team last season in offensive rebounds (31) while only playing the seventh most minutes.

* Hyperextended his left knee in the second half of the game at Arizona State (11-14-17).

Season Highlights

* Made all four free throws and finished with nine points and two steals vs. San Diego Christian (11-10-17).

* Knocked down his first four three-pointers, all of which came in the first half, and finished with 15 points at Arizona State (11-14-17).

Opponent	GS	FG	3FG	FT	O-D-R	PF	TP	A	TO	B	S	MP
San Diego Christian		2-6	1-5	4-4	1-3-4	1	9	0	2	0	2	19
at Arizona State		5-8	4-6	1-2	0-2-2	2	15	1	1	0	1	21
McNeese			DN	IP-Inju	red							
Eastern Illinois			DN	IP-Inju	red							
vs. Sacramento State			DN	IP-Inju	red							
vs. Georgia			DN	IP-Inju	red							
vs. Washington State			DN	IP-Inju	red							
at San Diego												
Bradley												
California												
Gonzaga												
at Wyoming												
Utah State												
at Colorado State												
San Jose State												
at Boise State												
Fresno State												
at New Mexico												
Colorado State												
at UNLV												
Air Force												
at Fresno State												
at Nevada												
Wyoming												
UNLV												
at Air Force												
at San Jose State												
Boise State												
Nevada												

MISCELLANEOUS STATS / SAN DIEGO STATE RECORD

2017-	-18 Season		Career	Caree
Category	Games	SDSU W/L	Games	SDSU W/I
Double-Figure Scoring	0	0-0	11	4-6
Double-Figure Rebounds	0	0-0	0	0-0
Double-Doubles	0	0-0	0	0-0
Led SDSU in Scoring	0	0-0	1	1-0
Led SDSU in Rebounding	0	0-0	6	5-
Led SDSU in Assists	0	0-0	0	0-0
15+ Point Games	1	0-1	6	2-
One Turnover or Less	1	0-1	53	15-1
Multiple Three-Pointers	1	0-1	15	6-
Consecutive Games	Current	Long		
Double-Figure Scoring	1	4		
With At Least 1 Assist	1	2		
Played 30 or More Minutes	0	1		
Consecutive Made FTs	0	10		

* - Indiana Min.-Avg. FG-FGA G-GS Pct. 3P-3PA Year Pct. FT-FTA Pct. OR DR Reb Avg. PF-D AT TO BS ST Pts Avg. 14-15* 31-0 240-7.7 24-56 .429 10-29 345 15-21 .714 10 31 41 1.3 32-1 10 13 3 4 73 2.4 16-17 29-10 556-19.2 68-187 .364 52-150 .347 34-42 .810 31 80 111 3.8 50-2 12 25 7 17 222 7.7 .455 17-18 2-0 40-20.0 7-14 .500 5-11 5-6 .833 1 5 6 3.0 3-0 1 3 0 3 24 12.0 62-10 836-13.5 99-257 .385 67-190 .353 42 116 158 2.5 85-3 23 41 10 24 319 5.1 Totals 54-69 .783

MONTANA CAREER STATISTICS

CAREER HIGHS

Points Career 31 vs. Eastern Illinois (11-20-17)

Rebounds

Career 9 vs. Washington State (11-26-17)

 Assists

 Career
 3 vs. Eastern Illinois (11-20-17) 3 vs. McNeese (11-17-17)

Field Goals Career 10 vs. Eastern Illinois (11-20-17)

Field Goals Attempted Career 14 vs. Eastern Illinois (11-20-17)

Three-Point Field Goals Career 7 vs. Eastern Illinois (11-20-17)

Three-Point FG Attempted Career 11 vs. Eastern Illinois (11-20-17)

Free Throws

Career 4 vs. Washington State (11-26-17) 4 vs. Georgia (11-24-17) 4 vs. Eastern Illinois (11-20-17) 4 vs. SD Christian (11-10-17)

Free Throws Attempted

Career 6 vs. Washington State (11-26-17)

Steals

Career 3 vs. Eastern Illinois (11-20-17)

Blocked Shots

Career 1 vs. SD Christian (11-10-17)

Minutes Played Career 29 vs. Eastern Illinois (11-20-17)



11 • MATT MITCHELL

FORWARD • 6-6 • 230 • FRESHMAN - HS RIVERSIDE, CALIF. (ROOSEVELT HIGH)

Quick Hits

* Has made 12 of his last 28 three-point attempts after starting his career by going 0for-10, covering three games.

* Scored in double figures in four straight games.

Shelton, Kawhi Leonard, Trey Kell and Jeremy Hemsley.

second most nationally this season.

* Entered the Eastern Illinois game having made just two of his first 18 shots (0-10 3FG) on the season before exploding for 31 points (10-14 FG, 7-11 3FG) in 29 minutes.

* Started the first game of his career in his SDSU debut and finished with six points, a

team-high eight rebounds, two assists, one blocked shot and two steals vs. San Diego

Christian (11-10-17)... Was the 15th freshman to start a season-opening game with

Dutcher on the bench, dating back to the 1988-89 campaign, and the 10th while Dutcher

has been at SDSU... The others are Juwan Howard, Jalen Rose, Chris Webber, Jerod Ward,

Albert White. Bradlev Jackson, Steve Sir, Brandon Heath, Richie Williams, D.J. Gav, Tim

* Dished a season-high three assists vs. McNeese (11-17-17) in a career-high 19 minutes.

* Set career highs in points (31), assists (3), steals (3), field goals (10), three-pointers

(7), free throws (4) and free throws attempted (5) to go with six rebounds vs. Eastern

Illinois (11-20-17)... His seven treys were tied for the fourth most in school history, the

most ever by an SDSU freshman, and tied for the second most by an Aztec in Vieias Arena

history... He had the most points by an Aztec freshman since 2003 (Evan Burns)... His 31

points were the fourth most by a freshman this season... He became one of five fresh-

men this season to score at least 30 points... His seven three-pointers were tied for the

Season Highlights

2017-18 GAME-BY-GAME STATISTICS GS FG 3FG FT O-D-R PF TP Δ TO MP Opponent San Diego Christian -8 0-5 4-4 1-7-8 at Arizona State 0-4 0-2 3-4 0-2-2 0-0 0-3-3 McNeese 1-6 0-3 Eastern Illinois 10-14 7-11 4-5 1-5-6 31 3-8 2-6 3-4 1-2-3 11 vs. Sacramento State vs. Georgia vs. Washington State 4-11 1.5 4.4 1.1.2 13 4-6 3-10 2-6 3-6-9 at San Diego Bradley California Gonzaga at Wyoming Iltah State at Colorado State San Jose State at Boise State Fresno State at New Mexico Colorado State at UNLV Air Force at Fresno State at Nevada Wyoming UNLV at Air Force at San Jose State **Boise State** Nevada

* Scored 13 points, including a big three-pointer down the stretch vs. Georgia (11-24-17),
to give SDSU a four-point lead with 2:44 left.

* Turned in 12 points and a career-high nine rebounds vs. Washington State (11-26-17).

MISCELLANEOUS STATS / SAN DIEGO STATE RECORD

2017	18 Season		
Category	Games	SDSU W/L	
Double-Figure Scoring	4	3-1	
15-Point Games	1	1-0	
Led SDSU in Scoring	1	1-0	
Led SDSU in Rebounding	2	1-1	
Led SDSU in Assists	0	0-0	
Multiple Steals	2	2-0	
One Turnover or Less	2	2-0	
Consecutive Games	Current	Long	
Consecutive Games Played	7	7	
Without Fouling Out	5	5	
Scoring A Point	7	7	
One Turnover or Less	0	1	

MITCHELL CAREER STATISTICS

Year	G-GS	MinAvg.	FG-FGA	Pct.	3P-3PA	Pct.	FT-FTA	Pct.	OR	DR	Reb	Avg.	PF-D	AT	TO	BS	ST	Pts	Avg.
17-18	7-6	158-22.6	22-61	.361	12-38	.316	22-27	.815	7	26	33	4.7	16-1	11	16	1	6	78	11.1

CAREER HIGHS

Points Career 8 vs. McNeese (11-17-17)

Rebounds

Career 7 vs. Washington State (11-26-17)
Assists

Career 2 vs. Washington State (11-26-17)

Field Goals Career 3 vs. McNeese (11-17-17)

 Field Goals Attempted

 Career
 7 vs. Sacramento State (11-23-17)

Three-Point Field Goals

Career 2 vs. Washington State (11-26-17) 2 vs. McNeese (11-17-17)

Three-Point FG Attempted Career 5 vs. McNeese (11-17-17)

Free Throws

Career 2 vs. SD Christian (11-10-17)

Free Throws Attempted Career 2 vs. Eastern Illinois (11-20-17)

2 vs. SD Christian (11-10-17)

Steals

Career	1 vs. Washington State (11-26-17)
	1 vs. McNeese (11-17-17)
	1 vs. SD Christian (11-10-17)

Blocked Shots Career 1 vs. McNeese (11-17-17)

--- --

Minutes Played Career 26 vs. Washington State (11-26-17)



20 • JORDAN SCHAKEL

GUARD • 6-6 • 195 • FRESHMAN - HS TORRANCE, CALIF. (BISHOP MONTGOMERY HIGH)

Quick Hits

* Scored and grabbed at least one rebound in every game this season.

- * Averaging 1.1 three-point field-goal makes per game.
- * Has 14 rebounds over his last three games (4.7).

Season Highlights

* Recorded seven points and zero turnovers in his SDSU debut vs. San Diego Christian (11-10-17).

* Put up eight points after knocking down a pair of three-pointers and pulled down four rebounds vs. McNeese (11-17-17).

* Played the most minutes off the bench (20), along with Jeremy Hemsley, and recorded his first career assist vs. Eastern Illinois (11-20-17).

- * Had five points and four boards in 23 minutes vs. Sacramento State (11-23-17).
- * Scored three points and grabbed three rebounds, but took two charges to help SDSU defeat Georgia (11-24-17).
- * Finished with six points, a career-high seven rebounds, a personal-best two assists and a career-high-tying one steal in 26 minutes vs. Washington State (11-26-17).

	20	17-18	3 GAM	F-BY-	GAME S	TATIS	TICS					
Opponent	GS	FG	3FG	FT	O-D-R	PF	TP	Α	TO	В	s	M
San Diego Christian	•••	2-5	1-4	2-2	0-3-3	3	7	0	0	0	1	15
at Arizona State		1-2	0-1	0-0	0-3-3	0	2	0	0	0	0	8
McNeese		3-6	2-5	0-0	1-3-4	1	8	0	1	1	1	19
Eastern Illinois		1-3	1-2	1-2	0-1-1	1	4	1	0	0	0	20
vs. Sacramento State		2-7	1-4	0-0	1-3-4	1	5	1	1	0	0	23
vs. Georgia		1-2	1-2	0-0	0-3-3	3	3	1	1	0	0	15
vs. Washington State		2-4	2-4	0-0	2-5-7	3	6	2	2	0	1	26
at San Diego												
Bradley												
California												
Gonzaga												
at Wyoming												
Utah State												
at Colorado State												
San Jose State												
at Boise State												
Fresno State												
at New Mexico												
Colorado State												
at UNLV												
Air Force												
at Fresno State												
at Nevada												
Wyoming												
UNLV												
at Air Force												
at San Jose State												
Boise State												
Nevada												

MISCELLANEOUS STATS / SAN DIEGO STATE RECORD

	-18 Season	CDCII W/I	
Category	Games	SDSU W/L	
Double-Figure Scoring	0	0-0	
15-Point Games	0	0-0	
Led SDSU in Scoring	0	0-0	
Led SDSU in Rebounding	0	0-0	
Led SDSU in Assists	0	0-0	
Multiple Steals	0	0-0	
One Turnover or Less	6	5-1	
Consecutive Games	Current	Long	
Consecutive Games Played	7	7	
Without Fouling Out	7	7	
Scoring A Point	7	7	
One Turnover or Less	0	6	

SCHAKEL CAREER STATISTICS

Year	G-GS	MinAvg.	FG-FGA	Pct.	3P-3PA	Pct.	FT-FTA	Pct.	OR	DR	Reb	Avg.	PF-D	AT	TO	BS	ST	Pts	Avg.
17-18	7-0	126-18.0	12-29	.414	8-22	.364	3-4	.750	4	21	25	3.6	12-0	5	5	1	3	35	5.0

Points	

Season	20 vs. SD Christian (11-10-17)
Career	22 vs. Boise State (3-9-17)
	22 at Colorado State (1-24-15)

Rebounds

Season	11 vs. Eastern Illinois (11-20-17)
Career	12 at UNLV (3-8-17
	12 vs. Washington (3-21-16)

Assists

Season	2 vs. Sacramento State (11-23-17)
	2 vs. Eastern Illinois (11-20-17)
Career	5 vs. UNLV (3-5-16)

Field Goals

Season	9 vs. SD Christian (11-10-17)
Career	9 vs. SD Christian (11-10-17)
	9 at Colorado State (1-24-15)

Field Goals Attempted

Season 14 vs. Eastern Illinois (11-20-17) Career 16 vs. Fresno State (3-12-16)

Three-Point Field Goals

Season 2 at Arizona State (11-14-17) Career 4 at Colorado State (1-24-15)

Three-Point FG Attempted

Season	4 at Arizona State (11-14-17)
Career	5 - nine times

Free Throws

Season	3 vs. McNeese (11-17-17)
Career	7 vs. Boise State (3-9-17)

Free Throws Attempted

Season	4 vs. McNeese (11-17-17)
	4 vs. SD Christian (11-10-17
Career	8 vs. Boise State (3-9-17)
	8 at New Mexico (3-4-17)
	8 vs. Wyoming (1-31-17)

Steals

Season	3 at Arizona State (11-14-17)
Career	4 vs. Wyoming (1-31-17)

Blocked Shots

Season	2 vs .Georgia (11-24-17)
Career	3 vs. Southern Miss (12-22-16
	3 vs. Colorado State (2-2-16)
	3 vs. Nevada (3-7-15)
	3 vs. Boise State (2-28-15)

Minutes Played

Season	30 vs. Eastern Illinois (11-20-17)
Career	37 at New Mexico (3-1-16)



21 • MALIK POPE

FORWARD • 6-10 • 220 • SENIOR - 3L SACRAMENTO, CALIF. (LAGUNA CREEK HIGH)

Quick Hits

* Scored in double figures in seven of his last 10 games.

* Entered the season as the team's top returning rebounder (6.1) and shot blocker (23), and third-leading scorer (11.0).

* In his final 14 games of 2016-17, he averaged 13.1 points and 7.1 rebounds, while shooting 46.0 percent, including 46.9 percent from three-point range.

* In his final three games of the season, at the MW Championship, he averaged 17.7 points (.474 FG, .667 3FG, .813 FT), 9.0 rebounds, 2.0 assists, 1.0 blocked shots and 1.0 steals.

Season Highlights

* Poured in a game-high 20 points on 9-of-11 shooting and six rebounds in only 18 minutes vs. San Diego Christian (11-10-17).

* Recorded 14 points, eight rebounds and a gam-high three steals at Arizona State (11-14-17).

* Put up 16 points and a game-high nine rebounds vs. McNeese (11-17-17).

* Posted his first double-double of the season with 17 points and a game-high 11 rebounds to go with two assists, one blocked shot and one steal vs. Eastern Illinois (11-20-17).

* Battled foul trouble to record nine points, seven rebounds and a team-high two blocked shots vs Georgia (11-24-17).

	20	11/-18	GAM	E-RA-	GAME S	IAIIS	lics					
Opponent	GS	FG	3FG	FT	O-D-R	PF	TP	A	TO	В	S	MF
San Diego Christian	*	9-11	1-2	1-4	2-4-6	0	20	0	0	1	0	18
at Arizona State	*	5-10	2-4	2-3	4-4-8	3	14	0	3	1	3	25
McNeese	*	6-9	1-1	3-4	0-9-9	0	16	1	0	0	0	26
Eastern Illinois	*	8-14	1-1	0-0	3-8-11	1	17	2	1	1	1	30
vs. Sacramento State	*	3-5	1-1	0-1	0-5-5	2	7	2	0	0	1	16
vs. Georgia	*	4-12	0-2	1-2	3-4-7	4	9	1	1	2	0	19
vs. Washington State	*	2-3	0-0	0-0	0-1-1	2	4	0	0	1	0	14
at San Diego												
Bradley												
California												
Gonzaga												
at Wyoming												
Utah State												
at Colorado State												
San Jose State												
at Boise State												
Fresno State												
at New Mexico												
Colorado State												
at UNLV												
Air Force												
at Fresno State												
at Nevada												
Wyoming												
UNLV												
at Air Force												
at San Jose State												
Boise State												
Nevada												

MISCELLANEOUS STATS / SAN DIEGO STATE RECORD

2017-	18 Season		Career	Caree
Category	Games	SDSU W/L	Games	SDSU W/I
Double-Figure Scoring	4	3-1	33	24-9
Double-Doubles	1	1-0	8	7-
Led SDSU in Scoring	1	1-0	15	10-
Led SDSU in Rebounding	2	2-0	24	17-
Led SDSU in Assists	0	0-0	9	6-
15+ Point Games	3	3-0	16	12-
2+ Assist Games	2	2-0	24	17-1
Consecutive Games	Current	Long		
Double-Figure Scoring	0	7		
With At Least 1 Assist	0	5		
Played 30 or More Minutes	0	3		
Consecutive Made FTs	0	8		

POPE CAREER STATISTICS

Year	G-GS	MinAvg.	FG-FGA	Pct.	3P-3PA	Pct.	FT-FTA	Pct.	OR	DR	Reb	Avg.	PF-D	AT	TO	BS	ST	Pts	Avg.
14-15	31-0	459-14.8	56-123	.455	20-49	.408	27-40	.675	25	59	84	2.7	30-0	19	25	24	8	159	5.1
15-16	38-16	810-21.3	101-252	.401	38-102	.373	37-57	.649	33	156	189	5.0	56-1	29	41	29	10	277	7.3
16-17	24-21	621-25.9	96-212	.453	20-51	.392	52-74	.703	42	105	147	6.1	52-1	36	34	23	18	264	11.0
17-18	7-7	148-21.1	37-64	.578	6-11	.545	7-14	.500	12	35	47	6.7	12-0	6	5	6	5	87	12.4
Totals	100-44	2,038-20.4	290-651	.445	84-213	.394	123-185	.665	112	355	467	4.7	150-2	90	105	82	41	787	7.9

Points

Season 10 vs. Washington State (11-26-17) Career 10 vs. Washington State (11-26-17)

Rebounds

Season 7 vs. Washington State (11-26-17) 7 vs. SD Christian (11-10-17) Career 7 vs. Washington State (11-26-17) 7 vs. SD Christian (11-10-17)

Assists

Season	1 vs. McNeese (11-17-17)
	1 vs. SD Christian (11-10-17)
Career	1 vs. McNeese (11-17-17)
	1 vs. SD Christian (11-10-17)

Field Goals

Season	5 vs. Washington State (11-26-17)
Career	5 vs. Washington State (11-26-17)

Field Goals Attempted

Season	6 vs. Washington State (11-26-17)
Career	6 vs. Washington State (11-26-17)
	6 vs. SD Christian (11-16-16)

Three-Point Field Goals

Season	1 vs. McNeese (11-17-17)
Career	1 vs. McNeese (11-17-17)
	1 at Utah State (2-15-17)

Three-Point FG Attempted

Season	1 vs. Washington State (11-26-17)
	1 vs. Sacramento State (11-23-17)
	1 vs. McNeese (11-17-17)
Career	1 vs. Washington State (11-26-17)
	1 vs. Sacramento State (11-23-17)
	1 vs. McNeese (11-17-17)
	1 vs. Fresno State (2-22-17)
	1 at Utah State (2-15-17)
	1 vs. SD Christian (11-16-16)
	1 at Gonzaga (11-14-16)

Free Throws

Season	1 vs. Eastern Illinois (11-20-17)
	1 vs. SD Christian (11-10-17)
Career	1 vs. Eastern Illinois (11-20-17)
	1 vs. SD Christian (11-10-17)

Free Throws Attempted

Season	2 vs. Eastern Illinois (11-20-17)
Career	2 vs. Eastern Illinois (11-20-17)

Steals

Season	1 vs. Sacramento State (11-23-17)
Career	1 vs. Sacramento State (11-23-17)
	1 at Utah State (2-15-17)

Blocked Shots

Season	1 vs. Washington State (11-26-17)
Career	1 vs. Washington State (11-26-17)

Minutes Played

Season	24 vs. Sacramento State (11-23-17
Career	24 vs. Sacramento State (11-23-17

24 • NOLAN NARAIN

FORWARD • 6-10 • 226 • SOPHOMORE - 1L HAMILTON, ONTARIO, CANADA (LA LUMIERE SCHOOL (IND.))

Quick Hits

* Ranks sixth nationally in field-goal percentage (.792) among players with at least 20 field-goal attempts (through Nov. 26 games).

- * Is in his third season in the program and his second as an active roster player.
- * Grabbed at least one rebound in 13 of his last 14 outings.
- * Is part of a four-man frontcourt that features no player under 6-9.
- * Has only missed five shots this season.

Season Highlights

* Notched a then-career-high nine points after making all four of his shots in a careerhigh 19 minutes vs. San Diego Christian (11-10-17).

- * Made his first three-pointer of the season en route to five points, two rebounds and one assist vs. McNeese (11-17-17).
- * Was a perfect 3-for-3 from the field en route to seven points in 11 minutes vs. Eastern Illinois (11-20-17).

* Scored eight points in 24 minutes off the bench vs. Sacramento State (11-23-17).
 * Posted his first career double-digit scoring game with 10 points to go with a career-high seven rebounds vs. Washington State (11-26-17).

0	GS	FG	3FG	FT	O-D-R	PF	TP	Δ	TO	B	s	M
Opponent	65				•••					_	-	
San Diego Christian		4-4	0-0	1-1	4-3-7	0	9	1	1	0	0	19
at Arizona State		2-3	0-0	0-0	1-0-1	4	4	0	0	0	0	14
McNeese		2-3	1-1	0-0	2-0-2	<u> </u>	5	<u> </u>	· ·	0	0	15
Eastern Illinois		3-3	0-0	1-2	0-1-1	2	/ 8	0	0	0	0	11
vs. Sacramento State		3-5	0-1	2-4	1-1-2	3		0	4	0	1	24
vs. Georgia		0-0	0-0	0-0	0-0-0	0	0	0	0	0	0	1
vs. Washington State		5-6	0-1	0-1	5-2-7	4	10	0	1	1	0	18
at San Diego												
Bradley												
California												
Gonzaga												
at Wyoming												
Utah State												
at Colorado State												
San Jose State												
at Boise State												
Fresno State												
at New Mexico												
Colorado State												
at UNLV												
Air Force												
at Fresno State												
at Nevada												
Wyoming												
wyonning												
UNLV												
UNLV												
UNLV at Air Force												

MISCELLANEOUS STATS / SAN DIEGO STATE RECORD

2017	-18 Season		Career	Caree		
Category	Games	SDSU W/L	Games	SDSU W/		
Double-Figure Scoring	1	0-1	1	0-1		
15-Point Games	0	0-0	0	0-0		
Led SDSU in Scoring	0	0-0	0	0-0		
Led SDSU in Rebounding	0	0-0	0	0-0		
Led SDSU in Assists	0	0-0	0	0-0		
Multiple Steals	0	0-0	0	0-0		
One Turnover or Less	6	4-2	15	11-		
Consecutive Games	Current	Long				
Consecutive Games Played	7	7				
Without Fouling Out	16	16				
Scoring A Point	1	5				
One Turnover or Less	2	13				

► NARAIN CAREER STATISTICS

Year	G-GS	MinAvg.	FG-FGA	Pct.	3P-3PA	Pct.	FT-FTA	Pct.	OR	DR	Reb	Avg.	PF-D	AT	TO	BS	ST	Pts	Avg.
16-17	9-0	55-6.1	6-18	.333	1-4	.250	0-0	.000	2	7	9	1.0	9-0	0	3	0	1	13	1.4
17-18	7-0	102-14.6	19-24	.792	1-3	.333	4-8	.500	13	7	20	2.9	17-0	2	7	1	1	43	6.1
Totals	16-0	157-9.8	25-42	.595	2-7	.286	4-8	.500	15	14	29	1.8	26-0	2	10	1	2	56	3.5

Points

9 vs. Sacramento State (11-23-17) Season 21 vs. UMKC (11-14-14) Career

Rebounds

5 vs. Sacramento State (11-23-17) Season Career 7 vs. UMKC (11-14-14)

Assists

Season	1 vs. Sacramento State (11-23-17)
	1 vs. Eastern Illinois (11-20-17)
	1 vs. McNeese (11-17-17)
Career	3 vs. Florida (2-24-15)

Field Goals

Season	2 vs. Sacramento State (11-23-17)
	2 vs. McNeese (11-17-17)
Career	9 vs. UMKC (11-14-14)

Field Goals Attempted

5 vs. Sacramento State (11-23-17) Season 5 vs. McNeese (11-17-17) Career 23 vs. UMKC (11-14-14)

Three-Point Field Goals

2 vs. Sacramento State (11-23-17) Season Career 4 at Chaminade (11-26-14)

Three-Point FG Attempted

Season	3 vs. Sacramento State (11-23-17
Career	8 at Chaminade (11-26-14)

Free Throws

Season	3 vs. Sacramento State (11-23-17
Career	8 vs. Arizona (11-24-14)

Free Throws Attempted

3 vs. Sacramento State (11-23-17) Season 12 vs. Arizona (11-24-14) Career

Steals

Season	1 vs. Sacramento State (11-23-17)
	1 vs. McNeese (11-17-17)
Career	3 at Chaminade (11-26-14)

Blocked Shots

- Season
- 1 at New Mexico (3-4-17) Career 1 vs. San José State (1-10-17) 1 vs. Oklahoma State (12-30-14) 1 vs. Elon (12-11-14)

Minutes Played

Season	18 vs. Sacramento State (11-23-17
Career	36 vs. UMKC (11-14-14)



31 • MONTAQUE GILL-CAESAR

GUARD • 6-6 • 216 • JUNIOR - 1L VAUGHAN, ONTARIO, CANADA (MISSOURI)

Quick Hits

- * Is one of five returning Aztecs who started at least one game in 2016-17. * Entered the season with 17 career double-figure scoring games, the fifth most among
- active Aztecs.

* Committed one turnover or less in 23 of 30 games at SDSU.

Season Highlights

* Registered three points in nine minutes vs. San Diego Christian (11-10-17). * Posted four points, three rebounds, one assist and one steal in 11 minutes vs. McNeese (11-17-17).

* Recorded nine points, made his first two treys of the season and grabbed five rebounds vs. Sacramento State (11-23-17).

Opponent	GS	FG	3FG	FT	O-D-R	PF	TP	Δ	TO	B	S	MF
	63	1.4	0-2	1-2	0-D-K	1	3	A 0	0	0	3	9
San Diego Christian at Arizona State		1-4		I-Z DNP-CI		1	3	U	U	U	U	9
		0.7				1	4	1	1	0	1	11
								0	0	5		
Eastern Illinois			0-0	0-0	0-0-0		9	1	0			
vs. Sacramento State		2-5	2-3	3-4	1-4-5	1	9		5	0	1	18
vs. Georgia				DNP-CI	-							
vs. Washington State				DNP-CI)							
at San Diego												
Bradley												
California												
Gonzaga												
at Wyoming												
Utah State												
at Colorado State												
San Jose State												
at Boise State												
Fresno State												
at New Mexico												
Colorado State												
at UNLV												
Air Force												
at Fresno State												
at Nevada												
Wyoming												
UNLV												
at Air Force												
at San Jose State												
Boise State												
Nevada												

MISCELLANEOUS STATS / SAN DIEGO STATE RECORD

2017-	-18 Season		Career	Career
Category	Games	SDSU W/L	Games	SDSU W/I
Double-Figure Scoring	0	0-0	17	4-0
Double-Figure Rebounds	0	0-0	0	0-0
Double-Doubles	0	0-0	0	0-0
Led SDSU in Scoring	0	0-0	0	0-0
Led SDSU in Rebounding	0	0-0	1	0-1
Led SDSU in Assists	0	0-0	0	0-0
15+ Point Games	0	0-0	7	0-0
One Turnover or Less	3	3-0	34	15-1
Multiple Three-Pointers	1	1-0	10	2-0
Consecutive Games	Current	Long		
Double-Figure Scoring	0	1		
With At Least 1 Assist	3	3		
Played 30 or More Minutes	0	1		
Consecutive Made FTs	0	13		

CILL_CAECAD CADEED STATISTICS

🕨 GII	LL-CAES	AR CARE	R STAT	STICS														*-	Missouri
Year	G-GS	MinAvg.	FG-FGA	Pct.	3P-3PA	Pct.	FT-FTA	Pct.	OR	DR	Reb	Avg.	PF-D	AT	TO	BS	ST	Pts	Avg.
14-15*	27-13	647-24.0	84-231	.364	29-94	.309	49-66	.742	20	60	80	3.0	55-1	14	52	2	19	246	9.1
16-17	26-2	320-12.3	28-100	.280	5-36	.139	25-33	.758	15	31	46	1.8	25-0	6	23	2	9	86	3.3
17-18	4-0	43-10.8	5-14	.357	2-7	.286	4-6	.667	2	6	8	2.0	3-0	3	6	0	2	16	4.0
Totals	57-15	1,010-17.7	117-345	.339	36-137	.263	78-105	.743	37	97	134	2.4	83-1	23	81	4	30	348	6.1

Points

 Season
 10 vs. Sacramento State (11-23-17)

 10 vs. SD Christian (11-10-17)

 Career
 30 at Nevada (1-4-17)

Rebounds

Season5 vs. Eastern Illinois (11-20-17)Career7 vs. San José State (1-10-17)

Assists

Season 6 vs. SD Christian (11-10-17) Career 9 vs. Savannah State (11-28-16)

Field Goals

 Season
 4 vs. SD Christian (11-10-17)

 Career
 12 at Nevada (1-4-17)

Field Goals Attempted

Season 11 vs. Washington State (11-26-17) Career 25 at Nevada (1-4-17)

Three-Point Field Goals

Season	1 vs. Sacramento State (11-23-17)
	1 vs. McNeese (11-17-17)
Career	7 at Grand Canyon (12-7-16)

Three-Point FG Attempted

Season	5 vs. Washingtoi	n State (11-26-17
Career	12 at Nevada (1	-4-17)

Free Throws

Season	3 vs. Sacramento State (11-23-17)
Career	10 vs. New Mexico (2-6-16)

Free Throws Attempted

Season	6 vs. McNeese (11-17-17)
Career	10 vs. New Mexico (2-6-16)

Steals

Season	3 vs. SD Christian (11-10-17)
Career	4 at Wyoming (2-24-16)

Blocked Shots

Season	1 vs. Eastern Illinois (11-20-17)
	1 vs. McNeese (11-17-17)
Career	2 vs. San José State (1-10-17)
	2 vs. California (11-21-16)
	2 vs. Wyoming (12-30-15)
	2 at Utah (11-16-15)

Minutes Played

Season	26 at Arizona State (11-14-17
Career	38 vs. New Mexico (2-6-16)



42 • JEREMY HEMSLEY

GUARD • 6-3 • 200 • JUNIOR - 2L RANCHO CUCAMONGA, CALIF. (DAMIEN HIGH)

Quick Hits

* Is 55 points shy of reaching the 1,000-point plateau.

* SDSU is 12-2 when he has at least four assists, 15-5 when he scores at least 15 points and 25-8 when he commits one turnover or less.

* Has multiple assists in six of seven games this season and at least three in five of them.

Season Highlights

* Posted 10 points, a game-high six assists and a game-high-tying three steals vs. San Diego Christian (11-10-17).

* Came off the bench to contribute nine points, two assists and a blocked shot vs. McNeese (11-17-17).

* Played the most minutes off the bench (20), along with Jordan Schakel, and had five points, a season-high five rebounds, four assists, one blocked shot and a pair of steals vs. Eastern Illinois (11-20-17).

* Had 10 points, three rebounds and a team-high three assists in just 16 minutes vs. Sacramento State (11-23-17).

					GAME ST							
Opponent	GS	FG	3FG	FT	O-D-R	PF	TP	A	TO	B	S	MF
San Diego Christian		4-5	0-0	2-4	0-1-1	0	10	6	1	0	3	22
at Arizona State	*	1-8	0-2	2-2	0-3-3	1	4	3	2	0	0	26
McNeese		3-5	1-2	2-6	0-1-1	3	9	2	1	1	0	21
Eastern Illinois		2-6	0-2	1-1	1-4-5	0	5	4	3	1	2	20
vs. Sacramento State		3-5	1-2	3-4	0-3-3	4	10	3	3	0	1	16
vs. Georgia		2-8	0-2	2-2	0-1-1	1	6	0	0	0	0	18
vs. Washington State		3-11	0-5	0-0	1-2-3	0	6	4	1	0	0	18
at San Diego												
Bradley												
California												
Gonzaga												
at Wyoming												
Utah State												
at Colorado State												
San Jose State												
at Boise State												
Fresno State												
at New Mexico												
Colorado State												
at UNLV												
Air Force												
at Fresno State												
at Nevada												
Wyoming												
UŃLV												
at Air Force												
at San Jose State												
Boise State												
Nevada												

MISCELLANEOUS STATS / SAN DIEGO STATE RECORD

2017-	-18 Season		Career	Caree
Category	Games	SDSU W/L	Games	SDSU W/I
Double-Figure Scoring	2	2-0	49	34-15
Double-Figure Assists	0	0-0	0	0-0
Double-Doubles	0	0-0	0	0-0
Led SDSU in Scoring	0	0-0	26	16-10
Led SDSU in Rebounding	0	0-0	0	0-0
Led SDSU in Assists	2	2-0	27	18-9
15+ Point Games	0	0-0	20	15-5
5+ Assist Games	1	1-0	9	8-
One Turnover or Less	4	3-1	33	25-
Consecutive Games	Current	Long		
Double-Figure Scoring	0	8		
With At Least 1 Assist	1	11		
Played 30 or More Minutes	0	4		
Consecutive Made FTs	4	17		

HEMSLEY CAREER STATISTICS

Year	G-GS	MinAvg.	FG-FGA	Pct.	3P-3PA	Pct.	FT-FTA	Pct.	OR	DR	Reb	Avg.	PF-D	AT	TO	BS	ST	Pts	Avg.
15-16	37-25	1,014-27.4	147-342	.430	42-118	.356	107-141	.759	19	70	89	2.4	82-3	68	71	12	27	443	12.0
16-17	32-31	917-28.7	146-352	.415	56-150	.373	64-102	.627	16	62	78	2.4	67-1	66	64	9	20	412	12.9
17-18	7-1	141-20.1	18-48	.375	2-15	.133	12-19	.632	2	15	17	2.4	9-0	22	11	2	6	50	7.1
Totals	76-57	2,072-27.3	311-742	.419	100-283	.353	183-262	.698	37	147	184	2.4	158-4	156	146	23	53	905	11.9

Points

6 vs. Sacramento State (11-23-17) Season 15 vs. UC Irvine (11-16-16) Career

Rebounds

9 vs. Sacramento State (11-23-17) Season Career 14 at Washington (2-18-16)

Assists

1 vs. Georgia (11-24-17) Season 1 vs. McNeese (11-17-17) 2 vs. Stanford (2-6-16) Career 2 at Utah (1-27-16)

Field Goals

Season	2 vs. Washington State (11-26-17)
	2 vs. Georgia (11-24-17)
	2 vs. Sacramento State (11-23-17)
	2 vs. Eastern Illinois (11-20-17)
	2 vs. SD Christian (11-10-17)
Career	4 vs. Oregon (2-22-17)
	4 vs. Colorado (2-5-17)
	4 at Washington State (2-21-16)
	4 vs. Stanford (2-6-16)

Field Goals Attempted

5 vs. Georgia (11-24-17) Season Career 8 at Washington State (2-21-16)

Three-Point Field Goals

Season Career

Three-Point FG Attempted

Season Career

Free Throws

Season	2 vs. Sacramento State (11-23-17)
Career	7 vs. UC Irvine (11-16-16)

Free Throws Attempted

Season	2 vs. Georgia (11-24-17)
	2 vs. Sacramento State (11-23-17
Career	12 vs. UC Irvine (11-16-16)
Steals	
Season	2 vs. McNeese (11-17-17)
Career	2 vs. McNeese (11-17-17)
	2 vs. UC Irvine (11-16-16)

7)

Blocked Shots

Distinua	Unit is
Season	3 vs. McNeese (11-17-17)
Career	4 vs. San Diego State (11-21-16)
	4 vs. South Dakota State (11-11-16)

Minutes Played

Season	20 vs. Georgia (11-24-17)
	20 vs. McNeese (11-17-17)
Career	34 vs. UC Irvine (11-16-16)

45 • KAMERON ROOKS CENTER • 7-1 • 266 • SENIOR - TR

SAN MARCOS, CALIF. (CALIFORNIA)

Quick Hits

- * Is a 54.6-percent shooter for his career.
- * Has previously played against four teams (Arizona State, Fresno State, Nevada, Wyoming) on this season's schedule.
- * Aveaging 6.2 rebounds over his last five games.

Season Highlights

- * Had four points and one blocked shot in his SDSU debut vs. San Diego Christian (11-10-17).
- * Pulled down seven rebounds, including four on the offensive glass, blocked three shots and tied his career high with two steals vs. McNeese (11-17-17).
- * Scored four points and had five rebounds, including three offensive, vs. Eastern Illinois (11-20-17).
- * Posted six points, nine rebounds, one blocked shot and one steal in 12 minutes vs. Sacramento State (11-23-17).
- * Totaled four points, six rebounds and one assist in 20 minutes vs. Georiga (11-24-17).

	17-18	GAM	C DV	CAME CI							_
			L-DI-	GAME S	IAIIS	TICS					
GS	FG	3FG	FT	O-D-R	PF	TP	A	T0	B	s	MP
*	2-2	0-0	0-0	1-2-3	0	4	0	0	1	0	15
*	1-1	0-0	0-0	1-0-1	3	2	0	1	0	0	10
*	1-4	0-0	0-0	4-3-7	1	2	1	1	3	2	20
*	2-3	0-0	0-0	3-2-5	0	4	0	1	1	0	16
*	2-3	0-0	2-2	4-5-9	2	6	0	0	1	1	12
*	2-5	0-0	0-2	4-2-6	3	4	1	0	0	0	20
*	2-2	0-0	0-0	2-2-4	0	4	0	0	0	0	10
	* * * * * *	* 2-2 * 1-1 * 1-4 * 2-3 * 2-3 * 2-3 * 2-5	* 2-2 0-0 * 1-1 0-0 * 1-4 0-0 * 2-3 0-0 * 2-3 0-0 * 2-5 0-0	* 2-2 0.0 0.0 * 1-1 0.0 0.0 * 1-4 0.0 0.0 * 2.3 0.0 0.0 * 2.3 0.0 0.0 * 2.3 0.0 2.2 * 2.5 0.0 0.2	$\begin{array}{cccccccccccccccccccccccccccccccccccc$	* 2.2 0.0 0.0 1.2.3 0 * 1.1 0.0 0.0 1.0.1 3 * 1.4 0.0 0.0 4.37 1 * 2.3 0.0 0.0 3.2.5 0 * 2.3 0.0 2.2 4.5.9 2 * 2.5 0.0 0.2 4.2.6 3	$\begin{array}{cccccccccccccccccccccccccccccccccccc$	* 2.2 0.0 0.0 1.2.3 0 4 0 * 1.1 0.0 0.0 1.0.1 3 2 0 * 1.4 0.0 0.0 1.0.1 3 2 0 * 2.3 0.0 0.0 4.3.7 1 2 1 * 2.3 0.0 0.0 3.2.5 0 4 0 * 2.3 0.0 2.2 4.5.9 2 6 0 * 2.3 0.0 2.2 4.5.9 2 6 0 * 2.3 0.0 2.2 4.5.9 3 4 1	$\begin{array}{c ccccccccccccccccccccccccccccccccccc$	$\begin{array}{cccccccccccccccccccccccccccccccccccc$	$ \begin{array}{cccccccccccccccccccccccccccccccccccc$

MISCELLANEOUS STATS / SAN DIEGO STATE RECORD

2017-	18 Season		Career	Career
Category	Games	SDSU W/L	Games	SDSU W/L
Double-Figure Scoring	0	0-0	4	0-0
Double-Figure Rebounds	0	0-0	3	0-0
Double-Doubles	0	0-0	1	0-0
Led SDSU in Scoring	0	0-0	0	0-0
Led SDSU in Rebounding	0	0-0	0	0-0
Led SDSU in Assists	0	0-0	0	0-0
15+ Point Games	0	0-0	1	0-0
One Turnover or Less	7	5-2	59	5-2
Multiple Blocked Shots	1	1-0	17	1-0
Consecutive Games	Current	Long		
Double-Figure Scoring	0	ĩ		
With At Least 1 Blocked Shot	0	4		
With At Least 1 Assist	0	3		
One Turnover or Less	12	12		

NO RO	OKS C	AREER ST/	ATISTICS															* - Ca	alifornia
Year	G-GS	MinAvg.	FG-FGA	Pct.	3P-3PA	Pct.	FT-FTA	Pct.	OR	DR	Reb	Avg.	PF-D	AT	TO	BS	ST	Pts	Avg.
13-14*	26-0	182-7.0	12-28	.429	0-0	.000	9-17	.529	13	28	41	1.6	31-0	4	6	10	3	33	1.3
15-16*	33-10	566-17.2	47-82	.573	0-0	.000	26-46	.565	63	98	161	4.9	98-6	12	18	28	5	120	3.6
16-17*	24-10	411-17.1	41-75	.547	0-0	.000	36-60	.600	42	65	107	4.5	60-4	8	20	22	4	118	4.9
17-18	7-7	103-14.7	12-20	.600	0-0	.000	2-4	.500	19	16	35	5.0	9-0	2	3	6	3	26	3.7
Totals	90-27	1,262-14.0	112-205	.546	0-0	.000	73-127	.575	137	207	344	3.8	198-10	26	47	66	15	297	3.3





Game 1

San Diego State 91 San Diego Christian 52 Nov. 10, 2017 + San Diego, Calif. Viejas Arena + Att.: 11,285

SAN DIEGO - San Diego State opened the Brian Dutcher Era with a 91-52 victory over San Diego Christian at Viejas Arena. The game marked the first of Dutcher's head coaching career after serving as an assistant under Steve Fisher for 18 seasons.

The Dutcher-led Aztecs opened the night by scoring 14 unanswered points and were never threatened the rest of the night. SDSU kept the Hawks from reaching double digits for almost 10 minutes. A basket by Derrick Novsek gave San Diego Christian its ninth and 10th points with 10:43 left in the first half to make it a 27-10 game.

The Aztecs led at halftime, 46-24, thanks to 56.7-percent shooting. On two-point attempts alone, SDSU was connecting at a 76.2-percent clip (16-21).

The second half was more of the same from San Diego State as it made 55.6 percent from the floor and made 11 of 13 attempts from the charity stripe. Defensively, SDSU did not allow the Hawks to get to the free-throw line. For the game, San Diego Christian was 3-for-4 from the charity stripe.

SDSU had two players reach double figures in scoring, but had six others score at least six points. Malik Pope made nine of his 11 shot attempts for a game-high 20 points. Jeremy Hemsley chipped in 10 points to go with a game-high six assists.

Pope received the starting assignment and was joined by three players who had never suited up for the Aztecs in graduate transfer Kameron Rooks, junior transfer Devin Watson and true freshman Matt Mitchell. Senior Trey Kell filled out the group.

SDC	FG	3FG	FT	R	F	TP	A	TO	B	S	MP
Short*	4-7	1-2	0-0	2	3	9	1	0	0	1	17
Crankshaw*	2-4	2-3	0-0	6	3	6	3	4	1	2	29
Frederick*	4-11	2-8	0-0	1	3	10	3	3	0	1	25
Novsek*	6-16	1-6	0-0	5	1	13	4	3	0	2	36
Stanley*	0-4	0-3	0-0	1	3	0	0	0	0	0	20
Dumas	0-3	0-3	0-0	0	1	0	0	0	0	0	8
Watkins	0-3	0-0	0-0	0	0	0	1	0	0	0	11
Gonzalez	1-4	0-1	2-2	0	3	4	1	1	0	1	11
Corbett	0-1	0-1	0-0	0	1	0	0	0	0	0	6
Williams	0-0	0-0	1-2	1	1	1	1	0	0	0	7
Van Ommerin	0-4	0-3	0-0	3	0	0	1	0	0	0	11
Limon	1-2	1-2	0-0	0	1	3	0	1	0	0	4
Halloway	3-5	0-0	0-0	5	2	6	1	2	0	0	15
Team				3				1			
Totals	21-64	7-32	3-4	27	22	52	16	15	1	7	200
SDSU	FG	3FG	FT	R	F	TP	A	T0	B	S	MP
Mitchell*	1-8	0-5	4-4	8	1	6	2	3	1	2	18
Pope*	9-11	1-2	1-4	6	0	20	0	0	1	0	18
Rooks*	2-2	0-0	0-0	3	0	4	0	0	1	0	15
Watson*	2-5	0-2	4-4	2	1	8	2	2	0	3	24
Kell*	3-3	2-2	1-2	1	3	9	1	1	0	0	18
Sohikish	1-1	0-0	2-2	1	1	4	0	0	0	0	3
McDaniels	1-3	0-1	0-2	5	0	2	2	1	2	0	20
Montana	2-6	1-5	4-4	4	1	9	0	2	0	2	19
Schakel	2-5	1-4	2-2	3	3	7	0	0	0	1	15
Narain	4-4	0-0	1-1	7	0	9	1	1	0	0	19
Gill-Caesar	1-4	0-2	1-2	0	1	3	0	0	0	0	9
Hemsley	4-5	0-0	2-4	1	0	10	6	1	0	3	22
Team				3							
Totals	32-57	5-232	2-31	44	11	91	14	11	5	11	200

Halftime: San Diego State 46, San Diego Christian 24. FG%: San Diego State 56.1, San Diego Christian 32.8. 3FG%: San Diego Christian 21.9, San Diego State 21.7. FT%: San Diego Christian 75.0, San Diego State 71.0. Officials: Jeff Wooten, Wilson Holland, Ryan McDaniel. Technicals: None.



Game 2

Arizona State 90 San Diego State 68 Nov. 14, 2017 ◆ Tempe, Ariz. Wells Fargo Arena ◆ Att.: 6,640

TEMPE, Ariz. - San Diego State rallied from a 10-point first-half deficit to lead at halftime, but could not hold its advantage as Arizona State stormed back in the second half to defeat the Aztecs, 90-68, at Wells Fargo Arena.

SDSU scored the first five points of the game and enjoyed a three-point lead through the first media timeout. The tide began to turn with a De'Quon Lake layup, which led to another by Kodi Justice, but Devin Watson and Malik Pope connected for an alleyoop to help the Aztecs regain the lead at 11-10 with 13:41 left.

The Pope dunk, however, would be a blip on ASU's radar as the hosts responded by scoring nine straight points. Max Montana briefly stopped the run with a three-pointer only to have the Sun Devils score five additional points to go up, 24-14.

San Diego State then made its next nine field goal attempts to move in front, 38-32. Of the those nine buckets, three were Montana treys, giving him four in four tries. The Aztecs ultimately led at halftime, 40-34.

Things started well for SDSU out of the break as Pope banked in a three-pointer to move its advantage to nine. ASU scored seven unanswered points to get within two, but Pope answered with a dunk.

With the Aztecs up, 47-45, the Sun Devils outscored the Aztecs, 31-5, over the next 10:11, to take a 76-52 lead with 6:56 left in the game. SDSU never got closer than 18 points the rest of the way.

Trey Kell led the Aztecs with 16 points and 10 rebounds with Pope adding 14 points and eight boards. Montana finished with 15 points.

Tra Holder had 24 points for an ASU side that featured five double-figures scorers.

SDSU	FG	3FG	FT	R	F	TP	A	T0	B	S	MP
Pope*	5-10	2-4	2-3	8	3	14	0	3	1	3	25
Rooks*	1-1	0-0	0-0	1	3	2	0	1	0	0	10
Watson*	4-14	0-2	0-1	4	1	8	9	2	0	0	36
Kell*	6-14	2-3	2-2	10	1	16	4	4	1	0	33
Hemsley*	1-8	0-2	2-2	3	1	4	3	2	0	0	26
Sohikish	0-1	0-1	0-0	0	0	0	0	0	0	0	1
McDaniels	0-1	0-0	0-0	1	0	0	0	0	0	0	9
Montana	5-8	4-6	1-2	2	2	15	1	1	0	1	21
Mitchell	0-4	0-2	3-4	2	5	3	1	2	0	0	17
Schakel	1-2	0-1	0-0	3	0	2	0	0	0	0	8
Narain	2-3	0-0	0-0	1	4	4	0	0	0	0	14
Team				1							
Totals	25-66	8-21	0-14	36	20	68	18	15	2	4	200
ASU	FG	3FG	FT	R	F	TP	A	TO	B	s	MP
Shibel*	0-2	0-2	0-0	0	2	0	1	0	0	0	14
Shibel* White*				0 15	2 3	0 16		0 6	0 1	0 1	14 32
	0-2	0-2	0-0	•	-	•	1	•	•	•	
White*	0-2 5-10	0-2 0-0	0-0 6-9	15	3	16	1 1	6	1	1	32
White* Holder*	0-2 5-10 7-14	0-2 0-0 4-9	0-0 6-9 6-7	15 8	3 3	16 24	1 1 6	6 2	1 0	1 2	32 36
White* Holder* Evans II*	0-2 5-10 7-14 4-9	0-2 0-0 4-9 1-4	0-0 6-9 6-7 5-6	15 8 6	3 3 2	16 24 14	1 1 6 6	6 2 1	1 0 0	1 2 2	32 36 36
White* Holder* Evans II* Justice*	0-2 5-10 7-14 4-9 4-7	0-2 0-0 4-9 1-4 1-3	0-0 6-9 6-7 5-6 0-0	15 8 6 1	3 3 2 0	16 24 14 9	1 1 6 6 0	6 2 1 2	1 0 0 2	1 2 2 2	32 36 36 32
White* Holder* Evans II* Justice* Martin	0-2 5-10 7-14 4-9 4-7 4-12	0-2 0-0 4-9 1-4 1-3 2-7	0-0 6-9 6-7 5-6 0-0 2-2	15 8 6 1 3	3 3 2 0 2	16 24 14 9 12	1 6 6 0 3	6 2 1 2 1	1 0 0 2 0	1 2 2 2 2	32 36 36 32 33
White* Holder* Evans II* Justice* Martin Witherill	0-2 5-10 7-14 4-9 4-7 4-12 0-0	0-2 0-0 4-9 1-4 1-3 2-7 0-0	0-0 6-9 6-7 5-6 0-0 2-2 0-0	15 8 6 1 3 1	3 3 2 0 2 0	16 24 14 9 12 0	1 6 6 0 3 0	6 2 1 2 1 0	1 0 2 0 0	1 2 2 2 2 0	32 36 36 32 33 1
White* Holder* Evans II* Justice* Martin Witherill Fogerty	0-2 5-10 7-14 4-9 4-7 4-12 0-0 0-0	0-2 0-0 4-9 1-4 1-3 2-7 0-0 0-0	0-0 6-9 5-6 0-0 2-2 0-0 0-0	15 8 6 1 3 1 0	3 3 2 0 2 0 0 0	16 24 14 9 12 0 0	1 6 6 0 3 0 0	6 2 1 2 1 0 0	1 0 2 0 0 0	1 2 2 2 2 0 0	32 36 36 32 33 1 1

Halftime: San Diego State 40, Arizona State 34. FG%: Arizona State 50.8, San Diego State 37.9. 3FG%: San Diego State 38.1, Arizona State 32.0. FT%: Arizona State 80.0, San Diego State 71.4. Officials: Randy McCall, David Hall, Eric Curry. Technicals: None.



Game 3

San Diego State 83 McNeese 52 Nov. 17, 2017 + San Diego, Calif. Viejas Arena + Att.: 10,702

SAN DIEGO - San Diego State bounced back from its first loss of the season and handled McNeese, 83-52, at Viejas Arena.

The Aztecs scored the first nine points of the game and never looked back, leading from wire-to-wire. The Cowboys, however, made it somewhat of a game shortly after SDSU's ninth point, rallying to get within 13-11. From there, San Diego State put up seven unanswered points to lead by nine again.

The 7-0 run was a glimpse of what was to come the rest of the first half as it was a part of an opening-period-ending 26-8 blitz of McNeese, which trailed at halftime, 46-19. The Cowboys made just eight of their 32 attempts from the field, including a 1-for-11 effort from three-point distance in the first 20 minutes.

The second half was more of the same from the Aztecs, so much so that head coach Brian Dutcher sat all five of his starters with 10:47 left in the game. SDSU led by as many as 32 points in the final 10 minutes to cruise to the 31-point win.

Three of the Aztecs' five starters reached double figures in scoring and the group was led by Devin Watson's season-high 20 points. The junior added eight assists and just one turnover, giving him 17 assists and three miscues in his last two games.

Malik Pope chipped in 16 points and nine rebounds with Trey Kell contributing 13 points. Jeremy Hemsley and Jordan Schakel, meanwhile, scored nine and eight points, respectively, off the bench.

Quattarius Wilson had 15 points and eight rebounds to pace McNeese.

MCN	FG	3FG	FT	R	F	TP	A	TO	B	s	MP
Wilson*	7-11	0-0	1-1	8	3	15	1	3	1	1	32
Ugochukwu*	1-5	0-1	0-0	2	2	2	1	0	1	2	19
Ledoux, K.*	2-15	1-6	0-0	5	2	5	1	2	0	1	26
Harvey*	1-8	1-7	0-0	1	0	3	1	0	0	0	26
Greenwood*	2-5	1-4	4-4	4	4	9	0	1	0	0	26
Laku	2-3	0-1	0-0	1	1	4	0	0	1	1	12
Haywood	1-1	0-0	0-0	0	0	2	0	0	0	0	2
Hutchinson	0-2	0-0	0-0	1	1	0	0	0	0	1	5
Ledoux, J.	0-3	0-1	1-2	4	1	1	0	5	0	0	14
Bonnington	0-1	0-0	0-0	0	0	0	0	0	0	0	4
Hill	0-1	0-0	0-0	2	1	0	0	1	0	0	10
Henry Jr.	0-1	0-0	0-0	1	1	0	1	1	0	0	8
Brown	2-3	0-0	0-1	0	0	4	0	0	0	0	5
Owens	2-5	0-0	3-4	4	1	7	2	1	0	0	11
Team				3				2			
Totals	20-64	3-20	9-12	36	17	52	7	16	3	6	200
SDSU	FG	3FG	FT	R	F	TP	A	TO	B	S	MP
Mitchell*	1-6	0-3	0-0	3	0	2	3	1	0	0	19
Pope*	6-9	1-1	3-4	9	0	16	1	0	0	0	26
Rooks*	1-4	0-0	0-0	7	1	2	1	1	3	2	20
Watson*	8-14	1-3	3-3	4	1	20	8	1	0	1	27
Kell*	5-11	1-5	2-2	2	1	13	1	0	0	0	24
Sohikish										•	1
JOHIKISH	0-0	0-0	0-0	0	0	0	0	0	0	0	- 1
McDaniels	0-0 2-4	0-0		0 4	3	4	0 0	1	1	0	17
U U I I I I I I I I I I I I I I I I I I	2-4 3-6	0-0 2-5	0-0	4 4	3 1	4 8	•	•	1 1	0 1	17 19
McDaniels Schakel Narain	2-4 3-6 2-3	0-0 2-5 1-1	0-0 0-0 0-0 0-0 0-0	4 4 2	3	4	0	1 1 1	1 1 0	0 1 0	17 19 15
McDaniels Schakel Narain Gill-Caesar	2-4 3-6 2-3 2-5	0-0 2-5 1-1 0-2	0-0 0-0 0-0 0-0 0-0	4 4 2 3	3 1 4 1	4 8 5 4	0 0 1 1	1 1 1 1	1 1 0 0	0 1 0 1	17 19 15 11
McDaniels Schakel Narain	2-4 3-6 2-3	0-0 2-5 1-1	0-0 0-0 0-0 0-0 0-0	4 4 2 3 1	3 1 4	4 8 5	0 0 1	1 1 1	1 1 0	0 1 0	17 19 15
McDaniels Schakel Narain Gill-Caesar	2-4 3-6 2-3 2-5	0-0 2-5 1-1 0-2	0-0 0-0 0-0 0-0 0-0 2-6	4 4 2 3	3 1 4 1	4 8 5 4	0 0 1 1	1 1 1 1	1 1 0 0	0 1 0 1 0	17 19 15 11

Halftime: San Diego State 46, McNeese 19. FG%: San Diego State 49.3, McNeese 31.3. 3FG%: San Diego State 31.8, McNeese 15.0. FT%: McNeese 75.0, San Diego State 66.7. Officials: Bill Vinovich, Frank Harvey III, Rick Randall. Technicals: None.



Game 4

San Diego State 94 Eastern Illinois 63 Nov. 20, 2017 + San Diego, Calif. Viejas Arena + Att.: 9,821

SAN DIEGO - Freshman Matt Mitchell totaled 31 points on 10-14 shooting, including a 7-11 mark from three-point range as SDSU defeated Eastern Illinois, 94-63, at Viejas Arena on Monday night.

The Aztecs never trailed in the contest, and jumped out to an 18-point lead (26-8) just 9:54 into the first half. SDSU went into halftime with a 40-25 lead.

After Malik Pope nearly had a double double in the first half alone with 13 points and seven rebounds, Mitchell stole the show in the second half, recording 26 of SDSU's 54 second-half points in just 16 minutes of action.

SDSU used a 20-4 run in the second half to build a 76-45 lead with 8:25 left. During the run, Mitchell erupted for 16 points in only four and a half minutes, while the Aztecs as a team converted on seven of its eight shot attempts.

Pope finished with his first double double of the year and eighth of his career, tallying 17 points and 11 rebounds. Trey Kell and Devin Watson reached double figures with 14 and 10 points, respectively, while Kell tied his career-high with seven assists.

Mitchell's 31 points were the most by a freshman since Evan Burns scored 31 vs. New Mexico in 2003. With seven three-pointers on the night, Mitchell set a new freshman record, while his 31 points were the fourth most by any freshman in the nation this season. The seven converted three-pointers were also tied for second most nationally and the fourth most by an Aztec since 1996-97.

Eastern Illinois was led by Jajuan Starks' 17 points and seven rebounds.

EIU	FG	3FG	FT	R	F	TP	A	TO	B	S	MP
Starks*	7-10	3-4	0-0	7	2	17	1	2	2	1	31
Dama*	1-9	0-0	0-0	6	5	2	0	1	1	0	18
Jackson*	1-6	1-3	1-2	3	2	4	3	5	0	2	19
Lewis*	1-5	1-5	0-0	1	3	3	3	2	0	1	34
Goodwin*	6-14	1-5	1-1	4	1	14	1	3	0	2	26
Smith	1-6	0-5	2-2	2	2	4	4	1	0	0	23
Crossland	1-6	1-3	0-0	3	3	3	1	2	0	0	22
Chavers	4-5	1-1	2-2	3	1	11	0	0	1	0	10
Green	2-5	1-4	0-0	0	1	5	0	0	0	1	5
Price	0-0	0-0	0-0	1	1	0	0	1	0	0	3
Jones	0-0	0-0	0-0	0	0	0	0	0	0	0	2
Diallo	0-0	0-0	0-0	1	0	0	0	0	0	0	7
Team				4				1			
Totals	24-66	9-30	6-7	35	21	63	13	18	4	7	200
			• •		~ · ·				-		200
			• ·								200
SDSU	FG	3FG	FT	R	F	TP	A	<u>T0</u>	B	s	MP
SDSU Mitchell*			• ·						•		
	FG	3FG	FT	R	F	TP	A	TO	B	s	MP
Mitchell*	FG 10-14	3FG 7-11	FT 4-5	<u>R</u> 6	F	TP 31	A 3	TO 2	B	S 3	<u>MP</u> 29
Mitchell* Pope*	FG 10-14 8-14	3FG 7-11 1-1	FT 4-5 0-0	R 6 11 5 2	F 2	TP 31 17	A 3 2	TO 2 1	B 0	S 3 1	<u>MP</u> 29 30
Mitchell* Pope* Rooks*	FG 10-14 8-14 2-3	3FG 7-11 1-1 0-0	FT 4-5 0-0 0-0	R 6 11 5	F 2 1 0	TP 31 17 4	A 3 2 0	TO 2 1 1	0 1	s 3 1 0	<u>MP</u> 29 30 16
Mitchell* Pope* Rooks* Watson*	FG 10-14 8-14 2-3 2-6	3FG 7-11 1-1 0-0 1-2	FT 4-5 0-0 0-0 5-6	R 6 11 5 2	F 2 1 0 2	TP 31 17 4 10	A 3 2 0 3	TO 2 1 1 4	0 1 1 0	S 3 1 0 1	<u>MP</u> 29 30 16 26
Mitchell* Pope* Rooks* Watson* Kell*	FG 10-14 8-14 2-3 2-6 3-8	3FG 7-11 1-1 0-0 1-2 3-5	FT 4-5 0-0 0-0 5-6 5-8	R 6 11 5 2 5	F 2 1 0 2 1	TP 31 17 4 10 14	A 3 2 0 3 7	TO 2 1 1 4 2	B 0 1 1 0 0	S 3 1 0 1 0	MP 29 30 16 26 30
Mitchell* Pope* Rooks* Watson* Kell* Sohikish	FG 10-14 8-14 2-3 2-6 3-8 0-1	3FG 7-11 1-1 0-0 1-2 3-5 0-0	FT 4-5 0-0 0-0 5-6 5-8 0-0	R 6 11 5 2 5 1	F 2 1 0 2 1 0	TP 31 17 4 10 14 0	A 3 2 0 3 7 0	TO 2 1 1 4 2 0	0 1 1 0 0 0	s 3 1 0 1 0 0	MP 29 30 16 26 30 3
Mitchell* Pope* Rooks* Watson* Kell* Sohikish McDaniels	FG 10-14 8-14 2-3 2-6 3-8 0-1 1-3	3FG 7-11 1-1 0-0 1-2 3-5 0-0 0-2	FT 4-5 0-0 0-0 5-6 5-8 0-0 0-2	R 6 11 5 2 5 1 2	F 2 1 0 2 1 0 0 0	TP 31 17 4 10 14 0 2	A 3 2 0 3 7 0 0	TO 2 1 1 4 2 0 0	B 0 1 0 0 0 0	s 3 1 0 1 0 0 0	MP 29 30 16 26 30 3 10
Mitchell* Pope* Rooks* Watson* Kell* Sohikish McDaniels Schakel	FG 10-14 8-14 2-3 2-6 3-8 0-1 1-3 1-3	3FG 7-11 1-1 0-0 1-2 3-5 0-0 0-2 1-2	FT 4-5 0-0 5-6 5-8 0-0 0-2 1-2	R 6 11 5 2 5 1 2 1	F 2 1 0 2 1 0 0 1	TP 31 17 4 10 14 0 2 4	A 3 2 0 3 7 0 0 1	TO 2 1 1 4 2 0 0 0 0	B 0 1 1 0 0 0 1 0	S 3 1 0 1 0 0 0 0 0	MP 29 30 16 26 30 3 10 20
Mitchell* Pope* Rooks* Watson* Kell* Sohikish McDaniels Schakel Narain	FG 10-14 8-14 2-3 2-6 3-8 0-1 1-3 1-3 3-3	3FG 7-11 1-1 0-0 1-2 3-5 0-0 0-2 1-2 0-0	FT 4-5 0-0 5-6 5-8 0-0 0-2 1-2 1-2	R 6 11 5 2 5 1 2 1 1	F 2 1 0 2 1 0 0 1 2	TP 31 17 4 10 14 0 2 4 7	A 3 2 0 3 7 0 0 0 1 0	TO 2 1 1 4 2 0 0 0 0 0 0	B 0 1 0 0 0 0 1 0 0	S 3 1 0 1 0 0 0 0 0 0	MP 29 30 16 26 30 3 10 20 11
Mitchell* Pope* Rooks* Watson* Kell* Sohikish McDaniels Schakel Narain Gill-Caesar	FG 10-14 8-14 2-3 2-6 3-8 0-1 1-3 1-3 3-3 0-0	3FG 7-11 1-1 0-0 1-2 3-5 0-0 0-2 1-2 0-0 0-0 0-0	FT 4-5 0-0 0-0 5-6 5-8 0-0 0-2 1-2 1-2 1-2 0-0	R 6 11 5 2 5 1 2 1 1 0	F 2 1 0 2 1 0 0 1 2 0	TP 31 17 4 10 14 0 2 4 7 0	A 3 2 0 3 7 0 0 0 1 0 1	TO 2 1 1 4 2 0 0 0 0 0 0 0	B 0 1 1 0 0 0 1 0 0 0 0	s 3 1 0 1 0 0 0 0 0 0 0 0	MP 29 30 16 26 30 10 20 11 5

Halftime: San Diego State 40, Eastern Illinois 25. FG%: San Diego State 52.5, Eastern Illinois 36.4. **3FG%:** San Diego State 52.0, Eastern Illinois 30.0. FT%: Eastern Illinois 85.7, San Diego State 65.4. **Officials:** Michael Irving, Glen Mayberry, Brent Meaux. **Technicals:** None.



Game 5

San Diego State 89 Sacramento State 52 Nov. 23, 2017 + Fullerton, Calif. Titan Gym + Att.: 2,131

FULLERTON, Calif. - San Diego State led Sacramento State, 12-0, before the game was three minutes old and cruised to victory in the quarterfinal round of the Wooden Legacy, 89-52, at Titan Gym on the campus of Cal State Fullerton.

The Hornets committed three turnovers and missed both of their shots, each of which were three-point attempts, and the Aztecs made five of their first six shots to race out to the 12-0 lead.

Both teams went scoreless for the next 1:42 before Sacramento State snapped its scoreless streak with a Izayah Mauriohooho-Le'afa free throw with 15:24 left. SDSU ended up closing the half on a 37-13 run to take a 49-14 lead at halftime.

In the first half, San Diego State limited Sacramento State to 23.1-percent shooting, including an 0-for-13 effort from behind the three-point arc. The Aztecs, meanwhile, knocked down seven three-pointers and were 12-of-15 from the charity stripe.

When action resumed, SDSU grew its lead to 47 points, leading 65-18, with 15:12 to play. Soon thereafter, all of the Aztecs' starters were out of the game.

The Hornets nearly outscored San Diego State in the second half, putting up 40 points and allowing 38 to the Aztecs. Despite the nearly equal half, SDSU never let the Hornets get closer than 37 points.

Devin Watson led the Aztecs with 12 points and Jalen McDaniels grabbed a career-high 13 rebounds. Kell and Matt Mitchell each had 11 points and Jeremy Hemsley added 10.

SDSU	FG	3FG	FT	R	F	TP	A	T0	B	S	MP
Mitchell*	3-8	2-6	3-4	3	1	11	1	1	0	0	20
Pope*	3-5	1-1	0-1	5	2	7	2	0	0	1	16
Rooks*	2-3	0-0	2-2	9	2	6	0	0	1	1	12
Watson*	4-9	2-6	2-2	1	1	12	2	1	0	3	23
Kell*	4-6	1-1	2-2	0	2	11	2	2	0	0	14
Sohikish	1-1	0-0	0-0	0	0	2	1	1	0	1	6
McDaniels	2-7	0-1	4-4	13	4	8	0	2	0	0	28
Schakel	2-7	1-4	0-0	4	1	5	1	1	0	0	23
Narain	3-5	0-1	2-4	2	3	8	0	4	0	1	24
Gill-Caesar	2-5	2-3	3-4	5	1	9	1	5	0	1	18
Hemsley	3-5	1-2	3-4	3	4	10	3	3	0	1	16
Team				5							
Totals	29-61	0-25	21-27	50	21	89	13	20	1	9	200
SSU	FG	3FG	FT	R	F	TP	A	TO	B	S	MP
<u>SSU</u> Strings*	FG 3-10	0-5	FT 4-5	R 7	F	10	2	2	1	S 0	28
Strings* Patton*		0-5 0-0	4-5 1-4	7 4	1	10 5	2	2	1	0 0	28 19
Strings* Patton* M. Le'afa*	3-10 2-4 1-6	0-5 0-0 0-2	4-5 1-4 1-2	7 4 1	1	10 5 3	2 0 2	2 3 4	1	0	28 19 22
Strings* Patton* M. Le'afa* Hicks*	3-10 2-4 1-6 2-5	0-5 0-0 0-2 2-5	4-5 1-4 1-2 2-3	7 4 1 0	1 1 3 4	10 5 3 8	2 0 2 2	2 3 4 2	1	0 0 1 1	28 19 22 20
Strings* Patton* M. Le'afa* Hicks* Tolbert*	3-10 2-4 1-6 2-5 2-9	0-5 0-0 0-2 2-5 0-2	4-5 1-4 1-2	7 4 1 0 2	1 1 3 4 5	10 5 3 8 4	2 0 2	2 3 4 2 4	1 2 0	0 0 1	28 19 22
Strings* Patton* M. Le'afa* Hicks* Tolbert* Jacobs	3-10 2-4 1-6 2-5 2-9 0-1	0-5 0-0 0-2 2-5 0-2 0-0	4-5 1-4 1-2 2-3	7 4 1 0 2 2	1 1 3 4 5 2	10 5 3 8 4 0	2 0 2 2 2 1	2 3 4 2 4 2	1 2 0 0	0 0 1 1	28 19 22 20 22 14
Strings* Patton* M. Le'afa* Hicks* Tolbert* Jacobs Wu	3-10 2-4 1-6 2-5 2-9	0-5 0-0 0-2 2-5 0-2 0-2 0-0 1-5	4-5 1-4 1-2 2-3 0-1	7 4 1 0 2 2 2	1 1 3 4 5 2 1	10 5 3 8 4	2 0 2 2 2 1 2	2 3 4 2 4	1 2 0 0 0 0 0 0	0 0 1 1 1	28 19 22 20 22 14 29
Strings* Patton* M. Le'afa* Hicks* Tolbert* Jacobs Wu Wright	3-10 2-4 1-6 2-5 2-9 0-1 3-8 2-2	0-5 0-0 0-2 2-5 0-2 0-0 1-5 2-2	4-5 1-4 1-2 2-3 0-1 0-0	7 4 1 0 2 2 2 1	1 1 3 4 5 2 1 0	10 5 3 8 4 0 7 6	2 0 2 2 2 1	2 3 4 2 4 2	1 2 0 0 0 0	0 0 1 1 1 0 0 0	28 19 22 20 22 14 29 3
Strings* Patton* M. Le'afa* Hicks* Tolbert* Jacobs Wu	3-10 2-4 1-6 2-5 2-9 0-1 3-8	0-5 0-0 0-2 2-5 0-2 0-2 0-0 1-5	4-5 1-4 1-2 2-3 0-1 0-0 0-0	7 4 1 0 2 2 2	1 1 3 4 5 2 1	10 5 3 8 4 0 7	2 0 2 2 2 1 2	2 3 4 2 4 2 4 2 0	1 2 0 0 0 0 0 0	0 0 1 1 0 0	28 19 22 20 22 14 29
Strings* Patton* M. Le'afa* Hicks* Tolbert* Jacobs Wu Wright	3-10 2-4 1-6 2-5 2-9 0-1 3-8 2-2 1-1 1-2	0-5 0-0 0-2 2-5 0-2 0-0 1-5 2-2 0-0 0-0	4-5 1-4 1-2 2-3 0-1 0-0 0-0 0-0 0-0 0-0 0-3	7 4 1 2 2 2 1 1 2	1 1 3 4 5 2 1 0 3 4	10 5 3 8 4 0 7 6 2 2	2 0 2 2 2 1 2 0	2 3 4 2 4 2 0 1 1 1	1 2 0 0 0 0 0 0 0	0 0 1 1 0 0 0 1 0	28 19 22 20 22 14 29 3 12 15
Strings* Patton* M. Le'afa* Hicks* Tolbert* Jacobs Wu Wright Fowler	3-10 2-4 1-6 2-5 2-9 0-1 3-8 2-2 1-1	0-5 0-0 0-2 2-5 0-2 0-0 1-5 2-2 0-0 0-0 1-2	4-5 1-4 1-2 2-3 0-1 0-0 0-0 0-0 0-0 0-0	7 4 1 0 2 2 2 1 1 2 1	1 1 3 4 5 2 1 0 3	10 5 3 8 4 0 7 6 2 2 3	2 0 2 2 2 2 2 1 2 0 0 0 0 0	2 3 4 2 4 2 4 2 0 1 1 1 2	1 2 0 0 0 0 0 0 0 0	0 0 1 1 0 0 0 1 0	28 19 22 20 22 14 29 3 12 15 8
Strings* Patton* M. Le'afa* Hicks* Tolbert* Jacobs Wu Wright Fowler Martin	3-10 2-4 1-6 2-5 2-9 0-1 3-8 2-2 1-1 1-2	0-5 0-0 0-2 2-5 0-2 0-0 1-5 2-2 0-0 0-0	4-5 1-4 1-2 2-3 0-1 0-0 0-0 0-0 0-0 0-0 0-3	7 4 1 0 2 2 2 2 1 1 2 1 1	1 1 3 4 5 2 1 0 3 4	10 5 3 8 4 0 7 6 2 2	2 0 2 2 2 1 2 0 0 0	2 3 4 2 4 2 0 1 1 1	1 2 0 0 0 0 0 0 0 0 0 0 0	0 0 1 1 0 0 0 1 0	28 19 22 20 22 14 29 3 12 15
Strings* Patton* M. Le'afa* Hicks* Tolbert* Jacobs Wu Wright Fowler Martin Perez	3-10 2-4 1-6 2-5 2-9 0-1 3-8 2-2 1-1 1-2 1-3	0-5 0-0 0-2 2-5 0-2 0-0 1-5 2-2 0-0 0-0 1-2 00	4-5 1-4 1-2 2-3 0-1 0-0 0-0 0-0 0-0 0-0 0-3 0-0	7 4 1 0 2 2 2 1 1 2 1	1 1 3 4 5 2 1 0 3 4 0	10 5 3 8 4 0 7 6 2 2 3	2 0 2 2 2 2 2 1 2 0 0 0 0 0	2 3 4 2 4 2 4 2 0 1 1 1 2	1 2 0 0 0 0 0 0 0 0 0 0 0 0	0 0 1 1 0 0 0 1 0 1 0	28 19 22 20 22 14 29 3 12 15 8

Halftime: San Diego State 49, Sacramento State 14. FG%: San Diego State 47.5, Sacramento State 35.8. 3FG%: San Diego State 40.0, Sacramento State 26.1. FT%: San Diego State 77.8, Sacramento State 44.4. Officials: Mike Scyphers, Ed Crenshaw, Rick Batsell. Technicals: None.



Game 6

San Diego State 75 Georgia 68 Nov. 24, 2017 + Fullerton, Calif. Titan Gym + Att.: 2,513

FULLERTON, Calif. - San Diego State rallied from a 12-point firsthalf deficit and defeated Georgia, 75-68, in the semifinals of the Wooden Legacy.

The Aztecs won by doing the little things, such as outrebounding the Bulldogs, 48-44, taking and making more free throws, and committing a season-low five turnovers. All of that, however, was not present during an opening-game run that saw Georgia jump out to a 16-4 lead nearly eight minutes into the game.

The Bulldogs led 6-0 before Trey Kell ended SDSU's 0-for-8 start from the field to begin the contest. On the Aztecs' second possession following the Kell bucket, Malik Pope was issued a foul and then a technical, giving him three personal fouls with 15:11 left. He did not return until the second half.

SDSU, meanwhile, plugged away without its leading scorer and rebounder, and went on a 7-0 run to get within five points. Georgia, however, answered with back-to-back threes to push its lead back to double figures.

The Aztecs later went on an 18-3 run to take a 31-27 lead with four minutes to go and eventually went into halftime down, 34-33.

The second half was a back-and-forth affair and the score was tied at 61 with 5:12 remaining after Matt Mitchell made two free throws. Georgia moved ahead, 64-63, on a trey by William Jackson II, but the Aztecs responded with a Pope tip-in and a Mitchell three. The four points were part of a larger 13-3 run that put SDSU ahead by eight in a game it won by seven.

Devin Watson had a team-high 16 points, Kell turned in 13 points and a game-high nine rebounds, and Mitchell finished with 13 points. Jalen McDaniels added a career-high 11 points and eight rebounds.

UGA	FG	3FG	FT	R	F	TP	A	TO	B	S	MP
Maten*	4-15	1-5	8-8	7	3	17	0	5	1	2	32
Wilridge*	1-2	0-1	0-0	1	2	2	1	0	1	1	10
Hammonds*	1-5	0-2	0-0	5	2	2	0	1	0	0	20
Ogbeide*	2-6	0-0	3-4	7	3	7	2	0	0	0	17
Jackson II*	6-13	4-7	1-2	3	2	17	4	0	1	0	34
Harris	0-0	0-0	0-0	1	1	0	1	1	0	0	2
Parker	2-3	1-2	0-0	3	2	5	0	0	0	0	18
Crump	3-7	1-5	0-0	1	3	7	1	2	0	0	23
Diatta	0-1	0-0	0-0	3	1	0	1	1	0	0	12
Hightower	2-4	0-0	0-0	3	1	4	2	0	0	0	8
Claxton	3-7	1-2	0-3	7	2	7	0	2	3	0	24
Team				3							
Totals	24-63	8-241	2-17	44	22	68	12	12	6	3	200
SDSU	FG	3FG	FT	R	F	TP	A	TO	B	S	MP
Mitchell*	4-11	1-5	4-4	2	3	13	0	2	0	0	27
Pope*	4-12	0-2	1-2	7	4	9	1	1	2	0	19
Rooks*	2-5	0-0	0-2	6	3	4	1	0	0	0	20
Watson*	5-12	1-4	5-5	4	0	16	4	1	0	0	36
Kell*	5-17	0-4	3-4	9	0	13	5	0	0	1	38
McDaniels	2-6	0-0	7-8	8	2	11	0	0	0	1	26
Schakel	1-2	1-2	0-0	3	3	3	1	1	0	0	15
Narain	0-0	0-0	0-0	0	0	0	0	0	0	0	1
Hemsley	2-8	0-2	2-2	1	1	6	0	0	0	0	18
Team				8							
Totals	25-73	3-192	22-27	48	16	75	12	5	2	2	200

Halftime: Georgia 34, San Diego State 33. FG%: Georgia 38.1, San Diego State 34.2. 3FG%: Georgia 33.3, San Diego State 15.8. FT%: San Diego State 81.5, Georgia 70.6. Officials: Mike Greenstein, Chance Moore, Ken Ditty. Technicals: Georgia - Maten, San Diego State - Pope.

2017-18 GAME RECAPS



Game 7

Washington State 93 San Diego State 86 Nov. 26, 2017 * Fullerton, Calif. Titan Gym * Att.: 1,733

FULLERTON, Calif. - San Diego State fell short in its bid for a second Wooden Legacy championship, dropping a 93-86 decision in the title game to Washington State.

The Aztecs took a 73-64 lead after Matt Mitchell knocked down a three-pointer with 8:25 left in the second half, but the advantage soon evaporated. An 11-2 Cougar run buoyed by a trio of three-pointers, including a pair from Viont'e Daniels, leveled the score at 75.

The game was tied twice more, but only briefly, as Malachi Flynn made his first free throw to make it 79-79 and then converted the second with 3:58 to play. From there, Washington State scored five straight points to move ahead by six.

The Aztecs got to within three points on two different occasions in the final 1:23 only to have WSU answer with two points of its own each time to end the threat.

The first-half was a see-saw battle with Washington State taking threes on every other shot. Of WSU's 30 field-goal attempts, 16 were from behind the arc. Its effort, however, helped it take a 46-43 lead at halftime after it connected on eight treys.

As for the Aztecs, they struggled to shoot the three, making eight for the game, with six coming in the first half. Half of their threes came from SDSU's starting backcourt of Devin Watson and Trey Kell as both made a pair en route to 23 and 19 points, respectively. Watson added six assists and Kell had four steals.

San Diego State, however, suffered a pair of big blows, losing leading scorer and rebounder Malik Pope, and Kell to ankle injuries. Pope played 14 first-half minutes and was unavailable in the second. Kell, meanwhile, suffered his injury with 6:38 left in the game before returning with 3:58 to go. The Aztecs were up by five when Kell left the game and wereP down one when he returned.

WSU	FG	3FG	FT	R	F	TP	A	TO	B	S	MP
Franks*	6-13	3-5	7-7	5	1	22	2	1	0	0	31
Bernstine*	4-6	0-0	0-0	6	1	8	1	2	1	0	17
Daniels*	2-3	2-3	2-2	4	4	8	3	1	0	1	35
Acquaah*	1-6	0-3	0-0	2	5	2	6	4	0	1	28
Flynn*	7-16	6-11	4-4	5	0	24	6	1	0	0	36
Pollard	6-8	0-0	4-4	3	2	16	1	1	0	0	21
Chidom	2-7	1-3	2-2	3	2	7	2	0	0	3	12
Skaggs	1-2	1-2	2-2	3	2	5	0	2	0	1	16
Hinson	0-1	0-1	1-4	2	0	1	0	1	0	0	4
Team				2							
Totals	29-621	3-282	2-25	35	17	93	21	13	1	6	200
SDSU	FG	3FG	FT	R	F	TP	A	то	B	s	MP
<u>SDSU</u> Mitchell*	FG 3-10	3FG 2-6	FT 4-6	<u>R</u> 9	F 4	TP 12	A 1	TO 5	B	S	<u>MP</u> 28
	-										
Mitchell*	3-10	2-6	4-6	9	4	12	1	5	0	1	28
Mitchell* Pope*	3-10 2-3	2-6 0-0	4-6 0-0	9 1	4 2	12 4	1 0	5 0	0 1	1 0	28 14
Mitchell* Pope* Rooks*	3-10 2-3 2-2	2-6 0-0 0-0	4-6 0-0 0-0	9 1 4	4 2 0	12 4 4	1 0 0	5 0 0	0 1 0	1 0 0	28 14 10
Mitchell* Pope* Rooks* Watson*	3-10 2-3 2-2 8-20	2-6 0-0 0-0 2-7	4-6 0-0 0-0 5-8	9 1 4 4	4 2 0 4	12 4 4 23	1 0 0 6	5 0 0 1	0 1 0 0	1 0 0 1	28 14 10 37
Mitchell* Pope* Rooks* Watson* Kell*	3-10 2-3 2-2 8-20 7-16	2-6 0-0 0-0 2-7 2-6	4-6 0-0 0-0 5-8 3-5	9 1 4 4 5	4 2 0 4 2	12 4 4 23 19	1 0 0 6 3	5 0 0 1 2	0 1 0 0 1	1 0 0 1 4	28 14 10 37 35
Mitchell* Pope* Rooks* Watson* Kell* McDaniels	3-10 2-3 2-2 8-20 7-16 1-2	2-6 0-0 0-0 2-7 2-6 0-1	4-6 0-0 0-0 5-8 3-5 0-0	9 1 4 4 5 1	4 2 0 4 2 2	12 4 23 19 2	1 0 6 3 0	5 0 1 2 1	0 1 0 0 1 0	1 0 0 1 4 0	28 14 10 37 35 14
Mitchell* Pope* Rooks* Watson* Kell* McDaniels Schakel	3-10 2-3 2-2 8-20 7-16 1-2 2-4	2-6 0-0 2-7 2-6 0-1 2-4	4-6 0-0 5-8 3-5 0-0 0-0	9 1 4 5 1 7	4 2 0 4 2 2 3	12 4 23 19 2 6	1 0 6 3 0 2	5 0 1 2 1 2	0 1 0 1 0 0	1 0 1 4 0 1	28 14 10 37 35 14 26
Mitchell* Pope* Rooks* Watson* Kell* McDaniels Schakel Narain	3-10 2-3 2-2 8-20 7-16 1-2 2-4 5-6	2-6 0-0 2-7 2-6 0-1 2-4 0-1	4-6 0-0 5-8 3-5 0-0 0-0 0-1	9 1 4 5 1 7 7	4 2 0 4 2 2 3 4	12 4 23 19 2 6 10	1 0 6 3 0 2 0	5 0 1 2 1 2 1	0 1 0 1 0 0 1	1 0 1 4 0 1 0	28 14 10 37 35 14 26 18

Halftime: Washington State 46, San Diego State 43. FG%: Washington State 46.8, San Diego State 44.6. **3FG%**: Washington State 46.4, San Diego State 26.7. FT%: Washington State 88.0, San Diego State 60.0. Officials: Mike Greenstein, Mike Scyphers, Michael Irving. Technicals: None.

SAN DIEGO STATE SCHEDULE/RESULTS

Record: 5-2 (Home: 3-0, Away: 0-1, Neutral: 2-1) Mountain West: 0-0 (Home: 0-0, Away: 0-0)

	SDSU								San Diego State High		
Date	NR	Opponent	SDSU R	lesult	W-L	Record	MW	Scorer	Rebounder	Assists	Attendance
Nov. 10		SAN DIEGO CHRISTIAN	W	91-52	W1	1-0		Pope - 20	Mitchell - 8	Hemsley - 6	11,285
Nov. 14		at Arizona State	L	68-90	LI	1-1		Kell - 16	Kell - 10	Watson - 9	6,640
Nov. 17		MCNEESE	W	83-52	W1	2-1		Watson - 20	Pope - 9	Watson - 8	10,702
Nov. 20		EASTERN ILLINOIS	W	94-63	W2	3-1		Mitchell - 31	Pope - 11	Kell - 7	9,821
Nov. 23		vs. Sacramento State#	W	89-52	W3	4-1		Watson - 12	McDaniels - 13	Hemsley - 3	2,131
Nov. 24		vs. [/rv] Georgia#	W	75-68	W4	5-1		Watson - 16	Kell - 9	Kell - 5	2,513
Nov. 26		vs. Washington State#	L	86-93	L1	5-2		Watson - 23	Mitchell - 9	Watson - 6	1,733
Nov. 30		at San Diego									
Dec. 3		BRADLEY									
Dec. 9		CALIFORNIA									
Dec. 21		GONZAGA									
Dec. 27		at Wyoming*									
Dec. 30		UTAH STATE*									
Jan. 2		at Colorado State*									
Jan. 9		SAN JOSÉ STATE*									
Jan. 13		at Boise State*									
Jan. 17		FRESNO STATE*									
Jan. 20		at New Mexico*									
Jan. 24		COLORADO STATE*									
Jan. 27		at UNLV*									
Feb. 3		AIR FORCE*									
Feb. 6		at Fresno State*									
Feb. 10		at Nevada*									
Feb. 14		WYOMING*									
Feb. 17		UNLV*									
Feb. 21		at Air Force*									
Feb. 24		at San José State*									
Feb. 27		BOISE STATE*									
March 3		NEVADA*									

Caps denotes home game. # - Wooden Legacy (Titan Gym; Fullerton, Calif.). * – Mountain West Game. ` - Mountain West Men's Basketball Championship (Thomas & Mack Center; Las Vegas, Nevada). c - Capacity crowd. SDSU NR - San Diego State national ranking (Associated Press and USA Today coaches polls at game time). Time to the right of opponent name indicates time remaining on a game-winning shot.

Record/Attendance Summary

,															
	G	W-L	Total	Average	High										
Home	3	3-0	31,808	10,602	11,285										
Mountain West															
Away	1	0-1	6,640	6,640	6,640										
Mountain West															
Neutral	3	2-1	6,377	2,126	2,513										
Total	7	5-2	44,825	6,404	11,285										
Mountain West															
Win/Loss Margin		<i>,</i> -	0 10	11 10 10	14 15	1/ 10	00	00 0	4 05	21	20	97	.9	đ	.10

	1	2	3	4	5	6	7	9	10	11	12	13	14	15	16	19	20	22	24	25	31	39	37	=	<3	=<5	=<10	
Win							1														2	1	1				1	
Loss							1											1									1	

SEASON STATS

							TOTA	L		3-PT	S					REBO	UNDS									
No.	Player	GP	GS	Min	Avg	FG	FGA	Pct	3FG	FGA	Pct	FT	FTA	Pct	Off	Def	Tot	Avg	PF	FO	Α	TO	Blk	Stl	Pts	Avg
00	WATSON, Devin	7	7	209	29.9	33	80	.413	7	26	.269	24	29	.828	4	17	21	3.0	10	0	34	12	0	9	97	13.9
03	KELL, Trey	7	7	192	27.4	33	75	.440	11	26	.423	18	25	.720	6	26	32	4.6	10	0	23	11	2	5	95	13.6
21	POPE, Malik	7	7	148	21.1	37	64	.578	6	11	.545	7	14	.500	12	35	47	6.7	12	0	6	5	6	5	87	12.4
11	MITCHELL, Matt	7	6	158	22.6	22	61	.361	12	38	.316	22	27	.815	7	26	33	4.7	16	1	11	16	1	6	78	11.1
42	HEMSLEY, Jeremy	7	1	141	20.1	18	48	.375	2	15	.133	12	19	.632	2	15	17	2.4	9	0	22	11	2	6	50	7.1
24	NARAIN, Nolan	7	0	102	14.6	19	24	.792	1	3	.333	4	8	.500	13	7	20	2.9	17	0	2	7	1	1	43	6.1
20	SCHAKEL, Jordan	7	0	126	18.0	12	29	.414	8	22	.364	3	4	.750	4	21	25	3.6	12	0	5	5	1	3	35	5.0
05	MCDANIELS, Jalen	7	0	124	17.7	9	26	.346	0	5	.000	11	16	.688	8	26	34	4.9	11	0	2	5	4	1	29	4.1
45	ROOKS, Kameron	7	7	103	14.7	12	20	.600	0	0	.000	2	4	.500	19	16	35	5.0	9	0	2	3	6	3	26	3.7
10	MONTANA, Max	2	0	40	20.0	7	14	.500	5	11	.455	5	6	.833	1	5	6	3.0	3	0	1	3	0	3	24	12.0
31	GILL-CAESAR, Montaqu	4	0	43	10.8	5	14	.357	2	7	.286	4	6	.667	2	6	8	2.0	3	0	3	6	0	2	16	4.0
04	SOHIKISH, Michael	5	0	14	2.8	2	4	.500	0	1	.000	2	2	1.000	0	2	2	0.4	1	0	1	1	0	1	6	1.2
	TEAM														19	6	25	3.6	0			0			0	
SAN	DIEGO STATE	7				209	459	.455	54	165	.327	114	160	.713	97	208	305	43.6	113	1	112	85	23	45	586	83.7
OPPO	DNENTS	7				168	433	.388	54	182	.297	80	108	.741	66	179	245	35.0	141	-	98	108	23	43	470	67.1
			1.00	2nd	от	201	Total																			

Record: 5-2 (Home: 3-0, Away: 0-1, Neutral: 2-1)

SCORE BY PERIODS: 1 st 2nd OT 20T Total SAN DIEGO STATE 297 289 586 **OPPONENTS** 196 274 470

Mountain West: 0-0 (Home: 0-0, Away: 0-0)

HOME/AWAY STATS

TOTAL 3-PTS REBOUNDS No. Player GP GS Min Avg FG FGA Pct 3FG FGA Pct FT FTA Pct Off Def Tot Avg PF FO A TO Blk Stl Pts Avg POPE, Malik 24.7 .676 .750 .500 8.7 17.7 MITCHELL, Matt .889 22.0 .429 .368 5.7 13.0 12.7 WATSON, Devin 25.7 .286 .480 .923 2.7 KELL, Trey 24.0 .500 .500 .667 2.7 12.0 HEMSLEY, Jeremy 63 21.0 8.0 .563 .250 .455 2.3 NARAIN, Nolan .900 7.0 15.0 1.000 .667 3.3 SCHAKEL, Jordan 18.0 .429 .364 .750 2.7 6.3 ROOKS, Kameron 17.0 .556 .000 .000 5.0 3.3 MONTANA, Max .333 1.000 9.0 19.0 .200 4.0 MCDANIELS, Jalen 47 15.7 .400 .000 .000 3.7 2.7 GILL-CAESAR, Montaqu 8.3 .333 .000 .500 1.0 2.3 SOHIKISH, Michael 2.3 .500 .000 1.000 0.7 1.3 TEAM 2.7 SAN DIEGO STATE .524 .357 .681 94 127 42.3 23 268 89.3 **OPPONENTS** .335 .232 .783 98 32.7 20 167 55.7 -

SCORE BY PERIODS:	1 st	2nd	OT	2 0 T	Total
SAN DIEGO STATE	132	136			268
OPPONENTS	68	99			167

Road,	/Neutra	l: 2-2	(Away:	0-1,	Neutra	l: 2-1)	
-------	---------	--------	--------	------	--------	---------	--

							TOTAL			3-PT	5					REBO	UNDS									
No.	Player	GP	GS	Min	Avg	FG	FGA	Pct	3FG	FGA	Pct	FT	FTA	Pct	Off	Def	Tot	Avg	PF	FO	Α	TO	Blk	Stl	Pts	Avg
00	WATSON, Devin	4	4	132	33.0	21	55	.382	5	19	.263	12	16	.750	4	9	13	3.3	6	0	21	5	0	4	59	14.8
03	KELL, Trey	4	4	120	30.0	22	53	.415	5	14	.357	10	13	.769	5	19	24	6.0	5	0	14	8	2	5	59	14.8
<u>11</u>	MITCHELL, Matt	4	3	92	23.0	10	33	.303	5	19	.263	14	18	.778	5	11	16	4.0	13	1	3	10	0	1	39	9.8
21	POPE, Malik	4	4	74	18.5	14	30	.467	3	7	.429	3	6	.500	7	14	21	5.3	11	0	3	4	4	4	34	8.5
42	HEMSLEY, Jeremy	4	1	78	19.5	9	32	.281	1	11	.091	7	8	.875	1	9	10	2.5	6	0	10	6	0	1	26	6.5
24	NARAIN, Nolan	4	0	57	14.3	10	14	.714	0	2	.000	2	5	.400	7	3	10	2.5	11	0	0	5	1	1	22	5.5
05	MCDANIELS, Jalen	4	0	77	19.3	5	16	.313	0	2	.000	11	12	.917	7	16	23	5.8	8	0	0	3	0	1	21	5.3
20	SCHAKEL, Jordan	4	0	72	18.0	6	15	.400	4	11	.364	0	0	.000	3	14	17	4.3	7	0	4	4	0	1	16	4.0
45	ROOKS, Kameron	4	4	52	13.0	7	11	.636	0	0	.000	2	4	.500	11	9	20	5.0	8	0	1	1	1	1	16	4.0
10	MONTANA, Max	1	0	21	21.0	5	8	.625	4	6	.667	1	2	.500	0	2	2	2.0	2	0	1	1	0	1	15	15.0
31	GILL-CAESAR, Montaqu	1	0	18	18.0	2	5	.400	2	3	.667	3	4	.750	1	4	5	5.0	1	0	1	5	0	1	9	9.0
04	SOHIKISH, Michael	2	0	7	3.5	1	2	.500	0	1	.000	0	0	.000	0	0	0	0.0	0	0	1	1	0	1	2	1.0
	TEAM														13	4	17	4.3	0			0			0	
SAN	DIEGO STATE	4				112	274	.409	29	95	.305	65	88	.739	64	114	178	44.5	78	1	59	53	8	22	318	79.5
OPPC	ONENTS	4				103	239	.431	35	100	.350	62	85	.729	34	113	147	36.8	81	-	62	59	15	23	303	75.8

SCORE BY PERIODS:	1 st	2nd	OT	20T	Total
SAN DIEGO STATE	165	153			318
OPPONENTS	128	175			303

Home: 3-0

WIN/LOSS STATS

											Win	s: 5														
							TOTAL	L		3-PTS	5					REBC	UNDS	5								
No.	Player	GP	GS	Min	Avg	FG	FGA	Pct	3FG	FGA	Pct	FT	FTA	Pct	Off	Def	Tot	Avg	PF	FO	A	TO	Blk	Stl	Pts	Avg
21	POPE, Malik	5	5	109	21.8	30	51	.588	4	7	.571	5	11	.455	8	30	38	7.6	7	0	6	2	4	2	69	13.8
00	WATSON, Devin	5	5	136	27.2	21	46	.457	5	17	.294	19	20	.950	1	12	13	2.6	5	0	19	9	0	8	66	13.2
11	MITCHELL, Matt	5	5	113	22.6	19	47	.404	10	30	.333	15	17	.882	4	18	22	4.4	7	0	9	9	1	5	63	12.6
03	KELL, Trey	5	5	124	24.8	20	45	.444	7	17	.412	13	18	.722	3	14	17	3.4	7	0	16	5	0	1	60	12.0
42	HEMSLEY, Jeremy	5	0	97	19.4	14	29	.483	2	8	.250	10	17	.588	1	10	11	2.2	8	0	15	8	2	6	40	8.0
24	NARAIN, Nolan	5	0	70	14.0	12	15	.800	1	2	.500	4	7	.571	7	5	12	2.4	9	0	2	6	0	1	29	5.8
05	MCDANIELS, Jalen	5	0	101	20.2	8	23	.348	0	4	.000	11	16	.688	8	24	32	6.4	9	0	2	4	4	1	27	5.4
20	SCHAKEL, Jordan	5	0	92	18.4	9	23	.391	6	17	.353	3	4	.750	2	13	15	3.0	9	0	3	3	1	2	27	5.4
45	ROOKS, Kameron	5	5	83	16.6	9	17	.529	0	0	.000	2	4	.500	16	14	30	6.0	6	0	2	2	6	3	20	4.0
31	GILL-CAESAR, Montagu	4	0	43	10.8	5	14	.357	2	7	.286	4	6	.667	2	6	8	2.0	3	0	3	6	0	2	16	4.0
10	MONTANA, Max	1	0	19	19.0	2	6	.333	1	5	.200	4	4	1.000	1	3	4	4.0	1	0	0	2	0	2	9	9.0
04	SOHIKISH, Michael	4	0	13	3.3	2	3	.667	0	0	.000	2	2	1.000	0	2	2	0.5	1	0	1	1	0	1	6	1.5
	TEAM														16	5	21	4.2	0			0			0	
SAN	DIEGO STATE	5				151	319	.473	38	114	.333	92	126	.730	69	156	225	45.0	72	0	78	57	18	34	432	86.4
OPPC	ONENTS	5				108	310	.348	33	129	.256	38	58	.655	50	118	168	33.6	107	-	59	83	17	28	287	57.4

SCORE BY PERIODS:	l st	2nd	OT	20T	Total
SAN DIEGO STATE	214	218			432
OPPONENTS	116	171			287

Losses: 2

							TOTAI	L		3-PTS	5					REBO	UNDS									
No.	Player	GP	GS	Min	Avg	FG	FGA	Pct	3FG	FGA	Pct	FT	FTA	Pct	Off	Def	Tot	Avg	PF	FO	Α	TO	Blk	Stl	Pts	Avg
03	KELL, Trey	2	2	68	34.0	13	30	.433	4	9	.444	5	7	.714	3	12	15	7.5	3	0	7	6	2	4	35	17.5
00	WATSON, Devin	2	2	73	36.5	12	34	.353	2	9	.222	5	9	.556	3	5	8	4.0	5	0	15	3	0	1	31	15.5
21	POPE, Malik	2	2	39	19.5	7	13	.538	2	4	.500	2	3	.667	4	5	9	4.5	5	0	0	3	2	3	18	9.0
11	MITCHELL, Matt	2	1	45	22.5	3	14	.214	2	8	.250	7	10	.700	3	8	11	5.5	9	1	2	7	0	1	15	7.5
10	MONTANA, Max	1	0	21	21.0	5	8	.625	4	6	.667	1	2	.500	0	2	2	2.0	2	0	1	1	0	1	15	15.0
24	NARAIN, Nolan	2	0	32	16.0	7	9	.778	0	1	.000	0	1	.000	6	2	8	4.0	8	0	0	1	1	0	14	7.0
42	HEMSLEY, Jeremy	2	1	44	22.0	4	19	.211	0	7	.000	2	2	1.000	1	5	6	3.0	1	0	7	3	0	0	10	5.0
20	SCHAKEL, Jordan	2	0	34	17.0	3	6	.500	2	5	.400	0	0	.000	2	8	10	5.0	3	0	2	2	0	1	8	4.0
45	ROOKS, Kameron	2	2	20	10.0	3	3	1.000	0	0	.000	0	0	.000	3	2	5	2.5	3	0	0	1	0	0	6	3.0
05	MCDANIELS, Jalen	2	0	23	11.5	1	3	.333	0	1	.000	0	0	.000	0	2	2	1.0	2	0	0	1	0	0	2	1.0
04	SOHIKISH, Michael	1	0	1	1.0	0	1	.000	0	1	.000	0	0	.000	0	0	0	0.0	0	0	0	0	0	0	0	0.0
	TEAM														3	1	4	2.0	0			0			0	
SAN I	DIEGO STATE	2				58	140	.414	16	51	.314	22	34	.647	28	52	80	40.0	41	1	34	28	5	11	154	77.0
OPPO	NENTS	2				60	123	.488	21	53	.396	42	50	.840	16	61	77	38.5	34	-	39	25	6	15	183	91.5

SCORE BY PERIODS:	1 st	2nd	OT	20T	Total	
SAN DIEGO STATE	83	71			154	
OPPONENTS	80	103			183	

TEAM GAME-BY-GAME

Opponent	Site/Date	FG-FGA	Pct	3P-3PA	Pct	FT-FTA	Pct	Off-Def	Tot	PF	AT	TO	BS	ST	1st-2nd	Pts
at SDSU San Diego Christian	H 11/10	32-57 21-64	.561 .328	5-23 7-32	.217 .219	22-31 3-4	.710 .750	11-33 8-19	44 27	11 22	14 16	11 15	5 1	11 7	46-45 24-28	91 52
SDSU	A	25-66	.379	8-21	.381	10-14	.714	10-26	36	20	18	15	2	4	40-28	68
at Arizona State at SDSU	11/14 H	31-61 33-67	.508 .493	8-25 7-22	.320 .318	20-25 10-15	.800 .667	8-34 11-31	42 42	17 15	18 18	12 8	5 6	9 5	34-56 46-37	90 83
McNeese	11/17	20-64	.475	3-20	.150	9-12	.750	12-24	36	17	7	16	3	6	19-33	52
at SDSU Eastern Illinois	H 11/20	32-61 24-66	.525 .364	13-25 9-30	.520 .300	17-26 6-7	.654 .857	11-30 12-23	41 35	9 21	21 13	13 18	4 4	7 7	40-54 25-38	94 63
SDSU	N	29-61	.475	10-25	.400	21-27	.778	18-32	50	21	13	20	1	9	49-40	89
vs. Sacramento State	11/23	19-53	.358	6-23	.261	8-18	.444	7-19	26	25	11	22	3	5	14-38	52
SDSU vs. Georgia	N 11/24	25-73 24-63	.342 .381	3-19 8-24	.158 .333	22-27 12-17	.815 .706	18-30 11-33	48 44	16 22	12 12	5 12	2 6	2 3	33-42 34-34	75 68
SDSU vs. Washington State	N 11/26	33-74 29-62	.446 .468	8-30 13-28	.267 .464	12-20 22-25	.600 .880	18-26 8-27	44 35	21 17	16 21	13 13	3 1	7 6	43-43 46-47	86 93
SDSU at San Diego	A 11/30															
at SDSU Bradley	H 12/3															
at SDSU California	H 12/9															
at SDSU Gonzaga	H 12/21															
SDSU at Wyoming	A 12/27															
at SDSU Utah State	H 12/30															
SDSU at Colorado State	A 1/2															
at SDSU San José State	H 1/9															
SDSU at Boise State	A 1/13															
at SDSU Fresno State	H 1/17															
SDSU at New Mexico	A 1/20															
at SDSU Colorado State	H 1/24															
SDSU at UNLV	H 1/27															
at SDSU Air Force	Н 2/3															
SDSU at Fresno State	A 2/6															
SDSU at Nevada	A 2/10															
at SDSU Wyoming	H 2/14															
at SDSU UNLV	H 2/17															
SDSU at Air Force	A 2/21															

TEAM GAME-BY-GAME

Opponent	Site/Date	FG-FGA	Pct	3P-3PA	Pct	FT-FTA	Pct	Off-Def	Tot	PF	AT	TO	BS	ST	1 st-2nd	Pts
SDSU San José State	A 2/24															
at SDSU Boise State	H 2/27															
at SDSU Nevada	H 3/3															

INDIVIDUAL GAME-BY-GAME (POINTS/REBS./ASTS.)

	0	2	3	4	5	10	11	20	21	24	31	42	45
	Devin	Adam	Trey	Michael	Jalen	Max	Matt	Jordan	Malik	Nolan	Montaque	Jeremy	Kameron
Opponent	Watson	Seiko	Kell	Sohikish	McDaniels	Montana	Mitchell	Schakel	Pope	Narain	Gill-Caesar	Hemsley	Rooks
SAN DIEGO CHRISTIAN	8/2/2	DND	9/1/1	4/1/0	2/5/2	9/4/0	6/8/2	7/3/0	20/6/0	9/7/1	3/0/0	10/1/6	4/3/0
at Arizona State	8/4/9	DND	16/10/4	0/0/0	0/1/0	15/2/1	3/2/1	2/3/0	14/8/0	4/1/0	CD	4/3/3	2/1/0
MCNEESE	20/4/8	DND	13/2/1	0/0/0	4/4/0	INJ	2/3/3	8/4/0	16/9/1	5/2/1	4/3/1	9/1/2	2/7/1
EASTERN ILLINOIS	10/2/3	DND	14/5/7	0/1/0	2/2/0	INJ	31/6/3	4/1/1	17/11/2	7/1/0	0/0/1	5/5/4	4/5/0
vs. Sacramento State#	12/1/2	DND	11/0/2	2/0/1	8/13/0	INJ	11/3/1	5/4/1	7/5/2	8/2/0	9/5/1	10/3/3	6/9/0
vs. Georgia#	16/4/4	DND	13/9/5	CD	11/8/0	INJ	13/2/0	3/3/1	9/7/1	0/0/0	CD	6/1/0	4/6/1
vs. Washington State#	23/4/6	DND	19/5/3	CD	2/1/0	INJ	12/9/1	6/7/2	4/1/0	10/7/0	CD	6/3/4	4/4/0
at San Diego													
BRADLEY													
CALIFORNIA													
GONZAGA													
at Wyoming*													
UTAH STATE*													
at Colorado State*													
SAN JOSÉ STATE*													
at Boise State*													
FRESNO STATE*													
at New Mexico*													
COLORADO STATE*													
at UNLV*													
AIR FORCE*													
at Fresno State*													
at Nevada*													
WYOMING*													
UNLV*													
at Air Force*													
at San José State*													
BOISE STATE*													
NEVADA*													

Red indicates players started. CD – Did Not Play-Coach's Decision. DND - Did Not Dress. DNT - Did Not Travel. INJ – Did Not Play-Injured. SUSP - Suspension. Caps denotes home game. # - Wooden Legacy (Titan Gym; Fullerton, Calif.). * – Mountain West Game. ` - Mountain West Men's Basketball Championship (Thomas & Mack Center; Las Vegas, Nevada).

STARTING LINEUPS

G/F	F	C	G	G	W-L	Record As SDSU Starter	Season	Career*
Mitchell	Роре	Rooks	Kell	Watson	5-1	Montaque Gill-Caesar		2-0
Kell	Pope	Rooks	Hemsley	Watson	0-1	Jeremy Hemsley	0-1	35-22
						Matt Mitchell	5-1	5-1
						Max Montana		5-5
						Trey Kell	5-2	62-30
						Malik Pope	5-2	28-16
						Kameron Rooks	5-2	5-2
						Devin Watson	5-2	5-2
						* Aztec career		

INDIVIDUAL SUPERLATIVES

Category	San Diego State	Opponent
Points Scored	31 - Matt Mitchell vs. Eastern Illinois (11-20-17)	24 - Malachi Flynn, Washington State (11-26-17); Tra Holder, Arizona State (11-14-17)
Field Goals	10 - Matt Mitchell vs. Eastern Illinois (11-20-17)	7 - four times
Field Goals Attempted	20 - Devin Watson vs. Washington State (11-26-17)	16 - Malachi Flynn, Washington State (11-26-17); Derrick Novsek, SD Christian (11-10-17)
Highest FG Percentage (min. 5 made)	.818 (9-11) - Malik Pope vs. San Diego Christian (11-10-17)	1.000 (7-7) - De'Quon Lake, Arizona State (11-14-17)
Highest FG Percentage (min. 10 made)	.714 (10-14) - Matt Mitchell vs. Eastern Illinois (11-20-17)	N/A
3-Point Field Goals Made	7 - Matt Mitchell vs. Eastern Illinois (11-20-17)	6 - Malachi Flynn, Washington State (11-26-17)
3-Point Field Goals Attempted	11 - Matt Mitchell vs. Easten Illinois (11-20-17)	11 - Malachi Flynn, Washington State (11-26-17)
3-Point Field Goal Percentage (min. 4 made)	.667 (4-6) - Max Montana at Arizona State (11-14-17)	.571 (4-7) - William Jackson II, Georgia (11-24-17)
3-Point Field Goal Percentage (min. 5 made)	.636 (7-11) - Matt Mitchell vs. Eastern Illinois (11-20-17)	.545 (6-11) - Malachi Flynn, Washington State (11-26-17)
Free Throws	7 - Jalen McDaniels vs. Georgia (11-24-17)	8 - Yante Maten, Georgia (11-24-17)
Free Throws Attempted	8 - Watson vs. Wash. St. (11-26); McDaniels vs. Georgia (11-24); Kell vs. EIU (11-20)	9 - Romello White, Arizona State (11-14-17)
Free Throw Percentage (min. 7 made)	.875 (7-8) - Jalen McDaniels vs. Georgia (11-24-17)	1.000 (8-8) - Yante Maten, Georgia (11-24-17); (7-7) Robert Franks, Wash. St. (11-26-17)
Free Throw Percentage (min. 10 made)	N/A	N/A
Offensive Rebounds	5 - Nolan Narain vs. Wash. St. (11-26-17); Jalen McDaniels vs. Sac State (11-23-17)	5 - Quatarrius Wilson, McNeese (11-17-17); Romello White, Arizona State (11-14-17)
Defensive Rebounds	9 - Malik Pope vs. McNeese (11-17-17)	10 - Romello White, Arizona State (11-14-17)
Total Rebounds	11 - Malik Pope vs. Eastern Illinois (11-20-17)	15 - Romello White, Arizona State (11-14-17)
Assists	9 - Devin Watson at Arizona State (11-14-17)	6 - four times
Blocked Shots	3 - Kameron Rooks vs. McNeese (11-17-17)	3 - Nicolas Claxton, Georgia (11-24-17)
Steals	4 - Trey Kell vs. Washington State (11-26-17)	3 - Arinze Chidom, Washington State (11-26-17)
Minutes Played	38 - Trey Kell vs. Georgia (11-24-17)	36 - four times

TEAM SUPERLATIVES

CDCH UK 1	CDCILL	<i>c</i> .		A
SDSU High	SDSU Low	Category	Opponent High	Opponent Low
94 vs. Eastern Illinois (11-20-17)	68 at Arizona State (11-14-17)	Points Scored	93, Washington State (11-26-17)	52, Sac St. (11-23); McNeese (11-17), SDC (11-10)
33 vs. Wash. St. (11-26-17); vs. McNeese (11-17-17)	25 vs. Georgia (11-24-17); at Arizona State (11-14-17)	Field Goals	31, Arizona State (11-14-17)	19, Sacramento State (11-23-17)
74 vs. Washington State (11-26-17)	57 vs. San Diego Christian (11-10-17)	Field Goals Attempted	66, Eastern Illinois (11-20-17)	53, Sacramento State (11-23-17)
.561 vs. San Diego Christian (11-10-17)	.342 vs. Georgia (11-24-17)	FG Percentage	.508, Arizona State (11-14-17)	.313, McNeese (11-17-17)
13 vs. Eastern Illinois (11-20-17)	3 vs. Georgia (11-24-17)	3-Point Field Goal's Made	13, Washington State (11-26-17)	3, McNeese (11-17-17)
30 vs. Washington State (11-26-17)	19 vs. Georgia (11-24-17)	3-Point Field Goals Attempted	32, San Diego Christian (11-10-17)	22, McNeese (11-17-17)
.520 vs. Eastern Illinois (11-20-17)	.158 vs. Georgia (11-24-17)	3-Point Field Goal Percentage	.464, Washington State (11-26-17)	.150, McNeese (11-17-17)
22 vs. Georgia (11-24-17); vs. SD Christian (11-10-17)	10 vs. McNeese (11-17-17), at Arizona State (11-14-17)	Free Throws Made	22, Washington State (11-26-17)	3, San Diego Christian (11-10-17)
31 vs. San Diego Christian (11-10-17)	14 at Arizona State (11-14-17)	Free Throws Attempted	25, Arizona State (11-14-17)	4, San Diego Christian (11-10-17)
.815 vs. Georgia (11-24-17)	.600 vs. Washington State (11-26-17)	Free Throw Percentage	.880, Washington State (11-26-17)	.444, Sacramento State (11-23-17)
18 vs. Wash. St. (11-26); vs. UGA (11-24); vs. Sac State (11-23) 10 at Arizona State (11-14-17)	Offensive Rebounds	12, Eastern Illinois (11-20-17), McNeese (11-17-17)	7, Sacramento State (11-23-17)
33 vs. San Diego Christian (11-10-17)	26 vs. Wash. St. (11-26-17); at Ariz. St. (11-14-17)	Defensive Rebounds	34, Arizona State (11-14-17)	19, Sac State (11-23-17); SD Christian (11-10-17)
50 vs. Sacramento State (11-23-17)	36 at Arizona State (11-14-17)	Total Rebounds	44, Georgia (11-24-17)	26, Sacramento State (11-23-17)
21 vs. Washington State (11-26); vs. Sac State (11-23)	9 vs. Eastern Illinois (11-20-17)	Fouls	25, Sacramento State (11-24-17)	17, three times
1 at Arizona State (11-14-17)	0 - six times	Fouled Out	1, four times	0, three times
21 vs. Eastern Illinois (11-20-17)	12 vs. Georgia (11-24-17)	Assists	21, Washington State (11-26-17)	7, McNeese (11-17-17)
20 vs. Sacramento State (11-23-17)	5 vs. Georgia (11-24-17)	Turnovers	22, Sacramento State (11-23-17)	12, Georgia (11-24-17); Arizona State (11-14-17)
6 vs. McNeese (11-17-17)	1 vs. Sacramento State (11-23-17)	Blocked Shots	6, Georgia (11-24-17)	1, Washington State (11-26); SD Christian (11-10)
11 vs. San Diego Christian (11-10-17)	2 vs. Georgia (11-24-17)	Steals	9, Arizona State (11-14-17)	3, Georgia (11-24-17)
54 (2nd) vs. Eastern Illinois (11-20-17)	28 (2nd) at Arizona State (11-14-17)	Points/Half	56 (2nd), Arizona State (11-14-17)	14 (1st), Sacramento State (11-23-17)
.583 (2nd) vs. Sac State (11-23); (2nd) vs. EIU (11-20)	.297 (1st) vs. Georgia (11-24-17)	FG Percentage/Half	.667 (2nd), Arizona State (11-14-17)	.231 (1st), Sacramento State (11-23-17)
4 - four times	2 vs. San Diego Christian (11-10-17)	Double-Figure Scorers	5, Arizona State (11-14-17)	1, Sac State (11-23-17); McNeese (11-17-17)
+24 vs. Sacramento State (11-23-17)	-6 at Arizona State (11-14-17)	Rebound Margin	+6, Arizona State (11-14-17)	-24, Sacramento State (11-23-17)
+35 vs. Sacramento State (11-23-17)	-6 at Arizona State (11-14-17)	Halftime Scoring Margin	+6, Arizona State (11-14-17)	-35, Sacramento State (11-23-17)

BIGGEST LEADS/TIME IN LEAD/SPECIALTY STATS

				SDSU Big	Opp Big			SDSU in	Opp in		Pa	int	Off 1	TO s	2nd	Ch.	Ben	ch
Date	Opponent	SE	SU Result	Lead	Lead	Ties	LC	Lead	Lead	Tied	SD	Орр	SD	Орр	SD	Орр	SD	Орр
Nov. 10	SAN DIEGO CHRISTIAN	W	91-52	41	0	0	0	39:45	0:00	0:15	50	20	17	12	17	1	44	14
Nov. 14	at Arizona State	L	68-90	9	26	4	5	12:45	24:55	2:20	34	42	8	13	20	12	24	27
Nov. 17	MCNEESE	W	83-52	33	0	0	0	39:17	0:00	0:43	48	24	14	9	13	18	30	18
Nov. 20	EASTERN ILLINOIS	W	94-63	33	0	0	0	39:27	0:00	0:33	34	16	25	16	11	8	23	18
Nov. 23	vs. Sacramento State#	W	89-52	47	0	0	0	39:15	0:00	0:18	30	20	26	15	8	8	42	22
Nov. 24	vs. Georgia#	W	75-68	8	12	8	15	13:42	21:10	5:08	34	18	17	2	15	9	20	23
Nov. 26	vs. Washington State#	L	86-93	9	7	12	14	20:11	14:14	5:34	42	24	11	14	18	7	24	29
Nov. 30	at San Diego																	
Dec. 3	BRADLEY																	
Dec. 9	CALIFORNIA																	
Dec. 21	GONZAGA																	
Dec. 27	at Wyoming*																	
Dec. 30	UTAH STATE*																	
Jan. 2	at Colorado State*																	
Jan. 9	SAN JOSÉ STATE*																	
Jan. 13	at Boise State*																	
Jan. 17	FRESNO STATE*																	
Jan. 20	at New Mexico*																	
Jan. 24	COLORADO STATE*																	
Jan. 27	at UNLV*																	
Feb. 3	AIR FORCE*																	
Feb. 6	at Fresno State*																	
Feb. 10	at Nevada*																	
Feb. 14	WYOMING*																	
Feb. 17	UNLV*																	
Feb. 21	at Air Force*																	
Feb. 24	at San Jose State*																	
Feb. 27	BOISE STATE*																	
March 3	NEVADA*																	

Caps denotes home game. # - Wooden Legacy (Titan Gym; Fullerton, Calif.). * – Mountain West Game. ` - Mountain West Men's Basketball Championship (Thomas & Mack Center; Las Vegas, Nevada).

LEADS AND DEFICITS	SEASON	MOUNTAIN WEST GAME
SDSU Biggest Halftime Lead	27 vs. McNeese (11-17-17)	
SDSU Biggest Halftime Lead Lost	6 at Arizona State (11-14-17)	
SDSU Biggest Halftime Lead Lost in a Loss	6 at Arizona State (11-14-17)	
SDSU Biggest Halftime Deficit	3 vs. Washington State (11-26-17)	
SDSU Biggest Halftime Deficit Overcome	3 vs. Washington State (11-26-17)	
SDSU Biggest Halftime Deficit Overcome for Victory	1 vs. Georgia (11-24-17)	
SDSU Biggest Lead	47 vs. Sacramento State (11-23-17)	
SDSU Biggest Lead Lost	9 vs. Washington State (11-26-17); at Arizona State (11-14-17)	
SDSU Biggest Lead Lost in a Loss	9 vs. Washington State (11-26-17); at Arizona State (11-14-17)	
SDSU Biggest Deficit	26 at Arizona State (11-14-17)	
SDSU Biggest Deficit Overcome	12 vs. Georgia (11-24-17)	
SDSU Biggest Deficit Overcome in a Victory	12 vs. Georgia (11-24-17)	

MISCELLANEOUS STATISTICS

	Team Leader			Games With					Double-Doub	es
SEASON	Points	Rebounds	Assists	10+ Pts	20+Pts	30+Pts	10+Rebs	10+Ast	Point/Reb.	Point/Ast.
Montaque Gill-Caesar										
Jeremy Hemsley			2	2						
Trey Kell	1	2	2	6			1		1	
Jalen McDaniels		1		1			1			
Matt Mitchell	1	2		4	1	1				
Max Montana				1						
Nolan Narain				1						
Malik Pope	1	2		4	1		2		1	
Kameron Rooks										
Jordan Schakel										
Adam Seiko										
Michael Sohikish										
Devin Watson	4		3	5	2					

	Team Leader			Games With					Double-Doubl	es
CAREER	Points	Rebounds	Assists	10+ Pts	20+Pts	30+Pts	10+Rebs	10+Ast	Point/Reb.	Point/Ast.
Montaque Gill-Caesar		1		17	1					
Jeremy Hemsley	26		27	49	9	1				
Trey Kell	29	10	32	64	7		3		2	
Jalen McDaniels		1		1			1			
Matt Mitchell	1	2		4	1	1				
Max Montana	1	6		12	1					
Nolan Narain				1						
Malik Pope	15	23	9	33	4		8		8	
Kameron Rooks				4			3		1	
Jordan Schakel										
Adam Seiko										
Michael Sohikish										
Devin Watson	4		3	47	21	3				

DUNKS	SEASON	GM. HIGH
Malik Pope		3
Trey Kell		1
Jalen McDaniels		1
Matt Mitchell		1
Nolan Narain		1
TOTAL		5
TOP SCORING PERFORMANCES		
31, Matt Mitchell vs. Eastern Illinois (11-20-17)		
23, Devin Watson vs. Washington State (11-26-	17)	
20, Devin Watson vs. McNeese (11-17-17)		
20, Malik Pope vs. San Diego Christian (11-10-1	17)	
19, Trey Kell vs. Washington State (11-26-17)		
17, Malik Pope vs. Eastern Illinois (11-20-17)		
16, Devin Watson vs. Georgia (11-24-17)		
16, Malik Pope vs. McNeese (11-17-17)		
16, Trey Kell at Arizona State (11-14-17)		
15, Max Montana at Arizona State (11-14-17)		
TOP REBOUNDING PERFORMANCES		
13, Jalen McDaniels vs. Sacramento State (11-2	4-17)	
11, Malik Pope vs. Eastern Illinois (11-20-17)		
10, Trey Kell at Arizona State (11-14-17)		
9, Matt Mitchell vs. Washington State (11-26-17	')	
9, Trey Kell vs. Georgia (11-24-17)		
9, Kameron Rooks vs. Sacramento State (11-23	-17)	
9, Malik Pope vs. McNeese (11-17-17)		
8, Jalen McDaniels vs. Georgia (11-24-17)		
8, Malik Pope at Arizona State (11-14-17)		
8, Matt Mitchell vs. San Diego Christian (11-10-		
7, Nolan Narain vs. Washington State (11-26-17		
7, Jordan Schakel vs. Washington State (11-26-	17)	
7, Malik Pope vs. Georgia (11-24-17)		

7, Kameron Rooks vs. McNeese (11-17-17) 7, Nolan Narain vs. San Diego Christian (11-10-17)

TOP ASSIST PERFORMANCES

9, Devin Watson at Arizona State (11-14-17) 8, Devin Watson vs. McNeese (11-17-17) 7, Trey Kell vs. Eastern Illinois (11-20-17) 6, Devin Watson vs. Washington State (11-26-17) 6, Jeremy Hemsley vs. San Diego Christian (11-10-17) 5, Trey Kell vs. Georgia (11-24-17) 4, Jeremy Hemsley vs. Washington State (11-26-17) 4, Devin Watson vs. Georgia (11-24-17) 4, Trey Kell at Arizona State (11-14-17) **TOP 3-POINT FG PERFORMANCES** 7, Matt Mitchell vs. Eastern Illinois (11-20-17) 4, Max Montana at Arizona State (11-14-17) 3, Trey Kell vs. Eastern Illinois (11-20-17) 2, Trey Kell vs. Washington State (11-26-17) 2, Matt Mitchell vs. Washington State (11-26-17) 2, Jordan Schakel vs. Washington State (11-26-17)

Trey Kell vs. Eastern Illinois (11-20-17)
 Trey Kell vs. Washington State (11-26-17)
 Matt Mitchell vs. Washington State (11-26-17)
 Jordan Schakel vs. Washington State (11-26-17)
 Devin Watson vs. Washington State (11-26-17)
 Montoque Gill-Caesar vs. Sacramento State (11-23-17)
 Matt Mitchell vs. Sacramento State (11-23-17)
 Jordan Schakel vs. McNease (11-12-17)
 Trey Kell vs. Nachae (11-14-17)
 Malk Pope at Arizona State (11-14-17)
 Trey Kell vs. San Diego Christian (11-10-17)

TOP STEALS

4, Trey Kell vs. Washington State (11-26-17)

3, Devin Watson vs. Sacramento State (11-23-17)

3, Matt Mitchell vs. Eastern Illinois (11-20-17)

3, Malik Pope at Arizona State (11-14-17) 3, Jeremy Hemsley vs. San Diego Christian (11-10-17)

3, Devin Watson vs. San Diego Christian (11-10-17)

2, Kameron Rooks vs. McNeese (11-17-17)

GAMES MISSED

Max Montana
TOTAL

* - conference game. ` - conference tournament game.

#0 • DEVIN WATSON

	Season	Career
Points	23 vs. Washington State, 11-26-17	33 - two times
Rebounds	4 - four times	8 vs. Coppin State, 12-18-15
Assists	9 at Arizona State, 11-14-17	9 at Arizona State, 11-14-17
Steals	3 - two times	6 at Florida Gulf Coast, 11-25-14
Blocked Shots		
Minutes	37 vs. Washington State, 11-26-17	42 - two times
10+ Scoring Games	5 times	46 times
20+ Scoring Games	2 time	20 times
30+ Scoring Games		3 times

#2 • ADAM SEIKO

	Season/Career
Points Rebounds	
Rebounds	
Assists	
Steals	
Assists Steals Blocked Shots	
Minutes	

#3 • TREY KELL

	Season	Career
Points	19 vs. Washington State, 11-26-17	27 vs. Fresno State*, 1-19-16
Rebounds	10 at Arizona State, 11-14-17	12 vs. Air Force*, 3-1-17
Assists	7 vs. Eastern Illinois, 11-20-17	7 - three times
Steals	4 vs. Washington State, 11-26-17	5 - two times
Blocked Shots	1 - two times	2 - three times
Minutes	38 vs. Georgia, 11-24-17	38 vs. Georgia, 11-24-17
10+ Scoring Games	6 times	63 times (47-16)
20+ Scoring Games		7 times (6-1)

#4 • MICHAEL SOHIKISH

	Season/Career	
Points	4 vs. San Diego Christian, 11-10-17	
Rebounds	1 vs. San Diego Christian, 11-10-17	
Assists	1 vs. Sacramento State, 11-23-17	
Steals	1 vs. Sacramento State, 11-23-17	
Blocked Shots		
Minutes	6 vs. Sacramento State, 11-23-17	

#5 • JALEN MCDANIELS

	Season/Career			
Points	11 vs Georgia, 11-24-17			
Rebounds	13 vs. Sacramento State, 11-23-17			
Assists	2 vs. San Diego Christian, 11-10-17			
Steals	1 vs. Georgia, 11-24-17			
Blocked Shots	2 vs. San Diego Christian, 11-10-17			
Minutes	28 vs. Sacramento State, 11-23-17			
10+ Scoring Games	1 time (1-0)			
10+ Rebounding Games	1 time (1-0)			

#10 • MAX MONTANA

	Season	Career 21 vs. Boise State`, 3-9-17	
Points	15 at Arizona State, 11-14-17		
Rebounds	4 vs. San Diego Christian, 11-10-17	9 - two times	
Assists	1 at Arizona State, 11-14-17	2 - four times	
Steals	2 vs. San Diego Christian, 11-10-17	3 at UNLV*, 1-17-17	
Blocked Shots		1 - nine times	
Minutes	21 at Arizona State, 11-14-17	34 at Boise State*, 1-7-17	
10+ Scoring Games	1 time	12 times	

#11 • MATT MITCHELL

	Season/Career
Points	31 vs. Eastern Illinois, 11-20-17
Rebounds	9 vs. Washington State, 11-26-17
Assists	3 - two times
Steals	3 vs. Eastern Illinois 11-20-17
Blocked Shots	1 vs. San Diego Christian, 11-10-17
Minutes	29 vs. Eastern Illinois, 11-20-17
10+ Scoring Games	4 times (3-1)
20+ Scoring Games	1 time (1-0)

#20 • JORDAN SCHAKEL

	Season/Career	
Points	8 vs. McNeese, 11-17-17	
Rebounds	7 vs. Washington State, 11-26-17	
Assists	2 vs. Washington State, 11-26-17	
Steals	1 - three times	
Blocked Shots	1 vs. McNeese, 11-17-17	
Minutes	26 vs. Washington State, 11-26-17	

#21 • MALIK POPE

	Season	Career 22 - two times	
Points	20 vs. San Diego Christian, 11-10-17		
Rebounds	11 vs. Eastern Illinois, 11-20-17	12 - two times	
Assists	2 - two times	5 vs. UNLV*, 3-5-16	
Steals	3 at Arizona State, 11-14-17	4 vs. Wyoming*, 1-31-17	
Blocked Shots	2 vs. Georgia, 11-24-17 3 - five times		
Minutes	30 vs. Eastern Illinois, 11-20-17 37 at New Mexico* (3-1-1		
10+ Scoring Games	4 times 32 times (24-8)		
20+ Scoring Games	1 time 4 times (3-1)		
Double-Doubles	1 time 8 times (7-1)		

#24 • NOLAN NARAIN

	Season	Career	
Points	10 vs. Washington State, 11-26-17	9 vs. San Diego Christian, 11-10-17	
Rebounds	7 - two times	7 vs. San Diego Christian, 11-10-17	
Assists	1 - two times	1 - two times	
Steals	1 vs. Sacramento State, 11-23-17	1 - two times	
Blocked Shots	1 vs. Washington State, 11-26-17	1 vs. Washington State, 11-26-17	
Minutes	24 vs. Sacramento State, 11-23-17	24 vs. Sacramento State, 11-23-17	

#31 • MONTAQUE GILL-CAESAR

	Season	Career	
Points	9 vs. Sacramento State, 11-23-17	21 vs. UMKC, 11-14-14	
Rebounds	5 vs. Sacramento State, 11-23-17 7 vs. UMKC, 11-14-14		
Assists	1 - three times	3 vs. Florida, 2-24-15	
Steals	1 - two times	3 at Chaminade, 11-26-14	
Blocked Shots		1 - four times	
Minutes	18 vs. Sacramento State, 11-23-17	36 vs. UMKC, 11-14-14	
10+ Scoring Games		17 times	

#42 • JEREMY HEMSLEY

	Season	Career 30 at Nevada*, 1-4-17	
Points	10 - two times		
Rebounds	5 vs. Eastern Illinois, 11-20-17	7 vs. San José State*, 1-10-17	
Assists	6 vs. San Diego Christian, 11-10-17	9 vs. Savannah State, 11-28-16	
Steals	3 vs. San Diego Christian, 11-10-17 4 at Wyoming, 2-24-16		
Blocked Shots	1 - two times	2 - four times	
Minutes	26 at Arizona State, 11-14-17	38 vs. New Mexico*, 2-6-16	
10+ Scoring Games	2 times	49 times (34-15)	
20+ Scoring Games		9 times (7-2)	
30+ Scoring Games		1 time (0-1)	

#45 • KAMERON ROOKS

	Season	Career	
Points	6 vs. Sacramento State, 11-23-17	15 vs. UC Irvine, 11-16-16	
Rebounds	9 vs. Sacramento State, 11-23-17	14 at Washington, 2-18-16	
Assists	1 - two times	2 - two times	
Steals	2 vs. McNeese, 11-17-17	2 - two times	
Blocked Shots	3 vs. McNeese, 11-17-17	4 - two times	
Minutes	20 vs. McNeese, 11-17-17	34 vs. UC Irvine, 11-16-16	
10+ Scoring Games		4 times	
10+ Rebounding Games		3 times	
Double-Doubles		1 times	

MISCELLANEOUS STATISTICS

San Diego State's Record When...

6-1	2017-18		SDSU	N-r-
Category Home	3-0	1999-2000 231-61	Won 4	Note SDSU is 59-9 in its last 68 home games and 37-5 in its last 42 MW home games (since Jan. 26, 2013)
Away	0-1	104-116	Lost 1	SDSU is 55-30 in its last 85 road games; Aztecs are 54-23 in last 77 road games vs. non-AP top 25 teams
Neutral	2-1	57-33	Lost 1	Aztecs have wan 35 of the last 53 games at neutral sites (35-18)
Scoring First	4-1		Won 3	SDSU is 121-35 in its last 156 games in which it has scored first
Opponent Scores First	1-1	005 50	Lost 1	SDSU is 72-27 in its last 99 games in which the opponent has scored first
Leading at Half	4-1	305-52	Won 3	SDSU is 66-9 in its last 75 games when ahead at half, 75-4 in last 79 at home when leading at half
Trailing at Half Tied at Half	1-1	70-153 16-6	Lost 1 Won 1	SDSU is 6-12 the last 18 times trailing at the half and 32-41 since the start of '10-11 SDSU is 7-3 in last 10 games that have been tied at half
		10-0	WUIII	2020 is 7-5 in rash to gaines man nave been nea at nam
Leading with 5:00 Left	4-1		Lost 1	Won 257 of last 263; 164-game winning streak snapped vs. Boise (2-27-16); Last loss before 164-game winning streak: at Wyoming (1-9-10)
Trailing with 5:00 Left	0-1		Lost 12	SDSU is 7-44 in its last 51; Last win: vs. Utah State (3-10-16)
Tied with 5:00 Left	1-0		Won 1	SDSU is 4-3 in last seven outings
In Overtime		22-14	Won 3	SDSU is 21-2 in its last 23 in OT; Last loss: at Cincinnati (12-17-14); Won last seven OT home games
		000 07		
SDSU Outrebounds Opp. SDSU is Outrebounded	<u>5-1</u> 0-1	289-87 91-116	Lost 1 Lost 3	SDSU is 36-8 in its last 44 and 146-27 in its last 173 games. Last loss: vs. Washington State (11-26-17)
SDSU Is OUTrebounded SDSU Commits Fewer TOs	5-0	233-67	Won 5	SDSU is 40-31 in its last 71 games when outrebounded; Last win: at Utah State (2-15-17) SDSU is 50-7 in its last 57 when committing fewer turnovers. Last loss: vs. Colorado State (3-10-17)
Opp. Commits Fewer TOs	0-1	131-127	Lost 1	SDSU is 63-35 in its last 98 games when committing more turnovers; Last win: at UNLV (3-8-17)
SDSU More FT Attempts	5-0	288-75	Won 7	SDSU is 143-25 in its last 168 games in the category. Last loss: at New Mexico (3-4-17)
Opp. More FT Attempts	0-2	90-129	Lost 4	SDSU is 43-33 in its last 76 games in this category. Last win: vs. UNLV (2-19-17)
SDSU Shoots Better than Opp.	4-0	315-43	Won 6	SDSU is 167-10 in last 177 with higher FG pct. Last loss: at Colorado State (2-25-17)
Opp. Shoots Better than SDSU	1-2	71-165	Lost 1	SDSU is 35-50 since the start of '10-11 when the opponent has a higher FG pct.; Last win: vs. Georgia (11-24-17)
SDSU Shoots 50% or Better	2-0	131-14	Won 60	Won 60 straight; Last loss: at No. 15 UNM (2-6-10); Won 67 straight at home when FG pct. >= 50.0 pct. (UNLV, 1-26-02)
SDSU Shoots 40-50%	2-1	192-87	Lost 1	Since March 3, 2010, SDSU is 97-19 overall; and 51-5 at home
SDSU Shoots 40% or Less	1-1	68-110	Won 1	SDSU is 52-8 when shooting 38.9 pct. or better (since Jan. 31, 2015); SDSU is 59-3 since Feb. 22, 2012, at home when shooting at least 38.9 pct.
Opp. Shoots 50% or Better Opp. Shoots 40-50%	0-1	24-61 147-115	Lost 3 Lost 2	Duke snapped streak of 41 straight SDSU foes to shoot less than 50 pct. in the '15 NCAA tourney Suffered seven losses last season. Last loss: vs. Washington State (11-26-17)
Opp. Shoots 40% or Less	5-0	220-35	Won 6	SDSU is 214-30 in last 244 aames. Last loss: at New Mexico (3-4-17)
opp. Shoois 40% of Less	J-0	220-33	WUILO	5050 is 214-30 in lusi 244 guilles. Lusi loss, ul new mexico (5-4-17)
SDSU Bench Outscores Opp.	3-0	228-84	Won 3	SDSU is 130-24 in this category since the beginning of the 2010-11 season; Aztecs are 98-20 in last 118 games
Opp. Bench Outscores SDSU	2-2	154-118	Lost 1	SDSU is 58-36 in this category since the beginning of the 2010-11 season
SDSU Scores Less Than 60		37-78	Lost 1	SDSU is 23-28 in its last 51 games when scoring less than 60 points; Last win: vs. Air Force (3-1-17)
SDSU Scores At Least 60 & Less Than 70	0-1	109-85	Lost 2	SDSU is 56-24 in its last 80 games. Last loss: vs. Colorado State (3-10-17)
SDSU Scores Between 70-79 SDSU Scores Between 80-89	1-0 2-1	149-29 71-17	Won 3	SDSU is 90-8 in their last 98 when scoring 70-79. Last loss: at San José State (2-7-17); 27-1 at home in last 28
SDSU Scores Between 90-99	2-1	22-2	Lost 1 Won 17	SDSU is 23-3 in its last 26 games when scoring between 80-89 points The Aztecs have won 17 straight games and are 22-2 since 1999-2000 in this category
SDSU Scores 100+	2-0	3-0	Won 26	The Aztecs have won 77 straight games when reaching triple digits
Opp. Scores Less Than 60	3-0	200-22	Won 5	SDSU is 127-12 in the category in last 139 games; Last loss: at Colorado State (2-25-17)
				SDSU is 107-4 the last 111 home games when holding the opponent to 60 points or less
Own Course Loss Them CO		/0.4	W 4	CDCU :: C0 0 :: Let C/ :: d::
Opp. Scores Less Than 50	2.0	68-4	Won 4 Won 3	SDSU is 53-3 in last 56 in this category (at UW, 12-7-14; vs. Wyo., 3-14-15; Little Rock, 11-21-15) SDSU is 44-7 in last 51 games in this category; 52-2 in last 54 home games
Opp. Scores Between 50-59 Opp. Scores Between 60-69	<u>2-0</u> 2-0	130-18 125-58	Won 3 Won 3	SDSU is 54-7 in last 51 games in this category; 52-2 in last 54 nome games SDSU is 57-22 in the category since the start of 2010-11.
Opp. Scores Between 70-79	2-0	59-73	Lost 7	SDSU is 57-22 in the category since the start of 2010-11. SDSU is 16-21 in its last 37 games when allowing between 70-79 points
Opp. Scores Between 80-89		6-39	Lost 1	SDSU is 2-5 since the beginning of the 2010-11 season in this category.
Opp. Scores Between 90-99	0-2	1-16	Lost 2	SDSU snapped a 24-game losing streak in the category by winning at TCU (3-3-12)
Opp. Scores 100+		0-3	Lost 9	
Wearing Black	1-1		Won 1	SDSU is 17-14 in last 31 and 45-32 in its last 77 in the black uniforms; Last worn at home vs. UNM (1-1-17)
Wearing Red			Won 1	Aztecs are 15-5 in their last 20 when wearing red since the start of 2010-11; Last worn: at San Jose St. (2-21-15)
Wearing White	2-1	4.0	Lost 1	SDSU is 124-23 in white uniforms since the beginning of the 2010-11 season Was use UKD and use No. 2./2 Kannar is 2017-19.
Wearing Retro White	1-0	<u>4-2</u> 0-1	Won 4 Lost 1	Wore vs. USD and vs. No. 2/3 Kansas in 2015-16; vs. Alabama State, Wyoming, Air Force in 2016-17; vs. Georgia in 2017-18
Wearing Camouflage Wearing Pewter Gray		3-1	Won 2	SDSU lost to No. 9/9 Syracuse (11-11-12) Uniforms made its debut vs. USD (12-15-12); also worn against UNLV (1-16-13), FS (2-9-13), BSU (3-13-13)
Wearing Turgouise	1-0	4-0	Won 2	Uniforms made its debut vs. Bakersfield (11-20-14); Also worn vs. SD Christian (11-18-15), vs. Savannah St. (11-28-16), vs. McNeese (11-17-17)
		. •		
On Monday	1-0		Won 4	Aztecs are 13-2 on Monday since the beginning of 2010-11
On Tuesday	0-1		Lost 2	SDSU is 32-8 in its last 40 games played on Tuesday. Last loss: at Arizona State (11-14-17)
On Wednesday			Won 2	SDSU is 15-4 in last 19 and 45-12 in its last 57 games played on Wednesday
On Thursday	1-0		Won 9	Aztecs played just 23 Thursday games since the start of the 2010-11 season
On Friday	3-0		Won 3	SDSU is 26-5 in its last 31 games played on the day
On Saturday On Sunday	0-1		Lost 2 Lost 1	SDSU is 55-24 in its last 79 games played on Saturday The Aztecs have played only 21 Sunday games since the beginning of the 2010-11 campaign (13-8)
on sonauy	0-1		LO21 1	nie Aziers nuve piuveu univ z i sunuuv guines since nie beginning ut nie 2010-11 (ampaign (13-0)
In November	5-2		Lost 1	SDSU is 39-11 in November since the beginning of the 2010-11 campaign
In December			Won 4	The Aztecs are 44-9 in their last 53 games played in December. Last loss: vs. Arizona State (12-10-16)
In December				
In January			Won 1	SDSU is 28-7 in last 35 and 44-11 in last 55 January games
			Won 1 Lost 2 Lost 1	SDSU is 28-7 in last 35 and 44-11 in last 55 January games SDSU is 27-13 in its last 40 games played during the month The Aztecs are 46-17 in their last 63 March games