

Scoring Summary report San Diego St. vs Air Force (Oct 23, 2021) San Diego St. (7-0, 3-0) vs Air Force (6-2, 3-2)

SCORE BY QUARTERS

| Team | 1st | 2nd | 3rd | 4th | Total |
|---------------|-----|-----|-----|-----|-------|
| San Diego St. | 3 | 10 | 7 | 0 | 20 |
| Air Force | 0 | 0 | 7 | 7 | 14 |

SCORING SUMMARY

| Qtr | Time | Scoring Play | V-H |
|-----|-------|--|-------|
| 1st | 12:26 | SDS - #2 M.Araiza 22 yd FG, 4-4, 01:42 | 3-0 |
| 2nd | 08:42 | SDS - #26 K.Williams 1 yd rush (#2 M.Araiza kick), 12-42, 05:45 | 10-0 |
| 2nd | 01:54 | SDS - #2 M.Araiza 51 yd FG, 7-12, 04:27 | 13-0 |
| 3rd | 11:05 | SDS - #21 C.Bell 3 yd rush (#2 M.Araiza kick), 7-75, 03:48 | 20-0 |
| 3rd | 01:07 | AF - #81 D.King 13 yd pass from #6 W.Bryan (#43 M.Dapore kick), 11-57, 04:57 | 20-7 |
| 4th | 03:59 | AF - #23 D.Kinamon 3 yd rush (#43 M.Dapore kick), 15-89, 06:33 | 20-14 |

TIME DETAILS

Kickoff time: 05:07 PM End of Game: 08:14 PM Total elapsed: 03:06

OFFICIALS

Referee: Derek Anderson Umpire: Michael Henderson Linesman: Doug Moore Line judge: Quentin Givens Back judge: Daniel Young Field judge: Gabriel DeLeon Side judge: Mark Graves Center judge: Brian Alos

WEATHER

Weather: Sunny





| FULL GAME | SDS | AF |
|--|---------|--------------|
| FIRST DOWNS | 10 | 15 |
| Rushing | 7 | 10 |
| Passing | 3 | 3 |
| Penalty | 0 | 2 |
| NET YARDS RUSHING | 157 | 192 |
| Rushing Attempts | 39 | 48 |
| Average Per Rush | 4.0 | 4.0 |
| Rushing Touchdowns | 2 | 1 |
| Yards Gained Rushing | 176 | 199 |
| Yards Lost Rushing | 19 | 7 |
| NET YARDS PASSING | 72 | 67 |
| Completions-Attempts-Int | 11-13-0 | 5-15-1 |
| Average Per Attempt | 5.5 | 4.5 |
| Average Per Completion | 6.5 | 13.4 |
| Passing Touchdowns | 0 | 1 |
| TOTAL OFFENSE YARDS | 229 | 259 |
| Total offense plays | 52 | 63 |
| Average Gain Per Play | 4.4 | 4.1 |
| Fumbles: Number-Lost | 0-0 | 2-1 |
| Penalties: Number-Yards | 10-61 | 3-28 |
| PUNTS-YARDS | 5-274 | 4-159 |
| Average Yards Per Punt | 54.8 | 39.8 |
| Net Yards Per Punt | 50.8 | 39.8 |
| Inside 20 | 4 | 1 |
| 50+ Yards | 3 | 0 |
| Touchbacks | 0 | 0 |
| Fair catch | 3 | 1 |
| KICKOFF-YARDS | 5-325 | 3-193 |
| | 65.0 | 64.3 |
| Average Yards Per Kickoff Net Yards Per Kickoff | | 64.3 40.7 |
| Touchbacks | 40 5 | |
| Fair Catch Yards | 0 | 1 0 |
| Punt returns: Number-Yards-TD | | 1-20-0 |
| | 0-0-0 | |
| Average Per Return Kickoff returns: Number-Yds-TD | 0.0 | 20.0 |
| | 2-46-0 | 0-0-0 |
| Average Per Return | 23.0 | 0.0 |
| Interceptions: Number-Yds-TD | 1-27-0 | 0-0-0 |
| Fumble Returns: Number-Yds-TD | 1-0-0 | 0-0-0 |
| Miscellaneous Yards | 0 | 0 |
| Possession Time | 31:15 | 28:45 |
| 1st Quarter | 06:13 | 08:47 |
| 2nd Quarter | 10:12 | 04:48 |
| 3rd Quarter | 07:06 | 07:54 |
| 4th Quarter | 07:44 | 07:16 |
| Third-Down Conversions | 5-13 | 4-16 |
| Fourth-Down Conversions | 1-1 | 3-4 |
| Red-Zone Scores-Chances | 3-3 | 2-2 |
| Touchdowns | 2-3 | 2-2 |
| Field goals | 1-3 | 0-2 |
| Sacks By: Number-Yards | 1-2 | 1-11 |
| PAT Kicks | 2-2 | 2-2 |
| Field Goals | 2-2 | 0-0 |
| Points off Turnover | 6 | 0 |





FULL GAME

SAN DIEGO ST.

PASSING

RECEIVING

PUNTING

RETURNS

Lucas Johnson

Jesse Matthews

Elijah Kothe

Jordan Byrd

BJ Busbee

Matt Araiza

Jordan Byrd

Matt Araiza

Matt Araiza

Matt Araiza

Jordan Byrd

Chance Bell

Greg Bell

Dallas Branch

Tyrell Shavers

Daniel Bellinger

| RUSHING | No. | Gain | Loss | Net | TD | Lg | Avg |
|-----------------|-----|------|------|-----|----|----|------|
| Chance Bell | 8 | 50 | 0 | 50 | 1 | 32 | 6.2 |
| Greg Bell | 10 | 44 | 2 | 42 | 0 | 11 | 4.2 |
| Kaegun Williams | 10 | 38 | 4 | 34 | 1 | 9 | 3.4 |
| Jordan Byrd | 6 | 32 | 0 | 32 | 0 | 8 | 5.3 |
| Lucas Johnson | 3 | 12 | 11 | 1 | 0 | 7 | 0.3 |
| TEAM | 2 | 0 | 2 | -2 | 0 | 0 | -1.0 |
| Totals: | 39 | 176 | 19 | 157 | 2 | 32 | 4.0 |

C-A-I

11-13-0

TAR No.

4

3

1

1

1

1

11

Yds

274

274

No

5

3

1

2

1

1

13

No.

5

5

0 0 0 0

Qtr

1st

2nd

No.

5

Rush

32

50

42

34

Totals:

Totals:

No Yds Lg

0 0 0 2

0

0 0 0 2 46 23 1 27 27

Totals:

FIELD GOALS

KICKOFFS

ALL-PURPOSE

Punt

0

Totals: 11-13-0

TD

0

0

Yards YAC

13

1

25

7

7

3

56

Long

81

81

Lg

23

Dist

22

51

Avg

65.0

KR

46 0

0

0

0

PR

0

0

0

No Yds

0 0

1

18

25

20

6

3

0

72

Avg

54.8

54.8

Kickoff

Yds

46

Time

12:26

01:54

Yards

325

Rcv

20

0

0

0

Long

20

20

TD

0

0

0

0

0

0

0

In20

4

4

Intercept

27 27

Result

GOOD

GOOD

OB

0

Total

98

50

42

34

ΤВ

5

IR

0

0

0

0

Sack

1

1

Long

10

13

20

6

3

0

20

ΤВ

0

0

Lg

0

Yds

72

72

| R FORCE |
|---------|
| R FORC |

| RUSHING | | l | No. | Ga | in | Loss | Ne | ət | TD | Lç | J | Avg |
|-----------------|-------|------|-----|---------|-----|-------|----|----|----|-------|----|------|
| Haaziq Daniels | | | 9 | 5 | 2 | 2 | 5 | 0 | 0 | 14 | 1 | 5.6 |
| Omar Fattah | | | 8 | 3 | 0 | 0 | 3 | 0 | 0 | 8 | | 3.8 |
| Brad Roberts | | | 7 | 2 | 7 | 0 | 2 | 7 | 0 | 1. | 1 | 3.9 |
| Warren Bryan | | | 7 | 2 | 6 | 2 | 2 | 4 | 0 | 9 | | 3.4 |
| Zachary Larrier | | | 1 | 1 | 6 | 0 | 1 | 6 | 0 | 16 | 5 | 16.0 |
| Micah Davis | | | 5 | 1 | 5 | 0 | 1 | 5 | 0 | 9 | | 3.0 |
| Dane Kinamon | | | 3 | 1 | 3 | 0 | 1 | 3 | 1 | 6 | | 4.3 |
| Brandon Lewis | | | 3 | 1 | 2 | 0 | 1 | 2 | 0 | 7 | | 4.0 |
| DeAndre Hughes | | | 1 | 4 | 4 | 0 | 4 | ŀ | 0 | 4 | | 4.0 |
| Emmanuel Michel | | | 4 | 4 | 4 | 3 | 1 | | 0 | 4 | | 0.2 |
| Jake Spiewak | | | 0 | (|) | 0 | C |) | 0 | 0 | | 0.0 |
| | Total | s: | 48 | 19 | 99 | 7 | 19 | 92 | 1 | 16 | 5 | 4.0 |
| PASSING | | | С | -A-I | | Yds | TC |) | Lo | ng | S | ack |
| Haaziq Daniels | | | 2 | -8-1 | | 9 | 0 | | 1 | 1 | | 0 |
| Warren Bryan | | | 3 | -7-0 |) | 58 | 1 | | 3 | 1 | | 1 |
| | Tota | als: | 5- | 15- | 1 | 67 | 1 | | 3 | 1 | | 1 |
| RECEIVING | | | TA | R | No. | Yard | ls | Y | ٩C | TD | L | ong |
| Jake Spiewak | | | 3 | ; | 1 | 31 | | 8 | 3 | 0 | | 31 |
| Dane Kinamon | | | 1 | | 1 | 14 | | Ę | 5 | 0 | | 14 |
| Dalton King | | | 1 | | 1 | 13 | | - | 1 | 1 | | 13 |
| Brandon Lewis | | | 5 | 5 | 1 | 11 | | 2 | 2 | 0 | | 11 |
| DeAndre Hughes | | | 1 | | 1 | -2 | | 7 | 7 | 0 | | 0 |
| Micah Davis | | | 3 | ; | 0 | 0 | | (|) | 0 | | 0 |
| Caden Blum | | | 1 | | 0 | 0 | | (|) | 0 | | 0 |
| | Tota | als: | 1 | 5 | 5 | 67 | | 2 | | 1 | | 31 |
| PUNTING | | | No |). ` | Yds | s Avg | | Lo | ng | In2 | 0 | тв |
| Carson Bay | | | 4 | | 159 | 39.8 | 3 | 4 | 2 | 1 | | 0 |
| | Tota | als: | 4 | | 159 | 39.8 | 3 | 4 | 2 | 1 | | 0 |
| RETURNS | | Pur | nt | | | Kicko | ff | | | Inter | се | pt |
| | No | Yd | s L | .g | No | Yds | L | g | No | Y Y | ls | Lg |
| Micah Davis | 1 | 20 | 2 | 20 | 0 | 0 | (| 0 | 0 | (|) | 0 |
| Totals: | 1 | 20 | 2 | 20 | 0 | 0 | (| D | 0 | (|) | 0 |
| | | | | | | | | | | | | |
| FIELD GOALS | | | Q | tr | | Time | | Di | st | R | es | ult |

| KICKOFFS | No. | Yard | S . | Avg | тв | OB |
|----------------|------|------|-----|------|----|-------|
| Brice Honaker | 3 | 193 | | 64.3 | 1 | 0 |
| ALL-PURPOSE | Rush | Rcv | KR | PR | IR | Total |
| Haaziq Daniels | 50 | 0 | 0 | 0 | 0 | 50 |
| Micah Davis | 15 | 0 | 0 | 20 | 0 | 35 |
| Jake Spiewak | 0 | 31 | 0 | 0 | 0 | 31 |
| Omar Fattah | 30 | 0 | 0 | 0 | 0 | 30 |

Kaegun Williams FUMBLES

San Diego St. - None

Air Force - Haaziq Daniels 1-0, DeAndre Hughes 1-1





FULL GAME SAN DIEGO ST.

| # Na | lame | | Solo | Ast | Total | Sacks-Yds | TFL-Yds | FF | FR-Yds | Int-Yds | BrUp | Blks | QBH |
|-------|-------------------|--------|------|-----|-------|-----------|---------|----|--------|---------|------|------|-----|
| 33 Pa | atrick McMorris | | 6 | 1 | 7 | 0.0-0 | 0.0-0 | 0 | 0-0 | 0-0 | 0 | 0 | 0 |
| 46 M | lichael Shawcroft | | 5 | 2 | 7 | 0.0-0 | 1.0-2 | 0 | 0-0 | 0-0 | 0 | 0 | 0 |
| 9 Ta | ayler Hawkins | | 3 | 2 | 5 | 0.0-0 | 0.0-0 | 0 | 0-0 | 0-0 | 0 | 0 | 0 |
| 27 Ce | edarious Barfield | | 3 | 2 | 5 | 0.0-0 | 0.0-0 | 0 | 0-0 | 0-0 | 0 | 0 | 0 |
| 99 Ca | ameron Thomas | | 2 | 3 | 5 | 1.0-2 | 1.0-2 | 0 | 0-0 | 0-0 | 0 | 0 | 0 |
| 6 Ai | ndrew Aleki | | 4 | 0 | 4 | 0.0-0 | 0.0-0 | 0 | 0-0 | 0-0 | 0 | 0 | 0 |
| 66 Jo | onah Tavai | | 3 | 0 | 3 | 0.0-0 | 0.0-0 | 0 | 0-0 | 0-0 | 0 | 0 | 0 |
| 43 Se | eyddrick Lakalaka | | 2 | 1 | 3 | 0.0-0 | 0.0-0 | 0 | 0-0 | 0-0 | 0 | 0 | 0 |
| 12 Da | allas Branch | | 2 | 1 | 3 | 0.0-0 | 0.0-0 | 1 | 0-0 | 1-27 | 0 | 0 | 0 |
| 2 Ke | eshawn Banks | | 2 | 0 | 2 | 0.0-0 | 1.0-2 | 0 | 0-0 | 0-0 | 0 | 0 | 0 |
| 18 Tr | renton Thompson | | 2 | 0 | 2 | 0.0-0 | 1.0-2 | 1 | 0-0 | 0-0 | 0 | 0 | 0 |
| 54 Ca | aden McDonald | | 1 | 1 | 2 | 0.0-0 | 0.0-0 | 0 | 0-0 | 0-0 | 0 | 0 | 0 |
| 44 Va | ai Kaho | | 1 | 1 | 2 | 0.0-0 | 0.0-0 | 0 | 0-0 | 0-0 | 0 | 0 | 0 |
| 10 No | loah Tumblin | | 1 | 0 | 1 | 0.0-0 | 0.0-0 | 0 | 0-0 | 0-0 | 0 | 0 | 0 |
| 34 C | J Baskerville | | 1 | 0 | 1 | 0.0-0 | 0.0-0 | 0 | 0-0 | 0-0 | 0 | 0 | 0 |
| 24 Se | egun Olubi | | 1 | 0 | 1 | 0.0-0 | 0.0-0 | 0 | 0-0 | 0-0 | 0 | 0 | 0 |
| 39 G | arret Fountain | | 1 | 0 | 1 | 0.0-0 | 1.0-1 | 0 | 0-0 | 0-0 | 0 | 0 | 0 |
| 17 No | loah Avinger | | 0 | 0 | 0 | 0.0-0 | 0.0-0 | 0 | 1-0 | 0-0 | 0 | 0 | 0 |
| | | Totals | 40 | 14 | 54 | 1.0-2 | 5.0-9 | 2 | 1-0 | 1-27 | 0 | 0 | 0 |

AIR FORCE

| # Name | Solo | Ast | Total | Sacks-Yds | TFL-Yds | FF | FR-Yds | Int-Yds | BrUp | Blks | QBH |
|-------------------------|------|-----|-------|-----------|---------|----|--------|---------|------|------|-----|
| 7 Trey Taylor | 9 | 2 | 11 | 0.0-0 | 0.0-0 | 0 | 0-0 | 0-0 | 0 | 0 | 0 |
| 26 Vince Sanford | 4 | 1 | 5 | 0.0-0 | 0.0-0 | 0 | 0-0 | 0-0 | 0 | 0 | 0 |
| 11 Camby Goff | 4 | 1 | 5 | 0.0-0 | 0.0-0 | 0 | 0-0 | 0-0 | 0 | 0 | 0 |
| 94 Jordan Jackson | 4 | 0 | 4 | 1.0-11 | 2.0-15 | 0 | 0-0 | 0-0 | 0 | 0 | 0 |
| 40 Alec Mock | 3 | 1 | 4 | 0.0-0 | 0.0-0 | 0 | 0-0 | 0-0 | 0 | 0 | 0 |
| 92 Elijah Brockman | 3 | 1 | 4 | 0.0-0 | 1.0-2 | 0 | 0-0 | 0-0 | 0 | 0 | 0 |
| 21 Corvan Taylor | 2 | 2 | 4 | 0.0-0 | 0.0-0 | 0 | 0-0 | 0-0 | 0 | 0 | 0 |
| 3 Tre Bugg III | 3 | 0 | 3 | 0.0-0 | 0.0-0 | 0 | 0-0 | 0-0 | 1 | 0 | 0 |
| 9 Michael Mack II | 2 | 1 | 3 | 0.0-0 | 0.0-0 | 0 | 0-0 | 0-0 | 0 | 0 | 0 |
| 38 Demonte Meeks | 2 | 0 | 2 | 0.0-0 | 0.0-0 | 0 | 0-0 | 0-0 | 0 | 0 | 0 |
| 35 Johnathan Youngblood | 2 | 0 | 2 | 0.0-0 | 0.0-0 | 0 | 0-0 | 0-0 | 0 | 0 | 0 |
| 20 Brad Roberts | 1 | 0 | 1 | 0.0-0 | 0.0-0 | 0 | 0-0 | 0-0 | 0 | 0 | 0 |
| 49 Christopher Herrera | 1 | 0 | 1 | 0.0-0 | 0.0-0 | 0 | 0-0 | 0-0 | 0 | 0 | 1 |
| 16 Jayden Goodwin | 1 | 0 | 1 | 0.0-0 | 0.0-0 | 0 | 0-0 | 0-0 | 0 | 0 | 0 |
| 10 Jalen Mergerson | 1 | 0 | 1 | 0.0-0 | 0.0-0 | 0 | 0-0 | 0-0 | 0 | 0 | 0 |
| 45 Brandon Gooding | 0 | 1 | 1 | 0.0-0 | 0.0-0 | 0 | 0-0 | 0-0 | 0 | 0 | 0 |
| Totals | s 42 | 10 | 52 | 1.0-11 | 3.0-17 | 0 | 0-0 | 0-0 | 1 | 0 | 1 |





SAN DIEGO ST.

| | | | Drive S | Started | | | Drive E | nded | Consi | umed |
|------------|--------------|-------|---------|---------|--------|-------|------------|-------------------|----------|-------|
| Team | Qtr | Spot | Time | Obta | ined | Spot | Time | How lost | PI - Yds | TOP |
| SDS | 1st | AF 09 | 14:08 | Interc | eption | AF 05 | 12:26 | *FIELD GOAL | 4 - 4 | 01:42 |
| SDS | | SDS01 | 07:56 | Ρι | Int | SDS07 | 05:25 | Punt | 3 - 6 | 02:31 |
| SDS | | SDS40 | 04:10 | Ρι | int | SDS48 | 02:10 | Punt | 3 - 8 | 02:00 |
| SDS | 2nd | AF 42 | 14:27 | Dov | vns | AF 00 | 08:42 | *TOUCHDOWN | 12 - 42 | 05:45 |
| SDS | | AF 46 | 06:21 | Fun | nble | AF 34 | 01:54 | *FIELD GOAL | 7 - 12 | 04:27 |
| SDS | 3rd | SDS25 | 14:53 | Kicl | koff | AF 00 | 11:05 | *TOUCHDOWN | 7 - 75 | 03:48 |
| SDS | | SDS27 | 08:08 | Ρι | int | SDS25 | 06:04 | Punt | 32 | 02:04 |
| SDS | | SDS23 | 01:02 | Kicl | koff | AF 40 | 10:32 | Punt | 8 - 37 | 05:30 |
| SDS | 4th | SDS25 | 03:59 | Kicl | koff | SDS32 | 02:18 | Punt | 3 - 7 | 01:41 |
| SDS | | AF 49 | 01:35 | Ρι | int | AF 35 | 00:00 | End of half | 4 - 14 | 01:35 |
| San Diego | o St. | | | Q1 | Q2 | Q3 | Q 4 | H1 | H2 | Total |
| Time of po | ossession | | | 06:13 | 10:12 | 07:06 | 07:4 | 4 16:25 | 14:50 | 31:15 |
| 3rd down o | conversions | | | 0-3 | 3-5 | 2-4 | 0-1 | 3-8 | 2-5 | 5-13 |
| Average fi | eld position | | | SDS44 | AF 44 | SDS25 | SDS | 38 SDS49 | SDS30 | SDS40 |
| 4th down o | conversions | | | 0-0 | 1-1 | 0-0 | 0-0 | 1-1 | 0-0 | 1-1 |

AIR FORCE

| | | | Drive Sta | rted | | Driv | e Ended | | Consu | umed |
|------------|--------------|-------|-----------|----------|-------|-------|---------|-----------|----------|-------|
| Team | Qtr | Spot | Time | Obtained | Spot | Time | Но | w lost | PI - Yds | ТОР |
| AF | 1st | AF 25 | 15:00 | Kickoff | AF 26 | 14:08 | Inte | rception | 3 - 1 | 00:52 |
| AF | | AF 25 | 12:26 | Kickoff | SDS42 | 07:56 | I | Punt | 8 - 33 | 04:30 |
| AF | | AF 12 | 05:25 | Punt | AF 18 | 04:10 | 1 | Punt | 3 - 6 | 01:15 |
| AF | | AF 10 | 02:10 | Punt | AF 42 | 14:27 | D | owns | 6 - 32 | 02:43 |
| AF | 2nd | AF 25 | 08:42 | Kickoff | AF 46 | 06:21 | Fi | umble | 5 - 21 | 02:21 |
| AF | | AF 25 | 01:54 | Kickoff | AF 29 | 00:00 | Enc | l of half | 3 - 4 | 01:54 |
| AF | 3rd | AF 25 | 11:05 | Kickoff | AF 38 | 08:08 | 1 | Punt | 6 - 13 | 02:57 |
| AF | | AF 43 | 06:04 | Punt | SDS00 | 01:07 | *TOU | CHDOWN | 11 - 57 | 04:57 |
| AF | 4th | AF 11 | 10:32 | Punt | SDS00 | 03:59 | *TOU | CHDOWN | 15 - 89 | 06:33 |
| AF | | AF 13 | 02:18 | Punt | AF 08 | 01:35 | I | Punt | 35 | 00:43 |
| Air Force | | | | Q1 | Q2 | Q3 | Q4 | H1 | H2 | Total |
| Time of po | ossession | | | 08:47 | 04:48 | 07:54 | 07:16 | 13:35 | 15:10 | 28:45 |
| 3rd down o | conversions | | | 0-5 | 0-2 | 1-4 | 3-5 | 0-7 | 4-9 | 4-16 |
| Average fi | eld position | | | AF 18 | AF 25 | AF 34 | AF 12 | AF 20 | AF 23 | AF 21 |
| 4th down o | conversions | | | 1-2 | 0-0 | 1-1 | 1-1 | 1-2 | 2-2 | 3-4 |





| | | | Drive Sta | rted | | Drive E | Ended | Consu | med |
|------|-----|-------|-----------|--------------|-------|---------|-------------------|----------|-------|
| Team | Qtr | Spot | Time | Obtained | Spot | Time | How lost | PI - Yds | TOP |
| AF | 1st | AF 25 | 15:00 | Kickoff | AF 26 | 14:08 | Interception | 3 - 1 | 00:52 |
| SDS | | AF 09 | 14:08 | Interception | AF 05 | 12:26 | *FIELD GOAL | 4 - 4 | 01:42 |
| AF | | AF 25 | 12:26 | Kickoff | SDS42 | 07:56 | Punt | 8 - 33 | 04:30 |
| SDS | | SDS01 | 07:56 | Punt | SDS07 | 05:25 | Punt | 3 - 6 | 02:31 |
| AF | | AF 12 | 05:25 | Punt | AF 18 | 04:10 | Punt | 3 - 6 | 01:15 |
| SDS | | SDS40 | 04:10 | Punt | SDS48 | 02:10 | Punt | 3 - 8 | 02:00 |
| AF | | AF 10 | 02:10 | Punt | AF 42 | 14:27 | Downs | 6 - 32 | 02:43 |
| SDS | 2nd | AF 42 | 14:27 | Downs | AF 00 | 08:42 | *TOUCHDOWN | 12 - 42 | 05:45 |
| AF | | AF 25 | 08:42 | Kickoff | AF 46 | 06:21 | Fumble | 5 - 21 | 02:21 |
| SDS | | AF 46 | 06:21 | Fumble | AF 34 | 01:54 | *FIELD GOAL | 7 - 12 | 04:27 |
| AF | | AF 25 | 01:54 | Kickoff | AF 29 | 00:00 | End of half | 3 - 4 | 01:54 |
| SDS | 3rd | SDS25 | 14:53 | Kickoff | AF 00 | 11:05 | *TOUCHDOWN | 7 - 75 | 03:48 |
| AF | | AF 25 | 11:05 | Kickoff | AF 38 | 08:08 | Punt | 6 - 13 | 02:57 |
| SDS | | SDS27 | 08:08 | Punt | SDS25 | 06:04 | Punt | 32 | 02:04 |
| AF | | AF 43 | 06:04 | Punt | SDS00 | 01:07 | *TOUCHDOWN | 11 - 57 | 04:57 |
| SDS | | SDS23 | 01:02 | Kickoff | AF 40 | 10:32 | Punt | 8 - 37 | 05:30 |
| AF | 4th | AF 11 | 10:32 | Punt | SDS00 | 03:59 | *TOUCHDOWN | 15 - 89 | 06:33 |
| SDS | | SDS25 | 03:59 | Kickoff | SDS32 | 02:18 | Punt | 3 - 7 | 01:41 |
| AF | | AF 13 | 02:18 | Punt | AF 08 | 01:35 | Punt | 35 | 00:43 |
| SDS | | AF 49 | 01:35 | Punt | AF 35 | 00:00 | End of half | 4 - 14 | 01:35 |





SAN DIEGO ST.

| Pos | ## | OFFENSE | Pos | ## | OFFENSE |
|----------------------|----------------------|--|----------------------------|----------------------------|--|
| QB | 7 | Johnson, Lucas | WR | 0 | Davis, Micah |
| RB | 26 | Williams, Kaegun | QB | 4 | Daniels, Haaziq |
| WR | 45 | Matthews, Jesse | WR | 13 | Lewis, Brandon |
| OL | 61 | Crenshaw-Dickson, Brandon | RB | 20 | Roberts, Brad |
| OL | 64 | Martinez, Chris | WR | 23 | Kinamon, Dane |
| OL | 72 | Uluave, Alama | OT | 51 | Holcomb, Kaleb |
| OL | 73 | Dunkle, William | OL | 62 | Wimmer, Hawk |
| OL | 75 | Bessent, Desmond | OL | 63 | Smalley, Everett |
| TE | 82 | Rudolph, Jay | OL | 64 | Hallstrom, Luke |
| TE | 88 | Bellinger, Daniel | OL | 72 | Ndago, Wesley |
| WR | 96 | Kothe, Elijah | TE | 85 | Karas, Adam |
| Pos | ## | DEFENSE | Pos | ## | DEFENSE |
| DL | 2 | Banks, Keshawn | DB | 3 | Bugg III, Tre |
| DB | 9 | Hawkins, Tayler | DB | 7 | Taylor, Trey |
| DB | 12 | Branch, Dallas | 55 | | |
| | | Dialici, Dalias | DB | 9 | Mack II, Michael |
| DB | 18 | Thompson, Trenton | DB | 9 21 | Mack II, Michael Taylor, Corvan |
| DB DB | 18 33 | <i>,</i> | | | <i>t</i> |
| | - | Thompson, Trenton | DB | 21 | Taylor, Corvan |
| DB | 33 | Thompson, Trenton McMorris, Patrick | DB LB | 21 26 | Taylor, Corvan Sanford, Vince |
| DB LB | 33 43 | Thompson, Trenton McMorris, Patrick Lakalaka, Seyddrick | DB LB LB | 21 26 38 | Taylor, Corvan Sanford, Vince Meeks, Demonte |
| DB LB LB | 33 43 44 | Thompson, Trenton McMorris, Patrick Lakalaka, Seyddrick Kaho, Vai | DB LB LB LB | 21 26 38 40 | Taylor, Corvan Sanford, Vince Meeks, Demonte Mock, Alec |
| DB LB LB LB | 33 43 44 46 | Thompson, Trenton McMorris, Patrick Lakalaka, Seyddrick Kaho, Vai Shawcroft, Michael | DB LB LB LB LB | 21 26 38 40 45 | Taylor, Corvan Sanford, Vince Meeks, Demonte Mock, Alec Gooding, Brandon |

AIR FORCE

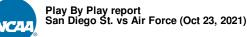
San Diego St.

2-Araiza, Matt, 5-Busbee, BJ, 6-Aleki, Andrew, 10-Tumblin, Noah, 13-Richardson, Isaiah, 13-Browning, Jack, 14-Shavers, Tyrell, 15-Byrd, Jordan, 17-Avinger, Noah, 19-White, Kyron, 21-Bell, Chance, 22-Bell, Greg, 23-McElvane, Isaiah, 24-Olubi, Segun, 27-Barfield, Cedarious, 29-Mwata, Allan, 30-Avinger, Lucky, 34-Baskerville, CJ, 38-Armstead, Jaylon, 39-Fountain, Garret, 42-Anderson, Brady, 45-Draeger, Wyatt, 50-Wintermeyer, Ryan, 52-Lecky, Jalil, 55-Mailangi, Sefo, 59-Raab, Jacob, 60-Hernandez, Sebastian, 62-Harrison, Jonathan, 69-Gudino, Dominic, 81-Dedeaux, Ethan, 83-Shaw, Mekhi, 87-Duru, Koby, 90-Okpoko, Daniel, 91-Neves, Kahi, 95-Sims, Nassir

Air Force

2-Castonguay, Eian, 4-Jones, James, 6-Bryan, Warren, 8-Hughes, DeAndre, 9-Larrier, Zachary, 10-Mergerson, Jalen, 11-Spiewak, Jake, 11-Goff, Camby, 15-Gidrey, Jordan, 16-Goodwin, Jayden, 17-Kelly, Zion, 24-Eldridge III, John Lee, 27-Jefferson, Ben, 27-Blackmon, TD, 28-Michel, Emmanuel, 31-Richter, Bo, 35-Youngblood, Johnathan, 36-Humphrey, Caleb, 39-Bentley, Brendan, 43-Dapore, Matthew, 44-Fattah, Omar, 48-Thiergood, Jayden, 56-Hiestand, Mark, 68-Paglialong, Thor, 75-Jackman, Ethan, 81-King, Dalton, 84-Rillos, Caleb, 87-Blum, Caden, 92-Brockman, Elijah, 93-Honaker, Brice, 95-Bay, Carson, 97-Goldberg, Jacob, 99-Bein, Charles





1st Quarter

San Diego St. wins toss and defers; AF will receive; SDS will defend South end-zone. #2 M.Araiza kickoff 65 yards to the AF 00, Touchback.

Air Force drive starts at 15:00

- 1-10 AF 25 #0 M.Davis rush for 1 yard gain to the AF 26 (#9 T.Hawkins). 2-9 AF 26 #4 H.Daniels pass incomplete to #0 M.Davis.
- AF 26 #4 H.Daniels pass intercepted by #12 D.Branch at AF 36 #12 D.Branch return 27 yards to the AF 09 (#20 B.Roberts). 3-9
 - 3 plays, 1 yards, 00:52

San Diego St. drive starts at 14:08

- AF 09 #26 K.Williams rush for 6 yards gain to the AF 03 (#40 A.Mock). 1-G
- #26 K.Williams rush for 2 yards gain to the AF 01 (#26 V.Sanford). #26 K.Williams rush for 4 yards loss to the AF 05 (#94 J.Jackson). AF 03 2-G
- AF 01 3-G
- AF 05 #2 M.Araiza field goal attempt from 22 yards GOOD, clock 12:26 4-G

San Diego St. 3, Air Force 0.

| | San Diego St. 3, Air Force 0. | |
|---------------|--|----|
| | 4 plays, 4 yards, 01:42 | |
| | #2 M.Araiza kickoff 65 yards to the AF 00, Touchback. | |
| Air Force dri | ve starts at 12:26 | |
| 1-10 AF 25 | #20 B.Roberts rush for 5 yards gain to the AF 30 (#54 C.McDonald). | |
| 2-5 AF 30 | PENALTY SDS Offside (#99 C.Thomas) 5 yards from AF 30 to AF 35, 1ST DOWN. NO PLAY. | X1 |
| | #13 B.Lewis rush for 3 yards gain to the AF 38, out of bounds. | |
| | #20 B.Roberts rush for 4 yards gain to the AF 42 (#33 P.McMorris). | |
| | #4 H.Daniels rush for 2 yards gain to the AF 44 (#43 S.Lakalaka; #99 C.Thomas). | |
| | #44 O.Fattah rush for 8 yards gain to the SDS48 (#46 M.Shawcroft; #9 T.Hawkins), 1ST DOWN. | R2 |
| | #44 O.Fattah rush for 0 yards to the SDS48 (#66 J.Tavai). | |
| | #0 M.Davis rush for 3 yards gain to the SDS45 (#12 D.Branch), out of bounds. | |
| | #4 H.Daniels rush for 3 yards gain to the SDS42 (#2 K.Banks). | |
| | #95 C.Bay punt 41 yards to the SDS01. | |
| | 8 plays, 33 yards, 04:30 | |
| San Diego St | drive starts at 07:56 | |
| 1-10 SDS01 | #26 K.Williams rush for 1 yard gain to the SDS02 (#40 A.Mock). | |
| 2-9 SDS02 | PENALTY SDS False Start (#82 J.Rudolph) 1 yard from SDS02 to SDS01. NO PLAY. | |
| 2-10 SDS01 | #7 L.Johnson pass complete to #96 E.Kothe for 6 yards to the SDS07 (#21 C.Taylor). | |
| | #7 L.Johnson pass complete to #45 J.Matthews for 0 yards to the SDS07 (#11 C.Goff). | |
| | #2 M.Araiza punt 81 yards to the AF 12. | |
| | 3 plays, 6 yards, 02:31 | |
| Air Force dri | ve starts at 05:25 | |
| 1-10 AF 12 | #4 H.Daniels rush for 2 yards gain to the AF 14 (#46 M.Shawcroft). | |
| 2-8 AF 14 | #4 H.Daniels pass incomplete to #0 M.Davis. | |
| 3-8 AF 14 | #8 D.Hughes rush for 4 yards gain to the AF 18 (#27 C.Barfield), out of bounds. | |
| 4-4 AF 18 | #95 C.Bay punt 42 yards to the SDS40 fair catch by #15 J.Byrd at SDS40. | |
| | 3 plays, 6 yards, 01:15 | |
| San Diego St | . drive starts at 04:10 | |
| 1-10 SDS40 | #21 C.Bell rush for 3 yards gain to the SDS43 (#94 J.Jackson). | |
| 2-7 SDS43 | #7 L.Johnson pass complete to #88 D.Bellinger for 0 yards to the SDS43 (#21 C.Taylor; #45 B.Gooding). | |
| | #7 L.Johnson pass complete to #45 J.Matthews for 5 yards to the SDS48 (#40 A.Mock). | |
| | #2 M.Araiza punt 42 yards to the AF 10 fair catch by #0 M.Davis at AF 10. | |
| | 3 plays, 8 yards, 02:00 | |
| Air Force dri | ve starts at 02:10 | |
| 1-10 AF 10 | #4 H.Daniels rush for 14 yards gain to the AF 24 (#33 P.McMorris), 1ST DOWN. | R3 |
| | #4 H Daniele ruch for 11 yords goin to the AE 25 fumbled by #4 H Daniele at AE 20 ferred by #10 D Brench recovered by AE | |

1-1 #4 H.Daniels rush for 11 yards gain to the AF 35 fumbled by #4 H.Daniels at AF 32 forced by #12 D.Branch recovered by AF R4 1-10 AF 24 #11 J.Spiewak at AF 35 (#6 A.Aleki), 1ST DOWN.

1-10 AF 35 #20 B.Roberts rush for 1 yard gain to the AF 36 (#66 J.Tavai).

2-9 AF 36 #13 B.Lewis rush for 2 yards gain to the AF 38 (#12 D.Branch; #27 C.Barfield).

| | Time | | | 1st Downs | | | Conve | ersions | | | |
|---------------|-------|-------|---|-----------|---|---|-------|---------|---------|----------|-----------|
| Summary | Score | Poss | R | Р | Х | Т | 3rd | 4td | Rushing | Passing | Penalties |
| San Diego St. | 3 | 06:13 | 0 | 0 | 0 | 0 | 0-3 | 0-0 | 5-8 | 4-4-0-11 | 2-6 |
| Air Force | 0 | 08:47 | 3 | 0 | 1 | 4 | 0-4 | 1-1 | 15-63 | 0-3-1-0 | 0-0 |





| FIRST QUARTER | | | | | | | | SDS | | | | AF | | |
|-----------------------|---------|-------|--------|-------|------|------|----------------|--------|-------|-------|-----|--------|------|------|
| Score | | | | | | | | 3 | | | | 0 | | |
| FIRST DOWNS | | | | | | | | 0 | | | | 4 | | |
| RUSHES-YARDS (NE | ET) | | | | | | | 5-8 | | | | 15-63 | 3 | |
| PASSING YDS (NET |) | | | | | | | 11 | | | | 0 | | |
| Passes Cmp-Att-Int | | | | | | | | 4-4-0 | | | | 0-3-1 | | |
| TOTAL OFFENSE PI | AYS-YAF | DS | | | | | | 9-19 | | | | 18-63 | 3 | |
| Fumble Returns-Yards | 5 | | | | | | | 0-0 | | | | 0-0 | | |
| Punt Returns-Yards | | | | | | | | 0-0 | | | | 0-0 | | |
| Kickoff Returns-Yards | ; | | | | | | | 0-0 | | | | 0-0 | | |
| Interception Returns- | /ards | | | | | | | 1-27 | | | | 0-0 | | |
| Punts (Number-Avg) | | | | | | | | 2-61.5 | | | | 2-41. | 5 | |
| Fumbles-Lost | | | | | | | | 0-0 | | | | 1-0 | | |
| Penalties-Yards | | | | | | | | 2-6 | | | | 0-0 | | |
| Possession Time | | | | | | | | 06:13 | | | | 08:4 | 7 | |
| Third-Down Conversion | ons | | | | | | | 0 of 3 | | | | 0 of 4 | 4 | |
| Fourth-Down Convers | ions | | | | | | | 0 of 0 | | | | 1 of | 1 | |
| Red-Zone Scores-Cha | ances | | | | | | | 1-1 | | | | 0-0 | | |
| | SAI | N DIE | GO ST. | | | | | A | IR FO | RCE | | | | |
| Rushing | No. | Gain | Loss | Net T | D Lg | Avg | Rushing | No. | Gain | Loss | Net | TD | Lg | Avg |
| Kaegun Williams | 4 | 9 | 4 | 5 C |) 6 | 1.2 | Haaziq Daniels | 5 | 32 | 0 | 32 | 0 | 14 | 6.4 |
| Chance Bell | 1 | 3 | 0 | 3 C |) 3 | 3.0 | Brad Roberts | 3 | 10 | 0 | 10 | 0 | 5 | 3.3 |
| | | | | | | | Omar Fattah | 2 | 8 | 0 | 8 | 0 | 8 | 4.0 |
| | | | | | | | Brandon Lewis | 2 | 5 | 0 | 5 | 0 | 3 | 2.5 |
| Passing | C-A-I | Y | ′ds TI |) Lo | ng | Sack | Passing | C-A-I | Y | ds T | D | Long | 9 | Sack |
| Lucas Johnson | 4-4-0 | | 11 0 | (| 6 | 0 | Haaziq Daniels | 0-3-1 | | 0 0 | 0 | 0 | | 0 |
| Receiving | TAR | No. | Yards | YAC | TD | Long | Receiving | TAR | No. | Yards | YA | C | TD | Long |
| Jesse Matthews | 2 | 2 | 5 | 4 | 0 | 5 | Micah Davis | 2 | 0 | 0 | 0 | | 0 | 0 |
| Elijah Kothe | 1 | 1 | 6 | 1 | 0 | 6 | Brandon Lewis | 1 | 0 | 0 | 0 | | 0 | 0 |
| Daniel Bellinger | 1 | 1 | 0 | 3 | 0 | 0 | | | | | | | | |
| Punting | No. | Yds | Avg | Long | In20 | тв | Punting | No. | Yds | Avg | Lon | g | In20 | ТВ |
| Matt Araiza | 2 | 123 | 61.5 | 81 | 2 | 0 | Carson Bay | 2 | 83 | 41.5 | 42 | | 1 | 0 |
| Punt Returns | No. | | Yards | TD | L | .ong | Punt Returns | No. | | Yards | 1 | D | L | .ong |
| Kick Returns | No. | | Yards | TD | L | .ong | Kick Returns | No. | | Yards | ٦ | D | L | .ong |
| Tackles | UA-A | 1 | Total | Sac | ks | TFL | Tackles | UA-A | 4 | Total | S | Sacks | | TFL |
| Dallas Branch | 2-1 | | 3 | 0.0 |) | 0.0 | Alec Mock | 3-0 | | 3 | | 0.0 | | 0.0 |
| Cedarious Barfield | 1-1 | | 2 | 0.0 | • | 0.0 | Corvan Taylor | 1-1 | | 2 | | 0.0 | | 0.0 |
| Jonah Tavai | 2-0 | | 2 | 0.0 |) | 0.0 | Jordan Jackson | 2-0 | | 2 | | 0.0 | | 1.0 |
| | | | | | | | | | | | | | | |

1st 12:26 SDS - #2 M.Araiza 22 yd FG, 4-4, 01:42

1-1

2

0.0

0.0

Brad Roberts

1-0

1

0.0

Michael Shawcroft

Qtr Time Scoring Play

V-Н 3-0

0.0



VCAA

| | | 2nd Quarter | |
|-------|---------|--|------------|
| 3-7 | AF 38 | #23 D.Kinamon rush for 6 yards gain to the AF 44 (#27 C.Barfield), out of bounds. | |
| 4-1 | AF 44 | #4 H.Daniels rush for 2 yards loss to the AF 42 (#2 K.Banks). | |
| | | 6 plays, 32 yards, 02:43 | |
| | | St. drive starts at 14:27 | |
| | | #15 J.Byrd rush for 8 yards gain to the AF 34 (#7 T.Taylor; #21 C.Taylor). | |
| | | #15 J.Byrd rush for 4 yards gain to the AF 30 (#38 D.Meeks), 1ST DOWN. | R1 |
| | | #7 L.Johnson pass incomplete to #45 J.Matthews QB hurried by #49 C.Herrera. | |
| 2-10 | AF 30 | #26 K.Williams rush for 7 yards gain to the AF 23 (#7 T.Taylor). (12:18) Timeout by SDS. | |
| 33 | VE 23 | PENALTY SDS False Start (#88 D.Bellinger) 5 yards from AF 23 to AF 28. NO PLAY. | |
| | | #7 L.Johnson pass complete to #96 E.Kothe for 13 yards to the AF 15, End Of Play, 1ST DOWN. | P2 |
| | | #21 C.Bell rush for 0 yards to the AF 15 (#11 C.Goff). | 12 |
| | | #7 L.Johnson rush for 7 yards gain to the AF 08 (#35 J.Youngblood). | |
| | | #21 C.Bell rush for 2 yards gain to the AF 06 (#26 V.Sanford; #92 E.Brockman). | |
| | | #21 C.Bell rush for 2 yards gain to the AF 04 (#7 T.Taylor), 1ST DOWN. | R3 |
| | | #7 L.Johnson pass incomplete to #14 T.Shavers broken up by #3 T.Bugg III. | |
| | | #15 J.Byrd rush for 3 yards gain to the AF 01 (#49 C.Herrera). | |
| 3-G | AF 01 | #26 K.Williams rush for 1 yard gain to the AF 00 TOUCHDOWN, clock 08:42. | |
| | | #2 M.Araiza kick attempt good. | |
| | | San Diego St. 10, Air Force 0. | |
| | | 12 plays, 42 yards, 05:45 | |
| | _ | #2 M.Araiza kickoff 65 yards to the AF 00, Touchback. | |
| | | ive starts at 08:42 | |
| | | #23 D.Kinamon rush for 4 yards gain to the AF 29 (#33 P.McMorris). | |
| | | PENALTY SDS Offside (#95 N.Sims) 5 yards from AF 29 to AF 34. NO PLAY. | D 5 |
| | | #20 B.Roberts rush for 11 yards gain to the AF 45 (#27 C.Barfield), 1ST DOWN. | R5 |
| | | #20 B.Roberts rush for 3 yards gain to the AF 48 (#27 C.Barfield; #54 C.McDonald). | |
| | | #4 H.Daniels pass incomplete to #87 C.Blum. | |
| 3-7 | AF 40 | #4 H.Daniels pass complete to #8 D.Hughes for 2 yards loss to the AF 46 fumbled by #8 D.Hughes at SDS50 forced by #18 T.Thompson recovered by SDS #17 N.Avinger at AF 46 #17 N.Avinger return 0 yards to the AF 46, End Of Play. | |
| | | 5 plays, 21 yards, 02:21 | |
| San I | Diego S | St. drive starts at 06:21 | |
| | | #15 J.Byrd rush for 3 yards gain to the AF 43 (#11 C.Goff). | |
| | | #7 L.Johnson pass complete to #14 T.Shavers for 6 yards to the AF 37 (#9 M.Mack II; #11 C.Goff). | |
| | | #15 J.Byrd rush for 8 yards gain to the AF 29 (#3 T.Bugg III), 1ST DOWN. | R4 |
| | | #7 L.Johnson pass complete to #5 B.Busbee for 3 yards to the AF 26 (#40 A.Mock; #7 T.Taylor). | |
| 2-7 | AF 26 | #7 L.Johnson pass incomplete to #14 T.Shavers PENALTY SDS Holding (#88 D.Bellinger) 10 yards from AF 26 to AF 36. NO | |
| | | PLAY. | |
| 2-17 | AF 36 | #21 C.Bell rush for 4 yards gain to the AF 32 (#7 T.Taylor). | |
| 3-13 | AF 32 | PENALTY SDS False Start (#72 A.Uluave) 5 yards from AF 32 to AF 37. NO PLAY. | |
| 3-18 | AF 37 | PENALTY SDS False Start (#61 B.Crenshaw-Dickson) 5 yards from AF 37 to AF 42. NO PLAY. | |
| | | #26 K.Williams rush for 8 yards gain to the AF 34 (#21 C.Taylor). | |
| 4-15 | AF 34 | #2 M.Araiza field goal attempt from 51 yards GOOD, clock 01:54. | t |
| | | San Diego St. 13, Air Force 0. | |
| | | 7 plays, 12 yards, 04:27 | |
| Air F | orce di | #2 M.Araiza kickoff 65 yards to the AF 00, Touchback. | |

Air Force drive starts at 01:54

Air Force drive starts at 01:54 1-10 AF 25 #20 B.Roberts rush for 2 yards gain to the AF 27 (#10 N.Tumblin). 2-8 AF 27 #0 M.Davis rush for 1 yard gain to the AF 28 (#9 T.Hawkins). 3-7 AF 28 #20 B.Roberts rush for 1 yard gain to the AF 29, End Of Play. *3 plays, 4 yards, 01:54*

| | | Time | | 1st Downs | | | Conve | ersions | | | |
|---------------|-------|-------|---|-----------|---|---|-------|---------|---------|----------|-----------|
| Summary | Score | Poss | R | Р | Х | т | 3rd | 4td | Rushing | Passing | Penalties |
| San Diego St. | 10 | 10:12 | 3 | 1 | 0 | 4 | 3-5 | 1-1 | 13-57 | 3-5-0-22 | 5-30 |
| Air Force | 0 | 04:48 | 1 | 0 | 0 | 1 | 0-3 | 0-1 | 8-26 | 1-2-02 | 0-0 |





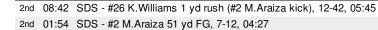
| SECOND QUARTER | SDS | AF |
|----------------------------|-----------|--------|
| Score | 10 | 0 |
| FIRST DOWNS | 4 | 1 |
| RUSHES-YARDS (NET) | 13-57 | 8-26 |
| PASSING YDS (NET) | 22 | -2 |
| Passes Cmp-Att-Int | 3-5-0 | 1-2-0 |
| TOTAL OFFENSE PLAYS-YARDS | 18-79 | 10-24 |
| Fumble Returns-Yards | 1-0 | 0-0 |
| Punt Returns-Yards | 0-0 | 0-0 |
| Kickoff Returns-Yards | 0-0 | 0-0 |
| Interception Returns-Yards | 0-0 | 0-0 |
| Punts (Number-Avg) | 0-0.0 | 0-0.0 |
| Fumbles-Lost | 0-0 | 1-1 |
| Penalties-Yards | 5-30 | 0-0 |
| Possession Time | 10:12 | 04:48 |
| Third-Down Conversions | 3 of 5 | 0 of 3 |
| Fourth-Down Conversions | 1 of 1 | 0 of 1 |
| Red-Zone Scores-Chances | 1-1 | 0-0 |
| SAN DIEGO ST. | AIR FORCE | |

SAN DIEGO ST.

| Rushing | No. | Gain | Loss | Net | TD | Lg | Avg |
|---------------------|-------|------|-------|-----|-------|------|------|
| Jordan Byrd | 5 | 26 | 0 | 26 | 0 | 8 | 5.2 |
| Kaegun Williams | 3 | 16 | 0 | 16 | 1 | 8 | 5.3 |
| Chance Bell | 4 | 8 | 0 | 8 | 0 | 4 | 2.0 |
| Lucas Johnson | 1 | 7 | 0 | 7 | 0 | 7 | 7.0 |
| Passing | C-A-I | | Yds | TD | Lon | g | Sack |
| Lucas Johnson | 3-5-0 | | 22 | 0 | 13 | | 0 |
| Receiving | TAR | No. | Yard | s Y | AC | TD | Long |
| Elijah Kothe | 1 | 1 | 13 | | 0 | 0 | 13 |
| Tyrell Shavers | 2 | 1 | 6 | | 7 | 0 | 6 |
| BJ Busbee | 1 | 1 | 3 | | 7 | 0 | 3 |
| Jesse Matthews | 1 | 0 | 0 | | 0 | 0 | 0 |
| Punting | No. | Yds | Avg | Lo | ng | In20 | тв |
| Punt Returns | No. | | Yards | | TD | L | .ong |
| Kick Returns | No. | | Yards | | TD | L | .ong |
| Tackles | UA-/ | A | Total | | Sacks | ; | TFL |
| Cedarious Barfield | 2-1 | | 3 | | 0.0 | | 0.0 |
| Caden McDonald | 0-1 | | 1 | | 0.0 | | 0.0 |
| Keshawn Banks | 1-0 | | 1 | | 0.0 | | 1.0 |
| Noah Tumblin | 1-0 | | 1 | | 0.0 | | 0.0 |
| Qtr Time Scoring Pl | ay | | | | | | |

| A | | JRCE | | | | |
|-------|---|--|---|---|---|--|
| No. | Gain | Loss | Net | TD | Lg | Avg |
| 4 | 17 | 0 | 17 | 0 | 11 | 4.2 |
| 2 | 10 | 0 | 10 | 0 | 6 | 5.0 |
| 1 | 1 | 0 | 1 | 0 | 1 | 1.0 |
| 1 | 0 | 2 | -2 | 0 | 0 | -2.0 |
| C-A-I | ١ | íds í | TD | Long | I | Sack |
| 1-2-0 | | -2 | 0 | 0 | | 0 |
| TAR | No. | Yards | s Y/ | AC - | TD | Long |
| 1 | 1 | -2 | | 7 | 0 | 0 |
| 1 | 0 | 0 | (| C | 0 | 0 |
| | No. 4 2 1 1 C-A-I 1-2-0 TAR 1 | No. Gain 4 17 2 10 1 1 1 0 C-A-I V 1-2-0 V TAR No. 1 1 | Image: Non-Strain (Non-Strain (| No. Gain Loss Net 4 17 0 17 2 10 0 10 1 1 0 1 1 0 2 -2 C-A-I Yds TU 1 1-2-0 -2 0 1 1-2-0 -2 0 1 1-2-0 -2 0 1 1 1 -2 1 1 | No. Gain Loss Net TD 4 17 0 17 0 2 10 0 10 0 1 1 0 1 0 1 0 2 0 0 1 0 2 2 0 C-A-I Yds TD Long 1-2-0 -2 0 0 1-2-0 -2 0 0 TAR No. Yards YAC 1 1 1 -2 7 1 | No. Gain Loss Net TD Lg 4 17 0 17 0 11 2 10 0 10 0 11 2 10 0 10 0 11 1 1 0 10 1 0 1 1 0 2 -2 0 0 0 1-2 7-2 0 0 1 |

| Punting | No. | Yds Avg | Long | In20 TB |
|---------------|------|---------|-------|---------|
| Punt Returns | No. | Yards | TD | Long |
| Kick Returns | No. | Yards | TD | Long |
| Tackles | UA-A | Total | Sacks | TFL |
| Trey Taylor | 3-2 | 5 | 0.0 | 0.0 |
| Camby Goff | 2-1 | 3 | 0.0 | 0.0 |
| Corvan Taylor | 1-1 | 2 | 0.0 | 0.0 |
| Alec Mock | 0-1 | 1 | 0.0 | 0.0 |
| | | | | V-H |
| | | | | 7-0 |
| | | | | 10-0 |







| #02 P. Hanakar kial | 3rd Quarter | |
|---|---|-----|
| #93 B.Honaker Kick San Diego St. drive starts at 14: | koff 63 yards to the SDS02 #15 J.Byrd return 23 yards to the SDS25 (#35 J.Youngblood). | |
| • | s complete to #45 J.Matthews for 10 yards to the SDS35 (#9 M.Mack II), out of bounds, 1ST DOWN. | P5 |
| | h for 2 yards gain to the SDS37 (#3 T.Bugg III). | 10 |
| | s complete to #15 J.Byrd for 20 yards to the AF 43 (#7 T.Taylor), out of bounds, 1ST DOWN. | P6 |
| 1-10 AF 43 #15 J.Byrd rush for | r 6 yards gain to the AF 37 (#7 T.Taylor). | |
| 2-4 AF 37 #22 G.Bell rush for | 2 ýards gain to the AF 35 (#92 E.Brockman). | |
| 3-2 AF 35 #21 C.Bell rush for | 32 yards gain to the AF 03 (#7 T.Taylor), 1ST DOWN. | R7 |
| 1-G AF 03 #21 C.Bell rush for | 3 yards gain to the AF 00 TOUCHDOWN, clock 11:05. | |
| AF 03 #2 M.Araiza kick at | | |
| | San Diego St. 20, Air Force 0. | |
| | 7 plays, 75 yards, 03:48 | |
| | f 65 yards to the AF 00, Touchback. | |
| Air Force drive starts at 11:05 | | |
| 1-10 AF 25 #28 E.Michel rush 1 | for 2 yards loss to the AF 23 (#46 M.Shawcroft), out of bounds. | |
| 2-12 AF 23 #4 H.Daniels pass | | |
| 3-12 AF 23 #4 H.Daniels pass | complete to #13 B.Lewis for 11 yards to the AF 34 (#46 M.Shawcroft). side (#2 K.Banks) 5 yards from AF 34 to AF 39, 1ST DOWN. NO PLAY. | X6 |
| | for 2 yards gain to the AF 41 (#66 J.Tavai) PENALTY AF Personal Foul (#63 E.Smalley) 15 yards from | 70 |
| AF 39 to AF 24. NC | | |
| | for 7 yards gain to the AF 31 (#43 S.Lakalaka). | |
| | for 7 yards gain to the AF 38 (#46 M.Shawcroft; #44 V.Kaho). | |
| 3-11 AF 38 #4 H.Daniels pass | incomplete to #0 M Davis. | |
| 4-11 AF 38 #95 C.Bay punt 35 | | |
| ·····, period | 6 plays, 13 yards, 02:57 | |
| San Diego St. drive starts at 08: | | |
| 1-10 SDS27 #7 L.Johnson sack | ed for loss of 11 yards to the SDS16 (#94 J.Jackson). | |
| | · 4 yards gain to the SDS20 (#26 V.Sanford). | |
| | for 5 yards gain to the SDS25 (#3 T.Bugg III). | |
| 4-12 SDS25 #2 M.Araiza punt 6 | 7 yards to the AF 08 #0 M.Davis return 20 yards to the AF 28, out of bounds PENALTY SDS Personal | |
| Foul (#44 V.Kaho) | 15 yards from AF 28 to AF 43. | |
| Air Force drive starts at 06:04 | 3 plays, -2 yards, 02:04 | |
| Air Force drive starts at 06:04 | for Querde spin to the AF AF (#C.A.Aleki) | |
| | for 2 yards gain to the AF 45 (#6 A.Aleki). | |
| | for 6 yards gain to the SDS49 (#33 P.McMorris). for 6 yards gain to the SDS43 (#46 M.Shawcroft), 1ST DOWN. | R7 |
| | or 3 yards gain to the SDS40 (#6 A.Aleki). | Π/ |
| 2_{-7} SDS40 #44 O Fattah rush | for 8 yards gain to the SDS40 (#0 A.Alexi). | R8 |
| | r 9 yards gain to the SDS23 (#33 P.McMorris). | 110 |
| 2-1 SDS23 #28 F.Michel rush 1 | for 4 yards gain to the SDS19 (#44 V.Kaho), 1ST DOWN. | R9 |
| 1-10 SDS19 #28 E.Michel rush 1 | for 0 yards to the SDS19 (#66 J.Tavai). | |
| | r 1 yard gain to the SDS18 (#34 C.Baskerville). | |
| 3-9 SDS18 #6 W.Bryan rush fo | pr 5 yards gain to the SDS13 (#99 C.Thomas). | |
| 4-4 SDS13 #6 W.Bryan pass c | complete to #81 D.King for 13 yards to the SDS00 TOUCHDOWN, clock 01:07, 1ST DOWN. The previous | P10 |
| play is under review | w. The ruling on the field has been overturned. The pass was complete (OVERTURNED PLAY: #6 | |
| W.Bryan pass inco | mplete to #81 D.King broken up by #33 P.McMorris). | |
| SDS03 #43 M.Dapore kick | | , |
| | San Diego St. 20, Air Force 7. | |
| | 11 plays, 57 yards, 04:57 | |
| #93 B.Honaker kick | koff 65 yards to the SDS00 #15 J.Byrd return 23 yards to the SDS23 (#16 J.Goodwin), out of bounds. | |
| San Diego St. drive starts at 01: | :U2 | |

1-10 SDS23 #21 C.Bell rush for 4 yards gain to the SDS27 (#9 M.Mack II).
2-6 SDS27 #22 G.Bell rush for 5 yards gain to the SDS32 (#26 V.Sanford).

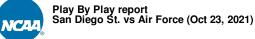
| | | Time 1st Downs Co | | Conve | Conversions | | | | | | |
|---------------|-------|-------------------|---|-------|-------------|---|-----|-----|---------|----------|-----------|
| Summary | Score | Poss | R | Р | Х | т | 3rd | 4td | Rushing | Passing | Penalties |
| San Diego St. | 7 | 07:06 | 1 | 2 | 0 | 3 | 1-2 | 0-0 | 10-52 | 2-2-0-30 | 2-20 |
| Air Force | 7 | 07:54 | 3 | 1 | 1 | 5 | 1-4 | 1-1 | 13-56 | 2-4-0-24 | 1-15 |





| THIRD QUARTER | | | | | | | | SDS | | | | AF | | | |
|------------------------|---------|------|-------------|------------|------|------|-----------------|--------|--------|-------------|---------|---------|------|---------------|--|
| Score | | | | | | | | 7 | | | | 7 | | | |
| FIRST DOWNS | | | | | | | | 3 | | | | 5 | | | |
| RUSHES-YARDS (NE | T) | | | | | | | 10-52 | | | | 13-56 | 3 | | |
| PASSING YDS (NET) | | | | | | | | 30 | | | | 24 | | | |
| Passes Cmp-Att-Int | | | | | | | | 2-2-0 | | | | 2-4-0 |) | | |
| TOTAL OFFENSE PL | AYS-YAF | RDS | | | | | | 12-82 | | | | 17-80 |) | | |
| Fumble Returns-Yards | | | | | | | | 0-0 | | | | 0-0 | | | |
| Punt Returns-Yards | | | | | | | | 0-0 | | | | 1-20 | | | |
| Kickoff Returns-Yards | | | | | | | | 2-46 | | | | 0-0 | | | |
| Interception Returns-Y | ards | | | | | | | 0-0 | | | | 0-0 | | | |
| Punts (Number-Avg) | | | | | | | | 1-67.0 | | | | 1-35. | 0 | | |
| Fumbles-Lost | | | | | | | | 0-0 | | | | 0-0 | | | |
| Penalties-Yards | | | | | | | | 2-20 | | | | 1-15 | | | |
| Possession Time | | | | | | | | 07:06 | | | | 07:54 | | | |
| Third-Down Conversion | าร | | | | | | | 1 of 2 | | | | 1 of 4 | | | |
| Fourth-Down Conversi | - | | | | | | | 0 of 0 | | | | 1 of | | | |
| Red-Zone Scores-Cha | | | | | | | | 1-1 | | | | 1-1 | | | |
| | | | GO ST. | | | | | | AIR FC | BCE | | ••• | | | |
| Rushing | | Gain | Loss | Net T | D Lg | Avg | Rushing | No. | Gain | Loss | Net | TD | Lg | Ave | |
| Chance Bell | 3 | 39 | 0 | 39 1 | | 13.0 | Haaziq Daniels | 3 | 20 | 0 | 20 | 0 | 7 | 6.7 | |
| Greg Bell | 3 | 11 | 0 | 11 0 | | 3.7 | Omar Fattah | 3 | 16 | 0 | 16 | 0 | 8 | 5.3 | |
| Jordan Byrd | 1 | 6 | 0 | 6 0 | | 6.0 | Micah Davis | 2 | 10 | 0 | 10 | 0 | 9 | 5.0 | |
| Kaegun Williams | 1 | 2 | 0 | 2 0 | 2 | 2.0 | Warren Bryan | 2 | 8 | 0 | 8 | 0 | 5 | 4.0 | |
| Passing | C-A-I | Y | ′ds T | D Lo | ng | Sack | Passing | C-A- | I Y | ds 1 | D | Long | 1 | Sack | |
| Lucas Johnson | 2-2-0 | | | | 20 | 1 | Warren Bryan | 1-1-(| | | 1 | 13 | , | 0 | |
| | 220 | · | | - | .0 | | Haaziq Daniels | 1-3-0 | | | 0 | 11 | | 0 | |
| Receiving | TAR | No. | Yards | YAC | TD | Long | Receiving | TAR | No. | Yards | ° YA | | TD | Long | |
| Jordan Byrd | 1 | 1 | 20 | 25 | 0 | 20 | Dalton King | 1 | 1 | 13 | 1 | | 1 | 13 | |
| Jesse Matthews | 1 | 1 | 10 | 5 | 0 | 10 | Brandon Lewis | 2 | 1 | 11 | 2 | | 0 | 11 | |
| | | | 10 | 5 | U | 10 | Micah Davis | 1 | 0 | 0 | (| | 0 | 0 | |
| Punting | No. | Yds | Ava | Long | In20 | ТВ | Punting | No. | Yds | Avg | Lor | | In20 | ТВ | |
| Matt Araiza | 1 | 67 | Avg 67.0 | Long 67 | 0 | 0 | Carson Bay | 1 | 35 | 35.0 | 35 | • | 0 | 0 | |
| | | 67 | | - | | • | , | | 30 | | | | - | | |
| Punt Returns | No. | | Yards | TD | L | .ong | Punt Returns | No. | | Yards | | TD | | ong | |
| Kiek Deturne | Ne | | Varda | TD | | | Micah Davis | 1 | | 20 Varda | | 0 TD | | 20 • • • • | |
| Kick Returns | No. | | Yards | TD | | ong | Kick Returns | No. | | Yards | | TD | L | ong | |
| Jordan Byrd | 2 | | 46 Totol | 0 | ka | 23 | Teekler | | ٨ | Taial | | Carles | | TEI | |
| | UA-A | | Total | Sac | | TFL | Tackles | UA- | | Total | | Sacks | | TFL | |
| Michael Shawcroft | 4-1 | | 5 | 0.0 | | 1.0 | Trey Taylor | 3-0 | | 3 | | 0.0 | | 0.0 | |
| Andrew Aleki | 2-0 | | 2 | 0.0 | | 0.0 | Michael Mack II | 2-0 | | 2 | | 0.0 | | 0.0 | |
| Patrick McMorris | 2-0 | | 2 | 0.0 | | 0.0 | Tre Bugg III | 2-0 | | 2 | | 0.0 | | 0.0 | |
| Vai Kaho | 1-1 | | 2 | 0.0 |) | 0.0 | Vince Sanford | 2-0 |) | 2 | | 0.0 | | 0.0 | |
| Qtr Time Scoring I | Play | | | | | | | | | | | | | V-H | |
| 3rd 11:05 SDS - #21 | - | | | | | | | | | | | | | | |





| | | | | | 41 | h Quai | ter | | | | |
|----------------|--|--------------|-----------|-----------|------------|-------------|---------------|--------------|----------------|----------------|-------------|
| 3-1 SDS32 | #22 G.Bell rush for | r 5 yards g | ain to th | e SDS3 | | | | l. | | | R8 |
| 1-10 SDS37 | #7 L.Johnson pass | s complete | to #96 l | E.Kothe | for 6 yar | ds to th | e SDS43, E | nd Of Play. | | | Do |
| | #22 G.Bell rush for #22 G.Bell rush for | | | | | | a), ISI DO | WIN. | | | R9 |
| 2-6 AF 42 | PENALTY SDS Fa | lse Start (# | 464 C.M | artinez) | 5 yards f | from AF | 42 to AF 4 | 7. NO PLA | Υ. | | |
| | #22 G.Bell rush for | | | | | | (n) | | | | |
| | #22 G.Bell rush for #2 M.Araiza punt 2 | | | | | | | AF 11. | | | |
| | | , | | | | | ds, 05:30 | | | | |
| | ve starts at 10:32 #9 Z.Larrier rush f | or 16 varde | e agin ta | the AF | 27 (#33 | P McMa | orrie) out of | f hounds 1 | | | R11 |
| | #6 W.Bryan pass i | | | | 27 (#00 | 1 .10101010 | , out of | bounds, i | or bown. | | |
| | #44 O.Fattah rush | | | | | | | | | | D 10 |
| | #6 W.Bryan rush fo #6 W.Bryan pass of | | | | | | | | nds. 1ST DOWN | J. | R12 P13 |
| 1-10 SDS30 | #44 O.Fattah rush | for 2 yard | s gain to | the SD | S28 (#9 | T.Hawk | ins; #99 C.] | Thomas). | | | |
| | #13 B.Lewis rush f | | | | | | | | | | |
| | #6 W.Bryan rush fo #28 E.Michel rush | | | | | | | ν. | | | R14 |
| 2-11 SDS19 | #6 W.Bryan sacke | d for loss c | of 2 yard | s to the | SDS21 (| #99 C.T | homas). | | | | |
| | #6 W.Bryan pass of #6 W.Bryan rush for the formation of t | | | | | | | | ompson), 1ST E | OWN. | P15 |
| | #44 O.Fattah rush | | | | | | 1115, #33 0. | momas). | | | |
| 3-G SDS03 | #6 W.Bryan pass i | ncomplete | to #11. | J.Spiewa | ak. È | , | <u></u> | | | | |
| | #23 D.Kinamon ru #43 M.Dapore kick | | | to the S | SDS00 T | OUCHD | OWN, clock | 03:59. | | | |
| 00000 | | (attempt g | 000. | Sar | n Diego | St. 20, / | Air Force 1 | 4. | | | |
| | #22 D L L | | | 0000 | | | ds, 06:33 | | | | |
| San Diego St | #93 B.Honaker kic t. drive starts at 03 | | ds to the | e SDS00 |), Iouchi | oack. | | | | | |
| | #7 L.Johnson pass | | to #45 . | J.Matthe | ews for 3 | yards to | o the SDS2 | 8 (#92 E.Br | rockman). | | |
| | #22 G.Bell rush for | | | | | | | | | | |
| 3-6 SDS29 | #22 G.Bell rush for (02:26) Timeout by | | an io in | e 3033 | 2 (#94 J. | Jackson | 1). | | | | |
| 4-3 SDS32 | #2 M.Áraiza punt § | | the AF | 13 fair c | | | | F 13. | | | |
| Air Force driv | ve starts at 02:18 | | | | 3 plays | s, 7 yaro | ls, 01:41 | | | | |
| | #6 W.Bryan pass i | ncomplete | to #13 I | 3.Lewis. | | | | | | | |
| 2-10 AF 13 | #6 W.Bryan pass i | ncomplete | to #11 、 | J.Spiewa | ak. | | | | | | |
| | #6 W.Bryan rush fo #6 W.Bryan pass of | | | | | | | 3 S.I akalak | (a) PENALTY A | F Chop Block 8 | vards |
| | from AF 16 to AF (| 08. NO PL/ | AY. | | i i i juic | | | o o.eunului | | | Juluo |
| 4-15 AF 08 | #95 C.Bay punt 41 | yards to t | he AF 4 | 9. | 0 mlava | Ever | 1- 00.40 | | | | |
| San Diego St | t. drive starts at 01 | :35 | | | s plays | , -5 yart | ls, 00:43 | | | | |
| | #26 K.Williams rus | h for 2 yar | ds gain | to the A | F 47 (#1 | 0 J.Mer | gerson). | | | | |
| 28 AE 47 | (01:31) Timeout by #26 K.Williams rus | | de apin | to tho A | E 28 (#7 | T Taylo | | W/NI | | | R10 |
| 2-0 AI 47 | (00:51) Timeout by | | us yain | | 1 30 (#7 | Т.Таую | n), 131 DO | VVIN. | | | 1110 |
| 1-10 AF 38 | Kneel down by #7 | | at AF 3 | 9 for los | ss of 1 ya | ırd. | | | | | |
| 2-11 AF 39 | (00:49) Timeout by Kneel down by #7 | | at AF 4 | 0 for los | s of 1 va | urd | | | | | |
| 3-12 AF 40 | PENALTY AF Offs | | | | | | o AF 35. N | O PLAY. | | | |
| | | | | | 4 plays, | 14 yard | ds, 01:35 | | | | |
| | | Time | | 1st D | owns | | Conve | rsions | | | |
| Summary | Score | Poss | R | Р | Х | Т | 3rd | 4td | Rushing | Passing | Penalties |
| San Diego St. | | 07:44 | 3 | 0 | 0 | 3 | 1-3 | 0-0 | 11-40 12-47 | 2-2-0-9 | 1-5 |
| Air Force | 7 | 07:16 | 3 | 2 | 0 | 5 | 3-5 | 1-1 | 12-47 | 2-6-0-45 | 2-13 |
| | | | | | | | | | | | |





| FOURTH QUARTER | | | | | | | | | SDS | | | | AF | | | | |
|-----------------------|----------|------|--------|------|-------|------|------|-----------------|--------|-------|------------------|------|--------|------|------|--|--|
| Score | | | | | | | | | 0 | | | | 7 | | | | |
| FIRST DOWNS | | | | | | | | | 3 | | | | 5 | | | | |
| RUSHES-YARDS (NE | ET) | | | | | | | | 11-40 | | | | 12-4 | 7 | | | |
| PASSING YDS (NET |) | | | | | | | | 9 | | | | 45 | | | | |
| Passes Cmp-Att-Int | | | | | | | | | 2-2-0 | | | | 2-6-0 |) | | | |
| TOTAL OFFENSE P | LAYS-YAF | RDS | | | | | | | 13-49 | | | | 18-9 | 2 | | | |
| Fumble Returns-Yard | s | | | | | | | | 0-0 | | | | 0-0 | | | | |
| Punt Returns-Yards | | | | | | | | | 0-0 | | | | 0-0 | | | | |
| Kickoff Returns-Yards | 6 | | | | | | | | 0-0 | | | | 0-0 | | | | |
| Interception Returns- | Yards | | | | | | | | 0-0 | | | | 0-0 | | | | |
| Punts (Number-Avg) | | | | | | | | | 2-42.0 | | | | 1-41. | 0 | | | |
| Fumbles-Lost | | | | | | | | | 0-0 | | | | 0-0 | | | | |
| Penalties-Yards | | | | | | | | | 1-5 | | | | 2-13 | | | | |
| Possession Time | | | | | | | | | 07:44 | | | | 07:1 | 3 | | | |
| Third-Down Conversion | ons | | | | | | | | 1 of 3 | | | | 3 of | 5 | | | |
| Fourth-Down Convers | ions | | | | | | | 0 of 0 | | | | | 1 of 1 | | | | |
| Red-Zone Scores-Cha | ances | | | | | | | | 0-0 | | | | 1-1 | | | | |
| | SA | | GO ST. | | | | | | Δ | IR FO | DRCE | | | | | | |
| Rushing | No. | Gain | Loss | Net | TD | Lg | Avg | Rushing | No. | Gain | Loss | Net | TD | Lg | Avg | | |
| Greg Bell | 7 | 33 | 2 | 31 | 0 | 11 | 4.4 | Warren Bryan | 5 | 18 | 2 | 16 | 0 | 9 | 3.2 | | |
| Kaegun Williams | 2 | 11 | 0 | 11 | 0 | 9 | 5.5 | Zachary Larrier | 1 | 16 | 0 | 16 | 0 | 16 | 16.0 | | |
| TEAM | 2 | 0 | 2 | -2 | 0 | 0 | -1.0 | Brandon Lewis | 1 | 7 | 0 | 7 | 0 | 7 | 7.0 | | |
| | | | | | | | | Omar Fattah | 3 | 6 | 0 | 6 | 0 | 3 | 2.0 | | |
| Passing | C-A-I | Y | ds | TD | Long | g | Sack | Passing | C-A-I | ١ | /ds ⁻ | ГD | Long | 3 | Sack | | |
| Lucas Johnson | 2-2-0 | | 9 | 0 | 6 | | 0 | Warren Bryan | 2-6-0 | | 45 | 0 | 31 | | 1 | | |
| Receiving | TAR | No. | Yards | s Y/ | AC | TD | Long | Receiving | TAR | No. | Yards | S YA | AC | TD | Long | | |
| Elijah Kothe | 1 | 1 | 6 | (| 0 | 0 | 6 | Jake Spiewak | 3 | 1 | 31 | | 8 | 0 | 31 | | |
| Jesse Matthews | 1 | 1 | 3 | 4 | 4 | 0 | 3 | Dane Kinamon | 1 | 1 | 14 | : | 5 | 0 | 14 | | |
| | | | | | | | | Brandon Lewis | 2 | 0 | 0 | | 0 | 0 | 0 | | |
| Punting | No. | Yds | Avg | Lo | ng | In20 | ТВ | Punting | No. | Yds | Avg | Lo | ng | In20 | тв | | |
| Matt Araiza | 2 | 84 | 42.0 | 5 | 5 | 2 | 0 | Carson Bay | 1 | 41 | 41.0 | 4 | 1 | 0 | 0 | | |
| Punt Returns | No. | | Yards | | TD | L | .ong | Punt Returns | No. | | Yards | | TD | L | ong | | |
| Kick Returns | No. | | Yards | | TD | L | .ong | Kick Returns | No. | | Yards | | TD | L | ong | | |
| Tackles | UA-A | 4 | Total | | Sacks | ; | TFL | Tackles | UA-/ | 4 | Total | | Sacks | | TFL | | |
| Cameron Thomas | 1-2 | | 3 | | 1.0 | | 1.0 | Trey Taylor | 3-0 | | 3 | | 0.0 | | 0.0 | | |
| Patrick McMorris | 1-1 | | 2 | | 0.0 | | 0.0 | Elijah Brockman | 2-0 | | 2 | | 0.0 | | 1.0 | | |
| Tayler Hawkins | 1-1 | | 2 | | 0.0 | | 0.0 | Camby Goff | 1-0 | | | | 0.0 | | 0.0 | | |
| Andrew Aleki | 1-0 | | 1 | | 0.0 | | 0.0 | Demonte Meeks | 1-0 | | 1 | | 0.0 | | 0.0 | | |
| | | | | | | | | | | | | | | | | | |

