

# SAN DIEGO STATE BASKETBALL

# 2017-18 MEN'S BASKETBALL GAME NOTES

Mike May, Senior Associate Athletics Director of Communications and Media Relations ◆ E-Mail: mmay@mail.sdsu.edu ◆ Office: 619.594.5547 ◆ Cell: 619.957.8372 Darin Wong, Assistant Athletics Director of Media Relations ◆ E-Mail: dwong@mail.sdsu.edu ◆ Office: 619.594.5548 ◆ Cell: 310.489.2378

# GAME INFORMATION

Date / Time: Saturday, January 27 / 7 p.m. PT Site: Thomas & Mack Center (18,000) / Las Vegas, Nev.

**Television:** CBS Sports Network

Talent: Rich Waltz (play-by-play), Bob Wenzel (analysis) SDSU Radio: 101.5 KGB, XTRA 1360, FOX Sports IE 1350

Talent: Ted Leitner (play-by-play), Jon Schaeffer (pre, half and post)

Live Stats: GoAztecs.com

Series vs. UNLV: UNLV leads, 35-32 Streak: San Diego State, W11

at San Diego: San Diego State leads, 15-12 at Las Vegas: UNLV leads, 21-16

Neutral: UNLV leads, 2-1

First Meeting: Jan. 8, 1966 - SDSU, 91-62, at San Diego Last Meeting: March 8, 2017 - SDSU, 62-52 (ot), at Las Vegas

**Dutcher vs. UNLV:** First Meeting

# SCHEDULE / RESULTS

		/		
Date	SDSU	Opp.	Opponent (TV/Stream) Ti	ime / Result
N.2			UC San Diego - Exhibition	W, 98-79
N.10			San Diego Christian	W, 91-52
N.14			at Arizona State (Pac-12 Networks)	L, 68-90
N.17			McNeese (FOX Sports SD/Prime Ticket)	W, 83-52
N.20			Eastern Illinois (FOX Sports SD/Prime Ticket	W, 94-63
N.23			#vs. Sacramento State (ESPNU)	W, 89-52
N.24		/rv	#vs. Georgia (ESPN2)	W, 75-68
N.26			#vs. Washington State (ESPN2)	L, 86-93
N.30			at San Diego (FOX Sports West)	W, 66-57
D.3			Bradley (STADIUM on Facebook Watch)	W, 75-52
D.9	/rv		California (CBS Sports Network)	L, 62-63
D.21		12/15	Gonzaga (CBS Sports Network)	W, 72-70
D.27			*at Wyoming (ESPN3)	L, 69-82
D.30			*Utah State (ESPN3)	W, 79-59
J.2			*at Colorado State (CBS Sports Network)	W, 77-68
J.9			*San José State (CBS Sports Network)	W, 85-49
J.13		/rv	*at Boise State (ESPN2)	L, 80-83
J.17			*Fresno State (ESPNU)	L, 73-77
J.20			*at New Mexico (CBS Sports Network)	L, 75-79
J.24			*Colorado State (CBS Sports Network)	W, 97-78
J.27			*at UNLV (CBS Sports Network)	7 p.m. PT
F.3			*Air Force (ESPN3)	7 p.m. PT
F.6			*at Fresno State (CBS Sports Network)	8 p.m. PT
F.10			*at Nevada (ESPN2)	5 p.m. PT
F.14			*Wyoming (CBS Sports Network)	8 p.m. PT
F.17			*UNLV (CBS Sports Network)	1 p.m. PT
F.21			*at Air Force (CBS Sports Network)	7:30 p.m. MT
F.24			*at San José State (ESPNU/3)	7 p.m. PT
F.27			*Boise State (CBS Sports Network)	8 p.m. PT
M.3			*Nevada (CBS Sports Network)	7 p.m. PT
M.7-10	)		+at MW Championship (TBD)	TBD

#- Wooden Legacy (Titan Gym; Fullerton, Calif.); \* - Mountain West game; + - Mountain West Championship (Thomas & Mack Center; Las Vegas, Nev.)

# GAME 20

# SAN DIEGO STATE AZTECS

Record: 12-7 (4-4 Mountain West) Head Coach: Brian Dutcher

Career Record: 12-7 (1st Season), Record at San Diego State: Same



# **UNLV** RUNNIN' REBELS

Record: 14-6 (3-4 Mountain West) **Head Coach:** Marvin Menzies

Career Record: 223-138 (11th Season), Record at UNLV: 25-27 (2nd Season)

# NEWS AND NOTES Through games of Wednesday, Jan. 24

- Two teams that have met three times in three of the last four seasons play the first of two scheduled games in the 2017-18 campaign on Saturday when San Diego State travels to UNLV. The game will be televised nationally by CBS Sports Network and can be heard on 101.5 KGB, XTRA 1360 and FOX Sports IE 1350 in Southern California, and on the iHeart Radio app.
- The Aztecs have posted 11 straight victories over UNLV, which is the longest streak by either team in the series and the longest streak by any team against the Runnin' Rebels in the last 22 seasons.
- San Diego State's seven-game win streak at UNLV is the longest by any Mountain West team over another in league history.
- Saturday marks the 68th all-time meeting between the teams, with UNLV owning a 35-32 series lead. The Aztecs once trailed the series 26-6 (SDSU is 26-9 since that time).
- Brian Dutcher has been on the SDSU sidelines for 28 of SDSU's 32 victories in the series. Those 28 wins have come against eight different UNLV head coaches (Bill Bayno, Max Good, Charlie Spoonhour, Jay Spoonhour, Lon Kruger, Dave Rice, Todd Simon and Marvin Menzies).
- The game features a pair of head coaches that served as assistant coaches for SDSU. Dutcher had several titles, the final being Associate Head Coach/Head Coach In Waiting, from 1999-2017, while UNLY head coach Marvin Menzies was an assistant at SDSU from 1999-2003.
- San Diego State, one of just two teams in the nation to lose three consecutive games by four points or less this season, snapped a three-game losing streak and took out its frustrations with a 97-78 victory over Colorado State on Wednesday night. For the first time in at least 23 years, SDSU had seven players reach double figures in scoring and came within a point of tving the school record for points scored in a Mountain West game. The Aztecs never trailed and led by as many as 27 before settling for the 19-point win.
- Junior forward Max Montana scored a season-high 20 points, connecting on 5-of-9 attempts from beyond the arc. The five three-pointers matched a career high. In his last six games, he is averaging 10.8

# BIG NIGHT FOR THE O

Wednesday was a tremendous night for the SDSU offense. Here are a few of the impressive numbers and a note for context.

Category	Number	Note
Points	97	Second-most points in MW game;
		Most overall since Nov. 28, 2016
KenPom O Eff	137.4	Highest in DI game since UCSB on
		Dec. 18, 2010
Double-Figure	7	First occurance since at least 1996-
Scorers		97 season
3FGM	13	T-2nd most in a MW game
Assists	25	T-2nd most in a MW game

# JALEN & KAWHI

Below is a look at Jalen McDaniels' stats as well as former San Diego State standout and current San Antonio Spurs forward Kawhi Leonard through the first 19 games of their career

Category	McDaniels	Leonard
Games	19	19
Games Started	8	18
Average Minutes	22.8	30.3
Points/40 Minutes	16.0	15.0
Rebounds/40 Minutes	11.8	12.4
Assists/40 Minutes	1.3	2.6
Blocked Shots/40 Minutes	0.9	0.8
Steals/40 Minutes	1.7	1.9
Field-Goal Percentage	60.6	44.9
Three-Point Field-Goal Percentage	10.0	15.0
Free-Throw Percentage	78.3	66.7
True Shooting Percentage	61.1	46.5
PRA (Points-Rebounds-Assists)/40	29.1	30.0
Double-Doubles	4	8

# points and has connected on 15-of-33 (45.5 percent) from beyond the arc.

# **HIGHEST MOUNTAIN WEST KENPOM OFFENSIVE RATING**

Highest individual Mountain West all-game KenPom offensive rating (minimum usage: 15 pct).

Player, School	Off. Rtg.
Jalen McDaniels, SDSU	133.5
Anthony Mathis, New Mexico	131.0
Jahmel Taylor, Fresno State	128.1
Sam Merrill, Utah State	126.8
Kendall Stephens, Nevada	122.7

# **OFFENSIVE EXPLOSION**

San Diego State's offensive numbers are vastly improved this season. Below is a look at the 2017-18 averages and the last time the Aztecs ended a season with a number that high in the category.

Category	No.	Last Time
Points	78.7	1984-85
Points Per Poss.	1.103	2013-14
FG Percentage	45.8	2010-11
3FG Percentage	33.3	2013-14
FT Percentage	73.0	record
Assists Per Game	15.1	2000-01

Last season, SDSU averaged 68.5 points per game and 10.9 assists per game.

# SERIES BREAKDOWN

Below is a look at team stats from the last 11 games between San Diego State and

	SDSU	UNLV
Victories	11	0
Points Per Game	67.0	55.5
Field-Goal Pct.	41.5	37.5
3-Point FG Pct.	36.8	27.9
FTA / game	20.5	14.4
Rebounds	39.4	31.9
Turnovers	10.7	12.1
C LCDCII/-	11t L	

Seven of SDSU's 11 wins have come at Thomas & Mack Center.

2017-18 Record	Diego State Aztecs d: 12-7; 4-4 MW Berths in Last 12 Years, 10-Time MW Champions	which is tied for tion.  - San Diego Stat	e won at least 19 games 12 straight years, or the 10th-longest active streak in the na- e has advanced to postseason play in 11 of ISONS (2006 NCAA, 2007-09 NIT, 2010-15 T).	Trends:  - SDSU is 12th nationally in winning percentage since the beginning of 2010-11, trailing Gonzaga, Wichita St., Kansas, Duke, Kentucky, Ariz., Saint Mary's, L'ville, UNC, Villanova & SFA San Diego State has won 62 straight games when shooting 50 percent or better from the field.
0	Devin Watson Guard, 6-1, 172, JrTR Oceanside, Calif. (San Francisco)	PPG 17-18 13.4 MW 13.9 Career Highs:	RPG         APG         FG         3FG         FT           2.8         4.3         42.8         35.5         81.6           2.6         5.0         50.0         51.6         77.8           Points: 33 - two times           Rebounds: 8 vs. Coppin State (12-18-15)           Assists: 9 at Arizona State (11-14-17)	1,124 career points (surpassed 1K mark vs. Bradley) 57 career double-figure scoring games, 15 this season, 9 straight Last 6 gms.: 13.8 ppg, 5.8 apg, 27-54 FGs 22 career 20+pt. games (3 this year) 14.1 career scoring average 2.08 a/to this season Multiple assists in 25 of last 28 games Last 9 gms.: 43 ast, 19 TOs 26 pts., 5 stls. at USD (3rd Aztec since 96-97 to have at least 25 pts., 5 stls.) 11 pts., 6 ast. vs. CSU.
2	Adam Seiko Guard, 6-3, 195, FrHS Boston, Mass. (Sierra Canyon HS (Calif.))	PPG 17-18 MW Career Highs:	RPG         APG         FG         3FG         FT                  Points:         Rebounds:              Assists:	Pronounced SAY-ko Redshirting this season Three-star signee by Rivals Averaged 10.4 points, 3.2 rebounds, 2.0 assists, 1.6 steals as a senior at Sierra Canyon High Sierra Canyon went 27-3, and was ranked No. 5 in California and No. 15 nationally his senior year Known for defending opposing team's best perimeter player in high school Strong guard who can shoot the three-point shot.
3	Trey Kell Guard, 6-4, 216, Sr3L San Diego, Calif. (St. Augustine HS)	PPG 17-18 10.8 MW 8.9 Career Highs:	RPG         APG         FG         3FG         FT           4.1         3.5         37.8         35.0         70.4           4.1         3.8         32.9         32.1         63.2           Points: 27 vs. Fresno State (1-19-16)           Rebounds: 12 vs. Air Force (3-1-17)           Assists: 7 - four times	Preseason all-MW Scored 1,292 career points 1 of 11 active players w/1,250 pts., 450 rebs., 250 asts., 100 stl Has 4 or more assists in 5 of last 6 gms 24 of last 35 gms. w/10+ pts Scored in double figures 68x (7 20-pt gms.) 1 T0 or less 62x 54 asts. in last 14 gms. (3.9 apg) Missed two games due to injury (ankle vs. Wash. St.) 14 pts., 4 ast. (12 pts., 4 ast. in 2H) vs. Gonzaga 17 pts., 5 ast., 0 T0s vs. CSU.
4	Michael Sohikish Guard, 5-9, 160, JrRS San Diego, Calif. (University City HS)	PPG 17-18 0.9 MW 0.7 Career Highs:	RPG         APG         FG         3FG         FT           0.2         0.2         3/7         0/3         2/4           0.0         0.3         1/3         0/2         0/0           Points: 4 vs. SD Christian (11-10-17)         Rebounds: 1 - two times         Assists: 1 - two times	Walk-on who has played in nine games this season A civil engineer major who served as a student-manager before earning playing time Saw action in his first Mountain West game vs. Utah State, logging one minute of action Career totals: 8 points, 2 rebounds, 2 assist, 22 minutes and just 1 turnover Also saw action against: 5D Christian, ASU, McNeese, EIU, Sacramento St., Bradley, SJSU, CSU.
5	Jalen McDaniels Forward, 6-10, 195, FrRS Federal Way, Wash. (Federal Way HS)	PPG 17-18 9.2 MW 13.1 Career Highs:	RPG         APG         FG         3FG         FT           6.7         0.7         60.6         1/10         78.3           8.3         1.0         68.4         0/3         81.8           Points: 19 at Colorado State (1-2-18)           Rebounds: 13 - two times           Assists: 3 vs. Colorado State (1-24-18)	One of 7 Fr. in country w/9.0 pts., 6.5 rebs., 60 FG pct Last 12 gms.: 12.1 pts., 7.8 rebs., 69.2 FG pct Started last 8 gms 7 straight gms. w/10+ pts. (14.1 ppg) Last 6 gms.: 86 pts., 33-45 FGs (73.3 pct.) Two 10+ rebounding games in his first 9 games, the most by an Aztec freshman since K. Leonard in 09-10 (3 in 9) 15 pts., 10 rebs., 2 stl. vs. Gonzaga CH 19 pts., 10 rebs., CH 2 stl. at CSU 11 pts., 6 rebs., CH 3 ast, 3 stl. vs. CSU.
10	Max Montana Forward, 6-9, 210, Jr1L Calabasas, Calif. (Indiana)	PPG 17-18 7.7 MW 9.3 Career Highs:	RPG         APG         FG         3FG         FT           2.6         0.6         38.2         35.1         77.8           2.7         0.9         42.9         41.7         8/10           Points: 21 vs. Boise State (3-9-17)           Rebounds: 9 - two times           Assists: 3 at New Mexico (1-20-18)	Snapped 0-15 3FG slump and is 15-32 (46.9 pct.) since (last 6 gms. played) 55 3FG in last 31 gms. played Min. 1 3FG in 30 of 41 gms. at SDSU CH five 3FG 3x last season and vs. CSU this year 19 gms. w/multiple 3FG 15 career double-figure scoring gms 15 pts. (4-6 3FG; 4-4 3FG in 1st half) at ASU Hyperextended knee at ASU, DNP next 6 gms SH 20 pts. (CH 5 3FG), 4 rebs. vs. Colorado State.
11	Matt Mitchell Foward, 6-6, 230, FrHS Riverside, Calif. (Roosevelt HS)	PPG 17-18 10.6 MW 9.6 Career Highs:	RPG         APG         FG         3FG         F7           4.2         1.8         43.0         34.5         79.2           3.6         1.9         46.8         31.0         71.4           Points: 31 vs. Eastern Illinois (11-20-17)           Rebounds: 9 vs. Wash. St. (11-26-17)           Assists: 6 vs. California (12-9-17)	18 starts (17 straight) Is 20-33 FG (60.6 pct.) over last 4 gms. & 16- 21 from 2-pt. range (76.2 pct.) 11 gms. w/at least 10+ pts 29-74 3FG after starting career 0-10 15 treys in last 10 gms CH 31 pts. (was 4th most by Div. I freshman this season at the time) (10-14 FG, 7- 11 3FG), 6 rebs., 3 ast. vs. E. Illinois Has a steal in 10 of last 11 gms 15 pts., 5 rebs. vs. Gonzaga 15 pts., 4 ast. vs. Colorado State.
20	Jordan Schakel Guard, 6-6, 195, FrHS Torrance, Calif. (Bishop Montgomery HS)	PPG 17-18 3.3 MW 3.3 Career Highs:	RPG         APG         FG         3FG         FT           2.3         0.5         33.9         35.6         5/8           2.1         0.5         31.0         40.0         0/2           Points: 8 vs. McNeese (11-17-17)           Rebounds: 7 vs. Wash. St. (11-26-17)           Assists: 2 - three times	Averaging 14.6 mins. and has played in all 19 games this season Last 6 gms.: 21 pts., 7-15 3FGs, 15 rebs., 4 asts., 90 MP FGM in 6 of last 8 gms 6 pts., CH 7 rebs., 2 ast. vs. Wash. St 6 pts. (2-4 3FG) at UNM CH 2 assists vs. Colorado State No. 137 on the Ri- vals 150 at the time of his signing Won a school-record 118 games in his prep career at BMHS 1,607 pts. to rank 10th at BMHS.
21	Malk Pope Forward, 6-10, 220, Sr3L Sacramento, Calif. (Laguna Creek HS)	PPG 17-18 13.1 MW 14.1 Career Highs:	RPG         APG         FG         3FG         FT           6.5         1.0         54.3         40.0         69.2           6.0         0.9         54.7         2/9         73.9           Points: 22 - two times           Rebounds: 12 - two times           Assists: 5 vs. UNLV (3-5-16)         3-5-16         3-5-16	Team co-captain 42 career double-figure scoring games Six career 20+pt. games (three this season) 14.1 ppg, 6.2 rpg last 11 gms 77 rebs. last 12 gms. (6.4 rpg) Made 29 of last 46 FGA (63.0 pct.) 9 blocked shots in last 6 gms 20 pts. (scored SDSU's first 13 pts.), 8 rebs. vs. Cal Season-high 21 points (career-high 10 FGs), 9 rebs. at Wyoming 16 pts., 8 rebs., CH 4 blks. at UNM.
24	Nolan Narain Forward, 6-10, 226, So1L Hamilton, Ontario, Canada (La Lumiere School (Ind.))	PPG 17-18 4.4 MW 2.5 Career Highs:	RPG         APG         FG         3FG         FT           2.1         0.3         72.2         1/5         64.3           0.5         0.0         3/4         0/1         4/5           Points: 10 vs. Wash. St. (11-26-17)           Rebounds: 7 - two times           Assists: 1 - two times         -	One of six returners from last season Is a former 4-star high school player by Scout Averaging 11.1 mins Has made 26 of 36 FGA this season Last 6 gms.: 3.2 ppg (7-9 FG; 5-6 FT) 7 pts. (3-3 FG) vs. EIU 8 pts., in career-high 24 mins. vs. Sacramento State CH 10 pts., 7 rebs. vs. Washington State 9 pts., 4 rebs., 2 asts., 2 stls. vs. Bradley 6 pts., (2-2 FG, 2-3 FT), 1 blk. vs. Fresno State.
42	Jeremy Hemsley Guard, 6-3, 200, Jr2L Rancho Cucamonga, Calif. (Damien HS)	PPG 17-18 7.3 MW 5.4 Career Highs:	RPG         APG         FG         3FG         FT           1.8         2.6         41.7         26.2         66.7           1.0         2.0         47.1         35.7         1/4           Points: 30 at Nevada (1-4-17)           Rebounds: 7 vs. San José State (1-10-17)           Assists: 9 vs. Savannah State (11-28-16)	986 career points (11.3 ppg) 109 career treys (14th in SDSU history) Started 60 of 87 games in his career Led team in scoring 26x and in assists 30x SDSU is 15-2 when he has at least four assists and 29-9 when he has one T0 or less Has 9 career 20-pt. games Double fig- ures in scoring 54x Multiple assists 12x this season 13 pts., 5 rebs., 5 ast. vs. Bradley 13 pts. vs. Cal, at CSU 11 pts., 3 ast. vs. CSU.
45	Kameron Rooks Center, 7-1, 266, SrTR San Marcos, Calif. (California)	PPG 17-18 2.7 MW 1.6 Career Highs:	RPG         APG         FG         3FG         FT           3.4         0.3         52.5         0/0         46.7           1.3         0.1         4/8         0/0         3/8           Points: 15 vs. UC Irvine (11-16-16)         Rebounds: 14 at Washington (2-18-16)           Assists: 2 - two times         2- two times	Grad transfer from California Has 73 career blocked shots Has 4 career double-figure scoring games with 3 coming last year Is a career 53.8-percent shooter from the floor Cousin of former SDSU forward/MW champ JJ O'Brien Son of the late Sean Rooks 6 pts., season-high 9 rebs. in 12 mins. vs. Sac State 4 pts., 5 rebs., 2 blks. vs. Bradley 2 pts., 3 rebs. vs. Gonzaga 2 pts., 2 rebs. vs. FS.

SCH	SCHEDULE / RESULTS				
Date	Opponent (Television/Stream)	Time/Result	Note		
N.2	UC San Diego - Exhibition	W, 98-79	▶ SDSU shoots 60.7 percent from the floor; Six Aztecs reach double figures in scoring; SDSU commits only six turnovers		
N.10	San Diego Christian	W, 91-52	▶ Pope: Game-high 20 points (9-11 FG); Hemsley: 10 points, game-high six assists; SDSU shoots 56.1 percent from floor		
N.14	at Arizona State (Pac-12 Networks)	L, 68-90	▶ SDSU rallies from 10-point first-half deficit to lead by six at halftime; ASU shoot 66.7 percent in the second half; Kell: 16 pts., 10 rebs.		
N.17	McNeese (FOX Sports San Diego/Prime Ticket)	W, 83-52	▶ Aztecs lead at halftime, 46-19; SDSU shoots 49.3 percent for the game; Watson: 20 points, game-high eight assists, one turnover		
N.20	Eastern Illinois (FOX Sports San Diego/Prime Ticket)	W, 94-63	▶ Mitchell scores 26 points in second half en route to 31 points (10-14 FG, 7-11 3FG); SDSU shoots 52.5 percent from floor (.520 3FG)		
N.23	#vs. Sacramento State (ESPNU)	W, 89-52	▶ SDSU leads at halftime, 49-14, and by as many as 47 points; All 11 Aztecs scored; Watson: 12 pts.; McDaniels: Career-high 13 rebs.		
N.24	#vs. [/rv] Georgia (ESPN2)	W, 75-68	▶ Aztecs rally from 12-point first-half deficit; Four players score at least 11 points; Last 5 minutes: SDSU 14, Georgia 7		
N.26	#vs. Washington State (ESPN2)	L, 86-93	▶ SDSU's 9-point 2nd-half lead gets erased; Pope misses 2nd half due to injury; Kell suffers 2nd-half injury w/SDSU up 5, returns down 1		
N.30	at San Diego (FOX Sports West)	W, 66-57	▶ Aztecs win without Trey Kell (ankle) and Max Montana (knee); Watson: season-high 26 pts., 5 stls.; USD: .377 FG, .233 3FG, 4-7 FT		
D.3	Bradley (STADIUM on Facebook Watch)	W, 75-52	▶ SDSU forced Bradley into missing nine of its first 10 attempts from the field in building a 22-3 lead; McDaniels: 14 pts., 12 rebs.		
D.9	California (CBS Sports Network)	L, 62-63	▶ Aztecs rally from 14-point second-half deficit to lead by four with 50 seconds left; Pope: 20 pts.; Kell: 3 mins. in second half (quad)		
D.21	[12/15] Gonzaga (CBS Sports Network)	W, 72-70	▶ SDSU jumps out to 11-0 lead; Aztecs never trailed; SDSU forces 16 turnovers, commits just 9; McDaniels: 15 pts., 10 rebs.		
D.27	*at Wyoming (ESPN3)	L, 69-82	▶ SDSU leads at halftime, 40-37; Wyoming shoots 55.2 percent from field in second half (7-12 3FG); Pope: 21 pts. (10-22 FG), 9 rebs.		
D.30	*Utah State (ESPN3)	W, 79-59	▶ The Aztecs never trail in defeating the Aggies for a 10th straight time; Watson (15), Montana (14), McDaniels (13), Pope (13) score 10+		
J.2	*at Colorado State (CBS Sports Network)	W, 77-68	► SDSU shoots 48.3 percent, including 60 percent in the second half (6-10 3FG); McDaniels: career-high 19 pts, 10 rebs.; Hemsley: 13 pts.		
J.9	*San José State (CBS Sports Network)	W, 85-49	▶ The Aztecs shoot 53.0 pct. (61 straight wins when shooting 50+ pct.); Hold SJSU to season-low 49 pts.; SH 25 assists on 35 FGM		
J.13	*at [/rv] Boise State (ESPN2)	L, 80-83	▶ Aztecs overcome 11-point deficit and lead late; Watson: 19 pts., 8 asts., 4 rebs.; Pope: 18 pts., 9 rebs.; McDaniels 16 pts.; Mitchell: 13 pts.		
J.17	*Fresno State (ESPNU)	L, 73-77	▶ SDSU lets 10-point 2nd-half lead slip away; Watson has game-tying shot blocked with 21 seconds left; McDaniels: 14 pts., CH 13 rebs.		
J.20	*at New Mexico (CBS Sports Network)	L, 75-79	► SDSU led by 13 points in the first half and 10 at halftime; Aztecs shot 13-for-15 from FT line; Pope and Watson: 16 pts.		
J.24	*Colorado State (CBS Sports Network)	W, 97-78	► Seven Aztecs reach double figures in scoring, led by Max Montana's 20 pts. (career-high 5 3FG); SDSU: 55.6 FG pct., 25 asts., 9 TOs		
J.27	*at UNLV (CBS Sports Network)	7 p.m. PT	▶ SDSU has won seven straight games vs. UNLV inside Thomas & Mack Center and won both games last year		
F.3	*Air Force (ESPN3)	7 p.m. PT	► San Diego State has won 12 consecutive home games vs. Air Force; The Aztecs are 31-6 all-time vs. the Falcons at home		
F.6	*at Fresno State (CBS Sports Network)	8 p.m. PT	▶ The Aztecs snapped a two-game road losing streak at Fresno State last year; SDSU has won five of last seven at FS		
F.10	*at Nevada (ESPN2)	5 p.m. PT	▶ SDSU has won three of the last four games at Nevada; The Aztecs are 5-3 all-time vs. the Wolf Pack in Reno		
F.14	*Wyoming (CBS Sports Network)	8 p.m. PT	► San Diego State has won nine straight vs. Wyoming inside Viejas Arena; SDSU is 25-11 all-time vs. the Cowboys at home		
F.17	*UNLV (CBS Sports Network)	1 p.m. PT	▶ SDSU has won four home games in a row and eight of the last nine vs. UNLV; SDSU is 15-12 vs. UNLV at home		
F.21	*at Air Force (CBS Sports Network)	7:30 p.m. MT	▶ The Aztecs have won two of the last three games at Air Force and lost by three points a year ago		
F.24	*at San José State (ESPNU/3)	7 p.m. PT	▶ SDSU has won three of the last four games at SJSU in the Mountain West era; SDSU lost last year, 76-71		
F.27	*Boise State (CBS Sports Network)	8 p.m. PT	► San Diego State will welcome Boise State to Viejas Arena for first time since Jan. 16, 2016; SDSU is 4-2 vs. Boise at home		
M.3	*Nevada (CBS Sports Network)	7 p.m. PT	▶ Second time in four years SDSU will play Nevada on Senior Night; San Digeo State has won 12 straight Senior Night games		
M.7-10	+at Mountain West Championship (TBD)	TBD	► San Diego State has reached the MW championship game seven of the last nine years		

- # Wooden Legacy (Titan Gym; Fullerton, Calif.), \* Mountain West game, + MW Championship (Thomas & Mack Center; Las Vegas, Nev.)
- Senior guard Trey Kell, who has been dealing with walking pneumonia of late, added 17 points, five assists and zero turnovers in 26 minutes of action vs. Colorado State. In his last five games, he has 23 assists and seven turnovers. He is 8-0 in his career vs. UNLV (11.3 ppg, 4.4 rpg, 2.5 apg).
- Freshman forward Matt Mitchell, reached double figures for the 11th time in the last 16 games, with 15 points, four assists and two rebounds against the Rams. He was 6-for-8 from the field against CSU and is 20-of-33 (60.6 percent) from the floor in his last four games.
- Freshman Jalen McDaniels reached double figures for a seventh straight game. During that span, he is 36-of-51 (70.6 percent) from the field and is averaging 14.1 points. He is averaging 8.4 rebounds over his last 11 games.
- McDaniels is one of seven freshmen nationally (and the only one in the Mountain West) to average 9.0 points, 6.5 rebounds and shoot 60 percent or better from the field, and among those seven players, he has the fewest turnovers per game (0.7). In addition, his inaugural year productivity is reminiscent of legendary Aztec and NBA Finals MVP Kawhi Leonard. See right box on page 1
- Senior forward Malik Pope has scored eight or more points in 11 consecutive games (14.1 ppg) and is 61-of-113 from the field (54.0 percent) from the floor during that span. In his career, he is 8-0 against the Runnin' Rebels.
- Junior guard **Devin Watson** has an SDSU season-high nine-game streak of reaching double digits in scoring (13.4) to his credit and is 16-31 from three-point range (51.6 percent) over his last eight games. The guard has shot 50 percent or better from the field in six of his last eight contests (37-of-74, 50.0 percent) and has 35 assists in his last six games (5.8).
- Junior guard Jeremy Hemsley needs just 14 points to become the 32nd member of the SDSU 1,000-point club. Against the Rams, he was 5-of-6 from the field and ended the game with 11 points, three assists and two rebounds.
- San Diego State has been extremely unfortunate this season. The Aztecs have lost five games in which SDSU had a lead in the final five minutes of the game and is 1-5 in games decided by four points or less.
- San Diego State is 10-2 this season when owning an advantage in field-goal percentage and 10-1 when attempting more free throws.
- The Aztecs' freshman class of McDaniels, Mitchell and Jordan Schakel has had a tremendous season and put together a string of impressive performances. For the season, the trio is averaging 23.1 points, 13.3 rebounds and 3.1 assists. In conference play, the classmates are averaging 26.0 points, 14.0 rebounds and 3.3 assists. See right box above

# FRESHMAN CLASS

San Diego State's freshman class of Jalen McDaniels (redshirt), Matt Mitchell (true) and Jordan Schakel (true) are having a remarkable debut season. Below is a look at their numbers against Colorado State as well as those in conference and for the season.

Games	1	8	18
Minutes / MPG	68	69.6	64.1
Points / PPG	26	26.0	23.1
Rebounds / RPG	- 11	14.0	13.3
Assists / APG	9	3.3	3.1
PRA / PRAPG	46	43.3	39.5
Steals / SPG	5	3.3	2.4
FGM-FGA	9-15	77-148	149-317
FG Pct.	60.0	52.0	47.0
3FG-3FGA	3-7	17-52	46-139
3FG Pct.	42.9	32.7	33.1
FT-FTA	5-7	37-49	94-121
FT Pct.	71.4	75.5	77.7

# MEDIA RELATIONS

# MEDIA RELATIONS OFFICE

Fowler Athletics Center 5302 55th Street, Suite 3014 San Diego, CA 92182

- Office: 619.594.5547
- Fax: 619.582.6541

# MIKE MAY

Senior Associate A.D. of Communications and Media Relations

- Coach Dutcher Interviews
- E-Mail: mmay@mail.sdsu.edu
- Office: 619.594.5547
- Cell: 619.957.8372

## **DARIN WONG**

# Assistant A.D. - Media Relations

- Student-Athlete Interviews
- E-Mail: dwong@mail.sdsu.edu
- Office: 619.594.5547
- Cell: 310.489.2378
- Twitter: @dwong\_

## STAY CONNECTED

- Athletics Website: goaztecs.com
- Twitter: @GoAztecs / @Aztec MBB
- Facebook: facebook.com/goaztecs
- Instagram: @goaztecs / @aztec\_mbb
- YouTube: youtube.com/goaztecscom

# SERIES HISTORY VS. UNLV

## UNLV LEADS, 35-32

Home: 15-12.	Away: 16-21	Neutral:	1-2
--------------	-------------	----------	-----

Home: 15-12	, Away: 16-21, Neutral: 1-2		
Date	Location		Score
J.8.66	San Diego (PG)	W	91-62
F.3.67	Las Vegas	L	64-68
M.11.67	"'San Diego (PG) (RC)	W	88-71
D.27.68 M.15.75	Las Vegas (NV)	<u>L</u>	74-101 80-90
D.11.76	+N-Tempe (17) San Diego (SA) (5)	- L	113-118
D.10.77	Las Vegas (10)	t	95-101
J.4.79	San Diego (SA)	ì	80-85
F.17.79	Las Vegas	W	94-91
J.11.80	Las Vegas	L	86-88
F.5.80	San Diego (SA)	L	86-98
J.17.81	San Diego (SA)	L	77-78
F.20.81	Las Vegas	L	67-68
J.2.82	Las Vegas	L	71-77
F.6.82	San Diego (SA)	W	81-68
M.14.85	+N-Salt Lake City (9)	Ļ	80-85
D.20.85	Las Vegas (LV) (12)	L	85-105
D.30.91 D.12.92	Las Vegas San Diego (PG) (22)	- L	72-88 77-89
J.9.97	*Las Vegas	t	59-79
F.8.97	*San Diego (SA)	Ĺ	71-78
J.22.00	*Las Vegas	ī	55-83
M.2.00	*San Diego (CA)	Ē	64-85
M.9.00	^Las Vegas (QF)	Ĺ	72-77
J.27.01	*Las Vegas	ot-L	72-82
F.24.01	*San Diego (CA)	W	83-66
J.26.02	*San Diego (CA) (:02.4)	ot-L	79-80
F.23.02	*Las Vegas	ot-L	76-83
M.09.02	^Las Vegas (CH)	W	78-75
F.11.03	*San Diego (CA)	Ļ	64-79
M.8.03	*Las Vegas (d)	Ļ	67-83
M.13.03 J.17.04	^Las Vegas (QF) *San Diego (CA) (d)	L W	67-83 83-78
F.17.04	*Las Vegas	L	65-68
J.15.05	*Las Vegas	W	81-73
F.12.05	*San Diego (CA) (d)	ot-L	91-93
J.14.06	*San Diego (CA)	W	83-67
F.16.06	*Las Vegas	W	81-70
M.10.06	^N-Denver (SF)	W	63-60
J.23.07	*Las Vegas	L	61-68
F.13.07	*San Diego (CA)	W	67-52
J.26.08	*San Diego (CA) (d)	Ļ	69-72
F.26.08	*Las Vegas	ot-W	58-68
F.3.09 M.7.09	*Las Vegas *San Diego (CA)	W	68-66 57-46
M.12.09	^Las Vegas (QF) (d)	W	71-57
J.13.10	*Las Vegas	ï	66-76
F.13.10	*San Diego (VA) (d) (23/25)	W	68-58
M.13.10	^Las Vegas (CH) (d)	W	55-45
J.12.11	*San Diego (VA)	W	55-49
F.12.11	*Las Vegas	W	63-57
M.11.11	^Las Vegas (SF) (:04.9)	W	74-72
J.14.12	*San Diego (VA) (d) (12/12) (:00.3)	W	69-67
F.11.12	*Las Vegas (d) (14/16)	<u> </u>	63-65
J.16.13	*San Diego (VA) (rv/23)	L	75-82
F.16.13 J.18.14	*Las Vegas *San Diego (VA) (d)	W	70-72 63-52
M.5.14	*Las Vegas	W	73-64
M.14.14	^Las Vegas (SF)	W	59-51
J.17.15	*San Diego (VA) (d)	W	53-47
M.4.15	*Las Vegas	W	60-58
M.12.15	^Las Vegas (QF)	W	67-64
J.30.16	*Las Vegas	W	67-52
M.5.16	*San Diego (VA)	W	92-56
J.17.17	*Las Vegas	W	64-51
F.19.17	*San Diego (VA) (d)	W	77-64
M.8.17	^Las Vegas (FR) (d)	ot-W	62-52

SA - San Diego Sports Arena, PG - Peterson Gym, CA - Cox Arena, VA - Viejas Arena, d - Day Game, 1R - First Round, QF - Quarterfinal, SF - Semifinal, CH - Championship, N - Neutral, PC - Pepsi Center, LV - UNLV Rebel Roundup, ``` - NCAA Division II Tournament, ^ - Conference Tournament, (#/#) - Opponent National Ranking, X:XX Game-Tying or -Winning Shot

## **SERIES HISTORY VS. UNLV**

- SDSU and UNLY will be meeting for the 68th time with the Rebels owning a 35-32 advantage in the series.
- The Aztecs have won 11 straight in the series, which is their longest winning streak in series history and the longest by any team in the nation against the Rebels in the last 21 seasons.
- SDSU's 11-game winning streak vs. UNLY is tied for the second-longest active winning streak in school history, trailing only a 13game winning streak vs. La Verne (have not played since 1938) and is tied with a pair of 11-gamers vs. UC Riverside and UC San
- San Diego State has won 17 of the last 20 games (17-3) against the Rebels and 20 of the last 24 (20-4) encounters.
- The Aztecs have won seven straight vs. UNLV inside Thomas & Mack Center, which is the longest active winning streak nationally. SDSU is also the only team to win seven straight vs. UNLV at the venue since 2001-02.
- UNLV owns a 21-16 record against SDSU in games played in Las Vegas, but the Aztecs have won 10 of the last 12 (10-2).
- The Aztecs have defeated the Runnin' Rebels seven straight times at the MW Championship. The last six have taken place on the Thomas & Mack Center floor, including the 2010 title game and the 2011 and 2014 semifinal games.
- SDSU is 15-12 vs. UNLV in games played at home. The Aztecs have won eight of the last nine vs. UNLV at home.
- In the last seven games played between the teams at Viejas Arena, San Diego State has limited UNLV to 37.1 percent shooting from the field (194-of-523) and 22.5 percent from behind the arc (39-of-173).
- Steve Fisher (and Brian Dutcher as an assistant coach) led San Diego State to 28 of the school's 32 all-time victories against UNLV. During the Fisher/Dutcher era, SDSU has guided the Aztecs to a 28-18 record against the Rebels. The effort is impressive considering SDSU was 4-17 prior to their arrival.
- Additional Series Tidbits: Seventeen of the last 21 agmes have been decided by 11 points or less... The team with a higher field-goal percentage has won 19 of the last 27 meetings... SDSU has outrebounded UNLV in 19 of the last 24 meetings by a cumulative total of 917-786 (38.2-32.8)... San Diego State has held the Rebels to 40.9 percent or less from the field in 17 of the last 24 meetings.

## **DUO CLOSING IN ON A GRAND**

- Jeremy Hemsley is quickly closing in on 1,000 points for his career. In 87 career games, the junior has scored 986 points.
- Malik Pope is right behind Hemsley, having scored 948 points in 112 games.
- The duo is trying to become the 32nd and 33rd members of the Aztecs' 1,000-point club. They'd be the first to hit the mark since Trey Kell (Feb. 12, 2017).

## **HELPING HAND**

■ Devin Watson is currently averaging 4.3 assists, which would be the highest assist average since Richie Williams dished out 4.6 per game during the 2006-07 season. If the season ended today, Watson's average would rank third at SDSU since at least the 1996-97

## PIN-POINT ACCURACY

■ Jalen McDaniels is shooting 60.6 percent from the field (66.0 percent on two-point field-goal attempts) and that is after an 8-for-24 start to his career (33.3 percent). His current shooting percentage would rank fourth in SDSU single-season history and is the highest since Billy White made 61.5 percent of his attempts as a freshman in 2007-08.

# **SHARING IS CARING**

- San Diego State had 25 assists on 35 baskets in the home game vs. San José State. It marked the Aztecs' most in a Mountain West game. The MW is in its 19th season.
- The Aztecs equaled that performance at home vs. Colorado State when they had another 25 assists on 35 buckets.
- SDSU's first 25-assist effort this season was its most since recording 27 vs. St. Katherine College on Dec. 27, 2013, and its most vs. a Division I foe since Dec. 12, 2006, vs. Campbell. It was the fifth highest total vs. any opponent since at least the 1996-97 campaign.
- With San Diego State's 25-assist performance vs. CSU, it became the third program to have two 25-assist games in the 2018 calendar year, joining Oakland and Wichita State.

# **GONE-ZAGA**

- San Diego State's win vs. then No. 12/15 Gonzaga snapped the Bulldog's 12-game road winning streak, which was the longest among all Division I schools.
- It was also the highest-ranked AP Top 25 team the Aztecs had defeated since Jan. 14, 2012, when they downed No. 12 UNLY, and it was the highest-ranked non-conference AP Top 25 foe they had beaten since they won at No. 11 Gonzaga on Nov. 16, 2010.

## SDSU VS. THE AP TOP 25

- SDSU is 8-8 over the last five seasons vs. teams ranked in the AP Top 25 Poll.
- In home games vs. teams ranked in the AP poll, the Aztecs are 6-2 in their last eight.
- San Diego State is 2-2 over the last four seasons on the road vs. AP-ranked teams.

# **BALANCED SCORING**

■ San Diego State currently has four players averaging double figures in scoring (Devin Watson - 13.4, Malik Pope - 13.1, Trey Kell -10.8, Matt Mitchell - 10.6). The Aztecs have not finished a season with four double-digit scorers since the 2010-11 campaign (Kawhi Leonard - 15.5, Malcolm Thomas - 11.4, D.J. Gay - 10.3, Billy White - 10.3). That team won the Mountain West championship, advanced to the Sweet 16 and finished with a 34-3 record.

# **SECRET SOCIETY**

■ Malik Pope is one of 10 players nationally, and the only one out West, that is averaging at least 13.0 points and 6.5 rebounds, while shooting at least 54.0 percent from the floor and 40.0 percent from three (min. 25 3FGA), through Jan. 24 games.

#### **MATT MITCH3LL**

Matt Mitchell has 29 three-pointers to his credit and that comes after an 0-for-10 start from behind the arc to begin his college career.
Among true freshmen nationally, standing at least 6-6, his season total is tied for the 12th most nationally, through Jan. 24 games.

## **CRASHING THE BOARDS**

- Jalen McDaniels' 13-rebound effort vs. Sacramento State occurred in the freshman's fifth game of his career. It marked the fastest double-figure rebounding performance to start a career since Skylar Spencer accomplished the feat in his fifth game in 2012-13.
- McDaniels' two double-digit rebounding efforts in his first nine games of his career is the best performance by a freshman since Kawhi Leonard had three in his first nine games back in 2009-10.

## **CASHING IN**

- The Aztecs are shooting 73.0 percent from the free-throw line, which would break the Division I school record of 72.8 (2005-06).
- SDSU is 298-for-408 from the line compared to its foe's effort of 225-for-306.

# **LOTS OF HEAD SHAKING**

- SDSU has made its living on the defensive end and this season the Aztecs have left their opponents shaking their heads after shots. San Diego State is limiting its foes to 41.0-percent shooting. That would rank just outside the top five in SDSU Division I history.
- The Aztecs are holding opponents to 34.1-percent shooting from three-point distance. The fifth-lowest mark in SDSU Division I history is 31.3 percent (1994-95).

#### **THREE AMIGOS**

- Devin Watson's 26-point, 5-steal effort at San Diego put him in a select group in recent SDSU history. The junior joined Jason Richey (Dec. 3, 1996) and Jamaal Franklin (Dec. 30, 2011) as the only players to put up at least 25 points and five steals in a single game.
- At the end of the night in Linda Vista, Watson was the ninth Division I player to accomplish the feat this season.

## **QUICKER TEMPO**

San Diego State ranks 114th nationally in adjusted tempo, according to KenPom.com (through Jan. 24). That number is a huge improvement over the last several seasons when the Aztecs ranked 309th last year (2016-17) and 321st the season before (2015-16). Since 2007-08, SDSU's average ranking in adjusted tempo had been 263rd nationally.

# **PART OF THE LEGACY**

- Devin Watson and Trey Kell etched their names in the Wooden Legacy record book with their all-tournament team appointment. Watson in three games averaged a team-best 17.0 points, while adding 3.0 rebounds, 4.0 assists and 1.3 steals. Kell, meanwhile, averaged 14.3 points, 4.7 rebounds, 3.3 assists and 1.7 steals. Combined, they were 20-for-26 from the free-throw line.
- Jalen McDaniels (7.0 ppg, 7.3 rpg), Matt Mitchell (12.0 ppg, 4.7 rpg) and Malik Pope (6.7 ppg, 4.3 rpg) were named to the Wooden Leaguy honorable mention list.

## **QUIETING UGA**

- SDSU defeated Georgia in the semifinals of the Wooden Legacy and in the process, picked up its first win over a current SEC school since Dec. 21, 1985, when it beat Florida in Las Vegas.
- SDSU rallied from a 12-point first-half deficit to earn the hard-fought 75-68 victory 18 hours after beating Sacramento State.
- The win marked the Aztecs' third vs. a current SEC school. They also defeated Missouri in San Diego on Dec. 21, 1978.

# **TOURNAMENT SUCCESS**

- San Diego State, which won the 2016 Hawaiian Airlines Diamond Head Classic last season, has experienced success in 8-team tournament events. SDSU is 15-3 in those type of events since the start of the 2008-09 campaign after going 2-1 at the 2017 Wooden Legacy.
- During the current run, Aztecs have played for the title all six times, winning the 2009 Great Alaska Shootout, the 2013 Wooden Legacy and the 2016 Diamond Head Classic. SDSU fell short in the '12 Diamond Head, the '14 Maui Invitational and the '17 Wooden.
- Next season, the Aztecs will be part of the 2018 Maui Invitational field that includes Arizona, Auburn, Duke, Gonzaga, Illinois, Iowa State and Xavier.

# **NEW TO YOU, BUT NOT TO SDSU**

- Although new to head coaching at SDSU, Brian Dutcher is no stranger to the university or the program. The 19th-year Aztec coach experienced 386 victories and 10 Mountain West titles while atop Montezuma Mesa in the 18 seasons with Steve Fisher at the wheel.
- In those 18 years, Dutcher also helped the Aztecs to 13 postseason tournaments, including eight NCAA appearances and a pair of Sweet 16 berths (2011, 2014).

# **ALL-AROUND PERFORMANCE**

- Jeremy Hemsley turned in 10 points, six assists and three steals, while committing just one turnover in 22 minutes vs. San Diego Christian. He is the 11th Aztec to have at least that stat line in a game since at least 1996-97, and the first to do so since Chase Tapley vs. Bryant on Nov. 11, 2011.
- He is the second Aztec to accomplish the feat while playing less than 30 minutes, joining Chad Nelson, who did it on Jan. 25, 1997, in 25 minutes vs. Hawai'i.

# STAR-STUDDED COMPANY

Matt Mitchell received the starting nod for Brian Dutcher, making him the first true freshman since Jeremy Hemsley to start in their debut. Hemsley was later named Mountain West Freshman of the Year and is a two-time all-conference selection. Prior to Hemsley,

# AMONG THE BEST

BEST FOOTBALL AND MEN'S BASKETBALL WINNING PERCENT-AGE SINCE THE BEGINNING OF THE 2010-11 ACADEMIC YEAR (through Jan. 24)

Rk.	Team	W	L	Pct.
1.	Ohio State	290	89	76.5
2.	Louisville	282	95	74.8
3.	Wisconsin	283	102	73.5
4.	San Diego State	273	100	73.2
5.	Oregon	280	103	73.1
6.	Arizona	274	104	72.5
7.	Michigan State	276	105	72.4
8.	Duke	271	105	72.1
9.	North Carolina	276	111	71.3
10.	Kentucky	268	115	70.0

# BEST MEN'S BASKETBALL WINNING PERCENTAGE SINCE THE BEGINNING OF THE 2010-11 SEASON (through Jan. 24)

Rk.	Team	W	L	Pct.
1.	Gonzaga	229	44	83.9
2.	Wichita State	223	47	82.6
3.	Kansas	230	49	82.4
4.	Duke	221	53	80.7
5.	Kentucky	229	55	80.6
6.	Arizona	220	55	79.9
7.	Saint Mary's	201	57	77.9
8.	Louisville	211	62	77.3
9.	North Carolina	218	66	76.8
10.	Villanova	202	63	76.2
11.	Stephen F. Austin	188	61	75.5
12.	San Diego State	200	67	74.9
13.	Belmont	189	66	74.1
14.	Virginia	192	68	73.8
15.	Cincinnati	194	69	73.8

## PRESEASON MOUNTAIN WEST POLL

Rk.	Team	Points	1P Votes
1.	Nevada	257	19
2.	San Diego State	229	2
3.	Boise State	211	2
4.	Fresno State	188	
5.	Colorado State	154	
6.	UNLV	138	1
7.	Wyoming	133	
8.	Utah State	102	
9.	New Mexico	93	
10.	San José State	41	
11.	Air Force	38	

# All-MW Team

Trey Kell, Sr., G, San Diego State	
Chandler Hutchison, Sr., G, Boise State	
Jordan Caroline, Jr., G/F, Nevada	
Koby McEwen, So., G, Utah State	
Justin James, Jr., G, Wyoming	

Player of the Year: Chandler Hutchison, Sr., G, Boise State
Freshman of the Year: Brandon McCoy, F, UNLV
Newcomer of the Year: Caleb Martin, Jr., F, Nevada

# QUICK FACTS

## **GENERAL**

Location	San Diego, Calif., 92182
Founded	1897
Enrollment	
Nickname	Aztecs
Colors	Scarlet and Black
PMS Color	185
Arena	Viejas Arena at Aztec Bowl
Opened	
Capacity	12,414
Affiliation	
Conference	Mountain West
President	Sally Roush
Athletics Director	
Alma Mater (Year)	Mississippi State (1992)
Athletic Department Phone	619-594-3019
Ticket Office Phone	
	or 619-283-SDSU

#### HISTORY

ואטוכוח	
Seasons of Basketball (Entering 2017-18)	97th
First Season of Basketball	1921-22
All-Time Record (Entering 2017-18)	1,442-1,101-1
NCAA Tournament Appearances	
Seasons of Div. I Basketball (Entering 2017-18)	48th
First Season of Div. I Basketball	1970-71
All-Time Div. I Record (Entering 2017-18)	754-656
NCAA Div. I Tournament Appearances	
Last NCAA Appearance	2015
NIT Appearances	6
Last NIT Appearance	2016

## **MEDIA RELATIONS**

Sr. Assoc. AD/Communications & Media	Relations Mike May
May Cell Phone	619-957-8372
May E-mail	mmay@mail.sdsu.edu
Asst. AD/Media Relations	Darin Wong
Wong Cell Phone	310-489-2378
Wong E-mail	dwong@mail.sdsu.edu
SID Mailing Address	Aztec Media Relations
	Fowler Athletics Center
	. 5302 55th Street, Suite 3014
	San Diego State University
	San Diego, CA 92182
SID Main Office Number	619-594-5547
SID Fax Number	619-582-6541

- Trey Kell earned the nod in his first game at SDSU and has become a two-time all-MW performer.
- Mitchell is just the 15th freshman to start a season-opening game with Dutcher on the bench, dating back to the 1988-89 campaign, and the 10th while Dutcher has been at SDSU. The others are Juwan Howard, Jalen Rose, Chris Webber, Jerod Ward, Albert White, Bradley Jackson, Steve Sir, Brandon Heath, Richie Williams, D.J. Gay, Tim Shelton, Kawhi Leonard, Kell and Hemsley.

#### HIGH-END EXPERIENCE

- The Aztecs welcomed six new players to the roster, but two came loaded with high-level experience in Devin Watson and Kameron Rooks. The childhood friends from North San Diego County transferred to SDSU from a pair of Bay Area schools (Watson San Francisco; Rooks California).
- Watson brought 61 career games, including 47 starts, with him to the table, while Rooks saw action in 83 games (20 starts) and played in the NCAA tournament (2016) and the NIT (2017).

# **POINTS ON POINTS ON POINTS**

- San Diego State scored 98 points in the exhibition vs. UCSD. The Aztecs scored more than that once last season (100 vs. Savannah State). Outside of that, SDSU scored more than 80 points three other times (San Diego Christian, vs. Tulsa, vs. Boise State) in 2016-17.
- So far this season, the Aztecs have hit the 75-point plateau 13 times.
- The last three seasons, the Aztecs have averaged 61.8 points per game in 2014-15, 68.6 in 2015-16, and 68.5 in 2016-17.
- The school record for points per game for an entire season is 86.9, which occurred in SDSU's first season as a Division I member (1970-71). San Diego State is currently averaging 78.7 points.

# **AZTEC STAPLE: DEFENSE**

- SDSU has been one of the elite defensive teams in the nation over the last few seasons and this year they returned six letterwinners off a team that finished eighth in the nation in field-goal percentage defense and 15th in scoring defense. Both were tops in the MW.
- According to KenPom.com, SDSU ranks 81st defensive adjusted efficiency and 82nd in defensive effective field-goal percentage (through Jan. 24 games).
- 2013-14 ranks: 2nd in scoring defense, 6th in scoring margin, 8th in field-goal percentage defense.
- 2014-15 ranks: 2nd in scoring defense, 7th in field-goal percentage defense, 24th in blocked shots.
- 2015-16 ranks: 1st in field-goal percentage defense, 3rd in scoring defense, 10th in blocked shots.
- 2016-17 ranks: 8th in field-goal percentage defense, 15th in scoring defense, 34th in blocked shots.

## **TOUGH OUT AT HOME**

■ SDSU has been one of the hardest teams to beat at home since the start of the 2005-06 campaign.

## BEST HOME RECORDS, SINCE START OF 2005-06 (through Jan. 24)

Rk.	Team	W	L	Pct.
1.	Kansas	209	13	94.1
2.	Duke	195	15	92.9
3.	Gonzaga	175	18	90.7
4.	Kentucky	197	24	89.1
5.	Belmont	146	18	89.0
6.	Brigham Young	184	23	88.9
7.	Stephen F. Austin	167	21	88.8
8.	Michigan State	184	25	88.0
9.	VCU	173	24	87.8
10.	Ohio State	213	30	87.7
11.	Xavier	177	25	87.6
12.	North Carolina	182	26	87.5
13.	Memphis	213	31	87.3
14.	Akron	171	25	87.2
15.	San Diego State	177	26	87.2

## **TOUGH AWAY FROM HOME**

■ SDSU is 94-52 (64.4 percent) in road/neutral games since March 6, 2010, which is the 10th-best winning percentage nationally.

# BEST ROAD/NEUTRAL RECORDS, SINCE MARCH 6, 2010 (through Jan. 24)

Team	W	L	Pct.
Gonzaga	119	34	77.8
Wichita State	110	37	74.8
Kansas	113	42	72.9
Duke	112	45	71.3
Kentucky	107	49	68.6
Villanova	101	48	67.8
Arizona	98	48	67.1
North Carolina	110	56	66.3
Saint Mary's	82	42	66.1
San Diego State	94	52	64.4
	Gonzaga Wichita State Kansas Duke Kentucky Villanova Arizona North Carolina Saint Mary's	Gonzaga         119           Wichita State         110           Kansas         113           Duke         112           Kentucky         107           Villanova         101           Arizona         98           North Carolina         110           Saint Mary's         82	Gonzaga         119         34           Wichita State         110         37           Kansas         113         42           Duke         112         45           Kentucky         107         49           Villanova         101         48           Arizona         98         48           North Carolina         110         56           Saint Mary's         82         42

Included in that stretch are victories at Kansas, at Arizona, at Gonzaga, at New Mexico (four times), at UNLV (nine times), at California, at Utah State (twice), at Utah and at USC. Also included are neutral court victories over UCLA, California (twice), Marquette, Creighton, Georgia, New Mexico, BYU (twice), Oklahoma, Pittsburgh and St. John's.

## STREAKING THROUGH CALIFORNIA

- SDSU had won 47 straight games vs. teams from the state of California, a streak that dated to Dec. 2, 2009, before falling at Fresno State, 59-57, on Jan. 3, 2015.
- The Aztecs are now 66-8 in their last 74 vs. California schools and 53-2 in their last 55 vs. non-league California teams (53-1 in last 54 in games played indoors).
- San Diego State has also beaten seven Pac-12 schools during this remarkable run.
- The 47-game winning streak vs. California schools was the longest active streak in the country ahead of second-place BYU (22 straight vs. Colorado teams) and Pittsburgh (22 straight vs. Pennsylvania teams).

#### **NICE RUN**

- San Diego State is a member of the California State University system and it had won 22 straight home games against CSU schools dating to the 2000-01 campaign. The streak ended on Feb. 22, 2017, when Fresno State earned a 63-55 victory. Prior to the defeat, the Aztecs' last loss to a Cal State school at home happened back on Jan. 5, 2000, against Cal State Fullerton.
- The Aztecs are now 23-2 in their last 25 games vs. CSU teams.
- SDSU has also won 22 consecutive non-conference games vs. its fellow CSU institutions. The Aztecs have not suffered a loss since Nov. 27, 2000, at Fresno State (WAC).

## PRETTY GOOD WHEN LOW ON TIME

The Aztecs have been good at preparing when short on time. When there is less than 24 hours to prepare, SDSU is 18-2 in its last 20 regular-season tries.

## ATOP THE MOUNTAIN

■ Since the beginning of the Mountain West in 1999-00, San Diego State has the most men's basketball championships than any other current member of the league, which is a remarkable feat considering the Aztecs went 0-14 in league play the first season (1999-2000) and 4-10 the second year (2000-01). Here is the list of current Mountain West schools with their regular-season championships (includes ties) and tournament championships: 1. San Diego State 10, 2. New Mexico 8, t-3. UNLV 3, t-3. Wyoming 3, 5. Nevada 2, t-6. Air Force 1, t-6. Colorado State 1, t-6. Boise State 1, t-6. Fresno State 1.

MOUNTAIN WEST RECORDS (through Jan. 24), SINCE 2010-11 SEASON (includes MW Championship)

Rk.	Team	W	L	Pct.	RS Championships	Tourney Championships
1.	San Diego State	106	40	72.6	5	1
2.	New Mexico	88	52	62.9	2	3
3.	Colorado State	79	62	56.0	0	0
4.	Boise State	68	52	56.7	1	0
5.	Fresno State	58	47	55.2	0	1
6.	Nevada	53	51	51.0	1	1
7.	UNLV	70	69	50.4	0	0
8.	Utah State	39	49	44.3	0	0
9.	Wyoming	56	79	41.5	0	1
10.	Air Force	42	92	31.3	0	0
11.	San José State	12	71	14.5	0	0

# AZTECS PICKED SECOND IN MW PRESEASON POLL/KELL NAMED PRESEASON ALL-MW

- SDSU was picked to finish second in the Mountain West media poll. It marked the 13th consecutive year in which San Diego State was picked to finish in the top four of the MW preseason poll and the fourth year in a row that it has been selected either first or second.
- SDSU earned 229 points and two first-place votes and trailed only Nevada (257 points; 19 first-place votes). The Aztecs, however, were ahead of third-place Boise State (211; 2), fourth-place Fresno State (188) and fifth-place Colorado State (154). The remaining first-place tally went to UNLV, which was predicted to finish in sixth (138). The rest of the poll: Wyoming (7th; 133), Utah State (8th; 102), New Mexico (9th; 93), San José State (10th; 41), Air Force (11th; 38).
- Trey Kell was named a preseason all-Mountain West selection at the conference's media summit in Las Vegas in October. With the recognition, he became just the third Aztec to be named to the preseason team multiple times in MW history, joining Brandon Heath (2005-06, 2006-07) and Winston Shepard (2014-15, 2015-16).

# LEADERS OF THE MOUNTAIN WEST

MOST MOUNTAIN WEST CHAMPIONSHIPS (current members only)

Rk.	Team	MW Titles
1.	San Diego State	10
2.	New Mexico	8
3.	UNLV	3
	Wyoming	3
5.	Nevada	2
6.	Air Force	1
	Boise State	1
	Colorado State	1
	Fresno State	1

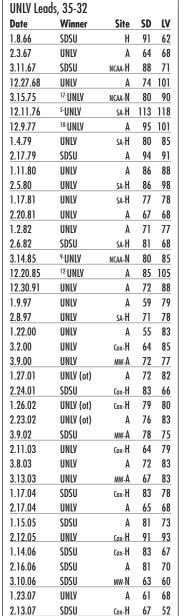
# MOST MOUNTAIN WEST CHAMPIONSHIPS WON BY A HEAD COACH IN LEAGUE HISTORY

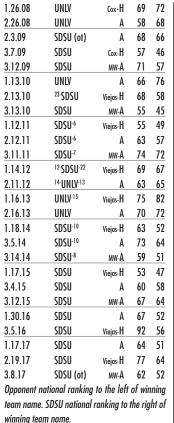
Rk.	Team	MW Titles
1.	Steve Fisher, San Diego State	10
2.	Steve Alford, New Mexico	6
3.	Dave Rose, Brigham Young	4
4.	Steve Cleveland, Brigham Young	3
5.	five tied with	2

INCIDE THE CEDIEC	
INSIDE THE SERIES	
All-Time Series History	
Overall	UNLV, 35-32
At San Diego, Calif.	SDSU, 15-12
At Viejas Arena	SDSU, 12-6
At Las Vegas, Nev.	UNLV, 21-16
At Thomas & Mack Center	UNLV, 15-14
At Neutral Sites	UNLV, 2-1
Pre-WAC	UNLV, 13-4
WAC	UNLV, 2-0
MW	SDSU, 20-16
WAC Tournament	NA
MW Tournament	SDSU, 8-2
MVV IOOFIIGIIIEIII	3030, 0-2
Streaks	
Current	CDCII 11
	SDSU, 11 11
Longest SDSU Streak	
Longest UNLV Streak	CDCII 4
Current Streak At SDSU	SDSU, 4
Current Streak At UNLV	SDSU, 7
Current MW Tourney	SDSU, 7
Coaching Records	
Brian Dutcher vs. UNLV	0-0
Marvin Menzies vs. SDSU	0-4
San Diego State	
Most Points	
113 (113-118), Dec. 11, 1976	
Most Points At SDSU	
113 (113-118), Dec. 11, 1976	
Most Points At UNLV	
95 (95-101), Dec. 9, 1977	
Most Points in MW Tourney	
78 (78-75), March 9, 2002	
Largest Margin of Victory	
36 (92-56), March 5, 2016	
Largest Margin At SDSU	
36 (92-56), March 5, 2016	
Largest Margin At UNLV	
15 (67-52), Jan. 30, 2016	
Largest Margin in MW Tourney 14 (71-57), March 12, 2009	
14 (/1-5/), March 12, 2009	
HMIN	
UNLV	
Most Points	
118 (118-113), Dec. 11, 1976	
Most Points At SDSU	
118 (118-113), Dec. 11, 1976	
Most Points At UNLV	
105 (105-85), Dec. 20, 1985	
Most Points in MW Tourney	
77 (77-72), March 9, 2000	
Largest Margin of Victory	
28 (83-55), Jan. 22, 2000	
Largest Margin At SDSU	
21 (85-64), March 2, 2000	
Largest Margin At UNLV	
28 (83-55), Jan. 22, 2000	
Largest Margin in MW Tourney	
16 (83-67), March 13, 2003	
(55 67 // march 10/ 2000	

# SDSU vs. UNLV

# ALL-TIME SERIES HISTORY AND RESULTS









SAN DIEGO STA	ITE VS. UI	VLV CAR	EER STAT	ISTICS									
SDSU	G-GS	FG-A	3FG-A	FT-A	REB	AVG.	Α	TO	BS	ST	PTS	AVG	HI
Trey Kell	8-5	30-72	10-20	20-29	35	4.4	20	- 11	1	7	90	11.3	24
Jeremy Hemsley	5-4	16-40	4-13	12-16	8	1.6	4	13	0	3	48	9.6	16
Malik Pope	8-3	19-49	4-15	6-7	41	5.1	11	6	5	2	48	6.0	17
Max Montana	3-1	5-11	4-9	2-2	7	2.3	0	1	1	3	16	5.3	9

# SDSU VS. UNLV: MOUNTAIN WEST ERA

Team	Site/Date	FG-FGA	Pct	<b>3P-3PA</b>	Pct	FT-FTA	Pct	Off-Def	<b>Tot</b>	PF	<b>AT</b> 7 <b>24</b>	TO	BS	ST	1st-2nd	Pts
SDSU	A	17-55	.309	2-10	.200	19-26	.731	15-24	39	22		22	2	4	27-28	55
at UNLV	1/22/00	<b>30-70</b>	.429	<b>5-22</b>	.227	18-32	.563	23-26	<b>49</b>	1 <b>7</b>		13	6	10	41-42	<b>83</b>
at SDSU	H	24-57	.421	6-16	.375	10-18	.556	8-21	29	23	14	15	1	6	18-46	64
UNLV	3/2/00	<b>27-61</b>	<b>.443</b>	<b>9-24</b>	<b>.375</b>	<b>22-33</b>	<b>.667</b>	<b>17-26</b>	<b>43</b>	<b>15</b>	<b>19</b>	<b>15</b>	<b>3</b>	<b>6</b>	<b>42-43</b>	<b>85</b>
SDSU	A-MW	26-59	.441	6-18	.333	14-22	.636	10-25	35	25	16	17	1	5	31-41	72
at UNLV	<b>3/9/00</b>	<b>25-59</b>	<b>.424</b>	<b>2-16</b>	<b>.125</b>	<b>25-31</b>	<b>.806</b>	<b>12-28</b>	<b>40</b>	<b>20</b>	<b>20</b>	<b>14</b>	<b>4</b>	<b>9</b>	<b>35-42</b>	<b>77</b>
SDSU	A	23-58	.397	6-15	.400	20-29	.690	14-28	42	20	13	20	1	6	37-33-2	72
at UNLV	1/27/01	<b>31-68</b>	<b>.456</b>	<b>6-24</b>	<b>.250</b>	<b>14-20</b>	<b>.700</b>	<b>14-27</b>	<b>41</b>	<b>24</b>	<b>19</b>	<b>16</b>	<b>7</b>	10	<b>24-46-12</b>	<b>82</b>
at SDSU	<b>H</b>	<b>27-64</b>	<b>.422</b>	<b>13-25</b>	<b>.520</b>	<b>16-25</b>	<b>.640</b>	1 <b>6-27</b>	<b>43</b>	1 <b>8</b>	<b>20</b>	11	<b>2</b>	<b>7</b>	<b>36-47</b>	<b>83</b>
UNLV	2/24/01	24-61	.393	4-19	.211	14-21	.667	13-23	36	22	13	10	5	6	30-36	66
at SDSU	H	27-49	.551	2-7	.286	23-34	.676	13-27	40	20	12	28	6	5	28-41-10	79
UNLV	1/26/02	<b>28-62</b>	<b>.452</b>	<b>5-17</b>	<b>.294</b>	<b>19-28</b>	<b>.679</b>	<b>13-15</b>	<b>28</b>	<b>29</b>	<b>15</b>	16	<b>7</b>	<b>16</b>	<b>35-34-11</b>	<b>80</b>
SDSU	A	31-61	.508	3-10	.300	11-24	.458	13-30	43	22	12	19	3	4	27-41-8	76
at UNLV	2/23/02	<b>28-64</b>	<b>.438</b>	<b>5-15</b>	<b>.333</b>	<b>22-29</b>	<b>.759</b>	<b>9-26</b>	<b>35</b>	<b>20</b>	<b>14</b>	<b>11</b>	<b>2</b>	13	<b>19-49-15</b>	<b>83</b>
SDSU at UNLV	<b>A-MW</b> 3/9/02	<b>33-62</b> 24-63	<b>.532</b> .381	<b>1-6</b> 2-17	<b>.167</b> .118	11-17 23-35	<b>.647</b> .714	<b>14-29</b> 13-19	<b>43</b> 32	<b>23</b> 19	<b>10</b> 13	<b>19</b> 12	<b>3</b> 4	<b>3</b> 9	<b>40-38</b> 28-47	<b>78</b> 75
at SDSU	H	26-63	.413	4-16	.250	8-11	.727	20-16	36	18	15	17	6	3	27-37	64
<b>UNLV</b>	2/11/03	<b>28-53</b>	<b>.528</b>	<b>8-13</b>	<b>.615</b>	<b>15-19</b>	<b>.789</b>	<b>10-17</b>	<b>27</b>	14	<b>16</b>	<b>14</b>	<b>9</b>	<b>9</b>	<b>43-36</b>	<b>79</b>
SDSU	A	26-51	.510	3-14	.214	17-23	.739	9-18	27	15	5	16	0	3	30-42	72
at UNLV	3/8/03	<b>31-50</b>	<b>.620</b>	<b>9-18</b>	<b>.500</b>	<b>12-16</b>	<b>.750</b>	<b>4-18</b>	<b>22</b>	<b>19</b>	<b>16</b>	<b>13</b>	<b>2</b>	<b>6</b>	<b>39-44</b>	<b>83</b>
SDSU	A	27-65	.415	6-22	.273	7-11	.636	16-18	34	22	18	14	2	7	32-35	67
at UNLV	3/13/03	<b>29-52</b>	<b>.558</b>	<b>4-12</b>	.333	<b>21-27</b>	<b>.778</b>	<b>9-24</b>	<b>33</b>	<b>15</b>	<b>19</b>	<b>16</b>	<b>3</b>	<b>10</b>	<b>41-42</b>	<b>83</b>
at SDSU	<b>H</b>	<b>31-65</b>	<b>.477</b>	<b>7-22</b>	<b>.318</b>	<b>14-19</b>	<b>.737</b>	<b>14-16</b>	<b>30</b>	<b>22</b>	<b>20</b>	1 <b>2</b>	<b>2</b>	12	<b>40-43</b>	<b>83</b> 78
UNLV	1/17/04	28-54	.519	5-18	.278	17-22	.773	12-23	35	18	14	22	2	4	38-40	
SDSU	A	23-63	.365	7-23	.304	12-15	.800	19-21	40	23	14	15	1	6	28-37	65
at UNLV	2/17/04	<b>20-48</b>	<b>.417</b>	<b>6-14</b>	<b>.429</b>	<b>22-32</b>	<b>.688</b> .	<b>13-22</b>	<b>35</b>	16	<b>16</b>	<b>13</b>	<b>4</b>	<b>4</b>	<b>32-36</b>	<b>68</b>
SDSU	<b>A</b>	<b>28-57</b>	<b>.491</b>	<b>5-19</b>	<b>.263</b>	<b>20-25</b>	<b>.800</b>	<b>9-28</b>	<b>37</b>	13	<b>14</b>	<b>15</b>	<b>2</b>	<b>3</b>	<b>39-42</b>	<b>81</b>
at UNLV	1/15/05	31-69	.449	6-25	.240	5-11	.455	14-23	37	22	14	14	5	7	32-41	73
at SDSU	H	27-62	.435	4-17	.235	33-40	.825	15-28	43	20	13	15	3	4	36-46-9	91
<b>UNLV</b>	2/12/05	<b>30-70</b>	<b>.429</b>	<b>11-30</b>	<b>.367</b>	<b>22-28</b>	<b>.786</b>	<b>16-22</b>	<b>38</b>	<b>27</b>	<b>16</b>	<b>13</b>	<b>2</b>	<b>9</b>	<b>29-53-11</b>	<b>93</b>
at SDSU UNLV	<b>H</b> 1/14/06	<b>23-58</b> 27-66	<b>.397</b> .409	<b>6-15</b> 7-26	<b>.400</b> .269	<b>31-37</b> 6-12	<b>.838</b> .500	<b>15-27</b> 15-22	<b>42</b> 37	1 <b>7</b> 24	<b>13</b> 15	<b>12</b> 15	<b>5</b> 5	<b>10</b> 5	<b>32-51</b> 38-29	<b>83</b> 67
SDSU	<b>A</b>	<b>28-56</b>	<b>.500</b>	<b>10-19</b>	<b>.526</b>	<b>15-23</b>	<b>.652</b>	<b>10-28</b>	<b>38</b>	1 <b>7</b>	<b>14</b>	<b>18</b>	<b>3</b>	<b>7</b>	<b>42-39</b>	<b>81</b>
at UNLV	2/16/06	25-67	.373	5-14	.357	15-18	.833	15-24	39	21	18	15	6	8	32-38	70
SDSU	<b>N</b>	<b>20-54</b>	<b>.370</b>	<b>4-19</b>	<b>.211</b>	1 <b>9-23</b>	<b>.826</b>	<b>12-23</b>	<b>35</b>	16	11	<b>14</b>	<b>2</b>	<b>7</b>	<b>33-30</b>	<b>63</b> 60
vs. UNLV	3/10/06	25-62	.403	4-18	.222	6-9	.667	13-25	38	22	10	15	2	7	26-34	
SDSU	A	27-60	.450	5-16	.313	2-7	.286	15-25	40	21	7	17	7	3	25-36	61
at UNLV	1/23//07	<b>23-64</b>	<b>.359</b>	<b>8-22</b>	<b>.364</b>	1 <b>4-20</b>	<b>.700</b>	<b>20-23</b>	<b>43</b>	13	<b>15</b>	<b>10</b>	<b>6</b>	<b>9</b>	<b>23-45</b>	<b>68</b>
at SDSU	<b>H</b>	<b>26-67</b>	<b>.388</b>	<b>8-20</b>	<b>.400</b>	<b>7-8</b>	<b>.875</b>	<b>18-20</b>	<b>38</b>	10	<b>15</b>	<b>7</b>	<b>7</b>	12	<b>37-30</b>	<b>67</b> 52
UNLV	2/13/07	21-57	.368	6-22	.273	4-6	.667	16-24	40	9	5	17	4	4	19-33	
at SDSU	H	26-61	.426	4-20	.200	13-18	.722	13-20	33	15	11	8	2	9	35-34	69
<b>UNLV</b>	1/26/08	<b>25-50</b>	<b>.500</b>	1 <b>0-21</b>	<b>.476</b>	<b>12-16</b>	<b>.750</b>	<b>9-24</b>	<b>33</b>	<b>21</b>	<b>17</b>	14	4	<b>3</b>	<b>37-35</b>	<b>72</b>
SDSU	A	21-54	.389	3-14	.214	13-19	.684	15-20	35	22	12	18	1	5	33-25	58
at UNLV	2/26/08	<b>24-48</b>	<b>.500</b>	<b>5-19</b>	<b>.263</b>	<b>15-24</b>	.625	<b>8-21</b>	<b>29</b>	<b>20</b>	<b>12</b>	<b>14</b>	<b>3</b>	<b>9</b>	<b>31-37</b>	<b>68</b>
SDSU	<b>A</b>	<b>21-49</b>	<b>.429</b> .339	<b>5-20</b>	<b>.250</b>	<b>21-28</b>	<b>.750</b>	<b>9-30</b>	<b>39</b>	<b>24</b>	<b>12</b>	<b>17</b>	<b>3</b>	<b>8</b>	<b>30-29-9</b>	<b>68</b>
at UNLV	2/3/09	19-56		7-20	.350	21-31	.677	14-22	36	20	11	14	4	8	28-31-7	66
at SDSU	<b>H</b>	<b>15-42</b>	<b>.357</b>	<b>8-15</b>	<b>.533</b>	<b>19-26</b>	<b>.731</b>	<b>16-23</b>	<b>39</b>	1 <b>7</b>	<b>10</b>	<b>20</b>	1	<b>6</b>	<b>24-33</b>	<b>57</b> 46
UNLV	3/7/09	15-45	.333	3-17	.176	13-17	.765	6-14	20	23	10	12	6	12	25-21	
SDSU at UNLV	<b>A-MW</b> 3/12/09	<b>28-56</b> 18-46	<b>.500</b> .391	<b>8-15</b> 4-17	<b>.533</b> .235	<b>7-13</b> 17-22	<b>.538</b> .773	<b>10-22</b> 8-21	<b>32</b> 29	1 <b>7</b> 15	<b>19</b> 5	<b>7</b> 11	<b>4</b> 5	<b>7</b> 1	<b>42-29</b> 27-30	<b>71</b> 57
SDSU	A	24-57	.421	2-16	.125	16-28	.571	15-29	44	21	8	20	0	6	39-27	66
at UNLV	1/13/10	<b>25-62</b>	.403	<b>5-17</b>	<b>.294</b>	<b>21-25</b>	<b>.840</b>	<b>11-24</b>	<b>35</b>	<b>20</b>	13	<b>10</b>	<b>2</b>	<b>8</b>	<b>33-43</b>	<b>76</b>
at SDSU (23/25) UNLV	<b>H</b> 2/13/10	<b>20-47</b> 19-54	<b>.426</b> .352	<b>5-14</b> 3-17	<b>.357</b> .176	<b>23-31</b> 17-23	<b>.742</b> .739	<b>11-28</b> 9-21	<b>39</b> 30	19 23	<b>14</b> 11	<b>18</b> 14	<b>9</b> 3	<b>9</b> 7	<b>33-35</b> 25-33	<b>68</b> 58

# SDSU VS. UNLV: MOUNTAIN WEST ERA

Team SDSU at UNLV	Site/Date A-MW 3/13/10	FG-FGA 18-46 17-52	Pct .391 .327	3P-3PA 4-13 6-22	Pct .308 .273	FT-FTA 15-19 5-8	Pct .789 .625	Off-Def 11-26 9-17	<b>Tot 37</b> 26	<b>PF</b> 12 21	<b>AT</b> <b>9</b> 12	<b>TO</b> <b>18</b> 15	BS 1 2	<b>ST 7</b> 10	1st-2nd 25-30 22-23	Pts 55 45
at (6/6) SDSU UNLV	<b>H</b> 1/12/11	<b>19-53</b> 22-61	<b>.358</b> .361	<b>4-17</b> 1-18	<b>.235</b> .056	<b>13-17</b> 4-7	<b>.765</b> .571	1 <b>0-32</b> 9-22	<b>42</b> 31	<b>12</b> 19	10 9	12 9	<b>4</b> 3	<b>2</b> 5	<b>28-27</b> 26-23	<b>55</b> 49
(6/6) SDSU at UNLV	<b>A</b> 2/12/11	<b>20-47</b> 22-58	<b>.426</b> .379	<b>3-7</b> 1-15	<b>.429</b> .067	<b>20-22</b> 12-19	<b>.909</b> .632	<b>10-26</b> 14-18	<b>36</b> 32	<b>19</b> 17	<b>7</b> 8	14 9	<b>2</b> 2	<b>4</b> 4	<b>34-29</b> 27-30	<b>63</b> 57
(7/6) SDSU at UNLV	<b>A-MW</b> 3/11/11	<b>27-56</b> 25-55	<b>.482</b> .455	<b>5-10</b> 5-15	<b>.500</b> .333	<b>15-19</b> 17-18	<b>.789</b> .944	<b>11-20</b> 11-21	<b>31</b> 32	<b>16</b> 16	<b>12</b> 14	<b>14</b> 12	<b>3</b> 2	<b>8</b> 8	<b>44-30</b> 34-38	<b>74</b> 72
at (22/22) SDSU	<b>H</b>	<b>24-55</b>	<b>.436</b>	<b>5-14</b>	<b>.357</b>	<b>16-20</b>	<b>.800</b>	<b>6-29</b>	<b>35</b>	<b>14</b>	1 <b>6</b>	<b>16</b>	<b>3</b>	<b>7</b>	<b>34-35</b>	<b>69</b>
(12/12) UNLV	1/14/12	24-68	.353	8-27	.296	11-21	.524	19-24	43	16	9	14	8	9	29-38	67
(13/14) SDSU	A	25-51	.490	7-16	.438	6-11	.545	5-32	37	15	12	17	1	3	29-34	63
at (14/16) UNLV	2/11/12	<b>27-66</b>	<b>.409</b>	<b>6-25</b>	<b>.240</b>	<b>5-10</b>	<b>.500</b>	11 <b>-24</b>	<b>35</b>	<b>9</b>	<b>21</b>	<b>8</b>	<b>9</b>	13	<b>37-28</b>	<b>65</b>
at (15/14) SDSU	H	26-67	.388	3-19	.158	20-27	.741	11-20	31	14	7	5	5	7	42-33	75
(rv/23) UNLV	1/16/13	<b>33-64</b>	<b>.516</b>	<b>4-13</b>	<b>.308</b>	1 <b>2-17</b>	<b>.706</b>	<b>12-31</b>	<b>43</b>	<b>19</b>	<b>15</b>	<b>12</b>	<b>6</b>	1	<b>48-34</b>	<b>82</b>
(rv/22) SDSU	A	28-72	.389	6-15	.400	8-12	.667	18-24	42	17	7	14	3	12	40-30	70
at UNLV	2/16/13	<b>23-58</b>	<b>.397</b>	<b>7-21</b>	<b>.333</b>	<b>19-25</b>	<b>.760</b>	<b>14-29</b>	<b>43</b>	<b>15</b>	<b>17</b>	<b>17</b>	10	10	<b>34-38</b>	<b>72</b>
at (10/11) SDSU	<b>H</b>	<b>20-59</b>	<b>.339</b>	<b>2-11</b>	<b>.182</b>	<b>21-27</b>	<b>.778</b>	<b>18-31</b>	<b>49</b>	1 <b>6</b>	<b>8</b>	<b>14</b>	10	<b>4</b>	<b>34-29</b>	<b>63</b>
UNLV	1/18/14	21-70	.300	2-18	.111	8-11	.727	18-21	39	22	5	9	6	7	20-32	52
(10/10) SDSU at UNLV	<b>A</b> 3/5/14	<b>27-63</b> 20-52	<b>.429</b> .385	<b>6-14</b> 6-19	<b>.429</b> .316	<b>13-19</b> 18-23	<b>.684</b> .783	<b>14-26</b> 9-25	<b>40</b> 34	<b>19</b> 15	11 16	11 16	<b>3</b> 7	<b>7</b> 5	<b>33-40</b> 34-30	<b>73</b> 64
SDSU	<b>A-MW</b>	<b>20-55</b>	<b>.364</b>	<b>5-14</b>	<b>.357</b>	<b>14-17</b>	<b>.824</b>	1 <b>3-21</b>	<b>34</b>	14	<b>8</b>	<b>9</b>	<b>5</b>	<b>7</b>	<b>29-30</b>	<b>59</b>
at UNLV	3/14/14	19-46	.413	5-14	.357	8-13	.615	6-23	29	18	9	13	6	5	24-27	51
at SDSU UNLV	<b>H</b> 1/17/15	<b>21-52</b> 19-44	<b>.404</b> .432	<b>2-12</b> 6-16	<b>.167</b> .375	<b>9-17</b> 3-5	<b>.529</b> .600	<b>15-21</b> 5-20	<b>36</b> 25	<b>9</b> 15	14 12	11 16	<b>2</b> 6	<b>4</b> 6	<b>17-36</b> 24-23	<b>53</b> 47
SDSU	<b>A</b>	<b>25-59</b>	<b>.424</b>	<b>5-14</b>	<b>.357</b>	<b>5-10</b>	<b>.500</b>	<b>10-24</b>	<b>34</b>	1 <b>4</b>	<b>10</b>	<b>7</b>	<b>5</b>	<b>6</b>	<b>28-32</b>	<b>60</b>
at UNLV	3/4/15	21-49	.429	5-11	.455	11-16	.688	7-27	34	13	11	11	9	4	31-27	58
(rv/25) SDSU at UNLV	<b>A-MW</b> 3/12/15	<b>21-48</b> 26-55	<b>.438</b> .473	<b>7-14</b> 5-13	<b>.500</b> .385	<b>18-28</b> 7-15	<b>.643</b> .467	<b>9-24</b> 10-21	<b>33</b> 31	1 <b>5</b> 20	<b>10</b> 7	<b>7</b> 9	<b>3</b> 5	<b>4</b> 6	<b>23-44</b> 29-35	<b>67</b> 64
SDSU	<b>A</b>	<b>22-49</b>	<b>.449</b>	<b>4-10</b>	<b>.400</b>	<b>19-27</b>	<b>.704</b>	<b>12-32</b>	<b>44</b>	<b>14</b>	<b>6</b>	<b>12</b>	<b>7</b>	<b>2</b>	<b>30-27</b>	<b>67</b> 52
at UNLV	1/30/16	22-60	.367	5-23	.217	3-9	.333	10-17	27	21	17	10	4	6	27-25	
<b>at SDSU</b>	<b>H</b>	<b>32-66</b>	<b>.485</b>	<b>13-28</b>	<b>.464</b>	<b>15-23</b>	<b>.652</b>	<b>12-40</b>	<b>52</b>	<b>15</b>	1 <b>8</b>	11	<b>5</b>	<b>6</b>	<b>42-50</b>	<b>92</b>
UNLV	3/5/16	21-69	.304	4-29	.138	10-16	.625	11-25	36	17	8	11	3	5	27-29	56
SDSU	<b>A</b>	<b>22-53</b> 20-56	<b>.415</b>	<b>6-18</b>	<b>.333</b>	<b>14-15</b>	<b>.933</b>	<b>10-26</b>	<b>36</b>	1 <b>7</b>	<b>7</b>	<b>10</b>	<b>8</b>	<b>8</b>	<b>34-30</b>	<b>64</b>
at UNLV	1/17/17		.357	3-13	.231	8-12	.667	13-22	35	16	8	12	6	4	31-20	51
at SDSU	<b>H</b>	<b>29-57</b>	<b>.509</b>	<b>8-21</b>	<b>.381</b>	<b>11-17</b>	<b>.647</b>	<b>8-23</b>	<b>31</b>	1 <b>9</b>	13	<b>9</b>	<b>2</b>	<b>8</b>	<b>41-36</b>	<b>77</b>
UNLV	2/19/17	20-48	.417	8-18	.444	16-19	.842	5-22	27	20	13	14	2	5	26-38	64
SDSU at UNLV	<b>A-MW</b> 3/8/17	<b>18-58</b> 18-57	<b>.310</b> .316	<b>5-15</b> 4-16	<b>.333</b> .250	<b>21-26</b> 12-19	<b>.808</b> .632	1 <b>2-32</b> 8-26	<b>44</b> 34	<b>20</b> 20	11 7	1 <b>7</b> 12	<b>10</b> 5	<b>8</b> 7	<b>14-36-12</b> 32-18-2	<b>62</b> 52

# SDSU BROADCAST ROSTER

San Diego State at UNLV | Thomas & Mack Center | January 27, 2018



# 0 DEVIN WATSON

Guard 6-1, 172, Junior-TR Oceanside, Calif. San Francisco


<u>PPG</u>: 13.4 <u>RPG</u>: 2.8 <u>APG</u>: 4.3 <u>FG</u>%: 42.8 <u>3FG</u>: 35.5 <u>FT</u>%: 81.6



# 2 ADAM SEIKO

Guard 6-3, 195, Freshman-HS Boston, Mass. Sierra Canyon High (Calif.)

<u>PPG</u>: -- <u>RPG</u>: -- <u>APG</u>: -- <u>FG%</u>: -- <u>FT%</u>: --



# 3 TREY KELL

Guard 6-4, 216, Senior-3L San Diego, Calif. St. Augustine High

<u>PPG</u>: 10.8 <u>RPG</u>: 4.1 <u>APG</u>: 3.5 <u>FG%</u>: 37.8 <u>3FG</u>: 35.0 <u>FT%</u>: 70.4



# 4 MICHAEL SOHIKISH

Guard 5-9, 160, Junior-HS San Diego, Calif. University City High

 PPG:
 0.9
 RPG:
 0.2
 APG:
 0.2

 FG%:
 3/7
 3FG:
 0/3
 FT%:
 2/4



JALEN MCDANIELS

Forward 6-10, 195, Freshman-RS Federal Way, Wash. Federal Way High

<u>PPG</u>: **9.2** <u>RPG</u>: **6.7** <u>APG</u>: **0.7** <u>FG%</u>: **60.6** <u>3FG</u>: **10.0** <u>FT%</u>: **78.3** 



# 10 MAX MONTANA

Forward 6-9, 210, Junior-1L Calabasas, Calif. Indiana

 PPG:
 7.7
 RPG:
 2.6
 APG:
 0.6

 FG%:
 38.2
 3FG:
 35.1
 FT%:
 77.8



# 11 MATT MITCHELL

Forward 6-6, 230, Freshman-HS Riverside, Calif. Roosevelt High

<u>PPG</u>: 10.6 <u>RPG</u>: 4.2 <u>APG</u>: 1.8 FG%: 43.0 3FG: 34.5 FT%: 79.2



# 20 JORDAN SCHAKEL

Guard 6-6, 195, Freshman-HS Torrance, Calif. Bishop Montgomery High

 PPG:
 3.3
 RPG:
 2.3
 APG:
 0.5

 FG%:
 33.9
 3FG:
 35.6
 FT%:
 5/8



# 21 MALIK POPE

Forward 6-10, 220, Senior-3L Sacramento, Calif. Laguna Creek High

<u>PPG</u>: 13.1 <u>RPG</u>: 6.5 <u>APG</u>: 1.0 FG%: 54.3 3FG: 40.0 FT%: 69.2




# 24 NOLAN NARAIN

Forward 6-10, 226, Sophomore-1L Hamilton, Ontario, Canada La Lumiere School (Ind.)

 PPG:
 4.4
 RPG:
 2.1
 APG:
 0.3

 FG%:
 72.2
 3FG:
 1/5
 FT%:
 64.3



# 42 JEREMY HEMSLEY

Guard 6-3, 200, Junior-2L Rancho Cucamonga, Calif. Damien High

PPG: 7.3 RPG: 1.8 APG: 2.6 FG%: 41.7 3FG: 26.2 FT%: 66.7



# 45 KAMERON ROOKS

Center 7-1, 266, Senior-TR San Marcos, Calif. California

<u>PPG</u>: **2.7** <u>RPG</u>: **3.4** <u>APG</u>: **0.3** <u>FG%</u>: **52.5** <u>3FG</u>: **0/0** <u>FT%</u>: **46.7** 



HEAD COACH
BRIAN DUTCHER

- 1st season as head coach
- 19th year at SDSU
- 1989 NCAA champion
- 3 NCAA title game appearances
- 16 NCAA tournament appearances
- 10-time Mountain West champion



ASSOCIATE HEAD COACH JUSTIN HUTSON



ASSISTANT COACH DAVE VELASQUEZ



ASSISTANT COACH
TIM SHELTON



ASST. TO HEAD COACH MARK FISHER

# 2017-18 SAN DIEGO STATE ALPHABETICAL ROSTER

							Most Re	cent Div.	l Season	
No.	Name	Pos.	Ht.	Wt.	Yr.	Exp.	PPG	RPG	APG	Hometown (High School/Previous School)
42	Jeremy Hemsley	G	6-3	200	Jr.	2Ĺ	12.9	2.4	2.1	Rancho Cucamonga, Calif. (Damien High)
3	Trey Kell	G	6-4	216	Sr.	3L	13.2	4.9	2.9	San Diego, Calif. (St. Augustine High)
_ 5	Jalen McDaniels	F	6-10	195	Fr.	RS				Federal Way, Wash. (Federal Way High)
- 11	Matt Mitchell	F	6-6	230	Fr.	HS				Riverside, Calif. (Roosevelt High)
10	Max Montana	F	6-9	210	Jr.	1L	7.7	3.8	0.4	Calabasas, Calif. (Wilbraham & Monson Academy (Mass.)/Indiana)
24	Nolan Narain	F	6-10	226	So.	1L	1.4	1.0	0.0	Hamilton, Ontario, Canada (La Lumiere School (Ind.))
21	Malik Pope	F	6-10	220	Sr.	3L	11.0	6.1	1.5	Sacramento, Calif. (Laguna Creek High)
45	Kameron Rooks	C	7-1	266	Sr.	TR	4.9	4.5	0.3	San Marcos, Calif. (Mission Hills High/California)
20	Jordan Schakel	G	6-6	195	Fr.	HS				Torrance, Calif. (Bishop Montgomery High)
2	Adam Seiko	G	6-3	195	Fr.	HS				Boston, Mass. (Sierra Canyon High (Calif.))
4	Michael Sohikish	G	5-9	160	Jr.	HS				San Diego, Calif. (University City High)
0	Devin Watson	G	6-1	172	Jr.	TR	20.3	2.5	4.9	Oceanside, Calif. (El Camino High/San Francisco)

# 2017-18 SAN DIEGO STATE NUMERICAL ROSTER

							Most Re	cent Div.	I Season	
No.	Name	Pos.	Ht.	Wt.	Yr.	Exp.	PPG	RPG	APG	Hometown (High School/Previous School)
0	Devin Watson	G	6-1	172	Jr.	TŘ	20.3	2.5	4.9	Oceanside, Calif. (El Camino High/San Francisco)
2	Adam Seiko	G	6-3	195	Fr.	HS				Boston, Mass. (Sierra Canyon High (Calif.))
3	Trey Kell	G	6-4	216	Sr.	3L	13.2	4.9	2.9	San Diego, Calif. (St. Augustine High)
4	Michael Sohikish	G	5-9	160	Jr.	HS				San Diego, Calif. (University City High)
5	Jalen McDaniels	F	6-10	195	Fr.	RS				Federal Way, Wash. (Federal Way High)
10	Max Montana	F	6-9	210	Jr.	1L	7.7	3.8	0.4	Calabasas, Calif. (Wilbraham & Monson Academy (Mass.)/Indiana)
11	Matt Mitchell	F	6-6	230	Fr.	HS				Riverside, Calif. (Roosevelt High)
20	Jordan Schakel	G	6-6	195	Fr.	HS				Torrance, Calif. (Bishop Montgomery High)
21	Malik Pope	F	6-10	220	Sr.	3L	11.0	6.1	1.5	Sacramento, Calif. (Laguna Creek High)
24	Nolan Narain	F	6-10	226	So.	1L	1.4	1.0	0.0	Hamilton, Ontario, Canada (La Lumiere School (Ind.))
42	Jeremy Hemsley	G	6-3	200	Jr.	2L	12.9	2.4	2.1	Rancho Cucamonga, Calif. (Damien High)
45	Kameron Rooks	(	7-1	266	Sr.	TR	4.9	4.5	0.3	San Marcos, Calif. (Mission Hills High/California)

Head Coach: Associate Head Coach: Assistant Coaches:

Assistant to the Head Coach: Assistant A.D.-Director of Operations: Director of Player Development: Brian Dutcher (Minnesota, 1982), First Season (19th Season Overall at SDSU)
Justin Hutson (CSU Bakersfield, 1994), First Season (10th Season Overall at SDSU)
David Velasquez (San Diego State, 2007), Fifth Season (16th Season Overall at SDSU)
Tim Shelton (San Diego State, 2011), First Season (11th Season Overall at SDSU)
Mark Fisher (Michigan, 2001), Fifth Season (16th Season Overall at SDSU)
Matt Soria (San Diego State, 2002), 11th Season (18th Season Overall at SDSU)

JD Pollock (Kennesaw State, 2009), First Season (First Season Overall at SDSU)

# ELIGIBLE IN 2018-19


							Most Ro	ecent Div.	l Season	
No.	Name	Pos.	Ht.	Wt.	Yr.	Exp.	PPG	RPG	APG	Hometown (High School/Previous School)
13	Patrick Fisher	G	6-4	200	So.	TŘ	2.0	0.0	0.0	Carlsbad, Calif. (Vermont Academy/Winthrop)

# **PRONUNCIATIONS**

Jordan Schakel Jordan SHACK-kull

Adam Seiko Adam SAY-ko

Michael Sohikish Michael so-HE-kish



# **BRIAN DUTCHER**

Head Coach

1st Season ● 19th Season Overall at SDSU ● Minnesota, 1982

Brian Dutcher, a long-time San Diego State men's basketball assistant coach, is entering his first season as head coach following Steve Fisher's retirement announcement on April 11, 2017. Dutcher, who was on Montezuma Mesa for all of Fisher's 18 seasons, held the title of associate head coach/head coach in waiting the previous six years and is the program's 15th head coach.

Over the course of his time at San Diego State, Dutcher helped the Aztecs reach the postseason 13 times, including eight trips to the NCAA tournament, win a conference-best 10 Mountain West titles and record 12 seasons of at least 20 victories.

Since 2008-09, Dutcher and SDSU twice advanced to the NCAA Sweet 16 (2011, 2014) and NIT semifinal round (2009, 2016), won at least 25 games seven times and captured seven MW championships (five regular season, two tournament).

Dutcher arrived at SDSU shortly after Fisher was hired on March 26, 1999. In his first year in "America's Finest City," the Aztecs won only five games, but improved upon their win total from the season before. After that, San Diego State posted a 14-14 record in 2000-01, before winning the 2002 MW Championship, earning an NCAA tournament bid and finishing with a 21-12 record. The 2002-03 campaign saw SDSU receive an NIT invitation, which culminated in the program's first Division I postseason victory.

After helping attract the first McDonald's All-American to the 2002-03 squad, Dutcher assisted in securing the signatures of future starters and all-league performers Brandon Heath and Marcus Slaughter. The duo started their first two seasons on The Mesa, leading to the 2005-06 season that produced the school's first Mountain West regular-season and tournament title sweep.

The Aztecs advanced to the NCAA tournament and ultimately won a then-school-record 24 games. That appearance led to a string of 10 consecutive postseason berths.

From the 2006-07 campaign through 2008-09, San Diego State registered 20 or more wins and went to three straight NITs. In 2009, the Aztecs advanced to the NIT semifinals and broke the previous school record with 26 victories.

The run to the NIT semifinals was a springboard to the most successful run in SDSU basketball history. Led by future NBA first-round draft pick and NBA champion Kawhi Leonard, the 2009-10 Aztecs won the MW Championship, advanced to the NCAA tournament and fell four points shy of moving on to the second round before finishing with a 25-9 record.

The NCAA experience from the 2009-10 squad proved fruitful in 2010-11 when it returned all five starters, including Leonard, and a freshman named Jamaal Franklin, who would turn out to be a future MW Player of the Year and NBA draft selection. With Dutcher on staff, SDSU won its first 20 games of the year, shared the MW regular-season title and captured the MW tournament crown. The Aztecs moved on to the NCAA tournament as a No. 2 seed and won the program's first Division I NCAA tournament game. San Diego State, which was ranked as high as No. 4 and received first-place votes at one point in the season, advanced to the Sweet 16 and fell to the eventual national champion, finishing with a school-record 34 wins, a mark that still stands today. The Aztecs' also found themselves in the final top-25 polls, ranking sixth in the AP and 11th in the USA Today Coaches Poll.

Five months after SDSU's record-setting 2010-11 campaign, the University elevated Dutcher from associate head coach to associate head coach/head coach in waiting.

In his first season with his new title, Dutcher and the Aztecs advanced to the 2011-12 NCAA tournament as an at-large team and recorded 26 wins. The next season, SDSU was again an at-large selection to the 2013 NCAA tournament, moved on to the round of 32 for the second time in three years and finished with 23 victories.

Another NCAA Sweet 16 run was in the cards in Dutcher's third season as the head coach in waiting. The Aztecs opened the season by winning 21 of their first 22 games, including 20 in a row at one point, and were led by seniors Xavier Thames, who would become an NBA draft pick, and Josh Davis. SDSU won the program's second outright Mountain West regular-season title and later swept through two games in Spokane, Washington, to secure its second Sweet 16 appearance in four seasons. San Diego State compiled 31 wins and finished the season ranked 13th in the AP and 12th in the Coaches after rising to as high as fifth nationally in both polls.

The 2014-15 campaign saw the Aztecs spend their fifth straight season in the top 25. In the process of winning 27 games, San Diego State grabbed its second straight MW regular-season crown and earned an atlarge invitation to the NCAA tournament where they defeated St. John's in the round of 64. One season later, the Aztecs found themselves in the NIT after winning the MW by three games with a 16-2 record. Nevertheless, San Diego State won three games and qualified for the NIT national semifinals, eventually logging 28 victories.

More recently, San Diego State completed the 2016-17 slate with a 19-14 record despite experiencing a rash of injuries. The 2016 Hawaiian Airlines Diamond Head Classic champions will enter 2017-18 as one of 12 teams to have won at least 19 games in 12 consecutive seasons.

Before Dutcher arrived at San Diego State, he served as assistant coach and later associate head coach at Michigan under Fisher. He spent 10 seasons on the Wolverine staff, establishing himself as one of the nation's top assistant coaches. His first year in Ann Arbor was 1989 and resulted in a national title for Michigan as he assisted then-interim head coach Fisher on the bench.

The Bloomington, Minn., native led UM's recruiting efforts in 1990-91 when the Wolverines inked Juwan Howard, Ray Jackson, Jimmy King, Jalen Rose and Chris Webber. The "Fab Five" is considered perhaps the best recruiting class in NCAA history. Dutcher helped lead that group to nearly 100 wins, two berths in the NCAA championship game and a regional final over a four-year period. He was also on the Michigan staff for an NIT championship (1997).

Dutcher's recruiting prowess, however, was demonstrated by more than just the "Fab Five" haul. Michigan had the nation's top-ranked recruiting class in 1993-94 and in 1994-95, with a group that included Maurice Taylor and Jerod Ward. The accomplishment marked the first time that a university had the nation's top class in consecutive years, according to recruiting analyst Bob Gibbons.

Dutcher was born Oct. 30, 1959, in Alpena, Mich. He attended Jefferson High School in Bloomington, Minn., and went on to earn a bachelor's degree in physical education from Minnesota in 1982. While an undergraduate, he worked for his father, then-Gopher head coach Jim Dutcher. He then spent one season in the prep ranks at Apple Valley (Minn.) High School before becoming a graduate assistant at Illinois, where he earned his master's degree in physical education and athletic administration.

While in Champaign, Dutcher helped Lou Henson lead the Illini to a Big Ten championship, two appearances in the Sweet 16 and one regional final.

Dutcher's first full-time coaching job came at South Dakota State, where he spent three seasons helping turn around the Division II program before departing in 1988 for Michigan.

His final season in Ann Arbor ended with the Wolverines claiming the first-ever Big Ten Tournament championship.

Conference

# Brian Dutcher Year-By-Year (Division I Only)

Overall

		OVCI	uii	COIIICI	UIICU	
Year	School (Position)	W-L	Pct.	W-L	Pct.	Postseason; Championships
1988-89	Michigan (AC)	30-7	.811	12-6	.667	NCAA Champions
1989-90	Michigan (AC)	23-8	.742	12-6	.667	NCAA 2nd Round
1990-91	Michigan (AC)	14-15	.483	7-11	.389	NIT 1st Round
1991-92	Michigan (AC)	25-9	.735	11-7	.611	NCAA Runner-Up
1992-93	Michigan (AC)	31-5	.861	15-3	.833	NCAA Runner-Up
1993-94	Michigan (AC)	24-8	.750	13-5	.722	NCAA Regional Finalist
1994-95	Michigan (AC)	17-14	.548	11-7	.611	NCAA 1st Round
1995-96	Michigan (AC)	20-12	.625	10-8	.556	NCAA 1st Round
1996-97	Michigan (AC)	24-11	.686	9-9	.500	NIT Champions
1997-98	Michigan (AC)	25-9	.735	11-5	.688	NCAA 2nd Round; Big 10 Tournament
10 Season	s at UM	233-98	.704	111-67	.624	8 NCAAs, 10 Postseason Appearances
		0ver		Confer		
Year	School (Position)		Pct.	W-L	Pct.	Postseason; Championships
1999-00	SDSU (Asst. HC)	5-23	.179	0-14	.000	
2000-01	SDSU (Asst. HC)	14-14	.500	4-10	.286	
2001-02	SDSU (Asst. HC)	21-12	.636	7-7	.500	NCAA 1st round; MW Tournament
2002-03	SDSU (Asst. HC)	16-14	.533	6-8	.429	NIT second round
2003-04	SDSU (Asst. HC)	14-16	.467	5-9	.357	
2004-05	SDSU (Asst. HC)	11-18	.379	4-10	.286	
2005-06	SDSU (Asst. HC)	24-9	.727	13-3	.813	NCAA 1st Round; MW RS, Tournament
2006-07	SDSU (Asst. HC)	22-11	.667	10-6	.625	NIT 2nd Round
2007-08	SDSU (Asst. HC)	20-13	.606	9-7	.563	NIT 1st Round
2008-09	SDSU (Asst. HC)	26-10	.722	11-5	.688	NIT Semifinals
2009-10	SDSU (Asst. HC)	25-9	.735	11-5	.688	NCAA 1st Round; MW Tournament
2010-11	SDSU (Asst. HC)	34-3	.919	14-2	.875	NCAA Sweet 16; MW RS,Tournament
2011-12	SDSU (HCIW)	26-8	.765	10-4	.714	NCAA 2nd Round; MW RS
2012-13	SDSU (HCIW)	23-11	.676	9-7	.563	NCAA 3rd Round
2013-14	SDSU (HCIW)	31-5	.861	16-2	.889	NCAA Sweet 16; MW RS
2014-15	SDSU (HCIW)	27-9	.750	14-4	.778	NCAA 3rd Round; MW Co-RS
2015-16	SDSU (HCIW)	28-10	.737	16-2	.889	NIT Semifinals; MW RS
2016-17	SDSU (HCIW)	19-14	.576	9-9	.500	
2017-18	SDSU (HC)	12-7	.632	4-4	.500	
19 Season	s at SDSU	398-216	.648	172-118	.593	8 NCAAs, 13 Postseason Appearances
		0ver		Confer		
		W-L	Pct.	W-L	Pct.	Postseason
29-Season	Career Totals	631-314	.668	283-185	.605	16 NCAAs, 23 Postseason Appearances

## **Points**

26 at San Diego (11-30-17) Season 33 vs. Pepperdine (3-5-16) Career 33 vs. Gonzaga (1-2-16)

#### Rebounds

4 at Boise State (1-13-18) Season 4 vs. San José State (1-9-18) 4 vs. Washington State (11-26-17) 4 vs. Georgia (11-24-17) 4 vs. McNeese (11-17-17) 4 at Arizona State (11-14-17)

8 vs. Coppin State (12-18-15) Career

### **Assists**

9 at Arizona State (11-14-17) Season Career 9 at Arizona State (11-14-17)

#### **Field Goals**

8 vs. Washington State (11-26-17) Season 8 vs. McNeese (11-17-17) 12 vs. Gonzaga (1-2-16) Career

#### Field Goals Attempted

20 vs. Washington State (11-26-17) Season 26 vs. Gonzaga (1-2-16) Career

#### Three-Point Field Goals

4 at Boise State (1-13-18) Season Career 5 vs. Gonzaga (1-2-16)

#### Three-Point FG Attempted

7 vs. Washington State (11-26-17) Season Career 12 vs. Gonzaga (1-2-16)

#### Free Throws

10 at San Diego (11-30-17) Season 14 vs. UC Riverside (11-21-15)

# **Free Throws Attempted**

11 at San Diego (11-30-17) Season 17 at Pacific (2-25-16) Career

### Steals


5 at San Diego (11-30-17) Season Career 6 at Florida Gulf Coast (11-25-14)

# **Blocked Shots**

Season Career

# Minutes Played

40 at San Diego (11-30-17) rozna? 42 vs. Santa Clara (2-6-16) 42 vs. Gonzaga (1-2-16)



# 0 • DEVIN WATSON

GUARD ● 6-1 ● 172 ● JUNIOR - TR OCEANSIDE, CALIF. (SAN FRANCISCO)

# Mountain West Rankings (all games)

- 3rd in assists (4.3)
- 4th in assist-to-turnover ratio (2.1)
- 7th in free throw percentage (81.6)
- 17th in minutes played (30.4)
- 16th in scoring (13.4)

#### **Quick Hits**

- In his last eight games, he has made 16-of-31 three-point field goal attempts (51.6
- Reached double figures in nine straight games (13.4 ppg; 121 points).
- Made 28 of his last 34 free throw attempts.
- In his last nine games, he has 43 assists and 19 turnovers.
- In nine away/neutral games this season, he is averaging 16.0 points.
- Has reached double figures in scoring in 17 of his last 18 road/neutral games.
- Has eight games of at least 25 points in his career.
- Has multiple assists in 25 of his last 28 games.
- Surpassed the 1,000-career-point mark vs. Bradley (12-3-17).
- Named to the Wooden Legacy all-tournament team.

# Season Highlights

- Posted eight points and a game-high-tying three steals in his SDSU debut vs. San Diego Christian (11-10-17).
- Set a career high with nine assists at Arizona State (11-14-17)... It marked the first time an Aztec has had at least nine helpers against a Pac-12 opponent (or any major non-conference foe) since Wesley Stokes dished out nine assists against Washington (12-27-03)
- Put up a game-high 20 points and eight assists vs. McNeese (11-17-17)... Became the fourth Aztec (seventh occurrence) since 1996-97 to record at least 20 points and eight assists in a game, and the first since Brandon Heath (1-11-06).
- Led the team with 12 points and three steals vs. Sacramento State (11-23-17).
- Scored a team-high 16 points to go with four assists and four rebounds vs. Georgia (11-24-17).
- Led the team with a then-season-high 23 points and a game-high-tying six assists vs. Washington State (11-26-17).
- Dropped a season-high 26 points on the strength of 7-for-11 shooting, including a 6for-6 start, and a season-high five steals at San Diego (11-30-17)... His 26-point, 5steal effort marked the ninth time this season a Division I player has recorded at least 25 points and 5 steals in a game... He is the third Aztec to do so since 1996-97 and first since Jamaal Franklin on Dec. 30, 2011.
- Scored nine points vs. Bradley (12-3-17) to give him 1,001 career points.
- Knocked down a career-high three treys en route to 13 points to go with a team-high four assists at Wyoming (12-27-17).
- Had a team-high 15 points on the strength of a season-high tying three three-point field goals in the win over Utah State (12-30-17).
- Dished out a game-high five assists to go along with 11 points on 4-of-6 shooting in the road win at Colorado State (1-2-18).
- Put up 15 points on 6-of-9 shooting and six assists in only 23 minutes vs. San José State (1-9-18).
- Made a season-high four three-pointers en route to 19 points and a game-high eight assists at Boise State (1-13-18).
- Led the team with 16 points and a game-high seven assists at New Mexico (1-20-18).
- Credited with a game-high six assist against one turnover, while scoring 11 points vs. Colorado State (1-24-18).

#### San Diego Christian at Arizona State 4-14 0-2 0-1 McNeese 8-14 3-3 Eastern Illinois vs. Sacramento Stat vs. Georgia vs. Washington State 5-12 8-20 at San Diego Bradley California 3-12 Gonzaga Iltah State 6-12 0-0 at Colorado State San José State

0-1

2-3

1-4 1-2-3 11

FG 3FG FT O-D-R

at New Mexico Colorado State at UNLV Air Force

at Boise State

Fresno State

Opponent

at Fresno State at Nevada

Wyoming UNLV at Air Force at San José State

**Boise State** 

2017	·18 Season		Career	Caree
Category	Games	SDSU W/L	Games	SDSU W/
Double-Figure Scoring	15	10-5	57*	10-
Double-Figure Assists	0	0-0	0	0-0
Double-Doubles	0	0-0	0	0-0
Led SDSU in Scoring	8	5-3	8	5-:
Led SDSU in Rebounding	0	0-0	0	0-0
Led SDSU in Assists	8	3-5	8	3-:
15+ Point Games	8	5-3	35	5-
5+ Assist Games	8	4-4	31	4
Consecutive Games	Current	Long		
Double-Figure Scoring	9	19		
With At Least 1 Assist	28	37		
Played 30 or More Minutes	0	18		
Consecutive Made FTs	0	N/A		

# **► WATSON CAREER STATISTICS**

ST	Pts	Avg.
31	261	8.4
97	400	20.2

\* - San Francisco

Year	G-GS	MinAvg.	FG-FGA	Pct.	3P-3PA	Pct.	FT-FTA	Pct.	OR	DR	Reb	Avg.	PF-D	AT	TO	BS	ST	Pts	Avg.
14-15*	31-17	732-23.6	82-214	.383	16-64	.250	81-111	.730	13	39	52	1.7	58-2	78	59	0	31	261	8.4
15-16*	30-30	1,041-34.7	192-459	.418	65-186	.349	159-217	.733	9	65	74	2.5	53-2	146	89	0	27	608	20.3
17-18	19-19	578-30.4	83-194	.428	27-76	.355	62-76	.816	8	45	53	2.8	29-0	81	39	0	22	255	13.4
Totals	80-66	2 351-29 4	357-867	412	108-326	331	302-404	748	30	149	179	22	140-4	305	187	0	80	1 124	14 1

# **CAREER HIGHS Points** Career Rebounds Career Assists Career **Field Goals** Career **Field Goals Attempted Three-Point Field Goals** Career **Three-Point FG Attempted** Career **Free Throws** Career **Free Throws Attempted** Career Steals Career **Blocked Shots** Career

Minutes Played Career



# 2 • ADAM SEIKO

GUARD ◆ 6-3 ◆ 195 ◆ FRESHMAN - HS BOSTON, MASS. (SIERRA CANYON HIGH (CALIF.))

#### **Quick Hits**

- Rated a three-star player by Rivals at the time of his signing.
- Averaged 10.4 points (.430 3FG), 3.2 rebounds, 2.0 assists and 1.6 steals as a senior, according to MaxPreps.
- Helped SCHS to a 27-3 record (7-0 Gold Coast League), a No. 5 state ranking and a No. 15 national ranking in 2016-17, according to MaxPreps.

	20	17-18	B GAMI	E-BY	-GAME S	TATIS	TICS					_
Opponent	GS	FG	3FG	FT	O-D-R	PF	TP	Α	TO	В	S	MP
San Diego Christian				P-Reds								
at Arizona State				P-Reds	,,,,,,							
McNeese				P-Reds								
Eastern Illinois				P-Reds								
vs. Sacramento State				P-Reds								
vs. Georgia				P-Reds								
vs. Washington State				P-Reds								
at San Diego			DN	P-Reds	shirt							
Bradley			DN	P-Reds	shirt							
California			DN	P-Reds	shirt							
Gonzaga			DN	P-Reds	shirt							
at Wyoming				P-Reds								
Utah State			DN	P-Reds	shirt							
at Colorado State			DN	P-Reds	shirt							
San José State			-	P-Reds	,,,,,,							
at Boise State			D.11	P-Reds	,,,,,,							
Fresno State				P-Reds								
at New Mexico			Did	Not Tr	ravel							
Colorado State			DN	P-Reds	shirt							
at UNLV												
Air Force												
at Fresno State												
at Nevada												
Wyoming												
UNLV												
at Air Force												
at San José State												
Boise State												
Nevada												

2017	-18 Season		
ategory	Games	SDSU W/L	
ouble-Figure Scoring	0	0-0	
5-Point Games	0	0-0	
ed SDSU in Scoring	0	0-0	
ed SDSU in Rebounding	0	0-0	
ed SDSU in Assists	0	0-0	
ultiple Steals	0	0-0	
ne Turnover or Less	0	0-0	
onsecutive Games	Current	Long	
onsecutive Games Played	0	Ö	
ithout Fouling Out	0	0	
oring A Point	0	0	
ne Turnover or Less	0	0	

## **Points**

Season 19 vs. Washington State (11-26-17) Career 27 vs. Fresno State (1-19-16)

#### Rebounds

Season 10 at Arizona State (11-14-17) Career 12 vs. Air Force (3-1-17)

#### **Assists**

Season 7 vs. San José State (1-9-18)

7 vs. Eastern Illinois (11-20-17)

Career 7 vs. San José State (1-9-18)

7 vs. Eastern Illinois (11-20-17) 7 vs. UNLV (2-19-17)

7 vs. Savannah State (11-28-16)

# **Field Goals**

Season 7 vs. Washington State (11-26-17)
Career 9 at UNLV (1-17-17)

9 vs. Fresno State (1-19-16)

### **Field Goals Attempted**

Season 17 vs. Georgia (11-24-17) Career 17 vs. Georgia (11-24-17) 17 vs. New Mexico (2-6-16) 17 at Colorado State (1-13-16)

#### Three-Point Field Goals

Season 3 vs. Eastern Ilinois (11-20-17)
Career 4 - seven times

#### Three-Point FG Attempted

Season 6 at Boise State (1-13-18) 6 vs. Washington State (11-26-17)

Career 12 vs. Air Force (2-13-16)

## Free Throws

Season 8 vs. Gonzaga (12-21-17) Career 9 at Wyoming (1-14-15)

# Free Throws Attempted

Season 10 vs Gonzaga (12-21-17) Career 12 vs. Fresno State (1-19-16) 12 vs. St. John's (3-20-15)

### Steals

Season 4 vs. Washington State (11-26-17) Career 5 vs. Tulsa (12-23-16)

5 vs. Arizona State (12-10-16)

## **Blocked Shots**

Season 1 vs. San José State (1-9-18)
1 vs. California (12-9-17)
1 vs. Washington State (11-26-17)
1 at Arizona State (11-14-17)
Career 2 vs. Boise State (3-9-17)
2 vs. San José State (1-10-17)
2 vs. Utah State (3-10-16)

# Minutes Played

Season 38 vs. Georgia (11-24-17) Career 38 vs. Georgia (11-27-17)



# 3 • TREY KELL

GUARD ◆ 6-4 ◆ 216 ◆ SENIOR - 3L SAN DIEGO, CALIF. (ST. AUGUSTINE HIGH)

#### Mountain West Rankings (all games)

- 6th in assist-to-turnover ratio (2.0)
- 6th in assists per game (3.5)

#### San Diego State Career Ranks

- 6th in three-point field goals made (145) / next: 5. John Sharper (166)
- 10th victories (83) / next: 7. M. Shrigley, T. Shelton, R. Williams (85)
- 10th games played (123) / next: 9. Matt Thomas (124)
- 10th minutes played (3,324) / next: 9. Anthony Watson (3,330)
- 10th in points (1,292) / next: 9. Billy White (1,294)
- T-11th games started (101) / next: 10. Skylar Spencer (102)
- 15th in free throws (297) / next: 14. Courtie Miller (302)
- 17th in assists (266) / next: 16. Mike Dodd (271)
- field goals made (425) / next: 15. Kim Goetz (435)
- rebounds (471) / next: 17. Tony Pinkins (604)

#### **Quick Hits**

- One of 11 active players in Division I with at least 1,250 points, 450 rebounds, 250 assists and 100 steals.
- In the last 20 years, only two SDSU players have posted at least 1,250 points, 450 rebounds, 250 assists and 100 steals Winston Shepard and Trey Kell.
- Suffered an ankle sprain in the second half vs. Washington State (11-26-17) and missed two games before returning vs. California (12-9-17)... Suffered a right quad contusion and played only three second-half minutes vs. the Golden Bears.
- Named to the Wooden Legacy all-tournament team.
- Has 54 assists in his last 14 games played (3.9 apg).
- Owns the most starting experience of any Aztec on the roster with 101 career starting assignments, including 86 of the last 88 games he has played after not starting on Senior Night last year and vs. Gonzaga (12-21-17).
- Has at least one three-pointer in all but three games played this year.
- <u>Has five or more assists in 13 career games (SDSU is 11-2 in those games).</u>

# Season Highlights

- Went a perfect 3-for-3 from the field en route to nine points in 18 minutes vs. San Diego Christian (11-10-17).
- Led the team with 16 points and 10 rebounds to go with four assists at Arizona State (11-14-17).
- Made a trio of three-pointers vs. Eastern Illinois (11-20-17) en route to 14 points and a career-high-tying seven assists.
- Posted 13 points and game-high numbers of nine rebounds and five assists, while committing zero turnovers in 38 minutes vs. Georgia (11-24-17).
   Scored 19 points to go with five rebounds, three assists and a season-high four steals
- vs. Washington State (11-26-17).

  Had 12 points and all four of his assists in the second half vs. No. 12/15 Gonzaga...
- Had 12 points and all tour of his assists in the second half vs. No. 12/15 Gonzaga.
   He finished with 14 points and made 8-of-10 free throws.
- Tied his career high with seven assists to go with five points and five rebounds vs. San losé State (1.9-18).
- Tied for the team lead in points (14) and led all players with five assists to go with zero turnovers in 35 minutes vs. Fresno State (1-17-18).
- Went 6-for-12 from the field en route to 17 points with five assists and zero turnovers despite battling pneumonia vs. Colorado State (1-24-18).

	20	17-18	GAM	E-BY-	GAME S	TATIS	TICS							
Opponent	GS	FG	3FG	FT	O-D-R	PF	TP	Α	TO	В	s	MP		
San Diego Christian	*	3-3	2-2	1-2	0-1-1	3	9	1	1	0	0	18		
at Arizona State	*	6-14	2-3	2-2	2-8-10	1	16	4	4	1	0	33		
McNeese	*	5-11	1-5	2-2	0-2-2	1	13	1	0	0	0	24		
Eastern Illinois	*	3-8	3-5	5-8	1-4-5	1	14	7	2	0	0	30		
vs. Sacramento State	*	4-6	1-1	2-2	0-0-0	2	11	2	2	0	0	14		
vs. Georgia	*	5-17	0-4	3-4	2-7-9	0	13	5	0	0	1	38		
vs. Washington State	*	7-16	2-6	3-5	1-4-5	2	19	3	2	1	4	35		
at San Diego			DI	IP-Injur	ed									
Bradley			DI	IP-Injur	ed									
California	*	1-6	1-4	0-0	0-0-0	1	3	3	2	1	1	18		
Gonzaga 3-7 0-2 8-10 1-3-4 3 14 4 2 0 1 at Wyoming * 2-9 0-1 3-4 1-5-6 1 7 1 3 0 2														
at Wyoming	*	2-9	0-1	3-4	1-5-6	1	7		3	0	2	36		
Utah State	*	3-6	1-2	0-0	0-3-3	1	7	2	1	0	1	30		
at Colorado State	*	4-13	1-5	2-3	1-5-6	1	11	4	5	0	1	33		
San José State	*	2-4	1-2	0-0	1-4-5	0	5	7	1	1	0	29		
at Boise State	*	2-14	1-6	0-0	1-2-3	1	5	4	2	1	2	29		
Fresno State	*	4-10	2-3	4-8	1-1-2	2	14	5	0	0	2	35		
at New Mexico	*	2-8	1-4	0-0	2-4-6	1	5	2	3	0	1	30		
Colorado State	*	6-12	2-5	3-4	0-2-2	1	17	5	0	0	2	26		
at UNLV														
Air Force														
at Fresno State														
at Nevada														
Wyoming														
UNLV														
at Air Force														
at San José State														
Boise State														
Nevada														

2017-	18 Season		Career	Caree
Category	Games	SDSU W/L	Games	SDSU W/
Double-Figure Scoring	10	7-3	68	50-1
Double-Figure Assists	0	0-0	0	0-
Double-Doubles	1	0-1	2	1-
Led SDSU in Scoring	2	0-2	30	20-1
Led SDSU in Rebounding	2	1-1	10	5-
Led SDSU in Assists	5	4-1	35	24-1
15+ Point Games	3	1-2	35	26-
5+ Assist Games	5	4-1	13	11-
Consecutive Games	Current	Long		
Double-Figure Scoring	1	20		
With At Least 1 Assist	42	42		
Played 30 or More Minutes	0	13		
Consecutive Made FTs	0	17		

# **► KELL CAREER STATISTICS**

Year	G-GS	MinAvg.	FG-FGA	Pct.	3P-3PA	Pct.	FT-FTA	Pct.	OR	DR	Reb	Avg.	PF-D	AT	TO	BS	ST	Pts	Avg.
14-15	35-15	709-20.3	62-186	.333	15-68	.221	58-91	.637	19	79	98	2.8	33-0	56	38	3	20	197	5.6
15-16	38-38	1,084-28.5	158-390	.405	71-185	.384	90-135	.667	29	113	142	3.7	51-1	54	68	7	30	477	12.6
16-17	33-32	1,050-31.8	143-381	.375	38-142	.268	111-145	.766	17	145	162	4.9	56-2	96	57	14	45	435	13.2
17-18	17-16	481-28.3	62-164	.378	21-60	.350	38-54	.704	14	55	69	4.1	22-0	60	30	5	18	183	10.8
Totals	123-101	3.324-27.0	425-1.121	.379	145-455	.319	297-425	.699	79	392	471	3.8	162-3	266	193	29	113	1.292	10.5

# **CAREER HIGHS**

#### **Points**

Career 4 vs. SD Christian (11-10-17)

#### Rebounds

Career 1 vs. Eastern Illinois (11-20-17) 1 vs. SD Christian (11-10-17)

#### **Assists**

areer 1 vs. Colorado State (1-24-18) 1 vs. Sacramento State (11-23-17)

## **Field Goals**

Career 1 vs. San José State (1-9-18) 1 vs. SD Christian (11-10-17)

## Field Goals Attempted

reer 2 vs. Colorado State (1-24-18)

# **Three-Point Field Goals**

Caree

## **Three-Point FG Attempted**

Career 2 vs. Colorado State (1-24-18)

#### Free Throws

Career 2 vs. SD Christian (11-10-17)

#### Free Throws Attempted

Career 2 vs. Bradley (12-3-17)

# 2 vs. SD Christian (11-10-17)

## Steals

Career 1 vs. San José State (1-9-18) 1 vs. Sacramento State (11-23-17)

#### **Blocked Shots**

Career

# Minutes Played

Career 6 vs. Sacramento State (11-23-17)



# 4 • MICHAEL SOHIKISH

GUARD ● 5-9 ● 160 ● JUNIOR - RS SAN DIEGO, CALIF. (UNIVERSITY CITY HIGH)

#### **Quick Hits**

- Played in nine games this season.
- Named team co-captain for the Centurions and was a San Diego Union-Tribune All-Academic Team selection in 2013 and 2014.
- Led University City in scoring his final two seasons.
- During his senior season in 2014, he helped the Centurions to a 15-12 record, which was a seven-win improvement over the year before, while averaging 13.6 points, 5.6 assists and 2.1 steals.

# Season Highlights

- Finished with four points in three minutes in his SDSU debut vs. San Diego Christian (11-10-17)
- Logged one minute of action in back-to-back games at Arizona State (11-14-17) and against McNeese (11-17-17).
- Grabbed a rebound in three minutes vs. Eastern Illinois (11-20-17).
- Had two points, one assist and one steals in six minutes vs. Sacramento State (11-23-17)
- Played for the first time in four games vs. Bradley (12-6-17), logging two minutes.
- Stole the ball in the open court and made his only shot, a layup, vs. San José State (1-9-18)
- Had one assist and took a pair of three-pointers in three minutes vs. Colorado State (1-24-18).

20	1/-18	GAM	F-RA-	GAME S	IAIIS	IICS						
GS	FG	3FG	FT	O-D-R	PF	TP	Α	TO	В	S	MP	
	1-1	0-0	2-2	0-1-1	1	4	0	0	0	0	3	
	0-1	0-1	0-0	0-0-0	0	0	0	0	0	0	- 1	
	0-0	0-0	0-0	0-0-0	0	0	0	0	0	0	1	
	0-1	0-0	0-0	0-1-1	0	0	0	0	0	0	3	
	1-1	0-0	0-0	0-0-0	0	2	-1	1	0	1	6	
			DNP-CI	)								
	0-0	0-0	0-2	0-0-0	0	0	0	0	0	0	2	
											1	
0-0 0-0 0-0 0-0-0 0 0 0 0 0 0												
DNP-CD												
	1-1				1	2	0	0	0	1	2	
	0-2	0-2	0-0	0-0-0	0	0	1	0	0	0	3	
		GS FG 1-1 0-1 0-0 0-1 1-1 0-0	FG   3FG   1-1   0-0   0-1   0-1   0-0   0-0   0-0   0-0   0-1   0-0   0-1   0-0   0-1   0-0	FG	FG   FG   SFG   FT   O-D-R	FG   FG   FT   O-D-R   PF	1-1 0-0 2-2 0-1-1 1 4 0-1 0-1 0-0 0-0 0 0 0 0 0-0 0-0 0-0 0-0 0 0 0-1 0-0 0-0 0-1-1 0 0 1-1 0-0 0-0 0-1-1 0 0 1-1 0-0 0-0 0-0-0 0 2  DNP-CD  DNP-CD	FG   FG   FF   FT   P   P   P   P   P   P   P   P   P	S	S	S	

2017·	-18 Season		
tegory	Games	SDSU W/L	
uble-Figure Scoring	0	0-0	
-Point Games	0	0-0	
SDSU in Scoring	0	0-0	
SDSU in Rebounding	0	0-0	
SDSU in Assists	0	0-0	
Itiple Steals	0	0-0	
e Turnover or Less	9	8-1	
nsecutive Games	Current	Long	
nsecutive Games Played	1	5	
thout Fouling Out	9	9	
ring A Point	0	1	
Turnover or Less	9	9	

# **► SOHIKISH CAREER STATISTICS**

Year	G-GS	MinAvg.	FG-FGA	Pct.	3P-3PA	Pct.	FT-FTA	Pct.	OR	DR	Reb	Avg.	PF-D	ΑT	TO	BS	ST	Pts	Avg.
		22-2.4																	

# **CAREER HIGHS**

**Points** 

Career 19 at Colorado State (1-2-18)

Rebounds

Career 13 vs. Fresno State (1-17-18) 13 vs. Sacramento State (11-23-17)

Assists

Career 3 vs. Colorado State (1-24-18)

Field Goals

Career 8 at Colorado State (1-2-18)

**Field Goals Attempted** 

Career 11 at Colorado State (1-2-18)

**Three-Point Field Goals** 

Career 1 vs. Bradley (12-3-17)

Three-Point FG Attempted

Career 2 vs. San José State (1-9-18) 2 vs. Bradley (12-3-17) 2 vs. Eastern Illinois (11-20-17)

**Free Throws** 

Career 7 vs. Utah State (12-30-17) 7 vs. Georgia (11-24-17)

Free Throws Attempted

Career 8 vs. Fresno State (1-17-18) 8 vs. Utah State (12-30-17) 8 vs. Georgia (11-24-17)

Steals

Career 4 vs. San José State (1-9-18)

**Blocked Shots** 

Career 2 vs. Fresno State (1-17-18) 2 vs. San José State (1-9-18) 2 vs. SD Christian (11-10-17)

Minutes Played

Career 36 vs. Fresno State (1-17-18)



# 5 • JALEN MCDANIELS

FORWARD ● 6-10 ● 195 ● FRESHMAN - RS FEDERAL WAY, WASH. (FEDERAL WAY HIGH)

Below is a look at Jalen McDaniels' stats as well as former Sar

Diego State standout and current San Antonio Spurs forward Kawhi Leonard through the first 19 games of their career.

22.8

0 9

29.1

30.3

2.6

1.9

44 9

46.5

30.0

**Boise State** 

# Mountain West Rankings (all games)

- 9th in rebounding (6.7)
- T-9th in offensive rebounds (2.0)
- Among freshmen, 1st in fewest turnovers per 40 minutes (1.3)
- Among freshmen, 2nd in rebounding (6.7)
- Among freshmen, 3rd in scoring (9.2)

#### **Quick Hits**

- One of 23 freshmen in the nation to average 9.0 points and 6.5 rebounds a game.
- Among the 23 players with the requirements above, his 1.3

turnovers per 40 minutes is the lowest nationally.

 One of only seven freshmen in the country to average 9.0 points, 6.5 rebounds and shoot 60 percent or better from the field.

JALEN & KAWHI

Games Started

Average Minutes

Points/40 Minutes

Assists/40 Minutes

Steals/40 Minutes

Rebounds/40 Minutes

Blocked Shots/40 Minutes

Free-Throw Percentage

True Shooting Percentage

Field-Goal Percentage Three-Point Field-Goal Percentage

PRA (Points-Rebounds-Assists)/40

- Has shot 50 percent or better from the field in 13 consecutive games.
- In his last 12 games he has connected on 54-of-78 field goal attempts (69.2 percent), while averaging 12.1 points and 7.8 rebounds.
- Posted two double-digit rebounding performances in the first nine games of his career. It was the most by an Aztec freshman since Kawhi Leonard had three in the first nine games of his career back in 2009-10.
- Has five double-figure rebounding games in his last 11 (8.4 rpg; 92 rebounds).
- Averaged 7.3 rebounds in three Wooden Legacy games to rank second among the tournament field and earned Wooden Legacy honorable mention accolades.
- Has made 47 of his last 56 free throws (83.9 percent) after starting his career 0-for-4, covering four games.
- Committed one turnover or less in all but three games this season.

## Season Highlights

- In his first career game, he had two points, five rebounds, two assists and a game-high two blocked shots vs. San Diego Christian (11-10-17).
- Had eight points and a career-high 13 rebounds vs. Sacramento State (11-23-17).
- Posted his first career double-digit game with 11 points to go with eight rebounds vs. Georgia (11-24-17).
- Recorded his first career double-double with 14 points and 12 rebounds vs. Bradley (12-3-17).
- Led the team with 15 points and 10 rebounds, while adding a career-high two steals vs. No. 12/15 Gonzaga (12-21-17).
- Started his first career game at Wyoming (12-27-17) and produced six points and a team-high 10 rebounds.
- Had 13 points and tied career highs in free throws made (7) and free throws attempted (8) in the victory over Utah State (12-30-17).
- Posted his third double-double in the last six games with a career-high 19 points and 10 rebounds at Colorado State (1-2-18).
- Notched 13 points to go with a team-high seven rebounds and game highs in blocked shots (2) and steals (career-high 4) vs. San José State (1-9-18).
- Made 6-of-8 from the field to score 16 points to go with five rebounds and a team-high-tying two steals in a career-high 34 minutes at Boise State (1-13-18).
- Led the team with 14 points, 13 rebounds, two blocked shots and two steals vs. Fresno State (1-17-18).
- Connected on 6-of-7 shot from the floor en route to 13 points and seven rebounds at New Mexico (1-20-18).
- Had 11 points to go with a career-high three assists and team highs in rebounding (6) and steals (3) vs. Colorado State (1-24-18).

# ■ Had 11 pa MCDANIFIS CARFFR STATISTICS

Year	G-GS	MinAvg.	FG-FGA	Pct.	3P-3PA	Pct.	FT-FTA	Pct.	OR	DR	Reb	Avg.	PF-D	AT	TO	BS	ST	Pts	Avg.
		434-22.8																	

	20	17-18	GAM	E-BY-	GAME ST	ATIS	TICS					
Opponent	GS	FG	3FG	FT	O-D-R	PF	TP	Α	TO	В	S	MP
San Diego Christian		1-3	0-1	0-2	0-5-5	0	2	2	1	2	0	20
at Arizona State		0-1	0-0	0-0	0-1-1	0	0	0	0	0	0	9
McNeese		2-4	0-0	0-0	1-3-4	3	4	0	1	1	0	17
Eastern Illinois		1-3	0-2	0-2	0-2-2	0	2	0	0	1	0	10
vs. Sacramento State		2-7	0-1	4-4	5-8-13	4	8	0	2	0	0	28
vs. Georgia		2-6	0-0	7-8	2-6-8	2	11	0	0	0	1	26
vs. Washington State		1-2	0-1	0-0	0-1-1	2	2	0	1	0	0	14
at San Diego		1-1	0-0	0-0	0-2-2	2	2	0	1	0	0	8
Bradley		6-8	1-2	1-2	5-7-12	1	14	2	1	0	1	26
California		3-4	0-0	3-3	0-4-4	3	9	1	0	0	0	23
Gonzaga		5-8	0-0	5-6	5-5-10	1	15	1	0	0	2	28
at Wyoming	*	3-6	0-0	0-0	2-8-10	4	6	1	1	0	1	27
Utah State	*	3-6	0-0	7-8	3-5-8	1	13	1	1	1	0	26
at Colorado State	*	8-11	0-0	3-4	5-5-10	3	19	0	0	0	2	29
San José State	*	6-8	0-2	1-2	1-6-7	2	13	1	0	2	4	23
at Boise State	*	6-8	0-0	4-5	3-2-5	3	16	1	0	1	2	34
Fresno State	*	4-7	0-0	6-8	3-10-13	2	14	1	2	2	2	36
at New Mexico	*	6-7	0-0	1-1	1-6-7	4	13	0	1	0	0	27
Colorado State	*	3-4	0-1	5-5	2-4-6	0	11	3	2	0	3	23
at UNLV												
Air Force												
at Fresno State												
at Nevada												
Wyoming												
UNLV												
at Air Force												
at San José State												

MISCELLANEOUS STATS	/ SAN DIEG	O STATE RECOI	RD
2017	-18 Season		
Category	Games	SDSU W/L	
Double-Figure Scoring	10	7-3	
15-Point Games	3	2-1	
Double-Doubles	4	3-1	
10-Rebounding Games	6	4-2	
Led SDSU in Scoring	4	3-1	
Led SDSU in Rebounding	9	7-2	
Led SDSU in Assists	0	0-0	
Multiple Steals	6	4-2	
One Turnover or Less	17	11-6	
Consecutive Games	Current	Long	
Consecutive Games Played	19	19	
Without Fouling Out	19	19	
Scoring A Point	17	17	
One Turnover or Less	0	11	

## **Points**

Season 20 vs. Colorado State (1-24-18) Career 21 vs. Boise State (3-9-17)

#### Rebounds

Season 6 at New Mexico (1-20-18) Career 9 vs. San José State (1-10-17) 9 vs. Miss. Valley State (11-14-14)

#### Assists

Season 3 at New Mexico (1-20-18) Career 3 at New Mexico (1-20-18)

#### **Field Goals**

Season 6 vs. Colorado State (1-24-18) 6 vs. San José State (1-9-18) Career 7 vs. Boise State (3-9-17)

#### Field Goals Attempted

Season 11 vs. Colorado State (1-24-18) Career 13 at Boise State (1-7-17)

#### **Three-Point Field Goals**

Season 5 vs. Colorado State (1-24-18)
Career 5 vs. Colorado State (1-24-18)
5 vs. Boise State (3-9-17)
5 at Boise State (1-7-17)
5 at Nevada (1-4-17)

### **Three-Point FG Attempted**

Season 9 vs. Colorado State (1-24-18)
Career 9 vs. Colorado State (1-24-18)
9 vs. San José State (1-10-17)
9 at Nevada (1-4-17)
9 vs. Tulsa (12-23-16)

#### Free Throws

Season 4 vs. SD Christian (11-10-17)
Career 6 vs. Fresno State (2-22-17)
6 vs. Alabama State (12-12-16)
6 vs. Miss. Valley State (11-14-14)

## Free Throws Attempted

Season 4 vs. Colorado State (1-24-18) 4 vs. Utah State (12-30-17) 4 vs. SD Christian (11-10-17) Career 9 vs. Fresno State (2-22-17)

### Steals

Season 2 vs. SD Christian (11-10-17) Career 3 at UNLV (1-17-17)

### **Blocked Shots**

Season 1 at New Mexico (1-20-18)
Career 1 - 11 times

## Minutes Played

Season 22 vs. Colorado State (1-24-18) Career 34 at Boise State (1-7-17)



# 10 • MAX MONTANA

FORWARD • 6-9 • 210 • JUNIOR - 1L CALABASAS, CALIF. (INDIANA)

#### Quick Hits

- Is 8-for-16 from three-point distance in his last three games.
- Made at least one trey in six straight games.
- Has 12 career games with at least three three-point field goals.
- Snapped an 0-for-15 three-point field goal slump by connecting on 3-of-6 from beyond the arc against Utah State (12-30-17).
- Committed only two turnovers in the last 10 games (154 minutes on the court).
- Hyperextended his left knee in the second half of the game at Arizona State (11-14-17) and missed the next six games before returning vs. Bradley (12-3-17).
- Made 52 three-pointers last season, just four behind the team leader, despite missing four games due to injury.
- Is one of five returners to have started at least one game in 2016-17.
- Ranked fifth on the team last season in offensive rebounds (31) while only playing the seventh most minutes.

## **Season Highlights**

- Made all four free throws and finished with nine points and two steals vs. San Diego Christian (11-10-17).
- Knocked down his first four three-pointers, all of which came in the first half, and finished with 15 points at Arizona State (11-14-17).
- Broke an 0-for-15 slump beyond the arc, by making 3-of-6 three-point field goals en route to a 14-point performance against Utah State (12-30-17).
- Had a game-high-tying 17 points with nine coming off three-pointers in 16 minutes vs. San José State (1-9-18)... Also tied his season high with four rebounds and one assist
- Scored eight points to go with a season-high six rebounds and career highs in assists
   (3) and blocked shots (1) at New Mexico (1-20-18).
- Connected on a career-high five three-pointers en route to a season-high 20 points in just 22 minutes vs. Colorado State (1-24-18).

	20	) /-  <b>t</b>	GAM	F-RA-	GAME S	IAIIS	11(2					J
Opponent	GS	FG	3FG	FT	O-D-R	PF	TP	Α	TO	В	S	MP
San Diego Christian		2-6	1-5	4-4	1-3-4	1	9	0	2	0	2	19
at Arizona State		5-8	4-6	1-2	0-2-2	2	15	1	1	0	1	21
McNeese			DI	IP-Inju	red							
Eastern Illinois			DI	IP-Inju	red							
vs. Sacramento State			DI	(P-Inju	red							
vs. Georgia			DI	IP-Inju	red							
vs. Washington State			DI	IP-Inju	red							
at San Diego			DI	IP-Inju								
Bradley		0-2	0-2	0-0	0-0-0	0	0	0	0	0	0	4
California		1-7	0-6	0-0	0-3-3	3	2	0	0	0	0	20
Gonzaga		0-4	0-2	1-2	2-1-3	4	- 1	0	0	0	1	18
at Wyoming		0-3	0-3	0-0	0-2-2	3	0	0	1	0	0	_11
Utah State		4-9	3-6	3-4	0-2-2	2	14	1	1	0	0	17
at Colorado State		1-4	1-4	0-0	1-0-1	3	3	1	0	0	1	16
San José State		6-10	3-7	2-2	0-4-4	0	17	1	0	0	0	16
at Boise State		1-4	1-2	0-0	0-0-0	2	3	0	0	0	0	10
Fresno State				DNP-CI								
at New Mexico		3-8	2-5	0-0	1-5-6	2	8	3	0	1	0	20
Colorado State		6-11	5-9	3-4	1-3-4	2	20	0	0	0	0	22
at UNLV												
Air Force												
at Fresno State												
at Nevada												
Wyoming												
UNLV												
at Air Force												
at San José State												
Boise State												
Nevada												

2017 18 CAME BY CAME STATISTICS

2017-	18 Season		Career	Caree
Category	Games	SDSU W/L	Games	SDSU W/
Double-Figure Scoring	4	4-0	15*	8-
Double-Figure Rebounds	0	0-0	0	0-
Double-Doubles	0	0-0	0	0-
Led SDSU in Scoring	2	2-0	3	3-
Led SDSU in Rebounding	0	0-0	6	5.
Led SDSU in Assists	0	0-0	0	0-
15+ Point Games	3	2-1	8*	4
One Turnover or Less	11	6-5	63	21-1
Multiple Three-Pointers	5	3-2	19	9-1
Consecutive Games	Current	Long		
Double-Figure Scoring	1	4		
With At Least 1 Assist	0	3		
Played 30 or More Minutes	0	1		
Consecutive Made FTs	0	10		

\* - Indiana

# ► MONTANA CAREER STATISTICS

Year	G-GS	MinAvg.	FG-FGA	Pct.	3P-3PA	Pct.	FT-FTA	Pct.	OR	DR	Reb	Avg.	PF-D	AT	TO	BS	ST	Pts	Avg.
14-15*	31-0	240-7.7	24-56	.429	10-29	.345	15-21	.714	10	31	41	1.3	32-1	10	13	3	4	73	2.4
16-17	29-10	556-19.2	68-187	.364	52-150	.347	34-42	.810	31	80	111	3.8	50-2	12	25	7	17	222	7.7
17-18	12-0	194-16.2	29-76	.382	20-57	.351	14-18	.778	6	25	31	2.6	24-0	7	5	1	5	92	7.7
Totals	72-10	990-13.8	121-319	.379	82-236	.347	63-81	.778	47	136	183	2.5	106-3	29	43	11	26	387	5.4

# **CAREER HIGHS**

**Points** 

Career 31 vs. Eastern Illinois (11-20-17)

Rebounds

Career 9 vs. Washington State (11-26-17)

Assists

Career 6 vs. California (12-9-17)

Field Goals

Career 10 vs. Eastern Illinois (11-20-17)

**Field Goals Attempted** 

Career 14 vs. Eastern Illinois (11-20-17)

**Three-Point Field Goals** 

areer 7 vs. Eastern Illinois (11-20-17)

Three-Point FG Attempted

Career 11 vs. Eastern Illinois (11-20-17)

**Free Throws** 

Career 4 vs. Gonzaga (12-21-17)

4 at San Diego (11-30-17)

4 vs. Washington State (11-26-17)

4 vs. Georgia (11-24-17)

4 vs. Eastern Illinois (11-20-17)

4 vs. SD Christian (11-10-17)

**Free Throws Attempted** 

Career 6 vs. Washington State (11-26-17)

Steals

Career 3 vs. Eastern Illinois (11-20-17)

**Blocked Shots** 

Career 1 vs. Gonzaga (12-21-17) 1 vs. SD Christian (11-10-17)

Minutes Played

Career 36 vs. Gonzaga (12-21-17)



# 11 • MATT MITCHELL

FORWARD • 6-6 • 230 • FRESHMAN - HS RIVERSIDE, CALIF. (ROOSEVELT HIGH)

## Mountain West Rankings (all games)

- Among freshmen, 1st in assists (1.8)
- Among freshmen, 2nd in free-throw percentage (79.2)
- Among freshmen, 2nd in scoring (10.6)
- Among freshmen, T-2nd in Points-Assists-Rebounds (16.6)
- Among freshmen, 4th in rebounding (4.2)

#### **Quick Hits**

- Earned Wooden Legacy honorable mention accolades.
- Has made 20 of his last 33 field-goal attempts (60.6 percent) over his last four games and 16-for-21 from two-point range (76.2 percent).
- Has at least one steal in 10 of his last 11 games (13 steals).
- Has made 29 of his last 74 three-point attempts (39.2 percent) after starting his career by going 0-for-10, covering three games.
- Made at least one three-point field goal in 13 of his last 16 games.
- Entered the Eastern Illinois game having made just two of his first 18 shots (0-10 3FG) on the season before exploding for 31 points (10-14 FG, 7-11 3FG) in 29 minutes.

## Season Highlights

- Started the first game of his career in his SDSU debut and finished with six points, a team-high eight rebounds, two assists, one blocked shot and two steals vs. San Diego Christian (11-10-17)... Was the 15th freshman to start a season-opening game with Dutcher on the bench, dating back to the 1988-89 campaign, and the 10th while Dutcher has been at SDSU... The others are Juwan Howard, Jalen Rose, Chris Webber, Jerod Ward, Albert White, Bradley Jackson, Steve Sir, Brandon Heath, Richie Williams, D.J. Gay, Tim Shelton, Kawhi Leonard, Trey Kell and Jeremy Hemsley.
- Dished a then-season-high three assists vs. McNeese (11-17-17) in a then-career-high 19 minutes.
- Set career highs in points (31), assists (3), steals (3), field goals (10), three-pointers (7), free throws (4) and free throws attempted (5) to go with six rebounds vs. Eastern Illinois (11-20-17)... His seven treys were tied for the fourth most in school history, the most ever by an SDSU freshman, and tied for the second most by an Aztec in Viejas Arena history... He had the most points by an Aztec freshman since 2003 (Evan Burns)... His 31 points were the fourth most by a freshman this season... He became one of five freshmen this season to score at least 30 points... His seven three-pointers were tied for the second most nationally this season.
- Scored 13 points, including a big three-pointer down the stretch vs. Georgia (11-24-17), to give SDSU a four-point lead with 2:44 left.
- Turned in 12 points and a career-high nine rebounds vs. Washington State (11-26-17)
- Made all four of his shot attempts en route to 13 points at San Diego (11-30-17).
- Played a then-career-high 35 minutes and produced 13 points and a career-high six assists vs. California (12-9-17).
- Shared the team lead with 15 points and played a career-high 36 minutes vs. No. 12/15 Gonzaga (12-21-17).
- Made 6-of-11 shots en route to 13 points at Boise State (1-13-18).
- Turned in 13 points and two assists vs. Fresno State (1-17-18).
- Registered 15 points, his most in his last eight games, and four assists, his second most in a game, vs. Colorado State (1-24-18).

	20	017-18	GAM	E-BY-	GAME ST	TATIS	TICS					
Opponent	GS	PF	TP	Α	TO	В	S	MP				
San Diego Christian	*	1-8	0-5	4-4	1-7-8	1	6	2	3	1	2	18
at Arizona State		0-4	0-2	3-4	0-2-2	5	3	1	2	0	0	17
McNeese	*	1-6	0-3	0-0	0-3-3	0	2	3	1	0	0	19
Eastern Illinois	*	10-14	7-11	4-5	1-5-6	2	31	3	2	0	3	29
vs. Sacramento State	*	3-8	2-6	3-4	1-2-3	- 1	11	1	1	0	0	20
vs. Georgia	*	4-11	1-5	4-4	1-1-2	3	13	0	2	0	0	27
vs. Washington State	*	3-10	2-6	4-6	3-6-9	4	12	1	5	0	1	28
at San Diego	*	4-4	1-1	4-5	0-4-4	2	13	0	5	0	0	32
Bradley	*	1-4	1-2	2-2	0-6-6	0	5	1	2	0	2	25
California	*	5-8	3-6	0-0	1-2-3	4	13	6	1	0	2	35
Gonzaga	*	4-12	3-8	4-5	1-4-5	1	15	2	2	1	1	36
at Wyoming	*	3-7	3-6	2-3	0-6-6	4	11	1	3	0	1	30
Utah State	*	1-7	0-3	0-2	0-3-3	2	2	2	1	0	2	29
at Colorado State	*	2-6	1-2	4-4	1-5-6	3	9	3	2	0	1	26
San José State	*	3-9	1-6	0-0	1-3-4	5	7	2	2	0	1	26
at Boise State	*	6-11	0-4	1-1	3-1-4	4	13	0	0	0	1	28
Fresno State	*	5-9	0-1	3-4	0-2-2	4	13	2	1	0	1	29
at New Mexico	*	3-5	1-3	0-0	0-2-2	4	7	1	3	0	0	21
Colorado State	*	6-8	3-4	0-0	0-2-2	0	15	4	2	0	1	30
at UNLV												
Air Force												
at Fresno State												
at Nevada												
Wyoming												
UNLV												
at Air Force												
at San José State												
Boise State												
Nevada												

2017-	-18 Season	
Category	Games	SDSU W/L
Double-Figure Scoring	11	6-5
15-Point Games	3	3-0
Led SDSU in Scoring	2	2-0
Led SDSU in Rebounding	2	1-1
Led SDSU in Assists	1	0-1
Multiple Steals	5	4-1
One Turnover or Less	6	3-3
Consecutive Games	Current	Long
Consecutive Games Played	19	19
Without Fouling Out	4	11
Scoring A Point	19	19
With A Steal	1	9
One Turnover or Less	0	2

# **► MITCHELL CAREER STATISTICS**

Year	G-GS	MinAvg.	FG-FGA	Pct.	3P-3PA	Pct.	FT-FTA	Pct.	OR	DR	Reb	Avg.	PF-D	ΑT	TO	BS	ST	Pts	Avg.
		505-26.6																	

# **CAREER HIGHS**

Points

Career 8 vs. McNeese (11-17-17)

Rebounds

Career 7 vs. Washington State (11-26-17)

**Assists** 

Career 2 vs. Colorado State (1-24-18) 2 vs. San José State (1-9-18)

2 vs. Washington State (11-26-17)

**Field Goals** 

Career 3 vs. McNeese (11-17-17)

**Field Goals Attempted** 

areer 7 vs. San José State (1-9-18)

7 vs. Sacramento State (11-23-17)

**Three-Point Field Goals** 

areer 2 vs. New Mexico (1-20-18) 2 at Boise State (1-13-18)

> 2 vs. San José State (1-9-18) 2 vs. Washington State (11-26-17)

2 vs. McNeese (11-17-17)

Three-Point FG Attempted

Career 5 vs. McNeese (11-17-17)

**Free Throws** 

Career 2 vs. Bradley (12-3-17)

2 vs. SD Christian (11-10-17)

**Free Throws Attempted** 

Career 2 vs. Bradley (12-3-17)

2 vs. Eastern Illinois (11-20-17)

2 vs. SD Christian (11-10-17)

Steals

Career 2 vs. San José State (1-9-18)

Blocked Shots

Career 1 at New Mexico (1-20-18) 1 at Wyoming (12-27-17)

1 vs. McNeese (11-17-17)

Minutes Played

Career 26 vs. Washington State (11-26-17)



# 20 • JORDAN SCHAKEL

GUARD ◆ 6-6 ◆ 195 ◆ FRESHMAN - HS TORRANCE, CALIF. (BISHOP MONTGOMERY HIGH)

#### Mountain West Rankings (all games)

Among freshmen, 4th in three-point field goals (16)

#### Quick Hits

- One of five players to see action in all 19 games this season.
- Made 16 three-pointers in 19 games.
- Has six turnovers in 278 minutes this season.
- One turnover in 11 of the last 12 games (152 minutes).

# Season Highlights

- Recorded seven points and zero turnovers in his SDSU debut vs. San Diego Christian (11-10-17).
- Put up eight points after knocking down a pair of three-pointers and pulled down four rebounds vs. McNeese (11-17-17).
- Played the most minutes off the bench (20), along with Jeremy Hemsley, and recorded his first career assist vs. Eastern Illinois (11-20-17).
- Had five points and four boards in 23 minutes vs. Sacramento State (11-23-17).
- Scored three points and grabbed three rebounds, but took two charges to help SDSU defeat Georgia (11-24-17).
- Finished with six points, a career-high seven rebounds, a personal-best two assists and a career-high-tying one steal in 26 minutes vs. Washington State (11-26-17).
- Snapped a four-game streak without a three-pointer when he made 1-of-2 at Wyoming (12-27-17), while also blocking his second career shot.
- Made two three-pointers for six points and added five rebounds, and career highs in assists (2) and steals (2) vs. San José State (1-9-18).
- Knocked down both of his three-point attempts (6 points), each coming in big moments, at Boise State (1-13-18).
- Connected on half of his four three-point attempts to score six points, while tying his career high with one blocked shot at New Mexico (1-20-18).
- Tied his career high with two assists vs. Colorado State (1-24-18).

2017-18 GAME-BY-GAME STATISTICS														
Opponent	GS	FG	3FG	FT	O-D-R	PF	TP	Α	TO	В	s	MP		
San Diego Christian		2-5	1-4	2-2	0-3-3	3	7	0	0	0	1	15		
at Arizona State		1-2	0-1	0-0	0-3-3	0	2	0	0	0	0	8		
McNeese		3-6	2-5	0-0	1-3-4	1	8	0	1	1	1	19		
Eastern Illinois		1-3	1-2	1-2	0-1-1	1	4	1	0	0	0	20		
vs. Sacramento State		2-7	1-4	0-0	1-3-4	1	5	1	1	0	0	23		
vs. Georgia		1-2	1-2	0-0	0-3-3	3	3	1	1	0	0	15		
vs. Washington State		2-4	2-4	0-0	2-5-7	3	6	2	2	0	1	26		
at San Diego		0-0	0-0	0-0	0-1-1	1	0	1	0	0	1	12		
Bradley		0-2	0-2	2-2	0-1-1	4	2	0	0	0	0	17		
California		0-0	0-0	0-0	0-0-0	0	0	0	0	0	0	2		
Gonzaga		0-2	0-1	0-0	0-0-0	0	0	0	0	0	0	8		
at Wyoming		1-2	1-2	0-0	0-0-0	4	3	0	0	1	0	12		
Utah State		1-5	0-3	0-0	2-0-2	0	2	0	0	0	0	11		
at Colorado State		1-3	1-2	0-0	1-4-5	1	3	0	0	0	0	15		
San José State		2-7	2-4	0-0	4-1-5	4	6	2	1	0	2	19		
at Boise State		2-3	2-2	0-0	0-0-0	2	6	0	0	0	0	14		
Fresno State		0-2	0-1	0-0	0-1-1	2	0	0	0	0	0	9		
at New Mexico		2-4	2-4	0-0	0-1-1	5	6	0	0	1	1	18		
Colorado State		0-3	0-2	0-2	2-1-3	4	0	2	0	0	1	15		
at UNLV														
Air Force														
at Fresno State														
at Nevada														
Wyoming														
UNLV														
at Air Force														
at San José State														
Boise State														
Nevada														

18 Season	CDCII W/I	
0	0-0	
0	0-0	
0	0-0	
0	0-0	
1	1-0	
17	11-6	
Current	Long	
19	19	
1	17	
0	7	
12	12	
	0 0 1 17 <b>Current</b> 19	0 0-0 0 0-0 0 0-0 0 0-0 1 1-0 17 11-6  Current Long 19 19 1 17

# **► SCHAKEL CAREER STATISTICS**

Year	G-GS	MinAvg.	FG-FGA	Pct.	3P-3PA	Pct.	FT-FTA	Pct.	OR	DR	Reb	Avg.	PF-D	ΑT	TO	BS	ST	Pts	Avg.
		278-14.6																	

#### **Points**

Season 21 at Wyoming (12-27-17) 22 vs. Boise State (3-9-17) Career

22 at Colorado State (1-24-15)

#### Rebounds

11 vs. Eastern Illinois (11-20-17) Season Career 12 at UNLV (3-8-17 12 vs. Washington (3-21-16)

#### **Assists**

2 at Boise State (1-13-18) Season 2 vs. Utah State (12-30-17) 2 at San Diego (11-30-17) 2 vs. Sacramento State (11-23-17) 2 vs. Eastern Illinois (11-20-17)

5 vs. UNLV (3-5-16) Career

#### **Field Goals**

10 at Wyoming (12-27-17) Season Career 10 at Wyoming (12-27-17)

## **Field Goals Attempted**

22 at Wyoming (12-27-17) Season 22 at Wyoming (12-27-17)

#### **Three-Point Field Goals**

2 at Arizona State (11-14-17) Season 4 at Colorado State (1-24-15)

# **Three-Point FG Attempted**

4 at Wyomina (12-27-17) 4 at Arizona State (11-14-17) Career 5 - nine times

## **Free Throws**

3 vs. Utah State (12-30-17) Season 3 vs. McNeese (11-17-17) 7 vs. Boise State (3-9-17) Career

# Free Throws Attempted

4 vs. Utah State (12-30-17) 4 vs. McNeese (11-17-17) 4 vs. SD Christian (11-10-17) 8 vs. Boise State (3-9-17) Career

8 at New Mexico (3-4-17) 8 vs. Wyoming (1-31-17)

### Steals

3 at Arizona State (11-14-17) Season 4 vs. Wyoming (1-31-17) Career

### **Blocked Shots**

4 at New Mexico (1-20-18) Season 4 at San Diego (11-30-17) 4 at New Mexico (1-20-18) Career 4 at San Diego (11-30-17)

## Minutes Played

36 vs. California (12-9-17) Season 37 at New Mexico (3-1-16)



# 21 • MALIK POPE

FORWARD • 6-10 • 220 • SENIOR - 3L SACRAMENTO, CALIF. (LAGUNA CREEK HIGH)

## Mountain West Rankings (all games)

- 4th in field goal percentage (54.3)
- 7th in blocked shots (1.2)
- 10th in rebounding (6.5)
- 17th in scoring (13.1)

### San Diego State Career Ranks

- 9th in blocked shots (98) / next: 8. Marcelo Correa (100)
- T-13th victories (77) / next: 12. James Rahon (78)
- 19th in three-point field goals (88) / next: 18. David Abramowitz (98)
- rebounding (544) / next: 17. Tony Pinkins (604)
- scoring (948) / next: 31. Randy Holocmb (1,002)

#### **Quick Hits**

- Is 52 points shy of reaching the 1,000-point plateau. He will be become the 32nd member of that club at San Diego State.
- Has made 29-of-46 shots over his last four games (63.0 percent).
- Recorded a steal in eight of the last 12 games (11 total).
- Tallied six or more rebounds in nine of the last 12 games (6.4 rpg; 77 rebs.).
- Scored in double figures in nine of his last 11 games (14.1 ppg; 155 pts.).
- Wooden Legacy honorable mention performer.
- Entered the season as the team's top returning rebounder (6.1) and shot blocker (23), and third-leading scorer (11.0).
- In his final 14 games of 2016-17, he averaged 13.1 points and 7.1 rebounds, while shooting 46.0 percent, including 46.9 percent from three-point range.

# Season Highlights

- Poured in a game-high 20 points on 9-of-11 shooting and six rebounds in only 18 minutes vs. San Diego Christian (11-10-17).
- Recorded 14 points, eight rebounds and a gam-high three steals at Arizona State (11-14-17).
- Put up 16 points and a game-high nine rebounds vs. McNeese (11-17-17).
- Posted his first double-double of the season with 17 points and a game-high 11 rebounds to go with two assists, one blocked shot and one steal vs. Eastern Illinois (11-20-17)
- Battled foul trouble to record nine points, seven rebounds and a team-high two blocked shots vs Georgia (11-24-17).
- Pulled down a game-high nine rebounds, blocked a career-high four shots and shared the team lead with two assists at San Diego (11-30-17).
- Had 13 points and six rebounds in only 18 minutes vs. Bradley (12-3-17).
- Scored SDSU's first 13 points before finishing with a game-high 20 points and adding team-best numbers in rebounding (8), blocked shots (2) and steals (2) vs. California (12-9-17).
- Had a season-high 21 points on a career-high 10 field goals and nine rebounds at Wyoming (12-27-17).
- Made 8-of-10 shots to finish with a game-high-tying 17 points and two blocked shots vs. San José State (1-9-18).
- Posted 18 points on 8-of-11 shooting, a game-high nine rebounds and two assists at Boise State (1-13-18).
- Battled foul trouble and took a knee to the groin, which limited him to 10 points in 18 minutes vs. Fresno State (1-17-18).
- Led the team with 16 points and eight rebounds, while tying his career high with four blocked shots at New Mexico (1-20-18).

Opponent	GS	FG	3FG	FT	O-D-R	PF	TP	Α	TO	В	s	MP
San Diego Christian	*	9-11	1-2	1-4	2-4-6	0	20	0	0	1	0	18
at Arizona State	*	5-10	2-4	2-3	4-4-8	3	14	0	3	1	3	25
McNeese	*	6-9	1-1	3-4	0-9-9	0	16	1	0	0	0	26
Eastern Illinois	*	8-14	1-1	0-0	3-8-11	1	17	2	1	1	1	30
vs. Sacramento State	*	3-5	1-1	0-1	0-5-5	2	7	2	0	0	1	16
vs. Georgia	*	4-12	0-2	1-2	3-4-7	4	9	-1	1	2	0	19
vs. Washington State	*	2-3	0-0	0-0	0-1-1	2	4	0	0	1	0	14
at San Diego	*	3-9	0-0	0-1	1-8-9	1	6	2	6	4	2	32
Bradley	*	3-6	0-0	7-8	2-4-6	2	13	1	3	0	1	18
California	*	7-11	1-2	5-6	2-6-8	3	20	1	3	2	2	36
Gonzaga	*	4-10	1-3	0-0	1-5-6	2	9	1	2	0	1	21
at Wyoming	*	10-22	0-4	1-3	3-6-9	1	21	0	3	1	1	35
Utah State	*	5-11	0-1	3-4	2-5-7	1	13	2	3	0	2	27
at Colorado State	*	3-7	0-0	2-4	4-5-9	3	8	1	4	3	1	30
San José State	*	8-10	1-1	0-0	2-2-4	0	17	1	1	2	0	28
at Boise State	*	8-11	0-0	2-2	3-6-9	4	18	2	3	0	0	35
Fresno State	*	4-5	1-1	1-1	0-2-2	3	10	0	1	0	0	18
at New Mexico	*	5-15	0-1	6-7	3-5-8	1	16	0	1	4	0	31
Colorado State	*	4-5	0-1	2-2	0-0-0	1	10	1	1	0	1	27
at UNLV												
Air Force												
at Fresno State												
at Nevada												
Wyoming												
UNLV												
at Air Force												
at San José State												
Boise State												
Nevada												

2017-18 GAME-BY-GAME STATISTICS

MISCELLANEOUS STATS	/ SAN DIEG	O STATE RECORD		
2017-	18 Season		Career	Career
Category	Games	SDSU W/L	Games	SDSU W/L
Double-Figure Scoring	13	7-6	42	28-14
Double-Doubles	1	1-0	8	7-1
Led SDSU in Scoring	5	2-3	19	11-8
Led SDSU in Rebounding	6	3-3	28	18-10
Led SDSU in Assists	1	1-0	10	7-3
15+ Point Games	8	4-4	21	13-8
20+ Point Games	3	1-2	6	3-3
2+ Assist Games	5	4-1	27	19-8
Consecutive Games	Current	Long		
Double-Figure Scoring	5	7		
With At Least 1 Assist	1	5		
Played 30 or More Minutes	0	3		
Consecutive Made FTs	3	10		

# **▶ POPE CAREER STATISTICS**

Year	G-GS	MinAvg.	FG-FGA	Pct.	3P-3PA	Pct.	FT-FTA	Pct.	OR	DR	Reb	Avg.	PF-D	AT	TO	BS	ST	Pts	Avg.
14-15	31-0	459-14.8	56-123	.455	20-49	.408	27-40	.675	25	59	84	2.7	30-0	19	25	24	8	159	5.1
15-16	38-16	810-21.3	101-252	.401	38-102	.373	37-57	.649	33	156	189	5.0	56-1	29	41	29	10	277	7.3
16-17	24-21	621-25.9	96-212	.453	20-51	.392	52-74	.703	42	105	147	6.1	52-1	36	34	23	18	264	11.0
17-18	19-19	486-25.6	101-186	.543	10-25	.400	36-52	.692	35	89	124	6.5	34-0	18	36	22	16	248	13.1
Totals	112-56	2.376-21.2	354-773	.458	88-227	.388	152-223	.682	135	409	544	4.9	172-2	102	136	98	52	948	8.5

#### **Points**

Season 10 vs. Washington State (11-26-17) Career 10 vs. Washington State (11-26-17)

#### Rebounds

Season 7 vs. Washington State (11-26-17) 7 vs. SD Christian (11-10-17) Career 7 vs. Washington State (11-26-17) 7 vs. SD Christian (11-10-17)

#### **Assists**

Season 2 vs. Bradley (12-3-17) Career 2 vs. Bradley (12-3-17)

#### **Field Goals**

Season 5 vs. Washington State (11-26-17) Career 5 vs. Washington State (11-26-17)

# Field Goals Attempted

Season 6 vs. Washington State (11-26-17) Career 6 vs. Washington State (11-26-17) 6 vs. SD Christian (11-16-16)

# Three-Point Field Goals

Season 1 vs. McNeese (11-17-17) Career 1 vs. McNeese (11-17-17) 1 at Utah State (2-15-17)

#### Three-Point FG Attempted

Season 1 vs. Colorado State (1-24-18)
1 at San Diego (11-30-17)
1 vs. Washington State (11-26-17)
1 vs. Sacramento State (11-23-17)
1 vs. McNeese (11-17-17)

Career 1 - nine times

# Free Throws

| Season | 2 at New Mexico (1-20-18) | 2 vs. Fresno State (1-17-18) | 2 vs. Sacramento State (11-23-17) | Career | 2 at New Mexico (1-20-18) | 2 vs. Fresno State (1-17-18) | 2 vs. Sacramento State (11-23-17) |

## **Free Throws Attempted**

Season 4 vs. Sacramento State (11-23-17)
Career 4 vs. Sacramento State (11-23-17)

### Steals

Season 2 vs. Bradley (12-3-17) Career 2 vs. Bradley (12-3-17)

# **Blocked Shots**

| Season | 1 vs. Fresno State (1-17-18) | 1 vs. Washington State (11-26-17) | Career | 1 vs. Fresno State (1-17-18) | 1 vs. Washington State (11-26-17) |

### Minutes Played

Season 24 vs. Sacramento State (11-23-17)
Career 24 vs. Sacramento State (11-23-17)



# 24 • NOLAN NARAIN

FORWARD ● 6-10 ● 226 ● SOPHOMORE - 1L HAMILTON, ONTARIO, CANADA (LA LUMIERE SCHOOL (IND.))

#### **Quick Hits**

- Ranks 18th nationally in field-goal percentage (.722) among players with at least 30 field-goal attempts (through Jan. 24 games) and is one of two in the top 18 with at least one three-pointer.
- Has scored in three straight games played.
- Grabbed at least one rebound in 17 of his last 21 outings.
- Has only missed 10 shots this season.

## Season Highlights

- Notched a then-career-high nine points after making all four of his shots in a career-high 19 minutes vs. San Diego Christian (11-10-17).
- Made his first three-pointer of the season en route to five points, two rebounds and one assist vs. McNeese (11-17-17).
- Was a perfect 3-for-3 from the field en route to seven points in 11 minutes vs. Eastern Illinois (11-20-17).
- Scored eight points in 24 minutes off the bench vs. Sacramento State (11-23-17).
- Posted his first career double-digit scoring game with 10 points to go with a career-high seven rebounds vs. Washington State (11-26-17).
- Recorded nine points and career highs in assists (2) and steals (2) in 15 minutes vs. Bradley (12-3-17).
- Made both of his field-goal attempts and 2-of-3 from the free-throw line for six points to go with one rebound and one blocked shot in 12 minutes vs. Fresno State (1-17-18).

	20	17-18	3 GAM	E-BY-	GAME S	TATIS	TICS								
Opponent	GS	FG	3FG	TP	Α	TO	В	S	MP						
San Diego Christian		4-4	0-0	1-1	4-3-7	0	9	1	1	0	0	19			
at Arizona State		2-3	0-0	0-0	1-0-1	4	4	0	0	0	0	14			
McNeese		2-3	1-1	0-0	2-0-2	4	5	-1	1	0	0	15			
Eastern Illinois		3-3	0-0	1-2	0-1-1	2	7	0	0	0	0	-11			
vs. Sacramento State		3-5	0-1	2-4	1-1-2	3	8	0	4	0	1	24			
vs. Georgia		0-0	0-0	0-0	0-0-0	0	0	0	0	0	0	- 1			
vs. Washington State		5-6	0-1	0-1	5-2-7	4	10	0	1	1	0	18			
at San Diego		0-3	0-1	0-0	2-2-4	2	0	0	1	0	1	16			
Bradley		4-5	0-0	1-1	2-2-4	2	9	2	2	0	2	15			
California	0-0 0-0 0-0 0-0-0 1 0 0 0 0 0														
Gonzaga	DNP-CD														
at Wyoming	DNP-CD														
Utah State	DNP-CD														
at Colorado State				DNP-CI											
San José State		0-0	0-0	0-0	0-0-0	2	0	0	1	0	0	4			
at Boise State				DNP-CI											
Fresno State		2-2	0-0	2-3	0-1-1	1	6	0	0	1	0	12			
at New Mexico		0-0	0-0	2-2	0-1-1	2	2	0	0	0	0	2			
Colorado State		1-2	0-1	0-0	0-0-0	1	2	0	0	0	0	4			
at UNLV															
Air Force															
at Fresno State															
at Nevada															
Wyoming															
UNLV															
at Air Force															
at San José State															
Boise State															
Nevada															

2017-	-18 Season		Career	Care
Category	Games	SDSU W/L	Games	SDSU W/
Double-Figure Scoring	1	0-1	1	0-
15-Point Games	0	0-0	0	0-
Led SDSU in Scoring	0	0-0	0	0-
Led SDSU in Rebounding	0	0-0	0	0
Led SDSU in Assists	0	0-0	0	0
Multiple Steals	1	1-0	1	1
One Turnover or Less	11	6-5	20	13
Consecutive Games	Current	Long		
Consecutive Games Played	3	10		
Without Fouling Out	23	23		
Scoring A Point	3	5		
One Turnover or Less	5	13		

# **► NARAIN CAREER STATISTICS**

Year	G-GS	MinAvg.	FG-FGA	Pct.	3P-3PA	Pct.	FT-FTA	Pct.	OR	DR	Reb	Avg.	PF-D	AT	TO	BS	ST	Pts	Avg.
16-17	9-0	55-6.1	6-18	.333	1-4	.250	0-0	.000	2	7	9	1.0	9-0	0	3	0	1	13	1.4
17-18	14-0	156-11.1	26-36	.722	1-5	.200	9-14	.643	17	13	30	2.1	28-0	4	11	2	4	62	4.4
Totals	23-0	211-9.2	32-54	.593	2-9	.222	9-14	.643	19	20	39	1.7	37-0	4	14	2	5	75	3.3

#### **Points**

Season 13 at Colorado State (1-2-18) 13 vs. California (12-9-17)

13 vs. Bradley (12-3-17) Career 30 at Nevada (1-4-17)

## Rebounds

5 vs. Bradlev (12-3-17) Season

5 vs. Eastern Illinois (11-20-17) 7 vs. San José State (1-10-17) Career

**Assists** 6 vs. SD Christian (11-10-17) Season Career 9 vs. Savannah State (11-28-16)

#### **Field Goals**

Career

5 vs. Colorado State (1-24-18) Season

5 at Colorado State (1-2-18) 12 at Nevada (1-4-17)

**Field Goals Attempted** 

11 vs. Washington State (11-26-17) Career 25 at Nevada (1-4-17)

## **Three-Point Field Goals**

3 at Colorado State (1-2-18) Season 7 at Grand Canyon (12-7-16)

#### Three-Point FG Attempted

5 vs. Washington State (11-26-17) Season 12 at Nevada (1-4-17)

8 vs. Bradley (12-3-17) Season Career 10 vs. New Mexico (2-6-16)

#### Free Throws Attempted

8 vs. California (12-9-17) Season 8 vs. Bradley (12-3-17) 10 vs. New Mexico (2-6-16) Career

## Steals

3 vs. SD Christian (11-10-17) Season 4 at Wyoming (2-24-16)


# **Blocked Shots**

1 vs. Eastern Illinois (11-20-17) Season 1 vs. McNeese (11-17-17) 2 vs. San José State (1-10-17) Career 2 vs. California (11-21-16) 2 vs. Wyoming (12-30-15) 2 at Utah (11-16-15)

# Minutes Played

32 vs. Bradley (12-3-17) 32 at San Diego (11-30-17)

38 vs. New Mexico (2-6-16)



# 42 • JEREMY HEMSLEY

**GUARD** • 6-3 • 200 • JUNIOR - 2L RANCHO CUCAMONGA, CALIF. (DAMIEN HIGH)

#### San Diego State Career Ranks

- 14th in three-point field goals (109) / next: 13. Richie Williams (112)
- scoring (986) / next: 31. Randy Holocmb (1,002)

#### **Quick Hits**

- Is 14 points shy of reaching the 1,000-point plateau. He will be become the 32nd member of that club at San Diego State.
- SDSU is 15-2 when he has at least four assists, 15-5 when he scores at least 15 points and 29-10 when he commits one turnover or less.
- Has multiple assists in 12 of 18 games this season and at least three in 10 of them.
- Was 3-for-3 from three-point range at Colorado State (1-2-18), it was just the 19th time in the last 20 seasons that an Azec player was perfect from beyond the arc (min: 3FGA) and the first time since Matt Shrigley on March 21, 2016.

# Season Highlights

- Posted 10 points, a game-high six assists and a game-high-tying three steals vs. San Diego Christian (11-10-17).
- Came off the bench to contribute nine points, two assists and a blocked shot vs. McNeese (11-17-17).
- Played the most minutes off the bench (20), along with Jordan Schakel, and had five points, a season-high five rebounds, four assists, one blocked shot and a pair of steals vs. Eastern Illinois (11-20-17).
- Had 10 points, three rebounds and a team-high three assists in just 16 minutes vs. Sacramento State (11-23-17).
- Started his second game of the season and produced 11 points and three boards at San Diego (11-30-17).
- Recorded 13 points on an 8-for-8 performance from the free-throw line, five rebounds and a team-high five assists vs. Bradley (12-3-17).
- Scored in double figures for a third straight game, totaling 13 to go with two assists vs. California (12-9-17).
- Had a team-high four assists along with nine points in the victory over Utah State (12-
- Tied a season high with 13 points, connecting on all three of his three-point field goal attempts at Colorado State (1-2-18).
- Credited with five assists, his second-highest total of the season, vs. San José State (1-
- Made 5-of-6 six shots and all five from two-point range en route to 11 points with three assists vs. Colorado State (1-24-18).

2017-18 GAME-BY-GAME STATISTICS													
Opponent	GS	FG	3FG	FT	O-D-R	PF	TP	Α	TO	В	S	MP	
San Diego Christian		4-5	0-0	2-4	0-1-1	0	10	6	1	0	3	22	
at Arizona State	*	1-8	0-2	2-2	0-3-3	1	4	3	2	0	0	26	
McNeese		3-5	1-2	2-6	0-1-1	3	9	2	1	1	0	21	
Eastern Illinois		2-6	0-2	1-1	1-4-5	0	5	4	3	1	2	20	
vs. Sacramento State		3-5	1-2	3-4	0-3-3	4	10	3	3	0	1	16	
vs. Georgia		2-8	0-2	2-2	0-1-1	1	6	0	0	0	0	18	
vs. Washington State		3-11	0-5	0-0	1-2-3	0	6	4	1	0	0	18	
at San Diego	*	4-7	0-2	3-6	0-3-3	3	11	0	1	0	0	32	
Bradley	*	2-8	1-4	8-8	1-4-5	2	13	5	2	0	1	32	
California		3-6	1-4	6-8	0-0-0	2	13	2	5	0	0	26	
Gonzaga	*	2-5	2-3	0-0	0-1-1	2	6	3	1	0	1	25	
at Wyoming				NP-Illne									
Utah State		4-5	1-2	0-0	0-0-0	2	9	4	2	0	1	21	
at Colorado State		5-8	3-3	0-2	1-0-1	0	13	1	1	0	0	19	
San José State		0-7	0-3	0-0	0-0-0	2	0	5	1	0	1	18	
at Boise State		0-1	0-1	0-0	0-1-1	1	0	0	0	0	0	12	
Fresno State		1-3	0-2	1-2	0-1-1	2	3	1	2	0	0	22	
at New Mexico		1-4	0-1	0-0	1-1-2	2	2	0	1	0	0	16	
Colorado State		5-6	1-2	0-0	0-2-2	1	11	3	3	0	1	21	
at UNLV													
Air Force													
at Fresno State													
at Nevada													
Wyoming													
UNLV													
at Air Force													
at San José State													
Boise State													
Nevada													

2017-	18 Season		Career	Career
Category	Games	SDSU W/L	Games	SDSU W/L
Double-Figure Scoring	7	6-1	54	38-16
Double-Figure Assists	0	0-0	0	0-0
Double-Doubles	0	0-0	0	0-0
Led SDSU in Scoring	0	0-0	26	16-10
Led SDSU in Rebounding	0	0-0	0	0-0
Led SDSU in Assists	4	4-0	29	20-9
15+ Point Games	0	0-0	20	15-5
5+ Assist Games	3	3-0	11	10-1
One Turnover or Less	10	7-3	39	29-10
Consecutive Games	Current	Long		
Double-Figure Scoring	1	8		
With At Least 1 Assist	1	11		
Played 30 or More Minutes	0	4		
Consecutive Made FTs	1	17		

# **► HEMSLEY CAREER STATISTICS**

Year	G-GS	MinAvg.	FG-FGA	Pct.	3P-3PA	Pct.	FT-FTA	Pct.	OR	DR	Reb	Avg.	PF-D	AT	то	BS	ST	Pts	Avg.
15-16	37-25	1,014-27.4	147-342	.430	42-118	.356	107-141	.759	19	70	89	2.4	82-3	68	71	12	27	443	12.0
16-17	32-31	917-28.7	146-352	.415	56-150	.373	64-102	.627	16	62	78	2.4	67-1	66	64	9	20	412	12.9
17-18	18-4	385-21.4	45-108	.417	11-42	.262	30-45	.667	5	28	33	1.8	28-0	46	30	2	11	131	7.3
Totals	87-60	2,316-26.6	338-802	.421	109-310	.352	201-288	.698	40	160	200	2.3	177-4	180	165	23	58	986	11.3

#### **Points**

Season 6 at San Diego (11-30-17)

6 vs. Sacramento State (11-23-17)

Career 15 vs. UC Irvine (11-16-16)

#### Rebounds

Season 9 vs. Sacramento State (11-23-17) Career 14 at Washington (2-18-16)

#### **Assists**

Season 2 at San Diego (11-30-17) Career 2 at San Diego (11-30-17)

2 vs. Stanford (2-6-16) 2 at Utah (1-27-16)

## **Field Goals**

Season 2 vs. Utah State (12-30-17) 2 vs. Bradley (12-3-17) 2 at San Diego (11-30-17)

> 2 vs. Washington State (11-26-17) 2 vs. Georgia (11-24-17)

2 vs. Sacramento State (11-23-17) 2 vs. Eastern Illinois (11-20-17)

2 vs. SD Christian (11-10-17) Career 4 vs. Oregon (2-22-17)

4 vs. Colorado (2-5-17) 4 at Washington State (2-21-16) 4 vs. Stanford (2-6-16)

## **Field Goals Attempted**

Season 5 vs. Bradley (12-3-17) 5 at San Diego (11-30-17) 5 vs. Georgia (11-24-17)

Career 8 at Washington State (2-21-16)

## **Three-Point Field Goals**

Season Career

### Three-Point FG Attempted

Season Career

### Free Throws

Season 2 at San Diego (11-30-17) 2 vs. Sacramento State (11-23-17)

Career 7 vs. UC Irvine (11-16-16)

### Free Throws Attempted

Season 3 at San Diego (11-30-17) Career 12 vs. UC Irvine (11-16-16)

### Steals

Season 2 vs. McNeese (11-17-17) Career 2 vs. McNeese (11-17-17) 2 vs. UC Irvine (11-16-16)

# **Blocked Shots**

Season 3 vs. McNeese (11-17-17)
Career 4 vs. San Diego State (11-21-16)
4 vs. South Dakota State (11-11-16)

# **Minutes Played**

Season 20 vs. Georgia (11-24-17) 20 vs. McNeese (11-17-17) Career 34 vs. UC Irvine (11-16-16)



# **45 • KAMERON ROOKS**

Opponent

**Boise State** 

San Diego Christian

at Arizona State

CENTER ◆ 7-1 ◆ 266 ◆ SENIOR - TR SAN MARCOS, CALIF. (CALIFORNIA)

#### Quick Hits

- Nearly half (30 of 61) of his rebounds are on the offensive glass.
- Scored in five of his last eight games played (13 points in 58 minutes played).
- Is a 53.8-percent shooter for his career.
- Has made at least one field goal in games where he has attempted a shot in all but two aames this season.
- Has previously played against four teams (Arizona State, Fresno State, Nevada, Wyoming) on this season's schedule.

#### **Season Highlights**

- Had four points and one blocked shot in his SDSU debut vs. San Diego Christian (11-10-17).
- Pulled down seven rebounds, including four on the offensive glass, blocked three shots and tied his career high with two steals vs. McNeese (11-17-17).
- Scored four points and had five rebounds, including three offensive, vs. Eastern Illinois (11-20-17).
- Posted six points, nine rebounds, one blocked shot and one steal in 12 minutes vs.
   Sacramento State (11-23-17).
- Totaled four points, six rebounds and one assist in 20 minutes vs. Georiga (11-24-17).
- Tallied six points, seven rebounds, a career- and game-high two assists, and two blocked shots at San Diego (11-30-17).
- Blocked a game-high two shots to go with four points and five rebounds vs. Bradley (12-3-17).
- Had three points, two blocked shots and one steal in 12 minutes vs. San José State (1-9-18).

Posted two points and two boards in eight minutes vs. Fresno State (1-17-18).

0-0 McNeese Eastern Illinois vs. Sacramento State 2-3 0-0 2-2 4-5-9 vs. Georgia 0-0 0-2 4-2-6 vs. Washington State at San Diego Bradley 0-0 0-0 California 0-0 0-0 0-0 Gonzaga 0-0 0-0-0 2-1-3 Iltah State 0-0 0-2 at Colorado State 0-0 San José State 1-0-1 at Roise State DNP-CD 0-0 0-2 0-0 Fresno State at New Mexico Colorado State 0-0 at UNLV Air Force at Fresno State at Nevada Wyoming at Air Force at San José State

FG 3FG FT O-D-R

0-0 0-0

0-0 1-0-1

2017-	18 Season		Career	Caree
Category	Games	SDSU W/L	Games	SDSU W/
Double-Figure Scoring	0	0-0	4	0-
Double-Figure Rebounds	0	0-0	3	0-
Double-Doubles	0	0-0	1	0-
Led SDSU in Scoring	0	0-0	0	0-
Led SDSU in Rebounding	0	0-0	0	0-
Led SDSU in Assists	1	1-0	1	1.
15+ Point Games	0	0-0	1	0-
One Turnover or Less	17	11-6	69	11-
Multiple Blocked Shots	4	4-0	20	4
Consecutive Games	Current	Long		
Double-Figure Scoring	0	i		
With At Least 1 Blocked Shot	0	4		
With At Least 1 Assist	0	3		
One Turnover or Less	10	12		

\* - California

# ► ROOKS CAREER STATISTICS

Year	G-GS	MinAva.	FG-FGA	Pct.	3P-3PA	Pct.	FT-FTA	Pct.	OR	DR	Reb	Ava.	PF-D	ΛT	TO	BS	ST	Pts	Ava.
13-14*	26-0	182-7.0	12-28	.429	0-0	.000	9-17	.529	13	28	41	1.6	31-0	4	6	10	3	33	1.3
15-16*	33-10	566-17.2	47-82	.573	0-0	.000	26-46	.565	63	98	161	4.9	98-6	12	18	28	5	120	3.6
16-17*	24-10	411-17.1	41-75	.547	0-0	.000	36-60	.600	42	65	107	4.5	60-4	8	20	22	4	118	4.9
17-18	18-11	203-11.3	21-40	.525	0-0	.000	7-15	.467	30	31	61	3.4	20-0	6	7	13	5	49	2.7
Totals	101-31	1,362-13.5	121-225	.538	0-0	.000	78-138	.565	148	222	370	3.7	209-10	30	51	73	17	320	3.2



# San Diego State 91 San Diego Christian 52

Nov. 10, 2017 ◆ San Diego, Calif. Viejas Arena ◆ Att.: 11,285

SAN DIEGO - San Diego State opened the Brian Dutcher Era with a 91-52 victory over San Diego Christian at Viejas Arena. The game marked the first of Dutcher's head coaching career after serving as an assistant under Steve Fisher for 18 seasons.

The Dutcher-led Aztecs opened the night by scoring 14 unanswered points and were never threatened the rest of the night. SDSU kept the Hawks from reaching double digits for almost 10 minutes. A basket by Derrick Novsek gave San Diego Christian its ninth and 10th points with 10:43 left in the first half to make it a 27-10 game.

The Aztecs led at halftime, 46-24, thanks to 56.7-percent shooting. On two-point attempts alone, SDSU was connecting at a 76.2-percent clip (16-21).

The second half was more of the same from San Diego State as it made 55.6 percent from the floor and made 11 of 13 attempts from the charity stripe. Defensively, SDSU did not allow the Hawks to get to the free-throw line. For the game, San Diego Christian was 3-for-4 from the charity stripe.

SDSU had two players reach double figures in scoring, but had six others score at least six points. Malik Pope made nine of his 11 shot attempts for a game-high 20 points. Jeremy Hemsley chipped in 10 points to go with a game-high six assists.

Pope received the starting assignment and was joined by three players who had never suited up for the Aztecs in graduate transfer Kameron Rooks, junior transfer Devin Watson and true freshman Matt Mitchell. Senior Trey Kell filled out the group.

FG 3FG FT R F TP A TO B S MP

Short*	4-7	1-2	0-0	2	3	9	1	0	0	1	17
Crankshaw*	2-4	2-3	0-0	6	3	6	3	4	1	2	29
Frederick*	4-11	2-8	0-0	1	3	10	3	3	0	1	25
Novsek*	6-16	1-6	0-0	5	1	13	4	3	0	2	36
Stanley*	0-4	0-3	0-0	1	3	0	0	0	0	0	20
Dumas	0-3	0-3	0-0	0	1	0	0	0	0	0	8
Watkins	0-3	0-0	0-0	0	0	0	1	0	0	0	11
Gonzalez	1-4	0-1	2-2	0	3	4	1	1	0	1	11
Corbett	0-1	0-1	0-0	0	1	0	0	0	0	0	6
Williams	0-0	0-0	1-2	- 1	1	1	1	0	0	0	7
Van Ommerin	0-4	0-3	0-0	3	0	0	1	0	0	0	11
Limon	1-2	1-2	0-0	0	1	3	0	1	0	0	4
Halloway	3-5	0-0	0-0	5	2	6	1	2	0	0	15
Team				3				1			
Totals	21-64	7-32	3-4	27	22	52	16	15	1	7	200
SDSU	FG	3FG	FT	R	F	TP	Α	TO	В	S	MP
Mitchell*	1-8	0-5	4-4	<b>R</b>	1	6	2	<b>TO</b>	<b>B</b>	2	18
		0-5 1-2									
Mitchell*	1-8	0-5	4-4	8 6 3	1 0 0	6 20 4	2 0 0	3 0 0	1	2 0 0	18 18 15
Mitchell* Pope* Rooks* Watson*	1-8 9-11 2-2 2-5	0-5 1-2	4-4 1-4 0-0 4-4	8 6 3 2	1 0 0	6 20 4 8	2 0 0 2	3	1	2	18 18 15 24
Mitchell* Pope* Rooks* Watson* Kell*	1-8 9-11 2-2 2-5 3-3	0-5 1-2 0-0 0-2 2-2	4-4 1-4 0-0 4-4 1-2	8 6 3	1 0 0 1 3	6 20 4 8 9	2 0 0 2 1	3 0 0	1 1 1	2 0 0	18 18 15 24 18
Mitchell* Pope* Rooks* Watson* Kell* Sohikish	1-8 9-11 2-2 2-5 3-3 1-1	0-5 1-2 0-0 0-2 2-2 0-0	4-4 1-4 0-0 4-4 1-2 2-2	8 6 3 2 1	1 0 0 1 3	6 20 4 8 9 4	2 0 0 2 1	3 0 0 2	1 1 0 0	2 0 0 3	18 18 15 24 18 3
Mitchell* Pope* Rooks* Watson* Kell*	1-8 9-11 2-2 2-5 3-3	0-5 1-2 0-0 0-2 2-2 0-0 0-1	4-4 1-4 0-0 4-4 1-2 2-2 0-2	8 6 3 2 1 1 5	1 0 0 1 3 1	6 20 4 8 9 4 2	2 0 0 2 1 0 2	3 0 0 2 1 0	1 1 0 0 0 2	2 0 0 3 0 0	18 18 15 24 18 3 20
Mitchell* Pope* Rooks* Watson* Kell* Sohikish McDaniels Montana	1-8 9-11 2-2 2-5 3-3 1-1	0-5 1-2 0-0 0-2 2-2 0-0	4-4 1-4 0-0 4-4 1-2 2-2 0-2 4-4	8 6 3 2 1 1 5 4	1 0 0 1 3 1 0	6 20 4 8 9 4 2 9	2 0 0 2 1	3 0 0 2 1 0 1 2	1 1 0 0 0 2	2 0 0 3 0	18 18 15 24 18 3 20
Mitchell* Pope* Rooks* Watson* Kell* Sohikish McDaniels	1-8 9-11 2-2 2-5 3-3 1-1 1-3	0-5 1-2 0-0 0-2 2-2 0-0 0-1 1-5 1-4	4-4 1-4 0-0 4-4 1-2 2-2 0-2 4-4 2-2	8 6 3 2 1 1 5 4 3	1 0 0 1 3 1 0 1 3	6 20 4 8 9 4 2 9 7	2 0 0 2 1 0 2	3 0 0 2 1 0	1 1 0 0 0 2	2 0 0 3 0 0	18 18 15 24 18 3 20 19
Mitchell* Pope* Rooks* Watson* Kell* Sohikish McDaniels Montana	1-8 9-11 2-2 2-5 3-3 1-1 1-3 2-6	0-5 1-2 0-0 0-2 2-2 0-0 0-1 1-5	4-4 1-4 0-0 4-4 1-2 2-2 0-2 4-4	8 6 3 2 1 1 5 4	1 0 0 1 3 1 0	6 20 4 8 9 4 2 9	2 0 0 2 1 0 2 0	3 0 0 2 1 0 1 2	1 1 0 0 0 2	2 0 0 3 0 0 0	18 18 15 24 18 3 20
Mitchell* Pope* Rooks* Watson* Kell* Sohikish McDaniels Montana Schakel	1-8 9-11 2-2 2-5 3-3 1-1 1-3 2-6 2-5	0-5 1-2 0-0 0-2 2-2 0-0 0-1 1-5 1-4	4-4 1-4 0-0 4-4 1-2 2-2 0-2 4-4 2-2	8 6 3 2 1 1 5 4 3	1 0 0 1 3 1 0 1 3	6 20 4 8 9 4 2 9 7	2 0 0 2 1 0 2 0 0	3 0 0 2 1 0 1 2 0	1 1 0 0 0 2 0	2 0 0 3 0 0 0 2 1	18 18 15 24 18 3 20 19
Mitchell* Pope* Rooks* Watson* Kell* Sohikish McDaniels Montana Schakel Narain	1-8 9-11 2-2 2-5 3-3 1-1 1-3 2-6 2-5 4-4	0-5 1-2 0-0 0-2 2-2 0-0 0-1 1-5 1-4 0-0	4-4 1-4 0-0 4-4 1-2 2-2 0-2 4-4 2-2 1-1	8 6 3 2 1 1 5 4 3 7 0	1 0 0 1 3 1 0 1 3 0	6 20 4 8 9 4 2 9 7	2 0 0 2 1 0 2 0 0	3 0 0 2 1 0 1 2 0	1 1 0 0 0 2 0 0	2 0 0 3 0 0 0 2 1	18 18 15 24 18 3 20 19 15
Mitchell* Pope* Rooks* Watson* Kell* Sohikish McDaniels Montana Schakel Narain Gill-Caesar	1-8 9-11 2-2 2-5 3-3 1-1 1-3 2-6 2-5 4-4	0-5 1-2 0-0 0-2 2-2 0-0 0-1 1-5 1-4 0-0	4-4 1-4 0-0 4-4 1-2 2-2 0-2 4-4 2-2 1-1 1-2 2-4	8 6 3 2 1 1 5 4 3 7	1 0 0 1 3 1 0 1 3 0	6 20 4 8 9 4 2 9 7 9	2 0 0 2 1 0 2 0 0	3 0 0 2 1 0 1 2 0 1	1 1 0 0 0 2 0 0 0 0	2 0 0 3 0 0 0 2 1 0 0 3	18 18 15 24 18 3 20 19 15 19

Halftime: San Diego State 46, San Diego Christian 24. FG%: San Diego State 56.1, San Diego Christian 32.8. 3FG%: San Diego Christian 21.9, San Diego State 21.7. FT%: San Diego Christian 75.0, San Diego State 71.0. Officials: Jeff Wooten, Wilson Holland, Ryan McDaniel. Technicals: None.



# Game 2

# Arizona State 90 San Diego State 68

Nov. 14, 2017 ◆ Tempe, Ariz. Wells Fargo Arena ◆ Att.: 6,640

TEMPE, Ariz. - San Diego State rallied from a 10-point first-half deficit to lead at halftime, but could not hold its advantage as Arizona State stormed back in the second half to defeat the Aztecs, 90-68, at Wells Fargo Arena.

SDSU scored the first five points of the game and enjoyed a three-point lead through the first media timeout. The tide began to turn with a De'Quon Lake layup, which led to another by Kodi Justice, but Devin Watson and Malik Pope connected for an alleyoop to help the Aztecs regain the lead at 11-10 with 13:41 left.

The Pope dunk, however, would be a blip on ASU's radar as the hosts responded by scoring nine straight points. Max Montana briefly stopped the run with a three-pointer only to have the Sun Devils score five additional points to go up, 24-14.

San Diego State then made its next nine field goal attempts to move in front, 38-32. Of the those nine buckets, three were Montana treys, giving him four in four tries. The Aztecs ultimately led at halftime, 40-34.

Things started well for SDSU out of the break as Pope banked in a three-pointer to move its advantage to nine. ASU scored seven unanswered points to get within two, but Pope answered with a dunk.

With the Aztecs up, 47-45, the Sun Devils outscored the Aztecs, 31-5, over the next 10:11, to take a 76-52 lead with 6:56 left in the game. SDSU never got closer than 18 points the rest of the way.

Trey Kell led the Aztecs with 16 points and 10 rebounds with Pope adding 14 points and eight boards. Montana finished with 15 points.

Tra Holder had 24 points for an ASU side that featured five double-figures scorers.

FG 3FG FT R F TP A TO B S MP

Pope*	5-10	2-4	2-3	8	3	14	0	3	1	3	25
Rooks*	1-1	0-0	0-0	- 1	3	2	0	-1	0	0	10
Watson*	4-14	0-2	0-1	4	1	8	9	2	0	0	36
Kell*	6-14	2-3	2-2	10	1	16	4	4	1	0	33
Hemsley*	1-8	0-2	2-2	3	1	4	3	2	0	0	26
Sohikish	0-1	0-1	0-0	0	0	0	0	0	0	0	1
McDaniels	0-1	0-0	0-0	- 1	0	0	0	0	0	0	9
Montana	5-8	4-6	1-2	2	2	15	1	1	0	1	21
Mitchell	0-4	0-2	3-4	2	5	3	1	2	0	0	17
Schakel	1-2	0-1	0-0	3	0	2	0	0	0	0	8
Narain	2-3	0-0	0-0	1	4	4	0	0	0	0	14
Team				1							
Totals	25-66	8-211	0-14	36	20	68	18	15	2	4	200
ASU	FG	3FG	FT	R	F	TP	Α	TO	В	s	MP
Shibel*	0-2	0-2	0-0	0	2	0	1	0	0	0	14
White*	5-10	0-0	6-9	15	3	16	1	6	1	1	32
Holder*	7-14	4-9	6-7	8	3	24	6	2	0	2	36
Evans II*	4-9	1-4	5-6	6	2	14	6	1	0	2	36
Justice*	4-7	1-3	0-0	1	0	9	0	2	2	2	32
Martin	4-12	2-7	2-2	3	2	12	3	1	0	2	33
Waltll				_	•	•	•	^	•	•	1
Witherill	0-0	0-0	0-0	1	0	0	0	0	0	0	1
	0-0 0-0	0-0 0-0	0-0 0-0	0	0	0	0	0	0	0	1
Fogerty Lake					-	-	-	-	-	-	
Fogerty	0-0	0-0	0-0	0	0	0	0	0	0	0	1

Halftime: San Diego State 40, Arizona State 34. FG%: Arizona State 50.8, San Diego State 37.9. 3FG%: San Diego State 38.1, Arizona State 32.0. FT%: Arizona State 80.0, San Diego State 71.4. Officials: Randy McCall, David Hall, Eric Curry. Technicals: None.



# Game 3

# San Diego State 83 McNeese 52

Nov. 17, 2017 ◆ San Diego, Calif. Viejas Arena ◆ Att.: 10,702

SAN DIEGO - San Diego State bounced back from its first loss of the season and handled McNeese, 83-52, at Viejas Arena.

The Aztecs scored the first nine points of the game and never looked back, leading from wire-to-wire. The Cowboys, however, made it somewhat of a game shortly after SDSU's ninth point, rallying to get within 13-11. From there, San Diego State put up seven unanswered points to lead by nine again.

The 7-0 run was a glimpse of what was to come the rest of the first half as it was a part of an opening-period-ending 26-8 blitz of McNeese, which trailed at halftime, 46-19. The Cowboys made just eight of their 32 attempts from the field, including a 1-for-11 effort from three-point distance in the first 20 minutes.

The second half was more of the same from the Aztecs, so much so that head coach Brian Dutcher sat all five of his starters with 10:47 left in the game. SDSU led by as many as 32 points in the final 10 minutes to cruise to the 31-point win.

Three of the Aztecs' five starters reached double figures in scoring and the group was led by Devin Watson's season-high 20 points. The junior added eight assists and just one turnover, giving him 17 assists and three miscues in his last two games.

Malik Pope chipped in 16 points and nine rebounds with Trey Kell contributing 13 points. Jeremy Hemsley and Jordan Schakel, meanwhile, scored nine and eight points, respectively, off the bench.

Quattarius Wilson had 15 points and eight rebounds to pace McNeese.

MCN	FG	3FG	FT	R	F	TP	Α	TO	В	S	MP
Wilson*	7-11	0-0	1-1	8	3	15	1	3	1	1	32
Ugochukwu*	1-5	0-1	0-0	2	2	2	1	0	1	2	19
Ledoux, K.*	2-15	1-6	0-0	5	2	5	1	2	0	1	26
Harvey*	1-8	1-7	0-0	1	0	3	1	0	0	0	26
Greenwood*	2-5	1-4	4-4	4	4	9	0	-1	0	0	26
Laku	2-3	0-1	0-0	1	1	4	0	0	1	1	12
Haywood	1-1	0-0	0-0	0	0	2	0	0	0	0	2
Hutchinson	0-2	0-0	0-0	1	1	0	0	0	0	1	5
Ledoux, J.	0-3	0-1	1-2	4	1	1	0	5	0	0	14
Bonnington	0-1	0-0	0-0	0	0	0	0	0	0	0	4
Hill	0-1	0-0	0-0	2	1	0	0	1	0	0	10
Henry Jr.	0-1	0-0	0-0	1	1	0	1	-1	0	0	8
Brown	2-3	0-0	0-1	0	0	4	0	0	0	0	5
<b>O</b> wens	2-5	0-0	3-4	4	1	7	2	1	0	0	-11
Team				3				2			
Totals	20-64	3-20	9-12	36	17	52	7	16	3	6	200

SDSU	FG	3FG	FT	R	F	TP	Α	TO	В	S	MP
Mitchell*	1-6	0-3	0-0	3	0	2	3	1	0	0	19
Pope*	6-9	1-1	3-4	9	0	16	1	0	0	0	26
Rooks*	1-4	0-0	0-0	7	1	2	1	1	3	2	20
Watson*	8-14	1-3	3-3	4	1	20	8	1	0	1	27
Kell*	5-11	1-5	2-2	2	1	13	1	0	0	0	24
Sohikish	0-0	0-0	0-0	0	0	0	0	0	0	0	- 1
McDaniels	2-4	0-0	0-0	4	3	4	0	1	1	0	17
Schakel	3-6	2-5	0-0	4	1	8	0	1	1	1	19
Narain	2-3	1-1	0-0	2	4	5	1	1	0	0	15
Gill-Caesar	2-5	0-2	0-0	3	1	4	-1	1	0	1	-11
Hemsley	3-5	1-2	2-6	1	3	9	2	1	1	0	21
Team				3							
Totals	33-67	7-221	0-15	42	15	83	18	8	6	5	200

Halftime: San Diego State 46, McNeese 19. FG%: San Diego State 49.3, McNeese 31.3. 3FG%: San Diego State 31.8, McNeese 15.0. FT%: McNeese 75.0, San Diego State 66.7. Officials: Bill Vinovich, Frank Harvey III, Rick Randall. Technicals: None.



# San Diego State 94 Eastern Illinois 63

Nov. 20, 2017 + San Diego, Calif. Viejas Arena + Att.: 9,821

SAN DIEGO - Freshman Matt Mitchell totaled 31 points on 10-14 shooting, including a 7-11 mark from three-point range as SDSU defeated Eastern Illinois, 94-63, at Viejas Arena on Monday night.

The Aztecs never trailed in the contest, and jumped out to an 18-point lead (26-8) just 9:54 into the first half. SDSU went into halftime with a 40-25 lead.

After Malik Pope nearly had a double double in the first half alone with 13 points and seven rebounds, Mitchell stole the show in the second half, recording 26 of SDSU's 54 second-half points in just 16 minutes of action.

SDSU used a 20-4 run in the second half to build a 76-45 lead with 8:25 left. During the run, Mitchell erupted for 16 points in only four and a half minutes, while the Aztecs as a team converted on seven of its eight shot attempts.

Pope finished with his first double double of the year and eighth of his career, tallying 17 points and 11 rebounds. Trey Kell and Devin Watson reached double figures with 14 and 10 points, respectively, while Kell tied his career-high with seven assists.

Mitchell's 31 points were the most by a freshman since Evan Burns scored 31 vs. New Mexico in 2003. With seven three-pointers on the night, Mitchell set a new freshman record, while his 31 points were the fourth most by any freshman in the nation this season. The seven converted three-pointers were also tied for second most nationally and the fourth most by an Aztec since 1996-

Eastern Illinois was led by Jajuan Starks' 17 points and seven rebounds.

EIU	FG	3FG	FT	R	F	TP	A	TO	В	S	MP
Starks*	7-10	3-4	0-0	7	2	17	1	2	2	1	31
Dama*	1-9	0-0	0-0	6	5	2	0	1	1	0	18
Jackson*	1-6	1-3	1-2	3	2	4	3	5	0	2	19
Lewis*	1-5	1-5	0-0	1	3	3	3	2	0	1	34
Goodwin*	6-14	1-5	1-1	4	1	14	1	3	0	2	26
Smith	1-6	0-5	2-2	2	2	4	4	1	0	0	23
Crossland	1-6	1-3	0-0	3	3	3	1	2	0	0	22
Chavers	4-5	1-1	2-2	3	1	11	0	0	1	0	10
Green	2-5	1-4	0-0	0	1	5	0	0	0	1	5
Price	0-0	0-0	0-0	1	1	0	0	1	0	0	3
Jones	0-0	0-0	0-0	0	0	0	0	0	0	0	2
Diallo	0-0	0-0	0-0	1	0	0	0	0	0	0	7
Team				4				1			
Totals	24-66	9-30	6-7	35	21	63	13	18	4	7	200
SDSU	FG	3FG	FT	R	F	TP	A	TO	В	S	MP
Mitchell*	10-14	7-11	4-5	6	2	31	3	<b>TO</b> 2	<b>B</b>	3	29
Mitchell* Pope*			4-5 0-0	6	_		3	2	_	3	
Mitchell*	10-14	7-11	4-5	6	2	31	3 2 0	2	0	3	29
Mitchell* Pope* Rooks* Watson*	10-14 8-14 2-3 2-6	7-11 1-1 0-0 1-2	4-5 0-0 0-0 5-6	6 11 5 2	2	31 17	3 2 0 3	2 1 1 4	0	3	29 30 16 26
Mitchell* Pope* Rooks* Watson* Kell*	10-14 8-14 2-3	7-11 1-1 0-0	4-5 0-0 0-0	6 11 5	2 1 0	31 17 4	3 2 0	2 1 1	0 1 1	3 1 0	29 30 16
Mitchell* Pope* Rooks* Watson*	10-14 8-14 2-3 2-6 3-8 0-1	7-11 1-1 0-0 1-2	4-5 0-0 0-0 5-6 5-8 0-0	6 11 5 2 5	2 1 0 2 1 0	31 17 4 10 14 0	3 2 0 3	2 1 1 4	0 1 1 0	3 1 0	29 30 16 26 30 3
Mitchell* Pope* Rooks* Watson* Kell* Sohikish McDaniels	10-14 8-14 2-3 2-6 3-8	7-11 1-1 0-0 1-2 3-5	4-5 0-0 0-0 5-6 5-8 0-0 0-2	6 11 5 2 5	2 1 0 2 1 0 0	31 17 4 10 14	3 2 0 3 7	2 1 1 4 2	0 1 1 0 0	3 1 0 1 0	29 30 16 26 30
Mitchell* Pope* Rooks* Watson* Kell* Sohikish	10-14 8-14 2-3 2-6 3-8 0-1	7-11 1-1 0-0 1-2 3-5 0-0	4-5 0-0 0-0 5-6 5-8 0-0	6 11 5 2 5	2 1 0 2 1 0	31 17 4 10 14 0	3 2 0 3 7 0	2 1 1 4 2 0	0 1 1 0 0	3 1 0 1 0	29 30 16 26 30 3
Mitchell* Pope* Rooks* Watson* Kell* Sohikish McDaniels Schakel Narain	10-14 8-14 2-3 2-6 3-8 0-1 1-3	7-11 1-1 0-0 1-2 3-5 0-0 0-2	4-5 0-0 0-0 5-6 5-8 0-0 0-2 1-2	6 11 5 2 5 1 2	2 1 0 2 1 0 0	31 17 4 10 14 0 2	3 2 0 3 7 0 0	2 1 1 4 2 0	0 1 1 0 0 0	3 1 0 1 0 0	29 30 16 26 30 3 10 20
Mitchell* Pope* Rooks* Watson* Kell* Sohikish McDaniels Schakel Narain Gill-Caesar	10-14 8-14 2-3 2-6 3-8 0-1 1-3	7-11 1-1 0-0 1-2 3-5 0-0 0-2 1-2 0-0	4-5 0-0 0-0 5-6 5-8 0-0 0-2 1-2 1-2 0-0	6 11 5 2 5 1 2 1	2 1 0 2 1 0 0 1 2	31 17 4 10 14 0 2 4 7	3 2 0 3 7 0 0 1	2 1 1 4 2 0 0 0 0	0 1 1 0 0 0 1 0 0	3 1 0 1 0 0 0 0 0	29 30 16 26 30 3 10 20 11 5
Mitchell* Pope* Rooks* Watson* Kell* Sohikish McDaniels Schakel Narain Gill-Caesar Hemsley	10-14 8-14 2-3 2-6 3-8 0-1 1-3 1-3 3-3	7-11 1-1 0-0 1-2 3-5 0-0 0-2 1-2 0-0	4-5 0-0 0-0 5-6 5-8 0-0 0-2 1-2	6 11 5 2 5 1 2 1 1 0 5	2 1 0 2 1 0 0 1 2	31 17 4 10 14 0 2 4 7	3 2 0 3 7 0 0 1	2 1 1 4 2 0 0 0	0 1 1 0 0 0 1 0	3 1 0 1 0 0 0 0	29 30 16 26 30 3 10 20
Mitchell* Pope* Rooks* Watson* Kell* Sohikish McDaniels Schakel Narain Gill-Caesar	10-14 8-14 2-3 2-6 3-8 0-1 1-3 1-3 3-3 0-0	7-11 1-1 0-0 1-2 3-5 0-0 0-2 1-2 0-0 0-0	4-5 0-0 0-0 5-6 5-8 0-0 0-2 1-2 1-2 0-0	6 11 5 2 5 1 2 1	2 1 0 2 1 0 0 1 2	31 17 4 10 14 0 2 4 7	3 2 0 3 7 0 0 1	2 1 1 4 2 0 0 0 0	0 1 1 0 0 0 1 0 0	3 1 0 1 0 0 0 0 0 0	29 30 16 26 30 3 10 20 11 5

Halftime: San Diego State 40, Eastern Illinois 25. FG%: San Diego State 52.5, Eastern Illinois 36.4. 3FG%: San Diego State 52.0, Eastern Illinois 30.0. FT%: Eastern Illinois 85.7. San Diego State 65.4. Officials: Michael Irving. Glen Mayberry, Brent Meaux. Technicals: None.



# Game 5

# San Diego State 89 Sacramento State 52

Nov. 23, 2017 + Fullerton, Calif. Titan Gym + Att.: 2,131

FULLERTON, Calif. - San Diego State led Sacramento State, 12-0, before the game was three minutes old and cruised to victory in the quarterfinal round of the Wooden Legacy, 89-52, at Titan Gym on the campus of Cal State Fullerton.

The Hornets committed three turnovers and missed both of their shots, each of which were three-point attempts, and the Aztecs made five of their first six shots to race out to the 12-0

Both teams went scoreless for the next 1:42 before Sacramento State snapped its scoreless streak with a Izavah Mauriohooho-Le'afa free throw with 15:24 left. SDSU ended up closing the half on a 37-13 run to take a 49-14 lead at halftime.

In the first half, San Diego State limited Sacramento State to 23.1-percent shooting, including an 0-for-13 effort from behind the three-point arc. The Aztecs, meanwhile, knocked down seven three-pointers and were 12-of-15 from the charity stripe.

When action resumed, SDSU grew its lead to 47 points, leading 65-18, with 15:12 to play. Soon thereafter, all of the Aztecs' starters were out of the game.

The Hornets nearly outscored San Diego State in the second half, putting up 40 points and allowing 38 to the Aztecs. Despite the nearly equal half, SDSU never let the Hornets get closer than 37 points.

Devin Watson led the Aztecs with 12 points and Jalen McDaniels grabbed a career-high 13 rebounds. Kell and Matt Mitchell each had 11 points and Jeremy Hemsley added 10.

SDSU	FG	3FG	FT	R	F	TP	A	то	В	S	MP
Mitchell*	3-8	2-6	3-4	3	1	11	-1	1	0	0	20
Pope*	3-5	1-1	0-1	5	2	7	2	0	0	1	16
Rooks*	2-3	0-0	2-2	9	2	6	0	0	1	1	12
Watson*	4-9	2-6	2-2	1	1	12	2	1	0	3	23
Kell*	4-6	1-1	2-2	0	2	11	2	2	0	0	14
Sohikish	1-1	0-0	0-0	0	0	2	1	1	0	1	6
McDaniels	2-7	0-1	4-4	13	4	8	0	2	0	0	28
Schakel	2-7	1-4	0-0	4	1	5	1	-1	0	0	23
Narain	3-5	0-1	2-4	2	3	8	0	4	0	1	24
Gill-Caesar	2-5	2-3	3-4	5	1	9	1	5	0	1	18
Hemsley	3-5	1-2	3-4	3	4	10	3	3	0	1	16
Team				5							
Totals	29-61	10-25	21-27	50	21	89	13	20	1	9	200
SSU	FG	3FG	FT	R	F	TP	Α	TO	В	s	MP
Strings*	3-10	0-5	4-5	7	i	10	2	2	1	0	28
Patton*	2-4	0-0	1-4	4	i	5	0	3	2	0	19
M. Le'afa*	1-6	0-2	1-2	i	3	3	2	4	0	1	22
Hicks*	2-5	2-5	2-3	0	4	8	2	2	0	i	20
Tolbert*	2-9	0-2	0-1	2	5	4	2	4	0	i	22
Jacobs	0-1	0-0	0-0	2	2	0	1	2	0	0	14
Wu	3-8	1-5	0-0	2	1	7	2	0	0	0	29
Wright	2-2	2-2	0-0	1	0	6	0	1	0	0	3
Fowler	1-1	0-0	0-0	1	3	2	0	1	0	1	12
Martin	1-2	0-0	0-3	2	4	2	0	1	0	0	15
Perez	1-3	1-2	0-0	1	0	3	0	2	0	1	8
Herrick	1-2	00	0-0	- 1	- 1	2	0	0	0	0	8
	1-2	UU	0-0	- 1	- 1		U	U	v	U	
Team	1-2	UU	0-0	2	'		U	U	٠	U	·

Halftime: San Diego State 49, Sacramento State 14. FG%: San Diego State 47.5, Sacramento State 35.8. 3FG%: San Diego State 40.0, Sacramento State 26.1. FT%: San Diego State 77.8, Sacramento State 44.4. Officials: Mike Scyphers, Ed Crenshaw, Rick Batsell. Technicals: None.



# Game 6

# San Diego State 75 Georgia 68

Nov. 24, 2017 + Fullerton, Calif. Titan Gym + Att.: 2,513

FULLERTON, Calif. - San Diego State rallied from a 12-point firsthalf deficit and defeated Georgia, 75-68, in the semifinals of the Wooden Legacy.

The Aztecs won by doing the little things, such as outrebounding the Bulldogs, 48-44, taking and making more free throws, and committing a season-low five turnovers. All of that, however, was not present during an opening-game run that saw Georgia jump out to a 16-4 lead nearly eight minutes into the game.

The Bulldogs led 6-0 before Trey Kell ended SDSU's 0-for-8 start from the field to begin the contest. On the Aztecs' second possession following the Kell bucket, Malik Pope was issued a foul and then a technical, giving him three personal fouls with 15:11 left. He did not return until the second half.

SDSU, meanwhile, plugged away without its leading scorer and rebounder, and went on a 7-0 run to get within five points. Georgia, however, answered with back-to-back threes to push its lead back to double figures.

The Aztecs later went on an 18-3 run to take a 31-27 lead with four minutes to go and eventually went into halftime down, 34-

The second half was a back-and-forth affair and the score was tied at 61 with 5:12 remaining after Matt Mitchell made two free throws. Georgia moved ahead, 64-63, on a trey by William Jackson II, but the Aztecs responded with a Pope tip-in and a Mitchell three. The four points were part of a larger 13-3 run that put SDSU ahead by eight in a game it won by seven.

Devin Watson had a team-high 16 points. Kell turned in 13 points and a game-high nine rebounds, and Mitchell finished with 13 points. Jalen McDaniels added a career-high 11 points and eight rebounds.

UGA	FG	3FG	FT	R	F	TP	A	TO	В	S	MP
Maten*	4-15	1-5	8-8	7	3	17	0	5	1	2	32
Wilridge*	1-2	0-1	0-0	1	2	2	1	0	1	1	10
Hammonds*	1-5	0-2	0-0	5	2	2	0	1	0	0	20
Ogbeide*	2-6	0-0	3-4	7	3	7	2	0	0	0	17
Jackson II*	6-13	4-7	1-2	3	2	17	4	0	1	0	34
Harris	0-0	0-0	0-0	1	1	0	- 1	1	0	0	2
Parker	2-3	1-2	0-0	3	2	5	0	0	0	0	18
Crump	3-7	1-5	0-0	1	3	7	-1	2	0	0	23
Diatta	0-1	0-0	0-0	3	1	0	-1	1	0	0	12
Hightower	2-4	0-0	0-0	3	1	4	2	0	0	0	8
Claxton	3-7	1-2	0-3	7	2	7	0	2	3	0	24
Team				3							
Totals	24-63	8-24	2-17	44	22	68	12	12	6	3	200
SDSU	FG	3FG	FT	R	F	TP	Α	TO	В	S	MP
Mitchell*	4-11	1-5	4-4	2	3	13	0	2	0	0	27
Pope*	4-12	0-2	1-2	7	4	9	1	1	2	0	19
Rooks*	2-5	0-0	0-2	6	3	4	1	0	0	0	20
Watson*	5-12	1-4	5-5	4	0	16	4	1	0	0	36
Kell*	5-17	0-4	3-4	9	0	13	5	0	0	1	38
McDaniels	2-6	0-0	7-8	8	2	11	0	0	0	1	26
Schakel	1-2	1-2	0-0	3	3	3	1	1	0	0	15
Narain	0-0	0-0	0-0	0	0	0	0	0	0	0	- 1
Hemsley	2-8	0-2	2-2	1	1	6	0	0	0	0	18
Team				8							
Totals	25-73	3-192	22-27	48	16	75	12	5	2	2	200

Halftime: Georgia 34, San Diego State 33. FG%: Georgia 38.1, San Diego State 34.2. 3FG%: Georgia 33.3, San Diego State 15.8. FT%: San Diego State 81.5, Georgia 70.6. Officials: Mike Greenstein, Chance Moore, Ken Ditty. Technicals: Georgia - Maten, San Diego State - Pope.



# Washington State 93 San Diego State 86

Nov. 26, 2017 ◆ Fullerton, Calif. Titan Gym ◆ Att.: 1,733

FULLERTON, Calif. - San Diego State fell short in its bid for a second Wooden Legacy championship, dropping a 93-86 decision in the title game to Washington State.

The Aztecs took a 73-64 lead after Matt Mitchell knocked down a three-pointer with 8:25 left in the second half, but the advantage soon evaporated. An 11-2 Cougar run buoyed by a trio of three-pointers, including a pair from Viont'e Daniels, leveled the score at 75.

The game was tied twice more, but only briefly, as Malachi Flynn made his first free throw to make it 79-79 and then converted the second with 3:58 to play. From there, Washington State scored five straight points to move ahead by six.

The Aztecs got to within three points on two different occasions in the final 1:23 only to have WSU answer with two points of its own each time to end the threat.

The first-half was a see-saw battle with Washington State taking threes on every other shot. Of WSU's 30 field-goal attempts, 16 were from behind the arc. Its effort, however, helped it take a 46-43 lead at halftime after it connected on eight treys.

As for the Aztecs, they struggled to shoot the three, making eight for the game, with six coming in the first half. Half of their threes came from SDSU's starting backcourt of Devin Watson and Trey Kell as both made a pair en route to 23 and 19 points, respectively. Watson added six assists and Kell had four steals.

San Diego State, however, suffered a pair of big blows, losing leading scorer and rebounder Malik Pope, and Kell to ankle injuries. Pope played 14 first-half minutes and was unavailable in the second. Kell, meanwhile, suffered his injury with 6:38 left in the game before returning with 3:58 to go. The Aztecs were up by five when Kell left the game and were down one when he returned.

WSU	FG	3FG	FT	R	F	TP	Α	TO	В	S	MP
Franks*	6-13	3-5	7-7	5	1	22	2	1	0	0	31
Bernstine*	4-6	0-0	0-0	6	1	8	1	2	1	0	17
Daniels*	2-3	2-3	2-2	4	4	8	3	1	0	1	35
Acquaah*	1-6	0-3	0-0	2	5	2	6	4	0	1	28
Flynn*	7-16	6-11	4-4	5	0	24	6	1	0	0	36
Pollard	6-8	0-0	4-4	3	2	16	1	1	0	0	21
Chidom	2-7	1-3	2-2	3	2	7	2	0	0	3	12
Skaggs	1-2	1-2	2-2	3	2	5	0	2	0	1	16
Hinson	0-1	0-1	1-4	2	0	1	0	1	0	0	4
Team				2							
Totals	29-621	3-282	2-25	35	17	93	21	13	1	6	200
SDSU	FG	3FG	FT	R	F	TP	Α	TO	В	S	MP
SDSU Mitchell*	<b>FG</b> 3-10	<b>3FG</b> 2-6	<b>FT</b> 4-6	<b>R</b> 9	<b>F</b>	<b>TP</b> 12	<b>A</b>	<b>TO</b> 5	<b>B</b>	<b>S</b>	<u>MP</u> 28
Mitchell*	3-10	2-6	4-6	9	4	12	1	5	0	1	28
Mitchell* Pope*	3-10 2-3	2-6 0-0	4-6 0-0	9 1	4 2	12 4	1 0	5 0	0	1	28 14
Mitchell* Pope* Rooks*	3-10 2-3 2-2	2-6 0-0 0-0	4-6 0-0 0-0	9 1 4	4 2 0	12 4 4	1 0 0	5 0 0	0 1 0	1 0 0	28 14 10
Mitchell* Pope* Rooks* Watson*	3-10 2-3 2-2 8-20	2-6 0-0 0-0 2-7	4-6 0-0 0-0 5-8	9 1 4 4	4 2 0 4	12 4 4 23	1 0 0 6	5 0 0	0 1 0	1 0 0	28 14 10 37
Mitchell* Pope* Rooks* Watson* Kell*	3-10 2-3 2-2 8-20 7-16	2-6 0-0 0-0 2-7 2-6	4-6 0-0 0-0 5-8 3-5	9 1 4 4 5	4 2 0 4 2	12 4 4 23 19	1 0 0 6 3	5 0 0 1 2	0 1 0 0	1 0 0 1 4	28 14 10 37 35
Mitchell* Pope* Rooks* Watson* Kell* McDaniels	3-10 2-3 2-2 8-20 7-16 1-2	2-6 0-0 0-0 2-7 2-6 0-1	4-6 0-0 0-0 5-8 3-5 0-0	9 1 4 4 5	4 2 0 4 2 2	12 4 4 23 19 2	1 0 0 6 3 0	5 0 0 1 2	0 1 0 0 1	1 0 0 1 4 0	28 14 10 37 35 14
Mitchell* Pope* Rooks* Watson* Kell* McDaniels Schakel	3-10 2-3 2-2 8-20 7-16 1-2 2-4	2-6 0-0 0-0 2-7 2-6 0-1 2-4	4-6 0-0 0-0 5-8 3-5 0-0 0-0	9 1 4 4 5 1 7	4 2 0 4 2 2 3	12 4 4 23 19 2 6	1 0 0 6 3 0 2	5 0 0 1 2 1 2	0 1 0 0 1 0	1 0 0 1 4 0	28 14 10 37 35 14 26
Mitchell* Pope* Rooks* Watson* Kell* McDaniels Schakel Narain	3-10 2-3 2-2 8-20 7-16 1-2 2-4 5-6	2-6 0-0 0-0 2-7 2-6 0-1 2-4 0-1	4-6 0-0 0-0 5-8 3-5 0-0 0-1	9 1 4 4 5 1 7	4 2 0 4 2 2 2 3 4	12 4 4 23 19 2 6 10	1 0 0 6 3 0 2	5 0 0 1 2 1 2	0 1 0 0 1 0 0	1 0 0 1 4 0 1	28 14 10 37 35 14 26 18
Mitchell* Pope* Rooks* Watson* Kell* McDaniels Schakel Narain Hemsley	3-10 2-3 2-2 8-20 7-16 1-2 2-4 5-6	2-6 0-0 0-0 2-7 2-6 0-1 2-4 0-1	4-6 0-0 5-8 3-5 0-0 0-1 0-0	9 1 4 4 5 1 7 7 3	4 2 0 4 2 2 2 3 4	12 4 4 23 19 2 6 10	1 0 0 6 3 0 2	5 0 0 1 2 1 2	0 1 0 0 1 0 0	1 0 0 1 4 0 1 0	28 14 10 37 35 14 26 18

Halftime: Washington State 46, San Diego State 43. FG%: Washington State 46.8, San Diego State 44.6. 3FG%: Washington State 46.4, San Diego State 26.7. FT%: Washington State 88.0, San Diego State 60.0. Officials: Mike Greenstein, Mike Scyphers, Michael Irving. Technicals: None.



# Game 8

# San Diego State 66 San Diego 57

Nov. 30, 2017 ◆ San Diego, Calif. Jenny Craig Pavilion ◆ Att.: 4,536

SAN DIEGO - San Diego State, playing without two of its top six players, defeated San Diego, 66-57, at Jenny Craig Pavilion to notch its 11th win in its last 12 series meetings.

The Aztecs, who were without Max Montana and Trey Kell due to injuries, rode the back of Devin Watson. The junior guard knocked down all six of his shot attempts in the first half to lead SDSU offensively, while the defense collectively shut down the Toreros attack.

USD took a 7-6 lead with 16:11 left in the first half after Isaiah Pineiro connected on a jumper. After that, the Aztec defense forced the Toreros into missing eight straight shots before a Juwan Gray snapped San Diego's scoring drought. By then, the Aztecs were ahead, 13-8, and then responded by making USD miss an additional six shots in a row.

The Aztecs only led, 30-22, at halftime as a result of seven first-half turnovers, but it was their defense that stole the head-lines. SDSU limited USD to just 27.3-percent shooting, including a 2-for-15 effort from behind the three-point line, in the first half.

Despite its shooting woes, San Diego stuck with it and cut its deficit to four points on two different occasions, the last coming with 15:23 left in regulation. The Aztecs, however, answered with seven consecutive points to keep the Toreros at bay.

USD later trailed by nine points with just over 10 minutes to play, but that would be as close as it would get until the waning moments when it decided to send the Aztecs to the free-throw line.

With Montana out with a knee injury and Kell unable to go due to an ankle injury despite giving it a go during warm-ups, Watson scored a season-high 26 points to go with five steals. Matt Mitchell was a perfect 4-for-4 from the floor en route to 13 points and Jeremy Hemsley added 11 points in just his second start of the year.

<u>SDSU</u>	FG	3FG	FT	R	F_	TP	Α	TO	В	<u>S</u>	<u>MP</u>
Mitchell*	4-4	1-1	4-5	4	2	13	0	5	0	0	32
Pope*	3-9	0-0	0-1	9	1	6	2	6	4	2	32
Rooks*	2-5	0-0	2-3	7	1	6	2	2	2	0	17
Watson*	7-11	2-5	10-11	3	1	26	1	1	0	5	40
Hemsley*	4-7	0-2	3-6	3	3	11	0	1	0	0	32
McDaniels	1-1	0-0	0-0	2	2	2	0	1	0	0	8
Schakel	0-0	0-0	0-0	1	1	0	1	0	0	1	12
Narain	0-3	0-1	0-0	4	2	0	0	1	0	1	16
Gill-Caesar	0-5	0-2	2-2	2	0	2	0	0	1	0	11
Team				2							
Totals	21-45	3-11:	21-28	37	13	66	6	17	7	9	200
USD	FG	3FG	FT	R	F	TP	Α	TO	В	S	MP
USD Pineiro*	<b>FG</b> 8-18	<b>3FG</b> 2-6	FT 1-1	<b>R</b> 5	<b>F</b>	<b>TP</b> 19	<b>A</b>	<b>TO</b> 2	<b>B</b>	<b>S</b>	<b>MP</b> 30
Pineiro*	8-18	2-6	1-1	5	5	19	1	2	3	3	30
Pineiro* Floresca*	8-18 1-1	2-6 1-1	1-1 0-0	5 3	5	19 3	1	2	3 0	3	30 14
Pineiro* Floresca* Neubauer*	8-18 1-1 1-4	2-6 1-1 0-2	1-1 0-0 0-0	5 3 3	5 0 2	19 3 2	1 1 2	2 1 1	3 0 0	3 1 4	30 14 27
Pineiro* Floresca* Neubauer* Carter III*	8-18 1-1 1-4 4-11	2-6 1-1 0-2 2-8	1-1 0-0 0-0 2-2	5 3 3 1	5 0 2 3	19 3 2 12	1 1 2 2	2 1 1 2	3 0 0 0	3 1 4 1	30 14 27 32
Pineiro* Floresca* Neubauer* Carter III* Wright*	8-18 1-1 1-4 4-11 4-15	2-6 1-1 0-2 2-8 2-9	1-1 0-0 0-0 2-2 0-0	5 3 3 1 6	5 0 2 3 4	19 3 2 12 10	1 1 2 2 6	2 1 1 2 3	3 0 0 0	3 1 4 1 2	30 14 27 32 37
Pineiro* Floresca* Neubauer* Carter III* Wright* Williams	8-18 1-1 1-4 4-11 4-15 1-5	2-6 1-1 0-2 2-8 2-9 0-3	1-1 0-0 0-0 2-2 0-0 0-0	5 3 3 1 6	5 0 2 3 4 3	19 3 2 12 10 2	1 1 2 2 6 2	2 1 1 2 3 1	3 0 0 0 0	3 1 4 1 2 0	30 14 27 32 37 21
Pineiro* Floresca* Neubauer* Carter III* Wright* Williams Gray	8-18 1-1 1-4 4-11 4-15 1-5 2-4	2-6 1-1 0-2 2-8 2-9 0-3 0-1	1-1 0-0 0-0 2-2 0-0 0-0 1-2	5 3 3 1 6 0 3	5 0 2 3 4 3 2	19 3 2 12 10 2 5	1 1 2 2 6 2 0	2 1 1 2 3 1	3 0 0 0 0 0	3 1 4 1 2 0	30 14 27 32 37 21 16
Pineiro* Floresca* Neubauer* Carter III* Wright* Williams Gray Martinez	8-18 1-1 1-4 4-11 4-15 1-5 2-4 0-0	2-6 1-1 0-2 2-8 2-9 0-3 0-1 0-0	1-1 0-0 0-0 2-2 0-0 0-0 1-2 0-0	5 3 1 6 0 3	5 0 2 3 4 3 2	19 3 2 12 10 2 5 0	1 1 2 2 6 2 0 0	2 1 1 2 3 1 0	3 0 0 0 0 0	3 1 4 1 2 0 0	30 14 27 32 37 21 16

Halftime: San Diego State 30, San Diego 22. FG%: San Diego State 46.7, San Diego 37.7. 3FG%: San Diego State 27.3, San Diego 23.3. FT%: San Diego State 75.0, San Diego 57.1. Officials: Randy McCall, David Hall, Tony Padilla. Tachairiati. Nano.



# Game 9

# San Diego State 75 Bradley 52

Dec. 3, 2017 ◆ San Diego, Calif. Viejas Arena ◆ Att.: 11,102

SAN DIEGO - San Diego State used a stifling defense early in the game to pull away from Bradley in what ended in a 75-52 home win for the Aztecs in the Mountain West-Missouri Valley Challenge.

SDSU forced the Braves into missing nine of their first 10 fieldgoal attempts and built a 22-3 lead before Bradley could record its fourth and fifth points with 9:58 left in the first half.

The Aztecs led, 11-3, after BU's JoJo McGlaston made the first of two free-throw attempts. After that, Jalen McDaniels provided seven of SDSU's next 11 points, four coming off of two offensive rebounds and the other three coming on a trey.

Bradley cut into its deficit and trailed by 13 points with 1:44 to go before halftime, but San Diego State ultimately led, 37-23, at intermission.

With the Braves within reasonable striking distance, SDSU ended all hope as play resumed. The Aztecs made four straight free throws and then received buckets from Kameron Rooks and Malik Pope to push their advantage to 22.

A McDaniels basket stretched SDSU's lead to 24 points with 13:27 left and Bradley answered to back-to-back three-pointers from Ryan Stipanovich to get within 18 points. That would be as close as the visitors would get as San Diego State enjoyed a 20-point margin the rest of the way.

McDaniels led the way for the Aztecs with a career-high 14 points and 12 rebounds. Pope and Jeremy Hemsley each added 13 points. Max Montana, meanwhile, played four minutes in his first game back from a knee injury suffered in the second game of the year.

RU	16	316	- 11	K	- t	١٢	Α	10	R	٥.	MP
Thomas*	0-3	0-0	0-0	4	3	0	0	1	1	1	14
Bar*	2-3	0-0	0-0	1	1	4	-1	2	0	0	16
Brown*	4-13	0-2	4-5	2	3	12	2	4	0	2	27
Lautier-Ogunle	ye* 3-3	1-1	0-0	0	2	7	-1	1	0	0	15
Kennell*	1-6	1-4	0-0	2	3	3	0	0	0	0	19
Lundy	0-4	0-1	1-2	0	0	1	1	0	0	0	5
Childs	0-4	0-1	0-0	7	1	0	2	4	2	2	18
van Bree	3-6	2-4	0-0	2	4	8	0	1	1	0	17
Stipanovich	2-3	2-2	0-0	1	1	6	0	1	1	3	14
McGlaston	3-9	0-3	2-3	3	0	8	2	1	0	4	24
Barker	0-1	0-0	0-0	2	2	0	0	0	0	0	8
Hodgson	1-3	1-3	0-0	2	- 1	3	-1	1	0	-1	23
Team				0							
Totals	19-58	7-21	7-10	26	21	52	10	16	5	13	200

SDSU	FG	3FG	FT	R	F	TP	Α	TO	В	S	MF
Mitchell*	1-4	1-2	2-2	6	0	5	1	2	0	2	25
Pope*	3-6	0-0	7-8	6	2	13	-1	3	0	1	18
Rooks*	2-5	0-0	0-0	5	0	4	0	1	2	0	17
Watson*	3-11	1-4	2-4	3	1	9	2	4	0	1	34
Hemsley*	2-8	1-4	8-8	5	2	13	5	2	0	1	32
Sohikish	0-0	0-0	0-2	0	0	0	0	0	0	0	2
McDaniels	6-8	1-2	1-2	12	1	14	2	1	0	1	26
Montana	0-2	0-2	0-0	0	0	0	0	0	0	0	4
Schakel	0-2	0-2	2-2	1	4	2	0	0	0	0	17
Narain	4-5	0-0	1-1	4	2	9	2	2	0	2	15
Gill-Caesar	3-3	0-0	0-0	3	0	6	1	1	0	0	10
Team				2							
Totals	24-54	4-162	3-29	47	12	75	14	16	2	8	200

Halftime: San Diego State 37, Bradley 23. FG%: San Diego State 44.4, Bradley 32.8. 3FG%: Bradley 33.3, San Diego State 25.0. FT%: San Diego State 79.3, Bradley 70.0. Officials: Gerry Pollard, Kelly Self, Randy Heimerman. Technicals: None.



# California 63 San Diego State 62 Dec. 9, 2017 • San Diego, Calif. Viejas Arena • Att.: 11,381

SAN DIEGO - San Diego State rallied from a 14-point second-half deficit, but let the game slip away in the final minutes, falling to California at home, 63-62.

The Aztecs trailed by their largest margin with 16:53 left in the second half (48-34) and found themselves down, 53-40, with 13:10 to go in the game. A methodical comeback by SDSU, one that saw it outscore the Golden Bears, 18-3, over an 8:43 span, gave the home side a 58-56 lead with 4:27 to play.

California, which led by five points at halftime, halted the Aztec run with a pair of free throws to level the score, but Matt Mitchell scored his fifth consecutive point to get SDSU back in front. Both teams missed three-pointers on their next possessions, leading to Malik Pope making one of two free throws.

With the Aztecs up, 61-58, Mitchell stole the ball from Justice Sueing and Jeremy Hemsley wound up being fouled, sending the junior to the line. Hemsley, however, made just one of two tries and eight seconds later, Don Coleman completed a three-point play with 42 seconds left.

A turnover by Mitchell with 11 seconds to go forced SDSU to foul and Juhwan Harris-Dyson made both attempts to put the visitors ahead by one. Then with just under eight seconds left, Devin Watson raced down the court, handed the ball off to Hemsley, who missed from the top of three-point arc as time expired.

Pope, who scored San Diego State's first 13 points of the game, finished with a game-high 20 points and a team-best eight rebounds. Mitchell had 13 points and a career-high six assists, and Hemsley contributed 13 points off the bench.

SDSU welcomed back Trey Kell to the starting lineup after he missed two games due to an ankle injury. The guard, however, sustained a quad injury in the first half was limited to just three second-half minutes.

Sueina\*

FG 3FG FT R F TP A TO B S MP

5-10 2-4 0-0 6 3 12 0 3 1 4 34

Lee*	3-4	0-0	0-0	3	5	6	2	2	1	1	25	
McNeill*	3-5	2-3	2-2	0	4	10	1	1	0	1	26	
Coleman*	6-15	0-1	7-9	7	4	19	5	4	0	3	40	
Hamilton*	0-1	0-0	0-0	0	1	0	1	1	0	0	12	
Harris-Dyson	1-1	0-0	2-2	2	0	4	0	0	0	0	9	
Okoroh	4-10	0-0	1-2	10	4	9	1	4	0	2	33	
Winston	0-1	0-1	0-0	0	0	0	0	0	0	0	6	
Anticevich	0-2	0-2	3-4	4	0	3	0	0	0	0	15	
Team				1				2				
Totals	22-49	4-111	5-19	33	21	63	10	17	2	11	200	
SDSU	FG	3FG	FT	R	F	TP	Α	TO	В	S	MP	
Mitchell*	5-8	3-6	0-0	3	4	13	6	1	0	2	35	
Mitchell*	5-8	3-6	0-0	3	4	13	6	1	0	2	35	
Mitchell* Pope*	5-8 7-11	3-6 1-2	0-0 5-6	3 8	4	13 20	6 1	1	0	2	35 36	
Mitchell* Pope* Rooks*	5-8 7-11 0-1	3-6 1-2 0-0	0-0 5-6 0-0	3 8 2	4 3 1	13 20 0	6 1 1	1 3 0	0 2 0	2 2 0	35 36 8	
Mitchell* Pope* Rooks* Watson*	5-8 7-11 0-1 0-6	3-6 1-2 0-0 0-6	0-0 5-6 0-0 2-2	3 8 2 4	4 3 1	13 20 0 2	6 1 1	1 3 0 3	0 2 0 0	2 2 0 1	35 36 8 31	
Mitchell* Pope* Rooks* Watson* Kell*	5-8 7-11 0-1 0-6 1-6	3-6 1-2 0-0 0-6 1-4	0-0 5-6 0-0 2-2 0-0	3 8 2 4 0	4 3 1 1	13 20 0 2 3	6 1 1 1 3	1 3 0 3 2	0 2 0 0	2 2 0 1	35 36 8 31 18	
Mitchell* Pope* Rooks* Watson* Kell* McDaniels	5-8 7-11 0-1 0-6 1-6 3-4	3-6 1-2 0-0 0-6 1-4 0-0	0-0 5-6 0-0 2-2 0-0 3-3	3 8 2 4 0 4	4 3 1 1 1 3	13 20 0 2 3 9	6 1 1 1 3	1 3 0 3 2 0	0 2 0 0 1	2 2 0 1 1 0	35 36 8 31 18 23	
Mitchell* Pope* Rooks* Watson* Kell* McDaniels Montana	5-8 7-11 0-1 0-6 1-6 3-4 1-7	3-6 1-2 0-0 0-6 1-4 0-0 0-6	0-0 5-6 0-0 2-2 0-0 3-3 0-0	3 8 2 4 0 4 3	4 3 1 1 1 3 3	13 20 0 2 3 9	6 1 1 3 1 0	1 3 0 3 2 0 0	0 2 0 0 1 0	2 0 1 1 0 0	35 36 8 31 18 23 20	
Mitchell* Pope* Rooks* Watson* Kell* McDaniels Montana Schakel	5-8 7-11 0-1 0-6 1-6 3-4 1-7	3-6 1-2 0-0 0-6 1-4 0-0 0-6 0-0	0-0 5-6 0-0 2-2 0-0 3-3 0-0 0-0	3 8 2 4 0 4 3 0	4 3 1 1 1 3 3 0	13 20 0 2 3 9 2 0	6 1 1 3 1 0 0	1 3 0 3 2 0 0	0 2 0 0 1 0 0	2 0 1 1 0 0	35 36 8 31 18 23 20 2	
Mitchell* Pope* Rooks* Watson* Kell* McDaniels Montana Schakel Narain	5-8 7-11 0-1 0-6 1-6 3-4 1-7 0-0	3-6 1-2 0-0 0-6 1-4 0-0 0-6 0-0	0-0 5-6 0-0 2-2 0-0 3-3 0-0 0-0	3 8 2 4 0 4 3 0 0	4 3 1 1 3 3 0	13 20 0 2 3 9 2 0 0	6 1 1 3 1 0 0	1 3 0 3 2 0 0 0	0 2 0 0 1 0 0 0	2 2 0 1 1 0 0 0 0	35 36 8 31 18 23 20 2	

Halftime: California 39, San Diego State 34. FG%: California 44.9, San Diego State 40.8. 3FG%: California 36.4, San Diego State 21.4. FT%: San Diego State 84.2, California 78.9. Officials: Chris Rastatter, Michael Irving, Keith Kimble. Technicals: None.



# Game 11

San Diego State 72
No. 12/15 Gonzaga 70
Dec. 21, 2017 + San Diego, Calif.
Vieias Arena + Att.: 12,414

SAN DIEGO - San Diego State returned to action after a 12-day lay-off and overwhelmed No. 12/15 Gonzaga early to post the 72-70 victory at Vieias Arena.

The Aztecs scored the game's first 11 points and never looked back in winning in wire-to-wire fashion. SDSU received three straight treys from Matt Mitchell, Devin Watson and Mitchell once again to move ahead, 9-0. Malik Pope capped the run with a jumper before the game was four minutes old.

The pace was rapid so much so that the first media timeout came with 11:27 left and the Aztecs up, 16-10. SDSU later pushed its lead to 22-10, before the Bulldogs closed the final eight minutes on a 13-3 run. At halftime, San Diego State found itself ahead, 25-23.

SDSU led by no more than four points for the first nine minutes of the second half and held onto a one-point lead on four different occasions. The Aztecs, however, had an answer in the form of a defensive stop or a basket.

San Diego State created some breathing room when Jeremy Hemsley hit one of his two three-pointers with just under 11 minutes to play. The bucket was a part of a 9-3 spurt that helped the Aztecs extend their lead to seven.

SDSU later led by eight, but withstood two more Gonzaga runs, both of which got the Bulldogs to within two points, once with 2:26 to go and the other with 1:36 left.

The latter was answered by Trey Kell, who did not get a full practice in during the 12-day break due to a thigh bruise. The senior scored four consecutive points and Mitchell added a pair of free throws to put the home side ahead, 68-60, with 37 seconds left.

Gonzaga made a trio of threes and a free throw to close out the game, but SDSU made four of its last five from the charity stripe to emerge with the win.

GU	FG	3FG	FT	R	F	TP	Α	TO	В	S	MP
Williams*	4-8	1-1	3-6	15	4	12	2	1	4	1	35
Tillie*	3-6	1-3	0-0	5	5	7	3	4	4	1	25
Melson*	3-12	1-5	1-2	6	5	8	3	2	0	1	34
Perkins*	1-7	1-6	2-4	1	5	5	7	6	0	0	37
Norvell, Jr.*	9-18	4-11	0-0	4	3	22	1	2	0	0	33
Wade	1-1	1-1	0-0	0	0	3	0	0	0	0	0+
Larsen	0-0	0-0	0-0	3	0	0	0	0	1	0	3
Hachimura	4-7	0-2	5-5	5	1	13	1	1	1	1	19
Jones	0-0	0-0	0-0	0	0	0	0	0	0	0	5
Kispert	0-0	0-0	0-0	1	0	0	0	0	0	1	9
Team				1							
Totals	25-59	9-291	1-17	41	23	70	17	16	10	5	200
SDSU	FG	3FG	FT	R	F	TP	A	TO	В	s	MP
SDSU Mitchell*	<b>FG</b> 4-12	<b>3FG</b> 3-8	<b>FT</b> 4-5	<b>R</b> 5	<b>F</b>	<b>TP</b>	<b>A</b> 2	<b>TO</b> 2	<b>B</b>	<b>S</b>	<u>MP</u> 36
								_	_	_	
Mitchell*	4-12	3-8	4-5	5	1	15	2	2	1	1	36
Mitchell* Pope*	4-12 4-10	3-8 1-3	4-5 0-0	5 6	1 2	15 9	2	2	1	1	36 21
Mitchell* Pope* Rooks*	4-12 4-10 1-1	3-8 1-3 0-0	4-5 0-0 0-0	5 6 3	1 2 3	15 9 2	2 1 0	2 2 0	1 0 0	1 1 0	36 21 13
Mitchell* Pope* Rooks* Watson*	4-12 4-10 1-1 3-12	3-8 1-3 0-0 1-4	4-5 0-0 0-0 3-3	5 6 3	1 2 3 0	15 9 2 10	2 1 0 3	2 2 0 1	1 0 0 0	1 1 0	36 21 13 28
Mitchell* Pope* Rooks* Watson* Hemsley*	4-12 4-10 1-1 3-12 2-5	3-8 1-3 0-0 1-4 2-3	4-5 0-0 0-0 3-3 0-0	5 6 3 1	1 2 3 0 2	15 9 2 10 6	2 1 0 3 3	2 2 0 1	1 0 0 0	1 1 0 1	36 21 13 28 25
Mitchell* Pope* Rooks* Watson* Hemsley* Kell	4-12 4-10 1-1 3-12 2-5 3-7	3-8 1-3 0-0 1-4 2-3 0-2	4-5 0-0 0-0 3-3 0-0 8-10	5 6 3 1 1 4	1 2 3 0 2 3	15 9 2 10 6 14	2 1 0 3 3 4	2 2 0 1 1 2	1 0 0 0 0	1 0 1 1 1	36 21 13 28 25 25
Mitchell* Pope* Rooks* Watson* Hemsley* Kell McDaniels	4-12 4-10 1-1 3-12 2-5 3-7 5-8	3-8 1-3 0-0 1-4 2-3 0-2 0-0	4-5 0-0 0-0 3-3 0-0 8-10 5-6	5 6 3 1 1 4 10	1 2 3 0 2 3 1	15 9 2 10 6 14 15	2 1 0 3 3 4 1	2 2 0 1 1 2 0	1 0 0 0 0 0	1 0 1 1 1 2	36 21 13 28 25 23 28
Mitchell* Pope* Rooks* Watson* Hemsley* Kell McDaniels Montana	4-12 4-10 1-1 3-12 2-5 3-7 5-8 0-4	3-8 1-3 0-0 1-4 2-3 0-2 0-0 0-2	4-5 0-0 0-0 3-3 0-0 8-10 5-6 1-2	5 6 3 1 1 4 10 3	1 2 3 0 2 3 1 4	15 9 2 10 6 14 15	2 1 0 3 3 4 1 0	2 2 0 1 1 2 0 0	1 0 0 0 0 0	1 0 1 1 1 2	36 21 13 28 25 23 28 18

Halftime: San Diego State 25, Gonzaga 23. FG%: Gonzaga 42.4, San Diego State 36.1. 3FG%: Gonzaga 31.0, San Diego State 30.4. FT%: San Diego State 80.8, Gonzaga 64.7. Officials: David Hall, Randy McCall, Eric Curry. Technicals: Gonzaga - Williams, San Diego State - Mitchell.



# Game 12

Wyoming 82
San Diego State 69
Dec. 27, 2017 + Laramie, Wyo.
Arena-Auditorium + Att.: 4,823

LARAMIE, Wyo. - San Diego State allowed Wyoming to shoot 55.2 percent from the field in the second half, including a 7-for-12 performance from three-point distance, which helped the Cowboys erase a three-point halftime deficit and turn it into an 82-69 home win

Wyoming received a huge performance from Hayden Dalton, who hurt the Aztecs nearly every time he touched the ball. The forward scored 36 points on 10-of-17 shooting and an 11-for-14 effort from the charity stripe to go with 15 rebounds, five assists, two blocked shots and one steal in 37 minutes. In the first half alone, he had 17 points and seven assists.

Despite the impressive showing by Dalton, the Aztecs managed to lead, 40-37, at halftime thanks to Malik Pope and a solid team defensive effort. Pope had 13 points and six rebounds at intermission, and the defense held the Cowboys to 36.7 percent shooting and a 5-for-17 performance from behind the arc. In fact, SDSU forced Wyoming into missing nine of its final 10 three-point shots to end the half.

Things, however, changed once play resumed. As cold as the Cowboys were to end the half, they were the opposite in the second period, hitting seven of their first 11 threes. SDSU, which led by five points with 17:03 left, all of sudden found itself down, 71-57, with 9:54 to play.

Wyoming later led by as many as 19 points before the final media timeout and ultimately settled for the 13-point victory.

Pope led SDSU with a season-high 21 points on a career-best 10 made field goals. Devin Watson added 13 points and Matt Mitchell for the third straight game made three treys en route to 11 points. Jalen McDaniels, meanwhile, pulled down a team-high 10 rebounds in his first career start.

SDSU	FG	3FG	FT	R	F	TP	Α	TO	В	S	MP
McDaniels*	3-6	0-0	0-0	10	4	6	1	1	0	1	27
Mitchell*	3-7	3-6	2-3	6	4	11	1	3	0	1	30
Pope*	10-22	0-4	1-3	9	1	21	0	3	1	1	35
Watson*	4-8	3-4	2-2	1	2	13	4	1	0	1	32
Kell*	2-9	0-1	3-4	6	1	7	1	3	0	2	36
Montana	0-3	0-3	0-0	2	3	0	0	1	0	0	11
Schakel	1-2	1-2	0-0	0	4	3	0	0	1	0	12
Gill-Caesar	2-4	2-4	0-1	2	2	6	0	2	0	0	14
Rooks	0-0	0-0	2-2	0	1	2	0	0	0	0	3
Team				4							
Totals	25-61	9-24	10-15	40	22	69	7	14	2	6	200
UW	FG	3FG	FT	R	F	TP	Α	TO	В	S	MP
Herndon*	3-7	1-4	1-2	6	2	8	1	1	0	1	36
Dalton*	10-17	5-9	11-14	15	2	36	5	3	2	1	37
James*	4-13	0-4	1-1	2	1	9	0	0	0	0	25
Kelley*	5-8	4-6	0-0	2	3	14	1	2	0	1	24
Maldonado*	2-5	0-0	2-2	6	2	6	4	1	0	1	30
Redding	0-0	0-0	1-2	1	2	1	1	1	0	0	16
Moemeka	0-0	0-0	0-0	1	0	0	0	0	0	0	4
Aka Gorski	2-8	2-6	0-0	1	1	6	2	1	0	0	21
Adams	1-1	0-0	0-1	0	0	2	0	1	0	0	4
Naughton	0-0	0-0	0-0	0	1	0	0	1	0	0	3
Team				- 1							

Halftime: San Diego State 40, Wyoming 37. FG%: Wyoming, 45.8, San Diego State 41.0. 3FG%: Wyoming 41.4, San Diego State 37.5. FT%: Wyoming 72.7, San Diego State 66.7. Officials: Verne Harris, Chris Rastatter, Kipp Kissinger. Technicals: San Diego State - Gill-Caesar, Wyoming - Dalton.

Totals

27-5912-2916-22 35 14 82 14 11 2 4 200



# San Diego State 79 Utah State 59

Dec. 30, 2017 ◆ San Diego, Calif. Viejas Arena ◆ Att.: 12,414

SAN DIEGO - Juniors Devin Watson (15) and Max Montana (14) paced four San Diego State players with at least 13 points as the Aztecs defeated Utah State for a 10th consecutive time, 79-59.

San Diego State never trailed in handing the Aggies their worst loss of the season and tied the largest margin of victory for the Aztecs in a regular-season game against Utah State.

The Aztecs had comfortable advantages in rebounds (36-27) and turnovers (10-19) in improving to 6-1 at home and 1-1 in Mountain West Conference play this season.

In the first half, the Aztecs used an aggressive defense to get Utah Sate out of its half court execution game. SDSU forced 13 first half miscues by the Aggies and enjoyed a 17-0 lead in points off of turnovers after 20 minutes.

Having built a 14-point halftime advantage, the Aztecs remained in complete control in the second half and did not have a lead of less than 10 points in the final 23 minutes of the contest.

Watson reached double figures for the second game in a row and the ninth time this season with 15 points.

Montana snapped out of an O-for-15 three-point field goal slump by connecting on three treys en route to 14 points.

Senior Malik Pope scored nine or more points for a fifth straight game, tallying 13 points and pulling down seven rebounds.

True freshman Jalen McDaniels continued his stellar play with 13 points and eight rebounds. He led the team on the galss for a third consecutive game and has averaged 8.8 boards in his last five contests.

FG 3FG

FT R F TP A TO B S MP

USU

000		0.0									
Taylor*	0-1	0-0	0-0	4	1	0	2	1	1	0	19
Brown Jr.*	2-5	0-2	0-0	1	5	4	0	1	0	1	19
McEwen*	5-14	3-8	2-2	7	-1	15	0	4	0	0	33
Merrill*	7-10	4-7	0-0	2	3	18	1	2	0	1	29
Brito*	0-1	0-1	0-0	1	-1	0	3	1	0	1	27
Isby	5-10	1-3	4-5	3	2	15	0	4	1	0	27
Ainge	0-1	0-0	0-0	0	0	0	0	0	0	0	4
Pearre	0-0	0-0	0-0	0	1	0	0	1	0	0	7
Dargenton	1-2	0-0	2-2	4	-1	4	4	4	3	0	22
Henson	1-4	1-3	0-0	3	4	3	0	1	1	0	12
Porter	0-0	0-0	0-0	0	0	0	0	0	0	0	1
Team				2							
Totals	21-48	9-24	8-9	27	19	59	10	19	6	3	200
SDSU	FG	3FG	FT	R	F	TP	Α	TO	В	S	MP
McDaniels*	3-6	0-0	7-8	8	1	13	1	1	1	0	26
Mitchell*	1-7	0-3	0-2	3	2	2	2	1	0	2	29
Pope*	5-11	0-1	3-4	7	1	13	2	3	0	2	27
Watson*	6-12	3-6	0-0	3	0	15	1	0	0	1	28
Kell*	3-6	1-2	0-0	3	1	7	2	1	0	1	30
Sohikish	0-0	0-0	0-0	0	0	0	0	0	0	0	1
Monatna	4-9	3-6	3-4	2	2	14	1	1	0	0	17
Schakel	1-5	0-3	0-0	2	0	2	0	0	0	0	11
Hemsley	4-5	1-2	0-0	0	2	9	4	2	0	1	21
Rooks	2-4	0-0	0-2	3	3	4	1	1	1	0	10
T											
Team				5							

Halftime: San Diego State 43, Utah State 29. FG%: San Diego State 44.6, Utah State 43.8. 3FG%: Utah State 37.5, San Diego State 34.8. FT%: Utah State 88.9, San Diego State 65.0. Officials: Mike Scyphers, Shawn Leigh, Rick O'Neill. Technicals: None.



# Game 14

# San Diego State 77 Colorado State 68

Jan. 2, 2018 ◆ Fort Collins, Colo. Moby Arena ◆ Att.: 3,020

FORT COLLINS, Colo. - San Diego State used timely baskets and hot shooting in the second half to pull away from home-standing Colorado State, 77-68, at Moby Arena.

The Aztecs shot 60.0 percent in the second half, including 60.0 percent from behind the three-point arc, to help aid 11 miscues in the final 20 minutes

The 11 turnovers led to SDSU giving away an eight-point lead and the Rams moved out front, 61-60, with 5:35 left. Jalen McDaniels, however, scored on a layup and Jordan Schakel knocked down a trey on the Aztecs' next possession to give the visitors a four-point lead.

Later, Trey Kell gave SDSU a five-point cushion with a jumper and then provided the Aztecs their next points, this time a threepointer to put San Diego State ahead, 71-66, with 1:14 to go.

CSU's last effort translated into a J.D. Paige bucket to bring the Rams to within three points with 58 seconds to play. Malik Pope, however, made a jump hook to extend the Aztecs' lead and Colorado State would get no closer.

McDaniels led San Diego State with a career-high 19 points and pulled down a game-high 10 rebounds. The redshirt freshman made 8-of-11 from the field and added two steals in 29 minutes.

Jeremy Hemlsey came off the bench to provide 13 points after he made all three of his three-point attempts. Kell and Devin Watson each scored 11 points and between the two of them, had nine of SDSU's 15 assists.

Paige led Colorado State with 22 points. Anthony Bonner added 13 points and Prentiss Nixon scored 11 for a Rams side that trailed at halftime, 34-31.

FT R F TP A TO B S MP

MCDulliels	0-11	0-0	3-4	10	J	17	U	U	U	L	L7
Mtichell*	2-6	1-2	4-4	6	3	9	3	2	0	1	26
Pope*	3-7	0-0	2-4	9	3	8	1	4	3	1	30
Watson*	4-6	2-4	1-1	2	2	11	5	4	0	2	26
Kell*	4-13	1-5	2-3	6	1	11	4	5	0	1	33
Montana	1-4	1-4	0-0	- 1	3	3	1	0	0	1	16
Schakel	1-3	1-2	0-0	5	1	3	0	0	0	0	15
Hemsley	5-8	3-3	0-2	1	0	13	1	1	0	0	19
Rooks	0-0	0-0	0-0	- 1	0	0	0	0	0	0	6
Team				4							
Totals	28-58	9-201	2-18	45	16	77	15	16	3	8	200
CSU	FG	3FG	FT	R	F	TP	Α	TO	В	S	MP
CSU Bob*	FG 2-2	3FG 1-1	<b>FT</b> 2-2	8 8	<b>F</b> 2	<u>TP</u> 7	4 4	<u>TO</u>	<b>B</b>	<u>S</u>	<u>MP</u> 23
									_	_	
Bob*	2-2	1-1	2-2	8	2	7	4	4	0	2	23
Bob* Carvacho*	2-2 2-3	1-1 0-0	2-2 2-4	8 7	2	7 6	4	4	0	2	23 28
Bob* Carvacho* Nixon*	2-2 2-3 4-17	1-1 0-0 1-5	2-2 2-4 2-2	8 7 4	2 5 4	7 6 11	4 3 0	4 0 1	0 2 1	3	23 28 32
Bob* Carvacho* Nixon* Bonner*	2-2 2-3 4-17 5-9	1-1 0-0 1-5 3-4	2-2 2-4 2-2 0-2	8 7 4 2	2 5 4 0	7 6 11 13	4 3 0 2	4 0 1	0 2 1 0	2 3 1 2	23 28 32 38
Bob* Carvacho* Nixon* Bonner* Paige*	2-2 2-3 4-17 5-9 9-18	1-1 0-0 1-5 3-4 3-7	2-2 2-4 2-2 0-2 1-3	8 7 4 2 1	2 5 4 0 3	7 6 11 13 22	4 3 0 2 1	4 0 1 1 3	0 2 1 0 0	2 3 1 2	23 28 32 38 35
Bob* Carvacho* Nixon* Bonner* Paige* Mitchell	2-2 2-3 4-17 5-9 9-18 0-1	1-1 0-0 1-5 3-4 3-7 0-0	2-2 2-4 2-2 0-2 1-3 2-2	8 7 4 2 1 2	2 5 4 0 3	7 6 11 13 22 2	4 3 0 2 1	4 0 1 1 3	0 2 1 0 0	2 3 1 2 1	23 28 32 38 35 13
Bob* Carvacho* Nixon* Bonner* Paige* Mitchell Jenkins	2-2 2-3 4-17 5-9 9-18 0-1 1-4	1-1 0-0 1-5 3-4 3-7 0-0 0-1	2-2 2-4 2-2 0-2 1-3 2-2 0-0	8 7 4 2 1 2 4	2 5 4 0 3 1	7 6 11 13 22 2 2	4 3 0 2 1 1 0	4 0 1 1 3 1 0	0 2 1 0 0 0	2 3 1 2 1 1 0	23 28 32 38 35 13
Bob* Carvacho* Nixon* Bonner* Paige* Mitchell Jenkins Berwick	2-2 2-3 4-17 5-9 9-18 0-1 1-4 0-0	1-1 0-0 1-5 3-4 3-7 0-0 0-1 0-0	2-2 2-4 2-2 0-2 1-3 2-2 0-0 0-0	8 7 4 2 1 2 4 0	2 5 4 0 3 1 0	7 6 11 13 22 2 2 2	4 3 0 2 1 1 0 0	4 0 1 1 3 1 0 0	0 2 1 0 0 0 0	2 3 1 2 1 1 0 0	23 28 32 38 35 13 12
Bob* Carvacho* Nixon* Bonner* Paige* Mitchell Jenkins Berwick James	2-2 2-3 4-17 5-9 9-18 0-1 1-4 0-0	1-1 0-0 1-5 3-4 3-7 0-0 0-1 0-0	2-2 2-4 2-2 0-2 1-3 2-2 0-0 0-0 1-2	8 7 4 2 1 2 4 0 3	2 5 4 0 3 1 0	7 6 11 13 22 2 2 2	4 3 0 2 1 1 0 0	4 0 1 1 3 1 0 0	0 2 1 0 0 0 0 0 0	2 3 1 2 1 1 0 0	23 28 32 38 35 13 12

Halftime: San Diego State 34, Colorado State 31. FG%: San Diego State 48.3, Colorado State 40.3. 3FG%: San Diego State 45.0, Colorado State 42.1. FT%: San Diego State 66.7, Colorado State 58.8. Officials: David Hall, John Higgins, Rick Randall. Technicals: San Diego State - Pope.



# Game 15

San Diego State 85 San José State 49

Jan. 9, 2018 ◆ San Diego, Calif. Viejas Arena ◆ Att.: 11,761

SAN DIEGO - San Diego State used a 16-2 second-half-opening run to break open what was a nine-point halftime lead to ultimately defeat visiting San José State, 85-49, at Viejas Arena.

The Aztecs' 16-2 outburst was a part of a larger 26-4 run that spanned the final 4:31 of the first half and the first 5:11 of the second period. The Spartans cut SDSU's lead to 22-21 only to have Jalen McDaniels make the second of three straight baskets to put the home side in front by one.

The McDaniels dunk sparked a 10-2 first-half-ending spurt that put San Diego State out in front, 32-23, at intermission. SJSU answered by scoring on its first possession once play resumed before succumbing to the Aztec full-court press and giving up 16 straight points, the last of which came on a Malik Pope trey. At this point, San Diego State enjoyed a 48-25 lead with 14:49 to go.

The Aztecs pushed their lead to as many as 40 twice down the stretch before settling for the 36-point win, which was their second-largest margin of victory in Mountain West history.

Pope led a balanced San Diego State attack with a game-hightying 17 points on 8-of-10 shooting. Max Montana hit a flurry of three-pointers late to also finish with 17 points. Junior classmate Devin Watson put up 15 points and six assists, and McDaniels chipped with 13 points, a team-high seven rebounds and a game-high four steals. Trey Kell, meanwhile, added a career-high-tying seven assists.

As a team, SDSU held the Spartans to just 30.8 percent from the field, which included a 1-for-11 performance from three-point range. Keith Fisher led SJSU with 14 points, but Ryan Welage, the team's leading scorer, had just eight points on 3-for-14 shooting.

SJSU	FG	3FG	FT	R	F	TP	Α	TO	В	S	MP
Fisher*	4-11	0-0	6-6	7	3	14	1	2	0	1	32
Welage*	3-14	0-3	2-2	8	0	8	1	0	1	0	35
Chastain*	2-4	1-1	1-2	6	1	6	0	2	0	1	26
Nichols*	0-5	0-2	2-2	3	2	2	0	3	0	0	13
Baumann*	0-3	0-2	2-3	1	0	2	0	1	0	0	18
Carlisle	1-2	0-0	0-0	1	0	2	0	1	0	2	- 11
Simmons	0-0	0-0	0-0	0	2	0	0	2	0	0	9
Barry	1-3	0-0	0-1	3	0	2	0	0	0	0	12
James	0-0	0-0	0-0	1	1	0	1	1	0	1	13
Mitchell	1-2	0-1	1-2	0	0	3	0	1	0	0	10
Hillsman	4-8	0-2	2-5	3	3	10	-1	3	0	1	21
Team				2				2			
Totals	16-52	1-111	6-23	35	12	49	4	18	1	6	200
SDSU	FG	3FG	FT	R	F	TP	Α	TO	В	S	MP
McDaniels*	<b>FG</b> 6-8	<b>3FG</b> 0-2	<b>FT</b> 1-2	<b>R</b> 7	<b>F</b> 2	<b>TP</b>	<b>A</b>	<b>TO</b>	<b>B</b>	<b>S</b>	MP 23
McDaniels*	6-8	0-2	1-2	7	2	13	1	0	2	4	23
McDaniels* Mitchell* Pope* Watson*	6-8 3-9	0-2 1-6	1-2 0-0	7 4 4 4	2 5	13 7	1 2	0 2	2	4 1	23 26
McDaniels* Mitchell* Pope*	6-8 3-9 8-10	0-2 1-6 1-1	1-2 0-0 0-0	7 4 4	2 5 0	13 7 17	1 2 1	0 2 1	2 0 2	4 1 0	23 26 28
McDaniels* Mitchell* Pope* Watson*	6-8 3-9 8-10 6-9	0-2 1-6 1-1 0-2	1-2 0-0 0-0 3-3	7 4 4 4	2 5 0 3	13 7 17 15	1 2 1 6	0 2 1 2	2 0 2 0	4 1 0 0	23 26 28 23
McDaniels* Mitchell* Pope* Watson* Kell*	6-8 3-9 8-10 6-9 2-4	0-2 1-6 1-1 0-2 1-2	1-2 0-0 0-0 3-3 0-0	7 4 4 4 5	2 5 0 3 0	13 7 17 15 5	1 2 1 6 7	0 2 1 2 1	2 0 2 0 1	4 1 0 0	23 26 28 23 29
McDaniels* Mitchell* Pope* Watson* Kell* Sohikish	6-8 3-9 8-10 6-9 2-4 1-1	0-2 1-6 1-1 0-2 1-2 0-0	1-2 0-0 0-0 3-3 0-0 0-0	7 4 4 4 5 0	2 5 0 3 0	13 7 17 15 5 2	1 2 1 6 7 0	0 2 1 2 1 0	2 0 2 0 1	4 1 0 0 0	23 26 28 23 29 2
McDaniels* Mitchell* Pope* Watson* Kell* Sohikish Montana	6-8 3-9 8-10 6-9 2-4 1-1 6-10	0-2 1-6 1-1 0-2 1-2 0-0 3-7	1-2 0-0 0-0 3-3 0-0 0-0 2-2	7 4 4 4 5 0 4	2 5 0 3 0 1	13 7 17 15 5 2 17	1 2 1 6 7 0	0 2 1 2 1 0	2 0 2 0 1 0	4 1 0 0 0 1	23 26 28 23 29 2 16
McDaniels* Mitchell* Pope* Watson* Kell* Sohikish Montana Schakel	6-8 3-9 8-10 6-9 2-4 1-1 6-10 2-7	0-2 1-6 1-1 0-2 1-2 0-0 3-7 2-4	1-2 0-0 0-0 3-3 0-0 0-0 2-2 0-0	7 4 4 4 5 0 4 5	2 5 0 3 0 1 0 4	13 7 17 15 5 2 17 6	1 2 1 6 7 0 1 2	0 2 1 2 1 0 0	2 0 2 0 1 0 0	4 1 0 0 0 1 0 2	23 26 28 23 29 2 16 19
McDaniels* Mitchell* Pope* Watson* Kell* Sohikish Montana Schakel Narain	6-8 3-9 8-10 6-9 2-4 1-1 6-10 2-7 0-0	0-2 1-6 1-1 0-2 1-2 0-0 3-7 2-4 0-0	1-2 0-0 0-0 3-3 0-0 0-0 2-2 0-0	7 4 4 5 0 4 5	2 5 0 3 0 1 0 4 2	13 7 17 15 5 2 17 6 0	1 2 1 6 7 0 1 2	0 2 1 2 1 0 0	2 0 2 0 1 0 0 0	4 1 0 0 0 1 0 2	23 26 28 23 29 2 16 19 4
McDaniels* Mitchell* Pope* Watson* Kell* Sohikish Montana Schakel Narain Hemsley	6-8 3-9 8-10 6-9 2-4 1-1 6-10 2-7 0-0	0-2 1-6 1-1 0-2 1-2 0-0 3-7 2-4 0-0 0-3	1-2 0-0 0-0 3-3 0-0 0-0 2-2 0-0 0-0	7 4 4 5 0 4 5 0	2 5 0 3 0 1 0 4 2 2	13 7 17 15 5 2 17 6 0	1 2 1 6 7 0 1 2 0 5	0 2 1 2 1 0 0 1 1	2 0 2 0 1 0 0 0 0	4 1 0 0 0 1 0 2 0	23 26 28 23 29 2 16 19 4

Halftime: San Diego State 32, San José State 23. FG%: San Diego State 53.0, San José State 30.8. 3FG%: San Diego State 29.6, San José State 9.1. FT%: San Diego State 77.8, San José State 69.6. Officials: Verne Harris, Randy McCall, Tony Padilla. Technicals: San José State - Fisher.



# Boise State 83 San Diego State 80 Jan. 13, 2018 + Boise, Idaho Taco Bell Arena + Att.: 10,874

BOISE, Idaho - SDSU overcame an 11-point first-half deficit and nearly overcame 44 points from Boise State's Chandler Hutchison in what turned out to be an 83-80 road loss to the Broncos.

Hutchison scored Boise State's first 16 points to carry the home team to a 16-9 lead with under 11 minutes to play in the first period. The Broncos' lead swelled to 11 with 6:37 left after a Zach Haney three-pointer and once again with 4:11 to go before half-time after a Chris Sengfelder triple.

The Aztecs, however, cut their deficit to six points by halftime after Max Montana nailed a trey and Matt Mitchell hit a lay-up in the final minute.

SDSU used that momentum once play resumed and scored six straight points, including four off Malik Pope dunks, to level the score at 40 apiece. Boise State moved out in front again, leading by six points with 10:44 to go, but San Diego State used a 9-0 run to take a 64-61 lead.

It was a see-saw battle down the stretch with SDSU tying the score, 77-77, with 2:11 to play after a Mitchell bucket. With just over a minute remaining, the Broncos led by four only to have Pope slash the deficit in half with 59 seconds to go.

San Diego State forced a turnover on Boise State's next possession and Jalen McDaniels made one of two free throws to help the Aztecs get to within one point. Mitchell, however, made a play on the ball in the inbounds play, but the officials ruled it an intentional foul, sending Hutchison to the free throw line where he made both attempts and giving the ball back to the Broncos.

Down by three points with 15 seconds left, SDSU fouled Hutchison, who this time missed the front end of a 1-and-1 situation.

Then with 12 seconds left, both Devin Watson and Mitchell missed game-tying threes to send the Aztecs home with the loss.

Wason led the team with 19 points and eight assists. Pope has 18 points and nine rebounds. McDaniels added 16 points.

SDSU	FG	3FG	FT	R	F	TP	Α	TO	В	S	MP
McDaniels*	6-8	0-0	4-5	5	3	16	1	0	1	2	34
Mitchell*	6-11	0-4	1-1	4	4	13	0	0	0	1	28
Pope*	8-11	0-0	2-2	9	4	18	2	3	0	0	35
Watson*	6-13	4-8	3-4	4	0	19	8	3	0	0	38
Kell*	2-14	1-6	0-0	3	1	5	4	2	1	2	29
Montana	1-4	1-2	0-0	0	2	3	0	0	0	0	10
Schakel	2-3	2-2	0-0	0	2	6	0	0	0	0	14
Hemsley	0-1	0-1	0-0	1	1	0	0	0	0	0	12
Team				2							
Totals	31-65	8-231	0-12	28	17	80	15	8	2	5	200
BSU	FG	3FG	FT	R	F	TP	Α	TO	В	S	MP
BSU Haney*	<b>FG</b> 3-4	<b>3FG</b>	<b>FT</b> 0-1	<b>R</b> 7	<b>F</b> 2	<b>TP</b> 7	<b>A</b>	<b>TO</b> 2	<b>B</b>	<b>S</b>	<b>MP</b> 29
									_		_
Haney*	3-4	1-1	0-1	7	2	7	0	2	0	3	29
Haney* Sengfelder*	3-4 2-4	1-1 2-4	0-1 0-0	7 5	2	7 6	0	2	0	3	29 26
Haney* Sengfelder* Williams*	3-4 2-4 5-8	1-1 2-4 2-4	0-1 0-0 4-4	7 5 2	2 0 2	7 6 16	0 3 0	2 2 2	0 0	3 1 0	29 26 32
Haney* Sengfelder* Williams* Jessup*	3-4 2-4 5-8 3-9	1-1 2-4 2-4 2-7	0-1 0-0 4-4 2-2	7 5 2 1	2 0 2 4	7 6 16 10	0 3 0 2	2 2 2 3	0 0 0 1	3 1 0 0	29 26 32 35
Haney* Sengfelder* Williams* Jessup* Hutchison*	3-4 2-4 5-8 3-9 15-21	1-1 2-4 2-4 2-7 7-10	0-1 0-0 4-4 2-2 7-9	7 5 2 1 8	2 0 2 4 2	7 6 16 10 44	0 3 0 2	2 2 2 3 2	0 0 0 1	3 1 0 0	29 26 32 35 35
Haney* Sengfelder* Williams* Jessup* Hutchison* Dickinson	3-4 2-4 5-8 3-9 15-21 0-2	1-1 2-4 2-4 2-7 7-10 0-1	0-1 0-0 4-4 2-2 7-9 0-0	7 5 2 1 8 0	2 0 2 4 2 0	7 6 16 10 44 0	0 3 0 2 1 2	2 2 2 3 2 1	0 0 0 1 0	3 1 0 0 0	29 26 32 35 35 12
Haney* Sengfelder* Williams* Jessup* Hutchison* Dickinson Jorch	3-4 2-4 5-8 3-9 15-21 0-2 0-0	1-1 2-4 2-4 2-7 7-10 0-1 0-0	0-1 0-0 4-4 2-2 7-9 0-0 0-0	7 5 2 1 8 0	2 0 2 4 2 0 2	7 6 16 10 44 0	0 3 0 2 1 2	2 2 2 3 2 1	0 0 0 1 0 0	3 1 0 0 0 0	29 26 32 35 35 12 5

Halftime: Boise State 40, San Diego State 34. FG%: Boise State 54.9, San Diego State 47.7. 3FG%: Boise State 50.0, San Diego State 34.8. FT%: San Diego State 83.3, Boise State 81.3. Officials: Larry Spaulding, Gregory Nixon, Brent Meaux. Technicals: None.



# Game 17

# Fresno State 77 San Diego State 73 Jan. 17, 2018 • San Diego, Calif. Vieias Arena • Att.: 11,358

SAN DIEGO - SDSU missed 12 free throws and let a 10-point second-half lead slip away in a 77-73 home loss to Fresno State.

The first half was a hotly contested battle with the entire 20 minutes featuring a score that was no bigger than a two-possession contest. The Aztecs, however, ended the first half on a 7-0 run to take a 40-36 lead.

When the game resumed, SDSU came out firing on all cylinders thanks to Matt Mitchell's hot hand. First, the freshman made two free throws to open the half and went on to make back-to-back jumpers to help keep the Aztecs' lead at four.

Mitchell's final basket helped spur an 8-0 run to move SDSU out in front, 52-42, with 15:46 to go. Fresno State briefly halted the Aztecs with a Nate Grimes lay-up, but Devin Watson converted a pair of free throws to get SDSU's lead back to 10.

The Bulldogs stayed within striking distance, ultimately taking a 63-62 lead with 6:49 left. Just over 90 seconds later, Mitchell cashed in on a three-point play to put the Aztecs up, 68-65. Fresno State, however, leveled the score on a Sam Bittner triple and took a four-point lead thanks to four Ray Bowles free throws.

Trey Kell (three-pointer) and Jalen McDaniels (two free throws) helped the Aztecs get back to within one in the final 1:21, but each time Jaron Hopkins extended the Bulldogs' lead, once on a jumper and the other time on a free throw.

SDSU had a chance to tie the game with 30 seconds left, but Watson's lay-up attempt was blocked by Grimes and Deshon Taylor made two free throws to provide the final margin.

McDaniels led the Aztecs with 14 points and 13 rebounds. Kell finished with 14 points and Mitchell added 13.

Grimes, meanwhile, had 15 points, 10 rebounds and four blocked shots for Fresno State. Deshon Taylor poured in a gamehigh 22 points.

FS	FG	3FG	FT	R	F	TP	Α	TO	В	S	MP
Williams*	5-10	0-0	1-2	2	4	11	3	2	0	0	30
Bittner*	2-3	1-2	1-1	-1	3	6	1	3	0	0	17
Hopkins*	2-6	0-0	2-4	7	2	6	3	3	0	3	34
Taylor, D.*	7-14	2-4	6-6	5	3	22	3	1	0	0	37
Bowles*	3-11	1-3	6-6	1	4	13	2	0	0	0	32
McWilliams	0-0	0-0	1-2	0	0	1	0	0	0	0	2
Taylor, J.	1-4	1-4	0-0	2	2	3	2	0	0	0	19
Grimes	7-7	0-0	1-1	10	4	15	1	0	4	0	24
Carter II	0-1	0-0	0-0	1	2	0	0	0	0	0	5
Team				0							
Totals	27-56	5-131	8-22	29	24	77	15	9	4	3	200
<u>SDSU</u>	FG	3FG	FT	R	F	TP	Α	TO	В	S	MP
McDaniels*	4-7	0-0	6-8	13	2	14	1	2	2	2	36
Mitchell*	5-9	0-1	3-4	2	4	13	2	1	0	1	29
Pope*	4-5	1-1	1-1	2	3	10	0	1	0	0	18
Watson*	2-8	0-1	7-8	- 1	4	11	3	4	0	0	31
Kell*	4-10	2-3	4-8	2	2	14	5	0	0	2	35
Schakel	0-2	0-1	0-0	1	2	0	0	0	0	0	9
Narain	2-2	0-0	2-3	- 1	1	6	0	0	1	0	12
Hemsley	1-3	0-2	1-2	- 1	2	3	-1	2	0	0	22
Rooks	1-1	0-0	0-2	2	0	2	0	0	0	1	8
T				4							
Team				4							

Halftime: San Diego State 40, Fresno State 36. FG%: San Diego State 48.9, Fresno State 48.2. 3FG%: Fresno State 38.5, San Diego State 33.3. FT%: Fresno State 81.8, San Diego State 66.7. Officials: Dick Cartmell, Michael Irving, D.G. Nelson. Technicals: None.



# Game 18

New Mexico 79
San Diego State 75
Jan. 20, 2018 • Albuquerque, N.M.
Dreamstyle Arena • Att.: 11,418

ALBUQUERQUE, N.M. - San Diego State for the second straight game let a 10-point second-half lead evaporate as New Mexico clawed back to win at home, 79-75.

The Aztecs led by as many as 13 points in the first half thanks to a 7-1 run that started with a Malik Pope jumper with 6:16 left in the first half. He later went on to convert a three-point play before Max Montana capped the run with basket of his own.

New Mexico ended the spurt with a lay-up by Makuach Maluach, but Nolan Narain made two free throws to push SDSU's lead back to 13 with 4:09 left in the first half.

The Aztecs led by 13 twice more down the stretch, the last of which came on a Montana trey with 1:51 left. By the time the half-time horn went off, SDSU led, 48-38.

New Mexico closed to within four points with 12:35 left in the second half, but Jordan Schakel silenced the crowd with one of his two three-pointers. Not a minute later, the Lobos cut their deficit to three only to have Matt Mitchell follow Schakel with a three of his own to put SDSU ahead, 63-57.

New Mexico launched 29 threes, making 13, and used it to stay close to the Aztecs. After Mitchell's three, the Lobos surrounded two Pope free throws with treys to get to within two.

With the clock showing 2:59, Antino Jackson connected on a three-pointer that gave New Mexico a 75-73 lead. Devin Watson connected with Pope on an alley-oop to level the score, but Jackson answered with a jumper with 22 seconds left to propel the Lobos to a two-point advantage.

Watson then brought the ball up and missed his jumper with three seconds to go. Joe Furstinger provided the final margin with a pair of free throws to put the game out of reach.

Pope and Watson led SDSU with 16 points. Jalen McDaniels added 13 for a team that made 13-of-15 from the free-throw line.

SDSU	FG	3FG	FT	R	F	TP	Α	TO	В	S	MP
McDaniels*	6-7	0-0	1-1	7	4	13	0	1	0	0	27
Mitchell*	3-5	1-3	0-0	2	4	7	1	3	0	0	21
Pope*	5-15	0-1	6-7	8	1	16	0	1	4	0	31
Watson*	5-10	2-3	4-5	3	3	16	7	3	0	1	33
Kell*	2-8	1-4	0-0	6	1	5	2	3	0	1	30
Montana	3-8	2-5	0-0	6	2	8	3	0	1	0	20
Schakel	2-4	2-4	0-0	- 1	5	6	0	0	1	1	18
Narain	0-0	0-0	2-2	1	2	2	0	0	0	0	2
Hemsley	1-4	0-1	0-0	2	2	2	0	1	0	0	16
Rooks	0-0	0-0	0-0	0	1	0	0	0	0	0	2
Team				4							
Totals	27-61	8-21	13-15	40	25	75	13	12	6	3	200
UNM	FG	3FG	FT	R	F	TP	A	TO	В	s	MP
UNM Furstinger*	<b>FG</b> 3-6	<b>3FG</b> 0-0	<b>FT</b> 6-9	<b>R</b>	<b>F</b>	<b>TP</b> 12	<b>A</b>	<b>TO</b>	<b>B</b>	<b>S</b>	<b>MP</b> 34
									_	_	
Furstinger*	3-6	0-0	6-9	10	4	12	3	1	1	1	34
Furstinger* Simmons*	3-6 0-2	0-0 0-0	6-9 0-1	10 5	4	12 0	3	1	1	1	34 17
Furstinger* Simmons* Pinchuk*	3-6 0-2 0-0	0-0 0-0 0-0	6-9 0-1 1-2	10 5 2	4 2 0	12 0 1	3 0 0	1 0 2	1 0 1	1 1 0	34 17 17
Furstinger* Simmons* Pinchuk* Jackson*	3-6 0-2 0-0 8-12	0-0 0-0 0-0 6-10	6-9 0-1 1-2 2-2	10 5 2 1	4 2 0 2	12 0 1 24	3 0 0 6	1 0 2 0	1 0 1 0	1 1 0	34 17 17 28
Furstinger* Simmons* Pinchuk* Jackson* Mathis*	3-6 0-2 0-0 8-12 7-12	0-0 0-0 0-0 6-10 4-7	6-9 0-1 1-2 2-2 3-3	10 5 2 1 5	4 2 0 2 3	12 0 1 24 21	3 0 0 6 0	1 0 2 0 0	1 0 1 0 0	1 1 0 1	34 17 17 28 34
Furstinger* Simmons* Pinchuk* Jackson* Mathis* McNeal	3-6 0-2 0-0 8-12 7-12 2-6	0-0 0-0 0-0 6-10 4-7 2-3	6-9 0-1 1-2 2-2 3-3 0-1	10 5 2 1 5	4 2 0 2 3 3	12 0 1 24 21 6	3 0 0 6 0 3	1 0 2 0 0	1 0 1 0 0	1 0 1 1 0	34 17 17 28 34 17
Furstinger* Simmons* Pinchuk* Jackson* Mathis* McNeal Mondragon	3-6 0-2 0-0 8-12 7-12 2-6 0-0	0-0 0-0 0-0 6-10 4-7 2-3 0-0	6-9 0-1 1-2 2-2 3-3 0-1 0-0	10 5 2 1 5 1	4 2 0 2 3 3 0	12 0 1 24 21 6 0	3 0 0 6 0 3	1 0 2 0 0 1	1 0 1 0 0 0	1 0 1 1 0 0	34 17 17 28 34 17
Furstinger* Simmons* Pinchuk* Jackson* Mathis* McNeal Mondragon Maluach	3-6 0-2 0-0 8-12 7-12 2-6 0-0 4-13	0-0 0-0 0-0 6-10 4-7 2-3 0-0	6-9 0-1 1-2 2-2 3-3 0-1 0-0 6-7	10 5 2 1 5 1 0	4 2 0 2 3 3 0 2	12 0 1 24 21 6 0 15	3 0 0 6 0 3 0	1 0 2 0 0 1 0	1 0 1 0 0 0 0	1 0 1 1 0 0	34 17 17 28 34 17 1 27

Halftime: San Diego State 48, New Mexico 38. FG%: San Diego State 44.3, New Mexico 41.4. 3FG%: New Mexico 44.8, San Diego State 38.1. FT%: San Diego State 86.7, New Mexico 72.0. Officials: Chris Rastatter, Bob Staffen, Bill Vinovich. Technicals: None.



# San Diego State 97 Colorado State 78

Jan. 24, 2018 ◆ San Diego, Calif. Viejas Arena ◆ Att.: 11,144

SAN DIEGO - San Diego State had seven players reach double figures in scoring and collectively shot 55.6 percent from the field to help it beat Colorado State in wire-to-wire fashion, 97-78.

Max Montana tied his career high with five three-pointers as he finished with a team-best 20 points. Trey Kell battled pneumonia to score 17 points, Matt Mitchell had 15, Jalen McDaniels and Devin Watson each turned in 11, and Malik Pope added 10.

The score was tied at 14 in the early going before Montana made a pair of threes to spark a 14-2 run to put the Aztecs up, 28-16, with 7:48 left in the first half.

The Rams managed to cut their deficit to five points with 3:16 remaining in the period, but SDSU closed the half by outscoring the visitors, 11-2, to take a 47-33 lead at halftime.

Both teams traded points in the opening minutes of the second half, but the Aztecs surrounded the first media timeout with an 8-0 run to push their lead to 20 points. Then, in about 80 seconds, SDSU watched its lead balloon to 27 points after a Watson trey.

Colorado State would not get closer than 20 points the rest of the way. In fact, the three times the Rams closed to within 20, San Diego State had an answer on its next possession.

The Rams, who were without the services of their top scorer (Prentiss Nixon), were led by Anthony Bonner's 22 points and Nico Carvacho's 14 points and 12 rebounds.

San Diego State's 97 points represented a season high and the second-most scored in a Mountain West game in school history. The Aztecs had 25 assists on 35 baskets, marking the second time this season they set a school record for most assists in an MW game. SDSU also connected on 13 three-pointers for the second time this season, which was also the second most in a Mountain West game for any Aztec team in the 19-year history of the league.

CSU	FG	3FG	FT	R	F	TP	Α	TO	В	S	MP
Bob*	1-4	0-1	4-4	3	1	6	3	3	1	2	23
James*	2-3	0-1	0-0	1	4	4	0	3	0	0	14
Carvacho*	6-10	2-2	0-2	12	4	14	3	3	0	0	35
Bonner*	7-10	4-6	4-4	2	3	22	1	3	0	0	28
Paige*	2-13	1-4	0-0	2	0	5	3	1	1	4	29
Mitchell	4-9	0-4	1-1	4	2	9	4	2	0	1	33
Jenkins	2-5	1-3	0-0	1	1	5	1	0	0	0	17
Ryan	5-6	3-4	0-0	4	5	13	1	1	0	0	21
Team				2	1						
Totals	29-601	1-25	9-11	31	21	78	16	16	2	7	200
SDSU	FG	3FG	FT	R	F	TP	Α	TO	В	S	MP
McDaniels*	3-4	0-1	5-5	6	0	11	3	2	0	3	23
Mitchell*	6-8	3-4	0-0	2	0	15	4	2	0	1	30
Pope*	4-5	0-1	2-2	0	1	10	1	1	0	1	27
Watson*	4-8	2-3	1-4	3	2	11	6	1	0	0	25
Kell*	6-12	2-5	3-4	2	1	17	5	0	0	2	26
Sohikish	0-2	0-2	0-0	0	0	0	-1	0	0	0	3
Montana	6-11	5-9	3-4	4	2	20	0	0	0	0	22
Schakel	0-3	0-2	0-2	3	4	0	2	0	0	1	15
Narain	1-2	0-1	0-0	0	1	2	0	0	0	0	4
Hemsley	5-6	1-2	0-0	2	1	11	3	3	0	1	21
Rooks	0-2	0-0	0-0	2	0	0	0	0	0	0	4
Team				4							
Totals	35-631	3-30	14-21	28	12	97	25	9	0	9	200

Halftime: San Diego State 47, Colorado State 33. FG%: San Diego State 55.6, Colorado State 48.3. 3FG%: Colorado State 44.0, San Diego State 43.3. FT%: Colorado State 81.8, San Diego State 66.7. Officials: David Hall, John Higgins, Eric Curry. Technicals: Colorado State - Team.

# SAN DIEGO STATE SCHEDULE/RESULTS

Record: 12-7 (Home: 8-2, Away: 2-4, Neutral: 2-1) Mountain West: 4-4 (Home: 3-1, Away: 1-3)

	SDSU							San I	Diego State High		
Date	NR	Opponent	SDSU R	esult	W-L	Record	MW	Scorer	Rebounder	Assists	Attendance
Nov. 10		SAN DIEGO CHRISTIAN	W	91-52	W1	1-0		Pope - 20	Mitchell - 8	Hemsley - 6	11,285
Nov. 14		at Arizona State	L	68-90	L1	1-1		Kell - 16	Kell - 10	Watson - 9	6,640
Nov. 17		MCNEESE	W	83-52	W1	2-1		Watson - 20	Pope - 9	Watson - 8	10,702
Nov. 20		EASTERN ILLINOIS	W	94-63	W2	3-1		Mitchell - 31	Pope - 11	Kell - 7	9,821
Nov. 23		vs. Sacramento State#	W	89-52	W3	4-1		Watson - 12	McDaniels - 13	Hemsley - 3	2,131
Nov. 24		vs. [/rv] Georgia#	W	75-68	W4	5-1		Watson - 16	Kell - 9	Kell - 5	2,513
Nov. 26		vs. Washington State#	L	86-93	L1	5-2		Watson - 23	Mitchell - 9	Watson - 6	1,733
Nov. 30		at San Diego	W	66-57	W1	6-2		Watson - 26	Pope - 9	Pope, Rooks - 2	4,536
Dec. 3		BRADLEY	W	75-52	W2	7-2		McDaniels - 14	McDaniels - 12	Hemsley - 5	11,102
Dec. 9	/rv	CALIFORNIA	L	62-63	Ll	7-3		Pope - 20	Pope - 8	Mitchell - 6	11,381
Dec. 21		[12/15] GONZAGA	W	72-70	W1	8-3		McDaniels, Mitchell - 15	McDaniels - 10	Kell - 4	12,414 (c)
Dec. 27		at Wyoming*	L	69-82	L1	8-4	0-1	Pope - 21	McDaniels - 10	Watson - 4	4,823
Dec. 30		UTAH STATE*	W	79-59	W1	9-4	1-1	Watson - 15	McDaniels - 8	Hemsley - 4	12,414 (c)
Jan. 2		at Colorado State*	W	77-68	W2	10-4	2-1	McDaniels - 19	McDaniels - 10	Watson - 5	3,020
Jan. 9		SAN JOSÉ STATE*	W	85-49	W3	11-4	3-1	Montana, Pope - 17	McDaniels - 7	Kell - 7	11,761
Jan. 13		at [/rv] Boise State*	L	80-83	L1	11-5	3-2	Watson - 19	Pope - 9	Watson - 8	10,874 (c)
Jan. 17		FRESNO STATE*	L	73-77	L2	11-6	3-3	Kell, McDaniels - 14	McDaniels - 13	Kell - 5	11,358
Jan. 20		at New Mexico* (:22)	L	75-79	L3	11-7	3-4	Pope, Watson - 14	Pope - 8	Watson - 7	11,418
Jan. 24		COLORADO STATE*	W	97-78	W1	12-7	4-4	Montana - 20	McDaniels - 6	Watson - 6	11,144
<u>Jan. 27</u>		at UNLV*									
Feb. 3		AIR FORCE*									
Feb. 6		at Fresno State*									
Feb. 10		at Nevada*									
Feb. 14		WYOMING*									
Feb. 17		UNLV*									
Feb. 21		at Air Force*									
Feb. 24		at San José State*									
Feb. 27		BOISE STATE*									
March 3		NEVADA*									

Caps denotes home game. # - Wooden Legacy (Titan Gym; Fullerton, Calif.). \* — Mountain West Game. ` - Mountain West Men's Basketball Championship (Thomas & Mack Center; Las Vegas, Nevada). c - Capacity crowd. SDSU NR - San Diego State national ranking (Associated Press and USA Today coaches polls at game time). Time to the right of opponent name indicates time remaining on a game-winning shot.

# **Record/Attendance Summary**

	G	W-L	Total	Average	High
Home	10	8-2	113,382	11,338	12,414 - two times
Mountain West	4	3-1	46,677	11,669	12,414 vs. Utah State (Dec. 30)
Away	6	2-4	41,311	6,885	11,418 at New Mexico (Jan. 20)
Mountain West	4	1-3	30,135	7,534	11,418 at New Mexico (Jan. 20)
Neutral	3	2-1	6,377	2,126	2,513 vs. Georgia (Nov. 24)
Total	19	12-7	161,070	8,477	12,414 - two times
Mountain West	8	4-4	76,812	9,602	12,414 vs. Utah State (Dec. 30)

# Win/Loss Margin

	1	2	3	4	5	6	7	9	10	-11	12	13	14	15	16	19	20	22	23	31	36	37	39	=<3	=<5	=<10	
Win		1					1	2								1	1		1	2	1	1	1	1	1	4	
Loss	1		1	2			1					1						1						3	4	5	

# **SEASON STATS**

Record: 12-7 (Home: 8-2, Away: 2-4, Neutral: 2-1)

							TOTAL			3-PTS	5					REBO	UNDS	;								
No.	Player	GP	GS	Min	Avg	FG	FGA	Pct	3FG	FGA	Pct	FT	FTA	Pct	Off	Def	Tot	Avg	PF	FO	Α	TO	Blk	Stl	Pts	Avg
00	WATSON, Devin	19	19	578	30.4	83	194	.428	27	76	.355	62	76	.816	8	45	53	2.8	29	0	81	39	0	22	255	13.4
21	POPE, Malik	19	19	486	25.6	101	186	.543	10	25	.400	36	52	.692	35	89	124	6.5	34	0	18	36	22	16	248	13.1
11	MITCHELL, Matt	19	18	505	26.6	65	151	.430	29	84	.345	42	53	.792	14	66	80	4.2	49	2	35	40	2	19	201	10.6
03	KELL, Trey	17	16	481	28.3	62	164	.378	21	60	.350	38	54	.704	14	55	69	4.1	22	0	60	30	5	18	183	10.8
05	MCDANIELS, Jalen	19	8	434	22.8	63	104	.606	1	10	.100	47	60	.783	38	90	128	6.7	37	0	14	14	10	18	174	9.2
42	HEMSLEY, Jeremy	18	4	385	21.4	45	108	.417	11	42	.262	30	45	.667	5	28	33	1.8	28	0	46	30	2	11	131	7.3
10	MONTANA, Max	12	0	194	16.2	29	76	.382	20	57	.351	14	18	.778	6	25	31	2.6	24	0	7	5	1	5	92	7.7
20	SCHAKEL, Jordan	19	0	278	14.6	21	62	.339	16	45	.356	5	8	.625	13	31	44	2.3	39	1	10	6	3	8	63	3.3
24	NARAIN, Nolan	14	0	156	11.1	26	36	.722	1	5	.200	9	14	.643	17	13	30	2.1	28	0	4	-11	2	4	62	4.4
45	ROOKS, Kameron	18	11	203	11.3	21	40	.525	0	0	.000	7	15	.467	30	31	61	3.4	20	0	6	7	13	5	49	2.7
31	GILL-CAESAR, Montaqu	7	0	78	11.1	10	26	.385	4	13	.308	6	9	.667	4	11	15	2.1	5	0	4	9	1	2	30	4.3
04	SOHIKISH, Michael	9	0	22	2.4	3	7	.429	0	3	.000	2	4	.500	0	2	2	0.2	2	0	2	1	0	2	8	0.9
	TEAM														36	26	62	3.3	0			1			0	
SAN	DIEGO STATE	19				529	1154	.458	140	420	.333	298	408	.730	220	512	732	38.5	317	3	287	229	61	130	1496	78.7
OPPO	ONENTS	19				454	1106	.410	154	451	.341	225	306	.735	175	454	629	33.1	365	-	245	272	68	124	1287	67.7

 SCORE BY PERIODS:
 1st
 2nd
 OT
 20T
 Total

 SAN DIEGO STATE
 741
 755
 - 1,496

 OPPONENTS
 570
 717
 - 1,287

Mountain West: 4-4 (Home: 3-1, Away: 1-3)

							TOTAL			3-PT	S					REBO	UNDS									
No.	Player	GP	GS	Min	Avg	FG	FGA	Pct	3FG	FGA	Pct	FT	FTA	Pct	Off	Def	Tot	Avg	PF	FO	Α	TO	Blk	Stl	Pts	Avg
21	POPE, Malik	8	8	231	28.9	47	86	.547	2	9	.222	17	23	.739	17	31	48	6.0	14	0	7	17	10	5	113	14.1
00	WATSON, Devin	8	8	236	29.5	37	74	.500	16	31	.516	21	27	.778	3	18	21	2.6	16	0	40	18	0	5	111	13.9
05	MCDANIELS, Jalen	8	8	225	28.1	39	57	.684	0	3	.000	27	33	.818	20	46	66	8.3	19	0	8	7	6	14	105	13.1
11	MITCHELL, Matt	8	8	219	27.4	29	62	.468	9	29	.310	10	14	.714	5	24	29	3.6	26	1	15	14	0	8	77	9.6
03	KELL, Trey	8	8	248	31.0	25	76	.329	9	28	.321	12	19	.632	7	26	33	4.1	8	0	30	15	2	11	71	8.9
10	MONTANA, Max	7	0	112	16.0	21	49	.429	15	36	.417	8	10	.800	3	16	19	2.7	14	0	6	2	1	1	65	9.3
42	HEMSLEY, Jeremy	7	0	129	18.4	16	34	.471	5	14	.357	1	4	.250	2	5	7	1.0	10	0	14	10	0	3	38	5.4
20	SCHAKEL, Jordan	8	0	113	14.1	9	29	.310	8	20	.400	0	2	.000	9	8	17	2.1	22	1	4	1	2	4	26	3.3
45	ROOKS, Kameron	7	0	45	6.4	4	8	.500	0	0	.000	3	8	.375	6	3	9	1.3	6	0	1	1	3	2	- 11	1.6
24	NARAIN, Nolan	4	0	22	5.5	3	4	.750	0	1	.000	4	5	.800	0	2	2	0.5	6	0	0	1	1	0	10	2.5
31	GILL-CAESAR, Montaqu	1	0	14	14.0	2	4	.500	2	4	.500	0	1	.000	1	1	2	2.0	2	0	0	2	0	0	6	6.0
04	SOHIKISH, Michael	3	0	6	2.0	1	3	.333	0	2	.000	0	0	.000	0	0	0	0.0	1	0	1	0	0	1	2	0.7
	TEAM														14	14	28	3.5	0			0			0	
SAN I	DIEGO STATE	8				233	486	.479	66	177	.373	103	146	.705	87	194	281	35.1	144	2	126	88	25	54	635	79.4
OPPO	DNENTS	8				197	446	.442	73	178	.410	108	145	.745	76	177	253	31.6	139	-	95	104	24	41	575	71.9

 SCORE BY PERIODS:
 1st
 2nd
 OT
 20T
 Total

 SAN DIEGO STATE
 318
 317
 - 635

 OPPONENTS
 267
 308
 - 575

# **HOME/AWAY STATS**

Home: 8-2

							TOTAL			3-PTS	5					REBO	UNDS									
No.	Player	GP	GS	Min	Avg	FG	FGA	Pct	3FG	FGA	Pct	FT	FTA	Pct	Off	Def	Tot	Avg	PF	FO	Α	TO	Blk	Stl	Pts	Avg
21	POPE, Malik	10	10	249	24.9	58	92	.630	7	13	.538	22	29	.759	14	45	59	5.9	13	0	10	15	6	8	145	14.5
00	WATSON, Devin	10	10	277	27.7	36	91	.396	9	33	.273	30	37	.811	2	25	27	2.7	15	0	35	22	0	9	111	11.1
11	MITCHELL, Matt	10	10	276	27.6	37	85	.435	18	49	.367	17	22	.773	5	37	42	4.2	19	1	27	17	2	15	109	10.9
05	MCDANIELS, Jalen	10	4	232	23.2	34	55	.618	1	8	.125	28	38	.737	20	51	71	7.1	13	0	12	8	9	12	97	9.7
03	KELL, Trey	9	8	233	25.9	30	67	.448	13	30	.433	23	34	.676	4	20	24	2.7	13	0	35	9	2	7	96	10.7
42	HEMSLEY, Jeremy	10	2	228	22.8	26	56	.464	7	24	.292	20	29	.690	2	14	16	1.6	16	0	35	21	2	10	79	7.9
10	MONTANA, Max	7	0	116	16.6	19	49	.388	12	37	.324	13	16	.813	4	16	20	2.9	12	0	2	3	0	3	63	9.0
24	NARAIN, Nolan	8	0	81	10.1	16	19	.842	1	2	.500	5	7	.714	8	7	15	1.9	13	0	4	5	1	2	38	4.8
20	SCHAKEL, Jordan	10	0	135	13.5	9	35	.257	6	24	.250	5	8	.625	9	- 11	20	2.0	19	0	5	2	1	5	29	2.9
45	ROOKS, Kameron	10	6	123	12.3	12	24	.500	0	0	.000	1	6	.167	16	17	33	3.3	9	0	3	4	10	4	25	2.5
31	GILL-CAESAR, Montaqu	4	0	35	8.8	6	12	.500	0	4	.000	1	2	.500	2	4	6	1.5	2	0	3	2	0	1	13	3.3
04	SOHIKISH, Michael	7	0	15	2.1	2	5	.400	0	2	.000	2	4	.500	0	2	2	0.3	2	0	1	0	0	1	6	0.9
	TEAM														15	14	29	2.9	0			1			0	
SAN	DIEGO STATE	10				285	590	.483	74	226	.327	167	232	.720	101	263	364	36.4	146	1	172	109	33	77	811	81.1
OPPO	NENTS	10				224	576	.389	65	216	.301	102	134	.761	93	227	320	32.0	201	-	118	160	38	68	615	61.5

 SCORE BY PERIODS:
 1st
 2nd
 OT
 20T
 Total

 SAN DIEGO STATE
 390
 421
 - 811

 OPPONENTS
 274
 341
 - 615

Road/Neutral: 4-5 (Away: 2-4, Neutral: 2-1)

							TOTAL			3-PT	5					REBO	UNDS									
No.	Player	GP	GS	Min	Avg	FG	FGA	Pct	3FG	FGA	Pct	FT	FTA	Pct	Off	Def	Tot	Avg	PF	FO	Α	TO	Blk	Stl	Pts	Avg
00	WATSON, Devin	9	9	301	33.4	47	103	.456	18	43	.419	32	39	.821	6	20	26	2.9	14	0	46	17	0	13	144	16.0
21	POPE, Malik	9	9	237	26.3	43	94	.457	3	12	.250	14	23	.609	21	44	65	7.2	21	0	8	21	16	8	103	11.4
11	MITCHELL, Matt	9	8	229	25.4	28	66	.424	11	35	.314	25	31	.806	9	29	38	4.2	30	1	8	23	0	4	92	10.2
03	KELL, Trey	8	8	248	31.0	32	97	.330	8	30	.267	15	20	.750	10	35	45	5.6	9	0	25	21	3	11	87	10.9
05	MCDANIELS, Jalen	9	4	202	22.4	29	49	.592	0	2	.000	19	22	.864	18	39	57	6.3	24	0	2	6	1	6	77	8.6
42	HEMSLEY, Jeremy	8	2	157	19.6	19	52	.365	4	18	.222	10	16	.625	3	14	17	2.1	12	0	- 11	9	0	1	52	6.5
20	SCHAKEL, Jordan	9	0	143	15.9	12	27	.444	10	21	.476	0	0	.000	4	20	24	2.7	20	1	5	4	2	3	34	3.8
10	MONTANA, Max	5	0	78	15.6	10	27	.370	8	20	.400	1	2	.500	2	9	11	2.2	12	0	5	2	1	2	29	5.8
45	ROOKS, Kameron	8	5	80	10.0	9	16	.563	0	0	.000	6	9	.667	14	14	28	3.5	11	0	3	3	3	1	24	3.0
24	NARAIN, Nolan	6	0	75	12.5	10	17	.588	0	3	.000	4	7	.571	9	6	15	2.5	15	0	0	6	1	2	24	4.0
31	GILL-CAESAR, Montaqu	3	0	43	14.3	4	14	.286	4	9	.444	5	7	.714	2	7	9	3.0	3	0	1	7	1	1	17	5.7
04	SOHIKISH, Michael	2	0	7	3.5	1	2	.500	0	1	.000	0	0	.000	0	0	0	0.0	0	0	1	1	0	1	2	1.0
	TEAM														21	12	33	3.7	0			0			0	
SAN	DIEGO STATE	9				244	564	.433	66	194	.340	131	176	.744	119	249	368	40.9	171	2	115	120	28	53	685	76.1
OPPO	ONENTS	9				230	530	.434	89	235	.379	123	172	.715	82	227	309	34.3	164	-	127	112	30	56	672	74.7

 SCORE BY PERIODS:
 1st
 2nd
 OT
 20T
 Total

 SAN DIEGO STATE
 351
 334
 - 685

 OPPONENTS
 296
 376
 - 672

# WIN/LOSS STATS

Wins: 12

							TOTAL			3-PTS	5					REBO	UNDS									
No.	Player	GP	GS	Min	Avg	FG	FGA	Pct	3FG	FGA	Pct	FT	FTA	Pct	Off	Def	Tot	Avg	PF	FO	Α	TO	Blk	Stl	Pts	Avg
00	WATSON, Devin	12	12	340	28.3	54	115	.470	16	45	.356	39	46	.848	3	29	32	2.7	14	0	43	22	0	18	163	13.6
21	POPE, Malik	12	12	292	24.3	60	109	.550	6	13	.462	19	30	.633	20	59	79	6.6	17	0	15	22	13	10	145	12.1
11	MITCHELL, Matt	12	12	317	26.4	40	97	.412	20	56	.357	29	35	.829	7	45	52	4.3	20	1	23	25	2	13	129	10.8
03	KELL, Trey	10	9	265	26.5	38	87	.437	12	33	.364	26	35	.743	6	31	37	3.7	13	0	38	14	1	6	114	11.4
05	MCDANIELS, Jalen	12	4	264	22.0	40	69	.580	1	9	.111	33	43	.767	29	58	87	7.3	19	0	10	9	7	13	114	9.5
42	HEMSLEY, Jeremy	12	3	265	22.1	36	75	.480	10	27	.370	21	33	.636	3	20	23	1.9	20	0	36	19	2	11	103	8.6
10	MONTANA, Max	7	0	112	16.0	19	46	.413	13	35	.371	13	16	.813	5	13	18	2.6	12	0	3	3	0	4	64	9.1
20	SCHAKEL, Jordan	12	0	189	15.8	13	45	.289	9	31	.290	5	8	.625	11	21	32	2.7	23	0	8	4	1	6	40	3.3
24	NARAIN, Nolan	9	0	109	12.1	17	25	.680	1	4	.250	5	8	.625	- 11	9	20	2.2	16	0	4	10	0	4	40	4.4
45	ROOKS, Kameron	12	8	162	13.5	17	35	.486	0	0	.000	5	11	.455	25	27	52	4.3	14	0	5	6	13	4	39	3.3
31	GILL-CAESAR, Montaqu	6	0	64	10.7	8	22	.364	2	9	.222	6	8	.750	3	10	13	2.2	3	0	4	7	1	2	24	4.0
04	SOHIKISH, Michael	8	0	21	2.6	3	6	.500	0	2	.000	2	4	.500	0	2	2	0.3	2	0	2	1	0	2	8	1.0
	TEAM														25	19	44	3.7	0			1			0	
SAN	DIEGO STATE	12				345	731	.472	90	264	.341	203	277	.733	148	343	491	40.9	173	1	191	143	40	93	983	81.9
OPPO	ONENTS	12				266	710	.375	85	288	.295	103	152	.678	117	274	391	32.6	243	-	143	190	50	83	720	60.0

 SCORE BY PERIODS:
 1st
 2nd
 OT
 20T
 Total

 SAN DIEGO STATE
 462
 521
 - 983

 OPPONENTS
 300
 420
 - 720

Losses: 7

							TOTAL			3-PTS	;					REBO	UNDS									
No.	Player	GP	GS	Min	Avg	FG	FGA	Pct	3FG	FGA	Pct	FT	FTA	Pct	Off	Def	Tot	Avg	PF	FO	Α	TO	Blk	Stl	Pts	Avg
21	POPE, Malik	7	7	194	27.7	41	77	.532	4	12	.333	17	22	.773	15	30	45	6.4	17	0	3	14	9	6	103	14.7
00	WATSON, Devin	7	7	238	34.0	29	79	.367	11	31	.355	23	30	.767	5	16	21	3.0	15	0	38	17	0	4	92	13.1
11	MITCHELL, Matt	7	6	188	26.9	25	54	.463	9	28	.321	13	18	.722	7	21	28	4.0	29	1	12	15	0	6	72	10.3
03	KELL, Trey	7	7	216	30.9	24	77	.312	9	27	.333	12	19	.632	8	24	32	4.6	9	0	22	16	4	12	69	9.9
05	MCDANIELS, Jalen	7	4	170	24.3	23	35	.657	0	1	.000	14	17	.824	9	32	41	5.9	18	0	4	5	3	5	60	8.6
42	HEMSLEY, Jeremy	6	1	120	20.0	9	33	.273	1	15	.067	9	12	.750	2	8	10	1.7	8	0	10	11	0	0	28	4.7
10	MONTANA, Max	5	0	82	16.4	10	30	.333	7	22	.318	1	2	.500	1	12	13	2.6	12	0	4	2	1	1	28	5.6
20	SCHAKEL, Jordan	7	0	89	12.7	8	17	.471	7	14	.500	0	0	.000	2	10	12	1.7	16	1	2	2	2	2	23	3.3
24	NARAIN, Nolan	5	0	47	9.4	9	11	.818.	0	1	.000	4	6	.667	6	4	10	2.0	12	0	0	1	2	0	22	4.4
45	ROOKS, Kameron	6	3	41	6.8	4	5	.800	0	0	.000	2	4	.500	5	4	9	1.5	6	0	1	1	0	1	10	1.7
31	GILL-CAESAR, Montaqu	1	0	14	14.0	2	4	.500	2	4	.500	0	1	.000	1	1	2	2.0	2	0	0	2	0	0	6	6.0
04	SOHIKISH, Michael	1	0	1	1.0	0	1	.000	0	1	.000	0	0	.000	0	0	0	0.0	0	0	0	0	0	0	0	0.0
	TEAM														- 11	7	18	2.6	0			0			0	
SAN	DIEGO STATE	7				184	423	.435	50	156	.321	95	131	.725	72	169	241	34.4	144	2	96	86	21	37	513	73.3
OPPO	NENTS	7				188	396	.475	69	163	.423	122	154	.792	58	180	238	34.0	122		102	82	18	41	567	81.0

 SCORE BY PERIODS:
 1st
 2nd
 OT
 20T
 Total

 SAN DIEGO STATE
 279
 234
 - 513

 OPPONENTS
 270
 297
 - 567

# **TEAM GAME-BY-GAME**

Opponent	Site/Date	FG-FGA	Pct	3P-3PA	Pct	FT-FTA	Pct	Off-Def	Tot	PF	AT	TO	BS	ST	1st-2nd	Pts
at SDSU	H	32-57	.561	5-23	.217	22-31	.710	11-33	44	11	14	11	5	11	46-45	91
San Diego Christian	11/10	21-64	.328	7-32	.219	3-4	.750	8-19	27	22	16	15	1	7	24-28	52
SDSU	Α	25-66	.379	8-21	.381	10-14	.714	10-26	36	20	18	15	2	4	40-28	68
at Arizona State	11/14	31-61	.508	8-25	.320	20-25	.800	8-34	42	17	18	12	5	9	34-56	90
at SDSU	H	33-67	.493	7-22	.318	10-15	.667	11-31	42	15	18	8	6	5	46-37	83
McNeese	11/17	20-64	.313	3-20	.150	9-12	.750	12-24	36	17	7	16	3	6	19-33	52
at SDSU	H	32-61	.525	13-25	.520	17-26	.654	11-30	41	9	21	13	4	7	40-54	94
Eastern Illinois	11/20	24-66	.364	9-30	.300	6-7	.857	12-23	35	21	13	18	4	7	25-38	63
SDSU	N	29-61	.475	10-25	.400	21-27	.778	18-32	50	21	13	20	1	9	49-40	89
vs. Sacramento State	11/23	19-53	.358	6-23	.261	8-18	.444	7-19	26	25	11	22	3	5	14-38	52
SDSU	N	25-73	.342	3-19	.158	22-27	.815	18-30	48	16	12	5	2	2	33-42	75
vs. [/rv] Georgia	11/24	24-63	.381	8-24	.333	12-17	.706	11-33	44	22	12	12	6	3	34-34	68
SDSU	N	33-74	.446	8-30	.267	12-20	.600	18-26	44	21	16	13	3	7	43-43	86
vs. Washington State	11/26	29-62	.468	13-28	.464	22-25	.880	8-27	35	17	21	13	1	6	46-47	93
SDSU	A	21-45	.467	3-11	.273	21-28	.750	6-31	37	13	6	17	7	9	30-36	66
at San Diego	11/30	23-61	.377	7-30	.233	4-7	.571	8-23	31	20	15	11	4	11	22-35	57
at SDSU	H	24-54	.444	4-16	.250	23-29	.793	15-32	47	12	14	16	2	8	37-38	75
Bradley	12/3	19-58	.328	7-21	.333	7-10	.700	8-18	26	21	10	16	5	13	23-29	52
at [/rv] SDSU	H	20-49	.408	6-28	.214	16-19	.842	4-20	24	19	15	14	3	6	34-28	62
California	12/9	22-49	.449	4-11	.364	15-19	.789	8-25	33	21	10	17	2	11	39-24	63
at SDSU	H	22-61	.361	7-23	.304	21-26	.808	11-27	38	16	14	9	1	8	25-47	72
[12/15] Gonzaga	12/21	25-59	.424	9-29	.310	11-17	.647	9-32	41	23	17	16	10	5	23-47	70
SDSU	A	25-61	.410	9-24	.375	10-15	.667	11-29	40	22	7	14	2	6	40-29	69
at Wyoming	12/27	27-59	.458	12-29	.414	16-22	.727	7-28	35	14	14	11		4	37-45	82
at SDSU	H	29-65	.446	8-23	.348	13-20	.650	12-24	36	12	14	10	2	7	43-36	79
Utah State	12/30	21-48	.438	9-24	.375	8-9	.889	4-23	27	19	10	19	6	3	29-30	59
SDSU	A	28-58	.483	9-20	.450	12-18	.667	15-30	45	16	15	16	3	8	34-43	77
at Colorado State	1/2	25-62	.403	8-19	.421	10-17	.588	13-19	32	20	12	11	5	10	31-37	68
at SDSU	H	35-66	.530	8-27	.296	7-9	.778	10-25	35	20	25	9	7	10	32-53	85
San José State	1/9	16-52	.308	1-11	.091	16-23	.696	13-22	35	12	4	18	1	6	23-26	49
SDSU	A	31-65	.477	8-23	.348	10-12	.833	11-17	28	17	15	8	1	5	34-46	80
at [/rv] Boise State	1/13	28-51	.549	14-28	.500	13-16	.813	9-21	30	13	11	15		4	40-43	83
at SDSU	H	23-47	.489	3-9	.333	24-36	.667	6-23	29	20	12	10	3	6	40-33	73
Fresno State	1/17	27-56	.482	5-13	.385	18-22	.818	7-22	29	24	15	9	4	3	36-41	77
SDSU	A	27-61	.443	8-21	.381	13-15	.867	12-28	40	25	13	12	6	3	48-27	75
at New Mexico	1/20	24-58	.414	13-29	.448	18-25	.720	11-23	34	16	13	5		4	38-41	79
at SDSU	H	35-63	.556	13-30	.433	14-21	.667	10-18	28	12	25	9	0	9	47-50	97
Colorado State	1/24	29-60	.483	11-25	.440	9-11	.818	12-19	31	21	16	16	2	7	33-45	78
SDSU THUNLY	H 1/27															
at SDSU Air Force	H 2/3															
SDSU at Fresno State	A 2/6															
SDSU at Nevada	A 2/10															
at SDSU Wyoming	H 2/14															
at SDSU UNLV	H 2/17															
SDSU at Air Force	A 2/21															

# 2017-18 STATISTICS

# **TEAM GAME-BY-GAME**

Opponent	Site/Date	FG-FGA	Pct	3P-3PA	Pct	FT-FTA	Pct	Off-Def	Tot	PF	AT	TO	BS	ST	1st-2nd	Pts
SDSU San José State	A 2/24															
at SDSU Boise State	H 2/27															
at SDSU Nevada	H 3/3															

# INDIVIDUAL GAME-BY-GAME (POINTS/REBS./ASTS.)

	0	2	3	4	5	10	11	20	21	24	31	42	45
	Devin	Adam	Trey	Michael	Jalen	Max	Matt	Jordan	Malik	Nolan	Montaque	Jeremy	Kameron
Opponent	Watson	Seiko	Kell	Sohikish	McDaniels	Montana	Mitchell	Schakel	Pope	Narain	Gill-Caesar	Hemsley	Rooks
SAN DIEGO CHRISTIAN	8/2/2	DND	9/1/1	4/1/0	2/5/2	9/4/0	6/8/2	7/3/0	20/6/0	9/7/1	3/0/0	10/1/6	4/3/0
at Arizona State	8/4/9	DND	16/10/4	0/0/0	0/1/0	15/2/1	3/2/1	2/3/0	14/8/0	4/1/0	CD	4/3/3	2/1/0
MCNEESE	20/4/8	DND	13/2/1	0/0/0	4/4/0	INJ	2/3/3	8/4/0	16/9/1	5/2/1	4/3/1	9/1/2	2/7/1
EASTERN ILLINOIS	10/2/3	DND	14/5/7	0/1/0	2/2/0	INJ	31/6/3	4/1/1	17/11/2	7/1/0	0/0/1	5/5/4	4/5/0
vs. Sacramento State#	12/1/2	DND	11/0/2	2/0/1	8/13/0	INJ	11/3/1	5/4/1	7/5/2	8/2/0	9/5/1	10/3/3	6/9/0
vs. [/rv] Georgia#	16/4/4	DND	13/9/5	CD	11/8/0	INJ	13/2/0	3/3/1	9/7/1	0/0/0	CD	6/1/0	4/6/1
vs. Washington State#	23/4/6	DND	19/5/3	CD	2/1/0	INJ	12/9/1	6/7/2	4/1/0	10/7/0	CD	6/3/4	4/4/0
at San Diego	26/3/1	DND	INJ	CD	2/2/0	INJ	13/4/0	0/1/1	6/9/2	0/4/0	2/2/0	11/3/0	6/7/2
BRADLEY	9/3/2	DND	INJ	0/0/0	14/12/2	0/0/0	5/6/1	2/1/0	13/6/1	9/4/2	6/3/1	13/5/5	4/5/0
CALIFORNIA	2/4/1	DND	3/0/3	CD	9/4/1	2/3/0	13/3/6	0/0/0	20/8/1	0/0/0	CD	13/0/2	0/2/1
[12/15] GONZAGA	10/1/3	DND	14/4/4	CD	15/10/1	1/3/0	15/5/2	0/0/0	9/6/1	CD	INJ	6/1/3	2/3/0
at Wyoming*	13/1/4	DND	7/6/1	CD	6/10/1	0/2/0	11/6/1	3/0/0	21/9/0	CD	6/2/0	INJ	2/0/0
UTAH STATE*	15/3/1	DND	7/3/2	CD	13/8/1	14/2/1	2/3/2	2/2/0	13/7/2	CD		9/0/4	4/3/1
at Colorado State*	11/2/5	DND	11/6/4	CD	19/10/0	3/1/1	9/6/3	3/5/0	8/9/1	CD		13/1/1	0/1/0
SAN JOSÉ STATE*	15/4/6	DND	5/5/7	2/0/0	13/7/1	17/4/1	7/4/2	6/5/2	17/4/1	0/0/0		0/0/5	3/1/0
at [/rv] Boise State*	19/4/8	DND	5/3/4	CD	16/5/1	3/0/0	13/4/0	6/0/0	18/9/2	CD		0/1/0	CD
FRESNO STATE*	11/1/3	DND	14/2/5	CD	14/13/1	CD	13/2/2	0/1/0	10/2/0	6/1/0		3/1/1	2/2/0
at New Mexico*	16/3/7	DNT	5/6/2	CD	13/7/0	8/6/3	7/2/1	6/1/0	16/8/0	2/1/0		2/2/0	0/0/0
COLORADO STATE*	11/3/6	DND	17/2/5	0/0/1	11/6/3	20/4/0	15/2/4	0/3/2	10/0/1	2/0/0		11/2/3	0/2/0
at UNLV*										-			

AIR FORCE\*

at Fresno State\*

at Nevada\*

WYOMING\*

<u>UNLV\*</u>

at Air Force\*

at San José State\*

BOISE STATE\*

NEVADA\*

Red indicates players started. CD — Did Not Play-Coach's Decision. DND - Did Not Dress. DNT - Did Not Travel. INJ — Did Not Play-Injured. SUSP - Suspension. Caps denotes home game. # - Wooden Legacy (Titan Gym; Fullerton, Calif.). \* — Mountain West Game. ` - Mountain West Men's Basketball Championship (Thomas & Mack Center; Las Vegas, Nevada).

# **STARTING LINEUPS**

G/F	F	C	G	G	W-L	Record As SDSU Starter	Season	Career*
Mitchell	Pope	Rooks	Kell	Watson	5-2	Montaque Gill-Caesar		2-0
Kell	Pope	Rooks	Hemsley	Watson	0-1	Jeremy Hemsley	3-1	38-22
Mitchell	Pope	Rooks	Hemsley	Watson	3-0	Jalen McDaniels	4-4	4-4
Mitchell	McDaniels	Pope	Kell	Watson	4-4	Matt Mitchell	12-6	12-6
						Max Montana		5-5
						Trey Kell	9-7	66-35
						Malik Pope	12-7	35-21
						Kameron Rooks	8-3	8-3
						Devin Watson	12-7	12-7
						* Aztec career		

# **INDIVIDUAL SUPERLATIVES**

Category	San Diego State	Opponent
Points Scored	31 - Matt Mitchell vs. Eastern Illinois (11-20-17)	44 - Chandler Hutchinson, Boise State (1-13-18)
Field Goals	10 - Malik Pope at Wyoming (12-27-17); Matt Mitchell vs. Eastern Illinois (11-20-17)	15 - Chandler Hutchinson, Boise State (1-13-18)
Field Goals Attempted	22 - Malik Pope at Wyoming (12-27-17)	21 - Chandler Hutchinson, Boise State (1-13-18)
Highest FG Percentage (min. 5 made)	.857 (6-7) Jalen McDaniels at New Mexico (1-20-18)	1.000 (7-7) - Nate Grimes, vs. Fresno State (1-17-18); De'Quon Lake, ASU (11-14-17)
Highest FG Percentage (min. 10 made)	.714 (10-14) - Matt Mitchell vs. Eastern Illinois (11-20-17)	.714 (15-21) - Chandler Hutchinson, Boise State (1-13-18)
3-Point Field Goals Made	7 - Matt Mitchell vs. Eastern Illinois (11-20-17)	7 - Chandler Hutchinson, Boise State (1-13-18)
3-Point Field Goals Attempted	11 - Matt Mitchell vs. Easten Illinois (11-20-17)	11 - Zach Norvell, Jr., Gonzaga (12-21-17); Malachi Flynn, Washington State (11-26-17)
3-Point Field Goal Percentage (min. 4 made)	.667 (4-6) - Max Montana at Arizona State (11-14-17)	.700 (7-10) - Chandler Hutchinson, Boise State (1-13-18)
3-Point Field Goal Percentage (min. 5 made)	.636 (7-11) - Matt Mitchell vs. Eastern Illinois (11-20-17)	.700 (7-10) - Chandler Hutchinson, Boise State (1-13-18)
Free Throws	10 - Devin Watson at San Diego (11-30-17)	11 - Hayden Dalton, Wyoming (12-27-17)
Free Throws Attempted	11 - Devin Watson at San Diego (11-30-17)	14 - Hayden Dalton, Wyoming (12-27-17)
Free Throw Percentage (min. 7 made)	1.000 (8-8) - Jeremy Hemsley (12-3-17)	1.000 (8-8) - Yante Maten, Georgia (11-24-17); (7-7) Robert Franks, Wash. St. (11-26-17)
Free Throw Percentage (min. 10 made)	.909 (10-11) - Devin Watson at San Diego (11-30-17)	.786 (11-14) - Hayden Dalton, Wyoming (12-27-17)
Offensive Rebounds	5 - McDaniels - four times; Narain vs. WSU (11-26)	6 - Kingsley Okoroh, California (12-9-17)
Defensive Rebounds	10 - Jalen McDaniels vs. Fresno State (1-17-18)	12 - Hayden Dalton, Wyoming (12-27-17); Johnathan Williams, Gonzaga (12-21-17)
Total Rebounds	13 - Jalen McDaniels vs. Fresno State (1-17-18), vs. Sacramento State (11-23-17)	15 - H. Dalton, Wyo. (12-27-17); J. Williams, Gonz. (12-21-17); R. White, Ariz. St. (11-14-17)
Assists	9 - Devin Watson at Arizona State (11-14-17)	7 - Josh Perkins, Gonzaga (12-21-17)
Blocked Shots	4 - Malik Pope at New Mexico (1-20-18), at San Diego (11-30-17)	4 - Killian Tillie, Gonzaga (12-21-17); Johnthan Williams, Gonzaga (12-21-17)
Steals	5 - Devin Watson at San Diego (11-30-17)	4 - Piage, CSU (1-24-18); Sueing, Cal (12-9); McGlaston, Bradley (12-3); Neubauer, USD (11-30)
Minutes Played	40 - Devin Watson at San Diego (11-30-17)	40 - Don Coleman, California (12-9-17)

# **TEAM SUPERLATIVES**

SDSU High	SDSU Low	Category	Opponent High	Opponent Low
97 vs. Colorado State (1-24-18)	62 vs. California (12-9-17)	Points Scored	93, vs. Washington State (11-26-17)	49, vs. San José State (1-9-18)
35 vs. CSU (1-24-18); vs. San José State (1-9-18)	20 vs. California (12-9-17)	Field Goals	31, at Arizona State (11-14-17)	16, vs. San José State (1-9-18)
74 vs. Washington State (11-26-17)	45 at San Diego (11-30-17)	Field Goals Attempted	66, Eastern Illinois (11-20-17)	48, vs. Utah State (12-30-17)
.561 vs. San Diego Christian (11-10-17)	.342 vs. Georgia (11-24-17)	FG Percentage	.549, at Boise State (1-13-18)	.308, vs. San José State (1-9-18)
13 vs. CSU (1-24-18); vs. Eastern Illinois (11-20-17)	3 vs. Fresno (1-17-18); at USD (11-30-17); vs. Ga.(11-24-17)	3-Point Field Goals Made	14, at Boise State (1-13-18)	1, vs. San José State (1-9-18)
30 vs. CSU (1-24-18); vs. Washington State (11-26-17)	9 vs. Fresno State (1-17-18)	3-Point Field Goals Attempted	32, San Diego Christian (11-10-17)	11, vs. San José St. (1-9-18); California (12-9-17)
.520 vs. Eastern Illinois (11-20-17)	.158 vs. Georgia (11-24-17)	3-Point Field Goal Percentage	.500, at Boise State (1-13-18)	.091, vs. San José State (1-9-18)
23 vs. Bradley (12-3-17)	7 vs. San José State (1-9-18)	Free Throws Made	22, vs. Washington State (11-26-17)	3, San Diego Christian (11-10-17)
36 vs. Fresno State (1-17-18)	9 vs. San José State (1-9-18)	Free Throws Attempted	25, at New Mexico (1-20-18), at ASU (11-14-17)	4, San Diego Christian (11-10-17)
.867 at New Mexico (1-20-18)	.600 vs. Washington State (11-26-17)	Free Throw Percentage	.889, vs. Utah State (12-30-17)	.444, vs. Sacramento State (11-23-17)
18 vs. Wash. St. (11-26); vs. UGA (11-24); vs. Sac State (11-23	3) 4 vs. California (12-9-17)	Offensive Rebounds	13, vs. San José St. (1-9-18); at Colorado St. (1-2-18)	4, vs. Utah State (12-30-17)
33 vs. San Diego Christian (11-10-17)	17 at Boise State (1-13-18)	Defensive Rebounds	34, at Arizona State (11-14-17)	18, Bradley (12-3-17)
50 vs. Sacramento State (11-23-17)	24 vs. California (12-9-17)	Total Rebounds	44, vs. Georgia (11-24-17)	26, Bradley (12-3-17); vs. Sac State (11-23-17)
25 at New Mexico (1-20-18)	9 vs. Eastern Illinois (11-20-17)	Fouls	25, vs. Sacramento State (11-24-17)	12,vs. CSU (1-24-18); vs. San José State (1-9-18)
1 at UNM (1-20-18), vs. SJSU (1-9-18); at ASU (11-14-17	7) 0 - 16 times	Fouled Out	3, Gonzaga (12-21-17)	0, many times
25 vs. CSU (1-24-18); vs. San José State (1-9-18)	6 at San Diego (11-30-17)	Assists	21, vs. Washington State (11-26-17)	4, vs. San José State (1-9-18)
20 vs. Sacramento State (11-23-17)	5 vs. Georgia (11-24-17)	Turnovers	22, vs. Sacramento State (11-23-17)	5 at New Mexico (1-20-18)
7 vs. San José State (1-9-18); at San Diego (11-30-17)	0 vs. Colorado State (1-24-18)	Blocked Shots	10, Gonzaga (12-21-17)	1, four times
11 vs. San Diego Christian (11-10-17)	2 vs. Georgia (11-24-17)	Steals	13, Bradley (12-3-17)	3, vs. CSU; vs. Fresno; vs. USU; vs. Georgia
54 (2nd) vs. Eastern Illinois (11-20-17)	28 (2nd) vs. California (12-9-17); (2nd) at Arizona St. (1	1-14-17) Points/Half	56 (2nd), at Arizona State (11-14-17)	14 (1st), vs. Sacramento State (11-23-17)
.621 (1st) vs. Colorado State (1-24-18)	.281 (1st) vs. Gonzaga (12-21-17)	FG Percentage/Half	.667 (2nd), at Arizona State (11-14-17)	.231 (1st), vs. Sacramento State (11-23-17)
7 vs. Colorado State (1-24-18)	2 vs. San Diego Christian (11-10-17)	Double-Figure Scorers	5, at Arizona State (11-14-17)	1, BU (12-3); vs. Sac State (11-23); McNeese (11-17)
+24 vs. Sacramento State (11-23-17)	-9 vs. California (12-9-17)	Rebound Margin	+9, California (12-9-17)	-24, vs. Sacramento State (11-23-17)
			+6. at Arizona State (11-14-17)	

# **BIGGEST LEADS/TIME IN LEAD/SPECIALTY STATS**

				SDSU Big	Opp Big			SDSU in	Opp in		Pa	int	Off	TOs	2no	d Ch.	Bei	nch
Date	Opponent	SD	SU Result	Lead	Lead	Ties	LC	Lead	Lead	Tied	SD	Орр	SD	Орр	SD	Орр	SD	Орр
Nov. 10	SAN DIEGO CHRISTIAN	W	91-52	41	0	0	0	! 39:45	0:00	0:15	50	20	17	12	17	1	44	14
Nov. 14	at Arizona State	L	68-90	9	26	4	5	12:45	24:55	2:20	34	42	8	13	20	12	24	27
Nov. 17	MCNEESE	W	83-52	33	0	0	0	! 39:17	0:00	0:43	48	24	14	9	13	18	30	18
Nov. 20	EASTERN ILLINOIS	W	94-63	33	0	0	0	! 39:27	0:00	0:33	34	16	25	16	-11	8	23	18
Nov. 23	vs. Sacramento State#	W	89-52	47	0	0	0	! 39:15	0:00	0:18	30	20	26	15	8	8	42	22
Nov. 24	vs. [/rv] Georgia#	W	75-68	8	12	8	15	13:42	21:10	5:08	34	18	17	2	15	9	20	23
Nov. 26	vs. Washington State#	L	86-93	9	7	12	14	20:11	14:14	5:34	42	24	- 11	14	18	7	24	29
Nov. 30	at San Diego	W	66-57	14	3	1	5	! 35:37	2:05	2:18	18	14	8	14	2	2	4	11
Dec. 3	BRADLEY	W	75-52	29	0	0	0	! 39:48	0:00	0:12	38	18	27	13	17	8	31	26
Dec. 9	CALIFORNIA	L	62-63	4	14	3	4	3:28	34:19	2:13	24	30	13	19	4	8	24	16
Dec. 21	[12/15] GONZAGA	W	72-70	12	0	0	0	! 38:25	0:00	1:35	28	32	14	8	-11	7	30	16
Dec. 27	at Wyoming*	L	69-82	5	19	3	9	14:31	24:45	0:44	24	26	8	14	9	8	-11	9
Dec. 30	UTAH STATE*	W	79-59	21	0	0	0	! 39:05	0:00	0:55	38	18	23	8	14	6	29	22
Jan. 2	at Colorado State*	W	77-68	9	3	4	8	33:41	3:49	2:30	30	20	-11	15	18	- 11	19	9
Jan. 9	SAN JOSÉ STATE*	W	85-49	42	4	4	4	! 31:35	3:20	4:26	46	24	18	8	7	8	28	17
Jan. 13	at [/rv] Boise State*	L	80-83	4	11	3	- 11	5:39	32:03	2:18	38	24	14	5	13	6	9	0
Jan. 17	FRESNO STATE*	L	73-77	10	6	9	13	20:23	11:03	8:33	36	40	6	8	8	12	-11	19
Jan. 20	at New Mexico*	L	75-79	13	5	2	6	32:28	3:32	4:00	34	18	5	9	10	8	18	21
Jan. 24	COLORADO STATE*	W	97-78	27	0	2	0	! 38:50	0:00	1:10	34	26	20	9	18	13	33	27
Jan. 27	at UNLV*																	
Feb. 3	AIR FORCE*																	
Feb. 6	at Fresno State*																	
Feb. 10	at Nevada*																	
Feb. 14	WYOMING*																	
Feb. 17	UNLV*																	
Feb. 21	at Air Force*																	
Feb. 24	at San Jose State*																	
Feb. 27	BOISE STATE*																	
March 3	NEVADA*																	

Caps denotes home game. Red denotes loss. # - Wooden Legacy (Titan Gym; Fullerton, Calif.). \* — Mountain West Game. ` - Mountain West Men's Basketball Championship (Thomas & Mack Center; Las Vegas, Nevada). ! - indicates San Diego State did not trail in the second half of a victory.

LEADS AND DEFICITS	SEASON	MOUNTAIN WEST GAME
SDSU Biggest Halftime Lead	27 vs. McNeese (11-17-17)	14 vs. Colorado State (1-24-18), vs. Utah State (12-30-17)
SDSU Biggest Halftime Lead Lost	10 at New Mexico (1-20-18)	10 at New Mexico (1-20-18)
SDSU Biggest Halftime Lead Lost in a Loss	10 at New Mexico (1-20-18)	10 at New Mexico (1-20-18)
SDSU Biggest Halftime Deficit	6 at Boise State (1-13-18)	6 at Boise State (1-13-18)
SDSU Biggest Halftime Deficit Overcome	6 at Boise State (1-13-18)	6 at Boise State (1-13-18)
SDSU Biggest Halftime Deficit Overcome for Victory	1 vs. Georgia (11-24-17)	none
SDSU Biggest Lead	47 vs. Sacramento State (11-23-17)	42 vs. San José State (1-9-18)
SDSU Biggest Lead Lost	13 at New Mexico (1-20-18)	13 at New Mexico (1-20-18)
SDSU Biggest Lead Lost in a Loss	13 at New Mexico (1-20-18)	13 at New Mexico (1-20-18)
SDSU Biggest Deficit	26 at Arizona State (11-14-17)	19 at Wyoming (12-27-17)
SDSU Biggest Deficit Overcome	14 vs. California (12-9-17)	11 at Boise State (1-13-18)
SDSU Biggest Deficit Overcome in a Victory	12 vs. Georgia (11-24-17)	4 vs. San José State (1-9-18)

# MISCELLANEOUS STATISTICS

	Team Leader			Games With					Double-Doubl	es
SEASON	Points	Rebounds	Assists	10+ Pts	20+Pts	30+Pts	10+Rebs	10+Ast	Point/Reb.	Point/Ast.
Montaque Gill-Caesar										
Jeremy Hemsley			4	7						
Trey Kell	2	2	5	9			1		1	
Jalen McDaniels	4	9		10			6		4	
Matt Mitchell	2	2	1	11	1	1				
Max Montana	2			4	1					
Nolan Narain				1						
Malik Pope	5	6	1	13	3		2		1	
Kameron Rooks			1							
Jordan Schakel										
Adam Seiko										
Michael Sohikish										
Devin Watson	8		8	15	3					

	Team Leader			Games With					Double-Doubl	es
CAREER	Points	Rebounds	Assists	10+ Pts	20+Pts	30+Pts	10+Rebs	10+Ast	Point/Reb.	Point/Ast.
Montaque Gill-Caesar		1		17	1					
Jeremy Hemsley	26		29	54	9	1				
Trey Kell	30	10	35	68	7		3		2	
Jalen McDaniels	4	9		10			6		4	
Matt Mitchell	2	2	1	11	1	1				
Max Montana	3	6		15	2					
Nolan Narain				1						
Malik Pope	19	27	10	42	6		8		8	
Kameron Rooks			1	4			3		1	
Jordan Schakel										
Adam Seiko										
Michael Sohikish										
Devin Watson	8		8	57	22	3				

SEASON	GM. HIGH
19	
11	2
4	2
2	1
1	1
1	1
38	7
	4 2 1

## TOP SCORING PERFORMANCES

- 31, Matt Mitchell vs. Eastern Illinois (11-20-17)
- 26, Devin Watson at San Diego (11-30-17)
- 23, Devin Watson vs. Washington State (11-26-17)
- 21, Malik Pope at Wyoming\* (12-27-17)
- 20, Max Montana vs. Colorado State\* (1-24-18)
- 20, Malik Pope vs. California (12-9-17)
- 20. Devin Watson vs. McNeese (11-17-17)
- 20, Malik Pope vs. San Diego Christian (11-10-17)
- 19, Devin Watson at Boise State\* (1-13-18)
- 19, Jalen McDaniels at Colorado State\* (1-2-18)
- 19, Trey Kell vs. Washington State (11-26-17)
- 18, Malik Pope at Boise State\* (1-13-18)
- 17, Trey Kell vs. Colorado State\* (1-24-18)
- 17, Max Montana vs. San José State\* (1-9-18)
- 17, Malik Pope vs. San José State\* (1-9-18)
- 17, Malik Pope vs. Eastern Illinois (11-20-17)

# TOP REBOUNDING PERFORMANCES

- 13, Jalen McDaniels vs. Fresno State\* (1-17-18)
- 13, Jalen McDaniels vs. Sacramento State (11-24-17)
- 12, Jalen McDaniels vs. Bradley (12-3-17)
- 11, Malik Pope vs. Eastern Illinois (11-20-17)
- 10, Jalen McDaniels at Wyoming\* (12-27-17) 10, Jalen McDaniels vs. Gonzaga (12-21-17)

- 10, Trey Kell at Arizona State (11-14-17)
- 10, Jalen McDaniels at Colorado State\* (1-2-18)
- 9, Malik Pope, at Boise State\* (1/13/18)
- 9, Malik Pope at Colorado State\* (1-2-18)
- 9, Malik Pope at Wyoming\* (12-27-17)
- 9, Malik Pope at San Diego (11-30-17)
- 9, Matt Mitchell vs. Washington State (11-26-17)
- 9, Trey Kell vs. Georgia (11-24-17)
- 9, Kameron Rooks vs. Sacramento State (11-23-17)
- 9, Malik Pope vs. McNeese (11-17-17)

# TOP ASSIST PERFORMANCES

- 9, Devin Watson at Arizona State (11-14-17)
- 8, Devin Watson at Boise State\* (1-13-18)
- 8, Devin Watson vs. McNeese (11-17-17)
- 7, Devin Watson at New Mexico\* (1-20-18)
- 7. Trev Kell vs. San José State\* (1-9-18)
- 7, Trey Kell vs. Eastern Illinois (11-20-17)
- 6, Devin Watson vs. Colorado State\* (1-24-18)
- 6, Devin Watson vs. San José State\* (1-9-18)
- 6, Matt Mitchell vs. California (12-9-17)
- 6, Devin Watson vs. Washington State (11-26-17)
- 6, Jeremy Hemsley vs. San Diego Christian (11-10-17)
- 5, Trey Kell vs. Colorado State\* (1-24-18) 5, Trey Kell vs. Fresno State\* (1-17-18)
- 5, Jeremy Hemsley vs. San José State\* (1-9-18)
- 5, Devin Watson at Colorado State\* (1-2-18)
- 5, Jeremy Hemsley vs. Bradley (12-3-17)
- 5, Trey Kell vs. Georgia (11-24-17)

# **TOP 3-POINT FG PERFORMANCES**

- 7, Matt Mitchell vs. Eastern Illinois (11-20-17)
- 5, Max Montana vs. Colorado State\* (1-24-18)
- 4, Devin Watson at Boise State\* (1/13/18)

- 4, Max Montana at Arizona State (11-14-17)
- 3, Matt Mitchell vs. Colorado State\* (1-24-18)
- 3, Max Montana vs. San José State\* (1-9-18)
- 3, Jeremy Hemsley at Colorado State\* (1-2-18)
- 3, Max Montana vs. Utah State (12-30-17)
- 3. Devin Watson vs. Utah State (12-30-17)
- 3, Matt Mitchell at Wyoming (12-27-17) 3, Devin Watson at Wyoming (12-27-17)
- 3, Matt Mitchell vs. Gonzaga (12-21-17)
- 3, Matt Mitchell vs. California (12-9-17)
- 3, Trey Kell vs. Eastern Illinois (11-20-17)

# **TOP STEALS**

- 5, Devin Watson at San Diego (11-30-17)
- 4, Jalen McDaniels vs. San José State\* (1-9-18)
- 4, Trey Kell vs. Washington State (11-26-17)
- 3. Jalen McDaniels vs. Colorado State\* (1-24-18)
- 3, Devin Watson vs. Sacramento State (11-23-17)
- 3, Matt Mitchell vs. Eastern Illinois (11-20-17)
- 3, Malik Pope at Arizona State (11-14-17)
- 3, Jeremy Hemsley vs. San Diego Christian (11-10-17)
- 3, Devin Watson vs. San Diego Christian (11-10-17)

### GAMES MISSED

Max Montana	. 5	5
Trey Kell		
Montaque Gill-Caesar		
Jeremy Hemsley	٠. ا	1
TOTAL	C	3

\* - conference game. ` - conference tournament game.

# **#0 • DEVIN WATSON**

	Season	Career
Points	26 at San Diego, 11-30-17	33 - two times
Rebounds	4 - six times	8 vs. Coppin State, 12-18-15
Assists	9 at Arizona State, 11-14-17	9 at Arizona State, 11-14-17
Steals	5 at San Diego, 11-30-17	6 at Florida Gulf Coast, 11-25-14
Blocked Shots		
Minutes	40 at San Diego, 11-30-17	42 - two times
10+ Scoring Games	15 times (10-5)	57 times
20+ Scoring Games	3 times (2-1)	21 times
30+ Scoring Games		3 times

# #2 • ADAM SEIKO Season/Career

	Season/ Career	
Points		
Points Rebounds		
Assists		
Steals		
Assists Steals Blocked Shots		
Minutes		

# #3 • TREY KELL

	Season	Career
Points	19 vs. Washington State, 11-26-17	27 vs. Fresno State*, 1-19-16
Rebounds	10 at Arizona State, 11-14-17	12 vs. Air Force*, 3-1-17
Assists	7 - two times	7 - four times
Steals	4 vs. Washington State, 11-26-17	5 - two times
Blocked Shots	1 - five times	2 - three times
Minutes	38 vs. Georgia, 11-24-17	38 vs. Georgia, 11-24-17
10+ Scoring Games	10 times (7-3)	67 times (50-17)
20+ Scoring Games		7 times (6-1)

# #4 • MICHAEL SOHIKISH

	Season/Career		
Points	4 vs. San Diego Christian, 11-10-17		
Rebounds	1 vs. San Diego Christian, 11-10-17		
Assists	1 - two times		
Steals	1 - two times		
Blocked Shots			
Minutes	6 vs. Sacramento State, 11-23-17		

# #5 • JALEN MCDANIELS

	Season/Career
Points	19 at Colorado State*, 1-2-18
Rebounds	13 - two times
Assists	3 vs. Colorado State*, 1-24-18
Steals	4 vs. San José State*, 1-9-18
Blocked Shots	2 - two times
Minutes	36 vs. Fresno State* (1-17-18)
10+ Scoring Games	10 times (7-3)
10+ Rebounding Games	6 times (4-2)
Double-Doubles	4 times (3-1)

# #10 • MAX MONTANA

	Season	Career	
Points	20 vs. Colorado State*, 1-24-18	21 vs. Boise State`, 3-9-17	
Rebounds	6 at New Mexico*, 1-20-18	9 - two times	
Assists	3 at New Mexico*, 1-20-18	3 at New Mexico*, 1-20-18	
Steals	2 vs. San Diego Christian, 11-10-17	3 at UNLV*, 1-17-17	
Blocked Shots	1 at New Mexico*, 1-20-18	1 - 10 times	
Minutes	22 vs. Colorado State*, 1-24-18	34 at Boise State*, 1-7-17	
10+ Scoring Games	4 times (4-0)	14 times	

# #11 • MATT MITCHELL

	Season/Career		
Points	31 vs. Eastern Illinois, 11-20-17		
Rebounds	9 vs. Washington State, 11-26-17		
Assists	6 vs. California, 12-9-17		
Steals	3 vs. Eastern Illinois, 11-20-17		
Blocked Shots	1 - two times		
Minutes	36 vs. Gonzaga, 12-21-17		
10+ Scoring Games	11 times (6-5)		
20+ Scoring Games	1 time (1-0)		

# #20 • JORDAN SCHAKEL

	Season/Career
Points	8 vs. McNeese, 11-17-17
Rebounds	7 vs. Washington State, 11-26-17
Assists	2 - three times
Steals	2 vs. San José State*, 1-9-18
Blocked Shots	1 - three times
Minutes	26 vs. Washington State, 11-26-17

# #21 • MALIK POPE

	Season	Career	
Points	21 at Wyoming, 12-27-17	22 - two times	
Rebounds	11 vs. Eastern Illinois, 11-20-17	12 - two times	
Assists	2 - five times	5 vs. UNLV*, 3-5-16	
Steals	3 at Arizona State, 11-14-17	4 vs. Wyoming*, 1-31-17	
Blocked Shots	4 - two times	4 - two times	
Minutes	36 vs. California, 12-9-17	37 at New Mexico*, 3-1-16	
10+ Scoring Games	13 times (7-6)	42 times (28-14)	
20+ Scoring Games	3 times (1-2)	6 times (3-3)	
Double-Doubles 1 time (1-0)		8 times (7-1)	

# #24 • NOLAN NARAIN

	Season	Career 9 vs. San Diego Christian, 11-10-17	
Points	10 vs. Washington State, 11-26-17		
Rebounds	7 - two times	7 vs. San Diego Christian, 11-10-17	
Assists	2 vs. Bradley, 12-3-17	2 vs. Bradley, 12-3-17	
Steals	2 vs. Bradley, 12-3-17	2 vs. Bradley, 12-3-17	
Blocked Shots	1 - two times	1 - two times	
Minutes	24 vs. Sacramento State, 11-23-17 24 vs. Sacramento State		

# #42 • JEREMY HEMSLEY

	Season	Career	
Points	13 - three times	30 at Nevada*, 1-4-17	
Rebounds	5 - two times	7 vs. San José State*, 1-10-17	
Assists	6 vs. San Diego Christian, 11-10-17	9 vs. Savannah State, 11-28-16	
Steals	3 vs. San Diego Christian, 11-10-17	4 at Wyoming, 2-24-16	
Blocked Shots	1 - two times	2 - four times	
Minutes	32 - two times	38 vs. New Mexico*, 2-6-16	
10+ Scoring Games	7 times (6-1)	53 times (37-16)	
20+ Scoring Games	·	9 times (7-2)	
30+ Scoring Games		1 time (0-1)	

# **#45 • KAMERON ROOKS**

	Season	Career
Points	6 - two times	15 vs. UC Irvine, 11-16-16
Rebounds	9 vs. Sacramento State, 11-23-17	14 at Washington, 2-18-16
Assists	2 at San Diego, 11-30-17	2 - three times
Steals	2 vs. McNeese, 11-17-17	2 - two times
Blocked Shots	3 vs. McNeese, 11-17-17	4 - two times
Minutes	20 vs. McNeese, 11-17-17	34 vs. UC Irvine, 11-16-16
10+ Scoring Games		4 times
10+ Rebounding Games		3 times
Double-Doubles		1 times

# **MISCELLANEOUS STATISTICS**

# San Diego State's Record When...

•	2017-18	Since	SDSU	
Category		1999-2000		Note
Home	8-2	236-63	Won 1	SDSU is 64-11 in its last 75 home games and 40-6 in its last 46 MW home games (since Jan. 26, 2013)
Away	2-4	106-119	Lost 2	SDSU is 57-33 in its last 90 road games; Aztecs are 56-26 in last 82 road games vs. non-AP top 25 teams
Neutral	2-1	57-33	Lost 1	Aztecs have won 35 of the last 53 games at neutral sites (35-18)
Scoring First	10-4		Won 1	SDSU is 127-38 in its last 165 games in which it has scored first
Opponent Scores First	2-3		Lost 2	SDSU is 73-29 in its last 102 games in which the opponent has scored first
Leading at Half	11-4	312-55	Won 1	SDSU is 73-12 in its last 85 games when ahead at half; 80-5 in last 85 at home when leading at half
Trailing at Half	1-3	70-155	Lost 3	SDSU is 6-14 the last 20 times trailing at the half and 32-43 since the start of '10-11
Tied at Half		16-6	Won 1	SDSU is 7-3 in last 10 games that have been tied at half
1 1:	11.4		w ı	W 0/4 [1 -070 1/4
Leading with 5:00 Left Trailing with 5:00 Left	11-4 0-3		Won 1 Lost 14	Won 264 of last 273; 164-game winning streak snapped vs. Boise (2-27-16); Last loss before 164-game winning streak: at Wyoming (1-9-10) SDSU is 7-46 in its last 53; Last win: vs. Utah State (3-10-16)
Tied with 5:00 Left	1-0		Won 1	SDSU is 4-3 in last seven outings
In Overtime	1-0	22-14	Won 3	SDSU is 4+3 in last seven outnings  SDSU is 21-2 in its last 23 in OT; Last loss: at Cincinnati (12-17-14); Won last seven OT home games
iii Overiiiie		22-14	WOII 3	3030 is 21-2 iii iis iusi 23 iii 01, tusi ioss. ui ciiiciiniuii (12-17-14), woni iusi seven 01 nome gumes
SDSU Outrebounds Opp.	9-3	293-89	Lost 1	SDSU is 40-10 in its last 50 and 150-29 in its last 179 games. Last loss: at New Mexico (1-20-18)
SDSU is Outrebounded	2-3	93-118	Won 1	SDSU is 42-33 in its last 75 games when outrebounded; Last win: vs. Colorado State (1-24-18)
SDSU Commits Fewer TOs	9-2	237-69	Won 1	SDSU is 54-9 in its last 63 when committing fewer turnovers. Last loss: at Boise State (1-13-18)
Opp. Commits Fewer TOs	2-4	133-130	Lost 2	SDSU is 65-38 in its last 103 games when committing more turnovers; Last win: at Colorado State (1-2-18)
SDSU More FT Attempts	11-1	294-76	Won 1	SDSU is 149-26 in its last 175 games in the category. Last loss: vs. Fresno State (1-17-18)
Opp. More FT Attempts	1-5	91-132	Lost 2	SDSU is 44-36 in its last 80 games in this category. Last win: vs. San Jose State (1-9-18)
···				<u> </u>
SDSU Shoots Better than Opp.	10-2	321-45	Won 1	SDSU is 12-2 in last 14; 173-12 in last 185 with higher FG pct. Last loss: at New Mexico (1-20-18)
Opp. Shoots Better than SDSU	2-5	72-168	Lost 2	SDSU is 36-53 since the start of '10-11 when the opponent has a higher FG pct.; Last win: vs. Gonzaga (12-21-17)
SDSU Shoots 50% or Better	4-0	133-14	Won 62	Won 62 straight; Last loss: at No. 15 UNM (2-6-10); Won 69 straight at home when FG pct. >= 50.0 pct. (UNLY, 1-26-02)
SDSU Shoots 40-50%	6-6	196-92	Lost 3	Since March 3, 2010, SDSU is 101-24 overall and 53-7 at home
SDSU Shoots 40% or Less	2-1	69-110	Won 2	SDSU is 61-14 when shooting 38.9 pct. or better (since Jan. 31, 2015); SDSU is 66-5 since Feb. 22, 2012, at home when shooting at least 38.9 pct.
Opp. Shoots 50% or Better	0-2	24-62	Lost 4	Duke snapped streak of 41 straight SDSU foes to shoot less than 50 pct. in the '15 NCAA tourney
Opp. Shoots 40-50%	4-5	151-119	Won 1	Suffered seven losses last season. Last loss: at New Mexico (1-20-18)
Opp. Shoots 40% or Less	8-0	223-35	Won 9	SDSU is 217-30 in last 247 games. Last loss: at New Mexico (3-4-17)
engun La				and the second s
SDSU Bench Outscores Opp.	9-3	234-87	Won 1	SDSU is 136-27 in this category since the beginning of the 2010-11 season; Aztecs are 104-23 in last 127 games
Opp. Bench Outscores SDSU	3-4	155-120	Lost 2	SDSU is 59-38 in this category since the beginning of the 2010-11 season
CDCII Carras Lara Them 40		27 70	Last 1	CDCII is 22.00 in its leat E1 among when coming her show (0 arists) leat wise up. Air Form (2.1.17)
SDSU Scores Less Than 60 SDSU Scores At Least 60 & Less Than 70	1-3	37-78 110-87	Lost 1 Lost 2	SDSU is 23-28 in its last 51 games when scoring less than 60 points; Last win: vs. Air Force (3-1-17) SDSU is 57-26 in its last 83 games. Last loss: at Wyoming (12-27-17)
SDSU Scores Between 70-79	5-2	153-31	Lost 2	SDSU is 37-20 in list data as games, cast loss; at wyonining (12-27-17)  SDSU is 7-2 in last nine, 94-10 in its last 104 when scoring 70-79. Last loss; at New Mexico (1-20-18); 29-2 at home in last 30
SDSU Scores Between 80-89	3-2	72-18	Lost 1	SDSU is 24-4 in its last 28 games when scoring between 80-89 points
SDSU Scores Between 90-99	3-2	23-2	Won 18	The Aztecs have won 18 straight games and are 23-2 since 1999-2000 in this category
SDSU Scores 100+	3-0	3-0	Won 26	The Aztecs have won't a straight games when reaching triple digits
2030 20163 100+		J-0	WOII ZU	The Aziets nure won zo struight guilles when reaching hipse digits
Opp. Scores Less Than 60	7-0	204-22	Won 9	SDSU is 131-12 in the category in last 143 games; Last loss: at Colorado State (2-25-17)
				SDSU is 110-4 the last 114 home games when holding the opponent to 60 points or less
				<b>V V</b> 11 1
Opp. Scores Less Than 50	1-0	69-4	Won 5	SDSU is 54-3 in last 57 in this category (at UW, 12-7-14; vs. Wyo., 3-14-15; Little Rock, 11-21-15)
Opp. Scores Between 50-59	5-0	133-18	Won 6	SDSU is 47-7 in last 54 games in this category; 54-2 in last 56 home games
Opp. Scores Between 60-69	3-1	126-59	Won 1	SDSU is 58-23 in the category since the start of 2010-11.
Opp. Scores Between 70-79	2-2	61-75	Won 1	SDSU is 18-23 in its last 41 games when allowing between 70-79 points
Opp. Scores Between 80-89	0-2	6-41	Lost 3	SDSU is 2-7 since the beginning of the 2010-11 season in this category.
Opp. Scores Between 90-99	0-2	1-16	Lost 2	SDSU snapped a 24-game losing streak in the category by winning at TCU (3-3-12)
Opp. Scores 100+		0-3	Lost 9	
Wantan Nada	0.4		10	COCHE 10 17 has 05 and 47 05 to be locally add 11 d. of the cold and t
Wearing Black	2-4		Lost 2	SDSU is 18-17 in last 35 and 46-35 in its last 81 in the black uniforms; Last worn at home vs. UNM (1-1-17)
Wearing Red	0.0		Won 1	Aztecs are 15-5 in their last 20 when wearing red since the start of 2010-11; Last worn: at San Jose St. (2-21-15)
Wearing White Wearing Retro White	9-3	. 1	Won 1	Last wore on the road at USD (11-30-17)  Washing Air Farra in 2016 17; vs. Coordin and California, USU CSU in 2017 19
Wearing Camouflage	3-1	6-3 0-1	Won 2 Lost 1	Wore vs. USD and vs. No. 2/3 Kansas in 2015-16; vs. Alabama State, Wyoming, Air Force in 2016-17; vs. Georgia and California, USU, CSU in 2017-18 SDSU lost to No. 9/9 Syracuse (11-11-12)
Wearing Camounage Wearing Pewter Gray		3-1	Won 2	Uniforms made its debut vs. USD (12-15-12); also worn against UNLY (1-16-13), FS (2-9-13), BSU (3-13-13)
Wearing Turqouise	1-0	4-0	Won 4	Uniforms made its debut vs. Bokersfield (11-20-14); Also worn vs. SD Christian (11-18-15), vs. Savannah St. (11-28-16), vs. McNeese (11-17-17)
wearing torquoise	1-0	Τ-0	ד ווטוו	Officials indude its deput vs. bukersheid (11-20-14), Also work vs. 50 Christian (11-10-15), vs. 50 Valintari St. (11-20-10), vs. increese (11-17-17)
On Monday	1-0		Won 4	Aztecs are 13-2 on Monday since the beginning of 2010-11
On Tuesday	2-1		Won 2	SDSU is 34-8 in its last 42 games played on Tuesday. Last loss: at Arizona State (11-14-17)
On Wednesday	1-2		Won 1	SDSU is 16-6 in last 22 and 46-14 in its last 60 aames played on Wednesday
On Thursday	3-0		Won 11	Aztecs played just 25 Thursday games since the start of the 2010-11 season
On Friday	3-0		Won 3	SDSU is 26-5 in its last 31 games played on the day
On Saturday	1-3		Lost 2	SDSU is 56-27 in its last 83 games played on Saturday
On Sunday	1-1		Won 1	The Aztecs have played only 22 Sunday games since the beginning of the 2010-11 campaign (14-8)
In November	6-2		Won 1	SDSU is 40-11 in November since the beginning of the 2010-11 campaign
In December	3-2		Won 1	The Aztecs are 47-11 in their last 58 games played in December. Last loss: at Wyoming (12-27-17)
In January	3-3		Won 1	SDSU is 31-10 in last 41 and 47-14 in last 61 January games
In February			Lost 2	SDSU is 27-13 in its last 40 games played during the month
In March			Lost 1	The Aztecs are 46-17 in their last 63 March games