SAN DIEGO STATE FOOTBALL

Eight Straight Bowl Game Appearances • 21 Conference Championships • 2016, 2015, 2012 Mountain West Champions
Contacts: Mike May. senior associate AD (mmay@sdsu.edu): Jamie McConeahy. assistant AD/media relations (imcconea@sdsu.edu): Lauren Weaver, media relations coordinator (Iweaver@sdsu.edu)

GAME 4 :: FAMILY WEEKEND

EASTERN MICHIGAN EAGLES (2-1; 0-1 MAC) VS. rv/rv SAN DIEGO STATE AZTECS (2-1; 0-0 MW) SAT., SEPT. 22 :: 7:30 p.m. PT (announced) / 7:32 p.m. PT + possible 5 (kick) :: SDCCU STADIUM (54,000) :: SAN DIEGO, CALIF.

EASTERN MICHIGAN SAN DIEGO STATE FBS Rk. Statistics FBS Rk. 33.0 Points/Game 107 22.0 60 23.7 Points Allowed/Game 53 22.0 64 127.3 107 Rushing Yds./Game 44 206.3 Rushing Yds. Allowed/Game 230.7 116 46.3 Passing Yds./Game 332.3 111 171.0 13 219.7 70 Passing Yds. Allowed/Game 284.7 108 Total Offense/Game 94 377.3 459.7 44 450.3 100 Total Defense/Game 46 331.0 GOAZTECS.COM

SDSU opponents are averaging 1.7 yards per rush (4th lowest in FBS). Opp. average 1.5 yards when running on 1st and 10.

LIVE COVERAGE

TV: CBS Sports Network



Dave Ryan (play-by-play) Randy Cross (analysis) Jason Ross (producer)

Aztecs Radio Network: 101.5 KGB / XTRA 1360 / Fox Sports Inland Empire (IE) 1350 / XM 385 / Internet 979 (pregame starts at 5:30 p.m. PT on XTRA)





Ted Leitner (play-by-play) Rich Ohrnberger (analyst) Judson Richards (pre, sidelines) Jon Schaeffer (half, post) J.R. Tolver (pregame)

Live Stats: GoAztecs.com

2018 SCHEDULE (2-1 / 0-0 MW)

*	at (13/13) Stanford Fri., Aug. 31 6 p.m. PT Stanford, Calif.	L FS1	10-31
S	Sacramento State Sat., Sept. 8 6 p.m. PT SDCCU Stadium	W	28-14
	(23/25) Arizona State	W	28-21





	Sat.,	Oct. 6	TBA	Boise, Idaho	ESPN Networks
Δ-	Air	Force			








at New	Mexi	CO		
at New Sat., Nov.	3 TBA	Albuquerque,	N.M.	ESPN Networks

300	·				
	UNLV				
	Cost Nove	10 TDA	CDCCII	Canaliana.	LCDCCN
	Sat., Nov.	IOIIRA	I SDCCO	Stadium	I CR221/I





:: TABLE OF CONTENTS	Page No.
Media Opportunities / Weekly Schedule	2
Schedule / Results	3
General Notes	3-14
Mountain West / Opponent Standings	15
Head Coach Rocky Long	16
Coaching Staff	17
Roster	18-19
Depth Chart	20
Recaps	21-23
Player Profiles	24-56
Statistics	57-70
Last Time it Happened	71-73

NEWS AND NOTES (through games of Sept. 15)

- For the third consecutive weekend the Aztecs entertain a non-conference opponent at SDCCU Stadium as San Diego State will face Eastern Michigan for the first time in school history on Saturday night.
- In the Division I era, San Diego State owns a 7-0-1 record against feams that called the MAC home at the time of the game and are 12-0-1 all-time against the current league membership. Three of those victories have come under Rocky Long Buffalo (Idaho Potato Bowl, 2013), at Northern Illinois (2016) and vs. Northern Illinois (2017).
- On Saturday, San Diego State defeated a nationally ranked opponent for the second consecutive season (first time in school history), with a 28-21 win over No. 23/25 Arizona State. The Aztecs never trailed in the second half and held ASU to 123 total yards and seven first downs after intermission.
- San Diego State's opponents to date are 6-0 in games (not including the game against the Aztecs), and counting Eastern Michigan this week, its opponents own victories over USC, Michigan State and at Purdue. Two of SDSU's three opponents to date have been nationally ranked at the time of the game.
- San Diego State is 17-3 in its last 20 home games dating back to Oct. 3, 2015. During that stretch, the Aztecs have outscored its opposition, 637-363 (average: 31.9-18.2), and has a remarkable 4,859-2,206 advantage in rushing yards (average: 242.3-110.3). Also, SDSU owns a +13 edge in turnover margin over that span.
- Junior RB Juwan Washington posted his third consecutive 100-yard rushing game and the fifth 100-yard effort of his career with 138 yards, a touchdown and a 5.1 yards per carry against an Arizona State team that entered the game as the nation's top rushing defense statistically. Through three weeks, the Maxwell Award candidate leads the nation in forced missed tackles (28, nine more than any other RB in the nation according to *Pro Football Focus*), and is third in rushing yards after contact (291), fourth in rushing yards per game (150.7), fifth in all-purpose yards per game (190.0) and ninth in rushing TDs (5).
- According to PFF, junior LB Kyahva Tezino is the top-rated inside linebacker in the nation through three weeks. He has been credited with 18 stops (solo tackle that constitutes offensive failure). He has a team-high in tackles (27), TFL (3.5) and sacks (2.0).
- Junior quarterback Ryan Agnew, who became the first quarterback from a Group of 5 school to defeat a nationally ranked Power 5 school in his first career start since 2009, was 12-for-24 for 129 yards, one touchdown, a 2-point conversion through the air and no interceptions. He also rushed nine times for 36 yards.
- Senior RT Ryan Pope had an outstanding game on Saturday. Pope allowed no QB pressures of any kind on 33 pass block snaps and also was the highest graded run blocker on the team according to PFF. He was the highest-graded player in the game and it graded out as the best all-around performance of Pope's career.
- Senior AZT Parker Baldwin made several big time plays in run defense vs Arizona State. Baldwin had three stops on 18 run defense snaps in the game. On the season, he has graded out as the third-best safety in FBS (PFF, min. 60 pct. of team's snaps).

WASHINGTON 2018 NCAA FBS RANKINGS

Below is a look at Juwan Washington's national rankings through games of Sept. 15, 2018.

Category	No.	Rk.
Missed Tackles (PFF)	28	1
15+ Runs (PFF)	7	T-1
Rushing Yards Per Game	150.7	4
Rushing Yards	452	4
All-Purpose Yards	190.0	5
Rushing TDs	5	T-9

FBS INDIVIDUAL RUSHING LEADERS / 2018

RI	ζ.	Player, School	RYPG
٦		Darrell Henderson, Memphis	173.7
2	2.	Jonathan Taylor, Wisc.	171.7
3	}.	Malcolm Perry, Navy	165.7
4		Juwan Washington, SDSU	150.7
5	·).	A.J. Dillon, Boston College	144.0
		San Diego State has had the i	national

5. A.J. Dillon, Boston College 144.0

San Diego State has had the national rushing leader in each of the past two seasons (Donnel Pumphrey in 2016 (total) and Rashaad Penny in 2017 (RYPG).

RUSHING YARDS ALLOWED PER GAME / FBS '18

	I LK CAME / IDS	10
Rk.	School	RYPG
1.	Michigan State	34.5
2.	Air Force	42.0
	lowa	42.0
4.	San Diego State	46.3
5.	Virginia Tech	64.0

Entering last weekend, ASU led the nation in this category. After the Aztecs rushed for 311 yards (5.4 ypc) on Saturday, the Sun Devils fell to 42nd nationally in rushing yards allowed per game.

SAT



No practice.

fice for details).

SAN DIEGO STATE MEDIA AVAILABILITY: EASTERN MICHIGAN

16 SUN

Coordinator availability (contact media relations of**17** MON

4:15 p.m. (approximate) - Practice

First 20 minutes open to media who cover SDSU on a regular basis (must contact media relations office).

5:30 p.m. (approximate) - Post-practice availability (requests due by noon PT; student-athletes and staff will only be available if requested):

- Assistant coaches
- Juwan Washington
- Selected players (no Tuesday media luncheon participants)

Game Notes Available

18 TUE FINAL MEDIA DAY FOR STUDENT-ATHLETES

SDSU Media Luncheon Noon - Food

12:15 p.m. - Coach Long 12:30 p.m. - Student-Athletes

3:30 p.m. - Practice First 20 minutes open to media who cover SDSU on a regular basis (must contact media relations office).

5 p.m. (approximate) -Post-practice availability (requests due by noon PT; student-athletes and staff will only be available if requested): - Assistant coaches

- Selected players (no Tuesday media luncheon participants)

Live News Conference News Conference Video News Conference Quotes 19 WED FINAL MEDIA DAY FOR

COACHES

Closed Practice

5 p.m. (approximate) -Post-practice availability (requests due by noon PT; staff will only be available if requested):

- Coach Long - Assistant coaches
- 6 p.m. The Rocky Long Show live on XTRA 1360.

Broadcast Flip Card

20 THU

Closed Practice

No media availability.

Aztec Football with Rocky Long TV show on FOX Sports San Diego. Check local listings for specific broadcast time. FRI

Closed Practice

21

No media availability.

Eastern Michigan at San Diego State, 7:30 p.m. PT on CBS Sports Network.

Postgame News Conference - San Diego State locker room is closed. Coach Long and selected players will be available in the press conference area after a brief cooling off period.

Live: Game
Live: Stats
Game Stats
Postgame Notes
Postgame Quotes
News Conference Archive
Highlights

Items in red are sent out to the media distribution list and/or are available on that day at GoAztecs.com.

SDSU MEDIA RELATIONS

Phone: (619) 594-5547
Fax: (619) 582-6541
Overnight Address:

Aztec Athletics Center, Suite 3014

5302 55th Street

San Diego, CA 92182-4309

Website: GoAztecs.com Public Twitter: GoAztecs

Game Notes Twitter: GoAztecsStats

E-Mail: mmay@sdsu.edu

E-Mail: jmcconeg@sdsu.edu

Jim Solien^ | Assistant Media Relations Director

Office: (619) 594-2576 E-Mail: jsolien@sdsu.edu

Lauren Weaver^ | Media Relations Coordinator

Office: (619) 594-5547 E-Mail: lweaver@sdsu.edu

Darin Wong | Assistant AD - Media Relations

Office: (619) 594-5548 E-Mail: dwong@sdsu.edu

Martin Foley | Assistant Media Relations Director

Office: (619) 594-5242 E-Mail: martin@sdsu.edu

Ben Pearson | Assistant Media Relations Director

Office: (619) 594-2576 E-Mail: bpearson@sdsu.edu

Jason Bott | Coordinator of Multimedia Productions

Office: (619) 594-2428 E-Mail: ibott@sdsu.edu

* primary football contacts; ^ secondary contacts

PRACTICE

All practices are closed to both the public and the media with the exception being the first 20 minutes of Monday and Tuesday's workouts (media only) (Note the opening week against Stanford, only Sunday and Monday's workouts are open to the media). Members of the media planning to attend Monday or Tuesday's practice will need to call the media relations office to be placed on a list to gain access to the practice fields.

<u>Post-practice interview requests should be submitted to the San Diego State media relations office no later than noon PT on the day of the potential interview.</u> Other interview requests must be made at least 24 hours in advance.

SDSU TELECONFERENCE

The Mountain West is not hosting a weekly coaches teleconference this season.

TUESDAY MEDIA LUNCHEONS

This fall, SDSU will once again play host to a Tuesday media luncheon with head coach Rocky Long and requested players. The location will be the second floor of the Fowler Athletics Center.

Lunch is scheduled to begin at noon with coach Long addressing the media at 12:15, followed by student-athletes.

The news conference is carried live on the Internet at GoAztecs.com. A transcript of the weekly media luncheon will be posted on GoAztecs.com. Contact the media relations office for additional details.

THE ROCKY LONG SHOW

This season, the Rocky Long Show will air live weekly on Wednesday evenings from 6-7 p.m. PT on XTRA 1360.

AZTEC FOOTBALL WITH ROCKY LONG

San Diego State football head coach Rocky Long and FOX Sports San Diego have announced a coaches show for the fifth straight season. *Aztec Football with Rocky Long* will air each Thursday following live programming on FOX Sports San Diego.

The weekly show will give unprecedented access to the SDSU program and Long, the Mountain West's all-time leader in victories and two-time MW Coach of the Year. Aztec Football with Rocky Long, which will be hosted by Mike Pomeranz, will consist of player and coach features, behind the scenes footage, X's and 0's with Long, a preview of the upcoming game, a recap of the last game and much more.

VIDEO FOOTAGE OF ROAD GAMES

Video highlights and interview footage will once again be available to the media for all of San Diego State's road games. For more information contact coordinator of multimedia productions Jason Bott at (619) 594-2428 or via e-mail at ibott@sdsu.edu.

COLLEGEPRESSBOX.COM

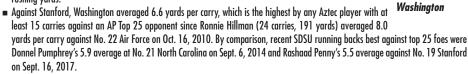
CollegePressBox.com is the official media website for Mountain West football. Access and download weekly game notes, quotes, statistics, media guide headshots, logos and more for the conference and each of its 12 member schools throughout the season. Login information will be distributed by the conference office to accredited media or you can apply for a password by sending an email to password@collegepressbox.com.

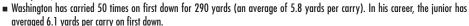
- In its three games this year, San Diego State's defense has allowed just 331.0 yards and 22.0 points per game. In the other games for SDSU's opponents, Stanford, Sacramento State and Arizona State have averaged 447.3 yards and 32.5 points per game.
- Last Saturday, San Diego State had a pair of players rush for at least 100 yards (Washington 138 yards, 5.1 ypc and sophomore Chase Jasmin (112 yards, 5.9 ypc). It marked the 29th time in school history the Aztecs have had multiple 100-yard rushers in a game and SDSU has posted a 28-1 mark in those games. The Aztecs have won 18 straight times when having a pair of players reach the century mark.

WASHINGTON OFF TO BIG START

Through three games, junior Juwan Washington is off to a great start as the Aztec featured running back. Washington has posted games with 158,156 and 138 yards rushing. Among his early season highlights to date:

- Washington's current national rankings: first in forced missed tackles (28, nine more than any other player in the country; courtesy Pro Football Focus), third in rushing yards after contact (291), fourth in rushing yards per game (150.7), fifth in all-purpose yards per game (190.0) and ninth in rushing TDs (5).
- Washington joins Marshall Faulk (1992) and Rashaad Penny (2017) as the only running backs in SDSU history to open a season with consecutive 150-yard rushing games.
- Against Sacramento State, Washington became the 20th player in school history with at least 1,500 career rushing yards.





■ This season he has five rushes of at least 20 yards and now has 18 rushes for at 20+ yards in his career.

MC	MOST MISSED TACKLES, FBS RB 2018						
Rk.	Player, School	Rush Yds.	MT				
1.	Juwan Washington, SDSU	452	28				
2.	A.J. Dillon, Boston College	432	19				
3.							
4.	Miles Sanders, Penn State	295	16				
	Jonathan Taylor, Wisconsin	515	16				
MC	ST RUSHING YDS AFTER COI	NTACT, RB 20	018				
MO Rk.	OST RUSHING YDS AFTER COI Player, School	NTACT, RB 20 Rush Yds.)18 Y/Co				
_		· · · · · · · · · · · · · · · · · · ·					
Rk.	Player, School	Rush Yds.	Y/Co				
Rk. 1.	Player, School Darrell Henderson, Memphis Jonathan Taylor, Wisconsin	Rush Yds. 521	Y/Co 339				
Rk. 1. 2.	Player, School Darrell Henderson, Memphis	Rush Yds. 521 515	Y/Co 339 303				

Despite making just two starts as the junior is already starting to climb charts.		
Category	No.	Rk.
Rushing Yards	1,652	19
100-Yard Rushing Games	5	T-18
Rushing Touchdowns	18	-
Touchdowns	22	-
Points	132	-
Kickoff Returns for TD	3	T-2nd
All-Purpose Yards	2,507	-
	•	

:: WASHINGTON ON SDSU CAREER CHARTS

BEST FBS RECORD SINCE 2010

Below is a list of the highest winning percentages in the nation for FBS schools since the beginning of the 2010 season. (note: minimum 75 games played as an FBS school; through Sept. 15).

Rk.	Team	Pct.	Rk.	Team.	Pct.
1.	Alabama	.895	14.	TCU	.720
2.	Ohio State	.855	15.	Northern Illinois	.705
3.	Oklahoma	.807	16.	Toledo	.695
4.	Clemson	.805	17.	San Diego State	.688
5.	Boise State	.798	18.	Louisville	.682
6.	Stanford	.793	19.	Notre Dame	.679
7.	Florida State	.775		USC	.679
8.	Wisconsin	.768	21.	Auburn	.661
9.	LSU	.764		Virginia Tech	.661
10.	Oregon	.761	23.	Houston	.660
11.	Oklahoma State	.757		Penn State	.660
12.	Michigan State	.731	25.	Kansas State	.654
13.	Georgia	.721			

CALIFORNIA FBS RECORDS SINCE 2010

Below is a look at the best records in the state of California since the beginning of the 2010 campaign (through Sept. 8). BG - indicates number of bowl games the team has participated in since 2010. AP Rk. - indicates current team ranking in the Associated Press poll.

Rk.	Team	W	L	Pct.	BG	AP Rk.
1.	Stanford	88	23	.793	8	7
2.	San Diego State	75	34	.688	8	rv
3.	USC	74	34	.679	6	22
4.	UCLA	57	50	.533	6	
5.	Fresno State	54	53	.505	5	
6.	California	42	59	.416	2	rv
7.	San José State	38	65	.369	2	

SCHED	ULE / RE	ESULTS					
Date		Opponent	Site	TV	Time	Series	Notes
Aug. 31		at Stanford	Stanford, Calif.	Fox Sports 1	L, 10-31	STAN, 4-2	Aztecs hold Bryce Love to 29 yards on 18 att;
		Cardinal	Stanford Stadium				SDSU's 3-game Pac-12 winning streak snapped
Sept. 8		Sacramento State	San Diego, Calif.	None	W, 28-14	SDSU, 1-0	Aztecs rally from 14-13 fourth quarter deficit;
	Y	Hornets	SDCCU Stadium				Washington: 36 att., 156 yds, 3 TDs
Sept. 15	111	Arizona State	San Diego, Calif.	CBSSN	W, 28-21	ASU, 10-2-1	Aztecs rush for 311 yds vs. No. 1 rush defense;
	<u>w</u>	Sun Devils	SDCCU Stadium				Washington (138)/Jasmin (112) break 100 yds
Sept. 22	111 - 111	Eastern Michigan	San Diego, Calif.	CBSSN	7:30 p.m. PT	First meeting	Aztecs are 12-0-1 against MAC schools,
		Eagles	SDCCU Stadium				averaging 33.2 points per game
Oct. 6		at Boise State	Boise, Idaho	ESPN	TBA	BSU, 3-2	SDSU is 1-1 vs. Broncos on the road all-time;
		Broncos	Albertsons Stadium	Networks			SDSU or BS have won last four MW titles
Oct. 12	$\mathbf{A}_{\!F}$	Air Force	San Diego, Calif.	CBSSN	6 p.m. PT	AF, 19-16	The Aztecs have won the last seven vs. Falcons,
	- 4-	Falcons	SDCCU Stadium				averaging 29.4 points during that span.
Oct. 20		San José State	San Diego, Calif.	CBSSN	7:30 p.m. PT	SDSU, 20-19-2	SDSU has won five in a row vs. the Spartans,
		Spartans	SDCCU Stadium				limiting SJSU to single digits in last four games
Oct. 27	IEVADA	at Nevada	Reno, Nev.	ESPN	TBA	SDSU, 7-3	The Aztecs are 6-1 vs. Nevada in MW era with
	7	Wolf Pack	Mackay Stadium	Networks			an average margin of 22 pts in last three wins
Nov. 3		at New Mexico	Albuquerque, N.M.	ESPN	TBA	SDSU, 26-15	SDSU has won six straight vs. Rocky Long's
		Lobos	Dreamstyle Stadium	Networks			former team, averaging 30.3 points per game
Nov. 10	ובוחיאווו	UNLV	San Diego, Calif.	ESPN	TBA	SDSU, 18-9	The Aztecs have defeated the Rebels by double
	UK SEC	Rebels	SDCCU Stadium	Networks			digits in 14 of their 18 victories in the series
Nov. 18		at Fresno State	Fresno, Calif.	CBSSN	7:30 p.m. PT	SDSU, 29-24-4	57 all-time meetings - most vs. any SDSU opp;
	OAT >	Bulldogs	Bulldog Stadium				Aztecs victorious in last trip to Fresno in 2016
Nov. 24		Hawai'i	San Diego, Calif.	ESPN	TBA	SDSU, 21-9-2	SDSU 15-2 in last 17 meetings vs. UH, winning
		Rainbow Warriors	SDCCU Stadium	Networks			the last six by an average of 24.2 points
Dec. 1	\mathbf{H}	Mountain West	Division Champion with	TBA	TBA	N/A	In 2016, Aztecs claimed their second straight
		Championship	Highest CFP Ranking				title and 21st in program history

10-PLUS WINS IN 2015, 2016 & 2017

San Diego State is one of just seven teams in the nation to win at least 10 games in each of the last three years. Below is a list of those schools listed alphabetically.

Team	2015 W-L	2016 W-L	2017 W-L
Alabama	14-1	14-1	13-1
Clemson	14-1	14-1	12-2
Ohio State	12-1	11-2	12-2
Oklahoma	11-2	11-2	12-2
Oklahoma State	10-3	10-3	10-3
San Diego State	11-3	11-3	10-3
Wisconsin	10-3	11-3	13-1

MOUNTAIN WEST STANDINGS / SINCE 2013

Below is a look at the best Mountain West records in league games since the start of the 2013 season (includes championship & bowl games; through Sept. 15)

Rk.	Team	W	L	Pct.	GB
1.	San Diego State	33	9	.786	
	Boise State	33	9	.786	
3.	Colorado State	26	16	.619	7.0
4.	Utah State	23	18	.561	9.5
5.	Fresno State	22	21	.512	11.5
6.	Air Force	20	21	.488	12.5
7.	Nevada	18	23	.439	14.5
	Wyoming	18	23	.439	14.5
9.	New Mexico	15	25	.375	17.0
	San José State	15	25	.375	17.0
	UNLV	15	25	.375	17.0
12.	Hawai'i	9	32	.220	23.5

MW STANDINGS VS. WEST DIVISION / SINCE 2013

Below is a look at the best Mountain West records in league games against the West Division since the start of the 2013 season (includes championship & bowl games; through Sept. 15).

Rk.	Team	W	L	Pct.	
1.	Boise State	14	3	.824	
2.	San Diego State	20	5	.800	
3.	Colorado State	13	4	.765	
4.	Utah State	12	4	.750	
5.	Air Force	9	7	.563	
6.	Fresno State	14	11	.560	
	Nevada	14	11	.560	
8.	UNLV	11	14	.440	
9.	Wyoming	7	9	.438	
10.	San José State	10	15	.400	
11.	New Mexico	5	10	.333	
12.	Hawai'i	6	19	.240	

MW STANDINGS VS. MOUNTAIN DIVISION / SINCE 2013

Below is a look at the best Mountain West records in league games against the West Division since the start of the 2013 season (includes championship & bowl games; through Sept. 15).

Rk.	Team	W	L	Pct.	
1.	San Diego State	13	4	.765	
2.	Boise State	19	6	.760	
3.	Colorado State	13	12	.520	
4.	Fresno State	8	10	.444	
5.	Air Force	11	14	.440	
	Utah State	11	14	.440	
	Wyoming	11	14	.440	
8.	New Mexico	10	15	.400	
9.	San José State	5	10	.333	
10.	UNLV	4	11	.267	
11.	Nevada	4	12	.250	
12.	Hawai'i	3	13	.188	

JBII NAMED MOUNTAIN WEST PLAYER OF THE WEEK

San Diego State football's John Baron II has been named the Mountain West Special Teams Player of the Week, the league announced Monday. It is the second career weekly league honor for Baron (also Oct. 20, 2016).

Baron helped the Aztecs (2-1) down No. 23/25 Arizona State on Saturday, making both of his field goal attempts and both PATs. Baron's first field goal was a career-long 54-yard kick, which put SDSU up, 17-14, midway through the third quarter and gave San Diego State a lead it would not relinquish. The 54-yard field goal is tied for the second longest in school history and tied for the second longest in FBS this season. He later added a 36-yard field goal to give the Aztecs a 20-14 lead. It was the 13th time of his career that Baron has made multiple field goals in a game.



Baron

Baron also kicked off six times for 361 yards (60.2 avg.) with two touchbacks. If you take away the squib kick he booted with seconds remaining in the first half, he would have averaged a perfect 65.0 yards per kick-

On the season, Baron is perfect, going 5-for-5 on field goal attempts and 5-for-5 on PATs. One of three kickers with at least two field goals of 52-plus yards, Baron ranks in a tie for first in FBS in field goal percentage (1.000, T-1st in MW) and PAT percentage (1.000, T-1st in MW), a tie for 19th in field goals per game (1.67, 3rd in MW), 42nd in touchback percentage (.625, 3rd in MW) and a tie for 46th in touchbacks (10, 5th in MW).

For his career, Baron has made 38 of 43 field goal attempts. Among the active FBS kickers, Baron ranks first in field goal percentage (.884) and 19th in field goals per game (1.27). At SDSU, Baron ranks first in field goal percentage (.884), fourth in PATs (113), and fifth in field goals (38) and PAT percentage (.983).

PK PERFECT FG PCT. W/2+ 50+ FGS, 2018

Rk.	Player, School S	eason	50 +	Hm. Elev.
1.	John Baron II, San Diego State	5-5	2-2	46
	Dominik Eberle, Utah State	8-8	3-3	4,778

PK WITH 2+ FGS OF AT LEAST 52 YDS., 2018

Rk.	Player, School	52+	Hm. Elev.
1.	John Baron II, San Diego State	2	46
	Wyatt Bryan, Colorado State	2	5,004
	Chase McLaughlin, Illinois	2	764

:: ACTIVE CAREER FG PERCENTAGE / FBS

Elevation refers to elevation of the city where the kickers home games are played.

Rk.	Player, School	FG	Pct.	Elev.
1.	John Baron II, SDSU	38-43	.884	46
2.	Blanton Creque, Louisville	36-42	.857	466
3.	Jared Sackett, UTSA	22-26	.846	650
4.	Rodrigo Blankenship, Ga.	37-44	.841	636
5.	Bryce Crawford, SJSU	35-42	.833	82
	Matt Coghlin, Michigan St.	20-24	.833	856
	Clayton Hatfield, Texas Tech	35-42	.833	3,202
	Matt Ammendola, Okla. St.	30-36	.833	984

San Diego State has held its opponent run game in line this

season. Below is a look at some of the more notable accom-

Att. Yds.

Fewest rushing yds. for Cardinal since Sept. 30, 2016

50 1.8

YPC TD

THOU SHALL NOT RUN

San Diego State has spent the last several seasons among the nation's elite at stopping the run. Since the beginning of the 2013 season, the Aztecs rank sixth nationally in rushing yards allowed per game (123.1) and eighth in rushing yards per attempt (3.4).

In 2018, San Diego State is fourth in rushing yards allowed per game (46.3) and in rushing yards per carry (1.7) in 2018.

That has been on display so far this season. In the opener, the Aztecs held 13th-ranked Stanford to 50 yards rushing on 28 carries for a 1.8 average and no rushing touchdowns. In Stanford's other two games to date, against USC and UC Davis, the Cardinal has rushed 62 times for 296 yards, 4.8 per rush average. and 148.0 yards per game.

Against Sacramento State, the Hornets carried 31 times for 53 yards for a 1.7-yard per carry average. In its other two games Sacramento State carried 68 times for 418 yards, 6.1 yards per carry, 209 rushing yards per game and eight rushing touchdowns.

San Diego State is one of eight teams nationally that has yet to allow a rush of 20 yards or more in 2018.

Sacramento State 31 53 1.7 1 Sewest rushing yds. for Hornets since Nov. 7, 2015

:: SDSU RUSHING DEFENSE NOTES

plishments.

at (13) Stanford

School

(23) Arizona State 24 36 1.5 1 Fewest rushing yds. for Sun Devils since Nov. 19, 2016 Fewest rushing yds. vs. non-top 25 team since Nov. 28, 2008

Fewest rushing yds. vs. non-top 25 team since Oct. 27, 2007

In the contest against Arizona State, the Aztecs held the Sun Devils to season lows in rushing yards (36) and yards per rush (1.5). Below are a few tidbits on the significance of that season-opening performance against No. 13 Stanford:

- Stanford's 50 yards rushing were its fewest in a game since being held to 29 yards at No. 10 Washington on Sept. 30, 2016.
- The 50 yards rushing were its fewest against an unranked team since rushing for -8 yards at Oregon State on Oct. 27, 2007.
- No team (ranked or unranked) had held the Cardinal to as few as 50 yards rushing in a Stanford home game since No. 23 Arizona State held them to -2 yards on Sept. 29, 2007.
- Also, Bryce Love was held in check by the Aztec defense, amassing just 29 yards on 18 carries (1.6 average). In his career, he has had 22 games with at least seven carries and his 29 yards rushing are 22 fewer than he had in any of those contests. In fact, entering the SDSU game, he had at least 100 yards rushing in 14 of the last 15 games he had seven or more carries. The 1.6 yard average is the lowest of his career for any game in which he had at least five carries.

THE NATION'S BEST LINEBACKER

Junior linebacker Kyahva Tezino has not only established himself as a leader on the defensive side of the ball, he is beginning to assert himself as one of the most impactful players in college football.

According to *Pro Football Focus*, Tezino leads all of FBS inside linebackers this season in performance grade (+13.2) and the second best linebacker in the nation.

Tezino has been a constant disrupter of offenses since earning his first start midway through his 2017 sophomore campaign. He has now started eight consecutive games and posted the following numbers in those contests: 83 tackles and 9.5 tackles for loss.

This season, the junior leads the team in nearly every defensive category, including tackles (27), tackles for loss (3.5) and sacks (2.0). In addition, he is tied for the defensive lead in snaps played at 185 (also: Ron Smith).



Tezino

SERIES NOTES

- San Diego State and Eastern Michigan will meet for the first time on Saturday. This is
 the start of a home-and-home series, with the Aztecs scheduled to return the game on
 Friday. Sept. 3, 2027.
- The second meeting between the teams is scheduled to occur 3,269 days after the date of the first game (Sept. 22, 2018).
- San Diego State is 12-0-1 against current members of the Mid-American Conference.
- The Aztecs are 7-0-1 against teams that were members of the MAC at the time of the game. Only three times since 1976 have the Aztecs encountered a school from the MAC. In 2013 Famous Idaho Potato Bowl, when SDSU defeated Buffalo, 49-24 and SDSU swept Northern Illinois in a home-and-home series (42-28 in DeKalb in 2016 a





SDSU swept Northern Illinois in a home-and-home series (42-28 in DeKalb in 2016 and 34-28 in San Diego last season).

EASTERN MICHIGAN-SAN DIEGO STATE CONNECTIONS

- Eastern Michigan's Vice President/Director of Athletics Scott Wetherbee served as San Diego State's Assistant Athletic Director for Ticket Operations from 2002-03.
- San Diego State senior DL Anthony Luke, senior S Marc Ellis and Eastern Michigan junior WR Arthur Jackson III are all transfers from American River College in Sacramento. Calif.
- Eastern Michigan Assistant AD for Equipment Operations Ben Herman was formerly the Assistant Director for Equipment Services at San Diego State.
- San Diego State redshirt freshman OL Desmond Bessent, and Eastern Michigan junior WR Isaac Holder and freshman DB Timarcus Simpson are all from Tampa, Fla., and were teammates at Sickles High School.

PLAYER CONNECTIONS

Eastern Michigan	Hometown/High School	San Diego State
LB Kobie Beltram (Antioch HS/City College of San Francisco)	Antioch, Calif.	DL Jalil Lecky (Heritage HS/College of San Mateo)
WR Arthur Jackson III	American River College	LB Anthony Luke
	S Marc Ellis	
OL Jimmy Leatiota	College of San Mateo	DL Jalil Lecky
WR Line Latu		
OL Jimmy Leatiota (Wilcox HS/College of San Mateo)	San Jose, Calif.	LB Josh Bringuel (Bellarmine Prep)
WR Isaac Holder (Sickles HS)	Tampa, Fla.	Ol Desmond Bessent (Sickles HS)
DB Timarcus Simpson (Sickles HS)		
RB Willie Parker (Carrollwood Day School)		

LAST TIME OUT: ARIZONA STATE

San Diego State 28, No. 23/25 Arizona State 21 Sept. 15, 2018 | SDCCU Stadium

SAN DIEGO -- After turning in a suffocating defensive performance for much of the second half, San Diego State weathered some anxious moments in the waning moments of a 28-21 upset over No. 23/25 Arizona State on Sept. 15 at SDCCU Stadium.

With the win, the Aztecs (2-1) defeated the Sun Devils for the second year in a row, improving to 4-1 against Pac-12 Conference teams since the start of the 2016 season after Parker Baldwin batted down a Hail Mary pass at the goal line.

SDSU shredded the nation's leading defense against the run, rushing for a 311 yards on 58 attempts after ASU (2-1) entered the contest yielding just an average of 32.5 yards in its previous two games. For the second straight outing, the Aztecs also controlled the ball over 12 minutes longer than the opposition (36:05-23:55) to help key their win.

Individually, Juwan Washington recorded a game-high 138 rushing yards on 27 carries with one touchdown, while Chase Jasmin added a career-best 112 yards on 19 attempts to go with one TD of his own, giving SDSU multiple 100-yard ground gainers for the 29th time in program history, as the Scarlet and Black improved to 28-1 all-time in that statistic.

However, it was the Aztec defense that played a pivotal role, seizing the momentum after a critical fourth down stop at the SDSU 11 with 1:41 remaining in the second quarter.

Trailing 14-7 after ASU scored on 1-yard sneak by quarterback Manny Wilkins, San Diego State managed just one first down before pinning the Sun Devils deep in their own territory on a 51-yard punt by Brandon Heicklen.

Setting up shop on its own five-yard line, ASU drove deep into Aztec territory, aided by 43-yard completion from Wilkins to wide receiver Frank Darby before the SDSU defense came to life. Wilkins, who threw for 227 yards on 17-of-22 passing up to that point, added another eight yards with a quick screen to Kyle Williams and third down. The Sun Devils passed up a short field-goal attempt, and Aztec defensive tackle Myles Cheatum made them pay with a four-yard sack of Wilkins on 4th-and-1.

Buoyed by its good fortune, SDSU methodically marched 85 yards in 11 plays, capped by Ryan Agnew's first career touchdown

TOP SCORING DEFENSES SINCE 2014

Best s	coring defenses since st	tart of 2014 (min. 45 GP, through Sept. 15).
Rk.	School	Pts. Allowed Per Game
1.	Alabama	14.3
2.	Wisconsin	15.9
3.	Clemson	17.4
4.	Michigan	17.7
5.	Ohio State	18.2
6.	LSU	18.7
7.	Georgia	18.8
8.	Washington	18.9
9.	San Diego State	19.3
10.	Stanford	19.9

TOP TOTAL DEFENSES SINCE 2014

Best total defenses since start of 2014 (min. 45 GP, through Sept. 15).

Rk.	School	Total Yds. Allowed Per Game
1.	Michigan	280.4
2.	Wisconsin	281.4
3.	Alabama	282.3
4.	Clemson	290.6
5.	Georgia	312.6
6.	San Diego State	313.0
7.	Ohio State	315.4
8.	Florida	319.6
9.	Boston College	321.2
10.	LSU	322.5

MOST INTERCEPTIONS SINCE 2014

Below is a list of the most interceptions forced in the FBS since the beginning of the 2014 campaign (through Sept. 15).

Rk.	Team	INT
1.	San Diego State	78
2.	Ohio State	75
3.	Louisville	72
4.	Alabama	70
5.	Louisiana Tech	69
6.	Arkansas State	68
	Boise State	68
	Utah	68
9.	Northern Illinois	67
10.	Houston	64

MOST TURNOVERS FORCED SINCE 2015

Below is a list of the most turnovers forced in the FBS since the beginning of the 2015 campaign (throught Sept. 15).

leam	IO Forced
Utah	95
Washington	88
Alabama	86
Memphis	86
San Diego State	84
Arkansas State	84
Troy	83
Wisconsin	83
Boston College	82
Oklahoma State	81
South Florida	81
Washington State	81
Wyoming	81
	Utah Washington Alabama Memphis San Diego State Arkansas State Troy Wisconsin Boston College Oklahoma State South Florida Washington State

23

FEWEST INT. THROWN SINCE 2015

Georgia Tech

 Fewest INT by an FBS team since 2015 (min. 35 GP; through Sept. 15)

 Rk.
 School
 Int.

 1.
 San Diego State
 15

 2.
 LSU
 17

 3.
 Navy
 20

 4.
 Alabama
 23

127. New Mexico State 60

AZTECS IN THE NFL (AS OF SEPT. 16, 2018)

(According to NFL.com; * - practice squad player; ^ - injured list)

CURRENT NFL TEAM	SDSU LETTERS
ARIZONA CARDINALS Aaron Brewer, LS	2008-09-10-11
ATLANTA FALCONS	
Daniel Brunskill, OT*	2013-14-15-16
Damontae Kazee, S	2013-14-15-16
BALTIMORE RAVENS Nico Siragusa, OG	2013-14-15-16
DETROIT LIONS	
Alex Barrett, DL*	2013-14-15-16
Nick Bawden, FB^	2014, 16-17
Donnel Pumphrey, RB*	2013-14-15-16
PITTSBURGH STEELERS	0010 11 10 10
Nat Berhe, S	2010-11-12-13
SEATTLE SEAHAWKS	
Rashaad Penny, RB	2014-15-16-17

pass, a nine-yard strike to Tim Wilson Jr. in the right corner of the end zone with just eight ticks left before intermission, which knotted the score at 14-14.

Agnew, who was just 3-of-9 passing for 24 yards in his first career start up to that point, completed 6 of 9 throws for 77 yards on the game-tying drive after starting things off with an 8-yard scramble.

The Aztecs completely dominated the third quarter, limiting the Sun Devils to just 13 total yards and zero first downs on three possessions, maintaining a firm grip on the clock (10:33-4:27).

In the interim, SDSU took the lead for good at 17-14 when John Baron drilled a career-long 54 yard field-goal at the 7:46 mark of the period, which is tied for the second-longest in program history. Agnew had the Aztecs marching once again, threading a pair of 11-yard passes to tight end Parker Houston and fullback Issac Lessard sandwiched around a 13-yard run by Washington. However, the Aztecs were unable to overcome a 7-yard sack, setting up Baron's long-distance boot.

Baron also connected from 36 yards out on SDSU's first foray of the fourth quarter, extending its advantage to 20-14 with 11:34 to go in the game. With the kick, Baron notched his second straight game with multiple field goals and the 13th time in his career. Washington rushed for 36 yards on the drive, including a four-yard burst on 4-and-1 at the ASU 35 to keep the advance alive.

After holding the Sun Devils to a three-and-out, the Aztecs looked to put the game out of reach as Jasmin took center stage, rushing 11 times for 76 yards on the team's 13-play drive, punctuated by a 3-yard touchdown. After Agnew hit Kahale Warring in the left corner of the end zone for the 2-point conversion, SDSU was seemingly in control 28-14 with just 4:14 left in contest.

ASU finally woke up from its offensive slumber with a quick 82-yard incursion downfield, as Wilkins hooked up with N'Keal Harry for a 7-yard touchdown pass, cutting the deficit to 28-21 with 1:39 to go.

After an unsuccessful onside kick, the Aztecs tried to run out the clock and Jasmin appeared to give the host school a clinching first down with a 20-yard run up the

middle; however, the Sun Devils' Jay Jay Wilson stripped the ball just before Jasmin hit the ground and Aashari Crosswell recovered at the 23, giving the ASU one final hope with 43 seconds remaining.

The Sun Devils got to midfield and Wilkins appeared to hit Darby with a long throw down to the SDSU 2-yard line with six seconds to go, but a replay review on a Aztec targeting penalty revealed the ball fell incomplete. Then on the final play from the SDSU 35, Baldwin knocked down a Wilkins pass at the goal line, as the Aztec bench erupted in jubilation.

Kyahva Tezino led San Diego State with nine tackles, including two for loss and one sack, while Trenton Thompson (one sack) and Ron Smith added seven stops apiece. In addition, Kyree Woods got into the act with six tackles of his own to go with four pass breakups.

Offensively, Agnew completed 12 of 24 passes for 129 yards and one touchdown, becoming the first quarterback from a non-Power 5 school to beat a nationally ranked team from a Power 5 conference in his starting quarterback debut since 2009. Warring finished with four catches for 30 yards, while Washington and Ethan Dedeaux added two receptions each.

Conversely, Wilkins paced the Sun Devils with 341 yards passing, completing 31 of 46 attempts for two touchdowns, while Harry hauled in nine receptions for 86 yards and one score. In addition, Frank Darby (5 rec.) led all players with 127 receiving yards, including a 51-yarder to help set up ASU's second touchdown of the night.

However, the Aztecs limited the Sun Devils to just 36 yards rushing, marking their third straight game holding an opponent under 55 yards on the ground.

Earlier, the teams alternated punts the first five possessions of the game before ASU dented the scoreboard on Wilkins' 12-yard touchdown pass to Brandon Aiyuk with 41 seconds to go in the first quarter.

SDSU responded with a lengthy scoring march of its own, sustained when the Aztecs gambled on a 4th-and-2 situation from the Sun Devil 18. Agnew hooked up with Warring for a 5-yard gain on a play-action pass, while Washington found the end zone on the very next play with a 13-yard burst up the middle to even the score at 7-7 with 10:28 left in the second period.

1>



SDSU-ARIZONA STATE

Sept. 15, 2018 | SDCCU Stadium | San Diego, Calof.

Attendance: 34,641 | Weather: Clear skies, 73 degrees, calm wind

	1	2	3	4		Total
Arizona State	7	7	0	7	-	21
San Diego State	0	14	3	11	-	28

SCORING SUMMARY

OCCITATIO COMMINATO	
ASU - Aiyuk 12-yd pass from Wilkins (Ruiz kick)	(0:41, 1st)
SDSU - Washington 13-yd run (Baron kick)	(10:28, 2nd)
ASU - Wilkins 1-yd run (Ruiz kick)	(8:06, 2nd)
SDSU - Wilson 9-yd pass from Agnew (Baron kick)	(0:08, 2nd)
SDSU - Baron 54-yd field goal	(7:46, 3rd)
SDSU - Baron 36-yd field goal	(11:34, 4th)
SDSU - Jasmin 3-yd run (Warring pass from Agnew)	(4:14, 4th)
ASU - N'Keal 7-yd pass from Wilkins (Ruiz kick)	(1:40, 4th)

TEAM STATS

	Arizona State	San Diego State
First Downs	21	27
Rushes-Yards	24-36	58-311
Passing Yards	341	129
C-A-I	31-46-0	12-24-0
Total Offense	377	440
Fumbles-Lost	1-0	2-1
Penalties-Yards	7-39	9-85
Possession Time	23:55	36:05
Turnovers	0	1
Average Field Position	ASU 21	SDSU 27

INDIVIDUAL STATS

Rushing (Atts.-Yards-TDs): ASU: Benjamin 13-21-0; Wilkins 7-16-1; Floyd 2-6-0; Team 2-(-7)-0. <u>SDSU</u>: Washington 27-138-1; Jasmin 19-112-1; Agnew 9-36-0; Byrd 1-11-0; Busbee 1-8-0; Dedeaux 1-6-0.

Passing (Comp.-Att.-Int., Yards, TDs): <u>ASU</u>: Wilkins 31-46-0, 341, 2. <u>SDSU</u>: Agnew 12-24-0, 129, 1. Receiving (No.-Yards-TDs): ASU: N'Keal 9-86-1; Beniamin 7-44-0; Darby 5-127-0;

Williams 4-34-0; Aiyuk 3-33-1; Jenkins 2-11-0; Hudson 1-6-0. <u>SDSU</u>: Warring 4-30-0; Dedeaux 2-30-0; Washington 2-26-0; Busbee 1-12-0; Houston 1-11-0; Lessard 1-11-0; Wilson 1-9-1.

POSTGAME NOTES: ARIZONA STATE

Big Notes

Ryan Agnew became the first quarterback from a non-Power 5 school to beat a nationally ranked team from a Power 5 school in

- his starting debut since USF's B.J. Daniels against No. 18 Florida State on Sept. 26, 2009.
- SDSU improved to 4-1 against the Pac-12 since the start of the 2016 season. Included in the four wins are two victories against ranked Pac-12 squads (No. 19/19 Stanford on Sept. 16, 2017 and tonight vs. No. 23/25 Arizona State).
- The Sun Devils entered the game ranked first in the country in rushing yards allowed per game (32.5), including only one touchdown on 61 attempts (1.1 avg.). Tonight San Diego State rushed for 311 yards and two touchdowns on 58 carries (5.4 avg.).
- SDSU's 311 rushing yards tonight vs. No. 23/25 Arizona State are the most against an AP Top 25 team this season.
- San Diego State outrushed Arizona State by 275 yards, its largest margin against a nationally ranked school in its DI history (previous best was 187 vs. No. 13 Florida State on Nov. 19, 1977.
- San Diego State had multiple 100-yard rushers (Juwan Washington 138, Chase Jasmin 112) in the same game for the 29th time and for the first time since Nov. 4, 2017. The Aztecs are 28-1 with 18 straight wins when accomplishing the feat (15-0 in Rocky Long era).
- SDSU had a 100-yard rusher in its eighth straight game (nine, 100-yard rushers total), and has one in 25 of its last 30 games since 2016 (32, 100-yard rushers total) and 34 of the 44 games since Jeff Horton took over as the offensive coordinator in 2015 (44, 100-yard rushers total).
- San Diego State won its 38th straight regular-season game when rushing for 200-plus yards.
- The Aztecs now have two of the four lowest rushing yards allowed against AP Top 25 teams this season. SDSU's 36 rushing yards allowed tonight vs. No. 23/25 Arizona State were the third fewest, while the 50 yards allowed at No. 13/13 Stanford were the fourth fewest
- Arizona State had scored on 64 consecutive red zone trips prior to SDSU stopping the Sun Devils in the second quarter. The last time ASU failed to score in the red zone prior to tonight was in the second quarter at Washington on Nov. 19, 2016.
- San Diego State improved to 17-3 in its last 20 home games dating back to Oct. 3, 2015. During that stretch, the Aztecs have outscored the opposition, 637-363.
- The Aztecs improved to 14-4 in their last 18 games, 20-6 in their last 26 and 33-7 in their last 40.

Rocky Long (all notes below are in SDSU's Division I era)

- At San Diego State, Rocky Long owns a 3-6 record against AP Top 25 teams. All other Aztec coaches are a combined 6-57.
- Long has three AP Top 25 wins as a head coach. No other SDSU football coach has more than one.
- Rocky Long improved to 8-1 in his last nine games against coaches in their first year at their school.

Team Notes

- SDSU improved to 28-2 in the last 30 games it owned an edge in time of possession.
- San Diego State has now won 15 straight games when having at least 35 minutes of possession.
- The Aztecs have won 10 of their last 11 games played in the month of September.
- The Aztecs won their 31st consecutive game when holding their opponent to 24 or less points (54-4 in the Rocky Long era).
- Of the last 26 fourth-down chances against the Aztec defense dating back to 2016, opponents have converted just four times (15.4 pct.).
- SDSU won its 28th straight game (45-7 in the Rocky Long era) when reaching at least 400 yards of total offense.
- The Aztecs won their 15th straight home game when leading after three quarters.
- SDSU improved to 32-4 since Oct. 3, 2015 when scoring at least 20 points and 64-15 in the Rocky Long era when scoring just 20 or more points.

Series Notes

- San Diego State has won two straight games against Arizona State and are now 2-10-1 all-time vs. the Sun Devils.
- The Aztecs improved to 1-5-1 against ASU in San Diego.

Trends

- SDSU started with the ball for the 74th time in the last 87 games.
- The Aztecs have now gone 146 games without suffering a shutout (Nov. 18, 2006 at TCU), which is the second-longest streak among current Mountain West schools (Boise State at 268).
- SDSU held its opponent scoreless on its opening drive for the 33rd time over the last 41 games and for the 34th time since 2015 (44 games).
- San Diego State had scored at least one touchdown in the first quarter in seven straight games prior to tonight.

TRENDING NOW

- San Diego State has won 14 of its last 18 games (14-4), is 20-6 in its last 26 games and 33-7 of its last 40 contests.
- The Aztecs are 24-4 in their last 28 games against Mountain West opponents.
- SDSU has won 15 of its last 16 games against MW West Division opponents (dates back to Nov. 1, 2014), only falling to Fresno State
 on Oct. 21, 2017.
- San Diego State has won six of its last seven road games (6-1).
- The Aztecs have won 14 of their last 17 true road games (started Oct. 10, 2015 at Hawai'i) and 16 of their last 20 games away from San Diego (also defeated Houston in 2016 Las Vegas Bowl and Cincinnati in 2015 Hawai'i Bowl).
- SDSU has won 38 consecutive regular-season games (does not include bowl games) when rushing for at least 200 yards (last regular-season loss: San José State, Sept. 22, 2015).
- San Diego State has won 23 straight games when having a turnover advantage (last loss: vs. Navy, Dec. 23, 2014) and is 26-2 the last 28 times it has been even or had a turnover advantage in a game.
- The Aztecs have won 23 consecutive games when forcing at least two turnovers in a game.
- SDSU is 57-11 this decade when holding its opponent to a passing rating of 130.0 or less.

EASTERN MICHIGAN (2-1, 0-1 MAC)

Aug. 31	Monmouth	W, 51-17
Sept. 8	at Purdue	W, 20-19
Sept. 15	at Buffalo*	L, 28-35
Sept. 22	at San Diego State	7:30 p.m. PT
Sept. 29	Northern Illinois*	6 p.m. ET
Oct. 6	at Western Michigan*	Noon ET
Oct. 13	Toledo*	TBA
Oct. 20	at Ball State*	3 p.m. ET
Oct. 27	Army West Point	TBA
Nov. 3	Central Michigan*	Noon ET
Nov. 10	Akron*	Noon ET
Nov. 23	at Kent State*	TBA

TEAM COMPARISON (2018)

(National rankings in parentheses; through games of Sept. 15)

Category	San Diego State	Eastern Mich.
Record	2-1	2-1
Conference	0-0	0-0
Scoring Offense	22.00 (107)	33.00 (60)
Scoring Defense	22.00 (53)	23.67 (64)
Scoring Differential^	-7.00 (82)	-3.00 (73)
^ ranking and numbers only includ	•	107 00 (100)
Rushing Offense Passing Offense	206.33 (45) 171.00 (111)	127.33 (108) 332.33 (13)
Total Offense	377.33 (95)	459.67 (45)
Passing Efficiency	121.48 (97)	178.94 (12)
russing Emcloney	121.40 (77)	170.74 (12)
Rushing Defense	46.33 (4)	230.67 (116)
Passing Defense	284.67 (108)	219.67 (70)
Total Defense	331.00 (45)	450.33 (100)
Passing Eff. Defense	161.69 (114)	135.32 (84)
Net Punting	37.07 (80)	41.40 (21)
Punt Returns	1.00 (111)	9.50 (55)
Kickoff Returns	17.75 (98)	n/a (n/a)
Punt Return Def.	9.60 (87)	4.71 (54)
Kick Return Def.	14.50 (14)	13.14 (8)
Interceptions Thrown	2 (44)	1 (15)
Fumbles Lost	2 (59)	1 (16)
Passes Intercepted	1 (93)	1 (93)
Fumbles Recovered	0 (80)	3 (17)
Turnovers Lost	4 (56)	2 (7)
Turnovers Gained	1 (121)	4 (68)
Turnover Margin	-1.00 (111)	+0.67 (29)
Sacks	2.33 (45)	1.33 (99)
Tackles for Loss	5.67 (74)	3.67 (116)
Sacks Allowed	2.67 (100)	4.00 (124)
TFL Allowed	7.33 (103)	7.33 (103)
First Downs Off.	63 (63)	68 (47)
First Downs Def.	44 (50)	60 (80)
3rd Down Conv. %	37.50 (80)	42.11 (59)
4th Down Conv. %	75.00 (25)	50.00 (70)
3D Conv. % Def.	36.84 (63)	41.46 (92)
4D Conv. % Def.	0.00(1)	28.57 (30)
Fewest Penalties	9.33 (119)	9.33 (119)
Fewest Penalty Yds.	87.67 (122)	78.00 (110)
Red Zone Offense	100 00 /11	00 21 /27\
Red Zone Offense	100.00 (1) 75.00 (39)	92.31 (37) 57.14 (8)
VER TRIE DEIGIIZE	7 3.00 (37)	J/.14 (0)
Time of Possession	33:39 (18)	29:59 (73)

SDSU IN THE RANKINGS (2018)

Category	Pct./No.	NCAA	MW
Rushing Offense	206.33	45	4
Passing Offense	171.00	111	9
Total Offense	377.33	95	10
Scoring Offense	22.00	107	10
Passing Efficiency	121.48	97	10
Rushing Defense	46.33	4	2
Passing Defense	284.67	108	10
Total Defense	331.00	45	4
Scoring Defense	22.00	53	4
Passing Efficiency Defense	161.69	114	10
Net Punting	37.07	80	6
Punt Returns	1.00	111	10
Kickoff Returns	17.75	98	9
Kickoff Return Yardage Def.	14.50	14	2
Punt Return Yardage Def.	9.60	87	6
Interceptions Thrown	2	44	5
Fumbles Lost	2	59	3
Passes Had Intercepted	1	93	10
Fumbles Recovered	0	80	- 11
Turnovers Lost	4	56	5
Turnovers Gained	1	121	12
Turnover Margin	-1.00	111	12
Sacks	2.33	45	5
Tackles for Loss	5.67	74	5
Sacks Allowed	2.67	100	9
Tackles for Loss Allowed	7.33	103	12
First Downs	63	63	8
Opponent First Downs	50	44	4
3rd Down Conversion Pct.	37.50	80	8
4th Down Conversion Pct.	75.00	25	4
3rd Down Defense	36.84	63	6
4th Down Defense	0.00	- 1	- 1
Fewest Penalties	9.33	119	12
Fewest Yards Penalized	87.67	122	12
Red Zone Offense	100.00	- 1	- 1
Red Zone Defense	75.00	39	5 2
Time of Possession	33:39	18	
Field Goal Percentage	100.00	- 1	- 1
PAT Kicking	100.00	- 1	- 1
Red indicates top 20 in FBS or Mounta	in West leade	r	

LONG ERA DEFENSIVE SCORING PLA	YS
2017	
Tariq Thompson83-yd INT vs. Northern Illinois (S.30)	(TD)
2016	
Ron Smith54-yd INT vs. Houston (D.17)	(TD)
Damontae Kazee54-yd INT vs. Hawai'i (N.5)	(TD)
Ron Smith14-vd INT vs. Hawai'i (N.5)	(TD)
Malik Smith28-yd INT at Utah State (0.28)	(TD)
Ronley Lakalaka9-yd INT vs. California (S.10)	(TD)
, , , , , , , , , , , , , , , , , , , ,	
2015	
Alex Barrett43-yd INT vs. Cincinnati (D.24)	(TD)
Damontae Kazee55-yd INI at Colorado St. (U.31)	(UD)
Calvin Munson67-vd INT vs. San Dieao (S.6)	(TD)
19-yd INT vs. San Diego (S.6)	(TD)
,	
2014	
Calvin Munson56-yd INT vs. Air Force (N.21)	(TD)
2013	
J.J. Whittaker18-yd INT vs. Boise State (N.23)	(TD)
0010	
2012	/TD\
Everett Beed52-yd FR vs. Air Force (N.10)	(UI)
Leon McFadden96-yd INT at Fresno State (S.29)	(UI)
Eric Pinkins32-yd INT at Fresno State (S.29)	(UI)
Leon McFadden28-yd INT vs. North Dakota (S.15)	(עו)
0010	
2010 Jerome LongFR in end zone after Rob Andrews	./ FE
Jerome Longat TCU (N.13) (Saf	11 c
ai ICU (N.13) (Sat	elyj
2009	

Dey Juan Hemmings14-yd FR after Ernie Lawson's FF

Luke Laoloni

.55-yd INT at UNLV (N.28) (TD)

.....vs. New Mexico State (0.3) (TD)
.QB fell in end zone vs. So. Utah (S.12) (Safety)

- San Diego State is 28-2 the last 30 times when owing an edge in time of possession (last loss: vs. Fresno State, Oct. 21, 2017).
- The Aztecs are 30-4 the last 34 times the opponent does not reach 400 yards of total offense. San Diego State is 31-5 since the start of the 2015 campaign when holding an opponent below 400 yards.
- SDSU is 27-4 the last 31 times it has committed one turnover or less.
- Christian Chapman is a SDSU DI-era record 24-7 (.774) as the starting quarterback. That is the highest win percentage in the school's Division I era (since 1969) (min. 15 starts). On Sept. 8, he passed Ryan Lindley (2008-11) for the most victories by an Aztec quarterback in the Division I era.
- San Diego State has the nation's best turnover ratio (+39) since the beginning of the 2015 season. The Aztecs have one turnover or less in 11 of the last 15 games.

THE PROGRAM

Below are a few tidbits on the San Diego State football program. The Aztecs are coming off three straight seasons with at least 10 wins.

- San Diego State is one of 17 teams nationally to play in a bowl game each of the last eight seasons (2010-17) and one of just two from the Group of 5 (also Boise State).
- With 10 victories last season, San Diego State has recorded its third straight campaign with double-digit wins. It marks the seventh time in the Division I era and the 10 time in school history that it has recorded a double-digit win season. Prior to 2015, San Diego State went 37 seasons without recording a 10-win campaign.
- San Diego State is one of seven teams to win at least 10 games each of the last three seasons (others: Alabama, Clemson, Ohio State, Oklahoma, Oklahoma State, Wisconsin). <<< See chart on page 4, left
 Since the beginning of the 2015 campaign, San Diego State has won 34 games. That is tied for the sixth-highest win total nationally during that span, trailing only Alabama (44), Clemson (43), Ohio State (38), Oklahoma (37) and Wisconsin (36).</p>
- Among California's seven FBS schools, San Diego State owns the second-highest winning percentage this decade. The Aztecs' record
 of 75-34 trails only Stanford and ahead of USC, UCLA, Fresno State, California and San José State.
- San Diego State has advanced to eight consecutive bowl games. The Aztecs join Stanford as the only football teams in California -FBS or NFL - to advance to the postseason in each of the past eight seasons.
- With bowl game appearances in a school-record eight straight seasons, the Aztecs have equaled their total number of bowls played
 in the 87 prior seasons (1921 through 2009).
- Aztec head coach Rocky Long is in his eighth season as head coach and 10th year on The Mesa. The Mountain West's all-time
 winningest coach, Long has guided SDSU to 66 victories.
- Between 2000-09, SDSU was 38-80 (.322) and owned the nation's 106th-best winning percentage. Since 2010, San Diego State is 75-34 (.688) and owns the nation's 17th-best winning percentage.
- With 75 wins in their last 109 games (75-34 since the beginning of the 2010 campaign), the Aztecs have equaled their win total from the previous 195 games (75-120).
- San Diego State won 32 games from 2015-17. That is the most prolific three-year period in school history. The previous mark was set when the Aztecs won 30 games from 1966-68 just prior to the Division I era.

CHAPMAN IS WINNING GAMES, CLIMBING CHARTS

San Diego State junior quarterback Christian Chapman made his 31st consecutive start against Sacramento State on Sept. 8. In addition to being the signal-caller over San Diego State's most successful period in program history, the Carlsbad native is in extremely rare company.

Below are a few of his accomplishments.

- Chapman is 24-7 as a starter. The 77.4 winning percentage is the highest in San Diego State's Division I era (min. 15 starts.).
- With 24 career victories, Chapman surpassed Ryan Lindley (23), current SDSU defensive GA coach, for the
 most wins as a starter at quarterback in the Division I era for the Aztecs.
- Chapman has the longest active streak in FBS in games with fewer than two interceptions as a starting quarterback at 21
- terback at 31.

 His streak of 31 straight quarterback starts without more than one interception is the second-longest streak
- His streak of 31 straight quarterback starts without more than one interception is the second-longest strec since 2012, only trailing Navy's Keenan Reynolds (45 games).
- Chapman has 4,528 career passing yards. That ranks 14th on the school's career list.
- San Diego State is 11-0 when he has a passer rating of 165.0 or higher.
- Chapman has nine career games with multiple touchdown passes and has never thrown more than one interception in a game (38 career games).

BULLET NOTES - OFFENSE

- San Diego State returns seven starters on offense this season senior quarterback <u>Christian Chapman</u>, sophomore center <u>Dominic Gudino</u>, junior left guard <u>Daishawn Dixon</u>, sophomore right guard <u>Keith Ismael</u>, senior right tackle <u>Ryan Pope</u>, sophomore left tackle <u>Tyler Roemer</u>, senior wide receiver <u>Fred Trevillion</u>. Of those seven players, only three are seniors (also two juniors, three sophomores).
- <u>Jeff Horton</u> is in his eighth season at San Diego State and his fourth as SDSU's offensive coordinator (served the previous four seasons as an assistant head coach and running backs coach). Among his other experience, he served as the head coach at Nevada and UNLV and interim head coach at Minnesota. In addition to being the offensive coordinator, he is also an associate head coach.
- Junior quarterback Ryan Agnew is scheduled to make his second career start at quarterback for the Aztecs this Saturday. Last week, he became the first player other than Chapman to start a game for the Aztecs since Nov. 28, 2015.
- Agnew become the 43rd different player to start at quarterback for the Aztecs in the Division I era (see page 205 of the media guide for de-



Chapman

tails). Of the 42 players making their inaugural SDSU start in the Division I era, Agnew became the 20th to win their first start. The last three players making their first start Maxwell Smith (Aug. 30, 2015) and Christian Chapman (Dec. 5, 2015) were victorious.

- Full bios of selected offensive players:
 - Rvan Aanew pas. 24-25
 - Christian Chapman pgs. 31-32
 - Kahale Warring pgs. 52-53
 - Juwan Washington pgs. 53-55

OFFENSIVE NUMBERS

- San Diego State ranks 19th nationally this season in time of possession (33:39). Twice in three games this season the Aztecs have accumulated more than 36 minutes of TOP. SDSU is 17-3 with 13 straight wins under Rocky Long when getting at least 36 minutes of time of possession.
- SDSU has scored 27 or more points in 20 of the last 24 games and in 32 of the last 39 games.
- San Diego State has scored 30 or more points in 25 of their last 38 games (1,268 points total, 33.4 ppg).
- The Aztecs are 33-3 the last 36 times they have scored at least 30 points and 45-8 in the Rocky Long era when scoring 30-plus points.
- Since Oct. 3, 2015, San Diego State is 32-4 when scoring at least 20 points.
- Since the beginning of 2014, SDSU is 34-6 when committing one turnover or less and 7-10 when having two or more turnovers in the game. San Diego State has one turnover or less in 33 of the 44 games since the start of the 2015 campaign.
- San Diego State has one turnover or less in 12 of its last 15 games.
- SDSU is 28-2 in the last 30 games when owning an edge in time of possession.
- San Diego State is 64-15 in the Rocky Long era when scoring just 20 or more points.
- The Aztec offense had the second-fewest interceptions last season (4).
- <u>Chapman</u> had started 31 consecutive games, the longest streak on either side of the ball, before missing the Arizona State game with a knee injury.
- Juwan Washington has all of his 22 touchdowns (18 rushing, three kick return, one receiving) over the last 23 games.
- SDSU did not punt at San Jose State last season (Nov. 4) for the first time since 2010 and for just the third time since 1996.
- The Aztecs posted the best third-down conversion percentage in the country last season at San Jose State, going 11-for-13 (84.6 pct.)
- San Diego State outgained San Jose State, 648-200, last season. The 448-yard margin was the best in SDSU's Division I history (since 1969) (No. 2 was +403 vs. Eastern Illinois on Oct. 6, 2011).
- SDSU had 31 first downs at San Jose State last year, while allowing just eight. The margin of 23 was tied for the best mark in the Aztecs' DI history (also Oct. 31, 1970 vs. Fresno State).
- San Diego State's 31 first downs against SJSU were its most since also earning 32 vs. Wyoming on Nov. 3, 2007.
- The Aztecs had the ball for 43:19 at San Jose State in the game last year, their most in a game since at least 1982 and the fourth most in a FBS game this season.

RUSHING OFFENSE

- Since <u>Jeff Horton</u> took over as offensive coordinator prior to the 2015 campaign, San Diego State is 11th nationally in rushing yards per game (246.5), 14th in rushing touchdowns (105) and 16th in rushing yards per carry (5.4).
- San Diego State is 40-1 in its last 41 games when rushing for at least 200 yards (won 38 straight regular-season games).
- San Diego State has a 100-yard rusher in all three games this season (4, 100-yard rushers total) and has at least one in 25 of its last 30 games since 2016 (33, 100-yard rushers total) and 34 of the 44 games since Jeff Horton took over as the offensive coordinator in 2015 (45, 100-yard rushers total). Since Horton arrived as the running back coach in 2011, SDSU has a 100-yard rusher in 70 of the 96 games and 85, 100-yard rushers overall.
- <u>Juwan Washington</u> has 18 career rushes for 20-plus yards.
- Washington ranks fourth in FBS in rushing yards (452, 1st in MW) and rushing yards per game (150.67, 1st in MW), fifth in all-purpose yards per game (190.00, 1st in MW), tied for ninth in rushing touchdowns (5, 1st in MW), tied for 12th in total touchdowns (5, 2nd in MW), tied for 20th in total points (30, 4th in MW) and tied for 25th in points per game (10.00, 3rd in MW).
- When the game is within seven points in the fourth quarter, <u>Washington</u> has rushed 16 times for 98 yards (6.1 avg.) with two touchdowns.
- Washington was one of just three Aztec running backs in program history to start the season with at least two straight 150-yard rushing games (Marshall Faulk, 1992 and Rashaad Penny, 2017).
- According to Pro Football Focus, Washington leads the country with 28 forced missed tackles (No. 2 is 19) and is tied for the FBS lead in 15-yard runs (7).
- Washington became the 16th Aztec to rush for 100-plus yards in a season opener (17th occasion overall) when he rushed for 158 yards at No. 13/13 Stanford.
- Washington's 158 yards rank as the sixth most in a season opener by SDSU in the Division I era (since 1969) and the eighth most
 against a nationally ranked opponent.
- Washington's 6.6 yards rush average was the highest by any Aztec player with at least 15 carries against an AP Top 25 opponent since Ronnie Hillman (24 carries, 191 yards) averaged 8.0 yards per carry vs. No. 22 Air Force on Oct. 16, 2010.
- SDSU set a school record with 554 rushing yards at San Jose State last season (Nov. 4, 2017), bettering its 474 set Nov. 12, 2016 at Nevada.
- San Diego State's six rushing touchdowns at San Jose State last year were its most since also scoring six times at Hawai'i on Oct. 5, 1001
- San Diego State had two 100-yard rushers last week vs. No. 23/25 Arizona State (<u>Juwan Washington</u> 138 and <u>Chase Jasmin</u> 112) for the 29th time in program history (the Aztecs are 28-1 in those occasions, including a 15-0 mark in the Rocky Long era)

<u>SDSU IN</u>DIVIDUAL RANKINGS (2018

(Top 10 MW; Top 75 NCAA)				
Player	Category	Pct./No.	NCAA Rk.	MW Rk.
John Baron	FG Pct.	100.00	- 1	- 1
	PAT Pct.	100.00	1	1
	FG PG	1.67	19	3
	Kicking Pts.	20	56	9
Noble Hall	Interceptions	1	42	9
Brandon Heicklen	Punt Avg.	40.50	8	58
Chibu Onyeukwu	Sacks PG	0.50		10
Kyahva Tezino	Tackles PG	9.00	45	6
	Sacks PG	0.67	61	5
Juwan Washington	Rush Yards	452	4	1
	Rush YPG	150.67	4	1
	AP YPG	190.00	5	1
	Rush TD	5	9	1
	Total TD	5	12	2
	Total Points	30	20	4
	Points PG	10.00	25	3
	Rush YPC	5.20	64	3
	KR Avg.	17.75	69	8
	Total Off.	150.67		8
	Pts Resp. PG	10.00		9
Tim Wilson	Yds. Per Rec.	17.67		4
Kyree Woods	PD PG	1.33	48	5

Red indicates top 25 in FBS or Mountain West leader

LONG ERA SPECIAL TEAMS SCORING PLAYS*

2017	
Juwan Washington	78-yd KR vs. Army West Point (D.23) (TD)
	100-yd KR vs. Nevada (N.18) (TD)
Rashaad Penny	70-yd PR vs. Nevada (N.18) (TD)
Juwan Washington	96-yd KR vs. Northern Illinois (S.30) (TD)
	99-yd KR at Arizona State (S.9) (TD)
2016	
Juwan Washington	92-yd KR at Wyoming (N.19) (TD
	93-yd KR at Wyoming (N.19) (TD)
Rashaad Penny	100-yd KR vs. California (S.10) (TD)
2015	
Rashaad Penny	100-yd KR vs. Cincinnati (D.24) (TD)
Damontae Kazee	66-yd PR at UNLV (N.21) (TD)
Rashaad Penny	
Rashaad Penny	97-yd KR vs. San Diego (S.5) (TD)
2014	
Lloyd Mills	67-yd PR vs. Northern Arizona (A.30) (TD)
2013	
Tim Vizzi	71-yd PR at UNLV (N.30) (TD)
Tim Vizzi	
Team	Fumbled punt out of end zone (0.4) (Safety)
Sam Meredith	PAT block; David Lamar returned for
	.def. PAT at New Mexico State (S.28) (2 pts.)
2012	
Colin Lockett	100-yd KR at Boise State (N.3) (TD)
Colin Lockett	96-yd KR vs. Army (S.8) (TD)
2011	
Brandon Davis	98-yd KR at Air Force (0.13) (TD)
Colin Lockett	94-yd KR vs. Cal Poly (S.3) (TD)
	he became SDSU's head coach in 2011

ATTEC CAPTAINS

AZILC CATTAINS	
Aug. 31 at No. 13/13 Stanford	K John Baron II QB Christian Chapman DT Noble Hall LB Ronley Lakalaka
Sept. 8 vs. Sacramento State	AZ Parker Baldwin DE Anthony Luke WR Fred Trevillion FB Chad Woolsey
Sept. 15 vs. No. 23/25 Arizona State	K John Baron II AZ Parker Baldwin LB Ronley Lakalaka RT Ryan Pope RB Juwan Washington
Sept. 22 at Eastern Michigan	TBA
Oct. 6 at Boise State*	TBA
Oct. 12 vs. Air Force*	TBA
Oct. 20 vs. San Jose State*	TBA
Oct. 27 at Nevada*	TBA
Nov. 3 at New Mexico*	TBA
Nov. 10 vs. UNLV*	TBA
Nov. 17 at Fresno State*	TBA

SDSU FUTURE NON-LEAGUE SCHEDULES

TBA

Nov. 24 vs. Hawai'i*

ונענ	J I U I U K L N U I	I-LLAU	TE SCHEDOLE
. <u>2019</u>		2023	
Aug. 31	Weber State	Sept. 2	New Mexico State
Sept. 7	at UCLA	Sept. 16	at Oregon State
Sept. 14	at New Mexico State	Sept. 23	UCLA
Nov. 30	Brigham Young		
		<u>2024</u>	
<u>2020</u>		Sept. 7	Washington State
Sept. 5	Sacramento State		
Sept. 12	at Toledo	<u>2025</u>	
Sept. 19	UCLA	Sept. 6	at Washington State
Nov. 14	at Brigham Young		
		<u>2026</u>	
<u>2021</u>		Sept. 12	at UCLA
Sept. 4	New Mexico State	Sept. 19	Oregon State
Sept. 11	at Arizona		
Sept. 18	Utah	<u>2027</u>	
		Sept. 3	at Eastern Michigan
<u>2022</u>		Sept. 18	at Arizona State
Sept. 3	Arizona		
Sept. 10	Toledo	<u>2028</u>	
Sept. 17	at Utah	Sept. 16	vs. Arizona State
		1	

- and now have multiple 100-yard rushers eight times in the last 25 games.
- Washington and Jasmin became the 20th different combination in program history to record a 100-yard rushing game in the same aame.
- Jasmin became the 77th different player in school history with a 100-yard rushing game.
- San Diego State owned a rushing advantage of 521 yards at San Jose State, the best rushing margin in its DI history (No. 2 was 384 at Nevada on Nov. 12, 2016).
- If you take away the one time that <u>Ryan Agnew</u> has been sacked this year (for seven yards), he has rushed 11 times for 64 yards (5.8 avg.).
- If you take away the seven times <u>Christian Chapman</u> has been sacked this year (for 62 yards), he has rushed once for six yards (6.0 avg).

PASSING OFFENSE

- Since the start of the 2017 season, San Diego State has thrown six interceptions. That is tied with Army for the third-fewest picks in the nation (Alabama and LSU, 4).
- The Aztecs had their fewest pass attempts (7) in their Division I era at San José State last season (Nov. 4, 2017), while recording their third-highest passing efficiency (245.66).
- <u>Christian Chapman</u> is 24-7 as a starting quarterback, winning both the 2015 and 2016 MW Championship game and the 2015 Hawai'i Bowl and 2016 Las Vegas Bowl.
- In five career postseason appearances (MW championships and bowl games), <u>Chapman</u> is 4-1 and has completed 39 of 62 attempts (62.9 pct.) for 554 yards and three touchdowns against two interceptions for a 147.48 pass efficiency rating.
- Chapman has the longest streak of games with one or less interceptions (31) among active FBS quarterbacks.
- <u>Chapman's</u> streak is also the longest in FBS play since Navy's Keenan Reynolds went 45 games without more than one interception in a game from 2012-15.
- <u>Chapman's</u> all-time SDSU Division I era (since 1969) ranks (min. 15 starts): first in quarterback victories (24) and in quarterback winning percentage (.774), and sixth in pass efficiency rating (143.7).
- Chapman has nine career games with multiple touchdown passes and has never thrown more than one interception in a game.
- <u>Chapman</u> has four second-half come-from-behind wins, tied with David Lowery and Mark Halda for the fourth most in SDSU's Division I era (since 1969).
- <u>Chapman's</u> 31 consecutive starts at quarterback were the program's most since Ryan Lindley started a school-record 44 straight from Oct. 18, 2008-Dec. 17, 2011.
- For his career, Chapman has 35 touchdown passes against 11 interceptions.
- Chapman's 167 attempts without an interception last year was only 11 shy of Dan McGwire's school record of 178 set in 1990.
- Against No. 23/25 Arizona State, Ryan Agnew became the first quarterback from a non-Power 5 school to beat a nationally ranked team from a Power 5 school in his starting debut since USF's B.J. Daniels against No. 18 Florida State on Sept. 26, 2009.
- Agnew became the third straight Aztec starting quarterback to win his Aztec debut (also Maxwell Smith vs. San Diego on Aug. 30, 2015 and Chapman vs. Air Force on Dec. 5, 2015) (SDSU quarterbacks were just 1-13 in the previous 14 starting debuts).
- Agnew also became the first Aztec quarterback to beat a nationally ranked team in his starting debut (other quarterbacks were 0-4 when their debut was against a ranked squad).
- Fred Trevillion ranks sixth among active FBS players in career catch average (23.8, min. 16 receptions).
- <u>Trevillion</u> led the country with a 27.2-yard catch average (min. 10 rec.) last season.
- <u>Ethan Dedeaux</u> set career highs with six receptions and 90 yards in just his second career start and game played against Sacramento State. His 90 yards were the most by an Aztec freshman since at least 1996 and the fifth most since Jeff Horton took over as offensive coordinator in 2015.
- Kahale Warring's 73 yards receiving against Sacramento State (Sept. 8) are the 18th most in a game this season by a tight end.
- <u>Warring's</u> 74 yards receiving vs. UC Davis in the 2017 opener (Sept. 2) were the most by an Aztec tight end since Gavin Escobar had 108 vs. UNLV on Oct. 27, 2012.
- Warring's five catches matched the most by a SDSU tight end since Escobar hauled in six vs. Wyoming on Nov. 24, 2012 (also Wells vs. San Jose State last year).

BULLET NOTES - DEFENSE

- For just the second season since arriving at San Diego State prior to the 2009 campaign, <u>Rocky Long</u> will not serve as the team's defensive coordinator (although he will continue to call the defense).
- Zach Arnett is in his first year as defensive coordinator and enters his eighth season as the linebackers coach.
- San Diego State returns seven starters off last season's squad which was one of the top units nationally. Returning in 2018 are senior AZ <u>Parker Baldwin</u>, junior LB <u>Troy Cassidy</u>, junior DE <u>Myles Cheatum</u>, senior DT <u>Noble Hall</u>, senior LB <u>Ronley Lakalaka</u>, junior CB Ron Smith, sophomore WAR <u>Tariq</u> Thompson.
- Full bios of selected defensive players:
 - Parker Baldwin pgs. 25-26
 - Ronley Lakalaka pgs. 41-42
 - Ron Smith pgs. 47-48
 - Kyahva Tezino pgs. 48-49
 - Taria Thompson pgs. 49-50

DEFENSIVE NUMBERS

- Since Nov. 14, 2015 (includes 35 SDSU games), San Diego State ranks seventh in total offense allowed per game (309.7) and 10th
 nationally in points allowed per game (19.3).
- Since the beginning of 2009, when <u>Rocky Long</u> took over as defensive coordinator, the Aztecs rank 12th nationally in yards per rush

- allowed (3.6), 18th in yards per touch (6.3), 18th in yards allowed per game (346.5), 26th in points allowed per game (23.2) and 30th in turnovers forced (214).
- SDSU has returned six interceptions for touchdowns since the beginning of the 2016 season (tied for 5th nationally).
- The Aztec defense ranked second in the country in fourth down defense (.222) a year ago. This year SDSU's opponents are 0-for-2.
- SDSU has held an opponent scoreless on its opening drive 33 times over the last 41 games and 34 times since 2015 (44 games).
- San Diego State became the second team since 1999 to hold Hawai'i to under 200 yards of total offense (195) at Aloha Stadium in the game last year (Oct. 28).
- Noble Hall has the most starts among any player on the Aztec defense (29).
- Kyahva Tezino's numbers over his last eight games (all starts) 83 tackles and 9.5 tackles for loss; numbers over his first 17 games
 (no starts) eight tackles and one tackle for loss.
- Tezino ranks sixth in the Mountain West in tackles per game (9.00).
- <u>Tezino</u> had three straight games with double-digits in tackles (41 total) prior to tying for the team lead with seven in an Aztec 28-14 win over Sacramento State.
- Tezino leds the team with 27 tackles (No. 2 is 21).
- <u>Tariq Thompson</u> became the first Aztec true freshman to start on defense in the 2017 opener (Sept. 2) against UC Davis since Leon McFadden started at Colorado State on Oct. 24, 2009.
- Thompson was also the first SDSU true freshman to start on defense since McFadden started the 2009 opener at UCLA.

RUSHING DEFENSE

- Since the beginning of the 2015 campaign, San Diego State ranks third nationally in rushing yards allowed per game (111.5) and second in rushing yards per attempt (3.2).
- 22 of San Diego State's last 41 opponents have failed to rush for more than 80 yards.
- During the last 41 games (since Sept. 26, 2015), opponents have rushed 1,395 times for 4,422 yards and 3.2 yards per carry.
 During that span, SDSU's ranks third in yards per carry (3.2) and third nationally in rushing yards allowed per game (107.9).
- Since <u>Rocky Long</u> began his tenure as the team's defensive coordinator (prior to the 2009 campaign), San Diego State is 24-5 when holding the opposition to less than 75 yards rushing and 28-6 when the opposition averages less than 2.50 yards per carry.
- Kyahva Tezino leads the Aztecs with 20 tackles on rushing plays.
- The Aztecs are one of only eight teams who have yet to allow a run for at least 20 yards.
- San Diego State held UNLV to just 106 yards on the ground last season (Oct. 7, 2007), its fewest since only rushing for 80 against the Aztecs on Nov. 21, 2015. Three of UNLV's five-fewest rushing games since 2015 have come vs. SDSU.
- The Aztecs held New Mexico below 100 rushing yards last year (Nov. 24) for the first time since Sept. 15, 2012 at Texas Tech.

PASSING DEFENSE

- Under head coach <u>Rocky Long</u>, San Diego State is 39-6 in games in which the opponent has a passing efficiency rating of 116.50 or
- Since the beginning of the 2015 campaign, San Diego State's 64 interceptions are the most in the country (by a margin of five), while its 10 interception returns for touchdowns are third in the country, trailing only Alabama (15) and Ohio State (12).
- Since 2010, the Aztecs are 49-10 when holding the opponent to 200 or fewer passing yards.
- Chibu Onyeukwu ranks 10th in the Mountain West in sacks per game (0.50).
- Kyahva Tezino ranks fifth in the Mountain West in sacks per game (0.67).
- Kyree Woods ranks in a tie for fifth in the MW (T-48th in FBS) in pass deflections per game (INT + PBU) (1.33).
- Woods had four pass breakups against No. 23/25 Arizona State, which is tied for the fifth most in a FBS game this season.
- Ron Smith leads the team with 12 stops on passing plays.
- Smith had 16 pass breakups a year ago, the second most in SDSU single-season history.
- Noble Hall ranks in a tie for ninth in the Mountain West with one interception.
- <u>Taria Thompson's</u> five interceptions last year tied for the most by a freshman in FBS play and he was one of only two true freshmen with five interceptions.
- <u>Ta. Thompson</u> had an 83-yard interception return for a touchdown vs. Northern Illinois, SDSU's longest since Leon McFadden had a 96-yard interception score at Fresno State on Sept. 29, 2012 and the fourth longest by an Aztec since at least 1996.

BULLET NOTES - SPECIAL TEAMS

- ESPN Team Efficiencies ranked San Diego State's special teams unit as the 23rd best in the country in 2015, 13th in 2016 and 28th in 2017.
- Former SDSU captain <u>Doug Deakin</u> is in his eighth season with the program and his first as special teams coordinator. He also coaches
 the tight ends.
- Since the start of the 2015 season, San Diego State has 10 kickoff returns for touchdowns, the most in FBS play over that time and three more than No. 2 (Kansas State and Memphis are second with seven).
- The Aztecs and Kansas State were the only teams in FBS play last year with a kick return touchdown from two different players (Rashaad Penny and Juwan Washington).
- Among active FBS kickers, <u>John Baron</u> ranks first in field goal percentage (.884) and 19th in field goals per game (1.27).
- Among all-time SDSU kickers, <u>Baron</u> ranks first in field goal percentage (.884), fourth in PATs (113), and fifth in field goals (38) and PAT percentage (.983).
- Baron is also ninth all-time at SDSU with 227 points.
- Among the FBS leaders, <u>Baron</u> ranks in a tie for first in field goal percentage (1.000, T-1st in MW) and PAT percentage (1.000, T-1st in MW), a tie for 19th in field goals per game (1.67, 3rd in MW), 42nd in touchback percentage (.625, 3rd in MW) and a tie for 46th in touchback (10, 5th in MW).
- Baron has a long of 54 yards, which ranks in a tie for second in school history and second in FBS.

SDSU UNDER ROCKY LONG

Category	2018	Long Era	
Overall Record	2-1	66-30	W2
Mountain West Record	0-0	42-13	W4
Home Record	2-0	37-13	W4
Road Record	0-1	26-15	LI
Neutral Record	0-0	3-2	LI
Overtime	0-0	4-2	L1
Gms Dec. by 3 Pts or Less	0-0	8-4	W2
Gms Dec. by 7 Pts or Less	1-0	18-9	W1
SCORING			
Scoring - first to score	1-1	48-14	W1
Leading - after 1 qtr	1-1	43-9	W1
Leading - at halftime	1-0	46-9	W10
Leading - after 3 qtr	1-0	57-11	W1
Scoring - 20 or more points	2-0	64-15	W2
Scoring - 30 or more points	0-0	46-8	L1
Scoring - 40 or more points	0-0	22-1	W17
OFFENSE			
Total Offense - 500+ yds	0-0	9-3	W4
Total Offense - 400+ yds	2-0	45-7	W28
Passing - 300+ yds	0-0	1-5	W1
	1-0	48-3	W1
Rushing - 200+ yds First Downs - 20+	1-0 2-0	46-3 44-10	W13
	2-0 1-0		W13 W1
3rd Down Conv 50 pct.+ Turnovers - 2 or fewer		28-3	
Field Position - 30 or better	2-1	60-17	W2
	1-0	45-14	W1
Field Position - 25 or better	2-0	59-23	W2
Play Call - 50 pct.+ rushing	2-1	64-20	W2
DEFENSE			
Allowing 24 points or less	2-0	54-4	W31
Allowing 17 points or less	1-0	41-1	W26
Total Offense - <=300 yds.	1-0	34-2	W23
Passing - \leq 150 yds.	0-0	23-6	L2
Rushing - <= 100 yds	2-1	35-9	W2
First Downs - <= 15	1-0	35-3	W4
3rd Down Conv <= 33 pct.	2-0	36-3	W4
Turnovers - forced 3 or more	0-0	30-5	W19
Field Position - <=25	2-0	35-6	W17
Field Position - <=20	0-0	6-0	W6
Defense Scores Points	0-0	12-1	W11
COMPARISON			
SDSU more Rushing Yards	2-1	51-13	W2
SDSU more Return Yards	0-1	26-19	L2
SDSU fewer Turnovers	0-0	43-4	W23
SDSU more Time of Poss.	2-0	46-12	W5
SDSU more 1st D. and ToP	2-0	39-6	W5
SDSU better Avg. Field Pos	2-0	53-12	W2
SDSU adv. in TO and AFP	0-0	38-4	W20
SDSU ST (KR/PR) Score	0-0	13-4	WZU L1
• • • • • • •			
INDIVIDUAL	0.1	FO 10	1110
Rusher - 100+ Yards	2-1	58-13	W2
Multiple - 100+ Yards	1-0	15-0	W18
Passer - 300+ Yards	0-0	1-5	W1
Receiver - 100+ Yards	0-0	13-5	L1
100+ Rusher, 300+ Passer	0-0	1-3	W1

SDSU CAREE	R VS. I	MAC SCH	100LS	
Rushing	Att.	Yds.	Avg.	TD
Juwan Washington	4	1 us. 19	4.8	0
Christian Chapman	9	3	0.3	0
Christian Chapman	,	3	0.5	Ü
<u>Passing</u>	<u>C-A-I</u>	Yds.	<u>TD</u>	Eff.
Christian Chapman	21-38-1	262	5	
Receiving	No.	Yds.	<u>Avg.</u>	<u>TD</u>
Kahale Warring	4	44	11.0	2
Chaz Collins	1	3	3.0	0
Kickoff Returns	<u>No.</u>	<u>Yds.</u>	<u>Avg.</u>	<u>TD</u>
Juwan Washington	4	189	47.3	1
Punt Returns	No.	Yds.	Aum	TD
N/A	110.	<u>1 u 3.</u>	<u>Avg.</u>	<u>10</u>
N/ A				
<u>Defense</u>	S-A-T	<u>Other</u>		
Parker Baldwin	11-8-19			
Ronley Lakalaka	6-6-12	1.0 TFL		
Ron Smith	6-2-8	2 PBU		
Tariq Thompson	3-2-5	2 INT, 1 TD		
Troy Cassidy	3-2-5			
Noble Hall	2-2-4			
Jeff Clay	1-1-2			
Chibu Onyeukwu	2-0-2	1 SCK, 1 TFL		
Andrew Aleki	1-0-1	1 FR		
Tayler Hawkins	1-0-1			
Kahale Warring	1-0-1			
Anthony Luke	0-1-1			
Damon Moore	0-1-1			
Will Stricklin	0-1-1			
			_	
<u>Punting</u>	No.	Yds.	Avg.	Long
Brandon Heicklen	10	399	39.9	49

CTABTING	/01456	BLAVER	CEREAUC
STARTING	/GAMFS	PIAYFD	$\langle IRFAK \rangle$

FG-FGA

2-3

Long

38

PAT-PATA

10-10

Streak

Kicking

John Baron II

Consecutive Starts

John Baron II, K	30
Ron Smith, CB	22
Daishawn Dixon, LG	16
Brandon Heicklen, P	16
Keith Ismael, C/RG	16
Tyler Roemer, LT	16
Tariq Thompson, WAR	16
Consecutive Games Played	Streak
Consecutive Games Played Parker Baldwin, AZ	Streak 44
Parker Baldwin, AZ	44
Parker Baldwin, AZ John Baron, K	44 30
Parker Baldwin, AZ John Baron, K Jeff Clay, S	44 30 30
Parker Baldwin, AZ John Baron, K Jeff Clay, S Daishawn Dixon, LG	44 30 30 30

- <u>Baron</u> is one of three kickers this season with at least two field goals of 52-plus yards (also Colorado State's Wyatt Bryan and Illinois'
 Chase McLaughlin).
- <u>Baron</u> was named the Mountain West Special Teams Player of the Week for the second time of his career for his play against No. 23/25 Arizona State, where he was 2-for-2 in field goals and 2-for-2 in PATs, making a career-long 54-yard field goal in the third quarter (T-2nd longest in school history and in FBS play this season).
- <u>Baron</u> had made 25 straight field goals of 50 yards or less before missing one against Stanford on Sept. 16, 2017. The 25 straight makes of 50 yards or less is still a Mountain West record.
- Among the active career FBS leaders, <u>Juwan Washington</u> ranks in a tie for sixth in kick return touchdowns (3) and 19th in kick return average (24.9).
- <u>Brandon Heicklen</u> ranks eighth in the Mountain West in punt average (40.5).
- Tayler Hawkins leads the Aztecs with three tackles on special teams and two stops on the punt return unit.
- Elijah Kothe's two tackles are the most on the kickoff unit.

THREE PLAYERS NAMED PRESEASON ALL-MOUNTAIN WEST

Three San Diego State football players were named to the 2018 Mountain West Preseason All-Conference Team, the league announced July 24 at the Mountain West Football Media Summit in Las Vegas. The three players - offensive linemen Keith Ismael and Tyler Roemer, and warrior (safety) Tariq Thompson - are all sophomores this season after earning second-team all-league accolades in 2017 as freshmen

The all-conference team and preseason poll are voted on by media representatives who cover the conference.

Ismael and Roemer, who were the only freshmen offensive linemen on either the all-MW first or second team (the other eight players on the first or second team were seniors), blocked for a running back group than averaged 252.5 yards per game on the ground in 2017 and scored 33 touchdowns in 13 games (2.54 TD per game). Roemer was named a USA Today Freshman All-American last season and San Diego State's Offensive Lineman of the Year, while Ismael shared the Aztecs' Outstanding Freshman Award with Tariq Thompson.

Thompson, meanwhile, totaled 63 tackles (46 solo) with three tackles for loss in 2017 as a true freshman, while recording a teamhigh five interceptions for 83 yards and a touchdown, four pass breakups, a forced fumble, a fumble recovery and three quarterback hurries. For his efforts, Thompson was named a FWAA Freshman All-American and a USA Today Freshman All-American.

SDSU's three preseason all-conference selections were tied for the second most in the league. Boise State's Brett Rypien was chosen as the preseason offensive player of the year, while teammate Avery Williams was named the preseason special teams player of the year. Wyoming's Andrew Wingard was chosen as the preseason defensive player of the year for the second straight season. This marks the first time since 2014 that an Aztec was not one of the preseason players of the year.

Additionally, San Diego State was picked to finish second in the West Division with 116 points and six first-place votes, just 10 points behind Fresno State's 126 (and 16 first-place votes). The Aztecs had been selected to win the West Division the previous three seasons (2015-17).

SDSU, which averaged a predicted finish of 6.5 from 2005-12, has ended up at or better than its predicted finish in eight of the last nine seasons and 11 times over the past 13 years. San Diego State has won two of the last three Mountain West titles (2015 and 2016) and three of the past six (also 2012).

Following Fresno State (126) and San Diego State (116) in the West Division was UNLV (78), Nevada (72), Hawai'i (45) and San José State (25).

The Aztecs finished 2017 with a 10-3 record, their school-record third consecutive season with at least 10 victories. SDSU is one of just seven active schools in the nation to win at least 10 games in three straight seasons (also Alabama, Clemson, Ohio State, Oklahoma, Oklahoma State and Wisconsin). San Diego State returns seven starters on offense and seven on defense, along with its kicker and punter.

Boise State has been picked to win the Mountain Division for the sixth consecutive season after making the MW championship game last year for the first time since 2014. The Broncos defeated Fresno State, 17-14, in the 2017 MW Championship game at Albertsons Stadium in Boise, Idaho. BS picked up all 22 first-place votes in the Mountain Division and 132 total, followed by Wyoming (95), Colorado State (82), Utah State (78), Air Force (52) and New Mexico (23).

Notes: SDSU has 63 of the 79 first-place votes in the West Division (79.7 pct.) over the last three seasons (since 2016) and 90 of the 109 votes (82.7 pct.) over the last four seasons (since 2015) ... In the last five seasons (since 2014), SDSU has 105 first-place votes after picking up just seven first-place votes combined over the first 15 years in the league ... San Diego State placed multiple players on the offensive all-conference team for a fourth consecutive season... SDSU has a defensive player on the preseason all-MW team for the seventh time in eight seasons.

2018 Mountain West Preseason Poll

West Division	Mountain Division		
1. Fresno State (16 first-place votes) - 126	1. Boise State (22) - 132		
2. San Diego State (6) - 116	2. Wyoming - 95		
3. UNLV - 78	3. Colorado State - 82		
4. Nevada - 72	4. Utah State - 78		
5. Hawai'i - 45	5. Air Force - 52		
6. San José State - 25	6. New Mexico - 23		

2018 Mountain West Football Preseason All-Conference Team

Preseason Offensive Player of the Year: Brett Rypien, Sr., QB, Boise State
Preseason Defensive Player of the Year: Andrew Wingard, Sr., DB, Wyoming
Preseason Special Teams Player of the Year: Avery Williams, So., KR/PR, Boise State

Offense

QB Brett Rypien, Sr., Boise State WR KeeSean Johnson, Sr., Fresno State WR McLane Mannix, So., Nevada RB Alexander Mattison, Jr., Boise State RB Lexington Thomas, Sr., UNLV OL Ezra Cleveland, So., Boise State OL John Molchon, Jr., Boise State OL Aaron Jenkins, Sr., New Mexico OL Keith Ismael, So., San Diego State OL Tyler Roemer, So., San Diego State

Specialists

P Ryan Stonehouse, So., Colorado State PK Dominik Eberle, Jr., Utah State KR/PR Avery Williams, So., Boise State

TE Dax Raymond, Jr., Utah State

2018 FOOTBALL ACCOLADES

Red = first team or preseason watch list **Bold and red = season or postseason honor**

▶Team Honors

▶ National Ranking

30th - USA Today Re-Rank (Sept. 17) 30th - Athlon Sports (Sept. 17) 44th - CBS Sports 129 (Sept. 17)

▶ Projected Bowl

Dec. 15, New Mexico Bowl vs. North Texas - Jerry Palm, CBS Sports
Dec. 15, New Mexico Bowl vs. Southern Miss - College Football News
Dec. 15, Las Vegas Bowl vs. Colorado - Jason Kirk, SB Nation
Dec. 15, Armed Forces Bowl vs. Army West Point - Kyle Bonagura, ESPN
Dec. 21, Potato Bowl vs. Northern Ill. - Bill Bender, Sporting News
Dec. 21, Potato Bowl vs. Western Michigan - Mitch Sherman, ESPN
Dec. 22, Hawai'i Bowl vs. Marshall - Erick Smith, USA Today
Dec. 28, Arizona Bowl vs. Troy - Eric Single, Sports Illustrated

►Individual Honors

Parker Baldwin | Sr. | Siloam Springs, Ark. | S MW Pro Football Focus Team of the Week (Sept. 5) All-Mountain West second team - Phil Steele Magazine

John Baron II | Sr. | Temecula, Calif. | K Lou Groza Collegiate Place-Kicker Award Watch List MW Special Teams Player of the Week (Sept. 17) All-Mountain West third team - Phil Steele Magazine

All-Mountain West fourth team - Athlon Sports

Turner Bernard | So. | Glendale, Ariz. | LS All-Mountain West third team - Phil Steele Magazine

Christian Chapman | Sr. | Carlsbad, Calif. | QB Johnny Unitas Golden Arm Award (Nation's Top QB)

Ethan Dedeaux | RS-Fr. | Las Vegas, Nev. | WR MW Pro Football Focus Team of the Week (Sept. 12)

Noble Hall | Sr. | Las Vegas, Nev. | DE MW Pro Football Focus Team of the Week (Sept. 12) All-Mountain West second team - Athlon Sports All-Mountain West second team - Phil Steele Magazine

Defense

DL David Moa, Sr., Boise State
DL Curtis Weaver, So., Boise State
DL Youhanna Ghaifan, Jr., Wyoming
DL Carl Granderson, Sr., Wyoming
LB Jeffrey Allison, Jr., Fresno State
LB Jahlani Tavai, Sr., Hawai'i
LB Malik Reed, Sr., Nevada
DB Tyler Horton, Sr., Boise State
DB Dameon Baber, Sr., Nevada
DB Tariq Thompson, So., San Diego State
DB Andrew Wingard, Sr., Wyoming

Keith Ismael | So. | Oakland, Calif. | OG/C MW Pro Football Focus Team of the Week (Sept. 5)

All-Mountain West first team - Mountain West Media All-Mountain West first team - Athlon Sports All-Mountain West first team - Phil Steele Magazine All-Mountain West first team - Street & Smith's

Ronley Lakalaka | Sr. | Kalihi, Hawaii | LB

Polynesian College Football Player of the Year Award Watch List (Polynesian ancestry)

All-Mountain West second team - Athlon Sports All-Mountain West second team - Phil Steele Magazine

Rocky Long | Head Coach

"No. I head coach in the Mountain West" - Athlon Sports
"No. 1 head coach in the MW" - Phil Steele Magazine
"MW's best head coach" - Street & Smith's
"30th-best head coach in FBS" - Athlon Sports
"MW's best interview" - Street & Smith's

Tyler Roemer | So. | Fernley, Nev. | LT

All-Mountain West first team - Mountain West Media All-Mountain West first team - Athlon Sports All-Mountain West first team - Phil Steele Magazine All-Mountain West first team - Street & Smith's

Ron Smith | Jr. | Oakland, Calif. | CC

All-Mountain West second team - Athlon Sports
All-Mountain West fourth team - Phil Steele Magazine

Kyahva Tezino | Jr. | Los Angeles, Calif. | LB MW Pro Football Focus Team of the Week (Sept. 5) MW Pro Football Focus Team of the Week (Sept. 12)

All-Mountain West fourth team - Athlon Sports

Tariq Thompson | So. | San Diego, Calif. | S

All-Mountain West first team - Mountain West Media All-Mountain West first team - Street & Smith's All-Mountain West second team - Athlon Sports All-Mountain West second team - Phil Steele Magazine

Kahale Warring | Jr. | Sonora, Calif. | TE

Mackey Award Watch List (Most Outstanding Tight End)
All-Mountain West fourth team - Athlon Sports
All-Mountain West fourth team - Phil Steele Magazine

CAREER START CHART

Career Starts (Off/Def)	'14	'15	'16	'17	'18	Total
Christian Chapman, QB	RS	2	14	13	2	31
Noble Hall, DT/DE	RS	3	14	10	2	29
Ronley Lakalaka, LB	-	0	13	12	3	28
Parker Baldwin, AZ	-	0	9	12	3 3	24
Ron Smith, CB	-	RS	6	13		22
Daishawn Dixon, OL	-	RS	0	13	3	16
Keith Ismael, OL	-	-	RS	13	3	16
Tyler Roemer, OL	-	-	RS	13	3 3 3 3 3	16
Tariq Thompson, WAR	-	-	-	13	3	16
Ryan Pope, OL	-	RS	0	11	3	14
Parker Houston, TE	-	-	4	7	3	14
Troy Cassidy, LB	-	-	0	8	3	- 11
Myles Cheatum, DE	-	RS	0	8	- 1	9
Kyahva Tezino, LB	-	RS	0	5	3	8
Juwan Washington, RB	-	RS	- 1	3	3	7
Chibu Onyeukwu, DE	-	-	RS	4	3	7
Dominic Gudino, OL	-	-	-	6	1	7
Isaac Lessard, FB	-	RS	0	1	3	4
Fred Trevillion, WR	0	-	-	2	2	4
Kahale Warring, TE	-	RS	0	3	1	4
Kyree Woods, CB	-	-	0	0	3	3
Anthony Luke, DE	-	-	-	0	3	3
Ethan Dedeaux, WR	-	-	-	RS		4 3 3 2 2 2
Zachary Thomas, RG	-	-	RS	0	2	2
Trenton Thompson, WAR	-	-	0	RS	2	2
Isiah Macklin, WR	-	-	RS	2	-	2
Ryan Agnew, QB	-	RS	0	0	- 1	1
Tayler Hawkins, WAR	-	-	RS	0	- 1	1
Dwayne Johnson, AZ	-	-	RS	1	-	- 1
Tim Wilson, Jr., WR	-	-	RS	1	-	1

Name (Ane)

IN-SEASON AZTEC BIRTHDAYS

Data (Onnanant)

Date (Opponent)	Name (Age)
Sept. 10	Chase Jasmin (20)
Sept. 17	Isiah Macklin (20)
Sept. 22 (vs. Eastern Michigan)	Daniel Bellinger (18)
Sept. 26	Ryan Agnew (22)
Sept. 29	Brennan Hawkins (20)
Oct. 1	Christian Chapman (23)
Oct. 4	Jeff Clay (22)
Oct. 7	Garrett Erickson (21)
Oct. 13	Fred Trevillion (24)
Oct. 14	Ethan Dedeaux (20)
	Kaegun Williams (20)
Oct. 15	Neil Boudreau (21)
Oct. 16	Elijah Kothe (20)
Oct. 17	Ryan Pope (22)
Oct. 19	Joah Robinett (21)
Oct. 26	Garrett Binkley (22)
Oct. 31	Denaylan Fuimaono (18)
Nov. 3 (at New Mexico)	Jerry Chaney (21)
Nov. 8	Rashad Scott (18)
Nov. 11	Anthony Luke (22)
Nov. 13	Josh Bornes (19)
Nov. 18	Ron Smith (21)
Nov. 19	Gabe Strong (22)
	Juwan Washington (22)
Nov. 21	Damon Moore (23)
	Alex Wilson (20)
Dec. 6	Parker Houston (21)
Dec. 8	Allan Mwata (19)
Dec. 18	Trenton Thompson (21)
Dec. 21	Keshawn Banks (19)
Dec. 22	Will Stricklin II (21)
Dec. 27	Andrew Alves (19)
	JR Justice (19)
	Tyler Hawkins (21)
Dec. 30	William Dunkle (19)
Jan. 2	Tayari Venable (20)

GEOLOGICAL BREAKDOWN

California (70)

LB Andrew Alves, K/P Matt Araiza, QB Carson Baker, K John Baron II, CB Lug Barcoo, RB Chance Bell, CB Garrett Binkley, LB Josh Bornes, QB Neil Boudreau, CB Tyree Bracy, LB Josh Bringuel, WR BJ Busbee, S Israel Cabrera, WR Liam Cabrera, LB Troy Cassidy, S Jerry Chaney, QB Christian Chapman, CB Jeff Clay, TE Shane Coleman, WR Chaz Collins, WR Nash Devan, OL William Dunkle, S Marc Ellis, K Garrett Erickson, S Denaylan Fuimaono, WR Keshan Griffin, OL Dominic Gudino, CB Darren Hall, CB Nolen Harris, CB Tayler Hawkins, P Brandon Heicklen, DL Sam Hines, OL Keith Ismael, RB Chase Jasmin, S Dwavne Johnson Jr., S Tyler Jones, WR JR Justice, LS Cameron Kina. DL Jalil Lecky, FB Isaac Lessard, DL Anthony Luke, OL Chris Martinez, WR Jesse Matthews, FB Connor McBride, DL Damon Moore, DL Chibu Onyeukwu, OL Ryan Pope, WR Isaiah Richardson, DL Joah Robinett, QB Mark Salazar, S Rashad Scott, WR Kobe Smith, CB Ron Smith, S Shawn Snyder, OL Kyle Spaldina, S Will Stricklin II, TE Gabe Strona, WR TJ Sullivan, LB Kyahva Tezino, DL Cameron Thomas, OL Zachary Thomas, S Tariq Thompson, S Trenton Thompson, CB Adison Umarong, FB Grady Vazquez, CB Tayari Venable, TE Kahale Warring, OL Andrew Wickens, TE Alex Wilson, FB Chad Woolsey

Texas (10)

QB Ryan Agnew, CB Cedarious Barfield, DL Myles Cheatum, OL Daishawn Dixon, OL Nick Gerhard, LB Caden McDonald, TE Nick McTear, RB Juwan Washington, RB Kaegun Williams, WR Timothy Wilson Jr.

Nevada (8)

TE Daniel Bellinger, WR Ethan Dedeaux, DL Noble Hall, TE Parker Houston, WR Elijah Kothe, WR Isiah Macklin, S Allan Mwata, OL Tyler Roemer

Hawaii (4)

LB Andrew Aleki, LB Ronley Lakalaka, LB Seyddrick Lakalaka, OL Alama Illuaye

Canada (3)

OL Ladji Bagayoko, OL Delon Jemmott, DL Daniel Okpoko

Arizona (3)

LS Turner Bernard, RB Zidane Thomas, CB Kyree Woods

New Mexico (2)

DL Keshawn Banks, RB Jordan Byrd

Arkansas (1)

S Parker Baldwin

Florida (1)

OL Desmond Bessent

Idaho (1)

S Cameron Foley

Illinois (1)

DL Connor Mitchell

Minnesota (1)

TE Brennan Hawkins

Mississippi (1)

WR Fred Trevillion

Oklahoma (1)

WR Kyre Richardson

Oregon (1)

LB Kaelin Himphill

Juwan Washington | Jr. | Kennedale, Texas | RB/KR Maxwell Award Watch List (College Player of the Year)

Paul Hornung Award Watch List (Most Versatile Player)

Paul Hornung Award Weekly Honor Roll (Sept. 17)

MW Pro Football Focus Team of the Week (Sept. 12)
Earl Campbell Tyler Rose HM Player of the Week (Sept. 11)

All-Mountain West first team (RB) - Athlon Sports
All-Mountain West first team (RB) - Street & Smith's

All-Mountain West second team (RB) - Phil Steele Magazine All-Mountain West second team (KR) - Athlon Sports

All-Mountain West fourth team (KR) - Phil Steele Magazine "MW's Heisman hopeful" - Street & Smith's

"29th-rated running back in FBS" - Athlon Sports
"No. 3 breakout running back" - Athlon Sports

"MW's most elusive running back" - Street & Smith's

"MW player to know" - The Athletic

SDSU LEASE AT SDCCU STADIUM EXTENDED

San Diego State University extended its lease with the City of San Diego to allow the university to continue playing football at SDCCU Stadium through the 2020 season, SDSU announced on Aug. 6.

As part of the lease terms, SDSU will pay \$1.1 million per season and all of the game-day operating costs associated with the university's use of the stadium, where it has been a tenant since 1967. Additionally, all net concessions and parking revenue generated during Aztec football games will go directly to the City to assist in covering the operating costs of the stadium year-round.

In addition to the annual rent and revenue obligations, SDSU will also assist the City in marketing the stadium and finding additional revenue-generating events.

The two-year lease extension provides SDSU with a short-term solution until the long-term future of the stadium site is determined.

Hundreds of thousands of fans attended SDSU football games last season when the Aztecs went 10-2 during the regular season and played in the Armed Forces Bowl.

SDSU UNVEILS LOCKER ROOM RENOVATIONS

One of the cornerstones of the Fowler Athletics Center received an impressive facelift over the past six-and-a-half months, as the San Diego State athletic department unveiled a refurbished Don Corvell Locker Room to the Aztec football team on Aua. 6.

The renovations, which began earlier this year in mid-January, feature 115 custom ventilated wood lockers each equipped with a USB power station for student-athletes to charge their personal electronic devices.

A total of six 43-inch television screens were also installed, along with a custom surround sound audio package with Bluetooth for player control. In addition, the locker room now boasts a Mondo floor, as well as LED lighting with customizable zones and color packages. A center hung 20-foot Aztec Calendar medallion was another design element incorporated into the revamped space.

"This thing is sweet," said senior quarterback Christian Chapman. "It's been a long time in the waiting, but you know, I'm glad it's finally here and we got it in time for camp. It looks really nice."

The \$2 million project, funded completely through private donations, was designed by Gensler, while DPR Construction served as general contractor.

"They did a really great job," added senior defensive lineman Noble Hall. "I like the design of everything. It's awesome, it's a dream come true."

"Anyone who helped in any type of way, any sort of way, thank you so much," said senior placekicker John Baron II. "This means a lot to everyone on the team. Everyone who was involved, everyone who just came in as freshmen, they're so excited, especially

people like me who have been here for five years now. This is huge. This is such a blessing and we are so excited to get in here, get started on the new season and hopefully meet our expectations for the season."

DEFENSE SHINES IN FAN FEST SCRIMMAGE

San Diego State's defense was sharp and held the offensive side of the ball off the scoreboard in its annual Fan Fest scrimmage at SDCCU Stadium on Aug. 18. The defense totaled nine sacks and two interceptions to wrap up its second week of fall camp.

The day started with the offense going three-and-out on its first two possessions. Returning starting quarterback Christian Chapman snapped the streak after he connected on a 15-yard pass play to Fred Trevillion, but the possession was stopped on the sixth play when Chibu Onyeukwu recorded a sack on third-and-7.

The defense continued to dominate the next time out, this time with Ryan Agnew at the controls. The junior handed the ball off only to have Luq Barcoo force a fumble with Caden McDonald recovering for the defense.

The offense showed flashes of excitement with three rushes of 25 yards or longer. Chance Bell was the first to find daylight, taking an Agnew handoff 32 yards on the final possession of the first quarter. Then on Chapman's possession, which was the first of the second period, Chase Jasmin rumbled for a 26-yard gain. The momentum, however, was stopped when Ronley Lakalaka picked off Chapman.

After the Lakalaka interception, the SDSU offense went threeand-out four consecutive times until Jordan Byrd rushed for 35 yards to help get the Aztecs within field-goal range. John Baron It's attempt from 53-yards, however, sailed just outside the left goalpost.

The aforementioned running backs rushed for a total of 144 yards on 28 carries. Jasmin posted 52 yards on 11 attempts, Byrd matched Jasmin's yardage on nine rushes, and Bell finished with 40 yards on eight totes.

As the evening wound down, the defense made play after play, but the freshman duo of quarterback Carson Baker and wide receiver JR Justice provided one last highlight-reel play when they connected for a 35-yard gain.

Not to be outdone, the defense answered two possessions later and closed the scrimmage with a Denaylan Fuimaono interception of Baker.



MOUNTAIN WEST

2018 MW Standings

West Division

	MW	Pct.	Overall	Pct.
Hawai'i	1-0	1.000	3-1	.750
Fresno State	0-0	.000	2-1	.666
Nevada	0-0	.000	2-1	.666
San Diego State	0-0	.000	2-1	.666
UNLV	0-0	.000	2-1	.666
San José State	0-0	.000	0-3	.000

Mountain Division

MODILIANI PIVISION				
	MW	Pct.	Overall	Pct.
Boise State	0-0	.000	2-1	.666
New Mexico	0-0	.000	2-1	.666
Utah State	0-0	.000	2-1	.666
Air Force	0-0	.000	1-1	.500
Wyoming	0-0	.000	2-2	.500
Colorado State	0-1	.000	1-3	.250

This Week in the Mountain West

Saturday, Sept. 22
Nevada at Toledo, 2 p.m ET
Illinois State at Colorado State, 1 p.m. MT
UNLV at Arkansas, 6 p.m. CT
Air Force at Utah State, 8:15 p.m. MT
Eastern Michigan at San Diego State, 7:30 p.m. PT
Duquesne at Hawai'i, 6 p.m. HT

Last Week in the Mountain West

Thursday, Sept. 13

Tennessee Tech 12, at Utah State 73
6
Saturday, Sept. 15
Hawai'i 21, at Army 28
Boise State 21, at Oklahoma State 44
Wofford 14, at Wyoming 17
Colorado State 10, at Florida 48
San José State 22, at Oregon 35
Oregon State 35 at Nevada 37

New Mexico 42, at New Mexico State 25 Prairie View A&M 17, at UNLV 46

Fresno State 38, at UCLA 14

No. 23/25 Arizona State 21, at San Diego State 28

Mountain West Bowl Tie-Ins

Gildan New Mexico Bowl vs. C-USA

Dec. 15	ESPN	Noon MT	Albuquerque, N.M.

Las Vegas Bowl vs. Pac-12

DUC.	1.7	TUC	1 2.00 p.m. 1 1	Luj	rogus,	HUV.
Dec.	15	ABC	12:30 p.m. PT	l nc	Vegas,	Nev

Famous Idaho Potato Bowl vs. MAC

Dec. 21	ESPN	2 p.m. MT	Boise, Idaho
		•	

Hawai'i Bowl vs. American

Dec. 22	ESPN	5:30 p.m. HT	Honolulu, Hawaii

Nova Home Loans Arizona Bowl vs. Sun Belt

Dec. 29	CBSSN 11:15 a.m. MT		Tucson, Ariz.	

Charting the Opponents

Stanford (3-0, 1-0 Pac-12)			
A.31	San Diego State	W, 31-10	
S.8	USC*	W, 17-3	
S.15	UC Davis	W, 30-10	
S.22	at Oregon*	TBA	
S.29	at Notre Dame	7:30 p.m. ET	
0.6	Utah*	TBA	
0.18	at Arizona State*	7 p.m. MT	
0.27	Washington State*	TBA	
N.3	at Washington*	TBA	
N.10	Oregon State*	TBA	
N.17	at California*	TBA	
N.24	at UCLA*	TBA	

Sacramento State (2-1, 0-0 Big Sky)		
S.1	St. Francis (IL)	W, 55-7
S.8	at San Diego State	L, 14-28
S.15	at Northern Colorado	W, 28-25
S.22	at Montana*	1 p.m. MT
0.6	Cal Poly*	6 p.m. PT
0.13	at Southern Utah*	6 p.m. MT
0.20	North Dakota*	6 p.m. PT
0.27	Portland State*	6 p.m. PT
N.3	at Weber State*	Noon MT
N.10	Northern Arizona*	6 p.m. PT
N.17	at UC Davis*	Noon PT

Arizo	na State (2-1, 0-0 Pac-1	2)
S.1	UTSA	W, 49-7
5.8	Michigan State	W, 16-13
S.15	at San Diego State	L, 21-28
S.22	at Washington*	TBA
S.29	Oregon State*	TBA
0.6	at Colorado*	TBA
0.18	Stanford*	TBA
0.27	at USC*	TBA
N.3	Utah*	TBA
N.10	UCLA*	TBA
N.17	at Oregon*	TBA
N.24	at Arizona	TBA

Easte	Eastern Michigan (2-1, 0-1 MAC)		
A.31	Monmouth	W, 51-17	
8.2	at Purdue	W, 20-19	
S.15	at Buffalo*	L, 28-35	
S.22	at San Diego State*	7:30 p.m. PT	
S.29	Northern Illinois*	6 p.m. ET	
0.6	at Western Michigan*	Noon ET	
0.13	Toledo*	TBA	
0.20	at Ball State*	3 p.m. ET	
0.27	Army West Point	TBA	
N.3	Central Michigan*	Noon ET	
N.10	Akron*	Noon ET	
N.23	at Kent State*	TBA	

Boise	State (2-1, 0-0 MW)	
S.1	at Troy	W, 56-20
8.2	UConn	W, 62-7
S.15	at Oklahoma State	L, 21-44
S.29	at Wyoming*	5 p.m. MT
0.6	San Diego State	TBA
0.13	at Nevada*	7:30 p.m. PT
0.19	Colorado State*	7 p.m. MT
0.27	at Air Force*	5 p.m MT
N.3	Brigham Young	TBA
N.9	Fresno State*	8:15 p.m. MT
N.16	at New Mexico*	7 p.m. MT
N.24	Utah State*	TBA

Air Fo	rce (1-1, 0-0 MW)	
S.1	Stony Brook	W, 38-0
5.8	at FAU	L, 27-33
S.22	at Utah State*	TBA
S.29	Nevada*	TBA
0.6	Navy	1:30 p.m. MT
0.12	at San Diego State*	6 p.m. PT
0.19	at UNLV*	7 p.m. PT
0.27	Boise State*	5 p.m. MT
N. 3	at Army West Point	TBA
N.10	New Mexico*	1:30 p.m. MT
N.17	at Wyoming*	TBA
N.22	Colorado State*	1:30 p.m. MT

San Jo	sé State (0-3, 0-0 MV	V)
A. 30	UC Davis	L, 38-44
S.8	at Washington State	L, 0-31
<u>S.15</u>	at Oregon	L, 35-22
S.29	Hawai'i*	4 p.m. PT
0.6	Colorado State*	7:30 p.m. PT
0.13	Army West Point	TBA
0.20	at San Diego State*	7:30 p.m. PT
0.27	UNLV*	3:30 p.m. PT
N.3	at Wyoming*	Noon MT
N.10	at Utah State*	2 p.m. MT
N.17	Nevada*	TBA
N.24	at Fresno State*	TBA

Neva	la (2-1, 0-0 MW)	
A.31	Portland State	W, 72-19
8.2	at Vanderbilt	L, 10-41
S.15	Oregon State	W, 37-35
S.22	at Toledo	TBA
S.29	at Air Force*	TBA
0.6	Fresno State*	TBA
0.13	Boise State*	7:30 p.m. PT
0.20	at Hawai'i*	6 p.m. HT
0.27	San Diego State*	TBA
N.10	Colorado State*	TBA
N.17	at San José State*	TBA
N.24	at UNLV*	6:30 p.m. PT

New	Mexico (2-1, U-U MW)	
S.1	Incarnate Word	W, 62-30
5.8	at Wisconsin	L, 14-45
S.15	at New Mexico State	W, 42-25
S.29	Liberty	4 p.m. MT
0.6	at UNLV*	1 p.m. PT
0.13	at Colorado State*	2 p.m. MT
0.20	Fresno State*	TBA
0.27	at Utah State*	2 p.m. MT
N.3	San Diego State*	TBA
N.10	at Air Force*	1:30 p.m. MT
N.16	Boise State*	7 p.m. MT
N.24	Wyoming*	12:30 p.m. MT

UNLV	(2-1, 0-0 MW)	
S.1	at USC	L, 21-43
8.2	UTEP	W, 52-24
S.15	Prairie View A&M	W, 46-17
S.22	at Arkansas State	TBA
0.6	New Mexico*	1 p.m. PT
0.13	at Utah State*	2 p.m. MT
0.19	Air Force*	7 p.m. PT
0.27	at San José State*	3:30 p.m. PT
N.3	Fresno State*	7:30 p.m. PT
N.10	at San Diego State*	TBA
N.17	at Hawai'i*	6 p.m. HT
N.24	Nevada*	6:30 p.m. PT

Fresno	State (2-1, 0-0 MW)
S.1	Idaho	W, 79-13
S.8	at Minnesota	L, 14-21
S.15	at UCLA	W, 38-14
S.29	Toledo	TBA
0.6	at Nevada*	TBA
0.13	Wyoming*	TBA
0.20	at New Mexico*	TBA
0.27	Hawai'i*	TBA
N.3	at UNLV*	7:30 p.m. PT
N.9	at Boise State*	7:15 p.m. PT
N.17	San Diego State*	7:30 p.m. PT
N.24	San José State*	TBA

Hawa	i'i (3-1, 1-0 MW)	
A.25	at Colorado State*	W, 43-34
S.1	Navy	W, 59-41
8.2	Rice	W, 43-29
S.15	at Army West Point	L, 21-28
S.22	Duquesne	6 p.m. HT
S.29	at San José State*	4 p.m. PT
0.6	Wyoming*	6 p.m. HT
0.13	Brigham Young	TBA
0.20	Nevada*	6 p.m. HT
0.27	at Fresno State*	TBA
N.3	Utah State*	6 p.m. HT
N.17	UNLV*	6 p.m. HT
N.24	at San Diego State*	TBA

LONG'S SITUATIONAL RECORD

Overall	131-99
at San Diego State	66-30
at New Mexico	65-69
Home	78-42
San Diego, Calif.	37-13
Albuquerque, N.M.	39-29
Road	52-52
at San Diego State	26-15
Neutral	3-5
Scoring 41+ Points	36-1
Scoring 20+ Points	129-40
Allowing 20- Points	82-15
Conference Games	83-54
MW Games	82-47
3-Point or Closer	22-16
7-Point or Closer	47-36

THE LONG FACTOR

Below is a look at the two seasons prior to Rocky Long joining the SDSU staff, the next two seasons in which he served as the Aztecs' defensive coordinator and the last five-plus seasons in which he is the head coach (and defensive coordinator):

Category	2007-08	09-10	11-18
Record	6-18	13-12	66-30
MW Record	3-13	7-9	42-13
Opp. PPG	35.8	26.1	22.4
Opp. Total Offense/G	479.5	367.3	341.1

BOWL GAMES AS A COACH

San Diego State

UCLA 1998 Cotton Bowl 2017 Armed Forces Bowl

2016 Las Vegas Bowl

2015 Hawai'i Bowl

2014 Poinsettia Bowl

2013 Famous Idaho Potato Bowl

2012 Poinsettia Bowl

2011 New Orleans Bowl

2010 Poinsettia Rowl

New Mexico

2007 New Mexico Bowl 2006 New Mexico Bowl

2004 Emerald Bowl 2003 Las Vegas Bowl 2002 Las Vegas Bowl

MOUNTAIN WEST VICTORIES

MOONININ WEST TICTORIES					
Name, Team	Wins				
Rocky Long, UNM-SDSU*	128				
Troy Calhoun, Air Force*	83				
Gary Patterson, TCU	77				
Sonny Lubick, Colorado State	59				
Kyle Whittingham, Utah	57				
	Troy Calhoun, Air Force* Gary Patterson, TCU Sonny Lubick, Colorado State				

Includes all victories while team was in the league since the inception of the MW.

* - indicates current active coach in the MW

ROCKY LONG

Three-Time Mountain West Coach of the Year (2002, 2012, 2015)

Eighth Season As San Diego State Head Coach (66-30) | 10th Season As Def. Coord. At SDSU 19th Season Overall As Head Coach (131-99)

DID YOU KNOW?

- Was one of four NCAA players who visited U.S. servicemen in Vietnam in the summer of 1971, spending two weeks visiting different U.S. bases
- Bobby Knight paid Long a home visit and recruited the two-sport athlete to play basketball at Army
 Left New Mexico as the all-time leading rusher (2,071 yards) and threw just 23 interceptions in 30 career games

COACHING HIGHLIGHTS

- Has the most all-time victories in the Mountain West with 128 (three of his previous 131 wins came in the WAC).
- Was named the Mountain West Coach of the Year in 2002, 2012 and 2015.
- In his 19th season as a head coaching experience and has spent 20-plus seasons as a defensive coordinator.

AT SAN DIEGO STATE

- Became San Diego State's 18th head football coach on Jan. 12, 2011.
- Was the defensive coordinator at SDSU from 2009-10.
- In 2012, led the Aztecs to a share of the Mountain West title at 7-1. It was San Diego State's first Mountain West championship and first league title since 1998. The Aztecs then won the MW title in 2015, defeating Air Force, 27-24, in the MW Championship game and again in 2016 in a 27-24 win at Wyoming.

COACHING PRIOR TO SAN DIEGO STATE

- Compiled a school-record 65 victories and led the Lobos to five bowl game appearances in his final seven seasons. His teams were bowl eligible in seven of his last eight campaigns.
- In his final nine seasons in Albuquerque, Long's defensive units ranked among the top 30 in fewest yards allowed six times and among the top 40 against the rush every year. In both 2001 and 2003, New Mexico's defense ranked fifth nationally in fewest rushing yards allowed per game.
- While at New Mexico, he coached 13 players selected in the NFL Draft, 10 players who earned All-America honors and had a MWChigh 34 first-team all-conference selections since 2003.
- Prior to accepting the head coaching position at New Mexico, Long served as defensive coordinator for 12 seasons at three different schools. He was the defensive coordinator for two years under Bob Toledo at UCLA in 1996-97, for five seasons at Oregon State from 1991-95, and for five campaigns at Wyoming from 1981-85.
- Also served as an assistant coach at TCÚ, with the CFL's British Columbia team and started his career at New Mexico has a graduate assistant coach in 1972.

PLAYING EXPERIENCE:

- Originally a defensive back, Long became a three-year starter at quarterback for the Lobos from 1969-71. He earned team most valuable player honors and was the Western Athletic Conference Offensive Player of the Year as a senior.
- Long played professionally in the CFL with British Columbia in 1972-73 and 1975-76. He also competed in the World Football League with the Detroit Wheels in 1974.
- Attended Alta Loma High School in Alta Loma, Calif.

■ Both of Long's daughters are head coaches at the university level. Roxanne was hired in July of 2012 as the head women's basketball coach at Rogers State University (NAIA) in Claremore, Okla., after four years in the same position at Texas Lutheran (NCAA Division III). Hannah, meanwhile, is the head volleyball coach at Southwestern University, an NCAA Division III school in Georgetown, Texas. She is a four-time conference coach of the year, having compiled a 306-79 (.795) record in 10 years, including a pair of regional finals appearances in 2008 and 2009.

■ Rocky Long Head Coaching Record

Year		Record	League	Finish	Home	Away	Neutral	Bowl Game
1998	New Mexico	3-9	1-7	7th, WAC	2-4	1-5		
1999	New Mexico	4-7	3-4	T-5th, MW	3-3	1-4		
2000	New Mexico	5-7	3-4	T-5th, MW	3-3	2-4		
2001	New Mexico	6-5	4-3	T-3rd, MW	4-2	2-3		
2002	New Mexico	7-7	5-2	2nd, MW	5-1	2-5	0-1	Las Vegas Bowl, UCLA (L, 13-27)
2003	New Mexico	8-5	5-2	2nd, MW	5-2	3-2	0-1	Las Vegas Bowl, Oregon State (L, 14-55)
2004	New Mexico	7-5	5-2	2nd, MW	3-2	4-2	0-1	Emerald Bowl, Navy (L, 19-34)
2005	New Mexico	6-5	4-4	T-4th, MW	2-3	4-2		
2006	New Mexico	6-7	4-4	5th, MW	3-5	3-2		New Mexico Bowl, San José State (L, 12-20)
2007	New Mexico	9-4	5-3	T-3rd, MW	6-1	3-3		New Mexico Bowl, Nevada (W, 23-0)
2008	New Mexico	4-8	2-6	T-6th, MW	3-3	1-5		
UNM T	OTALS	65-69	41-41		39-29	26-37	0-3	1-4
v		n 1	1	Pttl.	- 11		м . 1	n 10
Year		Record	League	Finish	Home	Away	Neutral	Bowl Game
Tear 2011	San Diego State	Record 8-5	League 4-3	4th, MW	4-3	Away 4-1	Neutral 0-1	New Orleans Bowl, LaLafayette (L, 30-32)
	San Diego State San Diego State							
2011		8-5	4-3	4th, MW	4-3	4-1		New Orleans Bowl, LaLafayette (L, 30-32)
2011 2012	San Diego State	8-5 9-4	4-3 7-1	4th, MW T-1st, MW	4-3 6-2	4-1 3-2	0-1	New Orleans Bowl, LaLafayette (L, 30-32) Poinsettia Bowl, Brigham Young (L, 6-23)
2011 2012 2013	San Diego State San Diego State	8-5 9-4 8-5	4-3 7-1 6-2	4th, MW T-1st, MW 2nd, MW-West	4-3 6-2 3-3	4-1 3-2 4-2	0-1	New Orleans Bowl, LaLafayette (L, 30-32) Poinsettia Bowl, Brigham Young (L, 6-23) Famous Idaho Potato Bowl, Buffalo (W, 49-24)
2011 2012 2013 2014	San Diego State San Diego State San Diego State	8-5 9-4 8-5 7-6	4-3 7-1 6-2 5-3	4th, MW T-1st, MW 2nd, MW-West T-1st, MW-West	4-3 6-2 3-3 6-1	4-1 3-2 4-2 1-5	0-1 1-0	New Orleans Bowl, LaLafayette (L, 30-32) Poinsettia Bowl, Brigham Young (L, 6-23) Famous Idaho Potato Bowl, Buffalo (W, 49-24) Poinsettia Bowl, Navy (L, 16-17)
2011 2012 2013 2014 2015	San Diego State San Diego State San Diego State San Diego State	8-5 9-4 8-5 7-6 11-3	4-3 7-1 6-2 5-3 8-0	4th, MW T-1st, MW 2nd, MW-West T-1st, MW-West 1st, MW	4-3 6-2 3-3 6-1 6-1	4-1 3-2 4-2 1-5 4-2	0-1 1-0 1-0	New Orleans Bowl, LaLafayette (L, 30-32) Poinsettia Bowl, Brigham Young (L, 6-23) Famous Idaho Potato Bowl, Buffalo (W, 49-24) Poinsettia Bowl, Navy (L, 16-17) Hawai'i Bowl, Cincinnati (W, 42-7)
2011 2012 2013 2014 2015 2016	San Diego State San Diego State San Diego State San Diego State San Diego State	8-5 9-4 8-5 7-6 11-3 11-3	4-3 7-1 6-2 5-3 8-0 6-2	4th, MW T-1st, MW 2nd, MW-West T-1st, MW-West 1st, MW	4-3 6-2 3-3 6-1 6-1 5-1	4-1 3-2 4-2 1-5 4-2 5-2	0-1 1-0 1-0 1-0	New Orleans Bowl, LaLafayette (L, 30-32) Poinsettia Bowl, Brigham Young (L, 6-23) Famous Idaho Potato Bowl, Buffalo (W, 49-24) Poinsettia Bowl, Navy (L, 16-17) Hawai'i Bowl, Cincinnati (W, 42-7) Las Vegas Bowl, Houston (W, 35-10)
2011 2012 2013 2014 2015 2016 2017	San Diego State	8-5 9-4 8-5 7-6 11-3 11-3 10-3	4-3 7-1 6-2 5-3 8-0 6-2 6-2	4th, MW T-1st, MW 2nd, MW-West T-1st, MW-West 1st, MW	4-3 6-2 3-3 6-1 6-1 5-1 5-2	4-1 3-2 4-2 1-5 4-2 5-2 4-0	0-1 1-0 1-0 1-0 0-1	New Orleans Bowl, LaLafayette (L, 30-32) Poinsettia Bowl, Brigham Young (L, 6-23) Famous Idaho Potato Bowl, Buffalo (W, 49-24) Poinsettia Bowl, Navy (L, 16-17) Hawai'i Bowl, Cincinnati (W, 42-7) Las Vegas Bowl, Houston (W, 35-10)

BOX

BOX

AZTEC COACHING STAFF



Jeff Horton Assoc. HC/OC/RBs, 8th Year (Nevada '81)

- Spent the final five games of 2011 as the interim head coach at Minnesota, leading the Gophers to a 2-3 record (team was 1-6 before his promotion) with victories over bowl-bound Illinois and Iowa.
- Also had head coaching stints at UNLV (1994-98) and Nevada (1993).
- Started his collegiate coaching career in 1984 as a graduate assistant at Minnesota under legendary head coach Lou Holtz.



Zach Arnett DC/Linebackers, 8th Year (New Mexico '09)

- Was promoted to defensive coordinator in January of 2018 and will coach the linebackers for the fifth year in a row.
- Played collegiately for four seasons at New Mexico under current San Diego State head coach Rocky Long.
- Served as a team captain for the Lobos as a senior in 2008, helping UNM rank 36th nationally in rushing defense.
- Also excelled in the classroom, earning first-team Academic All-America honors in 2008.



Hunkie Cooper FIELD Wide Receivers, 4th Year (UNLV '91)

- Previously served as the head coach at Canyon Springs High School (Las Vegas, Nev.) from 2009-14.
- Led CSHS to the Sunrise Region playoffs all six seasons and was a three-time Northeast Sunrise Divisional Coach-of-the-Year honoree.
- Was selected the fifth-greatest player in Arena Football League history by the league's Silver Anniversary Committee.
- Played under current offensive coordinator and associate head coach Jeff Horton at UNLV.



Doug Deakin FIELD STC/Tight Ends, 1st Year (San Diego State '10)

- Was named special teams coordinator for the 2018 campaign and will also coach the tight ends.
- Spent three years as the assistant for football operations with the Aztecs from 2014-17.
- Also served as a graduate assistant with the SDSU program from 2011-13, working with the defense and special teams.
- A former walk-on at San Diego State who played in 24 games on special teams in 2009-10.



Ernie Lawson FIELD Defensive Line, 3rd Year (San Diego State '10)

- Enters his third season as defensive line coach at SDSU
- Served two seasons as a coach at the high school level.
- Was a graduate assistant at Michigan, working with the linebackers and defensive line.
- A San Diego State graduate and four-year letterwinner for SDSU from 2007-10, he captained the 2010 Aztecs as a senior and was an Honorable Mention All-Mountain West performer.



Kevin McGarry Defense, 8th Year (Univ. of San Diego '79)

- Returns to the coaching ranks this season after spending four years as the team's director of player personnel from 2014-17.
- Was the head coach at USD from 1996-03, guiding the Toreros to a 39-37 record. Three of his teams were nationally ranked.
- Was named Pioneer Football League Coach of the Year in 2002.
- Coached eight players to All-American honors at USD, including Eric Rasmussen, who led the nation in pass efficiency in 2002.



Blane Morgan Box Quarterbacks, 4th Year (Air Force '99)

- Previously coached 12 seasons at Air Force, including his final seven as the Falcons' offensive coordinator/quarterbacks coach.
- Helped the Falcons rank 24th in the nation in pass efficiency rating (139.1) and third in yards per completion (14.8) from 2007-14.
- Air Force made a bowl game in seven of the eight years he served as the offensive coordinator, while posting a 59-44 (.573 record).
- Is the only QB in Air Force history to guide the Falcons to an outright conference title.



Richard Sanchez
Safeties, 1st Year (New Mexico State '93)

- Spent the last nine years as head coach at local prep powerhouse St. Augustine High School, compiling a program-record 83 victories.
- Led the Saints to two CIF San Diego Section titles, three runner-up finishes and five Eastern League crowns.
- Served 11 years as an assistant in the collegiate ranks at Sacramento State (2005-08), Valparaiso (2004) and USD (2002-03).
- Coached three all-MW offensive linemen as a graduate assistant at SDSU from 2000-01.



Mike Schmidt Offensive Line, 7th Year (San Diego State '09)

- A 2009 graduate of San Diego State, who served as a graduate assistant coach in 2010 and 2011.
- Since joining the staff as a full-time assistant in 2012, SDSU ranks 14th nationally in rushing yardage per game (225.9).
- A former walk-on on the defensive line who earned four letters at SDSU from 2005-08 as an offensive lineman.
- Was a team captain as a senior.



FIELD

Demetrius Sumler Cornerbacks, 3rd Year (Colorado '11)

- Was elevated to a full-time assistant coach this season, where he will work with the Aztec cornerbacks after spending two years as a graduate assistant.
- Completed his final season of eligibility at Central Washington in 2012, earning first-team all-conference honors at running back after

leading the Wildcats to their seventh league title over a 10-year span.

Also won three letters at Colorado from 2007-09, making 14 starts in 36 games played.

SAN DIEGO STATE ROSTER

\lp	habetical		Nun	nerical						
lo.	Name	Pos.	No.	Name	Pos.	Ht.	Wt.	Yr.	Exp.	Hometown (High School/College)
9	Agnew, Ryan	QB	2	Matt Araiza	K/P	6-2	185	Fr.	НS	San Diego, Calif. (Rancho Bernardo High)
	Aleki, Andrew	LB	3	Carson Baker	QB	6-3	190	Fr.	HS	San Diego, Calif. (Helix High)
51	Alves, Andrew	LB	4	Chad Woolsey	FB	6-1	225	Sr.	1L	Vista, Calif. (Rancho Buena Vista High/Santa Barbara City College)
2	Araiza, Matt	K/P	5	Mark Salazar	QB	6-3	190	Fr.	RS	San Diego, Calif. (Rancho Bernardo High)
70	Bagayoko, Ladji	OL.	6	Tim Wilson Jr.	WR	6-4	205	So.	1L	Plano, Texas (Plano East High)
3	Baker, Carson	QB	7	Fred Trevillion	WR	6-2	200	Sr.	2L	Brookhaven, Miss. (Brookhaven High/Southwest Mississippi CC)
	Baldwin, Parker	S	9	Ryan Agnew	QB	6-0	190	Jr.	2L	Southlake, Texas (Carroll High)
	Banks, Keshawn	DL	10	Christian Chapman	QB	6-0	200	Sr.	3L	Carlsbad, Calif. (Carlsbad High)
	Barcoo, Luq	CB	10	Jeff Clay	CB	6-0	195	Jr.	2L	Lancaster, Calif. (Antelope Valley High)
	Barfield, Cedarious	CB	_11_	Will Stricklin II	S	6-0	200	So.	1L	San Marcos, Calif. (Mission Hills High)
	Baron II, John	K/P	12	Neil Boudreau	QB	6-3	210	So.	SQ	Irvine, Calif. (University High)
21	Bell, Chance	RB	12	Adison Umrarong	CB	5-10	175	Fr.	RS	Los Angeles, Calif. (Palos Verdes High)
	Bellinger, Daniel	TE	13	Nolen Harris	CB	6-0	175	Jr.	TR	San Diego, Calif. (Patrick Henry High/San Diego Mesa College)
50	Bernard, Turner	LS	13	Isaiah Richardson	WR	6-1	190	Fr.	RS	Palmdale, Calif. (Chaminade College Prep)
	Bessent, Desmond	OL CD	14	Tariq Thompson	<u> </u>	6-0	200	So.	1L	San Diego, Calif. (St. Augustine High)
	Binkley, Garrett	CB	15	Cedarious Barfield	CB	5-11	175	Fr.	HS	El Paso, Texas (El Dorado High)
	Bornes, Josh	LB	15	Jordan Byrd	RB	5-9	175	Fr.	HS	Albuquerque, N.M. (Manzano High)
	Boudreau, Neil	QB	16	Luq Barcoo	CB	6-1	170	Jr.	TR	San Diego, Calif. (Castle Park High/Grossmont College)
	Bracy, Tyree	CB	17	Ron Smith	CB	6-0	170	Jr.	2L	Oakland, Calif. (St. Mary's High)
	Bringuel, Josh	LB	18	Trenton Thompson	<u> </u>	6-2	200	So.	1L	Palm Springs, Calif. (Palm Springs High)
	Byrd, Jordan	RB	19	Tayari Venable	CB	6-1	180	Fr.	RS	Moreno Valley, Calif. (Rancho Cucamonga High)
	Busbee, BJ	WR	20	Rashad Scott	S	6-2	180	Fr.	HS	San Diego, Calif. (Helix High)
	Cassidy, Troy	LB	21	Chance Bell	RB	5-10	185	Fr.	RS	Burbank, Calif. (John Burroughs High)
	Chaney, Jerry	S	22	Chase Jasmin	RB	5-11	195	So.	11	Agoura Hills, Calif. (Westlake High)
	Chapman, Christian	QB	23	Darren Hall	CB	6-0	170	Fr.	RS	Pasadena, Calif. (Rancho Cucamonga High)
	Cheatum, Myles	DL	24	Allan Mwata	S	6-0	180	Fr.	HS	Las Vegas, Nev. (Liberty High)
	Clay, Jeff	CB	24	Zidane Thomas	RB	5-11	210	Fr.	HS	Peoria, Ariz. (Centennial High)
	Coleman, Shane	TE	26	Kaegun Williams	RB	5-9	200	Fr.	RS	Cedar Hill, Texas (Cedar Hill High)
	Collins, Chaz	WR	27	Kyree Woods	CB	6-0	185	Jr.	2L	Mesa, Ariz. (Chandler High)
	Dedeaux, Ethan	WR	29	John Baron II	K/P	5-11	190	Sr.	2L	Temecula, Calif. (Chaparral High)
	Devan, Nash	WR	29	Juwan Washington	RB	5-7	190	Jr.	2L	Kennedale, Texas (Kennedale High)
	Dixon, Daishawn	0L	30	Garrett Binkley	CB	5-9	170	Jr.	SQ	Ramona, Calif. (Ramona High)
	Dunkle, William	0L	31	Jerry Chaney	S	6-0	190	Jr.	11	Rancho Cucamonga, Calif. (Rancho Cucamonga High)
	Ellis, Marc	S	31	Nash Devan	WR	5-10	175	Fr.	HS	Chatsworth, Calif. (Chaminade Prep)
	Erickson, Garrett	<u>K</u>	32	Tayler Hawkins	<u> </u>	6-1	200	So.	1 <u>L</u>	Palm Springs, Calif. (Palm Springs High)
	Foley, Cameron	S	32	Connor McBride	FB	6-2	230	So.	TR	Irvine, Calif. (Woodbridge High/Saddleback College)
	Fuimaono, Denaylan	S	33	Parker Baldwin	5	6-2	215	Sr.	3L	Siloam Springs, Ark. (Siloam Springs High)
	Gerhard, Nick	OL U	34	Isaac Lessard	FB	6-3	240	Jr.	2L	Sacramento, Calif. (Jesuit High)
	Griffin, Keshan	WR	34	Shawn Snyder	S	6-1	195	So.	TR	San Clemente, Calif. (Briarcrest High/Orange Coast College)
	Gudino, Dominic	OL CD	35	Marc Ellis	<u> </u>	6-0	190	Sr.	SQ	Granite Bay, Calif. (Granite Bay High/American River College)
	Hall, Darren	CB	35	Grady Vazquez	FB	6-1	235	So.	SQ	Ramona, Calif. (Ramona High)
	Hall, Noble	DL	36	Dwayne Johnson Jr.	ς	6-2	215	So.	11	Murrieta, Calif. (Vista Murrieta High)
	Harris, Nolen	CB	37	Tyree Bracy	CB	5-10	175	Fr.	HS	Milpitas, Calif. (Milpitas High)
	Hawkins, Brennan	TE	38	Andrew Aleki	LB	6-3	230	So.	11	Honolulu, Hawaii (Kamehameha High)
	Hawkins, Tayler	<u>S</u>	38	Keshan Griffin	WR	5-10	160	Fr.	HS	Apple Valley, Calif. (Apple Valley High)
59	Heicklen, Brandon	P	39	Ronley Lakalaka	LB	6-0	225	Sr.	3L	Kalihi, Hawaii (Punahou High)
	Himphill, Kaelin	LB	40	Josh Bornes	LB	6-0	200	Fr.	HS	Vista, Calif. (San Marcos High)
	Hines, Sam	DL	41	BJ Busbee	WR	5-8	145	Fr.	RS	Long Beach, Calif. (St. Anthony High)
	Houston, Parker	TE	41	Cameron Foley	S	6-1	190	Fr.	HS	Boise, Idaho (Bishop Kelly High)
0	Ismael, Keith	OL DD	42	Troy Cassidy	LB	6-3	225	Jr.	2L	Carlsbad, Calif. (Carlsbad High)
	Jasmin, Chase	RB	43	Seyddrick Lakalaka	LB	6-1	220	Fr.	RS	Kalihi, Hawaii (Punahou High)
	Jemmott, Delon	DL	44	Kyahva Tezino	LB	6-0	230	Jr.	2L	Los Angeles, Calif. (Salesian High)
	Johnson Jr., Dwayne	S	45	Anthony Luke	DL	6-4	260	Sr.	11	Roseville, Calif. (Woodcreek High/American River College)
	Jones, Tyler	S	45	Jesse Matthews	WR	6-0	180	Fr.	HS	San Diego, Calif. (Christian High)
	Justice, JR	WR	46	Denaylan Fuimaono	<u> </u>	6-0	190	Fr.	HS	Long Beach, Calif. (Carson High)
17 *	King, Cameron	LS	47	Kaelin Himphill	LB	6-2	225	So.	SQ	Hillsboro, Ore. (Liberty High)
	Kothe, Elijah	WR	49	Josh Bringuel	LB	6-4	220	So.	SQ	San Jose, Calif. (Bellarmine Prep)
	Lakalaka, Ronley	LB	49	Cameron King	LS	6-0	215	Fr.	RS	San Diego, Calif. (Cathedral Catholic High)
	Lakalaka, Seyddrick	LB	50	Turner Bernard	LS	6-1	210	So.	11	Glendale, Ariz. (Mountain Ridge High)
	Lecky, Jalil	LB	51	Andrew Alves	LB	6-2	225	Fr.	HS	San Diego, Calif. (St. Augustine High)
	Lessard, Isaac	FB	52	Jalil Lecky	LB	6-5	215	Jr.	TR	Antioch, Calif. (Heritage High/College of San Mateo)
	Luke, Anthony	DL	53	Joah Robinett	DL	6-8	260	So.	TR	San Diego, Calif. (San Marcos High/Oregon State)
	Macklin, Isiah	WR	54	Caden McDonald	LB	6-3	225	Fr.	RS	Haslet, Texas (Northwest High)
	Martinez, Chris	OL	55	Chibu Onyeukwu	DL	6-4	265	Sr.	1L	Pittsburg, Calif. (Deer Valley High/Contra Costa College)
	Matthews, Jesse	WR	56	Dominic Gudino	OL	6-3	300	So.	1L	Chula Vista, Calif. (Olympian High)
	McBride, Connor	FB	57	Keshawn Banks	DL	6-4	260	Fr.	HS	Rio Rancho, N.M. (Rio Rancho High)
	McDonald, Caden	LB	58	Connor Mitchell	DL	6-5	250	Fr.	RS	Island Lakes, Ill. (Wauconda High)
	McTear, Nic	TE	59	Brandon Heicklen	P	6-0	180	Jr.	1L	Tarzana, Calif. (El Camino Real High/Santa Monica College/Boise St
8	Mitchell, Connor	DL	60	Keith Ismael	0L	6-3	310	So.	1L	Oakland, Calif. (Sacred Heart Cathedral Prep)
98	Moore, Damon	DL	62	Nick Gerhard	0L	6-5	300	Jr.	1L	Arlington, Texas (Mansfield Timberview High)

Nun	nerical							Alphabetical	
No.	Name	Pos.	Ht.	Wt.	Yr.	Exp.	Hometown (High School/College)	No. Name	Pos.
63	Daniel Okpoko	DL	6-5	235	Fr.	ĤS	Saskatoon, Saskatchewan, Canada (St. Joseph's High)	24 + Mwata, Allan	S
64	Chris Martinez	0L	6-4	305	Fr.	RS	Turlock, Calif. (Pitman High)	63 Okpoko, Daniel	DL
65	Cameron Thomas	DL	6-5	235	Fr.	HS	Carlsbad, Calif. (Carlsbad High)	55 Onyeukwu, Chibu	DL
68	Myles Cheatum	DL	6-2	270	Jr.	1L	Cedar Park, Texas (Cedar Park High)	77 Pope, Ryan	0L
68	Andrew Wickens	0L	6-5	285	Fr.	RS	Downey, Calif. (Warren High)	13 • Richardson, Isaiah	WR
69	Sam Hines	DL	6-2	235	Fr.	HS	Albany, Calif. (Saint Mary's High)	97 Richardson, Kyre	WR
70	Ladji Bagayoko	0L	6-4	305	Fr.	RS	Saint-Laurent, Quebec, Canada (Bishop Alemany High)	53 Robinett, Joah	DL
71	Kyle Spalding	0L	6-6	300	So.	SQ	McKinleyville, Calif. (McKinleyville High)	74 Roemer, Tyler	0L
72	Alama Uluave	0L	6-2	315	Fr.	HS	Laie, Hawaii (Punahou High)	5 Salazar, Mark	QB
73	William Dunkle	0L	6-5	355	Fr.	HS	Chula Vista, Calif. (Eastlake High)	20 Scott, Rashad	S
74	Tyler Roemer	0L	6-7	315	So.	1L	Fernley, Nev. (Fernley High)	92 Smith, Kobe	WR
75	Desmond Bessent	0L	6-7	325	Fr.	RS	Tampa, Fla. (Sickles High)	17 Smith, Ron	CB
76	Zachary Thomas	0L	6-5	300	So.	1L	Carlsbad, Calif. (Carlsbad High)	34 + Snyder, Shawn	S
77	Ryan Pope	0L	6-7	315	Sr.	2L	Long Beach, Calif. (Lakewood High/Long Beach City College)	71 Spalding, Kyle	0L
78	Delon Jemmott	DL	6-6	280	Fr.	RS	Toronto, Ontario, Canada (Carnegie Schools Riverside (CA) High)	11 Stricklin II, Will	S
79	Daishawn Dixon	0L	6-5	320	Jr.	2L	San Antonio, Texas (William Howard Taft High)	90 Strong, Gabe	TE
80	TJ Sullivan	WR	6-0	190	Fr.	HS	San Diego, Calif. (Mt. Carmel High)	80 Sullivan, TJ	WR
81	Ethan Dedeaux	WR	5-9	185	Fr.	RS	Las Vegas, Nev. (Liberty High)	44 Tezino, Kyahva	LB
81	Tyler Jones	S	6-1	200	Fr.	HS	Aliso Viejo, Calif. (Aliso Niguel High)	65 Thomas, Cameron	DL
82	Parker Houston	TE	6-3	250	Jr.	2L	Sparks, Nev. (Edward C. Reed High)	76 Thomas, Zachary	0L
83	Alex Wilson	TE	6-4	240	Fr.	RS	Corte Madera, Calif. (Redwood High)	24 + Thomas, Zidane	RB
84	Brennan Hawkins	TE	6-4	235	Fr.	RS	Minneapolis, Minn. (Southwest High)	14 Thompson, Tariq	S
85	Chaz Collins	WR	5-10	180	Jr.	SQ	Pasadena, Calif. (Pasadena High/Arizona State)	18 Thompson, Trenton	S
86	Isiah Macklin	WR	6-5	210	So.	1L	Las Vegas, Nev. (Green Valley High)	7 Trevillion, Fred	WR
87	Kahale Warring	TE	6-6	250	Jr.	1L	Sonora, Calif. (Sonora High)	72 Uluave, Álama	0L
88	Daniel Bellinger	TE	6-6	220	Fr.	HS	Las Vegas, Nev. (Palo Verde High)	12 + Umrarong, Adison	CB
89	Nic McTear	TE	6-5	220	Fr.	HS	Frisco, Texas (Heritage High)	35 + Vazquez, Grady	FB
90	Gabe Strong	TE	6-5	230	Sr.	SQ	Lakeport, Calif. (Clear Lake High/Montana State/Grossmont College)	19 Venable, Tayari	CB
91	Shane Coleman	TE	6-5	240	Fr.	RS	Las Flores, Calif. (Tesoro High)	87 Warring, Kahale	TE
92	Kobe Smith	WR	6-2	175	Fr.	HS	Compton, Calif. (Junipero Serra High)	29 • Washington, Juwan	RB
93	JR Justice	WR	6-3	200	Fr.	HS	San Diego, Calif. (St. Augustine High)	68 • Wickens, Andrew	0L
94	Garrett Erickson	K	6-0	190	Sr.	SQ	Camarillo, Calif. (Camarillo High)	26 Williams, Kaegun	RB
95	Noble Hall	DL	6-3	265	Sr.	3L	Las Vegas, Nev. (Valley High)	83 Wilson, Alex	TE
96	Elijah Kothe	WR	6-4	185	Fr.	HS	Las Vegas, Nev. (Faith Lutheran High)	6 Wilson Jr., Tim	WR
97	Kyre Richardson	WR	6-3	180	Fr.	RS	Norman, Okla. (Tulsa Union High)	27 Woods, Kyree	CB
98	Damon Moore	DL	6-4	270	Sr.	1L	Novato, Calif. (San Marin High)	4 Woolsey, Chad	FB
								• - Duplicate Number	

COACHING STAFF

Rocky Long (New Mexico '74) Head Coach, 8th season as head coach at SDSU/10th overall; Jeff Horton (Nevada '81) Associate Head Coach/Offensive Coordinator/Running Backs, 4th season as offensive coordinator/8th overall; Zach Arnett (New Mexico '09) Defensive Coordinator/Linebackers, 1st season as defensive coordinator/5th season/8th overall; Hunkie Cooper (UNIV '91) Wide Receivers, 4th season; Doug Deakin (San Diego State '10) Special Teams Coordinator/Tight Ends, 1st season as special teams coordinator/1st season/8th overall; Ernie Lawson (San Diego State '10) Defensive Line, 3rd season; Kevin McGarry (USD '79) Assistant Coach/Defense, 8th season; Blane Morgan (Air Force '99) Quarterbacks, 4th season; Richard Sanchez (New Mexico State, '93), Secondary, 1st season; Mike Schmidt (San Diego State '09) Offensive Line, 7th season/9th overall; Demetrius Sumler (Colorado '11), Cornerbacks, 1st season/3rd overall; Adam Hall (San Diego State '05) Assistant Athletic Director for Strength & Conditioning, 7th season; Jackson Eskierka (San Diego State '17), Graduate Assistant, 2nd season; Ryan Lindley (San Diego State '11), Graduate Assistant, 1st season; Jordan Thomas (San Diego State '13), Graduate Assistant, 1st season; Derrick Baker (San Diego State '14), Assistant Strength & Conditioning, 3rd season; Orin Catrett (San Diego State '09), Assistant Strength & Conditioning, 2nd season

PRONUNCIATION GUIDE

Ah-RIZE-ah
BOO-droh
TAH-reek
Luke Bar-koo
TAY-ARE-ee VEN-ah-bull
Mah-wahtta
less-ARD
ron-LEE LOCK-AH-LOCK-AH
SAID-rick LOCK-AH-LOCK-AH
Key-AH-va Tah-ZEENO
FOO-ee-mah-ohno

No. 49 Josh Bringuel	bring-GALE
No. 51 Andrew Alves	Alvz
No. 52 Jalil Lecky	JAH-leel
No. 53 Joah Robinett	ROB-in-net
No. 55 Chibu Onyeukwu	CHEE-boo On-YOU-koo
No. 56 Dominic Gudino	GOO-deeno
No. 60 Keith Ismael	Iz-MALE
No. 62 Nick Gerhard	GAIR-hard
No. 63 Daniel Okpoko	OH-poke-oh
No. 62 Alama Uluave	ALL-ah-mah 000-loo-ahvay
No. 70 Ladji Bagayoko	LAWD-jee BAH-gah-yo-ko

No. 75 Desmond Bessent	BESS-ent
No. 81 Ethan Dedeaux	DAY-doh
No. 87 Kahale Warring	Kah-HALL-ay WHERE-ing
No. 97 Kyre Richardson	KY-ree
No. 97 Elijah Kothe	CODY
Iashon Sykes	IΔY-shawn

SDSU DEPTH CHART vs. EASTERN MICHIGAN

Players in red are returning starters from the 2017 season. Under-<u>lined</u> players are newcomers or freshmen who redshirted last year.

0 F	FENSE	_		DEFENSE		
LEFT 1	ACKLE (LT)	GP	GS	DEFENSIVE END (DE) G	P	GS
74	Tyler Roemer, 6-7, 315, So.*	16	16	55 Chibu Onyeukwu, 6-4, 265, Sr.* 1	6	7
71	Kyle Spalding, 6-6, 300, SoSQ	6	0	57 Keshawn Banks, 6-4, 260, FrHS	3	0
	GUARD (LG)			DEFENSIVE TACKLE (DT)		
79	Daishawn Dixon, 6-5, 320, Jr.**	30	16	68 Myles Cheatum, 6-2, 270, Jr.* 1	9	9
<u>70</u>	Ladji Bagayoko, 6-4, 305, FrRS	<u>0</u>	<u>0</u>	98 Damon Moore, 6-4, 270, Sr.* 1	4	0
CENTI				DEFENSIVE END (DE)		
56	Dominic Gudino, 6-3, 300, So.*	11	7	l	6	3
62	Nick Gerhard, 6-5, 300, JrSQ	10	0		3	<u>0</u>
	GUARD (RG)			LINEBACKER (LB)		
60	Keith Ismael, 6-3, 310, So.*	16	16	39 Ronley Lakalaka, 6-0, 225, Sr.*** 4	0	28
<u>64</u>	Chris Martinez, 6-4, 305, FrRS	<u>0</u>	<u>0</u>		3	0
	T TACKLE (RT)					
77	Ryan Pope, 6-7, 315, Sr.**	28	14	MIDDLE LINEBACKER (MLB)	г	0
<u>75</u>	Desmond Bessent, 6-7, 325, FrRS	<u>0</u>	0	, , , , , , , , , , , , , , , , , , , ,	5 3	8 0
TIGHT	END (TE)			47 Kueiiii Hiiiipiiiii, 0-2, 223, 303Q	J	U
82	Parker Houston, 6-3, 250, Jr.**	26	14	LINEBACKER (LB)		
87	Kahale Warring, 6-6, 250, Jr.*	20	4		7	11
				38 Andrew Aleki, 6-3, 230, So.* 1	5	0
	RECEIVER (X) Fred Trevillion, 6-2, 200, Sr.**	28	4			
7 92	Kobe Smith, 6-2, 175, FrHS	<u>3</u>	0	CORNERBACK (CB)	•	00
OR	Nobe 3111111, 0 2, 17 3, 11. 113	<u> </u>	<u>.</u>	, , , , , , , , , , , , , , , , , , , ,	0 1	22 0
<u>96</u>	Elijah Kothe, 6-4, 185, FrHS	<u>2</u>	<u>0</u>	10 Luq Burtou, 0-1, 170, 311K	1	ū
OHAR	TERBACK (QB)			WARRIOR (WAR)		
9	Ryan Agnew, 6-0, 190, Jr.**	17	1	, , , , , , , , , , , , , , , , , , , ,	3	1
<u>5</u>	Mark Salazar, 6-3, 190, FrRS	<u>0</u>	<u>0</u>	18 Trenton Thompson, 6-2, 200, So.* 1	4	2
RIINN	IING BACK (RB)			AZTEC (AZ)		
29	Juwan Washington, 5-7, 190, Jr.**	30	7	33 Parker Baldwin, 6-2, 215, Jr.** 4	4	23
22	Chase Jasmin, 5-11, 195, So.*	16	0	36 Dwayne Johnson Jr., 6-2, 215, So.*	5	1
FULLE	ACK (FB)			WARRIOR (WAR)		
34	Isaac Lessard, 6-3, 240, Jr.**	18	4	14 Tariq Thompson, 6-0, 200, So.* 1	6	16
4	Chad Woolsey, 6-1, 225, Sr.*	17	0	31 Jerry Chaney, 6-0, 190, Jr.*	9	0
WIDE	RECEIVER (Z)			CORNERBACK (CB)		
81	Ethan Dedeaux, 5-9, 185, FrRS	<u>3</u>	<u>3</u>	27 Kyree Woods, 6-0, 185, Jr.** 2	2	3
6	Tim Wilson, 6-4, 205, So.*	15	1	23 Darren Hall, 6-0, 170, FrRS	<u>4</u>	<u>0</u>
SP	ECIAL TEAMS					
PUNT	ER (P)	GP	GS	LONG SNAPPER (LS) GI	,	GS
59	Brandon Heicklen, 6-0, 180, Jr.*	16	16	50 Turner Bernard, 6-1, 210, So.* 20		20
<u>2</u>	Matt Araiza, 6-2, 185, FrHS	<u>0</u>	<u>0</u>		2	0
PLACE	KICKER (PK)			SHORT SNAPPER (SS) GI	•	GS
29	John Baron II, 5-11, 190, Sr.**	30	30	50 Turner Bernard, 6-1, 210, So.* 2		7
<u>2</u>	Matt Araiza, 6-2, 185, FrHS	<u>0</u>	<u>0</u>	82 Parker Houston, 6-3, 250, Jr.** 20	5	23
KICKO	FFS (KO)			KICKOFF RETURNS (KOR)		
29	John Baron II, 5-11, 190, Sr.**	30	30	29 Juwan Washington, 5-7, 190, Jr.** 3		3
94	Garrett Erickson, 6-0, 190, SrSQ	0	0	22 Chase Jasmin, 5-11, 195, So.*	6	0
HOLD	ER (H)			PUNT RETURNS (PR)		
59	Brandon Heicklen, 6-0, 180, Jr.*	16	3	29 Juwan Washington, 5-7, 190, Jr.** 2		2
9	Ryan Agnew, 6-0, 190, Jr.**	17	0	81 Ethan Dedeaux, 5-9, 185, FrRS	3	1

START CHART	(O F	E.	/ D	EE.		
Offense		2018		treak		areer
Christian Chapman, QB		<u>2016</u> 2		orreak O	_	areer_ 31
Keith Ismael, OL		3		16		16
Tyler Roemer, OL		3		16		16
Daishawn Dixon, OL		3		16		16
Ryan Pope, OL		3		9		14
Parker Houston, TE		3		4		14
Juwan Washington, RB		3		3		7
Dominic Gudino, OL		1		0		7
Isaac Lessard, FB		3		3		4
Fred Trevillion, WR		2		1		4
Kahale Warring, TE		1		0		4
Ethan Dedeaux, WR		3		3		3
Zachary Thomas, OL		2		2		2
Isiah Macklin, WR Ryan Agnew, QB		0		0 1		2 1
Tim Wilson, Jr., WR		0		0		1
IIIII WIISUII, JI., WK		U		U		'
Defense		2018		treak	C	areer
Ronley Lakalaka, LB		3		4		28
Noble Hall, DL		2		0		28
Parker Baldwin, AZ		3		3		23
Ron Smith, CB		3		22 16		22
Tariq Thompson, WAR Troy Cassidy, LB		3		4		16 11
Myles Cheatum, DL		ر ا		1		9
Kyahva Tezino, LB		3		8		8
Chibu Onyeukwu, DL		3		7		7
Anthony Luke, DL		3		3		3
Kyree Woods, CB		3		3		3
Trenton Thompson, WAR		2		0		2
Tayler Hawkins, WAR		1		1		1
Dwayne Johnson, AZ		0		0		1
Career Starts (Off/Def)	'14	'15	'16	'17	18	Total
Christian Chapman, QB	RS	2	14	13	2	31
Noble Hall, DT/DE	RS	3	14	10	2	29
Ronley Lakalaka, LB	-	0	13	12	3	28
Parker Baldwin, AZ	-	0	9	12	3	24
Ron Smith, CB	-	RS	6	13	3	22
Daishawn Dixon, OL	-	RS	0	13	3	16
Keith Ismael, OL	-	-	RS	13	3	16
Tyler Roemer, OL	-	-	RS	13	3	16
Tariq Thompson, WAR	-	-	-	13	3	16
Ryan Pope, OL Parker Houston, TE	-	RS	0	11 7	3	14
Troy Cassidy, LB	-	-	4 0	8	3	14 11
Myles Cheatum, DE	-	RS	0	8	1	9
Kyahva Tezino, LB		RS	0	5	3	8
Juwan Washington, RB	_	RS	1	3	3	7
Chibu Onyeukwu, DE	_	-	RS	4	3	7
Dominic Gudino, OL	-	-	-	6	1	7
Isaac Lessard, FB	-	RS	0	1	3	4
Fred Trevillion, WR	0	-	-	2	2	4
Kahale Warring, TE	-	RS	0	3	1	4
Kyree Woods, CB	-	-	0	0	3	3
Anthony Luke, DE	-	-	-	0	3	3
Ethan Dedeaux, WR	-	-	-	RS	3	3
Zachary Thomas, RG	-	-	RS	0	2	2
Trenton Thompson, WAR	-	-	0	RS	2	2
Isiah Macklin, WR	-	-	RS	2	-	2
Ryan Agnew, QB	-	RS	0	0	1	1
Tayler Hawkins, WAR	-	-	RS	0	1	1
Dwayne Johnson, AZ Tim Wilson, Jr., WR	-	-	RS	1	-	1
lim Wilcon Ir WD		-	RS	- 1		1

Game 1

SAN DIEGO STATE 3 10 No. 13/13 STANFORD 15 31

Aug. 31 | Stanford Stadium | Stanford, Calif. | 6:05 p.m. PT | Attendance: 40,913



TEAM STATISTICS

	SDSU	STAI
FIRST DOWNS	11	19
Rushing	6	
Passing	5	1
Penalty	0	
NET YARDS RUSHING	150	50
Rushing Attempts	37	2
Average Per Rush	4.1	1.
Rushing Touchdowns	1	
Yards Gained Rushing	195	6
Yards Lost Rushing	45	1
NET YARDS PASSING	113	33
Completions-Attempts-Int	10-15-0	21-31-
Average Per Attempt	7.5	10.
Average Per Completion	11.3	15.
Passing Touchdowns	0	
TOTAL OFFENSE YARDS	263	385
Total offense plays	52	5
Average Gain Per Play	5.1	6.
Fumbles: Number-Lost	2-1	0-0
Penalties: Number-Yards	11-125	3-20
PUNTS-YARDS	6-257	5-24
Average Yards Per Punt	42.8	48.
Net Yards Per Punt	38.2	40.
Inside 20	1	
50+ Yards	2	
Touchbacks	0	
Fair catch	1	
KICKOFFS-YARDS	4-257	5-32
Average Yards Per Kickoff	64.2	65.
Net Yards Per Kickoff	40.5	39.
Touchbacks	3	
Fair Catch Yards	0	
Punt returns: Number-Yards-TD	1-3-0	3-28-0
Average Per Return	3.0	9.
Kickoff returns: Number-Yds-TD	1-27-0	1-20-0
Average Per Return	27.0	20.
Interceptions: Number-Yds-TD	1-7-0	0-0-0
Fumble Returns: Number-Yds-TD	0-0-0	0-0-0
Miscellaneous Yards	0	(
Possession Time	28:50	31:10
1st Quarter	5:45	9:1
2nd Quarter	9:23	5:3
3rd Quarter	10:07	4:5
4th Quarter	3:35	11:2
Third-Down Conversions	4 of 13	7 of 1:
Fourth-Down Conversions	0 of 1	0 of (
Red-Zone Scores-Chances	2-2	2-
Touchdowns	1-2	2-
Field goals	1-2	0-
Sacks By: Number-Yards	1-2	5-43
PAT Kicks	1-1	3-
Field Goals	1-1	0-
Points off turnovers	0	

▶▶GAME NOTES

SDSU Winning Streaks Snapped

- Three-game winning streak against Power 5 schools.
- Six-game winning streak in road games.
- Five-game winning streak as an "under-
- Three-game winning streak against Pac-12 opponents.
- Eight-game winning streak in the month of September.
- Four-game winning streak in season openers. SDSU is now 50-41-5 all-time in season openers, including a 26-24-1 mark in the Division I era (since 1969).

- The Aztecs had scored in 21 consecutive quarters, the second-longest active streak in FBS (Louisville, 25), before being held scoreless in the second quarter.
- SDSU did not start with the ball for just the 13th time in the last 85 games.
- San Diego State lost the coin toss for just the 25th time over the last 54 games.
- The Aztecs have now gone 145 games without suffering a shutout (Nov. 18, 2006 at TCU), which is the second-longest streak among current Mountain West schools (Boise State at 265).
- SDSU held its opponent scoreless on its opening drive for the 31st time over the last 39 games and for the 32nd time since 2015 (42 games).
- San Diego State dropped to 47-14 in the Rocky Long era when scoring first.
- The Aztecs dropped to 42-9 in the Rocky Long era when leading after the first quar-

Other Notes

- Toniaht's attendance was 40.913.
- SDSU's captains tonight were QB Christian Chapman, DT Noble Hall, LB Ronley Lakalaka and K John Baron II.

Aztecs Fall in Opener at No. 13/13 Stanford

STANFORD, Calif. -- San Diego State kept Heisman Trophy candidate Bryce Love in check, but unable to stop the K.J. Costello-JJ Arceaa-Whiteside connection in a 31-10 loss in the 2018 opener at Stanford Stadium.

Costello threw for 332 yards and four touchdowns, and Arcega-Whiteside caught six passes for 226 yards and three scores to give the Cardinal (1-0) its 20th consecutive non-conference home win.

The Aztecs (0-1), who last year defeated Stanford, 20-17, in San Diego, held Love to just 29 yards on 18 carries (1.6 avg.). Love, who entered the game with at least 100 rushing yards in 14 of the last 15 games, posted the lowest average of his career with a minimum of five carries.

Committed to stop the run, SDSU held the Cardinal to just 50 yards total on the ground on 28 attempts (1.8 avg.), its fewest in a home game since Sept. 29, 2007.

Costello, however, connected on touchdown passes of 38, 19 and 80 yards to Arcega-Whiteside, and later on a 19yard strike to Colby Parkinson.

After a slow start, San Diego State used a methodical 8-play, 92-yard drive to get on the scoreboard late in the first quarter on a 4-yard run by Juwan Washington. Washington had 84 yards alone on the drive, including a 40-yarder which got the Aztecs into Stanford territory for the first time of the game.

After exchanging punts for the next few series, SDSU was forced to start at its own 1-yard line when Jack Bailey's 63yard punt went out-of-bounds. Three plays later, quarterback Christian Chapman was sacked in the end zone for the safety.

Late in the second quarter, it appeared San Diego State would have a chance to add to its 7-2 lead when Andrew Aleki deflected a Costello pass into the hands of Noble Hall. Hall started running the other way, but Cardinal wide receiver Trenton Irwin raced back, forced a fumble and jumped on the loose ball, giving Stanford some life. The Cardinal took advantage in just three plays when Costello found Arcega-Whiteside in the end zone from 38 yards out, taking a 9-7 lead

Costello stretched its lead to 16-7 on its first drive of the third quarter as Costello found a wide-open Arcega-Whiteside in the end zone with a 19-vard pass.

The Aztecs mounted a 10-play, 62-yard drive of their own, mainly through the air, culminating with a 30-yard field goal by John Baron II. Chapman was 5-for-7 on the scoring drive for 61 yards.

On Stanford's ensuing drive and facing a punt on 3rd and 15, Costello rolled out to his left and fired a deep pass to Arcega-Whiteside, who caught it over a fallen Kyree Woods and raced 80 yards for the touchdown. Following a successful 2-point conversion, the Cardinal ran its lead to 24-10.

SDSU got back into Stanford territory, but was stopped on a 4th and 1 on the 32-yard line as the fourth quarter

The Cardinal put the game away on its next drive with Costello's fourth touchdown pass of the game found Parkinson

Costello finished the game 21 of 31 for 332 yard and four touchdowns.

Washington led San Diego State's rushing attack with 158 yards on 24 carries (6.6 avg.), the sixth-highest total by an Aztec back in a season opener and the eighth most against a nationally ranked opponent.

Parker Baldwin and Kyahva Tezino each had 11 tackles apiece to pace the SDSU defense.

>>SCORING SUMMARY

Qtr	Time	Team	Scoring Play	Plays	TOP	Score
1st	2:38	SDSU	Washington 4-yd run (Baron kick)	8-92	4:14	7-0
2nd	7:27	STAN	Okereke safety			7-2
2nd	0:27	STAN	Whiteside 38-yd pass f/Costello (Toner kick)	3-52	0:42	7-9
3rd	11:02	STAN	Whiteside 19-yd pass f/Costello (Toner kick)	4-49	1:46	7-16
3rd	6:49	SDSU	Baron 30-yd field goal	10-62	4:13	10-16
3rd	4:43	STAN	Whiteside 80-yd pass f/Costello (Whiteside pass f/Costello)	3-75	2:06	10-24
4h	4:02	STAN	Parkinson 19-yd pass f/Costello (Toner kick)	7-68	4:02	10-31

INDIVIDUAL STATISTICS

Chapman

Totals

>>SAN DII	EGO ST	ATE				>>STANFORD					
Rushing	Att	Yds	TD	Long	Avg	Rushing	Att	Yds	TD	Long	Avg
Washington	24	158	1	40	6.6	Love	18	29	0	14	1.6
Jasmin	6	25	0	9	4.2	Scarlett	7	16	0	5	2.3
Dedeaux	1	4	0	4	4.0	Speights	2	7	0	5	3.5
Chapman	6	-37	0	6	-6.2	Costello	1	-2	0	0	-2.0
Totals	37	150	1	40	4.1	Totals	28	50	0	14	1.8
Passing	C-A-I	Yds	TD	Long	Sack	Passing	C-A-I	Yds	TD	Long	Sack

Costello

Totals

Receiving	No.	Yds	TD	Long
Dedeaux	3	21	0	9
Wilson	2	49	0	28
Trevillion	2	29	0	19
Washington	2	6	0	4
Houston	1	8	0	8
Totals	10	113	0	28

0

28

28

10-15-0 113

10-15-0 113

Receiving	No.	Yds	TD	Long
Whiteside	6	226	3	80
Irwin	5	31	0	12
Parkinson	3	37	1	19
Love	3	18	0	11
Smith	2	18	0	13
Wedington	1	2	0	2
St. Brown	1	0	0	0
Totals	21	332	4	80

21-31-1 332

21-31-1 332

4 80 Game 2

SACRAMENTO STATE 0 7 7 0 - 14 SAN DIEGO STATE 7 6 0 15 - 28

Sept. 8 | SDCCU Stadium | San Diego, Calif. | 6:06 p.m. PT | Attendance: 45,755



TFAM STATISTICS

	SAC	SDSU
FIRST DOWNS	10	25
Rushing	4	8
Passing	6	15
Penalty	0	2
NET YARDS RUSHING	53	158
Rushing Attempts	31	45
Average Per Rush	1.7	3.5
Rushing Touchdowns	1	3
Yards Gained Rushing	78	204
Yards Lost Rushing	25	46
NET YARDS PASSING	181	271
Completions-Attempts-Int	12-20-0	17-28-2
Average Per Attempt	9.1	9.7
Average Per Completion	15.1	15.9
Passing Touchdowns	1	0
TOTAL OFFENSE YARDS	234	429
Total offense plays	51	73
Average Gain Per Play	4.6	5.9
Fumbles: Number-Lost	0-0	0-0
Penalties: Number-Yards	4-37	8-53
PUNTS-YARDS	6-225	3-92
Average Yards Per Punt	37.5	30.7
Net Yards Per Punt	36.7	30.7
Inside 20	1	2
50+ Yards	0	0
Touchbacks	0	0
Fair catch	1	0
KICKOFFS-YARDS	3-189	6-386
Average Yards Per Kickoff	63.0	64.3
Net Yards Per Kickoff	44.7	40.0
Touchbacks	1	5
Fair Catch Yards	0	0
Punt returns: Number-Yards-TD	0-0-0	1-5-0
Average Per Return	0.0	5.0
Kickoff returns: Number-Yds-TD	1-21-0	2-30-0
Average Per Return	21.0	15.0
Interceptions: Number-Yds-TD	2-20-0	0-0-0
Fumble Returns: Number-Yds-TD	0-0-0	0-0-0
Miscellaneous Yards	0	0
Possession Time	23:58	36:02
1st Quarter	5:37	9:23
2nd Quarter	8:21	6:39
3rd Quarter	3:29	11:31
4th Quarter	6:31	8:29
Third-Down Conversions	4 of 12	7 of 13
Fourth-Down Conversions	0 of 1	1 of 1
Red-Zone Scores-Chances	1-1	4-4
Touchdowns	1-1	3-4
Field goals	0-1	1-4
Sacks By: Number-Yards	2-19	3-18
PAT Kicks	2-2	2-2
Field Goals	0-1	2-2
Points off turnovers	7	0

▶▶GAME NOTES

Big Notes

- Christian Chapman won his 24th career game, the most by a starting quarterback in SDSU's DI history (since 1969), passing Ryan Lindley's 23 victories from 2008-11 (wins count for quarterbacks who start the game).
- Rocky Long recorded his school-record 18th second-half comeback victory as coach at SDSU (No. 2 is Claude Gilbert at 13)
- SDSU had a 100-yard rusher in its seventh straight game (eight, 100-yard rushers total), and has one in 24 of its last 29 games since 2016 (31, 100-yard rushers total) and 33 of the 43 games since Jeff Horton took over as the offensive coordinator in 2015 (43, 100-yard rushers total).
 San Diego State improved to 16-3 in its last 19 home games dating back to Oct. 3, 2015. During that stretch, the Aztecs have outscored the opposition, 609-342.
- SDSU won its fifth straight home opener.
- The Aztecs improved to 13-4 in their last 17 games, 19-6 in their last 25 and 32-7 in their last 39.
- SDSU had its streak of games with one or less interceptions snapped at 40. It was the longest active streak in FBS (second was 21) and second-longest streak in FBS since 1996.

Team Notes

- San Diego State had lost nine consecutive games when trailing after three quarters prior to tonight. The Aztecs' last win when trailing after three quarters came on Nov. 23, 2013 against Boise State (W, 34-31 in OT).
- SDSU's 15 passing first downs were its most since recording 15 against Air Force on Nov. 21, 2014.
- SDSU's 271 passing yards were its most since throwing for 291 in the 2016 opener against New Hampshire (Sept. 13, 2016).

Aztecs Rally Past Sacramento State, 28-14

SAN DIEGO -- Juwan Washington rushed for 156 yards and a career-high three touchdowns, as San Diego State rallied for a 28-14 triumph over Sacramento State before a crowd of 45.755 at SDCCU Stadium.

Washington, who also finished with a personal-best 36 carries, posted two of his scores in the final four minutes and change to help the Aztecs (1-1) capture their fifth straight home opener and win for the ninth time in their last 10 September games.

SDSU was forced to overcome the loss of starting quarterback Christian Chapman, who completed 6-of-11 passes for 112 yards before leaving with 4:47 left in the second quarter due to a knee injury. Backup Ryan Agnew took over for the rest of the game, recording 159 yards on 11-for-17 passing — all career highs.

Trailing 14-13 at the 9:18 mark of the fourth quarter, Agnew directed the Aztecs on a 13-play, 82-yard scoring drive, punctuated by Washington's four-yard scamper into the end zone. Moments later, Agnew hit tight end Parker Houston for a two-point conversion that put the host school up for good 21-14 with 4:05 to go.

The Aztec defense displayed its mettle on the ensuing possession, sacking Sacramento State quarterback Kevin Thomson on two occasions, including one by Kyahva Tezino on a 4th-and-3 situation that gave the ball back to SDSU on the Hornet 25 with 2:57 to go. On the second play after the possession change, Washington hit pay dirt with a 20-yard burst up the middle that put the game out of reach.

Earlier in the first quarter, San Diego State opened the scoring on its second drive of the contest, marching 69 yards in nine plays, with Washington darting in from five yards out to provide the Aztecs a 7-0 edge at the 4:39 mark. SDSU overcame an 11-yard sack and an ineligible receiver penalty, as Washington uncorked a 30-yard run on a 2nd-and-26 situation to give the Aztecs a first down at the Sacramento State 18.

SDSU extended its advantage to 10-0 early in the second quarter, capitalizing on a short Hornet punt after John Baron drilled a career-long 52-vard field goal, which is tied for the eight-longest in program history.

Sacramento State responded with their longest foray of the game, consuming 7:26 of the clock before BJ Perkinson capped the 14-play, 75-yard drive with a 1-yard plunge, which narrowed the gap to 10-7 at the 6:07 mark.

The Aztecs salvaged another field goal on their next drive, as Chapman exited after two plays. On his first snap of the night, Agnew completed a 13-yard pass to Dedeaux and later flashed his mobility with 14-yard scramble down the left sideline on a 3rd-and-6 play. The march stalled at this juncture, but Baron split the uprights from 32 yards out to give the host a 13-7 cushion heading into the locker room.

The Hornets wasted no time cashing in on an Angew interception in the third quarter as Thomson found a wide-open Perkinson, who streaked past the Aztec defense for a 64-yard touchdown reception on the first play after the interception, giving the visitors their first lead of the night at 14-13 with just under nine minutes remaining in the period.

SDSU, however, responded with the two Washington touchdowns to secure the win.

For the second straight game, SDSU had its run defense clicking, as the Hornets were held to just 53 yards on the ground. Tezino and Kyree Woods led the Aztec charge with seven tackles apiece, while Parker Baldwin, Trenton Thompson, Ron Smith and Ronley Lakalaka finished with six stops each.

Dedeaux led the receiving corps with six catches for 90 yards, while Wilson and Kahale Warring had three grabs apiece in the victory.

SDSU outgained Sacramento State 429-234 and maintained a 12-minute edge in time of possession (36:02-23:58), improving to 27-2 in the last 29 games when holding the ball longer that its opponent.

>>SCORING SUMMARY

Qt	r Time	Team	Scoring Play	Plays	TOP	Score
1st	5:42	SDSU	Washington 5-yd run (Baron kick)	9-69	4:39	0-7
2no	13:33	SDSU	Baron 52-yd field goal	4-1	1:32	0-10
2no	6:07	SAC	Perkinson 1-yd run (Medeiros kick)	14-75	7:26	7-10
2no		SAC	Baron 32-yd field goal	10-77	5:06	7-13
3rd	8:54	SAC	Perkinson 64-yd pass f/Thomson (Medeiros kick)	1-64	0:12	14-13
4th	4:05	SDSU	Washington 4-yd run (Houston pass f/Agnew)	13-82	5:13	14-21
4th	2:08	SDSU	Washington 20-yd run (Baron kick)	2-25	0:49	14-28

INDIVIDUAL STATISTICS

>>SACRAMENTO STATE									
Rushing	Att	Yds	TD	Long	Avg				
Dotson	11	37	0	16	3.4				
Perkinson	5	11	- 1	7	2.2				
Thomson	11	8	0	6	0.7				
James	2	2	0	1	1.0				
Team	1	-2	0	0	-2.0				
Clapper	1	-3	0	0	-3.0				
Totals	31	53	1	16	1.7				

Passing	C-A-I	Yds	TD	Long	Sack
Thomson	11-18-0	177	1	64	2
Clapper	1-2-0	4	0	4	0
Totals	12-20-0	181	1	64	2

Receiving	No.	Yds	TD	Long
McGill	3	19	0	8
Perkinson	2	80	1	64
Lindsey	2	25	0	15
Williams	2	14	0	8
Ratliff	1	29	0	29
Dotson	1	10	0	10
Anderson	1	4	0	4
Totals	12	181	1	64

>>SAN DIEGO STATE						
Rushing	Att	Yds	TD	Long	Avg	
Washington	36	156	3	30	4.3	
Agnew	3	21	0	14	7.0	
Jasmin	2	2	0	2	1.0	
Team	2	-2	0	0	-1.0	
Chapman	2	-19	0	0	-9.5	
Totals	45	158	3	30	3.5	

CAN DIFCO CTATE

Passing	C-A-I	Yds	TD	Long	Sack
Agnew	11-17-2	159	0	27	0
Agnew Chapman	6-11-0	112	0	26	2
Totals	17-28-2	271	0	27	2

Receiving	No.	Yds	ΙD	Long
Dedeaux	6	90	0	27
Warring	3	73	0	26
Wilson	3	48	0	25
Trevillion	2	25	0	16
Houston	1	15	0	15
Washington	1	15	0	15
K. Smith	1	5	0	5
Totals	17	271	0	27

Game 3

No. 23/25 Arizona St. 7 7 0 7 - 21 San Diego State 0 14 3 11 - 28

Sept. 15 | SDCCU Stadium | San Diego, Calif. | 7:38 p.m. PT | Attendance: 34,641



TEAM STATISTICS

TEAM STATISTICS	ASU	SDSU
FIRST DOWNS	21	27
Rushina	3	18
Passing	16	
Penalty	2	
NET YARDS RUSHING	36	311
Rushing Attempts	24	58
Average Per Rush	1.5	5.4
Rushing Touchdowns	1	
Yards Gained Rushing	63	339
Yards Lost Rushing	27	28
NET YARDS PASSING	341	129
Completions-Attempts-Int	31-46-0	12-24-0
Average Per Attempt	7.4	5.4
Average Per Completion	11.0	10.8
Passing Touchdowns	2	
TOTAL OFFENSE YARDS	377	440
Total offense plays	70	8:
Average Gain Per Play	5.4	5.4
Fumbles: Number-Lost	1-0	2-1
Penalties: Number-Yards	7-39	9-8
PUNTS-YARDS	6-264	5-218
Average Yards Per Punt	44.0	43.
Net Yards Per Punt	44.7	39.
Inside 20	2	
50+ Yards	1	
Touchbacks	0	(
Fair catch	3	
KICKOFFS-YARDS	3-188	6-36
Average Yards Per Kickoff	62.7	60.5
Net Yards Per Kickoff	41.3	44.5
Touchbacks	2	
Fair Catch Yards	0	(
Punt returns: Number-Yards-TD	2-20-0	24-0
Average Per Return	10.0	-2.0
Kickoff returns: Number-Yds-TD	4-46-0	1-14-0
Average Per Return	11.5	14.0
Interceptions: Number-Yds-TD	0-0-0	0-0-0
Fumble Returns: Number-Yds-TD	0-0-0	0-0-0
Miscellaneous Yards	0	(
Possession Time	23:55	36:0
1st Quarter	8:27	6:3
2nd Quarter	6:34	8:20
3rd Quarter	4:33	10:27
4th Quarter	4:21	10:39
Third-Down Conversions	3 of 11	4 of 14
Fourth-Down Conversions	0 of 1	2 of 2
Red-Zone Scores-Chances	3-4	4-4
Touchdowns	3-4	3-4
Field goals	0-4	1-4
Sacks By: Number-Yards	1-7	3-13
PAT Kicks	3-3	2-2
Field Goals	0-0	2-2
Points off turnovers	0	(

▶ ▶ GAME NOTES

Big Notes

- Ryan Agnew became the first quarterback from a non-Power 5 school to beat a nationally ranked team from a Power 5 school in his starting debut since USF's B.J. Daniels against No. 18 Florida State on Sept. 26, 2009.
- SDSU improved to 4-1 against the Pac-12 since the start of the 2016 season. Included in the four wins are two victories against ranked Pac-12 squads (No. 19/19 Stanford on Sept. 16, 2017 and tonight vs. No. 23/25 Arizona State).
- The Sun Devils entered the game ranked first in the country in rushing yards allowed per game (32.5), including only one touchdown on 61 attempts (1.1 avg.). Tonight San Diego State rushed for 311 yards and two touchdowns on 58 carries (5.4 avg.).
 SDSU's 311 rushing yards tonight vs. No. 23/25 Arizona State are the most against an AP Top 25 team this season.
- San Diego State outrushed Arizona State by 275 yards, its largest margin against a nationally ranked school in its DI history (previous best was 187 vs. No. 13 Florida State on Nov. 19, 1977.
- San Diego State had multiple 100-yard rushers (Juwan Washington 138, Chase Jasmin 112) in the same game for the 29th time and for the first time since Nov. 4, 2017. The Aztecs are 28-1 with 18 straight wins when accomplishing the feat (15-0 in Rocky Long era).
- SDSU had a 100-yard rusher in its eighth straight game (nine, 100-yard rushers total), and has one in 25 of its last 30 games since 2016 (32, 100-yard rushers total) and 34 of the 44 games since Jeff Horton took over as the offensive coordinator in 2015 (44, 100-yard rushers total).

 San Diego State won its 38th straight regular-season game when rushing for 200-

plus yards.

Aztecs Hold Off No. 23/25 Arizona St., 28-21

SAN DIEGO -- After turning in a suffocating defensive performance for much of the second half, San Diego State weathered some anxious moments in the waning moments of a 28-21 upset over No. 23/25 Arizona State on Sept. 15 at SDCCU Stadium.

With the win, the Aztecs (2-1) defeated the Sun Devils for the second year in a row, improving to 4-1 against Pac-12 Conference teams since the start of the 2016 season after Parker Baldwin batted down a Hail Mary pass at the goal line.

SDSU shredded the nation's leading defense against the run, rushing for a 311 yards on 58 attempts after ASU (2-1) entered the contest yielding just an average of 32.5 yards in its previous two games. For the second straight outing, the Aztecs also controlled the ball over 12 minutes longer than the opposition (36:05-23:55) to help key their win.

Individually, Juwan Washington recorded a game-high 138 rushing yards on 27 carries with one touchdown, while Chase Jasmin added a career-best 112 yards on 19 attempts to go with one TD of his own, giving SDSU multiple 100-yard ground gainers for the 29th time in program history, as the Scarlet and Black improved to 28-1 all-time in that statistic

However, it was the Aztec defense that played a pivotal role, seizing the momentum after a critical fourth down stop at the SDSU 11 with 1:41 remaining in the second quarter.

Trailing 14-7 after ASU scored on 1-yard sneak by quarterback Manny Wilkins, San Diego State managed just one first down before pinning the Sun Devils deep in their own territory on a 51-yard punt by Brandon Heicklen.

Setting up shop on its own five-yard line, ASU drove deep into Aztec territory, aided by 43-yard completion from

Setting up shop on its own five-yard line, ASU drove deep into Aztec territory, aided by 43-yard completion from Wilkins to wide receiver Frank Darby before the SDSU defense came to life. Wilkins, who threw for 227 yards on 17-of-22 passing up to that point, added another eight yards with a quick screen to Kyle Williams and third down. The Sun Devils passed up a short field-goal attempt, and Aztec defensive tackle Myles Cheatum made them pay with a four-yard sack of Wilkins on 4th-and-1.

Buoyed by its good fortune, SDSU methodically marched 85 yards in 11 plays, capped by Ryan Agnew's first career touchdown pass, a nine-yard strike to Tim Wilson Jr. in the right corner of the end zone with just eight ticks left before intermission, which knotted the score at 14-14.

In the interim, SDSU took the lead for good at 17-14 when John Baron drilled a career-long 54 yard field-goal at the 7:46 mark of the period, which is tied for the second-longest in program history.

Baron also connected from 36 yards out on SDSU's first foray of the fourth quarter, extending its advantage to 20-14 with 11:34 to go in the game.

After holding the Sun Devils to a three-and-out, the Aztecs looked to put the game out of reach as Jasmin took center stage, rushing 11 times for 76 yards on the team's 13-play drive, punctuated by a 3-yard touchdown. After Agnew hit Kahale Warring in the left corner of the end zone for the 2-point conversion, SDSU was seemingly in control 28-14 with just 4:14 left in contest.

ASU finally woke up from its offensive slumber with a quick 82-yard incursion downfield, as Wilkins hooked up with N'Keal Harry for a 7-yard touchdown pass, cutting the deficit to 28-21 with 1:39 to go.

After an unsuccessful onside kick, the Aztecs tried to run out the clock and Jasmin appeared to give the host school a clinching first down with a 20-yard run up the middle; however, the Sun Devils' Jay Jay Wilson stripped the ball just before Jasmin hit the ground and Aashari Crosswell recovered at the 23, giving the ASU one final hope with 43 seconds remaining.

ASU got to midfield and Wilkins appeared to hit Darby with a long throw down to the SDSU 2-yard line with six seconds to go, but a replay review on a Aztec targeting penalty revealed the ball fell incomplete. Then on the final play from the SDSU 35, Baldwin knocked down a Wilkins pass at the goal line, as the Aztec bench erupted in jubilation.

Kyahva Tezino led San Diego State with nine tackles, including two for loss and one sack.

Offensively, Agnew completed 12 of 24 passes for 129 yards and one touchdown, becoming the first quarterback from a non-Power 5 school to beat a nationally ranked team from a Power 5 conference in his starting quarterback debut since 2009. Warring finished with four catches for 30 yards, while Washington and Ethan Dedeaux added two receptions each

>>SCORING SUMMARY

Qtr	Time	Team	Scoring Play	Plays	TOP	Score
1st	0:41	ASU	Aiyuk 12-yd pass f/Wilkins (Ruiz kick)	9-60	2:16	0-7
2nd	10:28	SDSU	Washington 13-yd run (Baron kick)	11-75	5:13	7-7
2nd	8:06	ASU	Wilkins 1-yd ruń (Ruiz kick)	7-82	2:16	7-14
2nd	0:08	SDSU	Wilson 9-yd pass f/Agnew (Baron kick)	11-85	1:33	14-14
3rd	7:46	SDSU	Baron 54-yd field goal	10-40	5:35	17-14
4th	11:44	SDSU	Baron 36-yd field goal	12-44	5:05	20-14
4th	4:14	SDSU	Jasmin 3-yd run (Warring pass f/Agnew)	13-62	6:16	28-14
4th	1:40	ASU	Harry 7-yd pss f/Wilkins (Ruiz kick)	11-82	2:28	28-21

INDIVIDUAL STATISTICS

>>ARIZONA STATE							
Rushing	Att	Yds	TD	Long	Avg		
Benjamin	13	21	0	8	1.6		
Wilkins	7	16	1	15	2.3		
Floyd	2	6	0	4	3.0		
Team	2	-7	0	0	-3.5		
Totals	24	36	1	15	1.5		

Passing	C-A-I	Yds	TD	Long	Sack
Wilkins	31-46-0	341	2	51	3
Totals	31-46-0	341	2	51	3

Receiving	No.	Yds	TD	Long
Harry	9	86	1	21
Benjamin	7	44	0	18
Darby	5	127	0	51
Williams	4	34	0	12
Aiyuk	3	33	- 1	12
Jenkins	2	11	0	6
Hudson	1	6	0	6
Totals	31	341	2	51

>>SAN DIEG					
Rushing	Att	Yds	TD	Long	Avg
Washington	27	138	- 1	17	5.1
Jasmin	19	112	1	20	5.9
Agnew	9	36	0	13	4.0
Byrd	1	11	0	11	11.0
BĴ Busbee	- 1	8	0	8	8.0
Dedeaux	- 1	6	0	6	6.0
Totals	58	311	2	20	5.4

Passing	C-A-I	Yds	TD	Long	Sack
Agnew	12-24-0	129	1	15	1
lotals	12-24-0	129	1	15	1

Receiving	No.	Yds	TD	Long
Warring	4	30	0	12
Dedeaux	2	30	0	15
Washington	2	26	0	14
Busbee	1	12	0	12
Houston	1	11	0	- 11
Lessard	1	11	0	- 11
Wilson	1	9	1	9
Totals	12	129	1	15

AZTEC PLAYERS

#9 RYAN AGNEW

Quarterback • Junior • 6-0 • 190 • Southlake, Texas • Carroll HS

- At San Diego State: Athletic, mobile quarterback with an accurate arm ... Can throw on the
 run and in the pocket ... Is listed as the starting quarterback heading into the Eastern Michigan
 game this weekend for the second time of his career with Christian Chapman out 3-to-6 weeks
 because of a knee injury suffered against Sacramento State on Sept. 8.
- 2018 (Junior): Has played in two of the team's three games, starting once ... Is 23-for-41 (56.1 pct.) for 288 yards and one touchdown with two interceptions ... Also has rushed 12 times for 57 yards (4.8 avg.) with a long run of 14 yards ... Did not play in the opener at No. 13/13 Stanford ... Logged extensive time of his career vs. Sacramento State, playing two and 1/2 quarters after starter Christian Chapman went down with a knee injury ... Was 11-for-17 (64.7 pct.) for 159 yards, throwing two interceptions without a touchdown pass ... The first interception bounced off the hands of an Aztec tight end ... Set then career highs in completions (11), attempts (17), passing yards (159) and long pass (27) after entering the game with just 76 career passing yards, going 6-for-9 in 15 games played off the bench ... Also rushed three times for 21 yards (7.0 avg.) with a long of 14 yards ... Earned his first career start the following week against No. 23/25 Arizona State, completing 12 of 24 passes for 129 yards and a touchdown without throwing an interception ... Also rushed nine times for 36 yards (4.0 avg.) with a long of 13 yards ... Became the first quarterback from a non-Power 5 school to beat a nationally ranked team from a Power 5 school in his starting debut since USF's B.J. Daniels against No. 18 Florida State on Sept. 26, 2009 ... Became the third straight Aztec starting quarterback to win his Aztec debut (also Maxwell Smith vs. San Diego on Aug. 30, 2015 and Chapman vs. Air Force on Dec. 5, 2015) (SDSU guarterbacks were just 1-13 in the previous 14 starting debuts) ... Also became the first Aztec quarterback to beat a nationally ranked team in his debut (other quarterbacks were 0-4 when their debut was against a ranked squad) ... Threw his first touchdown pass late in the second quarter to Tim Wilson, Jr. ... On the drive, Agnew was 6-for-9 for 77 yards and a touchdown with a 175.20 pass efficiency rating, while adding an 8-yard rush ... Started out the game 4-for-13, but completed 8 of his final 11 attempts in the game ... Set career highs in completions (12), attempts (24), carries (9) and rushing yards (36).
- 2017 (Sophomore): Was 4-for-7 on the season for 47 yards in seven games, owning a 57.1 completion percentage and a 113.54 pass efficiency rating ... Also rushed 10 times for 52 yards (fifth on team), averaging 5.2 yards per carry with a long of 24 yards ... Played in the fourth quarter in the opener against UC Davis, going 1-for-2 for 17 yards, throwing a pass to Isiah Macklin ... The two pass attempts were a then career high ... Did not play at Arizona State, against No. 19/19 Stanford, at Air Force or vs. Northern Illinois ... Played on the team's final two drives at UNLV without attempting a pass ... Did not play against Boise State ... Played late against Fresno State, going 1-for-3 for 13 yards, and rushing four times for a career-high 39 yards (9.8 avg.) with a long of 24 yards ... The three passing attempts, four rushing attempts and long of 24 yards were also career bests ... Played late at Hawai'i without recording a stat ... Played most of the second half at San José State, going 2-for-2 for 17 yards with a long of 12 ... Also rushed twice for 18 yards (9.0 avg.) with a long of 14 ... Played a drive against Nevada, rushing three times, but losing three yards ... Played the team's final drive against New Mexico without recording a stat ... Did not play in the Armed Forces Bowl vs. Army West Point.
- 2016 (Freshman): Played in eight of the team's 14 games, completing both of his pass attempts for 29 yards and rushing five times for 33 yards (6.6 avg.) ... Played the final series against New Hampshire for his first career appearance, going 1-for-1 for eight yards and rushing once for three yards ... Did not play in successive games against California, Northern Illinois and South Alabama ... Logged snaps late vs. UNLV, but did not attempt a pass ... Did not play at Fresno State ... Logged statless time vs. San José State and at Utah State ... Played the fourth quarter against Hawai'i, scrambling for a 23-yard rush and completing a 21-yard pass to Darryl Richardson ... Ended up setting career highs in rushing yards (23), long rush (23), passing yards (21) and long pass (21) for the Warriors ... Logged statless time late in the game at Nevada ... Did not play at Wyoming ... Played in the fourth quarter against Colorado State, rushing twice for six yards (3.0 avg.) with a long of five yards ... Did not play in the MW Championship at Wyoming ... Came in late vs. Houston in the Las Vegas Bowl, rushing one for one yard.
- 2015 (Redshirt): Redshirted his first season at SDSU, where he was named the team's offensive scout team player of the year.
- High School: Passed for 6,967 yards and 56 touchdowns over three years at Carroll High School in Southlake, Texas, leading the Dragons to a combined 36-5 (.878) record, according

- to MaxPreps.com ... Also rushed for 2,286 yards with 38 touchdowns, averaging 5.8 yards per carry ... Passed for 3,197 yards as a senior in 2014, going 223-for-335 (66.7 pct.) with 22 touchdowns, while adding 53 yards and eight touchdowns on the ground in a 13-1 season ... As a junior in 2013, was 200-for-316 (63.3 pct.) for 29 touchdowns against just seven interceptions, and an impressive 1,257 rushing yards and 20 scores on the ground ... Added 496 yards and 10 rushing touchdowns in 2012 ... Was a two-time District MVP (2013-14) ... A three-star recruit by Rivals, ESPN and 247 sports, and a two-star pick by Scout ... Earned an 83 grade by 247 sports and a 73 by ESPN.
- Personal: Ryan James Agnew was born Sept. 26, 1996, in Southlake, Texas ... Son of Ed and Megann Agnew ... Chose San Diego State over offers from Arkansas State, UConn, Houston, Navy, S.F. Austin, Texas State and UNLV (according to Rivals) ... Is majoring in economics.

Agnew's Career Statistics

Passing										Rus	hing	
Season	GP	GS	Cmp.	Att.	Pct.	Int.	TD	Yds.	Rtg.	Att.	Yds.	TD
2016	8	0	2	2	100.0	0	0	29	221.80	5	33	0
2017	7	0	4	7	57.1	0	0	47	113.54	10	52	0
2018	2	0	23	41	56.1	2	1	288	113.40	12	57	0
Career	17	0	29	50	58.0	2	1	264	117.75	27	142	0

Career Highs: Completions: 12 vs. No. 23/25 Arizona State (9/15/18); Attempts: 24 vs. No. 23/25 Arizona State (9/15/18); Passing Yards: 159 vs. Sacramento State (9/8/18); Long Pass: 27 vs. Sacramento State (9/8/18); Completion Pct. (min. 12 att.): 64.7 (11-for-17) vs. Sacramento State (9/8/18); Efficiency Rating (min. 12 att.): 119.74 vs. Sacramento State (9/8/18); Carries: 9 vs. No. 23/25 Arizona State (9/15/18); Rushing Yards: 36 vs. No. 23/25 Arizona State (9/15/18); Long Rush: 24 vs. Fresno State (10/21/17).

2018 Highs: Completions: 12 vs. No. 23/25 Arizona State (9/15/18); Attempts: 24 vs. No. 23/25 Arizona State (9/15/18); Passing Yards: 159 vs. Sacramento State (9/8/18); Long Pass: 27 vs. Sacramento State (9/8/18); Completion Pct. (min. 12 att.): 64.7 (11-for-17) vs. Sacramento State (9/8/18); Efficiency Rating (min. 12 att.): 119.74 vs. Sacramento State (9/8/18); Carries: 9 vs. No. 23/25 Arizona State (9/15/18); Rushing Yards: 36 vs. No. 23/25 Arizona State (9/15/18); Long Rush: 14 vs. Sacramento State (9/8/18).

Agnew's Career Game-by-Game

Passina

i ussiliy										
Date	Opponent	GP	GS Cmp.	Att.	Pct.	Int.	TD	Yds.	Rtg.	
S.3.16	New Hampshire	1	0 1	1	100.0	0	0	8	167.20	
S.10.16	California		Did	Not Play	/					
S.17.16	at Northern Illinois		Did	Not Play	/					
0.1.16	at South Alabama		Did	Not Play	/					
0.8.16	UNLV*	1	0 0	0	0.0	0	0	0	0.00	
0.14.16	at Fresno State*		Did	Not Play	/					
0.21.16	San José State*	1	0 0	0	0.0	0	0	0	0.00	
0.28.16	at Utah State*	1	0 0	0	0.0	0	0	0	0.00	
N.5.16	Hawai'i*	1	0 1	- 1	100.0	0	0	21	276.40	
N.12.16	Nevada*	1	0 0	0	0.0	0	0	0	0.00	
N.19.16	at Wyoming*		Did	Not Play	/					
N.26.16	Colorado State*	1	0 0	0	0.0	0	0	0	0.00	
D.3.16	at Wyoming@		Did	Not Play	<i>!</i>					
D.21.16	vs. Houston^	1	0 0	0	0.0	0	0	0	0.00	
S.2.17	UC Davis	1	0 1	2	50.0	0	0	17	121.40	
S.9.17	at Arizona State		Did	Not Play	/					
S.16.17	No. 19/19 Stanford		Did	Not Play	/					
S.23.17	at Air Force*		Did	Not Play	/					
S.30.17	Northern Illinois		Did	Not Play	/					
0.7.17	at UNLV*	1	0 0	0	0.0	0	0	0	0.00	
0.14.17	Boise State*		Did	Not Play	/					
0.21.17	Fresno State*	1	0 1	3	33.3	0	0	13	69.73	
0.28.17	at Hawai'i*	1	0 0	0	0.0	0	0	0	0.00	
N.4.17	at San José State*	1	0 2	2	100.0	0	0	17	171.40	
N.18.17	Nevada*	1	0 0	0	0.0	0	0	0	0.00	

SAN DIEGO STATE GAME NOTES / vs. Eastern Michigan / Sept. 22, 2018

0 0.00 N.24.17 New Mexico& 0 0.0 --- Did Not Play ---D.23.17 vs. Army West Point+ A.30.18 at No. 13/13 Stanford --- Did Not Play ---S.8.18 Sacramento State 0 11 17 64.7 2 0 159 119.74 S.15.18 No. 23/25 Arizon State 1 12 24 50.0 129 108.90

Bold indicates season high. * - Mountain West game. @ - 2016 Mountain West Championship (War Memorial Stadium; Laramie, Wyo.). ^ - 2016 Las Vegas Bowl (Sam Boyd Stadium; Las Vegas, Nev.). + - 2017 Lockheed Martin Armed Forces Bowl (Amon Carter Stadium; Fort Worth, Texas).

#38 ANDREW ALEKI

Linebacker • Sophomore • 6-3 • 230 • Honolulu, Hawaii • Kamehameha HS

- At San Diego State: Young, athletic linebacker who has impressed the coaching staff ... Has
 a nose for the ball ... Is slated as the backup to junior Troy Cassidy at one of the linebacker
 spots heading into the Eastern Michigan game ... Also excels on special teams.
- 2018 (Sophomore): Has played in the team's three games off the bench ... Has four tackles on the season to go along with a pass breakup ... Had a career-high three stops in the opener at No. 13/13 Stanford off the bench, logging a season-high 15 snaps on defense ... Also had a pass breakup, which deflected to Noble Hall for an interception ... Made an assisted tackle on defense off the bench against Sacramento State ... Did not record a stat in playing time against No. 23/25 Arizona State, logging 14 snaps on defense.
- 2017 (True Freshman): Logged snaps in 12 games as a true freshman, only missing the Arizona State game with an illness ... Had 16 tackles (nine solo), a fumble recovery and a quarterback hurry ... Tied for the team lead with three tackles on the punt return unit ... Played late against UC Davis in the opener, but failed to find the stat sheet ... Did not travel to Arizona State because of an illness ... Had his first two career tackles off the bench vs. No. 19/19 Stanford ... Added two assisted tackles in extensive playing time at Air Force ... Had a solo stop, recovered his first career fumble and had his first quarterback hurry vs. Northern Illinois ... Came up with two solos at UNLV ... Registered an assisted stop vs. Boise State ... Did not record a stat in playing time against Fresno State ... Had two solo stops in a reserve role at Hawai'i ... Had another two tackles (one solo) at San José State ... Came up with a solo tackle against Nevada ... Made two assisted tackles against New Mexico ... Made an assisted stop in playing time vs. Army West Point in the Armed Forces Bowl.
- High School: Played his prep ball at Kamehameha High School in Honolulu ... A consensus
 three-star recruit by Rivals, ESPN, 247sports and Scout ... 247sports ranked him as the sixthbest recruit in the state of Hawaii and gave him a grade of 83 ... Was rated as the second-best
 outside linebacker in Hawaii and 19th in the west by Scout.
- Personal: Andrew Ka'eo Aleki was born May 24, 1999, in Las Vegas, Nev. ... Son of Aviata and Jaylene Aleki ... Picked the Aztecs over other offers from Utah, Washington State, Oregon State, Air Force, UNLV and Hawai'i ... Is majoring in psychology.

Aleki's Career Statistics

Season	GP	GS	UA	Α	TT	TFL	Sk	Int.	PBU	FF	FR
2017	12	0	9	7	16	0.0	0.0	0	0	0	1
2018	3	0	1	3	4	0.0	0.0	0	1	0	0
Career	15	0	10	10	20	0.0	0.0	0	1	0	1

Career Highs: <u>Tackles</u>: 3 at No. 13/13 Stanford (8/31/18); <u>Fumble Recoveries</u>: 1 vs. Northern Illinois (9/30/17).

2018 Highs: Tackles: 3 at No. 13/13 Stanford (8/31/18); Pass Breakups: 1 at No. 13/13 Stanford (8/31/18).

Aleki's Career Game-by-Game

Date	Opponent	GP	GS	UA	Α	TT	TFL	۲l	la+	PBU	FF	ED
		OI.		UA		-11					FF	
S.2.17	UC Davis	1	0	0	0	0	0.0	0.0	0	0	0	0
S.9.17	at Arizona State			- Did N	lot P	lay -	Illness					
S.16.17	No. 19/19 Stanford	1	0	2	0	2	0.0	0.0	0	0	0	0
S.23.17	at Air Force*	1	0	0	2	2	0.0	0.0	0	0	0	0
S.30.17	Northern Illinois*	1	0	1	0	1	0.0	0.0	0	0	0	1
0.7.17	at UNLV*	1	0	2	0	2	0.0	0.0	0	0	0	0
0.14.17	Boise State*	1	0	0	1	1	0.0	0.0	0	0	0	0
0.21.17	Fresno State*	1	0	0	0	0	0.0	0.0	0	0	0	0
0.28.17	at Hawai'i*	1	0	2	0	2	0.0	0.0	0	0	0	0
N.4.17	at San José State*	1	0	1	1	2	0.0	0.0	0	0	0	0
N.18.17	Nevada*	1	0	1	0	1	0.0	0.0	0	0	0	0

N.24.17	New Mexico*	1	0	0	2	2	0.0	0.0	0	0	0	0	
D.23.17	vs. Army West Point*	1	0	0	1	1	0.0	0.0	0	0	0	0	
A.31.18	at No. 13/13 Stanford	1	0	1	3	4	0.0	0.0	0	1	0	0	
S.8.18	Sacramento State	1	0	0	1	1	0.0	0.0	0	0	0	0	
S.15.18	No. 23/25 Arizona State	1	0	0	0	0	0.0	0.0	0	0	0	0	

Bold indicates season high. * - Mountain West game. + - 2017 Lockheed Martin Armed Forces Bowl (Amon Carter Stadium; Fort Worth, Texas).

#33 PARKER BALDWIN

Aztec • Senior • 6-2 • 215 • Siloam Springs, Ark. • Siloam Springs HS

- At San Diego State: Hard-hitting safety who was recruited as an athlete ... Was one of only
 two true freshmen on the depth chart in 2015 on either side of the ball (also linebacker Ronley
 Lakalaka) ... Is listed as the starter heading into this weekend after starting 23 of the last 25
 games ... Has played in all 44 games since he arrived at SDSU in 2015, the most of any current
 Aztec ... His 44 straight games played are also the most on the team ... Also has excelled on
 special teams ... Has five career games with double-digit tackles, including one this year.
- 2018 (Senior): Is a preseason second-team all-Mountain West selection by *Phil Steele Magazine* and a fourth-team pick by *Athlon Sports* ... Has started the team's three games on the season, recording 21 tackles, 2.5 tackles for loss and a pass breakup ... Has been a team captain in two games this year ... Started the opener at No. 13/13 Stanford and finished with 11 tackles, including a 1-yard tackle for loss ... The 11 tackles tied teammate Kyahva Tezino for the most in the game ... For his efforts, was named to the *Pro Football Focus Mountain West*<u>Team of the Week</u> ... Registered six tackles (three solo) in a start against Sacramento State, where he was one of the captains ... Had a solid outing against No. 23/25 Arizona State as a team captain, making four tackles (three solo), including a career-high 1.5 tackles for loss and a pass breakup.
- 2017 (Junior): Was named an all-Mountain West honorable-mention selection by the league's coaches and media ... Was a preseason first-team all-MW selection by Lindy's Sports, a secondteam pick by Phil Steele Magazine and a fourth-team honoree by Athlon Sports ... Was deemed the "No. 20 Safety in FBS" by College Football News and the "Best Athlete in the MW" by Street & Smith's ... Had 75 tackles (37 solo), 0.5 tackles for loss, an interception and two pass breakups in 13 games ... Started the first eight, but was battling a knee injury late and played just one snap on special teams at Hawai'i before returning to start once again at San José State, vs. Nevada and against New Mexico ... Came off the bench vs. Army West Point in the Armed Forces Bowl as SDSU went with four linebackers on defense ... Came up with three tackles (one solo) in a start in the opener against UC Davis, his 10th straight start and 29th consecutive game played ... Had six stops (all solo) and a pass breakup in another start at Arizona State ... Registered five tackles (two solo) in a start vs. No. 19/19 Stanford ... Made a career-high 13 tackles (five solo) at Air Force ... Followed with another double-digit tackle game, making a team-high 11 stops (four solo) vs. Northern Illinois ... Had two assisted tackles at UNLV ... Recorded seven tackles (four solo) against Boise State ... Came up with four stops (three solo) against Fresno State ... Did not start against Hawai'i for the first time all season because of a knee injury, but did play one snap on special teams ... Returned to start at San José State, logging seven tackles (four solo) and his first interception of the season (fourth of career) ... Had one tackle in a start against Nevada, which went down as 0.5 tackles for loss ... Also started the regular-season finale vs. New Mexico, picking up six tackles (three solo) and a pass breakup ... Had 10 tackles (five solo) and forced a fumble against Army West Point in the Armed Forces Bowl in a reserve role.
- 2016 (Sophomore): Played all 14 games, starting the final nine after three-year starter Na'im McGee was ruled out for the year with an injury ... Had 66 tackles (37 solo), three tackles for loss, two interceptions, a forced fumble, fumble recovery and seven pass breakups ... Ranked third on the team in tackles (66), despite playing the first five games off the bench ... Was the only player on the team with a forced fumble and a fumble recovery ... Made one assisted tackle vs. New Hampshire ... Had two solo tackles and a forced fumble against California ... Had a career game at Northern Illinois with Na'im McGee exiting with an injury late in the second quarter ... Had a then career-high eight tackles (seven solo) with his first career tackle for loss vs. the Huskies ... Did not record a stat in time at South Alabama ... Had three tackles (two solo), including 0.5 tackles for loss, and a pass breakup in extensive action vs. UNLV ... Earned his first career start at Fresno State and made four tackles ... Started again against San José State and had five tackles and 0.5 tackles for loss ... Had another good game in a start at Utah State, making three tackles, including a 1-yard tackle for loss, and a fumble recovery ... The recovery led to a John Baron field goal in the third quarter ... Came up with five tackles and a career-high two pass breakups in a start against Hawai'i ... Had a solid outing in a start

at Nevada, finishing with career highs in tackles (9), interceptions (1, tied) and pass breakups (3) ... Led the team in tackles for the first time of his career vs. the Wolf Pack ... The interception against Nevada led to an Aztec touchdown ... Had a career-high 11 stops with an interception for a second straight game at Wyoming ... The 11 tackles were one off a game high ... The interception vs. UW was his second of the year and third of his career ... Had four solo stops and a pass breakup in a start vs. Colorado State ... Had two tackles (one solo) in a start at Wyoming in the MW Championship game ... Had nine tackles (seven solo) in a ninth consecutive start vs. Houston in the Las Vegas Bowl.

- 2015 (True Freshman): Was named the team's Freshman of the Year at the season-ending banquet ... Played in all 14 games on the season, mainly on special teams ... Has 14 tackles (eight solo), a forced fumble and a 28-yard interception ... Ranked second on the team in special teams tackles (10) and tied for second in punt return tackles (3) ... Was the only true freshman to see action in the opener vs. San Diego, logging time mainly on special teams kickoff, punt and punt return - but also seeing time late in the secondary ... Recorded one solo tackle from the Aztec spot ... Had an assisted tackle on special teams at Cal ...Came up with an assisted stop on special teams vs. South Alabama ... Had three tackles (all solo stops) at Penn State ... All three tackles came on special teams ... Saw time once again vs. Fresno State, but did not record a stat ... Had another good game on special teams at Hawai'i, making three tackles and forcing his first collegiate fumble (ball went out of bounds) ... Played again on special teams at San José State, but did not record a stat ... Played statless time vs. Utah State ... Also logged time with finding the stat sheet at Colorado State ... Did not record a stat in time against Wyoming ... Had arguably his best game of his short career at UNLV, making a careerhigh four tackles (three solo) and picking off his first career interception and returning it 28 yards ... The interception set up a 17-yard touchdown pass from Maxwell Smith to Chase Price ... Played his most snaps on his career with starter Na'im McGee being ejected early in the second half with a targeting penalty ... Logged playing time at the Aztec spot and on special teams against Nevada, but was unable to make the stat sheet ... Registered an assisted tackle on special teams against Air Force in the Mountain West Championship ... Also played statless time vs. Cincinnati in the Hawai'i Bowl.
- High School: Combined for 893 yards receiving and rushing at Siloam Springs High School in Siloam Springs, Ark., as a senior in 2014, while making 134 tackles on defense ... Finished with 35 catches for 758 yards (21.7 avg.) and 11 carries for 135 yards (12.3 avg.), combining for eight touchdowns ... Was named an all-state player in Arkansas as a senior ... Helped the Panthers to the playoffs all three seasons ... A two-star recruit by *Rivals.com* ... Also was a state champion in the 200-meter dash.
- Personal: Parker Ellis Baldwin was born May 6, 1997, in Kansas City, Mo. ... Son of Stephanie
 and Bryan Truitt, and Rick Baldwin ... Also received offers from Eastern Illinois and UNLV in
 the recruiting process ... Is majoring in communication (liberal arts).

Baldwin's Career Statistics

Season	GP	GS	UA	Α	TT	TFL	Sk	Int.	PBU	FF	FR
2015	14	0	8	6	14	0.0	0.0	1	0	1	0
2016	14	9	37	29	66	3.0	0.0	2	6	1	1
2017	13	11	37	38	75	0.5	0.0	1	2	1	0
2018	3	3	- 11	10	21	2.5	0.0	0	1	0	0
Career	44	23	93	83	176	6.0	0.0	4	9	3	1

Career Highs: Tackles: 13 at Air Force (9/23/17); Tackles For Loss: 1.5 vs. No. 23/25 Arizona State (9/15/18); Interceptions: 1, four times; Pass Breakups: 3 at Nevada (11/12/16); Forced Fumbles: 1 vs. Army West Point (12/23/17), vs. California (9/20/16), at Hawai'i (10/10/15); Fumble Recoveries: 1 at Utah State (10/28/16).

2018 Highs: <u>Tackles</u>: 11 at No. 13/13 Stanford (8/31/18); <u>Tackles For Loss</u>: 1.5 vs. No. 23/25 Arizona State (9/15/18); Pass Breakups: 1 vs. No. 23/25 Arizona State (9/15/18).

Baldwin's Career Game-by-Game

Date	Opponent	GP	GS	UA	Α	П	TFL	Sk.	Int.	PBU	FF	FR	
S.5.15	San Diego	1	0	1	0	1	0.0	0.0	0	0	0	0	
S.12.15	at California	1	0	0	1	1	0.0	0.0	0	0	0	0	
S.19.15	South Alabama	1	0	0	1	1	0.0	0.0	0	0	0	0	
S.26.15	at Penn State	1	0	3	0	3	0.0	0.0	0	0	0	0	
0.3.15	Fresno State*	1	0	0	0	0	0.0	0.0	0	0	0	0	
0.10.15	at Hawai'i*	1	0	1	2	3	0.0	0.0	0	0	1	0	
0.17.15	at San José State*	1	0	0	0	0	0.0	0.0	0	0	0	0	
0.23.15	Utah State*	1	0	0	0	0	0.0	0.0	0	0	0	0	
0.31.15	at Colorado State*	1	0	0	0	0	0.0	0.0	0	0	0	0	

N.14.15	Wyoming*	1	0	0	0	0	0.0	0.0	0	0	0	0
N.21.15	at UNLV*	1	0	3	1	4	0.0	0.0	1	0	0	0
N.28.15	Nevada*	1	0	0	0	0	0.0	0.0	0	0	0	0
D.5.15	Air Force``	1	0	0	1	1	0.0	0.0	0	0	0	0
D.24.15	vs. Cincinnati%	1	0	0	0	0	0.0	0.0	0	0	0	0
S.3.16	New Hampshire	1	0	0	1	1	0.0	0.0	0	0	0	0
S.10.16	California	1	0	2	0	2	0.0	0.0	0	0	1	0
S.17.16	at Northern Illinois	1	0	7	1	8	1.0	0.0	0	0	0	0
0.1.16	at South Alabama	1	0	0	0	0	0.0	0.0	0	0	0	0
0.8.16	UNLV*	1	0	2	1	3	0.5	0.0	0	1	0	0
0.14.16	at Fresno State*	1	1	1	3	4	0.0	0.0	0	0	0	0
0.21.16	San José State*	1	1	2	3	5	0.5	0.0	0	0	0	0
0.28.16	at Utah State*	1	1	1	2	3	1.0	0.0	0	0	0	1
N.5.16	Hawai'i*	1	1	2	3	5	0.0	0.0	0	2	0	0
N.12.16	at Nevada*	1	1	5	4	9	0.0	0.0	1	3	0	0
N.19.16	at Wyoming*	1	1	3	8	11	0.0	0.0	1	0	0	0
N.26.16	Colorado State*	1	1	4	0	4	0.0	0.0	0	1	0	0
D.3.16	at Wyoming@	1	1	1	1	2	0.0	0.0	0	0	0	0
D.17.16	vs. Houston^	1	1	7	2	9	0.0	0.0	0	0	0	0
S.2.17	UC Davis	1	1	1	2	3	0.0	0.0	0	0	0	0
S.9.17	at Arizona State	1	1	6	0	6	0.0	0.0	0	1	0	0
S.16.17	No. 19/19 Stanford	1	1	2	3	5	0.0	0.0	0	0	0	0
S.23.17	at Air Force*	1	1	5	8	13	0.0	0.0	0	0	0	0
S.30.17	Northern Illinois	1	1	4	7	11	0.0	0.0	0	0	0	0
0.7.17	at UNLV*	1	1	0	2	2	0.0	0.0	0	0	0	0
0.14.17	Boise State*	1	1	4	3	7	0.0	0.0	0	0	0	0
0.21.17	Fresno State*	1	1	3	1	4	0.0	0.0	0	0	0	0
0.28.17	at Hawai'i*	1	0	0	0	0	0.0	0.0	0	0	0	0
N.4.17	at San José State*	1	1	4	3	7	0.0	0.0	1	0	0	0
N.18.17	Nevada*	1	1	0	1	1	0.5	0.0	0	0	0	0
N.24.17	New Mexico*	1	1	3	3	6	0.0	0.0	0	1	0	0
D.23.17	vs. Army West Point+	1	0	5	5	10	0.0	0.0	0	0	1	0
A.31.18	at No. 13/13 Stanford	1	1	5	6	11	1.0	0.0	0	0	0	0
S.8.18	Sacramento State	1	1	3	3	6	0.0	0.0	0	0	0	0
S.15.18	No. 23/25 Arizona State	1	1	3	1	4	1.5	0.0	0	1	0	0

Bold indicates season high. * - Mountain West game. `` - 2015 Sports Authority Mountain West Championship (Qualcomm Stadium; San Diego, Calif.). % - 2015 Hawai'i Bowl (Aloha Stadium; Honolulu, Hawaii). @ - 2016 Mountain West Championship (War Memorial Stadium; Laramie, Wyo.). ^ - 2016 Las Vegas Bowl (Sam Boyd Stadium; Las Vegas, Nev.). + - 2017 Lockheed Martin Armed Forces Bowl (Amon Carter Stadium; Fort Worth, Texas).

#57 KESHAWN BANKS

Defensive End • TR-Freshman • 6-4 • 260 • Rio Rancho, N.M. • Rio Rancho HS

- At San Diego State: Talented, young defensive end who is coming off a solid fall camp ...
 Enters the week as the backup to senior Chibu Onyeuwku at defensive end as a true freshman.
- 2018 (True Freshman): Has played in the team's three games on the season as a true freshman, making two tackles with one tackle for loss ... Played in the opener at No. 13/13 Stanford, making an assisted tackle off the bench ... Also played in a reserve role against Sacramento State, but did not find the stat sheet ... Had a solo stop against No. 23/25 Arizona State, which went down as a 2-yard loss ... It was his first tackle for loss of his career.
- High School: Three-year letterwinner at Rio Rancho High School in Rio Rancho, N.M., in the Albuquerque area ... Led the Rams to a 13-0 record and state championship in 2016, and a 9-3 mark in 2017 ... Had 133 tackles over this three years according to MaxPreps, including 37 tackles for loss, 18 sacks, eight pass deflections, three forced fumbles, three fumble recoveries and an interception ... Registered 55 tackles, 20 TFL, 10 sacks, four pass deflections, a forced fumble and two recoveries as a senior in 2017 ... Played in the North-South all-star game ... Earned all-state, all-metro and all-district accolades, and was named the metro defensive player of the year ... A three-star recruit by 247sports and a two-star recruit from Rivals ... Rated as the third-best recruit in New Mexico by 247sports ... Also lettered for three years with the basketball team and twice on the track and field squad.
- Personal: Keshawn Duvall Banks was born Dec. 21, 1999, in Albuquerque, N.M. ... Son of Jacinda Baker and Gary Allison (stepdad) ... Picked the Aztecs over Colorado State, Wyoming, UNLY, New Mexico and New Mexico State ... Undecided on a major.

Banks' Career Statistics

Season	GP	GS	UA	Α	TT	TFL	Sk	Int.	PBU	FF	FR
2018	3	0	1	1	2	1.0	0.0	0	0	0	0
Career	3	0	1	1	2	1.0	0.0	0	0	0	0

Career/2018 Highs: <u>Tackles</u>: 1 vs. No. 23/25 Arizona State (9/15/18), at No. 13/13 Stanford (8/31/18); <u>Tackles For Loss</u>: 1 vs. No. 23/25 Arizona State (9/15/18).

Banks' Career Game-by-Game

Date	Opponent	GP	GS	UA	Α	TT	TFL	Sk.	Int.	PBU	FF	FR	
A.31.18	at No. 13/13 Stanford	1	0	0	1	1	0.0	0.0	0	0	0	0	
S.8.18	Sacramento State	1	0	0	0	0	0.0	0.0	0	0	0	0	
S.15.18	No. 23/25 Arizona Sta	te 1	0	- 1	0	1	1.0	0.0	0	0	0	0	
Bold ind	Bold indicates season high. * - Mountain West game. `												

#16 LUQ BARCOO

(Luke BAR-koo)

Cornerback • Junior • 6-1 • 170 • San Diego, Calif. • Grossmont College

- At San Diego State: Junior college transfer, who impressed the coaching staff in fall camp
 and found his way onto the two-deep ... Is expected to back up two-year starter Ron Smith at
 one of the two CB spots for Eastern Michigan this weekend, but is currently battling a hamstring
 injury ... Also sees time on special teams.
- 2018 (Junior): Has played in one game off the bench in his first career DI season ... Has two
 tackles (both solo) ... Came off the bench to play at No. 13/13 Stanford, recording two solo
 stops ... Did not play against Sacramento State or No. 23/25 Arizona State because of a hamstring injury.
- 2016-17 (At Grossmont College): Played two years at nearby Grossmont College in El Cajon, Calif. ... Played on both sides of the ball ... In 2017, caught 35 passes for 767 yards (21.9 avg.) and seven touchdowns ... Recorded three interceptions in his two seasons with the Griffins ... Was an all-conference selection ... A three-star recruit by Rivals.
- High School: Garnered three letters at Castle Park High School in Chula Vista, Calif. ... Did a
 little bit of everything with the Trojans, rushing 57 times for 472 yards (8.4 avg.) and six
 touchdowns over his final two seasons (according to MaxPreps), and catching 71 passes for
 1,314 yards (18.5 avg.) and 15 touchdowns ... On defense, totaled 74 tackles (52 solo), four
 tackles for loss, five interceptions, nine pass breakups and a blocked field goal.
- Personal: Luqman Barcoo was born July 27, 1998, in Cleveland ... Son of Brigette Burns ...
 Also was recruited by Utah State and Northern Arizona ... Undecided on major.

Barcoo's Career Statistics

Season	GP	GS	UA	Α	TT	TFL	Sk	Int.	PBU	FF	FR
2018	1	0	2	0	2	0.0	0.0	0	0	0	0
Career	1	0	2	0	2	0.0	0.0	0	0	0	0
Career/	2018 H	lighs:	Tackles: 2	at No.	13/13	Stanfor	rd (8/31	/18).			

Barcoo's Career Game-by-Game

Date	Opponent	GP	GS	UA	A	TT	TFL	Sk.	Int.	PBU	FF	FR
A.31.18	at No. 13/13 Stanford	1	0	2	0	2	0.0	0.0	0	0	0	0
S.8.18	Sacramento State			- Did N	ot P	lay -	Injured					
S.15.18	No. 23/25 Arizona St	ate		- Did N	ot P	lay -	Injured					
Bold indi	icates season high. * - N	lount	ain We	est gan	1e.	•	•					

#59 JOHN BARON II

Kicker • Senior • 5-11 • 190 • Temecula, Calif. • Chaparral HS

- At San Diego State: A Lou Groza Award and All-America candidate ... Strong, left-footed kicker who handles PATs, field goals and kickoff duties, now in his fifth season with the program ... Has a cannon of a leg ... An accurate and clutch kicker ... Has multiple field goals 13 times, including twice this year ... Among active FBS kickers, ranks first in field goal percentage (.884) and 19th in field goals per game (1.27) ... Among all-time SDSU kickers, ranks first in field goal percentage (.884), fourth in PATs (113), and fifth in field goals (38) and PAT percentage (.983) ... Also ranks ninth in scoring with 227 points.
- 2018 (Senior): Is on the Lou Groza Collegiate Place-Kicker Award Watch List for a second consecutive season ... Also is a preseason all-Mountain West third-team selection by Phil Steele Magazine ... Is perfect on the season, going 5-for-5 on field goal attempts and 5-for-5 on PATs

- ... Also has kicked off 16 times for 1,004 yards (62.8 avg.) with 10 going for touchbacks ... Ranks second on the team with 20 points ... Among the FBS leaders, ranks in a tie for first in field goal percentage (1.000, T-1st in MW) and PAT percentage (1.000, T-1st in MW), a tie for 19th in field goals per game (1.67, 3rd in MW), 42nd in touchback percentage (.625, 3rd in MW) and a tie for 46th in touchbacks (10, 5th in MW) ... Has a long of 54 yards, which ranks in a tie for second in school history and second in FBS ... Is one of three kickers this season with at least two field goals of 52-plus yards (also Colorado State's Wyatt Bryan and Illinois' Chase McLaughlin) ... Has been chosen as a team captain in two games this season ... Made his only field goal attempt - a 30-yarder - and PAT at No. 13/13 Stanford in the opener, where he was one of the team's four captains for the game ... Also kicked off four times for 257 yards (64.3 avg.) with three touchbacks ... The only kickoff that didn't result in a touchback came after a Stanford safety, which made Baron have to kick off from the SDSU 20 (instead of the SDSU 35) ... Was 2-for-2 in field goal attempts and 2-for-2 in PATs against Sacramento State ... Made a then career-long 52-yard field goal in the second quarter, tied for the ninth longest in SDSU history and the 12th longest in FBS this season ... Had a season-high eight points ... Also kicked off six times for 386 yards (64.3 avg.), recording five touchbacks in six chances ... Was named the Mountain West Special Teams Player of the Week for the second time of his career for his play against No. 23/25 Arizona State, where he was 2-for-2 in field goals and 2-for-2 in PATs while serving as a team captain ... Made a career-long 54-yard field goal in the third quarter, tied for the second longest in school history and tied for the second longest in FBS this season ... Had multiple field goals in a game for the second straight game and 13th time of his career ... Tied a season with eight points ... Also kicked off six times for 361 yards (60.2 avg.) with two touchbacks ... If you take away the squib kick he booted with seconds remaining in the first half, he would have averaged a perfect 65.0 yards per kickoff.
- 2017 (Junior): Was on the Lou Groza Collegiate Place-Kicker Award Watch List ... Also was a preseason all-Mountain West first-team selection by the MW media. Athlon Sports. Lindy's Sports and Phil Steele Magazine ... Phil Steele also had him as the "Seventh-Rated Kicker in the 2018 NFL Draft" and Lindy's had him as the "Eighth-Rated Kicker in FBS" ... Was nearly perfect on the season, going 12-for-15 in field goal attempts (.800) and 52-for-52 on PATs ... Also kicked off 77 times for 4,843 yards (62.9 avg.) with 33 touchbacks ... Was second on the team with 88 points ... Among the FBS leaders, ranked in a tie for first in PAT percentage (1.000, T-1st in MW), 39th in kickoff average (62.9, 4th in MW), a tie for 39th in field goals percentage (.800, 4th in MW), a tie for 41st in touchbacks (33, 6th in MW) and 46th in kicking points (88, 5th in MW) ... Made a 39-yard field goal in the opener against UC Davis and made all five of his PATs ... Also kicked off seven times for 445 yards (63.6 avg.) with three touchbacks ... Was 3-for-3 on field goals (29, 27 and 32 yards) at Arizona State and made all three of his PATs ... Ended up with 12 of the team's 30 points in the win ... Also kicked off seven times for 455 yards, posting a perfect 65.0 average for the first time of his career, while tying a career high with six touchbacks ... Was 2-for-3 on field goals vs. No. 19/19 Stanford, making from 43 (season high) and 36 before missing from 50 ... Had made 25 straight field goals of 50 yards or less, which was a Mountain West record and the longest active streak in FBS play until he missed from 50 in the fourth quarter ... However, continued his streak of made field goals from less than 50 yards, stretching it to 24 straight ... Had also made 15 straight field goals overall before missing on his third attempt ... Also kicked off five times for 323 yards (64.6 avg.) with three touchbacks ... Missed a 39-yard field goal into a driving rain and wind at Air Force, snapping his streak of 24 straight makes of less than 50 yards ... Did make all four of his PATs ... Also kicked off five times for 308 yards (61.2 avg.) with two touchbacks ... Made both of his field-goal attempts with a long of 38 yards and connected on all four of his PATs against Northern Illinois ... Made both of his field-goal attempts with a long of 33 yards and connected on all five of his PATs at UNLV ... Effort at UNLV gave him multiple field goals in 11 career games ... Made both of his PATs vs. Boise State, but did not attempt a field goal for the first time in 2017 and for just the second time of his career ... Kicked off three times for 193 yards (64.3 avg.) ... Had a perfect, albeit short game against Fresno State, making his only field goal attempt (37 yards) and kicking off twice for 130 yards (65.0 avg.) with both going for touchbacks ... Marked just the second time over his career (also at Arizona State on Sept. 9, 2017) that he posted a perfect 65.0 kickoff average (min. 2 kickoffs) ... Accounted for SDSU's only three points with a second-quarter field goal ... Made all four of his PATs at Hawai'i without attempting a field goal ... Also kicked off five times for 319 yards (63.8 avg.) with two touchbacks ... Made a 30-yard field goal and seven PATs at San José State ... Also kicked off nine times for 564 yards (62.7 avg.) with four touchbacks ... Missed a 48-yard field goal against Nevada, but made all six of his PATs ... Also kicked off seven times for 443 yards (63.3 avg.) with two touchbacks ... Did not attempt a field goal against New Mexico, but made all five of his PATs ... Also kicked off six times for 370 yards (61.7 avg.) with two touchbacks ... Made all five of his PATs against Army West Point in the Armed Forces Bowl without attempting

- a field goal for a second straight game, while kicking off six times for 357 yards (59.5 avg.) with a pair of touchbacks.
- 2016 (Sophomore): Was named a Lou Groza Collegiate Place-Kicker Award semifinalist on Nov. 3, the first Aztec semifinalist for the award since J.C. Mejia in 2003 ... Was named a firstteam all-Mountain West performer, the first Aztec kicker on an MW first team in league history and just the third in program history (also Chris O'Brien in 1985 and Al Limahelu in 1970) ... Was nearly perfect on the season, going 56-for-58 in PATs and 21-for-23 in field goal attempts ... Also kicked off 94 times for 5,891 yards (62.7 avg.), posting 33 touchbacks ... Led the team with 119 points, the most by a kicker in school history and eighth most overall ... Ranked 10th nationally (third in the MW) in field goal percentage (.913), 20th (second in MW) in points per game among kickers (8.50), 20th (second in MW) in field goals per game (1.50) and 35th (fourth in MW) in points per game (8.50) ... Set a school single-season record in field goals (21) and field goal percentage (.913) ... His .913 field goal percentage was the fifth best in FBS play among kickers with at least 20 made field goals ... Also had the third most PATs (56) in a season in school history ... Made 10 straight field goals from Oct. 1 at South Alabama until Nov. 5 vs. Hawai'i when his final attempt - a career-long 51-yarder - fell short ... Finished the season with 19 consecutive field goal makes from 50 or less yards ... Had multiple field goals seven times, including in six of the final seven games ... Had a solid debut in the opener vs. New Hampshire, making all four PATs and making his only field goal attempt from 33 yards ... Also kicked off six times for 386 yards, averaging 64.3 yards per boot ... Four of his six kicks were touchbacks ... Was perfect again against California, making a 39-yard field goal and all six PAT tries ... Kicked off a then career-high eight times for 508 yards (6.5 avg.) with three touchbacks ... Made all six PATs at Northern Illinois, but missed his first field goal of the season, a 44-yarder into a 15-mph wind ... Also kicked off seven times for 443 yards (63.3 avg.), including one touchback ... Made a 34-yard field goal and his only PAT try at South Alabama ... Also kicked off five times for 295 yards (59.0) with two touchbacks ... Had a huge game against UNLV, going 2-for-2 in field goal attempts, including a pair of career-lona makes (48 and 50 yards) ... Became the first Aztec since 2007 with multiple field goals in the same game from at least 48 yards (third time since 1996) ... Also made both of his PAT tries and kicked off six times for 383 yards (63.8 avg.) with a touchback ... Had another solid outing at Fresno State, making a 47-yard field goal and both PATs ... The 47-yarder gave him three straight makes (and attempts) from at least 47 yards ... Also kicked off four times for 256 yards (64.0 avg.) ... Did not attempt a field goal for the first time of the season vs. San José State, but did make all six of his PAT attempts ... Also kicked off seven times for 448 yards (64.0 avg.) ... Had a career game at Utah State en route to being named the MW Special Teams Player of the Week, making a career-high four field goals, going 4-for-4 with a long of 43 yards ... The four field goals tied an Aztec school record (with seven others, most recent Wes Feer vs. Eastern Illinois on Aug. 31, 2013) ... Also made all four of his PATs, giving him 16 points ... The 16 points also tied a SDSU record among kickers (fifth time it's happened) ... Also tied a then career high with eight kickoffs for 508 yards (63.5 avg.) with two touchbacks . On his eight kickoffs, Utah State averaged a 20.3 average starting field position ... Had another good game against Hawai'i, making his first two field goal attempts (30 and 45 yards) and nailing all seven PATs ... Did miss a career-long 51-yard attempt in the third quarter, snapping a streak of 10 consecutive makes ... Also kicked off a career-high 10 times for a careerbest 603 yards (60.3 avg.) ... Was 2-for-2 on field goal attempts, but 4-of-6 on PATs at Nevada (both PAT misses were blocked) ... Made his field goals from 28 and 31 yards ... Also kicked off nine times for 540 yards (60.0 avg.) with a career-high six touchbacks ... Was 2-for-2 on field goal attempts and 3-for-3 on PATs at Wyoming ... Had multiple field goals - 27 and 31 vards - for the fourth straight game and fifth time of his career ... Was 1-for-1 on field goal attempts and 4-for-4 on PATs vs. Colorado State ... The field goal was a 34-yarder ... Was 2for-2 on field goal attempts and 3-for-3 on PATs in the MW Championship game at Wyoming ... Was 2-for-2 on field goal attempts and 4-for-4 on PATs against Houston in the Las Vegas Bowl ... Broke Donny Hageman's SDSU field goal record of 20 in 2014 with his second make ... Finished 21-for-23 (.913) on the season on field goal attempts, the best mark in SDSU single-season history ... Finished his season with 19 straight field goals made of 50 yards or less ... Made multiple field goals for the seventh time of the season and sixth time in seven games.
- 2015 (Freshman): Was on the travel squad for most of the season, but did not see any ac-
- 2014 (Redshirt): Utilized his redshirt season in his first year at San Diego State ... Was originally one of four kickers on the roster, but moved up to No. 2 on the depth chart by the end
- High School: Lettered three years at Chaparral High School in Temecula, Calif. ... Converted all 48 of his extra-point attempts during his career at CHS, including a 38-for-38 mark as a senior ... Was 11-of-16 on field goal attempts as a senior, with a long of 51 yards ... Was a

- first-team all-league selection as a senior ... Went 2-for-2 in field goal attempts in three separate games ... Punted 29 times with a 40.5-yard average in 2013 ... Averaged 55.2 yards per kickoff as a junior with 39 touchbacks in 49 kickoffs ... Was rated as a 5-star kicker by kohlskicking.com and was ranked as the 12th-best kicker in the class of 2014 by the website ... Was a two-star recruit by Rivals.com and 247sports ... Also played soccer at Chaparral, where he was named the defensive MVP ... A scholar-athlete.
- Personal: John Christopher Baron II was born Jan. 25, 1996, in Escondido, Calif. ... Son of John and Willi Jo Baron ... Was also recruited by Colorado in the process out of high school ... Is majoring in business administration with a focus in finance.

Baron's Career Statistics

Kicking												
Season	GP	GS	FGM	FGA	Pct.	01-19	20-29	30-39	40-49	50 +	Lg.	Blk.
2016	14	14	21	23	.913	0-0	7-7	8-8	5-6	1-2	50	0
2017	13	13	12	15	.800	0-0	4-4	7-8	1-2	0-1	43	0
2018	3	3	5	5	1.000	0-0	0-0	3-3	0-0	2-2	54	0
Career	30	30	38	43	.884	0-0	11-11	18-19	6-8	3-5	54	0

Kickoffs Season	GP	GS	No.	Yds.	Avg.	TB	OB	
2016	14	14	94	5,891	62.7	33	1	
2017	13	13	77	4,843	62.9	33	0	
2018	3	3	16	1,004	62.8	10	0	
Career	30	30	187	11 738	62.8	76	1	

Career Highs: Points: 16 at Utah State (10/28/16); Field Goals: 4 at Utah State (10/28/16); Long Field Goal: 54 vs. No. 23/25 Arizona State (9/15/18); Kickoffs: 10 vs. Hawai'i (11/5/16); Touchbacks (KO): 6 at Arizona State (9/9/17), at Nevada (11/12/16); Kickoff Avg. (More than 1 att.): 65.0 (2-for-130) vs. Fresno State (10/21/17), (7-for-455) at Arizona State (9/9/17); Tackles: 1 vs. UC Davis (9/2/17).

2018 Highs: Points: 8 vs. No. 23/25 Arizona State (9/15/18), vs. Sacramento State (9/8/18); <u>Field Goals:</u> 2 vs. No. 23/25 Arizona State (9/15/18), vs. Sacramento State (9/8/18); Long Field Goal: 54 vs. No. 23/25 Arizona State (9/15/18); Kickoffs: 6 vs. No. 23/25 Arizona State (9/15/18), vs. Sacramento State (9/8/18); Touchbacks (KO): 5 vs. Sacramento State (9/8/18); Kickoff Avg. (More than 1 att.): 64.3 (6-for-386) vs. Sacramento State (9/8/18).

Baron's Career Game-by-Game Kicking

Micking				P/	\Ts		FG	is	
Date	Opponent	GP	GS	Md.	Att.	Md.	Att.	Long	Blkd.
S.3.16	New Hampshire	1	*	4	4	1	1	33	0
S.10.16	California	1	*	6	6	1	1	39	0
S.17.16	at Northern Illinois	1	*	4	4	0	1	0	0
0.1.16	at South Alabama	1	*	1	1	1	1	34	0
0.8.16	UNLV*	1	*	2	2	2	2	50	0
0.14.16	at Fresno State*	1	*	2	2	1	1	47	0
0.21.16	San José State*	1	*	6	6	0	0	0	0
0.28.16	at Utah State*	1	*	4	4	4	4	43	0
N.5.16	Hawai'i*	1	*	7	7	2	3	45	0
N.12.16	at Nevada*	1	*	4	6	2	2	31	0
N.19.16	at Wyoming*	1	*	3	3	2	2	31	0
N.26.16	Colorado State*	1	*	3	3	1	1	34	0
D.3.16	at Wyoming@	1	*	3	3	2	2	37	0
D.17.16	vs. Houston^	1	*	4	4	2	2	28	0
S.2.17	UC Davis	1	*	5	5	1	1	39	0
S.9.17	at Arizona State	1	*	3	3	3	3	32	0
S.16.17	No. 19/19 Stanford	1	*	2	2	2	3	43	0
S.23.17	at Air Force	1	*	4	4	0	1	0	0
S.30.17	Northern Illinois	1	*	4	4	2	2	38	0
0.7.17	at UNLV*	1	*	5	5	2	2	33	0
0.14.17	Boise State*	1	*	2	2	0	0	0	0
0.21.17	Fresno State*	1	*	0	0	1	1	37	0
0.28.17	at Hawai'i*	1	*	4	4	0	0	0	0
N.4.17	at San José State*	1	*	7	7	1	1	30	0
N.18.17	Nevada*	1	*	6	6	0	1	0	0
N.24.17	New Mexico*	1	*	5	5	0	0	0	0

SAN DIEGO STATE GAME NOTES vs. Eastern Michigan / Sept. 22, 2018

D.23.17	vs. Army West Point+	- 1	*	5	5	0	0	0	0
A.31.18	at No. 13/13 Stanfor	d 1	*	1	1	1	1	30	0
S.8.18	Sacramento State	1	*	2	2	2	2	52	0
<u>S.15.18</u>	No. 23/25 Arizona Stat	te 1	*	2	2	2	2	54	0
Kickoffs									
Date	Opponent	GP	GS	No.	Yds.	Avg.	TB	OB	
S.3.16	New Hampshire	1	*	6	386	64.3	4	0	
S.10.16	California	1	*	8	508	63.5	3	0	
S.17.16	at Northern Illinois	1	*	7	443	63.3	1	1	
0.1.16	at South Alabama	1	*	5	295	59.0	2	0	
0.8.16	UNLV*	1	*	6	383	63.8	1	0	
0.14.16		1	*	4	256	64.0	0	0	
0.21.16		1	*	7	448	64.0	0	0	
0.28.16		1	*	8	508	63.5	2	0	
N.5.16	Hawai'i*	1	*	10	603	60.3	0	0	
N.12.16	at Nevada*	1	*	9	540	60.0	6	0	
N.19.16		1	*	5	322	64.4	4	0	
	Colorado State*	1	*	6	363	60.5	2	0	
D.3.16	at Wyoming@	1	*	6	390	65.0	5	0	
	vs. Houston^	1	*	7	445	63.6	3	0	
S.2.17	UC Davis	1	*	7	445	63.6	3	0	
S.9.17	at Arizona State	1	*	7	455	65.0	6	0	
S.16.17	No. 19/19 Stanford	1	*	5	323	64.6	3	0	
S.23.17	at Air Force*	1	*	5	308	61.6	2	0	
S.30.17	Northern Illinois	1	*	7	419	59.9	2	0	
0.7.17	at UNLV*	1	*	8	517	64.6	3	0	
0.14.17	Boise State*	1	*	3	193	64.3	0	0	
0.21.17	Fresno State*	1	*	2	130	65.0	2	0	
0.28.17	at Hawai'i*	1	*	5	319	63.8	2	0	
N.4.17	at San José State*	1	*	9	564	62.7	4	0	
N.18.17		1	*	7	443	63.3	2	0	
N.24.17		1	*	6	370	61.7	2	0	
D.23.17	vs. Army West Point-		*	6	357	59.5	2	0	
A.31.18			*	4	257	64.3	3	0	
S.8.18	Sacramento State	1	*	6	386	64.3	5	0	
S.15.18	No. 23/25 Arizona Stat		*	6	361	60.2	2	0	
Dald :nd:	* h: *	11.		Maat	@	2014 Manual	min 11/004	Chaman	:L:_

Bold indicates season high. * - Mountain West game. @ - 2016 Mountain West Championship (War Memorial Stadium; Laramie, Wyo.). ^ - 2016 Las Vegas Bowl (Sam Boyd Stadium; Las Vegas, Nev.). + - 2017 Lockheed Martin Armed Forces Bowl (Amon Carter Stadium; Fort Worth, Texas). GS - in this category indicates the player was on the field the first time San Diego State was in the field goal or kickoff formation.

#21 **CHANCE BELL**

Running Back • RS-Freshman • 5-10 • 185 • Burbank, Calif. • John Burroughs HS

- At San Diego State: Speedy, shifty back with a great first step ... Enters his redshirt freshman season as the co-No. 3 running back with Kaegun Williams.
- 2018 (Freshman): Has not played in a game this season ... Did not play in the opener at No. 13/13 Stanford, or against Sacramento State or No. 23/25 Arizona State.
- 2017 (Redshirt): Redshirted this first season on The Mesa, learning behind consensus firstteam All-American Rashaad Penny.
- High School: Three-year letterwinner at John Burroughs High School in Burbank, Calif. ... Had an outstanding career, totaling 4,525 yards and 59 touchdowns on 605 carries (7.5 avg.) in 31 games (146.0 per game average), according to MaxPreps ... Ran for at least 1,000 yards in all three varsity seasons, including 2,023 yards and 27 touchdowns in 2016, 1,378 yards and 23 scores in 2015 and 1,124 yards and nine touchdowns in 2014 ... Had 100-plus yards in 15 of his 31 games ... Also caught 21 passes over his career for 261 yards and two touchdowns ... Was a two-time all-CIF selection and a two-time first-team all-area pick ... Was named the 2016 Pacific League Offensive Player of the year and the 2015 Pacific League Player of the Year ... Also was a three-time first-team all-league honoree ... Had the most running yards ever at John Burroughs HS and in the city of Burbank ... A consensus three-star recruit by Rivals, ESPN, 247sports and Scout ... Received a grade of 80 by 247sports and a mark of 71 by ESPN ... Scout ranked him as the sixth-best running back in talent-rich California in the 2017 recruiting class ... Also competed on the track and field team at John Burroughs.

• Personal: Chance Leon Bell was born Aug. 2, 1999, in Northridge, Calif. ... Son of Diondre and Cindy Bell ... Chose San Diego State over other offers from Washington State, Illinois, Iowa State, Air Force, New Mexico, Utah State, Hawai'i, Idaho, Eastern Washington, Northern Arizona, Northern Colorado and Southern Utah ... Undeclared on a major.

#15 **JORDAN BYRD**

Running Back • RS-Freshman • 5-9 • 175 • Albuquerque, N.M. • Manzano HS

- At San Diego State: Speedster with an incredible first step ... Has impressed in fall camp as a true freshman and is currently on the travel squad.
- 2018 (True Freshman): Has played in one game on the season, rushing for 11 yards on one carry ... Did not play in the opener at No. 13/13 Stanford or against Sacramento State ... Came in for one snap against No. 23/25 Arizona State, rushing for 11 yards.
- High School: Was a three-year letterwinner at Manzano High School in Albuquerque, N.M. ... Led the Monarchs to a state championship in 2017 and a perfect 13-0 record ... Manzano High School improved its record each of Byrd's three years, going from 7-5 in 2015, to 10-3 in 2016 to 13-0 in 2017 ... Played quarterback, running back and wide receiver at MHS, and also returned kicks and punts ... Over his three years (according to MaxPreps), was 112-for-177 (63.3 pct.) for 1,522 yards and 16 touchdowns against four interceptions, while rushing 344 times for 2,750 yards (8.0 avg.) and 37 touchdowns, and adding 41 catches for 669 yards (16.3 avg.) and four touchdowns ... Best season statistically was 2017, where he was 72-for-107 (67.4 pct.) for 1,011 yards and 10 touchdowns in the air, 1,235 yards and 21 touchdowns on the ground on 158 carries (7.8 avg.), and adding 25 catches for 381 yards (15.2 avg.) and three touchdowns ... Earned all-state and all-metro honors, and was the league MVP ... Was a three-time team MVP ... As an athlete, earned three stars from 247 sports and two stars from Rivals ... Rated as the top recruit in New Mexico by 247sports ... Also competed on the track and field team, where he won four straight 100-meter state titles, three 200 championships.
- Personal: Jordan Lamont Byrd was born April 7, 2000, in Albuquerque, N.M. ... Son of Lamont Byrd and Nicole Bedford ... According to Rivals, also had scholarship offers from TCU, Arizona, Utah, Texas Tech, Utah State and New Mexico ... Is undecided on a major.

Byrd's Career Statistics

			Kush	ıng				Kece	eiving			
Season	GP	GS	Att.	Yds.	TD	Lg.	100+	No.	Yds.	Avg.	TD	Lg.
2018	1	0	1	11	0	11	0	0	0	0.0	0	0
Career	1	0	1	- 11	0	11	0	0	0	0.0	0	0

Career/2018 Highs: Carries: 1 vs. No. 23/25 Arizona State (9/15/18); Rushing Yards: 11 vs. No. 23/25 Arizona State (9/15/18); Long Rush: 11 vs. No. 23/25 Arizona State (9/15/18); All-Purpose Yards: 11 vs. No. 23/25 Arizona State (9/15/18).

Bvrd's Career Game-bv-Game

		Rushing					Mere	iving	ıg	
pponent	GP	GS	Att.	Yds.	Avg.	TD	No.	Yds.	TD	
t No. 13/13 Stanford			- Did N	ot Play						
acramento State			- Did N	ot Play						
o. 23/25 Arizona Sta	te 1	0	1	11	11.0	0	0	0	0	
1	No. 13/13 Stanford acramento State o. 23/25 Arizona Stat	No. 13/13 Stanford acramento State o. 23/25 Arizona State 1	No. 13/13 Stanford acramento State o. 23/25 Arizona State 1 0	No. 13/13 Stanford Did N acramento State Did N o. 23/25 Arizona State 1 0 1	No. 13/13 Stanford Did Not Play acramento State Did Not Play	No. 13/13 Stanford Did Not Play cramento State Did Not Play 0. 23/25 Arizona State 1 0 1 11 11.0	No. 13/13 Stanford Did Not Play or. 23/25 Arizona State 1 0 1 11 11.0 0	No. 13/13 Stanford Did Not Play ocramento State Did Not Play o. 23/25 Arizona State 1 0 1 11 11.0 0 0	No. 13/13 Stanford Did Not Play acramento State Did Not Play o. 23/25 Arizona State 1 0 1 11 11.0 0 0 0	

TROY CASSIDY #42

Linebacker ● Junior ● 6-3 ● 225 ● Carlsbad, Calif. ● Carlsbad HS

- At San Diego State: Smart, athletic player who played in 11 games as a true freshman in 2016 and started eight times last year ... Was listed third on the depth chart at one of the two outside linebacker spots heading into the 2017 fall camp, but emerged as the starter ... Is listed as the starter at one of the outside linebacker positions heading into the Eastern Michigan game ... Also sees time on special teams.
- 2018 (Junior): Started the team's three games ... Has six tackles on the season, including 1.0 tackles for loss, 0.5 sacks and a guarterback hurry ... Started the opener at No. 13/13 Stanford and had five tackles, including 0.5 TFL ... Had an assisted stop in a start vs. Sacramento State, which went down as a half sack (and a half TFL) ... Also added a guarterback hurry ... Did not record a stat in a start vs. No. 23/25 Arizona State.
- 2017 (Sophomore): Started the first seven games and eight overall, while playing in all 13, making 31 tackles (15 solo) with 1.5 tackles for loss, 0.5 sacks for three yards, a pass breakup

and five quarterback hurries ... Started for the first time of his career in the opener against UC Davis, making three tackles (two solo) ... Had one stop (one solo) in a second straight start at Arizona State ... Started again vs. No. 19/19 Stanford and recorded one assisted tackle, 0.5 sacks (and 0.5 TFL) for three yards and his first career pass breakup ... Had a then career high with four tackles (two solo) and a tackle for loss in a start at Air Force ... Bettered his tackle total with five stops (three solo) in another start vs. Northern Illinois ... Had three stops (one solo) in a sixth straight start at UNLV ... Registered four tackles (two solo) and a QBH in a start vs. Boise State ... Did not start for the first time of the season against Fresno State, but was the first guy on defense off the bench ... Did not record a stat ... Also did not find the stat sheet at Hawai'i in time off the bench ... Had a solo stop off the bench at San José State ... Did not find the stat sheet against Nevada ... Had three tackles (one solo) and a game-high three quarterback hurries off the bench vs. New Mexico ... Started against Army West Point in the Armed Forces Bowl when SDSU started four linebackers, making a then career-high six tackles and adding a quarterback hurry.

- 2016 (True Freshman): Played in each of the final 11 games, mostly on special teams, making 10 tackles (four solo) with a 1-yard sack (and tackle for loss) ... Did not play the first three games of the season ... Saw time on special teams for the first time of his collegiate career, but did not record a stat ... Also logged statless time vs. UNLV ... Had his first two tackles of his career at Fresno State ... Made a career-high three stops (all solo) vs. San José State ... Also recorded his first sack (and tackle for loss), going for 1-yard ... Did not find the stat sheet at Utah State, but did play ... Tied a career high with three tackles (one solo) against Hawai'i ... Made on assisted tackle at Nevada ... Had an assisted stop at Wyoming ... Logged statless time off the bench against Colorado State, at Wyoming in the MW Championship game and vs. Houston in the Las Vegas Bowl.
- High School: Was a three-year letterwinner at Carlsbad High School at nearby Carlsbad ... Recorded 178 tackles (119 solo), with 10 sacks over his Lancer career ... All-CIF San Diego Section first-team defense honoree his senior season after ranking second on the team with 69 tackles, 46 solo, four tackles for loss and two interceptions for 85 yards and 4.5 sacks, according to MaxPreps ... At tight end in 2015, recorded 226 yards on 13 receptions, scoring three touchdowns ... Helped lead Carlsbad to a 2015 Avocado West League championship, returning an interception 70 yards for a touchdown in the title game ... All-Avocado West League second team honoree his junior season, recording 82 tackles, 55 solo, nine tackles for loss and five sacks ... A three-star recruit by Rivals, Scout and ESPN ... Earned a grade of 72 by ESPN ... Lettered in volleyball for the Lancers, earning All-Academic Team honors and scholar-athlete accolades and helping Carlsbad to a spot in the CIF San Diego Section Boys' Volleyball Championship match.
- Personal: Troy Aaron Cassidy was born June 1, 1988, in San Diego, Calif. ... Also received offers from Arizona, Boise State, Colorado, Navy, Nevada, Oregon State, Utah State, Washington and Washington State (according to Rivals) ... Is majoring in interdisciplinary studies.

Cassidy's Career Statistics

Season	GP	GS	UA	Α	TT	TFL	Sk	Int.	PBU	FF	FR
2016	11	0	4	6	10	1.0	1.0	0	0	0	0
2017	13	8	15	16	31	1.5	0.5	0	1	0	0
2018	3	3	1	5	6	1.0	0.5	0	0	0	0
Caroor	27	11	20	27	47	3.5	2.0	0	1	٥	0

Career Highs: <u>Tackles</u>: 6 vs. Army West Point (12/23/17); <u>Tackles For Loss</u>: 1.0 at Air Force (9/23/17), vs. San José State (10/21/16); <u>Pass Breakups</u>: 1 vs. No. 19/19 Stanford (9/16/17).

2018 Highs: Tackles: 5 at No. 13/13 Stanford (8/31/18); Tackles For Loss: 0.5 vs. Sacramento State (9/8/18), at No. 13/13 Stanford (8/31/18); Sacks: 0.5 vs. Sacramento State (9/8/18).

Cassidy's Career Game-by-Game

Date	Opponent	ĠP	GS	UA	A	TT	TFL	Sk.	Int.	PBU	FF	FR
S.3.16	New Hampshire			- Did N	ot P	lay						
S.10.16	California			- Did N	ot P	lay						
S.17.16	at Northern Illinois			- Did N	ot P	lay						
0.1.16	at South Alabama	1	0	0	0	0	0.0	0.0	0	0	0	0
0.8.16	UNLV*	1	0	0	0	0	0.0	0.0	0	0	0	0
0.14.16	at Fresno State*	1	0	0	2	2	0.0	0.0	0	0	0	0
0.21.16	San José State*	1	0	3	0	3	1.0	1.0	0	0	0	0
0.28.16	at Utah State*	1	0	0	0	0	0.0	0.0	0	0	0	0
N.5.16	Hawai'i*	1	0	1	2	3	0.0	0.0	0	0	0	0

at Nevada*	1	0	0	1	1	0.0	0.0	0	0	0	0
at Wyoming*	1	0	0	1	1	0.0	0.0	0	0	0	0
Colorado State*	1	0	0	0	0	0.0	0.0	0	0	0	0
at Wyoming@	1	0	0	0	0	0.0	0.0	0	0	0	0
vs. Houston^	1	0	0	0	0	0.0	0.0	0	0	0	0
UC Davis	1	1	2	1	3	0.0	0.0	0	0	0	0
at Arizona State	1	1	1	0	1	0.0	0.0	0	0	0	0
No. 19/19 Stanford	1	1	0	1	1	0.5	0.5	0	1	0	0
at Air Force*	1	1	2	2	4	1.0	0.0	0	0	0	0
Northern Illinois	1	1	3	2	2	0.0	0.0	0	0	0	0
at UNLV*	1	1	1	2	3	0.0	0.0	0	0	0	0
Boise State*	1	1	2	2	4	0.0	0.0	0	0	0	0
Fresno State*	1	0	0	0	0	0.0	0.0	0	0	0	0
at Hawai'i*	1	0	0	0	0	0.0	0.0	0	0	0	0
at San José State*	1	0	1	0	1	0.0	0.0	0	0	0	0
Nevada*	1	0	0	0	0	0.0	0.0	0	0	0	0
New Mexico*	1	0	1	2	3	0.0	0.0	0	0	0	0
vs. Army West Point+	1	1	2	4	6	0.0	0.0	0	0	0	0
at No. 13/13 Stanford	1	1	1	4	5	0.5	0.0	0	0	0	0
Sacramento State	1	1	0	1	1	0.5	0.5	0	0	0	0
No. 23/25 Arizona State	1	1	0	0	0	0.0	0.0	0	0	0	0
	Colorado State* at Wyoming@ vs. Houston^ UC Davis at Arizona State No. 19/19 Stanford at Air Force* Northern Illinois at UNLV* Boise State* Fresno State* at Hawai'i* at San José State* Nevada* New Mexico* vs. Army West Point+ at No. 13/13 Stanford Sacramento State	at Wyoming* 1 Colorado State* 1 at Wyoming@ 1 vs. Houston^ 1 UC Davis 1 at Arizona State 1 No. 19/19 Stanford 1 at Air Force* 1 Northern Illinois 1 at UNLV* 1 Boise State* 1 resno State* 1 at Hawai'i* 1 at San José State* 1 Nevada* 1 New Mexico* 1 vs. Army West Point+ 1 at No. 13/13 Stanford 1	at Wyoming* 1 0 Colorado State* 1 0 at Wyoming@ 1 0 vs. Houston^ 1 0 UC Davis 1 1 at Arizona State 1 1 No. 19/19 Stanford 1 1 Northern Illinois 1 1 at UNLV* 1 1 Boise State* 1 0 at Hawai'i* 1 0 at San José State* 1 0 Nevada* 1 0 New Mexico* 1 0 vs. Army West Point+ 1 1 Sacramento State 1 1	at Wyoming* 1 0 0 Colorado State* 1 0 0 at Wyoming@ 1 0 0 vs. Houston^ 1 0 0 UC Davis 1 1 2 at Arizona State 1 1 1 No. 19/19 Stanford 1 1 0 at Air Force* 1 1 2 Northern Illinois 1 1 3 at UNLV* 1 1 1 Boise State* 1 0 0 at Hawai'i* 1 0 0 at San José State* 1 0 1 Nevada* 1 0 0 New Mexico* 1 0 1 vs. Army West Point+ 1 1 2 at No. 13/13 Stanford 1 1 Sacramento State 1 0	at Wyoming* 1 0 0 1 Colorado State* 1 0 0 0 at Wyoming@ 1 0 0 0 vs. Houston^ 1 0 0 0 UC Davis 1 1 2 1 at Arizona State 1 1 1 0 No. 19/19 Stanford 1 1 0 1 at Air Force* 1 1 2 2 Northern Illinois 1 1 3 2 at UNLV* 1 1 2 2 Boise State* 1 0 0 0 at Hawai'i* 1 0 0 0 at San José State* 1 0 1 0 Nevada* 1 0 0 0 New Mexico* 1 0 1 at No. 13/13 Stanford 1 1 2 4 Sacramento State 1 1 0 1	at Wyoming* 1 0 0 1 1 Colorado State* 1 0 0 0 0 at Wyoming@ 1 0 0 0 0 vs. Houston^ 1 0 0 0 0 UC Davis 1 1 2 1 3 at Arizona State 1 1 1 0 1 No. 19/19 Stanford 1 1 0 1 1 at Air Force* 1 1 2 2 4 Northern Illinois 1 1 3 2 2 at UNLV* 1 1 2 2 4 Fresno State* 1 1 2 2 4 Fresno State* 1 0 0 0 0 at Hawai'i* 1 0 0 0 0 at San José State* 1 0 1 0 1 Nevada* 1 0 0 0 0 New Mexico* 1 0 1 2 3 vs. Army West Point+ 1 1 2 4 6 at No. 13/13 Stanford 1 1 1 4 5 Sacramento State 1 0 1 1	at Wyoming* 1 0 0 1 1 0.0 Colorado State* 1 0 0 0 0 0 0.0 at Wyoming@ 1 0 0 0 0 0 0.0 vs. Houston^ 1 0 0 0 0 0 0.0 UC Davis 1 1 2 1 3 0.0 at Arizona State 1 1 0 1 0 1 0.0 No. 19/19 Stanford 1 1 0 1 1 0.5 at Air Force* 1 1 2 2 4 1.0 Northern Illinois 1 1 3 2 2 0.0 at UNILV* 1 1 2 2 4 6 0.0 New Mexico* 1 0 1 2 3 0.0 New Mexico* 1 0 1 2 3 0.0 at No. 13/13 Stanford 1 1 2 4 6 0.0 at No. 13/13 Stanford 1 1 2 4 6 0.0 Sacramento State 1 1 0 1 1 0.5	at Wyoming* 1 0 0 1 1 0.0 0.0 Colorado State* 1 0 0 0 0 0 0.0 0.0 0.0 vs. Houston^ 1 0 0 0 0 0 0.0 0.0 0.0 UC Davis 1 1 2 1 3 0.0 0.0 UC Davis 1 1 2 1 3 0.0 0.0 0.0 No. 19/19 Stanford 1 1 0 1 1 0.5 0.5 at Air Force* 1 1 2 2 4 1.0 0.0 Northern Illinois 1 1 2 2 4 6 0.0 0.0 at Hawai'i* 1 0 0 0 0 0 0.0 0.0 0.0 No. 19/19 Stanford 1 1 1 1 2 2 0 0.0 0.0 Northern Illinois 1 1 2 2 2 4 0.0 0.0 Northern Illinois 1 1 2 2 2 4 0.0 0.0 Northern Illinois 1 1 2 2 2 0.0 0.0 0.0 Northern Illinois 1 1 2 2 2 0.0 0.0 Northern Illinois 1 1 2 2 2 0.0 0.0 Northern Illinois 1 1 2 2 2 4 0.0 0.0 Northern Illinois 1 1 2 2 2 4 0.0 0.0 Northern Illinois 1 1 2 2 2 4 0.0 0.0 Northern Illinois 1 1 2 2 2 4 0.0 0.0 Northern Illinois 1 1 2 2 2 4 0.0 0.0 Northern Illinois 1 1 2 2 2 4 0.0 0.0 Northern Illinois 1 1 2 2 2 4 6 0.0 0.0 Northern Illinois 1 1 2 2 4 6 0.0 0.0 Northern Illinois 1 1 1 2 2 4 6 0.0 0.0 Northern Illinois 1 1 1 4 5 0.5 0.5 Northern Illinois 1 1 1 4 5 0.5 0.5	at Wyoming*	at Wyoming*	at Wyoming*

Bold indicates season high. * - Mountain West game. @ - 2016 Mountain West Championship (War Memorial Stadium; Laramie, Wyo.). ^ - 2016 Las Vegas Bowl (Sam Boyd Stadium; Las Vegas, Nev.). + - 2017 Lockheed Martin Armed Forces Bowl (Amon Carter Stadium; Fort Worth, Texas).

#31 JERRY CHANEY

Warrior • Junior • 6-0 • 190 • Rancho Cucamonga, Calif. • Rancho Cucamonga HS

- At San Diego State: Speedy, athletic body who moved to safety in the spring of 2017 after
 working with the wideouts his first two years ... Was third on the depth chart at one of the Warrior spots heading into the season, but enters this weekend second behind 2017 Freshman AllAmerican Taria Thompson.
- 2018 (Junior): Played in the team's three without recording a stat ... Saw statless time on special teams at No. 13/13 Stanford in the opener and against vs. Sacramento State in the home opener ... Also did not find the stat sheet against No. 23/25 Arizona State, but played 11 snaps on defense.
- 2017 (Sophomore): Played his first career six games, recording three tackles (two on special teams, one on defense) ... Did not record a stat in playing time at Air Force, vs. Northern Illinois or at UNLV ... Made assisted tackles in three straight games played vs. Fresno State, San Jose State and Nevada.
- 2016 (Freshman): Did not play while working with the wide receivers.
- 2015 (Redshirt): Utilized his redshirt season.
- High School: Totaled 49 catches for 587 yards and four touchdowns over his career (according to MaxPreps) at Rancho Cucamonga High School ... Had 19 catches for 232 yards (12.2 avg.) and a touchdown in 2014 and 30 receptions for 355 yards (11.8 avg.) and three scores in 2013 ... Was a second-team all-Baseline League selection at safety as a senior ... Also was named the team's receiver of the year ... A team captain in 2014 ... A three-star recruit by ESPN and Scout, and a two-star recruit by Rivals and 247sports ... Received a grade of 73 by 247sports and a 70 from ESPN ... Also was an honor student.
- Personal: Jerry Chaney was born Nov. 3, 1997, in Upland, Calif. ... Son of Jerry and Mera Chaney ... Father, Jerry, played football at Purdue ... Also received an offer from UC Davis, and was recruited by Fresno State, San Jose State and USC ... Is majoring in psychology.

Chaney's Career Statistics

Season	GP	GS	UA	Α	TT	TFL	Sk	Int.	PBU	FF	FR
2017	6	0	0	3	3	0.0	0.0	0	0	0	0
2018	3	0	0	0	0	0.0	0.0	0	0	0	0
Career	9	0	0	3	3	0.0	0.0	0	0	0	0

Career Highs: $\underline{\text{Tackles}}$: 1 vs. Nevada (11/18/17), at San José State (11/4/17), vs. Fresno State (10/21/17).

2018 Highs:

#10 CHRISTIAN CHAPMAN

Quarterback • Senior • 6-0 • 200 • Carlsbad, Calif. • Carlsbad HS

- At San Diego State: Mobile, accurate quarterback with a quick release ... Has started the last 31 games, including five postseason contests ... Is 24-7 as a starting quarterback, winning both the 2015 and 2016 MW Championship game and the 2015 Hawai'i Bowl and 2016 Las Vegas Bowl ... In five career postseason appearances (MW championships and bowl games), is 4-1 and has completed 39 of 62 attempts (62.9 pct.) for 554 yards and three touchdowns against two interceptions for a 147.48 pass efficiency rating ... All-time SDSU Division I era (since 1969) ranks (min. 15 starts): first in quarterback victories (24) and in quarterback winning percentage (.774), and sixth in pass efficiency rating (143.7) ... Has nine career games with multiple touchdown passes and has never thrown more than one interception in a game ... Has the longest streak of games with one or less interceptions (31) among active FBS quarterbacks ... It is the longest streak in FBS play since Navy's Keenan Reynolds went 45 games without more than one interception in a game from 2012-15 ... Has four second-half comefrom-behind wins, tied with David Lowery and Mark Halda for the fourth most in SDSU's Division I era (since 1969) ... His 31 consecutive starts at quarterback (snapped Sept. 15 vs. No. 23/25 Arizona State) were the program's most since Ryan Lindley started a school-record 44 straight from Oct. 18, 2008-Dec. 17, 2011 ... For his career, has 35 touchdown passes against 11 interceptions ... Is expected to be out 3-to-6 weeks with a knee injury.
- 2018 (Senior): Has been named a Johnny Unitas Golden Arm Candidate, which goes out to the quarterback with the most accomplishments on and off the field, for a second straight season ... For the season is 16-for-26 for 225 yards with no touchdowns and no interceptions ... Has a 134.23 pass efficiency rating ... If you take away the seven times that he has been sacked (for 62 yards), has rushed once for six yards (6.0 avg.) ... Has been a team captain in one game on the season ... Started his third straight season opener at No. 13/13 Stanford, where he was one of the team's four captains ... Completed 10 of 15 passes for 113 yards with a long of 28 yards ... Did not throw for a touchdown or an interception and was sacked five times ... Was 6-for-11 for 112 yards with no touchdowns or interceptions against Sacramento State, before going down with a knee injury midway through the second quarter ... Became SDSU's all-time leading winner among starting quarterbacks in the program's DI history (since 1969), passing Ryan Lindley (2008-11) ... Stretched his FBS-leading streak with one or less interceptions to 31 ... It is the longest streak in FBS play since Navy's Keenan Reynolds went 45 games without more than one interception in a game from 2012-15 ... Missed the game against No. 23/25 Arizona State.
- 2017 (Junior): Was named a Johnny Unitas Golden Arm Candidate, which goes out to the quarterback with the most accomplishments on and off the field ... Was 146-for-243 on the season for 1,873 yards and 13 touchdowns against four interceptions, the first which came on a Hail Mary with time expiring in the first half against UC Davis in the opener and the second in the fourth quarter in the ninth game of the season at Hawai'i ... Went 33 quarters in between his first and second interception (167 pass attempts), while throwing eight touchdown passes over that span ... Owned a 60.1 completion percentage and a 139.13 pass efficiency rating ... Among the MW leaders, ranked first in touchdown-to-interception percentage (3.3, T-27th nationally), second in interception percentage (1.6, 21st nationally), third in pass efficiency rating (139.13, 46th nationally), fourth in touchdown percentage (5.3) and yards per completion (12.83, 47th nationally), fifth in yards per attempt (7.71, 35th nationally), sixth in yards (1,873), and seventh in touchdowns (13), completions (146), attempts (243) and completion percentage (60.1) ... His pass efficiency rating by half: 1st - 130.1, 2nd - 153.9 ... His pass efficiency rating when winning: 136.1 - and when trailing: 147.8 ... His pass efficiency rating when the score is within three points in the fourth quarter: 350.5 (4-for-4, 80 yards, 1 TD, 0 INT) - and within seven points in the fourth quarter: 173.6 (11-for-16, 146 yards, 2 TD, 1 INT) ... If you take away the 29 times he was sacked (for 193 yards), he rushed 43 times for 162 yards (3.8 avg.) with a touchdown ... Was 16-for-21 for 220 yards and two touchdowns against one interception in the opener against UC Davis ... The interception came on a Hail Mary with the clock winding down in the first half ... The 16 completions tied a then career high as he found nine different receivers in the game ... Was 9-for-18 for 73 yards and a touchdown pass at Arizona State without throwing an interception ... Completed 21 of his 29 pass attempts for 187 yards, one touchdown and zero interceptions against No. 19/19 Stanford ... Ended up with career highs in completions (21, previous high was 16) and attempts (29, previous high was 25) ... Led SDSU to the win on a game-winning drive that started with 6:15 left and used up 5:21 of clock ... Numbers on the game-winning drive: 4-for-5 (4 of last 4), 47 yards, one touchdown, three different receivers, 224.96 pass efficiency rating ... Was 10-for-16 for 180 yards and a touchdown without throwing an interception at Air Force ... Recorded his fourth second-half comeback victory, tied with David Lowery and Mark Halda for fourth in SDSU's Division I era (since 1969) ... Found David Wells with a 28-yard touchdown pass in the fourth

- quarter to put SDSU up, 21-17 ... Completed 10 of 19 passes for 136 yards and two touchdowns vs. Northern Illinois ... Was his eighth career game with multiple touchdown passes ... Was 14for-23 for 172 yards, while rushing three times for eight yards and a touchdown at UNLV ... Scored his first career rushing touchdown ... Was 12-for-27 for a season-high 240 yards and a touchdown against Boise State ... Threw an 89-yard touchdown pass to Fred Trevillion, the fourth-longest passing play in SDSU history and the longest since a 90-yard pass by Ryan Lindley to Vincent Brown vs. No. 25 Utah on Nov. 20, 2010, and tied for the eighth longest in FBS play in 2017 ... Also rushed a career-high 14 times for 26 yards ... Was 10 of 20 passing for 77 yards with no touchdowns (or interceptions) against Fresno State ... Was 5-for-11 for 83 yards and a touchdown at Hawai'i, while also throwing an interception ... Threw an interception in the fourth quarter, his first since the final play of the first half against UC Davis on a Hail Mary attempt ... The interception snapped his streak of 167 passes without a pick, which was just 11 shy of Dan McGwire's school record of 178 set in 1990 ... Was 4-for-5 for 77 yards and a touchdown at San José State without throwing an interception ... Was 15-for-23 for 205 yards and a touchdown without throwing an interception once again against Nevada ... Threw a pass to nine different receivers ... Also added a 9-vard rush ... Was 14-for-21 for 198 vards. two touchdowns and an interception against New Mexico ... Improved to 23-5 as the starting quarterback over his career ... The 23 victories tied Ryan Lindley (2008-09-10-11) for the most in SDSU's Division I history (since 1969) ... With his performance vs. UNM, he recorded his ninth multi-touchdown game (he has never thrown more than one interception in a game) ... Threw his 12th and 13th touchdown passes of the season, giving him 35 for his career ... Was 6-for-10 for 25 yards with an interception and no touchdowns against Army West Point in the Armed Forces Bowl.
- 2016 (Sophomore): Racked up numerous superlatives, including being named a "Other Quarterbacks to Watch" by Athlon Sports' Steven Lassan, a "Top 25 MW Player to Watch" by the Orlando Sentinel's Matt Murschel, "SDSU's Key Player to a Successful Season" by Campus Insiders' Pete Fiutak, a "Group of 5 Wild Card Players" by Athlon Sports' J.P. Scott and a "SDSU Player to Watch" by Lindy's Sports ... Was 153-for-251 (61.0 pct.) for 1,994 yards and 20 touchdowns with just six interceptions, owning a 149.20 pass efficiency rating ... His 61.0 completion percentage was the third best by an Aztec since 1996 ... (Min. 180 attempts), ranked second in the MW in pass touchdown percentage (11th nationally, 8.0) and touchdown-to-interception percentage (T-23rd nationally, 3.33), third in pass efficiency rating (24th nationally, 149.20) and pass touchdowns (T-45th nationally, 20), fourth in yards per attempt (35th nationally, 7.94), yards per completion (41st nationally, 13.03) and completion percentage (49th nationally, 61.0), and fourth in interception percentage (58th nationally, 2.4) ... If you take away the 28 times that he was sacked for 159 yards, he ended up rushing 43 times for 222 yards (5.2 avg.) ... Had multiple touchdown passes in six games ... Had a solid opener vs. New Hampshire in just his third career start, completing 16 of 25 passes for a career-high 283 yards and a career-best two touchdowns ... His 283 yards were the most by an Aztec since Quinn Kaehler had 326 vs. Air Force on Nov. 21, 2014 ... Threw an 86-yard pass to Mikah Holder in the first quarter, tied for the seventh-longest pass in program history ... Also rushed six times for 7 yards (4.5 avg.) ... Was 14-for-23 for 129 yards, a touchdown and an interception against California ... The interception stopped numerous streaks, including 87 passes by Chapman without an interception, 254 pass attempts by SDSU without an interception and 404 snaps without a turnover ... Was 11-for-19 with a career-high three touchdowns and 126 yards in his fifth career start ... Became the first Aztec with three touchdown passes in a game since Maxwell Smith threw three vs. Wyoming on Nov. 14, 2015 ... All three scores came in the first half as SDSU raced out to a 28-7 lead ... Completed 13 of 22 passes for 159 yards and a touchdown at South Alabama ... Was 15-for-20 for 215 yards and one touchdown without throwing a pick against UNLY ... Connected on a career-high 75 percent of his passing attempts (min. 5 att.) ... It was his seventh straight game with at least one passing touchdown ... Was only called on to pass 12 times at Fresno State, completing seven passes for 72 yards ... Also rushed six times for 26 yards (4.3 avg.) with a long of 13 yards ... Was 13-for-18 (72.2 pct.) for 167 yards and a touchdown pass in a start vs. San José State ... Threw an interception for the first time in 82 passes (81 passes in between picks) ... Also rushed five times for a season-high 31 yards (6.2 avg.) with a long of 13 yards ... Completed 4 of 9 attempts for 14 yards and a touchdown at Utah State ... The 14 yards were the fewest thrown in a game in SDSU's Division I history (since 1969) ... Also ran three times for six yards, including a long run of 10 yards ... Had a good game against Hawai'i, going 7-for-15 for 76 yards and three touchdowns with one interception ... The three touchdown passes tied a career high (also at Northern Illinois) ... Was 11for-16 for 146 yards and two touchdowns with zero interceptions at Nevada ... Posted a season-high pass efficiency rating of 186.65) ... Finished 15-for-26 for 211 yards and two touchdowns without throwing an interception at Wyoming ... Lost for just the second time in 13 games (11-2) as the starting quarterback ... Was 11-for-19 for 183 yards and two touchdowns

with one interception at Colorado State ... Threw multiple touchdown passes for the fourth straight game and sixth time of his career (all this season) ... Finished 6-for-13 for 85 yards and an interception at Wyoming in the MW Championship game ... Added nine rushes for 17 yards ... Was 10-for-14 for 128 yards and a touchdown without throwing an interception against Houston in the Las Vegas Bowl ... Improved to 13-3 as the starting quarterback and 4-0 in postseason games (2-0 in MW championships, 2-0 in bowl games) ... Of Chapman's 10 completions, six went for first down and one went for a touchdown ... On first down, Chapman was 5-for-5 for 83 yards and a touchdown ... Finished with a pass efficiency rating of 171.8, making SDSU 6-0 in 2016 when owning a rating of 165 or better ... Threw his 20th touchdown pass of the season and 22nd of his career.

- 2015 (Redshirt Freshman): Played in nine games with two starts, including each of the final seven contests ... Started the final two games with starter Maxwell Smith out with an injury and both were wins ... Completed 29 of 49 passes (59.2 pct.) for 436 yards, two touchdowns and an interception for a passing efficiency of 141.10 ... Also rushed 16 times for 72 yards (4.5 avg.) with a long run of 13 yards ... Logged his first career collegiate snaps against San Diego, going 2-for-2 for 39 yards with a 263.80 pass efficiency rating ... Had a long of 32 yards to Rashaad Penny ... Came off the bench at California and was 4-for-13 for 37 yards and an interception ... Had a long of 20 yards ... Did not play in the next five games (vs. South Alabama, at Penn State, vs. Fresno State, at Hawai'i and at San José State) ... Came in late to play against Utah State without recording a stat ... Also played at Colorado State, but did not throw a pass ... Logged late snaps against Wyoming without attempting a pass ... Played for a fourth straight game at UNLY, but did not attempt a pass ... Played significant time against Nevada with starting quarterback Maxwell Smith going down with a torn ACL early in the first quarter ... Finished 6-for-9 (66.7 pct.) for 44 yards, with a long of 21 yards ... Also added 29 rushing yards on four attempts (7.2 avg.) ... Was 9-for-14 for 203 yards and his first career touchdown pass in his first career start without throwing an interception against Air Force in the Mountain West Championship ... Was named the game's offensive most valuable player ... Set career highs in completions (9), pass attempts (14), yards (203), touchdowns (1) and pass efficiency rating (209.7, min. 12 attempts) ... The 209.7 pass efficiency rating was the second-highest mark in SDSU's Division I history among quarterbacks making their Aztec debut (Kevin McKechnie, 291.82 vs. Navy on Sept. 5, 1997) ... The 203 passing yards were the most by an Aztec on the season and the most since Quinn Kaehler threw for 326 vs. Air Force on Nov. 21, 2014 ... Also added a career-best 32 rushing yards on a career-high six attempts (5.3 avg.) ... Had a career-long 48-yard pass ... Was 8-for-11 (72.7 pct.) for 113 yards and a touchdown vs. Cincinnati in the Hawai'i Bowl in his second career start ... Touchdown pass was a 33yarder to Donnel Pumphrey ... Also rushed five times for 20 yards (4.0 avg.).
- 2014 (True Freshman): Was on the travel roster the entire season ... Was listed as the backup for two games with starting quarterback Quinn Kaehler hurting his throwing shoulder, but did not see any action ... Ultimately used his redshirt season.
- High School: A three-year letterwinner at Carlsbad High School in nearby Carlsbad, Calif. ... A two-time first-team all-Avocado League selection ... Earned second-team all-North County honors ... Was the team's offensive MVP ... Completed 132-of-219 attempts (60.3 percent) for 1,986 yards and 23 touchdowns as a senior ... Also rushed for 194 yards on 46 attempts ... As a junior, passed for 1,899 yards and 18 touchdowns for the Lancers ... Was a three-star recruit by Rivals.com, Scout.com and ESPN.com, and a two-star recruit by 247sports.com ... Is rated as the 39th-best quarterback by ESPN and the 73rd best by Scout ... Received a scout grade of 76 by ESPN and 247sports.
- Personal: Christian Chapman was born Oct. 1, 1995, in Las Vegas, Nev. ... Son of Craig Chapman ... Chose SDSU over offers from Arkansas State, Brigham Young, Colorado State, SMU and Washington State ... Is majoring in interdisciplinary studies.

Chapman's Career Statistics

•	Passing									Rushing				
Season	GP	GS	Cmp.	Att.	Pct.	Int.	TD	Yds.	Rtg.	Att.	Yds.	TD		
2015	9	2	29	49	59.2	1	2	436	143.31	16	72	0		
2016	14	14	153	251	61.0	6	20	1,994	149.20	71	63	0		
2017	13	13	146	243	60.1	4	13	1,873	139.19	72	-31	1		
2018	2	2	16	26	61.5	0	0	225	134.23	8	-56	0		
Career	38	31	344	569	60.5	11	35	4 528	143.73	167	48	1		

Career Highs: Completions: 21 vs. No. 19/19 Stanford (9/16/17); Attempts: 29 vs. No. 19/19 Stanford (9/16/17); Passing Yards: 283 vs. New Hampshire (9/3/16); Passing Touchdowns: 3 vs. Hawai'i (11/5/16), at Northern Illinois (9/17/16); Long Pass: 89 vs. Boise State (10/14/17); Completion Pct. (min. 12 att.): 76.19 (16-for-21) vs. UC Davis (9/2/17); Efficiency Rating (min. 12 att.): 209.66 vs. Air Force (12/5/15); Carries: 14 vs. Boise State (10/14/17);

Rushing Yards: 32 vs. Air Force (12/5/15); Rushing Touchdowns: 1 at UNLV (10/7/17); Long Rush: 26 at UNLV (10/7/17).

2018 Highs: Completions: 10 at No. 13/13 Stanford (8/31/18); Attempts: 15 at No. 13/13 Stanford (8/31/18); Passing Yards: 113 at No. 13/13 Stanford (8/31/18); Long Pass: 28 at No. 13/13 Stanford (8/31/18); Completion Pct. (min. 12 att.): 66.67 (10-for-15) at No. 13/13 Stanford (8/31/18); Efficiency Rating (min. 12 att.): 129.95 at No. 13/13 Stanford (8/31/18); Carries: 6 at No. 13/13 Stanford (8/31/18); Rushing Yards: -37 at No. 13/13 Stanford (8/31/18); Long Rush: 6 at No. 13/13 Stanford (8/31/18).

Chapman's Career Game-by-Game

_						
۲	a	s	S	ı	n	α

Date	Opponent	GP	GC	Cmp.	Att	Pct.	la+	TD	Yds.	Dta
S.5.15	Opponent San Diego	<u>ur</u> 1	0	2 2	2	100.0	0	0	39	Rtg. 263.80
S.12.15	at California	i	0	4	13	30.8	1	0	37	39.29
S.12.13	South Alabama	-	-	Not Play		30.0	٠.	U	3/	37.27
S.26.15	at Penn State			Not Play						
0.3.15	Fresno State*			Not Play						
	at Hawai'i*			Not Play						
	at San José State*			Not Play						
	Utah State*	1	ייט 0	0	0	0.00	0	0	0	0.00
	at Colorado State*	i	0	0	0	0.00	0	0	0	
N.14.15		i	0	0	0	0.00	0	0	0	
N.14.15 N.21.15		i	0	0	0	0.00	0	0	0	0.00
N.21.13 N.28.15		i	0	6	9	66.67	0	0	44	
D.5.15	Air Force``	i	1	9	14	64.29	0	1		209.66
	vs. Cincinnati%	i	1	8	11	72.73	0	i	113	189.02
S.3.16	New Hampshire	<u> </u>	1	16	25	64.00	0	2	283	185.49
S.10.16	California	i	1	14	23	60.87	1	1	129	
S.17.16	at Northern Illinois	i	1	11	19	57.89	i	3	126	155.18
0.1.16	at South Alabama	i	1	13	22	59.09	0	1	159	
0.1.16	UNLV*	i	1	15	20	75.00	0	i	215	181.80
	at Fresno State*	i	1	7	12	58.33	0	0	72	101.00
0.14.16		1	1	13	18	72.22	1	1	167	157.38
0.21.16		i	1	4	9	44.44	0	i	107	94.18
N.5.16	Hawai'i*	i	1	7	15	46.67	1	3	76	141.89
	at Nevada*	i	1	11	16	68.75	0	2		186.65
N.12.10 N.19.16		i	1	15	26	57.69	0	2	211	151.25
	Colorado State*	1	1	11	19	57.89	1	2	183	163.01
D.3.16	at Wyoming@	i	1	6	13	46.15	i	0	85	85.69
D.17.16		1	1	10	14	71.43	0	1	128	171.80
S.2.17	UC Davis	i	<u></u>	16	21	76.19	1	2		186.10
S.9.17	at Arizona State	i	1	9	18	50.00	0	1	73	102.40
S.16.17	No. 19/19 Stanford	i	1	21	29	72.41	0	i	187	137.96
S.23.17	at Air Force*	i	i	10	16	62.50	0	i	180	
S.30.17	Northern Illinois	i	i	10	19	52.63	0	2	136	147.49
0.7.17	at UNLV*	i	i	14	24	58.33	0	0	172	118.53
0.7.17	Boise State*	i	i	12	27	44.44	0	1	240	131.33
0.14.17		i	i	10	20	50.00	0	0	77	82.34
0.21.17	at Hawai'i*	i	1	5	11	45.45	1	1	83	
N.4.17	at San José State*	i	1	4	5	80.00	0	i	77	275.36
N.4.17 N.18.17		1	1	15	23	65.22	0	1	205	275.30 154.43
N.10.17 N.24.17		1	1	10	20	50.00	1	2	198	154.43
N.24.17 D.23.17		1	1	6	10	60.00	i	0	25	61.00
A.31.18	at No. 13/13 Stanford		_ <u> </u>	10	15	66.67	0	0		129.95
S.8.18	Sacramento State	ı ı 1	1	6	11	54.54	0	0	113	140.07
5.0.10 S.15.18							U	U	112	140.0/
3.13.10								A I		

Bold indicates season high. * - Mountain West game. `` - 2015 Sports Authority Mountain West Championship (Qualcomm Stadium; San Diego, Calif.). % - 2015 Hawai'i Bowl (Aloha Stadium; Honolulu, Hawaii). @ - 2016 Mountain West Championship (War Memorial Stadium; Laramie, Wyo.). ^ - 2016 Las Vegas Bowl (Sam Boyd Stadium; Las Vegas, Nev.). + - 2017 Lockheed Martin Armed Forces Bowl (Amon Carter Stadium; Fort Worth, Texas).

#68 MYLES CHEATUM

Defensive End • Junior • 6-2 • 270 • Cedar Park, Texas • Cedar Park HS

- At San Diego State: Athletic defensive linemen who continues to improve his technique ...
 Battled a foot injury late in the 2017 season after starting the first eight games of the year ...
 Is listed as the starting defensive tackle once again this week with Noble Hall out 2-to-5 more weeks with a wrist injury.
- 2018 (Junior): Has six tackles on the season in three games (one start), including two tackles
 for loss and a sack ... Made two assisted tackles in the opener at No. 13/13 Stanford ... Had a
 solo tackle vs. Sacramento State, which went down as a 1-yard tackle for loss ... Earned the
 start at defensive tackle against No. 23/25 Arizona State, making three tackles, including a 4yard sack (and tackle for loss) ... The sack came on a fourth-and-1 situation with ASU on SDSU's
 11-yard line.
- 2017 (Sophomore): Logged a start in the first eight games, missing the game at Hawai'i with a foot injury ... Returned to play off the bench in three of the final four games with the lingering injury ... Had 18 tackles (13 solo), including three tackles for loss for 12 yards, two sacks for nine yards, a forced fumble and four quarterback hurries ... Started for the first time of his career in just his sixth career game against UC Davis in the opener, recording one solo tackle ... Started again at Arizona State and came up with four tackles (three solo), including two tackles for loss, a sack, a forced fumble and a quarterback hurry ... The sack, TFL and forced fumble were both the first of his career ... Made an assisted stop in a start vs. No. 19/19 Stanford ... Registered a career-high six tackles (three solo) and two quarterback hurries at Air Force ... Did not record a stat in a start vs. Northern Illinois ... Had another solid outing at UNLY, coming up with two solo tackles, including a 7-yard sack and tackle for loss ... Did not find the stat sheet in a start against Boise State ... Had two solo tackles in a start against Fresno State ... Did not travel to Hawai'i because of a foot injury ... Did not record a stat in playing time at San José State ... Finished with a solo stop in a reserve role against Nevada ... Did not play because of an injury against New Mexico ... Had a solo stop off the bench against Army West Point in the Armed Forces Bowl.
- 2016 (Freshman): Appeared in five games over the season off the bench, recording four tackles (three solo) ... Made his first career tackle, a solo stop, in the opener against New Hampshire ... Recorded one solo tackle vs. San José State ... Had a career-high two tackles (one solo) vs. Hawai'i ... Other games played came against UNLV and at Utah State.
- 2015 (Redshirt): Redshirted his first season at SDSU.
- High School: Recorded 10 tackles for loss as a senior at Cedar Park High, leading the Timberwolves to a 12-4 overall record and a narrow loss in the Conference 5A Division 2 championship game ... Also rushed for 113 yards and eight touchdowns, and added 13 receptions for 223 yards and two scores on offense in 2014 ... A three-year varsity letterwinner at Cedar Park High, where he led the Timberwolves to a combined 37-8 record, according to MaxPreps ... A two-time all-District 25 selection ... A two-star recruit by Rivals, Scout and 247sports ... Earned a 75 grade by 247sports ... Also lettered in basketball in high school.
- Personal: Myles Alexander Cheatum was born March 4, 1997, in Athens, Greece ... Son of Myles and Phyllis Cheatum ... Chose San Diego State over offers from Fresno State, Louisiana Tech, North Texas and Texas State (according to Rivals) ... Also drew interest from Louisiana-Monroe, Texas Tech and UTSA ... Is majoring in interdisciplinary studies.

Cheatum's Career Statistics

Season	GP	GS	UA	Α	TT	TFL	Sk	Int.	PBU	FF	FR
2016	5	0	3	1	4	0.0	0.0	0	0	0	0
2017	11	8	13	5	18	3.0	2.0	0	0	1	0
2018	3	1	2	4	6	2.0	1.0	0	0	0	0
Caroor	10	0	12	10	28	5.0	3.0	0	0	1	0

Career Highs: <u>Tackles</u>: 6 at Air Force (9/23/17); <u>Tackles For Loss</u>: 2.0 at Arizona State (9/9/17); <u>Sacks</u>: 1.0 vs. No. 23/25 Arizona State (9/15/18), at UNLV (10/7/17), at Arizona State (9/9/17); <u>Forced Fumbles</u>: 1 at Arizona State (9/9/17).

2018 Highs: Tackles: 3 vs. No. 23/25 Arizona State (9/15/18); Tackles For Loss: 1.0 vs. No. 23/25 Arizona State (9/15/18), Sacramento State (9/8/18); Sacks: 1.0 vs. No. 23/25 Arizona State (9/15/18).

Cheatum's Career Game-by-Game

Date	Opponent	GΡ	GS	UA	A	TT	TFL	Sk.	Int.	PBU	FF	FR	
S.3.16	New Hampshire	1	0	1	0	1	0.0	0.0	0	0	0	0	
S.10.16	California			- Did N	ot P	lay							
S.17.16	at Northern Illinois			- Did N	ot P	lay							
0 1 16	at South Alahama			- Did N	nt P	lav							

0.8.16 UNLV*	1	0	۸	٨	٨	0.0	0.0	٥	0	٥	۸
	1	-	D:7 N	0 I	0	0.0	0.0	0	U	0	0
0.14.16 at Fresno State*	,		Did N		-		0.0	•	0	٥	^
0.21.16 San José State*	1	0	1	0	1	0.0	0.0	0	0	0	0
0.28.16 at Utah State*	1	0	0	0	0	0.0	0.0	0	0	0	0
N.5.16 Hawai'i*	1	0	1	1	2	0.0	0.0	0	0	0	0
N.12.16 at Nevada*			Did N								
N.19.16 at Wyoming*			Did N								
N.26.16 Colorado State*			Did N	ot Pl	ay	-					
D.3.16 at Wyoming@			Did N	ot Pl	ay	-					
D.17.16 vs. Houston^			Did N	ot Pl	ay	-					
S.2.17 UC Davis	1	1	1	0	1	0.0	0.0	0	0	0	0
S.9.17 at Arizona State	1	1	2	1	3	2.0	1.0	0	0	1	0
S.16.17 No. 19/19 Stanford	1	1	0	1	1	0.0	0.0	0	0	0	0
S.23.17 at Air Force*	1	1	3	3	6	0.0	0.0	0	0	0	0
S.30.17 Northern Illinois	1	1	0	0	0	0.0	0.0	0	0	0	0
0.7.17 at UNLV*	1	1	2	0	2	1.0	1.0	0	0	0	0
0.14.17 Boise State*	1	1	0	0	0	0.0	0.0	0	0	0	0
0.21.17 Fresno State*	i	1	2	0	2	0.0	0.0	0	Ō	0	0
0.28.17 at Hawai'i*			Did N	ot Pl	av -	Injured	}				
N.4.17 at San José State*	1	0	0	0	0	0.0	0.0	0	0	0	0
N.18.17 Nevada*	i	0	1	0	1	0.0	0.0	0	0	0	0
N.24.17 New Mexico*	•	•		•	•	Injured		Ů	٠	٠	•
D.23.17 vs. Army West Point+	1	0]	0	uy 1	0.0	0.0	0	0	0	0
A.31.18 at No. 13/13 Stanford		0	0	2	2	0.0	0.0	0	0	0	0
S.8.18 Sacramento State	ı . 1	0	1	0	1	1.0	0.0	0	0	0	0
		1		2	•			•	•	0	0
S.15.18 No. 23/25 Arizona Sta		14	_1_		3	1.0	1.0	0	0	U	. ,.

Bold indicates season high. * - Mountain West game. @ - 2016 Mountain West Championship (War Memorial Stadium; Laramie, Wyo.). ^ - 2016 Las Vegas Bowl (Sam Boyd Stadium; Las Vegas, Nev.). + - 2017 Lockheed Martin Armed Forces Bowl (Amon Carter Stadium; Fort Worth, Texas).

#81 ETHAN DEDEAUX

(DAY-doh)

Wide Receiver • RS-Freshman • 5-9 • 185 • Las Vegas, Nev. • Liberty HS

- At San Diego State: Excellent route-runner with great hands ... Will be expected to log snaps
 as a receiver and on special teams ... Enters 2018 as the starter at 'Z' receiver ... Also is listed
 as the backup punt returner to Juwan Washington.
- 2018 (Freshman): Has started team's three games, registering 11 catches for 141 yards (12.8 avg.) with a long of 27 yards ... Also has two rushes for 10 yards (5.0 avg.) and two punt returns for four yards (2.0 avg.) ... Leads the team in catches (11) and yards (141), and ranks second in all-purpose yards (155) ... Started his first career appearance at No. 13/13 Stanford, making three catches for 21 yards (7.0 avg.) ... Also had a 4-yard rush .. Set career highs with six receptions and 90 yards in just his second career start and game played against Sacramento State The six catches and 90 yards were a game high ... His 90 yards were the most by an Aztec freshman since at least 1996 and the fifth most since Jeff Horton took over as offensive coordinator in 2015 ... For his efforts, was named to the Pro Football Focus Mountain West Team of the Week ... Also returned his first career punt or five yards ... Made two catches for 30 yards (15.0 avg.) in a third straight start vs. No. 23/25 Arizona State ... Also added a 6-vard rush and returned a punt (for a 1-vard loss).
- 2017 (Redshirt): Redshirted his first season at SDSU.
- High School: Four-year letterwinner at Liberty High School in Las Vegas ... Did a little bit of everything for the Patriots, logging time as a wide receiver, running back, cornerback, safety and even quarterback ... Helped lead Liberty to a 43-11 record over the four years, including a 17-1 mark in league action ... According to MaxPreps, amassed 2,843 receiving yards on 138 catches (20.6 avg.) and 34 touchdowns over his final three seasons, while adding 590 rushing yards on 69 attempts (8.6 avg.) and 14 additional scores ... Best season was his senior year in 2016 when he had 59 catches for 1,162 yards (19.7 ag.) and 15 touchdowns, while rushing for 280 yards and eight touchdowns on 32 carries (8.8 avg.) ... Also was 9-for-10 for 27 yards as a quarterback as a junior in 2015 ... Recorded 110 tackles, 11 interceptions, 28 pass deflections, one forced fumble and a fumble recovery over his four-year career ... Also returned 36 kicks for 1,030 yards (28.6 avg.) and three touchdowns over his career to go along with nine punt returns for 100 yards (11.1 avg.) ... Altogether had 54 touchdowns in 54 games over his career, including 23 as a senior ... Was a three-time all-state selection and a three-time all-league pick ... Was a three-star recruit by Rivals (wide receiver) and ESPN (athlete), and a two-star recruit by 247sports and Scout (cornerback) ... 247sports graded him out

- at 79 ... Received a grade of 71 by ESPN, where he is also rated as the 14th-best recruit in the state of Nevada ... Also ran track at Liberty High School ... Was on the school's dean's list and was a student of the month.
- Personal: Ethan Miles Dedeaux was born Oct. 14, 1998, in West Hills, Calif. ... Son of Jon Dedeaux ... Picked the Aztecs over offers from Hawai'i, UNLV, Idaho, Northern Arizona and Adams State ... Is majoring in communication with an emphasis in liberal arts.

Dedeaux' Career Statistics

R			

Season	GP	GS	Rec.	Yds.	Avg.	Long	TD	
2018	3	3	11	141	12.8	27	0	
Career	3	3	11	141	12.8	27	0	

Career/2018 Highs: Receptions: 6 vs. Sacramento State (9/8/18); Receiving Yards: 90 vs. Sacramento State (9/8/18); Long Reception: 27 vs. Sacramento State (9/8/18); Carries: 1 vs. No. 23/25 Arizona State (9/15/18), at No. 13/13 Stanford (8/31/18); Rushing Yards: 6 vs. No. 23/25 Arizona State (9/15/18); Long Rush: 6 vs. No. 23/25 Arizona State (9/15/18); Long Rush: 6 vs. No. 23/25 Arizona State (9/15/18); Punt Returns: 1 vs. No. 23/25 Arizona State (9/8/18); Long Punt Return: 5 vs. Sacramento State (9/8/18); All-Purpose Yards: 95 vs. Sacramento State (9/8/18).

Dedeaux' Career Game-by-Game

Receiving

Date	Opponent GP	GS	No.	Yds.	Avg.	Lg.	TD	TD Lengths
	at No. 13/13 Stanford 1						0	Ţ
S.8.18	Sacramento State 1	1	6	90	15.0	27	0	
S.15.18	No. 23/25 Arizona State 1	1	2	30	15.0	15	0	

Bold indicates season high. * - Mountain West game.

#79 DAISHAWN DIXON

(DAY-shawn)

Off. Guard • Junior • 6-5 • 320 • San Antonio, TX • William Howard Taft HS

- At San Diego State: Big body who is coming off a season where he started all 13 games ...
 Has good technique and good quickness for an offensive guard ... Has played in 30 consecutive
 game and started 16 straight ... Is listed as the starter at left guard heading into the weekend.
- 2018 (Junior): Started the team's three games this season at left guard ... Started the opener at No. 13/13 Stanford, his 14th consecutive start and 28th straight game played ... Also started vs. Sacramento State and again vs. No. 23/25 Arizona State.
- 2017 (Sophomore): Started all 13 games at left guard ... <u>Had the third-most snaps on the team (819)</u>, according to *Pro Football Focus* ... Started the opener for the first time of his career against UC Davis at left guard ... Also started at Arizona State, vs. No. 19/19 Stanford, at Air Force, vs. Northern Illinois, at UNLY, against Boise State, vs. Fresno State, at Hawai'i, at San José State, against Nevada, vs. New Mexico and against Army West Point in the Armed Forces Royal
- 2016 (Freshman): Played in all 14 games, mostly on the PAT and field goal unit ... Logged
 his first career appearance in the opener against New Hampshire ... According to Pro Football
 Focus, logged 34 snaps on the offensive line last year, the second most among back-up offensive
 linemen on the team ... According to the website, had two snaps at South Alabama, seven in
 back-to-back games at San José State and at Utah State, a season-high 15 vs. Hawai'i and
 three at Nevada.
- 2015 (Redshirt): Redshirted his first year on The Mesa.
- High School: Represented the U.S. National Select Team in a 2015 win over the IFAF World
 Team on Jan. 31, 2015, at AT&T Stadium in Arlington, Texas ... A first-team all-District selection
 ... A two-star recruit by Scout.com and Rivals.com ... A three-year letterwinner at William
 Howard Taft High School in San Antonio, Texas ... Played basketball as a sophomore.
- Personal: Daishawn Tarik Dixon was born June 19, 1997, in Phoenix, Ariz. ... Son of Chamara
 Cantrell and stepson of Larry Cantrell, and Rodney Dixon and stepson of Rosa Dixon ... Picked
 SDSU over an offer from New Mexico State (according to Rivals), while also receiving interest
 from New Mexico, Oklahoma State and UTSA ... Is an interdisciplinary studies major.

Season	GP	GS
2016	14	0
2017	13	13
2018	3	3
Coreer	30	16

Dixon's Career Game-by-Game

DIXON	s Career Game-by-Game		
Date	Opponent	GP	GS/POS
S.3.16	The state of the s	1	
	California	1	
	at Northern Illinois	1	
0.1.16	at South Alabama	1	
0.8.16	UNLV*	1	
0.14.16	at Fresno State*	1	
0.21.16	San José State*	1	
0.28.16	at Utah State*	1	
N.5.16	Hawai'i*	1	
N.12.16	at Nevada*	1	
N.19.16	at Wyoming*	1	
	Colorado State*	1	
D.3.16	at Wyoming@	1	
D.17.16	vs. Houston^	1	
S.2.17	UC Davis	1	LG
S.9.17	at Arizona State	1	LG
S.16.17	No. 19/19 Stanford	1	LG
	at Air Force*	1	LG
S.30.17	Northern Illinois	1	LG
0.7.17	at UNLV*	1	LG
0.14.17	Boise State*	1	LG
0.21.17	Fresno State*	1	LG
0.28.17	at Hawai'i*	1	LG
N.4.17	at San José State*	1	LG
N.18.17	Nevada*	1	LG
N.24.17	New Mexico*	1	LG
D.23.17	vs. Army West Point+	1	LG
	at No. 13/13 Stanford	1	LG
S.8.18	Sacramento State	1	LG
	No. 23/25 Arizona State	1	LG
	stain West arms @ 2014 Manustain West (hamaianahin /War	Mamarial Ctudium

* - Mountain West game. @ - 2016 Mountain West Championship (War Memorial Stadium; Laramie, Wyo.). ^ - 2016 Las Vegas Bowl (Sam Boyd Stadium; Las Vegas, Nev.). + - 2017 Lockheed Martin Armed Forces Bowl (Amon Carter Stadium; Fort Worth, Texas).

#56 DOMINIC GUDINO

(GOO-deen-oh)

Off. Guard • Sophomore • 6-3 • 300 • Chula Vista, Calif. • Olympian HS

- At San Diego State: Athletic, young offensive lineman who worked himself into the twodeep for his true-freshman season in 2017 ... Is listed as the backup center heading into the Eastern Michigan game.
- 2018 (Sophomore): Has played in all three games, starting once at center ... Started the
 opener at No. 13/13 Stanford at center ... Played nine snaps in a reserve role vs. Sacramento
 State while nursing an ankle injury ... Came in to relieve an injured Zachary Thomas at right
 guard against No. 23/25 Arizona State, playing 70 snaps.
- 2017 (True Freshman): Played in eight games last year with six starts ... Was on the travel roster for each of the first four games of the season, but did not play ... Started the fifth game against Northern Illinois in his first career appearance with senior starter Antonio Rosales deemed not able to play with an ankle injury ... Was the first Aztec true freshman to start offense since current fullback Nick Bawden started at quarterback at Fresno State on Oct. 3, 2013 ... Played off the bench at UNLV ... Did not play vs. Boise State ... Earned the start at center for the first time of his career against Fresno State with Rosales still not fully healthy (Keith Ismael moved to right guard) ... Also started at center at Hawai'i and made a tackle on a Christian Chapman interception ... Started for the third straight week at center at San José State, again vs. Nevada and New Mexico ... Came off the bench to play 32 snaps against Army West Point in the Armed Forces Bowl.

- High School: Won three varsity letters at Olympian High School in Chula Vista, Calif. ... Played on both sides of the line of scrimmage during his prep career, posting 97 tackles (71 solos) and 12.0 tackles for loss, according to MaxPreps ... Helped Olympian High reach the CIF San Diego Section Division II playoffs all four years, including a title game appearance during his senior campaign ... Was first-team all-league and first-team all-CIF ... Was a Blue-Grey All-American ... Captained Olympian High School for two years ... Also was on the Union-Tribune All-Academic Team for three years ... A three-star recruit by ESPN, 247sports and Scout ... Received a grade of 83 by 247sports and a 73 by ESPN ... Listed fifth among center prospects in both California and the West to go with a No. 22 national ranking, according to Scout ... Was also rated 14th nationally at his position by ESPN ... Also threw the shot put and discus on the track & field team.
- Personal: Dominic Angelo Gudino was born May 21, 1999, in San Diego ... Son of Tony and Aida Gudino ... Originally committed to Nevada and also drew interest from Utah, Arizona, Oregon State, Colorado State, Army West Point, New Mexico, Utah State and San José State during the recruiting process ... Is majoring in kinesiology.

Gudino's Career Statistics

Season	GP	GS
2017	8	6
2018	3	1
Career	11	7

Career Highs: Tackles: 1 at Hawai'i (10/29/17).

Gudino's Career Game-by-Game

Date	Opponent	GP	GS/POS			
S.2.17	UC Davis		Did Not Play			
S.9.17	at Arizona State		Did Not Play			
S.16.17	No. 19/19 Stanford		Did Not Play			
S.23.17	at Air Force*		Did Not Play			
S.30.17	Northern Illinois	1	RĞ			
0.7.17	at UNLV*	1				
0.14.17	Boise State*		Did Not Play			
0.21.17	Fresno State*	1	Ċ			
0.28.17	at Hawai'i*	1	C			
N.4.17	at San José State*	1	C			
N.18.17	Nevada*	1	C			
N.24.17	New Mexico*	1	C			
D.23.17	vs. Army West Point+	1				
A.31.18	at No. 13/13 Stanford	1	C			
S.8.18	Sacramento State	1				
S.15.18	No. 23/25 Arizona State	1				
* 11	W	I F D I / A	C. C. I			

* - Mountain West game. + - 2017 Lockheed Martin Armed Forces Bowl (Amon Carter Stadium; Fort Worth, Texas).

#23 DARREN HALL

Cornerback • RS-Freshman • 6-0 • 170 • Pasadena, Calif. • Rancho Cucamonga HS

- At San Diego State: Played in two games last year as a true freshman, before ultimately being shut down with an injury, redshirting the season ... Moved from safety to cornerback in the spring ... Is slated to back up junior Kyree Woods for the 2018 season.
- 2018 (Freshman): Has played in two games this season, making one tackle ... Did not see
 time at No. 13/13 Stanford in the opener ... Logged his first snaps on special teams against
 Sacramento State, but did not find the stat sheet ... Played one snap on defense and on special
 teams vs. No. 23/25 Arizona State.
- 2017 (Redshirt): Was one of four true freshmen who played in a game (also linebacker Andrew Aleki, right guard/center Dominic Gudino and Warrior Tariq Thompson) ... Had two tackles (both solo) in two games ... Played late against UC Davis in the opener, recording two solo tackles ... Did not play the next four games ... Played the last drive against UNLV without finding the statsheet ... Did not play vs. Boise State, against Fresno State, at Hawai'i, at San José State, vs. Nevada, vs. New Mexico or against Army West Point in the Armed Forces Bowl.
- High School: Earned two letters at Rancho Cucamonga High School in Rancho Cucamonga, Calif. ... Led the Cougars to a 12-1 record last year, including a 5-0 mark in league play ... According to MaxPreps, had 95 tackles, 11 pass deflections, two forced fumbles, an interception and a fumble recovery over his two years ... Was a first-team all-league selection and a two-

- time all-Inland Valley pick ... Won the outstanding defensive back-of-the-year award ... Was a consensus three-star recruit by Rivals, ESPN, 247sports and Scout ... Received a grade of 85 by 247sports and a 73 by ESPN ... Labeled as the 17th-best cornerback in California by Scout ... Also on the principal honor roll and a honor roll ... Competed on the track and field team at RCHS
- Personal: Darren Reginald Hall was born May 2, 2000, in Baldwin Park, Calif. ... Chose the
 Aztecs over Colorado, Utah, Washington State, Oregon State, Brigham Young, Colorado State,
 New Mexico, Hawai'i, Nevada, UNLV, San José State and Fresno State ... Is majoring in communication with a focus in liberal arts.

D. Hall's Career Statistics

Season	GP	GS	UA	Α	TT	TFL	Sk	Int.	PBU	FF	FR
2017	2	0	2	0	2	0.0	0.0	0	0	0	0
2018	2	0	0	1	1	0.0	0.0	0	0	0	0
Career	4	0	2	1	3	0.0	0.0	0	0	0	0

Career Highs: Tackles: 2 vs. UC Davis (9/2/17).

2018 Highs: Tackles: 1 vs. No. 23/25 Arizona State (9/15/18).

D. Hall's Career Game-by-Game

Date	Opponent	GP	GS	UA	A	TT	TFL	Sk.	Int.	PBU	FF	FR
S.2.17	UC Davis	1	0	2	0	2	0.0	0.0	0	0	0	0
S.9.17	at Arizona State Did Not Play											
S.16.17	No. 19/19 Stanford Did Not Play											
S.23.17	at Air Force*			Did N	lot P	lay	-					
S.30.17	7 Northern Illinois Did Not Play											
0.7.17	at UNLV*	1	0	0	0	0	0.0	0.0	0	0	0	0
0.14.17	Boise State*			Did N	lot P	lay	-					
0.21.17	Fresno State*			Did N	lot P	lay	-					
0.28.17	at Hawai'i*			Did N	lot P	lay	-					
N.4.17	at San José State*			Did N	lot P	lay	-					
N.18.17	Nevada*			Did N	lot P	lay	-					
N.24.17	New Mexico*			Did N	lot P	lay	-					
D.23.17	vs. Army West Point+			Did N	lot P	lay	-					
A.31.18	at No. 13/13 Stanfor	d		Did N	lot P	lay	-					
S.8.18	Sacramento State			Did N	lot P	lay	-					
S.15.18	No. 23/25 Arizona Sta	ite 1	0	0	1	1	0.0	0.0	0	0	0	0
Bold ind	icates season hiah. * -	Mour	ntain W	est an	ıme	+ - 2	2017 I	nckhi	ed M	artin A	rmed	l Ford

Bold indicates season high. * - Mountain West game. + - 2017 Lockheed Martin Armed Forces Bowl (Amon Carter Stadium: Fort Worth. Texas).

#95 NOBLE HALL

Defensive Tackle • Senior • 6-3 • 265 • Las Vegas, Nev. • Valley HS

- At San Diego State: Athletic, mobile defensive lineman who redshirted the 2015 campaign, adding weight and bulk to his frame ... Has 28 career starts, including 19 at defensive tackle (three in 2015, 14 in 2016 and two in 2018) and nine at defensive end (in 2017) ... Previously known as Eric Burrell, but legally changed his name to honor his father, who was shot and killed before he was born ... Suffered a dislocated wrist against Sacramento State on Sept. 8 and is out 3-to-6 weeks.
- 2018 (Senior): Is a preseason second-team all-Mountain West selection by Athlon Sports and Phil Steele Magazine ... Started the first two games at defensive tackle, but missed the third with an inury ... Has six tackles on the season, one interception and a quarterback hurry ... Ranks in a tie for ninth in the Mountain West and 42nd nationally in interceptions (1) ... Has been a team captain in one game on the season ... Had a solid opener at No. 13/13 Stanford, where he was one of the team's four captains ... Recorded three tackles and his first career interception ... The interception was returned seven yards before a Stanford player forced a fumble and recovered it ... Recorded three tackles (two solo) and a QBH in another start vs. Sacramento State, despite missing some of the game with a dislocated wrist ... For his efforts, was named to the Pro Football Focus Mountain West Team of the Week ... Missed the game against No. 23/25 Arizona State with the injury.
- 2017 (Junior): Was a preseason second-team all-Mountain West selection by Lindy's Sports, and a third-team pick by Athlon Sports and Phil Steele Magazine ... Also was listed as "SDSU's Key Player to a Successful Season" by Pete Fiutak of Campus Insiders ... Played in 12 games with nine starts at defensive end, making 39 tackles (24 solo), including 8.5 tackles for a loss of 45 yards, 3.5 sacks for 27 yards, two forced fumbles and four quarterback hurries ... Started

the opener for the 15th straight game and 18th time overall, logging four tackles (three solo) and two tackles for loss ... Tied a then career high in both tackles (4) and TFL (2.0) with his four overall stops also tying for the most on the team ... All four stops came on rushing plays ... Also added a guarterback hurry ... Was named the MW Defensive Player of the Week for his play at Arizona State, when he set career highs in every category against the Sun Devils, registering five tackles (four solo), 1.5 sacks for 13 yards, 2.5 tackles for loss for 20 yards and two forced fumbles ... The two forced fumbles were tied for the fifth most in a FBS game this season as he helped limit the high-powered ASU offense to just 44 rushing yards on 31 carries (1.4 avg.) ... The MW Defensive Player-of-the-Week award was his first career defensive honor, the first by an Aztec since Malik Smith won the weekly award on Nov. 30, 2015, the first by a SDSU defensive lineman since Jerome Long on Sept. 13, 2011 and just the third San Diego State defensive lineman to win the award in the MW era (since 1999) ... Also was named to the MW Pro Football Focus Team of the Week ... Had an 8-yard sack (and tackle for loss) in a start against No. 19/19 Stanford ... Registered a career-high-tying five tackles (two solo) in a start at Air Force ... Had three stops (one solo) in a start vs. Northern Illinois ... Recorded four tackles (two solo) with a 1-yard TFL and a QBH at UNLV in a start ... Made two tackles against Boise State in another start ... Registered four stops (one solo) with a guarterback hurry in a start against Fresno State ... Had a good game at Hawai'i in a start, coming up with three tackles (two solo), including a 6-yard sack (and tackle for loss) ... Did not play (or travel) for the first time in 2017 at San José State ... Had a solo tackle and a quarterback hurry off the bench vs. Nevada ... Had a good game off the bench vs. New Mexico, making five tackles (all solo), including a 4-yard tackle for loss ... Had two assisted stops against Army West Point off the bench in the Armed Forces Bowl.

- 2016 (Sophomore): Started all 14 games on the year ... Had 26 tackles, six tackles for loss for 27 yards, three sacks for 19 yards, a pass breakup and five quarterback hurries ... Earned his fourth career start in the opener against New Hampshire, but did not record a stat ... Started for the second straight game vs. California, making two stops with a key guarterback hurry on Bear quarterback Davis Webb on a potential game-winning drive in the fourth quarter ... Had a solo stop in a third consecutive start at Northern Illinois ... Came up with a season-high and a career-high-tying four tackles in a start at South Alabama ... Also had 1.5 tackles for loss and a 9-yard sack ... Had two stops (one solo) and a quarterback hurry in a fifth consecutive start against UNLY ... Registered three tackles (two solo), including a 1-yard tackle for loss, at Fresno State in another start ... Also added his first pass breakup of the season (second of his career) ... Had two tackles (one solo) in a start vs. San José State ... Made two stops (both assisted) with 0.5 tackles for loss for two yards in a stat at Utah State ... Had one solo tackle and a quarterback hurry in a start against Hawai'i ... Made three tackles and added a quarterback hurry in a 10th straight start at Nevada ... Came up with two tackles (one solo), including an 8-yard sack (and tackle for loss) at Wyoming ... Made a solo tackle in a 12th consecutive start vs. Colorado State ... Had an assisted tackle in a start at Wyoming in the MW Championship game ... Had a good game against Houston in the Las Vegas Bowl, making two solo stops both for a loss of five yards - and a 2-yard sack ... The two tackles for loss were a career high.
- 2015 (Freshman): Started three games on the season (first three) and played in first 11 as a redshirt freshman before missing the final three games with an injury ... Had 20 tackles with six tackles for loss, 0.5 sacks, a forced fumble, a pass breakup and four quarterback hurries ... Was the only freshman to start in the opener (defense or offense) vs. San Diego, earning the nod at defensive tackle ... Finished with two tackles (one solo), including 0.5 tackles for loss, and a guarterback hurry ... Had three assisted stops in his second straight start at California ... Made his third consecutive start vs. South Alabama, making one solo tackle, a 1-yard loss ... Had arguably the best game of his young career at Penn State off the bench, recording career bests in tackles (4) and tackles for loss (1.5) ... Played off the bench vs. Fresno State, but failed to record a stat for the first time of the season ... Had another good game at Hawai'i with three tackles, including a 1/2 sack (and tackle for loss) for four yards ... Recorded a solo tackle - a 1-yard loss - off the pine at San José State ... Had another good game against Utah State with two solo tackles, including a 1-yard loss, and the first forced fumble of his career ... Made four stops with 0.5 tackles for loss in a reserve role at Colorado State ... Recorded his first career pass breakup off the pine against Wyoming ... Was held off the stat sheet off the bench at UNLY ... Did not play for the first time of his career vs. Nevada, nursing an injury ... Also did not play vs. Air Force in the MW Championship or against Cincinnati in the Hawai'i
- 2014 (Redshirt): Redshirted his first season on The Mesa, where he was named the SDSU Defensive Scout Team Player of the Year.
- High School: A three-year letterwinner and a three-time team captain at Valley High School in Las Vegas, Nev. ... An all-city team selection ... Recorded 64 total tackles, four sacks and an interception returned for a touchdown as a junior ... Previously known as Eric Burrell, but legally

- changed his name to honor his father, who was shot and killed before he was born ... Also earned three letters in basketball ... Received three stars from ESPN and 247sports.com, and two stars from Rivals and Scouts ... Got a grade of 81 at tight end by 247 sports and a 74 by
- Personal: Noble Hall was born June 7, 1996, in Las Vegas, Nev. ... Son of Tynesha Chism ... Chose SDSU over other offers from Army West Point, Idaho and Northern Arizona ... Is majoring in interdisciplinary studies.

N. Hall's Career Statistics

Season	GP	GS	UA	Α	TT	TFL	Sk	Int.	PBU	FF	FR
2015	11	3	8	12	20	6.0	0.5	0	1	1	0
2016	14	14	12	14	26	6.0	3.0	0	1	0	0
2017	12	9	24	15	39	8.5	3.5	0	0	2	0
2018	2	2	2	4	6	0.0	0.0	1_	0	0	0
Career	39	28	46	45	91	20.5	7.0	1	1	3	0

Career Highs: Tackles: 5 vs. New Mexico (11/24/17), at Air Force (9/23/17), at Arizona State (9/9/17); Tackles For Loss: 2.5 at Arizona State (9/9/17); Sacks: 1.5 at Arizona State (9/9/17); Interceptions: 1 at No. 13/13 Stanford (8/31/18); Pass Breakups: 1 at Fresno State (10/14/16), vs. Wyoming (11/14/15); Forced Fumbles: 2 at Arizona State (9/9/17).

2018 Highs: Tackles: 3 vs. Sacramento State (9/8/18), at No. 13/13 Stanford (8/31/18); Interceptions: 1 at No. 13/13 Stanford (8/31/18).

N. Hall's Career Game-by-Game

III IIIII	J Cui CCi Ouilic	<i>D</i> , 0	aiiic									
Date	Opponent	GP	GS	UA	A	TT	TFL	Sk.	Int.	PBU	FF	FR
S.5.15	San Diego	1	1	1	1	2	0.5	0.0	0	0	0	0
S.12.15	at California	1	1	0	3	3	0.0	0.0	0	0	0	0
S.19.15	South Alabama	1	1	1	0	1	1.0	0.0	0	0	0	0
S.26.15	at Penn State	1	0	2	2	4	1.5	0.0	0	0	0	0
0.3.15	Fresno State*	1	0	0	0	0	0.0	0.0	0	0	0	0
0.10.15	at Hawai'i*	1	0	1	2	3	0.5	0.5	0	0	0	0
0.17.15	at San José State*	1	0	1	0	1	1.0	0.0	0	0	0	0
0.23.15	Utah State*	1	0	2	0	2	1.0	0.0	0	0	1	0
0.31.15	at Colorado State*	1	0	0	4	4	0.5	0.0	0	0	0	0
N.14.15	Wyoming*	1	0	0	0	0	0.0	0.0	- 1	0	0	0
N.21.15	at UNLV*	1	0	0	0	0	0.0	0.0	0	0	0	0
N.28.15	Nevada*			- Did N	ot P	lay -	Injured					
D.5.15	Air Force``			- Did N	ot P	lay -	Injured					
D.24.15	vs. Cincinnati%			- Did N	ot P	lay -	Injured					
S.3.16	New Hampshire	1	1	0	0	0	0.0	0.0	0	0	0	0
S.10.16	California	1	1	0	2	2	0.0	0.0	0	0	0	0
S.17.16	at Northern Illinois	1	1	1	0	1	0.0	0.0	0	0	0	0
0.1.16	at South Alabama	1	1	1	3	4	1.5	1.0	0	0	0	0
0.8.16	UNLV*	1	1	1	1	2	0.0	0.0	0	0	0	0
0.14.16	at Fresno State*	1	1	2	1	3	0.0	0.0	0	1	0	0
0.21.16	San José State*	1	1	1	1	2	0.0	0.0	0	0	0	0
	at Utah State*	1	1	0	2	2	0.5	0.0	0	0	0	0
N.5.16	Hawai'i*	1	1	1	0	1	0.0	0.0	0	0	0	0
N.12.16	at Nevada*	1	1	1	2	3	0.0	0.0	0	0	0	0
N.19.16	at Wyoming*	1	1	1	1	2	1.0	1.0	0	0	0	0
N.26.16	Colorado State*	1	1	1	0	1	0.0	0.0	0	0	0	0
D.3.16	at Wyoming@	1	1	0	1	1	0.0	0.0	0	0	0	0
D.17.16	vs. Houston^	1	1	2	0	2	2.0	1.0	0	0	0	0
S.2.17	UC Davis	1	1	3	1	4	2.0	0.0	0	0	0	0
S.9.17	at Arizona State	1	1	4	1	5	2.5	1.5	0	0	2	0
S.16.17	No. 19/19 Stanford	1	1	1	0	1	1.0	1.0	0	0	0	0
S.23.17	at Air Force*	1	1	2	3	5	0.0	0.0	0	0	0	0
S.30.17	Northern Illinois	1	1	1	2	3	0.0	0.0	0	0	0	0
0.7.17	at UNLV*	1	1	2	2	4	1.0	0.0	0	0	0	0
0.14.17	Boise State*	1	1	2	0	2	0.0	0.0	0	0	0	0
0.21.17	Fresno State*	1	1	1	3	4	0.0	0.0	0	0	0	0
0.28.17	at Hawai'i*	1	1	2	1	3	1.0	1.0	0	0	0	0
N.4.17	at San José State*			- Did N	ot P	lay	-					
N.18.17	Nevada*	1	0	1	0	1	0.0	0.0	0	0	0	0
N.24.17	New Mexico*	1	0	5	0	5	1.0	0.0	0	0	0	0

SAN DIEGO STATE GAME NOTES / vs. Eastern Michigan / Sept. 22, 2018

D.23.17	vs. Army West Point+	1	0	0	2	2	0.0	0.0	0	0	0	0
A.31.18	at No. 13/13 Stanford	1	1	0	3	3	0.0	0.0	1	0	0	0
S.8.18	Sacramento State	1	1	2	1	3	0.0	0.0	0	0	0	0
	/		m - 1	-1								

S.15.18 No. 23/25 Arizona State --- Did Not Play - Injured ---

Bold indicates season high. * - Mountain West game. `` - 2015 Sports Authority Mountain West Championship (Qualcomm Stadium; San Diego, Calif.). % - 2015 Hawai'i Bowl (Aloha Stadium; Honolulu, Hawaii). @ - 2016 Mountain West Championship (War Memorial Stadium; Laramie, Wyo.). ^ - 2016 Las Vegas Bowl (Sam Boyd Stadium; Las Vegas, Nev.). + - 2017 Lockheed Martin Armed Forces Bowl (Amon Carter Stadium; Fort Worth, Texas).

#32 TAYLER HAWKINS

Safety • Sophomore • 6-1 • 200 • Palm Springs, Calif. • Palm Springs HS

- At San Diego State: Young, athletic safety who saw action last year at cornerback after redshirting in 2016 ... Was third on the depth chart at right cornerback heading into 2017, but worked himself up to the backup to senior Kameron Kelly at one of the two cornerback spots ... Is slated to back up Trenton Thompson at one of the two Warrior spots heading into the weekend.
- 2018 (Sophomore): Has played in the team's three games this year, starting one time ...
 Has eight tackles (six solo) and a pass breakup ... Leads the Aztecs with three tackles on special
 teams and two stops on the punt return unit ... Played the opener at No. 13/13 Stanford, making two solo tackles on Aztec punts ... Had a solo stop and a pass breakup on defense against
 Sacramento State ... Earned his first career start vs. No. 23/25 Arizona State, making a career-high five tackles (three solo).
- 2017 (Freshman): Played in 10 of the team's 13 games, including the final 10, mainly on special teams ... Had five tackles (three solo) ... Did not play the first three games of the season because of a knee injury, missing games vs. UC Davis, at Arizona State and against No. 19/19 Stanford ... Made a solo stop at Air Force on special teams on his first career game ... Added another solo tackle vs. Northern Illinois ... Had an assisted tackle at UNLV ... Did not make a stat in special teams play vs. Boise State, against Fresno State, at Hawai'i and at San José State ... Had career-high two stops vs. Nevada ... Did not record a stat vs. New Mexico or against Army West Point in the Armed Forces Bowl.
- 2016 (Redshirt): Redshirted his first season at San Diego State.
- High School: Was a four-year letterwinner at Palm Springs High School in Palm Springs, Calif., with fellow Aztec defensive back Trenton Thompson ... Led the Indians to a 24-3 (.889) record, including a 11-1 (.917) mark in league play, over the last two years ... Helped the 2015 squad capture a CIF Championship ... Caught 94 passes for 1,915 yards (20.4 avg.) and 25 touchdowns over his final two years (according to MaxPreps), as well as 196 rushing yards and three more scores on 27 carries (7.3 avg.) ... Over his final three years on defense (2013-15), totaled 133 tackles (96 solo), nine interceptions, 14 pass deflections, a forced fumble and two fumble recoveries ... Also punted 26 times for 962 yards (37.0 avg.) as a senior in 2015 ... Was a three-time first-team all-league selection and a two-time first-team all-CIF pick ... A three-star recruit by Rivals and 247sports as an "athlete" and a three-star recruit by Scout and ESPN as a cornerback ... Ranked as the 11th-best cornerback in California by Scout and the 12th best on the West Coast ... Received a grade of 85 by 247sports and a mark of 70 by ESPN ... Was also on the track and field team at PSHS.
- Personal: Tayler Colby Hawkins was born Dec. 27, 1997, in Palm Springs, Calif. ... Son of Kevin Hawkins and LaWanda Roy ... Picked the Aztecs over Arizona State, Colorado, Colorado State, Fresno State, Nevada, San José State, UNLV, Washington, Washington State and Wyoming ... Is majoring in social science.

T. Hawkins' Career Statistics

Season	GP	GS	UA	Α	TT	TFL	Sk	Int.	PBU	FF	FR
2017	10	0	3	2	5	0.0	0.0	0	0	0	0
2018	3	1	6	2	8	0.0	0.0	0	1	0	0
Career	13	1	9	4	13	0.0	0.0	0	1	0	0

Career/2018 Highs: <u>Tackles</u>: 5 vs. No. 23/25 Arizona State (9/15/18); <u>Pass Breakups</u>: 1 vs. Sacramento State (9/8/18).

T. Hawkins' Career Game-by-Game

Date	Opponent	GP	GS	UA	A	TT	TFL	Sk.	Int.	PBU	FF	FR
S.2.17	UC Davis			- Did N	ot P	lay						
S.9.17	at Arizona State			- Did N	ot P	lay						
S.16.17	No. 19/19 Stanford			- Did N	ot P	lay						

S.23.17	at Air Force*	1	0	1	0	1	0.0	0.0	0	0	0	0	
S.30.17	Northern Illinois	1	0	1	0	1	0.0	0.0	0	0	0	0	
0.7.17	at UNLV*	1	0	0	1	1	0.0	0.0	0	0	0	0	
0.14.17	Boise State*	1	0	0	0	0	0.0	0.0	0	0	0	0	
0.21.17	Fresno State*	1	0	0	0	0	0.0	0.0	0	0	0	0	
0.28.17	at Hawai'i*	1	0	0	0	0	0.0	0.0	0	0	0	0	
N.4.17	at San José State*	1	0	0	0	0	0.0	0.0	0	0	0	0	
N.18.17	Nevada*	1	0	1	1	2	0.0	0.0	0	0	0	0	
N.24.17	New Mexico*	1	0	0	0	0	0.0	0.0	0	0	0	0	
D.23.17	vs. Army West Point+	1	0	0	0	0	0.0	0.0	0	0	0	0	
A.31.18	at No. 13/13 Stanford	1	1	2	0	2	0.0	0.0	0	0	0	0	
S.8.18	Sacramento State	1	1	1	0	1	0.0	0.0	0	1	0	0	
<u>S.15.18</u>	No. 23/25 Arizona State	1	1	3	2	5	0.0	0.0	0	0	0	0	
5 II . I									1			_	

Bold indicates season high. * - Mountain West game. + - 2017 Lockheed Martin Armed Forces Bowl (Amon Carter Stadium; Fort Worth, Texas).

#59 BRANDON HEICKLEN

(HIKE-len)

Punter ● Junior ● 6-0 ● 180 ● Tarzana, Calif. ● Boise State

- At San Diego State: Joined the Aztecs in the fall of 2017, immediately assuming punting
 duties ... An accurate punter who continues to work on his leg power ... Is able to punt in both
 the traditional style and Aussie style ... Also is the team's holder on PAT and field goal attempts.
- 2018 (Junior): Has been the team's punter and holder in the three games this season ... Has punted 14 times for 567 yards, averaging 40.5 yards per boot with a net average of 37.1 ... Has a long of 52 yards ... Six of his 14 punts have landed inside the 20-yard line, including four inside the 10 and two inside the 5 ... Three of his punts has been fair caught ... Ranks eighth in the Mountain West in punt average (40.5) ... Had a solid opener at No. 13/13 Stanford, punting six times for 257 yards (career-best 42.8 avg.) with a net average of 38.2 ... Had a career-long punt of 52, which ended up landing on the 1-yard line, and a 50-yarder ... Had another solid outing against Sacramento State in the home opener, punting three times for 92 yards (30.3 avg.) with two inside the 20-yard line, including one on the 13 and one on the 4 ... Two of his three punts were from Sac State's 40 (ended on the 13) and the 35 (eneded on the 4) ... Also made a great catch and hold on a quick snap for John Baron's career-long 52-yard field goal in the second quarter ... Had another good game against No. 23/25 Arizona State, punting five times for 216 yards (43.6 avg.) with a long of 52 yards and three inside the 20-yard line, including two inside the 10.
- 2017 (Sophomore): Punted 59 times on the season for 2,258 yards (38.3 avg.) ... Eighteen of his 59 punts landed inside the 20-yard line, including eight inside the 10, and 27 were fair caught ... Had a long of 51 yards ... Posted a net average of 34.5 ... Punted for the first time at the Division I level in the opener against UC Davis, punting three times for 111 yards (37.0 avg.) ... Two of his three punts landed inside the 20-yard line, including one on the 5 ... Two of his three punts were fair caught with the other going for a 0-yard return ... Had three touchbacks ... Punted four times for 153 yards (38.2 avg.) with a long of 43 at Arizona State ... Finished with a net average of 37.5 as only one of his four attempts were returned for just three yards ... Two of his punts ended up inside the 20, including one at the 6 ... Punted five times for 192 yards (38.4 avg.) against No. 19/19 Stanford with a long boot of 49 yards ... Punted five times in stormy conditions at Air Force for 193 yards (38.6 avg.) with a career long of 51 yards ... Ended up with a touchback and one of his attempts was blocked (goes down as a "team" punt, which was returned to the Falcon 4-yard line, leading to a touchdown) ... Punted a career-high 10 times for 399 yards (39.9 avg.) vs. Northern Illinois ... The 39.9 average was a then career best, as was his three punts inside the 20-yard line and seven fair catches ... Posted a long of 49 yards ... Also was the team's holder for most of the game after Mikah Holder (also a wide receiver) was ejected for the game for a targeting call ... Punted three times for 115 yards (38.3 avg.) with two touchbacks and a long of 41 yards at UNLV ... Booted seven times for 248 yards (35.4 avg.) against Boise State with a long of 42 yards ... Two of his seven punts landed inside the 10-yard line ... Was called upon to punt six times for 255 yards (42.5 avg.) against Fresno State, landing two inside the 20, including one on the 11 and another on the 9 ... The 42.5 punt average was a career high, as was his 40.2 net average ... Posted a long of 50 yards (his second 50-yard punt of the season) ... Punted five times at Hawai'i for 171 yards (34.2 avg.) with three inside the 20 and a long of 42 yards ... Ended up with a net average of 34.8 as the one return was a loss of three yards ... Did not punt at San José State, marking the first time an Aztec has not punted in a game since 2010 and just the third time since 1996 ... Punted four times for 146 yards (36.5 avg.) with a long of 40 yards against Nevada ... Three of his four punts landed inside the 20-yard line and none of the four punts were returned ...

Punted five times for 208 yards (41.6 avg.) with a long of 50 yards vs. New Mexico ... Net average of 41.6 was a career high ... One his punts landed inside the 20 (on the 6) and four of the five were fair caught ... Made his first bowl appearance against Army West Point in the Armed Forces Bowl, punting twice for 37 yards (33.5 avg.) with a long of 34 yards.

- At Boise State (Spring 2017): Practiced with the Broncos during the spring campaign, but transferred to SDSU in time for fall camp.
- At Santa Monica College (2015-16): Redshirted the 2016 season at Santa Monica College
 ... In 2015 averaged 43.8 yards over 37 punts with a long of 62 yards ... Had 16 of his punts
 land inside the 20-yard line with only three touchbacks.
- High School: Lettered at El Camino Real High School ... Was a two-time all-West Valley League first-team selection (2013-14) ... Also was an all-city first-team pick in 2014 ... Averaged 47.3 yards with a long of 67 as a senior in 2014 ... As a junior, punted 29 times, averaging 42.9 yards per punt ... Averaged 41.2 yards per punt as a sophomore.
- Personal: Brandon Matthew Heicklen was born July 8, 1997, in Santa Monica, Calif. ... Son
 of Michael and Claire Heicklen ... Is majoring in business administration.

Heicklen's Career Statistics

Season	GP	GS	No.	Yds.	Avg.	Net	TB	FC	120	50 +	Lg.
2017	13	13	59	2,258	38.3	34.5	3	27	18	3	51
2018	3	3	14	567	40.5	37.1	0	3	6	4	52
Career	16	16	73	2.825	38.7	35.0	3	30	24	7	52

Career Highs: Punts: 10 vs. Northern Illinois (9/30/17); Yards: 399 vs. Northern Illinois (9/30/17); Avg. (min. 2 attempts): 43.6 (5-for-218) vs. No. 23/25 Arizona State (9/15/18); Net Avg. (min. 2 attempts): 41.6 vs. New Mexico (11/24/17); Punt Long: 52 vs. No. 23/25 Arizona State (9/15/18), at No. 13/13 Stanford (8/31/18); Fair Caught: 7 vs. Northern Illinois (9/30/17); Inside 20: 3, four times.

2018 Highs: Punts: 6 at No. 13/13 Stanford (8/31/18); <u>Yards:</u> 257 at No. 13/13 Stanford (8/31/18); <u>Avg. (min. 2 attempts)</u>: 43.6 (5-for-218) vs. No. 23/25 Arizona State (9/15/18); <u>Net Avg. (min. 2 attempts)</u>: 39.6 vs. No. 23/25 Arizona State (9/15/18); <u>Punt Long</u>: 52 vs. No. 23/25 Arizona State (9/15/18), at No. 13/13 Stanford (8/31/18); <u>Fair Caught</u>: 2 vs. No. 23/25 Arizona State (9/15/18); <u>Inside 20</u>: 3 vs. No. 23/25 Arizona State (9/15/18)

Heicklen's Career Game-by-Game

Date	Opponent	ĠΡ	GS	No.	Yds.	Avg.	Net	TB	FC	120	Lg
S.2.17	UC Davis	1	*	3	111	37.0	37.0	0	2	2	38
S.9.17	at Arizona State	1	*	4	153	38.2	37.5	0	1	2	43
S.16.17	No. 19/19 Stanford	1	*	5	192	38.4	33.4	0	0	0	49
S.23.17	at Air Force*	1	*	5	193	38.6	33.6	1	0	0	51
S.30.17	Northern Illinois	1	*	10	399	39.9	36.7	0	7	3	49
0.7.17	at UNLV*	1	*	3	115	38.3	25.7	2	0	0	41
0.14.17	Boise State*	1	*	7	248	35.4	27.3	0	2	2	42
0.21.17	Fresno State*	1	*	6	255	42.5	40.2	0	4	2	50
0.28.17	at Hawai'i*	1	*	5	171	34.2	34.8	0	3	3	42
N.4.17	at San José State*	1	*	0	0	0.0	0.0	0	0	0	0
N.18.17	Nevada*	1	*	4	146	36.5	36.5	0	3	3	40
N.24.17	New Mexico*	1	*	5	208	41.6	41.6	0	4	1	50
D.23.17	vs. Army West Point+	- 1	*	2	67	33.5	33.5	0	1	0	34
A.31.18	at No. 13/13 Stanfor		*	6	257	42.8	38.2	0	1	1	52
S.8.18	Sacramento State	1	*	3	92	30.7	30.7	0	0	2	34
S.15.18	No. 23/25 Arizona Sta	ate 1	*	5	218	43.6	39.6	0	2	3	52

#47 KAELIN HIMPHILL

Linebacker • Sophomore • 6-2 • 125 • Hillsboro, Ore. • Liberty HS

- At San Diego State: Hard-hitting linebacker who will look to compete for playing time after seeing action in one game last season ... Enters 2018 as the backup to Kyahava Tezino at middle linebacker.
- 2018 (Sophomore): Has played in two of the team's three games on special teams, but has
 yet to record a stat ... Did not play the opener at No. 13/13 Stanford ... Saw statless time on
 special teams against Sacramento State and againt vs. No. 23/25 Arizona State.
- 2017 (Freshman): Played in one game on the season, making an assisted tackle on special teams ... Did not play the first nine games of the season ... Made his collegiate debut on the kickoff unit at San Jose State, making an assisted tackle ... Did not play the final three games of the season.

- 2016 (Redshirt): Redshirted his true freshman season.
- High School: Picked up three letters and played four years at Liberty High School in Hillsboro, Ore. ... Led the Falcons to a 19-3 (.864) record over his final two years, including a 15-1 (.938) mark in league play ... Helped LHS to a 10-1 record and perfect 8-0 conference record as a senior and a 9-2 mark (7-1 league) as a junior ... Was named the Northwest Oregon Conference defensive player of the year as a senior after recording 59 tackles (3.0 TFL), an interception, three fumble recoveries and three defensive scores (according to the Hillsboro Tribune) ... Was a two-time first-team all-state and two-time all-league pick ... Also a Polynesian All-American ... A three-star recruit by Rivals, Scout and 247sports ... Ranked as the top inside linebacker in the state of Oregon and the 13th best in the nation ... Also wrestled and was on the track and field team at Liberty HS.
- Personal: Kaelin Malosi Charles Himphill was born Jan. 9, 1998, in Hillsboro, Ore. ... Son of Eric Himphill and Michelle Burton ... Chose the Aztecs over numerous offers, including Arizona, Oregon State, Utah, Utah State, West Virginia, Army, Boise State, Eastern Washington, Fresno State, Hawai'i, Montana, Portland State and UC Davis ... Is majoring in interdisciplinary studies.

Himphill's Career Statistics

Season	GP	GS	UA	A	TT	TFL	Sk	Int.	PBU	FF	FR
2017	1	0	0	1	1	0.0	0.0	0	0	0	0
2018	2	0	0	0	0	0.0	0.0	0	0	0	0
Career	2	0	0	1	1	0.0	0.0	0	0	0	0

Career Highs: <u>Tackles</u>: 1 at San Jose State (11/4/17). 2018 Highs:

Himphill's Career Game-by-Game

Date	Opponent	GP	GS	UA	Α	TT	TFL	Sk.	Int.	PBU	FF	FR
N.4.17	at San José State*	1	0	0	1	1	0.0	0.0	0	0	0	0
A.31.18	at No. 13/13 Stanfo	rd		- Did N	ot P	lay	-					
S.8.18	Saramento State	1	0	0	0	0	0.0	0.0	0	0	0	0
S.15.18	No. 23/25 Arizona St	ate 1	0	0	0	0	0.0	0.0	0	0	0	0
Bold indi	cates season high. * -	Mount	ain We	est gan	1e.							

#82 PARKER HOUSTON

Tight End • Junior • 6-3 • 250 • Sparks, Nev. • Edward C. Reed HS

- At San Diego State: Physical tight end with a good football IQ ... Excellent blocker who plays
 bigger than his 6-3 frame ... Was on the two-deep most of his true freshman year in 2016 behind second-team all-conference pick David Wells, but did start four times and seven times in
 2017 ... Also has handled short snapping duties on PATs and field goals ... Is slated to start at
 tight end this week vs. Eastern Michigan ... Has the most starts (14) out of any Aztec running
 back, wide receiver or tight end.
- 2018 (Junior): Has started the team's three games at tight end ... Has three catches for 34 yards (11.3 avg.) with a long of 15 yards ... Also has a 2-point conversion catch from Ryan Agnew ... Started the opener at No. 13/13 Stanford and made an 8-yard catch ... Also started against Sacramento State, making a 15-yard catch and recording a catch on a 2-point conversion, which put SDSU up, 21-14, late in the fourth quarter ... Made a catch for a third straight game against No. 23/25 Arizona State in another start, which went for 11 yards.
- 2017 (Sophomore): Had six catches for 56 yards (9.3 avg.) with a long of 23 yards in seven starts and 13 games played on the season ... Earned the start at tight end in the opener vs. UC Davis with David Wells unable to go with an injury ... Had a career-long 23-yard catch ... Also started at Arizona State without finding the stat sheet ... Played off the bench vs. No. 19/19 Stanford without finding the stat sheet ... Started again at Air Force and vs. Northern Illinois, but did not record a stat ... Played statless time at UNLV off the bench ... Made an 11-yard reception off the bench against Boise State ... Followed that up with a 7-yard catch against Fresno State in a reserve role ... Had a catch for a third straight game at Hawai'i off the bench, but it went for a 2-yard loss ... Earned his fifth start of the season at San José State, but did not register a stat ... Tied a career high with two catches for 17 yards (8.5 avg.) with a long of 11 yards in a start vs. Nevada ... Played statless time off the bench vs. New Mexico ... Earned the start against Army West Point in the Armed Forces Bowl, but didn't find the stat sheet.
- 2016 (True Freshman): Was one of two players to be named the team's outstanding freshman ... Played in each of his final 10 games with four starts, making five catches for 32 yards (6.4 avg.) and a touchdown with a long of 14 yards, while handling short snapping duties on PATs and field goals ... Did not play in the opener vs. New Hampshire or the following week

against California ... Did not see any action at Northern Illinois or at South Alabama, but was on the travel squad ... Logged his first career collegiate snaps against UNLY, mainly on special teams, but a little in offensive situations ... Was the team's short snapper on PATs and field goals as well ... Earned his first career start at tight end at Fresno State, making his first career catch - a 14-yarder ... Played again off the bench against San José State without finding the stat sheet ... Had a 5-yard grab in his second career start at Utah State ... Made another start vs. Hawai'i, but did not record a stat ... Came off the bench in front of his hometown crowd at Nevada, but did not find the stat sheet ... Had a career-high two catches for eight yards (4.0 avg.) at Wyoming, including a 3-yard touchdown ... The touchdown was the first of his career and came with no time left in the first half, giving SDSU a 17-10 lead ... Played off the bench vs. Colorado State, but did not find the stat sheet ... Earned his fourth start of the season in the MW Championship game at Wyoming, but did not record a stat ... Had a 5-yard grab in a reserve role vs. Houston in the Las Vegas Bowl.

- High School: A two-year letterwinner at Edward C. Reed High School in Sparks, Nev. ... Led the Raiders to a 24-5 (.828) record over his two seasons, including a 9-1 (.900) mark in league play ... Helped the Raiders capture a regional championship in 2015 (13-1, 5-0 league) and finish with their first regular season undefeated team since 1983 ... Caught 42 passes for 377 yards and six touchdowns as a senior and 40 catches for 525 yards and 10 touchdowns as a junior ... Added 20 tackles on defense as a senior ... Was a two-time first-team all-league and all-region selection ... Also was a two-time all-state pick, including one first-team nod ... A three-star recruit by Rivals and Scout, and a two-star pick by 247sports ... Rivals and Scout ranks him as the No. 2 tight end in the state of Nevada ... Received a grade of 79 by Scout ... Also played basketball and baseball at Reed HS.
- Personal: Parker Houston was born Dec. 6, 1997, in Reno, Nev. ... Also received offers from Idaho, Nevada and Toledo in the recruiting process ... Is majoring in criminal justice.

Houston's Career Statistics

Season	GP	GS	Rec.	Yds.	Avg.	Long	TD	
2016	10	4	5	32	6.4	14	1	
2017	13	7	6	56	9.3	23	0	
2018	3	3	3	34	11.3	15	0	
Career	26	14	14	122	8.7	23	1	

Career Highs: Receptions: 2 vs. Nevada (11/18/17), at Wyoming (11/19/16); Receiving Yards: 23 vs. UC Davis (9/2/17); Receiving Touchdowns: 1 at Wyoming (11/19/16); Long Reception: 23 vs. UC Davis (9/2/17).

2018 Highs: Receptions: 1 vs. No. 23/25 Arizona State (9/15/18), vs. Sacramento State (9/8/18), at No. 13/13 Stanford (8/31/18); Receiving Yards: 15 vs. Sacramento State (9/8/18); Long Reception: 15 vs. Sacramento State (9/8/18).

Houston's Career Game-by-Game

K۵	CPI		ıc
I/C	LCI	VII	U

Date	Opponent	GP	GS	No.	Yds.	Avg.	Lg.	TD	TD Lengths
S.3.16	New Hampshire			- Did N	ot Play		•		-
S.10.16	California			- Did N	ot Play				
S.17.16	at Northern Illinois			- Did N	ot Play				
0.1.16	at South Alabama			- Did N	ot Play				
0.8.16	UNLV*	1	0	0	0	0.0	0	0	
0.14.16	at Fresno State*	1	1	1	14	14.0	14	0	
0.21.16	San José State*	1	0	0	0	0.0	0	0	
0.28.16	at Utah State*	1	1	1	5	5.0	5	0	
N.5.16	Hawai'i*	1	1	0	0	0.0	0	0	
N.12.16	at Nevada*	1	0	0	0	0.0	0	0	
N.19.16	at Wyoming*	1	0	2	8	4.0	5	1	3
N.26.16	Colorado State*	1	0	0	0	0.0	0	0	
D.3.16	at Wyoming@	1	1	0	0	0.0	0	0	
D.17.16	vs. Houston^	1	0	1	5	5.0	5	0	
S.2.17	UC Davis	1	1	1	23	23.0	23	0	
S.9.17	at Arizona State	1	1	0	0	0.0	0	0	
S.16.17	No. 19/19 Stanford	1	0	0	0	0.0	0	0	
S.23.17	at Air Force*	1	1	0	0	0.0	0	0	
S.30.17	Northern Illinois	1	1	0	0	0.0	0	0	
0.7.17	at UNLV*	1	0	0	0	0.0	0	0	
0.14.17	Boise State*	1	0	1	11	11.0	11	0	

0.21.17	Fresno State*	1	0	1	7	7.0	7	0	
0.28.17	at Hawai'i*	1	0	1	-2	-2.0	-2	0	
N.4.17	at San José State*	1	1	0	0	0.0	0	0	
N.18.17	Nevada*	1	1	2	17	8.5	11	0	
N.24.17	New Mexico*	1	0	0	0	0.0	0	0	
D.23.17	vs. Army West Point+	1	1	0	0	0.0	0	0	
A.31.18	at No. 13/13 Stanford	1	1	1	8	8.0	8	0	
S.8.18	Sacramento State	1	1	1	15	15.0	15	0	
S.15.18	No. 23/25 Arizona State	1	1	1	11	11.0	11	0	

Bold indicates season high. * - Mountain West game. @ - 2016 Mountain West Championship (War Memorial Stadium; Laramie, Wyo.). ^ - 2016 Las Vegas Bowl (Sam Boyd Stadium; Las Vegas, Nev.). + - 2017 Lockheed Martin Armed Forces Bowl (Amon Carter Stadium; Fort Worth, Texas).

#60 KEITH ISMAEL

(IZ-male)

RG/C • So. • 6-3 • 310 • Oakland, Calif. • Sacred Heart Cathedral Prep

- At San Diego State: Big, athletic offensive lineman with excellent technique ... Has a ton of
 potential ... Was slated to start at left guard as a redshirt freshman heading into the 2017 fall
 camp, but moved to center and eventually right guard ... Is expected to start at right guard
 this week against Eastern Michigan.
- 2018 (Senior): Is a preseason first-team all-Mountain West selection by the Mountain West media, Athlon Sports, Phil Steele Magazine and Street & Smith's ... Has started the team's three games, including two at center and one at right guard ... Started the opener at No. 13/13 Stanford at right guard, his 14th straight start ... Was named to the Pro Football Focus Mountain West Team of the Week for the Stanford game ... Started at center against Sacramento State and against No. 23/25 Arizona State.
- 2017 (Freshman): Earned second-team all-Mountain West accolades from the league's coaches and media ... Also was a third-team all-MW pick by Phil Steele Magazine ... Earned the Co-Outstanding Freshman Award (with Tariq Thompson) ... Started the team's 13 games, including the eight at center and five at right guard ... Played the most snaps (829) on either side of the ball, according to Pro Football Focus ... Logged his first career start in his first career game played at center in the opener against UC Davis ... Also started at center at Arizona State, again vs. No. 19/19 Stanford, at Air Force in the Mountain West opener, vs. Northern Illinois and against Boise State ... Started for the first time of his career at right guard against Fresno State with senior Antonio Rosales not healthy enough to play ... Also started at right guard at Hawai'i, at San José State, vs. Nevada and against New Mexico ... Moved back to center for the Armed Forces Bowl against Army West Point.
- 2016 (Redshirt): Redshirted his first season with the Aztecs, but was on the two-deep and traveled the entire year as a true freshman.
- High School: Earned two letters at Sacred Heart Cathedral Prep in San Francisco ... Was a
 first-team all-league pick ... Also was a second-team all-metro honoree ... Named the team's
 offensive lineman MVP ... A two-star recruit by both Rivals and Scout ... Also played lacrosse at
 SHCP.
- Personal: Keith Edward Ismael was born July 25, 1998, in San Francisco ... Son of George Ismael and Johanna Woodby ... Picked San Diego State over offers from Air Force, Army, Colorado State, Eastern Washington, Hawai'i, Montana, San José State, UC Davis and Utah State ... Is majoring in international security and conflict resolution.

Ismael's Career Statistics

Season	GP	GS
2017	13	13
2018	3	3
Career	16	16

Ismael's Career Game-by-Game

Date	Opponent	GP	GS/POS	
S.2.17	UC Davis	1	C	
S.9.17	at Arizona State	1	C	
S.16.17	No. 19/19 Stanford	1	C	
S.23.17	at Air Force*	1	C	
S.30.17	Northern Illinois	1	C	
0.7.17	at UNLV*	1	C	
0 14 17	Roise State*	1	(

SAN DIEGO STATE GAME NOTES / vs. Eastern Michigan / Sept. 22, 2018

0.21.17	Fresno State*	1	RG
0.28.17	at Hawai'i*	1	RG
N.4.17	at San José State*	1	RG
N.18.17	Nevada*	1	RG
N.24.17	New Mexico*	1	RG
D.23.17	vs. Army West Point+	1	C
A.31.18	at No. 13/13 Stanford	1	RG
S.8.18	Sacramento State	1	C
S.15.18	No. 23/25 Arizona State	1	C

* - Mountain West game. + - 2017 Lockheed Martin Armed Forces Bowl (Amon Carter Stadium; Fort Worth, Texas).

#22 CHASE JASMIN

Running Back • Sophomore • 5-11 • 195 • Agoura Hills, Calif. • Westlake HS

- At San Diego State: Speedy, evasive running back ... Will be expected to log big carries this
 year as the backup to all-Mountain West candidate Juwan Washington ... Also sees time on the
 special teams units, where he is set to return kicks with Washington this year.
- 2018 (Sophomore): Has played in three games as the backup ... Has rushed 27 times for 139 yards (5.1 avg.) and a touchdown with a long of 20 yards ... Played in the opener at No. 13/13 Stanford, rushing six times for 25 yards (4.2 avg.) ... Carried twice for two yards (1.0 avg.) vs. Sacramento State ... Had a huge game against No. 23/25 Arizona State, rushing for a career-high 112 yards and a touchdown on a career-best 19 carries ... Became the 77th different 100-yard rusher in program history ... Coupled with Juwan Washington, became the 20th different combination in program history to record a 100-yard rushing game in the same game (29th occasion overall) ... His 112 all-purpose yards were also a career high ... Scored his first touchdown of the season and third of his career.
- 2017 (Freshman): Played in the team's 13 games, rushing 33 times for 137 yards (4.2) avg.) with two touchdowns ... Also had four tackles (two solo) on special teams ... Played in his first career game against UC Davis in the opener, carrying the ball four times for two yards (0.5 avg.) with a long of two ... Also saw time on multiple special teams units ... Logged statless time on special teams at Arizona State and again vs. No. 19/19 Stanford ... Recorded his first career tackle (an assisted one) at Air Force on special teams ... Logged snaps on special teams vs. Northern Illinois ... Had a good game at UNLY, carrying five times for 29 yards (5.8 avg.) with an 8-yard touchdown ... The touchdown was the first of his career ... Also added an assisted stop on special teams ... Made an assisted tackle against Boise State in special teams ... Carried the ball one time late against Fresno State, but it went down as a 1-yard loss ... Rushed six times for 17 yards (2.8 avg.) at Hawai'i late in the game with a long of six yards ... Rushed a career-high 14 times for a career-best 82 yards and a touchdown in his most playing time of his career at San José State ... Scored his second rushing touchdown of the season (and his career) on a 9-yard carry in the third quarter ... Had three rushes for eight yards (2.7 avg.) with a long of seven yards ... Did not record a stat in special teams time vs. New Mexico ... Made a special teams solo tackle against Army West Point in the Armed Forces Bowl.
- 2016 (Redshirt): Utilized his redshirt season.
- High School: Earned three letters at Westlake High School in Westlake Village, Calif. ... Rushed for 2,808 yards and 24 touchdowns over his three-year career on 378 attempts (7.4 avg.), breaking 100 yards on 12 occasions (according to MaxPreps) ... Added 30 career receptions for 315 yards (10.5 avg.) and another score ... Ran for 979 yards and 11 touchdowns on 149 carries (6.6 avg.) as a senior with five 100-yard rushing games ... Also caught 14 passes for 198 yards (14.1 avg.) ... Rushed for 1,413 yards and 13 touchdowns on 157 attempts (9.0 avg.) as a junior with seven 100-yard rushing games ... Added nine catches for 54 yards (6.0 avg.) and another score ... Carried 72 times for 416 yards (5.8 avg.) and two touchdowns as a sophomore, while adding seven catches for 63 yards (9.0 avg.) ... An all-Marmonte League and all-CIF selection ... A three-star recruit by Rivals, Scout, 247 sports and ESPN ... Scout ranks him as the eight-best running back in California and 10th on the West Coast ... Received a grade of 85 by Scout and a 75 by ESPN ... Also competed in boxing growing up.
- Personal: Chase Donovan Jasmin was born Sept. 10, 1998, in Agoura Hills, Calif. ... Son of Robert and Deborah Jasmin ... Also received offers from Arizona, Colorado, Montana State, Nevada, Oregon State, San José State, Washington, Washington State and Wyoming, while receiving interest from USC ... Is majoring in interdisciplinary studies.

Jasmin's Career Statistics

Rushing							Receiving									
Season	GP	GS	Att.	Yds.	TD	Lg. 1	00+	No.	Yds.	Avg.	TD	Lg.				
2017	13	0	33	137	2	20	0	0	0	0.0	0	0				
2018	3	0	27	139	1	20	1	0	0	0.0	0	0				
Career	16	0	60	276	3	20	- 1	0	0	0.0	0	0				

Career Highs: Carries: 19 vs. No. 23/25 Arizona State (9/15/18); Rushing Yards: 112 vs. No. 23/25 Arizona State (9/15/18); Rushing Touchdowns: 1 vs. No. 23/25 Arizona State (9/15/18), at San José State (11/4/17), at UNLV (10/7/17); Long Rush: 20 vs. No. 23/25 Arizona State (9/15/18), at San José State (11/4/17); All-Purpose Yards: 112 vs. No. 23/25 Arizona State (9/15/18); Total Touchdowns: 1 vs. No. 23/25 Arizona State (9/15/18), at San José State (11/4/17), at UNLV (10/7/17); Tackles: 1, four times.

2018 Highs: Carries: 19 vs. No. 23/25 Arizona State (9/15/18); Rushing Yards: 112 vs. No. 23/25 Arizona State (9/15/18); Rushing Touchdowns: 1 vs. No. 23/25 Arizona State (9/15/18); Long Rush: 20 vs. No. 23/25 Arizona State (9/15/18); All-Purpose Yards: 112 vs. No. 23/25 Arizona State (9/15/18).

Jasmin's Career Game-by-Game

				Rusl	ning		Receiving				
Date	Opponent	GP	GS	Att.	Yds.	Avg.	TD	No.	Yds.	TD	
S.2.17	UC Davis	1	0	4	2	0.50	0	0	0	0	
S.9.17	at Arizona State	1	0	0	0	0.00	0	0	0	0	
S.16.17	No. 19/19 Stanford	1	0	0	0	0.00	0	0	0	0	
S.23.17	at Air Force*	1	0	0	0	0.00	0	0	0	0	
S.30.17	Northern Illinois	1	0	0	0	0.00	0	0	0	0	
0.7.17	at UNLV*	1	0	5	29	5.80	1	0	0	0	
0.14.17	Boise State*	1	0	0	0	0.00	0	0	0	0	
0.21.17	Fresno State*	1	0	1	-1	-1.00	0	0	0	0	
0.28.17	at Hawai'i*	1	0	6	17	2.83	0	0	0	0	
N.4.17	at San José State*	1	0	14	82	5.86	1	0	0	0	
N.18.17	Nevada*	1	0	3	8	2.67	0	0	0	0	
N.24.17	New Mexico*	1	0	0	0	0.00	0	0	0	0	
D.23.17	vs. Army West Point^	1	0	0	0	0.00	0	0	0	0	
A.31.18	at No. 13/13 Stanfor	d 1	0	6	25	4.17	0	0	0	0	
S.8.18	Sacramento State	1	0	2	2	1.00	0	0	0	0	
S.15.18	No. 23/25 Arizona Sta	ıte 1	0	19	112	5.89	1	0	0	0	

Bold indicates season high. * - Mountain West game. + - 2017 Lockheed Martin Armed Forces Bowl (Amon Carter Stadium: Fort Worth. Texas).

#36 DWAYNE JOHNSON JR.

Aztec • Sophomore • 6-2 • 215 • Murrieta, Calif. • Vista Murrieta HS

- At San Diego State: Hard-hitting safety who figures to get more time in 2018, now in his
 third season with the program ... Missed all of spring with a foot injury ... Is listed as the backup
 to Parker Baldwin heading into this weekend.
- 2018 (Sophomore): Has played in the team's three games on special teams with two tackles (one solo) ... Logged statless time on special teams at No. 13/13 Stanford ... Had two stops against Sacramento State on special teams, while also playing one snap on defense ... Did not find the stat sheet in special teams play vs. No. 23/25 Arizona State.
- 2017 (Freshman): Played in 12 of the team's 13 games on the season with one start, making 14 tackles (11 solo) with a 7-yard tackle for loss ... Logged his first career snaps against UC Davis in the opener, recording three tackles (all solo), including a 7-yard tackle for loss ... Logged special teams snaps late at Arizona State, but did not record a stat ... Did not play vs. No. 19/19 Stanford ... Played statless time on special teams at Air Force and vs. Northern Illinois ... Had two tackles late on defense at UNLV in a reserve role ... Logged statless snaps late against Boise State ... Made one assisted tackle in 11 snaps late against Fresno State ... Had the best game of his young career in his first career start at Hawai'i, making four tackles (all solo) ... Played all 57 snaps in the game ... Did not find the stat sheet in playing time off the bench at San José State ... Had three tackles (two solo) in a reserve role against Nevada ... Registered one solo tackle off the bench against New Mexico ... Did not record a stat in playing time off the bench against Army West Point in the Armed Forces Bowl.
- 2016 (Redshirt): Redshirted his first year with the Aztecs.
- High School: Was a three-year letterwinner at Vista Murrieta High School ... Over his three
 years the Broncos went 35-7 (.833) and 15-0 in league play ... Led VMHS to a 12-2 record as

a senior, including a 5-0 mark in league play and eventual No. 12 state ranking ... Vista Murrieta was also 11-3 (5-0 league) in 2014 and 12-2 (5-0 league) in 2013 ... Totaled 207 tackles (120 solo), seven tackles for loss, eight interceptions, 22 pass deflections, a forced fumble, three fumble recoveries, two blocked punts and a blocked field goal over his final two years (according to MaxPreps) ... Was a three-star recruit by Scout and 247 sports, and a two-star recruit by Rivals and ESPN ... Scout rated him as the 17th-best safety in California and the 26th best on the West Coast ... Received a grade of 83 by 247 sports and a 68 by ESPN ... Also played basketball at Vista Murrieta HS.

 Personal: Dwayne W. Johnson, Jr., was born March 11, 1997, in Oceanside, Calif. ... Son of Dwayne Johnson, Sr., and Keshia Johnson, and stepson of Rekio Hicks ... Chose the Aztecs over an offer from UNLV, while also receiving interest from Fresno State ... Is majoring in interdisciplinary studies.

Johnson's Career Statistics

Season	GP	GS	UA	Α	TT	TFL	Sk	Int.	PBU	FF	FR
2017	12	1	11	3	14	1.0	0.0	0	0	0	0
2018	3	0	1	1	2	0.0	0.0	0	0	0	0
Career	15	1	12	4	16	1.0	0.0	0	0	0	0

Career Highs: <u>Tackles</u>: 4 at Hawai'i (10/28/17); <u>Tackles For Loss</u>: 1.0 vs. UC Davis (9/2/17). **2018 Highs:** Tackles: 2 vs. Sacramento State (9/8/18).

Johnson's Career Game-by-Game

Date	Opponent	ĠP	GS	UA	A	TT	TFL	Sk.	Int.	PBU	FF	FR
S.2.17	UC Davis	1	0	3	0	3	1.0	0.0	0	0	0	0
S.9.17	at Arizona State	1	0	0	0	0	0.0	0.0	0	0	0	0
S.16.17	No. 19/19 Stanford			- Did N	ot P	lay	-					
S.23.17	at Air Force*	1	0	0	0	0	0.0	0.0	0	0	0	0
S.30.17	Northern Illinois	1	0	0	0	0	0.0	0.0	0	0	0	0
0.7.17	at UNLV*	1	0	1	1	2	0.0	0.0	0	0	0	0
0.14.17	Boise State*	1	0	0	0	0	0.0	0.0	0	0	0	0
0.21.17	Fresno State*	1	0	0	1	1	0.0	0.0	0	0	0	0
0.28.17	at Hawai'i*	1	1	4	0	4	0.0	0.0	0	0	0	0
N.4.17	at San José State*	1	0	0	0	0	0.0	0.0	0	0	0	0
N.18.17	Nevada*	1	0	2	1	3	0.0	0.0	0	0	0	0
N.24.17	New Mexico*	1	0	1	0	1	0.0	0.0	0	0	0	0
D.23.17	vs. Army West Point+	1	0	0	0	0	0.0	0.0	0	0	0	0
A.31.18	at No. 13/13 Stanford	d 1	0	0	0	0	0.0	0.0	0	0	0	0
S.8.18	Sacramento State	1	0	1	1	2	0.0	0.0	0	0	0	0
S.15.18	No. 23/25 Arizona Sta	te 1	0	0	0	0	0.0	0.0	0	0	0	0

Bold indicates season high. * - Mountain West game. + - 2017 Lockheed Martin Armed Forces Bowl (Amon Carter Stadium; Fort Worth, Texas).

#96 ELIJAH KOTHE

(CODY)

Wide Receiver • TR-Freshman • 6-4 • 185 • Las Vegas, Nev. • Faith Lutheran HS

- At San Diego State: Has impressed the coaching staff with a good fall camp as a true freshman ... Seemingly catches everything thrown to him ... Enters the weekend as the co-No. 2 'X' receiver with fellow true freshman Kobe Smith ... Also sees time on special teams.
- True Freshman (2018): Has played in two games, making two tackles on special teams ...
 Leads the team in kickoff return tackles (2) and ranks second in special teams tackles (2) ...
 Did not play in the opener at No. 13/13 Stanford ... Saw time at wide receiver and on the
 kickoff unit without recording a stat ... Recorded his first two career tackles on the kickoff unit
 against No. 23/25 Arizona State.
- High School: Earned four letters at Faith Lutheran High School in Las Vegas, Nev. . . . According to MaxPreps, registered 115 catches over the last three seasons for 1,806 yards (15.7 avg.) and 19 touchdowns . . . Best year statistically was his junior campaign in 2016 when he had 55 catches for 1,053 yards (19.1 avg.) and 10 touchdowns . . . Was a two-time all-state selection and a three-time all-league performer . . . A two-star recruit by both Rivals and 247sports . . . Rated as the 13th-best recruit in Nevada by 247sports . . . Also a four-year letterwinner in basketball, twice earning all-league accolades . . . A scholar-athlete who was a three-time academic all-state selection, posting a 4.0 GPA.
- Personal: Elijah Jacob Kothe was born Oct. 16, 1998, in Las Vegas ... Son of Jacob and Wendy Kothe ... According to Rivals, picked the Aztecs over scholarship offers from Colorado, Fresno State, Navy, Air Force, UNLV, Hawai'i, Montana State, Northern Iowa, Cornell and Princeton ...

Is undecided on a major.

#39 RONLEY LAKALAKA

(ron-LEE LOCK-ah-LOCK-ah)

Linebacker • Senior • 6-0 • 225 • Kalihi, Hawaii • Punahou HS

- At San Diego State: Physical linebacker who has become one of the leaders on defense ...
 Moved into the two-deep for the South Alabama game as a true freshman in 2015 with Jake
 Fely injured and stayed there for the rest of the season, before starting 28 of the last 29 games
 ... A good run stopper who is not afraid of contact ... Slated to start at one of the two outside
 linebacker spots in Rocky Long's 3-3-5 defense heading into the 2018 season ... <u>Has four</u>
 career double-digit tackle games.
- 2018 (Senior): Is on the Polynesian College Football Player of the Year Watch List for a second straight season ... Is a preseason second-team all-Mountain West selection by Athlon Sports and Phil Steele Magazine ... Has started the team's three games, captaining twice ... Has 11 tackles (six solo) with a pass breakup and two quarterback hurries ... Started the opener at No. 13/13 Stanford as a captain, recording one solo tackle to go along with a pass breakup and a quarterback hurry ... Came up with six tackles (two solo) and a quarterback hurry in another start vs. Sacramento State ... Had four tackles (three solo) in a start aganst No. 23/25 Arizona State, while serving as a team captain.
- 2017 (Junior): Was named a second-team all-Mountain West selection by the league's coaches and media ... Also is a first-team all-MW pick by Phil Steele Magazine ... Was on the Polynesian College Football Player of the Year Watch List ... Was also a preseason first-team all-Mountain West pick by Street & Smith's, and a second-team selection by both Athlon Sports and Lindy's Sports ... Pete Fiutak of Campus Insiders called him "SDSU's Best Defensive Player" ... Started and played 12 of the team's 13 games, making 82 tackles (44 solo), including three sacks, 5.5 tackles for loss and five guarterback hurries ... The 82 tackles led the team ... Also led the team with 65 stops on rushing plays ... Started for the 13th straight game and 14th time of his career in the opener against UC Davis, making two tackles (both solo), including a 5-yard sack (and tackle for loss) ... Had three tackles (one solo), including a 13-yard sack (and TFL) in a start at Arizona State ... The sack was the third of his career, all over the previous three games ... Had four stops and a QBH against No. 19/19 Stanford ... Logged a then season-high 10 stops at Air Force, the second most on the team and the third most in the game ... Registered eight tackles (four solo) with a 2-yard tackle for loss against Northern Illinois ... Had a teamhigh six stops (two solo), including 0.5 tackles for loss in a start at UNLY ... Made eight tackles (second on team) with a QBH in another start vs. Boise State ... Had a team-high and gamehigh-tying 10 tackles (eight solo) and another quarterback hurry against Fresno State ... Came up with three solo stops and a quarterback hurry at Hawai'i ... Had four tackles (all assisted) at San José State ... Had a huge game against Nevada, recording nine tackles (five solo) with a 12-yard sack (and tackle for loss) and a guarterback hurry ... Did not play against New Mexico ... Had a career-high 15 tackles, including nine solo, against Army West Point in the Armed Forces Bowl ... It was his fourth career double-digit tackle game ... One of his 15 stops went for a 2-yard loss.
- 2016 (Sophomore): Played in all 14 games, starting 13 times ... Had 73 tackles (37 solo) to go along with three tackles for loss, an 8-yard sack, two interceptions for 20 yards and a touchdown, a pass breakup and five quarterback hurries ... The 73 tackles ranked second on the team ... Came up with a then-career-high five tackles (three solo) in his first career start against New Hampshire in the opener ... Had another good game off the bench against California, registering four tackles (two solo) and a 9-yard interception returned for a touchdown ... The touchdown put the Aztecs up, 28-21, late in the second quarter, a lead they would never relinguish ... The interception (and touchdown) was the first of his career ... Earned his second career start at Northern Illinois, making four stops (two solo) ... Had three tackles (two solo) in a start at South Alabama ... Came up with four tackles (three solo) in a fourth start vs. UNLV ... Also had a 1/2 tackle for loss for two yards and his first two career quarterback hurries ... Registered three tackles in a fourth straight start at Fresno State ... Came up with two stops (one solo) and three quarterback hurries in a start against San José State ... Had six tackles in a start at Utah State, leading the team in stops for the first time of his career ... Had another good game in a start vs. Hawai'i, coming up with four tackles and a 11-yard interception ... The interception led to a John Baron field goal ... Made five stops in another start at Nevada ... Finished with a career-high 12 tackles (eight solo) and a PBU at Wyoming ... Led the team in tackles for the second time of the season (and career) ... Reached double digits in tackles for the first time of his career ... Registered six tackles in a start vs. Colorado State ... Came up with six stops (four solo), including a career-high 1.5 tackles for loss in a start at Wyoming in the MW Championship game ... Totaled nine tackles (five solo) with an 8-yard tackle for loss (and sack) against Houston in the Las Vegas Bowl ... The sack was the first of his career.

- 2015 (True Freshman): Played in 11 games on the season, making 11 tackles with one quarterback hurry ... Mainly was used on special teams, but gradually logged more snaps in the backfield toward the end of the season ... Was on the travel roster, but did not play in the first three games of the season against San Diego, at California and vs. South Alabama ... Logged his first appearance of his Division I career at Penn State on special teams without finding the stat sheet ... Played again vs. Fresno State, but did not record a stat ... Logged his first stat, making an assisted tackle at Hawai'i ... Logged significant snaps on defense at San José State with starter Jake Fely injured for the second half ... Had three tackles (two solo) in the contest ... Had a solo tackle against Utah State off the bench ... Came up with an assisted stop in time off the pine at Colorado State ... Made an assisted tackle against Wyoming ... Registered two stops (one solo) off the pine at UNLV ... Did not record a stat in time off the bench vs. Nevada ... Also did not find the stat sheet in a reserve role vs. Air Force in the Mountain West Championship game ... Had two tackles (one solo) and picked up his first career quarterback hurry vs. Cincinnati in the Hawai'i Bowl.
- High School: Recorded a team-high seven sacks, along with two interceptions as a senior at
 Punahou High School in Kalihi, Hawaii, according to MaxPreps.com ... Led Punahou to an 8-1
 overall record and an appearance in the HHSAA Division I championship game in 2014 ... Was
 a two-time all-state first-team selection and a two-time ILH first-team pick ... Led the team in
 tackles and was chosen as the hardest hitting player on the team ... A three-star recruit by
 Scout and a two-star recruit by Rivals.
- Personal: Ronley Saumaniafaese Lealao Lakalaka was born Jan. 23, 1997, in Honolulu, Hawaii ... Picked SDSU over an offer from Hawaii and also had interest from California ... Brother, Steven, played running back at Hawaii from 2013-16, while his younger brother, Seyddrick, is a redshirt freshman at San Diego State this year ... Is majoring in social science.

Lakalaka's Career Statistics

Season	GP	GS	UA	Α	TT	TFL	Sk	Int.	PBU	FF	FR
2015	11	0	5	6	11	0.0	0.0	0	0	0	0
2016	14	13	37	36	73	3.0	1.0	2	1	0	0
2017	12	12	44	38	82	5.5	3.0	0	0	0	0
2018	3	3	6	5	- 11	0.0	0.0	0	1	0	0
Career	40	29	92	85	177	8.5	4.0	2	2	0	0

Career Highs: Tackles: 15 vs. Army West Point (12/23/17); Tackles For Loss: 2.0 at Wyoming (12/3/16); Sacks: 1.0, four times; Interceptions: 1 vs. Hawai'i (11/5/16), vs. California (9/10/16); Pass Breakups: 1 at No. 13/13 Stanford (8/31/18), at Wyoming (11/19/16); Defensive Touchdowns: 1 vs. California (9/10/16).

2018 Highs: Tackles: 6 vs. Sacramento State (9/8/18); <u>Pass Breakups</u>: 1 at No. 13/13 Stanford (8/31/18).

Lakalaka's Career Game-by-Game

Date	Opponent	GP	GS	UA	Α	TT	TFL	Sk.	Int.	PBU	FF	FR	
S.5.15	San Diego			- Did N	ot P	lay	-						
S.12.15	at California			- Did N	ot P	lay	-						
S.19.15	South Alabama			- Did N	ot P	lay	-						
S.26.15	at Penn State	1	0	0	0	0	0.0	0.0	0	0	0	0	
0.3.15	Fresno State*	1	0	0	0	0	0.0	0.0	0	0	0	0	
0.10.15	at Hawai'i*	1	0	0	1	1	0.0	0.0	0	0	0	0	
0.17.15	at San José State*	1	0	2	1	3	0.0	0.0	0	0	0	0	
0.23.15	Utah State*	1	0	1	0	1	0.0	0.0	0	0	0	0	
0.31.15	at Colorado State*	1	0	0	1	1	0.0	0.0	0	0	0	0	
N.14.15	Wyoming*	1	0	0	1	1	0.0	0.0	0	0	0	0	
N.21.15	at UNLV*	1	0	1	1	2	0.0	0.0	0	0	0	0	
N.28.15	Nevada*	1	0	0	0	0	0.0	0.0	0	0	0	0	
D.5.15	Air Force``	1	0	0	0	0	0.0	0.0	0	0	0	0	
D.24.15	vs. Cincinnati%	1_	0	1	1	2	0.0	0.0	0	0	0	0	_
S.3.16	New Hampshire	1	1	3	2	5	0.0	0.0	0	0	0	0	
S.10.16	California	1	0	2	2	4	0.0	0.0	1	0	0	0	
S.17.16	at Northern Illinois	1	1	2	2	4	0.0	0.0	0	0	0	0	
0.1.16	at South Alabama	1	1	2	1	3	0.0	0.0	0	0	0	0	
0.8.16	UNLV*	1	1	3	1	4	0.5	0.0	0	0	0	0	
0.14.16	at Fresno State*	1	1	1	2	3	0.0	0.0	0	0	0	0	
0.21.16		1	1	1	1	2	0.0	0.0	0	0	0	0	
0.28.16	at Utah State*	1	1	1	5	6	0.0	0.0	0	0	0	0	
N.5.16	Hawai'i*	1	1	1	3	4	0.0	0.0	1	0	0	0	

N.12.16	at Nevada*	1	1	2	3	5	0.0	0.0	0	0	0	0
N.19.16	at Wyoming*	1	1	8	4	12	0.0	0.0	0	1	0	0
N.26.16	Colorado State*	1	1	2	4	6	0.0	0.0	0	0	0	0
D.3.16	at Wyoming*	1	1	4	2	6	1.5	0.0	0	0	0	0
D.17.16	vs. Houston^	1	1	5	4	9	1.0	1.0	0	0	0	0
S.2.17	UC Davis	1	1	2	0	2	1.0	1.0	0	0	0	0
S.9.17	at Arizona State	1	1	1	2	3	1.0	1.0	0	0	0	0
S.16.17	No. 19/19 Stanford	1	1	2	2	4	0.0	0.0	0	0	0	0
S.23.17	at Air Force*	1	1	4	6	10	0.0	0.0	0	0	0	0
S.30.17	Northern Illinois*	1	1	4	4	8	1.0	0.0	0	0	0	0
0.7.17	at UNLV*	1	1	2	4	6	0.5	0.0	0	0	0	0
0.14.17	Boise State*	1	1	4	4	8	0.0	0.0	0	0	0	0
0.21.17	Fresno State*	1	1	8	2	10	0.0	0.0	0	0	0	0
0.28.17	at Hawai'i*	1	1	3	0	3	0.0	0.0	0	0	0	0
N.4.17	at San José State*	1	1	0	4	4	0.0	0.0	0	0	0	0
N.18.17	Nevada*	1	1	5	4	9	1.0	1.0	0	0	0	0
N.24.17	New Mexico*			Did N	ot P	lay -	Violati	on of 1	Team R	ules -		
D.23.17	vs. Army West Point+	1	1	9	6	15	1.0	0.0	0	0	0	0
A.31.18	at No. 13/13 Stanford	1	1	1	0	1	0.0	0.0	0	1	0	0
S.8.18	Sacramento State	1	1	2	4	6	0.0	0.0	0	0	0	0
S.15.18	No. 23/25 Arizona State	1	1	3	1	4	0.0	0.0	Ō	0	0	0
			. 147			. 0	0156			- 11		111

Bold indicates season high. * - Mountain West game. `` - 2015 Sports Authority Mountain West Championship (Qualcomm Stadium; San Diego, Calif.). % - 2015 Hawai'i Bowl (Aloha Stadium; Honolulu, Hawaii). @ - 2016 Mountain West Championship (War Memorial Stadium; Laramie, Wyo.). ^ - 2016 Las Vegas Bowl (Sam Boyd Stadium; Las Vegas, Nev.). + - 2017 Lockheed Martin Armed Forces Bowl (Amon Carter Stadium: Fort Worth. Texas).

#34 ISAAC LESSARD

(luh-SARD)

Fullback • Junior • 6-3 • 240 • Sacramento, Calif. • Jesuit HS

- At San Diego State: Was recruited as a linebacker, but moved to fullback for the 2015 fall camp ... Gained experience working behind 2018 NFL Draft seventh-round selection Nick Bawden ... Is slated to start for the 2018 season.
- 2018 (Junior): Has started all three games on the year, making one catch for 11 yards ...
 According to Pro Football Focus, has played the second-most snaps (175) of all FBS fullbacks
 ... Started for the second time of his career in the opener at No. 13/13 Stanford, but did not
 record a stat ... Also was held off the stat sheet against Sacramento State in a second straight
 start ... Made an 11-yard catch in a start against No. 23/25 Arizona State ... The catch was the
 second of his career and longest of his career.
- 2017 (Sophomore): Played in seven games with one start, making a 7-yard catch ... Logged snaps off the bench against UC Davis without finding the stat sheet ... Did not play at Arizona State, against No. 19/19 Stanford, at Air Force or vs. Northern Illinois ... Earned his first career start at UNLV and played 34 snaps ... Did not play against Boise State ... Played on the team's final drive against Fresno State (eight snaps) ... Played 11 snaps at Hawai'i, but did not record a stat ... Logged 16 snaps at San José State off the bench without finding the stat sheet ... Also played 10 snaps vs. Nevada, making his first career catch for seven yards ... Logged statless time late against New Mexico ... Did not see the field against Army West Point in the Armed Forces Bowl.
- 2016 (Freshman): Played in eight games on the season without recording a stat ... According
 to Pro Football Focus, logged 49 snaps for the year ... Played 13 snaps in the opener against
 New Hampshire and one the following game vs. California ... Played three snaps vs. UNLV ...
 After not playing against Fresno State, logged snaps in four straight weeks, including nine
 against San José State, seven at Utah State, seven vs. Hawai'i and three at Nevada ... Also saw
 action at Colorado State with six snaps.
- 2015 (Redshirt): Utilized his redshirt season.
- High School: Led Jesuit High School in Sacramento, Calif., with 58 total tackles and four tackles for loss, along with two sacks, two interceptions and a fumble recovery as a senior according to Max- Preps.com ... Named first-team all-Delta League, first-team all-metro, team captain and team's defensive MVP as a senior ... Led the Marauders to a 9-3 overall record in 2014 and an appearance in the second round of the CIF Sac-Joaquin Section playoffs ... Played quarterback his junior season at Yuba City High, completing 89 of 173 pass attempts (51 percent) for 1,711 yards and 16 touchdowns, while rushing for 307 yards and eight scores ... A first-team all-Tri County Conference and all-area selection, and a team captain as a junior ... Helped lead the Honkers to an appearance in the third round of the CIF Sac-Joaquin playoffs

SAN DIEGO STATE GAME NOTES / vs. Eastern Michigan / Sept. 22, 2018

in 2013 ... Also played rugby in high school.

 Personal: Isaac Pryde Lessard was born April 17, 1997, in Sacramento, Calif. ... Son of Norm and Noel Lessard ... Father, Norm, played college football at Fresno State ... Chose San Diego State over Sacramento State ... A criminal justice major.

Lessard's Career Statistics

			Rush	ing				Rece	iving			
Season	GP	GS	Att.	Yds.	TD	Lg. 1	+00	No.	Yds.	Avg.	TD	Lg.
2016	8	0	0	0	0	0	0	0	0	0.0	0	0
2017	7	1	0	0	0	0	0	1	7	7.0	0	7
2018	3	3	0	0	0	0	0	1	11	11.0	0	11
Career	18	4	0	0	0	0	0	2	18	9.0	0	11

Career Highs: Receptions: 1 vs. No. 23/25 Arizona State (9/15/18), vs. Nevada (11/18/17); Receiving Yards: 11 vs. No. 23/25 Arizona State (9/15/18); Long Reception: 11 vs. No. 23/25 Arizona State (9/15/18).

2018 Highs: Receptions: 1 vs. No. 23/25 Arizona State (9/15/18); Receiving Yards: 11 vs. No. 23/25 Arizona State (9/15/18); Long Reception: 11 vs. No. 23/25 Arizona State (9/15/18).

Lessard's Career Game-by-Game (Stats Only)

				Rusl	ning			Receiving			
Date	Opponent	GP	GS	Att.	Yds.	Avg.	TD	No.	Yds.	TD	
N.18.17	Nevada*	1	0	0	0	0.0	0	1	7	0	
S.15.18	No. 23/25 Arizona Sta	te 1	1	0	0	0.0	0	1	- 11	0	

Bold indicates season high. * - Mountain West game.

#45 ANTHONY LUKE

Defensive End • Senior • 6-4 • 260 • Roseville, Calif. • American River College

- At San Diego State: Joined the Aztecs in January in the 2017 signing class out of American River College ... Athletic on the edge, who has played immediately ... Is slated to start at right defensive end after spring drills and a good fall camp.
- 2018 (Senior): Started the team's three games this season, making seven tackles (five solo), two tackles for loss, a 3-yard sack and a pass breakup ... Has been a captain in one game this season ... Earned his first career start in the opener at No. 13/13 Stanford, recording two tackles with a pass breakup ... Started once again vs. Sacramento State in a captain's role, finishing with two solo stops, including a 3-yard sack (and TFL) ... Registered a career-high three stops (two solo) against No. 23/25 Arizona State, including one tackle for loss.
- 2017 (Junior): Played in all 13 games off the bench ... Had 12 tackles (six solo) with 1.5 tackles for loss, a 21-yard interception, 0.5 sacks and a quarterback hurry ... Played in his first collegiate game against UC Davis, but did not record a stat ... Also played statless time at Arizona State ... Registered his first career tackle (an assisted one) against No. 19/19 Stanford, which went down as a half sack (and half TFL) for three yards ... Made two stops (both solo) with an 8-yard tackle for loss at Air Force ... Had an assisted stop against Northern Illinois ... Registered two tackles (one solo) in 17 snaps at UNLV ... Did not find the stat sheet against Boise State or vs. Fresno State ... Made a solo stop at Hawai'i ... Had an assisted tackle at San José State ... Registered two tackles vs. Nevada ... Came up with one assisted tackle and a quarterback hurry against New Mexico ... Had a solo tackle and his first career interception, which went for 21 yards, off the bench against Army West Point in the Armed Forces Bowl.
- 2014-15 (At American River College): Played one year at American River College in Sacramento, Calif. ... Totaled 43 tackles, 3.5 sacks, 12 tackles for loss, one forced fumble, one fumble recovery and three pass breakups in 11 games ... Was named a first-team selection on the 2016 All-America Community College Football Team ... Also was a first-team Region I pick ... Was a three-star recruit by 247sports and Scout out of American River College, and a two-star recruit by Rivals ... Received a scouting grade of 83 by 247sports, and was ranked as the 12th-best strong-side defensive end from the 2017 recruiting class
- High School: Played both defensive line and running back at Woodcreek High School in Roseville, Calif., where he was a three-time letterwinner ... Also competed on the wrestling team at Woodcreek HS.
- Personal: Anthony Luke was born Nov. 11, 1996, in Carmichael, Calif. ... Son of Tony and Renee Luke ... Picked the Aztecs out of American River over other offers from Utah, Iowa State, Toledo, New Mexico, Florida Atlantic, Buffalo, San José State and Youngstown State ... Is majoring in social science.

Luke's Career Statistics

Season	GP	GS	UA	Α	TT	TFL	Sk	Int.	PBU	FF	FR
2017	13	0	6	6	12	1.5	0.5	1	0	0	0
2018	3	3	5	2	7	2.0	1.0	0	1	0	0
Career	16	3	11	8	19	3.5	1.5	- 1	- 1	0	0

Career Highs: Tackles: 3 vs. No. 23/25 Arizona State (9/15/18); Tackles For Loss: 1.0 vs. No. 23/25 Arizona State (9/15/18), vs. Sacramento State (9/8/18), at Air Force (9/23/17); Sacks: 1.0 vs. Sacramento State (9/8/18); Interceptions: 1 vs. Army West Point (12/23/17); Pass Breakups: 1 at No. 13/13 Stanford (8/3/18).

2018 Highs: Tackles: 3 vs. No. 23/25 Arizona State (9/15/18); Tackles For Loss: 1.0 vs. No. 23/25 Arizona State (9/15/18), vs. Sacramento State (9/8/18); Sacks: 1.0 vs. Sacramento State (9/8/18); Pass Breakups: 1 at No. 13/13 Stanford (8/3/18).

Luke's Career Game-by-Game

Date	Opponent	GP	GS	UA	Α	TT	TFL	Sk.	Int.	PBU	FF	FR
S.2.17	UC Davis	1	0	0	0	0	0.0	0.0	0	0	0	0
S.9.17	at Arizona State	1	0	0	0	0	0.0	0.0	0	0	0	0
S.16.17	No. 19/19 Stanford	1	0	0	1	1	0.5	0.5	0	0	0	0
S.23.17	at Air Force*	1	0	2	0	2	1.0	0.0	0	0	0	0
S.30.17	Northern Illinois	1	0	0	1	1	0.0	0.0	0	0	0	0
0.7.17	at UNLV*	1	0	1	1	2	0.0	0.0	0	0	0	0
0.14.17	Boise State*	1	0	0	0	0	0.0	0.0	0	0	0	0
0.21.17	Fresno State*	1	0	0	0	0	0.0	0.0	0	0	0	0
0.28.17	at Hawai'i*	1	0	1	0	1	0.0	0.0	0	0	0	0
N.4.17	at San José State*	1	0	0	1	1	0.0	0.0	0	0	0	0
N.18.17	Nevada*	1	0	1	1	2	0.0	0.0	0	0	0	0
N.24.17	New Mexico*	1	0	0	1	0	0.0	0.0	0	0	0	0
D.23.17	vs. Army West Point+	1	0	1	0	1	0.0	0.0	1	0	0	0
A.31.18	at No. 13/13 Stanford	1	1	0	2	2	0.0	0.0	0	- 1	0	0
S.8.18	Sacramento State	1	1	2	0	2	1.0	1.0	0	0	0	0
S.15.18	No. 23/25 Arizona Sta	te 1	1	2	1	3	1.0	0.0	0	0	0	0

Bold indicates season high. * - Mountain West game. + - 2017 Lockheed Martin Armed Forces Bowl (Amon Carter Stadium; Fort Worth, Texas).

#86 ISIAH MACKLIN

Wide Receiver • Sophomore • 6-5 • 210 • Las Vegas, Nev. • Green Valley HS

- At San Diego State: Tall, athletic receiver with an excellent vertical leap ... Has tons of promise ... Is listed third as the "Z" receiver heading into 2018 season, but is expected to see plenty of time.
- 2018 (Sophomore): Has played in the team's three games this season, mostly on special teams, without recording a stat ... Logged five snaps at No. 13/13 Stanford, five against Sacramento State and two vs. No. 23/25 Arizona State.
- 2017 (Freshman): Had three catches for 34 yards (11.3 avg.) on the season in two starts and 12 games played overall ... Started the opener against UC Davis as a redshirt freshman, making a 17-yard catch late in the game and recovering a fumble ... Came off the bench at Arizona State, against No. 19/19 Stanford, at Air Force, vs. Northern Illinois, at UNLV, against Boise State and vs. Fresno State, but did not record a stat ... Earned his second career start at Hawai'i, but did not make a catch ... Had a career-high two catches for a career-high-tying 17 yards (8.5 avg.) off the bench at San José State ... Did not find the stat sheet in playing time vs. Nevada or in the regular-season finale vs. New Mexico ... Did not play against Army West Point in the Armed Forces Bowl.
- 2016 (Redshirt): Redshirted his first season, starring on the scout team against the Aztecs'
 first and second-team defense.
- High School: Earned two letters at Green Valley in Las Vegas, Nev. ... Was a second-team all-conference pick ... A three-star recruit by Scout at tight end, and a two-star recruit at wide receiver by Rivals and ESPN ... Was ranked as the top tight end in the state of Nevada and the 10th best in the West ... Considered the 15th-best overall recruit out of Nevada by 247sports ... Received a grade 68 by ESPN ... Also played basketball at Green Valley High.
- Personal: Isiah Kaden Macklin was born Sept. 17, 1998, in Las Vegas ... Son of Timothy Macklin and Anne Key ... Picked the Aztecs over an offer from UNLV ... Is majoring in criminal justice.

Macklin's Career Statistics

Season	GP	GS	Rec.	Yds.	Avg.	Long	TD	
2017	12	2	3	34	11.3	17	0	
2018	3	0	0	0	0.0	0	0	
Career	15	2	3	34	11.3	17	0	

Career Highs: Receptions: 2 at San Jose State (11/4/17); Receiving Yards: 17 at San José State (11/4/17), vs. UC Davis (9/2/17); Long Reception: 17 vs. UC Davis (9/2/17). 2018 Highs:

Macklin's Career Game-by-Game

Date	Opponent	ĠΡ	GS	No.	Yds.	Avg.	Lg.	TD	TD Lengths
S.2.17	UC Davis	1	1	1	17	17.0	17	0	Ū
S.9.17	at Arizona State	1	0	0	0	0.0	0	0	
S.16.17	No. 19/19 Stanford	1	0	0	0	0.0	0	0	
S.23.17	at Air Force*	1	0	0	0	0.0	0	0	
S.30.17	Northern Illinois	1	0	0	0	0.0	0	0	
0.7.17	at UNLV*	1	0	0	0	0.0	0	0	
0.14.17	Boise State*	1	0	0	0	0.0	0	0	
0.21.17	Fresno State*	1	0	0	0	0.0	0	0	
0.28.17	at Hawai'i*	1	1	0	0	0.0	0	0	
N.4.17	at San José State*	1	0	2	17	8.5	12	0	
N.18.17	Nevada*	1	0	0	0	0.0	0	0	
N.24.17	New Mexico*	1	0	0	0	0.0	0	0	
D.23.17	vs. Army West Point*			- Did N	ot Play				
A.31.18	at No. 13/13 Stanford	d 1	0	0	0	0.0	0	0	
S.8.18	Sacramento State	1	0	0	0	0.0	0	0	
S.15.18	No. 23/25 Arizona Sta	te 1	0	0	0	0.0	0	0	

Bold indicates season high. * - Mountain West game. + - 2017 Lockheed Martin Armed Forces Bowl (Amon Carter Stadium; Fort Worth, Texas).

#54 CADEN MCDONALD

Linebacker • RS-Freshman • 6-3 • 225 • Haslet, Texas • Northwest HS

- At San Diego State: Young, skilled linebacker who is coming off a solid spring campaign ...
 Enters the weekend as the back-up at linebacker to senior and 2017 second-team all-Mountain West selection Ronley Lakalaka.
- 2018 (Freshman): Has played in the team's three games of the season, mainly on special teams ... Has one tackle ... Made his collegiate debut in the opener at No. 13/13 Stanford, but did not record a stat ... Played three snaps and on special teams ... Also played statless special teams time vs. Sacramento State ... Had his first career tackle against No. 23/25 Arizona State, making the stop on defense, where he played four snaps.
- 2017 (Redshirt): Utilized his redshirt season.
- High School: Three-year letterwinner at Northwest High School in Justin, Texas ... According to MaxPreps, recorded three interceptions, two fumble recoveries, a forced fumble and a blocked punt over his career ... Totaled a school-record 290 tackles over his career ... Was a first-team all-state selection ... Was a two-time first-team all-district pick ... Was an academic all-state honoree ... Named a Dallas-Fort Worth (DFW) defensive player-of-the-year nominee ... Was the team's defensive player of the year three times ... A three-star recruit by ESPN, 247sports and Scout, and a two-star recruit by Rivals ... Received a grade of 80 by 247sports and 72 from ESPN ... Scout had him as the 10th-best linebacker recruit in the talent-rich state of Texas 2017 recruiting class ... Also was a four-year letterwinner for the track & field team, qualifying for the state meet, as well as the district, area and regional championships.
- Personal: Caden Blaine McDonald was born Aug. 13, 1998, in Phoenix, Ariz. ... Son of Mike and Jill McDonald ... Picked SDSU over numerous other offers, including Army West Point, Air Force, North Texas, UTSA, Bowling Green, Fresno State, Northwestern State, Lamar, Brown, Cornell and Penn ... Undecided on a major.

McDonald's Career Statistics

Season	GP	GS	UA	Α	TT	TFL	Sk	Int.	PBU	FF	FR
2018	3	0	1	0	1	0.0	0.0	0	0	0	0
Career	3	•	1	•	-	0.0	0.0	0	0	0	0

Career/2018 Highs: Tackles: 1 vs. No. 23/25 Arizona State.

McDonald's Career Game-by-Game

I	Date	Opponent	GP	GS	UA	Α	TT	TFL	Sk.	Int.	PBU	FF	FR	
I	A.31.18	at No. 13/13 Stanfor	d 1	0	0	0	0	0.0	0.0	0	0	0	0	
I	S.8.18	Sacramento State	1	0	0	0	0	0.0	0.0	0	0	0	0	
I	S.15.18	No. 23/25 Arizona Sta	ite 1	0	1	0	1	0.0	0.0	0	0	0	0	
I	Bold indi	icates season high. * - I	Moun	tain W	est gan	ne.								

#58 CONNOR MITCHELL

Defensive End • RS-Freshman • 6-5 • 150 • Island Lakes, Ill. • Wauconda HS

- At San Diego State: Young, athletic defensive end who continues to learn the 3-3-5 defense
 Signed with the 2017 class out of high school and joined the Aztecs early for the spring season ... Was a defensive tackle last year, but enters the weekend second on the depth chart at right defensive end behind senior Anthony Luke.
- 2018 (Freshman): Has played in all three games on the season, making one sole tackle ...
 Logged his first collegiate snaps (21) in the opener at No. 13/13 Stanford ... Had his first stat a solo tackle the following week against Sacramento State across 17 snaps ... Did not find the stat sheet in playing time in 17 snaps against No. 23/25 Arizona State.
- 2017 (Redshirt): Ended up redshirting his first season at SDSU.
- High School: Earned three letters at Wauconda High School in Wauconda, Ill. ... Was an all-state, all-area, all-conference and the team MVP for the Bulldogs ... Led the league in sacks as a senior ... Helped lead Wauconda HS to two playoff appearances over this three years ... A three-star recruit by Rivals and a two-star recruit by Scout ... Also earned all-academic honors with at least a 3.5 GPA each semester ... Also played baseball with the Bulldogs.
- Personal: Connor Mitchell was born March 23, 1998, in Barrington, Ill. ... Son of Andy and Becky Mitchell ... Was also recruited by Air Force, Boise State, Colorado, North Carolina, Purdue and Northwestern ... Is majoring in business administration with an emphasis in finance.

Mitchell's Career Statistics

Season	GP	GS	UA	Α	TT	TFL	Sk	Int.	PBU	FF	FR
2018	3	0	1	0	1	0.0	0.0	0	0	0	0
Career	3	0	1	0	1	0.0	0.0	0	0	0	0

Career/2018 Highs: Tackles: 1 vs. Sacramento State (9/18/18).

Banks' Career Game-by-Game

Date	Opponent	GP	GS	UA	Α	TT	TFL	Sk.	Int.	PBU	FF	FR
A.31.18	at No. 13/13 Stanfor	d 1	0	0	0	0	0.0	0.0	0	0	0	0
S.8.18	Sacramento State	1	0	1	0	1	0.0	0.0	0	0	0	0
S.15.18	No. 23/25 Arizona Sta	ite 1	0	0	0	0	0.0	0.0	0	0	0	0
Rold indi	Rold indicates season high * - Mountain West game											

#98 DAMON MOORE

Defensive Tackle • Senior • 6-4 • 270 • Novato, Calif. • San Marin HS

- At San Diego State: Defensive lineman who gained valuable experience practicing with the
 Aztecs in 2014 ... Missed the entire 2015 season and the 2016 spring campaign with a knee
 injury, but played in one game in 2016 and 11 last year ... Is slated to back-up Myles Cheatum
 heading into the Eastern Michigan game ... <u>Earned a scholarship after fall camp</u>.
- 2018 (Senior): Has played in two games off the bench, battling a leg injury ... Has one tackle ... Played statless time in the opener at No. 13/13 Stanford, while battling an arm injury ... Did not play vs. Sacramento State the following week ... Came off the bench to play 17 snaps against No. 23/25 Arizona State, recording one solo tackle.
- 2017 (Junior): Played in 11 of the team's 13 games after playing in just one last year ... Had 12 tackles (five solo), a fumble recovery and a quarterback hurry ... Played late against UC Davis in the opener, but did not record a stat ... Had an assisted tackle off the bench at Arizona State ... Had a fumble recovery, the first of his career, against No. 19/19 Stanford ... Made an assisted stop at Air Force ... Had another assisted tackle off the bench against Northern Illinois ... Had two stops (one solo) off the bench at UNLV ... Came up with a career-high three tackles against Boise State (two solo) ... Did not find the stat sheet in time against Fresno State ... Did not travel to Hawai'i or San José State because of an arm injury ... Returned from his injury after the bye week against Nevada, and had one assisted tackle and a quarterback hurry ... Did not record a stat in playing time vs. New Mexico ... Tied a career high with three tackles (two solo) in the Armed Forces Bowl against Army West Point.

SAN DIEGO STATE GAME NOTES / vs. Eastern Michigan / Sept. 22, 2018

- 2016 (Sophomore): Played in one game on the season, logging 22 snaps (according to Pro
 Football Focus) against Hawai'i ... Registered two tackles in the reserve role, including one solo
 stop.
- 2015 (Freshman): Missed the entire season with a knee injury.
- 2014 (Redshirt): Redshirted his first season on The Mesa.
- High School: Was a two-year letterwinner at San Marin High School in Novato, Calif. ... Was
 an all-league selection as a senior, leading the Mustangs to a 9-3 record, including a 6-1 mark
 in MVAL play ... A scholar-athlete ... Also played basketball at SMHS.
- Personal: Damon Charles Moore was born Nov. 21, 1995, in Novato, Calif. ... Son of Brent and Dana Moore ... Is majoring in business administration with a focus in marketing.

Moore's Career Statistics

Season	GP	GS	UA	Α	TT	TFL	Sk	Int.	PBU	FF	FR
2016	1	0	1	1	2	0.0	0.0	0	0	0	0
2017	11	0	5	7	12	0.0	0.0	0	0	0	1
2018	2	0	1	0	1	0.0	0.0	0	0	0	0
Career	14	0	7	8	15	0.0	0.0	0	0	0	1

Career Highs: Tackles: 3 vs. Army West Point (12/23/17), vs. Boise State (10/14/17); Fumble Recoveries: 1 vs. No. 19/19 Stanford (9/16/17).

2018 Highs: Tackles: 1 vs. No. 23/25 Arizona State (9/15/18).

Moore's Career Game-by-Game

Opponent	GP	GS	UA	A	TT	TFL	Sk.	Int.	PBU	FF	FR	
Hawai'i*	1	0	1	1	2	0.0	0.0	0	0	0	0	
UC Davis	1	0	0	0	0	0.0	0.0	0	0	0	0	
at Arizona State	1	0	0	1	1	0.0	0.0	0	0	0	0	
No. 19/19 Stanford	1	0	0	0	0	0.0	0.0	0	0	0	1	
at Air Force*	1	0	0	1	1	0.0	0.0	0	0	0	0	
Northern Illinois	1	0	0	1	1	0.0	0.0	0	0	0	0	
at UNLV*	1	0	1	1	2	0.0	0.0	0	0	0	0	
Boise State*	1	0	2	1	3	0.0	0.0	0	0	0	0	
Fresno State*	1	0	0	0	0	0.0	0.0	0	0	0	0	
at Hawai'i*			- Did N	ot P	lay -	Injured						
at San José State*			- Did N	ot P	lay -	Injured						
Nevada*	1	0	0	1	1	0.0	0.0	0	0	0	0	
New Mexico*	1	0	0	0	0	0.0	0.0	0	0	0	0	
vs. Army West Point+	1	0	2	1	3	0.0	0.0	0	0	0	0	
at No. 13/13 Stanfor	d 1	0	0	0	0	0.0	0.0	0	0	0	0	
Sacramento State			- Did N	ot P	lay -	Injured						
No. 23/25 Arizona Sta	te 1	0	1	0	1	0.0	0.0	0	0	0	0	
	Hawai'i* UC Davis at Arizona State No. 19/19 Stanford at Air Force* Northern Illinois at UNLV* Boise State* Fresno State* at Hawai'i* at San José State* Nevada* New Mexico* vs. Army West Point+ at No. 13/13 Stanford Sacramento State No. 23/25 Arizona Sta	Hawai'i* 1 UC Davis 1 at Arizona State 1 No. 19/19 Stanford 1 at Air Force* 1 Northern Illinois 1 at UNLV* 1 Boise State* 1 Fresno State* 1 at Hawai'i* at San José State* New Mexico* 1 vs. Army West Point* 1 at No. 13/13 Stanford 1 Sacramento State 1	Hawai'i* 1 0 UC Davis 1 0 0 0 1 0 0 0 0 0	Hawai'i* 1 0 1 UC Davis 1 0 0 at Arizona State 1 0 0 No. 19/19 Stanford 1 0 0 At Air Force* 1 0 0 Northern Illinois 1 0 0 at UNLV* 1 0 1 Boise State* 1 0 2 Fresno State* 1 0 0 at Hawai'i* Did N Nevada* 1 0 0 New Mexico* 1 0 0 vs. Army West Point+ 1 0 2 at No. 13/13 Stanford 1 0 0 Sacramento State* Did N	Hawai'i* 1 0 1 0 0 1 1 1 UC Davis 1 0 0 0 0 1 1 No. 19/19 Stanford 1 0 0 0 1 Northern Illinois 1 0 0 1 1 Northern Illinois 1 0 0 0 0 0 0 0 0 0 0 0 0 0 0 0 0 0 0	Hawai'i* 1 0 1 1 2 UC Davis 1 0 0 0 0 0 0 0 0 0	Hawai'i*	Hawai'i* 1 0 1 1 2 0.0 0.0	Hawai'i* 1 0 1 1 2 0.0 0.0 0 0 0 0 0 0 0	Hawai'i* 1 0 1 1 2 0.0 0.0 0 0 0 0 0 0 0 0 0 0 0 0 0 0 0	Hawai'i* 1 0 1 1 2 0.0 0.0 0 0 0 0 0 0 0	Hawaiii* 1 0 1 1 2 0.0 0.0 0 0 0 0 0 0 0 0 0 0 0 0 0 0 0

Bold indicates season high. * - Mountain West game. + - 2017 Lockheed Martin Armed Forces Bowl (Amon Carter Stadium; Fort Worth, Texas).

#55 CHIBU ONYEUKWU

(CHEE-boo On-YOU-koo)

Defensive End • Senior • 6-4 • 265 • Pittsburg, Calif. • Contra Costa College

- At San Diego State: Athletic defensive end who has four years of collegiate experience (2014-15 with Contra Costa College, redshirting 2016 at San Diego State and playing last year with the Aztecs) ... Is slated to start at left defensive end heading into the weekend.
- 2018 (Senior): Has started the team's three games on the season ... Has six tackles (four solo), including 1.5 sacks (and tackles for loss), and a quarteback hurry ... Ranks in a tie for 10th in the Mountain West in sacks per game (0.50) ... Earned his fifth straight start at defensive end in the opener at No. 13/13 Stanford, making two tackles, including a 2-yard sack ... Came up with three tackles, including 0.5 sacks (and 0.5 tackles for loss) for four yards, and a quarterback hurry against Sacramento State ... Had one solo tackle in a start vs. No. 23/25 Arizona State.
- 2017 (Junior): Played in all 13 games, making four starts ... Had 18 tackles (10 solo), including 4.5 sacks for 22 yards and five tackles for loss for 23 yards, a fumble recovery and four quarterback hurries ... Logged his first career snaps in a Division I game against UC Davis in the opener, but did not find the stat sheet ... Had a big impact off the bench at Arizona State, coming up with two tackles (one solo), including 1.5 sacks (and tackles for loss) for seven yards, and a quarterback hurry ... The two tackles, 1.5 sacks and 1.5 TFL were all the first of his DI career ... Made one solo stop against No. 19/19 Stanford ... Registered a special teams stop at Air Force ... Recorded two solo tackles off the bench against Northern Illinois, including an 8-

yard sack (and tackle for loss) ... Made an assisted stop at UNLY in a reserve role ... Had two tackles (one solo) vs. Boise State ... Registered a solo stop off the bench vs. Fresno State ... Posted career highs off the pine at Hawai'i with three tackles (two solo), two sacks and two tackles for loss ... Started for the first time of his career at San José State, coming up with two tackles (both assisted) and a fumble recovery, the first of his career ... Also added a quarterback hurry ... Had two quarterback hurries in his second career start vs. Nevada ... Started again vs. New Mexico and made three tackles (two solo), including 0.5 tackles for loss ... Started vs. Army West Point in the Armed Forces Bowl, but did not make the stat sheet.

- 2016 (Redshirt): Redshirted his first season with SDSU.
- 2014-15 (At Contra Costa College): Played two seasons for Contra Costa College alongside
 his brother, Chima, helping the Comets to consecutive Pacific 7 Conference championships ...
 Anchored a defensive line in 2015 that allowed the fewest passing yards (157.7) in the California Community College Athletic Association (CCCAA) ... Led the team in 2015 with eight sacks
 and 12 tackles for loss ... Recorded 26 tackles, 22 solo ... 2015 All-California Community College
 Region II first team honoree ... A two-star recruit according to Scout and Rivals ... Chose SDSU
 over offers from Fresno State, New Mexico, San José State, UCF, Toledo, Weber State and Iowa
- High School: Played two seasons at Deer Valley, helping the Wolverines to an 11-2 mark his senior season after recording 61 tackles, 28 on his own, an interception and a team-best 6.0 tackles for loss ... 2013 All-Bay Valley Athletic League first team and All-East Bay second team honoree ... Also played basketball at Deer Valley.
- Personal: Chibueze Onyeukwu was born April 11, 1997, in Prince George, Md. ... Son of Stella Joel ... Brother, Chima, is a senior linebacker at Washington State ... Majoring in sociology.

Onyeukwu's Career Statistics

Season	GP	GS	UA	Α	TT	TFL	Sk	Int.	PBU	FF	FR
2017	13	4	10	8	18	5.0	4.5	0	0	0	1
2018	3	3	4	2	6	1.5	1.5	0	0	0	0
Career	16	7	14	10	24	6.5	6.0	0	0	0	1

Career Highs: Tackles: 3 vs. Sacramento State (9/8/18), vs. New Mexico (11/24/17), at Hawai'i (10/28/17); Tackles For Loss: 2.0 at Hawai'i (10/28/17); Sacks: 2.0 at Hawai'i (10/28/17); Fumble Recoveries: 1 at San José State (11/4/17).

2018 Highs: Tackles: 3 vs. Sacramento State (9/8/18); Tackles For Loss: 1.0 at No. 13/13 Stanford (8/3/18); Sacks: 1.0 at No. 13/13 Stanford (8/3/18).

Onyeukwu's Career Game-by-Game

Date	Opponent	GP	GS	UA	A	TT	TFL	Sk.	Int.	PBU	FF	FR
S.2.17	UC Davis	1	0	0	0	0	0.0	0.0	0	0	0	0
S.9.17	at Arizona State	1	0	1	1	2	1.5	1.5	0	0	0	0
S.16.17	No. 19/19 Stanford	1	0	1	0	1	0.0	0.0	0	0	0	0
S.23.17	at Air Force*	1	0	0	1	1	0.0	0.0	0	0	0	0
S.30.17	Northern Illinois	1	0	2	0	2	1.0	1.0	0	0	0	0
0.7.17	at UNLV*	1	0	0	1	1	0.0	0.0	0	0	0	0
0.14.17	Boise State*	1	0	1	1	2	0.0	0.0	0	0	0	0
0.21.17	Fresno State*	1	0	1	0	1	0.0	0.0	0	0	0	0
0.28.17	at Hawai'i*	1	0	2	1	3	2.0	2.0	0	0	0	0
N.4.17	at San José State*	1	1	0	2	2	0.0	0.0	0	0	0	1
N.18.17	Nevada*	1	1	0	0	0	0.0	0.0	0	0	0	0
N.24.17	New Mexico*	1	1	2	1	3	0.5	0.0	0	0	0	0
D.23.17	vs. Army West Point+	1	1	0	0	0	0.0	0.0	0	0	0	0
A.31.18	at No. 13/13 Stanford	d 1	1	2	0	2	1.0	1.0	0	0	0	0
S.8.18	Sacramento State	1	1	1	2	3	0.5	0.5	0	0	0	0
<u>S.15.18</u>	No. 23/25 Arizona Sta	te 1	1	1	0	1	0.0	0.0	0	0	0	0

Bold indicates season high. * - Mountain West game. + - 2017 Lockheed Martin Armed Forces Bowl (Amon Carter Stadium; Fort Worth, Texas).

#77 RYAN POPE

Off. Tackle • Senior • 6-7 • 315 • Long Beach, Calif. • Long Beach City College

- At San Diego State: Big, athletic body who is the most veteran player on the offensive line
 ... Enters the Eastern Michigan game as the starting right tackle.
- 2018 (Senior): Has started the team's three games at right tackle ... Has been a team captain
 in one game ... Earned the start in the opener at No. 13/13 Stanford at right tackle, and again
 vs. Sacramento State and vs. No. 23/25 Arizona State (team captain).

- 2017 (Junior): Started the team's first five games at right tackle and 11 overall, while playing in all 13 games ... Earned his first career start in the opener against UC Davis, getting the nod at right tackle ... Also started at Arizona State, against No. 19/19 Stanford, at Air Force and vs. Northern Illinois ... Did not start at UNLV for the first time of the season, battling a hand injury, but logged snaps on the PAT and field goal unit ... Came in late to play vs. Boise State ... Returned to the starting lineup against Fresno State, where he was named to the MW Pro Football Focus Team of the Week for his play ... Followed with starts at Hawai'i, at San José State, against Nevada, vs. New Mexico and against Army West Point in the Armed Forces Bowl.
- 2016 (Sophomore): Played in the final 12 games of the season after missing the first two with a chest injury ... Mainly played on special teams ... Also had one unassisted tackle ... According to Pro Football Focus, logged 55 snaps on the offensive line on the year ... First five snaps came in his first career game at Northern Illinois ... Also played three snaps at South Alabama, 11 vs. UNLV, 10 against San José State, 11 at Utah State, eight vs. Hawai'i, three at Nevada, one vs. Colorado State and three at Wyoming in the MW Championship game ... Other appearances were vs. Fresno State, at Wyoming and vs. Houston in the Las Vegas Bowl.
- 2015 (Redshirt): Redshirted his first year at San Diego State.
- 2014 (Long Beach City College): Played one year at Long Beach City College in Long Beach, Calif. ... Helped lead the Vikings to a 9-2 overall record in 2014, including a 75-41 victory over Golden West in the Beach Bowl.
- High School: Played his high school ball at Lakewood High School ... Also was a member of the basketball team with the Lancers.
- Personal: Ryan Alexander Williams-Pope was born Oct. 17, 1996, in Inglewood, Calif. ... Son
 of Darnell and Michele Pope ... Was a three-star recruit by Rivals.com and a two-star recruit by
 Scout.com out of Long Beach City College ... Is majoring in social science.

Pope's Career Statistics

Season	GP	GS
2016	12	0
2017	13	11
2018	3	3
Career	28	14

Pope's Career Game-by-Game

Date	Opponent	GP	GS/POS
S.3.16	New Hampshire		DNP - Injured
S.10.16	California		DNP - Injured
S.17.16	at Northern Illinois	1	
0.1.16	at South Alabama	1	
0.8.16	UNLV*	1	
0.14.16	at Fresno State*	1	
0.21.16	San José State*	1	
0.28.16	at Utah State*	1	
N.5.16	Hawai'i*	1	
N.12.16	at Nevada*	1	
N.19.16	at Wyoming*	1	
N.26.16	Colorado State*	1	
D.3.16	at Wyoming@	1	
D.17.16	vs. Houston^	1	
S.2.17	UC Davis	1	RT
S.9.17		1	RT
S.16.17	No. 19/19 Stanford	1	RT
S.23.17	at Air Force*	1	RT
S.30.17		1	RT
0.7.17	at UNLV*	1	
0.14.17	Boise State*	1	
0.21.17	Fresno State*	1	RT
0.28.17	at Hawai'i*	1	RT
N.4.17	at San José State*	1	RT
N.18.17	Nevada*	1	RT
	New Mexico*	1	RT
D.23.17	vs. Army West Point+	1	RT
A.31.18	at No. 13/13 Stanford	1	RT
S.8.18	Sacramento State	1	RT
<u>S.15.18</u>	No. 23/25 Arizona State	1	RT

* - Mountain West game. @ - 2016 Mountain West Championship (War Memorial Stadium; Laramie, Wyo.). ^ - 2016 Las Vegas Bowl (Sam Boyd Stadium; Las Vegas, Nev.). + - 2017 Lockheed Martin Armed Forces Bowl (Amon Carter Stadium; Fort Worth, Texas).

#74 TYLER ROEMER

(ROW-mer)

Off. Tackle • Sophomore • 6-7 • 315 • Fernley, Nev. • Fernley HS

- At San Diego State: Big, physical lineman who possesses excellent technique, despite being
 just a sophomore ... Is slated to start at left tackle as the blindside blocker to quarterback Christian Chapman heading into the Eastern Michigan game after starting all 13 games last year
 and in the three games this season.
- 2018 (Sophomore): Is a preseason first-team all-Mountain West selection by the league media, Athlon Sports, Phil Steele Magazine and Street & Smith's ... Has started the team's three games at left tackle ... Earned the start in the opener at No. 13/13 Stanford, and again vs. Sacramento State and No. 23/25 Arizona State.
- 2017 (Freshman): Was named a USA Today Freshman All-American ... Earned second-team all-Mountain West accolades from the league's coaches and media ... Also was a third-team all-MW pick by Phil Steele Magazine ... Was named the team's Offensive Lineman of the Year ... Started the team's 13 games at left tackle as a redshirt freshman ... Earned his first career start in his first career game in the opener against UC Davis ... Also started at Arizona State, against No. 19/19 Stanford, at Air Force, vs. Northern Illinois, at UNLV, against Boise State, vs. Fresno State, at Hawai'i, San José State, against Nevada, vs. New Mexico and against Army West Point in the Armed Forces Bowl.
- 2016 (Redshirt): Traveled the entire season as the backup to senior Kwayde Miller, but ultimately did not play and ended up redshirting.
- High School: Played three years at Fernley High School in Fernley, Nev., starring on both sides of the ball ... Led the Vaqueros to back-to-back 7-2 league seasons after going 5-4 in 2013 ... Was all-league and all-state at both offensive and defensive line ... Also was chosen as the lineman of the year ... Recorded 108 tackles over the past three seasons, including 95 over the past two years (according to MaxPreps) ... Added seven sacks, three forced fumbles, two fumble recoveries, eight pass deflections and two blocked field goals ... Is a two-star recruit as an offensive tackle at both Rivals and Scout ... Also played two years of basketball, and was a member of the swimming and wrestling team one year apiece.
- Personal: Tyler Joseph Roemer was born March 6, 1998, in Reno, Nev. ... Son of William and Tara Roemer ... Also was recruited by Louisville ... Is majoring in interdisciplinary studies.

Roemer's Career Statistics

Season	GP	GS
2017	13	13
2018	3	3
Career	16	16

Roemer's Career Game-by-Game

Date	Opponent	GP	GS/POS
S.2.17	UC Davis	1	LT
S.9.17	at Arizona State	1	LT
S.16.17	No. 19/19 Stanford	1	LT
S.23.17	at Air Force*	1	LT
S.30.17	Northern Illinois	1	LT
0.7.17	at UNLV*	1	LT
0.14.17	Boise State*	1	LT
0.21.17	Fresno State*	1	LT
0.28.17	at Hawai'i*	1	LT
N.4.17	at San José State*	1	LT
N.18.17	Nevada*	1	LT
N.24.17	New Mexico*	1	LT
D.23.17	vs. Army West Point+	1	LT
A.31.18	at No. 13/13 Stanford	1	LT
S.8.18	Sacramento State	1	LT
S.15.18	No. 23/25 Arizona State	1	LT
* - Mour	tain West game + - 2017 Lockhood Martin Armed Force	oc Rowl (Amon Cartor Stadium

* - Mountain West game. + - 2017 Lockheed Martin Armed Forces Bowl (Amon Carter Stadium; Fort Worth, Texas).

MARK SALAZAR

Quarterback • RS-Freshman • 6-3 • 190 • San Diego, Calif. • Rancho Bernardo HS

- At San Diego State: An extremely accurate quarterback ... Continues to improve with practice reps ... Entered the season third on the depth chart behind upperclassmen Christian Chapman and Ryan Agnew, but is now the backup to Agnew with Chapman out with an injury.
- Freshman (2018): Has yet to play in a game this season ... Did not play in games against No. 13/13 Stanford, Sacramento State and No. 23/25 Arizona State.
- Redshirt (2017): Was on the travel squad the whole season as a true freshman, but did not see any action ... Ultimately ended up redshirting.
- High School: Played at nearby Rancho Bernardo High School ... Led the team to a 24-3 record over the past two years including an 11-1 mark as a senior in 2016 ... Was 257-for-374 (68.7 pct.) for 3,496 yards and 32 touchdowns against 11 interceptions over the last two years, according to MaxPreps ... Also rushed 52 times for 237 yards and seven additional touchdowns ... Was a three-star recruit by 247sports, and a two-star recruit by Rivals and Scout ... Received a grade of 80 by Scout.
- Personal: Mark Anthony Salazar was born April 22, 1999, in San Diego, Calif. ... Son of Robert Salazar and Lorie Atoe ... Picked the Aztecs over an offer from Fresno State, while drawing interest from Utah, Arizona, Colorado State and Utah State ... Is majoring in business administration with an emphasis in marketing.

#92 **KOBE SMITH**

Wide Receiver • TR-Freshman • 6-2 • 175 • Compton, Calif. • Junipero Serra HS

- At San Diego State: Is coming off a fantastic fall camp and will play right away as a true freshman ... Enters the Eastern Michigan game as the co-backup 'X' wide receiver with fellow true freshman Elijah Kothe.
- True Freshman (2018): Has played in the team's three games at wide receiver in a reserve role ... Has a 5-yard catch ... Came in for eight snaps in the opener at No. 13/13 Stanford, but did not record a stat ... Recorded his first career catch - a 5 -varder - in playing time (10 snaps) against Sacramento State ... Did not record a stat in three snaps against No. 23/25 Arizona State.
- High School: Played four seasons of varsity at Junipero Serra High School in Gardena, Calif. ... According to MaxPreps, finished with 119 receptions over the last three years for 1,914 yards (16.1 avg.) and 17 touchdowns ... Over his final two seasons totaled 107 catches for 1,689 yards (15.8 avg.) and 13 touchdowns ... Earned all-league honors each of his final three years ... A consensus three-star recruit by Rivals, 247sports and ESPN ... Received an ESPN scout grade of 78.
- Personal: Kobe L. Smith was born July 27, 2000, in Compton, Calif. ... Son of Anthony Smith and Julia Boyer ... According to Rivals, picked the Aztecs over other offers from USC, Notre Dame, Oregon, Washington State, Nebraska, Arizona, Fresno State, Oregon State, Rutgers, Illinois and San Jose State ... Is undecided on a major.

K. Smith's Career Statistics

Receiving

Season	GP	GS	Rec.	Yds.	Avg.	Long	TD	
2018	3	0	1	5	5.0	5	0	
Career	3	0	1	5	5.0	5	0	

Career/2018 Highs: Receptions: 1 vs. Sacramento State (9/8/18); Receiving Yards: 5 vs. Sacramento State (9/8/18); Long Reception: 5 vs. Sacramento State (9/8/18).

K. Smith's Career Game-by-Game

Bold indicates season high. * - Mountain West game.

Receiving

Date	Opponent G	P	GS	No.	Yds.	Avg.	Lg.	TD	TD Lengths
	at No. 13/13 Stanford						0	0	•
S.8.18	Sacramento State	1	0	1	5	5.0	5	0	
S.15.18	No. 23/25 Arizona State	1	0	0	0	0.0	0	0	

#17 **RON SMITH**

Cornerback • Junior • 6-0 • 170 • Oakland, Calif. • St. Mary's HS

• At San Diego State: Enters 2018 as the most experienced Aztec cornerback, having learned from two-time MW Defensive Player of the Year Damontae Kazee (2015-16) and all-MW first-

- team pick Kameron Kelly (2017) ... Was thrown into a starting position nine games into the season in 2016 and started the final six across from Kazee ... Then started all 13 at CB in 2017 and the first three games this year ... For the second straight year, is SDSU's only cornerback with a start heading into the season ... Also excels on special teams ... Has started the last 22 games, the longest streak on either side of the ball.
- 2018 (Senior): Is a preseason second-team all-Mountain West selection by Athlon Sports and a fourth-team pick by *Phil Steele Magazine* ... Has started the team's three games on the season ... Has 17 tackles (10 solo), 0.5 tackles for loss and a pass breakup ... Leads the Aztecs with 12 tackles on passing plays ... Started the opener, his 20th straight start, at No. 13/13 Stanford, registering four tackles ... Followed that up with six stops (three solo) vs. Sacramento State in another start ... Had a season-high seven tackles (five solo), including 0.5 tackles for loss, and a pass breakup.
- 2017 (Sophomore): Was named a preseason second-team all-Mountain West selection by Athlon Sports ... Had 62 tackles (46 solo), two interceptions for 27 yards, two tackles for loss, 16 pass breakups and a forced fumble on the season ... The 16 PBUs ranked second in SDSU single-season history (Marlon Andrews, 1990) ... His 1.38 pass deflections per game (PBU + INT) ranked 13th in the country ... Started for the seventh straight game in the opener against UC Davis, finishing with four tackles (all solo stops) and a 5-yard interception ... The interception was the fourth of his career and fourth in the last seven games ... The interception led to a touchdown pass from Christian Chapman to Kahale Warring ... Had six tackles (all solo) and a pass breakup at Arizona State in another start ... Had a team-high seven tackles (four solo), a 22-yard interception and a pass breakup in a start against No. 19/19 Stanford ... Came up with two tackles (one solo) in a start at Air Force ... Had a busy night with seven tackles (five solo) and a career-high three pass breakups in a start vs. Northern Illinois ... Had three tackles (two solo) and tied a career high with three PBUs for a second straight game at UNLY ... Was named to the MW *Pro Football Focus* Team of the Week for his play against the Rebels ... Came up with five tackles (all solo), including a 3-yard tackle for loss, and a pass breakup in a start against Boise State ... Had two tackles (one solo) and a pass breakup in a start vs. Fresno State ... Had two solo stops and two pass breakups at Hawai'i ... Tied a team high with eight tackles (four solo), while adding a pass breakup ... Registered three tackles (one solo) with two pass breakups against Nevada ... Made four tackles (three solo) with two pass breakups in a start vs. New Mexico ... Had a season-high nine tackles (eight solo) vs. Army West Point in the Armed Forces Bowl.
- 2016 (Freshman): Recorded 57 tackles (30 solo), three interceptions for 77 yards and two touchdowns, three pass breakups, a forced fumble and 0.5 tackles for loss, despite only starting the final six games of the season ... The two interceptions returned for a touchdown tied a SDSU single-season record and ranked as the third most in the country, while his 77 interception return yards ranked 46th ... Played in all 14 games ... Led the team with 13 tackles on special teams and 12 on the kick return unit ... Had two assisted tackles in his first career game on special teams vs. New Hampshire ... Logged statless time on special teams against California ... Made a solo stop on special teams at Northern Illinois ... Had another solo tackle on special teams at South Alabama Made a solo tackle on special teams against UNLY ... Had two tackles at Fresno State ... Did not record a stat in playing time against San José State ... Had a then career-high four tackles and his first two career pass breakups at Utah State in his most extensive action at cornerback of the season ... Had a then career-high seven tackles (four solo), a 14-yard interception return for a touchdown and two pass breakups in his first career start against Hawai'i ... The interception and touchdown were each the first of his career ... The touchdown put SDSU up, 21-0, early in the second quarter ... Matched his then career high with seven tackles at Nevada and had an interception for the second straight game ... The interception went for nine yards ... Also had his first career forced fumble ... Made seven tackles (third straight game with exactly seven stops) and 0.5 tackles for loss in a third straight start at Wyoming ... Had a then career-high nine tackles in a start vs. Colorado State ... Led the team in tackles for the first time of his career ... Registered five tackles (three solo) with a pass breakup at Wyoming in the 2016 MW Championship game ... Had a career-high 10 tackles (seven solo) and a 54-yard interception return for a touchdown in the Las Vegas Bowl against Houston ... Recorded his first career game with double-digits in tackles ... The interception was his third of the season, while the interception return for a score was his second ... Was named to the 2016-17 Associated Press and Athlon Sports all-bowl teams for his play in the Las Vegas
- 2015 (Redshirt): Utilized his redshirt season at SDSU.
- High School: Helped St. Mary's High go 21-6 (.778) over his final two years, including a 11-2 mark in 2014 ... Recorded a team-high 69 total tackles with two interceptions as a senior at St. Mary's High, according to MaxPreps ... Also added two interceptions for 117 yards, three pass deflections and a forced fumble ... Added team highs of 175 kick return yards (21.9 avg.)

- and 81 punt return yards (9.0 avg.) ... Helped lead the Panthers to an 11-2 overall record and an appearance in the CIF North Coast Division 4 championship game in 2014 ... Had a bigger year in 2013, recording a team-best 135 tackles (125 solo), two interceptions for 65 yards, six forced fumbles, three fumble recoveries and two pass deflections ... A three-star recruit by Rivals, Scout, 247sports and ESPN ... Received a scout grade of 86 by 247sports and a 75 by FSPN
- Personal: Ron Angelo William Smith was born Nov. 18, 1997, in Oakland, Calif. ... Son of Ron Smith and Mary Holly ... Picked San Diego State over offers from Air Force, Fresno State, Nevada, New Mexico, Utah, UTEP, Washington State and Wyoming, according to Rivals ... Is majoring in psychology.

R. Smith's Career Statistics

Season	GP	GS	UA	Α	TT	TFL	Sk	Int.	PBU	FF	FR
2016	14	6	30	27	57	0.5	0.0	3	3	1	0
2017	13	13	46	16	62	2.0	0.0	2	16	1	0
2018	3	3	10	7	17	0.5	0.0	0	0	0	0
Carper	30	22	86	50	136	3.0	0.0	5	19	2	0

Career Highs: Tackles: 10 vs. Houston (12/17/16); Tackles For Loss: 1.0 vs. Boise State (10/14/17), at Arizona State (9/9/17); Interceptions: 1, five times; Pass Breakups: 3 at UNLV (10/7/17), vs. Northern Illinois (9/30/17); Forced Fumbles: 1 at San José State (11/4/17), at Nevada (11/12/16); Defensive Touchdowns: 1 vs. Houston (12/17/16), vs. Hawai'i (11/5/16).

2018 Highs: Tackles: 7 vs. No. 23/25 Arizona State (9/15/18); Tackles For Loss: 0.5 vs. No. 23/25 Arizona State (9/15/18).

R. Smith's Career Game-by-Game

Date	Opponent	ĞΡ	GS	UA	A	TT	TFL	Sk.	Int.	PBU	FF	FR	
S.3.16	New Hampshire	1	0	0	2	2	0.0	0.0	0	0	0	0	
S.10.16	California	1	0	0	0	0	0.0	0.0	0	0	0	0	
S.17.16	at Northern Illinois	1	0	1	0	1	0.0	0.0	0	0	0	0	
0.1.16	at South Alabama	1	0	1	0	1	0.0	0.0	0	0	0	0	
0.8.16	UNLV*	1	0	1	0	1	0.0	0.0	0	0	0	0	
0.14.16	at Fresno State*	1	0	0	2	2	0.0	0.0	0	0	0	0	
0.21.16	San José State*	1	0	0	0	0	0.0	0.0	0	0	0	0	
0.28.16	at Utah State*	1	0	1	3	4	0.0	0.0	0	2	0	0	
N.5.16	Hawai'i*	1	1	4	3	7	0.0	0.0	1	0	0	0	
N.12.16	at Nevada*	1	1	6	1	7	0.0	0.0	1	0	1	0	
N.19.16	at Wyoming*	1	1	3	4	7	0.5	0.0	0	0	0	0	
N.26.16	Colorado State*	1	1	2	7	9	0.0	0.0	0	0	0	0	
D.3.16	at Wyoming@	1	1	3	2	5	0.0	0.0	0	1	0	0	
D.17.16	vs. Houston^	1	1	7	3	10	0.0	0.0	_1_	0	0	0	
S.2.17	UC Davis	1	1	4	0	4	0.0	0.0	1	0	0	0	
S.9.17	at Arizona State	1	1	6	0	6	1.0	0.0	0	1	0	0	
S.16.17	No. 19/19 Stanford	1	1	4	3	7	0.0	0.0	1	1	0	0	
S.23.17	at Air Force*	1	1	1	1	2	0.0	0.0	0	0	0	0	
S.30.17	Northern Illinois	1	1	5	2	7	0.0	0.0	0	3	0	0	
0.7.17	at UNLV*	1	1	2	1	3	0.0	0.0	0	3	0	0	
0.14.17	Boise State*	1	1	5	0	5	1.0	0.0	0	1	0	0	
0.21.17	Fresno State*	1	1	1	1	2	0.0	0.0	0	1	0	0	
0.28.17	at Hawai'i*	1	1	2	0	2	0.0	0.0	0	2	0	0	
N.4.17	at San José State*	1	1	4	4	8	0.0	0.0	0	1	1	0	
N.18.17	Nevada*	1	1	1	2	3	0.0	0.0	0	2	0	0	
N.24.17	New Mexico*	1	1	3	1	4	0.0	0.0	0	2	0	0	
D.23.17	vs. Army West Point+	1	1	7	1	9	0.0	0.0	0	0	0	0	
A.31.18	at No. 13/13 Stanfor	d 1	1	2	2	4	0.0	0.0	0	0	0	0	
S.8.18	Sacramento State	1	1	3	3	6	0.0	0.0	0	0	0	0	
S.15.18	No. 23/25 Arizona Sta	te 1	1	5	2	7	0.5	0.0	0	0	0	0	

Bold indicates season high. * - Mountain West game. @ - 2016 Mountain West Championship (War Memorial Stadium; Laramie, Wyo.). ^ - 2016 Las Vegas Bowl (Sam Boyd Stadium; Las Vegas, Nev.). + - 2017 Lockheed Martin Armed Forces Bowl (Amon Carter Stadium; Fort Worth, Texas).

#44 KYAHVA TEZINO

(KEY-ah-va Tah-ZEENO)

Linebacker ● Junior ● 6-0 ● 230 ● Los Angeles, Calif. ● Salesian HS

• At San Diego State: Explosive athlete who broke out with a solid second half of the season

- last year as a sophomore ... Will be counted on for even more snaps in 2018, especially after a strong fall camp ... <u>Numbers over his last eight games (all starts) 83 tackles and 9.5 tackles for loss; numbers over his first 17 games (no starts) eight tackles and one tackle for loss ... <u>Has three double-digit tackle games (one this year)</u> ... <u>Has led the team in tackles in seven games (all happened over the team's last eight)</u>.</u>
- 2018 (Junior): Is a preseason fourth-team all-Mountain West selection by Athlon Sports ... Has started the team's only game ... Has 27 tackles, including 3.5 tackles for loss, two sacks and three quarterback hurries, all which lead the team ... Ranks in a tie for fifth in the Mountain West in sacks per game (0.67) and a tie for sixth in tackles per game (9.00) ... Also leads SDSU in tackles on rush plays (20) ... Has been named to the Pro Football Focus Mountain West Team of the Week for each of the first two games this season ... Opened his season with his third consecutive double-digit tackle game, recording 11 with 0.5 tackles for loss and a QBH at No. 13/13 Stanford ... For his efforts, was named to the Pro Football Focus Mountain West Team of the Week ... Tied for the team lead with seven stops (six solo), a 4-yard tackle for loss and two quarterback hurries in a start vs. Sacramento State ... Was named to the Pro Football Focus Mountain West Team of the Week for a second straight game ... Had another good game vs. No. 23/25 Arizona State, making nine tackles (five solo), two tackles for loss and a 2-yard sack ... The nine tackles led the team.
- 2017 (Sophomore): Played in 11 of the team's 13 games with five starts, all over the final five games ... Had 59 tackles (35 solo), six tackles for loss, two sacks, a pass breakup and six quarterback hurries ... Played in the opener vs. UC Davis, at Arizona State and vs. No. 19/19 Stanford without making the stat sheet ... Did not play at Air Force ... Played three snaps on defense against Northern Illinois without recording a stat ... Had an assisted tackle at UNLY ... Did not play vs. Boise State ... Had two tackles (both solo) vs. Fresno State ... Had a then career-high and team-high seven tackles in his first career start at Hawai'i after entering the game with eight total tackles in the first 17 games of his career ... Also added his first two quarterback hurries ... Had another big game the following week in a second straight start at San José State, making a then career-high nine tackles (six solo), a career-best two sacks, a then career-high 2.5 tackles for loss and two quarterback hurries ... For his efforts was named to the Pro Football Focus MW Team of the Week ... Registered nine tackles (five solo) with a 2yard tackle for loss, a pass breakup and two quarterback hurries in a third straight start vs. Nevada ... Had a then career-high 14 tackles and tied a career high with 2.5 tackles for loss in a start vs. New Mexico ... Had a career-high 17 tackles with a quarterback hurry for loss against Army West Point in the Armed Forces Bowl, earning all-bowl honors from Sports Illustrated ... The 17 tackles were the most by an Aztec since Corey Boudreaux (21) and Andrew Preston (18) on Oct 11, 2008 vs. Air Force ... It was his second straight game with double-digits in tack-
- 2016 (Freshman): Played in 11 of the team's 14 games, mainly on special teams ... Had five tackles (two solo), including 1.5 sacks (and tackles for loss) for seven yards ... Played in the first three games of the season, including his first three defensive snaps in the opener against New Hampshire ... Did not play in the team's next three games ... Had his first career tackle a 5-yard sack in three snaps vs. San José State ... Had a career-high four tackles, including 0.5 sacks (and 0.5 TFL) in a career-best 18 snaps at Utah State ... Played his final three defensive snaps of the season the following week vs. Hawai'i without recording a stat ... Also played statless time at Nevada, at Wyoming, vs. Colorado State, at Wyoming in the Mountain West Championship and against Houston in the Las Vegas Bowl.
- 2015 (Redshirt): Redshirted his first year at SDSU, where he was named the team's defensive scout player of the year.
- High School: Starred on both sides of the ball in his three-year career at Salesian High School in Los Angeles, rushing for 1,704 yards and 13 touchdowns on 178 attempts (9.6 avg.) on offense and making 343 tackles (293 solo) and nine interceptions ... Led the team in tackles all three seasons, making 112 (99 solo) in 2014, 122 (96 solo) in 2013 and 109 (98 solo) in 2012 ... Rushed for 1,063 yards and six touchdowns on 115 carries (9.2 avg.) as a senior and 513 rushing yards and six touchdowns on 51 carries (10.1 avg.) as a junior ... Led the Mustangs to a 23-4 (.852) record from 2012-13 ... Was a four-star recruit by all four of the major recruiting services ESPN, Rivals, Scout and 247sports ... Among linebackers, was rated as the 16th best by ESPN, 18th best by 247sports, 19th best by ESPN and 20th by Scout ... Received a grade of 93 by 247sports and an 81 by ESPN.
- Personal: Kyahva Montrell Tezino was born June 21, 1997, in Los Angeles, Calif. ... Son Charles and Kelly Tezino ... Picked the Aztecs over numerous offers, including Boise State, California, Arizona, Arizona State, Colorado, Colorado State, Miami (Fla.), SMU, UCLA, Utah, Washington, Washington State and Wisconsin ... Is majoring in interdisciplinary studies.

Tezino's Career Statistics

Season	GP	GS	UA	Α	TT	TFL	Sk	Int.	PBU	FF	FR
2016	11	0	2	3	5	1.5	1.5	0	0	0	0
2017	11	5	35	24	59	6.0	2.0	0	1	0	0
2018	3	3	11	16	27	3.5	2.0	0	0	0	0
Career	25	8	48	43	91	11.0	5.5	0	1	0	0

Career Highs: <u>Tackles</u>: 17 vs. Army West Point (12/23/17); <u>Tackles For Loss</u>: 2.5 vs. New Mexico (11/24/17), at San José State (11/4/17); <u>Sacks</u>: 2.0 at San José State (11/4/17); <u>Pass Breakups</u>: 1 vs. Nevada (11/18/17).

2018 Highs: Tackles: 11 at No. 13/13 Stanford (8/31/18); Tackles For Loss: 2.0 vs. No. 23/25 Arizona State (9/15/18); Sacks: 1.0 vs. No. 23/25 Arizona State (9/15/18), vs. Sacramento State (9/8/18).

Tezino's Career Game-by-Game

lezino	s Career Game-by	-Gu	me										
Date	Opponent	GP	GS	UA	Α	TT	TFL	Sk.	Int.	PBU	FF	FR	
S.3.16	New Hampshire	1	0	0	0	0	0.0	0.0	0	0	0	0	
S.10.16	California	1	0	0	0	0	0.0	0.0	0	0	0	0	
S.17.16	at Northern Illinois	1	0	0	0	0	0.0	0.0	0	0	0	0	
0.1.16	at South Alabama		- Did I	Not Pla	у								
0.8.16	UNLV*		- Did I	Not Pla	у								
0.14.16	at Fresno State*		- Did I	Not Pla	у								
0.21.16	San José State*	1	0	1	0	1	1.0	1.0	0	0	0	0	
0.28.16	at Utah State*	1	0	2	2	4	0.0	0.0	0	0	0	0	
N.5.16	Hawai'i*	1	0	0	0	0	0.0	0.0	0	0	0	0	
N.12.16	at Nevada*	1	0	0	0	0	0.0	0.0	0	0	0	0	
N.19.16	at Wyoming*	1	0	0	0	0	0.0	0.0	0	0	0	0	
N.26.16	Colorado State*	1	0	0	0	0	0.0	0.0	0	0	0	0	
D.3.16	at Wyoming@	1	0	0	0	0	0.0	0.0	0	0	0	0	
D.17.16	vs. Houston^	1	0	0	0	0	0.0	0.0	0	0	0	0	
S.2.17	UC Davis	1	0	0	0	0	0.0	0.0	0	0	0	0	
S.9.17	at Arizona State	1	0	0	0	0	0.0	0.0	0	0	0	0	
S.16.17	No. 19/19 Stanford	1	0	0	0	0	0.0	0.0	0	0	0	0	
S.23.17	at Air Force*			- Did N	ot P	lay	-						
S.30.17	Northern Illinois	1	0	0	0	0	0.0	0.0	0	0	0	0	
0.7.17	at UNLV	1	0	0	1	1	0.0	0.0	0	0	0	0	
0.14.17	Boise State*			- Did N	ot P	lay	-						
0.21.17	Fresno State*	1	0	2	0	2	0.0	0.0	0	0	0	0	
0.28.17	at Hawai'i*	1	1	4	3	7	0.0	0.0	0	0	0	0	
N.4.17	at San José State*	1	1	6	3	9	2.5	2.0	0	0	0	0	
N.18.17	Nevada*	1	1	5	5	9	1.0	0.0	0	1	0	0	
N.24.17	New Mexico*	1	1	7	7	14	2.5	0.0	0	0	0	0	
D.23.17	vs. Army West Point+	1	1	11	6	17	0.0	0.0	0	0	0	0	
A.31.18	at No. 13/13 Stanford	1	1	4	7	11	0.5	0.0	0	0	0	0	
S.8.18	Sacramento State	1	1	2	5	7	1.0	1.0	0	0	0	0	
S.15.18	No. 23/25 Arizona Stat	te 1	1	5	4	9	2.0	1.0	0	0	0	0	

Bold indicates season high. * - Mountain West game. @ - 2016 Mountain West Championship (War Memorial Stadium; Laramie, Wyo.). ^ - 2016 Las Vegas Bowl (Sam Boyd Stadium; Las Vegas, Nev.). + - 2017 Lockheed Martin Armed Forces Bowl (Amon Carter Stadium; Fort Worth, Texas).

#76 ZACHARY THOMAS

Off. Guard • Sophomore • 6-5 • 300 • Carlsbad, Calif. • Carlsbad HS

- At San Diego State: A local lineman out of Carlsbad High School who will be in the mix for
 playing time this year after working as a reserve last year ... Has solid technique ... Entered
 2018 as the projected starting right tackle, but can also play guard ... Is currently battling a
 knee injury.
- 2018 (Sophomore): Has played in all three games this season, starting twice at right guard
 ... Played in the opener in big package situations and on special teams ... Earned this first
 career start at right guard in the home opener vs. Sacramento State ... Also started at right
 guard vs. No. 23/25 Arizona State.
- 2017 (Freshman): Played in all 13 games on the season in a reserve role ... Also came into block on PATs and field goals ... Logged 31 snaps on offense on the season, according to Pro Football Focus ... Played six snaps at Hawai'i, 23 at San Jose State and two against New Mexico.
- 2016 (Redshirt): Redshirted his first year behind an offensive line that started four seniors

and a junior.

- High School: Two-year letterwinner at Carlsbad (Calif.) High School ... Alongside fellow 2016
 recruit Troy Cassidy, helped lead Carlsbad to an Avocado West League championship and perfect
 4-0 mark in league play in 2015 ... All-CIF San Diego Section first team offense and Avocado
 West League first team honoree his senior season after recording 47 tackles (4.7 per game),
 34 solo, and a team-high 11 tackles for loss, according to MaxPreps ... Made three sacks ...
 Five or more solo tackles in three contests ... Notched two tackles for loss in four of 10 games
 ... A two-star recruit by Rivals and Scout ... Played in the Alex Spanos All-Star Football Classic.
- Personal: Zachary Robert Thomas was born May 26, 1998, in San Diego ... Son of Mike and Wendy Thomas ... Brother, Cameron, is a defensive lineman on the team ... Also received offers from Colorado State, Nevada, New Mexico and UNLY ... Is majoring in public administration.

Za. Thomas' Career Statistics

Season	GP	GS	
2017	13	0	
2018	3	2	
Career	16	2	

Za. Thomas' Career Game-by-Game

Date	Opponent	GP	GS/POS
S.2.17	UC Davis	1	
S.9.17	at Arizona State	1	
S.16.17	No. 19/19 Stanford	1	
S.23.17	at Air Force*	1	
S.30.17	Northern Illinois	1	
0.7.17	at UNLV*	1	
0.14.17	Boise State*	1	
0.21.17	Fresno State*	1	
0.28.17	at Hawai'i*	1	
N.4.17	at San José State*	1	
N.18.17	Nevada*	1	
N.24.17	New Mexico*	1	
D.23.17	vs. Army West Point+	1	
A.31.18	at No. 13/13 Stanford	1	
S.8.18	Sacramento State	1	RG
S.15.18	No. 23/25 Arizona State	1	RG
* Moun	tain West game + 2017 Lockhood Martin Armed	Forces Rowl (A	mon Cartor Stadium

* - Mountain West game. + - 2017 Lockheed Martin Armed Forces Bowl (Amon Carter Stadium; Fort Worth, Texas).

#14 TARIQ THOMPSON

(tah-REEK)

Warrior • Sophomore • 6-0 • 200 • San Diego, Calif. • St. Augustine HS

- At San Diego State: Athletic safety who impressed the coaching staff in fall camp and started
 right away ... Reads the offensive extremely well ... Will start at one of the two Warrior spots
 in Rocky Long's 3-3-5 defense ... <u>Father, Tracy, played safety at San Diego State from 1982-</u>
 85
- 2018 (Sophomore): Is a preseason first-team all-Mountain West selection by the league's media and Street & Smith's, and a second-team pick by Athlon Sports and Phil Steele Magazine ... Has started the team's three games, recording 10 tackles (six solo), including 0.5 tackles for loss, and a pass breakup ... Started for a 14th straight game at No. 13/13 Stanford in the opener, registering five tackles (three solo) with 0.5 TFL and a pass breakup ... Registered an assisted tackle in a start vs. Sacramento State ... Had four tackles (three solo) in a start vs. No. 23/25 Arizona State.
- 2017 (True Freshman): Was named a freshman All-American by both FWAA and USA Today ... Also was a second-team all-Mountain West selection by the league's coaches and media ... Also was chosen as a Pro Football Focus first-team all-MW pick and a second-team all-MW pick by Phil Steele Magazine ... Earned the Co-Outstanding Freshman Award (with Keith Ismael) ... Started the team's 13 games, making 63 tackles (46 solo), with three tackles for a loss of 27 yards, five interceptions for 83 yards and a touchdown, a forced fumble, a fumble recovery, four pass breakups and three quarterback hurries ... Tied for the FBS lead among true freshmen with five interceptions, while ranking in a tie for second among all FBS freshmen ... Tied for the MW lead and tied for 15th nationally in interceptions per game (0.38) ... Was the only freshman in the country with multiple interceptions in multiple games ... His 63 tackles tied

SAN DIEGO STATE GAME NOTES / vs. Eastern Michigan / Sept. 22, 2018

page 50

Trey Lomax (2014) for the most tackles among freshmen in the Rocky Long defensive coordinator era (since 2009) ... Became the first Aztec true freshman to start on defense against UC Davis since Leon McFadden started at Colorado State on Oct. 24, 2009 ... Was also the first SDSU true freshman to start an opener on defense since McFadden started the 2009 opener at UCLA ... Was the first Aztec true freshman to start on either side of the ball since current fullback Nick Bawden started at quarterback at Fresno State on Oct. 3, 2014 ... Had an impressive debut with a game-high-tying four tackles (all solo), including a 3-yard tackle for loss, an interception and a forced fumble ... The interception led to a John Baron II field goal to put the Aztecs up, 3-0 ... Had another good outing at Arizona State in a start, coming up with three solo tackles and a fumble recovery (first of career) ... Made two tackles (one solo) in a third straight start against No. 19/19 Stanford ... Had four tackles (three solo), including a 23-yard tackle for loss on a high snap on a punt at Air Force ... Finished with six tackles and a career-best two interceptions against Northern Illinois ... Had an 83-yard interception return for a touchdown, SDSU's longest since Leon McFadden had a 96-yard interception score at Fresno State on Sept. 29, 2012, the fourth longest by an Aztec since at least 1996 and tied for the 18th-longest interception in FBS play ... Came up with four stops (two solo) and a quarterback hurry in a sixth straight start at UNLY ... Had six tackles (five solo), while adding a pass breakup and a guarterback hurry in a start vs. Boise State ... Registered four tackles (three solo) in a start against Fresno State ... Had two tackles (one solo) in a start at Hawai'i ... Registered three tackles (one solo) in a start at San José State ... Made a career-high nine tackles (seven solo) vs. Nevada ... Was named the MW Defensive Player of the Week and to the Pro Football Focus MW Team of the Week for his play against New Mexico, when he had eight tackles (six solo), a career-hightying two interceptions, a career-high two pass breakups and a tackle for loss ... Was one of four FBS players with multiple interceptions in multiple games and the only freshman on that list ... His eight-plus tackle game and two-plus interception contest was just the 11th in FBS play at the time and the only one by a freshman ... Finished his season with a career-hightying nine tackles (seven solo), a pass breakup and a guarterback hurry against Army West Point in the Armed Forces Bowl.

- High School: Earned four letters at St. Augustine High School here in San Diego ... Led the Saints to a pair of 10-3 seasons in 2015 and 2016 ... According to MaxPreps, finished his four-year career with 217 tackles (139 solo), four tackles for loss, 11 interceptions for 151 yards, 38 pass deflections, three forced fumbles, a fumble recovery, a sack and two blocked field goals ... On the offensive side of the ball was used as a receiver, where he made 85 catches for 1,167 yards (13.7 avg.) and 15 touchdowns over the past three seasons ... Had a total of 17 touchdowns over his career, including 15 receiving, one interception and one kick return ... Was a two-time all-CIF selection and a three-time all-Eastern League pick ... Also was the team's MVP ... A three-star recruit by ESPN, and a two-star recruit by Rivals and 247sports ... Received a grade of 78 by 247sports and a 71 by ... Also played basketball at St. Augustine High School.
- Personal: Tariq Edward Thompson was born Aug. 9, 1999, in San Diego, Calif. ... Son of Anne Ford-Thompson ... Chose the Aztecs over offers from Fresno State and Northern Arizona ... Undecided on a major.

Ta. Thompson's Career Statistics

Season	GP	GS	UA	A	TT	TFL	Sk	Int.	PBU	FF	FR
2017	13	13	46	17	63	3.0	0.0	5	4	1	1
2018	3	3	6	4	10	0.5	0.0	0	1	0	0
Carpor	16	16	52	21	73	3.5	0.0	5	5	- 1	1

Career Highs: Tackles: 9 vs. Army West Point (12/23/17), vs. Nevada (11/18/17); Tackles For Loss: 1.0 vs. New Mexico (11/24/17), at Air Force (9/23/17), vs. UC Davis (9/2/17); Interceptions: 2 vs. New Mexico (11/24/17), vs. Northern Illinois (9/30/17); Pass Breakups: 2 vs. New Mexico (11/24/17); Forced Fumbles: 1 vs. UC Davis (9/2/17); Fumble Recoveries: 1 at Arizona State (9/9/17); Defensive Touchdowns: 1 vs. Northern Illinois (9/30/17).

2018 Highs: Tackles: 5 at No. 13/13 Stanford (8/31/18); Tackles For Loss: 0.5 at No. 13/13 Stanford (8/31/18); Pass Breakups: 1 at No. 13/13 Stanford (8/31/18).

Ta. Thompson's Career Game-by-Game

Date	Opponent	GP	GS	UA	A	TT	TFL	Sk.	Int.	PBU	FF	FR	
S.2.17	UC Davis	1	1	4	0	4	1.0	0.0	1	0	1	0	
S.9.17	at Arizona State	1	1	3	0	3	0.0	0.0	0	0	0	1	
S.16.17	No. 19/19 Stanford	1	1	1	1	2	0.0	0.0	0	0	0	0	
S.23.17	at Air Force*	1	1	3	1	4	1.0	0.0	0	0	0	0	
S.30.17	Northern Illinois	1	1	4	2	6	0.0	0.0	2	0	0	0	
0.7.17	at UNLV*	1	1	2	2	4	0.0	0.0	0	0	0	0	
0.14.17	Boise State*	1	1	5	1	6	0.0	0.0	0	1	0	0	

0.21.17	Fresno State*	1	1	3	1	4	0.0	0.0	0	0	0	0
0.28.17	at Hawai'i*	1	1	1	1	2	0.0	0.0	0	0	0	0
N.4.17	at San José State*	1	1	1	2	3	0.0	0.0	0	0	0	0
N.18.17	Nevada*	1	1	7	2	9	0.0	0.0	0	0	0	0
N.24.17	New Mexico*	1	1	6	2	8	1.0	0.0	2	2	0	0
D.23.17	vs. Army West Point+	1	1	7	2	9	0.0	0.0	0	1	0	0
A.31.18	at No. 13/13 Stanford	1	1	3	2	5	0.5	0.0	0	1	0	0
S.8.18	Sacramento State	1	1	3	3	6	0.0	0.0	0	0	0	0
S.15.18	No. 23/25 Arizona State	1	1	3	1	4	0.0	0.0	0	0	0	0

Bold indicates season high. * - Mountain West game. + - 2017 Lockheed Martin Armed Forces Bowl (Amon Carter Stadium; Fort Worth, Texas).

#18 TRENTON THOMPSON

Warrior • Sophomore • 6-2 • 200 • Palm Springs, Calif. • Palm Springs HS

- At San Diego State: Athletic, hard-hitting safety who backed up three-time all-Mountain
 West pick Malik Smith for most of the 2016 season as a true freshman ... Was sidelined with
 an injury early last year, ultimately using his redshirt ... Is projected to back up former high
 school teammate Tayler Hawkins this weekend vs. Eastern Michigan, but is unable to play the
 first half because of a targeting call in the Arizona State game.
- 2018 (Sophomore): Has played in all three games with two starts ... Has 17 tackles (11 solo), a sack (and TFL) and a pass breakup ... Earned his first career start in the opener at No. 13/13 Stanford, where he had four tackles (two solo) and a pass breakup, playing all 65 snaps ... Had a then career-high six stops (three solo) vs. Sacramento State in another start, playing 33 of the 51 defensive snaps ... Followed with a career-high seven tackles (six solo) and a 7-yard sack off the bench vs. No. 23/21 Arizona State, before being ejected with six seconds remaining for a targeting call ... The sack and tackle for loss were the first of his career ... Logged 37 of the team's 70 snaps.
- 2017 (Redshirt): Had one solo tackle in three games ... Played in the opener off the bench
 against UC Davis, recording a solo stop ... Played at Arizona State and against No. 19/19 Stanford on special teams, but did not record a stat ... Missed the rest of the season with a leg
 injury, but was able to redshirt.
- 2016 (True Freshman): Had nine tackles and a pass breakup on the season, despite playing in only eight games ... Was one of three true freshmen to play on defensive side of the ball (also Troy Cassidy and Kyrie Woods) ... According to Pro Football Focus, logged 47 snaps on the season ... Did not play and wasn't on the travel squad for the first five games of the season ... Was on the travel squad for the first time of the season at Fresno State, but did not play ... Had four tackles (three solo) in his first career game against San Jose State, all on special teams ... Ended up logging 13 stats on defense vs. the Spartans ... Had an assisted tackle at Utah State in five snaps ... Registered one solo tackle and had his first pass breakup against Hawai'i in a career-high 22 snaps ... Had an assisted tackle at Nevada ... Logged one snap, but did not record a stat at Wyoming ... Had a solo tackle on special teams against Colorado State ... Did not record a stat in three snaps and special teams action at Wyoming in the MW Championship game ... Logged a solo stop in three snaps vs. Houston in the Las Vegas Bowl.
- High School: Earned two letters and played three years at Palm Springs High School in Palm Springs, Calif. ... Helped the Indians go 24-3 (.889), including a 11-1 (.917) mark in league play over his final two years ... Led the 2015 squad to a CIF Championship ... Logged 219 total tackles (134 solo) over his three years (according to MaxPreps), adding seven tackles for loss, four interceptions, seven pass deflections, six forced fumbles, two fumble recoveries, four blocked field goals and two blocked punts ... Also caught 16 passes for 325 yards (20.3 avg.) and three touchdowns as a senior in 2015 ... A three-star recruit by Scout and 247sports, and a two-star recruit by Rivals ... Received a grade of 87 by 247sports ... Scout ranked him as the 15th-best outside linebacker in the 2016 class and the 23rd best on the West Coast.
- Personal: Trenton Thompson was born Dec. 18, 1997, in Palm Springs, Calif. ... Chose the Aztecs over offers from Colorado State, Nevada, Northern Arizona, UNLV, Utah State and Wyoming ... Is majoring in social science.

Tr. Thompson's Career Statistics

Season	GP	GS	UA	Α	TT	TFL	Sk	Int.	PBU	FF	FR
2016	8	0	6	3	9	0.0	0.0	0	1	0	0
2017	3	0	1	0	1	0.0	0.0	0	0	0	0
2018	3	3	11	6	17	1.0	1.0	0	1	0	0
Career	13	3	18	9	27	1.0	1.0	0	1	0	0

Career Highs: Tackles: 7 vs. No. 23/25 Arizona State (9/15/18): Tackles For Loss: 1.0 vs.

No. 23/25 Arizona State (9/15/18); Sacks: 1.0 vs. No. 23/25 Arizona State (9/15/18); Pass Breakups: 1 at No. 13/13 Stanford (8/31/18), vs. Hawai'i (11/5/16).

2018 Highs: Tackles: 7 vs. No. 23/25 Arizona State (9/15/18); Tackles For Loss: 1.0 vs. No. 23/25 Arizona State (9/15/18); Sacks: 1.0 vs. No. 23/25 Arizona State (9/15/18); Pass Breakups: 1 at No. 13/13 Stanford (8/31/18).

Tr. Thompson's Career Game-by-Game

	mpson s Career G		•				TEI	CI.	11	יומם		ГD
Date 5.3.16	Opponent New Hampshire	GP		UA Did N				SK.	INT.	PBU	FF	rĸ
S.10.16	California											
S.10.16	at Northern Illinois			Did N								
0.1.16	at South Alabama			Did N		•						
	at South Alabama UNLV*			Did N								
0.8.16 0.14.16				Did N Did N								
	San José State*	1	0	וים וא 3	01 F1	uy 4	0.0	0.0	0	0	0	0
0.21.10		1	0	0	i	1	0.0	0.0	0	0	0	0
N.5.16	Hawai'i*	1	0	1	0	1	0.0	0.0	0	0	0	0
	at Nevada*	1	0	0	1	1	0.0	0.0	0	0	0	0
N.12.16		1	0	0	0	0	0.0	0.0	0	0	0	0
	Colorado State*	1	0	1	0	1	0.0	0.0	0	0	0	0
D.3.16	at Wyoming@	i	0	0	0	0	0.0	0.0	0	0	0	0
	vs. Houston^	i	0	1	0	1	0.0	0.0	0	0	0	0
S.2.17	UC Davis	-¦	0	i	0	i	0.0	0.0	0	0	0	0
S.9.17	at Arizona State	i	0	0	0	0	0.0	0.0	0	0	0	0
S.16.17	No. 19/19 Stanford	i	0	0	0	0	0.0	0.0	0	0	0	0
S.23.17	at Air Force*	'	•	-	-	-	0.0 Injure		U	U	U	U
S.30.17	Northern Illinois						Injure					
0.7.17	at UNLV*						Injure					
0.7.17						•	Injure					
	Fresno State*						Injure					
0.28.17							Injure					
N.4.17	at San José State*						Injure					
N.18.17						•	Injure					
N.24.17							Injure					
	vs. Army West Point+						Injure					
	at No. 13/13 Stanfor		1	2	2	4	0.0	0.0	0	1	0	0
S.8.18	Sacramento State	1	i	3	3	6	0.0	0.0	0	0	0	0
S.15.18			0	6	1	7	1.0	1.0	0	0	0	0
	icatos coason high *									Mact C	_	

Bold indicates season high. * - Mountain West game. @ - 2016 Mountain West Championship (War Memorial Stadium; Laramie, Wyo.). ^ - 2016 Las Vegas Bowl (Sam Boyd Stadium; Las Vegas, Nev.). + - 2017 Lockheed Martin Armed Forces Bowl (Amon Carter Stadium; Fort Worth, Texas).

#7 FRED TREVILLION

Wide Receiver • Senior • 6-2 • 200 • Brookhaven, Miss. • Southwest Miss. CC

- At San Diego State: Rejoined the Aztecs in the spring 2017 after spending 2016 at Southwest
 Mississippi College ... Originally signed with the 2014 Aztec class and played Warrior (safety)
 in 2014, seeing plenty of time on special teams ... Played wide receiver at SMC and again last
 year at SDSU ... Ranks sixth among active FBS players in career catch average (23.8, min. 16
 receptions) ... Is listed as the starting 'X' receiver heading into Eastern Michigan.
- 2018 (Senior): Has played in all hree games with two starts, making four catches for 54 yards (13.5 avg.) with a long of 27 yards ... Has been a team captain in one game ... Earned the start in the opener at No. 13/13 Stanford, where he had two catches for 29 yards (14.5 avg.) with a long of 19 yards ... Had another two catches for 25 yards (12.5 avg.) off the bench vs. Sacramento State in a captain role with a long of 16 yards ... Earned the start against No. 23/25 Arizona State, but did not record a stat.
- 2017 (Junior): Played in all 13 games at wide receiver, starting twice ... Had 12 catches for 327 yards, averaging 27.2 yards per grab ... Had a long of 89 yards, which was tied for the ninth-longest catch in FBS play ... Also had three rushes for 11 yards (3.7 avg.) with a long of 10 yards ... Led the country with a 27.2-yard catch average (min. 10 rec.) ... Logged time off the bench in the opener against UC Davis, his first appearance as an Aztec since 2014 ... Finished with two receptions for 38 yards (19.0 avg.) with a long of 24 yards ... The 19.0 average led the team (min. 2 catches) ... Did not find the stat sheet in time off the bench at Arizona State ... Started for the first time of his career against No. 19/19 Stanford, but did not make a catch

... Did not find the stat sheet in time off the bench at Air Force or vs. Northern Illinois ... Made a 7-yard catch in a reserve role at UNLY ... Had two catches for 128 yards and a touchdown off the bench against Boise State ... Recorded his first career 100-yard receiving game, second by an Aztec in 2017 (also Mikah Holder) and 83rd by a SDSU player in program history (322nd occasion) ... Had an 89-yard touchdown catch, the fourth-longest passing play in SDSU history, the longest by an Aztec since Vincent Brown caught a 90-yarder from Ryan Lindley vs. No. 25 Utah on Nov. 20, 2010, and tied for the ninth longest in FBS play in 2017 ... Gave SDSU backto-back 100-yard receivers (Mikah Holder & Fred Trevillion) for the first time since Ezell Ruffin in 2013 (Oct. 26 & Nov. 2) ... Also gave SDSU its first back-to-back 100-yard receiving games from different players (Holder and Trevillion) since 2012 (Ezell Ruffin on Sept. 8 and Gavin Escobar on Sept. 15) ... The touchdown was the first of his career and put SDSU on the scoreboard ... Earned the start the following weekend against Fresno State, but did not make a catch ... Also did not make a catch in playing time at Hawai'i ... Made a 40-yard reception off the bench at San José State and added a career-long 10-yard rush ... Had a 13-yard catch in a reserve role against Nevada ... Also had a 4-yard rush ... Caught two passes for 67 yards and (33.5 avg.) and a touchdown in a reserve role against New Mexico ... Recorded his second touchdown catch of the season (and of his career) ... Had game highs of three catches and 34 receiving yards in reserve role against Army West Point in the Armed Forces Bowl ... The three receptions were also a career best.

- 2016 (at Southwest Mississippi College): Played in six games for Southwest Mississippi
 College at wide receiver ... Caught eight balls for 231 yards and two touchdowns ... Best game
 was against Mississippi Gulf Coast, where he had three catches for 148 yards (49.3 avg.) and
 two touchdowns with a long of 73 yards.
- 2014 (True Freshman): Played in 12 games on defense as a true freshman, recording five tackles (three solo) ... Did not play in the opener vs. Northern Arizona, but played in each of the final 12 games ... First career game came at North Carolina ... Also logged statless time at Oregon State ... Had his first career tackle (solo) the following week vs. UNLV and had another solo stop at Fresno State the next week ... Did not record a stat in playing time at New Mexico, against Hawai'i and at Nevada ... Had an assisted stop against Idaho ... Came up with a career-high two tackles (one solo) at Boise State ... Did not record a stat vs. Air Force, San José State and against Navy in the Poinsettia Bowl.
- High School: Twice earned all-state recognition in Mississippi and was a three-time all-region
 selection ... Caught 42 passes for 824 yards and seven touchdowns as a senior ... Recorded
 four 100-yard receiving games ... Also saw action at quarterback, punter and on special teams
 for the Panthers ... Was listed as a two-star recruit by Scout and Rivals ... Earned three letters
 in basketball for Brookhaven High as well.
- Personal: Frederick Dionte Trevillion was born Oct. 13, 1994 ... Son of Stephanie Trevillion
 ... Chose San Diego State out of high school over Louisiana Monroe and drew interest from
 Arkansas, Mississippi, Mississippi State, Southern Miss, Louisiana Lafayette and Louisiana Tech
 ... Is majoring in social science.

Trevillion's Career Statistics

Receiving Season	GP	GS	Rec.	Yds.	Avg.	Long	TD
2017	13	2	12	327	27.2	89	2
2018	3	2	4	54	13.5	19	0
Career	16	4	16	381	23.8	89	2

Defense Season		GS	UA	A	TT	TFL	Sk	Int.	PBU	FF	FR
2014	12	0	3	2	5	0.0	0.0	0	0	0	0
Career	12	0	3	2	5	0.0	0.0	0	0	0	0

Career Highs: Receptions: 3 vs. Army West Point (12/23/17); Receiving Yards: 128 vs. Boise State (10/14/17); Receiving Touchdowns: 1 vs. New Mexico (11/24/17), vs. Boise State (10/14/17); Long Reception: 89 vs. Boise State (10/14/17); Carries: 1 vs. Nevada (11/18/17), at San José State (11/4/17), vs. UC Davis (9/2/17); Rushing Yards: 10 at San José State (11/4/17); Long Rush: 10 at San José State (11/4/17); All-Purpose Yards: 128 vs. Boise State (10/14/17); Tackles: 2 at Boise State (11/15/14).

2018 Highs: <u>Receptions</u>: 2 vs. Sacramento State (9/8/18), at No. 13/13 Stanford (8/31/18); <u>Receiving Yards</u>: 29 at No. 13/13 Stanford (8/31/18); <u>Long Reception</u>: 19 at No. 13/13 Stanford (8/31/18).

Trevillion's Career Game-by-Game Receiving

Date	Opponent	GP	GS	No.	Yds.	Avg.	Lg.	TD	TD Lengths
S.2.17	UC Davis	1	0	2	38	19.0	24	0	•
S.9.17	at Arizona State	1	0	0	0	0.0	0	0	
S.16.17	No. 19/19 Stanford	1	1	0	0	0.0	0	0	
S.23.17	at Air Force*	1	0	0	0	0.0	0	0	
S.30.17	Northern Illinois	1	0	0	0	0.0	0	0	
0.7.17	at UNLV*	1	0	1	7	7.0	7	0	
0.14.17	Boise State*	1	0	2	128	64.0	89	1	89
0.21.17	Fresno State*	1	1	0	0	0.0	0	0	
0.28.17	at Hawai'i*	1	0	0	0	0.0	0	0	
N.4.17	at San José State*	1	0	1	40	40.0	40	0	
N.18.17	Nevada*	1	0	1	13	13.0	13	0	
N.24.17	New Mexico*	1	0	2	67	33.5	47	1	47
D.23.17	vs. Army West Point+	1	0	3	34	10.3	13	0	
A.31.18	at No. 13/13 Stanford	d 1	1	2	29	14.5	19	0	
S.8.18	Sacramento State	1	0	2	25	12.5	16	0	
S.15.18	No. 23/25 Arizona Sta	te 1	1	0	0	0.0	0	0	

Defense

Date	Opponent	GP	GS	UA	A	TT	TFL	Sk.	Int.	PBU	FF	FR	
A.30.14	Northern Arizona			Did N	ot P	lay	-						
S.6.14	at 21/23 No. Carolina	1	0	0	0	0	0.0	0.0	0	0	0	0	
S.20.14	at Oregon State	1	0	0	0	0	0.0	0.0	0	0	0	0	
S.27.14	UNLV*	1	0	1	0	1	0.0	0.0	0	0	0	0	
0.3.14	at Fresno State*	1	0	1	0	1	0.0	0.0	0	0	0	0	
0.10.14	at New Mexico*	1	0	0	0	0	0.0	0.0	0	0	0	0	
0.18.14	Hawai'i*	1	0	0	0	0	0.0	0.0	0	0	0	0	
N.1.14	at Nevada*	1	0	0	0	0	0.0	0.0	0	0	0	0	
N.8.14	Idaho	1	0	0	1	1	0.0	0.0	0	0	0	0	
N.15.14	at Boise State*	1	0	1	1	2	0.0	0.0	0	0	0	0	
N.21.14	Air Force*	1	0	0	0	0	0.0	0.0	0	0	0	0	
N.29.14	San José State*	1	0	0	0	0	0.0	0.0	0	0	0	0	
D.23.14	Navy#	1	0	0	0	0	0.0	0.0	0	0	0	0	

Bold indicates season high. * - Mountain West game. # - 2014 San Diego County Credit Union Poinsettia Bowl (Qualcomm Stadium; San Diego, Calif.). + - 2017 Lockheed Martin Armed Forces Bowl (Amon Carter Stadium; Fort Worth. Texas).

#87 KAHALE WARRING (Kah-HALL-ay WHERE-ing)

Tight End • Junior • 6-6 • 250 • Sonora, Calif. • Sonora HS

- At San Diego State: Big tight end who has shown drastic improvement since arriving in 2015 ... Has put on 30 pounds since arriving on campus ... Missed the final 10 games of the 2016 season with a foot injury ... Returned to play in all 13 last year with three starts ... Only played one year of high school football ... Was awarded a scholarship late in the 2017 fall camp.
- 2018 (Junior): Is on the preseason Mackey Award Watch List, which goes out to the top tight end in the country ... Is a preseason fourth-team all-Mountain West selection by Athlon Sports and Phil Steele Magazine ... Has played in all three games this season with one start ... Has seven catches for 103 yards (14.7 avg.) with a long of 26 ... Came off the bench against No. 13/13 Stanford in the opener for 19 snaps, but did not find the shat sheet ... Earned his fourth career start against Sacramento State, making three catches for 73 yards (24.3 avg.) with a long of 26 yards ... The 73 yards rank as the 18th most in a game this season by a tight end ... Had another good game off the bench vs. No. 23/25 Arizona State, making a team-high four catches for 30 yards (7.5 avg.) and catching a 2-point conversion to put SDSU up, 28-14, in the fourth quarter.
- 2017 (Sophomore): Played in all 13 games on the season with three starts ... Had 18 catches and 248 receiving yards (13.8 avg.) with a team-high three touchdowns ... Had a career game in the opener off the bench vs. UC Davis, making five catches for 74 yards (14.8 avg.) with a touchdown and a long of 36 yards ... The 74 yards receiving were the most by an Aztec tight end since Gavin Escobar had 108 vs. UNLV on Oct. 27, 2012 ... The five catches matched the most by a SDSU tight end since Escobar hauled in six vs. Wyoming on Nov. 24, 2012 ... Had entered the game with two catches (both for touchdowns) and 17 yards ... Made an 8-yard grab off the bench at Arizona State ... Had two catches for 11 yards (5.5 avg.) with a long of

- seven off the bench vs. No. 19/19 Stanford ... Had a career-long 42-yard grab off the bench at Air Force in the team's first play after an hour and 28-minute lightning delay ... The catch led to a 2-yard touchdown run by Rashaad Penny, putting SDSU on the scoreboard ... Had another good game in his first career start vs. Northern Illinois, recording a team-high three catches for 39 yards (13.0 avg.) with a 8-yard touchdown and a long of 21 yards ... It was his second touchdown of the season and fourth of his career ... Had an 11-yard catch at UNLV ... Did not record a stat in playing time against Boise State or Fresno State ... Earned the start in statless time at Hawai'i ... Did not make a catch in playing time off the bench at San José State ... Made two catches for 48 yards (24.0 avg.) with a long of 29 yards against Nevada ... Earned the start against New Mexico, recording three catches for 15 yards and a 9-yard touchdown that got SDSU on the scoreboard in the first quarter ... Did not record a catch in playing time off the bench vs. Army West Point in the Armed Forces Bowl.
- 2016 (Freshman): Played in the team's first four games before a season-ending injury to his foot, making two catches both for touchdowns ... Had two receptions for 17 yards (8.5 avg.) ... Played for the first time of his career in the opener against New Hampshire, but did not make the stat sheet ... Logged statless time once again vs. California ... Caught his first career pass at Northern Illinois, which was a 5-yard touchdown catch on 4th and 2 to put SDSU up, 21-0, early in the second quarter ... Caught a 12-yard touchdown pass to put SDSU up, 24-21, at South Alabama ... It was his second straight game with a catch (and touchdown catch) ... Did not play against UNLV after injuring his foot in practice during the week ... Also missed the rest of the season with the injury.
- 2015 (Redshirt): Redshirted his first season at SDSU.
- High School: Played just one year of football at Sonora High in Sonora, Calif. ... Earned all-league accolades in his one season, catching 21 balls for 548 yards (26.1 avg.), according to MaxPreps ... Helped the Wildcats to an 11-2 record, including a perfect 6-0 league mark ... Also excelled in basketball, averaging 19.6 points and 10.8 rebounds as a senior, earning the league's MVP award ... Was also an all-conference pick in water polo ... Previously played tennis, and was a member of the cross country and swimming teams.
- Personal: Kahale Kuio Kalani Michael Wodehouse Warring was born March 23, 1997, in Sonora, Calif. ... Son of Kahai Wodehouse and Nichole Longeway, and stepson of Lloyd Longeway ... Was also recruited by Nevada and Sacramento State ... Is majoring in communication.

Warring's Career Statistics

Receiving

Season	GP	GS	Rec.	Yds.	Avg.	Long	TD	
2016	4	0	2	17	8.5	12	2	
2017	13	3	18	248	13.8	42	3	
2018	3	1	7	103	14.7	26	0	
Career	20	4	27	368	13.6	42	5	

Career Highs: Receptions: 5 vs. UC Davis (9/2/17); Receiving Yards: 74 vs. UC Davis (9/2/17); Receiving Touchdowns: 1, five times; Long Reception: 42 at Air Force (9/23/17).

2018 Highs: Receptions: 4 vs. No. 23/25 Arizona State (9/15/18); Receiving Yards: 73 vs. Sacramento State (9/8/18); Long Reception: 26 vs. Sacramento State (9/8/18).

Warring's Career Game-by-Game Receiving

110401411	'9								
Date	Opponent	GP	GS	No.	Yds.	Avg.	Lg.	TD	TD Lengths
S.3.16	New Hampshire	1	0	0	0	0.0	0	0	
S.10.16	California	1	0	0	0	0.0	0	0	
S.17.16	at Northern Illinois	1	0	1	5	5.0	5	1	5
0.1.16	at South Alabama	1	0	- 1	12	12.0	12	1	12
0.8.16	vs. UNLV*	_	Did	Not Pla	y - Injui	red			
0.14.16	at Fresno State*	_	Did	Not Pla	y - Inju	red			
0.21.16	vs. San José State*	_	Did	Not Pla	y - Inju	red			
0.28.16	at Utah State*		Did	Not Pla	y - Inju	red			
N.5.16	Hawai'i*		Did	Not Pla	y - Injui	red			
N.12.16	at Nevada*		Did	Not Pla	y - Injui	red			
N.19.16	at Wyoming*		Did	Not Pla	y - Injui	red			
N.26.16	Colorado State*		Did	Not Pla	y - Injui	red			
D.3.16	at Wyoming@		Did	Not Pla	y - Inju	red			
D.17.16	vs. Houston^		Did	Not Pla	y - Injui	red			
S.2.17	UC Davis	1	0	5	74	14.8	36	1	7
S.9.17	at Arizona State	1	0	1	8	8.0	8	0	
S.16.17	No. 19/19 Stanford	1	0	2	11	5.5	7	0	

S.23.17	at Air Force*	1	0	1	42	42.0	42	0	
S.30.17	Northern Illinois	1	1	3	39	13.0	21	1	8
0.7.17	at UNLV*	1	0	1	11	11.0	11	0	
0.14.17	Boise State*	1	0	0	0	0.0	0	0	
0.21.17	Fresno State*	1	0	0	0	0.0	0	0	
0.28.17	at Hawai'i*	1	1	0	0	0.0	0	0	
N.4.17	at San José State*	1	0	0	0	0.0	0	0	
N.18.17	Nevada*	1	0	2	48	24.0	24	0	
N.24.17	New Mexico*	1	1	3	15	5.0	9	1	9
D.23.17	vs. Army West Point+	1	0	0	0	0.0	0	0	
A.31.18	at No. 13/13 Stanford	1	0	0	0	0.0	0	0	
S.8.18	Sacramento State	1	1	3	73	24.3	26	0	
S 15 18	No. 23/25 Arizona State	1	0	4	30	7.5	12	0	

Bold indicates season high. * - Mountain West game. @ - 2016 Mountain West Championship (War Memorial Stadium; Laramie, Wyo.). ^ - 2016 Las Vegas Bowl (Sam Boyd Stadium; Las Vegas, Nev.). + - 2017 Lockheed Martin Armed Forces Bowl (Amon Carter Stadium; Fort Worth, Texas).

#29 JUWAN WASHINGTON

Running Back • Junior • 5-7 • 190 • Kennedale, Texas • Kennedale HS

- At San Diego State: Speedster who is not afraid of contact ... Has a great blend of speed and power ... Is slated to start at running back this season after learning behind a pair of 2,000-yard rushers in Donnel Pumphrey (2,133 in 2016) and Rashaad Penny (2,248 in 2017) ... Also sees action in the return game and is slated to start at kick returner and punt returner ... Among the active career FBS leaders, ranks in a tie for sixth in kick return touchdowns (3) and 19th in kick return average (24.9) ... Has 18 career rushes for 20-plus yards ... Has 22 touchdowns (18 rushing, three kick return, one receiving) over the last 23 games entering the Eastern Michigan game.
- 2018 (Junior): Is on the preseason Maxwell Award Watch List (college player of the year) and the Paul Hornung Award Watch List (most versatile player) ... Is a preseason first-team all-Mountain West selection at running back by Athlon Sports and Street & Smith's, and second team by Phil Steele Magazine ... Also is a second-team pick at kick returner by Athlon Sports and a fourth-team selection by Phil Steele Magazine ... Has been deemed "MW's Heisman hopeful" and "MW's most elusive running back" by Street & Smith's, and the "29th-rated running back in FBS" by Athlon ... Has rushed 87 times for 452 yards (5.2 avg.) with five touchdowns ... Also has five catches for 47 yards (9.4 avg.), four kick returns for 71 yards (17.8 avg.) and two punt returns for zero yards (0.0 avg.) ... Ranks fourth in FBS in rushing yards (452, 1st in MW) and rushing yards per game (150.67, 1st in MW), fifth in all-purpose yards per game (190.00, 1st in MW), tied for ninth in rushing touchdowns (5, T-1st in MW), tied for 12th in total touchdowns (5, T-2nd in MW), tied for 20th in total points (30, T-4th in MW) and tied for 25th in points per game (10.00, T-3rd in MW) ... When the game is within seven points in the fourth quarter, Washington has rushed 16 times for 98 yards (6.1 avg.) with two touchdowns ... Was one of just three Aztec running backs in program history to start his season with two straight 150-yard rushing games (Marshall Faulk, 1992 and Rashaad Penny, 2017) ... According to Pro Football Focus, leads the country with 28 forced missed tackles (No. 2 is 19) and is tied for the FBS lead in 15-yard runs (7) ... Had a big opening game at No. 13/13 Stanford, rushing 24 times for 158 yards (6.6 avg.) and a touchdown, while adding a 27-yard kick return and a 3-yard punt return ... Set then career highs in rushing yards (158), attempts (24) and allpurpose yards (194) ... Became the 16th Aztec to rush for 100-plus yards in a season opener (17th occasion overall) ... His 158 yards rank as the sixth most in a season opener by SDSU in the Division I era (since 1969) and the eighth most against a nationally ranked opponent ... His 6.6 yards rush average was the highest by any Aztec player with at least 15 carries against an AP Top 25 opponent since Ronnie Hillman (24 carries, 191 yards) averaged 8.0 yards per carry vs. No. 22 Air Force on Oct. 16, 2010 ... Ran for 156 yards and three touchdowns on 36 attempts (4.3 avg.) against Sacramento State, while adding a 15-yard catch and two kick returns for 30 yards (15.0 avg.) ... Recorded his second straight 100-yard rushing game of the season and fourth of his career ... Joined Marshall Faulk (1992) and Rashaad Penny (2017) as the only Aztecs to start a season with consecutive 150-yard rushing games ... Set careerhigh for rushing attempts (36), touchdowns (3) and all-purpose yards (201) ... For his efforts, was named to the Pro Football Focus Mountain West Team of the Week and was an Earl Campbell Tyler Rose Honorable Mention Player of the Week ... Ran for 138 yards and one touchdown on 27 carries, while adding 26 receiving yards on two catches against No. 23/25 Arizona State ... Also added a 14-yard kick return ... Was named to the Paul Hornung Award weekly Honor Roll

- for his performance ... Recorded his third straight 100-yard rushing game of the season and fifth of his career ... Recorded his fifth rushing touchdown of the season and now has 18 for his career ... Recorded his fifth overall touchdown of the season and now has 22 for his career ... Has all of his 22 touchdowns (18 rushing, three kick return, one receiving) over the last 23 games.
- 2017 (Sophomore): Racked up numerous preseason awards, including being named to the Earl Campbell Tyler Rose Award Watch List, which goes to an offensive player with ties to Texas and displays performance, integrity and tenacity ... Also was a preseason fourth-team all-Mountain West selection by Athlon Sports as a running back and to the Phil Steele Magazine fourth team as a kick returner ... Rushed 127 times for 759 yards (6.0 avg.) with seven touchdowns ... Had a long run of 60 yards ... Also had three receptions for 39 yards (13.0 avg.) with a long of 19 yards and 14 kick returns for 333 yards (23.8 avg.), including a pair of touchdowns... Started three games and played in all 13 ... Rushed 14 times for 66 yards (4.7 avg.) with a touchdown in the opener against UC Davis ... The rushing touchdown was the seventh of his career (all over the previous eight games) ... Had a busy game at Arizona State, carrying the ball a career-high 16 times for 56 yards (3.5 avg.) with a long run of 22 yards ... Ran eight times for 30 yards (3.8 avg.) off the bench against No. 19/19 Stanford and added his first two receptions on the season for 20 yards (10.0 avg.) ... The two catches were a career high ... Rushed 14 times for a season-high 68 yards (4.9 avg.) in his first start of the year at Air Force ... Added a long run of 29 yards ... Was named the Mountain West Special Teams Player of the Week for his play against Northern Illinois when he took the opening kickoff 96 yards for a touchdown ... Also ran four times for 19 yards (4.8 avg.) ... Finished with 95 yards on just 10 carries (9.5 avg.) in a start, including a 34-yard touchdown at UNLV ... Ran three times, but lost two yards, in a start against Boise State ... Also had a season-long 19-yard catch ... Had a solid outing against Fresno State, rushing seven times for 68 yards (9.7 avg.) with a season long of 45 yards ... Rushed nine times for 46 yards (5.1) and a touchdown at Hawai'i in a reserve role ... Had a huge game at San José State, rushing 16 times for 134 yards (8.4 avg.) with two touchdowns ... Broke 100 yards rushing for the first time of the season and second time of his career ... Tied a career high with two touchdowns ... Rushed 12 times for 51 yards (4.2 avg.) and a touchdown against Nevada, while returning three kicks for 53 yards ... Rushed nine times for 84 yards and a touchdown against New Mexico ... The touchdown was a 60-yard run, his longest rush of the season ... Recorded his seventh rushing touchdown of the season and 13th of his career ... Rushed for 44 yards on just five carries (8.8 avg.) against Army West Point in the Armed Forces Bowl, while returning four kicks for 140 yards (35.0 avg.), including a 78-yard kick return touchdown ... Ended up setting career bests in kick returns (4), kick return yards (140) and all-purpose yards (184) ... It was his second kick return score of the season and third of his career.
- 2016 (Freshman): Earned the team's outstanding freshman award (with Parker Houston) ... Earlier was named "SDSU's Top Newcomer" by Lindy's Sports ... Played in the team's 14 games with one start, rushing 55 times for 441 yards (8.0 avg.) and six touchdowns, catching three passes for 72 yards (24.0 avg.) and returning 10 kicks for 293 yards (29.3 avg.) and another score ... Was one of only five freshman players in the country with at least five rushing touchdowns and one receiving touchdown, and one of two with a kick return as well ... His 8.0 yards per rush was the highest by an Aztec since at least 1996 (min. 55 attempts) ... The 8.0 yards per attempt also ranked fifth in the country (min. 55 attempts) ... Ranked second in the MW and eighth in the nation in kick return touchdowns (1) ... Averaged 11.9 yards per touch last year (rush/rec./PR/KR), the highest mark on the team (min. 40 touches) ... Had at least one touchdown in five consecutive games until not scoring in the MW Championship game at Wyoming ... Logged his first career snaps in the opener against New Hampshire, rushing four times for nine yards (2.3 avg.), and seeing time on special teams ... Rushed four times for 28 vards (7.0) with a long of 11 yards against California ... Did not get any carries at Northern Illinois, but returned three kicks for 93 yards (31.0 avg.), including a long of 53 yards ... Logged statless time at South Alabama ... Rushed five times for 13 yards against UNLV, averaging 2.6 yards per carry and returned a kick for 15 yards ... Did not record a stat in action at Fresno State ... Rushed for 22 yards on six carries with a then season-long of 12 yards vs. San José State and caught his first pass as an Aztec for four yards ... Rushed 14 times for 137 yards (9.8 avg.) and two touchdowns at Utah State ... It was his first career 100-yard rushing game (76th Aztec with a 100-yard game in school history) ... Set career highs in rushing yards, touchdowns, carries and long rush (then a career long of 64 yards) ... Scored his first two career touchdowns ... Rushed five times for 48 yards (9.6 avg.) and a touchdown and added a 24yard touchdown catch in time against Hawai'i ... It was his first career touchdown catch ... Had multiple touchdowns for the second straight game ... Set career highs in receptions (1, tied), receiving yards (24) and long reception (24 yards) ... Rushed five times for 70 yards (14.0 avg.) and a touchdown at Nevada with a long of 45 yards ... Also returned two short kicks for

29 yards (14.5 avg.) ... Rushed once for 14 yards, had a 44-yard catch and returned two kicks for 100 yards, including a 92-yard touchdown, at Wyoming ... The kick return touchdown was the first of his career ... Also set career highs in kick return yards (100), receiving yards (44) and long reception (44) ... Rushed six times for 92 yards, including an 81-yard rushing touchdown vs. Colorado State ... The 81-yard rush was the longest of his career ... Had seven touchdowns (five rushing, one receiving and one kick return), all over the previous five games ... Rushed two times for zero yards in the MW Championship game at Wyoming ... Carried three times for eight yards, including a 7-yard touchdown against Houston in the Las Vegas Bowl.

- 2015 (Redshirt): Redshirted his first season at SDSU.
- High School: Racked up big numbers at Kennedale High School, where he won three varsity letters ... Rushed for 5,139 yards and 75 touchdowns with an average of 9.5 yards per carry during his career, according to MaxPreps ... Eclipsed the 300-yard mark five times in 24 games as a prep ... Also combined for 836 yards on kickoff returns ... Earned second-team all-state honors after running for 2,695 yards and 39 scores during his senior season, leading the Wildcats to a 12-1 overall record and an appearance in the UIL Conference 4A Regionals ... Rated as a three-star recruit by Scout, 247sports and ESPN, and a two-star recruit by Rivals ... Earned a grade of 82 by 247sports and a 74 from ESPN.
- Personal: Juwan Xavier Washington was born Nov. 19, 1996, in Fort Worth, Texas ... Son of
 Katrina Smith ... Picked SDSU over other offers from Houston, Arkansas State, Louisiana-Monroe
 and Texas State ... Also received recruiting interest from numerous other schools, including
 Arkansas, Baylor, Brigham Young, Duke, Kansas State, Minnesota, Notre Dame, Oklahoma,
 TCU and USC, among others ... Is majoring in interdisciplinary studies.

Washington's Career Statistics

			Rush	ing		Receiving							
Season	GP	GS	Att.	Yds.	TD	Lg. 1	+00	No.	Yds.	Avg.	TD	Lg.	
2016	14	1	55	441	6	81	1	3	72	24.0	1	44	
2017	13	3	127	759	7	60	1	3	39	13.0	0	19	
2018	3	3	87	452	5	40	3	5	47	9.4	0	15	
Career	30	7	269	1,652	18	81	5	11	158	14.4	1	44	

Kick Retu	rns							All-Pu	rpose
Season	GP	GS	No.	Yds.	Avg.	Long	TD	Total Y	ds/Gm.
2016	14	0	10	293	29.3	92	1	806	57.6
2017	13	0	14	333	23.8	96	2	1,131	87.0
2018	3	3	4	71	17.8	27	0	570	190.0
Career	30	3	28	697	24.9	96	3	2,507	83.6

Touchdowns Season GP TD 2016 14 8 2017 13 9 2018 3 5 Career 30 22

Career Highs: Carries: 36 vs. Sacramento State (9/8/18); Rushing Yards: 158 at No.13/13 Stanford (8/31/18); Rushing Touchdowns: 3 vs. Sacramento State (9/8/18); Long Rush: 81 vs. Colorado State (11/26/16); Receptions: 2 vs. No. 23/25 Arizona State (9/15/18), at No. 13/13 Stanford (8/31/18), vs. No. 19/19 Stanford (9/16/17); Receiving Yards: 44 at Wyoming (11/19/16); Receiving Touchdowns: 1 vs. Hawaii'i (11/5/16); Long Reception: 44 at Wyoming (11/19/16); Kick Returns: 4 vs. Army West Point (12/23/17); Kick Return Yards: 140 vs. Army West Point (12/23/17); Kick Return Yards: 140 vs. Army West Point (12/23/17), at Wyoming (11/19/16); Long Kick Return: 96 vs. Northern Illinois (9/30/17); All-Purpose Yards: 201 vs. Sacramento State (9/8/18); Total Touchdowns: 3 vs. Sacramento State (9/8/18).

2018 Highs: Carries: 36 vs. Sacramento State (9/8/18); Rushing Yards: 158 at No.13/13 Stanford (8/31/18); Rushing Touchdowns: 3 vs. Sacramento State (9/8/18); Long Rush: 40 at No.13/13 Stanford (8/31/18); Receptions: 2 vs. No. 23/25 Arizona State (9/15/18), at No. 13/13 Stanford (8/31/18); Receiving Yards: 26 vs. No. 23/25 Arizona State (9/15/18); Long Reception: 15 vs. Sacramento State (9/8/18); Kick Returns: 2 vs. Sacramento State (9/8/18); Kick Return Yards: 30 vs. Sacramento State (9/8/18); Long Kick Return: 27 at No.13/13 Stanford (8/31/18); All-Purpose Yards: 201 vs. Sacramento State (9/8/18); Total Touchdowns: 3 vs. Sacramento State (9/8/18).

Washington's Career Game-by-Game

Date Opponent GP GS Att. Yds. Avg. TD No. Yds. TD S.3.16 New Hampshire 1 0 4 9 2.25 0 <t< th=""><th></th><th></th><th colspan="6">Rushing</th><th colspan="4">Receiving</th></t<>			Rushing						Receiving			
S.10.16 California 1 0 4 28 7.00 0 0 0 S.17.16 at Northern Illinois 1 0 0 0.00 0 0 0 0 0 0 0 0 0 0 0 0 0 0 0 0 0 0 0 0 0 0 0 0 0 0 0 0 0 0 0 0 0 0	Date		GP	GS	Att.	Yds.	Avg.	TD	No.	Yds.	TD	
S.17.16 at Northern Illinois 1 0 0 0.00 0 0 0 0 0 0 0 0 0 0 0 0 0 0 0 0 0 0 0 0 0 0 0 0 0 0 0 0 0 0 0 0 0 0 0 0 0 0 0 0 0 0 0 0 0	S.3.16	New Hampshire	1	0	4	9		0	0	0	0	
0.1.16 at South Alabama	S.10.16	California	1	0	4	28	7.00	0	0	0	0	
0.8.16 UNLV*	S.17.16	at Northern Illinois	1	0	0	0	0.00	0	0	0	0	
0.14.16 at Fresno State*	0.1.16	at South Alabama	1	0	-	0	0.00	0	0	0	0	
0.21.16 San José State* 1 0 6 22 3.67 0 1 4 0 0.28.16 at Utah State* 1 0 14 137 9.79 2 0 0 0 N.5.16 Hawai'î* 1 0 5 48 9.60 1 1 24 1 N.12.16 at Nevada* 1 0 5 70 14.00 1 0 0 0 N.19.16 at Wyoming* 1 0 1 14 14.00 0 1 44 0 N.26.16 Colorado State* 1 1 6 92 15.33 1 0 0 0 D.3.16 at Wyoming@ 1 0 2 0 0.00 0 0 0 D.17.16 vs. Houston^ 1 0 3 8 2.67 1 0 0 0 D.17.16 vs. Houston^ 1 0 14 66 4.71 1 0 0 0 S.2.17 UC Davis 1 0 14 66 4.71 1 0 0 0 S.9.17 at Arizona State 1 0 16 56 3.50 0 0 0 0 S.23.17 at Air Force* 1 1 14 68 4.86 0 0 0 0 0 S.30.17 Northern Illinois 1 0 4 23 4.75 0 0 0 0 0 S.30.17 Northern Illinois 1 0 4 23 4.75 0 0 0 0 0 S.30.17 Northern Illinois 1 0 4 23 4.75 0 0 0 0 0 0 O.7.17 at UNLV* 1 1 10 95 9.50 1 0 0 0 0 O.7.17 at UNLV* 1 1 10 95 9.50 1 0 0 0 0 O.7.17 at Hawai'i* 1 0 9 46 5.11 1 0 0 0 0 O.28.17 at Hawai'i* 1 0 9 46 5.11 1 0 0 0 0 O.28.17 at Hawai'i* 1 0 9 46 5.11 1 0 0 0 0 O.28.17 at San José State* 1 0 16 134 8.38 2 0 0 0 0 N.4.17 Nevada* 1 0 12 51 4.25 1 0 0 0 0 O.8.11.17 Nevada* 1 0 12 51 4.25 1 0 0 0 0 O.8.23.17 vs. Army West Point+ 1 0 5 44 8.80 0 0 0 0 0 O.8.31.18 at No. 13/13 Stanford 1 1 24 158 6.58 1 2 6 0 S.8.18 Sacramento State 1 1 36 156 4.33 3 1 15	0.8.16	UNLV*	1	-	5	13	2.60	0	0	0	0	
0.28.16 at Utah State*	0.14.16	at Fresno State*	1	•	0	0	0.00	0	0	0	0	
N.5.16 Hawai'i*			1	0	6	22	3.67	-	1	4	0	
N.12.16 at Nevada*			1	-			9.79	2	0	0	0	
N.19.16 at Wyoming*	N.5.16	Hawai'i*	1	0		48	9.60	1	1	24	1	
N.26.16 Colorado State* 1 1 6 92 15.33 1 0 0 0 D.3.16 at Wyoming@ 1 0 2 0 0.00 0 0 0 0 D.17.16 vs. Houston^ 1 0 3 8 2.67 1 0 0 0 S.2.17 UC Davis 1 0 14 66 4.71 1 0 0 0 S.9.17 at Arizona State 1 0 16 56 3.50 0 0 0 0 S.16.17 No. 19/19 Stanford 1 0 8 30 3.76 0 2 20 0 S.23.17 at Air Force* 1 1 14 68 4.86 0 0 0 0 S.30.17 Northern Illinois 1 0 4 23 4.75 0 0 0 0 O.7.17 at UNLV* 1 1 10 95 9.50 1 0 0 0 O.14.17 Boise State* 1 0 7 68	N.12.16		1	-	5		14.00	-	0	0	0	
D.3.16 at Wyoming@ 1 0 2 0 0.00 0	N.19.16		1	0	1	14		0	1	44	0	
D.17.16 vs. Houston^ 1 0 3 8 2.67 1 0 0 S.2.17 UC Davis 1 0 14 66 4.71 1 0 0 0 S.9.17 at Arizona State 1 0 16 56 3.50 0 0 0 0 S.16.17 No. 19/19 Stanford 1 0 8 30 3.76 0 2 20 0 S.23.17 at Air Force* 1 1 14 68 4.86 0 0 0 0 S.30.17 Northern Illinois 1 0 4 23 4.75 0 0 0 0 O.7.17 at UNLV* 1 1 10 95 9.50 1 0 0 0 O.21.17 Fresno State* 1 0 7 68 9.71 0 0 0 0 O.28.17 at Hawaii** <td>N.26.16</td> <td></td> <td>1</td> <td>•</td> <td>-</td> <td>92</td> <td>15.33</td> <td>1</td> <td>0</td> <td>0</td> <td>0</td>	N.26.16		1	•	-	92	15.33	1	0	0	0	
S.2.17 UC Davis 1 0 14 66 4.71 1 0 0 0 S.9.17 at Arizona State 1 0 16 56 3.50 0 0 0 0 0 S.16.17 No. 19/19 Stanford 1 0 8 30 3.76 0 2 20 0 S.23.17 at Air Force* 1 1 14 68 4.86 0 0 0 0 S.30.17 Northern Illinois 1 0 4 23 4.75 0	D.3.16	at Wyoming@	1	0	_	0	0.00	0	0	0	0	
S.9.17 at Arizona State 1 0 16 56 3.50 0 0 0 0 S.16.17 No. 19/19 Stanford 1 0 8 30 3.76 0 2 20 0 S.23.17 at Air Force* 1 1 14 68 4.86 0 0 0 0 S.30.17 Northern Illinois 1 0 4 23 4.75 0 0 0 0 0.7.17 at UNLV* 1 1 10 95 9.50 1 0 0 0 0.14.17 Boise State* 1 1 3 -2 -0.67 0 1 19 0 0.21.17 Fresno State* 1 0 7 68 9.71 0 0 0 0 0.28.17 at Hawaii** 1 0 9 46 5.11 1 0 0 0 N.4.17 at San José State* 1 0 16 134 8.38 2 0 0<	D.17.16	vs. Houston^	1		3	8	2.67	1	0	0	0	
S.16.17 No. 19/19 Stanford 1 0 8 30 3.76 0 2 20 0 S.23.17 at Air Force* 1 1 14 68 4.86 0 0 0 0 S.30.17 Northern Illinois 1 0 4 23 4.75 0 0 0 0 O.7.17 at UNLV* 1 1 10 95 9.50 1 0 0 0 O.14.17 Boise State* 1 1 3 -2 -0.67 0 1 19 0 O.21.17 Fresno State* 1 0 7 68 9.71 0 0 0 0 O.28.17 at Hawai'i* 1 0 9 46 5.11 1 0 0 0 O.28.17 at San José State* 1 0 16 134 8.38 2 0 0 0 N.4.17 Nevada* 1 0 12 51 4.25 1 0 0 0 N.24.17 New Mexico* 1 0 9 84 8.33 1 0 0 0 D.23.17 vs. Army West Point+ 1 0 5 44 8.80 0 0 0 0 O.23.18 Sacramento State 1 1 24 158 6.58 1 2 6 S.8.18 Sacramento State 1 1 36 156 4.33 3 1 15								-	•	-	•	
S.23.17 at Air Force* 1 1 14 68 4.86 0 0 0 0 S.30.17 Northern Illinois 1 0 4 23 4.75 0 0 0 0 0.7.17 at UNLV* 1 1 10 95 9.50 1 0 0 0 0.14.17 Boise State* 1 1 3 -2 -0.67 0 1 19 0 0.21.17 Fresno State* 1 0 7 68 9.71 0 0 0 0 0.28.17 at Hawai'i* 1 0 9 46 5.11 1 0 0 0 N.4.17 at San José State* 1 0 16 134 8.38 2 0 0 0 N.18.17 Nevada* 1 0 12 51 4.25 1 0 0 0 N.24.17 New Mexico* 1 0 9 84 8.33 1 0 0 0				-				-	•	•	•	
S.30.17 Northern Illinois 1 0 4 23 4.75 0 0 0 0 0.7.17 at UNLV* 1 1 10 95 9.50 1 0 0 0 0.14.17 Boise State* 1 1 3 -2 -0.67 0 1 19 0 0.21.17 Fresno State* 1 0 7 68 9.71 0 0 0 0 0.28.17 at Hawai'i* 1 0 9 46 5.11 1 0 0 0 N.4.17 at San José State* 1 0 16 134 8.38 2 0 0 0 N.18.17 Nevada* 1 0 12 51 4.25 1 0 0 0 N.24.17 New Mexico* 1 0 9 84 8.33 1 0 0 0 D.23.17 vs. Army West Point+ 1 0 5 44 8.80 0 0 0	S.16.17		1	0	8	30	3.76	0	2	20	0	
0.7.17 at UNLV* 1 1 10 95 9.50 1 0 0 0 0.14.17 Boise State* 1 1 3 -2 -0.67 0 1 19 0 0.21.17 Fresno State* 1 0 7 68 9.71 0 0 0 0 0.28.17 at Hawai'i* 1 0 9 46 5.11 1 0 0 0 N.4.17 at San José State* 1 0 16 134 8.38 2 0 0 0 N.18.17 Nevada* 1 0 12 51 4.25 1 0 0 0 N.24.17 New Mexico* 1 0 9 84 8.33 1 0 0 0 D.23.17 vs. Army West Point+ 1 0 5 44 8.80 0 0 0 0 A.31.18 at No. 13/13 Stanford 1 1 24 158 6.58 1 2 6			•	1	14			0	0	0	0	
0.14.17 Boise State* 1 1 3 -2 -0.67 0 1 19 0 0.21.17 Fresno State* 1 0 7 68 9.71 0 0 0 0 0.28.17 at Hawai'i* 1 0 9 46 5.11 1 0 0 0 N.4.17 at San José State* 1 0 16 134 8.38 2 0 0 0 0 N.18.17 Nevada* 1 0 12 51 4.25 1 0 0 0 0 N.24.17 New Mexico* 1 0 9 84 8.33 1 0 0 0 0 D.23.17 vs. Army West Point+ 1 0 5 44 8.80 0 0 0 0 A.31.18 at No. 13/13 Stanford 1 1 24 158 6.58 1 2 6 0 S.8.18 Sacramento State 1 1 36 156	S.30.17	Northern Illinois	1	0	4	23	4.75	0	0	0	0	
0.21.17 Fresno State* 1 0 7 68 9.71 0 0 0 0 0.28.17 at Hawai'i* 1 0 9 46 5.11 1 0 0 0 N.4.17 at San José State* 1 0 16 134 8.38 2 0 0 0 N.18.17 Nevada* 1 0 12 51 4.25 1 0 0 0 N.24.17 New Mexico* 1 0 9 84 8.33 1 0 0 0 D.23.17 vs. Army West Point+ 1 0 5 44 8.80 0 0 0 0 A.31.18 at No. 13/13 Stanford 1 1 24 158 6.58 1 2 6 0 S.8.18 Sacramento State 1 1 36 156 4.33 3 1 15 0	0.7.17	at UNLV*		-			9.50	1	0	-	0	
0.28.17 at Hawai'i* 1 0 9 46 5.11 1 0 0 0 N.4.17 at San José State* 1 0 16 134 8.38 2 0 0 0 0 N.18.17 Nevada* 1 0 12 51 4.25 1 0 0 0 0 N.24.17 New Mexico* 1 0 9 84 8.33 1 0 0 0 0 D.23.17 vs. Army West Point+ 1 0 5 44 8.80 0 0 0 0 A.31.18 at No. 13/13 Stanford 1 1 24 158 6.58 1 2 6 0 S.8.18 Sacramento State 1 1 36 156 4.33 3 1 15 0	0.14.17		1	1		_		0	1	19	0	
N.4.17 at San José State* 1 0 16 134 8.38 2 0 0 0 N.18.17 Nevada* 1 0 12 51 4.25 1 0 0 0 N.24.17 New Mexico* 1 0 9 84 8.33 1 0 0 0 D.23.17 vs. Army West Point+ 1 0 5 44 8.80 0 0 0 0 A.31.18 at No. 13/13 Stanford 1 1 24 158 6.58 1 2 6 0 S.8.18 Sacramento State 1 1 36 156 4.33 3 1 15 0	0.21.17	Fresno State*	1	-	•	68	9.71	0	0	0	0	
N.18.17 Nevada* 1 0 12 51 4.25 1 0 0 0 N.24.17 New Mexico* 1 0 9 84 8.33 1 0 0 0 D.23.17 vs. Army West Point+ 1 0 5 44 8.80 0 0 0 0 A.31.18 at No. 13/13 Stanford 1 1 24 158 6.58 1 2 6 0 S.8.18 Sacramento State 1 1 36 156 4.33 3 1 15 0	0.28.17	at Hawai'i*	1	0	9	46	5.11	1	0	0	0	
N.24.17 New Mexico* 1 0 9 84 8.33 1 0 0 0 D.23.17 vs. Army West Point+ 1 0 5 44 8.80 0 0 0 0 A.31.18 at No. 13/13 Stanford 1 1 24 158 6.58 1 2 6 0 S.8.18 Sacramento State 1 1 36 156 4.33 3 1 15 0		at San José State*	1	0	16	134	8.38	2	0	0	0	
D.23.17 vs. Army West Point+ 1 0 5 44 8.80 0 0 0 0 0 A.31.18 at No. 13/13 Stanford 1 1 24 158 6.58 1 2 6 0 S.8.18 Sacramento State 1 1 36 156 4.33 3 1 15 0		Nevada*		-		51		1	0	0	0	
A.31.18 at No. 13/13 Stanford 1 1 24 158 6.58 1 2 6 0 S.8.18 Sacramento State 1 1 36 156 4.33 3 1 15 0	N.24.17	New Mexico*	1	-	•	84	8.33	1	0	0	0	
S.8.18 Sacramento State 1 1 36 156 4.33 3 1 15 0	D.23.17			0	5	44	8.80	0		0	0	
		at No. 13/13 Stanfor		1	24			-		-	•	
S.15.18 No. 23/25 Arizona State 1 1 27 138 5.11 1 2 26 0	S.8.18			-				3			-	
V: d. D. A.	<u>S.15.18</u>	No. 23/25 Arizona Sta	te 1	1		138	5.11	1	2	26	0	

	Kick Returns										
Date	Opponent	GP	GS	No.	Yds.	Avg.	Lg.	TD	TD Lengths		
S.3.16	New Hampshire	1		0	0	0.0	0	0	-		
S.10.16	California	1		0	0	0.0	0	0			
S.17.16	at Northern Illinois	1		3	93	31.0	53	0			
0.1.16	at South Alabama	1		0	0	0.0	0	0			
0.8.16	UNLV*	1		1	15	15.0	15	0			
0.14.16	at Fresno State*	1		0	0	0.0	0	0			
0.21.16	San José State*	1		0	0	0.0	0	0			
0.28.16	at Utah State*	1		0	0	0.0	0	0			
N.5.16	Hawai'i*	1		0	0	0.0	0	0			
N.12.16	at Nevada*	1		2	29	14.5	17	0			
N.19.16	at Wyoming*	1		2	100	50.0	92	1	92		
N.26.16	Colorado State*	1		2	58	28.0	29	0			
D.3.16	at Wyoming@	1		0	0	0.0	0	0			
D.17.16	vs. Houston^	1		0	0	0.0	0	0			
S.2.17	UC Davis	1		0	0	0.0	0	0			
S.9.17	at Arizona State	1		0	0	0.0	0	0			
S.16.17	No. 19/19 Stanford	1		0	0	0.0	0	0			
S.23.17	at Air Force*	1		1	0	0.0	0	0			
S.30.17	Northern Illinois	1		1	96	96.0	96	1	96		
0.7.17	at UNLV*	1		2	-4	-2.0	0	0			
0.14.17	Boise State*	1		2	36	18.0	16	0			
0.21.17	Fresno State*	1		0	0	0.0	0	0			
0.28.17	at Hawai'i*	1		1	16	16.0	16	0			
N.4.17	at San José State*	1		0	0	0.0	0	0			
N.18.17	Nevada*	1		3	53	17.7	22	0			
N.24.17	New Mexico*	1		0	0	0.0	0	0			
D.23.17	vs. Army West Point+	1		4	140	35.0	78	1	78		
A.31.18	at No. 13/13 Stanford	1	*	1	27	27.0	27	0			
S.8.18	Sacramento State	1	*	2	30	15.0	17	0			

9.15.18 No. 23/21 Arizona State 1 * 1 14 14.0 14

Bold indicates season high. * - Mountain West game. @ - 2016 Mountain West Championship (War Memorial Stadium; Laramie, Wyo.). ^ - 2016 Las Vegas Bowl (Sam Boyd Stadium; Las Vegas, Nev.). + - 2017 Lockheed Martin Armed Forces Bowl (Amon Carter Stadium; Fort Worth, Texas). GS - * in this category the player was on the field the first time San Diego State was in the kick return formation.

#26 KAEGUN WILLIAMS

Running Back • RS-Freshman • 5-9 • 200 • Cedar Hill, Texas • Cedar Hill HS

- At San Diego State: A young running back who will look for playing time this year after
 redshirting last season ... Enters 2018 third on the depth chart with Chance Bell ... Also could
 see some action in the return game.
- 2018 (Freshman): Has played in one game this season, but has not recorded a stat ... Did
 not play in the opener at No. 13/13 Stanford, but was on the travel squad ... Also did not play
 vs. Sacramento State ... Played for the first time of his career against No. 23/25 Arizona State,
 logging snaps on special teams.
- 2017 (Redshirt): Utilized his redshirt season.
- High School: Received four letters at Cedar Hill High School in Cedar Hill, Texas ... Led the Longhorns to a 34-7 record (.829) over his last three years as a running back ... Rushed for 2,070 yards and 26 touchdowns on 323 carries (6.4 avg.) over the three years, according to MaxPreps, while adding 113 catches for 1,749 yards (15.5 avg.) and 17 touchdowns ... Was an all-district utility MVP ... Also was chosen as the freshman newcomer of the year ... Was an accademic all-district pick ... Was a consensus three-star recruit by Rivals, ESPN, 247sports and Scout ... Received a grade of 86 by 247sports and a 78 by ESPN ... Ranked as the seventh-best all-purpose back by Rivals and the 15th by 247sports ... Scout ranked him as the 11th-best running back in the state of Texas.
- Personal: Kaegun Lashun Williams was born Oct. 14, 1998, in Stephenville, Texas ... Son of Scarlett Williams ... Picked San Diego State over offers from Colorado, Tennessee, California, Navy, Tulsa, North Texas, SMU, Kansas and New Mexico ... A kinesiology major.

#6 TIM WILSON JR.

Wide Receiver ● Sophomore ● 6-4 ● 205 ● Plano, Texas ● Plano East HS

- At San Diego State: Tall, athletic receiver who can go up and get the ball ... Has great hands
 ... Continues to improve his route-running and blocking skills in SDSU's pro-style offense ... Is
 slated to back up Ethan Dedeaux at the 'Z' receiver after fall camp.
- 2018 (Sophomore): Has six catches for 106 yards (17.7 avg.) and a touchdown in three games off the bench this season ... Ranks fourth in the league in catch average (17.67) ... Had a good opener at No. 13/13 Stanford, making two catches for 49 yards (24.5 avg.) in a reserve role ... His 49 yards were a career high ... Followed that up with three catches for 48 yards (16.0 avg.) vs. Sacramento State with a long of 25 ... The three receptions tied a career high ... Made a 9-yard touchdown catch off the bench against No. 23/25 Arizona State ... The touchdown was the first of his career and tied the game up at 14-14 with just eight seconds left in the first half ... It was also SDSU's first passing touchdown of the season.
- 2017 (Freshman): Started one game and played in 12 of 13 ... Had six catches for 89 yards (14.8 avg.) with a long of 31 yards ... Started the opener against UC Davis, having never played a collegiate game ... Finished with a 15-yard catch ... Did not record a stat off the bench at Arizona State or vs. No. 19/19 Stanford ... Had a career-long 31-yard catch off the bench at Air Force ... Did not make a catch in time against Northern Illinois ... Did not travel to UNLV, nursing an injury ... Logged statless snaps against Boise State ... Had his best game of the season in late play against Fresno State, making a career-high three catches for 29 yards (9.7 avg.) with a long of 13 yards ... Did not record a stat in playing time at Hawai'i, at San José State or against Nevada ... Made a 14-yard grab vs. New Mexico ... Did not make a catch in playing time off the bench vs. Army West Point in the Armed Forces Bowl.
- 2016 (Redshirt): Redshirted his first year at San Diego State.
- High School: Was a three-year letterwinner at Plano East High School in Plano, Texas ... Had
 18 catches for 341 yards (18.9 avg.) and seven touchdowns in nine games played as a senior
 in 2015, according to MaxPreps ... Was an all-district first-team pick ... A three-star recruit by
 Scout and 247sports, and a two-star recruit by Rivals and ESPN ... Received a grade of 83 by
 247sports and a grade of 69 by ESPN.
- Personal: Timothy Donnell Wilson, Jr., was born Aug. 4, 1998, in San Diego ... Son of Lori Edwards ... Picked the Aztecs over offers from Iowa, Liberty, Louisiana-Monroe and Stephen F.

Austin ... Also received interest from Boise State, Kansas, UCF and Utah State ... Is majoring in business administration.

Wilson Jr.'s Career Statistics

Season	GP	GS	Rec.	Yds.	Avg.	Long	TD	
2017	12	1	6	89	14.8	31	0	
2018	3	0	6	106	17.7	28	1	
Career	15	1	12	195	16.2	31	1	

Career Highs: Receptions: 3 vs. Sacramento State (9/8/18), vs. Fresno State (10/21/17); Receiving Yards: 49 at No. 13/13 Stanford (8/31/18); Receiving Touchdowns: 1 vs. No. 23/25 Arizona State (9/15/18); Long Reception: 31 at Air Force (9/23/17).

2018 Highs: Receptions: 3 vs. Sacramento State (9/8/18); Receiving Yards: 49 at No. 13/13 Stanford (8/31/18); Receiving Touchdowns: 1 vs. No. 23/25 Arizona State (9/15/18); Long Reception: 28 at No. 13/13 Stanford (8/31/18).

Wilson Jr.'s Career Game-by-Game

Date	Opponent	GP	GS	No.	Yds.	Avg.	Lg.	TD	TD Lengths
S.2.17	UC Davis	1	1	1	15	15.0	15	0	
S.9.17	at Arizona State	1	0	0	0	0.0	0	0	
S.16.17	No. 19/19 Stanford	1	0	0	0	0.0	0	0	
S.23.17	at Air Force*	1	0	1	31	31.0	31	0	
S.30.17	Northern Illinois	1	0	0	0	0.0	0	0	
0.7.17	at UNLV*			- Did N	ot Play	- Injured			
0.14.17	Boise State*	1	0	0	0	0.0	0	0	
0.21.17	Fresno State*	1	0	3	29	9.7	13	0	
0.28.17	at Hawai'i*	1	0	0	0	0.0	0	0	
N.4.17	at San José State*	1	0	0	0	0.0	0	0	
N.18.17	Nevada*	1	0	0	0	0.0	0	0	
N.24.17	New Mexico*	1	0	1	14	14.0	14	0	
D.23.17	vs. Army West Point+	1	0	0	0	0.0	0	0	
A.31.18	at No. 13/13 Stanford	d 1	0	2	49	24.5	28	0	
S.8.18	Sacramento State	1	0	3	48	16.0	25	0	
S.15.18	No. 23/25 Arizona Sta	te 1	0	1	9	9.0	9	1	9

Bold indicates season high. * - Mountain West game. + - 2017 Lockheed Martin Armed Forces Bowl (Amon Carter Stadium; Fort Worth, Texas).

#27 KYREE WOODS

Cornerback • Junior • 6-0 • 185 • Mesa, Ariz. • Chandler HS

- At San Diego State: Athletic DB, who continues to learn and get better ... Was on the twodeep for the final five games in 2016 at left cornerback as a true freshman ... Then played in 12 of 13 last year ... Is expected to start at right cornerback heading into the weekend.
- 2018 (Junior): Has started the team's three games, recording 18 tackles (12 solo) with 1.5 tackles for loss and four pass breakups ... Ranks in a tie for fifth in the MW (T-48th in FBS) in pass deflections per game (INT + PBU) (1.33) ... Earned his first career start in the opener at No. 13/13 Stanford, making five tackles with 0.5 tackle for loss ... Had a career-high seven stops (six solo) witha 4-yard tackle for loss vs. Sacramento State ... His seven stops tied Kyahva Tezino for the most on the team ... Had six tackles (five solo) and a career-best four pass breakups against No. 23/25 Arizona State ... The four pass breakups were tied for the fifth most in a game this season.
- 2017 (Sophomore): Played in 12 games, making 13 tackles (nine solo) and a pass breakup ... Saw time in a reserve role in the opener vs. UC Davis, making one solo stop ... Had a solo stop off the bench on special teams at Arizona State ... Logged special teams time vs. No. 19/19 Stanford and at Air Force, but did not find the stat sheet ... Did not play against Northern Illinois ... Had a career-high four tackles (two solo) in time late and on special teams at UNLV ... Did not record a stat against Boise State ... Made one solo tackle against Fresno State ... Had a solo tackle on special teams at Hawai'i ... Had an assisted tackle at San José State ... Registered a solo stop against Nevada ... Had a pass breakup late against New Mexico, the first of his career ... Logged a career-high 33 snaps against Army West Point in the Armed Forces Bowl, making two tackles (one solo).
- 2016 (True Freshman): Had one tackle in seven games, which went down as a 10-yard
 sack (and tackle for loss) ... Was not on the travel squad and did not play the first six games
 of the season ... Was on the travel roster for the first time of his career against San José State,
 but did not play ... Logged the first playing time of his career at Utah State without making the

stat sheet ... Logged snaps late against Hawai'i, sacking UH quarterback Dru Brown for a 10yard loss on 4th and 5, keeping SDSU's 55-0 shutout intact ... Also played the final five games of the season, including the MW Championship and the Las Vegas Bowl, without recording a stat.

- High School: A two-year letterwinner at Chandler High School in Chandler, Ariz., the same high school that former Aztec and 2014 all-MW punt returner Lloyd Mills attended ... Helped the Wolves go 24-4 (.857) over the past two years, including a 9-1 record in league play ... Chandler HS finished first in the state in 2014 and second in 2015 ... Recorded 130 tackles, four interceptions and nine pass deflections over his two seasons, including 85 stops, two interceptions, a touchdown and six pass deflections as a senior in 2015 ... Was an all-state, all-section and all-district selection ... A three-star recruit by 247 sports and ESPN, and a two-star recruit by Rivals and Scout ... Received a grade of 81 by 247 sports and a grade of 71 by ESPN ... Was picked as the 13th-best recruit in Arizona by ESPN and the 17th best by 247 sports ... Also played basketball and competed in track and field at Chandler High School ... A member of the National Honor Society.
- Personal: Kyree Damon Woods was born Feb. 2, 1998, in Mesa, Ariz. ... Picked the Aztecs
 over other offers from Brown, Cornell, Nevada, New Mexico State, UNLV and Utah State ... Also
 received interest from Boise State, Boston College, California, Colorado, Northwestern, Oregon,
 Washington State and Wyoming ... Is majoring in criminal justice.

Woods' Career Statistics

Season	GP	GS	UA	A	TT	TFL	Sk	Int.	PBU	FF	FR
2016	7	0	1	0	1	1.0	1.0	0	0	0	0
2017	12	0	9	4	13	0.0	0.0	0	1	0	0
2018	3	3	12	6	18	1.5	0.0	0	4	0	0
Career	22	3	22	10	32	2.5	1.0	0	5	0	0

Career Highs: <u>Tackles</u>: 7 vs. Sacramento State (9/8/18); <u>Tackles For Loss</u>: 1.0 vs. Sacramento State (9/8/18), vs. Hawai'i (11/5/16); <u>Sacks</u>: 1.0 vs. Hawai'i (11/5/16); <u>Pass Breakups</u>: 4 vs. No. 23/25 Arizona State (9/15/18).

2018 Highs: Tackles: 7 vs. Sacramento State (9/8/18); Tackles For Loss: 1.0 vs. Sacramento State (9/8/18); Pass Breakups: 4 vs. No. 23/25 Arizona State (9/15/18).

Woods' Career Game-by-Game

Date	Opponent	GP	GS	UA	Α	TT	TFL	Sk.	Int.	PBU	FF	FR
S.3.16	New Hampshire			Did N	ot P	ay	-					
S.10.16	California			Did N	ot P	lay	-					
S.17.16	at Northern Illinois			Did N	ot P	lay	-					
0.1.16	at South Alabama			Did N	ot P	lay	-					
0.8.16	UNLV*			Did N	ot P	lay	-					
0.14.16	at Fresno State*			Did N	ot P	lay	-					
0.21.16	San José State*			Did N	ot P	lay	-					
0.28.16	at Utah State*	1	0	0	0	0	0.0	0.0	0	0	0	0
N.5.16	Hawai'i*	1	0	- 1	0	1	1.0	1.0	0	0	0	0
N.12.16	at Nevada*	1	0	0	0	0	0.0	0.0	0	0	0	0
N.19.16	at Wyoming*	1	0	0	0	0	0.0	0.0	0	0	0	0
N.26.16	Colorado State*	1	0	0	0	0	0.0	0.0	0	0	0	0
D.3.16	at Wyoming@	1	0	0	0	0	0.0	0.0	0	0	0	0
D.17.16	vs. Houston^	1	0	0	0	0	0.0	0.0	0	0	0	0
S.2.17	UC Davis	1	0	2	0	2	0.0	0.0	0	0	0	0
S.9.17	at Arizona State	1	0	1	0	1	0.0	0.0	0	0	0	0
S.16.17	No. 19/19 Stanford	1	0	0	0	0	0.0	0.0	0	0	0	0
S.23.17	at Air Force*	1	0	0	0	0	0.0	0.0	0	0	0	0
S.30.17	Northern Illinois			Did N	ot P	lay	-					
0.7.17	at UNLV*	1	0	2	2	4	0.0	0.0	0	0	0	0
0.14.17	Boise State*	1	0	0	0	0	0.0	0.0	0	0	0	0
0.21.17	Fresno State*	1	0	1	0	1	0.0	0.0	0	0	0	0
0.28.17	at Hawai'i*	1	0	1	0	1	0.0	0.0	0	0	0	0
N.4.17	at San José State*	1	0	0	1	1	0.0	0.0	0	0	0	0
N.18.17	Nevada*	1	0	1	0	1	0.0	0.0	0	0	0	0
N.24.17	New Mexico*	1	0	0	0	0	0.0	0.0	0	1	0	0
D.23.17	vs. Army West Point*	1	0	1	1	2	0.0	0.0	0	0	0	0
A.31.18	at No. 13/13 Stanford	1	1	1	4	5	0.5	0.0	0	0	0	0
S.8.18	Sacramento State	1	1	6	1	7	1.0	0.0	0	0	0	0
\$.15.18	No. 23/25 Arizona Stat	e 1	1	5	1	6	0.0	0.0	0	4	0	0

Bold indicates season high. * - Mountain West game. @ - 2016 Mountain West Championship (War Memorial Stadium; Laramie, Wyo.). ^ - 2016 Las Vegas Bowl (Sam Boyd Stadium; Las Vegas, Nev.). + - 2017 Lockheed Martin Armed Forces Bowl (Amon Carter Stadium; Fort Worth, Texas).

SAN DIEGO STATE, 2018 STATISTICS

Overall: 2-1 MW: 0-0 Home: 2-0 Road: 0-1 Neutral: 0-0

SDSU TOTALS

2018	Schedule &	Results									
Date	Opponent	SDSU Rk. (Opp. Rk	TV	Site	Time/Result	Attend.	Top SDSU Rusher	Top SDSU Passer	Top SDSU Receiver	Top SDSU Tackler
Aug. 31	at Stanford	/rv	13/13	FS1	Stanford	L, 10-31	40,913	Washington (24-158-1)	Chapman (10-15-0, 0, 113)	Dedeaux (3-21-0)	Baldwin/Tezino (11)
Sept. 8	Sacramento State	/rv		none	San Diego	W, 28-14	45,755	Washington (36-156-3)	Agnew (11-17-2, 0, 159)	Dedeaux (6-90-0)	Tezino/Woods (7)
Sept. 15	Arizona State		23/25	CBSSN	San Diego	W, 28-21	34,641	Washington (27-138-1)	Agnew (12-24-0, 1, 129)	Warring (4-30-0)	Tezino (9)
Sept. 22	Eastern Michigan	rv/rv		CBSSN	San Diego	7:30 p.m. PT		-	-	-	
Oct. 6	at Boise State*			ESPN^	Boise	TBA			-		
Oct. 12	Air Force*			CBSSN	San Diego	6 p.m. PT			-		
Oct. 20	San José State*			CBSSN	San Diego	7:30 p.m. PT			-		
Oct. 27	at Nevada*			ESPN^	Reno	TBA			-		
Nov. 3	at New Mexico*			ESPN^	Albuquerque	TBA			-		
Nov. 10	UNLV*			ESPN^	San Diego	TBA			-		
Nov. 17	at Fresno State*			CBSSN	Fresno	7:30 p.m. PT					-
Nov. 24	Hawai'i*			ESPN^	San Diego	TBA					
Ranking	s listed (AP/US	A Today). *	- Mount	ain Wes	t Game. ^ -	ESPN Network	ks				

TEAM STATISTICS SDSU OPP SCORING 66 66 66 66 66 66 66			
SCORING	TEAM STATISTICS	II2d2	OPP
Points Off Unrovers 0			
Points Off Turnovers		22.0	22.0
FIRST DOWNS Rushing 32	Points Off Turnovers		
Rushing	FIRST DOWNS		
Passing		03	
Penalty		32	
RUSHING YARDAGE 139	Passing		33
Yards gained rushing 738 202 Yards lost rushing 119 63 Rushing Attempts 140 83 Average Per Rush 4.4 1.7 Average Per Game 206.3 46.3 TDs Rushing 6 2 PASSING YARDAGE 513 854 Comp-Att-Int 39-67-2 64-97-1 Average Per Pass 7.7 8.8 Average Per Game 171.0 284.7 TDs Passing 1 7 TOTAL OFFENSE 1,132 993 Total Plays 207 180 Average Per Bame 377.3 331.0 KICK RETURNS: #-Yards 4-71 6-87 PUNT RETURNS: #-Yards 4-71 6-87 PUNT RETURN XERAGE 1.7 2-20 KICK RETURN AVERAGE 1.7 2-20 KICK RETURN AVERAGE 1.0 9.6 INT RETURN AVERAGE 1.0 9.6 INT RETURN AVERAGE 1.0 9.6 INT RE			
Yards Description 119	RUSHING YARDAGE		
Yards International Part	Yards gained rushing	738	
Rushing Attempts		119	63
Average Per Game 206.3 46.3 TDS Rushing 6 206.3 46.3 TDS Rushing 6 2 PASSING YARDAGE 513 854 Comp-Att-Int 39-67-2 64-97-1 Average Per Pass 7.7 8.8 Average Per Catch 13.2 13.3 Average Per Game 171.0 284.7 TDS Passing 7 TOTAL OFFENSE 1,132 993 Total OFFENSE 1,132 993 Total Plays 207 180 Average Per Play 5.5 5.5 Average Per Game 377.3 331.0 KICK RETURNS: #-Yards 4-71 6-87 PUNT RETURNS: #-Yards 4-71 6-87 PUNT RETURNS: #-Yards 4-4 5-48 INT RETURNS: #-Yards 1-7 2-20 KICK RETURN AVERAGE 17.8 14.5 PUNT RETURN AVERAGE 1.0 9.6 INT RETURN AVERAGE 1.0 9.6 INT RETURN AVERAGE 1.0 9.6 INT RETURN AVERAGE 7.0 10.0 FUMBLES-LOST 4-2 1-0 PENALTIES-Yards 14-567 17-733 Average Per Game 87.7 32.0 PUNTS-Yards 14-567 17-733 Average Per Punt 40.5 43.1 Net punt average 37.1 40.5 KICKOFFS-Yards 16-1,004 11-702 Average Per Kick 62.8 63.8 Net kick average 41.7 41.5 KICKOFFS-Yards 16-1,004 11-702 Average Per Kick 62.8 63.8 Net kick average 41.7 41.5 TIME OF POSSESSION/Game 33:39 26:21 3RD-DOWN Conversions 15/40 14/38 3rd-Down Pct 38% 37% 4TH-DOWN Conversions 15/40 14/38 3rd-Down Pct 38% 37% 4TH-DOWN Conversions 7-33 8-69 MISC YARDS 0 0 0 TOUCHDOWNS SCORED 7 9 FIELD GOALS-ATTEMPTS 5-5 0-2 ON-SIDE KICKS 0-0 RED-ZONE SCORES (10-10) 100% (6-8) 75% ATTENDANCE 80396	Rushing Attempts	140	83
Average Per Game 206.3 46.3	Average Per Rush	4.4	1.7
IDS Rushing	Average Per Game		46.3
PASSING YARDAGE 513 854	TDs Rushing		2
Comp-Att-Int Average Per Pass 7.7 8.8			
Average Per Catch 13.2 13.3 Average Per Game 171.0 284.7 TIDS POSSSING 1 7 TOTAL OFFENSE 1,132 993 Total Plays 207 180 Average Per Play 5.5 5.5 Average Per Bame 377.3 331.0 KICK RETURNS: #-Yards 4-71 6-87 PUNT RETURNS: #-Yards 1-7 2-20 KICK RETURNS: #-Yards 1-7 2-20 KICK RETURN AVERAGE 17.8 14.5 PUNT RETURN AVERAGE 17.8 14.5 PUNT RETURN AVERAGE 1.0 9.6 INT RETURN AVERAGE 1.0 9.6 INT RETURN AVERAGE 1.0 9.6 INT RETURN AVERAGE 1.0 9.6 KICK RETURN AVERAGE 1.0 9.6 INT RETURN AVERAGE 1.0 9.6 KICK RETURN AVERAGE 1.0 9.6 INT RETURN AVERAGE 1.0 9.0 INT RETURN AVERAGE 1.0 INT RETURN AVERAGE 1.			
Average Per Garde 171.0 284.7 TIDS Passing 1 7 TOTAL OFFENSE 1,132 993 Total Plays 207 180 Average Per Play 5.5 5.5 Average Per Game 377.3 331.0 KICK RETURNS: #-Yards 4-71 6-87 PUNT RETURNS: #-Yards 1-7 2-20 KICK RETURN S: #-Yards 1-7 2-20 KICK RETURN AVERAGE 17.8 14.5 PUNT RETURN AVERAGE 17.8 14.5 PUNT RETURN AVERAGE 1.0 9.6 INT RETURN AVERAGE 7.0 10.0 FUMBLES-LOST 4-2 1-0 PENALTIES-Yards 28-263 14-96 Average Per Game 87.7 32.0 Average Per Game 87.7 32.0 Average Per Punt 40.5 43.1 Net punt average 37.1 40.5 KICKOFFS-Yards 16-1,004 11-702 Average Per Kick 62.8 63.8 Net kick average 41.7 41.5 TIME OF POSSESSION/Game 33:39 26:21 3RD-DOWN Conversions 15/40 14/38 3rd-Down Pct 38% 37% 4TH-DOWN Conversions 3/4 0/2 4th-Down Pct 75% 0% SACKS BY-Yards 7-33 8-69 MISC YARDS 0 0 TOUCHDOWNS SCORED 7 9 FIELD GOALS-ATTEMPTS 5-5 0-2 ON-SIDE KICKS 0-0 RED-ZONE SCORES (10-10) 100% (6-8) 75% RED-ZONE SCORES (10-10) 100% (6-8) 75% RED-ZONE SCORES (5-5) 100% (8-8) 100% ATTENDANCE 80396	Avorago Por Pace	77	
Average Per Game		1.7	122
TDs Passing			
TOTAL OFFENSE 1,132 993 Total Plays 207 180 Average Per Play 5.5 5.5 Average Per Game 377.3 331.0 KICK RETURNS: #-Yards 4-71 6-87 PUNT RETURNS: #-Yards 1-7 2-20 KICK RETURNS: #-Yards 1-7 2-20 KICK RETURN AVERAGE 17.8 14.5 PUNT RETURN AVERAGE 1.0 9.6 INT RETURN AVERAGE 1.0 9.6 INT RETURN AVERAGE 7.0 10.0 FUMBLES-LOST 4-2 1-0 PENALTIES-Yards 28-263 14-96 Average Per Game 87.7 32.0 PUNTS-Yards 14-567 17-733 Average Per Punt 40.5 43.1 Net punt average 37.1 40.5 KICKOFFS-Yards 16-1,004 11-702 Average Per Kick 62.8 63.8 Net kick average 41.7 41.5 KICKOFFS-Yards 16-1,004 11-702 Average Per Kick 62.8 63.8 Net kick average 41.7 41.5 TIME OF POSSESSION/Game 33:39 26:21 3RD-DOWN Conversions 15/40 14/38 3rd-Down Pct 38% 37% 4TH-DOWN Conversions 3/4 0/2 4th-Down Pct 38% 37% 4TH-DOWN SCORED 7 9 FIELD GOALS-ATTEMPTS 5-5 0-2 ON-SIDE KICKS 0-0 0 RED-ZONE SCORES (10-10) 100% (6-8) 75% RED-ZONE TOUCHDOWNS (7-10) 70% (6-8) 75% ATTERMPTS (5-5) 100% 6-81 75% ATTERMPTS (5-5) 100%	Average rer dame	۱/۱.۷	204. <u>/</u>
Total Plays	TUS Passing	1 100	200
Average Per Play 5.5 Average Per Game 377.3 331.0 KICK RETURNS: #-Yards 4-71 6-87 PUNT RETURNS: #-Yards 4-4 5-48 INT RETURNS: #-Yards 1-7 2-20 KICK RETURN AVERAGE 17.8 14.5 PUNT RETURN AVERAGE 17.8 14.5 PUNT RETURN AVERAGE 1.0 9.6 INT RETURN AVERAGE 7.0 10.0 FUMBLES-LOST 4-2 1-0 PENALTIES-Yards 28-263 14-96 Average Per Game 87.7 32.0 PUNTS-Yards 14-567 17-733 Average Per Punt 40.5 43.1 Net punt average 37.1 40.5 KICKOFFS-Yards 16-1,004 11-702 Average Per Kick 62.8 63.8 Net kick average Per Kick 62.8 63.8 Net kick average Per Kick 62.8 63.8 Net kick average 41.7 41.5 TIME OF POSSESSION/Game 33:39 26:21 3RD-DOWN Conversions 15/40 14/38 3rd-Down Pct 38% 37% 47H-DOWN Conversions 3/4 0/2 4th-Down Pct 7/5% 0% SACKS BY-Yards 7-33 8-69 MISC YARDS 0 0 0 TOUCHDOWN SCORED 7 9 9 FIELD GOALS-ATTEMPTS 5-5 0-2 ON-SIDE KICKS 0-0 0-1 RED-ZONE SCORES (10-10) 100% (6-8) 75% RED-ZONE SCORES (10-10) 100% (6-8) 75% RED-ZONE SCORES (10-10) 100% (6-8) 75% RED-ZONE SCORES (5-5) 100% (6-8) 75% ATTENDANCE 80396	IOIALOFFENSE	1,132	
Average Per Game 377.3 331.0 KICK RETURNS: #-Yards 4-71 6-87 PUNT RETURNS: #-Yards 1-7 2-20 KICK RETURN AVERAGE 17.8 14.5 PUNT RETURN AVERAGE 17.8 14.5 PUNT RETURN AVERAGE 1.0 9.6 INT RETURN AVERAGE 7.0 10.0 FUMBLES-LOST 4-2 1-0 PENALTIES-Yards 28-263 14-96 Average Per Game 87.7 32.0 PUNTS-Yards 14-567 17-733 Average Per Punt 40.5 43.1 Net punt average 37.1 40.5 KICKOFFS-Yards 16-1,004 11-702 Average Per Kick 62.8 63.8 Net kick average 41.7 41.5 TIME OF POSSESSION/Game 33:39 26:21 3RD-DOWN Conversions 15/40 14/38 3rd-Down Pct 38% 37% 4TH-DOWN Conversions 3/4 0/2 4th-Down Pct 75% 0% SACKS BY-Yards 7-33 8-69 MISC YARDS 0 0 0 TOUCHDOWN SCORED 7 9 9 MISC YARDS 0 0 0 TOUCHDOWN SCORED 7 9 9 MISC YARDS 0 0 0 TOUCHDOWN SCORED 7 9 9 MISC YARDS 0 0 0 TOUCHDOWN SCORED 7 9 9 MISC YARDS 0 0 0 TOUCHDOWN SCORED 7 9 9 MISC YARDS 0 0 0 TOUCHDOWN SCORED 7 9 9 MISC YARDS 0 0 0 TOUCHDOWN SCORED 7 9 9 MISC YARDS 0 0 0 TOUCHDOWN SCORED 7 9 9 MISC YARDS 0 0 0 TOUCHDOWN SCORED 7 9 9 MISC YARDS 0 0 0 TOUCHDOWN SCORED 7 9 9 MISC YARDS 0 0 0 TOUCHDOWN SCORED 7 9 9 MISC YARDS 0 0 0 TOUCHDOWN SCORED 7 9 9 MISC YARDS 0 0 0 0 TOUCHDOWN SCORED 7 9 9 MISC YARDS 0 0 0 0 TOUCHDOWN SCORED 7 9 0 0 0 TOUCHDOWN SCORED 7 9 0 0 0 0 0 0 0 0 0 0 0 0 0 0 0 0 0 0	lotal Plays	20/	
Average Per Game 3//3 331.0 KICK RETURNS: #-Yards 4-71 6-87 PUNT RETURNS: #-Yards 1-7 2-20 KICK RETURNS: #-Yards 1-7 2-20 KICK RETURNS: #-Yards 1-7 2-20 KICK RETURN AVERAGE 1.0 9.6 INT RETURN AVERAGE 1.0 9.6 INT RETURN AVERAGE 1.0 9.6 INT RETURN AVERAGE 1.0 10.0 FUMBLES-LOST 4-2 1-0 PENALTIES-Yards 28-263 14-96 Average Per Game 87.7 32.0 Average Per Game 87.7 32.0 Average Per Punt 40.5 43.1 Net punt average 37.1 40.5 KICKOFFS-Yards 16-1,004 11-702 Average Per Kick 62.8 63.8 Net kick average 41.7 41.5 TIME OF POSSESSION/Game 33:39 26:21 3RD-DOWN Conversions 15/40 14/38 3rd-Down Pct 38% 37% 4TH-DOWN Conversions 3/4 0/2 4th-Down Pct 75% 0% SACKS BY-Yards 7-33 8-69 MISC YARDS 0 0 TOUCHDOWN SCORED 7 9 FIELD GOALS-ATTEMPTS 5-5 0-2 ON-SIDE KICKS 0-0 0 RED-ZONE SCORES (10-10) 100% (6-8) 75% RED-ZONE SCORES (10-10) 100% (6-8) 75% RED-ZONE SCORES (10-10) 100% (6-8) 75% RED-ZONE TOUCHDOWNS (7-10) 70% (6-8) 75% ATTENDANCE 80396 40913	Average Per Play	5.5	5.5
KICK RETURNS: #-Yards	Average Per Game	377.3	331.0
KICK RETURN AVERAGE 17.8 14.5	KICK RETURNS: #-Yards	4-71	6-87
KICK RETURN AVERAGE 17.8 14.5	PUNT RETURNS: #-Yards	4-4	5-48
KICK RETURN AVERAGE 17.8 14.5	INT RETURNS: #-Yards	1-7	2-20
PUNT RETURN AVERAGE	KICK RETURN AVERAGE		14.5
INT RETURN AVERAGE			- 1
FUMBLES-LOST 4-2 1-0 PENALTIES-Yards 28-263 14-96 Average Per Game 87.7 32.0 PUNTS-Yards 14-567 17-733 Average Per Punt 40.5 43.1 Net punt average 37.1 40.5 KICKOFFS-Yards 16-1,004 11-702 Average Per Kick 62.8 63.8 Net kick average 41.7 41.5 TIME OF POSSESSION/Game 33:39 26:21 3RD-DOWN Conversions 15/40 14/38 3rd-Down Pct 38% 37% 4TH-DOWN Conversions 3/4 0/2 4th-Down Pct 75% 0% SACKS BY-Yards 7-33 8-69 MISC YARDS 0 0 TOUCHDOWNS SCORED 7 9 FIELD GOALS-ATTEMPTS 5-5 0-2 ON-SIDE KICKS 0-0 RED-ZONE SCORES (10-10) 100% (6-8) 75% RED-ZONE TOUCHDOWNS (7-10) 70% (6-8) 75% PAT-ATTEMPTS (5-5) 100% (8-8) 100% ATTENDANCE 80396	INT RETURN AVERAGE		
PENALTIES-Yards 28-263 14-96 Average Per Game 87.7 32.0 PUNTS-Yards 14-567 17-733 Average Per Punt 40.5 43.1 Net punt average 37.1 40.5 KICKOFFS-Yards 16-1,004 11-702 Average Per Kick 62.8 63.8 Net kick average 41.7 41.5 TIME OF POSSESSION/Game 33:39 26:21 3RD-DOWN Conversions 15/40 14/38 3rd-Down Pct 38% 37% 4TH-DOWN Conversions 3/4 0/2 4th-Down Pct 75% 0% SACKS BY-Yards 7-33 8-69 MISC YARDS 0 0 TOUCHDOWNS SCORED 7 9 FIELD GOALS-ATTEMPTS 5-5 0-2 ON-SIDE KICKS 0-0 RED-ZONE SCORES (10-10) 100% (6-8) 75% RED-ZONE TOUCHDOWNS (7-10) 70% (6-8) 75% PAT-ATTEMPTS (5-5) 100% (8-8) 100% ATTENDANCE 80396 40913	FIIMRI FS-LOST	4-9	
Average Per Game	DENAITIES-Varde		
Average Per Punt Net punt average Net punt average Average Per Kick Average All 11-702 All 5. All 5. All 5. All 7.	Average Per Game		32.0
Average Per Punt Net punt average Net punt average Average Per Kick Average All 11-702 All 5. All 5. All 5. All 7.	DIINTC_Vards		17_722
Net punt average	Average Dev Dont	14-30/	17-733
Average Per Kick 62.8 63.8 Net kick average 41.7 41.5 TIME OF POSSESSION/Game 33:39 26:21 3RD-DOWN Conversions 15/40 14/38 3rd-Down Pct 38% 37% 4TH-DOWN Conversions 3/4 0/2 4th-Down Pct 75% 0% SACKS BY-Yards 7-33 8-69 MISC YARDS 0 0 TOUCHDOWNS SCORED 7 9 FIELD GOALS-ATTEMPTS 5-5 0-2 ON-SIDE KICKS 0-0 0-1 RED-ZONE TOUCHDOWNS (7-10) 70% (6-8) 75% RED-ZONE TOUCHDOWNS (7-10) 70% (6-8) 75% PAT-ATTEMPTS (5-5) 100% (8-8) 100% ATTENDANCE 80396 40913	Average rei ruili		
Average Per Kick 62.8 63.8 Net kick average 41.7 41.5 TIME OF POSSESSION/Game 33:39 26:21 3RD-DOWN Conversions 15/40 14/38 3rd-Down Pct 38% 37% 4TH-DOWN Conversions 3/4 0/2 4th-Down Pct 75% 0% SACKS BY-Yards 7-33 8-69 MISC YARDS 0 0 TOUCHDOWNS SCORED 7 9 FIELD GOALS-ATTEMPTS 5-5 0-2 ON-SIDE KICKS 0-0 0-1 RED-ZONE TOUCHDOWNS (7-10) 70% (6-8) 75% RED-ZONE TOUCHDOWNS (7-10) 70% (6-8) 75% PAT-ATTEMPTS (5-5) 100% (8-8) 100% ATTENDANCE 80396 40913	Net punt average		
Net kick average	KICKOFFS-Taras		11-/02
TIME OF POSSESSION/Game 33:39 26:21	Average Per Kick		63.8
ATH-DOWN Conversions 3/4 0/2	Net kick average	41./	41.5
ATH-DOWN Conversions 3/4 0/2	TIME OF POSSESSION/Game	33:39	26:21
ATH-DOWN Conversions 3/4 0/2	3RD-DOWN Conversions	15/40	14/38
ATH-DOWN Conversions 3/4 0/2 4th-Down Pct 75% 0% 0%	3rd-Down Pct	38%	3/%
4th-Down Pct 75% 0% SACKS BY-Yards 7-33 8-69 MISC YARDS 0 0 0 TOUCHDOWNS SCORED 7 9 FIELD GOALS-ATTEMPTS 5-5 0-2 ON-SIDE KICKS 0-0 0-1 RED-ZONE SCORES (10-10) 100% (6-8) 75% RED-ZONE TOUCHDOWNS (7-10) 70% (6-8) 75% PAT-ATTEMPTS (5-5) 100% (8-8) 100% ATTENDANCE 80396 40913	4TH-DOWN Conversions	3/4	0/2
SACKS BY-Yards 7-33 8-69 MISC YARDS 0 0 TOUCHDOWNS SCORED 7 9 FIELD GOALS-ATTEMPTS 5-5 0-2 ON-SIDE KICKS 0-0 0-1 RED-ZONE SCORES (10-10) 100% (6-8) 75% RED-ZONE TOUCHDOWNS (7-10) 70% (6-8) 75% PAT-ATTEMPTS (5-5) 100% (8-8) 100% ATTENDANCE 80396 40913	4th-Down Pct	75%	О́%
TOUCHDOWNS SCORED 7 9 FIELD GOALS-ATTEMPTS 5-5 0-2 ON-SIDE KICKS 0-0 0-1 RED-ZONE SCORES (10-10) 100% (6-8) 75% RED-ZONE TOUCHDOWNS (7-10) 70% (6-8) 75% PAT-ATTEMPTS (5-5) 100% (8-8) 100% ATTENDANCE 80396 40913	SACKS BY-Yards	7-33	
TOUCHDOWNS SCORED 7 9 FIELD GOALS-ATTEMPTS 5-5 0-2 ON-SIDE KICKS 0-0 0-1 RED-ZONE SCORES (10-10) 100% (6-8) 75% RED-ZONE TOUCHDOWNS (7-10) 70% (6-8) 75% PAT-ATTEMPTS (5-5) 100% (8-8) 100% ATTENDANCE 80396 40913	MISC YARDS		
FIELD GOALS-ATTEMPTS 5-5 0-2 ON-SIDE KICKS 0-0 0-1 RED-ZONE SCORES (10-10) 100% (6-8) 75% RED-ZONE TOUCHDOWNS (7-10) 70% (6-8) 75% PAT-ATTEMPTS (5-5) 100% (8-8) 100% ATTENDANCE 80396 40913	TOUCHDOWNS SCORED	ž	
ON-SIDE KICKS 0-0 0-1 RED-ZONE SCORES (10-10) 100% (6-8) 75% RED-ZONE TOUCHDOWNS (7-10) 70% (6-8) 75% PAT-ATTEMPTS (5-5) 100% (8-8) 100% ATTENDANCE 80396 40913		5-5	
RED-ZONE SCORES (10-10) 100% (6-8) 75% RED-ZONE TOUCHDOWNS (7-10) 70% (6-8) 75% PAT-ATTEMPTS (5-5) 100% (8-8) 100% ATTENDANCE 80396 40913	ON-SIDE KICKS		
ATTENDANCE 80396 40913	PED-70NE SCODES		16-8\ 750/ ₋
ATTENDANCE 80396 40913	DED-ZONE TOHCHDOWNS	(7-10) 100 %	\\ \\ \\ \\ \\ \\ \\ \\ \\ \\ \\ \\ \\
ATTENDANCE 80396 40913	DAT_ATTEMATE	\/-10//0% \5_5\ 1000/	(U-U) / J //0 /9_9\ 1000/
ATTENDANCE 00370 40913		(3-3) 100%	(0-0) 100% //0013
			1/40010
Games/Avg Per Game 2/40198 1/40913	Games/Avg Per Game	2/40198	1/40913
Neutral Site Games 0/0	Neutral Site Games		0/0
CCODE DV QUADTED 1.1 Q. I Q. I A.I Q. T. I	CCODE DV OUADTED 1 : 0		AT T. !
SCORE BY QUARTER 1st 2nd 3rd 4th OT Total			
San Diego State 14 20 6 26 - 66	San Diego State 14	zu 6 26	
Opponents 7 23 22 14 - 66	Opponents 7	23 22 14	- 66

MEIWOIKS											
RUSHING Player	G	Att.	Gain	Loss	Net	Avg.	TD	Long	YPG	100+	Hi Gm
WASHINGTON, Juwan	3	87	494	42	452	5.2	5	40	150.7	3	158
JASMIN, Chase	3	27	143	4	139	5.1	1	20	46.3	1	112
AGNEW, Ryan	2	12	66	9	57	4.8	0	14	28.5	0	36
BYRD, Jordan	1	1	11	0	11	11.0	0	11	11.0	0	11
BUSBEE, BJ	1	1	8	0	8	8.0	0	8	8.0	0	8
DEDEAUX, Ethan	3	2	10	0	10	5.0	0	6	3.3	0	4
TEAM	1	2	0	2	-2	-1.0	0	0	-2.0	0	-2
CHAPMAN, Christian	2	8	6	62	-56	-7.0	0	6	-28.0	0	-19
SDSU TOTALS	3	140	738	119	619	4.4	6	40	206.3	4	158
OPPONENTS	3	83	202	63	139	1.7	2	16	46.3	0	29
PASSING		•	-11.				ь.	v.i	T D.		VDC
Player		G	Effic.	Cmp.		Int.	Pct.	Yds		Long	YPG
AGNEW, Ryan		2	113.40	23	41	2	56.1	288		27	144.0
CHAPMAN, Christian		2	134.23	16	26	0	61.5	22:	5 0	28	112.5

JDJO IOIALJ	•		•	•	•					17 110
OPPONENTS	3	161.6	9	64	97	1 66.	.0 854	1 7	80	284.7
RECEIVING										
Player	G	No.	Yds.	Avg.	TD	Long	YPG	100+	Hi Re.	Hi Yd.
DEDEAUX, Ethan	3	11	141	12.8	0	27	47.0	0	6	90
WARRING, Kahale	3	7	103	14.7	0	26	34.3	0	4	73
WILSON, Tim	3	6	106	17.7	1	28	35.3	0	3	49
WASHINGTON, Juwan	3	5	47	9.4	0	15	15.7	0	2	15
TREVILLION, Fred	3	4	54	13.5	0	19	18.0	0	2	29
HOUSTON, Parker	3	3	34	11.3	0	15	11.3	0	1	15
BUSBEE, BJ	1	1	12	12.0	0	12	12.0	0	1	12
LESSARD, Isaac	3	1	11	11.0	0	11	3.7	0	1	11
SMITH, Kobe	3	1	5	5.0	0	5	1.7	0	1	5
SDSU TOTALS	3	39	513	13.2	1	28	171.0	0	6	90
OPPONENTS	3	64	854	13.3	7	80	284.7	2	9	226

39

67

2 58.2

513

28 171.0

3 121.48

OPPONENTS	3 64	854 13.3	/ 80) 284./		9 226
TOTAL OFFENSE						
Player	G	Plays	Rush	Pass	Total	YPG
WASHINGTON, Juwan	3	87	452	0	452	150.7
AGNEW, Ryan	2	53	57	288	345	172.5
CHAPMAN, Christian	2	34	-56	225	169	84.5
JASMIN, Chase	3	27	139	0	139	46.3
BYRD, Jordan	1	1	11	0	11	11.0
DEDEAUX, Ethan	3	2	10	0	10	3.3
BUSBEE, BJ	1	1	8	0	8	8.0
TEAM	1	2	-2	0	-2	-2.0
SDSU TOTALS	3	207	619	513	1132	377.3
OPPONENTS	3	180	139	854	993	331.0

SAN DIEGO STATE, 2018 STATISTICS, cont.

Player				_		_
		No.	Yards	Avg.	TD	Long
WASHINGTON, Ju	wan	2	0	0.0	0	2
DEDEAUX, Ethan		2	4	2.0	0	5
SDSU TOTALS		4	4	1.0	0	5
OPPONENTS		5	48	9.6	0	14
KICKOFF RE	TURNS					
Player		No.	Yards	Avg.	TD	Long
WASHINGTON, Ju	wan	4	71	17.8	0	27
SDSU TOTALS		4	71	17.8	0	27
OPPONENTS		6	87	14.5	0	21
INTERCEPTI	ON RETU	JRNS				
Player		No.	Yards	Avg.	TD	Long
HALL, Noble		1	7	7.0	0	7
SDSU TOTALS		1	7	7.0	0	7
OPPONENTS		2	20	10.0	0	20
FUMBLE RE	TURNS					
Player		No.	Yards	Avg.	TD	Long
SDŚU TOTALS		0	0	0.0	0	Ŏ
OPPONENTS		0	0	0.0	0	0
PUNTING						(NET)
Player			Lg. TB I			rds. Avg
Player HEICKLEN, Brando	on 14 56	7 40.5	52 0	6 4	0	rds. Avg . 519 37.1
Player HEICKLEN, Brando SDSU TOTALS	on 14 56 14 56	7 40.5 7 40.5	52 0 52 0	6 4 6 4	0	rds. Avg . 519 37.1 519 37.1
Player HEICKLEN, Brando	on 14 56 14 56	7 40.5	52 0 52 0	6 4	0	rds. Avg . 519 37.1
Player HEICKLEN, Brando SDSU TOTALS	on 14 56 14 56 17 73	7 40.5 7 40.5	52 0 52 0	6 4 6 4	0	rds. Avg . 519 37.1 519 37.1
Player HEICKLEN, Brando SDSU TOTALS OPPONENTS FIELD GOAL	on 14 56 14 56 17 73:	7 40.5 7 40.5 3 43.1	52 0 52 0 63 2	6 4 6 4 6 3	0 0 0	fds. Avg. 519 37.1 519 37.1 689 40.5
Player HEICKLEN, Brando SDSU TOTALS OPPONENTS FIELD GOAL Player	on 14 56 14 56 17 73 S FGM-A	7 40.5 7 40.5 3 43.1 Pct. 1	52 0 52 0 63 2	6 4 6 4 6 3	0 0 0 0	rds. Avg. 519 37.1 519 37.1 689 40.5
Player HEICKLEN, Brando SDSU TOTALS OPPONENTS FIELD GOAL Player BARON, John	on 14 56 14 56 17 73 S FGM-A 5-5 1	7 40.5 7 40.5 3 43.1 Pct. 1 00.0	52 0 52 0 63 2 1-19 20-2 0-0 0-	6 4 6 4 6 3	0 0 0	fds. Avg. 519 37.1 519 37.1 689 40.5
Player HEICKLEN, Brando SDSU TOTALS OPPONENTS FIELD GOAL Player BARON, John STAN: 30g; SAC	on 14 56 14 56 17 73: S FGM-A 5-5 1 :: 52g, 32g,	7 40.5 7 40.5 3 43.1 Pct. 1 00.0 ASU: 5	52 0 52 0 63 2 1-19 20-2 0-0 0- 4g, 36g	6 4 6 4 6 3 9 30-39 0 3-3	0 0 0 0 40-49	/ds. Avg. 519 37.1 519 37.1 689 40.5 50+ Lg 2-2 54
Player HEICKLEN, Brando SDSU TOTALS OPPONENTS FIELD GOAL Player BARON, John STAN: 30g; SAC SDSU TOTALS	on 14 56 14 56 17 73 S FGM-A 5-5 1	7 40.5 7 40.5 3 43.1 Pct. 1 00.0 ASU: 5	52 0 52 0 63 2 1-19 20-2 0-0 0-	6 4 6 4 6 3 9 30-39 0 3-3	0 0 0 0	7ds. Avg. 519 37.1 519 37.1 689 40.5 50+ Lg 2-2 54
Player HEICKLEN, Brande SDSU TOTALS OPPONENTS FIELD GOAL Player BARON, John STAN: 30g; SAC SDSU TOTALS OPPONENTS	on 14 56 14 56 17 73 S FGM-A 5-5 1 ∴ 52g, 32g, 5-5 1 (1)	7 40.5 7 40.5 3 43.1 Pct. 1 00.0 ASU: 5	52 0 52 0 63 2 1-19 20-2 0-0 0-4g, 36g 0-0 0-	6 4 6 4 6 3 9 30-39 0 3-3	0 0 0 40-49 0-0	7ds. Avg. 519 37.1 519 37.1 689 40.5 50+ Lg 2-2 54
Player HEICKLEN, Brande SDSU TOTALS OPPONENTS FIELD GOAL Player BARON, John STAN: 30g; SAC SDSU TOTALS OPPONENTS KICKOFFS	on 14 56 14 56 17 73: S FGM-A 5-5 1 :: 52g, 32g, 5-5 10 0-2 (7 40.5 7 40.5 3 43.1 Pct. 1 00.0 ASU: 5 00.0	52 0 52 0 63 2 1-19 20-2 0-0 0-4g, 36g 0-0 0-0	6 4 6 3 9 30-39 0 3-3 0 0-1	0 0 0 40-49 0-0	7ds. Avg. 519 37.1519 37.1689 40.5 50+ Lg 2-2 54 2-2 54 (NET)
Player HEICKLEN, Brande SDSU TOTALS OPPONENTS FIELD GOAL Player BARON, John STAN: 30g; SAC SDSU TOTALS OPPONENTS KICKOFFS Player	on 14 56 14 56 17 73: S FGM-A 5-5 1 :: 52g, 32g, 5-5 10 0-2 (7 40.5 7 40.5 3 43.1 Pct. 1 00.0 ASU: 5 00.0 Yds.	52 0 52 0 63 2 1-19 20-2 0-0 0-4g, 36g 0-0 0-0 0-0 0-0	6 4 6 4 6 3 9 30-39 0 3-3 0 0-1	0 0 0 0 40-49 0-0 0-0 0-1	7ds. Avg. 519 37.1519 37.1689 40.5 50+ Lg 2-2 54 2-2 54 (NET) ds. Avg
Player HEICKLEN, Brande SDSU TOTALS OPPONENTS FIELD GOAL Player BARON, John STAN: 30g; SAC SDSU TOTALS OPPONENTS KICKOFFS Player BARON, John	on 14 56 14 56 17 73: S FGM-A 5-5 1 :: 52g, 32g, 5-5 10 0-2 (0	7 40.5 7 40.5 3 43.1 Pct. 1 00.0 ASU: 5 00.0 O0.0	52 0 52 0 63 2 1-19 20-2 0-0 0-4g, 36g 0-0 0-0 0-0 0-0 Avg. TB 64.3 10	6 4 6 4 6 3 9 30-39 0 3-3 0 0-1	0 0 0 0 0-0 0-0 0-1	7ds. Avg. 519 37.1519 37.1689 40.5 50+ Lg 2-2 54 2-2 54 (NET) ds. Avg. 667 41.7
Player HEICKLEN, Brande SDSU TOTALS OPPONENTS FIELD GOAL Player BARON, John STAN: 30g; SAC SDSU TOTALS OPPONENTS	on 14 56 14 56 17 73: S FGM-A 5-5 1 :: 52g, 32g, 5-5 10 0-2 (0	7 40.5 7 40.5 3 43.1 Pct. 1 00.0 ASU: 5 00.0 Yds.	52 0 52 0 63 2 1-19 20-2 0-0 0-4g, 36g 0-0 0-0 0-0 0-0 Avg. TB 64.3 10	6 4 6 4 6 3 9 30-39 0 3-3 0 0-1	0 0 0 0 0-0 0-0 0-1	7ds. Avg. 519 37.1519 37.1689 40.5 50+ Lg 2-2 54 2-2 54 (NET) ds. Avg

SCORING

					PATs				
Player	TD	FGs	Kick	Rush	Rcv.	Pass	DXP	Safety	Points
WASHINGTON, Juwan	5	0-0	0-0	0-0	0	0-0	0	Ó	30
BARON, John	0	5-5	5-5	0-0	0	0-0	0	0	20
JASMIN, Chase	1	0-0	0-0	0-0	0	0-0	0	0	6
WILSON, Tim	1	0-0	0-0	0-0	0	0-0	0	0	6
HOUSTON, Parker	0	0-0	0-0	0-0	1	0-0	0	0	2
WARRING, Kahale	0	0-0	0-0	0-0	1	0-0	0	0	2
AGNEW, Ryan	0	0-0	0-0	0-0	0	2-2	0	0	0
SDSU TOTALS	7	5-5	5-5	0-0	2	2-2	0	0	66
OPPONENTS	9	0-2	8-8	0-0	1	1-1	0	1	66

ALL-PHRPOSE YARDAGE

ALL-PURPOSE YAR	DAGE							
Player	G	Rush	Rec.	PR	KOR	IR	Total	YPG
WASHINGTON, Juwan	3	452	47	0	71	0	570	190.0
DEDEAUX, Ethan	3	10	141	4	0	0	155	51.7
JASMIN, Chase	3	139	0	0	0	0	139	46.3
WILSON, Tim	3	0	106	0	0	0	106	35.3
WARRING, Kahale	3	0	103	0	0	0	103	34.3
AGNEW, Ryan	2	57	0	0	0	0	57	28.5
TREVILLION, Fred	3	0	54	0	0	0	54	18.0
HOUSTON, Parker	3	0	34	0	0	0	34	11.3
BUSBEE, BJ	1	8	12	0	0	0	20	20.0
BYRD, Jordan	1	11	0	0	0	0	11	11.0
LESSARD, Isaac	3	0	11	0	0	0	11	3.7
HALL, Noble	2	0	0	0	0	7	7	3.5
SMITH, Kobe	3	0	5	0	0	0	5	1.7
TEAM	1	-2	0	0	0	0	-2	-2.0
CHAPMAN, Christian	2	-56	0	0	0	0	-56	-28.0
SDSU TOTALS	3	619	513	4	71	7	1214	404.7
OPPONENTS	3	139	854	48	87	20	1148	382.7

HEICKLEN PUNT-BY-PUNT ON PAGE 60 -->

SAN DIEGO STATE, 2018 STATISTICS, cont.

DEFENSIVE

			Tackl	es		Sacks	Pass	Def		Fumble	es	Blk	
Player	GP	Solo	Ast.	Total	TFL/Yds.	NoYards	IntYds	BrUp	QBH	RcvYds	FF	Kick	Saf.
TEZÍNO, Kyahva	3	11	16	27	3.5-13	2.0-9		•	3				
BALDWIN, Parker	3	11	10	21	2.5-3			1					
WOODS, Kyree	3	12	6	18	1.5-6			4					
THOMPSON, Trenton	3	11	6	17	1.0-7	1.0-7		1					
SMITH, Ron	3	10	7	17	0.5-1			1					
LAKALAKA, Ronley	3	6	5	11				1	3				
THOMPSON, Tariq	3	6	4	10	0.5-2			1					
HAWKINS, Tayler	3	6	2	8				1					
LUKE, Anthony	3	5	2	7	2.0-4	1.0-3		1					
HALL, Noble	2	2	4	6			1-7		1				
CASSIDY, Troy	3	1	5	6	1.0-5	0.5-4			1				
ONYEUKWU, Chibu	3	4	2	6	1.5-6	1.5-6			1				
CHEATUM, Myles	3	2	4	6	2.0-5	1.0-4							
ALEKI, Andrew	3	1	3	4				1					
BARCOO, Luq	1	2		2									
BANKS, Keshawn	3	1	1	2	1.0-2								
JOHNSON, Dwayne	3	1	1	2									
KOTHE, Elijah	2	2		2									
MCDONALD, Caden	3	1		1									
MITCHELL, Connor	3	1		1									
ISMAEL, Keith	3	1		1	•								
MOORE, Damon	2	1		1	•								
WOOLSEY, Chad	3		1	1									
HALL, Darren	2		1	1									
LAKALAKA, Seyddrick	1]		1									
SDSU TOTALS	3	99	80	179	17-54	7-33	1-7	12	9	•			
OPPONENTS	3	128	76	204	22.0-113	8-69	2-20	8	10	2-0	2		1

GAME SUMMARIES

	9	core	Ву (Quar	ters	F	irst	Down	S		Rushing			Passing		Tota	al Off.	Return	Punting	Fumbles	Pen.	Third	Avg.	
Game Score	1	2	3	4	OT	Tot	Rυ	Pa	Pn	Att	Yards	TD	C-A-I	Yards	TD	Att	Yards	Yards	No-Avg	No-Lost	No-Yds	Downs	F. Pos	ToP
at 13/13 Stanford 31	0	9	15	7	-	19	3	-11	5	28	50	0	21-31-1	332	4	59	382	48	5-48.8	0-0	3-20	7-15	ST 33	31:10
SDSU 10	7	0	3	0	-	-11	6	5	0	37	150	1	10-15-0	113	0	52	263	37	6-42.8	2-1	11-125	4-13	SD 18	28:50
Sacramento State 14	0	7	7	0	-	10	4	6	0	31	53	0	12-20-0	181	1	51	234	41	6-37.5	0-0	4-37	4-12	SC 23	23:58
at SDSU 28	7	6	0	15	-	25	8	15	2	45	158	3	17-28-2	271	0	73	429	35	3-30.7	0-0	8-53	7-13	SD 33	36:02
23/25 Arizona St. 21	7	7	0	7	-	21	3	16	2	24	36	1	31-46-0	341	0	70	377	66	6-44.0	1-0	7-39	3-11	AS 21	23:55
at SDSU 28	0	14	3	11	-	27	18	7	2	58	311	2	12-24-0	129	1	82	440	12	5-43.6	2-1	9-85	4-14	SD 27	36:05
Eastern Michigan																								
at SDSU																								
at Boise State																								
SDSU																								
Air Force																								
at SDSU																								
San José State																								
at SDSU																								
at Nevada																								
SDSU																								
at New Mexico																								
SDSU																								
UNLV																								
at SDSU																								
at Fresno State																								
SDSU																								
Hawai'i																								
at SDSU																								

RED ZONE STATISTICS

San Diego State Inside Opponent Red-Zone

				Times	Times	Total		Rush	Pass	FGs		Failed	to sco	re inside	e RZ	
Date	Opponent		Score	In RZ	Scored	Pts	TDs	TDs	TDs	Made	FGA	Down	Int	Fumb	Half	Game
Aug 30, 2018	at Stanford	L	10-31	2	2	10	1	1	0	1	0	0	0	0	0	0
Sep 08, 2018	SACRAMENTO STATE	W	28-14	4	4	25	3	3	0	1	0	0	0	0	0	0
Sep 15, 2018	ARIZONA STATE	W	28-21	4	4	25	3	2	1	1	0	0	0	0	0	0
	Totals			10	10	60	7	6	1	3	0	0	0	0	0	0

10 of 10 (100.0%)

Opponents Inside San Diego State Red-Zone

				Times	Times	Total		Rush	Pass	FGs		Failed	to sco	re inside	RZ	
Date	Opponent		Score	In RZ	Scored	Pts	TDs	TDs	TDs	Made	FGA	Down	Int	Fumb	Half	Game
Aug 30, 2018	at Stanford	L	10-31	3	2	14	2	0	2	0	1	0	0	0	0	0
Sep 08, 2018	SACRAMENTO STATE	W	28-14	1	1	7	1	1	0	0	0	0	0	0	0	0
Sep 15, 2018	ARIZONA STATE	W	28-21	4	3	21	3	1	2	0	0	1	0	0	0	0
	Totals			8	6	42	6	2	4	0	1	1	0	0	0	0

6 of 8 (75.0%)

HEICKLEN PUNT-BY-PUNT

Opponent	From	To	Yds	Return	Net	FP
13/13 Stanford	SD 17	Opp 47	36	5 yards	31	SD 48
	SD 27	Opp 23	50	13 yards	37	Opp 36
	SD 23	Opp 31	46	downed	46	Opp 21^
	SD 13	SD 49	36	fair catch	36	SD 49
	SD 20	Opp 43	37	10 yards	27	SD 47
	SD 47	Opp 01	52	downed	52	Opp 01**
Sacramento State	SD 30	Opp 36	34	downed	34	Opp 36
	Opp 35	Opp 04	31	downed	31	Opp 04**
	Opp 40	Opp 13	27	out-of-bounds	27	Opp 13*
23/25 Arizona St.	SD 48	Opp 15	37	fair catch	37	Opp 15*
	SD 21	Opp 27	52	14 yards	38	Opp 41
	SD 19	Opp 40	41	downed	41	Opp 40
	SD 46	Opp 03	51	6 yards	45	Opp 04**^
	Opp 45	Opp 08	37	fair catch	37	Opp 08**

^{*-} indicates possession started inside opponent 20; **- indicates possession started inside opponent 10; ^- indicates possession started inside opponent 10; ^- indicates there was a penalty on the play, resulting in a new spot; N/A indicates the punt returner fumbled and lost possession

2018 SAN DIEGO STATE GAME-BY-GAME

TEAM STATISTICS

			Rushin	g		R	Receivir	ıg		Pass	sing		-	Kic	k Ret	urns		Pu	nt Ret	urns		tot
Date	Opponent	no.	yds	<u>,</u>				td	lg	cmp-att-int	yds	td	lg	no.	yds	td	lg	no.	yds	td	lg	off
Aug 30	at Stanford	37	150	1	40	10	113	0	28	10-15-0	113	0	28	1	27	0	27	1	3	0	2	263
Sep 08	SACRAMENTO STATE	45	158	3	30	17	271	0	27	17-28-2	271	0	27	2	30	0	17	1	5	0	5	429
Sep 15	ARIZONA STATE	58	311	2	20	12	129	1	15	12-24-0	129	1	15	1	14	0	14	2	-4	0	0	440
		140	619	6	40	39	513	1	28	39-67-2	513	1 .	28	4	71	0	27	4	4	0	5	1132
Opponent	S	83	139	2	16	64	854	7	80	64-97-1	854	7	80	6	87	0	21	5	48	0	14	993

Games: 3 • Avg/rush: 4.4 • Avg/catch: 13.2 • Pass effic: 121.48 • KR avg: 17.8 • PR avg: 1.0 • All purpose avg/game: 404.7 • Total offense avg/gm: 377.3

			Tac	ckles		Sacks	Fur	nble	Pass I	Defens	e	blkd	PAT A	Attempt	s		off	
Date	Opponent	ua	а	total	tfl-yds	no-yds	ff	fr-yds	int-yds	qbh	brup	kick	kick	rush	rcv	saf	t/o	pts
Aug 30	at Stanford	27	36	63	4.0-11	1.0-2	0	0-0	1-7	2	5	0	1-1	0	0	0	0	10
Sep 08	SACRAMENTO STATE	29	26	55	5.0-23	3.0-18	0	0-0	0-0	6	1	0	2-2	0	1	0	0	28
Sep 15	ARIZONA STATE	43	18	61	8.0-20	3.0-13	0	0-0	0-0	1	6	0	2-2	0	1	0	0	28
		99	80	179	17.0-54	7.0-33	0	0-0	1-7	9	12	0	5-5	0	2	0	0	66
Oppone	nts	128	76	204	22.0-113	8.0-69	2	2-0	2-20	10	8	0	8-8	0	1	1	14	66

					Pun	iting					Field	Goals			Ki	ckoffs		
Date	Opponent	no.	yds	avg	long	blkd	tb	fc	50+	i20	md-att	long	blkd	no.	yds	avg	tb	ob
Aug 30	at Stanford	6	257	42.8	52	0	0	1	2	1	1-1	30	0	4	257	64.2	3	0
Sep 08	SACRAMENTO STATE	3	92	30.7	34	0	0	0	0	2	2-2	52	0	6	386	64.3	5	0
Sep 15	ARIZONA STATE	5	218	43.6	52	0	0	2	2	3	2-2	54	0	6	361	60.2	2	0
		14	567	40.5	52	0	0	3	4	6	5-5	54	0	16	1004	62.8	10	0
Oppone	nts	17	733	43.1	63	0	2	5	3	6	0-2	0	0	11	702	63.8	7	0

2018 OPPONENT GAME-BY-GAME

OPPONENT STATISTICS

			Rushing			F	Receivir	ıg		Passing				Kick Returns				Pu	nt Retu	urns		tot
Date	Opponent	no.	yds	td	lg	no.	yds	td	lg	cmp-att-int	yds	td	lg	no.	yds	td	lg	no.	yds	td	lg	off
Aug 30	at Stanford	28	50	0	14	21	332	4	80	21-31-1	332	4	80	1	20	0	20	3	28	0	13	382
Sep 08	SACRAMENTO STATE	31	53	1	16	12	181	1	64	12-20-0	181	1	64	1	21	0	21	0	0	0	0	234
Sep 15	ARIZONA STATE	24	36	1	15	31	341	2	51	31-46-0	341	2	51	4	46	0	18	2	20	0	14	377
		83	139	2	16	64	854	7	80	64-97-1	854	7	80	6	87	0	21	5	48	0	14	993
San Diego	o State	140	619	6	40	39	513	1	28	39-67-2	513	1	28	4	71	0	27	4	4	0	5	1132

Games: 3 • Avg/rush: 1.7 • Avg/catch: 13.3 • Pass effic: 161.69 • KR avg: 14.5 • PR avg: 9.6 • All purpose avg/game: 382.7 • Total offense avg/gm: 331.0

		Ta	ckles		Sacks	Fur	nble	Pass I	Defens	е	blkd	PAT A	Attempt	ts		off	
Date Opponent	ua	а	total	tfl-yds	no-yds	ff	fr-yds	int-yds	qbh	brup	kick	kick	rush	rcv	saf	t/o	pts
Aug 30 at Stanford	26	42	68	7.0-45	5.0-43	1	1-0	0-0	4	3	0	3-3	0	1	1	7	31
Sep 08 SACRAMENTO STATE	43	18	61	8.0-44	2.0-19	0	0-0	2-20	4	3	0	2-2	0	0	0	7	14
Sep 15 ARIZONA STATE	59	16	75	7.0-24	1.0-7	1	1-0	0-0	2	2	0	3-3	0	0	0	0	21
	128	76	204	22.0-113	8.0-69	2	2-0	2-20	10	8	0	8-8	0	1	1	14	66
San Diego State	99	80	179	17 0-54	7 0-33	0	0-0	1-7	9	12	0	5-5	0	2	0	0	66

		Punting								Field Goals			Kickoffs				
Date Opponent	no.	yds	avg	long	blkd	tb	fc	50+	i20	md-att	long	blkd	no.	yds	avg	tb	ob
Aug 30 at Stanford	5	244	48.8	63	0	2	1	2	3	0-1	0	0	5	325	65.0	4	0
Sep 08 SACRAMENTO STATE	6	225	37.5	49	0	0	1	0	1	0-1	0	0	3	189	63.0	1	0
Sep 15 ARIZONA STATE	6	264	44.0	50	0	0	3	1	2	0-0	0	0	3	188	62.7	2	0
	17	733	43.1	63	0	2	5	3	6	0-2	0	0	11	702	63.8	7	0
San Diego State	14	567	40.5	52	0	0	3	4	6	5-5	54	0	16	1004	62.8	10	0

2018 COMPARISON GAME-BY-GAME

			First I	Downs		Rushing	Passing		Total Offense	Return	Turn-
Opponent	Score	Total	Rush	Pass	Pen	Number-Yards	Comp-Att-Int	Yards	Plays-Yards	Yards	Overs
Stanford	10 - 31	11 / 19	6 / 3	5 / 11	0 / 5	37-150 / 28-50	10-15-0 / 21-31-1	113 / 332	52-263 / 59-382	37 / 48	1 / 1
SACRAMENTO STATE	28 - 14	25 / 10	8 / 4	15 / 6	2 / 0	45-158 / 31-53	17-28-2 / 12-20-0	271 / 181	73-429 / 51-234	35 / 41	2 / 0
ARIZONA STATE	28 - 21	27 / 21	18 / 3	7 / 16	2 / 2	58-311 / 24-36	12-24-0 / 31-46-0	129 / 341	82-440 / 70-377	10 / 66	1 / 0
Totals	66 - 66	63 / 50	32 / 10	27 / 33	4 / 7	140-619 / 83-139	39-67-2 / 64-97-1	513 / 854	207-1132 / 180-993	82 / 155	4 / 1

	3rd Down	4th Down	Time of	ТОР	Avg	Avg	Avg	Punting	Penalties	[
Opponent	Conversions	Conversions	Possession	Margin	Yds/Rush	Yds/Pass	Yds/Play	Number-Avg	Number-Yards	Sacks
Stanford	4-13 / 7-15	0-1 / 0-0	28:50 / 31:10	-2:20	4.1 / 1.8	7.5 / 10.7	5.1 / 6.5	6-42.8 / 5-48.8	11-125 / 3-20	1 / 5
SACRAMENTO STATE	7-13 / 4-12	1-1 / 0-1	36:02 / 23:58	12:04	3.5 / 1.7	9.7 / 9.1	5.9 / 4.6	3-30.7 / 6-37.5	8-53 / 4-37	3 / 2
ARIZONA STATE	4-14 / 3-11	2-2 / 0-1	36:05 / 23:55	12:10	5.4 / 1.5	5.4 / 7.4	5.4 / 5.4	5-43.6 / 6-44.0	9-85 / 7-39	3 / 1
Totals	15-40 / 14-38	3-4 / 0-2	100:57 / 79:03	21:54	4.4 / 1.7	7.7 / 8.8	5.5 / 5.5	14-40.5 / 17-43.1	28-263 / 14-96	7 / 8

Note: Game totals are displayed in the format TEAM/OPPONENT for each category

SAN DIEGO STATE PARTICIPATION

No.													
	Name	STAN	SAC	ASU	EMU	BS	AFA	SJSU	NEV	UNM	UNLV	FS	UH
9	AGNEW, Ryan =	-	Х	GS (QB)									
38	ALEKI, Andrew	Х	Х	Х									
33	BALDWIN, Parker	GS (AZT)	GS (AZT)	GS (AZT)									
57	BANKS, Keshawn •	Х	Х	χ									
16	BARCOO, Luke ●	Х	-										
29	BARON, John	Х	Х	Х									
50	BERNARD, Turner	Х	χ	χ									
41	BUSBEE, BJ •	_		χ									
15	BYRD, Jordan ●	_	_	X									
42	CASSIDY, Troy	GS (LB)	GS (LB)	GS (LB)									
31	CHANEY, Jerry	X	X	X									
10	CHAPMAN, Christian	GS (QB)	GS (QB)	-									
68	CHEATUM, Myles	υσ (QD) Χ	X	GS (DT)									
10	CLAY, Jeff	X	X	υς (μι) χ									
	-	X	X	X									
91	COLEMAN, Shane												
81	DEDEAUX, Ethan ■●	GS (WR)	GS (WR)	GS (WR)									
79	DIXON, Daishawn	GS (LG)	GS (LG)	GS (LG)									
56	GUDINO, Dominic	GS (C)	X	Х									
35	ELLIS, Marc ●	Х	Х	-									
23	HALL, Darren	-	Х	Х									
95	HALL, Noble	GS (DT)	GS (DT)	-									
32	HAWKINS, Tayler ■	Х	Х	GS (WAR)									
58	HEICKLEN, Brandon	Х	Х	Х									
47	HIMPHILL, Kaelin	-	Х	Х									
82	HOUSTON, Parker	GS (TE)	GS (TE)	GS (TE)									
60	ISMAEL, Keith	GS (RG)	GS (C)	GS (C)									
22	JASMIN, Chase	Х	Х	χ									
36	JOHNSON, Dwayne	χ	χ	χ									
96	KOTHE, Elijah ●	-	Х	Х									
39	LAKALAKA, Ronley	GS (LB)	GS (LB)	GS (LB)									
43	LAKALAKA, Seyddrick	-	-	X									
34	LESSARD, Issac	GS (FB)	GS (FB)	GS (FB)									
45	LUKE, Anthony	GS (DE)	GS (DE)	GS (DE)									
86	MACKLIN, Isiah	X	X	X									
54	McDONALD, Caden ●	X	Х	X									
58	MITCHELL, Connor •	Х	Х	X									
98	MOORE, Damon	X	-	X									
55	ONYEUKWU, Chibu	GS (DE)	GS (DE)	GS (DE)									
77	POPE, Ryan	GS (RT)	GS (RT)	GS (RT)									
74	ROEMER, Tyler	GS (LT)	GS (LT)	GS (LT)									
20	SCOTT, Rashad ●	03 (LI)	- 03 (LI)	X									
92	SMITH, Kobe ●	χ	Х	χ									
17	SMITH, Ron	GS (CB)	GS (CB)	GS (CB)									
11	STRICKLIN, Will	χ (CB)	(CB)	(G) (CB)									
	STRONG, Gabe ●		٨	٨									
	SPALDING, Kyle	X Х	Х	Х									
71	TEZINO, Kyahva	GS (MLB)		GS (MLB)									
44			GS (MLB)										
76	THOMAS, Zachary	χ Χ	GS (RG)	GS (RG)									
18	THOMPSON, Trenton ■		GS (WAR)	CC (WAD)									
14	THOMPSON, Tariq	GS (WAR)	GS (WAR)	GS (WAR)									
7	TREVILLION, Fred	GS (WR)	X X	GS (WR)									
87	WARRING, Kahale	χ	GS (TE)	X									
29	WASHINGTON, Juwan		GS (RB)	GS (RB)									
	WILSON, Alex ●	Х	Х	Х									
6	WILSON, Tim	Х	Х	Х									
27	WOODS, Kyree ■	GS (CB)	GS (CB)	GS (CB)									
4	WOOLSEY, Chad	Х	Х	X									

⁻ made first career San Diego State start this season. • - made first career San Diego State appearance this season. Bold player name in red indicates player has started every game this season. Bold player name in black indicates player has played in every game this season.

SAN DIEGO STATE STARTERS/PARTICIPATION

	IVE START STAN	SAC	ASU	EMU	BS		AFA	SJSU	NEV	UNM	UNLV	FS	UH	
tion	Roemer	Roemer	Roemer	LINIO			AIA	3330	IAFA	Olivi	ONLY	13	OII	
	Dixon	Dixon	Dixon											
	Gudino	Ismael	Ismael											
	Ismael	Z. Thomas	Z. Thomas											
	Pope	Pope	Pope											
	Houston	Houston	Houston											
	110031011	Warring	110031011											
3	Chapman	Chapman												
3	Washington	Washington	Washington											
3	wusiiiigioii	wusiiiigioii	wusiiiigiuii											
}	Lessard	Lessard	Lessard											
R	Dedeaux	Dedeaux	Dedeaux											
R	Trevillion	Deueuux	Trevillion											
N	Hevillion		Hevillion											
FFFNC	IVE START	FRC												
osition	STAN	SAC	ASU	EMU	BS		AFA	SJSU	NEV	UNM	UNLV	FS	UH	
	Onyeukwu	Onyeukwu	Onyeukwu	LIMU	D3		MIM	3330	IAFA	OHM	OINLY	13	UII	
<u>Е</u> Т	N. Hall	N. Hall	Cheatum											
<u>1</u> E	Luke	Luke	Luke											
<u>t </u>		R. Lakalaka	R. Lakalaka											
LB	Tezino	Tezino	Tezino											
3	Cassidy	Cassidy	Cassidy											
3	cl	C 1:1	cl											
3	Smith	Smith	Smith											
AR		Ta. Thompson												
ZT	Baldwin	Baldwin	Baldwin											
AR		Tr. Thompson	Hawkins											
В	Woods	Woods	Woods											
	LISTS STAF		ACII	F8811	D.C		454	CICII	NEV	113188	HMIN	FC		
osition O K	STAN Baron Baron	Baron Baron	ASU Baron Baron Heicklen	EMU	BS		AFA	SJSU	NEV	UNM	UNLV	FS	UH	
osition O K older	Baron Baron Heicklen	Baron Baron Heicklen	Baron Baron Heicklen	EMU	BS		AFA	SJSU	NEV	UNM	UNLV	FS	UH	
osition O K older unter	Baron Baron Heicklen Heicklen	Baron Baron Heicklen Heicklen	Baron Baron Heicklen Heicklen	EMU	BS		AFA	SJSU	NEV	UNM	UNLV	FS	UH	
osition O K older unter	Baron Baron Heicklen Heicklen Bernard	Baron Baron Heicklen Heicklen Bernard	Baron Baron Heicklen Heicklen Bernard	EMU	BS		AFA	SJSU	NEV	UNM	UNLV	FS	UH	
osition O K older unter S	Baron Baron Heicklen Herklen Bernard Bernard	Baron Baron Heicklen Heicklen Bernard Bernard	Baron Baron Heicklen Heicklen Bernard Bernard	EMU	BS		AFA	SJSU	NEV	UNM	UNLV	FS	UH	
osition O K older unter	Baron Baron Heicklen Heicklen Bernard Bernard Washington	Baron Baron Heicklen Heicklen Bernard Bernard Washington	Baron Baron Heicklen Heicklen Bernard Bernard Washington	EMU	BS		AFA	SJSU	NEV	UNM	UNLV	FS	UH	
osition C C Older Unter C DR	Baron Baron Heicklen Heicklen Bernard Bernard Washington Jasmin	SAC Baron Baron Heicklen Heicklen Bernard Bernard Washington Jasmin	Baron Baron Heicklen Heicklen Bernard Bernard Washington Jasmin	EMU	BS		AFA	SJSU	NEV	UNM	UNLV	FS	UH	
osition O K Older onter S O O R	Baron Baron Heicklen Heicklen Bernard Bernard Washington Jasmin	SAC Baron Baron Heicklen Heicklen Bernard Bernard Washington Jasmin Dedeaux HART	Baron Baron Heicklen Heicklen Bernard Bernard Washington Jasmin Washington											III
osition O K C Oolder Ounter C C O C C C C C C C C C C C C C C C C	STAN Baron Baron Heicklen Heicklen Bernard Bernard Washington Jasmin Washington	SAC Baron Baron Heicklen Heicklen Bernard Bernard Washington Jasmin Dedeaux HART	Baron Baron Heicklen Heicklen Bernard Bernard Washington Jasmin Washington	AC	ASU	EMU	AFA	SJSU	NEV	NEV	UNLV	FS	FS	UH
osition O K Older unter S O O R PARTICI	STAN Baron Baron Heicklen Heicklen Bernard Bernard Washington Jasmin Washington	SAC Baron Baron Heicklen Heicklen Bernard Bernard Washington Jasmin Dedeaux HART	Baron Baron Heicklen Heicklen Bernard Bernard Washington Jasmin Washington	AC 61	ASU 62									UH
osition O K Older unter S OR R PARTICI Pressed	STAN Baron Baron Heicklen Heicklen Bernard Bernard Washington Jasmin Washington	SAC Baron Baron Heicklen Heicklen Bernard Bernard Washington Jasmin Dedeaux HART	Baron Baron Heicklen Heicklen Bernard Bernard Washington Jasmin Washington S 55	AC 61 50	ASU 62 52									UH
osition O K Older Uniter S S OR R ARTICI Pressed layed eniors	STAN Baron Baron Heicklen Heicklen Bernard Bernard Washington Jasmin Washington	SAC Baron Baron Heicklen Heicklen Bernard Bernard Washington Jasmin Dedeaux HART	Baron Baron Baron Heicklen Heicklen Bernard Bernard Washington Jasmin Washington AN S 655	AC 61 50	ASU 62 52 9									UH
osition O K older unter S O O R ARTICI ressed layed eniors	STAN Baron Baron Heicklen Heicklen Bernard Bernard Washington Jasmin Washington	SAC Baron Baron Heicklen Heicklen Bernard Bernard Washington Jasmin Dedeaux HART	Baron Baron Heicklen Heicklen Bernard Bernard Washington Jasmin Washington AN S 55 19 13	AC 61 50 11	ASU 62 52 9									UH
osition O K Older Uniter O O R ARTICI ressed layed eniors uniors pphomore	STAN Baron Baron Heicklen Heicklen Bernard Bernard Washington Jasmin Washington	SAC Baron Baron Heicklen Heicklen Bernard Bernard Washington Jasmin Dedeaux HART	Baron Baron Heicklen Heicklen Bernard Bernard Washington Jasmin Washington N S 55 19 13 14	AC 61 50 11 14	ASU 62 52 9 14 16									UH
osition O K Older Uniter S O R ARTICI ressed layed eniors pophomore eshmen (STAN Baron Baron Heicklen Heicklen Bernard Bernard Washington Jasmin Washington	SAC Baron Baron Heicklen Heicklen Bernard Bernard Washington Jasmin Dedeaux HART STA	Baron Baron Heicklen Heicklen Bernard Bernard Washington Jashin Washington AN S 555 49 13 14 15 2) 9 (7/2)	AC 61 50 11 14 16 //2) 1	ASU 62 52 9 14 16 3 (8/5)									UH
osition D (collection of the	STAN Baron Baron Heicklen Heicklen Bernard Bernard Washington Jasmin Washington	SAC Baron Baron Heicklen Heicklen Bernard Bernard Washington Jasmin Dedeaux HART STA	Baron Baron Heicklen Heicklen Bernard Bernard Washington Jasmin Washington AN S 55 19 13 14 15 2) 9 (7/22	AC 61 50 11 14	ASU 62 52 9 14 16 3 (8/5) 22									UH
osition O K K K K K K K K K K K K K K K K K K	STAN Baron Baron Heicklen Heicklen Bernard Bernard Washington Jasmin Washington	SAC Baron Baron Heicklen Heicklen Bernard Bernard Washington Jasmin Dedeaux HART STA	Baron Baron Heicklen Heicklen Bernard Bernard Washington Jashin Washington AN S 555 49 13 14 15 2) 9 (7/2)	AC 61 50 11 14 16 /22 1. 22 7	ASU 62 52 9 14 16 3 (8/5) 22 6									UH
osition O K K Colder Uniter Color Co	STAN Baron Baron Heicklen Heicklen Bernard Bernard Washington Jasmin Washington PATION C	SAC Baron Baron Heicklen Heicklen Bernard Bernard Washington Jasmin Dedeaux HART STA	Baron Baron Heicklen Heicklen Bernard Bernard Washington Jasmin Washington AN S 655 19 13 14 15 2) 9 (7) 22 8	AC 61 50 11 14 16 (/2) 1.	ASU 62 52 9 14 16 3 (8/5) 22 6									UH
osition O K K older unter S S OR R PARTICI Pressed eniors ophomore reshmen (tarted eniors ophomore ophomore	STAN Baron Baron Heicklen Heicklen Bernard Bernard Washington Jasmin Washington JASMIN Washington JASMIN Washington	SAC Baron Baron Heicklen Heicklen Bernard Bernard Washington Jasmin Dedeaux HART STA	Baron Baron Baron Heicklen Heicklen Bernard Bernard Washington Jasnin Washington AN S 555 49 13 14 15 2) 9 (7) 22 8 7 6	AC 61 50 11 14 16 /2) 1. 22 7 8 6	ASU 62 52 9 14 16 3 (8/5) 22 6 10 5									UH
osition O K K older unter S S OR R PARTICI Pressed eniors uniors terred eniors uniors ophomore reshmen (tarted eniors uniors ophomore reshmen (terred)	STAN Baron Baron Heicklen Heicklen Bernard Bernard Washington Jasmin Washington Jasmin PATION C	SAC Baron Baron Heicklen Heicklen Heicklen Bernard Washington Jasmin Dedeaux HART 514 7 (5/	Baron Baron Heicklen Heicklen Bernard Bernard Washington Jasmin Washington AN S 55 19 13 14 15 22 9 (7/22 8 7 6 (0) 1 (1/2)	AC 61 50 11 14 16 /2) 1. 22 7 8 6	ASU 62 52 9 14 16 3 (8/5) 22 6 10 5 1 (1/0)									UH
osition O K K older unter S S OR R CARTICI Invessed Inves	STAN Baron Baron Heicklen Heicklen Bernard Bernard Washington Jasmin Washington JASMIN Washington JASMIN Washington	SAC Baron Baron Heicklen Heicklen Bernard Bernard Washington Jasmin Dedeaux HART 514 7 (5/	Baron Baron Baron Heicklen Heicklen Bernard Bernard Washington Jasnin Washington AN S 555 49 13 14 15 2) 9 (7) 22 8 7 6	AC 61 50 11 14 16 /2) 1. 22 7 8 6	ASU 62 52 9 14 16 3 (8/5) 22 6 10 5									UH

AZTEC CAREER START CH	ART (Offense/	Defense)
	Career	Consecutiv

		Career	Consecutive		Yearl	y Total	
Player, Pos.	Yr.	Starts	Starts	2018	2017	2016	2015
Christian Chapman, QB	Sr.	31	0	2	13	14	2
Noble Hall, DT/DE	Sr.	29	0	2	10	14	3
Ronley Lakalaka, LB	Sr.	28	4	3	12	13	0
Parker Baldwin, ÁZT	Sr.	23	3	3	11	9	0
Ron Smith, CB	Jr.	22	22	3	13	6	0
Daishawn Dixon, LG	Jr.	16	16	3	13	0	-
Keith Ismael, C/RG	So.	16	16	3	13	-	-
Tyler Roemer, LT	So.	16	16	3	13	-	-
Tariq Thompson, WAR	So.	16	16	3	13	-	-
Ryan Pope, RT	Sr.	14	9	3	11	0	-
Parker Houston, TE	Jr.	14	4	3	7	4	-
Troy Cassidy, LB	Jr.	11	3	3	8	0	-
Myles Cheatum, DE/DT	Jr.	9	1	1	8	0	-
Kyahva Tezino, LB	Jr.	7	7	2	5	0	-
Dominic Gudino, RG/C	So.	7	0	1	6	-	-

n. n. v.		Career	Consecutive		Yearl	y Total	
Player, Pos.	Yr.	Starts	Starts	2018	2017	2016	2015
Chibu Onyeukwu, DE	Sr.	7	7	3	4	-	-
Juwan Washington, RB	Jr.	7	3	3	3	1	-
Isaac Lessard, FB	Jr.	4	3	3	1	0	-
Fred Trevillon, WR	Sr.	4	1	2	2	-	-
Kahale Warring, TE	Jr.	4	0	1	3	0	-
Ethan Dedeaux, WR	FrRS	3	3	3	0	-	-
Anthony Luke, DE	Sr.	3	3	3	0	-	-
Kyree Woods, CB	Jr.	3	3	3	0	-	-
Zachary Thomas, RG	So.	2	2	2	-	-	-
Trenton Thompson, WAR	So.	2	0	2	0	-	-
Isiah Macklin, WR	So.	2	0	0	2	-	-
Tayler Hawkins, WAR	So.	1]	1	-	-	-
Dwayne Johnson, AZT	So.	1	0	0	1	-	-
Tim Wilson, WR	So.	1	0	1	0	-	-

MISCELLANEOUS STATS

MISCELLANEOUS

Game	Coin Toss	KO/Receive	1st Off. Play	1st Off. Poss.	1st Def. Poss.	Game Time	Game Length	Jersey	Pants	Result
at 13/13 Stanford	STAN won, Rec.	Kick	Washington rush	Punt	Missed FG	6:05 p.m. PT	3:12	White	Black	L, 10-31
Sacramento State	SAC won, Def.	Receive	Washington rush	Punt	Missed FG	6:06 p.m. PT	3:00	Black	Black	W, 28-14
Arizona State	SDSU won, Rec.	Receive	Washington rush	Punt	Punt	7:38 p.m. PT	3:52	Black	Black	W, 28-21
Eastern Michigan										
at Boise State*										
Air Force*										
San José State*										
at Nevada*										
at New Mexico*										
UNLV*										
at Fresno State*										
Hawai'i*										

AVERAGE STARTING FIELD POSITION

Category	San Diego State	Opponents
Drives Started	33	35
Cumulative Starting Yard Line	871	914
Average Field Position	Own 26.39	Own 26.11
Drives Started in Opponent Territory/Att. to	Score 3/3	3/3
Scores/Touchdowns, Field Goals	2/1,1	1/1,0
Points	10	7
Drives Started (Inside/At Own 25)	22 (13/9)	22 (8/14)
Points Scored (TD/FGs)	38 (4/3)	28 (4/0)
* 1.1/	1110	

^{* -} kick/punt returns for a touchdown not included; & - overtime possessions not included.

SDSU OFFENSIVE POSSESSIONS (DEF/ST SCORES NOT INCLUDED)

Game	Poss.	TD	FG	MFG	Punt	TO	Clock	Downs	3&Out*	PPP^
13/13 Stanford	11	1	1	0	7~	0	1	1	4	0.82
Sacramento State	11	3	2	0	3	2	1	0	0	2.18
Arizona State	- 11	3	2	0	5	1	0	0	1	2.28
Eastern Michigan										
Boise State										
Air Force										
San José State										
Nevada										
New Mexico										
UNLV										
Fresno State										
Hawai'i										
TOTALS	33	7	5	0	15~	3	2	1	5	1.73
* I .f.I .			- 1 1	. 1 11			,	r		

^{* -} less if there is a turnover or end of half; must not have earned a first down or scored points. + - indicates team scored a non-offensive touchdown. & - overtime possession included. # - possession/turnover not included when offense never had ball (turnover on special teams). ^ - PATs/2-pt. not included. ~ - also includes free kick after a safety.

OPPONENT POSSESSIONS (DEF/ST SCORES NOT INCLUDED)

Game	Poss.	TD	FG	MFG	Punt	TO	Clock	Downs	3&Out*	PPP^
13/13 Stanford	12	4	0	1	5	1	1	0	4	2.00
Sacramento State	11	2	0	1	6	0	1	1	5	1.09
Arizona State	12	3	0	0	6	0	2	1	5	1.50
Eastern Michigan										
Boise State										
Air Force										
San José State										
Nevada										
New Mexico										
UNLV										
Fresno State										
Hawai'i										
TOTALS	35	9	0	2	17	1	4	2	14	1.54

* - less if there is a turnover or end of half; must not have earned a first down or scored points. + - indicates team scored a non-offensive touchdown. & - overtime possession included. # - possession/turnover not included when offense never had ball (turnover on special teams). ^ - PATs/2-pt. not included. ~ - also includes free kick after a safety.

DRIVE ANALYSIS

	12	SU	Opponent		
Game	TD	FG	ŤĎ	FG	
at 13/13 Stanford	1	1	4	0	
Sacramento State	3	2	2	0	
Arizona State	3	2	3	0	
Eastern Michigan					
at Boise State					
Air Force					
San José State					
at Nevada					
at New Mexico					
UNLV					
at Fresno State					
Hawai'i					
TOTALS	7	5	9	0	
		4	I 0		

+ - indicates team scored a non-offensive touchdown. & - overtime drives included.

GAME-OPENING DRIVE

Oranie oi Entito	D 1(1)			_			
		SDS	SU	Op	Opponent		
Game	Pts.	FD	Yds.	Pts.	FD	Yds.	
at 13/13 Stanford	0	0	-3^	0	3	55	
Sacramento State	0	1	- 11	0	2	33	
Arizona State	0	1	23	0	3	25	
Eastern Michigan							
at Boise State							
Air Force							
San José State							
at Nevada							
at New Mexico							
UNLV							
Nevada							
Hawai'i							
TOTALS	0	2	31	0	8	113	
AVERAGES	0.00	0.67	10.33	0.00	2.67	37.67	

^ - indicates possession ended in a 3-and-out.

OPENING SECOND-HALF DRIVE

OI FINING SECON	ואוו עו	ע וו	IV I V L			
		SD:	SU	Op	pone	nt
Game	Pts.	FD	Yds.	Pts.	FD	Yds.
at 13/13 Stanford	0	0	-12^	7	3	49
Sacramento State	0	3	44	0	0	1^
Arizona State	3	3	40	0	0	1^
Eastern Michigan						
at Boise State						
Air Force						
San José State						
at Nevada						
at New Mexico						
UNLV						
at Fresno State						
Hawai'i						
TOTALS	3	6	72	7	3	51
AVERAGES	1.00	2.00	24.00	2.33	1.00	17.00

^ - indicates possession ended in a 3-and-out.

SDSU SCORING DRIVES

	Drive		Type of		Drive	
Plays	Yds.	TOP	Score	Qtr/Time	Start	Scoring Play
8	92	4:14	TD	1st/2:38	SD 08	Washington 4-yd run
10	62	4:13	FG	3rd/6:49	SD 01	Baron 30-yd field goal
9	69	4:39	TD	1st/5:42	SD 31	Washington 4-yd run
4	1	1:32	FG	2nd/13:33	SC 36	Baron 52-yd field goal
10	77	5:06	FG	2nd/0:55	SD 09	Baron 32-yd field goal
13	82	5:13	TD	4th/4:05	SD 18	Washington 4-yd run
2	25	0:49	TD	4th/2:08	SC 25	Washington 20-yd run
ite 11	75	5:13	TD	2nd/10:28	SD 25	Washington 13-yd run
- 11	85	1:13	TD	2nd/0:08	SD 15	Tim Wilson Jr. 9-yd pass f/Agnew
10	40	5:35	FG	3rd/7:46	SD 23	Baron 54-yard FG
12	44	5:05	FG	4th/11:34	SD 37	Baron 36-yard FG
13	62	6:16	TD	4th/4:14	SD 38	Jasmin 3-yd run
	1 8 10 9 4 10 13 2 11e 11 11 10	Plays Yds. 8 92 10 62 9 69 4 1 10 77 13 82 2 25 tite 11 75 11 85 10 40 12 44	Plays Vds. TOP 8 92 4:14 10 62 4:33 9 69 4:39 4 1 1:32 10 77 5:06 13 82 5:13 2 25 0:49 nte 11 75 5:13 10 40 5:35 12 44 5:05	Plays Yds. TOP Score 8 92 4:14 TD 10 62 4:13 FG 9 69 4:39 TD 4 1 1:32 FG 10 77 5:06 FG 13 82 5:13 TD 2 25 0:49 TD 11 85 5:13 TD 11 85 1:13 TD 10 40 5:35 FG 12 44 5:05 FG	Plays Yds. TOP Score Qtr/Time 8 92 4:14 TD 1st/2:38 10 62 4:13 FG 3rd/6:49 9 69 4:39 TD 1st/5:42 4 1 1:32 FG 2nd/13:33 10 77 5:06 FG 2nd/0:55 13 82 5:13 TD 4th/4:05 2 25 0:49 TD 4th/2:08 nte 11 75 5:13 TD 2nd/0:28 11 85 1:13 TD 2nd/0:08 10 40 5:35 FG 3rd/7:46 12 44 5:05 FG 4th/11:34	Plays Yds. TOP Score Chr/Time Start 1 8 92 4:14 TD 1st/2:38 50 08 10 62 4:13 FG 3rd/6:49 50 01 9 69 4:39 TD 1st/5:42 50 31 4 1 1:32 FG 2nd/0:3:33 53 6 10 77 5:06 FG 2nd/0:55 50 09 13 82 5:13 TD 4th/4:05 50 18 2 25 0:49 TD 4th/2:08 52 25 1te 11 75 5:13 TD 2nd/0:28 50 25 11 85 1:13 TD 2nd/0:08 50 15 10 40 5:35 FG 3rd/7:46 50 23 12 44 5:05 FG 4th/11:34 50 37

OPPONENT SCORING DRIVES

		Drive		Type of		Drive	
Opponent I	Plays	Yds.	TOP	Score	Qtr/Time	Start	Scoring Play
at 13/13 Stanford				Safety	2nd/7:27		Okerke sacked Chapman in end zone
	3	52	0:42	TD	2nd/0:27	ST 48	Arcega-Whiteside 38-yd pass f/Costella
	4	49	1:46	TD	3rd/11:02	SD 49	Arcega-Whiteside 19-yd pass f/Costella
	3	75	2:06	TD	3rd/6:22	ST 25	Arcega-Whiteside 80-yd pass f/Costella
	7	68	4:02	TD	4th/10:54	ST 32	Parkinson 19-yd pass f/Costello
Sacramento State	14	75	7:26	TD	2nd/6:07	SC 25	Perkinson 1-yd run
	1	64	0:12	TD	3rd/8:54	SC 36	Perkinson 64-yd pass f/Thomson
23/25 Arizona Stat	e 9	60	2:16	TD	1st/0:41	AS 40	Aiyuk 12-yd pass f/Wilkins
	7	82	2:16	TD	2nd/8:06	AS 18	Wilkins 1-yd run
	- 11	82	2:28	TD	4th /1:40	AS 18	Harry 7-yd pass f/Wilkins

RESULT OF SAN DIEGO STATE TURNOVERS

Opponent	Qtr.	Turnover (Player)	Defender	Led To	Pts.
at 13/13 Stanford	2	Fumble (N. Hall)	Irwin (FF, FR)	Touchdown	7
Sacramento State	3	Interception (Agnew)	Harriel (INT)	Touchdown	7
	4	Interception (Agnew)	Harriel (INT)	Punt	0
Arizona State	4	Fumble (Jasmin)	Wilson (FF), Crosswell (FR)	End of game	0
Eastern Michigan				-	
at Boise State					
Air Force					
San José State					
at Nevada					
at New Mexico					
UNLV					
at Fresno State					
Hawai'i					

RESULT OF OPPONENT TURNOVERS

Opponent	Qtr.	Turnover (Player)	Defender	Led To	Pts.
at 13/13 Stanford	2	Interception (Costello)	N. Hall (INT)	Fumble	0
Sacramento State		none			
Arizona State		none			
Eastern Michigan					
at Boise State					
Air Force					
San José State					
at Nevada					
at New Mexico					
UNLV					
at Fresno State					
Hawai'i					

Opponents' 1 turnover resulted in 0 San Diego State points. San Diego State's 4 turnovers resulted in 14 opponent points.

TURNOVER ANALYSIS

	TO	Opp. Pts.	TD/FG	Pts./TO	
San Diego State	4	14	2/0	3.50	
Opponents	1	0	0/0	0.00	

TURNOVERS LOST

Name	TO's Lost	Fum.	Int.	Points	PPT
Ryan Agnew	2	0	2	7.00	3.50
Noble Hall	1	1	0	7.00	7.00
Chase Jasmin	1	1	0	0.00	0.00
TOTALS	4	2	2	14.00	3.50

TO's Lost - turnovers lost, Fum. - fumbles lost, Int. - interceptions thrown, Points - points scored by the opponent after a turnover, PPT - points per turnover scored by the opponent

TURNOVERS GAINED

Name	#TAPO	FF	FR	Int.	Points	^PPT
Noble Hall	1	0	0	1	0.00	0.00
TOTALS	*1	0	0	1	0.00	0.00

#TAPO- turnovers a part of (FF, FR or INT), FF - forced fumbles, FR - fumbles recovered, Int. - interceptions, Points - points scored off an opponent's turnover (note that fumbles forced and fumbles recovered are each awarded half the points for SDSU's score; ex. a touchdown and PAT after a fumble gives each player 3.50 points), ^PPT - points per turnover scored by SDSU, * - Total turnovers equals FR and INT's.

FIRST DOWNS EARNED

Name	Pass	Receive	Rush	Total
Ryan Agnew	16	0	3	19
Christian Chapman	11	0	0	<u>11</u>
Juwan Washington	0	3	21	24
Ethan Dedeaux	0	8	0	8
Chase Jasmin	0	0	6	6
Kahale Warring	0	5	0	5
Fred Trevillion	0	4	0	4
Tim Wilson Jr.	0	4	0	4
Parker Houston	0	2	0	2
BJ Busbee	0	0	1	1
Jordan Byrd	0	0	1	1
Isaac Lessard	0	1	0	1
TOTALS	27	27	32	59

SAN DIEGO STATE BIG OFFENSIVE PLAYS (20+ YARDS) (13 overall)

Game	Player	Type	Down & Dis.	Yards
at 13/13 Stanford - 5	Juwan Washington	Rush	1st & 10	40
	Juwan Washington	Rush	1st & 10	39
	Tim Wilson Jr. f/Christian Chapman	Pass	2nd & 6	28
	Juwan Washington	Rush	1st & 10	22
	Tim Wilson Jr. f/Christian Chapman	Pass	2nd & 1	21
Sacramento State - 7	Juwan Washington	Rush	2nd & 26	30
	Ethan Dedeaux f/Ryan Agnew	Pass	2nd & 25	27
	Kahale Warring f/Christian Chapman	Pass	3rd & 10	26
	Tim Wilson Jr. f/Christian Chapman	Pass	2nd & 11	25
	Kahale Warring f/Ryan Agnew	Pass	2nd & 14	24
	Kahale Warring f/Christian Chapman	Pass	3rd & 10	23
	Juwan Washington	Rush	2nd & 5	20
Arizona State - 1	Chase Jasmin	Rush	3rd & 7	20

OPPONENT BIG OFFENSIVE PLAYS (20+ YARDS) (9 overall)

Game	Player	Type	Down & Dis.	Yards
at 13/13 Stanford - 5	JJ Arcega-Whiteside f/K.J. Costello	Pass	3rd & 15	80
	JJ Arcega-Whiteside f/K.J. Costello	Pass	1st & 10	38
	JJ Arcega-Whiteside f/K.J. Costello	Pass	1st & 10	35
	JJ Arcega-Whiteside f/K.J. Costello	Pass	3rd & 6	33
	JJ Arcega-Whiteside f/K.J. Costello	Pass	1st & 10	21
Sacramento State - 2	BJ Perkinson f/Kevin Thomson	Pass	1st &10	64
	Jaelin Ratliff f/Kevin Thomson	Pass	3rd & 8	29
Arizona State -	Frank Darby f/Manny Wilkins	Pass	1st & 10	51
	Frank Darby f/Manny Wilkins	Pass	2nd & 12	43

Red indicates TD scored on play

SAN DIEGO STATE BIG PLAYS (20+ YARDS)

Name	Total	Rushing	Receiving	20-29	30-39	40-49	50-59	60-69	70-79	80-89	90-99
Juwan Washington	5	5	Ō	2	2	1	0	0	0	0	0
Kahale Warring	3	0	3	3	0	0	0	0	0	0	0
Tim Wilson Jr.	3	0	3	3	0	0	0	0	0	0	0
Chase Jasmin	1	1	0	1	0	0	0	0	0	0	0
Ethan Dedeaux	1	0	1	1	0	0	0	0	0	0	0
SDSU TOTALS	13	6	7	9	2	1	0	0	0	0	0
OPPONENTS	9	0	9	2	3	1	1	1	0	1	0

POINTS SCORED

18, Juwan Washington vs. Sacramento State (Sept. 8) 8, John Baron vs. No. 23/25 Arizona State (Sept. 15) 8, John Baron vs. Sacramento State (Sept. 8)

TOUCHDOWNS SCORED

3. Juwan Washinaton vs. Sacramento State (Sept. 8) 1, four times, last: Chase Jasmin vs. No. 23/25 Arizona State (Sept. 15)

MOST RUSHING ATTEMPTS

36. Juwan Washinaton vs. Sacramento State (Sept. 8) 27, Juwan Washington vs. No. 23/25 Arizona State (Sept. 15) 24, Juwan Washington at No. 13/13 Stanford (Aug. 31)

MOST RUSHING YARDS

158, Juwan Washington at No. 13/13 Stanford (Aug. 31) 156, Juwan Washington vs. Sacramento State (Sept. 8) 137, Juwan Washington vs. No. 23/25 Arizona State (Sept. 15)

MOST RUSHING TOUCHDOWNS

3. Juwan Washington vs. Sacramento State (Sept. 8) 1, Twice, last: Chase Jasmin vs. No. 23/25 Arizona State (Sept. 15)

LONGEST RUSH

40, Juwan Washington at No. 13/13 Stanford (Aug. 31) 39, Juwan Washington at No. 13/13 Stanford (Aug. 31) 30, Juwan Washington vs. Sacramento State (Sept. 8)

MOST PASSING ATTEMPTS

24, Ryan Agnew vs. No. 23/25 Arizona State (Sept. 15) 17, Ryan Agnew vs. Sacramento State (Sept. 8) 15, Christian Chapman at No. 13/13 Stanford (Aug. 31)

MOST PASSING COMPLETIONS

12, Ryan Agnew vs. No. 23/25 Arizona State (Sept. 15) 11, Ryan Agnew vs. Sacramento State (Sept. 8) 10, Christian Chapman at No. 13/13 Stanford (Aug. 31)

MOST PASSING YARDS

159. Rvan Aanew vs. Sacramento State (Sept. 8) 129, Ryan Agnew vs. No. 23/25 Arizona State (Sept. 15) 113, Christian Chapman at No. 13/13 Stanford (Aug. 31)

MOST PASSING TOUCHDOWNS

1, Ryan Agnew vs. No. 23/25 Arizona State (Sept. 15)

LONGEST PASS

28, Christian Chapman at No. 13/13 Stanford (Aug. 31) 27, Ryan Agnew vs. Sacramento State (Sept. 8) 26, Christian Chapman vs. Sacramento State (Sept. 8)

MOST RECEPTIONS

6, Ethan Dedeaux vs. Sacramento State (Sept. 8)

4, Kahale Warring vs. No. 23/25 Arizona State (Sept. 15) 3, Kahale Warring vs. Sacramento State (Sept. 8)

3, Tim Wilson Jr vs. Sacramento State (Sept. 8)

3, Ethan Dedeaux at No. 13/13 Stanford (Aug. 31)

MOST RECEIVING YARDS

90. Ethan Dedeaux vs. Sacramento State (Sept. 8) 73, Kahale Warring vs. Sacramento State (Sept. 8) 49, Tim Wilson Jr. at No. 13/13 Stanford (Aug. 31)

MOST RECEIVING TOUCHDOWNS

1. Tim Wilson Jr. vs. No. 23/25 Arizona State (Sept. 15)

LONGEST RECEPTION

FG

0

MFG

Downs

28, Tim Wilson Jr. at No. 13/13 Stanford (Aug. 31) 27, Ethan Dedeaux vs. Sacramento State (Sept. 8) 26, Kahale Warring vs. Sacramento State (Sept. 8)

MOST FIELD GOALS

2, John Baron vs. No. 23/25 Arizona State (Sept. 15) 2, John Baron vs. Sacramento State (Sept. 8) 1, John Baron at No. 13/13 Stanford (Aug. 31)

LONGEST FIELD GOAL

54. John Baron vs. No. 23/25 Arizona State (Sept. 15) 52, John Baron vs. Sacramento State (Sept. 8) 36, John Baron vs. No. 23/25 Arizona State (Sept. 15)

MOST PUNTS

6, Brandon Heicklen at No. 13/13 Stanford (Aug. 31) 5, Brandon Heicklen vs. No. 23/25 Arizona State (Sept. 15) 3, Brandon Heicklen vs. Sacramento State (Sept. 8)

HIGHEST PUNTING AVERAGE

43.6, Brandon Heicklen vs. No. 23/25 Arizona State (Sept. 15) 42.8, Brandon Heicklen at No. 13/13 Stanford (Aug. 31) 30.7 Brandon Heicklen vs. Sacramento State (Sept. 8)

LONGEST PUNT

52, Brandon Heicklen vs. No. 23/25 Arizona State (Sept. 15) 52, Brandon Heicklen at No. 13/13 Stanford (Aug. 31)

51, Brandon Heicklen vs. No. 23/25 Arizona State (Sept. 15)

LONGEST PUNT RETURN

5, Ethan Dedeaux vs. Sacramento State (Sept. 8) 2, Juwan Washington at No. 13/13 Stanford (Aug. 31)

MOST PUNT RETURN YARDS

5, Ethan Dedeaux vs. Sacramento State (Sept. 8) 3, Juwan Washington at No. 13/13 Stanford (Aug. 31)

LONGEST KICKOFF RETURN

27, Juwan Washington at No. 13/13 Stanford (Aug. 31) 17, Juwan Washington vs. Sacramento State (Sept. 8)

MOST KICKOFF RETURN YARDS

27 Juwan Washington at No. 13/13 Stanford (Aug. 31) 17, Juwan Washington vs. Sacramento State (Sept. 8) 14, Juwan Washington vs. No. 23/25 Arizona State (Sept. 15)

MOST ALL-PURPOSE YARDS

201, Juwan Washington vs. Sacramento State (Sept. 8) 194, Juwan Washington at No. 13/13 Stanford (Aug. 31) 175, Juwan Washington vs. No. 23/25 Arizona State (Sept. 15)

MOST TACKLES

11, Kyahva Tezino at No. 13/13 Stanford (Aug. 31) 11, Kyree Woods at No. 13/13 Stanford (Aug. 31)

9, Kyahva Tezino vs. No. 23/25 Arizona State (Sept. 15)

MOST SACKS

1.0. Six times, last: Kvahva Tezino, Trenton Thompson and Myles Cheatum vs. No. 23/25 Arizona State (Sept. 15)

MOST TACKLES FOR LOSS

2.0, Kyahva Tezino vs. No. 23/25 Arizona State (Sept. 15) 1.5, Parker Baldwin vs. No. 23/25 Arizona State (Sept. 15) 1.0, Ten times, last: Keshawn Banks, Anthony Luke, Trenton Thompson and Myles Cheatum vs. No. 23/25 Arizona State (Sept. 15)

MOST INTERCEPTIONS

1, Noble Hall at No. 13/13 Stanford (Aug. 31)

LONGEST INTERCEPTION RETURN

7. Noble Hall at No. 13/13 Stanford (Aug. 31)

Red indicates TD scored on play

PPP

6.00

6.00

18

THIRD DOWN EFFICIENCY ANALYSIS

Name	Total	Pct.	ı	2	3	4	5	6	/	8	9	10	11+	Longest Converted
SAN DIEGO STATE	15-40	37.50	2-2	1-1	1-3	1-3	1-2	1-3	2-6	2-3	1-5	3-3	0-10	3rd & 10 vs. SAC & ASU
OPPONENTS	14-38	36.84	3-5	0-1	3-6	0-0	1-2	1-3	1-2	2-4	1-6	1-4	1-5	3rd & 15 at Stanford

T_Os

Half

0

SAN DIEGO STATE OPPONENTS

^ - Does not include PAT; PPP - Points per possession

PUNT ANALYSIS

GOAL TO GO Name

								net	PCT. NOT				Opp. 16	erritory	Aaj. 3	OU & UUI
Name	Punts	Yards	Avg.	TB	Returns	Yards	Avg.	Average	Returned	In 20	In 10	In 5	No.	Yds.	No.	Avg.
Brandon Heicklen	14	567	40.50	0	5	48	9.60	37.07	64.29	2	1	3	3	95	11	42.91
TOTALS	14	567	40.50	0	5	48	9.60	37.07	64.29	2	1	3	3	95	- 11	42.91
OPPONENTS	17	733	43.12	2	4	4	1.00	40.53	76.47	3	1	2	3	110	14	44.50

Returns - times the opponent returned a punt, Yards - yards for the returned punts, Avg. - yards per returned punt, Pct. Not Returned - percent of the punts that were not returned, In 20 - inside 20, In 20 - inside 10, In 5 - inside 5, Opp. Territory - number and yards of punts inside opponents' territory, Adj. 50 & Out - punt average excluding punts inside opponents' territory.

KICKOFF ANALYSIS

Name	Total	RET	FC	Muf	NA	TB	In 20	In 25	OB	OnS	Squib	Total YL	Return YL	AFP	AFP w/R
John Baron	17	7	0	0	0	11	3	0	0	0	1	393	168	23.12	24.00
TOTALS	17	7	0	0	0	11	3	0	0	0	0	393	168	23.12	24.00
OPPONENTS	11	4	0	0	0	7	2	0	0	1	0	251	76	22.82	19.00

Does not include penalties: RET - no. of returns. FC - fair catch. MUF - muffed. NA - no attempt of a return. TB - touchback . In 20 - inside 20. In 25 - inside 25. OB - out of bounds. OnS - onsides (does not count for AFP or AFP w/R); Squib - squibs, Total YL - opponent total yardline, Return YL - opponent total yardline on returns, AFP - average field position on kickoffs, AFP/R - average field position on returned kickoffs.

LAST TIME IT HAPPENED

Allowed 10 First Downs or Fewer

TEAM San Diego State **Opponent** Scored, 60 or More Points Nov. 3, 1990 vs. Utah (66) Nov. 26, 2016 vs. Colorado State* (63) Scored, 50 or More Points Nov. 4. 2017 at San José State* (52) Nov. 26, 2016 vs. Colorado State* (63) Scored, 40 or More Points Nov. 18, 2017 vs. Nevada* (42) Dec. 23, 2017 vs. Army West Point (42) Total Offense, 600 Yards or More Nov. 4, 2017 at San José State* (648) Sept. 10, 2016 vs. California (604) Total Offense, 500 Yards or More Nov. 4, 2017 at San José State* (648) Nov. 26, 2016 vs. Colorado State* (507) Total Offense, 400 Yards or More Dec. 23, 2017 vs. Army West Point (446) Sept. 15, 2018 vs. No. 23/25 Arizona State (440) Total Offense, 85 or More Plays Oct. 26, 2013 vs. No. 15 Fresno State* (87) Dec. 23, 2017 vs. Army West Point (91) Total Offense, 75 or More Plays Sept. 15, 2018 vs. No. 23/25 Arizona State (82) Dec. 23, 2017 vs. Army West Point (91) 30 or More First Downs Dec. 23, 2017 vs. Army West Point (31) Nov. 4, 2017 at San José State* (31) Dec. 23, 2017 vs. Army West Point (31) 25 or More First Downs Sept. 15, 2018 vs. No. 23/25 Arizona State (27) **Two-Point Conversion** Sept. 15, 2018 vs. No. 23/25 Arizona State Aug. 31, 2018 at No. 13/13 Stanford Rushing, 500 Yards or More Nov. 4, 2017 at San José State* (554) Rushing, 400 Yards or More Nov. 4, 2017 at San José State* (554) Dec. 23, 2017 vs. Army West Point (440) Rushing, 300 Yards or More Sept. 15, 2018 vs. No. 23/25 Arizona State (311) Dec. 23, 2017 vs. Army West Point (440) Rushing, 80 or More Attempts Has not occurred Dec. 23, 2017 vs. Army West Point (87) Dec. 23, 2017 vs. Army West Point (87) Rushing, 70 or More Attempts Nov. 4, 2017 at San José State* (71) Rushing, 60 or More Attempts Nov. 4, 2017 at San José State* (71) Dec. 23, 2017 vs. Army West Point (87) Rushing, 50 or More Attempts Sept. 15, 2018 vs. No. 23/25 Arizona State (58) Dec. 23, 2017 vs. Army West Point (87) Rushing, 7 or More Touchdowns Sept. 14, 1991 vs. Pacific (7) Oct. 18, 2008 at New Mexico* (8) Rushing, 6 or More Touchdowns Nov. 4, 2017 at San José State* (6) Oct. 18, 2008 at New Mexico* (8) Rushing, 5 or More Touchdowns Nov. 4, 2017 at San José State* (6) Dec. 23, 2017 vs. Army West Point (5) Rushing, 4 or More Touchdowns Dec. 23, 2017 vs. Army West Point (4) Dec. 23, 2017 vs. Army West Point (5) Sept. 10, 2016 vs. California (522) Passing, 500 Yards or More Nov. 20, 2010 vs. No. 25 Utah* (528) Passing, 400 Yards or More Dec. 17, 2011 vs. La.-Lafayette (413) Nov. 18, 2017 vs. Nevada* (414) Passing, 300 Yards or More Nov. 21, 2014 vs. Air Force* (326) Sept. 15, 2018 vs. No. 23/25 Arizona State (341) Passing, 50 or More Attempts Aug. 31, 2013 vs. Eastern Illinois (64) Nov. 18, 2017vs. Nevada* (55) Passing, 40 or More Attempts Nov. 30, 2013 at UNLV* (46) Sept. 15, 2018 vs. No. 23/25 Arizona State (46) Passing, 30 or More Attempts Nov. 21, 2014 vs. Air Force* (31) Sept. 15, 2018 vs. No. 23/25 Arizona State (46) Passing, 30 or More Completions Nov. 19, 2011 vs. No. 10 Boise State* (30) Sept. 15, 2018 vs. No. 23/25 Arizona State (31) Passing, 25 or More Completions Aug. 31, 2013 vs. Eastern Illinois (27) Sept. 15, 2018 vs. No. 23/25 Arizona State (31) Passing, 20 or More Completions Sept. 16, 2017 vs. No. 19/19 Stanford (21) Sept. 15, 2018 vs. No. 23/25 Arizona State (31) Passing, 6 or More Touchdowns Oct. 24, 2009 at Colorado State* (6) Passing, 5 or More Touchdowns Oct. 24, 2009 at Colorado State* (6) Nov. 26, 2016 vs. Colorado State* (5) Shut Out Nov. 5, 2016 vs. Hawai'i* (W, 55-0) Nov. 18, 2006 at TCU* (L, 0-52) Shut Out Through 3 Quarters Nov. 5, 2016 vs. Hawai'i* (W, 55-0) Nov. 21, 2009 at No. 23 Utah* (L, 7-38) Shut Out Through Halftime Nov. 24, 2017 vs. New Mexico* (W, 35-10) Oct. 14, 2017 vs. Boise State* (L, 14-31) Shut Out Through 1 Quarter Sept. 15, 2018 vs. No. 23/25 Arizona State (W, 28-21) Sept. 8, 2018 vs. Sacramento State (W, 28-14) Recorded a Safety Oct. 4, 2013 vs. Nevada* (W, 51-44 (ot)) Aug. 31, 2018 at No. 13/13 Stanford (L, 10-31) Allowed No Offensive Touchdowns Nov. 5. 2016 vs. Hawai'i* (W. 55-0) Oct. 21, 2017 vs. Fresno State* (L, 3-27) Allowed 200 Yards or Less Total Offense Nov. 4, 2017 at San José State* (200) Oct. 11, 2008 vs. Air Force* (165) Allowed 100 Yards or Less Total Offense Oct. 3, 2015 vs. Fresno State* (89) Oct. 4, 2008 at TCU* (85) Allowed 50 Yards or Less Rushing Sept. 15, 2018 vs. No. 23/25 Arizona State (36) Nov. 13, 2010 at No. 3 TCU* (38) Allowed 100 Yards or Less Rushing Sept. 15, 2018 vs. No. 23/25 Arizona State (36) Nov. 30, 2013 at UNLV* (88) Allowed 100 Yards or Less Passing Dec. 23, 2017 vs. Army West Point (6) Dec. 23, 2017 vs. Army West Point (25)

Sept. 8, 2018 vs. Sacramento State (10)

Sept. 30, 2017 vs. Northern Illinois (10)

LAST TIME IT HAPPENED, cont.

TEAM

Did Not Commit a Turnover Recorded 6 or More Turnovers Recorded 5 or More Turnovers Intercepted 5 or More Passes Intercepted 4 or More Passes Intercepted 3 or More Passes **Recovered 4 Fumbles** Recovered 3 Fumbles

Scored a Defensive Touchdown Recorded 10 or More Tackles For Loss Recorded 5 or More Sacks No Penalties Time of Possession, 35 plus minutes

INDIVIDUAL

RUSHING

Rushing, 300 Yards or More Rushing, 250 Yards or More Rushing, 200 Yards or More Rushing, 150 Yards or More Rushing, 100 Yards or More Had two 100-yard Rushers Rushing, 40 Times or More Rushing, 35 Times or More Rushing, 30 Times or More Rushing, 25 Times or More Rushing, 4 Touchdowns or More Rushing, 3 Touchdowns or More Rushing, 2 Touchdowns or More Had a run of 90 yards or More Had a run of 80 vards or More Had a run of 70 yards or More Had a run of 60 yards or More Had a run of 50 yards or More

Passing, 500 Yards or More

Passing, 400 Yards or More Passing, 300 Yards or More Attempted 50 or More Passes Attempted 40 or More Passes Attempted 30 or More Passes Completed 40 or More Passes Completed 35 or More Passes Completed 30 or More Passes Threw Six Touchdown Passes Threw Five Touchdown Passes Threw Four Touchdown Passes Threw Three Touchdown Passes Completed a Pass of 80 Yards or More Completed a Pass of 70 Yards or More Completed a Pass of 60 Yards or More Completed a Pass of 50 Yards or More

San Diego State

Sept. 30, 2017 vs. Northern Illinois (0) Sept. 5. 2015 vs. San Diego (6) Sept. 5, 2015 vs. San Diego (6) Sept. 5, 2015 vs. San Diego (5) Dec. 17, 2016 vs. Houston (4) Nov. 4, 2017 at San José State* (3) Dec. 23, 2014 vs. Navy (4) Oct. 23, 2015 vs. Utah State* (3)

Sept. 30, 2017 vs. Northern Illinois (interception return) Dec. 17, 2016 vs. Houston (11) Sept. 9, 2017 at Arizona State (5)

Sept. 23, 2017 at Air Force*

Sept. 8, 2018 vs. No. 23/25 Arizona State (36:05)

Opponent

Sept. 15, 2018 vs. No. 23/25 Arizona State (0)

Sept. 23, 2016 vs. Utah* (5) Aug. 31, 2013 vs. Eastern Illinois (4) Sept. 6, 2014 at No. 21 North Carolina (3) Nov. 16, 2013 at Hawai'i* (4) Sept. 26, 2015 at Penn State (3)

Dec. 23, 2017 vs. Army West Point (fumble return) Oct. 14, 2017 vs. Boise State* (12) Aug. 31, 2018 at No. 13/13 Stanford (5) Oct. 8, 2016 vs. UNLV*

Dec. 23, 2017 vs. Army West Point (46:00)

- 300, by Marshall Faulk vs. Hawai'i*, W 52-28, Nov. 14, 1992
- 253, by Rashaad Penny at Hawai'i*, W 28-7, Oct. 28, 2017
- 221, by Rashaad Penny vs. Army West Point, L 35-42, Dec. 23, 2017
- 156, by Juwan Washington vs. Sacramento State, W 28-14, Sept. 8, 2018
- 138, by Juwan Washington vs. No. 23/25 Arizona State, W 28-21, Sept. 15, 2018
- 138, by Juwan Washington and 112, by Chase Jasmin vs. No. 23/25 Arizona State, W 28-21, Sept. 15, 2018
- 40, by Lynell Hamilton vs. Wyoming*, W 25-20, Oct. 25, 2003
- 36, by Juwan Washington vs. Sacramento State, W 28-14, Sept. 8, 2018
- 36, by Juwan Washington vs. Sacramento State, W 28-14, Sept. 8, 2018
- 27, by Juwan Washington vs. No. 23/25 Arizona State, W 28-21, Sept. 15, 2018
- 4, by Rashaad Penny vs. Army West Point, L 35-42, Dec. 23, 2017
- 3, by Juwan Washington vs. Sacramento State, W 28-14, Sept. 8, 2018
- 3, by Juwan Washington vs. Sacramento State, W 28-14, Sept. 8, 2018
- 95, by Rashaad Penny at Arizona State, W 30-20, Sept. 9, 2017
- 81, by Rashaad Penny vs. Army West Point, L 35-42, Dec. 23, 2017
- 81, by Rashaad Penny vs. Army West Point, L 35-42, Dec. 23, 2017
- 81, by Rashaad Penny vs. Army West Point, L 35-42, Dec. 23, 2017
- 81, by Rashaad Penny vs. Army West Point, L 35-42, Dec. 23, 2017
- 528, by Ryan Lindley vs. No. 25 Utah*, L 34-38, Nov. 20, 2010
- 413, by Ryan Lindley vs. Louisiana-Lafayette, L 30-32, Dec. 17, 2011
- 326, by Quinn Kaehler vs. Air Force*, W 30-14, Nov. 21, 2014
- 63, by Adam Dingwell vs. Eastern Illinois, L 19-40, Aug. 31, 2013
- 46, by Quinn Kaehler at UNLV*, L 19-45, Nov. 30, 2013
- 30, by Quinn Kaehler vs. Air Force*, W 30-14, Nov. 21, 2014
- 40. by Todd Santos vs. Stanford, L 40-44, Oct. 17, 1987
- 36, by Ryan Lindley vs. No. 25 Utah*, L 34-38, Nov. 20, 2010
- 30, by Ryan Lindley vs. No. 10 Boise State*, L 35-52, Nov. 19, 2011
- 6, by Ryan Lindley at Colorado State*, W 42-28, Oct. 24, 2009
- 6, by Ryan Lindley at Colorado State*, W 42-28, Oct. 24, 2009
- 4, by Ryan Lindley vs. Cal Poly, W 49-21, Sept. 3, 2011
- 3, by Christian Chapman vs. Hawai'i*, W 55-0, Nov. 5, 2016
- 89, by Christian Chapman to Fred Trevillion vs. Boise State*, L 14-31, Oct. 14, 2017
- 89, by Christian Chapman to Fred Trevillion vs. Boise State*, L 14-31, Oct. 14, 2017
- 89, by Christian Chapman to Fred Trevillion vs. Boise State*, L 14-31, Oct. 14, 2017
- 89, by Christian Chapman to Fred Trevillion vs. Boise State*, L 14-31, Oct. 14, 2017

LAST TIME IT HAPPENED, cont.

INDIVIDUAL

RECEIVING

Caught 15 or More Passes
Caught 10 or More Passes
Had 200 or More Yards Receiving
Had 150 or More Yards Receiving
Had 100 or More Yards Receiving
Had two 100-yard Receivers
Caught Three or More TDs
Caught Two or More TDs

TOTAL OFFENSE

Had 500 or More Yards Total Offense Had 400 or More Yards Total Offense Had 100 Yards Both Passing and Rushing

SCORING

Accounted for Five or More TDs Accounted for Four or More TDs Accounted for Three or More TDs

RETURNS

Returned a Fumble for a Touchdown
Returned an Interception for a Touchdown
Returned a Kickoff for a Touchdown
Returned a Punt for a Touchdown
Returned a Two-Point Conversion
Returned a Blocked Punt for a Touchdown
Returned a Blocked Field Goal for a Touchdown

DEFENSE

Intercepted Three or More Passes
Intercepted Two or More Passes
Recovered Three or More Fumbles
Recovered Two or More Fumbles
Recorded 15 or More Tackles
Recorded 10 or More Tackles
Recorded Three or More Quarterback Sacks
Recorded Two Quarterback Sacks
Recorded Four Tackles for Loss
Recorded Three Tackles for Loss

SPECIAL TEAMS

Scored 15 or More Points Kicking
Scored 10 or More Points Kicking
Kicked Five or More Field Goals
Kicked Four or More Field Goals
Kicked Three or More Field Goals
Kicked Two Field Goals of 50 or More Yards
Kicked a 50-yard Field Goal
Kicked a Punt 70 or More Yards
Kicked a Punt 60 or More Yards
Punted Nine or More Times
Totaled 100 or More Kick Return Yards
Totaled 100 or More Punt Return Yards
Blocked a Punt
Blocked a Field Goal
Blocked a PAT

15, by DeMarco Sampson at Colorado State*, W - 42-28, Oct. 24, 2009
10, by Ezell Ruffin vs. No. 15 Fresno State*, L - 28-35 (ot), Oct. 26, 2013
257, by DeMarco Sampson at Colorado State*, W - 42-28, Oct. 24, 2009
160, by Mikah Holder vs. New Hampshire, W - 31-0, Sept. 3, 2016
128, by Fred Trevillion vs. Boise State*, L - 14-31, Oct. 14, 2017
125, by Gavin Escobar and 102, by Colin Lockett vs. Fresno State, W - 35-28, Dec. 3, 2011
3, by Colin Lockett vs. Louisiana-Lafayette, L - 30-32, Dec. 17, 2011
2, by Mikah Holder vs. New Hampshire, W - 31-0, Sept. 3, 2016

518, by Ryan Lindley vs. No. 25 Utah, L - 34-38, Nov. 20, 2010 419, by Ryan Lindley vs. Louisiana-Lafayette, L - 30-32, Dec. 17, 2011 229 (passing), 101 (rushing), by Kevin O'Connell at Brigham Young*, L - 16-49, Nov. 6, 2004

5, by Ryan Katz vs. Hawai'î*, W - 52-14, Oct. 6, 2012 4, by Rashaad Penny vs. Army West Point, L - 35-42, Dec. 23, 2017 3, by Juwan Washington vs. Sacramento State, W - 28-14, Sept. 8, 2018

52, by Everett Beed vs. Air Force*, W - 28-9, Nov. 10, 2012
83, by Tariq Thompson vs. Northern Illinois, W - 34-28, Sept. 30, 2017
78, by Juwan Washington vs. Army West Point, L - 35-42, Dec. 23, 2017
70, by Rashaad Penny vs. Nevada*, W - 42-23, Nov. 18, 2017
by David Lamar at New Mexico State, W - 26-16, Sept. 28, 2013
by Freddy Keiaho vs. New Mexico*, L - 24-47, Oct. 22, 2005
Has not happened since start of 2003 season

3, by Damontae Kazee vs. San Diego, W - 37-3, Sept. 5, 2015
2, by Tariq Thompson vs. New Mexico*, W - 35-10, Nov. 24, 2017
Never
2, by Kirk Morrison at New Mexico*, L - 8-15, Nov. 9, 2002
17, Kyahva Tezino and 15, Ronley Lakalaka vs. Army West Point, L - 35-42, Dec. 23, 2017
10, Kyahva Tezino at No. 13/13 Stanford, L - 10-31, Aug. 31, 2018
3.0, by Jay Henderson vs. Northern Illinois, W - 34-28, Sept. 30, 2017
3.0, by Jay Henderson vs. Northern Illinois, W - 34-28, Sept. 30, 2017
4.0, by Jay Henderson vs. Northern Illinois, W - 34-28, Sept. 30, 2017
4.0, by Jay Henderson vs. Northern Illinois, W - 34-28, Sept. 30, 2017

16, by John Baron at Utah State*, - W, 40-13, Oct. 26, 2016
11, by John Baron at UNLV*, W - 41-10, Oct. 7, 2017

Never
4, by John Baron at Utah State*, - W, 40-13, Oct. 26, 2016
3, by John Baron at Arizona State, W - 30-20, Sept. 9, 2017
51 and 50, by Chris O'Brien vs. New Mexico, W - 37-31, Nov. 17, 1984
54, by John Baron vs. No. 23/25 Arizona State, W - 28-14, Sept. 15, 2018
89, by Brian Stahovich at Wyoming*, W - 48-38, Oct. 30, 2010
60, by Tanner Blain at Wyoming*, L - 33-34, Nov. 19, 2016
10, by Brandon Heicklen vs. Northern Illinois, W - 34-28, Sept. 30, 2017
140, by Juwan Washington vs. Army West Point, L - 35-42, Dec. 23, 2017
106, by Lloyd Mills vs. South Alabama, L - 27-34 (ot), Sept. 19, 2015
by Kameron Kelly vs. UNLV*, W - 34-17, Sept. 27, 2014
by Kyle Kelley at Penn State, L - 21-37, Sept. 26, 2015

by Sam Meredith at New Mexico State, W - 26-16, Sept. 28, 2013