DIEGO STATE BASKETBA

14 NCAA Tournament Appearances (9 times in last 13 years) • Record 14-Time Mountain West Conference Champion

Contacts: Richard Stern, Assistant Athletic Director - Media Relations (e-mail: rstern@sdsu.edu) • Jenna Meyer, Media Relations Coordinator (e-mail: jameyer@sdsu.edu)

LIVE COVERAGE

TV/Stream: CBS Sports Network

Carter Blackburn (play-by-play) Pete Gillen (commentary) Brian Seeling (producer)



Aztec Radio Network: San Diego Sports 760

(pregame starts at 6:30 p.m. PT) Ted Leitner (play-by-play) Jon Schaeffer (pre-half-post)



Live Stats: GoAztecs.com

SiriusXM: Channel 386 SiriusXM App: Channel 976

SCHEDULE / RESULTS

Record: 18-5 | Home: 12-1, Away: 5-1, Neutral: 1-3 MW Record: 9-2 | Home: 5-1, Away: 4-1

14144 1	MVV Records 7-2 Hollies J-1, Awdys 4-1				
Date	SDSU	Орр.	Opponent (TV/Stream)	Time/Results	
<u>N.7</u>	19/20		CAL STATE FULLERTON (YurView)	W, 80-57	
<u>N.11</u>	19/20		BRIGHAM YOUNG (YurView)	W, 82-75	
<u>N.15</u>	17/19		at Stanford (Pac-12 Network)	W, 74-62	
<u>N.21</u>	17/19		^vs. Ohio State (ESPN2)	W, 88-77	
N.22	17/19	14/12	^vs. Arizona (ESPN)	L, 70-87	
N.23	17/19	9/9	vs. Arkansas (ESPN2)	ot-L, 74-78	
N.29	24/24		UC IRVINE (YurView)	W, 72-69	
D.2	24/24		OCCIDENTAL (YurView)		
D.5	22/22		TROY (YurView)	W, 60-55	
D.10	22/22		#vs. Saint Mary's (ESPN+)		
D.12	rv/rv		KENNESAW STATE (YurView)		
D.20	rv/rv		UC SAN DIEGO (FS1)	W, 62-46	
D.28	rv/rv		*AIR FORCE (FS1)		
D.31	rv/rv		*at UNLV (CBS)		
<u>J.7</u>	rv/rv		*at Wyoming (CBS)		
<u>J.10</u>	23/25	rv/rv	*NEVADA (CBSSN)		
<u>J.14</u>	23/25	rv/rv	*NEW MEXICO (CBSSN)	L, 67-76	
<u>J.18</u>	rv/rv		*at Colorado State (FS1)	ot-W, 82-76	
J.21	rv/rv		*at Air Force (CBSSN)	W, 70-60	
<u>J.25</u>	rv/rv		*UTAH STATE (CBSSN)		
J.28	rv/rv		*SAN JOSE STATE (FS1)		
<u>J.31</u>	22/rv	rv/			
F.3	22/rv	rv/	*BOISE STATE (FS1)		
F.8		rv/rv			
<u>E11</u>			*UNLV (FOX)		
F.15			*at Fresno State (CBSSN)	8 p.m. PT	
F.21			*COLORADO STATE (CBSSN)		
F.25			*at New Mexico (CBSSN)	-	
F.28			*at Boise State (CBSSN)		
M.4			*WYOMING (CBSSN)	•	
M.9			+MWT Quarterfinal (CBSSN)	•	
M.10			+MWT Semifinal (CBSSN)		
M.11			+MWT Championship (CBS)		
A Maui	lim Maui In	uitational	(Labaina Maui)		

- Maui Jim Maui Invitational (Lahaina, Maui) # - Jerry Colangelo Classic (Phoenix, Ariz.)
- + MW Tournament (Thomas & Mack Center, Las Vegas Nev.)

GAME 24

No. 25/23 SAN DIEGO STATE AZTECS (18-5, 9-2 MW) at rv/rv UTAH STATE AGGIES (19-5, 8-3 MW)

Wednesday, Febuary 8 • 8 p.m. MT/8:05 p.m. MT (tip) • Dee Glen Smith Spectrum • Logan, Utah



SAN DIEGO STATE

Head Coach: Brian Dutcher Career Record: 137-45 (6th Season) Record at San Diego State: Same Record vs. Utah State: 7-6



UTAH STATE

SERIES INFORMATION

Home (Vieigs Areng)...

vs. Top 25 USU Team...

MWC Era..

Dutcher vs. USU

Away (Dee Glen Smith Spectrum)

Neutral (Thomas & Mack)...

Head Coach: Ryan Odom Career Record: 163-102 (9th season) Record at USU: 37-21 (2nd season) Record vs. San Diego State: 1-2

Series: San Diego State leads, 16-9 / SDSU won 2 strt.

SDSU as Top 25 Team.....6-1 (H: 2-0, A: 2-0, N: 2-1)

.4-5 (4-4)

..3-3 (3-2)

.San Dieao State leads.16-6

..7-6 (H: 5-0, A: 1-4, N: 1-2)

0-0

OFF THE BOUNCE (through games of Sunday, February 6)

- Winners of 11 of its last 13 games, including a first-place 9-2 mark in Mountain West games, the No. 25-ranked San Diego State men's basketball team faces the Utah State Aggies on Wednesday evening at the Dee Glen Smith Spectrum, a venue in which Utah State has lost just 11 times since the start of the 2019-20 season.
- Diego State has won 30 of its last 34 conference home contests (30-4), since the start of the 2019-20 campaign, and overall has emerged the victor in 12 of its last 13 and 22 of its last 24 Mountain West home games.
- The Aztecs are battle tested having played the sixth toughest schedule in the nation based on its average opponent's NET rank, through the games of February 5. Only school in the AP Top 25 to have played a tougher schedule than the Aztecs is No. 9

- Kansas with the toughest schedule in the nation. Tonight's opponent, Utah State, has played the 40th most difficult schedule. Since the beginning of the 2009-10 campaign, San Diego State's 98-58 (.628) record in road games is the sixth best in the nation and
- overall the Aztecs' 350-114 (.754) record is also the sixth best in the nation (see boxes on page 8). The last time out, San Diego State completed four games in a 10-day stretch (3-1) with a 72-52 destruction of Boise State. The victory snapped a three-game slide for SDSU against the Broncos, regardless of location, and it was the second worst beating Boise State had taken at the hands of a Mountain West team since it joined the league in the 2011-12 season.
- With its 72-52 win vs. Boise State (February 3), the Aztecs improved to 19-3 in their last 22 games immediately following a loss. In situations where a loss is followed immediately by a home game, San Diego State has won 25 consecutive games.
- SDSU is 8-2 in its last 10 Mountain West road games and 23-6 since Dec. 4, 2013 as a visitor in Mountain West arenas.
- SDSU is 51-1 in its last 52 games, and has won 39 straight games in which it has shot at least 50.0 percent from the field, which it last did against Boise State (51.0 percent) on February 3 in a 72-52 win.
- San Diego State committed only three turnovers in its game against San Jose State. That is the fewest for an Aztec team, in a Division 1 game, since the start of the 1999-00 season, a span of 777 games.
- On Wednesday evening, San Diego State and Utah State will meet for the 26th time overall and the second time during the 2022-23 campaian. The Aztecs own a 16-9 series advantage. At Vieias Arena. SDSU is 9-1, but just 4-5 in Logan including a 4-4 mark in the Dee
- The last time San Diego State played Utah State was on January 25, in Viejas Arena. The Aztecs defeated the Aggies 85-75. The 85 points for the Aztecs are the most it has scored since an 85-point output against San Jose State on February 8, 2021.
- San Diego State's calling card is defense, and it is again playing it at a high level according to Kenpom, which has the Aztecs ranked No. 31 nationally in adjusted defense. In addition, the SDSU offense, which ended the 2021-22 campaign ranked No. 167 in adjusted offense, slots in at No. 30 through 23 games this year and SDSU is No. 22 in adjusted efficiency margin.
- San Diego State has appeared in the Associated Press' Top 25 Poll for 96 weeks since the start of 2010-11 season. SDSU's 95 weeks in the top 25 are the 18th most nationally and are the most for any California school in that time frame (see graphic on page 9).
- SDSU enters tonight's game battle tested, including having played the fewest Quad 4 games, one, among the 363 Division I schools who

ON THE MW ROAD

Below are the best records in Mountain West road games, among current members of the conference.

Rk.	Team	W	L	Pct.
1.	San Diego State	94	94	.500
2.	Boise State	46	55	.455
3.	Nevada	40	51	.439
4.	Fresno State	42	54	.437
5.	UNLV	80	111	.418
6.	Utah State	35	51	.397
7.	New Mexico	69	122	.361
8.	Colorado State	60	129	.317
9.	Wyoming	52	137	.275
10.	Air Force	38	152	.200
11.	San Jose State	5	78	.060

AZTEC METRICS

Below is a look at the Aztecs rankings in major metrics, through the games of February 6.

Metric	Rank
NET	23
NET SOS	6
KenPom	23
BPI	31
RPI SOS	7
Sagarin	33
KPI	17
T-Rank	9

CLASS OF THE MW

The most men's basketball championships (regular-season & tournament) won by current Mountain West teams.

Rk.	Team	Titles
1.	San Diego State	14
2.	New Mexico	8
3.	UNLV	4
4.	Boise State	3
	Nevada	3
	Utah State	3
	Wyoming	3
8.	Air Force	1
	Colorado State	1
	Fresno State	1

San Diego State	94	94	.500	Metric
Boise State	46	55	.455	NET
Nevada	40	51	.439	NET SOS
Fresno State	42	54	.437	KenPom
UNLV	80	111	.418	BPI
Utah State	35	51	.397	RPI SOS
New Mexico	69	122	.361	Sagarin
Colorado State	60	129	.317	KPI
Wyoming	52	137	.275	T-Rank

Feb. 8, 2023	2022-23 Record:	iego State Azi 18-5 (H: 12-1; A: 5-1; N: 1-3) 9-2 MW impions, 13 Postseason Berths in Last 15	NIT, 2010-15 NCAA, 2016 NIT, 2018, 2021 • SDSU has won 50 of last 54 gms. when leadi	of the last 16 sea- 6 NCAA, 2007-09 & 2022 NCAA). ng at the half. g a higher FG pct. • Since its founding in 1999, no men's basketball program has won more Mountain West championships (regular-season and tournament) than San Diego State's 14. • Since 2006, SDSU's 13 appearances in its conference championship game are tied for second most in Division I.
ar Uta Dee Glen Smith Spectrum Logan, Utah Feb.	0	Keshad Johnson Forward, 6-7, 225, Sr31 Oakland, Calif. (San Leandro HS)	PPG RPG APG FG 3FG FT	Scored in double figures in 19 of his last 45 games, incl. 6 of the last 8 (did it 4 times in his first 52) Last 5 gms: 10.8 ppg, 7.4 rpg, 66.77 FG pct) Shot .500+ FG pct. in 55 career games (47-8 record) SDSU is 19-3 when he scores 10+ Last 8 gms: 27-of-40 FG (67.5 percent) Has produced double doubles in 2 of the last 5 games Has played in 72 straight Aztec games (2nd most among active players).
rum Loga	2	Adam Seiko Guard, 6-3, 210 Sr4L Boston, Mass. (Sierra Canyon HS (Calif.))	PPG RPG APG FG 3FG FT	Lost 6 gms.: 9.8 ppg, 17-of-32 3FGs (53.1 pct.), 18-of-36 FG (50.0 pct.) 35 career gms. w/multiple treys (29-6) CH 7 3s vs. Utah State (1/25) matches prgm record for a bench player 10 straight 3s from CSF (12-8-21) to UCSD (12-22-21) 78.9 pct. of career FGs are threes (138-of-175) 59 conf. wins an SDSU & MW record Competed for the Ugandan NT in AfroBasket 2021 Know for "3 & D" 6th yr. Aztec
mith Spect	3	Micah Parrish Forward, 6-6, 200, JrTR Detroit, Mich. (River Rouge HS/Oakland Univ.)	PPG RPG APG FG 3FG FT 2022-23 7.3 3.1 0.6 4.14 .365 .766 MW 6.4 3.5 0.6 .392 .308 .815 Career Highs: Pis; 20, 3x, last at Wirght St. (3-3-22) Rebs; 12, 3x, last at W. Wirghtia (11-9-21) Ast; 4, 5x, last vs. N. Kentucky (3-8-21)	2021-22 Horizon League All-Def. Team Hit game-winning 3 w/ 2.4 secs. to play vs. UC Irivne Last 6 gms.: 7.2 ppg (44.0 FG%), 3.5 rpg, 0.9 spg Multiple steals in 36 games (95 total - 2.6/g) 5+ rebs 43 times, incl. 5 games in double digits 7-1 at SDSU w/ 2+ 3PFGM One t/o or less in 46-of-82 career games Shot .400+ from field in 49-of-82 games Went 5-of-5 FG (3-of-3 3PFG) at CSU, 7-of-7 FT at AFA.
Dee Glen S	5	Lamont Butler Guard, 6-2, 195, Jr21. Moreno Valley, Calif. (Riverside Poly HS)	PPG RPG APG FG 3FG FT 2022-23 9.5 2.1 3.1 .440 .361 .696 MW 10.7 2.0 3.0 .447 .390 18/23 Career Highs: Pis: 23, at Wyoming (1-7-23) Rebs: 6, 3x, last: vs. Creighton (3-17-22) Asts: 6, 3x, last: at Stanford (11-15-22)	2021-22 MW All-Def. Team23 pts (CH), 8-15 FG, 5-11 3FG at Wyoming (1-7-23) Last 9 gms.: 11.4 ppg, 35-83 FG (42.2%), 2.2 rebs, 3.4 assists SDSU is 16-4 when he scores 10+ pts 1st Aztec in last 26 yrs w/ a perfect shooting night (6-of-6 FG & 3-of-3 3FG vs. Georgetown, 11-25-21) w/ those minimums 2nd Aztec w/ 6:1 a-to-t/o ratio & 4 stls in a game vs. CS Fullerton (11-7-22) since 1999-00.
	11	Demarshay Johnson Jr. Forward, 6-9, 225, R-FrHS Richmond, Calif. (Salesian College Prep)	PPG RPG APG FG 3FG FT	Set CHs in points (8), rebounds (3) assists & blocks (1) vs Occidental 3-star recruit out of HS & ranked the No. 27 center in the nation by 247Sports.com Was 101-12 in his HS career, including a 37-0 record in Tri-County Athletic League contests Was back-to-back (Fr. & So. yr) CIF North Coast Section Division III champion In first three HS yrs, Salesian HS finished ranked No. 16, No. 14 & No. 31 nationally, respectively.
NOTES	12	Darrion Trammell Guard, 5-10, 175, SrTR (DAIRY-on TRAH-mel) Marin City, Calif. (Saint Ignatius HS/CCSF/Seattle U)	PPG RPG APG FG 3FG FT 2022-23 10.8 2.4 3.7 3.65 3.13 7.87 MW 8.4 2.0 3.8 3.41 2.73 7.10 Career Highs: Pts; 39, Abilene Christian (3-11-22) Rebs: 8, Utah Valley (1-12-22) Asts; 13, Portland (12-30-20)	2022-23 MW Preseason Newcomer of the Year MW Player of the Week (11/14) 2021-22 1st team NABC District 6, 1st team All-WAC, WAC All-Def. Team Ranked 5th most productive pick & roll scorer in the nation (6.9 ppg) according to Synergy Sports in 20221-22 In 76 career games: 10+ point gms: 60; 20+ point gms: 25 3+ assists in 62 of 76 games SDSU assist leader in 17-of-22 appearances.
FR	13	Jaedon LeDee Forward, 6-9, 240, SrTR Houston, Texas (The Kinkaid School/Ohio State/TCU)	PPG RPG APG FG 3FG FT	Four 10+pts games at SDSU (23 total gms)/8 in 79 games at OSU & TCU Hit .500+FG in 44 career games 23 pts (career high), 8-16 FG, 7-11 FT, 6 rebs vs. BYU (11/11) One turnover or less in 86-of-102 career games In his first start as an Aztec, vs. UC San Diego, grabbed a career-high 12 rebounds Career per 40 mins. played avg. 14.3 pts, 10.6 rebs, 1.3 assists, 1.1 steals, 0.8 blocks, 49.53 FG%.
	20	Matt Bradley Guard, 6-4, 220, Sr1L San Bernardino, Calif. (Wasatch Academy/Cal)	PPG RPG APG FG 3FG FT	Preseason All-MW Jerry West Award Watch List In 13 MW road gms.: 18.7 ppg, 5.2 rpg, 2.7 apg, 78-of-182 FG (42.9 pct.), 30-of-69 3FG (43.5 pct.) A trey in 35 of last 45 gms (84 total) Multiple treys in 18 of last 39 gms (59 total) 137 rebs. in last 31 gms. (4.4 rpg) Multiple assists in 79 career gms (251 total) 139 career gms: 10+ points: 111 times; 20+ points: 38 times No. 10 NCAA active scorer w/2,125 pts.
핔	21	Miles Byrd Guard, 6-7, 175, FrHS Stockton, Calif. (Lincoln HS)	PPG RPG APG FG 3FG FT 2022-23 4.3 0.5 1.5 7/13 2/7 1/2 MW	Set CHs in pts (8) & assts (6) vs Occidental 6 assts equals 2nd most for Frosh in the Dutcher/Fisher era (Chase Tapley 9 on 12/31/09) 53.8 F6% this year 4-star prospect roted No. 89 nationally, No. 20 shooting guard & No. 10 overall in Calif Sr. yr. avg 17.2 pts, 5.2 rebs, 3.3 assists, 2.8 steals and 1.2 blocks 1st tm All-Nor Cal, first-team all-state CalHiSports, SacHiSports PoY & Tri-City AL MVP & PoY.
STATE	25	Elijah Saunders Forward, 6-8, 240, FrHS (ee-LIE-zha SAWN-ders) Phoenix, Ariz. (Sunnyslope HS)	PPG RPG APG FG 3FG FT	Set career highs in rebs (8) assts (3) vs Occidental & pts (6) vs. Kennesaw St 4-star prospect, 1,000-pt scorer & McDonald's All-American nominee As a Jr. & Sr., earned back-to-back Conference 6A Player of the Year, 6A Southwest Section Player of the Year, and Arizona Republic All-Arizona Team honors In his final 2 seasons, was 46-4 and 14-0 in Conference 6A play & won a state championship.
	31	Nathan Mensah Forward, 6-10, 230, Sr4L Labadi, Accra, Ghana (Findlay Prep (Nev.))	PPG RPG APG FG 3FG FT	2021-22 MW Def. PoY/2nd team All-MW No. 3 on SDSU career blocks list (205) Had a 4-block, 5-steal gm. vs. UNM (1-31-22), the 1st Aztec to do that in the Dutcher/Fisher era 17 pts, 4-of-4 FG, 9-12 FT, 6 rebs, 2 blocks vs. Boise State (2/3) When he shoots at least 40.0 pct., SDSU is 72-22 A block in 56 of last 65 games & multiple blocks in 35 (95 total - 2.7/g) of those 54 games.
AN DIEGO	33	Aguek Arop Forward, 6-7, 225, Sr4L (ah-GWUK ah-ROPE) Omaha, Neb. (Omaha South HS)	PPG RPG APG FG 3FG FT	Avg. 11.8 pts. and 6.5 rebs. per 40 minutes played this year 6-of-7 FGs at UNLV & season-best 12 pts 115-of-232 rebs since 2019-20 are on off. glass Multiple offensive rebounds in 20 of the last 56 games he has played Avg. 4.2 off. rebounds per 40 mins. last season When he grabs at least 2 off. boards, SDSU is 31-9 Has a 7-foot wingspan Good mid-range game Does all the little things to win games.
	HC	Brian Dutcher 6th year Head Coach 24th season at SDSU / 34th seas		His teams are 115-9 when owning a higher FG pct. His teams are 87-10 when the opponent shoots 40 pct. or less from the floor. His teams are 80-10 at home & 53-5 in its last 58 hm gms.

SCHI	EDULE/RESULTS		
Date	Opponent (Television/Strea	ım)	Note
N.1	SAN DIEGO CHRISTIAN (exhibition)	W, 102-52	» The Aztecs are 10-0 vs. San Diego Christian; SDSU has outscored SDCC 864-to-500 in the series, an average of 86.4-to-50.0 points per game.
<u>N.7</u>	CAL STATE FULLERTON (YurView)	W, 80-57	» San Diego State is 23-10 all-time against the Titans including wins in each of the last four; On its home floor SDSU is 14-4 against the Titans.
<u>N.11</u>	BRIGHAM YOUNG (YurView)	W, 82-75	» The Aztecs improve to 8-9 against the Cougars in Viejas Arena & have wins in five of the last seven games against Brigham Young.
N.15	at Stanford (Pac-12 Network)	W, 74-62	» In its first game agaisnt Stanford since the 1997-98 season, SDSU (1-4) wins its first game in the series.
N.21	^vs. Ohio State (ESPN2)	W, 88-77	» San Diego State is 3-1 vs. the Buckeyes, including back-to-back wins in the quarterfinal round of the Maui Jim Maui Invitational.
N.22	^vs. Arizona (ESPN)	L, 70-87	» Arizona has won 25-of-32 all-time, including the last two matchups, both in the Maui Invitational.
N.23	^vs. Arkansas (ESPN)	ot-L, 74-78	» The Aztecs are 0-3 vs. Arkansas and the last matchup prior to this year's Maui Invitational coming on 12/3/85.
N.29	UC IRVINE (YurView)	W, 72-69	» SDSU has won 12 of the 19 games in the series, including the last four straight, the longest win streak in the series.
D.2	OCCIDENTAL (YurView)	W, 95-57	» Overall SDSU is 26-8 in a series which began in 1927, incl. wins in the last 11 straight.
D.5	TROY (YurView)	W, 60-55	» SDSU ties series w/victory (1-1); 6 FGs allowed in the 2nd half are the 3rd fewest in a half since the start of 1999-00 (5 FG - 11 times, 3 FG - 2 times).
D.10	#vs. Saint Mary's (ESPN+)	L, 61-68	» The Aztecs & Gaels are 7-7 all-time & SDSU is 2-3 on a neutral court
D.12	KENNESAW STATE (YurView)	W, 88-54	» SDSU is 1-0 in the all-times series and its 34-point margin of victory is the worst the Owls have suffered since a 35-point loss to No. 9 Creighton (12/4/20).
D.20	UC SAN DIEGO (FS1)	W, 62-46	» Aztecs are 13-0 vs. UC San Diego. SDSU has handed the Tritons to its two lowest scoring games (40 & 46 pts) since 11/21/04.
D.28	*AIR FORCE (FS1)	W, 71-55	» SDSU is 35-6 vs. Air Force in games played in San Diego; Aztecs are 16-0 in Viejas against the Falcons since the 2005 season.
D.31	*at UNLV (CBS)	W, 76-67	» Aztecs 20-2 in last 22 vs. UNLV (any location); SDSU 13-1 in its last 14 games vs. UNLV at Thomas & Mack Center.
<u>J.7</u>	*at Wyoming (CBS)	W, 80-75	» SDSU is 11-1 in last 12 games vs. Cowboys regardless of location; The Aztecs were the only visitor to win in the Arena-Auditorium last year.
<u>J.10</u>	*NEVADA (CBSSN)	W, 75-64	» SDSU is 11-0 vs. Nevada at home in the MW era and is 13-1 all-time at home vs. the Wolf Pack.
<u>J.14</u>	*NEW MEXICO (CBSSN)	L, 67-76	» The Aztecs 16-game home win streak snapped on Jan. 1, SDSU is 7-2 in last nine vs. UNM at home.
<u>J.18</u>	*at Colorado State (FS1)	ot-W, 82-76	» SDSU is 12-5 in its last 17 at CSU. Two of the last four times CSU lost by double digits in Moby Arena, it has been at the hands of the Aztecs.
<u>J.21</u>	*at Air Force (CBSSN)	W, 70-60	» The Aztecs are 24-17 all-time in games played at USAFA; Aztecs are 7-2 in last nine visits to the Academy, including wins in its last four in a row.
<u>J.25</u>	*UTAH STATE (CBSSN)	W, 85-75	» SDSU is 9-0 vs. Utah State at home since Aggies joined the league in '13-14 & eight of those nine wins are by double digits.
J.28	*SAN JOSE STATE (FS1)	W, 72-51	» The Aztecs are 32-8 all-time vs. SJSU at home and 14-1 in their last 15, including 10 in a row.
<u>J.31</u>	*at Nevada (CBSSN)	L, 66-75	» SDSU 9-game win streak, regardless of location, snapped; The Aztecs are 6-5 in games played at Lawlor Events Center.
<u>F.3</u>	*BOISE STATE (FS1)	W, 72-52	» San Diego State is 10-3 all-time at home against the Broncos; 20-point loss is the second worst MW loss for BSU since joined the league in 2011-12.
F.8	*at Utah State (CBSSM)	8 p.m. MT	» SDSU is 4-4 at USU in the MW era & has dropped the last three in Logan, equaling its longest losing streak on the Aggies home floor.
<u>E.11</u>	*UNLV (FOX)	1 p.m. PT	» SDSU had gone 342 days without a loss & had a 26-game win streak snapped the last time UNLV was in Viejas (2-22-20). SDSU is 7-1 in the last 8 in VA.
F.15	*at Fresno State (CBSSN)	8 p.m. PT	» Dating back to 1941, SDSU is 25-33 in Fresno, but in the 13 games since the Save Mart Center opened the Aztecs are 9-4.
F.21	*COLORADO STATE (CBSSN)	8 p.m. PT	» SDSU has won eight of the last 10 meetings regardless of location; 19-4 vs. Colorado State all-time in Viejas Arena.
F.25	*at New Mexico (CBSSN)	8 p.m. MT	» The 28-point win (85-57 on 1-29-20) in its last game at New Mexico is SDSU's largest in The Pit in 42 all-time games.
<u>F.28</u>	*at Boise State (CBSSN)	7 p.m. MT	» SDSU is 4-6 all-time in Boise; the Aztecs were swept in the season series last year for just the second time since the series started in 1976-77.
M.4	*WYOMING (CBSSN)	7 p.m. PT	» San Diego State closes the regular season against Wyoming for the first time in the MW era & is 30-11 vs. the Cowboys in SD.
Mounta	iin West Championship (Thoma	s & Mack Center	r; Las Vegas, Nev.)
M.8	First Round (MWN)	TBA	» The Aztecs will be in search of their seventh Mountain West tournament championship.
M.9	Quarterfinal (CBSSN)	TBA	» San Diego State has won tourney titles in 2002, 2006, 2010, 2011, 2018, and 2021.
<u>M.10</u>	Semifinal (CBSSN)	TBA	» SDSU is 37-16 all-time at the MW Championship, representing the best overall record in the event in league history.
<u>M.11</u>	Championship (CBS)	TBA	» San Diego State has won a Mountain West-high 14 conference crowns (regular season, tournament).

^{^-} Maui Jim Maui Invitational, Lahaina Gvic Center, Lahaina, Maui; #- Jerry Colangelo Classic, Footprint Center, Phoenix, Ariz.; *- Mountain West game. All times local to the site. Games and times are subject to change.

compete in men's basketball. The only team with fewer than four Quad 4 games is Kansas which has played three games against Quad 4 competition.

- San Diego State, which in 2021-22 reached the Mountain West championship game for the fifth time in head coach Brian Dutcher's five
 seasons, looks for its unprecedented 15th Mountain West men's basketball title. Entering the 2022-23 season, San Diego State, the most
 successful program in conference history, has won eight regular season and six Mountain West tournament titles.
- San Diego State has a 27-8 record (77.1 percent) in true road games since the start of the 2019-20 season. That is the second best record in the nation trailing only Gonzaga's 27-4 record.
- San Diego State owns a 53-5 record (91.4 percent) since the start of the 2019-20 campaign in home games. That's the seventh best record in the nation, trailing Gonzaga's 55-1, South Dakota State (46-2), Liberty (56-4), Kansas (55-4), Nicholls (39-3) and Houston (57-5), and better than Baylor's 51-5.
- Senior Nathan Mensah finished the Boise State win with a game-high 17 points. It was his fifth 10-plus point game of the season and the 32nd double-digit scoring effort of his career (32-4). The 17 points are also the most the Accra, Ghana native has scored in a MW game. In addition, his six rebounds were a game-high and marked the 12th time this season and 48th time in his Aztecs career he led the team in boards.
- Senior Keshad Johnson, against Boise State, scored in double figures for the 10th time this season, sixth time in the last eight games, and 22nd time of his career. In addition, he was perfect from the floor (5-for-5) for the first time of his career (min. 5 FGA).
- Junior guard Lamont Butler totaled five assists for the third straight game. Over those three games (72 minutes), he has 15 assists and
 three turnovers for a 5.0:1 assist-to-turnover ratio. The five assists are one shy of tying a career high.
- Guard Darrion Trammell, a senior, had a season-high seven assists. The last time he had seven assists in a game was Feb. 26, 2022 against
- Dixie State while he played for Seattle University.
- Brian Dutcher is now in his sixth season as SDSU's head coach and his 24th on the Aztec sidelines. In his five-plus seasons as head coach,
 he has led the Aztecs to four conference titles, five MW championship game appearances, a 137-45 (.753) overall record eighth best in the
 nation, has been named the national coach of the year and twice the Mountain West Conference Coach of the Year.

MEDIA RELATIONS

MEDIA RELATIONS OFFICE

Fowler Athletics Center 5302 55th Street, Suite 3014 San Diego, CA 92182 Office: 619.594.5547 Fax: 619.582.6541

RICHARD STERN

Assistant Athletic Director - Media RelationsCoaching Staff & Student-Athlete Interviews

E-Mail: rstern@sdsu.edu Office: 619.594.5548 Cell: 408.318.8111

JENNA MEYER

Media Relations Coordinator

E-Mail: jameyer@sdsu.edu Office: 619.594.5547

SERIES VS. UTAH STATE

Series: San Diego State leads, 16-9						
Home	Home (Viejas Arena)9-1 (9-1)					
Away	Away (Dee Glen Smith Spectrum) 4-5 4-4)					
			Mack)			
			am6-1 (H: 2-0			
			am			
MWC E	r a		San Diego	State lea	ıds, 16-6	
			7-(
Date	SD	US	Location		Score	
D.17.62			Logan	L	<u>57-101</u>	
D.6.97			N-Salt Lake City (DC)	L	61-64	
N.24.98			San Diego (CA)	L	60-63	
J.25.14	7		*Logan	ot-W	74-69	
F.18.14	6		*San Diego (VA)	W	60-45	
M.13.14	8		^N-Las Vegas (QF) (d)	W	73-39	
<u>J.31.15</u>			*San Diego (VA)	W	62-42	
J.2.16			*Logan	W	70-67	
J.23.16			*San Diego (VA) (d)	W	70-55	
M.10.16			^N-Las Vegas (QF) (d)	W	71-65	
J.14.17			*San Diego (VA)	W	74-55	
F.15.17			*Logan	W	66-62	
D.30.17			*San Diego (VA)	W	79-5 <u>9</u>	
F.9.19			*San Diego (VA)	W	68-63	
F.26.19			*Logan	L	54-70	
M.16.19			^N-Las Vegas (CH) (d)	L	<u>57-64</u>	
J.4.20		13	*Logan	W	77-68	
F.1.20		4	*San Diego (VA)	W	80-68	
M.7.20	5		^N-Las Vegas (CH) (d)	L	<u> 56-59</u>	
J.14.21			*Logan	L	45-57	
J.16.21			*Logan (d)	L	59-64	
M.19.21	19		^N-Las Vegas (CH) (d)	W	68-57	
J.26.22			*Logan	L	57-75	
<u>F.15.22</u>			*San Diego (VA)	W	75-56	
J.25.23			*San Diego (VA)	W	85-75	
d down N accorded the DC Delta Contro (Cale Lala City Harb N CA Con Accord						

d - day; N - neutral site; DC - Delta Center (Salt Lake City, Utah.); CA - Cox Arena; VA - Viejas Arena; QF - Quarterfinal; CH - Championship; * - conference game; ^ - conference tournament; 1R - First Round; 0:00 — Time remaining when winning shot was made in the final 10 seconds; The number under the team's initials is its AP ranking at game time.

QUICK HITS FROM THE BOISE STATE GAME

- San Diego State hands Boise State its worst loss (20 points) against a Mountain West team (league game or MW tournament) since a
 22-point setback (78-56) at Colorado State on Jan. 27, 2021 and tied for its second-worst loss against a MW team (league game or MW
 tournament) since the Broncos joined the league in the 2011-12 season.
- Seven of Boise State's 20-worst losses since joining the MW have come against San Diego State (legage game or MW tournament).
- San Diego State moves to 53-5 in home games since the start of the 2019-20 season, which is the fifth-best record in the nation in that time frame
- SDSU wins the 18th of its last 21 Mountain West games overall (18-3).
- San Diego State improves to 12-1 in Viejas Arena this season and is 62-6 in its last 68 home games.
- San Diego State improves to 30-4 in Mountain West games at Steve Fisher Court since the start of the 2019-20 season.
- San Diego State has won 22 of its last 24 Mountain West home games.
- The Aztecs move to 124-9 in the Brian Dutcher era when leading with five minutes to play.
- The Aztecs move to 13-2 on the season when they score first, 96-22 under Brian Dutcher and 213-56 in their last 269 games.
- For the 12th time this year, San Diego State never trailed in the second half.
- SDSU wins its 12th game in its last 13 when leading at the half, and improves to 15-2 on the season and 119-15 under Brian Dutcher.
- SDSU wins its 13th straight game when attempting more free throws than its opponent, and improves to 15-1 this season, 60-3 in its last 63 games and 90-8 under Brian Dutcher.
- San Diego State wins its 11th straight game when shooting better than its opponent and is now 14-1 this season and 115-8 under Brian
 Dutcher.
- SDSU improves to 15-2 on the season when outrebounding its opponent and 100-12 under Brian Dutcher.

AZTECS REMAIN IN THE AP TOP 25; JUMP INTO THE COACHES POLL

Winners of 11 of its last 13 games, and boasting an 9-2 mark in Mountain West play and in first place, the San Diego State men's basketball team is ranked in this week's Associated Press Top 25 poll at No. 25. The Aztecs totaled 96 points in the AP poll and is the only Mountain West program to be ranked.

With its appearance in this week's AP poll, San Diego State is ranked for the 96th week since the start of the 2010-11 season, more than any other program in the state of California in that time frame.

San Diego State is ranked No. 25 for the seventh th time in school history. SDSU has appeared in every position in the AP poll between No. 4 and No. 25. except for No. 12.

Today's ranking, released on February 6, marks the fifth time SDSU has appeared in the AP Top 25 on this date and for the year, the Aztecs have been included in the poll for eight weeks.

After falling out of the Coaches Poll three weeks ago, San Diego State returned this week at No. 23, a move of three spots, and similar to the AP poll, the Aztecs are the only Mountain West school to appear in the February 6 version of the poll.

TOP-25 FACTS

- San Diego State opened the 2022-23 season ranked No. 19 in the Associated Press Top 25 Poll. It is the fourth time that SDSU has been
 included in the AP's preseason poll; all coming during the Dutcher/Fisher era, and is the second highest ranking for the program in the
 initial poll of a year.
- The previous three occasions when San Diego State was ranked in the preseason poll by the AP voters was prior to the 2010-11 season
 when the Aztecs were initially No. 25; prior to the 2012-13 campaign, when SDSU was No. 20; and the most recent appearance before
 this year, was 2014-15 when the Scarlet and Black was No. 16, the program's highest ranking in the preseason poll.
- How important is the preseason ranking or what does it portend? The three previous Aztec teams which were ranked in the preseason AP
 poll, finished a combined 84-23, including a 44-3 mark in Viejas Arena. Each squad made at least the round of 32 in the NCAA tournament
 with the 2010-11 team reaching the Sweet 16 and finishing the season with a 34-3 record.
- San Diego State's longest consecutive streak of weeks ranked in the AP Top-25 is 22 straight (Dec. 2, 2013 to Dec. 15, 2014).
- Entering this season, the Aztecs had appeared in the AP Poll for 88 weeks, and all have come since the start of the 2010-11 campaign.
- As of the Monday, February 6 poll, San Diego State's 96 appearances since the start of the 2010-11 campaign, are the most of any school
 in California. (See box in the left column of page 5)
- Prior to this season's ranking, the last time the Aztecs appeared in the AP poll was March 15, 2021, the final poll of the 2020-21 season, and the Aztecs were ranked No. 16.
- Since the start of the 2019-20 season San Diego State has appeared in the USA Today Coaches Poll 28 times, including this year's
 preseason ranking of No. 20.

ROAD (AND NEUTRAL) WARRIORS

With San Diego State having played 10-of-14 regular season road/neutral contests, here are some road and neutral site facts about SDSU:

- Since the start of the 2009-10 season, San Diego State's 98-58 (.628) record in road games is the seventh best in the nation.
- Since the start of the 2009-10 season, San Diego State's 154-89 (.634) record in road/neutral games is the 10th best in the nation.
- Since the start of the 2009-10 season, among teams that have played at least 80 neutral site games, San Diego State's 56-31 (.644) record is the 12th best in the nation.
- Since the start of the 2009-10 season, San Diego State's 98-58 (.628) record in road games against the Mountain West leads the
 conference.

OFF THE BENCH

San Diego State's bench scored 45 of the team's 85 points (52.9 percent) vs. Utah State (1/25), and this group of reserves may be the program's best since the start of the Dutcher/Fisher era (1999-00 season).

- The Aztecs bench is averaging 26.9 points per game, 4.0 more than the 22.9 of the 2020-21 team's bench, the highest since the start of the 1999-00 season.
- The Aztecs' bench scoring ranks No. 2 in the Mountain West and No. 28 in the nation.
- SDSU's 12.8 rebounds from the bench are 1.2 more than the average of the 2015-16 reserves, the best in the Dutcher/Fisher era.
- In addition, the 2022-23 bench's, 9.0 defensive rebounds, 9.2 field goals, 3.1 three-pointers, and 5.4 free throws are all currently single-season bests for the program, since the inception of the Mountain West (1999-00).
- The 2.4 steals, 3.7 offensive rebounds, and 73.5 free throw percentage rank second for the bench since the start of the Dutcher/Fisher

- The Aztec bench has outscored its opponents bench 618-to-404 (26.9-to-17.6 points per game).
- San Diego State's bench has matched or outscored its opponents bench in 19 of the team's 23 games and in those 19 games, SDSU has
 come away with 15 wins (15-4).

SEIKO...EN FUEGO VS. UTAH STATE

Senior Adam Seiko missed the team's game at Air Force on January 21, but came to Viejas ready to go from the moment he stepped on the floor for the Aztecs game against Utah State on January 25.

- He checked into the game with 15:01 on the clock, took 1:06 to get acclimated and then exploded on the Aggies.
- He hit his first shot, a 3-pointer, at 13:55; his second, a 3-pointer, at 12:47; his third, a 3-pointer, at 11:53; his fourth, a 3-pointer, at 9:50 and, a heat check 3-pointer, his fifth, at 9:30.
- In the span of 4:25 on the floor, the Boston native was 5-of-5 from the bonus distance to propel San Diego State from a 9-7 lead to a 26-11 advantage.
- To let the nets cool off, he subbed out for three minutes, and when he returned, made it an even six threes in the first half; nailing his last
 of the first period with 1:23 to play, making the score 42-27 at intermission.
- He sank his first triple of the second half, making him 7-of-7, all from the bonus distance.
- His seven threes equals the program record for a player coming off the bench (also: David Abramowitz, Feb. 10, 2000 vs. Utah) and was
 one off the program record for a game which has been achieved four times, most recently by Jordan Schakel dropped eight on Colorado
 State on January 4, 2021.

THE GOOD HANDS PEOPLE

In its game against San Jose State on January 28, the Aztecs committed only three turnovers. It is the fewest it has had in a game since at least the 1999-00 season, a total of 777 games. It bettered the previous best, four turnovers, which SDSU has achieved nine times, the last of which came on March 14, 2015 in the championship game of that season's Mountain West tournament against Wyoming.

The team that holds the record for the fewest turnovers by a Mountain West program, since the inception of the league, is Wyoming which
committed just one turnover in a February 28, 2012 game against TCU.

KEYS TO VICTORY

- San Diego State is 15-2 this season when leading at the half. (SDSU is 182-23 (.888) in the last 205)
- San Diego State is 14-1 this season when leading with five minutes to play. (SDSU is 377-14 (.964) in the last 391)
- San Diego State 13-2 this season when scoring first. (SDSU is 213-56 (.792) in the last 269)
- San Diego State is 15-2 this season when it outrebounds its opponent. (SDSU is 241-38 (.864) in the last 279)
- San Diego State is 15-1 this season when it attempts more free throws than its opponent. (SDSU is 228-33 (.874) in the last 261)
- San Diego State is 14-1 this season when it shoots a higher field goal percentage. (SDSU is 277-18 (.939) in the last 295)
- San Diego State is 8-1 this season when its opponent shoots 40% or lower. (SDSU is 297-39 (.884) in the last 336)
- San Diego State is 8-0 this season when it holds its opponent to under 60 points. (SDSU is 83-7 (.922) in the last 90)
- San Diego State is 14-2 this season when it commits fewer turnovers than its opponent. (SDSU is 141-25 (.849) in the last 166)

SWEET HOME CALIFORNIA

In the first 23 games of the campaign, from Cal State Fullerton (11/7) to vs. Boise State (2/3), the Aztecs have played and won 13-of-14 contests in the state of California. Here is how important that is:

- Since the start of the 2010-11 season, San Diego State is 213-36 (.855) in games played in the state of California.
- Since the start of the 2010-11 season, San Diego State is 182-24 (.883) in games played in Viejas Arena.
- Since the inception of the Mountain West, San Diego State is 149-44 (.772) in league games played in Viejas Arena, which includes a
 4-14 record in its first 18 league home games.

HOME COURT ADVANTAGE

San Diego State has advanced to the NCAA tournament 10 of the last 12 seasons in which a national championship has been crowned, and has an NIT national semifinalist appearance during that span as well. One reason for the success is that Viejas Arena is a very tough place for opponents. Since the start of the 2009-10 campaign, and after 13 home games this season, San Diego State has the seventh-highest winning percentage in the country, amassing a 196-25 home record, winning 88.7 percent of its home games during that span.

In the midst of the 2022-23 season, here are a few of the categories to keep an eye on.

- In its last 232 home games, San Diego State has compiled a 206-26 mark (88.8 percent), including a 108-12 record (90.0 percent) against non-conference competition at Viejas Arena.
- Since the start of the 2002-03 season, San Diego State has a 142-30 (82.6 percent) home record against conference opponents.
- Since the start of the 2012-13 campaign, the Aztecs are 151-21 (87.8 percent) at home, including a 67-9 (88.2 percent) record in non-conference home contests during that stretch and 64-7, 90.1 percent, against non-top 25 non-conference foes.
- The Aztecs are 74-11 (87.1 percent) in their last 85 conference home games and 71-9 (88.8 percent) in their last 80 non-conference home games.

MORE HOME COOKING

- In the last 56 home games, San Diego State is 51-5, with an average scoring margin of +14.4 points in those victories. In 38 of those 51 home wins, the gmae was decided in the Aztecs' favor by at least nine points.
- The Aztecs current 13-game non-conference home court win streak, started on November 11, 2021, against UC Riverside, equals the sixth-longest in school history; a win streak that began on December 16, 2000 and ran to November 23, 2002.
- San Diego State is 62-6 in its last 68 home games dating back to January 1, 2019.
- The Aztecs are 44-5 in their 49 Mountain West Conference home games since Jan. 24, 2018.
- San Diego State has never had an undefeated home season as a Division I program. The last time the Aztecs made it through the home
 portion of the schedule unscathed was 1966-67. That season, San Diego State went 16-0 at home en route to a 24-5 record. In the Division
 I era, SDSU has ended the home portion of its schedule with a single loss on seven occasions (1977-78, 2009-10, 2010-11, 2012-13,
 2013-14, 2014-15 and 2019-20).

SDSU CAREER RECORD BOOK

BLO	BLOCKED SHOTS (since 1978-79 season)					
Rk	Name	Years	GP	Blk		
_1.	Skylar Spencer	13-14-15-16	144	30		
2.	Leonard Allen	82-83-84-85	116	214		
3.	Nathan Mensah	19-20-21-22-23	130	20:		

REBOUNDS

Rk	Name	Years	GP	REB
1.	Michael Cage	81-82-83-84	112	1,317
2.	Al Skalecky	66-67-68	82	1,090
3.	Nathan Mensah	19-20-21-22-23	130	803

VICTORIES (since 1975-76 season)

1101	VICTORIES (Since 1775 70 Seuson)						
Rk	Name	Years	GP	VIC.			
1.	Skylar Spencer	13-14-15-16	144	109			
2.	Adam Seiko	19-20-21-22-23	138	106			
3.	D.J. Gay	08-09-10-11	140	105			

CONFERENCE VICTORIES

40	THE THE PERSON NAMED IN			
Rk	Name	Years	GP	VIC.
1.	Adam Seiko	19-20-21-22-23	76	**59
5.	Matt Mitchell	18-19-20-21	66	50
6.	Nathan Mensah	19-20-21-22-23	65	49
8.	Aquek Arop	19-20-21-22-23	63	48
** - ale	o the Mountain West record			

GAMES PLAYED

UAIVI	ES FLATED		
Rk	Name	Years	GP
1.	Skylar Spencer	13-14-15-16	144
2.	D.J. Gay	08-09-10-11	140
3.	Winston Shepard	13-14-15-16	139
4.	Adam Seiko	19-20-21-22-23	138
10.	Eddie Morris	80-81-82-83	131
11.	Nathan Mensah	19-20-21-22-23	130
16.	Jordan Schakel	18-19-20-21	121
17.	Aguek Arop	19-20-21-22-23	119

THREE-POINT PERCENTAGE (min. 100 career 3-point field goal)

Rk	Name	Years	3FG/A	3FG%
1.	Tony Ross	87-88-89	270/589	45.84
2.	Jordan Schakel	18-19-20-21	225/527	42.69
3.	Al Faux	01-02	106/256	41.41
4.	Adam Seiko	19-20-21-22-23	138/340	40.58

FREE THROW PERCENTAGE (min. 100 career free throws)

Rk.	Player	Years	FT/A	FT%
1.	Jordan Schakel	18-19-20-21	147/169	86.98
11.	Chad Nelson	94-95-96-97	415/519	79.96
12.	Matt Bradley	22-23	168/213	78.87

FIELD GOAL PERCENTAGE (min. 500 career attempts)

Rk	Name	Years	FG/A	FG%
_1.	Billy White	08-09-10-11	529/881	60.04
	•			
7.	Michael Cage	81-82-83-84	679/1,238	54.84
8.	Nathan Mensah	19-20-21-22-23	349/646	54.02

GAMES STARTED (since 1978-79)

Rk	Name	Years	GP	GS
_1.	Billy White	08-09-10-11	134	124
2.	D.J. Gay	08-09-10-11	140	120
	Brandon Heath	04-05-06-07	125	120
4.	Nathan Mensah	19-20-21-22-23	130	114

2022-23 MW STANDINGS (through the games of Feb. 4)

	Cor	iferen	ce	Overall				
	W	L	Pct.	W	L	Pct		
San Diego St. (25/23)	9	2	.818.	18	5	.783		
Utah State (rv/rv)	8	3	.727	19	5	.792		
Boise State	8	3	.727	18	6	.750		
Nevada (rv/rv)	8	3	.727	18	6	.750		
New Mexico (rv/rv)	6	4	.600	19	4	.826		
San Jose State	5	5	.500	14	9	.609		
UNLV	4	7	.364	15	8	.652		
Fresno State	4	7	.364	8	14	.364		
Air Force	3	8	.273	12	12	.500		
Wyoming	2	8	.200	7	15	.318		
Colorado State	2	9	.182	10	14	.417		

2022-23 MW PLAYERS OF THE WEEK

Date	Player
Nov. 14	Darrion Trammell, Sr., G, San Diego State
	(Freshman) Darrion Williams, F, Nevada
Nov. 21	Ed Harkless, Sr., G, UNLV
	(Freshman) Darrion Williams, F, Nevada
Nov. 28	Maurice Udeze, Sr., F, New Mexico
	(Freshman) Corbin Green, F, Air Force
Dec. 5	Max Rice, Sr., G, Boise State
	(Freshman) Donavan Dent, G, New Mexico
Dec. 12	Noah Reynolds, So., G, Wyoming
	(Freshman) Rytis Petraitis, F, Air Force
Dec. 19	Isiah Stevens, Sr., G, Colorado State
	(Freshman) Rytis Petraitis, F, Air Force
Dec. 26	Will Baker, Jr., C, Nevada
	(Freshman) Rytis Petraitis, F, Air Force
Jan. 2	Matt Bradley, Sr., G, San Diego State
	(Freshman) Rytis Petraitis, F, Air Force
Jan. 9	Ed Harkless, Sr., G, UNLV
	(Freshman) Nick Davidson, F, Nevada
Jan. 16	Jaelen House, Sr., G, New Mexico
	(Freshman) Marcell McCreary, F, Air Force
Jan. 23	Jamal Mashburn Jr., Jr., G, New Mexico
	(Freshman) Rytis Petraitis, F, Air Force
Jan. 30	Ed Harkless, Sr., G, UNLV
	(Freshman) Darrion Williams, F, Nevada
Feb. 6	Jarod Lucas, Sr., G, Nevada
	(Freshman) Nate Barnhart, F, Wyoming

2022-23 MW PREDICTED ORDER OF FINISH

Place	Team	Points (1st place votes)
1.	San Diego State	216 (16)
2.	Wyoming	204 (4)
3.	Boise State	166
4.	Colorado State	156
5.	New Mexico	136
6.	UNLV	110
7.	Fresno State	101
8.	Utah State	96
9.	Nevada	73
10.	San Jose State	35
11.	Air Force	27

ONCE IS GOOD, BUT TWICE IS NICE

Senior Keshad Johnson has played 97 games in his Aztec career and in the first 92 he compiled two double doubles: 11 points, 10 rebounds at UNIV on Jan. 1, 2022 and 14 points, 10 rebounds vs. New Mexico on Jan. 31, 2022.

- Against Utah State (1/25) Johnson recorded his fourth with 11 points and 10 boards...right on the heels of his third which came the game before that, at Air Force (1/21) with 13 points and 10 rebounds.
- Double doubles are better than good for the Aztecs. When the Aztecs, currenlty on the roster, reach a double double, the team is a perfect 17-0.

STREAKS ON THE LINE FOR THE AZTECS ON WEDNESDAY

When the Aztecs play Utah State on Wednesday here are some of the streaks that are on the line for SDSU:

- 39-game win streak when shooting 50 percent or better.
- 26-game win streak in games in which it scores between 80-89 points.
- 11-game win streak when leading with five minutes to play.
- 11-game win streak when it outshoots its opponent.
- 10-game win streak when it commits fewer turnovers than its opponent.
- 7-game win streak when holding its opponent less than 60 points.
- 3-game win streak in games played on Wednesday.
- 3-game win streak in games played in February.

ALL SCHEDULES AND RECORDS ARE NOT THE SAME

Through the games of February 5, San Diego State, 18-5 on the season, has played the sixth most difficult schedule in the nation, based on its opponent's NET rank.

- Of the 363 schools that are competing at the Division I level, the Aztecs have played just one game (1-0) against Quad 4 opponents. That
 is the fewest of any team in the nation. SDSU has played 4.3 percent of its schedule against Quad 4 teams.
- Utah State, which after its win at Colorado State on Saturday is in a three-team tie a game behind SDSU at the top in the Mountain West, has played five Quad 4 teams (3-2). Boise State has played six Quad 4 games and has a 5-1 record in those games, and Nevada has played four Quad 4 games and has gone 4-0 in them.
- Of the 22 teams ahead of the Aztecs in the NET, through the games of February 5, the only one close to the Aztecs' one (1) Quad 4 game
 is No. 10 Kansas which has played three (3-0).
- Houston, which is No. 1 in the NET, has feasted on Quad teams with a gaudy 9-0 record. Those nine wins equal nearly half of the team's
 win total this season (22).
- No. 18 in the NET, Florida Atlantic, having tested themselves nine times against Quad 4 teams, is 9-0, and those nine wins account for 45.0
 percent of its 20 Division 1 wins. In the latest AP poll, published on February 6, Houston was ranked No. 2.

So all schedules and records are not the same.

SOMETIMES SIX ASSISTS ARE ENOUGH

When San Diego State defeated Air Force 70-60 on January 21, it marked the third time since the start of the 2017-18 season the SDSU recorded six or fewer assists in a Mountain West game. SDSU is 2-1 in those three games.

- Since the start of the 2009-10 campaign, the Aztecs are 10-6 in league games when they tally no more than six assists in a game.
- Since the start of the Mountain West era (1999-00), the Aztecs have totaled six or fewer assists in a league game 24 times and earned 11 victories in those games.
- The fewest assists San Diego State has recorded and earned a win in a league game was four against Fresno State (58-47) on January 27, 2015.
- Overall since at least the start of the 1996-97 season, the fewest assists San Diego State has recorded in a win are four. The Aztecs have
 done it three times; the aforementioned Fresno State game, vs. No. 25 Utah (53-49) on November 18, 2014 and vs. Wyoming (69-64 in
 overtime) on March 11, 2006.

SEIKO THE BIGGEST WINNER IN LEAGUE HISTORY

Playing in the Aztecs 82-76 win at Colorado State on January 18, senior guard Adam Seiko racked up his 56th career win in a Mountain West game. Those 56 wins are the most for any player in Mountain West & Aztec history (The league's initial year of existence was 1999-2000).

- Entering the game at Utah State, Seiko has been a part of 59 wins in Mountain West games.
- With seven Mountain West games remaining on the schedule for the Aztecs and if SDSU goes 5-2 in those contests (below the program's
 conference winning percentage since 2009-10 74.6 percent) and the Boston native stays healthy, Seiko could complete his career with
 64 conference wins.
- San Diego State has eight of the top-10 players on the all-time league games won list.
- The only non-Aztecs among the top-10 of the most Mountain West wins are Justin Bean (Utah State) and Chandler Hutchinson (Boise State) who are tied for sixth place with 50 victories.
- Current SDSU players Nathan Mensah (49 wins), Aguek Arop (48 wins) and Keshad Johnson (42 wins) are also high on the all-time list.

MENSAH SWATS HIS WAY TO HISTORY

Senior forward Nathan Mensah, the reigning Mountain West Defensive Player of the Year, cemented his place in Aztec history in SDSU's 82-76 overtime victory on Jan. 18, 2023 at Colorado State.

- With his second blocked shot of the game, with 16 seconds remaining in the extra period, the Accra, Ghana native reached 200 blocked shots for his career achieving the final milestone of a three part record. He became the second Aztec in the 102 years of the program to score at least 800 points, grab at least 700 rebounds and block at least 200 shots. He joined Leonard Allen, who accomplished the triumvirate during his career from 1982-1985, as the only two SDSU players to reach all three milestones.
- Mensah enters the Utah State game with 893 career points, 7803 rebounds (No. 3 on the program's career list) and 205 blocked shots (No. 3 on the program's career list).
- With 9 more blocks he will equal Allen's 214 career rejections as the No. 2 shot blocker in the annals of SDSU basketball.

WELCOME BACK MATT

Senior Matt Bradley is one of the nation's elite scoring guards. In 2021-22 he was one of six players in the nation to average 16.9 points

and 5.4 rebounds, while shooting 43.8 percent from the floor, 40.1 percent from the bonus distance, 77.9 percent from the line. In addition, he was one of two players, who in a minimum of 15 home games, averaged 18.2 points while shooting at least 48.2 percent from the floor (with a minimum of 195 shot attempts) and 46.4 percent (on a minimum of 69 3-point attempts)...and is the only Division I player who has returned in 2022-23 with those stats.

- In the team's first eight games, he averaged 8.8 points on 15-of-52 FG (28.8 percent), with 3.4 rebounds and 1.0 assist.
- Since then, in the last 15 games, he is averaging 13.6 points on 70-of-171 FG (40.9 percent), including 25-of-70 3PFG (35.7 percent), with 3.7 rebounds and 2.3 assists and tallied his first double double of the season (17 points and 10 rebounds vs. Nevada 1/10/23) and second as an Aztec.
- For his career, Bradley is a 15.2 points per game scorer on 42.9 percent shooting with 4.5 rebounds and 2.0 assists per game.

MORE ON BRADLEY

Senior Matt Bradley finished the team's game against Air Force with a season-high 27 points on 9-of-12 shooting, including 6-of-7 from beyond the arc, 3-of-5 from the charity stripe and added three rebounds, an assist, a steal and did not turn the ball over in 31 minutes of action. He is the eighth Aztec, since at least the start of the 1996-97 season, to enjoy a game of at least 25 points without a turnover and is the first to do is since Jeremey Hemsley (2016-19) scored 30 points in 33 minutes at Nevada without a turnover on January 4, 2017. The other Aztecs to accomplish those minimums are:

- Xavier Thames (January 25, 2014 at Utah State) 31 points, zero turnovers in 39 minutes.
- Xavier Thames (January 15, 2014 vs. Fresno State) 28 points, zero turnovers in 34 minutes.
- Chase Tapley (December 22, 2012 vs. San Francisco) 33 points, zero turnovers in 35 minutes.
- Brandon Heath (January 24, 2004 vs. Colorado State) 26 points, zero turnovers in 43 minutes.
- Aerick Sanders (December 31, 2003 vs. Portland) 34 points, zero turnovers in 40 minutes.
- Evan Burns (February 24, 2003 vs. New Mexico) 31 points, zero turnovers in 34 minutes.
- Jason Richey (December 2, 1997 vs. Oregon) 25 points, zero turnovers in 38 minutes.

TO 2,000 POINTS AND BEYOND

Senior Matt Bradley emerged from the UNLV game (12/31) the eighth active player in Division I to score 2,000 career points.

- The product of San Bernardino, Calif., enters the Utah State game with 2,125 points is one of 12 players who have reached the milestone
 this senson
- Among the group, there are nine players who stand 6-4 or shorter, Bradley among them. Within that group he reached the milestone in the
 fewest field goal attempts (1.509) and has overall grabbed the most rebounds (635).
- San Diego State will play a minimum of eight more games this season, if he scores at his career average (15.3 points per game), he will
 add 122 more points and would complete his college career with 2,247 points.

HEAT CHECK FROM THE BONUS DISTANCE

San Diego State has hit 10 or more 3-pointers in seven contests this season, including five of the team's last 11 games, and has won each of the seven contests when it knocks down double digit treys. How effective has the 3-point shooting been in the last nine games?

- In the last 12 contests, the Aztecs have totaled 97 treys and have shot 38.5 percent from the bonus distance (97-of-252).
- In its four previous games against Division I opponents, before this surge, SDSU made 13 threes and shot 25.6 percent (21-of-82).

DUTCHER KEEPS THE BALL ROLLING...AND ROLLING

Brian Dutcher is on The Mesa in now his 24th season, 18 of them as the top man on San Diego State Hall of Fame Head Coach Steve Fisher's bench. In that time, he's experienced 522 victories, 14 Mountain West titles and helped the Aztecs to 15 postseason tournaments, including 10 NCAA appearances and a pair of Sweet 16 berths (2011, 2014).

- Since his ascension to the top job, prior to the 2017-18 season, he has captured four Mountain West crowns and guided his team to the championship game in the league tournament each of his five years.
- In his inaugural campaign, in 2017-18, he was the only first-year Division I head coach to guide his team to the NCAA Tournament.
- He is the only head coach in program history to win at least 21 games in each of his first five seasons.
- His 119 wins in his first five seasons are a program record for victories in a coach's first five campaigns.
- His 137 wins to date are the most of any head coach who started at his current institution at the start of the 2017-18 season.

SERIES HISTORY VS. UTAH STATE

- This is the 26th meeting between the schools, with San Diego State winning 16 of the last 22 and overall holding a 16-9 advantage in the
 all-time series
- San Diego State owns a comfortable 9-1 lead in games played in Viejas Arena but in the last seven in Logan, SDSU is 4-5, having lost four
 of the last five meetings on the Aggies home floor. On a neutral floor, SDSU and Utah State are tied 3-3, with the Aztecs, having broken
 through in the 2021 Mountain West Championship game after losing the previous two to the Aggies (2019 & 2020 MW title game).
- SDSU has won the regular-season series (home-and-home) four times, it has been tied twice, and the Aggies have won once, in the seven seasons in which both teams have been members of the MW. The Aztecs won the first game of this season's home-and-home series, 85-75 on January 25 at Steve Fisher Court.
- In 2020-21, San Diego State suffered its only season series loss to the Aggies.
- The series began in 1962 with Utah State winning the first meeting 101-57, and went on to win the next two matchups. Beginning with the fourth game of the series, in 2014, the Aztecs won 11 straight. During that 11-game span, San Diego State had an average winning margin of 13.2 points. The streak included a 73-39 victory in the quarterfinal game of the 2014 Mountain West Tournament. The 34-point win is SDSU's largest margin of victory in 52 MW tourney games. The Aggies had won three straight meetings prior to SDSU's 2021 Mountain West Tournament championship game and last season each team held serve on its home floor.
- All-time series meetings against Utah State can be found in the column on page four.
- Career stats of current San Diego State student-athletes against the Aggies are located below.

Player	Record	GP	GS	MinAvg.	FG-A	Pct.	3FG-A	Pct.	FT-A	Pct.	OR	DR	TR	RPG	Ast.	TO	Blk.	Stl.	Pts.	PPG
Matt Bradley	2-1	3	3	87-29.0	18-38	.474	4-10	.400	5-6	.833	0	10	10	3.3	14	3	1	4	45	15.0
Jaedon LeDee	1-0	1	0	17-17.0	4-4	1.000	0-0	.000	1-1	1.000	1	2	3	3.0	2	0	0	0	9	9.0
Micah Parrish	1-0	1	0	21-21.0	2-6	.333	2-4	.500	3-4	.750	1	1	2	2.0	1	0	0	1	9	9.0
Nathan Mensa	h 4-5	9	9	212-23.6	28-55	.509	0-0	.000	12-23	.522	24	39	63	7.0	6	12	12	9	68	7.6

AZTECS VS. MOUNTAIN WEST

vs. CURRENT MEMBERSHIP

Record: 420-311 (H: 245-91, A: 139-199, N: 36-21)

Streak: W1 (last: F.3.23 vs. Boise State)

	Overall	Home	Away	Neu.	Strk
	W-L	W-L	W-L	W-L	
Air Force	64-24	35-6	24-17	5-1	W8
Boise State	18-10	10-3	4-6	4-1	W1
Colorado State	49-43	29-14	15-27	5-2	W2
Fresno State	69-56	41-20	25-33	3-3	W7
Nevada	25-7	13-1	7-6	5-0	<u>L1</u>
New Mexico	43-49	28-14	12-30	3-5	<u>L1</u>
San Jose State	46-35	32-8	13-26	1-1	W10
UNLV	41-37	18-13	22-22	1-2	W4
Utah State	16-9	9-1	4-5	3-3	W2
Wyoming	49-41	30-11	13-27	6-3	W9
TOTAL	420-311	245-91	139-199	36-21	

30-WIN SEASONS IN CALIFORNIA (since 2010-11)

California schools that have compiled 30 win seasons since the start of the 2010-11 campaign.

San Diego State (3)
34-3 (2010-11)
31-5 (2013-14)
30-2 (2019-20)
Saint Mary's (1)
30-6 (2017-18)
UCLA (1)
31-5 (2016-17)

AZTEC HISTORY ACHIEVED

Senior Nathan Mensah entered the 2022-23 season on the precipice of Aztec history and at Colorado State he achieved it.

With two blocked shots he beame the second player in program history to amass at least 800 points, 700 rebounds and 200 blocked shots in the course of a career.

At the start of this season, Mensah had 732 points, has added 161 more in the first 23 games, and surpassed the 800 point plateau, currently at 893 career points.

The Accra, Ghana native, has grabbed 136 rebounds since the start of the season to eclipse the 700-rebound milestone. He surpassed 700 boards vs. No. 14 Arizona in the Maui Invitational, and currently sits at 803 (No. 3 in program history).

At Colorado State, he swatted three shots to move past 200 blocks as an Aztec and curently sits at 205 for his career (No. 3 in program history).

Mensah joined Leonard Allen (1982-85) as the only Aztec to compile those combined numbers in their careers. Allen ranks No. 32 in points (1,019), and No. 8 in rebounds (716) and No. 2 in blocks (214).

BEST OF THE BEST...OF THE BEST

Below is a look at the best records since the start of the 2009-10 campaign, (through the games of Feb. 5)

Rk.	Team	W	L	Pct.
1.	Gonzaga	413	68	.859
2.	Kansas	405	89	.820
3.	Duke	386	100	.794
4.	Kentucky	381	108	.779
5.	Saint Mary's	349	109	.762
6.	San Diego State	350	114	.754
7.	Arizona	356	116	.754
8.	Wichita State	346	114	.752
9.	Belmont	338	114	.748
10.	Villanova	352	119	.747

BEST HOME RECORDS

Below is a look at the best home records in the nation since the start of the 2009-10 campaign. (through the games of Feb. 5)

Rk.	Team	W	L	Pct.
1.	Kansas	218	13	.944
2.	Gonzaga	202	14	.935
3.	Kentucky	218	19	.920
4.	Belmont	169	17	.909
5.	Duke	205	21	.907
6.	South Dakota State	168	18	.903
7.	San Diego State	196	25	.887
8.	Stephen F. Austin	184	25	.880
9.	Arizona	205	28	.880
10.	Murray State	180	25	.878

BEST ROAD RECORDS

Below is a look at the best road records in the nation since the start of the 2009-10 campaign. (through the games of Feb. 5)

Rk.	Team	W	L	Pct.
_1.	Gonzaga	110	25	.815
2.	Wichita State	106	45	.702
3.	Saint Mary's	95	42	.693
4.	Kansas	95	49	.660
5.	Belmont	134	79	.629
6.	San Diego State	98	58	.628
7.	Villanova	104	62	.627
8.	Vermont	133	80	.624
9.	VCU	97	61	.614
10.	Arizona	89	57	.610

BEST ROAD & NEUTRAL RECORDS

Below is a look at the best road and neutral records in the nation since the start of the 2009-10 campaign. (through the games of Feb. 5)

Rk.	Team	W	L	Pct.
_1.	Gonzaga	211	54	.716
2.	Kansas	187	76	.711
3.	Duke	181	79	.696
4.	Villanova	181	90	.668
_5.	Wichita State	155	81	.657
_6.	Kentucky	163	89	.647
_7.	Saint Mary's	138	78	.639
8.	Virginia	145	83	.636
9.	Belmont	169	97	.635
10.	San Diego State	154	89	.634

Player R	Record	GP (GS	MinAvg.	FG-A	Pct.	3FG-A	Pct.	FT-A	Pct.	OR	DR	TR	RPG	Ast.	TO	Blk.	Stl.	Pts.	PPG
Darrion Tramme	II 1-0	1	1	29-29.0	2-7	.286	1-3	.333	2-2	1.000	0	3	3	3.0	4	1	0	1	7	7.0
Keshad Johnson	3-3	6	3	105-17.5	13-24	.542	0-3	.000	12-15	.800	10	14	24	4.0	2	2	3	0	38	6.3
Adam Seiko	6-6	12	2	207-17.3	18-38	.474	16-34	.471	7-8	.875	3	11	14	1.2	7	5	0	5	59	4.9
Lamont Butler	3-3	6	3	119-19.8	12-31	.387	2-7	.286	3-5	.600	2	6	8	1.3	15	15	2	12	29	4.8
Aguek Arop	4-6	10	1	159-15.9	13-22	.591	0-3	.000	5-10	.500	12	13	25	2.5	9	5	5	4	31	3.1

LAST TIME VS. UTAH STATE

San Diego State 85, Utah State 75

January 25, 2023 | Steve Fisher Court at Viejas Arena | San Diego, Calif. | Attn: 12,239

SAN DIEGO — Adam Seiko drained seven three pointers, including six in the first half, and the Aztecs beat Utah State on Wednesday night, 85-75. Seiko finished seven of nine from bonus distance and totaling a career-high 25 points.

Seiko's seven 3-pointers tie David Abramowitz (Feb. 10, 2000 vs. Utah) for the most in a game by an Aztec coming off the bench since at least the 1996-97 season.

In addition to Seiko, it was the Keshad Johnson show early in the game. The junior forward set the tone with a monster block in the opening minute, had five points and three rebounds in the first four minutes, helping the Aztecs (16-4, 7-1 MW) to an early 7-3 lead. He would finish with his second double double in as many games, (11 points & 10 rebounds) and cracked double figure scoring for the fourth time in the last five games.

Up next it was Seiko who took over for the Aztecs. The senior made three straight from bonus distance to give the Aztecs an 18-11 lead with 11:40 remaining in the first half. He then hit his next two to give him five made threes over seven minutes played as the Aztecs lead ballooned to 17, 28-11 with 7:30 left in the opening stanza.

Utah State (16-5, 5-3 MW) would go on a run of their own to close the gap to 12, 39-27 with 1:30 left in the half, before Seiko hit his sixth triple in the first 20 minutes, tying his career-high. He finished the half a perfect 6-6 from deep and the Aztecs took a 42-27 lead into the break

The Aggies would begin a comeback in the second half, and cut the Aztecs advantage to nine, 64-55 with just under 10 minutes left in the game. Micah Parrish then hit a deep three to give San Diego State a double-digit advantage again, this time 69-55 with 7:28 left in the game.

Utah State would make another run to cut it to six, 72-66, but Darrion Trammell made a basket to put the SDSU back up eight with 3:20 left. A few possessions later, Lamont Butler drilled another three, San Diego State's 12th of the night, putting SDSU up by double digits again, 79-68 with 2:05 remaining.

Down eight with 1:05 left, the Aggies were forced to foul, but the Aztecs knocked down their last six free throw attempts and emerged 85-75 winners.

The victory is the 16th for San Diego State in the last 22 games against the Aggies and in Viejas Arena, SDSU has defeated Utah State in each of its last nine meetings.

LAST TIME OUT

No. 22 San Diego State 72, Boise State 52

February 3, 2023 | Steve Fisher Court at Viejas Arena | San Diego, Calif. | Attn: 12,414

SAN DIEGO — Nathan Mensah scored 17 points as No. 22 San Diego State raced past Boise State 72-52 Friday night in a showdown of the Mountain West Conference's top two teams despite an off night by Aztecs' leading scorers Matt Bradley and Darrion Trammell.

Keshad Johnson added 10 for SDSU (18-5, 9-2), which regained sole possession of first place. Bradley came in leading the Aztecs at 13.2 points per game but didn't score until making a jumper with 9:16 to play, finishing with three points. Trammell came in averaging 11.1 and didn't score until making a shot earlier in the second half, finishing with four.

Max Rice scored 16 for Boise State (18-6, 8-3), which was without its leading ball handler, point guard Marcus Shaver Jr., who was out with a high ankle sprain. Shaver had a walking boot on his right foot.

BSU beat SDSU three times last year, including in the championship game of the conference tournament.

The Aztecs raced to a 43-21 halftime lead despite getting zero points from Bradley and Trammell. Mensah led the way with 12 points and Adam Seiko had nine

"I'm extremely pleased with our performance tonight. I thought we put 40 minutes together," said coach Brian Dutcher, whose Aztecs were coming off a nine-point loss at Nevada in which they didn't play well in the second half. "We've obviously played 20 minutes of great basketball most games, usually the first half, but in the second half I thought we came out and competed at a higher level than we had. That said, we got outscored by two points. But we didn't see the drastic give up 10, 12 extra points that we have in these other games."

Mensah had six points during a 14-0 run that carried the Aztecs to a 29-10 lead with 5:47 left before halftime. Seiko made two 3-pointers, including a 27-footer to cap the run just before a timeout. An SDSU team manager who goes to the scorer's table to get stats during timeouts was whistled for a technical for putting his thumb and pinkie up to his ear as if to say, "Dial up a 3," and BSU's Max Rice made both free throws.

Dutcher said he didn't see it, but figured the ref probably thought the manager was taunting BSU.

"I'm glad it wasn't at the end of a two-point game and glad we had a cushion," Dutcher said. "No technical is good, but I'm sure he'll have a memory for the rest of his life."

The combination of SDSU's defense and the absence of Shaver was too much for the Broncos. BSU shot only 33.3% in the first half and was called for a 10-second violation late in the first half. The Aztecs blocked three shots in the first 20 minutes, two by Aguek Arop and one by Mensah.

Mensah blocked a shot with three minutes left that set up a slam dunk by Johnson on an alley-oop pass from Seiko for a 70-50 lead.

Mensah drew 10 fouls and made 9 of 12 free throws.

"It's because he was aggressive," Dutcher said. "Some of them were because we threw it to him, and two or three of them were because he was going to the offensive glass and they had to push him to box him out. I thought he played as good a game as he's played all year tonight."

BSU shot only 36.5% from the field, while SDSU shot 51%.

BIG PICTURE

<u>Boise State:</u> The Broncos clearly missed Shaver, who besides being third on the team in scoring at 13.2 points was leading the Broncos with 6.3 rebounds and had a team-high 79 assists.

San Diego State: It'll be touch-and-go whether the Aztecs remain in the AP Top 25. After popping back into the poll on Monday, the Aztecs lost 75-66 at Nevada on Tuesday night.

WHAT HAPPENS IN LAS VEGAS...IS USUALLY GOOD FOR SAN DIEGO STATE

- Overall, San Diego State has a 42-37 lead in the all-time series with UNLV. At one time, the Aztecs trailed 26-6 in the series, but is 36-11 in the last 47 meetings between the teams.
- Since the start of the 2008-09 campaign, San Diego State has 42 victories at Thomas & Mack Center. That is the most victories by any school in the nation in any venue in which they have not played a home game during that span. In second place is Villanova in Madison Square Garden with 34 victories.
- San Diego State is 13-1 in its last 14 games at UNLV (games played at Thomas & Mack Center).
- San Diego State is 20-2 in the last 22 games played between the Aztecs and Rebels.
- Brian Dutcher has been on the sidelines for 37 of San Diego State's 41 victories in the series. While Dutcher has been on the Aztec sidelines for the 36 series wins, the victories have come against nine different UNLV head coaches (Bill Bayno, Max Good, Charlie Spoonhour, Jay Spoonhour, Lon Kruger, Dave Rice, Todd Simon, Marvin Menzies, T.J. Otzelberger and Kevin Kruger).

PLAYER TIDBITS

Senior Guard Matt Bradley

2022-23: 12.8 points, 3.9 rebounds, 2.2 assists, 39.4 FG%, 34.3 3FG%, 80.9 FT%

Career: 15.2 points, 4.5 rebounds, 2.0 assists, 42.9 FG%, 39.2 3FG%, 81.7 FT%

2022-23 - Preseason All-Mountain West, Mountain West Player of the Week (Jan. 2)

2021-22 - 2nd-team NABC All District 17, MW Newcomer of the Year, 1st-team All-Mountain West

- At UNLV (12/31), became the eighth active player in Division I to surpass 2,000-career points.
- No. 10 active scorer in Division I (2,125 career points)
- In 28 career MW games averages 17.8 points on 44.6 percent shooting (168-of-377), including 45.1 percent from distance (65-of-144), w/ 4.8 rebs, & 2.7 assists.
- Is one of three active players, who began their career in 2018-19, with 2,125 career points, 635 rebounds and 283 assists (also: Taevion Kinsey of Marshall & Jayden Gardner of Virginia).
- Is utilizing the extra year of eligibility offered by the NCAA due to the COVID-19 pandemic.
- The only active player in Division I, whose first collegiate season was in 2018-19, who has at least 2,125 points, 635 rebounds and has shot at least .429 from both the field and at least .392 from 3-point range.
- As an Aztec, when he shoots at least .400 from the floor, overall SDSU is 25-4 and when he does it at home, SDSU is 17-0.
- Is shooting 41.8 percent (69-of-165) overall and 37.9 percent from long range (25-of-66) in the last 14 games vs. 36.4 percent (32-of-88), including 31.3 percent from distance (10-of-32) in the season's first eight contests.
- With 27 points & zero turnovers against Air Force, he is the eighth Aztec since at least the start of the 1996-97 season to total at least 25 points without suffering a turnover in a game.
- In 2021-22, was one of nine players in the nation and the second Aztec since the start of the 1996-97 season, to shoot at least 43.8 percent from the field (minimum 425 shots attempts), 40.1 percent from the bonus distance (minimum 142 shot attempts).
- One of three Aztecs to start all 32 games and played at least 30 minutes in 23 contests last year.
- One of six players in the nation to average 16.9 points and 5.4 rebounds, while shooting 43.8 percent from the floor, 40.1 percent from the bonus distance, 77.9 percent from the line in 2021-22.
- Became the 37th Aztec to score at least 30 points in a game when he totaled 30 at Wyoming (2/28/22).
- Last season was one of two players in the nation, who in a minimum of 15 home games, averaged 18.2 points while shooting at least 48.2 percent from the floor (with a minimum of 195 shot attempts) and 46.4 percent (on a minimum of 69 3-point attempts)... and is the only Division I player returning in 2022-23 with those stats.
- Won 23 games in 2021-22, matching the win total from his last two years at Cal combined (2019-20 & 2020-21).
- In 2020-21 at Cal, was one of just five players in Division I to average 18.0 points per game, while shooting at least .455 from the field, .364 from the bonus distance, a minimum of .821 from the line, and grabbing 4.6 rebounds per game.

Senior Guard Darrion Trammell

2022-23: 10.8 points, 2.4 rebs, 3.7 assists, 1.6 steals, 36.5 FG%, 31.3 3FG%, 78.7 FT%

Career: 16.4 points, 3.4 rebounds, 4.8 assists, 2.1 steals, 39.8 FG%, 33.7 3FG%, 83.1 FT%

2022-23 - Preseason Mountain West Newcomer of the Year, MW Player of the Week (Nov. 14)

2021-22 - 1st-team NABC All District 6, 1st-team All-WAC, WAC All-Defensive Team, WAC All-Tournament Team

- Can play both point and shooting guard, score from all three levels & among 76 career games, has 60 in which he has scored at least 10 points and his team is 40-20 in those contests.
- Versus Cal State Fullerton (11/7) became the first Aztec to shoot at least .857 (6-of-7 FG), with a minimum six made field goals, in an SDSU debut since the start of the 1996-97 season.
- Seven (7) assists vs. Boise State (2/3) is a season-high.
- Is the only player in the MW with at least 75 assists, no more than 35 turnovers and at least 34 steals this year.
- One of three active players in Division I, since the start of the 2020-21 campaign, who has shot at least 83.0 percent from the line with a minimum of 415 attempts. (also: Kendric Davis of Memphis & Souley Boum of Xavier)
- Is the fourth active player in the nation to score at least 1,100 points, while shooting at least 40.0 percent from the floor, and dish out 330 assists since the start of the 2020-21 season.
- In six (6) road games is averaging 10.7 points, 4.3 assists, 2.5 rebounds & 2.2 steals.
- Tallied 44 points (14.7 ppg.) over three games at the Maui Jim Maui Invitational.
- In two games in week one, averaged 19.5 pts, 2.5 rebs, 2.5 assists, 2.0 steals vs. Cal State Fullerton & Brigham Young & earned MW
- One of four players in Division I who totaled at least 539 points, dished out at least 157 assists and had a 1.73:1 assist-to-turnover ratio and if you add his 5-10 height to the mix, he is the only player to accomplish those statistics in 2021-22.
- Left Seattle U ranked No. 2 in free throw percentage (.840), No. 2 in steals average (2.3/g), No. 3 in assists average (5.1), No. 9 in steals (123) and No. 10 in scoring average (18.7 ppg) on its career lists.
- Ranked as the 5th most productive pick and roll scorer in the nation (6.9 ppg) according to Synergy Sports.
- In the 21 games in 2021-22 in which he made a minimum of four field goals, his team was 15-6, and in the 16 games in which he shot at least 40.0 percent from the floor, the Redhawks were 11-5.
- Reached double figure scoring in 28-of-31 games averaging 17.3 ppg (No. 5 in the WAC) in his final season at Seattle U.
- Led the WAC in steals (78), assists (155) and assists per game.

AZTEC COACHING STAFF

HEAD COACH

BRIAN DUTCHER

- Sixth season as head coach (137-45 record, 75-24 MW)
- 24th year at San Diego State
- 1989 NCAA Champion
- 3 NCAA title game appearances
- 19 NCAA tournament appearances
- 14-time Mountain West champion
- 2020 USA Today National Coach of the Year
- 2020 &2021 MW Coach of the Year (coaches & media)
- 2020 & 2021 NABC District 17 Coach of the Year
- 2020 USBWA District IX Coach of the Year

ASSISTANT COACH

DAVE VELASQUEZ

- 10th season as assistant coach (242-83 record, 130-41 MW)
- 21st season at San Diego State / 10th as AC
- Started as a student manager in 2002-03, then head manager, walk-on, scholarship athlete, director of player development and now AC

ASSISTANT COACH

CHRIS ACKER

- 4th season with San Diego State (94-21 record, 53-10 MW)
- 8th year as a Division I AC
- Was 92-9 in six years as HC at Citrus College in Los Angeles
- Won a state title w/Citrus College in 2008
- Played professionally both internationally and domestically

ASSISTANT COACH

JAYDEE LUSTER

- 2nd season with San Diego State (41-14 record, 22-6 MW)
- 7th as a Division I AC

ELITE LEADERS

Through his first five seasons, head coach Brian Dutcher has led the Aztecs to 137 wins, the most by any SDSU coach in the 101 seasons of basketball on The Mesa.

Since the start of the 2017-18, the wo first time head coaches who were hired that year that have the most victories are:

1. Brian Dutcher, San Diego State (137)

2. Bob Richey, Furman (129)

AP APPEARANCES (since 2010-11)

California schools ranked by total number of appearances.

Rk.	Team	No.
1.	San Diego State	96
2.	UCLA	80
3.	Saint Mary's	47
4.	USC	35
<u>5.</u>	California	11

STAY CONNECTED

- Athletics Website: goaztecs.com
- Twitter:@GoAztecs / @Aztec MBB
- Facebook: facebook.com/goaztecs / AztecMBB
- Instagram: @goaztecs / aztec_mbb
- YouTube: youtube.com/goaztecscom

AZTECS IN THE TOP-100 NATIONALLY (through Feb. 5)

TEAM RANKINGS	
Winning Percentage (No. 23)	
Bench Points per Game (No. 28)	26.87
Three-Point Percentage Defense (No. 30)	
Free Throws Made per Game (No. 44)	
Scoring Margin (No. 48)	
Rebound Margin (No. 54)	+4.4/a
Free Throw Attempts per Game (No. 57)	20.5
Turnover Margin (No. 58)	
Scoring Defense (No. 63)	65.7/a
Steals per Game (No. 91)	
Turnovers Per Game (No. 94)	
Three-Point Percentage (No. 96)	
Assist-to-Turnover Ratio (No. 98)	
Free Throw Percentage (No. 100)	
PLAYER RANKINGS	
Nathan Mensah (Forward)	

Darrion Trammell (Guard)

Assist-to-Turnover Ratio (No. 79).....

Blocks (No. 71).

Blocks per Game (No. 76)..

AZTECS IN THE MOUNTAIN WEST (through Feb. 4))
TEAM RANKINGS	
Scoring Offense (No. 4)	74.83/g
Scoring Defense (No. 3)	
Scoring Margin (No. 3)	+9.09/g
Field Goal Percentage (No. 5)	458
Field Goal Percentage Defense (No. 5)	428
Three-Point Field Goals Made (No. 8)	/.48/g
Three-Point Field Goal Percentage (No. 3)	35/
Three-Point Field Goal Percentage Defense (No. 3)	301
Free Throw Percentage (No. 5)	/ <u>33</u>
Rebounding Oriense (No. 3)	
Rebounding Margin (No. 4)	
Offensive Rebounds per Game (No. 3)	+4.37/y 0 06
Defensive Rebounds per Game (No. 6)	
Assists (No. 7)	13 70/n
Assist-to-Turnover Ratio (No. 6)	1.16:1
Turnover Margin (No. 3)	+2.13/a
Steals (No. 2)	7.39/a
Blocked Shots (No. 9)	3.00/g
PLAYER RANKINGS	-
Matt Bradlev (Guard)	
Scoring (No. 19)	12.78/g
Lamont Butler (Guard)	
Steals (No. 6)	1.65/a
Assist-to-Turnover Ratio (No. 9)	1.65:1
Assists (No. 14)	3.09/q
	. 0
Keshad Johnson (Forward) Offensive Rebounds (No. 12)	174/-
	1./4/g
<u>Jaedon LeDee (Forward)</u>	
Offensive Rebounds (No. 10)	1.83/g
Rebounding (No. 18)	5.09/g
Nathan Mensah (Forward)	
Blocked Shots (No. 3)	1.48/n
Offensive Rebounds (No. 6)	
Rebounding (No. 9)	
•	. 3
Adam Seiko (Guard) 3-Point Field Goals (No. 7)	1 04 /
3-Point Field Godis (No. 7)	1.ōo/g

Darrion Trammell (Guard)

Assist-to-Turnover Ratio (No. 2).....

Free Throw Percentage (No. 9).....

Assists (No. 7).

Senior Forward Nathan Mensah

2022-23: 7.0 points, 5.9 rebounds, 1.4 blocks, 54.5 FG%, 100.0 3FG%, 72.7 FT%

Career: 6.9 points, 6.2 rebounds, 1.6 blocks, 54.0 FG%, 25.0 3FG%, 63.3 FT%

2021-22 - Mountain West Defensive Player of the Year, Mountain West All-Defensive Team, Third-Team All-MW

- Is utilizing the extra year of eligibility offered by the NCAA due to the COVID-19 pandemic.
- Is the second player in program history to achieve 800 points, 700 rebounds and 200 blocked shots (also: Leonard Allen 1982-85).
- No. 11 active shot blocker in Division I (205 career blocks)
- Only Aztec, since the start of the 1996-97 season, to shoot 100 percent with a minimum 3 FGA and grab 7 rebounds in a game. Has
 done it three times, including vs. Arizona (11/21).
- One of four active Division I players who are 6-10 or taller who have amassed at least 870 points, 790 rebounds, 200 blocks and hit two 3-pointers & the only one playing for the school where he started his college career.
- Ranks No. 3 on the program's list for career blocked shots (205) and has averaged 1.6 blocks per game in his 130 career games. At that
 pace, he can pass Leonard Allen (1982-85), who is No. 2 with 214 blocks, in six games. The program leader in career blocked shots is
 Skylar Spencer who swatted 303 shots in his Aztec career (2013-16).
- Last season, he was one of five players nationally who are 6-10 or taller to block at least 71 shots and make at least one 3-pointer.
- In his last 35 games has totaled 61 blocked shots (1.7 per game).
- Has shot at least 50.0 percent in 16-of-23 games this season & for his career, when he shoots at least 40.0 percent, SDSU is 72-22.
- Has at least one block in 56 of his last 65 games, including two or more in 35 of those 56 outings.
- In the 60 career games in which he has at least two blocks, SDSU is 47-13 and when he rejects three or more, the Aztecs are 22-4.
- Among seven double-digit scoring games in 2021-22, he established a career-high vs. UC San Diego (12/22) with 19 points.
- Six of his 16 career double-digit rebounding games came in 2021-22 led by a pair of 13 rebound efforts: vs. Saint Mary's (12/17) and
 vs. San Jose State (2/25).
- Equaled a career-high with seven offensive boards vs. Boise State (3/12/22) in the championship game of the Mountain West tournament.
- In games in which he had a minimum of three blocks, the Aztecs are 11-3 since the start of the 2021-22 season (34 games).
- He became the first Aztec player in at least 25 seasons to produce a game with at least 18 points, 13 rebounds and six blocked shots (vs. Saint Mary's on 12/22/20). He was one of just two players to do it in Division I basketball that season (also: Charles Bassey, Western Kentucky).

Junior Guard Lamont Butler

. 2.16:1

2022-23: 9.5 points, 2.1 rebounds, 3.1 assists, 1.7 steals, 44.0 FG%, 36.1 3FG%, 69.6 FT%

Career: 6.9 points, 2.0 rebounds, 2.2 assists, 1.4 steals, 41.1 FG%, 33.5 3FG%, 71.0 FT%

2021-22 - Mountain West All-Defensive Team, Paycom Wooden Legacy All-Tournament Team

- A physical guard who can score from all three levels and is an elite defender.
- In the last nine games averaging 11.4 pts on 35-of-83 (42.2 percent) shooting from the floor, with 3.4 assists, and 2.2 rebounds.
- The team is 60-18 in games in which he has played, and is 38-12 in his starts.
- His 10 assists in the first two games of 2022-23, and again in games two & three equals the best two game total in his collegiate career.
- In MW games this year, is averaging 10.7 pts. on 42-of-94 (44.7 percent) from the field, 16-of-41 (39.0 percent) from beyond the arc and 18-of-23 (78.3 percent) from the line.
- With 23 points without a turnover at Wyoming (1/7), became the sixth Aztec, since the inception of the Mountain West, to score at least 23 points without turning the ball over.
- Since the start of the Dutcher/Fisher era (1999-00) he is just the second Aztec to have four steals and a 6:1 assist-to-turnover ratio in a game (also Deandre Moore vs. Wyoming on March 1, 2001). He did it in the season opener vs. Cal State Fullerton (11/7).
- Dished out six assists without a turnover at Stanford (11/15).
- In games in which he has one or fewer turnovers San Diego State has a 35-7 record & in games in which he has started and recorded one
 or fewer turnovers. SDSU is 17-5.
- In MW road games in 2022-23, is averaging 13.0 points and is shooting 45.1 percent (23-of-51), including 43.5 from long range (10-of-23).
- In MW home games in 2022-23, is averaging 8.8 points and is shooting 44.2 percent (19-of-43), and 33.3 percent from long range (6-of-18).
- Has totaled 12 games of three or more steals and in those contests San Diego State has an 11-1 record.
- SDSU is undefeated in the 11 games this season (11-0) in which he has shot at least 50.0 percent and for his career the Aztecs are 27-4
 when he makes at least half of his field goal attempts.
- In Viejas in 2022-23, he is averaging 7.9 points and is shooting 44.4 percent (40-of-90) with 3.8 assists and 2.5 rebounds.
- A starter in his last 48 appearances.
- Was the only Aztec true freshman (2020-21) to start back-to-back games since Nathan Mensah on March 15 & 16, 2019 and is just the
 third freshman in the last five seasons to start a game for SDSU (Matt Mitchell & Nathan Mensah).
- Led the team and was second in the Mountain West in steals (46) in his sophomore campaign.
- Recorded multiple steals in 15 contests last season with the Aztecs, going 13-2 in those games, and when he had a minimum of three steals San Diego State was 6-0.
- Scored a then-best 16 points (6-of-6 FG & 3-of-3 3FG) vs. Georgetown in the semifinal of the Paycom Wooden Legacy (the first SDSU
 player in 26 seasons to post a perfect night shooting from the field with at least six field goal attempts and at least three 3-point field
 goal attempts).
- In 2021-22, shot 50.0 percent or better in nine games (6-3) and 40.0 percent or better in 13 games (9-4).

Junior Guard Micah Parrish

. 2.16:1

3.73/g

 $\underline{\textbf{2022-23:}}\ 7.3\ \text{points, 3.1\ rebounds, 0.6\ assists, 0.9\ steals, 41.4\ FG\%, 36.5\ 3FG\%, 76.6\ FT\%$

Career: 9.6 points, 5.1 rebounds, 1.1 assists, 1.5 steals, 46.8 FG%, 35.6 3FG%, 76.3 FT%

2021-22 - Horizon League All-Defensive Team

- A wing who can score from all three levels, plays Aztec-level defense and is an accomplished rebounder.
- Hit the game-winner against UC Irvine (11/29) when he drained a 3-pointer from the corner with 2.4 seconds left, putting the Aztecs up 71-69 to seal a 72-69 victory.
- In his last six games, is averaging 7.2 pts on .440 shooting (11-of-25), with more than half his field goals coming from the bonus
 distance (6-of-11) and is 15-of-18 (.833) from the line.
- Is the second Aztec (also: Winston Shepard) since at least 1999-00 to go scorless from the floor, but be successful on at least 7 free

throws with out a miss (at Air Force, 1/21).

- In 13 home games this season, is averaging 7.1 points, 3.0 rebounds and 0.5 assists & 48.3 percent of his buckets (14-of-29) are from
 the bonus distance.
- Streak of 57 consecutive starts halted vs. Cal State Fullerton (11/7) and failed to grab at least one rebound for just the second time in his collegiate career (70 games).
- Versus Troy (12/5) failed to score a point for just the third time in his college career (70 games) and the first time as an Aztec.
- In 10 games this season in which he has grabbed at least four rebounds, the Aztecs are 8-2.
- In six true road games this year, is averaging 7.7 pts on 44.8 percent shooting (13-of-29), including 41.2 percent from the bonus distance (7-of-17).
- In seven games as an Aztec, in which he's hit multiple 3-pointers, the team is 6-1 and he is averaging 13.0 points & 3.6 rebounds.
- A starter in his last 57 appearances at Oakland, including all 30 last season.
- In 2021-22, reached double figure scoring in 19 games, including three times reaching a career high 20 points at Northern Kentucky (2/4). Cleveland State (2/26) and at Wright State (3/3).
- Recorded two double doubles 10 points and 12 rebounds at West Virginia (11/9) and 15 points and 11 rebounds at Bowling Green (12/7) last season.
- Shot at least 40.0 percent in 17 contests and 50.0 percent or better in 12 games as a sophomore.
- Would have been the fourth player in the MW in 2021-22 to have scored 363 points, dished out 43 assists, and totaled 51 steals. Add in
 his 179 rebounds and he is one of two and the only one who will compete in the Mountain West in 2022-23.

Senior Forward Jaedon LeDee

2022-23: 7.1 points, 5.1 rebounds, 1.1 assists, 0.5 steals, 49.1 FG%, 75.4 FT%

Career: 4.5 points, 3.3 rebounds, 0.4 assists, 0.3 steals, 49.3 FG%, 72.9 FT%

- Sat out the 2021-22 season due to NCAA transfer rules.
- In the last eight games is shooting 60.0 percent from the floor (21-of-35) and is grabbing 4.8 rebounds and dishing out 1.1 assists.
- Reached double figure scoring in three consecutive games (Cal State Fullerton to Stanford) for the first time in his career.
- A career 3.2 rebound per game player, in his last 11 contests is averaging 5.2 boards and set a career-high with 12 vs. UC San Diego (12/20).
- Set a career-best with 12 rebounds vs. UC San Diego (12/20) and is the second Aztec two grab at least 12 boards and score two or fewer
 points in a game since the start of the 1996-97 season (also: Josh Davis vs. Fresno State January 15, 2014, 13 rebounds, 0 points).
- In 13 home games this year is averaging 7.9 points (50.0 F6%), 5.0 rebs, 1.54 assists and SDSU is 12-1, compared to 3.0 points (45.5 F6%), 2.5 rebs & 0.3 assists & his team was 28-17 in home games at both Ohio State and TCU.
- One of 11 Aztecs, since the start of the Dutcher/Fisher era (1999-00), to have a game with at least 11 free throw attempts in which he shot at least .900 from the line.
- At Stanford, shot 75.0 percent (6-of-8 FG) and scored 14 points. It was the first time in his career he shot at least 75 percent on a minimum of 8 FGAs.
- In 30 career games in which he grabs at least 5 rebounds, his team has a 21-9 record and he is 10-2 as an Aztec when he does it.
- For the season, averages 15.7 points (49.5 FG percentage), 11.5 rebounds, 1.2 steals, 2.5 assists and 0.4 blocks per 40 minutes played.
- Four of his 12 career double digit scoring games have come in his first 11 games as an Aztec, incl. a career-high 23 vs. Brigham Young.
- Set career-highs in points, points per game, assists, rebounds, minutes, field goals, field goal attempts and field goal percentage in 2020-21, his last season at TCU.
- Totaled five double figure scoring contests in 53 games at TCU & three in 26 games at Ohio State. Has four in his 23 SDSU contests.
- As a junior, ranked No. 5 on the Horned Frogs in points per game (5.8) despite playing fewer minutes than any of the top-9 regular players.
- Twice, at lowa (2/9/21) & at Vest Virginia (3/4/21) equaled a career-best with 8 rebounds, among 10 games of 5+ rebounds.
- His 3.9 rebounds per game ranked No. 3 on the team & his 40 offensive boards were the second most among the Horned Frogs in 2020-21.

Senior Forward Keshad Johnson

2022-23: 8.0 points, 4.9 rebounds, 0.6 assists, 56.9 FG%, 23.1 FG%, 62.7 FT%

Career: 5.6 points, 3.8 rebounds, 0.7 assists, 52.2 FG%, 23.5 3FG%, 59.6 FT%

2021-22 - Mountain West Player of the Week (Jan. 3)

- The prototypical Aztec wing with strength, speed and the ability to play above and finish at the rim.
- His 72 consecutive games played for SDSU rank No. 2 on the team among active players (No. 1 Nathan Mensah, 83 games).
- In his career, when he grabs at least 4 rebounds in a game the Aztecs are 38-10.
- Shot 50.0 percent or better from the floor in 13 of the final 14 regular season games of the 2021-22 season and in 32 of his last 42
 overall and SDSU is 31-11 in that time frame.
- Finished with double figure points in six of the last eight games (10.0 ppg., 31-of-48 FGs 64.6 percent).
- Has one or fewer turnovers in 80 career games and in those games San Diego State has a 64-16 record.
- In the 34 career games in which he has grabbed multiple offensive boards, SDSU is 27-7.
- As starter in the last 55 games (41-14).
- Averaged 7.2 points, 4.5 rebounds & 1.0 assists in 23.8 minutes per game last year.
- Shot a career-best 88-of-159 (55.3 percent) from the field, including 6-of-33 (18.2 percent) from beyond the arc, but was 5-of-11 (54.6 percent) in the final 10 games of the 2021-22 season.
- In his junior campaign, established career-best in nearly every statistical category, including field goal percentage.
- Reached double figure scoring 10 times last season after achieving the mark twice in his first two seasons.
- Recorded his first double double (10 points & 11 rebounds) vs. UNLV (1/1/22) and collected his first MW Player of the Week honor.
- Second double double (14 points, 10 rebounds) came against New Mexico (1/31/22).

Senior Guard Adam Seiko

2022-23: 7.1 points, 1.6 rebounds, 0.7 assists, 0.4 steals, 50.0 FG%, 50.6 3FG%, 79.2 FT%

Career: 4.1 points, 1.5 rebounds, 0.8 assists, 0.4 steals, 42.1 FG%, 40.6 3FG%, 75.5 FT%

- Utilizing the extra year of eligibility offered by the NCAA due to the COVID-19 pandemic.
- 59 career conference wins are the most in Mountain West history.
- One of six players in program history to earn 100-career victories (106) and can set the program record if SDSU wins four more games by the end of the season.
- His calling card is "3 and D"... 3-pointers and defense.

SDSU AS A	NATION	IALLY-R	ANKED	TEAM		
Date*	AP	Pts.	CO	Rcrd.	W	ks.
2010-11 season	- 19 weeks	Highest Rar	nk: 4 Fina	l Rank: 6		
Oct. 28, 2010	25	158		0-0	PS	1
Nov. 15, 2010	25	162		1-0		2
Nov. 22, 2010	18	567	22	4-0		3
Nov. 29, 2010	17	594	19	6-0		4
Dec. 6, 2010	14 11	759 914	15 10	8-0		5 6
Dec. 13, 2010 Dec. 20, 2010	7	1,134	7	10-0 12-0		7
Dec. 27, 2010	7	1,157	7	14-0		8
Jan. 3, 2011	6	1,198	6	15-0		9
Jan. 10, 2011	6	1,249	6	17-0		10
Jan. 17, 2011	6	1,294	6	19-0		11
Jan. 24, 2011	4	1,386	4	20-0		12
Jan. 31, 2011	7	1,218	7	21-1		13
Feb. 7, 2011	6	1,259	6	23-1		14
Feb. 14, 2011	6	1,256	6	25-1		15
Feb. 21, 2011	6	1,327	4	27-1		16
Feb. 28, 2011	9	1,151 1,1 9 7	9	27-2		17
Mar. 7, 2011 Mar. 14, 2011	7 6	1,197	6 5	29-2 32-2	F	18 19
Mul. 14, 2011	U	1,322	J	32-2	Г	17
2011-12 season -	- 12 weeks I	Highest Rar	ık: 13 Fin	al Rank: 2	7	
Dec. 26, 2011	25	119		11-2	-	1
Jan. 2, 2012	24	196	25	12-2		2
Jan. 9, 2012	22	313	22	13-2		3
Jan. 16, 2012	16	621	16	15-2		4
Jan. 23, 2012	13	832	12	17-2		5
Jan. 30, 2012	17	566	17	18-3		6
Feb. 6, 2012	13	728	14	20-3		7
Feb. 13, 2012	13	688	15	20-4		8
Feb. 20, 2012	24	176	25	20-6		9
Feb. 27, 2012	21	304	23	22-6		10
Mar. 5, 2012 Mar. 12, 2012	18 22	441 223	21 23	24-6 26-7	F	11 12
Mui. 12, 2012	LL	223	23	20-7	'	12
2012-13 season -	- 12 weeks	Highest Rar	ık: 15			
Oct. 26, 2012	20	463	20	0-0	PS	13
Nov. 12, 2012	25	128	23	0-1		14
Nov. 19, 2012	25	98	25	2-1		15
Nov. 26, 2012	23	182	21	4-1		16
Dec. 3, 2012	17	410	15	5-1		17
Dec. 10, 2012	18	491	15	7-1		18
Dec. 17, 2012	18	493	15	8-1		19
Dec. 24, 2012	17	557 437	16	11-1		20
Dec. 31, 2012 Jan. 7, 2013	19 16	437 591	17 15	11-2 12-2		21 22
Jan. 14, 2013	15	704	14	14-2		23
Jan. 28, 2013	22	302	20	16-4		1
2013-14 season -	- 16 weeks	Highest Rar	nk: 5 Fina	l Rank: 13	}	
Dec. 2, 2013	24	150		5-1		1
Dec. 9, 2013	25	159	24	7-1		2
Dec. 16, 2013	24	176	23	7-1		3
Dec. 23, 2013	20	378	20	9-1		4
Dec. 30, 2013	21	371	19	10-1		5
Jan. 6, 2014 Jan. 13, 2014	13 10	823	15 11	12-1		6 7
Jan, 20, 2014	7	1,020 1,211	7	14-1 16-1		8
Jan. 27, 2014	5	1,337	5	18-1		9
Feb. 3, 2014	5	1,337	5	19-1		10
Feb. 10, 2014	5	1,373	5	21-1		11
Feb. 17, 2014	6	1,232	7	22-2		12
Feb. 24, 2014	13	886	13	23-3		13
Mar. 3, 2014	10	995	10	25-3		14
Mar. 10, 2014	8	1,143	7	27-3		15
Mar. 17, 2014	13	890	11	29-4	F	16

^{* -} indicates date of poll. PS - preseason ranking. F - final ranking. Continued in the column on the next page.

SDSU AS A	NATIO	NALLY	RANKE	D TEAN	(contin	ued)
Date*	AP	Pts.	CO	Rcrd.		Vks.
2014-15 season -	7 weeks	Highest Ro	ank: 13			
Oct. 31, 2014	16	560	17	0-0	PS	17
Nov. 17, 2014	16	564	16	1-0		18
Nov. 24, 2014	15	736	15	3-0		19
Dec. 1, 2014	13	784	14	5-1		20
Dec. 8, 2014	18	390	16	6-2		21
Dec. 15, 2014	19	424	17	7-2		22
Feb. 23, 2015	24	117	22	22-6		1
2019-20 season -	15 wooks	Hinhact	Rank · 4 Fi	nal Rank	6	
Dec. 9, 2019	25	197	24	10-0	U	1
Dec. 16, 2019	20	431	20	10-0		2
Dec. 23, 2019	15	763	14	12-0		3
Dec. 23, 2017 Dec. 30, 2019	13	780	12	13-0		4
Jan. 6, 2020	7	1,130		15-0		5
Jan. 13, 2020	7	1,130	6	17-0		6
Jan. 20, 2020	4	1,422	4	19-0		7
Jan. 27, 2020	4	1,408		21-0		8
Feb. 3, 2020	4	1,447	4	23-0		9
Feb. 10, 2020	4	1,422	4	24-0		10
Feb. 17, 2020	4	1,422	4	26-0		11
Feb. 24, 2020	5	1,404	5	26-1		12
March 2, 2020	5	1,375	5	28-1		13
March 9, 2020	6	,	6			14
March 18, 2020	6	1,261		30-2	F	15
March 10, 2020	0	1,279	0	30-2	Г	13
2020-21 season -		-	ank: 16			
Dec. 7, 2020	24	123		4-0		1
Dec. 14, 2020	18	455	20	5-0		2
Dec. 28, 2020			23	6-1		1
Feb. 15, 2021	25	75		15-4		1
Feb. 22, 2021	22	222	25	17-4		2
March 1, 2021	19	406	21	19-4		3
March 8, 2021	19	462	19	20-4		4
March 15, 2021	16	521	18	23-4	F	5
2022-23 season -	8 weeks	Highest Ro	ank: 17			
Oct. 17, 2022	19	394	20	0-0	PS	1
Nov. 14, 2022	17	524	19	2-0		2
Nov. 21, 2022	17	601	19	4-0		3
Nov. 28, 2022	24	189	24	4-2		4
Dec. 5, 2022	22	265	22	6-2		5
Jan. 9, 2023	23	222	25	12-3		1
Jan. 30, 2023	22	170		17-4		1
Feb. 6, 2023	25	96	23	18-5		2

^{* -} indicates date of poll. PS - preseason ranking. F - final ranking.

- Seven 3-ptrs vs. Utah State (1/25) matches the program record for makes for a player coming off the bench.
- 138-of-175 career buckets (78.9 percent) have been from distance and 340-of-416 shots (81.7) percent) have come from beyond the
 three-point line & is one of 10 active players in Division I to have made at least 78.9 percent of his buckets from the bonus distance
 (minimum 138 3-pointers).
- Competed for the Ugandan National Team in AfroBasket 2021 & in 5 games, averaged 13.0 points (.488 FG%, .469 3FG% & 1.000 FT%), 3.4 rebounds, 2.5 assists & 1.2 steals.
- Made 10 consecutive 3-pointers over the course of three games (from Cal State Fullerton (12/22/21) to UC San Diego (12/28/21). In
 available information, was the only player to reach double-digit consecutive made 3-pointers in 2021-22 and the first to do it since Kyle
 Guy (Virginia) made 11 in a row in the 2018-19 season.
- Has 35 career games with multiple 3-pointers & the Aztecs are 29-6 in those games and have won 22 of the last 25.
- His 4-of-4 shooting from beyond the arc vs. Saint Mary's (12/17/22) marked the ninth time in the Dutcher/Fisher era that an SDSU player has been perfect from three-point range, minimum four attempts, in a game.
- San Diego State is 62-15 (.805) in games in which Seiko has at least one 3-pointer and is 57-13 (.814) when he shoots at least 40.0
 percent from the field.
- One of four Aztecs, since 1999-00, to record multiple seasons of shooting at least 41.0 percent from both the field and beyond the 3-point line with a minimum of 25 3-point attempts (also: Al Faux, John Sharper & Jordan Schakel).
- Has at least one 3-pointer in 17-of-21 appearances this season and multiple threes in 10 of those 17 games, including a career-high 7 vs.
 Utah State (1/25).

Senior Forward Aguek Arop

2022-23: 4.6 points, 2.6 rebounds, 0.9 assists, 0.5 steals, 73.7 FG%, 25.0 3FG%, 63.2 FT%

Career: 3.6 points, 2.6 rebounds, 0.7 assists, 0.6 steals, 51.3 FG%, 19.1 3FG%, 54.4 FT%

- Is utilizing the extra year of eligibility offered by the NCAA due to the COVID-19 pandemic.
- Generally does not practice, to limit wear and tear on his body.
- When he grabs at least one offensive rebound, the Aztecs are 59-22, and when he has two or more offensive boards, SDSU has a 31-9 record.
- Has shot .500 or better in 18-of-21 appearances this season and in 62 career games is 50-12 when he shoots at least .500 from the field.
- For his career, per 40 minutes played, averages 10.5 points, 7.6 rebounds, 2.0 assists, 1.8 steals and 1.0 blocks.
- In 67-of-119 career games, his defensive boards are fewer than or equal to his offensive rebounds.
- When he totals more offensive than defensive boards in a game (36 times), SDSU is 29-7 and in games where his offensive rebounds are
 greater than or equal his defensive numbers (65 times) SDSU is 52-13.
- Grabbed 95 offensive rebounds in 869 minutes in the last three seasons, an average of 4.4 offensive boards per 40 minutes played.
- Since the start of the 2019-20 season has pulled down 115 offensive boards and 117 defensive rebounds.
- Does all the little things that don't end up in the box score but are needed to win games.
- Pound-for-pound the strongest player on the team who can play from the three to the five and can guard any position.
- 6-7 tall with a 7-1 wingspan.

CALIFORNIA DREAMIN' FOR SDSU...CALIFORNIA NIGHTMARE FOR IN-STATE OPPONENTS

- Since the start of the Coach Dutcher/Fisher era (1999-2000), the Aztecs are 129-35 (.787) against 24 of the other 25 current Division I schools in California (SDSU has not played Cal Baptist), and have a winning record against all but four of those 24 opponents.
- In the last 96 home games against those same 24 opponents, and also starting in 1999-2000, San Diego State is 85-11 (.885).
- In program history against the 24 schools, the Aztecs are 463-325 (.588) overall.

San Diego State opened the 2022-23 season hosting an in-state foe in Cal State Fullerton and improved to 23-10 against the Titans in the all-time series. The Aztecs won at Stanford on Nov. 15, 74-62, to capture its first win against the Cardinal in five tries and downed UC Irvine 72-69 on Nov. 29. After a 16-68 defeat against Saint Mary's in the Jerry Colangelo Classic at Phoenix, SDSU has three games remaining on the schedule against in-state Division I opponents, including a game against UC San Diego on Dec. 20 at Steve Fisher Court at Viejas Arena.

BRADLEY NAMED MW PLAYER OF THE WEEK

Senior Matt Bradley was named the Mountain West men's basketball Player of the Week, for the week ending on Sunday January 1.

- A native of San Bernardino, Calif., Bradley shot 57.7 percent from the field (15-of-26), 64.7 percent from beyond the arc (11-of-17) and sank 69.2 percent of his free throws (9-of-13) in a home win over Air Force and a road victory at UNLV last week. In addition, he averaged 3.4 rebounds, 2.0 steals and 1.0 assists in 33 minutes of action per game.
- Last Wednesday, the 6-4 guard opened the 2022-23 MW slate with a season-high 27 points against Air Force. He was 9-of-12 (75.0 percent) from the floor, including 6-of-7 (85.7 percent) from distance, and 3-of-5 from the line without turning the ball over once. In doing so, he became the eighth Aztec since at least the 1996-97, the ninth time overall, to score at least 25 points without committing a turnover. Out of those eight players and nine occasions, he accomplished it in the fewest minutes, 31.
- With 23 points in a 76-67 victory at UNLV last Saturday, Bradley became the eighth active player in Division 1 to surpass 2,000 career points.
- He finished the game shooting a comparatively pedestrian 6-of-14 from the floor (42.9 percent), including 5-of-10 from long range (50.0 percent) and was successful on 6-of-8 free throws (75.0 percent). He added four rebounds, three steals and an assist in the 76-67 win at Thomas & Mack Center.

MOUNTAIN WEST OPENERS

With its 71-55 victory over Air Force in its 2022-23 Mountain West Conference opener on Wednesday, here is some San Diego State Mountain West opener info:

- In its 24 openers to Mountain West play, the Aztecs have a 16-8 record.
- San Diego State is 8-5 when its league opener is at home.
- San Diego State head coach Brian Dutcher is 3-3 in league openers, with only two of those games played at Steve Fisher Court at Viejas
- San Diego State and Air Force have played in a Mountain West opener four times, in 2002-03 & 2008-09 in Clune Arena, SDSU defeated
 the Falcons 63-48 and 61-44, respectively, and in Viejas Arena in 2014-15, 53-49, and on Wednesday, 71-55.

2022	2-23 SAN DIEGO	STATE A	ALPHAB	ETICAL R	OSTER					
Most R	ecent Division I Sec	ison				•		•	•	
No.	Name	Pos.	Ht.	Wt.	Yr.	Exp.	PPG	RPG	APG	Hometown (High School/Previous School)
14	Cade Alger	F	6-9	195	Jr.	SQ	0.6	0.3	0.0	Oakdale, Calif. (Ripon Christian High/Seattle U)
33	Aguek Arop	F	6-7	225	*Sr.	4L	3.5	3.3	0.5	Omaha, Neb. (Omaha South High)
4	Jared Barnett	G	6-1	155	Sr.	1L	0.5	0.3	0.1	Los Angeles, Calif. (Westchester High)
20	Matt Bradley	G	6-4	220	*Sr.	1L	16.9	5.4	2.6	San Bernardino, Calif. (Wasatch Academy (Utah)/California)
42	Triston Broughton	G	6-4	190	Jr.	SQ	0.0	0.3	0.3	Ladera Ranch, Calif. (Tesoro High)
24	Tyler Broughton	G	6-4	190	Jr.	SQ	0.0	0.8	0.2	Ladera Ranch, Calif. (Tesoro High)
5	Lamont Butler	G	6-2	195	Jr.	2L	7.3	2.1	2.1	Moreno Valley, Calif. (Riverside Poly High)
21	Miles Byrd	G	6-7	175	Fr.	HS				Stockton, Calif. (Lincoln High)
11_	Demarshay Johnson	Jr. F	6-10	235	R-Fr.	HS				Oakland, Calif. (Salesian College Prep)
0	Keshad Johnson	F	6-7	225	Sr.	3L	7.2	4.5	1.0	Oakland, Calif. (San Leandro High)
10	Cam Lawin	G	6-3	175	Fr.	HS				Chicago, Ill. (Orr Academy)
13	Jaedon LeDee^	F	6-9	240	Sr.	TR	5.8	3.9	0.3	Houston, Texas (The Kincaid School/Ohio State/TCU)
31	Nathan Mensah	F	6-10	230	*Sr.	4L	7.0	6.9	0.6	Labadi, Accra, Ghana (Findlay Prep (Nev.))
3	Micah Parrish^	G/F	6-6	200	Jr.	TR	12.1	6.0	1.4	Detroit, Mich. (River Rouge High/Oakland University)
25	Elijah Saunders	F	6-8	240	Fr.	HS				Phoenix, Ariz. (Sunnyslope High)
2	Adam Seiko	G	6-3	210	*Sr.	4L	5.3	2.0	0.9	Boston, Mass. (Sierra Canyon High (Calif.))
12	Darrion Trammell	^ G	5-10	175	Sr.	TR	17.4	3.8	5.1	Marin City, Calif. (St. Ignatius High/City College of San Francisco/Seattle U

^{^ -} Stats from the final full season at his previous Division I institution. * - utilizing the extra year of eligibility offered by the NCAA due to COVID-19. + - Will sit out the 2021-22 season due to NCAA transfer rules

2021	-22 SAN DIEGO	STATE	NUMERI	CAL ROS	TER					
Most R	ecent Division I Se	ason								
No.	Name	Pos.	Ht.	Wt.	Yr.	Exp.	PPG	RPG	APG	Hometown (High School/Previous School)
0	Keshad Johnson	F	6-7	225	Sr.	3L	7.2	4.5	1.0	Oakland, Calif. (San Leandro High)
2	Adam Seiko	G	6-3	210	*Sr.	4L	5.3	2.0	0.9	Boston, Mass. (Sierra Canyon High (Calif.))
3	Micah Parrish	G/F	6-6	200	Jr.	TR	12.1	6.0	1.4	Detroit, Mich. (River Rouge High/Oakland University)
4	Jared Barnett	G	6-1	155	Sr.	11	0.5	0.3	0.1	Los Angeles, Calif. (Westchester High)
5	Lamont Butler	G	6-2	195	Jr.	2L	7.3	2.1	2.1	Moreno Valley, Calif. (Riverside Poly High)
10	Cam Lawin	G	6-3	175	Fr.	HS				Chicago, Ill. (Orr Academy)
11	Demarshay Johnson	Jr. F	6-10	235	R-Fr.	HS				Oakland, Calif. (Salesian College Prep)
12	Darrion Trammell	G	5-10	175	Sr.	TR	17.4	3.8	5.1	Marin City, Calif. (St. Ignatius High/City College of San Francisco/Seattle U)
13	Jaedon LeDee	F	6-9	240	Sr.	TR	5.8	3.9	0.3	Houston, Texas (The Kincaid School/Ohio State/TCU)
14	Cade Alger	F	6-9	195	Jr.	SQ	0.6	0.3	0.0	Oakdale, Calif. (Ripon Christian High/Seattle U)
20	Matt Bradley	G	6-4	220	Sr.	1L	16.9	5.4	2.6	San Bernardino, Calif. (Wasatch Academy (Utah)/California)
21	Miles Byrd	G	6-7	175	Fr.	HS				Stockton, Calif. (Lincoln High)
24	Tyler Broughton	G	6-4	190	Jr.	SQ	0.0	0.8	0.2	Ladera Ranch, Calif. (Tesoro High)
25	Elijah Saunders	F	6-8	240	Fr.	HS				Phoenix, Ariz. (Sunnyslope High)
31	Nathan Mensah	F	6-10	230	*Sr.	4L	7.0	6.9	0.6	Labadi, Accra, Ghana (Findlay Prep (Nev.))
33	Aguek Arop	F	6-7	225	*Sr.	4L	3.5	3.3	0.5	Omaha, Neb. (Omaha South High)
42	Triston Broughton	G	6-4	190	Jr.	SQ	0.0	0.3	0.3	Ladera Ranch, Calif. (Tesoro High)

^{^ -} Stats from the final full season of competition at previous Division I institution

Head Coach:
Assistant Coaches:

Brian Dutcher (Minnesota, 1982), Sixth Season (24th Season Overall at SDSU)

David Velasquez (San Diego State, 2007), 10th Season (21st Season Overall at SDSU) Chris Acker (Chaminade, 2004), Fourth Season (Fourth Season Overall at SDSU) JayDee Luster (Wyoming, 2011) Second Season (Second Season Overall at SDSU) Mark Fisher (Michigan, 2001), 10th Season (21st Season Overall at SDSU) Matt Soria (San Diego State, 2002), 16th Season (23rd Season Overall at SDSU) JD Pollock (Kennesaw State, 2009), Sixth Season (Sixth Season Overall at SDSU)

Assistant A.D. - Director of Operations: Director of Player Development: Graduate Assistant:

Assistant to the Head Coach:

PRONUNCIATIONS

Cade AlgerTriston & Tyler BroughtonJaedon LeDeeJaedon LeDeeMicah ParrishAdam SeikoAL-jer (like Alger Hiss)BROUGHT-inJAY-denJAY-denMIKE-uhSAY-ko

Ali Tavakol (San Diego State, 2022) First Season (First Season Overall at SDSU)

Aguek AroyKeshad JohnsonNathan MensahNathan MensahElijah SaundersDarrion Trammelluh-GWUKuh-ROPEKEY-shawdMEN-suhMEN-suhee-LIE-zhahSAWN-dersDAIRY-on truh-MEL

^{* -} Utilizing extra year of eligibility offered by the NCAA due to COVID-19

SDSU BROADCAST ROSTER

San Diego State vs. Utah State | Dee Glen Smith Spectrum | Logan, Utah | February 8, 2023



0 <u>Keshad Johnson</u>

Forward 6-7, 225, Senior - 3L Oakland, Calif. San Leandro High

PPG: **8.0** RPG: **4.9** APG: **0.6** FG%: **56.9** 3FG: **23.1** FT%: **62.7**



2 Adam Seiko

Guard 6-3, 210, Senior - 4L Boston, Mass. Sierra Canyon High (Calif.)

PPG: **7.1** RPG: **1.6** APG: **0.7** FG%: **50.0** 3FG%: **50.6** FT%: **79.2**



3 Micah Parrish

Guard 6-6, 200, Junior - TR Detroit, Mich. River Rogue High/Oakland

PPG: **7.3** RPG: **3.1** APG: **0.6** FG%: **41.4** 3FG%: **36.5** FT%: **76.6**



4 <u>Jared Barnett</u>

Guard 6-1, 155, Senior - SQ Los Angeles, Calif. Westchester High

PPG: **0.6** RPG: **0.6** APG: **0.6** FG%: **20.0** 3FG%: **50.0** FT%: -



5 Lamont Butler

Guard 6-2, 195, Junior - 2L Moreno Valley, Calif. Riverside Poly High

PPG: **9.5** RPG: **2.1** APG: **3.1** FG%: **44.0** 3FG%: **36.1** FT%: **69.6**



11 Demarshay Johnson Jr.

Forward 6-10, 235, Redshirt Freshman - HS Oakland, Calif. Salesian College Prep

PPG: **2.0** RPG: **1.3** APG: **0.3** FG%: **60.0** 3FG%: - FT%:**100.0**



12 Darrion Trammell

Guard 5-10, 175, Senior - TR Marin City, Calif. Saint Ignatius High/Seattle U

PPG: **10.8** RPG: **2.4** APG: **3.7** FG%: **36.5** 3FG%: **31.3** FT%: **78.7**



13 Jaedon LeDee

Forward 6-9, 240, Senior - TR Houston, Texas The Kinkaid School/Ohio State/TCU

PPG: **7.1** RPG: **5.1** APG: **1.1** FG%: **49.1** 3FG%: **0.0** FT%: **75.4**



14 Cade Alaer

Forward 6-9, 195, Junior - SQ Ripon, Calif. Ripon Christian High/Seattle U

PPG: **1.2** RPG: **0.4** APG: **0.0** FG%: **50.0** 3FG%: **50.0** FT%: -



20 Matt Bradley

Guard 6-4, 220, Senior - 1L San Bernardino, Calif. Wasatch Academy/California

PPG: 12.8 RPG: 3.9 APG: 2.2 FG%: 39.4 3FG%: 34.3 FT%: 80.9



21 Miles Byrd

Guard 6-7,175, Freshman - HS Stockton, Calif. Lincoln High

PPG: **4.3** RPG: **0.5** APG: **1.5** FG%: **53.8** 3FG%: **28.6** FT%: **50.0**



25 Elijah Saunders

Forward 6-8, 240, Freshman - HS Phoenix, Ariz. Sunnyslope High

PPG: 1.3 RPG: 1.5 APG: 0.7 FG%: 27.8 3FG%: 18.2 FT%: 33.3



31 Nathan Mensah

Forward 6-10, 230, Senior - 4L Labadi, Accra, Ghana Findley Prep (Nev.)


PPG: **7.0** RPG: **5.9** BPG: **1.6** FG%: **54.5** 3FG%:**100.0** FT%: **72.7**



33 Aquek Arop

Forward 6-6, 220, Senior - 4L Omaha, Neb. Omaha South High

PPG: **4.6** RPG: **2.6** APG: **0.9** FG%: **73.7** 3FG%: **0.0** FT%: **63.2**



Head Coach

Brian Dutcher

6th season (137-45, 75-24 MW)
Honors
USA Today National Coach of the Year
2x NABC Division I District 17 Coach of the Year
USBWA District IX Coach of the Year
2x MW Coach of the Year
Naismith Coach of the Year Finalist



Assistant Coach

Dave Velasquez

10th season (242-83, 130-41 MW)

<u>Defensive emphasis</u>

21st season overall at SDSU

In 2002-03 was a student manager, then head manager, walk-on, scholarship athlete, director of player development and now AC



Assistant Coach

Chris Acker
4th season (94-21, 53-10 MW)
Offensive emphasis

8th season as a Division 1 AC In 6 seasons as HC at Citrus College (92-9), and led Citrus to a California state title



Assistant Coach

JayDee Luster
2nd season (41-14, 22-6 MW)
Recruiting emphasis
7th season as a Division I AC



BRIAN DUTCHER

Head Coach Sixth Season ● 24th Season Overall at SDSU ● Minnesota, 1982

Brian Dutcher enters his sixth season as San Diego State head men's basketball coach, building on the previous five years in which he led the Aztecs to five title games in Mountain West tournament, its conference-record 11th, 12th, 13th & 14th Mountain West crowns, and to a bid to the NCAA tournament three times. He is the only coach in the 101-year history of San Diego State men's basketball to win at least 20 games in each of his first five seasons. His 119 victories in five seasons (119-40) are the most for any Division I head coach whose first year guiding his current program was 2017-18 and the accompanying win percentage, 74.8 percent, is the highest for any head basketball coach in San Diego State history.

Dutcher has been recognized twice, following the 2019-20 and 2020-21 seasons, with Mountain West Coach of the Year honors and was the National Association of Basketball Coaches (NABC) Division I District 17 Coach of the Year in both those years as well. In addition, Dutcher earned USA Today National Coach of the Year and United States Basketball Writers Association (USBWA) District IX Coach of the Year distinction following the 2019-20 campaign and was one of five finalists for the 2020 Werner Ladder Naismith Men's College Coach of the Year Award.

His teams have faced top-25 ranked opponents on 15 occasions and posted a 9-6 record (60.0 percent) and includes wins over Gonzaga, UCLA and Arizona State as well as Nevada (four times) and Colorado State (twice). Since the start of the 2018-19 season, his Aztecs are 4-2 against Pac-12 opponents and 8-4 in multi-team events in season. Since the start of the 2017-18 season, SDSU has the 14th best home win percentage in the nation (88.3 percent), and in the last three years, San Diego State has posted a 91.1-win percentage (41-4) in Viejas Arena, the ninth best in the nation

The team's success on the court is reflected in the honors his players have earned under his tutelage. In 2020 Malachi Flynn was a consensus All-American, the third Aztecs to earn that honor and the following season Matt Mitchell was recognized by the Associated Press with the All-American moniker.

San Diego State put a player on the USBWA's All-District IX first team in 2020 (Flynn) and 2021 (Mitchell). The NABC has bestowed its All-District 17 honors seven times to an Aztec in the last five years. In 2019, Jalen McDaniels earned first team designation. Flynn, Yanni Wetzell were first team and Mitchell was second team in 2020. In 2021, Mitchell and Jordan Schakel earned first team and second team honors, respectively and in 2022 Matt Bradley was

Within the Mountain West, Flynn was named the 2020 Mountain West Male Athlete of the Year, Player of the Year, Defensive Player of the Year, Newcomer of the Year and a member of the All-Defensive Team. In the same season, KJ Feagin was named to the all-defensive team and one year prior, Jeremy Hemsley was included on the league's all-defensive team. In 2021, Mitchell earned Mountain West Player of the Year, first team All-Mountain West and inclusion on the all-defensive team along with Nathan Mensah. In 2022, Mensah was the Mountain West Defensive Player of the Year and a member of the all-defensive team. Bradley was the Newcomer of the Year. Chad Baker-Mazara was named the Sixth Man of the Year and Lamont Butler garnered all-defensive team honors.

His players have earned 14 all-Mountain West designations and 15 player of the week honors. Two Aztecs, Trey Kell in 2018 and Mitchell in 2021, were named Mountain West tournament MVP among 10 SDSU players who have been included on the league's all-tournament team. In his five seasons, his charges have garnered 14 league all-academic team distinctions with Flynn being named to the 2020 NABC Honors Court.

The 2021-22 campaign featured a 23-9 record and SDSU's second straight appearance in the NCAA tournament and its second consecutive single-digit seed, No. 8. Six of its nine losses were by 6 points or less and after Dec. 8, 2021, five of the team's six defeats were by six points or less. Twice during that stretch, the Aztecs defeated nationally ranked Colorado State.

The team's No. 2 ranking in KenPom's adjusted defensive efficiency was the best for a Dutcher coached team and matched the program's best rating since the start of the 2006-07 season (the team was No. 2 following the 2010-11 campaign). Among its national rankings, SDSU was No. 2 in scoring defense, No. 4 in field goal percentage defense, No. 25 in 3-point field goal percentage defense and No. 32 in blocks per game.

The defensive success was in part due to Mountain West Defensive Player of the Year Nathan Mensah. The Acrra, Ghana native averaged 2.2 blocks per game to lead the Mountain West, totaled a career-high 71 blocks for the season, and was No. 5 in offensive rebounds, No. 7 in total rebounds and No. 13 in defensive boards.

Offensively, the team was led by first year player Matt Bradley, who transfered into the program in the summer of 2021. The Mountain West Newcomer of the Year and first-team all-league designee, led the team in virtually every offensive statistical category, including points (542), field goals (186), 3-pointers (57) and free throws (113).

In 2020-21, he guided San Diego State to the Mountain West regular-season and tournament crowns and earned a No. 6-seed in the NCAA tournament. The Aztecs went 23-5 and finished the regular season ranked No. 7 in field goal percentage defense (.387), No. 8 in scoring defense (60.6), No. 12 in scoring margin (+13.5), No. 14 in total steals (233), and No. 16 in turnover margin (+3.9) nationally. Among the Mountain West teams, San Diego State led the league in turnovers forced (15.15), steals per game (8.19), assist-to-turnover ratio (1.25:1), three-point field goal percentage (.381), field goal percentage defense, scoring defense, scoring margin, turnover margin and total steals. The team posted a 14-game win streak, which is the fourth longest in school history and is the third of at least nine games under Dutcher.

The 2019-20 squad ripped off a program-record 26-straight wins to open the season and peaked, for eight weeks, at a No. 4 ranking in both national polls, before finishing the regular season at No. 6. The Aztecs went 30-2, including 17-1 in Mountain West play.

In program history, his team's 30 wins in 2019-20 are the third most in a season and its two defeats are the fewest. SDSU's 17 wins in conference play are the most in program history, and its one loss is the fewest in the Aztecs' Division I era and equals the fewest since 1926-27, when it moved from junior college competition to the National Association of Intercollegiate Athletics (NAIA), San Diego State opened the 2019-20 legave slate with a 15-agme winning streak, which set a new Mountain West record.

Led by junior guard and consensus second-team All-American Malachi Flynn, the team won the Continental Tires Las Vegas Invitational with a blowout victory over Creighton and a 16-point comeback win against lowa in the championship game. A month later, three days after Utah defeated then No. 6 Kentucky, the Aztecs handed the Utes a 28-point drubbing in the Basketball Hall of Fame Classic.

With the expected return for the postseason of forward Nathan Mensah, who had been sidelined for the final 19 games of the year, San Diego State was poised for a deep run in the NCAA Tournament. The Aztecs were projected to be either a No. 1 or No. 2 seed and some felt were a Final Four team, but the corona virus pandemic put an end to the postseason and fans were left to wonder what could have been.

In 2017-18, his first season as head coach, he was the only Division I coach to guide his team to the NCAA Tournament after aging 22-10 in the regular season, including winning the 2018 Mountain West Tournament championship.

Over the course of his 23 years at San Diego State, Dutcher has helped the Aztecs reach the postseason 16 times, including 11 trips to the NCAA tournament, win a conference-best 14 Mountain West titles and record 17 seasons of at least 20 victories.

Since 2008-09, SDSU has twice advanced to the NCAA Sweet 16 (2011, 2014) and NIT semifinal (2009, 2016), won at least 25 games eight times and captured 11 MW championships (seven regular season, four tournament).

In his first year on The Mesa (1999-00) the Aztecs won only five games, but improved upon their win total from the season before. After that, San Diego State posted a 14-14 record in 2000-01, before winning the 2002 MW Championship, earning an NCAA tournament bid, and finishing with a 21-12 record. The 2002-03 campaign saw SDSU receive an NIT invitation, which culminated in the program's first Division I postseason victory.

After helping attract the program's first McDonald's All-American to the 2002-03 squad, Dutcher assisted in securing the signatures of future starters and all-league performers Brandon Heath and Marcus Slaughter. The duo started their first two seasons on The Mesa, leading to the 2005-06 campaign that produced the school's first MW regular-season and tournament title sweep. The Aztecs advanced to the NCAA tournament and ultimately won a then-school-record 24 games. That appearance led to a string of 10 consecutive postseason berths.

Brian Dutcher Year-By-Year (Division I Only)

		Ove	rall	Confe	erence	
Year	School (Position)	W-L Pct.		W-L	Pct.	Postseason/Championships
10 Seasons	at Michigan (AC)	233-98	.704	111-67	.624	8 NCAAs, 10 Postseason Appearances, NCAA Champion (1989), NCAA Runner Up (1992, 93)

		Ove	rall	Confe	rence	
Year	School (Position)	W-L	Pct.	W-L	Pct.	Postseason/Championships
1999-00	SDSU (Asst. HC)	5-23	.179	0-14	.000	
2000-01	SDSU (Asst. HC)	14-14	.500	4-10	.286	
2001-02	SDSU (Asst. HC)	21-12	.636	7-7	.500	NCAA 1st round; MW Tournament
2002-03	SDSU (Asst. HC)	16-14	.533	6-8	.429	NIT second round
2003-04	SDSU (Asst. HC)	14-16	.467	5-9	.357	
2004-05	SDSU (Asst. HC)	11-18	.379	4-10	.286	
2005-06	SDSU (Asst. HC)	24-9	.727	13-3	.813	NCAA 1st Round; MW RS, Tournament
2006-07	SDSU (Asst. HC)	22-11	.667	10-6	.625	NIT 2nd Round
2007-08	SDSU (Asst. HC)	20-13	.606	9-7	.563	NIT 1st Round
2008-09	SDSU (Asst. HC)	26-10	.722	11-5	.688	NIT Semifinals
2009-10	SDSU (Asst. HC)	25-9	.735	11-5	.688	NCAA 1st Round; MW Tournament
2010-11	SDSU (Asst. HC)	34-3	.919	14-2	.875	NCAA Sweet 16; MW RS, Tournament
2011-12	SDSU (HCIW)	26-8	.765	10-4	.714	NCAA 2nd Round; MW RS
2012-13	SDSU (HCIW)	23-11	.676	9-7	.563	NCAA 3rd Round
2013-14	SDSU (HCIW)	31-5	.861	16-2	.889	NCAA Sweet 16; MW RS
2014-15	SDSU (HCIW)	27-9	.750	14-4	.778	NCAA 3rd Round; MW Co-RS
2015-16	SDSU (HCIW)	28-10	.737	16-2	.889	NIT Semifinals; MW RS
2016-17	SDSU (HCIW)	19-14	.576	9-9	.500	
18 Seasons	as Asst. Coach	386-209	.648	168-114	.596	8 NCAAs, 13 Postseason Appearances
2017-18	SDSU (HC)	22-11	.667	11-7	.611	NCAA 1st Round; MW Tournament
2018-19	SDSU (HC)	21-13	.617	11-7	.611	
2019-20	SDSU (HC)	30-2	.966	17-1	.944	MW Regular Season (postseason canceled)
2020-21	SDSU (HC)	23-5	.821	14-3	.824	NCAA 1st Round, MW RS & Tournament
2021-22	SDSU (HC)	23-9	.719	13-4	.765	NCAA 1st Round
2022-23	SDSU (HC)	18-5	.783	9-2	.818	
5+ Season		137-45	.753	75-24	.758	3 NCAA, 4 MW Titles
23+ Season	s at SDSU	523-254	.673	243-138	.638	11 NCAAs, 16 Postseason Appearances
		Ove	rall	Confe	rence	
		W-L	Pct.	W-L	Pct.	Postseason
33+-Season Career Totals		756-352	.682	355-205	.634	19 NCAAs, 26 Postseason Appearances

Points

Season 16 vs. San Jose State (1/28/23) Career 16 vs. San Jose State (1/28/23)

Rebounds

Season 10 vs. Utah State (1/25/23) 10 at Air Force (1/21/23) Career 13 vs. San Jose State (2/8/21)

Assists

Season 2 vs. Nevada (1/10/23) 2 vs. Kennesaw State (12/12/22) 2 vs. UC Irvine (11/29/22) 2 vs. Ohio State (11/21/22)

2 vs. Cal State Fullerton (11/7/22) Career 4 vs. UC San Diego (12/22/21)

Field Goals

Season 7 vs. San Jose State (1/28/23) Career 7 vs. San Jose State (1/28/23)

Field Goals Attempted

Season 10 vs. San Jose State (1/28/23) Career 12 vs. Texas Southern (11/5/19)

Three-Point Field Goals

Season 1 at Air Force (1/21/23) 1 vs. Nevada (1/10/23) 1 at Wyoming (1/7/23) 1 vs. Saint Mary's (12/10/22) 1 vs. UC Irvine (11/29/22) 1 at Stanford (11/15/22)

Career 3 vs. UC Irvine (11/27/20)

Three-Point FG Attempted
Season 3 vs. Nevada (1/10/23)
3 vs. UC Irvine (11/29/22)
3 at Stanford (11/15/22)

Career 7 vs. Texas Southern (11/5/19)

Free Throws

Season 6 at Air Force (1/21/23) Career 6 at Air Force (1/21/23) 6 vs. San Jose State (2/25/22)

Free Throws Attempted

Season 7 at Air Force (1/21/23)
Career 7 at Air Force (1/21/23)

Steals

Season 3 vs. Nevada (1/10/23)
Career 3 vs. Nevada (1/10/23)
3 at Colorado State (2/4/22)
3 vs. Texas Southern (11/5/19)

Blocked Shots

Season 1, 10x; last: vs. vs. San Jose State (1/28/23)
Career 3 at Nevada (3/5/22)
3 vs. UC San Diego (12/22/21)

• • •

Minutes Played

Season 35:16 vs. Arkansas (11/23/22) Career 42:06 vs. Fresno State (3/3/22)



0 • KESHAD JOHNSON (KEY-shawd)

FORWARD ● 6-7 ● 225 ● SENIOR - 3L OAKLAND, CALIF. (SAN LEANDRO HIGH)

SDSU Record: 78-19 (.804) MW Record: 42-9 (.824) 2021-22 Mountain West Player of the Week (Jan. 3)

Duick Hits

- The prototypical Aztec wing with strength, speed and the ability to play above and finish at the
 rim.
- In the 34 career games in which he has grabbed multiple offensive boards, SDSU is 27-7.

As a Senior (2022-23 Season)

MW Rankinas: No. 12 in offensive rebounds

- Recorded his first double-digit scoring game of the season and 13th of his career, 11 points, at Stanford (11/15).
- Totaled 10 points vs. Arkansas in a season-high 35 minutes and has shot .500+ FG% in the last five games.
- Tallied 10 points vs. UC Irvine, his second consecutive game with 10 points.
- Season-high 12 points vs. SMC (12/10), where he knocked down a season-best 5 FGs.
- Scored in double figures in back-to-back games (vs. Nevada and New Mexico) for the seventh time in his career.
- Back-to-back double double (at AFA & vs. USU) for the first time in his career.

As a Junior (2021-22 Season)

- A starter in all 32 games after coming off the bench in the first 42 of his career.
- Averaged 7.2 points, 4.5 rebounds & 1.0 assists in 23.8 minutes per game.
- Reached double figure scoring 10 times after achieving the mark twice in his first two seasons.
- Recorded his first double double (10 points & 11 rebounds) vs. UNLY (1/1) and in doing so collected his first MW Player of the Week honor.
- Second double double (14 points, 10 rebounds) came gaginst New Mexico (1/31).
- Scored a career-high 16 points vs. San Jose State (1/28).

As a Sophomore (2020-21 Season)

- Appeared in 24 games, all off the bench, averaging 4.0 points and 3.6 rebounds.
- Shot 33-of-73 (45.2 percent) from the floor, including 7-of-21 (33.3 percent) from three-point range, and 22-of-40 (55.0 percent) from the line.
- Played double digit minutes in 18-of-24 contests, with a career-high 22 vs. Wyoming (1/30).
- Appeared in the last 17 games of the season, the longest streak of consecutive games played in his career to that point.
- In his first 22 career games, went 22-0, at the time the third longest streak in the nation, snapped in a loss to BYU (12/18).

As a Freshman (2019-20 Season)

- Appeared in 18 games, all off the bench, averaging 1.9 points and 1.7 rebounds.
- Made his collegiate debut against Texas Southern on Nov. 5, 2019, recording season-highs of seven
 points and 10 rebounds.
- Played at least 12 minutes in a contest three times, with a season-high 21 vs. San Diego Christian (12/18).
- Appeared in the first five games of the season, the longest streak of the year for him.
- Launched a season-high 12 shots, including seven three pointers against Texas Southern.
- Committed more than one turnover in only 1-of-18 games in which he played.
- Twice, against Texas Southern and at New Mexico, hit a season-best three field goals.

	LULI	Z J	UAIM	- וע	UAII	IL JIAI	ווכו	.,				
Opponent	GS	MP	FG	3FG	FT	O-D-R	PF	TP	Α	TO	S	В
CAL STATE FULLERTON	*	17	1-4	0-1	2-4	0-3-3	1	4	2	1	0	0
BRIGHAM YOUNG	*	7	2-3	0-0	0-0	1-1-2	2	4	0	0	0	0
at Stanford	*	24	5-8	1-3	0-1	0-2-2	0	11	0	1	1	0
vs. Ohio State	*	22	2-4	0-1	2-3	1-4-5	1	6	2	0	0	0
vs. Arizona	*	16	3-6	0-0	2-3	4-1-5	2	8	0	1	0	0
vs. Arkansas	*	35	4-6	0-1	2-3	1-6-7	5	10	1	_1_	0	_1
UC IRVINE	*	26	3-5	1-3	3-6	1-3-4	3	10	1	2	1	_1
OCCIDENTAL	*	15	3-3	0-0	0-0	4-1-5	1	6	1	1	0	1
TROY	*	14	0-3	0-2	0-0	0-2-2	0	0	0	2	0	0
vs. Saint Mary's	*	20	5-6	1-2	1-1	1-3-4	0	12	0	0	1	0
KENNESAW STATE	*	20	2-2	0-0	3-4	3-3-6	_1_	7	2	0	0	0
UC SAN DIEGO	*	20	3-9	0-2	3-4	3-2-5	2	9	0	1	1	_1
AIR FORCE	*	24	3-6	0-1	3-5	2-3-5	2	9	1	1	1	1
at UNLV	*	12	0-2	0-1	0-0	0-1-1	3	0	0	4	0	0
at Wyoming	*	17	3-8	1-2	0-0	0-2-2	2	7	0	0	0	0
NEVADA	*	26	4-8	1-3	2-2	0-3-3	1	11	2	0	3	_1
NEW MEXICO	*	28	5-6	0-0	0-4	1-6-7	2	10	1	0	2	0
at Colorado State	*	16	2-4	0-0	1-1	4-3-7	0	5	0	0	0	1
at Air Force	*	28	3-5	1-2	6-7	4-6-10	2	13	0	0	0	_1
UTAH STATE	*	29	4-9	0-1	3-3	6-4-10	0	11	1	1	0	_1
SAN JOSE STATE	*	26	7-10	0-1	2-5	2-6-8	0	16	0	1	0	_1
at Nevada	*	20	1-1	0-0	2-2	0-4-4	2	4	0	0	0	0
BOISE STATE	*	23	5-5	0-0	0-1	2-3-5	1	10	0	1	0	0
at Utah State												
UNLV												
at Fresno State												
COLORADO STATE												
at New Mexico												
at Boise State												
WYOMING												_

2022-23 GAME-RY-GAME STATISTICS

MISCELLANEOUS STATS/SAN DIEGO STATE RECORD								
2022-2	23 Season		Career					
Category	Games	SDSU W/L	Games	SDSU W/L				
Double-Figure Scoring	10	7-3	22	19-3				
15-Point Games	1	1-0	2	2-0				
Double-Figure Rebounding	2	2-0	6	6-0				
Dobuble Doubles	2	2-0	4	4-0				
Led SDSU in Scoring	2	2-0	3	3-0				
Led SDSU in Rebounding	7	5-2	17	13-4				
Led SDSU in Assists	0	0-0	2	2-0				
Multiple Steals	2	1-1	10	8-2				
One Turnover or Less	19	14-5	79	63-16				

Consecutive Games	Current	Long
Consecutive Games Played	72	72*
Scoring A Point	9	21
Scoring in Double Digits	1	3
One Turnover or Less	9	27

<u>Trending</u>

- Recorded back-to-back double doubles (at Air Force & vs. Utah State), the only Aztec on the roster to have accomplished it in consecutive games.
- Shot 50.0 percent or better from the floor in 13 of the final 14 regular season games of the 2021-22 season and in 32 of his last 42 overall and SDSU is 31-11 in that time frame.
- Finished with double figure points in six of the last eight games (10.0 ppg., 31-of-48 FGs 64.6 percent).
- Has one or fewer turnovers in 80 career games and in those games San Diego State has a 64-16 record.
- In his career, when he grabs at least 4 rebounds in a game the Aztecs are 38-10.
- His 72 consecutive games played for SDSU rank No. 2 on the team among active players (No. 1 Nathan Mensah, 83 games).
- As starter in the last 55 games (41-14) after coming off the bench in his first 42 as an Aztec.
- In Mountain West road contests in the last two seasons is averaging 8.6 points on 56.1 percent shooting (87-of-155) from the floor, is grabbing 5.3 boards and SDSU is 21-6.
- In MW home games this year, is shooting 63.6 percent (28-of-44 FG) and averaging 11.2 points, 6.3 rebounds and 0.8 assists.

JOHNSON CAREER STATISTICS

Year	G-GS	MinAvg.	FG-FGA	Pct.	3P-3PA	Pct.	FT-FTA	Pct.	OR	DR	Reb	Avg.	PF-D	AT	TO	BS	ST	Pts	Avg.
19-20	18-0	107-5.9	12-34	.353	4-18	.222	6-16	.375	12	18	30	1.7	12-0	4	8	1	5	34	1.9
20-21	24-0	321-13.4	33-73	.452	7-21	.333	22-40	.550	25	61	86	3.6	26-1	16	12	13	6	95	4.0
21-22	32-32	762-23.8	88-159	.553	6-33	.182	47-73	.644	43	101	144	4.5	39-0	32	37	20	21	229	7.2
22-23	23-23	489-21.3	70-123	.569	6-26	.231	37-59	.627	40	72	112	4.9	33-1	14	18	9	10	183	8.0
TOTAL	97-55	1.679-17.3	203-389	.522	23-98	.235	112-188	.596	120	252	372	3.8	110-2	66	75	43	42	541	5.6

25 vs. Utah State (1/25/23) Season Career 25 vs. Utah State (1/25/23)

Rebounds

5 vs. Ohio State (11/21/22) Season 7 at UNLV (1/1/22)

Assists

3 at Wyoming (1/7/23) Season Career 5 vs. San Jose State (2/8/21) 5 at Air Force (1/22/21)

Field Goals

7 vs. Utah State (1/25/23) 7 vs. Occidental (12/2/22) 7 vs. Iltah State (1/25/23) Career 7 vs. Occidental (12/2/22)

Field Goals Attempted

11 vs. Occidental (12/2/22) 11 vs. Occidental (12/2/22)

Three-Point Field Goals

7 vs. Utah State (1/25/23) Season 7 vs. Utah State (1/25/23) Career

Three-Point FG Attempted

9 vs. Utah State (1/25/23) Season 9 vs. Occidental (12/2/22) Caree 9 vs. Iltah State (1/25/23) 9 vs. Occidental (12/2/22)

Free Throws

4 vs. Utah State (1/25/23) Season 6 vs. Pepperdine (12/6/20) Career

Free Throws Attempted

4 vs. Utah State (1/25/23) 4 at UNLV (12/31/22) 8 - 2x; last: vs. Colorado St. (3/11/22) Career

Steals

Season 2 vs. Troy (12/5/22) Career 3 vs. Jackson State (11/27/18)

Blocked Shots

Season Career

1 at New Mexico (2/5/19)

Minutes Played

28:52 at Wyoming (1/7/23) Season 38:06 at UNLV (1/1/22)

IN THE SDSU RECORD BOOK

CAREER

Conference Victories

No. 1 - 59 (also the MW record)

Victories

No. 2 - 106 (SDSU record is 109/MW is 112)

3-Point Field Goal Percentage

No. 4 - .4058 Games

No. 4 - 138 (SDSU record is 144)

3-Point Field Goals

No. 10 - 138

3-Point Field Goal Attempts

No. 14 - 340

SINGLE SEASON

3-Point Field Goal Percentage

No. 19 - .4042 (2021-22)



ADAM SEIKO

GUARD • 6-3 • 210 • SENIOR - 4L BOSTON, MASS. (SIERRA CANYON HIGH (CALIF.))

SDSU Record: 106-32 (.768) MW Record: 59-17 (.776)

Quick Hits

- Utilizing the extra year of eligibility offered by the NCAA due to the COVID-19 pandemic.
- His calling card is "3 and D"... 3-pointers and defense.
- Made 10 consecutive 3-pointers over the course of three games (from Cal State Fullerton (12/22/21) to UC San Diego (12/28/21). Was the only player to reach double-digit consecutive made 3-pointers in 2021-22 and the first to do it since Kyle Guy (Virginia) made 11 in a row in the 2018-19 season.
- 138-of-175 career buckets (78.9 percent) have been from distance and 340-of-416 shots (81.7) percent) have come from beyond the three-point line & is one of 10 active players in Division I to have made at least 78.9 percent of his buckets from the bonus distance (minimum 138 3-pointers).
- Competed for the Ugandan National Team in AfroBasket 2021 & in 5 games, averaged 13.0 points (.488 FG%, .469 3FG% & 1.000 FT%), 3.4 rebounds, 2.5 assists & 1.2 steals.
- His 4-of-4 shooting from beyond the arc vs. Saint Mary's (12/17/21) marks the ninth time in the Dutcher/Fisher era that an SDSU player has been perfect from three-point range, minimum four attemnts in a name
- Has been part of more wins (58) in MW games than any player in conference history.

As a Senior in 2022-23

MW Rankings: No. 7 in 3-point field goals

- Totaled a then season-best 8 points, including his first game of the year with multiple triples, at
- Equaled a then career-high with 14 points vs. Ohio State (11/21).
- Shot 66.7 percent (6-of-9) from the floor, 40.0 percent (2-of-5) from distance, w/ 8 rebs at 2022 Maui Invitational.
- Scored a career-high 20 points and shot 66.7 percent (6-of-9) from bonus distance in just 18 minutes of action vs. Occidental (12/2).
- Reached double figures for the third time in the season w/ 13 vs. New Mexico (1/14).
- Started the Utah State game (1/25) 7-of-7 from the bonus distance and finished w/ a career-high 25 points.

As a Senior in 2021-22

- Made seven starts in 29 total appearances, playing a career-high 23.5 minutes per game.
- Reached double-digit scoring six times and the Aztecs were 6-0 in those games, tripling his career total of double digit games (from 3 to 9).
- One of two players in the Mountain West to have at least 76 percent of his total field goals coming from beyond the arc (minimum: 50 field goals).

As a Junior in 2020-21

- Appeared in 27 games and earned the first start of his career vs. Colorado State (1/2).
- Set career-highs with 14 pts and five assists at Air Force (1/22).

As a Sophomore in 2019-20

- Appeared in 29 games off the bench, including a career-high 23 straight from Nov. 22-to-Feb. 22.
- A team high 71.4 percent of his field goals were from the bonus distance (20-of-28).

As a Redshirt Freshman in 2018-19

- Made his collegiate debut vs. Arkansas-Pine Bluff on Nov. 6, 2018, scoring two points in 11 minutes.
- Scored 13 points off the bench in the 3 games (most points off the bench for SDSU) at the Maui Jim Maui Invitational (MJMI), including going 3-for-5 (.600) from three-point range.

Trending

- Has 35 career games with multiple 3-pointers & the Aztecs are 29-6 in those games and have won 22 of the last 25.
- For his career, he averages 0.6 turnovers per game & has a 1.30:1 assist-to-turnover ratio.
- San Diego State is 62-15 (.805) in games in which Seiko has at least one 3-pointer and is 57-13 (.814) when he shoots at least 40.0 percent from the field.
- One of four Aztecs, since 1999-00, to record multiple seasons of shooting at least 41.0 percent from both the field and beyond the 3-point line with a minimum of 25 3-point attempts.
- One of six players in program history to earn 100-career victories (106) and can set the program record if SDSU wins four more games by the end of the season.
- Has at least one 3-pointer in 17-of-21 appearances this season and multiple threes in 10 of those 17 games, including a career-high 7 vs. Utah State (1/25).
- Seven 3-ptrs vs. Utah State (1/25) matches the program record for makes for a player coming off the bench.

SEIKO CAREER STATISTICS

Year	G-GS	MinAvg.	FG-FGA	Pct.	3P-3PA	Pct.	FT-FTA	Pct.	OR	DR	Reb	Avg.	PF-D	AT	TO	BS	ST	Pts	Avg.
18-19	32-0	389-12.2	17-40	.425	14-33	.424	21-28	.750	3	28	31	1.0	27-0	20	19	1	9	69	2.2
19-20	29-0	359-12.4	28-65	.431	20-54	.370	7-9	.778	4	26	30	1.0	27-0	16	10	0	10	83	2.9
20-21	27-7	542-20.1	34-98	.347	27-82	.329	18-23	.783	6	48	54	2.0	39-0	37	19	0	15	113	4.2
21-22	29-7	681-23.5	50-121	.413	38-94	.404	15-22	.682	7	50	57	2.0	29-0	27	24	0	15	153	5.3
22-23	21-0	434-20.7	46-92	.500	39-77	.506	19-24	.792	7	27	34	1.6	21-0	14	16	0	9	150	7.1
TOTAL	138-14	2,405-17.4	175-416	.421	138-340	.406	80-106	.755	27	179	206	1.5	143-0	114	88	1	58	568	4.1

	2022	2-23	GAM	E-BY-	GAM	E STAT	ISTI	CS				
Opponent	GS	MP	FG	3FG	FT	O-D-R	PF	TP	Α	TO	S	В
CAL STATE FULLERTON		16	1-1	1-1	3-3	0-1-1	2	6	1	0	0	0
BRIGHAM YOUNG		16	0-1	0-1	0-0	1-1-2	3	0	1	0	0	0
at Stanford		22	2-3	2-3	2-2	1-2-3	1	8	1	1	0	0
vs. Ohio State		22	5-6	2-3	2-2	0-5-5	1	14	0	1	0	0
vs. Arizona		21	1-2	0-1	0-0	0-1-1	0	2	0	0	1	0
vs. Arkansas		16	0-1	0-1	2-2	0-2-2	_1_	2	1	3	1	0
UC IRVINE		17	2-4	1-3	1-2	0-0-0	0	6	1	0	1	0
OCCIDENTAL		18	7-11	6-9	0-0	1-0-1	0	20	1	0	0	0
TROY		19	1-6	1-5	0-0	1-1-2	0	3	0	0	2	0
vs. Saint Mary's		16	0-2	0-2	0-1	0-1-1	2	0	0	_1_	0	0
KENNESAW STATE		INJ										_
UC SAN DIEGO		17	2-6	2-5	0-0	0-2-2	1	6	0	0	0	0
AIR FORCE		25	3-7	3-5	0-0	1-3-4	1	9	0	1	1	0
at UNLV		20	1-2	1-2	1-4	0-0-0	0	4	0	0	0	0
at Wyoming		29	2-3	2-3	0-0	0-2-2	3	6	3	2	1	0
NEVADA		20	1-1	1-1	2-2	0-1-1	0	5	1	2	0	0
NEW MEXICO		21	4-6	3-5	2-2	1-2-3	1	13	1	1	1	0
at Colorado State		23	1-4	1-3	0-0	0-0-0	3	3	0	0	0	0
at Air Force		DNT										
UTAH STATE		27	7-10	7-9	4-4	1-2-3	_1_	25	1	2	0	0
SAN JOSE STATE		25	1-5	1-4	0-0	0-0-0	0	3	0	0	0	0
at Nevada		25	2-4	2-4	0-0	0-1-1	2	6	1	1	1	0
BOISE STATE		19	3-7	3-7	0-0	0-0-0	0	9	1	1	0	0
at Utah State												
UNLV												_
at Fresno State												_
COLORADO STATE												_
at New Mexico												
at Boise State												
WYOMING												_

NISCELLANEOUS S	IATS/SAN	DIEGO STATE R	ECORD	
2022-2	3 Season		Career	
	Games	SDSU W/L	Games	
uhle-Figure Scoring	4	3-1	13	

DOODIE-LIGOLE SCOLLING	4	J-1	13	11-2
15-Point Games	2	2-0	2	2-0
Led SDSU in Scoring	2	2-0	3	3-0
Led SDSU in Rebounding	1	1-0	2	2-0
Led SDSU in Assists	1	1-0	4	3-1
Multiple Steals	1	1-0	10	9-1
Multiple 3-Pointers	10	8-2	35	27-6
One Turnover or Less	17	13-4	117	91-26

SDSU W/L

Consecutive Games	Current	Long
Consecutive Games Played	4	36
Scoring A Point	11	26
One Turnover or Less	3	22
At Least One Three-Pointer	11	11*

Points

Season 19 vs. Kennesaw State (12/12/22)
Career 20 at Wright State (3/3/22)*
20 vs. Cleveland State (2/26/22)*
20 at Northern Kentucky (2/4/22)*

Rebounds

Season 6 vs. UC San Diego (12/20/22)
Career 12 at West Virginia (11/9/21)*
12 at Milwaukee (2/20/21)*
12 vs. Cleveland State (2/5/21)*

<u>Assists</u>

| Season | 2 at Air Force (1/21/23) | 2 vs. Brigham Young (11/11/22) | 2 vs. Cal State Fullerton (11/7/22) | Career | 4 at Robert Morris (2/11/22)* | 4 vs. Michigan Dearborn (1/24/22)*

4 vs. Ohio Christian (1/7/22)* 4 vs. Cleveland State (3/9/21)* 4 vs. Northern Kentucky (3/8/21)*

Field Goals

Season 8 vs. Kennesaw State (12/12/22) Career 8 vs. Kennesaw State (12/12/22)

Field Goals Attempted

Season 13 vs. Kennesaw State (12/12/22)
Career 14 vs. Purdue Fort Wayne (2/24/22)*
14 at Northern Kentucky (2/4/22)*

Three-Point Field Goals

Season 4 vs. Occidental (12/2/22)
Career 5 vs. Wright State (2/18/22)*

Three-Point FG Attempted

Season 9 vs. Occidental (12/2/22) Career 10 vs. IUPUI (3/1/22)*

Free Throws

Season 7 at Air Force (1/21/23) 7 vs. Brigham Young (11/11/22) Career 11 at Robert Morris (2/13/21)*

Free Throws Attempted

Season 8 vs. Brigham Young (11/11/22) Career 15 at Robert Morris (2/13/21)*

Steals

Season 3 at Colorado State (1/18/23)
3 vs. Brigham Young (11/11/22)
Career 4 vs. IUPUI (3/1/22)*
4 vs. Purdue Fort Wayne (2/24/22)*
4 vs. Northern Kentucky (2/20/22)*

4 vs. Michigan Dearborn (1/24/22)*

4 vs. Michigan Dearborn (1/24/22)*

4 vs. Youngstown State (3/2/21)*
4 at Robert Morris (2/13/21)*
4 vs. Detroit (2/23/21)*

Blocked Shots

Season 2 vs. UC San Diego (12/20/22) Career 2 vs. UC San Diego (12/20/22) 2 vs. Cleveland State (3/9/21)* 2 at Milwaukee (2/20/21)* 2 vs. Youngstown State (1/16/21)*

2 vs. Wright State (1/2/21)*

. 51 1

 Minutes
 Played

 Season
 29:45 at Colorado State (1/18/23)

 Career
 48 at Milwaukee (2/20/21)*

* - at Oakland



3 • MICAH PARRISH (MIKE-uh

Opponent CAL STATE FULLERTON

BRIGHAM YOUNG

GUARD/FORWARD ● 6-6 ● 200 ● JUNIOR - TR ROCHESTER, MICH. (RIVER ROUGE HIGH/OAKLAND UNIVERSITY)

SDSU Record: 18-5 (.783) MW Record: 9-2 (.818) 2021-22
Horizon League All-Defensive Team
2020-21

Horizon League All-Freshman Team, Three-Time Horizon League Freshman of the Week

2022-23 GAME-BY-GAME STATISTICS

0-3 0-2 7-8

18 3-7 2-5 1-1

FG 3FG FT O-D-R PF TP

0-2-2

1-3 1-1 2-2 0-0-0 0

Quick Hits

- First name pronounced MIKE-uh.
- A wing who can score from all three levels, plays Aztec-level defense and is an accomplished rebounder.
- A starter in his last 57 appearances at Oakland.

As a Junior (2022-23 Season)

- Debuted as an Aztec vs. Cal State Fullerton (11/7) and finished with 5 points, two assists and a steal in just shy of 21 minutes.
- Scored 9 points at Stanford (11/15), where he knocked down multiple threes for the first time as an Aztec, and for the 19th time in his collegiate career.
- Has a sthen eason-best 15 pts. vs. Ohio State (11/21) on 6-of-8 FG (75.0 percent), the eighth time he has shot at least 75 percent with a minimum of four FGA & the first as an Aztec.
- Hit the game-winner against UC Irvine (11/29) when he drained a 3-pointer from the corner with 2 seconds left, putting the Aztecs up 71-69 to seal the win.
- In his first start as an Aztec, reached double figure scoring, 14 pts vs. Occidental (12/2), for the third time in the last five games.
- Set season-best in points (19), field goals (8) and matched a season-high with 13 field goal attempts (13) vs. Kennesaw State (12/12).
- Is the second Azter (also: Winston Shepard) since at least 1999-00 to go scorless from the floor, but be successful on at least 7 free throws with out a miss (at Air Force, 1/21).

As a Sophomore at Oakland (2021-22 Season)

<u>Horizon League Rankings:</u> No. 6 in steals per game, No. 7 in free-throw percentage, No. 8 in steals, No. 8 in minutes per game, No. 9 in free throws, No. 15 in minutes

NCAA Rankings: No. 105 in steals per game, No. 115 in steals, No. 122 in minutes per game, No. 154 in free-throw percentage, No. 285 in free throws, No. 314 in minutes

- A starter in each of his 30 appearances.
- Reached double figure scoring in 19 games, including three times reaching a career high 20 points at Northern Kentucky (2/4), Cleveland State (2/26) and at Wright State (3/3).
- Recorded two double doubles 10 points and 12 rebounds at West Virginia (11/9) and 15 points and 11 rebounds at Bowling Green (12/7).
- Shot at least 40.0 percent in 17 contests and 50.0 percent or better in 12 games.
- His 179 rebounds were the second most on the squad.
- Totaled double digit rebounds in three contests: matching his career-high with 12 at West Virginia (11/9) and 11 each at Bowling Green (12/7) and at Wright State (2/5).
- Grabbed at least five boards in 20 games and the Golden Grizzlies were 14-6 in those contests.
- No. 3 among Golden Grizzlies in steals (51) and assists (43).
- Among 13 games with multiple assists, Oakland was 11-2 in those contests.
- His 1.15:1 steal to turnover ratio, would have ranked No. 2 on the 2021-22 Aztecs.
- Would have been the fourth player in the MW in 2021-22 to have scored 363 points, dished out 43 assists, and totaled 51 steals. Add in his 179 rebounds and he is one of two and the only one who will compete in the Mountain West in 2022-23.
- In games in which he had multiple steals, Oakland was 12-5, and he averaged 2.6 thefts per outing.

vs. Ohio State	23	6-8	3-5	0-1	0-5-5	1	15	1	0	0	_0
vs. Arizona	25	4-7	2-5	0-0	0-4-4	2	10	0	2	1	0
vs. Arkansas	28	0-4	0-4	2-2	0-1-1	2	2	1	2	1	0
UC IRVINE	21	3-7	2-3	1-2	2-3-5	1	9	0	2	1	0
OCCIDENTAL *	25	5-11	4-9	0-1	0-2-2	0	14	0	2	1	0
TROY	14	0-4	0-2	0-0	0-2-2	1	0	0	2	1	0
vs. Saint Mary's	18	1-4	1-2	1-2	0-1-1	1	4	0	1	0	0
KENNESAW STATE	26	8-13	3-7	0-1	0-2-2	4	19	0	0	2	0
UC SAN DIEGO	21	2-6	1-3	0-0	2-4-6	2	5	0	1	1	2
AIR FORCE	12	1-3	1-3	3-3	0-1-1	2	6	0	2	0	0
at UNLV	18	2-5	0-2	0-0	2-3-5	1	4	1	2	2	_1
at Wyoming	24	2-4	1-3	0-0	0-4-4	4	5	1	2	1	_1
NEVÁDA	15	1-6	0-2	1-2	1-3-4	2	3	1	2	0	_1
NEW MEXICO	20	3-8	0-4	3-4	2-2-4	1	9	0	1	0	0
at Colorado State	30	5-5	3-3	2-3	3-2-5	2	15	0	2	3	0
at Air Force	24	0-4	0-1	7-7	0-2-2	3	7	2	0	0	0
UTAH STATE	21	2-6	2-4	3-4	1-1-2	0	9	1	0	1	0
SAN JOSE STATE	20	1-2	0-0	0-0	1-2-4	2	2	1	1	1	0
at Nevada	24	1-4	1-3	3-4	1-2-3	4	6	0	0	0	0
BOISE STATE	23	2-4	0-1	0-0	1-4-5	3	4	0	1	0	0
at Utah State											
UNLV											
at Fresno State											_
COLORADO STATE											_
at New Mexico											_

MISCELLANEOUS STATS/SAN DIEGO STATE & OAKLAND RECORD

2022-	23 Season		Career	
Category	Games	W/L	Games	SDSU/OAK W/L
Double-Figure Scoring	5	4-1	38	21-17
15-Point Games	3	3-0	19	10-9
10-Rebound Games	0	0-0	5	0-5
Double Doubles	0	0-0	4	0-4
Led TEAM in Scoring	1	1-0	5	4-1
Led TEAM in Rebounding	1	1-0	13	3-10
Led TEAM in Assists	1	1-0	4	3-1
Multiple Three-Pointers	8	7-1	26	16-10
One Turnover or Less	12	9-3	45	24-21

Consecutive Games	Current	Long
Consecutive Games Played	42	42*
Scoring A Point	14	58
One Turnover or Less	7	7*

^{* -} Denotes an active streat

As a Freshman at Oakland (2020-21 Season)

Horizon League Rankings: No. 1 in steals, No. 3 in steals per game, No. 9 in minutes, No. 10 in offensive rebounds, No. 11 in rebounds, No. 14 in double doubles NCAA Rankings: No. 34 in steals, No. 82 in steals per game, No. 137 in offensive rebounds, No. 186 in rebounds, No. 212 in minutes, No. 333 in double doubles

- Made his college debut at Xavier (11/25) grabbing eight rebounds, dishing out an assist and having three steals with two points.
- Among 29 appearances, earned a starting assignment in each of the last 27 games.
- Shot over 40.0 percent in 21 games, over 50.0 percent in 19, over 60.0 percent in 15 and 70.0 percent or higher in nine.

Trending

- In his last six games, is averaging 7.2 pts on .440 shooting (11-of-25), with more than half his field goals coming from the bonus distance (6-of-11) and is 15-of-18 (.833) from the line.
- In eight games as an Aztec, in which he's hit multiple 3-pointers, the team is 7-1 and he is averaging 12.5 points & shooting 51.2 percent (21-of-41) from beyond the arc..
- In six true road games this year, is averaging 7.7 pts on 44.8 percent shooting (13-of-29), including 41.2 percent from the bonus distance (7-of-17).
- In 10 games this season in which he has grabbed at least four rebounds, the Aztecs are 8-2.
- In 13 home games this season, is averaging 7.1 points, 3.0 rebounds and 0.5 assists & 48.3 percent of his buckets (14-of-29) are from the bonus distance.

<u>Par</u>	<u>rish C</u>	<u>AREER STA</u>	<u>ATISTICS</u>														* - at	0akland	
Year	G-GS	MinAvg.	FG-FGA	Pct.	3P-3PA	Pct.	FT-FTA	Pct.	OR	DR	Reb	Avg.	PF-D	AT	TO	BS	ST	Pts	Avg.
20-21*	29-27	842-29.0	93-169	.550	15-43	.349	53-75	.707	69	98	167	5.8	79-3	33	32	15	50	254	8.8
21-22*	30-30	1030-34.3	114-259	.440	47-133	.353	88-110	.800	50	129	179	6.0	74-3	43	56	7	51	363	12.1
22-23	23-1	494-21.5	53-128	.414	27-74	.365	36-47	.766	16	55	71	3.1	42-0	13	27	5	20	169	7.3
TOTAL	82-58	2,359-28.8	260-556	.468	89-250	.356	177-232	.763	135	282	417	5.1	195-6	89	115	27	121	786	9.6

Points

Season 3 vs. Occidental (12/2/22) Career 3 vs. Occidental (12/2/22)

Rebounds

Season 2 vs. Occidental (12/2/22) Career 2 vs. Occidental (12/2/22)

Assists

Season 2 vs. Kennesaw State (12/12/22)
Career 2 vs. Kennesaw State (12/12/22)

Field Goals

| Season | 1 vs. Occidental (12/2/22) | Career | 1 vs. Occidental (12/2/22)

1 vs. New Mexico (1/31/22) 1 vs. UNLV (1/24/22)

1 vs. San Jose State (2/8/21) 1 vs. Wyoming (1/28/21) 1 vs. Texas Southern (11/5/19)

Field Goals Attempted

Season 4 vs. Occidental (12/2/22)
Career 4 vs. Occidental (12/2/22)

Three-Point Field Goals

Season 1 vs. Occidental (12/2/22) Career 1 vs. Occidental (12/2/22)

Three-Point FG Attempted

Season 2 vs. Occidental (12/2/22) Career 2 vs. Occidental (12/2/22)

Free Throws

Season

Career 1 vs. Cal Poly (12/28/19)

Free Throws Attempted

Season

areer 2 vs. Cal Poly (12/28/19)

Steals

Season Career

1 vs. Occidental (12/2/22) 1 vs. Occidental (12/2/22)

1 vs. UNLV (1/24/22)

1 vs. San Jose State (2/8/21)

1 vs. Wyoming (1/30/21) 1 at Air Force (1/22/21)

1 vs. Texas Southern (11/5/19)

Blocked Shots

Career

Minutes Played

Season 11:13 vs. Occidental (12/2/22) Career 11:13 vs. Occidental (12/2/22)



4 • JARED BARNETT

GUARD ◆ 6-1 ◆ 155 ◆ SENIOR - SQ PLAYA VISTA, CALIF. (WESTCHESTER HIGH)

SDSU Record: 30-1 (.968) MW Record: 16-0 (1.000)

2020-21
Mountain West Scholar-Athlete, Academic All-Mountain West

Quick Hits

A non-scholarship player who has appeared in 31 games in his three seasons as an Aztec.

As A Senior (2022-23 Season)

- Had a rebound and an assist, both matching a career-high, vs. Cal State Fullerton (11/7).
- Sank a 3-pointer and grabbed two rebounds in a career-high 11 minutes vs. Occidental (12/2).
- Dished out a career-high two assists vs. Kennesaw State (12/12).

As A Junior (2021-22 Season)

- Made eight appearances all off the bench, with his season debut coming vs. Georgetown (11/25).
- Saw a career-high 18 minutes of action, including a season-high 3:13 vs. New Mexico (1/31).
- Scored buckets against UNLV (1/24) and New Mexico (1/31) matching a career high.
- Snatched his first offensive board vs. UNLV (1/24) and had a defensive rebound vs. Colorado State (1/8).
- Lone assists came vs. New Mexico (1/31) and had a steal vs. UNLV (1/34).

As A Sophomore (2020-21 Season)

- Made his season debut vs. UC Irvine (11/27) and grabbed his first collegiate rebound.
- In a season-high 3:44 of action vs. St. Katherine (12/2) picked up his first assist and attempted his first shot of the season.
- Grabbed his first steal of the year at Air Force (1/22).
- Sank his first bucket of the season vs. Wyoming (1/28).
- Had an assist & a steal vs. Wyoming (1/30).
- Scored his second bucket of the year vs. San Jose State (2/8) and added a steal and rebound in the game.
- Totaled one assist vs. Syracuse in the NCAA Tournament (3/19).

As A Freshman (2019-20 Season)

- Made his collegiate debut vs. Texas Southern (11/5).
- Averaged 0.3 points, 0.2 assists, 0.1 steals in 1.6 minutes per game.
- Went 1-of-6 from the floor (16.7 percent) and 1-of-2 from the free throw line (50.0 percent).
- Bucket came vs. Texas Southern where he also picked up his steal.
- Free throw was hit against Cal Poly (12/28), where he also recorded his first collegiate assist.
- Second assist came versus New Mexico (2/11).
- Saw a season-high four minutes of floor time against San Diego Christian (12/18).
- Appeared in a season-high three consecutive games, from 12/18 (vs. San Diego Christian) to 12/28 (vs. Cal Poly).

High School

- A 2019 graduate of Westchester High School in Los Angeles, Calif.
- Earned second-team All-Western League honors as a senior after averaging 13.0 points, 6.0 assists and 3.0 rebounds per game.
- Helped guide the Comets to a 24-5 record and a berth in the Los Angeles City Section finals in 2018-19.
- Was named to the academic honor roll in each of his four years.
- Also competed in track and field

	2022-23	GAM	E-BY-	GAN	NE STAT	ISTI	CS				
Opponent	GS MP	FG	3FG	FT	O-D-R	PF	TP	Α	TO	s	В
CAL STATE FULLERTON	4	0-0	0-0	0-0	0-1-1	0	0	1	2	0	0
BRIGHAM YOUNG	DNP										
at Stanford	DNP										_
vs. Ohio State	DNP										_
vs. Arizona	DNP										
vs. Arkansas	DNP										
UC IRVINE	DNP										_
OCCIDENTAL	11	1-4	1-2	0-0	1-1-2	1	3	0	1	1	0
TROY	DNP										_
vs. Saint Mary's	DNP										
KENNESAW STATE	5	0-1	0-0	0-0	0-0-0	1	0	2	1	0	0
UC SAN DIEGO	DNP										_
AIR FORCE	DNP										_
at UNLV	INJ										_
at Wyoming	INJ										
NEVADA	INJ										
NEW MEXICO	INJ										_
at Colorado State	DNP										_
at Air Force	DNP										_
UTAH STATE	DNP										
SAN JOSE STATE	1	0-0	0-0	0-0	0-0-0	0	0	0	0	0	0
at Nevada	DNP										_
BOISE STATE	1	0-0	0-0	0-0	0-0-0	0	0	0	0	0	0
at Utah State											_
UNLV											
at Fresno State											_
COLORADO STATE											_
at New Mexico											_
at Boise State											_
WYOMING											

MISCELLANEOUS S	TATS/SAN	DIEGO STATE R	RECORD	
2022-	23 Season		Career	
Category	Games	SDSU W/L	Games	SDSU W/L
Double-Figure Scoring	0	0-0	0	0-0
15-Point Games	0	0-0	0	0-0
Led SDSU in Scoring	0	0-0	0	0-0
Led SDSU in Rebounding	0	0-0	0	0-0
Led SDSU in Assists	0	0-0	0	0-0
Multiple Three-Pointers	0	0-0	0	0-0
O T I	- 4	4.0	20	20.1

Consecutive Games	Current	Long
Consecutive Games Played	1	
Without Fouling Out	31	31
Scoring A Point	-	7
At Least One Three-Pointer	-	1
One Turnover or Less	4	27

^{* -} Denotes an active streak

RARNETT	CAREER	STATISTICS
PARMEII	CANCEN	JIAHJIKJ

DANI	ILII V	ANLLN JIF	41131163																
Year	G-GS	MinAvg.	FG-FGA	Pct.	3P-3PA	Pct.	FT-FTA	Pct.	OR	DR	Reb	Avg.	PF-D	AT	TO	BS	ST	Pts	Avg.
19-20	10-0	16-1.6	1-6	.167	0-1	.000	1-2	.500	0	0	0	0.0	5-0	2	2	0	1	3	0.3
20-21	8-0	17-2.1	2-3	.667	0-0	.000	0-0	.000	0	2	2	0.3	1-0	4	3	0	3	4	0.5
21-22	8-0	18-2.3	2-4	.500	0-0	.000	0-0	.000	1	1	2	0.3	0-0	1	1	0	1	4	0.5
22-23	5-0	22-4.4	1-5	.200	1-2	.500	0-0	.000	1	2	3	0.6	2-0	3	4	0	1	3	0.6
TOTAL	31-0	73-2 A	6-18	222	1-3	333	1-2	500	2	5	7	0.2	8-0	10	10	0	6	14	0.5

23 at Wyoming (1/7/23) Season Career 23 at Wyoming (1/7/23)

Rebounds

4 vs. Occidental (12/2/22) 4 vs. UC Irvine (11/29/22) Career 6 vs. Creighton (3/17/22)

6 vs. New Mexico (1/31/22) 6 vs. Colorado State (1/8/22)

Assists

6 at Stanford (11/15/22) 6 vs. Cal State Fullerton (11/7/22) 6 at Stanford (11/15/22) Career

6 vs. Cal State Fullerton (11/7/22) 6 vs. Wyoming (1/28/21)

Field Goals

8 at Wyoming (1/7/23) 8 at Wyoming (1/7/23) Career

Field Goals Attempted

15 at Wyoming (1/7/23) Senson 1 15 at Wyoming (1/7/23)

Three-Point Field Goals

5 at Wyoming (1/7/23) Season Career 5 at Wyoming (1/7/23)

Three-Point FG Attempted

11 at Wyoming (1/7/23) 11 at Wyoming (1/7/23)

Free Throws

5 vs. Saint Mary's (12/10/22) Season Career 5 vs. Saint Mary's (12/10/22) 5 vs. UC Riverside (11/9/21) 5 vs. Nevada (3/12/21)

Free Throws Attempted

8 vs. Saint Mary's (12/10/22) Season 8 vs. Saint Mary's (12/10/22) Career

Steals

Season

6 vs. Brigham Young (11/11/22) Season Career 6 vs. Brigham Young (11/11/22)

1 vs. UC Irvine (11/29/22) 1 at Stanford (11/15/22) 1 vs. UC Irvine (11/29/22) 1 at Stanford (11/15/22) 1 at Utah State (1/26/22) 1 vs. Boise State (1/22/22)

1 vs. Colorado State (1/8/22) 1 vs. Long Beach State (11/30/21) 1 vs. Pepperdine (12/6/20)

Minutes Played 33:51 at Colorado State (1/18/23) Censon 35:16 at San Jose State (2/9/22)

LAMONT BUTLER

GUARD • 6-2 • 195 • JUNIOR - 2L MORENO VALLEY, CALIF. (RIVERSIDE POLY HIGH)

SDSU Record: 60-18 (.769) MW Record: 35-9 (.795)

2021-22

Mountain West All-Defensive Team Paycom Wooden Legacy All-Tournament Team

2020-21

Mountain West Scholar-Athlete, Academic All-Mountain West

Quick Hits

- A physical guard who can score from all three levels and is an elite defender.
- Was the only Aztec true freshman (2020-21) to start back-to-back games since Nathan Mensah on March 15 & 16, 2019 and is just the third freshman in the last five seasons to start a game for SDSU (Matt Mitchell & Nathan Mensah).
- Is the 25th Aztec since the start of the 1999-00 season to finish a game with a 6:1 assists-to-turnover ratio (vs. Cal State Fullerton - 11/7/22) and if you include his 4 steals, he is one of two SDSU players, and the first since Deandre Moore vs. Wyoming on 3/1/01.
- Since the start of the Dutcher/Fisher era (1999-00) is just the second Aztec to have four steals & a 6:1 assist-to-turnover ratio in a game (also Deandre Moore vs. Wyoming on March 1, 2001). He did it in the season opener vs. Cal State Fullerton (11/7).

As a Junior (2022-23 Season)

MW Rankings: No. 6 in steals, No. 9 in assists-to-turnover ratio, No. 14 in assists

- Scored 11 pts vs. Cal State Fullerton (11/7) with three boards and a game-high 6 assists & 1 turnover and four steals. Since the start of the Dutcher/Fisher era (1999-00) he is just the second Aztec to have four steals and a 6:1 assist-to-turnover ratio in a game (also Deandre Moore vs. Wyoming on March 1, 2001).
- Back-to-back double digit scoring games for the first time this season, at Stanford (11/15) & vs. Ohio State (11/21), incl. a season-best 15 pts. vs. Ohio State, where he matched a career-high
- Set a career-high with 23 points at Wyoming (1/7) with a career-best five 3-pointers and overall eight made field goals.

As a Sophomore (2021-22 Season)

MW Rankings: No. 2 in steals

NCAA Rankings: No. 104 in steals per game, No. 191 in steals

- In the first seven games, averaged 9.7 points on 45.8 percent shooting (22-of-48), 47.1 percent from distance (8-of-17) and 72.7 percent from the line (16-of-22), 2.1 rebounds and 2.0 assists, before a wrist injury sidelined him for 40 days.
- Led the team and was second in the Mountain West in steals (46).
- Scored a career-best 16 points (6-of-6 FG & 3-of-3 3FG) vs. Georgetown in the semifinal of the Paycom Wooden Legacy (the first SDSU player in 26 seasons to post a perfect night shooting from the field with at least six field goal attempts and at least three 3-point field goal attempts).

As A Freshman (2020-21 Season)

- Is the only player, regardless of class, to compile at least 13 points & five steals off the bench (at Utah State on 1/16/21) for SDSU in the last 26 years.
- Combine his 13 pts & 5 steals at Utah State & he is just the third San Diego State true freshman to have at least that many points and steals in a game since the start of the 1996-97 season (Kyle Spain & Richie Williams in 2005-06).
- His 13 pts at Utah State (1/16) are the most by a San Diego State true freshman since Matt Mitchell scored 17 points at Air Force on Feb. 21, 2018.

	2022	2-23	GAM	E-BY-	GAM	ie stat	ISTI	CS				
Opponent	GS	MP	FG	3FG	FT	O-D-R	PF	TP	Α	TO	s	В
CAL STATE FULLERTON	*	23	5-10	1-4	0-0	0-3-3	3	11	6	1	4	0
BRIGHAM YOUNG	*	23	2-4	1-2	0-0	0-2-2	4	5	4	4	6	0
at Stanford	*	28	3-5	2-3	3-4	0-0-0	1	11	6	0	1	_1
vs. Ohio State	*	31	6-12	1-3	2-2	0-2-2	2	15	3	0	1	0
vs. Arizona	*	25	2-8	0-2	0-0	0-0-0	4	4	1	5	1	0
vs. Arkansas	*	22	3-9	0-1	3-5	0-2-2	2	9	0	3	1	0
UC IRVINE	*	30	3-7	0-3	0-0	0-4-4	4	6	4	- 1	3	_1
OCCIDENTAL	*	17	3-5	2-3	1-2	1-3-4	0	9	3	- 1	0	0
TROY	*	22	0-6	1-4	0-0	0-2-2	3	5	3	2	2	0
vs. Saint Mary's	*	30	3-7	0-1	5-8	0-3-3	2	-11	2	0	1	0
KENNESAW STATE	*	23	4-7	1-2	0-2	0-1-1	4	9	3	2	4	0
UC SAN DIEGO	*	24	2-8	1-3	0-0	0-3-3	3	5	3	2	1	0
AIR FORCE	*	21	3-6	0-2	0-0	0-2-2	2	6	2	4	2	0
at UNLV	*	15	4-5	1-1	0-0	0-0-0	4	9	0	2	0	0
at Wyoming	*	28	5-15	5-11	2-2	1-1-2	2	23	2	0	1	0
NEVADA	*	31	5-9	2-5	3-4	0-2-2	4	15	4	4	2	0
NEW MEXICO	*	26	3-9	1-5	2-2	0-1-1	3	9	4	3	2	0
at Colorado State	*	34	7-14	2-4	3-4	0-2-2	2	19	2	1	2	0
at Air Force	*	32	3-11	1-4	4-4	1-2-3	3	-11	0	2	0	0
UTAH STATE	*	24	2-5	2-2	2-2	0-2-2	3	8	4	3	2	0
SAN JOSE STATE	*	27	3-7	1-3	1-3	0-3-3	4	8	5	0	1	0
at Nevada	*	21	1-6	1-3	0-0	0-2-2	5	3	5	2	0	0
BOISE STATE	*	24	3-7	0-1	1-2	0-3-3	4	7	5	1	1	0
at Utah State												
UNLV												
at Fresno State												
COLORADO STATE												_
at New Mexico												_
at Boise State												
MUNOTHING												_

MISCELLANEOUS STATS/SAN DIEGO STATE RECORD

2022-	23 Season		Career	
Category	Games	SDSU W/L	Games	SDSU W/L
Double-Figure Scoring	8	7-1	20	16-4
15-Point Games	4	4-0	6	5-1
Led SDSU in Scoring	2	2-0	4	3-1
Led SDSU in Rebounding	0	0-0	0	0-0
Led SDSU in Assists	6	5-1	14	12-2
Multiple Three-Pointers	6	6-0	13	10-3
Multiple Steals	9	8-1	29	25-4
One Turnover or Less	10	9-1	42	35-7

Consecutive Games	Current	Long
Consecutive Games Played	43	43
Scoring A Point	28	32
One Turnover or Less	1	

* - Denotes an active streak

WYOMING

Trending

- In the last nine games averaging 11.4 pts on 35-of-83 (42.2 percent) shooting from the floor, with 3.4 assists, and 2.2 rebounds.
- The team is 60-18 in games in which he has played, and is 38-12 in his starts.
- His 10 assists in the first two games of 2022-23 equal the best two game total in his collegiate career and he then equaled it in the second and third games of the campaign.
- In MW games this year, is averaging 10.7 pts. on 42-of-94 (44.7 percent) from the field, 16-of-41 (39.0 percent) from beyond the arc and 18-of-23 (78.3 percent) from the line.
- In games in which he has one or fewer turnovers San Diego State has a 35-7 record & in games in which he has started and recorded one or fewer turnovers. SDSU is 17-5.
- Has totaled 12 games of three or more steals and in those contests San Diego State has an 11-1 record.
- In his first two seasons, scored in double figures in 21.8 percent of his games (12-of-55), this season he has done it in 34.8 percent of his games (8-of-23).
- In MW road games in 2022-23, is averaging 13.0 points and is shooting 45.1 percent (23-of-51), including 43.5 from long range (10-of-23).
- In MW home games in 2022-23, is averaging 8.8 points and is shooting 44.2 percent (19-of-43), and 33.3 percent from long range (6-of-18).

RIITIFR CARFFR STATISTICS

DOIL	FIV CV	NLLN JIAI	131163																
Year	G-GS	MinAvg.	FG-FGA	Pct.	3P-3PA	Pct.	FT-FTA	Pct.	OR	DR	Reb	Avg.	PF-D	AT	TO	BS	ST	Pts	Avg.
20-21	28-2	349-12.4	40-101	.396	9-31	.290	32-48	.667	5	43	48	1.7	49-1	43	35	1	24	121	4.3
21-22	27-25	685-25.4	70-179	.391	23-70	.329	34-44	.773	11	46	57	2.1	67-1	57	53	4	46	197	7.3
22-23	23-23	579-25.2	80-182	.440	26-72	.361	32-46	.696	3	45	48	2.1	68-1	71	43	2	38	218	9.5
TOTAL	78-50	1.612-20.7	190-462	.411	58-173	.335	98-138	.710	19	134	153	2.0	184-3	171	131	7	108	536	6.9

8 vs. Occidental (12/2/22)

Rebounds Season

3 vs. Occidental (12/2/22)

Assists

1 vs. Occidental (12/2/22)

Field Goals

3 vs. Occidental (12/2/22)

Field Goals Attempted

5 vs. Occidental (12/2/22)

Three-Point Field Goals

Three-Point FG Attempted

Free Throws

2 vs. Occidental (12/2/22)

Free Throws Attempted

2 vs. Occidental (12/2/22)

Steals

Season

Blocked Shots

Season 1 vs. Occidental (12/2/22)

Minutes Played

Season 13:54 vs. Occidental (12/2/22)



DEMARSHAY JOHNSON JR.

FORWARD ● 6-10 ● 235 ● REDSHIRT FRESHMAN - HS OAKLAND, CALIF. (SALESIAN COLLEGE PREP)

SDSU Record: 4-0 (1.000) MW Record: 1-0 (1.000)

Quick Hits

In four high school seasons, led his team to a 101-12 record, including a 37-0 mark in Tri-County Athletic League (TCAL) play.

As A Sophomore (2022-23 Season)

- Appeared in his first game as an Aztec playing 4 minutes vs. Cal State Fullerton (11/7).
- Scored a season-high eight points in the win over Occidental (12/2), also added 3 rebs, a block

As A Freshman (2021-22 Season)

Utilized his redshirt season.

High School

- A 2021 graduate of Salesian College Prep in Richmond, California.
- A three-star recruit according to Rivals and 247Sports, who also had him rated as the No. 27 center in the nation.
- The program won three TCAL championships and back-to-back (2017-18 & 2018-19) CIF North Coast Section Division III titles.
- As a sophomore earned honorable mention All-TCAL distinction as Salesian went 31-1, including 10-0 in league play.
- As a junior (2019-20) Salesian posted a 25-7 record, were TCAL champions with a 10-0 mark, and reached the semifinals of the CIF North Coast Section Open Division playoffs.
- In each of his first three years, Salesian finished the season nationally ranked No. 16 (2017-18), No. 14 (2018-19) and No. 31 (2019-20) according to maxpreps.com.
- Selected San Diego State among offers from UNLV, Pepperdine, and Cal Poly among others.

	2022-23	GAM	E-BY-	GAN	ne stat	ISTI	CS				
Opponent	GS MP	FG	3FG	FT	O-D-R	PF	TP	Α	TO	s	В
CAL STATE FULLERTON	4	0-0	0-0	0-0	0-0-0	1	0	0	0	0	0
BRIGHAM YOUNG	DNP										
at Stanford	DNP										_
vs. Ohio State	DNP										_
vs. Arizona	DNP										
vs. Arkansas	DNP										_
UC IRVINE	DNP										
OCCIDENTAL	14	3-5	0-0	2-2	1-2-3	0	8	1	_1_	0	_1
TROY	DNP										_
vs. Saint Mary's	DNP										
KENNESAW STATE	6	0-0	0-0	0-0	0-1-1	0	0	0	2	0	0
UC SAN DIEGO	DNP										_
AIR FORCE	DNP										
at UNLV	DNP										_
at Wyoming	DND										
NEVADA	DNP										
NEW MEXICO	DNP										
at Colorado State	DNP										_
at Air Force	DNP										
UTAH STATE	DNP										
SAN JOSE STATE	DNP										
at Nevada	DNP										_
BOISE STATE	1	0-0	0-0	0-0	0-1-1	0	0	0	0	0	0
at Utah State											
UNLV											
at Fresno State											
COLORADO STATE											_
at New Mexico											_
at Boise State											_
WYOMING											

MISCELLANEOUS ST	TATS/SAN	DIEGO STATE R	ECORD	
2022-2	23 Season Games	SDSU W/L	Career Games	SDSU W/L
Double-Figure Scoring	0	0-0	0	0-0
15-Point Games	0	0-0	0	0-0
Double Figure Rebounds	0	0-0	0	0-0
Led SDSU in Scoring	0	0-0	0	0-0
Led SDSU in Rebounding	0	0-0	0	0-0
Led SDSU in Assists	0	0-0	0	0-0
Multiple Blocked Shots	0	0-0	0	0-0
One Turnover or Less	3	3-0	3	3-0
Consecutive Games	Current	Long		
Consecutive Games Played	1	1*		
Without Fouling Out	4	4*		
Scoring A Point		1		
At Least One Three-Pointer				
One Turnover or Less	1	2		
* - Denotes an active streak				

JOHNSON JR. CAREER STATISTICS

	VVIIIIVVII VIII WIIIIVII VIIIIVII V																		
Year	G-GS	MinAvg.	FG-FGA	Pct.	3P-3PA	Pct.	FT-FTA	Pct.	OR	DR	Reb	Avg.	PF-D	AT	TO	BS	ST	Pts	Avg.
22-23	4-0	25-6.3	3-5	.600	0-0	.000	2-2	1.000	1	4	5	1.3	1-0	1	3	1	0	8	2.0

21 at UNLV (12/31/22) Season 21 vs. Arizona (11/22/22) 21 vs. Brigham Young (11/11/22) Career 39 vs. Abilene Christian (3/11/22)*

Rebounds

6 at UNLV (12/31/22) Season Career 8 vs. Utah Valley (1/12/22)*

Assists

7 vs. Boise State (2/3/23) Season 13 vs. Portland (12/30/20)* Career

Field Goals

6 vs. UC San Diego (12/20/22) 6 vs. Arizona (11/22/22) 6 vs. Brigham Young (11/11/22) 6 vs. Cal State Fullerton (11/7/22) Career 12 vs. UC San Diego (12/12/21)*

Field Goals Attempted

16 vs. Arizona (11/22/22) Career 24 at Long Beach State (12/6/20)*

Three-Point Field Goals

4 at UNLV (12/31/22) 4 vs. UC San Diego (12/20/22) 4 vs. Cal State Fullerton (11/7/22) Career 5 at California Baptist (3/5/21)* 5 at Dixie State (2/6/21)* 5 at Long Beach State (12/6/20)*

Three-Point FG Attempted

7 vs. Kennesaw State (12/12/22) 7 vs. Arizona (11/22/22) 12 at California Baptist (3/5/21) * Career

Free Throws

9 at UNLV (12/31/22) Career 17 vs. Abilene Christian (3/11/22)*

Free Throws Attempted

11 at UNLV (12/31/22) Season 20 vs. Abilene Christian (3/11/22)* Career

Steals

4 at Stanford (11/15/22) Season 6 vs. UC San Diego (12/12/21)* 6 vs. McNeese (12/1/21)*

Blocked Shots

1 vs. Air Force (12/28/22) Season 2 vs. CSUN (11/30/20)* Career

Minutes Played

35:46 vs. Troy (12/5/22) 42 at California Baptist (1/17/22) *

* - at Seattle U



12 • DARRION TRAMMELL (DAIRY-on trah-MEL)

GUARD • 5-10 • 175 • SENIOR - TR

MARIN CITY, CALIF. (ST. IGNATIUS HIGH/CITY COLLEGE OF SAN FRANCISCO/SEATTLE U)

SDSU Record: 17-5 (.773)

2021-22 NABC First Team All-District 6, First Team All-WAC, All-Defensive Team & All-Tournament Team **2020-21** NABC First Team All-District 6, First-Team All-WAC, All-Newcomer Team & All-Tournament Team

MW Record: 9-2 (.818)

Quick Hits

- Can play both point and shooting guard & score from all three levels.
- One of four players in Division I who totaled at least 539 points, dished out at least 157 assists and had a 1.73:1 assist-to-turnover ratio and if you add his 5-10 height to the mix, he is the only player to accomplish those statistics in 2021-22.
- Left Seattle U ranked on its career lists, No. 2 in free throw percentage (.840), No. 2 in steals average (2.3/g), No. 3 in assists average (5.1), No. 9 in steals (123) and No. 10 in scoring average (18.7 ppg).
- Mountain West Player of the Week (Nov. 14)

As a Senior (2022-23 Season)

MW Rankings: No. 2 in assist-to-turnover ratio, No. 7 in steals, No. 7 in assists, No. 9 in free throw

NCAA Rankings: No. 79 in assist-to-turnover ratio

- Made his Aztec debut vs. Cal State Fullerton (11/7) & totaled a team-high 18 pts on 6-of-7 shooting, incl. 4-of-5 from behind the arc.
- Is the first Aztec to shoot at least .857 (6-of-7 FG) with a minimum 6 made field goals in his SDSU debut since at least the start of the 1996-97 season.
- Led the team with six assists and four steals at Stanford (11/15).
- Matched a season-best w/ 21 pts. vs. Arizona (11/22).
- Tallied 44 points (14.7 ppg.) over three games at the Maui Jim Maui Invitational.
- Set a season-best w/ 5 rebs. & 4 3FGs vs. UC San Diego (12/20)

As a Junior at Seattle U (2021-22 Season)

WAC Rankings: No. 1 in assists, No. 1 in assists per game, No. 1 in steals, No. 1 in steals per game, No. 2 in free throws, No. 3 in free throw attempts, No. 5 in points, No. 5 in free-throw percentage, No. 5 in points per game, No. 6 in field goal attempts, No. 6 in minutes per game, No. 7 in field goals, No. 7 in field-goal percentage, No. 8 in assist-to-turnover ratio, No. 8 in minutes, No. 9 in 3-point field goal attempts

NCAA Rankings: No. 5 in steals, No. 5 in steals per game, No. 19 in free throws, No. 33 in free throw attempts, No. 39 in assists per game, No. 45 in assists, No. 96 in points per game, No. 110 in points, No. 116 in free-throw percentage, No. 143 in field goal attempts, No. 177 in assist-to-turnover ratio

- Ranked as the 5th most productive pick and roll scorer in the nation (6.9 ppg) according to Synergy
- In the 21 games in which he made a minimum of four field goals, the team was 15-6, and in the 16 games in which he shot at least 40.0 percent from the floor, the Redhawks were 11-5.
- Reached double figure scoring in 28-of-31 games averaging 17.3 ppg (No. 5 in the WAC).
- Led the WAC in steals (78), assists (155) and assists per game.

As a Sophomore at Seattle U (2020-21 Season)

<u>WAC Rankings:</u> No. 1 in points, No. 1 in points per game, No. 1 in field goal attempts, No. 1 in field $\frac{\pi}{0}$ goals, No. 1 in steals, No. 1 in steals per game, No. 1 in 3-point field goals, No. 1 in 3-point field goal attempts, No. 1 in free throw attempts, No. 1 in free throws, No. 1 in free-throw percentage, No. 1 in minutes, No. 2 in assists, No. 2 in assists per game, No. 2 in 3-point field goals per game, No. 2 in minutes per game, No. 3 in assist-to-turnover ratio, No. 6 in field goal percentage

NCAA Rankings: No. 17 in free throws, No. 19 in points per game, No. 33 in assists per game, No. 34 in free throw attempts, No. 36 in free-throw percentage, No. 38 in steals per game, No. 43 in points, No. 47 in assists, No. 47 in minutes per game, No. 51 in steals, No. 56 in field goal attempts, No. 115 in field goals

	2022	-23	GAMI	E-BY-	GAM	e stat	ISTI	CS				
Opponent	GS	MP	FG	3FG	FT	O-D-R	PF	TP	Α	TO	S	В
CAL STATE FULLERTON	*	24	6-7	4-5	2-2	0-2-2	1	18	1	2	3	0
BRIGHAM YOUNG	*	35	6-13	3-5	6-8	1-2-3	1	21	4	1	1	0
at Stanford	*	29	0-5	0-2	6-7	0-3-3	3	6	6	_1_	4	0
vs. Ohio State	*	23	1-8	0-3	4-6	0-2-2	1	6	4	1	1	0
vs. Arizona	*	30	6-16	1-7	8-9	0-2-2	4	21	2	1	3	0
vs. Arkansas	*	34	5-13	1-4	2-2	0-2-2	0	13	2	2	2	0
UC IRVINE	*	31	3-8	1-3	0-0	0-1-1	3	7_	5	3	1	0
OCCIDENTAL		INJ										_
TROY	*	36	4-13	1-6	5-5	0-4-4	4	14	4	2	2	0
vs. Saint Mary's	*	27	3-11	1-4	0-1	0-2-2	3	7	4	2	0	0
KENNESAW STATE	*	24	5-13	2-7	2-2	2-2-4	2	14	4	0	2	0
UC SAN DIEGO	*	28	6-11	4-6	2-2	0-5-5	0	18	4	_1_	3	0
AIR FORCE	*	31	2-8	1-5	1-2	0-0-0	_1_	6	5	2	1	_1
at UNLV	*	34	4-8	4-5	9-11	2-4-6	0	21	5	3	1	0
at Wyoming	*	26	1-5	1-2	1-2	0-0-0	2	4	3	2	2	0
NEVADA	*	28	2-3	2-3	0-0	0-1-1	3	6	4	2	0	0
NEW MEXICO	*	26	1-8	0-5	2-6	0-1-1	-1	4	0	0	0	0
at Colorado State	*	32	4-11	0-5	3-4	0-3-3	0	-11	6	5	3	0
at Air Force	*	30	5-11	1-4	1-1	0-2-2	1	12	2	2	1	0
UTAH STATE	*	29	2-7	1-3	2-2	0-3-3	0	7	4	1	1	0
SAN JOSE STATE	*	23	2-7	2-5	1-1	1-2-3	3	7	2	0	1	0
at Nevada	*	22	4-10	0-5	2-2	0-1-1	2	10	4	2	2	0
BOISE STATE	*	26	2-7	0-2	0-0	0-2-2	2	4	7	3	1	0
at Utah State												
UNLV												
at Fresno State												
COLORADO STATE												
at New Mexico												_
at Boise State												_
WYOMING												
·												_

MISCELLANEOUS STATS/SAN DIEGO STATE & SEATTLE U RECORD 2022-23 Season Caree SDSU W/ SDSU/SU W/L Double-Figure Scoring 8-3 40-20 15-Point Games 4-1 27-15 Double-Figure Assist 1-0

Double Doubles	U	0-0	l l	1-0
Led TEAM in Scoring	3	2-1	29	17-12
Led TEAM in Rebounding	0	0-0	6	3-:
Led TEAM in Assists	17	14-3	65	44-21
Multiple Steals	10	7-3	43	26-17
One Turnover or Less	9	7-2	17	14-3

Consecutive Games	Current	Long
Consecutive Games Played	15	26
Scoring A Point	76	76*
One Turnover or Less	-	4

- Led the WAC (No. 19 nationally) in scoring at 20.5 ppg, reaching double figure scoring 21 times, including 11 games of 20 or more and three games of 30 or more points.
- Made at least three buckets in every contest, led by a single-game best 11 field goals at Dixie State (2/6) and also knocked down 10 baskets at Long Beach State (12/6) and at Dixie State (2/5). The two Dixie State games marked the sixth time since the start of the 2008-09 season that a Redhawk made 10 or more buckets in back-to-back games
- Ranked No. 33 nationally and No. 3 in the WAC in assists (5.3/g).
- Led the conference and was No. 36 nationally with a 86.6 percent shooting mark from the line.

Trending

- In 76 career games, has 60 in which he has scored at least 10 points and his team is 40-20 in those contests.
- Is the fourth active player in the nation to score at least 1,100 points, while shooting at least 40.0 percent from the floor, and dish out 330 assists since the start of the 2020-21 season.
- One of three active players in Division I, since the start of the 2020-21 campaign, who has shot at least 83.0 percent from the line with a minimum of 420 attempts. (also: Kendric Davis of Memphis & Souley Boum of Xavier)
- The only player in the MW with at least 80 assists, no more than 38 turnovers and at least 34 steals this year.
- For his career, he has a 1.74:1 assist-to-turnover ratio on 362 dimes in 76 career games (4.8 per game).
- Only active player under 5' 11" in the nation, who since the start of the 2020-21 season has at least 360 assists, 160 steals and 11 blocked shots.

TRAMMELL CAREER STATISTICS *- at Seattle U														<u></u>					
Year	G-GS	MinAvg.	FG-FGA	Pct.	3P-3PA	Pct.	FT-FTA	Pct.	OR	DR	Reb	Avg.	PF-D	AT	TO	BS	ST	Pts	Avg.
20-21*	23-18	820-35.7	148-359	.412	46-132	.348	129-149	.866	14	73	87	3.8	57-2	123	79	6	45	471	20.5
21-22*	31-31	1036-33.5	162-403	.402	54-158	.342	161-196	.821	15	102	117	3.8	70-1	157	91	4	80	539	17.4
22-23	22-22	626-28.5	74-203	.365	30-96	.313	59-75	.787	6	46	52	2.4	37-0	82	38	1	35	237	10.8
TOTAL	76-71	2,483-32.7	384-965	.398	130-386	.337	349-420	.831	35	221	256	3.4	164-3	362	208	11	160	1,247	16.4

Points

Season 23 vs. Brigham Young (11/11/22) Career 23 vs. Brigham Young (11/11/22)

Rebounds

Season 12 vs. UC San Diego (12/20/22) Career 12 vs. UC San Diego (12/20/22)

Assists

Season 3 vs. UC San Diego (12/20/22)

3 vs. UC Irvine (11/29/22) 3 vs. Cal State Fullerton (11/7/22)

Career 3 vs. UC San Diego (12/20/22) 3 vs. UC Irvine (11/29/22)

3 vs. Cal State Fullerton (11/7/22)

Field Goals

Season 8 vs. Brigham Young (11/11/22) Career 8 vs. Brigham Young (11/11/22)

Field Goals Attempted

Season 16 vs. Brigham Young (11/11/22) Career 16 vs. Brigham Young (11/11/22)

Three-Point Field Goals

Season Career

Three-Point FG Attempted

Season 2 vs. Brigham Young (11/11/22)
Career 2 vs. Brigham Young (11/11/22)
2 vs. Northwestern State (12/2/20)

Free Throws

Season 10 vs. Kennesaw State (12/12/22) Career 12 vs. Purdue Ft. Wayne (11/11/18)+

Free Throws Attempted

Season 11 vs. Kennesaw State (12/12/22) 11 vs. Brigham Young (11/11/22) Career 14 vs. Purdue Ft. Wayne (11/11/18)+

<u>Steals</u>

Season 3 vs. Arizona (11/22/22) Career 3 vs. Arizona (11/22/22) 3 vs. UC Irvine (11/21/19)*

Blocked Shots

Season 1 vs. New Mexico (1/14/23) 1 vs. Air Force (12/28/22) 1 vs. Ohio State (11/21/22) 1 vs. Brigham Young (11/11/22)

Minutes Played

| Season | 28:35 vs. Brigham Young (11/11/22) | Career | 28:35 vs. Brigham Young (11/11/22) |

4 vs. Purdue Ft. Wayne (11/11/18)+

* - at TCU

Career

+ - at Ohio State



13 • JAEDON LEDEE (JAY-den)

FORWARD ● 6-9 ● 240 ● SENIOR - TR HOUSTON, TEXAS (THE KINKAID SCHOOL/OHIO STATE/TCU)

SDSU Record: 18-5 (.783) MW Record: 9-2 (.818)

Quick Hits

- First name is pronounced JAY-den.
- Sat out the 2021-22 season due to NCAA transfer rules.

As a Senior (2022-23 Season)

MW Rankings: No. 10 in offensive rebounds, No. 18 in rebounding

- Scored 11 points and dished out a career-best 3 assists vs. Cal State Fullerton (11/7), in his first career game as an Aztec.
- Totaled 23 points vs. Brigham Young, a career-high, on 8-of-16 FGs, both also career-bests.
- Was an efficient 6-of-8 (.750) from the floor in a 14-point effort at Stanford (11/15), his third straight double digit scoring effort to start his Aztec career.
- Grabbed a then career-high matching and season-best 8 rebounds vs. Saint Mary's (12/10).
- In his first start as an Aztec, pulled down a career-high 12 rebounds, equaling a career-best w/ 5
 offensive boards and three assists.
- led the team in rebounds with 5 at Nevada (1/31)

As a Senior (2021-22 Season)

Utilized his redshirt season

As a Junior at TCU (2020-21 Season)

- Played in 23 of the team's 26 games, including his first start for the Horned Frogs vs. Providence (12/9)
- Set career-highs in points, points per game, assists, rebounds, minutes, field goals, field goal attempts and field goal percentage.
- Totaled three double figure scoring games including a career-high 20 points at West Virginia (3/4).
- Ranked No. 5 on the team in points per game (5.8) despite playing fewer minutes than any of the top-9 regular players.
- Twice, at lowa (2/9) & at Vest Virginia (3/4) equaled a career-best with 8 rebounds, among nine games of 5+ rebounds.
- 3.9 rebounds per game ranked No. 3 on the team & his 40 offensive boards were the second most among the Horned Frogs.
- In his most productive college game, went 7-of-10 from the floor, and 6-of-8 from the line with 8 rebounds in 19 minutes at West Virginia.

As a Sophomore at TCU (2019-20 Season)

- Played in all 30 games for the Horned Frogs.
- Made his TCU debut vs. Air Force (11/18) after transferring from Ohio State.
- His .523 field goal percentage (23-of-44) ranked No. 2 on the squad.
- Twice scored a season-high 11 points vs. Winthrop (12/11) & at Oklahoma (1/18).

As a Freshman at Ohio State (2018-19 Season)

- Made his collegiate debut vs. Purdue Fort Wayne (11/11) and played in 26 games.
- Reached double-figure scoring three times, including season-highs of 16 points vs. Purdue Fort Wayne (11/11) and at Purdue (3/2).

	LVLL	. 20	OAIII		OAII	IL JIMI		-				
Opponent	GS	MP	FG	3FG	FT	O-D-R	PF	TP	Α	TO.	S	В
CAL STATE FULLERTON		18	4-9	0-1	3-6	1-3-4	1	-11	3	_1_	1	0
BRIGHAM YOUNG		29	8-16	0-2	7-11	3-3-6	3	23	0	3	1	1
at Stanford		22	6-8	0-0	2-2	0-4-4	2	14	0	1	0	0
vs. Ohio State		21	2-6	0-0	2-2	1-4-5	2	6	1	1	0	_1
vs. Arizona		15	1-7	0-0	3-4	1-2-3	2	5	1	1	3	0
vs. Arkansas		15	2-4	0-0	2-2	0-1-1	3	6	0	0	0	0
UC IRVINE		13	0-2	0-1	0-0	1-2-3	0	0	3	0	0	0
OCCIDENTAL		17	2-4	0-0	3-4	3-2-5	1	7	2	0	0	0
TROY		11	1-1	0-0	2-2	1-1-2	2	4	0	2	0	0
vs. Saint Mary's		18	2-4	0-0	0-0	3-5-8	2	4	1	2	0	0
KENNESAW STATE		17	2-3	0-0	10-11	2-5-7	3	14	2	_1_	2	0
UC SAN DIEGO	*	23	1-7	0-0	0-0	5-7-12	3	2	3	2	1	0
AIR FORCE		22	2-3	0-0	2-3	3-3-6	2	6	0	2	1	1
at UNLV		13	0-3	0-0	0-0	2-2-4	2	0	0	0	1	0
at Wyoming		18	2-2	0-0	4-4	4-5-9	2	8	0	_1_	1	0
NEVADA		16	4-5	0-1	1-1	1-5-6	1	9	1	0	0	0
NEW MEXICO		23	0-2	0-0	0-0	1-2-3	3	0	2	2	0	_1
at Colorado State		13	2-3	0-0	0-3	2-4-6	3	4	2	0	1	0
at Air Force		19	2-5	0-0	2-2	3-4-7	2	6	1	_1_	0	0
UTAH STATE		17	4-4	0-0	1-1	1-2-3	2	9	2	0	0	0
SAN JOSE STATE		17	4-7	0-0	1-3	4-0-4	2	9	0	0	0	0
at Nevada		20	3-4	0-0	2-2	0-5-5	3	8	1	1	0	0
BOISE STATE		16	2-5	0-1	5-6	0-4-4	2	9	0	0	0	0
at Utah State												_
UNLV												_
at Fresno State												
COLORADO STATE												
at New Mexico												
at Boise State												
WYOMING												

2022-23 GAME-BY-GAME STATISTICS

MISCELLANEOUS STATS/OHIO STATE-TCU RECORD

2022-	23 Season		Career	SDSU/TCU/OSU
Category	Games	SDSU W/L	Games	W/L
Double-Figure Scoring	4	4-0	12	8-4
15-Point Games	1	1-0	4	2-2
Led TEAM in Scoring	2	2-0	4	2-2
Led TEAM in Rebounding	5	3-2	- 11	5-6
Led TEAM in Assists	0	0-0	0	0-0
Multiple Blocked Shots	0	0-0	4	4-0
Multiple Steals	2	1-1	6	5-1
One Turnover or Less	17	14-3	86	48-38

Consecutive Games	Current	Long
Consecutive Games Played	46	46*
Without Fouling Out	54	54*
Scoring A Point	6	22
One Turnover or Less	6	23

^{* -} Denotes an active streat

<u>Trending</u>

- Reached double figure scoring in three consecutive games (Cal State Fullerton to Stanford) for the first time in his career.
- In 30 career games in which he grabs at least 5 rebounds, his team has a 21-9 record and he is 10-2 as an Aztec when he does it.
- In the last four games is averaging 8.8 points on 13-of-20 FG (65.0 percent) with 4.0 rebounds.
- For the season, averages 15.7 points (49.5 FG percentage), 11.5 rebounds, 1.2 steals, 2.5 assists and 0.4 blocks per 40 minutes played.
- A career 3.2 rebound per game player, in his last 11 contests is averaging 5.2 boards and set a career-high with 12 vs. UC San Diego (12/20).
- One of 11 Aztecs, since the start of the Dutcher/Fisher era (1999-00), to have a game with at least 11 free throw attempts in which he shot at least .900 from the line (vs. Kennesaw State 12/12).
- In the last eight games is shooting 60.0 percent from the floor (21-of-35) and is grabbing 4.8 rebounds and dishing out 1.1 assists.
- In 13 home games this year is averaging 7.9 points (50.0 F6%), 5.0 rebs, 1.54 assists and SDSU is 12-1, compared to 3.0 points (45.5 F6%), 2.5 rebs & 0.3 assists & his team was 28-17 in home games at both Ohio State and TCU.
- In six road games this year is averaging 6.7 points on 15-of-25 field goals (60.0 percent) and 10-of-13 from the line (76.9 percent) with 5.8 rebounds and SDSU is 5-1.

LEDEE	: CAKE	<u>:EK SIAIIS</u>	IIC2														+ - at 0	hio State	*- at TCU
Year	G-GS	MinAvg.	FG-FGA	Pct.	3P-3PA	Pct.	FT-FTA	Pct.	OR	DR	Reb	Avg.	PF-D	ΑT	TO	BS	ST	Pts	Avg.
18-19+	26-2	171-6.6	18-47	.383	0-3	.000	41-55	.745	18	27	45	1.7	27-0	6	12	6	3	77	3.0
19-20*	30-0	348-11.6	23-44	.523	0-0	.000	36-51	.706	45	41	86	2.9	75-2	3	14	12	13	82	2.7
20-21*	23-1	350-15.2	49-91	.538	0-4	.000	35-50	.700	40	50	90	3.9	48-0	6	12	3	7	133	5.8
22-23	23-1	412-17.9	56-114	.491	0-6	.000	52-69	.754	42	75	117	5.1	48-0	25	21	4	12	164	7.1
TOTAL	102-4	1,280-12.5	146-296	.493	0-13	.000	164-225	.729	145	193	338	3.3	198-2	40	59	25	35	456	4.5

Points

Career

3 vs. Occidental (12/2/22) 3 vs. Cal State Fullerton (11/7/22) 6 vs. Wyoming (1/30/21)

Rebounds

2 vs. Occidental (12/2/22) Season 2 vs. Occidental (12/2/22) Career 2 at Air Force (1/24/21)

Assists

Season Career

Field Goals

1 vs. Occidental (12/2/22) 1 vs. Cal State Fullerton (11/7/22) Career 2 vs. Wyoming (1/30/21) 2 at Air Force (1/24/21)

Field Goals Attempted

2 vs. Occidental (12/2/22) Career 3 vs. Long Beach State (11/30/21) 3 at Air Force (1/24/21)

Three-Point Field Goals

1 vs. Occidental (12/2/22) 1 vs. Cal State Fullerton (11/7/22)

Career 1 vs. Occidental (12/2/22) 1 vs. Cal State Fullerton (11/7/22)

Three-Point FG Attempted

2 vs. Occidental (12/2/22) Career 2 vs. Occidental (12/2/22) 2 vs. Long Beach State (11/30/21)

Free Throws

Season

Career 2 vs. Wyoming (1/30/21)

Free Throws Attempted

Career 2 vs. Wvoming (1/30/21) 2 at Air Force (1/24/21)

Steals

Career 1 vs. Long Beach State (11/30/21) 1 vs. Georgetown (11/25/21)

Blocked Shots

Career

1 vs. UNLV (1/24/22)

Minutes Played

5:08 vs. Occidental (12/2/22) Season 5:08 vs. Occidental (12/2/22) Career



14 • CADE ALGER (Al-jer)

FORWARD • 6-9 • 195 • JUNIOR - SQ OAKDALE, CALIF. (RIPON CHRISTIAN HIGH/SEATTLE U)

SDSU Record: 19-1 (.950) MW Record: 11-0 (1.000)

2020-21 Academic All-Mountain West

Quick Hits

- A non-scholarship player who has appeared in 20 games in his three seasons as an Aztec.
- His .833 field goal percentage (5-of-6), without minimums applied, was the highest on the squad in 2020-21.

As a Junior (2022-23 Season)

- Knocked down his first career 3-pointer vs. Cal State Fullerton (11/7).
- Scored his second career 3-pointer vs. Occidental, and hauled in 2 rebounds vs. Occidental (12/2).

As a Sophomore (2021-22 Season)

- Appeared in seven games and played a total of 15 minutes, all of the bench.
- Sank 2-of-8 field goal attempts.
- Set single-season bests with a block vs. UNLV (1/24) and two steals, one each vs. Georgetown (11/25) and Long Beach State (11/30).
- Attempted the first three 3-pointers of his career, including a single-game high two vs. Long Beach

As a Redshirt Freshman (2020-21 Season)

- Made his collegiate debut vs. UC Irvine (11/27).
- Saw a season-high 3:44 of action vs. St. Katherine (12/2).
- Recorded his first collegiate points at Air Force (1/22).
- Scored four points and grabbed the first two rebounds of his career at Air Force (1/24).
- Went 2-of-2 from the floor & the line against Wyoming (1/30) to set a career-high w/ 6 pts.
- Scored in back-to-back games (at Air Force 1/22 & 1/24) for the first time in his college career.
- Five consecutive appearances (Jan. 22 at Air Force-to-Feb. 8 vs. San Jose State) are a career-high.

2022-23 GAME-BY-GAME STATISTICS FG 3FG FT O-D-R PF TP A TO S Opponent CAL STATE FULLERTON 1-1 1-1 0-0 0-0-0 0 3 0 0 0 BRIGHAM YOUNG DNP vs. Ohio State INI vs. Arizona INJ vs. Arkansas INJ **UC IRVINE** OCCIDENTAL 1-2 1-2 0-0 0-2-2 1 TROY vs. Saint Mary's KENNESAW STATE 4 0-1 0-1 0-0 0-0-0 0 0 0 0 0 UC SAN DIEGO AIR FORCE DNT at Wyoming NEVADA DNP NEW MEXICO at Colorado State DNP at Air Force UTAH STATE DNP SAN JOSE STATE 0-0 0-0 0-0 0-0-0 0 0 0 at Nevada BOISE STATE 0-0 0-0 0-0 0-0-0 0 0 0 0 0 at Utah State at Fresno State COLORADO STATE at New Mexico

As a Freshman at Seattle U (2019-20 Season)

Utilized his redshirt season.

High School

- A graduate of Ripon (Calif.) Christian High School.
- As a senior averaged 18.0 points, 13.2 rebounds and 3.0 assists (according to MaxPreps.com) and finished his career with more than 1,000 points.
- Led his team to a 20-11 record, 10-2 in Trans Valley League (TVL) play, and a berth in the CIF state tournament in 2018-19 and a two-time first-team All-TVL selection.
- In his senior year (2018-19) was named a first-team Front Row Preps All-Region and CalHiSports. com All-State performer as well as D5 Scholar Athlete of the Year.
- As a junior, led team to the CIF Sac-Joaquin Division 6 Section championship, was named Modesto Bee All-District Team and earned the CIF Sac-Joaquin Sportsmanship Award.
- Named team MVP as a sophomore and senior.

MISCELLANEOUS STATS/SAN DIEGO STATE RECORD												
2022-23 Season Career												
Category	Games	SDSU W/L	Games	SDSU W/L								
Double-Figure Scoring	0	0-0	0	0-0								
15-Point Games	0	0-0	0	0-0								
Led SDSU in Scoring	0	0-0	0	0-0								
Led SDSU in Rebounding	0	0-0	0	0-0								
Led SDSU in Assists	0	0-0	0	0-0								
Multiple Three-Pointers	0	0-0	0	0-0								
One Turnover or Less	5	5-0	20	19-1								
Consecutive Games	Current	Long										

Consecutive Games	Current	Long
Consecutive Games Played	1	5
Without Fouling Out	20	20*
Scoring A Point	-	3
At Least One Three-Pointer	-	2
One Turnover or Less	20	20*

notes an artive strea

ΛI	CED	CAD	CED	CTAT	ISTICS
AL	.UER	LAN	LEEK	JIAI	131173

ALVL	<u>n van</u>	LLIN JIAII	<u> </u>																
Year	G-GS	MinAvg.	FG-FGA	Pct.	3P-3PA	Pct.	FT-FTA	Pct.	OR	DR	Reb	Avg.	PF-D	ΑT	TO	BS	ST	Pts	Avg.
20-21	8-0	17-2.1	5-6	.833	0-0	.000	3-5	.600	2	0	2	0.3	1-0	0	1	0	0	13	1.6
21-22	7-0	15-2.1	2-8	.250	0-3	.000	0-0	.000	0	2	2	0.3	1-0	0	1	1	2	4	0.6
22-23	5-0	13-2.6	2-4	.500	2-4	.500	0-0	.000	0	2	2	0.4	1-0	0	0	0	0	6	1.2
TOTAL	20-0	45-2.3	9-18	.500	2-7	.286	3-5	.600	2	4	6	0.3	3-0	0	2	1	2	23	1.2

Points

27 vs. Air Force (12/28/22) Season Career 30 at Wyoming (2/28/22)

Rebounds

10 vs. Nevada (1/10/23) Season 10 - 5x; last: vs. Nevada (1/10/23) Career

Assists

8 vs. Occidental (12/2/22) Season 8 vs. Occidental (12/2/22) Career

Field Goals

9 vs. Air Force (12/28/22) 9 vs. Arkansas (11/23/22) Caree 10 - 4x; last: at Wyoming (2/28/22)

Field Goals Attempted

20 vs. Arkansas (11/23/22) Season 21 vs. Arizona State (12/3/20)*

Three-Point Field Goals

6 vs. Air Force (12/28/22) Career 6 vs. Air Force (12/28/22)

Three-Point FG Attempted

10 at UNIV (12/31/22) Season Career 10 at UNLV (12/31/22)

Free Throws

Season 6 at UNLV (12/31/22 2) Career 11 - 2x; last: at Nevada (3/5/22)

Free Throws Attempted

8 at UNLV (12/31/22 Season 12 at Nevada (3/5/22) Career

Steals

3 at UNLV (12/31/22 3 vs. Arkansas (11/23/22) 4 vs. Colorado (3/13/19)* Career

Blocked Shots

2 vs. UC San Diego (12/20/22) Season 2 - 3x; last: vs. UC San Diego (12/20/22) Career

Minutes Played

35:29 - 2x; last: at UNLV (12/31/22) 42 vs. Washington (2/27/20)*

IN THE SDSU RECORD BOOK

CAREER

Free Throw Percentage

No. 8 - .8165

SINGLE SEASON

Field Goal Attempts

No. 14 - 425 (2021-22)

Points

No. 15 - 542 (2021-22)

Points, Rebounds & Assists

No. 18 - 801 (2021-22)

Field Goals

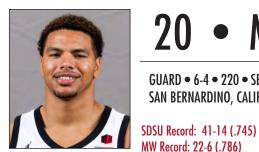
No. 21 - 186 (2021-22)

3-Point Field Goals

No. 21 - 57 (2021-22)

3-Point Field Goal Percentage

No. 21 - .401 (2021-22)



MATT BRADLEY

GUARD • 6-4 • 220 • SENIOR - 1L SAN BERNARDINO, CALIF. (WASATCH ACADEMY (UTAH)/CALIFORNIA)

2021-22

Second-Team NABC All-District 17

Mountain West Newcomer of the Year (coaches & media), First-Team All-MW (coaches) Second-Team All-MW (media), MW All-Tournament Team, Two-Time MW Player of the Week ESPN National Player of the Week (March 7), NCAA March Madness Player of the Week (Match 7)

2022 22 CAME DV CAME STATISTICS

Quick Hits

- Is utilizing the extra year of eligibility offered by the NCAA due to the COVID-19 pandemic.
- No. 9 active scorer in Division I (2,125 career points)
- In 2021-22, was one of nine in the nation and the second Aztec, since the start of the 1996-97 season, to shoot at least 43.8 percent from the field (minimum 425 shots attempts), 40.1 percent from the bonus distance (minimum 142 shot attempts).
- In 2020-21, was one of just five players in Division I to average 18.0 points per game, while shooting at least .455 from the field, .364 from the bonus distance, a minimum of .821 from the line, and grab 4.6 rebounds per game.
- At UNLV (12/31), surpassed 2,000-career points.
- Mountain West Player of the Week (Jan. 2)

As a Senior (2022-23 Season)

MW Rankings: No. 19 in scoring

- Was 4-of-4 FTs vs. Cal State Fullerton (11/7), the 23rd time in his career he was perfect from the line with a minimum of four attempts.
- Totaled a season-beset 27 points vs. Air Force (12/28) & became 1-of-8 Aztecs to have a game w/ at least 25 points without a turnover since at least 1996-97.

As a Senior (2021-22 Season)

MW Rankings: No. 6 in free throw percentage, No. 8 in 3-point field goals, No. 9 in scoring, No. 11 in field goal percentage, No. 12 in defensive rebounding, No. 14 in rebounding

NCAA Rankings (top-150): No. 104 in points per game, No. 105 in field goal attempts, No. 107 in points, No. 124 in free throws, No. 129 in field goals, No. 132 in free throw attempts

- One of three Aztecs to start all 32 games and played at least 30 minutes in 23 contests.
- Became the 37th Aztec to score at least 30 points in a game when he totaled 30 at Wyoming (2/28).
- Led the team in scoring 18 times (14-4), in assists 13 times (8-5) & rebounds nine times (7-2).
- One of six players in the nation to average 16.9 points and 5.4 rebounds, while shooting 43.8 percent from the floor, 40.1 percent from the bonus distance, 77.9 percent from the line.
- One of two players in the nation, who in a minimum of 15 home games, averaged 18.2 points while shooting at least 48.2 percent from the floor (with a minimum of 195 shot attempts) and 46.4 percent (on a minimum of 69 3-point attempts)... and is the only Division I player returning in 2022-23 with those stats.

As a Junior at California (2020-21 Season)

Pac-12 Rankings: No. 3 in scoring, No. 8 in free throw percentage, No. 9 in 3-point field goals, No. 24 in 3-point field goal percentage

NCAA Rankings (top-100): No. 66 in points per game, No. 78 in free throws

As a Sophomore at California (2019-20 Season)

Pac-12 Rankings: No. 2 in free throw percentage, No. 5 in scoring, No. 7 in 3-point field goals, No. 8 in minutes, No. 10 in 3-point field goal percentage

NCAA Rankings (top-100): No. 81 in points, No. 84 in free throws, No. 98 in points per game

As a Freshman at California (2018-19 Season)

Pac-12 Rankings: No. 1 in 3-point field goal percentage, No. 10 in free throw percentage

Trending

- The only active player in Division I, whose first collegiate season was in 2018-19, who has at least 2,125 points, 635 rebounds and has shot at least .429 from both the field and at least .392 from 3-point range.
 - As an Aztec, when he shoots at least .400 from the floor, overall SDSU is 25-4 and when he does it at home. SDSU is 17-0.
- His 81 points in three games from Feb. 4-9, 2022 are the most in a three-game stretch for an Aztec since Jamaal Franklin scored 84 from Feb. 25-to-March 3, 2012.
- Is one of three active players, who began their career in 2018-19, with 2,125 career points, 635 rebounds and 283 assists (also: Taevion Kinsey of Marshall & Jayden Gardner of
- In 28 career MW games averages 17.8 points on 44.6 percent shooting (168-of-377), including 45.1 percent from distance (65-of-144), w/ 4.8 rebs, & 2.7 assists.
- In MW road games this season is averaging 16.8 points on 42.4 percent shooting, incl. 40.0 from distance and 80.0 percent from the charity stripe.
- In 38 games as an Aztec in which he has dished out multiple assists, SDSU is 28-10.

		ZUZZ	Z3	GAM	E-RI-	GAN	IE SIAI	1711	rz				
	Opponent	GS	MP	FG	3FG	FT	O-D-R	PF	TP	A	TO	s	В
	CAL STATE FULLERTON	*	23	2-7	0-2	4-4	2-2-4	2	8	2	1	1	0
	BRIGHAM YOUNG	*	29	3-16	0-1	0-0	1-3-4	2	6	2	0	0	0
t	at Stanford	*	22	3-10	1-5	0-0	0-5-5	4	7	0	2	0	1
	vs. Ohio State	*	18	6-11	4-6	2-2	1-0-1	5	18	1	2	0	0
	vs. Arizona	*	22	1-8	0-2	3-4	0-3-3	2	5	0	2	0	0
)	vs. Arkansas	*	35	9-20	1-7	4-5	0-7-7	1	23	1	1	3	0
,	UC IRVINE	*	24	5-12	1-3	3-4	2-4-6	1	14	2	4	1	0
	OCCIDENTAL	*	24	3-4	3-4	0-0	0-4-4	0	9	8	1	1	0
	TROY	*	30	7-10	1-3	4-4	1-3-4	-1	19	2	2	0	0
	vs. Saint Mary's	*	30	4-13	0-4	5-5	1-4-5	2	13	0	3	0	0
	KENNESAW STATE	*	22	2-7	0-3	0-0	0-2-2	1	4	4	3	1	0
	UC SAN DIEGO	*	23	2-4	1-3	0-0	0-6-6	0	5	1	2	1	_2
	AIR FORCE	*	31	9-12	6-7	3-5	1-2-3	1	27	1	0	1	0
	at UNLV	*	35	6-14	5-10	6-8	0-4-4	2	23	1	4	3	0
	at Wyoming	*	31	7-13	2-4	2-3	1-1-2	0	18	3	1	0	0
,	NEVADA	*	27	5-14	2-6	5-7	2-8-10	2	17	2	1	0	_1
,	NEW MEXICO	*	31	5-16	2-5	2-3	1-3-4	4	14	5	3	0	0
	at Colorado State	*	30	4-14	1-4	5-6	2-2-4	2	14	7	1	0	0
/	at Air Force	*	30	5-11	1-4	2-2	1-6-7	0	13	1	1	0	0
	UTAH STATE	*	21	2-10	0-3	0-0	0-1-1	2	4	3	0	1	0
	SAN JOSE STATE	*	22	5-13	1-2	3-3	0-0-0	1	14	2	0	0	0
	at Nevada	*	27	6-14	3-8	1-1	1-2-3	1	16	2	0	0	0
	BOISE STATE	*	25	1-6	0-4	1-2	0-0-0	2	3	0	1	0	0
1	at Utah State												
•	UNLV												_
	at Fresno State												
1	COLORADO STATE												
	at New Mexico												_
	at Boise State												

MISCELLANEOUS STATS/CAL & SAN DIEGO STATE RECORD

2022-	23 Season		Career	
Category	Games	SDSU W/L	Games	SDSU/Cal W/L
Double-Figure Scoring	14	10-4	111	55-56
15-Point Games	8	6-2	70	38-32
Double-Figure Rebounds	1	1-0	5	3-2
Double Doubles	1	1-0	5	3-2
Led TEAM in Scoring	10	6-4	72	35-37
Led TEAM in Rebounding	3	2-1	23	13-10
Led TEAM in Assists	5	4-1	35	21-14
Multiple Three-Pointers	8	6-2	73	37-36
Multiple Assists	12	10-2	78	44-34
Multiple Steals	2	1-1	19	10-9
One Turnover or Less	13	11-2	51	26-25

Consecutive Games	Current	Long
Consecutive Games Played	67	70
Without Fouling Out	19	35
Scoring A Point	121	121*
At Least One Three-Pointer	-	20
* - Denotes an active streak		

WYOMING

BRA	BRADLEY CAREER STATISTICS															* - at California				
Year	G-GS	MinAvg.	FG-FGA	Pct.	3P-3PA	Pct.	FT-FTA	Pct.	OR	DR	Reb	Avg.	PF-D	ΑT	TO	BS	ST	Pts	Avg.	
18-19*	31-19	879-28.0	109-264	.412	50-106	.472	69-87	.763	28	84	112	3.4	84-3	63	58	11	27	337	10.4	
19-20*	32-30	1062-33.2	181-414	.437	66-172	.384	131-151	.868	22	136	158	4.9	89-3	49	75	7	15	559	17.5	
20-21*	22-19	665-30.2	130-286	.455	40-110	.364	96-117	.821	23	79	102	4.6	59-2	37	61	4	8	396	18.0	
21-22	32-32	1007-31.5	186-425	.438	57-142	.401	113-145	.779	28	146	174	5.4	74-0	84	85	7	33	542	16.9	
22-23	23-23	614-26.7	102-259	.394	35-102	.343	55-68	.809	17	72	89	3.9	38-1	50	35	4	13	294	12.8	
TOTAL	140-123	4,231-30.2	707-1647	.429	248-632	.392	463-567	.817	118	517	635	4.5	344-9	284	314	33	96	2,125	15.2	
IOIAL	140-123	4,231-30.2	/0/-104/	.427	240-032	.372	403-307	.017	110	317	033	4.3	344-7	204	314	33	70	2,123	13.2	

SEASON HIGHS

Points

Season 8 vs. Occidental (12/2/22)

Rebounds

Season 1 vs. UC San Diego (12/20/22) 1 vs. Occidental (12/2/22)

Assists

Season 6 vs. Occidental (12/2/22)

Field Goals

Season 3 vs. Kennesaw State (12/12/22) 3 vs. Occidental (12/2/22)

Field Goals Attempted

Season 9 vs. Occidental (12/2/22)

Three-Point Field Goals

n 2 vs. Occidental (12/2/22)

Three-Point FG Attempted

eason 7 vs. Occidental (12/2/22)

Free Throws

Season 1 vs. Kennesaw State (12/12/22)

Free Throws Attempted

Season 2 vs. Kennesaw State (12/12/22)

Steals

Season 1 vs. Kennesaw State (12/12/22) 1 vs. Occidental (12/2/22)

Blocked Shots

Season

Minutes Played

Season 19:35 vs. Occidental (12/2/22)



21 • MILES BYRD

GUARD • 6-7 • 175 • FRESHMAN - HS STOCKTON, CALIF. (LINCOLN HIGH)

SDSU Record: 4-0 (1.000) MW Record: 0-0

Quick Hits

 A four-star prospect according to 247 Sports.com who was rated, at the time of his signing, the No. 89 recruit nationally, the No. 20 shooting guard and No. 10 overall in California.

As a Freshman (2022-23)

- Collegiate debut came vs Cal State Fullerton (11/7) where he knocked down his first FG attempt.
- Scored a season-high eight points, incl. a season-best two 3-pointers, and dished out a season-high six assists vs. Occidental (12/2).
- Was 3-of-3 vs. Kennesaw State (12/12), the second game, out of three appearances, where he is
 perfect from the floor (also: vs. Cal State Fullerton).
- Appeared in back-to-back games (vs. Kennesaw State & UC San Diego) for the first time in his
 college career.

High School

- A 2022 graduate of Lincoln High School in Stockton, California.
- A four-star prospect according to 247Sports.com who was rated, at the time of his signing, the No. 89 recruit nationally, the No. 20 shooting guard and No. 10 overall in California.
- In his senior campaign he averaged 17.2 points, 5.2 rebounds, 3.3 assists, 2.8 steals and 1.2 blocks according to MaxPreas.
- As a senior was a McDonald's All-American nominee, named first team All-Northern California by MaxPreps, first-team all-state by CalHiSports and the SacHiSports Winter Player of the Year, TCAL co-Most Valuable Player of the Year.
- In three varsity seasons, according to MaxPreps, his teams went 58-11, including 26-4 in Tri-City
 Athletic League (TCAL) action and, as a senior, won the TCAL title for the first time since 2018 and
 its first playoff game since 2013.
- He led the program to the state playoffs for the first time since 1982.
- In the classroom, earned inclusion on the West team of the All-Academic All-America Game as a senior and was an honor roll designee in six of his eight high school semesters
- In a shortened junior campaign, due to COVID, he averaged 16.8 points, 6.8 rebounds 3.5 assists, 3.5 steals and 2.2 blocks
- Chose San Diego State over the likes of Villanova, Washington, Minnesota, Saint Mary's, and Colorado State amona others.

Trendina

In his last three appearances, is averaging 12.3 minutes, 5.0 points on 6-of-12 shooting (50.0 percent) and is dishing out 2.0 assists.

	LULL	LJ	UAIN	- וע	UAII	IL JIAI	וועו	C.				
Opponent	GS	MP	FG	3FG	FT	O-D-R	PF	TP	Α	TO	S	В
CAL STATE FULLERTON		3	1-1	0-0	0-0	0-0-0	0	2	0	0	0	0
BRIGHAM YOUNG		DNP										
at Stanford		DNP										
vs. Ohio State		INJ										
vs. Arizona		INJ										
vs. Arkansas		INJ										
UC IRVINE		INJ										
OCCIDENTAL		20	3-9	2-7	0-0	0-1-1	0	8	6	3	1	0
TROY		DNP										
vs. Saint Mary's		DNP										
KENNESAW STATE		11	3-3	0-0	1-2	0-0-0	2	7	0	0	1	0
UC SAN DIEGO		6	0-0	0-0	0-0	0-1-1	_1_	0	0	_1_	0	0
AIR FORCE		INJ										
at UNLV		DNP										
at Wyoming		DNP										
NEVADA		DNP										
NEW MEXICO		DNP										
at Colorado State		DNP										
at Air Force		INJ										
UTAH STATE		DNP										
SAN JOSE STATE		DNP										
at Nevada		DNP										
BOISE STATE		DNP										
at Utah State												
UNLV												
at Fresno State												
COLORADO STATE												
at New Mexico												
at Boise State												
WYOMING												

2022-23 GAMF-BY-GAMF STATISTICS

MISCELLANEOUS STATS/ SAN DIEGO STATE KECOKD									
2022-	23 Season		Career						
Category	Games	SDSU W/L	Games	SDSU W/L					
Double-Figure Scoring	0	0-0	0	0-0					
15-Point Games	0	0-0	0	0-0					
Led SDSU in Scoring	0	0-0	0	0-0					
Led SDSU in Rebounding	0	0-0	0	0-0					
Led SDSU in Assists	0	0-0	0	0-0					
Multiple Three-Pointers	1	1-0	1	1-0					
One Turnover or Less	3	3-0	3	3-0					

MICCELLANGOUS STATE /CAN DIFCO STATE DECOM

Consecutive Games	Current	Long
Consecutive Games Played	-	2*
Without Fouling Out	4	4*
Scoring A Point	-	3
At Least One Three-Pointer	-	1
One Turnover or Less	2	2*

One Turnover or Less
* - Denotes an active streak

RYRD CARFFR STATISTICS

DINE	DIRD CARLER STATISTICS																		
Year	G-GS	MinAvg.	FG-FGA	Pct.	3P-3PA	Pct.	FT-FTA	Pct.	OR	DR	Reb	Avg.	PF-D	ΑT	TO	BS	ST	Pts	Avg.
22-23	4-0	40-10.0	7-13	.538	2-7	.286	1-2	.500	0	2	2	0.5	3-0	6	4	0	2	17	4.3

SEASON HIGHS

Points

eason 6 vs. Kennesaw State (12/12/22)

Rebounds

Season 8 vs. Occidental (12/2/22)

<u>Assists</u>

Season 3 vs. Kennesaw State (12/12/22)

3 vs. Occidental (12/2/22)

Field Goals

Season 2 vs. Kennesaw State (12/12/22)

2 vs. Occidental (12/2/22)

Field Goals Attempted

eason 5 vs. Kennesaw State (12/12/22)

5 vs. Occidental (12/2/22)

Three-Point Field Goals

Season 2 vs. Kennesaw State (12/12/22)

Three-Point FG Attempted

Season 4 vs. Kennesaw State (12/12/22)

Free Throws

Season 2 vs. UC San Diego (12/20/22)

F TI A.. . I

 Free Throws Attempted

 Season
 2 vs. UC San Diego (12/20/22)

 2 vs. Occidental (12/2/22)

Steals

Season

Blocked Shots

Season 1 vs. Occidental (12/2/22)

Minutes Played

Season 24:58 vs. Occidental (12/2/22)



25 • ELIJAH SAUNDERS

FORWARD • 6-8 • 240 • FRESHMAN - HS PHOENIX, ARIZ. (SUNNYSLOPE HIGH)

SDSU Record: 9-2 (.818) MW Record: 4-1 (.800)

Quick Hits

 A four-star prospect by 247Sports.com who was ranked No. 115 at his position nationally and No. 23 at power forward and No. 8 in Arizona.

As a Freshman (2022-23)

- Made his collegiate debut vs. Cal State Fullerton (11/7) playing nine minutes.
- Scored his first collegiate points vs. Occidental (12/2), also hauled in a game-best eight rebounds and recorded three assists.
- In hitting his first two 3-ptrs of the year, set a season-best w/ 6 points vs. Kennesaw State (12/12).

High School

- A 2022 graduate of Sunnyslope High School in Phoenix, Arizona.
- As a senior, averaged 22.3 points, 8.4 rebounds, and 2.4 assists per game according to MaxPreps and had 11 double doubles.
- Physically is ready to play immediately and can score from all three levels.
- In three seasons at Sunnyslope, according to MaxPreps, his teams went 69-10, including 23-3 in league play & never finished worse than second place and won the 2021 6A state championship and 2021-22 6A Southwest title finishing ranked No. 6 in the state.
- The Arizona Republic honored him with inclusion on its All-Arizona team following both his junior and senior compaigns.
- Chose San Diego State over the likes of Miami, Notre Dame, South Carolina, St. John's and Virginia, and multiple teams in the Mountain West.

Trending

- Appeared four consecutive games, from Kennesaw State to at UNLY, the longest such streak of his corper
- In the games against Kennesaw State & UC San Diego, averaged 4.0 points on 33.3 percent shooting (2-of-6) from the floor, 40.0 percent (2-of-5) from the bonus distance, with 1.5 rebounds and 2.0 assists.

	2022-23	GAM	E-BY-	GAN	ne stat	ISTI	CS				
Opponent	GS MP	FG	3FG	FT	O-D-R	PF	TP	Α	TO	s	В
CAL STATE FULLERTON	9	0-2	0-2	0-0	0-0-0	1	0	0	1	0	0
BRIGHAM YOUNG	DNP										
at Stanford	DNP										_
vs. Ohio State	DNP										
vs. Arizona	4	0-2	0-1	0-0	0-0-0	1	0	0	0	0	0
vs. Arkansas	DNP										
UC IRVINE	DNP										
OCCIDENTAL	25	2-5	0-1	0-2	3-5-8	0	4	3	2	0	_1
TROY	3	0-0	0-0	0-0	0-1-1	0	0	0	1	0	0
vs. Saint Mary's	DNP										
KENNESAW STATE	15	2-5	2-4	0-1	1-2-3	0	6	3	1	0	0
UC SAN DIEGO	10	0-1	0-1	2-2	0-0-0	0	2	1	1	0	0
AIR FORCE	6	0-0	0-0	0-0	0-1-1	0	0	0	0	0	0
at UNLV	3	0-0	0-0	0-0	0-0-0	0	0	0	1	0	0
at Wyoming	DNP										
NEVADA	DNP										
NEW MEXICO	4	0-0	0-0	0-0	0-2-2	0	0	_1_	0	0	0
at Colorado State	DNP										
at Air Force	DNP										
UTAH STATE	DNP										
SAN JOSE STATE	2	0-1	0-1	0-1	0-0-0	0	0	0	0	0	0
at Nevada	DNP										
BOISE STATE	2	1-2	0-1	0-0	0-1-1	1	2	0	0	0	0
at Utah State											
UNLV											
at Fresno State											
COLORADO STATE											
at New Mexico											
at Boise State											
WYOMING											

MISCELLANEOUS STATS/SAN DIEGO STATE RECORD

2022-	23 Season		Career	
Category	Games	SDSU W/L	Games	SDSU W/L
Double-Figure Scoring	0	0-0	0	0-0
15-Point Games	0	0-0	0	0-0
Led SDSU in Scoring	0	0-0	0	0-0
Led SDSU in Rebounding	1	1-0	1	1-0
Led SDSU in Assists	0	0-0	0	0-0
Multiple Three-Pointers	1	1-0	1	1-0
One Turnover or Less	10	8-2	10	8-2

Consecutive Games	Current	Lone
Consecutive Games Played	1	
Without Fouling Out	11	11
Scoring A Point	1	
At Least One Three-Pointer	-	
One Turnover or Less	8	8

^{* -} Nenotes an active strea

SAUNDERS CARFER STATISTICS

JAUI	IPEILS	CAILLIN 5	IAIISIIC																
Year	G-GS	MinAvg.	FG-FGA	Pct.	3P-3PA	Pct.	FT-FTA	Pct.	OR	DR	Reb	Avg.	PF-D	ΑT	TO	BS	ST	Pts	Avg.
22-23	11-0	83-7.5	5-18	.278	2-11	.182	2-6	.333	4	12	16	1.5	3-0	8	7	1	0	14	1.3

Points

18 vs. UC Irvine (11/29/22) Season 19 vs. UC San Diego (12/22/21) Career

Rebounds

11 at UNLV (12/31/22 Season 15 at Arizona State (12/10/20) Career

Assists

2 vs. Nevada (1/10/23) Season 2 at Wyoming (1/7/23) 2 vs. Troy (12/5/22) 4 vs. San José State (3/2/19) Career

Field Goals

7 vs. UC Irvine (11/29/22) Season Career 9 vs. UC San Diego (12/22/21)

Field Goals Attempted

11 vs. UC Irvine (11/29/22) Season Career 14 at UNLV (1/1/22)

Three-Point Field Goals

1 vs. UC San Diego (12/20/22) 1 - 2x, last: vs. UC San Diego (12/20/22) Career

Three-Point FG Attempted

1 vs. UC San Diego (12/20/22) Season 2 at Arizona State (12/10/20) Career

Free Throws

9 vs. Boise State (2/3/23) Season Career 9 vs. Boise State (2/3/23)

Free Throws Attempted

12 vs. Boise State (2/3/23) 12 vs. Boise State (2/3/23) 12 at Brigham Young (11/12/21)

Steals

4 vs. Brigham Young (11/11/22)

6 vs. Saint Marv's (12/22/20)

5 vs. New Mexico (1/31/22) Career

Season

Career

Blocked Shots 4 vs. Ohio State (11/21/22) Season

Minutes Played

30:38 vs. Troy (12/5/22) Season 34:12 vs. Utah State (2/15/22)

IN THE SDSU RECORD BOOK

CAREER

Blocked Shots No. 3 - 205

Field Goal Percentage No. 8 - .5402

Rebounds No. 3 - 803

Victories

No. 8 - 98

Conference Victories

No. 6 - 49 Starts

No. 4 - 114

Games

No. 10 - 131

SINGLE SEASON

Blocked Shots

No. 6 - 71 (2021-22)

Field Goal Percentage

No. 13 - .578 (2020-21)

TOTAL 130-114 2,781-21.4

484-21.0



NATHAN MENSAH

FORWARD • 6-10 • 230 • SENIOR - 4L LABADI. ACCRA. GHANA (FINDLEY PREP (NEV.))

2021-22

Mountain West Defensive Player of the Year, Mountain West All-Defensive Team, Third-Team All-Mountain West 2020-21

SDSU Record: 98-32 (.754) MW Record: 49-16 (.754)

HM All-Mountain West, MW All-Defensive Team, Dr. Jim Malik Academic Achievement Award Aztec Scholar-Athlete

0000 00 01115 BV 01115 STITISTICS

Quick Hits

- Utilizing the extra year of eligibility offered by the NCAA due to the COVID-19 pandemic.
- At Colorado State (1/18/23) became the second player in program history to achieve 800 points, 700 rebounds and 200 blocked shots (also: Leonard Allen - 1982-85) in his career.
- One of four active Division I players who are 6-10 or taller who have amassed at least 890 points, 800 rebounds, 200 blocks and hit two 3-pointers & the only one playing for the school where he started his college career.
- No. 11 active shot blocker in Division I (205 career blocks).

As a Senior (2022-23 Season)

MW Rankings: No. 3 in blocks, No. 6 in offensive rebounds, No. 9 in rebounds NCAA Rankings: No. 71 in blocks, No. 76 in blocks per game

- Totaled 10 points, on 5-of-6 from the floor, and grabbed 6 rebounds vs. Cal State Fullerton (11/7).
- 14-point, 10 rebound double double vs. Brigham Young (11/11) is his first of the campaign and seventh of his career.
- Posted a season-high 18 points off of 7-11 (63.6%) shooting from the floor in the win over UC Irvine (11/29).
- Knocked down his first 3-point attempts on the year, vs. UC San Diego (12/20).

As a Senior (2021-22 Season)

MW Rankings: No. 1 in blocks, No. 5 in offensive rebs, No. 7 in rebounds, No. 11 in defensive rebounds. No. 15 in steals.

NCAA Rankings: No. 26 in blocks, No. 30 in blocks per game, No. 146 in offensive rebounds per game, No. 166 in rebounds, No. 168 in rebounds per game, No. 304 in defensive rebounds per game

- Was one of five players nationally who are 6-10 or taller to block at least 71 shots and make at least one 3-pointer.
- Against Long Beach State (11/30) grabbed 11 rebounds without scoring a point and became the only Aztec to grab double digit boards without appearing in the scoring column, since the start of the 1996-97 season.
- Recorded a block in 30-of-32 appearances & had at least two blocks in 22 contests.

As a Junior (2020-21 Season)

MW Rankings: 3rd in blocks, 9th in offensive rebounds, 9th in rebounds, 14th in defensive rebounds NCAA Rankings: 64th in blocks, 97th in blocks per game, 170th in rebounds, 251st in offensive rebounds per game, 314th in rebounds per game, 333rd in double doubles

- Led the team in field goal percentage, offensive, defensive and overall rebounds, and blocks.
- Recorded his fifth and sixth career double doubles.
- Was one of three players in Div. I, to record at least 18 points, 13 rebounds and 6 blocks in a game and had the best shooting .889 (8-of-9 FGs) & free throw percentage 1,000 (2-of-2).
- Had nine games with multiple blocks including a career-high six vs. Saint Mary's (12/22).

As A Sophomore (2019-20 Season)

- Despite the limited number of games his 22 blocks would have still ranked ninth in the MW and extrapolated out to 32 games, he would have led the league with 54.
- Shot a team-leading 61.7 percent (37-of-60), regardless of the number of games played.

As a Freshman (2018-19 Season)

MW Rankings: 5th in blocks, 10th in offensive rebounds, 16th in rebounds.

1 000

.250

40-55

193-305

- 187 rebounds and a team-leading 39 blocks rank eighth and fourth, respectively, in SDSU's Division I freshman record book.
- Shot a team-high .541 (72-of-133) from the floor; the only player to shoot over .500 with a minimum of 100 shot attempts.
- Scored a season-high 16 points on 7-of-7 shooting against New Mexico, equaling a Mountain West & Viejas Arena single-game field goal percentage record.

60-110

349-646

.545

.540

1-1

2-8

- Only Aztec, since 1996-97, to shoot 100 percent with a minimum 3 FGA and 7 rebounds in a game. Has done it three times including vs. Arizona (11/21).
- Has at least one block in 56 of his last 65 games, including two or more in 35 of those 56 outings.
- Has shot at least 50.0 percent in 16-of-22 games this season & for his career, when he shoots at least 40.0 percent, SDSU is 72-22.
- In seven career double doubles, averages 13.9 points on 65.5 percent shooting (38-of-58) and 11.7 boards, and the Aztecs are 6-1 in those contests.
- After a medical issue in 2019-20 that cost him 19 games of the season, has played in 81 straight, the most among active Aztecs who have only played for SDSU in their career.

136

803

6.2

His 1.584 blocks per game rank fourth in program history, ahead of the likes of SDSU HoF player Michael Cage (1.053/game).

MEN	<u>SAH C</u>	<u>areer sta</u>	<u> TISTICS</u>																
Year	G-GS	MinAvg.	FG-FGA	Pct.	3P-3PA	Pct.	FT-FTA	Pct.	OR	DR	Reb	Avg.	PF-D	ΑT	TO	BS	ST	Pts	Avg.
18-19	34-20	642-18.9	72-133	.541	0-0	.000	46-65	.708	80	107	187	5.5	94-4	20	22	39	9	190	5.6
19-20	13-13	263-20.2	37-60	.617	0-0	.000	16-25	.640	27	62	89	6.8	30-0	4	14	22	10	90	6.9
20-21	28-27	600-21.4	88-152	.579	0-3	.000	51-85	.600	56	114	170	6.1	75-2	16	32	39	16	227	8.1
21-22	32-32	791-24.7	92-191	.482	1-4	.250	40-75	.533	76	145	221	6.9	89-4	20	40	71	27	225	7.0

.633

46

285

90

518

	2022	2-23	GAM	E-BY	-GAN	NE STAT	ISTI	CS				
Opponent	GS	MP	FG	3FG	FT	O-D-R	PF	TP	Α	TO	s	В
CAL STATE FULLERTON	*	23	5-6	0-0	0-0	1-5-6	3	10	0	0	1	1
BRIGHAM YOUNG	*	28	4-6	0-0	6-8	4-6-10	2	14	1	1	4	3
at Stanford	*	22	1-2	0-0	0-1	1-5-6	2	2	0	3	0	0
vs. Ohio State	*	23	1-3	0-0	0-0	2-3-5	2	2	0	1	0	4
vs. Arizona	*	24	3-3	0-0	3-4	3-4-7	2	9	0	0	2	1
vs. Arkansas	*	-11	1-2	0-0	0-0	1-3-4	5	2	1	2	1	0
UC IRVINE	*	26	7-11	0-0	4-6	1-5-6	2	18	0	2	1	2
OCCIDENTAL	*	9	2-4	0-0	0-0	1-1-2	0	4	1	0	1	_1
TROY	*	31	3-5	0-0	1-2	4-5-9	0	7	2	1	1	1
vs. Saint Mary's	*	18	2-4	0-0	0-0	2-2-4	5	4	0	2	0	1
KENNESAW STATE	*	19	2-4	0-0	2-2	1-8-9	1	6	0	0	0	3
UC SAN DIEGO		17	2-7	1-1	1-2	0-3-3	_1_	6	0	4	1	2
AIR FORCE	*	18	1-4	0-0	0-0	2-5-7	_1_	2	0	_1_	0	2
at UNLV	*	26	0-5	0-0	3-4	4-7-11	1	3	1	1	1	3
at Wyoming	*	18	3-6	0-0	1-1	2-1-3	2	7	2	0	1	1
NEVADA	*	29	3-4	0-0	2-2	2-3-5	0	8	2	0	1	0
NEW MEXICO	*	21	4-4	0-0	0-0	1-4-5	5	8	0	2	1	2
at Colorado State	*	25	2-6	0-0	2-3	2-4-6	3	6	0	0	1	3
at Air Force	*	14	2-6	0-0	0-0	4-2-6	3	4	0	1	0	2
UTAH STATE	*	20	4-6	0-0	2-4	2-2-4	1	10	0	0	1	0
SAN JOSE STATE	*	17	3-5	0-0	2-2	2-6-8	3	8	0	1	0	0
at Nevada	*	20	1-3	0-0	2-2	3-1-4	3	4	0	3	0	0
BOISE STATE	*	25	4-4	0-0	9-12	1-5-6	1	17	0	1	0	2
at Utah State												
UNLV												
at Fresno State												
COLORADO STATE												
at New Mexico												
at Boise State												
WYOMING												

ISCELLANEOUS STATS/SAN DIEGO STATE RECORD

2022-23 Season		Career		
Category	Games	SDSU W/L	Games	SDSU W/L
Double-Figure Scoring	5	5-0	32	27-5
15-Point Games	2	2-0	9	8-1
10-Rebound Games	2	2-0	17	15-2
Double-Doubles	11	1-0	7	6-1
Led SDSU in Scoring	2	2-0	10	6-4
Led SDSU in Rebounding	12	11-1	53	42-11
Led SDSU in Assists	0	0-0	1	1-0
One Turnover or Less	16	15-1	96	72-24

Consecutive Games	Current	Lon
Double-Figure Scoring	1	
Double-Figure Rebounding	-	
Consecutive Games Played	83	83
Without Fouling Out	6	2
Scoring A Point	23	3
With A Block	1	2
One Turnover or Less	1	1

48-3

336-13

70

26

205

134

161

893

80

7 0

Season 12 at UNLV (12/31/22) Career 14 at Air Force (1/22/21)

Rebounds Season

Career

8 at Air Force (1/21/23) 8 at Air Force (1/21/23) 8 at Colorado State (2/4/22) 8 vs. Colorado State (1/8/22) 8 at UNLV (1/1/22)

Assists

Season 4 vs. Saint Mary's (12/10/22) 4 vs. Saint Mary's (12/10/22) Career

Field Goals

6 at UNLV (12/31/22) Season 6 at UNLV (12/31/22)

Field Goals Attempted

7 at UNLV (12/31/22) Season 9 vs. UCLA (11/25/20) Career 9 at Brigham Young (11/9/19)

Three-Point Field Goals

Season 1 vs. Boise State (2/3/23) 1 - 9x; last: vs. vs. Boise State (2/3/23)

Three-Point FG Attempted

1 vs. Boise State (2/3/23) 1 at Wyoming (1/7/23) 1 vs. Arizona (11/22/22) 1 vs. Brigham Young (11/11/22) 3 vs. Pepperdine (12/6/20) Career

Free Throws

5 at Nevada (1/31/23) Season 5 at Nevada (1/31/23) Career

Free Throws Attempted

6 at Nevada (1/31/23) Season Career 8 vs. UC Irvine (11/27/20)

Steals

Season 3 at Stanford (11/15/22) 4 at UNLV (1/1/22) Career 4 at Colorado State (2/12/19)

Blocked Shots

2 vs. Boise State (2/3/23) 2 vs. San Jose State (1/28/23) Caree 2 - 10x; last: vs. Boise State (2/3/23)

Minutes Played

28:09 vs. Arkansas (11/23/22) Season 30:34 vs. Creighton (3/17/22) Career

33 • AGUEK AROP

(ah-GWOOK ah-ROPE)

FORWARD • 6-6 • 220 • SENIOR - 4L OMAHA, NEB. (OMAHA SOUTH HIGH)

SDSU Record: 88-31 (.739) MW Record: 48-15 (.762)

Quick Hits

- Is utilizing the extra year of eligibility offered by the NCAA due to the COVID-19 pandemic.
- Generally does not practice, to limit wear and tear on his body.
- In 67-of-119 career games, his defensive boards are fewer than or equal to his offensive rebounds.
- When he totals more offensive than defensive boards in a game (36 times), SDSU is 29-7 and in games where his offensive rebounds are greater than or equal his defensive numbers (66 times) SDSU is 53-13.
- Grabbed 95 offensive rebounds in 869 minutes in the previous three seasons, an average of 4.4 offensive boards per 40 minutes played.
- In the previous three years pulled down more offensive (95) than defensive rebounds (83).
- Does all the little things that don't end up in the box score, but are needed to win games.

As a Senior (2022-23 Season)

- In 10 minutes vs. Cal State Fullerton (11/7) scored 2 pts, grabbed a rebound & had a steal.
- Against Brigham Young, became the third Aztec on the roster to play in at least 100 career games
- Picked up a then season-best six points on 3-of-3 shooting from the floor vs. Stanford (11/15).
- Against Arkansas (11/23) scored 7 pts, the 5th time (4-1) in his career where he shot 100 percent in a game w/ a minimum of 3 FGA.
- Dished out a career-high 4 assists vs. Saint Mary's (12/10).

As a Senior (2021-22 Season)

MW Rankings: No. 10 in offensive rebounds

- Appeared in 24 games, the most since he played in 31 as a freshman.
- Matched single-season bests for field goals (37) and 3-pointers (3) and set a new career-high with
- Snatched 39 offensive boards, a single-season high, and his 82 total rebounds was one off his
- Set a career-high at UNLV (1/1) with 8 rebounds and then matched it vs. Colorado State (1/8), & at Colorado State (2/4).
- Was 6-of-7 at UNLY w/ a season-best 12 points, and matched a season best with five rebounds.

As a Junior (2020-21 Season)

- Limited to 20 games, including earning his first seven career starts.
- In 9-of-20 games, totaled more offensive than defensive boards, including a season and career-high five offensive boards vs. San Jose State (2/8).
- For the second consecutive season grabbed more offensive (30) than defensive rebounds (16).
- Scored a career-high 14 points at Air Force (1/22) where he went 5-of-5 from the floor and 4-of-6 from the line.

As a Sophomore (2019-20 Season

- Due to injury was limited to 22 games, all off the bench.
- The only Aztec to record more offensive rebounds (26) than defensive boards (24).
- In 11-of-22 games he had either more offensive than defensive rebounds or the two stats were equal.

BRIGHAM YOUNG 1-3 0-1 0-2 1-3-4 0-0 0-0 3-3 0-0-0 vs. Ohio State 2-3 0-0 2-2 1-3-4 vs. Arizona 18 3-4 0-1 0-0 1-2-3 vs. Arkansas 3-3 0-0 1-2 **UC IRVINE** 1-2 0-0 0-0 1-2-3 OCCIDENTAL 20 4-5 0-0 0-0 TROY vs. Saint Mary's 3-5 0-0 0-0 KENNESAW STATE 1-2 0-0 0-0 0-0-0 UC SAN DIEGO 10 2-2 0-0 0-0 1-0-1 0-0 0-0 0-0 0-1-1 4-1-5 at UNLV 6-7 0-0 0-0 at Wyomin 1-2 0-1 0-0 1-0-1 NEVADA 8 0-0 0-0 0-0 0-0-0 NEW MEXICO at Colorado State 2-3 0-0 1-1 0-3-3 23 2-4 0-0 0-0 2-6-8 12 1-1 0-0 0-0 1-1-2 at Air Force UTAH STATE SAN JOSE STATE 1-1 0-0 3-4 0-1-1 at Nevada 2-2 0-0 5-6 0-2-2 BOISE STATE 13 3-4 1-1 0-0 0-4-4 at Utah State at Fresno State COLORADO STATE at New Mexico

2022-23 GAME-BY-GAME STATISTICS

FG 3FG FT O-D-R PF

1-1 0-0 0-2 0-1-1

MISCELLANEOUS STATS/SAN DIEGO STATE RECORD

2022-	23 Season		Career	
Category	Games	SDSU W/L	Games	SDSU W/L
Double-Figure Scoring	1	1-0	6	5-1
15-Point Games	0	0-0	0	0-0
Led SDSU in Scoring	0	0-0	0	0-0
Led SDSU in Rebounding	1	1-0	5	3-2
Led SDSU in Assists	1	0-1	4	2-2
Multiple Steals	1	1-0	14	8-6
One Turnover or Less	19	15-4	96	70-26

Consecutive Games	Current	Long
Consecutive Games Played	6	17
Without Fouling Out	116	116*
Scoring A Point	6	16
One Turnover or Less	8	12

CAL STATE FULLERTON

IN THE SDSU RECORD BOOK

CAREER

Victories No. 11 - 88

Conference Victories

No. 8 - 48

As a Freshman (2018-19 Season)

- Had at least one offensive rebound in 10-of-11 games to finish the season.
- Enjoyed two games in double figure scoring; vs. Brown (11 pts.) and vs. New Mexico (10 pts.)
- Had 83 rebounds in just 453 minutes this season (7.3 rebounds per 40 minutes).

- When he grabs at least one offensive rebound, the Aztecs are 59-22, and when he has two or more offensive boards, SDSU has a 31-9 record.
- Has shot .500 or better in 18-of-21 appearances this season and in 62 career games is 50-12 when he shoots at least .500 from the field.
- Is playing a career-high 15.7 minutes per game in 2022-23.
- For his career, per 40 minutes played, averages 10.5 points, 7.6 rebounds, 2.0 assists, 1.8 steals and 1.0 blocks.
- 149 of his 315 career rebounds (47.3 percent) have come on the offensive glass.

AROP CARFFR STATISTICS

AILVI	SAIL!	LIN SIAIIS	1145																
Year	G-GS	MinAvg.	FG-FGA	Pct.	3P-3PA	Pct.	FT-FTA	Pct.	OR	DR	Reb	Avg.	PF-D	AT	TO	BS	ST	Pts	Avg.
18-19	31-0	453-14.6	37-83	.446	3-15	.200	19-31	.613	34	49	83	2.7	48-1	30	26	18	17	96	3.1
19-20	22-0	218-9.9	32-64	.500	0-6	.000	5-8	.625	26	24	50	2.3	23-0	8	13	5	8	69	3.1
20-21	20-7	278-13.9	33-68	.485	2-13	.154	15-31	.484	30	16	46	2.3	45-0	13	18	3	14	83	4.2
21-22	25-0	375-15.0	37-81	.457	3-9	.333	11-25	.440	39	43	82	3.3	36-0	13	21	7	25	88	3.5
22-23	21-0	326-15.5	42-57	.737	1-4	.250	12-19	.632	20	34	54	2.6	38-0	18	15	8	11	97	4.6
TOTAL	119-7	1,650-13,9	181-353	.513	9-47	.191	62-114	.544	149	166	315	2.6	190-1	82	93	41	75	433	3.6



GAME 1

No. 19 San Diego State 80 Cal State Fullerton 57

Nov. 7, 2022 | San Diego, Calif. Steve Fisher Court at Viejas Arena | Att: 11,923

SAN DIEGO - Darrion Trammell hit three 3-pointers during a 29-10 run to open the second half and finished with 18 points for No. 19 San Diego State, which beat Cal State Fullerton 80-57 Monday night to begin one of the most eagerly anticipated seasons in school history.

Fellow newcomer Jaedon LeDee and Lamont Butler scored 11 points apiece and Nathan Mensah had 10 for the Aztecs, who won their 10th straight opener and their 17th in 18 seasons.

Vincent Lee scored 11 and Jalen Harris 10 for the Titans, the defending Big West Conference champions.

SDSU was the preseason pick to win the Mountain West Conference and Trammell was selected preseason newcomer of the year.

"I just play basketball," Trammell said. "All the accolades are nice but I came here to win. I have bigger things on my mind, tournament dreams. I'm all about the team."

Trammell made a 3-pointer to open the game. The Titans stayed close throughout the first half and the Aztecs made only two shots in the last five minutes to lead 32-25 at halftime.

But SDSU came to life in the opening minutes of the second half. Trammell hit a 3 and Keshad Johnson and Matt Bradley had slam dunks for a 44-29 lead that prompted the Titans to call a timeout. SDSU continued to pour it on with two more 3-pointers from Trammell and 3s from Butler and Micah Parrish. The Aztecs pushed the lead to 61-35 with 11:25 to go.

"We can wear teams down," Trammell said. "We've got a very deep team. Everyone has their own thing that they do. That's definitely going to carry us deep all year."

San Diego State coach Brian Dutcher said the Aztecs had too many turnovers in the first half so he called more set plays in the second half to get them into a pattern.

"I don't want to do that. I want to run, I want to play free and I want them to make better decisions on the break," Dutcher said. "I think that will come as the season goes on.

Cal State Ful		3FG	FT	R	F	TP	Α	TO.	S	В	MP
Lee *	3-5	0-0	5-6	5	3	11	2	1	0	1_	27
Harris *	5-11	0-2	0-1	0	3	10	1_	4	_1_	0	26
Jones *	2-8	2-5	3-3	2	3	9	0	4	0	0	31
Wrightsell Jr. *	3-10	0-6	2-2	3	2	8	1	5	0	0	28
San Antonio *	1-2	0-0	0-0	3	5	2	_1_	_1_	0	0	27
Eaton	2-4	0-1	0-0	3	_1_	4	_1_	1_	1	0	14
<u>Wade</u>	1-4	0-2	1-1	7	_1_	3	0	1_	0	2	22
Bastian	1-1	0-0	1-2	1	1	3	0	0	2	0	9
Doumbia	0-0	0-0	1-2	1	_1_	_1_	0	_1_	_1_	0	4
Carper	2-6	2-6	0-0	_1_	0	6	0	0	_1_	0	9
Blackmore	0-0	0-0	0-0	0	0	0	0	0	0	0	3
TEAM				5				0			
Totals	20-51	4-22	13-17	31	20	57	6	18	6	3	200
San Diego St	ate FG	3FG	FT	R	F	TP	Α	TO	S	В	MP
Johnson *	1-4	0-1	2-4	3	1	4	2	1	0	0	17
Mensah *	5-6	0-0	0-0	6	3	10	0	0	1	1	23
Butler *	5-10	1-4	0-0	3	3	11	6	1	4	0	23
Trammell *	6-7	4-5	2-2	2	1	18	1	2	3	0	24
Bradley *	2-7	0-2	4-4	4	2	8	2	1	1	0	23
LeDee	4-9	0-1	3-6	4	1	11	3	1	1	0	18
Seiko	1-1	1-1	3-3	- 1	- 1	6	- 1	0	0	0	16
Parrish	1-3	1-1	2-2	0	0	5	2	1	1	0	21
Arop	1-1	0-0	0-2	1	2	2	0	1	1	0	10
Saunders	0-2	0-2	0-0	0	_1_	0	0	1_	0	0	9
Byrd	1-1	0-0	0-0	0	0	2	0	0	0	0	3
Barnett	0-0	0-0	0-0	1	0	0	1	2	0	0	4
Johnson Jr.	0-0	0-0	0-0	0	1	0	0	0	0	0	4
Alger	1-1	1-1	0-0	0	0	3	0	0	0	0	2
Ty. Broughton	0-0	0-0	0-0	0	0	0	0	1_	0	0	<u>2</u>
Tr. Broughton	0-0	0-0	0-0	0	0	0	0	0	0	0	2
TEAM				5				0			
Totals	28-52	8-18	16-23	30	16	80	18	12	12	- 1	200

Halftime: San Diego State 32, Cal State Fullerton 25. FG%: San Diego State 42.3, Cal State Fullerton 40.7. 3FG%: San Diego State 25.0, Cal State Fullerton 0.0. FT%: Cal State Fullerton 100, San Diego State 66.7. Officials: John Higgins, Mike Reed, Tommy Johnson. Technicals: none.



GAME 2

No. 19 San Diego State 82 Brigham Young 75

Nov. 11, 2022 | San Diego, Calif. Steve Fisher Court at Viejas Arena | Att.: 12,414

SAN DIEGO - Jaedon LaDee scored 26 points and Darrion Trammell added 21 to help No. 19 San Diego State beat rival BYU 82-75 on Friday night.

San Diego State led by two with 2 minutes left when Trammell hit a 3-pointer with the shot clock winding down to almost zero. BYU then respond to get back within two with 83 seconds left.

LaDee sealed the game with a layup that gave the Aztecs a fivepoint lead.

Spencer Johnson scored 17 points and Rudi Williams added 15 for BYU.

After a lackluster opening half, the Aztecs turned up their offense in the back-and-forth second half, but were unable to solve BYU's aggressive defense until the final minutes.

"I don't know if it was poetry, but it was hard-fought basketball," said Aztecs coach Brian Dutcher. "We've worn teams down in the first couple of games. We continue to play hard, even though we don't play great all the time. We just made enough plays to get a win today."

For BYU, San Diego State proved to be "a different animal" than Idaho State, the Cougars' season-opening opponent last Monday, reflecting Pope's post-game warning to his team after that tight five-point win.

Last Monday, when San Diego State opened its season with a convincing 80-57 win at home over Cal State Fullerton, 14 of its roster players saw action. That wasn't the case against BYU, as Dutcher went with his core starting lineup, with only four subs coming off the heach

The Aztecs more than lived up to their preseason billing as a Top 20 team, which gave their raucous 2,500-strong student cheering section known as "The Show" plenty to cheer and jeer about.

Despite the loss, the Cougars retain a 50-26 overall advantage against SDSU. A year from now, the two teams are scheduled to meet in a non-conference game after BYU's move to the Big 12, ending 11 seasons in the WCC.

Friday night's first half ended with BYU holding a 4-point lead, 40-36 lead.

BIG PICTURE

San Diego State: The Aztecs are widely favored to win the league title again under sixth-year coach Brian Dutcher.

Brigham You	ng FG	3FG	FT	R	F	TP	Α	TO	S	В	MP
George *	4-7	2-3	1-1	6	4	-11	2	2	1	0	30
Traore *	5-6	0-0	4-4	4	4	14	1	2	0	1	24
Robinson *	2-10	1-7	0-0	3	5	5	0	1	0	1	20
Williams *	6-12	1-5	2-4	4	1	15	3	8	3	0	29
Johnson *	7-11	3-5	0-0	7	2	17	_1_	2	0	0	33
Waterman	0-1	0-0	1-2	1	3	1	0	0	0	0	10
Ally Atiki	1-5	0-0	1-3	4	2	3	0	0	0	2	16
Stewart	1-6	1-5	1-2	1	3	4	1	1	1	0	12
Hall	1-2	0-0	0-0	1	2	2	2	4	0	0	15
Saunders	1-1	1-1	0-0	3	0	3	0	0	0	0	11
TEAM				3				0			
Totals	28-61	9-26	10-16	37	26	75	10	20	5	4	200
San Diego St	ate FG	3FG	FT	R	F	TP	Α	TO	S	В	MP
San Diego St Johnson *	ate FG 2-3	3FG 0-0	FT 0-0	R 2	F 2	TP 4	A	TO	S	B	<u>MP</u> 7
Johnson *	2-3	0-0	0-0	2	2	4	0	0	0	0	7
Johnson * Mensah *	2-3 4-6	0-0 0-0	0-0 6-8	10	2	4 14	0 1	0	0	0	7 28
Johnson * Mensah * Butler *	2-3 4-6 2-4	0-0 0-0 1-2	0-0 6-8 0-0	10	2 2 4	4 14 5	0 1 4	0 1 4	0 4 6	0 3 0	7 28 23
Johnson * Mensah * Butler * Trammell *	2-3 4-6 2-4 6-13	0-0 0-0 1-2 3-5	0-0 6-8 0-0 6-8	2 10 2 3	2 2 4	4 14 5 21	0 1 4 4	0 1 4	0 4 6	0 3 0 0	7 28 23 35
Johnson	2-3 4-6 2-4 6-13 3-16	0-0 0-0 1-2 3-5 0-1	0-0 6-8 0-0 6-8 0-0	2 10 2 3 4	2 2 4 1 2	4 14 5 21 6	0 1 4 4 2	0 1 4 1 0	0 4 6 1 0	0 3 0 0	7 28 23 35 29
Johnson	2-3 4-6 2-4 6-13 3-16 0-1	0-0 0-0 1-2 3-5 0-1 0-1	0-0 6-8 0-0 6-8 0-0 0-0	2 10 2 3 4 2	2 2 4 1 2 3	4 14 5 21 6 0	0 1 4 4 2	0 1 4 1 0	0 4 6 1 0	0 3 0 0 0	7 28 23 35 29 16
Johnson	2-3 4-6 2-4 6-13 3-16 0-1 8-16	0-0 0-0 1-2 3-5 0-1 0-1 0-2	0-0 6-8 0-0 6-8 0-0 0-0 7-11	2 10 2 3 4 2 6	2 2 4 1 2 3 3	4 14 5 21 6 0 23	0 1 4 4 2 1 0	0 1 4 1 0	0 4 6 1 0 0	0 3 0 0 0 0	7 28 23 35 29 16 29
Johnson	2-3 4-6 2-4 6-13 3-16 0-1 8-16 0-3	0-0 0-0 1-2 3-5 0-1 0-1 0-2	0-0 6-8 0-0 6-8 0-0 0-0 7-11 7-8	2 10 2 3 4 2 6 2	2 2 4 1 2 3 3	4 14 5 21 6 0 23 7	0 1 4 4 2 1 0	0 1 4 1 0 0 3	0 4 6 1 0 0 1 3	0 3 0 0 0 0	7 28 23 35 29 16 29

Halftime: Brigham Young 40, San Diego State 36. FG%: Brigham Young 45.9, San Diego State 40.0. 3FG%: Brigham Young 34.6, San Diego State 28.6. FT%: San Diego State 70.3, Brigham Young 62.5. Officials: David Hall, Randy McCall, Verne Harris. Technicals: none.



GAME 3 No. 17 San Diego State 74 Stanford 62

Nov. 15, 2022 | Stanford, Calif. Maples Pavilion | Att.: 3.945

STANFORD, Calif. — Jaedon LeDee scored 10 of his 14 points in the first half and No. 17 San Diego State beat Stanford for the first time. 74-62 on Tuesday night.

The Aztecs (3-0) never trailed to improve to 1-4 in the series. "We play pretty hard against anybody we play," San Diego State coach Brian Dutcher said. "I told them that we're on a really hard five-game stretch — BYU at home, Stanford at home and then three in Maui. Let's see how we do, if we're ready for that kind of challenge."

Lamont Butler had 11 points and six assists and Keshad Johnson added 11 points for the Aztecs.

Spencer Jones led Stanford (1-2) with 15 points, six rebounds and three blocks. Harrison Ingram had 11 points.

"We knew coming in it would be a battle and we'd have to play our A game to be able to get there," Stanford coach Jerod Haase said. "I don't think we played our A game but I also think that they certainly deserve a lot of credit for playing really well."

San Diego State had a 10-0 run early to open a 17-5 advantage and led by 17 in the first half.

Stanford closed the half on a 6-0 spurt to cut it to 41-30. The Cardinal later had a 10-2 run to get within six with 10:10 remaining, but the Aztecs answered with a 16-6 surge to put it out of reach.

"We kind of jumped on them in that first half a little bit and then they kind of fought back, as I thought," LeDee said. "We knew that they were going to fight back. They're at home. They're talented. It's just a little adversity for us. But we just kept wearing them down."

San Diego State scored 21 points off 17 Stanford turnovers. The Aztecs shot 51% from the field, making 8 of 21 3-point attempts. "I was most pleased that our point guards had 12 assists and one turnover," Dutcher said. "That kind of play from the point guard position will get you wins."

BIG PICTURE

The Aztecs were victorious in their first road game of the season, fighting off every Stanford run in the second half. San Diego State displayed its depth and balance offensively, along with its usual tenacious defense. The Aztecs showed why they were picked first in the preseason Mountain West poll.

San Diego	State	FG	3FG	FT	R	F	TP	Α	TO	S	В	MP
Johnson	*	5-8	1-3	0-1	2	1	11	0	1	1	0	24
Mensah	*	1-2	0-0	0-1	6	2	2	0	3	0	0	22
Butler	*	3-5	2-3	3-4	0	3	11	6	0	1	1	28
Trammell	*	0-5	0-2	6-7	3	6	6	6	1_	4	0	29
Bradley	*	3-10	1-5	0-0	5	4	7	0	2	0	_1_	22
Seiko		2-3	2-3	2-2	3	_1_	8	_1_	1	0	0	22
Parrish		3-7	2-5	1-1	2	4	9	0	0	0	0	18
LeDee		6-8	0-0	2-2	4	2	14	0	1	0	0	22
Arop		3-3	0-0	0-0	0	4	6	2	1	3	0	12
TEAM					2				1			
Totals	2	6-51	8-21	14-18	27	21	74	15	11	9	2	200
Stanford		FG	3FG	FT	R	F	TP	Α	TO	S	В	MP
Stanford Keefe	*	FG 3-5	3FG 0-0	FT 3-5	R 4	F 2	TP 9	A	TO 2	S	B	MP 24
	*											
Keefe		3-5	0-0	3-5	4	2	9	0	2	0	0	24
Keefe Angel	*	3-5 3-5	0-0 0-2	3-5 3-4	4	2	9	0	2	0	0	24 28
Keefe Angel Ingram	*	3-5 3-5 4-9	0-0 0-2 1-3	3-5 3-4 2-2	4 4	2 2 5	9 9 11	0	3	0 0	0 0	24 28 32
Keefe Angel Ingram O'Connell	*	3-5 3-5 4-9 0-2	0-0 0-2 1-3 0-2	3-5 3-4 2-2 1-2	4 4 2	2 2 5 4	9 9 11 1	0 1 2	2 3 3 2	0 0 0	0 0 1 0	24 28 32 22
Keefe Angel Ingram O'Connell Jones	*	3-5 3-5 4-9 0-2 0-4	0-0 0-2 1-3 0-2 0-1	3-5 3-4 2-2 1-2 0-1	4 4 4 2 3	2 2 5 4 3	9 9 11 1 0	0 1 2 1 3	2 3 3 2 2	0 0 0 1	0 0 1 0	24 28 32 22 27
Keefe Angel Ingram O'Connell Jones Silva	*	3-5 3-5 4-9 0-2 0-4 2-5	0-0 0-2 1-3 0-2 0-1 0-1	3-5 3-4 2-2 1-2 0-1 1-1	4 4 4 2 3 0	2 2 5 4 3	9 9 11 1 0 5	0 1 2 1 3 2	2 3 3 2 2 2	0 0 0 1 1	0 0 1 0 0	24 28 32 22 27 16
Keefe Angel Ingram O'Connell Jones Silva Jones	*	3-5 3-5 4-9 0-2 0-4 2-5 4-15	0-0 0-2 1-3 0-2 0-1 0-1 2-7	3-5 3-4 2-2 1-2 0-1 1-1 5-7	4 4 4 2 3 0 6	2 2 5 4 3 3	9 9 11 1 0 5 15	0 1 2 1 3 2	2 3 3 2 2 2	0 0 0 1 1 0	0 0 1 0 0 0	24 28 32 22 27 16 26
Keefe Angel Ingram O'Connell Jones Silva Jones Raynaud	*	3-5 3-5 4-9 0-2 0-4 2-5 4-15 3-5	0-0 0-2 1-3 0-2 0-1 0-1 2-7	3-5 3-4 2-2 1-2 0-1 1-1 5-7 1-2	4 4 4 2 3 0 6 3	2 2 5 4 3 3	9 9 11 1 0 5 15 7	0 1 2 1 3 2 1	2 3 3 2 2 2	0 0 0 1 1 0 1	0 0 1 0 0 0 0 3	24 28 32 22 27 16 26

Halftime: San Diego State 41, Stanford 30. FG%: San Diego State 59.3, Stanford 40.7. 3FG%: San Diego State 50.0, Stanford 22.2. FT%: San Diego State 100.0, Stanford 85.7. Officials: Tony Padilla. Mike Reed. Greaory Nixon. Technicals: none.



GAME 4

No. 17 San Diego State 88 Ohio State 77

Nov. 21, 2022 | Lahaina, Maui Lahaina Civic Center| Att.: 2,400

LAHAINA, Maui — Matt Bradley scored 18 points before fouling out in the final minutes and helped No. 17 San Diego State rally from a slow start to beat Ohio State 88-77 Monday night in the first round of the Maui Invitational.

Lamont Butler and Micah Parrish had 15 points apiece and Adam Seiko added 14 for the Aztecs (4-0).

Sean McNeil scored 20 of his 22 points in the second half for Ohio State (3-1), which was playing away from Columbus for the first time this season. Brice Sensabuagh scored 17 and Bruce Thornton 13.

Ohio State threatened to turn the momentum three times in the final minutes but the Aztecs answered each time.

Tanner Holden made a dunk and was fouled by Bradley, which was determined to be flagrant. He made both free throws to pull the Buckeyes to 80-72. Sensabaugh made one of two free throws for the Buckeyes before Parrish drained a 3 to give the Aztecs a double-digit lead.

Bradley fouled out with 2:53 left and Thornton made both free throws to pull the Buckeyes to 83-75.

Darrion Trammell of SDSU then made two free throws with 1:49 left.

In a crazy sequence with more than 13 minutes left, the Buckeyes closed within four points but then saw SDSU extend the lead back to double digits. Sensabaugh made a 3-pointer and there was a foul away from the play allowing the Buckeyes to keep the ball, and McNeil made a jumper to pull OSU to 51-47.

But the Aztecs came back to score eight points in less than a minute to jump ahead 59-47. Parrish had consecutive 3s and Butler had a steal and fed Aguek Arop for a layup. The Aztecs extended the run to 17-5 on a 3-pointer by Seiko.

Bradley made 4 of 6 3-pointers, including one to start the second half for a 40-26 lead. He scored 10 points in the first half, when the Aztecs missed their first eight shots and fell behind 5-0 before Seiko made a jumper about five minutes in to get SDSU on the board. Bradley began to heat up, including hitting two 3-pointers

Seiko and Lamont Butler also hit big 3s to help the Aztecs to a 37-26 halftime lead.

GAME 5



No. 14 Arizona 87 No. 17 San Diego State 70

Nov. 22, 2022 | Lahaina, Maui Lahaina Civic Center| Att.: 2.400

LAHAINA, Maui — Courtney Ramey and Kerr Kriisa scored 21 points apiece and No. 14 Arizona pulled away in the second half to beat 17th-ranked San Diego State 87-70 on Tuesday night in the semifinals of the Maui Invitational.

Arizona (5-0) will play No. 10 Creighton in Wednesday's championship game. San Diego State will take on No. 9 Arkansas in the consolution finals

Azuola Tubelis had all 14 of his points in the first half and Ramey scored 12 for Arizona. A twisting layup by Tubelis on an alley-oop pass gave the Wildccats a 31-15 lead at 5:06 before intermission. Darrion Trammell hit a 3-pointer for San Diego State and turned two steals into layups to help the Aztecs close out the half on an 18-6 run to get within 37-33.

Keshad Johnson had two rebound baskets and a three-point play dunk and San Diego State used a 9-3 spurt to grab a 42-40 lead just 2:40 into the second half. It was the Aztecs first and only lead of the game.

Pelle Larsson sank a 3-pointer, Trammell missed a 3 and Oumar Ballo followed with a three-point play to put Arizona up 46-42. The Wildcats upped their lead to 10 on a Ballo free throw with 11:43 remaining and pushed it to 71-56 on a Cedric Henderson jumper with 6:58 left to play.

Ramey, a graduate transfer from the University of Texas, hit all five of his 3-point shots in his second game with Arizona. Kerr added five assists. Ballo finished with 12 points and nine rebounds before fouling out. Henderson scored 10.

Trammell topped San Diego State with 21 points. Micah Parrish scored 10.

Arizona, which came in leading the nation shooting 62.9% from the floor, shot 58.6% against the Aztecs and made 9 of 20 from beyond the arc. SDSU shot 38% overall and made only 3 of 19 from distance.



GAME 6

No. 9 Arkansas 78 No. 17 San Diego State 74

Nov. 23, 2022 | Lahaina, Maui Lahaina Civic Center| Att.: 2,400

LAHAINA, Maui - Trevon Brazile had 20 points and nine rebounds off the bench, Ricky Council scored 19 points, and No. 9 Arkansas defeated No. 17 San Diego State 78-74 in overtime on Wednesday night to take third place at the Maui Invitational.

Kamani Johnson's two-handed follow of a missed layup tied the game as time ran out in regulation. In overtime, a 3-pointer by Darrion Trammell gave the Aztecs a 70-69 lead with 3:56 left but Council countered with a jumper that gave the Razorbacks a lead they would not surrender. In the final seconds, the Aztecs' Matt Bradley missed a potential tying layup with 3 seconds left and Johnson made a pair of free throws to seal the win.

San Diego State had a couple of chances to wrap up a win in the final minute or so of regulation. Bradley's reverse layup gave the Aztecs a 65-63 lead with 1:02 remaining and Adam Seiko added two free throws for a 67-63 lead with 17 seconds left. But the Aztecs' Lamont Butler fouled Anthony Black, who made both free throws, then the Razorbacks trapped the inbounds pass and Brazile came up with a steal. A few seconds later, Johnson followed a miss by Black and the game went to overtime.

Bradley scored 23 points, making 9 of 20 shots and grabbing seven rebounds for the Aztecs (4-2). Trammell scored 13 points and Keshad Johnson added 10 points with seven rebounds.

Black finished with 15 points for Arkansas (5-1).

The teams combined to miss their first 17 3-point attempts before Brazile hit one for Arkansas with 19:41 left in the game. Arkansas finished 3 for 17 from distance and San Diego State made 2 of 18.

Despite the rough 3-point shooting, Arkansas managed to shoot 40% from the field and San Diego State finished at 43.5%.

Ohio State		FG	3FG	FT	R	F	TP	Α	TO	S	В	MP
Sueing	*	3-11	0-1	0-0	6	2	6	1	1	1	1	23
Key	*	3-8	0-0	1-1	3	4	7	1	0	0	1	21
Thorton	*	4-8	2-5	3-3	3	5	13	3	1	2	0	25
McNeil	*	9-14	3-7	1-1	2	3	22	_1_	_1_	0	0	31
Likekele	*	0-5	0-1	2-2	5	_1_	2	_1_	3	0	0	29
<u>Sensabaugh</u>		5-10	2-4	5-6	5	1	17	0	1	0	1	24
Holden		1-3	0-1	2-2	3	1	4	1	0	0	0	23
Gayle Jr.		1-5	0-3	0-0	0	_1_	1_	2	1	_1_	0	11
Okpara		2-2	0-0	0-0	2	0	4	0	1	0	1	12
TEAM					5				0			
Totals		28-66	7-22	14-15	34	20	77	9	8	4	4	200
San Diego	Sto		3FG	FT	R	F	TP	Α	TO	s	В	MP
San Diego Johnson	Sto	ite FG 2-4	3FG 0-1	FT 2-3	R	1	6	A 2	TO	S	B	21
	*				5	1 2		2				21 23
Johnson Mensah Butler	*	2-4	0-1 0-0 1-3	2-3	5 5 2	1	6	2	0	0	0	21 23 31
Johnson Mensah	*	2-4 1-3	0-1 0-0	2-3 0-0	5	1 2	6 2	2	0 1 0	0	0	21 23
Johnson Mensah Butler Trammell Bradley	*	2-4 1-3 6-12	0-1 0-0 1-3	2-3 0-0 2-2	5 5 2	1 2	6 2 15	2 0 3	0 1 0	0 0 1	0 4 0	21 23 31 23 18
Johnson Mensah Butler Trammell	* * *	2-4 1-3 6-12 1-8	0-1 0-0 1-3 0-3	2-3 0-0 2-2 4-6	5 5 2 2	1 2 2	6 2 15 6	2 0 3 4	0 1 0	0 0 1	0 4 0 0	21 23 31 23
Johnson Mensah Butler Trammell Bradley	* * *	2-4 1-3 6-12 1-8 6-11	0-1 0-0 1-3 0-3 4-6	2-3 0-0 2-2 4-6 2-2	5 5 2 2	1 2 2 1 5	6 2 15 6 18	2 0 3 4 1	0 1 0 1 2	0 0 1 1 0	0 4 0 0	21 23 31 23 18
Johnson Mensah Butler Trammell Bradley Seiko	* * *	2-4 1-3 6-12 1-8 6-11 5-6	0-1 0-0 1-3 0-3 4-6 2-3	2-3 0-0 2-2 4-6 2-2 2-2	5 5 2 2 1 5	1 2 2 1 5	6 2 15 6 18 14	2 0 3 4 1 0	0 1 0 1 2	0 0 1 1 0 0	0 4 0 0 0	21 23 31 23 18 21
Johnson Mensah Butler Trammell Bradley Seiko Parrish	* * *	2-4 1-3 6-12 1-8 6-11 5-6 6-8	0-1 0-0 1-3 0-3 4-6 2-3 3-5	2-3 0-0 2-2 4-6 2-2 2-2 0-1	5 5 2 2 1 5 5 5	1 2 2 1 5	6 2 15 6 18 14 15	2 0 3 4 1 0	0 1 0 1 2 1 0	0 0 1 1 0 0	0 4 0 0 0 0	21 23 31 23 18 21 21
Johnson Mensah Butler Trammell Bradley Seiko Parrish LeDee	* * *	2-4 1-3 6-12 1-8 6-11 5-6 6-8 2-6	0-1 0-0 1-3 0-3 4-6 2-3 3-5 0-0	2-3 0-0 2-2 4-6 2-2 2-2 0-1 2-2	5 5 2 2 1 5 5 5	1 2 2 1 5	6 2 15 6 18 14 15 6	2 0 3 4 1 0	0 1 0 1 2 1 0	0 0 1 1 0 0 0	0 4 0 0 0 0 0	21 23 31 23 18 21 22 20

Halftime: San Diego State 37, Ohio State 26. FG%: San Diego State 50.8, Ohio State 42.4.
3FG%: San Diego State 47.6, Ohio State 42.4. FT%: Ohio State 93.3, San Diego State 80.0.
Officials: Jeff Clark, Lee Cassell, Tommy Morissey, Technicals: none.

Stat	e FG	3FG	FT	R	F	TP	Α	TO	S	В	MP
*	3-6	0-0	2-3	5	2	8	0	1	0	0	16
*	3-3	0-0	3-4	7	2	9	0	0	2	1	24
*	2-8	0-2	0-0	0	4	4	- 1	5	1	0	25
*	6-16	1-7	8-9	2	4	21	2	- 1	3	0	30
*	1-8	0-2	3-4	3	2	5	0	2	0	0	22
	1-2	0-1	0-0	1	0	2	0	0	1	0	21
	4-7	2-5	0-0	4	2	10	0	2	1	0	24
	1-7	0-0	3-4	3	2	5	- 1	- 1	3	0	14
	3-4	0-1	0-0	3	- 1	6	0	- 1	0	0	18
	0-2	0-1	0-0	0	1	0	0	0	0	0	4
				3				0			
2	24-63	3-19	19-24	30	20	22	70	4	11	1	200
	* * * *	* 3-6 * 3-3 * 2-8 * 6-16 * 1-8 1-2 4-7 1-7 3-4	* 3-6 0-0 * 3-3 0-0 * 2-8 0-2 * 6-16 1-7 * 1-8 0-2 1-2 0-1 4-7 2-5 1-7 0-0 3-4 0-1 0-2 0-1	* 3-6 0-0 2-3 * 3-3 0-0 3-4 * 2-8 0-2 0-0 * 6-16 1-7 8-9 * 1-8 0-2 3-4 1-2 0-1 0-0 47 2-5 0-0 1-7 0-0 3-4 3-4 0-1 0-0 0-2 0-1 0-0	* 3-6 0-0 2-3 5 * 3-3 0-0 3-4 7 * 2-8 0-2 0-0 0 * 6-16 1-7 8-9 2 * 1-8 0-2 3-4 3 1-2 0-1 0-0 1 4-7 2-5 0-0 4 1-7 0-0 3-4 3 3-4 0-1 0-0 3 0-2 0-1 0-0 0 3	* 3.6 0.0 2.3 5 2 * 3.3 0.0 3.4 7 2 * 2.8 0.2 0.0 0 4 * 6.16 1.7 8.9 2 4 * 1.8 0.2 3.4 3 2 1.2 0.1 0.0 1 0.0 1 4.7 2.5 0.0 4 2 1.7 0.0 3.4 3 2 1.7 0.0 3.4 3 2 3.4 0.1 0.0 3 1 0.2 0.1 0.0 3 1	* 3-6 0-0 2-3 5 2 8 * 3-3 0-0 3-4 7 2 9 * 2-8 0-2 0-0 0 4 4 * 6-16 1-7 8-9 2 4 21 * 1-8 0-2 3-4 3 2 5 1-2 0-1 0-0 1 0 2 47 2-5 0-0 4 2 10 1-7 0-0 3-4 3 2 5 3-4 0-1 0-0 3 1 6 0-2 0-1 0-0 0 1 0	* 3.6 0.0 2.3 5 2 8 0 * 3.3 0.0 3.4 7 2 9 0 * 2.8 0.2 0.0 0 4 4 1 * 6.16 1.7 8.9 2 4 21 2 * 1.8 0.2 3.4 3 2 5 0 1.2 0.1 0.0 1 0 2 0 4.7 2.5 0.0 4 2 10 0 1.7 0.0 3.4 3 2 5 1 3.4 0.1 0.0 3 1 6 0 0.2 0.1 0.0 0 1 0 0 0	* 3.6 0.0 2.3 5 2 8 0 1 * 3.3 0.0 3.4 7 2 9 0 0 * 2.8 0.2 0.0 0 4 4 1 5 * 6.16 1.7 8.9 2 4 21 2 1 * 1.8 0.2 3.4 3 2 5 0 2 1.2 0.1 0.0 1 0 2 0 0 4.7 2.5 0.0 4 2 10 0 2 1.7 0.0 3.4 3 2 5 1 1 3.4 0.1 0.0 3 1 6 0 1 3.4 0.1 0.0 3 1 6 0 1 0.2 0.1 0.0 0 0 0 0 0	* 3.6 0.0 2.3 5 2 8 0 1 0 * 3.3 0.0 3.4 7 2 9 0 0 2 * 2.8 0.2 0.0 0 4 4 1 5 1 * 6.16 1.7 8.9 2 4 21 2 1 3 * 1.8 0.2 3.4 3 2 5 0 2 0 1.2 0.1 0.0 1 0 2 0 1 1.7 0.0 3.4 3 2 5 0 2 1 1.7 0.0 3.4 3 2 5 1 1 3 3.4 0.1 0.0 3 1 6 0 1 0 0 2 0.1 0.0 0 1 0 0 0	* 3-6 0-0 2-3 5 2 8 0 1 0 0 * 3-3 0-0 3-4 7 2 9 0 0 2 1 * 2-8 0-2 0-0 0 4 4 1 5 1 0 * 6-16 1-7 8-9 2 4 21 2 1 3 0 * 1-8 0-2 3-4 3 2 5 0 2 0 0 1-2 0-1 0-0 1 0 2 0 0 1 0 47 2-5 0-0 4 2 10 0 2 1 0 1-7 0-0 3-4 3 2 5 1 1 3 0 3-4 0-1 0-0 3 1 6 0 1 0 0 0 0 0 0 0 0 0 0 0 0 0 0

Arizona		FG	3FG	FT	R	F	TP	Α	TO	S	В	MP
Tuebelus	*	6-8	0-0	2-2	7	4	14	1	4	0	2	27
Ballo	*	5-6	0-0	2-5	9	5	12	2	2	2	1	29
Ramey	*	8-12	5-5	0-0	6	4	21	- 1	- 1	1	0	27
Larrson	*	3-6	1-3	0-0	5	3	7	3	3	0	0	31
Krissa	*	6-14	3-10	6-6	4	0	21	5	5	1	0	32
Henderson		5-9	0-2	0-1	2	2	10	2	1	0	0	27
Bal		0-1	0-0	0-0	3	2	0	2	2	1	1	14
Veesaar		1-2	0-0	0-0	- 1	- 1	2	0	0	1	0	10
Boswell		0-0	0-0	0-0	0	1	0	1	0	0	0	3
TEAM					4				0			
Totals		34-58	9-20	10-14	41	22	87	16	19	6	4	200

Halftime: Arizona 37, San Diego State 33. FG%: Arizona 58.6, San Diego State 38.1.
3FG%: Arizona 45.0, San Diego State 15.8. FT%: San Diego State 79.2, Arizona 71.4.
Officials: Jeff Clark. Rob Rilev. Jeb Hartness. Technicals: none.

San Diego	Sta	te FG	3FG	FT	R	F	TP	Α	TO	S	В	MP
Johnson	*	4-6	0-1	2-3	7	5	10	1	- 1	0	1	35
Mensah	*	1-2	0-0	0-0	4	5	2	1	2	1	0	- 11
Butler	*	3-9	0-1	3-5	2	2	9	0	3	1	0	21
Trammell	*	5-13	1-4	2-2	2	0	13	2	2	2	0	33
Bradley	*	9-20	1-7	4-5	7	1	23	1	1	3	0	35
LeDee		2-4	0-0	2-2	- 1	3	6	0	0	0	0	15
Seiko		0-1	0-1	2-2	2	1	2	1	3	1	0	16
Parrish		0-4	0-4	2-2	1	2	2	1	2	1	0	28
Arop		3-3	0-0	1-2	3	4	7	1	0	0	1	28
TEAM					4				1			
Totals		27-62	2-18	18-23	34	23	74	8	15	9	2	225

Arkansas		FG	3FG	FT	R	F	TP	Α	TO	S	В	MP
Walsh	*	3-7	0-2	1-2	5	4	7	2	1	0	1	33
Mitchell	*	0-0	0-0	2-2	3	- 1	2	0	0	1	0	- 11
Black	*	3-11	0-2	9-10	5	2	15	1	4	1	0	39
Council IV	*	6-19	0-3	7-11	3	3	19	4	3	2	0	41
Davis	*	1-4	0-2	0-0	2	0	2	- 1	- 1	0	0	17
Brazile		6-14	3-8	5-8	9	3	20	0	1	2	0	40
Mitchell		3-3	0-0	0-0	3	3	6	0	1	0	2	14
Graham		0-0	0-0	0-0	0	0	0	0	0	0	0	2
Dunning Jr.		0-0	0-0	0-0	0	- 1	0	0	- 1	-1	0	8
Johnson		2-2	0-0	3-5	7	3	7	0	- 1	2	0	19
TEAM					3				3			
Totals		24-60	3-17	27-38	40	20	78	8	16	9	3	225

Halftime: San Diego State 35, Arkansas 26. FG%: San Diego State 43.5, Arkansas 40.0.
3FG%: Arkansas 17.6, San Diego State 11.1. FT%: San Diego State 78.3, Arkansas 71.1.
Officials: Terry Oglesby, Byron Jarrett, Jeb Hartness. Technicals: Matt Bradley (San Diego State)



GAME 7

No. 24 San Diego State 72 UC Irvine 69

Nov. 29, 2022 | San Diego, Calif. Steve Fisher Court at Viejas Arena | Att.: 12,414

SAN DIEGO — Micah Parrish hit a 3-pointer from the left corner with 2.4 seconds left to give host No. 24 San Diego State a come-from-behind 72-69 win over UC Irvine on Tuesday night.

"I knew it was good," Parrish said of his winning shot. "As soon as it left my hand, I looked away. I looked back and I saw it was in."

Nathan Mensah scored 18 points to lead the Aztecs (5-2), who came into the game looking to rebound after consecutive defeats to Arizona and Arkansas at the Maui Invitational last week.

"Players are just tired from the flight. It is a long trip," Mensah said of the journey back from Hawaii and having to face a tough Anteaters squad. "It was not just a hangover from Maui but also we played good competition in UC Irvine."

DJ Davis scored 28 points to lead the Anteaters (6-2), who had a three-game winning streak snapped.

"UC Irvine's guards are dynamic," San Diego State coach Brian Dutcher said. "You go out there to take away the three away, you can't give him (Davis) the three."

Davis was 4-for-6 on threes despite the attempt by the Aztecs defense to limit his perimeter shots.

"He shot so far away I couldn't believe it," Dutcher said of Davis.
"So you are going to give him angles. You are guarding him 30 feet from the hoop and he is going to get by you."

It was a tight game throughout, especially in the second half when the lead see-sawed between the teams. San Diego State maintained a small advantage throughout the first half and lead 32-30 at the break.

"The first game after Hawaii is always tough. I have been around long enough to know that. It's super tough when you schedule a team that is 6-1 and playing really good basketball," Dutcher said. "We made a lot of mistakes in the first half. Offensively too careless with the ball."

Matt Bradley had 14 points for the Aztecs and had the crucial assist to Parrish for the game-winner.

"Matt is one of the best passers on the team. I know last year he led the team in assists and he doesn't get enough credit for that," Parrish said. "He is a brilliant passer when he doesn't have a shot." San Diego State shot 6-for-21 for three-point shooting but hit several huge threes in the final minutes, which clinched the win.

UC Irvine	FG	3FG	FT	R	F	TP	Α	TO	S	В	MP
Tillis *	3-6	1-2	0-0	8	1	7	1	2	3	0	21
Leuchten *	0-2	0-1	0-0	5	3	0	0	- 1	0	0	20
Baker *	6-11	2-4	0-0	- 1	4	14	0	2	1	0	23
Crockrell II	2-5	0-0	0-0	1	1	4	2	1	0	0	23
Davis *	9-17	4-6	6-7	2	2	28	2	4	2	0	31
Keeler	3-4	0-0	2-2	2	2	8	0	0	0	1	16
McBirney-Grif	fin 0-0	0-0	0-0	0	0	0	- 1	0	0	0	5
Butler	0-2	0-1	0-0	- 1	0	0	- 1	0	0	0	12
Hohn	0-4	0-1	4-5	5	1	4	4	3	1	0	17
Hutchison	1-1	0-0	0-0	2	2	0	0	0	0	0	7
Henry	1-3	0-1	0-0	1	1	2	2	1	0	0	14
Ujadughele	0-1	0-1	0-0	0	2	0	0	0	0	0	12
TEAM				3				2			
Totals	25-56	7-17	12-14	31	19	69	13	16	7	1	200
San Diego S		3FG	FT	R	F	TP	Α	TO	S	В	MP
Johnson *	3-5	1-3	3-6	4	3	10	1	2	1	1	26
Johnson *	3-5 7-11	1-3 0-0		4	3		1 0		1		26 26
Johnson * Mensah * Butler *	3-5 7-11 3-7	1-3 0-0 0-3	3-6	4 6 4	3 2 4	10 18 6	1 0 4	2 2	1	1	26 26 30
Johnson * Mensah * Butler * Trammell *	3-5 7-11 3-7	1-3 0-0 0-3 1-3	3-6 4-6	4 6 4 1	3	10 18	1 0 4 5	2 2 1 3	1	1	26 26
Johnson ** Mensah ** Butler ** Trammell ** Bradley **	3-5 7-11 3-7 3-8 5-12	1-3 0-0 0-3 1-3 1-5	3-6 4-6 0-0 0-0 3-4	4 6 4 1 6	3 2 4 3	10 18 6 7	1 0 4 5	2 2 1 3 4	1 1 3	1 1 1	26 26 30 31 24
Johnson * Mensah * Butler * Trammell *	3-5 7-11 3-7	1-3 0-0 0-3 1-3	3-6 4-6 0-0 0-0	4 6 4 1	3 2 4 3	10 18 6 7	1 0 4 5	2 2 1 3	1 1 3 1	1 1 0	26 26 30 31
Johnson ** Mensah ** Butler ** Trammell ** Bradley **	3-5 7-11 3-7 3-8 5-12	1-3 0-0 0-3 1-3 1-5	3-6 4-6 0-0 0-0 3-4	4 6 4 1 6	3 2 4 3	10 18 6 7	1 0 4 5	2 2 1 3 4	1 3 1	1 1 0 0	26 26 30 31 24
Johnson ** Mensah ** Butler ** Trammell ** Bradley ** Parrish	3-5 7-11 3-7 3-8 5-12 3-7	1-3 0-0 0-3 1-3 1-5 2-3	3-6 4-6 0-0 0-0 3-4 1-2	4 6 4 1 6 5	3 2 4 3 1	10 18 6 7 14 9	1 0 4 5 2 0	2 2 1 3 4 2	1 3 1 1	1 1 1 0 0	26 26 30 31 24 21
Johnson ** Mensah ** Butler ** Trammell ** Bradley ** Parrish LeDee	3-5 7-11 3-7 3-8 3-8 5-12 3-7 0-2	1-3 0-0 0-3 1-3 1-5 2-3 0-1	3-6 4-6 0-0 0-0 3-4 1-2 0-0	4 6 4 1 6 5 3	3 2 4 3 1 1	10 18 6 7 14 9	1 0 4 5 2 0 3	2 2 1 3 4 2	1 1 3 1 1 1	1 1 1 0 0	26 26 30 31 24 21 13
Johnson and Mensah and	3-5 7-11 3-7 3-8 5-12 3-7 0-2 1-2	1-3 0-0 0-3 1-3 1-5 2-3 0-1	3-6 4-6 0-0 0-0 3-4 1-2 0-0	4 6 4 1 6 5 3	3 2 4 3 1 1 0	10 18 6 7 14 9	1 0 4 5 2 0 3	2 2 1 3 4 2 0	1 1 3 1 1 1 0	1 1 0 0 0	26 26 30 31 24 21 13

Halftime: San Diego State 32, UC Irvine 30. FG%: UC Irvine 43.5, San Diego State 38.7. 3FG%: UC Irvine 50.0, San Diego State 21.4. FT%: UC Irvine 75.0, San Diego State 55.6. Officials: Gerry Pollard, Keith Kimble, Larry Spaulding. Technicals: DJ Davis, Pierre Cockrell II (UC Irvine)



GAME 8

No. 24 San Diego State 95 Occidental 57

Dec. 2, 2022 | San Diego, Calif. Steve Fisher Court at Viejas Arena | Att.: 12,115

SAN DIEGO - Adam Seiko scored 20 points, including six 3s, to lead No. 24 San Diego State over Division III Occidental 95-57 on Friday night.

The Aztecs (6-2) hit 19 of 37 shots from 3-point range. They won their second in a row after consecutive defeats to Arizona and Arkansas at the Maui Invitational.

"We found our mission, we were moving the ball around. It was good to see it go in for everybody," Seiko said. "We put that (Maui Invitational losses) behind us. ...We want to just get better from here on out."

San Diego State did not use regulars Aguek Arup (knee) and Darrion Trammell (hamstring).

"We sat them intentionally, they could have both played if we needed them," coach Brian Dutcher said. "We tried to get them extra rest leading into Monday because Monday will be a difficult game (hosting Troy)."

Occidental (2-3) trailed 30-18 with 7:40 left in the first half. The Aztecs then broke loose and led 59-29 at the break.

"It was the first zone we have seen all year," Dutcher said.
"So that is good because Troy plays some zone and they will zone us on Monday."

Seven players for the Aztecs hit 3s, including four for Micah Parrish. Dutcher said his team needs to hit seven 3s a game in the Mountain West Conference on average.

Against Occidental, the Aztecs were hitting 3s in bunches, including 13 for 22 in the first half.

"It's fun to see the basketball go in and to make 19 3s, I think it was an arena record ... 26 assists, everybody that played scored a basket," Dutcher said. "I thought Matt Bradley was absolutely sensational."

Bradley had nine points and dished out eight assists.

"Matt moved it freely, he got everybody sharing the ball," Dutcher said. "He is by far our best playmaker so when he is playing like that everybody gets involved."

Aiden Williams scored 14 points for the overmatched Tigers.

Occidental		10	316	11	<u> </u>	<u> </u>	<u> </u>	A	10		<u> </u>	MP
Hollerich	*	6-10	0-2	0-0	5	1	12	3	4	0	1	27
Hakl	*	2-4	0-0	0-0	2	2	4	1	3	3	0	22
Cassidy	*	1-2	0-0	0-0	1	0	2	2	1_	1	1	16
Shipp	*	5-11	1-3	0-0	2	2	- 11	6	2	1	0	34
Waldman	*	3-9	1-3	0-0	5	1	7	1	1	0	0	28
Williams		5-11	4-8	0-0	5	2	14	1	3	1	0	26
Nolet		0-2	0-1	0-0	1	1	0	0	1	0	0	9
Koretz		0-2	0-1	0-0	0	2	0	1	1	1	0	15
Clotfelter		2-3	1-2	2-2	0	2	7	0	0	0	0	9
Ellis		0-0	0-0	0-0	1	0	0	0	0	0	0	3
Wilson		0-1	0-0	0-0	_1_	_1_	0	0	0	0	0	3
Miller		0-2	0-0	0-0	2	0	0	0	0	0	0	3
Cheung		0-0	0-0	0-0	0	0	0	0	0	0	0	3
Preston		0-0	0-0	0-0	0	0	0	0	0	0	0	1
Amsler		0-0	0-0	0-0	0	0	0	0	0	0	0	1
TEAM					1				1			
Totals		24-57	7-21	2-2	26	14	57	15	17	7	2	200
San Diego			3FG	FT	R	F	TP	A	TO	S	В	MP
<u>Johnson</u>	*	3-3	0-0	0-0	5	1	6	1	1_	0	1	15
Parrish	*	5-11	4-9	0-1	2	0	14	0	2	1	0	25
Mensah	*	2-4	0-0	0-0	2	0	4	_1_	0	_1_	_1_	9
Butler	*	3-5	2-3	1-2	4	0	9	3	_1_	0	0	17
Bradley	*	3-4	3-4	0-0	4	0	9	8	1_	1_	0	24
<u>Seiko</u>		7-11	6-9	0-0	1	0	20	1	0	0	0	18
LeDee		2-4	0-0	3-4	5	1	7	2	0	0	0	17
Saunders		2-5	0-1	0-2	8	0	4	3	2	0	1	25
Byrd		3-9	2-4	0-0	1	0	8	6	3	_1_	0	20
Johnson Jr.		3-5	0-0	2-2	3	0	8	1	1_	0	1	14
Barnett		1-4	1-2	0-0	2	1	3	0	1	1_	0	11
<u>Alger</u>		1-2	1-2	0-0	2	- 1	3	0	0	0	0	5
			1.2	0-0								
TEAM			19-37	6-11	2		95	26	0	5		200

Halftime: San Diego State 59, Occidental 29. FG%: San Diego State 52.2, Occidental 42.1.
3FG%: San Diego State 51.4, Occidental 33.3. FT%: Occidental 100.0, San Diego State 54.5.
Officials: John Higgins, Paul Szelc, Ryan Holmes. Technicals: none.



GAME 9

No. 22 San Diego State 60 Troy 55

Dec. 5, 2022 | San Diego, Calif. Steve Fisher Court at Viejas Arena | Att.: 12,038

SAN DIEGO - Matt Bradley scored 19 points and No. 22 San Diego State beat Troy 60-55 on Monday night.

Darrion Trammell made a layup in traffic, converted two free throws and forced a key steal in the final three minutes to seal the win for the Aztecs (7-2).

"Another hard-fought game," San Diego State coach Brian Dutcher said. "The schedule has been tough on us, there is no question about that. We knew Troy was good, they had our full attention."

Aamer Muhammad scored 21 points for the Trojans (6-4).

"Muhammad was dynamic," Dutcher said. "He created space and shoots it. Whether we had a guard or a big on him, you weren't doing anything about that."

Both teams had been averaging about 80 points per game. Troy relied on a pesky defense to limit the Aztecs to 4-for-22 shooting on 3-pointers.

"Troy took away all of our entries, they do a great job denying," Dutcher said. "We were 12 of 13 from the line, that is really good free throw shooting in a close game so that was part of the win."

San Diego State's defense limited the Trojans to 32.8% shooting for the game. The Aztecs shot 41.5% from the floor.

"The key to the game is Troy hit seven 3s in the first half and if they would have made seven in the second half they would have won, but they only made two," Dutcher said. "We guarded like crazy tonight. . . . Our defense won the game."

Troy played without guard Duke Miles and forward Nate Tshimanga, who were both in concussion protocol. Additionally, forward Lydell Geffrard left the game with an apparent right knee injury after playing only two minutes in the first half.

"We are grinding games out -- we have had a hard schedule.
We have played a lot of great teams," Trammell said. "But we are
a tough group of guys, so it is going to pay off."

The Aztecs won points in the paint versus Troy, 30-16, allowing them to get just enough offense to win.

"We our pulling out a lot of tough games," Bradley said. "It's been tough but I'm happy with our record and where we sit right now."

Troy		FG	3FG	FT	R	F	TP	Α	TO	S	В	MP
Williams	*	3-9	0-1	2-2	6	4	8	1	3	1	1	30
Turner	*	1-4	0-0	1-3	4	2	3	- 1	2	2	0	31
Punter	*	1-7	1-5	0-0	7	- 1	3	0	1	1	0	27
McNeill	*	0-1	0-0	0-0	1	1	0	1	2	0	1	17
Phillips	*	3-9	1-6	0-0	5	2	7	2	2	0	0	26
<u>Muhammad</u>		6-17	4-10	5-6	1	3	21	2	0	2	0	26
Eugene		4-8	2-4	0-0	1	2	10	3	4	1	0	29
Fields		1-3	1-2	0-0	1	1	3	0	1	0	0	12
Geffrard		0-0	0-0	0-0	0	0	0	0	1	0	0	2
TEAM					6				1			
Totals		19-58	9-28	8-11	32	16	55	10	17	1	2	200
San Diego	Sto	ite FG	3FG	FT	R	F	TP	Α	TO	s	В	MP
<u>Johnson</u>	*	0-3	0-2	0-0	2	0	0	0	2	0	0	14
Mensah	*	3-5	0-0	1-2	9	0	7	2	1	1	1	31
Butler	*	2-6	1-4	0-0	2	3	5	3	2	2	0	22
Trammell	*	4-13	1-6	5-5	4	4	14	4	2	2	0	36
Bradley	*	7-10	1-3	4-4	4	1	19	2	2	0	0	30
Arop		4-5	0-0	0-0	5	2	8	1	1	1	0	20
Parrish		0-4	0-2	0-0	2	_1_	0	0	2	1	0	14
Seiko		1-6	1-5	0-0	2	0	3	0	0	2	0	19
LeDee		1-1	0-0	2-2	2	2	4	0	2	0	0	
Saunders		0-0	0-0	0-0	1	0	0	0	1	0	0	3
TEAM					4				2			
Totals		22-53	4-22	12-13	37	13	60	12	17	9	1	200

Halftime: Troy 33, San Diego State 29. FG%: San Diego State 41.5, Troy 32.8. 3FG%: Troy, 32.1, San Diego State 18.2. FT%: San Diego State 92.3, Troy 72.7. Officials: Verne Harris, May Bonner, Marcus Hicks. Technicals: Parrish (San Diego State), Williams (Troy).



GAME 10 Saint Mary's 68 No. 22 San Diego State 61

Dec. 10, 2022 | Phoenix, Ariz. Footprint Center | Att.: 4,781

PHOENIX — Aidan Mahaney scored 20 points, Alex Ducas added 17 and Saint Mary's knocked off No. 22 San Diego State 68-61 in the Jerry Colangelo Classic on Saturday.

Two of the nation's best defensive teams got offensive early at the home of the NBA's Phoenix Suns before the Gaels (8-3) tightened up to take a nine-point second-half lead.

The Aztecs (7-3) took their turn clamping down to pull within 59-56, but Saint Mary's quickly pushed the lead back to seven. Saint Mary's hit 7 of 8 free throws down the stretch to knock off the Aztecs a week after playing a close game again top-ranked Houston.

Matt Bradley had 13 points and Keshad Johnson added 12 to lead San Diego State, which shot 3 of 15 from the 3-point arc.

Saint Mary's arrived in the desert No. 8 in defensive efficiency according to KenPom.com, and San Diego State was No. 18.

So, of course, the game turned into an offensive showdown.

Ducas scored in a variety of ways, putting up 10 points in the first 7 1/2 minutes and 14 by halftime. Johnson took his turn next, scoring eight quick points, and the Gaels shot 13 of 24 in the first half.

San Diego State made 13 of 26 shots in the first half, the last Micah Parrish's 3-point half-court heave at the buzzer to tie the game at 35-all.

Saint Mary's started clamping down defensively in the second half, holding San Diego State scoreless for more than five minutes to build a five-point lead. The Aztecs finally hit a shot, but went on another scoreless drought of nearly four minutes, falling behind 59-50 on a 3-pointer by Ducas.

San Diego State tried to fight back, but the Gaels pushed them away to pull out a key nonconference win.

Saint Mar	y's	FG	3FG	FT	R	F	TP	Α	TO	S	В	MP
Bowen	*	1-4	1-3	0-0	5	5	3	0	0	0	0	33
Saxen	*	3-6	0-0	0-0	9	4	6	3	0	2	3	31
<u>Johnson</u>	*	6-12	0-3	3-5	6	4	15	2	2	4	0	34
Mahaney	*	6-9	2-3	6-6	_1_	4	20	1_	4	0	0	33
Ducas	*	6-13	2-5	3-3	4	4	17	0	_1_	2	0	38
Wessels		1-1	0-0	1-2	3	1	3	1	0	0	0	9
<u>Marciulionis</u>		1-3	1-3	0-1	0	2	3	1	0	0	0	12
<u>Jefferson</u>		0-1	0-1	0-0	0	0	0	0	0	0	0	5
Howell		0-0	0-0	1-2	_1_	0	1_	0	1_	_1_	0	6
TEAM					3				3			
Totals		24-49	6-18	14-20	32	24	68	8	11	9	3	200
San Diego	Sta	te FG	3FG	FT	R	F	TP	Α	TO	S	В	MP
Johnson	*	5-6	1-2	1-1	4	0	12	0	0	_1_	0	20
Mensah	*	2-4	0-0	0-0	4	5	4	0	2	0	_1_	18
Butler	*	3-7	0-1	5-8	3	2	- 11	2	0	1	0	30
Trammell	*	3-11	1-4	0-1	2	3	7	4	2	0	0	27
D II									•			20
Bradley	*	4-13	0-4	5-5	5	2	13	0	3	0	0	30
<u>Seiko</u>	*	4-13 0-2	0-4 0-2	5-5 0-1	5 1	2	13 0	0	1	0	0	16
	*											
Seiko	*	0-2	0-2	0-1	ĺ	2	0	0	1	0	0	16
Seiko LeDee	*	0-2 2-4	0-2 0-0	0-1 0-0	1 8	2	0	0	1 2	0	0	16 18
Seiko LeDee Parrish	*	0-2 2-4 1-4	0-2 0-0 1-2	0-1 0-0 1-2	1 8 1	2 2	0 4 4	0 1 0	1 2 1	0 0	0 0	16 18 18

Halftime: San Diego State 25, Saint Mary's 35. FG%: Saint Mary's 49.0, San Diego State 41.1.
3FG%: Saint Mary's 33.3, San Diego State 20.0. FT%: Saint Mary's 70.0, San Diego State 66.7
Officials: Note Harris, Justin Sharrian Tom Nunez Technicals: none



GAME 11

San Diego State 88 Kennesaw State 54

Dec. 12, 2022 | San Diego, Calif. Steve Fisher Court at Viejas Arena | Att.: 11,532

SAN DIEGO — San Diego State's men's basketball team, led by a game-high 19 points off the bench from Micah Parrish, defeated Kennesaw State 88-54 on Monday night at Steve Fisher Court at Vieias Arena.

"Well, it felt great to be back in Viejas, we had a great crowd," Aztec head coach Brian Dutcher said. "They brought the energy and that's what I put on the board: we have to bring energy. It feels like we're playing every other night, but we've had a pretty good schedule. It's balanced out. Sometimes it just feels like you're playing every other night and so I was concerned about this game. I knew Kennesaw had a week off before us. We played a tough game against Saint Mary's in Phoenix, [had a] one day prep, but we did a really good job on that one day."

The 34-point loss was the Owls worst since a 35-point loss to No. 9-ranked Creighton in the 2020-21 season.

Parrish's 19 points are a season-high and one off his career-high, 20 points, which he achieved three times at Oakland.

Leading 39-25 at the intermission, SDSU shot 65.2 percent in the second half (15-of-23), finished the game at 50.8 percent (31-of-61) and had 21 assists on their 31 made buckets.

Joining Parrish in double-digits were Darrion Trammell and Jaedon LeDee, who each finished with 14 points. LeDee was 10-for-11 from the free throw line and pulled down seven rebounds.

Up 18-14 with 11:03 to play in the first half, SDSU went on an 11-0 run over the succeeding 3:30 to take its first double digit lead, 29-14 and had at 14-point advantage going into the half.

The Aztecs put together another double-digit scoring run in the second half, 10-0, led by eight points from LeDee. San Diego State pushed its lead to 40 points with 5:11 to play before earning the 34-point win.

SDSU used a size advantage to outscore the Owls 40-to-16 in the paint and 14-2 in second chance points

SDSU outrebounded the Owls 39-28 with Nathan Mensah pulling down a game-high nine boards and added three blocked shots.

Kennesaw State was led by Kasen Jennings' 17 points.

Kennesaw St	ate FG	3FG	FT	R	F	TP	Α	TO	S	В	MP
Robinson *	1-5	0-0	1-2	2	1	3	2	1	1	0	18
Burden *	2-8	0-2	2-2	2	2	6	3	2	_1_	0	24
Youngblood *	2-3	2-2	0-0	_1_	3	6	_1_	5	0	0	20
Stroud *	0-7	0-4	0-0	5	1	0	0	_1_	1	0	22
Jennings *	4-9	4-8	5-6	2	2	17	2	1	3	0	28
Peterson	2-2	0-0	1-2	1	4	5	1	1	0	0	7
Rodgers	2-4	1-2	0-0	4	_1_	5	_1_	2	2	0	25
Ademokoya	1-2	1-2	1-3	2	3	4	_1_	1_	0	0	18
Cottle	3-6	0-2	2-3	1	4	8	0	4	1	1	19
<u>LaRue</u>	0-2	0-1	0-0	2	4	0	1	2	0	1	2
Nkomba	0-1	0-0	0-2	1	0	0	0	0	0	0	4
<u>Harris</u>	0-0	0-0	0-0	0	0	0	0	0	0	0	4
TEAM				5				1			
Totals	17-49	8-23	12-20	28	25	54	12	21	9	2	200
San Diego St		3FG	FT	R	F	TP	Α_	TO.	S	В	MP
Johnson *	2-2	0-0	3-4	6	1	7	2	0	0	0	20
Mensah *	2-4	0-0	2-2	9	1	6	0	0	0	3	19
Butler *	4-7	1-2	0-2	_1_	4	9	3	2	4	0	23
<u>Trammell</u> *	5-13	2-7	2-2	4	2	14	4	0	2	0	24
Bradley *	2-7	0-3	0-0	2	1	4	4	3	1	0	22
<u>Parrish</u>	8-13	3-7	0-1	2	4	19	0	0	2	0	26
LeDee	2-3	0-0	10-11	7	3	14	2	_1_	2	0	17
Arop	1-2	0-0	0-0	0	2	2	1	1	0	0	5
Saunders	2-5	2-4	0-1	3	0	6	3	1_	0	0	15
Byrd	3-3	0-0	1-2	0	2	7	0	0	1	0	11
Johnson Jr.	0-0	0-0	0-0	1	0	0	0	2	0	0	6
Barnett	0-1	0-0	0-0	0	1	0	2	1	0	0	5
<u>Alger</u>	0-1	0-1	0-0	0	0	0	0	0	0	0	4
Broughton, Ty.	0-0	0-0	0-0	1	0	0	0	1	1	0	3
TEAM				3				0			
Totals	31-61	8-24	18-25	39	21	88	21	12	13	3	200

Halftime: San Diego State 39, Kennesaw State 25. FG%: San Diego State 50.8, Kennesaw State 34.7. 3FG%: Kennesaw State 34.8, San Diego State 33.3. FT%: San Diego State 72.0, Kennesaw State 60.0. Officials: David Hall. Kelly Pfeifer. Chad Shepherd. Technicals: none.



GAME 12

San Diego State 62 UC San Diego 46

Dec. 20, 2022 | San Diego, Calif. Steve Fisher Court at Viejas Arena | Att.: 12,414

SAN DIEGO — San Diego State wrapped up non-conference play Tuesday with a 62-46 triumph over UC San Diego at Viejas Arena.

With the victory, the Aztecs remain unbeaten in 13 all-time meetings against the Tritons.

Darrion Trammell was the lone player to reach double figures for SDSU (9-3), finishing with 18 points on 6-of-11 from the floor, including a 4-of-6 from beyond the arc, while Jaedon LeDee grabbed a career-high 12 rebounds.

However, both teams witnessed their share of offensive struggles, with the Aztecs shooting 36.1 percent from the floor (22-61) compared to the Tritons' 31.6 percent pace (18-57).

SDSU connected on 10-of-24 tries from three-point range (41.7 percent), while UCSD (5-7) was just 5-for-28 (17.9 percent) on its long-range attempts.

In addition, the Scarlet and Black maintained a sizeable 47-31 advantage in rebounds and a 17-10 edge in points off turnovers to help fuel their win.

The Aztecs never trailed, opening a 11-0 lead through the first five-plus minutes, capped by a Keshad Johnson dunk.

SDSU limited the Tritons to 22.2 percent shooting (6-27) in the first half, including draining just 2-of-15 from three-point range (13.3 percent).

Conversely, Trammell shouldered much of the Aztecs' offensive burden, nailing triples on three consecutive possessions late in the half to give the hosts a commanding 35-16 lead by intermission.

SDSU missed its first nine shots of the second period; however, UCSD could draw no closer than 13 points after Justin DeGraaf's layup cut the margin to 35-22 with 15 minutes remaining.

Unfazed, the Aztecs responded with a 16-3 blitz to quash any Triton comeback hopes. Nathan Mensah scored all six of his points during the run, including his first trey of the season at the 10:05 mark to give SDSU its largest lead of the night at 51-26.

In addition to Trammell's production, which included four assists, the Aztecs received nine points from Johnson, while Matt Bradley and Micah Parrish pulled down six rebounds apiece, with the latter notching a collegiate best.

After a slow start, UCSD's Bryce Pope scored 16 of his game-high 20 points on 7-of-11 shooting in the second half, while Francis Nwaokorie totaled nine points and seven boards for the Tritons in the loss.

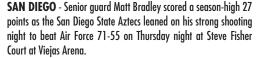
UC San Diego	FG	3FG	FT	R	F	TP	Α	TO	S	В	MP
Nwaokorie *	3-11	0-3	3-5	7	3	9	1	2	0	1	36
Tshimanga *	1-4	0-0	2-2	6	4	4	0	3	0	0	20
Anderson III *	1-6	0-3	0-0	2	3	2	0	4	1	1	20
Pope *	9-17	2-8	0-1	4	0	20	0	1	5	0	34
Roquemore *	1-5	1-2	0-0	5	0	3	0	2	5	0	34
Kosakowski	1-7	1-6	0-0	1	0	3	1	0	0	0	17
DeGraff	1-1	0-0	0-0	1	2	2	0	2	0	0	- 11
Patterson	0-3	0-3	0-0	0	1	0	_1_	0	0	0	14
Vulikic	1-3	1-3	0-0	1	1	3	1	1	1	0	14
TEAM				4				1			
Totals	18-57	5-28	5-8	31	14	46	4	16	12	2	200
San Diego Sto	ite FG	3FG	FT	R	F	TP	Α	TO	S	В	MP
Johnson *	3-9	0-2	3-4	5	2	9	0	1	1	1	20
LeDee *	1-7	0-0	0-0	12	3	2	3	2	1	0	23
Butler *	2-8	1-3	0-0	3	3	5	3	2	1	0	24
<u>Trammell</u> *	6-11	4-6	2-2	5	0	18	4	1	3	0	28
Bradley *	2-4	1-3	0-0	6	0	5	1	2	1	2	23
Seiko	2-6	2-5	0-0	2	1	6	0	0	0	0	17
Parrish	2-6	1-3	0-0	6	4	5	0	1	1	2	21
Mensah	2-7	1-1	1-2	3	_1_	6	0	4	_1_	2	17
Arop	2-2	0-0	0-0	_1_	0	4	0	0	0	0	10
Saunders	0-1	0-1	2-2	0	0	2	_1_	1	0	0	10
Byrd	0-0	0-0	0-0	1	1	0	0	1	0	0	6
TEAM				3				0			
Totals	00 /1	10 04	0 10	47	13		10		9	7	200
iotais	22-61	10-24	8-10	47	13	62	12	15	9	- /	200

Halftime: San Diego State 35, UC San Diego 16. FG%: San Diego State 36.1, UC San Diego 31.6. 3FG%: San Diego State 41.7, UC San Diego 17.9. FT%: San Diego State 80.0, UC San Diego 62.5. Officials: Tony Padilla. Keith Kimble. Rick Batsell. Technicals: none.



GAME 13 San Diego State 71 Air Force 55

Dec. 28, 2022 | San Diego, Calif. Viejas Arena | Att.: 12,414



The win was SDSU's 15th straight at Steve Fisher Court, the eighth longest streak in program history, and improved to 31-1 in its last 31 games played at home. In addition, the Aztecs have defeated Air Force for the 16th consecutive time In Viejas Arena and overall is 20-3 in the venue against the Falcons.

Bradley finished the game 9-of-12 from the field, including 6-of-7 from the bonus distance and 3-of-5 from the line. He added three rebounds and an assist and a steal without turning the ball over. He the eighth Aztec, since at least the 1996-97 season, to score at least 25 points without committing a turnover. Of those eight, he played the fewest minutes (31).

The Aztecs (10-3, 1-0 Mountain West) started the game knocking down five of its first six shots to take a 12-2 lead capped off by a Bradley first of a career-high six 3-pointers. With just over 12 minutes left in the half, Bradley continued his hot start when he drove into the lane, beat the first defender, and then acrobatically put the ball in the basket to extend the Aztecs lead to 21-9.

Air Force (9-5, 0-1 Mountain West) would respond with an 11-4 run of its own to cut its defecit to five points with six minutes to go before the half. Bradley would again respond with another triple, his third of the half, to push the Aztecs' advantage to 28-20. After a Jaedon LeDee bucket on the next possession the lead back to double digits, 30-20. Adam Seiko would hit the Aztecs fifth triple of the half, and SDSU took a 36-23 advantage into the break.

Both teams would find buckets hard to come by to begin the second half, but Bradley put the Aztecs offense into high gear again. He sank a 3-pointer on back-to-back possessions to push the lead to a game-high 19 points, 44-25, with 15:13 left in the game.

The teams would trade buckets over the next few minutes, and each time Air Force would close the gap, SDSU would respond with a triple. First it was Micah Parrish nailing a corner three, before Seiko re-established the 19-point advantage on his second trey of the night to put the Aztecs up 59-40 with 7:58 remaining.

Bradley would sink his sixth and final three with just over four minutes to play, putting SDSU out front 66-47 and from there the Aztecs finished the game with a 71-55 victory.

Air Force		FG	3FG	FT	R	F	TP	Α	TO	S	В	MP
Green	*	1-5	0-0	0-0	3	2	2	1	0	0	0	22
Heidbreder	*	2-9	2-7	0-0	4	0	6	0	3	0	0	26
Taylor	*	3-6	3-5	0-0	2	3	9	1	2	1	0	24
Mills	*	4-6	2-3	0-0	0	2	10	2	2	2	0	27
Vander Zwac	ıg*	1-4	0-2	0-0	0	0	2	1	0	0	0	15
Murphy	_	2-5	1-3	2-2	1	2	7	2	- 1	1	0	19
Petraitis		2-7	0-1	2-2	4	2	6	5	3	2	- 1	25
McCreary		3-4	0-1	0-0	3	1	6	3	3	1	0	22
Becker		3-3	0-0	1-1	0	4	7	0	0	0	1	18
Murphy		0-0	0-0	0-0	0	0	0	0	0	0	0	2
TEAM					3				- 1			
Totals		21-49	8-22	5-5	20	16	55	15	15	7	2	200
San Diego	Sta	te FG	3FG	FT	R	F	TP	Α	TO	S	В	MP
<u>Johnson</u>	*	3-6	0-1	3-5	5	2	9	1	1_	1	1	24
Mensah	*	1-4	0-0	0-0	7	_1_	2	0	1_	0	2	18
Butler	*	3-6	0-2	0-0	2	2	6	2	4	2	0	21
<u>Trammell</u>	*	2-8	1-5	1-2	0	_1_	6	5	2	1_	1	31
Bradley	*	9-12	6-7	3-5	3	1	27	1	0	1	0	31
LeDee		2-3	0-0	2-3	6	2	6	0	2	1	1	22
Parrish		1-3	1-3	3-3	_1_	2	6	0	2	0	0	12
Seiko		3-7	3-5	0-0	4	_1_	9	0	_1_	_1_	0	25
Saunders		0-0	0-0	0-0	_1_	0	0	0	0	0	0	6
Arop		0-0	0-0	0-0	1	1	0	1	0	1	0	11
TEAM					0				- 1			

Halftime: San Diego State 36, Air Force 23. FG%: San Diego State 49.0, Air Force 42.9. 3FG%: San Diego State 47.8, Air Force 36.4. FT%: Air Force 100.0, San Diego State 66.7. Officials: Greeory Nixon. Randy Richardson. Deron White. Technicals: none.



GAME 14 San Diego State 76

San Diego State 76 UNLV 67

Dec. 31, 2022 | Las Vegas, Nev. Thomas & Mack Center | Att.: 7.249

LAS VEGAS — Matt Bradley surpassed 2,000 career points and the Aztecs had another strong offensive performance on Saturday afternoon, en-route to a 76-67 win over UNLV at the Thomas and Mack Center.

The Aztecs (11-3, 2-0 MW) and Rebels (11-3, 0-2 MW) traded buckets early on, with Bradley and Lamont Butler scoring five early points each, before UNLV used an 8-0 run to take a 17-10 lead with just over 12 minutes to play in the first half.

Aguek Arop ended the Rebels run with a dunk off a nice feed from Darrion Trammell to make it a 17-12 game. Trammell would get on the scoresheet himself a few minutes later, connecting on a tough three pointer, making it a two point UNLV lead, 19-17, with 10 minutes to go in the half.

Arop would tie the game at 21-21 and then give the Aztecs the lead 23-21 when he scored on two straight possessions before Trammell made another three to give the Aztecs a 26-23 lead with 7:02 left in the first half. Bradley then sank his second triple of the game to give the Aztecs a 31-23 lead, which capped a 14-2 San Diego State run to retake control of the game. That three gave Bradley 2,000 career points for his career, making him the eighth active player to reach that milestone.

San Diego State would end the half on a 34-16 run over the final 12 minutes to take a 44-33 lead at the halftime break. Bradley finished the half with 14 points, while Arop was a perfect 5-5 from the field for 10 points.

Both teams would find scoring hard to come by to begin the second half, with only the Rebels able to sink a basket in the opening four minutes of the half. Arop then came through again, for his sixth bucket of the game, this one a monster slam to get the Aztecs on the board in the half. and still lead 48-36.

UNLV would then go on a 7-0 run to make it a 48-43 game with 12:30 left, before Bradley and Trammell would answer with a run of their own, sinking back-to-back threes, extending the Aztecs lead to 57-43.

The Rebels would go on another run to make it a five point game, 59-54, with 4:08 left before Bradley made two free throws to bring the SDSU lead back to seven, 61-54. Trammell would then ice the game with another three with 1:40 to go to make it a 66-57 game. UNLV would result to fouling for the remainder of the game, but the Aztecs made their free throws to secure the 76-67 win.

San Diego	Sto	ate FG	3FG	FT	R	F	TP	Α	TO	S	В	MP
Johnson	*	0-2	0-1	0-0	1	3	0	0	4	0	0	12
Mensah	*	0-5	0-0	3-4	11	3	3	1	1	1	3	26
<u>Butler</u>	*	4-5	1-1	0-0	0	4	9	0	2	0	0	15
Trammell	*	4-8	4-5	9-11	6	0	21	5	3	1	0	34
Bradley	*	6-14	5-10	6-8	4	2	23	_1_	4	3	0	35
Seiko		1-2	1-2	1-4	0	0	4	0	0	0	0	20
<u>Le Dee</u>		0-3	0-0	0-0	4	2	0	0	0	1_	0	13
Arop		6-7	0-0	0-0	5	3	12	0	3	0	0	23
Parrish		2-5	0-2	0-0	5	_1_	4	_1_	2	2	1	18
Saunders		0-0	0-0	0-0	0	0	0	0	_1_	0	0	3
TEAM					3				2			
		00 51	11 01	10 07				•	00	•		000
Totals		23-51	11-21	19-27	39	16	76	8	22	8	4	200
UNLV		23-51 FG	3FG	19-27 FT	39 R	16 F	76 TP	8 A	72 TO	8 S	4 B	200 MP
	*							-		-	-	
UNLV	*	FG	3FG	FT	R	F	TP	A	TO	s	В	MP
UNLV Muoka	_	FG 3-5	3FG 0-0	FT 0-0	R 5	F 3	TP 6	A	TO	s	B	MP 18
UNLV Muoka Webster	*	FG 3-5 3-9	3FG 0-0 3-9	FT 0-0	R 5	F 3	TP 6 10	A 0 0	TO	S 0	B	MP 18 36
UNLV Muoka Webster Gilbert	*	FG 3-5 3-9 0-4	3FG 0-0 3-9 0-3	FT 0-0 1-1 1-3	R 5 0 2	F 3 2 3	TP 6 10 1	A 0 0 3	10 1 1 6	\$ 0 1 2	B 1 0	MP 18 36 28
UNLV Muoka Webster Gilbert Rodriguez	*	FG 3-5 3-9 0-4 8-14	3FG 0-0 3-9 0-3 4-8	FT 0-0 1-1 1-3 4-4	R 5 0 2 6	F 3 2 3 5	TP 6 10 1 24	0 0 3	1 1 6 0	\$ 0 1 2	B 1 0 0	MP 18 36 28 36
UNLV Muoka Webster Gilbert Rodriguez Harkless	*	FG 3-5 3-9 0-4 8-14 6-19	3FG 0-0 3-9 0-3 4-8 2-10	FT 0-0 1-1 1-3 4-4 4-4	R 5 0 2 6 3	F 3 2 3 5 4	TP 6 10 1 24 18	A 0 0 3 1	1 1 6 0	\$ 0 1 2 2	B 1 0 0	MP 18 36 28 36 37
UNLV Muoka Webster Gilbert Rodriguez Harkless Iwuakor	*	FG 3-5 3-9 0-4 8-14 6-19 1-2	3FG 0-0 3-9 0-3 4-8 2-10 0-0	FT 0-0 1-1 1-3 4-4 4-4 2-2	R 5 0 2 6 3 6	F 3 2 3 5 4 3	TP 6 10 1 24 18 4	A 0 0 3 1 8 0 0	10 1 1 6 0 4 2	S 0 1 2 2 2	B 1 0 0 1	MP 18 36 28 36 37 22
UNLV Muoka Webster Gilbert Rodriguez Harkless Iwuakor McCabe	*	FG 3-5 3-9 0-4 8-14 6-19 1-2	3FG 0-0 3-9 0-3 4-8 2-10 0-0	FT 0-0 1-1 1-3 4-4 4-4 2-2 1-1	R 5 0 2 6 3 6 3	F 3 2 3 5 4 3 5	TP 6 10 1 24 18 4 4	A 0 0 3 1 8 0	TO 1 6 0 4 2 0	\$ 0 1 2 2 2 2 0	B 1 0 0 1 0	MP 18 36 28 36 37 22 20

Halftime: San Diego State 44, UNLY 33. FG%: San Diego State 45.1, UNLY 36.7. 3FG%: San Diego State 52.4, UNLY 27.8. FT%: UNLY 86.7, San Diego State 70.4. Officials: Tony Padilla, Larry Scirotto, Rick O'Neil. Technicals: Bradley, Parrish (San Diego State).



GAME 15

San Diego State 80 Wyoming 75

Jan. 7, 2023 | Laramie, Wyo. Arena-Auditorium | Att.: 4,346

LARAMIE, Wyo. — Lamont Butler scored a career-high 23 points, and the Aztecs played tough at altitude to earn an 80-75 win at Wyomina on Saturday afternoon.

The Aztecs (12-3, 3-0 MW) and Cowboys (5-10, 0-3 MW) traded buckets early on, with Butler scoring nine early points and was 3-3 from the three-point line as SDSU took a 14-11 lead early.

Wyoming would respond with a 7-2 run to take a 18-16 lead before Darrion Trammell hit another three for the Aztecs, who took a 19-18 lead with 12:36 left in the first half. San Diego State started the game 5-6 from beyond the arc.

SDSU would stretch the lead to seven, 31-24 with 9:40 remaining in the half when Adam Seiko sank another three. The teams would continue their hot shooting for the rest of the first half, and the Aztecs took a 43-42 lead into the halftime break. In total the Aztecs finished the half 17-29 (58.6%) from the field and 8-14 (57%) from behind the arc.

Wyoming would take an early second half lead, 48-47, with 17 minutes to go before Nathan Mensah made a contested basket at the rim to give SDSU a 49-48 lead. A few possessions later, Seiko picked off a pass and fed Micah Parrish who drilled the triple, giving the Aztecs a 54-50 lead with 15 minutes left in the game.

The Cowboys would respond with a 7-0 run of their own to take a 57-54 lead before Butler sank back-to-back triples, making it a 60-59 Aztecs advantage. Wyoming then took a 69-68 lead with 5:31 remaining before the Aztecs forced their 13th turnover of the game and followed that up with a Jaedon LeDee bucket down low to edge in front, 70-69. On the next possession, Matt Bradley drove to the basket and scored, giving SDSU a 72-69 lead with 3:54 remaining.

Bradley would come up clutch on the next possession to put the game out of reach for the Aztecs when he drained a three to give SDSU a 75-70 lead, and the Aztecs left Laramie with a 80-75 win.

Bradley and Butler finished with a combined 41 points in the win, and the Aztecs made 12 threes on Saturday afternoon.

San Diego S	Sta	<u>te FG</u>	3FG	<u>FT</u>	R	F_	TP	A_	TO_	<u> </u>	В	MP
Johnson	*	3-8	1-2	0-0	2	2	7	0	0	0	0	17
Mensah	*	3-6	0-0	1-1	3	2	7	2	0	1	1	18
Butler	*	8-15	5-11	2-2	2	2	23	2	0	1	0	28
Trammell	*	1-5	1-2	1-2	0	2	4	3	2	2	0	26
Bradley	*	7-13	2-4	2-3	2	0	18	3	_1_	0	0	31
<u>LeDee</u>		2-2	0-0	4-4	9	2	8	0	1	1	0	18
Arop		1-2	0-1	0-0	1	3	2	0	1	1	0	9
Seiko		2-3	2-3	0-0	2	3	6	3	2	1	0	29
Parrish		2-4	1-3	0-0	4	4	5	1	2	1	1	24
TEAM					4				1			
Totals		29-58	12-26	10-12	29	20	80	14	10	8	2	200
Wyoming		FG	3FG	FT	R	F	TP	A	TO	s	В	MP
	*	FG 0-4	3FG 0-3	FT 0-0	R	F 2	TP 0	A 2	TO 2	S 2	B	MP 28
	*											
Agbonkpolo	_	0-4	0-3	0-0	3	2	0	2	2	2	2	28
Agbonkpolo Oden	*	0-4 6-9	0-3 1-4	0-0 2-2	3 7	2	0 15	2	2	2	2 0	28 39
Agbonkpolo Oden Wenzel	*	0-4 6-9 5-5	0-3 1-4 4-4	0-0 2-2 0-0	3 7 1	2 3 1	0 15 14	2 2 0	2 2 0	1 0	2 0 0	28 39 23
Agbonkpolo Oden Wenzel Anderson	*	0-4 6-9 5-5 3-6	0-3 1-4 4-4 0-1	0-0 2-2 0-0 3-3	3 7 1 5	2 3 1 0	0 15 14 9	2 2 0 3	2 2 0 3	2 1 0	2 0 0	28 39 23 36
Agbonkpolo Oden Wenzel Anderson Maldonado	*	0-4 6-9 5-5 3-6 7-12	0-3 1-4 4-4 0-1 1-2	0-0 2-2 0-0 3-3 5-8	3 7 1 5 4	2 3 1 0 2	0 15 14 9 20	2 2 0 3 3	2 2 0 3 4	2 1 0 0 2	2 0 0 0	28 39 23 36 40
Agbonkpolo Oden Wenzel Anderson Maldonado DuSell	*	0-4 6-9 5-5 3-6 7-12 4-5	0-3 1-4 4-4 0-1 1-2 4-5	0-0 2-2 0-0 3-3 5-8 3-3	3 7 1 5 4 2	2 3 1 0 2 3	0 15 14 9 20 15	2 2 0 3 3	2 2 0 3 4 0	2 1 0 0 2	2 0 0 0 0	28 39 23 36 40
Agbonkpolo Oden Wenzel Anderson Maldonado DuSell Powell	*	0-4 6-9 5-5 3-6 7-12 4-5 0-0	0-3 1-4 4-4 0-1 1-2 4-5 0-0	0-0 2-2 0-0 3-3 5-8 3-3 0-0	3 7 1 5 4 2	2 3 1 0 2 3	0 15 14 9 20 15	2 0 3 3 1	2 0 3 4 0	2 1 0 0 2 1	2 0 0 0 0 0	28 39 23 36 40 23

Halftime: San Diego State 43, Wyoming 42. FG%: Wyoming 57.8, San Diego State 50.0. 3FG%: San Diego State 46.2, Wyoming 45.5. FT%: San Diego State 83.3, Wyoming 81.3. Officials: Randy McCall, Mike Reed, Mike 0'Neill. Technicals: none.



GAME 16 No. 23 San Diego State 74 Nevada 65

Jan. 10, 2023 | San Diego, Calif. Steve Fisher Court at Viejas Arena | Att.: 12,183

SAN DIEGO — Matt Bradley had 17 points and 10 rebounds and Lamont Butler added 15 points for No. 23 San Diego State, which beat Nevada 74-65 Tuesday night to take sole possession of first place in the Mountain West Conference.

"We've got to hold onto it," Bradley said. "We have a big target on our back now."

The Aztecs (13-3, 4-0 MWC) dominated on both ends of Steve Fisher Court in a showdown between the last two undefeated teams in the conference to extend their winning streak to six games. Keshad Johnson added 11 points for SDSU, which has beaten Nevada nine straight times.

Nick Davidson had 17, Kenan Blackshear 12 and Jarod Lucas 11 or Nevada (14-4, 4-1), whose six-game winning streak was snapped.

SDSU led 65-43 with 9:10 left before Nevada began pressing in the closing minutes, forcing the Aztecs into turnovers and bad shots and allowing the close to single digits. SDSU didn't make a field goal in the final 5:09.

"That was a great performance," coach Brian Dutcher said. "I thanked them after the game for the last three minutes. I said if they'd have played 40 minutes like they did the whole game, then they wouldn't need any coaching. I thanked them because now I get to coach them a little bit again. We'll work on the press offense.

The Aztecs marked their return to The AP Top 25 by dominating from the opening minute. Keshad Johnson had a steal and scored on an alley-oop slam dunk on a pass from Lamont Butler. Johnson and Butler hit consecutive 3-pointers to give the Aztecs a 10-0 lead and force Wolf Pack coach Steve Alford to take a timeout.

Johnson had a steal and slam dunk for a 42-23 lead late in the first half. It was 44-27 at halftime.

SDSU shot 50% while holding Nevada to 39.7%. The Aztecs outrebounded Nevada 33-29 and made 8 of 21 3-pointers.

BIG PICTURE

<u>Nevada:</u> The Wolf Pack committed three early turnovers in falling behind 10-0 and never recovered. They had six turnovers total in the first half and, although they enjoyed a height advantage, were outrebounded 19-13.

San Diego State: The Aztecs improved to 11-0 at home against Nevada in the MWC era and to 13-1 all-time at home against the Wolf Pack.

Nevada		FG	3FG	FT	R	F	TP	<u> </u>	T0	S	В	MP
Williams	*	4-8	2-5	0-0	6	3	10	1	2	4	0	32
<u>Coleman</u>	*	0-2	0-2	1-2	1	_1_	1	2	0	1	0	29
Baker	*	2-7	1-3	2-2	3	2	7	0	1	0	0	20
Lucas	*	3-10	1-4	4-6	1	2	-11	0	1	0	0	33
Blackshear	*	6-18	0-6	0-0	5	2	12	5	4	_1_	_1_	36
Davidson		5-10	1-5	6-6	7	4	17	0	0	_1_	0	20
Foster		0-0	0-0	0-0	0	1	0	0	0	1	0	10
Powell		0-0	0-0	0-0	2	- 1	0	0	0	0	0	7
Pettigrew		3-3	0-0	1-2	3	2	7	1	0	1	0	13
TEAM					1				0			
Totals		23-58	5-25	14-18	29	18	65	9	8	9	1	200
							03	•	٠	,	·	200
			3FG	FT	R	F	TP	A	TO	s	В	MP
San Diego Johnson										-	-	
San Diego	Sta	te FG	3FG	FT	R	F	TP	A	TO	s	В	MP
San Diego Johnson	Sta *	te FG 4-8	3FG	FT 2-2	R	F	TP	A 2	TO	S	B	MP 26
San Diego Johnson Mensah Butler	Sta *	te FG 4-8 3-4	3FG 1-3 0-0	FT 2-2 2-2	R 3	F 1 0	TP 11 8	A 2 2	TO 0 0	S 3	B	MP 26 29 31
San Diego Johnson Mensah Butler Trammell	Sta * *	te FG 4-8 3-4 5-9	3FG 1-3 0-0 2-5	FT 2-2 2-2 3-4	R 3 5 2	F 1 0 4	TP 11 8 15	2 2 4	TO 0 0 4	\$ 3 1 2	B 1 0	MP 26 29 31 28
San Diego Johnson Mensah Butler	Sta * * * * * *	te FG 4-8 3-4 5-9 2-3	3FG 1-3 0-0 2-5 2-3	2-2 2-2 3-4 0-0	R 3 5 2	F 1 0 4 3	TP 11 8 15 6	2 2 4 4	TO 0 0 4 2	\$ 3 1 2	B 1 0 0	MP 26 29 31 28 27
San Diego Johnson Mensah Butler Trammell Bradley	Sta * * * * * *	4-8 3-4 5-9 2-3 5-14	3FG 1-3 0-0 2-5 2-3 2-6	2-2 2-2 3-4 0-0 5-7	R 3 5 2 1	F 1 0 4 3	TP 11 8 15 6	A 2 2 4 4 2	TO 0 0 4 2	\$ 3 1 2 0	B 1 0 0	MP 26 29 31 28
San Diego Johnson Mensah Butler Trammell Bradley Seiko	Sta * * * * * *	te FG 4-8 3-4 5-9 2-3 5-14	3FG 1-3 0-0 2-5 2-3 2-6 1-1	2-2 2-2 3-4 0-0 5-7 2-2	R 3 5 2 1 10	F 1 0 4 3 2	TP 11 8 15 6 17 5	A 2 2 4 4 2 1	10 0 0 4 2 1	\$ 3 1 2 0 0	B 1 0 0 0	MP 26 29 31 28 27 20
San Diego Johnson Mensah Butler Trammell Bradley Seiko Parrish LeDee	Sta * * * * * *	te FG 4-8 3-4 5-9 2-3 5-14 1-1	3FG 1-3 0-0 2-5 2-3 2-6 1-1 0-2	2-2 2-2 3-4 0-0 5-7 2-2 1-2	R 3 5 2 1 10 1 4	F 1 0 4 3 2 0 2	TP 11 8 15 6 17 5	A 2 2 4 4 2 1 1	TO 0 0 4 2 1 2 2 2	\$ 3 1 2 0 0 0 0 0 0	B 1 0 0 0 1	26 29 31 28 27 20 15
San Diego Johnson Mensah Butler Trammell Bradley Seiko Parrish	Sta * * * * * *	te FG 4-8 3-4 5-9 2-3 5-14 1-1 1-6 4-5	3FG 1-3 0-0 2-5 2-3 2-6 1-1 0-2 0-1	FT 2-2 2-2 3-4 0-0 5-7 2-2 1-1	R 3 5 2 1 10 1 4	F 1 0 4 3 2 0 2	TP 11 8 15 6 17 5 3	A 2 2 4 4 2 1 1 1	10 0 0 4 2 1 2 2	\$ 3 1 2 0 0 0 0 0	B 0 0 0 1 0	MP 26 29 31 28 27 20 15

Halftime: San Diego State 47, Nevada, 27. FG%: San Diego State 50.0, Nevada 39.7. 3FG%: San Diego State 38.1, Nevada 20.0. FT%: San Diego State 80.0, Nevada 77.8. Officials: Tony Padilla, John Higgins, Eric Curry. Technicals: Trammell (San Diego State).



GAME 17

New Mexico 76 No. 23 San Diego State 67

Jan. 14, 2023 | San Diego, Calif Viejas Arena | Att.: 12,414

SAN DIEGO — Jaelen House scored 29 points, including three clutch 3-pointers down the stretch, and Jamal Mashburn Jr. had 22 for New Mexico, which used a 12-0 run to take control in beating No. 23 San Diego State 76-67 on Saturday night.

House had 10 points during the 12-0 run that gave the Lobos a 60-49 lead, and 13 points in a span of about three minutes. He scored 21 in the second half.

Morris Udeze had 10 points and 15 rebounds, and Javonte Johnson had 10 points for the Lobos (16-2, 3-2 Mountain West). The Lobos fell out of The Associated Press Top 25 after two losses last week while the Aztecs jumped back into the poll.

The Lobos "were ready to go," coach Richard Pitino said. "They were juiced up for this game."

Matt Bradley scored 14, Adam Seiko 13 and Keshad Johnson 10 for the Aztecs (13-4, 4-1), who had their six-game winning streak snapped.

Mashburn made a jumper and House made a 3-pointer and another jumper for a 60-49 lead with 6:01 to go. SDSU's Micah Parrish made one of two free throws to end New Mexico's run before House made another 3-pointer for a 63-50 lead.

Mensah fouling out changed the tone of the second half.

"I'd say that was a big part because he's a big body down there and he's affecting shots," House said. "They don't really have a backup that's doing the same things he's doing."


The Aztecs scored five straight points after House was called for a technical but it wasn't nearly enough.

"We've both got learning experiences in our locker room. Celebrate after the game," Pitino said. "House was terrific, but sometimes you've just got to like stun gun him a little bit and slow him down. But he was so good. Those refs, when you celebrate like that, they're going to get you."

The Aztecs pulled within four points before Udeze scored inside. Mashburn hit a jumper and two free throws in the final 1:20.

Mashburn and Udeze led the Lobos to a 38-28 halftime lead before the Aztecs tightened their defense and caught up seven minutes into the second half. Keshad Johnson scored six points for the Aztecs early in the second half and Parrish's putback tied it at 45.

The Lobos twice led by 11 points in the first half.



Halftime: New Mexico 38, San Diego State 28. FG%: New Mexico 46.6, San Diego State 42.4.
3FG%: New Mexico 33.3, San Diego State 25.0. FT%: New Mexico 72.7, San Diego State 52.4.
Officials: Gerry Pollard, Tommy Nunez, Olandis Poole. Technicals: Mashburn Jr., House (New Mexico), Mensch (San Diego State).



GAME 18

San Diego State 82 Colorado State 76

Jan. 18, 2023 | Fort Collins, Colo. Moby Arena | Att.: 6,008

FORT COLLINS, Colo. — Lamont Butler scored a team-high 19 points and Micah Parrish was perfect from the field as the Aztecs earned an 82-76 overtime win at Colorado State.

SDSU (14-4, 5-1 MW) would set the tone early in overtime when Matt Bradley sank two foul shots and then the Aztecs made backto-back threes. Parrish nailed his third of the game and Butler sank his second to give San Diego State a 75-70 lead with two minutes to play. Then with 39 seconds left Bradley iced the game with another from the bonus distance to give the Aztecs an 80-73 lead and eventually their fifth conference win of the year.

Earlier on it was Colorado State (10-10, 2-5 MW) who jumped out to a 9-2 lead, before the Aztecs settled into the game courtesy of a Butler triple. Later in the half Jaedon Ledee threw down a monster dunk courtesy of a pass from Darrion Trammell, before Parrish picked off a pass and went the other way with it for another dunk, making it 19-17 Colorado State with 11:23 left in the first.

The Aztecs would take the lead with just over four minutes to go in the half when LeDee scooped up a loose ball in the paint and dunked to give SDSU a 26-25 lead with 4:22 left. However, it was the Rams who would close strong and take a 34-28 lead into the halftime break.

Both teams opened the second half with multiple defensive stops, and then the Aztecs ratched up its defense. On back-to-back possessions the Aztecs picked off passes leading to an Adam Seiko triple and another Parish dunk to cut the deficit to three, 40-37 with 13:59 left in the game.

A few minutes later Parrish drilled a three to give the Aztecs their second lead of the game, 44-43. The teams would trade buckets for the next few minutes as the Rams took a 54-53 lead with six minutes to go.

Parrish would make his basket of the game a few minutes later, this one a triple and the foul to tie the game at 56-56. He then made the following free-throw to give the Aztecs a 57-56 advantage with 4:59 remaining. Matt Bradley scored on a tough drive to the hoop with 2:59 to go to make it a 59-56 lead for SDSU.

The squads would trade baskets down the stretch and the Rams tied the game with five seconds left to force the game to overtime with the score tied at 65-65. The Aztecs then ran out 82-76 winners in overtime.

<u>Johnson</u>	*	2-4	0-0	1-1	7	0	5	0	0	0	_1_	16
Mensah	*	2-6	0-0	2-3	6	3	6	0	0	1	3	25
Butler	*	7-14	2-4	3-4	2	2	19	2	1	2	0	34
Trammell	*	4-11	0-5	3-4	3	0	-11	6	5	3	0	32
Bradley	*	4-14	1-4	5-6	4	2	14	7	1	0	0	30
Seiko		1-4	1-3	0-0	0	3	3	0	0	0	0	23
<u>Parrish</u>		5-5	3-3	2-3	5	2	15	0	2	3	0	30
Arop		2-3	0-0	1-1	3	2	5	0	1	0	0	23
LeDee		2-3	0-0	0-3	6	3	4	2	0	1	0	13
TEAM					2				0			
Totals		29-64	7-19	17-25	38	17	82	17	10	10	4	200
Colorado	Stat	e FG	3FG	FT	R	F	TP	Α	TO	S	В	MP
Moors	*	0-1	0-0	1-2	8	4	1	0	2	0	4	24
									-	-		
Tonje	*	4-8	3-7	2-2	3	4	13	0	- 1	0	2	22
Tonje Stevens	*	4-8 6-17	3-7 1-7	2-2 3-3	<u>3</u> 5	2	13 16	0 11	<u>l</u> 1	2	2 1	22 44
Stevens	*	6-17	1-7	3-3	5	2	16	11	i	2	1	44
Stevens Lake	*	6-17 6-8	1-7 5-7	3-3 0-0	5	2	16 17	11	1	2	1 0	44 35
Stevens Lake Rivera	*	6-17 6-8 5-12	1-7 5-7 1-6	3-3 0-0 3-4	5 1 5	2 4 1	16 17 14	11 3 2	1 3	1 2	0	44 35 40
Stevens Lake Rivera Cartier	*	6-17 6-8 5-12 4-6	1-7 5-7 1-6 0-0	3-3 0-0 3-4 4-4	5 1 5	2 4 1 2	16 17 14 12	11 3 2 2	1 1 3 0	2 1 2 0	1 0 1 0	44 35 40 21
Stevens Lake Rivera Cartier Jackson	*	6-17 6-8 5-12 4-6 0-2	1-7 5-7 1-6 0-0 0-0	3-3 0-0 3-4 4-4 0-0	5 1 5 1 0	2 4 1 2	16 17 14 12 0	11 3 2 2 1	1 1 3 0 4	2 1 2 0	1 0 1 0	44 35 40 21
Stevens Lake Rivera Cartier Jackson Palmer	*	6-17 6-8 5-12 4-6 0-2 1-3	1-7 5-7 1-6 0-0 0-0 1-2	3-3 0-0 3-4 4-4 0-0 0-0	5 1 5 1 0 6	2 4 1 2 1 4	16 17 14 12 0 3	11 3 2 2 1 0	1 1 3 0 4	2 1 2 0 1	1 0 1 0 0	44 35 40 21 11 23
Stevens Lake Rivera Cartier Jackson Palmer Hebb	*	6-17 6-8 5-12 4-6 0-2 1-3	1-7 5-7 1-6 0-0 0-0 1-2 0-0	3-3 0-0 3-4 4-4 0-0 0-0 0-0	5 1 5 1 0 6	2 4 1 2 1 4	16 17 14 12 0 3	11 3 2 2 1 0	1 1 3 0 4 1	2 1 2 0 1	1 0 1 0 0	44 35 40 21 11 23

Halftime: Colorado State 34, San Diego State 28. FG%: Colorado State 45.6, San Diego State 45.3. 3FG%: Colorado State 37.9, San Diego State 36.8. FT%: Colorado State 86.7, San Diego State 68.0. Officials: David McCall, Gergory Nixon, DG Nelson. Technicals: none.



GAME 19 San Diego State 70 Air Force 60

Jan. 21, 2023 | USAF Academy, Colo. Clune Arena | Att.: 1.489

COLORADO SPRINGS, Colo. — Keshad Johnson and Matt Bradley scored 13 points each and four Aztecs scored in double figures, as San Diego State begt Air Force 70-60 on Saturday night. The Aztecs used a 24-7 run late in the first half to take control of the game and earn the win.

"We found a way to do it (win the game)." said head men's basketball coach Brian Dutcher said. "And these games are so different from one another. In the first game at our place, we made 11 threes. I mean, that's a huge number for us. But today we made four and so we had a win at a different way. We had to win it on the glass and win it at the foul line. We were 22-for-23 from the foul line, and we outrebounded them by 20. That's a difference in the game. You got to find ways to win games. They're not always easy and sometimes you've got to figure it out as the games going on. As a team we did a great job at the line, and we did a great job on the glass and that was a difference in the game."

The Aztecs (15-4, 6-1 MW) and the Falcons (12-8, 3-4 MW) traded buckets for the majority of the first half before San Diego State came to life with just over five minutes remaining in the half.

With the Falcons leading 17-15 and 7:16 left in the half, SDSU responded in a big way and went on a 24-7 run to end the half. Over the course of those seven minutes the Aztecs sank two from bonus distance and Jaedon LeDee had two and-one opportunities which he converted into 3-point plays, to help SDSU take a 39-24 lead at the half.

San Diego State shot 12-12 from the free throw line in the first half, while Butler lead the Aztecs with nine points on 3-7 shooting from the field in the opening period.

Air Force put together a run to begin the second period. The Falcons used a 10-0 run to make it a single digit lead for the Aztecs, 48-40 with 11:00 to go. Butler then sank two free throws to stem the tide and re-establish the double-digit lead for the Aztecs, 50-40. The teams would trade blows for the next few minutes as the Falcons continued to push SDSU. Johnson sank a triple to make it 53-43 with 9:26 left in the game.

The teams would trade baskets the rest of the way, and the Aztecs made 9-10 free throws in the second half as SDSU ran out 70-60 winners on Saturday evening. The Aztecs shot 22-23 (95.7%) from the free throw line in the win.

San Diego S	tate	FG	3FG	FT	R	F	TP	Α	TO	S	В	MP
Johnson	*	3-5	1-2	6-7	10	2	13	0	0	0	1	28
Mensah	*	2-6	0-0	0-0	6	3	4	0	1	0	2	14
Butler	* 3	-11	1-4	4-4	3	3	11	0	2	0	0	32
Trammell	* 5	-11	1-4	1-1	2	1	12	2	2	1	0	30
Bradley	* 5	-11_	1-4	2-2	7	0	13	_1_	_1_	0	0	30
<u>Parrish</u>		0-4	0-1	7-7	2	3	7	2	0	0	0	24
LeDee		2-5	0-0	2-2	7	2	6	1	1	0	0	19
Arop		2-4	0-0	0-0	8	3	4	0	1	0	- 1	23
TEAM					0				0			
Totals	22-	57	4-15	22-23	45	17	70	6	8	1	4	200
Air Force		FG	3FG	FT	R	F	TP	Α	TO	S	В	MP
Becker		FG 2-4	3FG 1-1	FT 1-1	R 1	4	TP 6	A 2	TO	S	B	15
Becker	*											
Becker Heidbreder	* 7	2-4	1-1	1-1	1	4	6	2	0	0	0	15
Becker Heidbreder Taylor	* * 7 * 5	2-4 -15	1-1 3-8	1-1 0-0	1 6	4	6 17	2 0	0	0	0	15 37
Becker Heidbreder Taylor Petraitis	* 7 * 5	2-4 -15 -10	1-1 3-8 2-6	1-1 0-0 0-0	1 6 1	4 3 1	6 17 12	2 0 3	0 1 2	0 1 4	0	15 37 38
Becker Heidbreder Taylor Petraitis	* 7 * 5 *	2-4 -15 -10 4-7	1-1 3-8 2-6 1-4	1-1 0-0 0-0 2-6	1 6 1 5	4 3 1 4	6 17 12 11	2 0 3 5	0 1 2 0	0 1 4 0	0 0 0	15 37 38 40
Becker Heidbreder Taylor Petraitis McCreary	* 7 * 5 * 5	2-4 -15 -10 4-7 0-2	1-1 3-8 2-6 1-4 0-1	1-1 0-0 0-0 2-6 0-0	1 6 1 5	4 3 1 4	6 17 12 11 0	2 0 3 5 0	0 1 2 0	0 1 4 0	0 0 0 1	15 37 38 40 14
Becker Heidbreder Taylor Petraitis McCreary Vander Zwaag	* 7.* 7.5 * 5.* 5.* 1.* 1.* 1.* 1.* 1.* 1.* 1.* 1.* 1.* 1	2-4 -15 -10 4-7 0-2 1-1	1-1 3-8 2-6 1-4 0-1 1-1	1-1 0-0 0-0 2-6 0-0 0-0	1 6 1 5 1 2	4 3 1 4 1	6 17 12 11 0 3	2 0 3 5 0	0 1 2 0 1 2	0 1 4 0 0	0 0 0 1 0	15 37 38 40 14 18
Becker Heidbreder Taylor Petraitis McCreary Vander Zwaac Green	* 7 7 5 * 5 1 1 1 1 1 1 1 1 1 1 1 1 1 1 1 1 1	2-4 -15 -10 4-7 0-2 1-1 4-7	1-1 3-8 2-6 1-4 0-1 1-1 0-1	1-1 0-0 0-0 2-6 0-0 0-0 1-3	1 6 1 5 1 2 3	4 3 1 4 1	6 17 12 11 0 3	2 0 3 5 0 1 2	0 1 2 0 1 2 0	0 1 4 0 0 1 0	0 0 0 1 0 0	15 37 38 40 14 18 25
Becker Heidbreder Taylor Petraitis McCreary Vander Zwaac Green Murphy	* 7 7 5 * 5 1 1 1 1 1 1 1 1 1 1 1 1 1 1 1 1 1	2-4 -15 -10 4-7 0-2 1-1 4-7	1-1 3-8 2-6 1-4 0-1 1-1 0-1	1-1 0-0 0-0 2-6 0-0 0-0 1-3 0-0	1 6 1 5 1 2 3	4 3 1 4 1	6 17 12 11 0 3 9	2 0 3 5 0 1 2	0 1 2 0 1 2 0	0 1 4 0 0 1 0	0 0 0 1 0 0 3	15 37 38 40 14 18 25

Halftime: San Diego State 39. Air Force 24. FG%: Air Force 46.2. San Diego State 38.6. 3FG%: Air Force 30.8, San Diego State 26.7. FT%: San Diego State 95.7, Air Force 40.0. Officials: David Hall, Jim Schipper, Eric Anderson. Technicals: none



GAME 20 San Diego State 85

Utah State 75

Jan. 25. 2023 | San Diego. Calif. Viejas Arena | Att.: 12,239

SAN DIEGO — Adam Seiko drained seven three pointers, including six in the first half, and the Aztecs beat Utah State on Wednesday night, 85-75. Seiko finished seven of nine from bonus distance and totaling a career-high 25 points.

Seiko's seven 3-pointers tie David Abramowitz (Feb. 10, 2000 vs. Utah) for the most in a game by an Aztec coming off the bench since at least the 1996-97 season.

In addition to Seiko, it was the Keshad Johnson show early in the game. The junior forward set the tone with a monster block in the opening minute, had five points and three rebounds in the first four minutes, helping the Aztecs (16-4, 7-1 MW) to an early 7-3 lead. He would finish with his second double double in as many games, (11 points & 10 rebounds) and cracked double figure scoring for the fourth time in the last five games.

Up next it was Seiko who took over for the Aztecs. The senior made three straight from bonus distance to give the Aztecs an 18-11 lead with 11:40 remaining in the first half. He then hit his next two to give him five made threes over seven minutes played as the Aztecs lead ballooned to 17, 28-11 with 7:30 left in the opening stanza.

Utah State (16-5, 5-3 MW) would go on a run of their own to close the gap to 12, 39-27 with 1:30 left in the half, before Seiko hit his sixth triple in the first 20 minutes, tying his career-high. He finished the half a perfect 6-6 from deep and the Aztecs took a 42-27 lead into the break.

The Aggies would begin a comeback in the second half, and cut the Aztecs advantage to nine, 64-55 with just under 10 minutes left in the game. Micah Parrish then hit a deep three to give San Diego State a double-digit advantage again, this time 69-55 with 7:28 left in the game.

Utah State would make another run to cut it to six, 72-66, but Darrion Trammell made a basket to put the SDSU back up eight with 3:20 left. A few possessions later, Lamont Butler drilled another three, San Diego State's 12th of the night, putting SDSU up by double digits again, 79-68 with 2:05 remaining.

Down eight with 1:05 left, the Aggies were forced to foul, but the Aztecs knocked down their last six free throw attempts and emeraed 85-75 winners.

The victory is the 16th for San Diego State in the last 22 games against the Aggies and in Viejas Arena, SDSU has defeated Utah State in each of its last nine meetings.

Utah State		FG	3FG	FT	R	F	TP	Α	TO	S	В	MP
Funk	*	8-13	4-9	2-3	4	0	22	1	0	3	0	33
Dorius	*	1-2	0-0	0-0	3	3	2	0	3	0	2	15
Bairstow	*	7-16	3-6	1-2	5	3	18	4	3	0	0	34
Ashworth	*	3-10	2-7	0-0	2	2	8	7	2	0	0	37
Shugla	*	3-9	2-8	0-0	_1_	3	8	2	0	0	0	22
Akin		6-7	0-0	3-5	10	4	15	1	_1_	2	1	31
Eytle-Rock		0-1	0-1	0-0	0	0	0	1	1	0	0	9
Hamoda		0-2	0-2	0-0	2	1	0	0	0	0	0	15
Zapala		1-1	0-0	0-0	1	1	2	0	0	0	0	5
TEAM					2				0			
Totals		29-61	11-33	6-10	30	17	75	16	10	5	3	200
San Diego	Sta	te FG	3FG	FT	R	F	TP	Α	TO	s	В	MP
San Diego Johnson	Sto	te FG 4-9	3FG 0-1	FT 3-3	10	F	TP	A	TO	S	B	<u>MP</u> 29
Johnson	*	4-9	0-1	3-3	10	0	11	1	1	0	1	29
Johnson Mensah	*	4-9 4-6	0-1 0-0	3-3 2-4	10	0	11 10	1 0	1 0	0	1	29 20
Johnson Mensah Butler	*	4-9 4-6 2-5	0-1 0-0 2-2	3-3 2-4 2-2	10 4	0 1 3	11 10 8	1 0 4	0 3	0 1 2	0	29 20 24
Johnson Mensah Butler Trammell	* * *	4-9 4-6 2-5 2-7	0-1 0-0 2-2 1-3	3-3 2-4 2-2 2-2	10 4 2 3	0 1 3 0	11 10 8 7	1 0 4 4	1 0 3 1	0 1 2 1	0 0 0	29 20 24 29
Johnson Mensah Butler Trammell Bradley	* * *	4-9 4-6 2-5 2-7 2-10	0-1 0-0 2-2 1-3 0-3	3-3 2-4 2-2 2-2 0-0	10 4 2 3	0 1 3 0 2	11 10 8 7 4	1 0 4 4 3	1 0 3 1 0	0 1 2 1	1 0 0 0	29 20 24 29 21
Johnson Mensah Butler Trammell Bradley LeDee	* * *	4-9 4-6 2-5 2-7 2-10 4-4	0-1 0-0 2-2 1-3 0-3 0-0	3-3 2-4 2-2 2-2 2-2 0-0	10 4 2 3 1	0 1 3 0 2 2	11 10 8 7 4 9	1 0 4 4 3 2	1 0 3 1 0	0 1 2 1 1 0	0 0 0 0	29 20 24 29 21 17
Johnson Mensah Butler Trammell Bradley LeDee Seiko	* * *	4-9 4-6 2-5 2-7 2-10 4-4 7-10	0-1 0-0 2-2 1-3 0-3 0-0 7-9	3-3 2-4 2-2 2-2 0-0 1-1 4-4	10 4 2 3 1 3 3	0 1 3 0 2 2	11 10 8 7 4 9	1 0 4 4 3 2	1 0 3 1 0 0	0 1 2 1 1 0	0 0 0 0	29 20 24 29 21 17 27
Johnson Mensah Butler Trammell Bradley LeDee Seiko Parrish	* * *	4-9 4-6 2-5 2-7 2-10 4-4 7-10 2-6	0-1 0-0 2-2 1-3 0-3 0-0 7-9 2-4	3-3 2-4 2-2 2-2 0-0 1-1 4-4 3-4	10 4 2 3 1 3 3 2	0 1 3 0 2 2 1	11 10 8 7 4 9 25	1 0 4 4 3 2 1	1 0 3 1 0 0 2	0 1 2 1 1 0 0	0 0 0 0 0 0	29 20 24 29 21 17 27 21

Halftime: San Diego State 42, Utah State 27. FG%: San Diego State 48.3, Utah State 47.5. 3FG%: San Diego State 54.5, Utah State 33.3. FT%: San Diego State 85.0, Utah State 60.0. Officials: John Higgins, Doug Shows, Deron White. Technicals: none.



GAME 21

San Diego State 72 San Jose State 51

Jan. 28. 2023 | San Diego, Calif. Vieigs Arena | Att.: 12.414

SAN DIEGO — Keshad Johnson scored 16 points and had eight rebounds, while Matt Bradley added 14 points, as the Aztecs beat San Jose State 72-51 on Saturday evening.

In the opening 12 minutes the Aztecs (17-1, 8-1 MW) limited the Spartans (13-9, 4-5 MW) to 5-17 from the field and 1-8 from deep.

Aquek Arop got the crowd into it with a nice pass to Jaedon LeDee who slammed it home to spark an Aztec run, and SDSU took a 22-13 lead with 6:20 left in the first half. Johnson then had another slam, putting the Aztecs up double digits, 24-13.

On the defensive end both Johnson and Arop had blocks in the first half. Arop's came with just under 3 minutes to go in the half, keeping the Aztec advantage in the double digits, 27-14. Then with 1:48 left in the first half, Darrion Trammell picked up a loose ball on the defensive end, threw it ahead to Micah Parrish, who threw a perfect lob to Johnson for his second slam of the night.

SDSU held the Spartans to 0-14 from the field in the final 10 minutes of the first half, taking a 33-14 lead into the halftime break. The Aztecs held San Jose State to 5-20 (25%) from the field in the first half and finished the first half on a 25-3 run.

San Diego State would open the second half on another run, outscoring the Spartans 13-5 over the opening 4:14 in the half, taking a 46-19 lead. During that span Matt Bradley scored six points, while Nathan Mensah added another dunk for the Aztecs.

San Jose State would then punch back, and go on a 18-4 run of their own, cutting the deficit to 51-37 with 10:40 left in the game. The Spartans would continue to chip away at the lead, and made it a 13 point game with 5:31 to play, 59-48.

A few minutes later, Adam Seiko, fresh off of his career-high 25 points on Thursday, drilled a three to give the Aztecs a 66-48 lead and they never looked back from there. Lamont Butler followed that up with a three on the next possession and put SDSU up 69-48 with 3:00 to play. Between the 6:45 mark and the 3:00 mark the Aztecs did not give up a point, and went on a 13-0 run to reestablish control of the game.

San Jose State

Anderson 3	k	2-6	2-2	2-2	2	2	8	1	0	0	0	18
Tolbert '	ŧ	0-3	0-2	2-2	7	4	2	0	- 1	0	-1	28
Diallo 3	k	0-1	0-0	2-3	6	3	2	1	1	0	1	18
Moore 3	k	3-10	2-5	3-4	7	0	11	3	2	0	1	36
Cardenas *	k	3-12	0-5	3-4	3	4	9	3	3	0	0	31
Gorener		2-6	0-4	0-0	1	3	4	1	2	0	0	20
Vaihola		6-7	0-0	0-0	3	2	12	0	2	0	0	23
Anderson		0-2	0-0	0-1	0	0	0	0	0	1	0	8
Elder		1-1	0-0	0-0	1	0	2	0	1	0	0	7
Torbor		0-0	0-0	1-2	0	1	1	0	0	0	0	5
Simeth		0-0	0-0	0-0	1	0	0	0	0	0	0	2
Perry		0-1	0-1	0-0	-1	0	0	0	- 1	0	0	2
King		0-0	0-0	0-0	0	0	0	0	0	0	0	1
TEAM					4				0			
Totals	17	-49	4-19	13-18	36	19	51	9	13	1	3	200
San Diego S	tate	FG	3FG	FT	R	F	TP	Α	TO	s	В	MP
Johnson 3	k	7 10	0.1	2.5	Q	Λ	16	Λ	1	Λ	1	26

Parrish LeDee Arop Saunders Barnett Alger Broughton, Ty. TEAM	1-2 4-7 1-1 0-1 0-0 0-0 0-0	0-0 0-0 0-1 0-0 0-0 0-0	1-3 3-4 0-1 0-0 0-0 0-0	4 1 0 0 0 0 0 0	2 1 0 0 0	9 5 0 0 0	0 2 0 0 0 0	0 0 0 0 0 0	0 0 0 0 0 0	0 2 0 0 0 0	17 17 2 1 1
LeDee Arop Saunders Barnett Alger Broughton, Ty.	4-7 1-1 0-1 0-0 0-0 0-0	0-0 0-0 0-1 0-0 0-0 0-0	1-3 3-4 0-1 0-0 0-0 0-0	4 1 0 0 0	2 1 0 0 0	9 5 0 0 0	2 0 0 0	0 0 0 0	0 0 0 0	0 2 0 0 0	17 17
LeDee Arop Saunders Barnett Alger	4-7 1-1 0-1 0-0 0-0	0-0 0-0 0-1 0-0 0-0	1-3 3-4 0-1 0-0 0-0	4 1 0 0	2 1 0 0	9 5 0 0	2 0 0	0 0 0 0	0 0 0	0 2 0 0	17 17
LeDee Arop Saunders Barnett	4-7 1-1 0-1 0-0	0-0 0-0 0-1 0-0	1-3 3-4 0-1 0-0	4 1 0	2 1 0	9 5 0	2 0 0	0 0	0 0	0 2 0 0	17 17
LeDee Arop Saunders	4-7 1-1 0-1	0-0 0-0 0-1	1-3 3-4 0-1	1 0	1 0	9 5 0	2	0	0	0 2 0	17 17
LeDee Arop	4-7 1-1	0-0 0-0	1-3 3-4	4	2 1	9 5	2	0	0	0 2	17 17
LeDee	4-7	0-0	1-3	_	2	9				0	17
				_			0	0	0		
Parrish	1-2	0-0	0-0	- 4							
	- 1 0	0-0	0-0	4	2	2	1	1	1	0	20
Seiko	1-5	1-4	0-0	0	0	3	0	0	0	0	25
Bradley *	5-13	1-2	3-3	0	1	14	2	0	0	0	22
Trammell *	2-7	2-5	1-1	3	3	7	2	0	1	0	23
Butler *	3-7	1-3	1-3	3	4	8	5	0	1	0	27
Mensah *	3-5	0-0	2-2	8	3	8	0	1	0	0	17
Johnson *		0-1	2-5	8	0	16	0	1	0	-1	26

Halftime: San Diego State 33, San Jose State 14. FG%: San Diego State 46.6, San Jose State 34.7. 3FG%: San Diego State 31.3. San Jose State 21.1. FT%: San Jose State 72.2. San Diego State 59.1. Officials: Shawn Lehigh, Randy Richardson, James Ford. Technicals: Perry (San



GAME 22 Nevada 75

No. 22 San Diego State 66

Jan. 31, 2023 | Reno, Nev. Lawlor Events Center | Att.: 9,357

RENO, Nev. — Jarod Lucas scored 26 points and Will Baker had 19 points and eight rebounds as Nevada beat No. 22 San Diego State 75-66 on Tuesday night.

Kenan Blackshear added 18 points and seven assists for the Wolf Pack (17-6, 7-3 MW), who won their second consecutive home game against a ranked opponent for the first time in program history. Nevada defeated then-No. 25 New Mexico 97-94 in double overtime last week.

Matt Bradley scored 16 points to lead the Aztecs (17-5, 8-2 MW).

Neither team had more than a three-point lead from the 9:27 mark of the second half until Blackshear made a layup to give Nevada a 67-62 advantage with 1:57 to play.

The Wolf Pack went 6 for 6 from the free throw line in the final 69 seconds to seal it.

Nevada's victory snapped SDSU's nine-game winning streak in the series

Baker scored five points as Nevada opened the second half with a 14-5 spurt to take a 42-35 lead. But then Lamont Butler drained a 3-pointer and Aguek Arop made a layup as SDSU quickly answered and tied it at 42 with 12:52 to play.

SDSU's Darrion Trammell was assessed a technical foul in the opening minutes when Lucas was knocked down after a whistle in front of the Nevada bench. Some jawing ensued and San Diego State coaches had to restrain some Aztecs players from leaving their bench.

Lucas and Bradley each had 11 points at the 7:23 mark of the first half, more than half their team's total in a 20-20 game.

Lucas, a senior who transferred from Oregon State following the 2021-22 season, scored seven points during a 10-1 Nevada run that erased the Aztecs' 11-4 lead. But neither team had more than a four-point edge the rest of the half and SDSU took a 30-28 advantage into the break.

n a 20-20 game. Dregon State following Uring a 10-1 Nevada Beither team had more and SDSU took a 30-28

San Diego	Sta	te FG	3FG	FI	R	t_	<u> </u>	A_	10		B	MP
Johnson	*]-]	0-0	2-2	4	2	4	0	0	0	0	20
Mensah	*	1-3	0-0	2-2	4	3	4	0	3	0	0	20
Butler	*	1-6	1-3	0-0	2	5	3	5	2	0	0	21
Trammell	*	4-10	0-5	0-0	_1_	2	10	4	2	2	0	22
Bradley	*	6-14	3-8	1-1	3	_1_	16	2	0	0	0	27
Seiko		2-4	2-4	0-0	_1_	2	6	_1_	_1_	1_	0	25
Parrish		1-4	1-3	3-4	3	4	6	0	0	0	0	24
LeDee		3-4	0-0	2-2	5	3	8	1	1	0	0	20
Arop		2-2	0-0	5-6	2	0	9	0	_1_	0	_1_	22
TEAM					3				_1_			
Totals		21-48	7-23	17-19	28	22	66	13	11	3	1	200
Nevada		FG	3FG	FT	R	F	TP	A	TO	S	В	MP
Nevada Williams	*	FG 0-3	3FG 0-2	FT 0-0	R	F	TP 0	A 2	TO	S	B	MP 24
	*								TO			
Williams		0-3	0-2	0-0	4	4	0	2	1	1	0	24
Williams Coleman	*	0-3 3-6	0-2 3-6	0-0 2-2	4	4 2	0 11	2	1	1	0	24 39
Williams Coleman Baker	*	0-3 3-6 6-10	0-2 3-6 0-2	0-0 2-2 7-7	4 3 9	4 2 1	0 11 19	2 2 0	1	1 0	0 3 0	24 39 32
Williams Coleman Baker Lucas	*	0-3 3-6 6-10 9-14	0-2 3-6 0-2 1-4	0-0 2-2 7-7 7-8	4 3 9	4 2 1	0 11 19 26	2 2 0 0	1	1 0 1	0 3 0	24 39 32 38
Williams Coleman Baker Lucas Blackshear	*	0-3 3-6 6-10 9-14 7-14	0-2 3-6 0-2 1-4 1-3	0-0 2-2 7-7 7-8 3-4	4 3 9 4	4 2 1 1 2	0 11 19 26 18	2 2 0 0 7	1 1 2 1	1 1 0 1 2	0 3 0 0	24 39 32 38 36
Williams Coleman Baker Lucas Blackshear Davidson	*	0-3 3-6 6-10 9-14 7-14 0-1	0-2 3-6 0-2 1-4 1-3 0-0	0-0 2-2 7-7 7-8 3-4 0-0	4 3 9 4 1 2	4 2 1 1 2 5	0 11 19 26 18 0	2 2 0 0 7	1 1 2 1 1 0	1 1 0 1 2	0 3 0 0 1	24 39 32 38 36 13
Williams Coleman Baker Lucas Blackshear Davidson Foster	*	0-3 3-6 6-10 9-14 7-14 0-1 0-1	0-2 3-6 0-2 1-4 1-3 0-0 0-0	0-0 2-2 7-7 7-8 3-4 0-0 1-2	4 3 9 4 1 2	4 2 1 1 2 5 0	0 11 19 26 18 0	2 0 0 7 1	1 2 1 1 0 0	1 1 0 1 2 0	0 3 0 0 1 0	24 39 32 38 36 13
Williams Coleman Baker Lucas Blackshear Davidson Foster Powell	*	0-3 3-6 6-10 9-14 7-14 0-1 0-1	0-2 3-6 0-2 1-4 1-3 0-0 0-0	0-0 2-2 7-7 7-8 3-4 0-0 1-2 0-0	4 3 9 4 1 2 0	4 2 1 1 2 5 0	0 11 19 26 18 0 1	2 0 0 7 1 0	1 2 1 1 0 0	1 0 1 2 0 0	0 3 0 0 1 0 0	24 39 32 38 36 13 11

Halftime: San Diego State 30, Nevada 28. FG%: Nevada 50.0, San Diego State 43.8. 3FG%: San Diego State 30.4, Nevada 29.4. FT%: San Diego State 89.5, Utah State 87.0. Officials: Randy McCall, Eric Curry, DG Nelson. Technicals: Trammell (San Diego State).



GAME 23

No. 22 San Diego State 72 Boise State 52

Feb. 3, 2023 | San Diego, Calif. Viejas Arena | Att.: 12,414

SAN DIEGO — Nathan Mensah scored 17 points as No. 22 San Diego State raced past Boise State 72-52 Friday night in a showdown of the Mountain West Conference's top two teams.

Keshad Johnson added 10 for SDSU (18-5, 9-2), which regained sole possession of first place. Bradley came in leading the Aztecs at 13.2 points per game but didn't score until making a jumper with 9:16 to play, finishing with three points. Trammell came in averaging 11.1 and didn't score until making a shot earlier in the second half, finishing with four.

Max Rice scored 16 for Boise State (18-6, 8-3), which was without its point guard Marcus Shaver Jr., who was out with a high ankle sprain.

The Aztecs raced to a 43-21 halftime lead despite getting zero points from Bradley and Trammell. Mensah led the way with 12 points and Adam Seiko had nine.

Mensah had six points during a 14-0 run that carried the Aztecs to a 29-10 lead with 5:47 left before halftime. Seiko made two 3-pointers, including a 27-footer to cap the run just before a timeout.

The combination of SDSU's defense and the absence of Shaver was too much for the Broncos. BSU shot only 33.3% in the first half and was called for a 10-second violation late in the first half. The Aztecs blocked three shots in the first 20 minutes, two by Aguek Arop and one by Mensah.

Mensah blocked a shot with three minutes left that set up a slam dunk by Johnson on an alley-oop pass from Seiko for a 70-50 lead.

Mensah drew 10 fouls and made 9 of 12 free throws.

BIG PICTURE

San Diego State: It'll be touch-and-go whether the Aztecs remain in the AP Top 25. After popping back into the poll on Monday, the Aztecs lost 75-66 at Nevada on Tuesday night.

FG 3FG FT R F TP A TO S

Degenhart	*	4-10	1-4	0-0	4	4	9	1	1	1	0	27
Smith	*	1-4	0-0	0-2	5	4	2	2	_1_	0	1	30
Agbo	*	2-7	0-3	5-5	5	3	9	0	2	0	0	30
Rice	*	7-15	0-5	2-2	1	3	16	2	0	3	0	35
Whiting	*	0-2	0-2	0-0	4	0	0	2	4	0	0	16
Kuzmonovic		2-7	1-3	3-6	0	2	8	0	2	0	0	26
Young		0-1	0-1	1-2	4	0	1_	_1_	0	0	_1_	12
Sylla		1-3	0-0	1-2	1	2	3	0	0	0	0	11
Minler		2-3	0-0	0-0	2	3	4	0	0	0	0	9
Smith		0-0	0-0	0-0	0	0	0	0	0	0	0	1
NgaNga		0-0	0-0	0-0	1	0	0	0	0	0	0	3
TEAM					1				2			
Totals		19-52	2-18	12-19	28	21	52	8	12	4	2	200
			350	FT	R	F	TP	Α	TO	S	В	MP
San Diego			3FG									
<u>Johnson</u>	*	5-5	0-0	0-1	5	1	10	0	1	0	0	23
Johnson Mensah	*	5-5 4-4	0-0 0-0	0-1 9-12	5 6	1	10 17	0	1	0	0	23 25
Johnson Mensah Butler	*	5-5 4-4 3-7	0-0 0-0 0-1	0-1 9-12 1-2	5 6 3	1 1 4	10 17 7	0 0 5	1 1	0 0 1	0 2 0	23 25 24
Johnson Mensah Butler Trammell	* * *	5-5 4-4 3-7 2-7	0-0 0-0 0-1 0-2	0-1 9-12 1-2 0-0	5 6 3 2	1 4 2	10 17 7 4	0 0 5 7	1 1 3	0 0 1	0 2 0 0	23 25 24 26
Johnson Mensah Butler	*	5-5 4-4 3-7 2-7 1-6	0-0 0-0 0-1 0-2 0-4	0-1 9-12 1-2 0-0 1-2	5 6 3 2 0	1 1 4 2 2	10 17 7 4 3	0 0 5 7 0	1 1 3 1	0 0 1 1	0 2 0 0	23 25 24 26 25
Johnson Mensah Butler Trammell Bradley Arop	* * *	5-5 4-4 3-7 2-7 1-6 3-4	0-0 0-0 0-1 0-2 0-4 1-1	0-1 9-12 1-2 0-0 1-2 0-0	5 6 3 2 0 4	1 1 4 2 2	10 17 7 4 3 7	0 0 5 7 0	1 1 3 1	0 0 1 1 0	0 2 0 0 0	23 25 24 26 25 13
Johnson Mensah Butler Trammell Bradley Arop Seiko	* * *	5-5 4-4 3-7 2-7 1-6 3-4 3-7	0-0 0-0 0-1 0-2 0-4 1-1 3-7	0-1 9-12 1-2 0-0 1-2 0-0 0-0	5 6 3 2 0 4 0	1 1 4 2 2 1 0	10 17 7 4 3 7	0 0 5 7 0 0	1 1 3 1 1	0 0 1 1 0 1	0 2 0 0 0 2 2	23 25 24 26 25 13
Johnson Mensah Butler Trammell Bradley Arop	* * *	5-5 4-4 3-7 2-7 1-6 3-4 3-7 2-4	0-0 0-0 0-1 0-2 0-4 1-1	0-1 9-12 1-2 0-0 1-2 0-0 0-0	5 6 3 2 0 4 0 5	1 1 4 2 2 2 1 0 3	10 17 7 4 3 7 9	0 0 5 7 0 0	1 1 3 1 1 1	0 0 1 1 0 1 0	0 2 0 0 0 2 0	23 25 24 26 25 13 19 23
Johnson Mensah Butler Trammell Bradley Arop Seiko Parrish LeDee	* * *	5-5 4-4 3-7 2-7 1-6 3-4 3-7	0-0 0-0 0-1 0-2 0-4 1-1 3-7	0-1 9-12 1-2 0-0 1-2 0-0 0-0 0-0 5-6	5 6 3 2 0 4 0 5	1 1 4 2 2 1 0	10 17 7 4 3 7 9 4	0 0 5 7 0 0 1	1 1 3 1 1	0 0 1 1 0 1 0 0	0 2 0 0 0 2 2	23 25 24 26 25 13 19 23 16
Johnson Mensah Butler Trammell Bradley Arop Seiko Parrish LeDee Saunders	* * *	5-5 4-4 3-7 2-7 1-6 3-4 3-7 2-4	0-0 0-0 0-1 0-2 0-4 1-1 3-7 0-1 0-1	0-1 9-12 1-2 0-0 1-2 0-0 0-0 0-0 5-6 0-0	5 6 3 2 0 4 0 5 4	1 1 4 2 2 1 0 3 2	10 17 7 4 3 7 9 4 9	0 0 5 7 0 0 1 0	1 1 3 1 1 1 1 0	0 0 1 1 0 1 0 0	0 2 0 0 0 2 0 0 0	23 25 24 26 25 13 19 23
Johnson Mensah Butler Trammell Bradley Arop Seiko Parrish LeDee	* * *	5-5 4-4 3-7 2-7 1-6 3-4 3-7 2-4 2-5 0-2	0-0 0-0 0-1 0-2 0-4 1-1 3-7 0-1	0-1 9-12 1-2 0-0 1-2 0-0 0-0 0-0 5-6 0-0	5 6 3 2 0 4 0 5 4 1	1 1 4 2 2 1 0 3 2 1	10 17 7 4 3 7 9 4 9	0 0 5 7 0 0 1 0 0	1 1 3 1 1 1 1 0 0	0 0 1 1 0 1 0 0 0	0 2 0 0 0 2 0 0 0 0	23 25 24 26 25 13 19 23 16 2
Johnson Mensah Butler Trammell Bradley Arop Seiko Parrish LeDee Saunders	* * *	5-5 4-4 3-7 2-7 1-6 3-4 3-7 2-4 2-5 0-2	0-0 0-0 0-1 0-2 0-4 1-1 3-7 0-1 0-1	0-1 9-12 1-2 0-0 1-2 0-0 0-0 0-0 5-6 0-0	5 6 3 2 0 4 0 5 4	1 1 4 2 2 1 0 3 2	10 17 7 4 3 7 9 4 9 2 0	0 0 5 7 0 0 1 0	1 1 3 1 1 1 1 0	0 0 1 1 0 1 0 0 0 0	0 2 0 0 0 2 0 0 0	23 25 24 26 25 13 19 23 16 2
Johnson Mensah Butler Trammell Bradley Arop Seiko Parrish LeDee Saunders Johnson Jr.	* * *	5-5 4-4 3-7 2-7 1-6 3-4 3-7 2-4 2-5 0-2	0-0 0-0 0-1 0-2 0-4 1-1 3-7 0-1 0-1 0-1	0-1 9-12 1-2 0-0 1-2 0-0 0-0 0-0 5-6 0-0	5 6 3 2 0 4 0 5 4 1	1 1 4 2 2 1 0 3 2 1	10 17 7 4 3 7 9 4 9	0 0 5 7 0 0 1 0 0	1 1 3 1 1 1 1 0 0	0 0 1 1 0 1 0 0 0	0 2 0 0 0 2 0 0 0 0	23 25 24 26 25 13 19 23 16 2
Johnson Mensah Butler Trammell Bradley Arop Seiko Parrish LeDee Saunders Johnson Jr. Barnett	* * * *	5-5 4-4 3-7 2-7 1-6 3-4 3-7 2-4 2-5 0-2 0-0	0-0 0-0 0-1 0-2 0-4 1-1 3-7 0-1 0-1 0-0	0-1 9-12 1-2 0-0 1-2 0-0 0-0 5-6 0-0 0-0	5 6 3 2 0 4 0 5 4 1 1	1 1 4 2 2 1 0 3 2 1 0	10 17 7 4 3 7 9 4 9 2 0	0 0 5 7 0 0 1 0 0 0	1 1 3 1 1 1 1 0 0	0 0 1 1 0 1 0 0 0 0	0 2 0 0 0 2 0 0 0 0 0	23 25 24 26 25 13 19 23 16 2

Halftime: San Diego State 43, Boise State 21. FG%: San Diego State 51.0, Boise State 36.5.
3FG%: San Diego State 22.2, Boise State 11.1. FT%: San Diego State 69.6, Boise State 63.2.
Officials: Tony Padilla, Verne Harris, Mike Scyphers. Technicals: bench (San Diego State).

72

26-51 4-18 16-23 36 18

SAN DIEGO STATE SCHEDULE/RESULTS

Record: 18-5 (Home: 12-1, Away: 5-1, Neutral: 1-3) **Mountain West: 9-2** (Home: 5-1, Away: 4-1)

	SDSU							San	Diego State High		
Date	NR	Opponent	SDSU	Result	W-L	Record	MW	Scorer	Rebounder	Assists	Attendance
Nov. 7	19 /20	CAL STATE FULLERTON	W	80-57	W1	1-0		Trammell - 18	Mensah - 6	Butler - 6	11,934
Nov. 11	19/20	BRIGHAM YOUNG	W	82-75	W2	2-0		LeDee - 23	Mensah - 10	Butler, Trammell - 4	12,414
Nov. 15	17/19	at Stanford	W	74-62	W3	3-0		LeDee - 14	Mensah - 6	Butler, Trammell - 6	3,954
Nov. 21	17/19	#vs. Ohio State (D)	W	88-77	W4	4-0		Bradley - 18	four players - 5	Trammell - 4	2,400
Nov. 22	17/19	#vs. 14/12 Arizona	L	70-87	LI	4-1		Trammell - 21	Mensah - 7	Trammell - 2	2,400
Nov. 23	17/19	#vs. 9/9 Arkansas	ot-L	74-78	L2	4-2		Bradley - 23	Bradley, Johnson - 7	Trammell - 2	2,400
Nov. 29	24/24	UC IRVINE	W	72-69	W1	5-2		Mensah - 18	Bradley, Mensah - 6	Trammell - 5	12,414
Dec. 2	24/24	OCCIDENTAL	W	95-57	W2	6-2		Seiko - 20	Saunders - 8	Bradley - 8	12,115
Dec. 5	22/22	TROY	W	60-55	W3	7-2		Bradley - 19	Mensah - 9	Trammell - 4	12,038
Dec. 10	22/22	^vs. Saint Mary's (D)	L	61-68	LI	7-3		Bradley - 13	LeDee - 8	Arop, Trammell - 4	4,781
Dec. 12	rv/rv	KENNESAW STATE	W	88-54	W1	8-3		Parrish - 19	Mensah - 9	Bradley, Trammell - 4	11,532
Dec. 20	rv/rv	UC SAN DIEGO	W	62-46	W2	9-3		Trammell - 18	LeDee - 12	Trammell - 4	12,414
Dec. 28	rv/rv	*AIR FORCE	W	71-55	W3	10-3	1-0	Bradley - 27	Mensah - 7	Trammell - 5	12,414
Dec. 31	rv/rv	*at UNLV (D)	W	76-67	W4	11-3	2-0	Bradley - 23	Mensah - 11	Trammell - 5	7,249
<u>Jan. 7</u>	rv/rv	*at Wyoming (D)	W	80-75	W5	12-3	3-0	Butler - 23	LeDee - 9	Bradley, Seiko, Trammell - 3	4,346
Jan. 10	23/25	*NEVADA	W	74-65	W6	13-3	4-0	Bradley - 17	Bradley - 10	Butler, Trammell - 4	12,183
Jan. 14	23/25	*NEW MEXICO	L	67-76	LI	13-4	4-1	Bradley - 14	Johnson - 7	Bradley - 5	12,414
Jan. 18	rv/rv	*at Colorado State	ot-W	82-76	W1	14-4	5-1	Butler - 19	Johnson - 7	Bradley - 7	6,008
Jan. 21	rv/rv	*at Air Force	W	70-60	W2	15-4	6-1	Bradley, Johnson - 13	Johnson - 10	Parrish, Trammell - 2	1,489
<u>Jan. 25</u>	rv/rv	*UTAH STATE	W	85-75	W3	16-4	7-1	Seiko - 25	Johnson - 10	Butler, Trammell - 4	12,239
Jan. 28	rv/rv	*SAN JOSE STATE	W	72-51	W4	17-4	8-1	Johnson - 16	Johnson, Mensah - 8	Butler - 5	12,414
Jan. 31	22/rv	*at Nevada	L	66-75	LI	17-5	8-2	Bradley - 16	LeDee - 5	Butler - 5	9,357
Feb. 3	22/rv	*BOISE STATE	W	72-52	W1	18-5	9-2	Mensah - 17	Mensah - 6	Trammell - 7	12,414
Feb. 8	25/23	*at Utah State									
Feb. 11	25/23	*UNLY									
Feb. 15		*at Fresno State									
Feb. 21		*COLORADO STATE									
Feb. 25		*at New Mexico									
Feb. 28		*at Boise State									
March 4		*WYOMING									
March 9		+MW Quarterfinal									
March 10		+MW Semifinal									
March 11		+MW Championship									

Caps denotes home game. # - Maui Jim Maui Invitational (Lahaina, Maui). ^ - Jerry Colangelo Classic (Phoenix, Ariz.). * — Mountain West Game. + - Mountain West Men's Basketball Championship (Thomas & Mack Center; Las Vegas, Nevada). SDSU NR - San Diego State national ranking (Associated Press and USA Today coaches polls at game time). Time to the right of opponent name indicates time remaining on a game-winning shot. D - Indicates game played during the afternoon.

Record/Attendance Summary

	G	W-L	Total	Average	High
Home	13	12-1	158,939	12,226	12,414 vs. Brigham Young (Nov. 11), UC Irvine (Nov. 29), UC San Diego (Dec. 20), Air Force (Dec. 28), New Mexico (Jan. 14), San
					Jose State (Jan. 28), Boise State (Feb. 3)
Mountain West	6	5-1	74,078	12,346	12,414 vs. Air Force (Dec. 28), New Mexico (Jan. 14), San Jose State (Jan. 28), Boise State (Feb. 3)
Away	6	5-1	32,394	5,399	9,357 at Nevada (Jan. 31)
Mountain West	5	4-1	28,449	5,690	9,357 at Nevada (Jan. 31)
Neutral	4	1-3	11,981	2,995	4,781 vs. Saint Mary's (Dec. 10)
Total	23	18-5	203,314	8,839	12,414 vs. Brigham Young (Nov. 11), UC Irvine (Nov. 29), UC San Diego (Dec. 20), Air Force (Dec. 28), New Mexico (Jan. 14), San
					Jose State (Jan. 28), Boise State (Feb. 3)
Mountain West	11	9-2	102,527	9,320	12,414 vs. Air Force (Dec. 28), New Mexico (Jan. 14), San Jose State (Jan. 28), Boise State (Feb. 3)

Win	/Loss	Ma	rgin																										
	1_	2	3	4	5	6	7	8	9	10	-11	12	13	14	15	16	17	18	19	20	21	22	23	25	34	38	=<3	=<5	=<10
Win			1		2	1	1		2	2	1	1				2				1	1		1		1	1	1	3	9
Loss				1			1		2								1											1	4

SEASON STATISTICS

Record: 18-5 (Home: 12-1, Away: 5-1, Neutral: 1-3)

							TOTAL			3-PTS						REBO	UNDS									
No.	Player	GP	GS	Min	Avg	FG	FGA	Pct	3FG	FGA	Pct	FT	FTA	Pct	Off	Def	Tot	Avg	PF	FO	Α	TO	Blk	Stl	Pts	Avg
20	BRADLEY, Matt	23	23	614	26.7	102	259	.394	35	102	.343	55	68	.809	17	72	89	3.9	38	1	50	35	4	13	294	12.8
12	TRAMMELL, Darrion	22	22	626	28.5	74	203	.365	30	96	.313	59	75	.787	6	46	52	2.4	37	0	82	38	1	35	237	10.8
05	BUTLER, Lamont	23	23	579	25.2	80	182	.440	26	72	.361	32	46	.696	3	45	48	2.1	68	1	71	43	2	38	218	9.5
00	JOHNSON, Keshad	23	23	489	21.3	70	123	.569	6	26	.231	37	59	.627	40	72	112	4.9	33	1	14	18	9	10	183	8.0
03	PARRISH, Micah	23	1	494	21.5	53	128	.414	27	74	.365	36	47	.766	16	55	71	3.1	42	0	13	27	5	20	169	7.3
02	SEIKO, Adam	21	0	434	20.7	46	92	.500	39	77	.506	19	24	.792	7	27	34	1.6	21	0	14	16	0	9	150	7.1
13	LEDEE, Jaedon	23	1	412	17.9	56	114	.491	0	6	.000	52	69	.754	42	75	117	5.1	48	0	25	21	4	12	164	7.1
31	MENSAH, Nathan	23	22	484	21.0	60	110	.545	1_	1	1.000	40	55	.727	46	90	136	5.9	48	3	10	26	34	18	161	7.0
33	AROP, Aguek	21	0	326	15.5	42	57	.737	1_	4	.250	12	19	.632	20	34	54	2.6	38	0	18	15	8	11	97	4.6
21	BYRD, Miles	4	0	40	10.0	7	13	.538	2	7	.286	1	2	.500	0	2	2	0.5	3	0	6	4	0	2	17	4.3
11	JOHNSON JR, Demarsha	4	0	25	6.3	3	5	.600	0	0	.000	2	2	1.000	1	4	5	1.3	1	0	1	3	1	0	8	2.0
25	SAUNDERS, Elijah	11	0	83	7.5	5	18	.278	2	11	.182	2	6	.333	4	12	16	1.5	3	0	8	7	1	0	14	1.3
14	ALGER, Cade	5	0	13	2.6	2	4	.500	2	4	.500	0	0	.000	0	2	2	0.4	1	0	0	0	0	0	6	1.2
04	BARNETT, Jared	5	0	22	4.4	1	5	.200	1	2	.500	0	0	.000	1	2	3	0.6	2	0	3	4	0	1	3	0.6
42	BROUGHTON, Triston	2	0	3	1.5	0	0	.000	0	0	.000	0	0	.000	0	0	0	0.0	1	0	0	0	0	0	0	0.0
24	BROUGHTON, Tyler	4	0	6	1.5	0	0	.000	0	0	.000	0	0	.000	0	1	1	0.3	0	0	0	2	0	1	0	0.0
	TEAM														26	42	68	3.1	0			13			0	
	DIEGO STATE	23						.458	172	482	.357	347	472	.735	229	581		35.2	384		315	272		170	1,721	74.8
OPP	ONENTS	23				541	1,265	.428	158	525	.301	272	370	.735	182	527	709	30.8	441	9	254	321	67	150	1,512	65.7
CO	RE BY PERIODS:		1.4		0 m of		ОТ	Tatal																		
			1 <u>st</u>		2nd		<u>OT</u>	<u>Total</u>																		
	DIEGO STATE		853		844		24	-1,721																		
UPPU	NENTS		663		827		22	-1,512																		

Mountain West: 9-2 (Home: 5-1, Away: 4-1)

							TOTAL			3-PTS						REBO	UNDS									
No.	Player	GP	GS	Min	Avg	FG	FGA	Pct	3FG	FGA	Pct	FT	FTA	Pct	Off	Def	Tot	Avg	PF	FO	Α	TO	Blk	Stl	Pts	Avg
20	BRADLEY, Matt	11	11	310	28.2	55	137	.401	23	57	.404	30	40	.750	9	29	38	3.5	17	0	27	12	1	5	163	14.8
05	BUTLER, Lamont	11	11	283	25.7	42	94	.447	16	41	.390	18	23	.783	2	20	22	2.0	36	1	33	22	0	13	118	10.7
00	JOHNSON, Keshad	11	11	250	22.7	37	64	.578	3	- 11	.273	19	30	.633	21	41	62	5.6	15	0	5	8	6	6	96	8.7
12	TRAMMELL, Darrion	11	11	306	27.8	29	85	.341	12	44	.273	22	31	.710	3	19	22	2.0	15	0	42	22	1	13	92	8.4
02	SEIKO, Adam	10	0	234	23.4	25	49	.510	24	43	.558	9	12	.750	3	- 11	14	1.4	- 11	0	8	10	0	4	83	8.3
31	MENSAH, Nathan	11	11	232	21.1	27	53	.509	0	0	.000	23	30	.767	25	40	65	5.9	23	1	5	10	15	6	77	7.0
03	PARRISH, Micah	11	0	232	21.1	20	51	.392	8	26	.308	22	27	.815	12	27	39	3.5	24	0	7	13	3	8	70	6.4
13	LEDEE, Jaedon	11	0	194	17.6	25	43	.581	0	2	.000	18	25	.720	21	36	57	5.2	24	0	9	7	2	4	68	6.2
33	AROP, Aguek	10	0	159	15.9	18	24	.750	1	2	.500	9	11	.818	8	19	27	2.7	17	0	6	8	6	3	46	4.6
25	SAUNDERS, Elijah	5	0	17	3.4	1	3	.333	0	2	.000	0	1	.000	0	4	4	0.8	1	0	1	1	0	0	2	0.4
42	BROUGHTON, Triston	1	0	1	1.0	0	0	.000	0	0	.000	0	0	.000	0	0	0	0.0	1	0	0	0	0	0	0	0.0
24	BROUGHTON, Tyler	2	0	2	1.0	0	0	.000	0	0	.000	0	0	.000	0	0	0	0.0	0	0	0	0	0	0	0	0.0
14	ALGER, Cade	2	0	2	1.0	0	0	.000	0	0	.000	0	0	.000	0	0	0	0.0	0	0	0	0	0	0	0	0.0
11	JOHNSON JR, Demarsha	1	0	1	1.0	0	0	.000	0	0	.000	0	0	.000	0	1	1	1.0	0	0	0	0	0	0	0	0.0
04	BARNETT, Jared	2	0	2	1.0	0	0	.000	0	0	.000	0	0	.000	0	0	0	0.0	0	0	0	0	0	0	0	0.0
	TEAM														8	21	29	2.9	0			8			0	
SAN	DIEGO STATE	11				279	603	.463	87	228	.382	170	230	.739	112	268	380	34.5	184	2	143	121	34	62	815	74.1
OPP	ONENTS	11				259	591	.438	80	265	.302	129	171	.754	83	231	314	28.5	202	4	133	125	33	66	727	66.1
SCO	RE BY PERIODS:		<u>1 st</u>		2nd		<u> 0T</u>	<u>Total</u>																		
SAN	DIEGO STATE		410		388		17	-815																		
OPPO	NENTS		311		405		11	-727																		

HOME/AWAY STATISTICS

Home: 12-1

							TOTAL			3-PTS						REBO	UNDS									
No.	Player	GP	GS	Min	Avg	FG	FGA	Pct	3FG	FGA	Pct	FT	FTA	Pct	Off	Def	Tot	Avg	PF	FO	Α	TO	Blk	Stl	Pts	Avg
20	BRADLEY, Matt	13	13	332	25.5	51	131	.389	17	48	.354	25	32	.781	10	38	48	3.7	19	0	34	18	3	7	144	11.1
12	TRAMMELL, Darrion	12	12	339	28.3	41	105	.390	21	55	.382	23	30	.767	4	25	29	2.4	21	0	44	17	1	16	126	10.5
31	MENSAH, Nathan	13	12	282	21.7	44	70	.629	1	1	1.000	29	40	.725	22	58	80	6.2	20	1	6	13	19	12	118	9.1
02	SEIKO, Adam	12	0	239	19.9	32	65	.492	29	55	.527	12	13	.923	6	13	19	1.6	8	0	8	7	0	5	105	8.8
00	JOHNSON, Keshad	13	13	275	21.2	42	73	.575	2	14	.143	21	38	.553	25	40	65	5.0	16	0	-11	-11	6	8	107	8.2
13	LEDEE, Jaedon	13	1	241	18.5	34	68	.500	0	6	.000	35	48	.729	26	39	65	5.0	25	0	18	13	3	6	103	7.9
05	BUTLER, Lamont	13	13	314	24.2	40	90	.444	13	39	.333	10	17	.588	1	31	32	2.5	41	0	50	28	1	30	103	7.9
03	PARRISH, Micah	13	1	262	20.2	29	76	.382	14	41	.341	20	27	.741	10	29	39	3.0	18	0	7	16	3	12	92	7.1
21	BYRD, Miles	4	0	40	10.0	7	13	.538	2	7	.286	1	2	.500	0	2	2	0.5	3	0	6	4	0	2	17	4.3
33	AROP, Aguek	11	0	131	11.9	15	21	.714	1	2	.500	3	8	.375	7	15	22	2.0	15	0	9	4	4	5	34	3.1
11	JOHNSON JR, Demarsha	4	0	25	6.3	3	5	.600	0	0	.000	2	2	1.000	1	4	5	1.3	1	0	1	3	1	0	8	2.0
25	SAUNDERS, Elijah	9	0	76	8.4	5	16	.313	2	10	.200	2	6	.333	4	12	16	1.8	2	0	8	6	1	0	14	1.6
14	ALGER, Cade	5	0	13	2.6	2	4	.500	2	4	.500	0	0	.000	0	2	2	0.4	1	0	0	0	0	0	6	1.2
04	BARNETT, Jared	5	0	22	4.4	1	5	.200	1	2	.500	0	0	.000	1	2	3	0.6	2	0	3	4	0	1	3	0.6
42	BROUGHTON, Triston	2	0	3	1.5	0	0	.000	0	0	.000	0	0	.000	0	0	0	0.0	1	0	0	0	0	0	0	0.0
24	BROUGHTON, Tyler	4	0	6	1.5	0	0	.000	0	0	.000	0	0	.000	0	1	1	0.3	0	0	0	2	0	1	0	0.0
	TEAM														13	27	40	3.1	0			6			0	
SAN	DIEGO STATE	13				346	742	.466	105	284	.370	183	263	.696	130	338	468	36.0	193	1	205	152	42	105	980	75.4
OPP	ONENTS	13				287	716	.401	85	300	.283	128	180	.711	106	289	395	30.4	240	3	132	195	28	87	787	60.5
560	DE DV DEDIANC.		1.4		01	т.																				

SCORE BY PERIODS: <u>1st</u> 2nd <u>Total</u> -980 488 492 SAN DIEGO STATE -787 OPPONENTS 348 439

315

OPPONENTS

Away/Neutral: 6-4 (Away: 5-1, Neutral: 1-3)

						TOTAL			3-PTS						REBO	UNDS									
No.	Player	GP GS	Min	Avg	FG	FGA	Pct	3FG	FGA	Pct	FT	FTA	Pct	Off	Def	Tot	Avg	PF	FO	Α	TO	Blk	Stl	Pts	Avg
20	BRADLEY, Matt	10 10	282	28.2	51	128	.398	18	54	.333	30	36	.833	7	34	41	4.1	19	1	16	17	1	6	150	15.0
05	BUTLER, Lamont	10 10	265	26.5	40	92	.435	13	33	.394	22	29	.759	2	14	16	1.6	27	1	21	15	1	8	115	11.5
12	TRAMMELL, Darrion	10 10	287	28.7	33	98	.337	9	41	.220	36	45	.800	2	21	23	2.3	16	0	38	21	0	19	111	11.1
03	PARRISH, Micah	10 0	232	23.2	24	52	.462	13	33	.394	16	20	.800	6	26	32	3.2	24	0	6	11	2	8	77	7.7
00	JOHNSON, Keshad	10 10	214	21.4	28	50	.560	4	12	.333	16	21	.762	15	32	47	4.7	17	1	3	7	3	2	76	7.6
33	AROP, Aguek	10 0	195	19.5	27	36	.750	0	2	.000	9	- 11	.818	13	19	32	3.2	23	0	9	- 11	4	6	63	6.3
13	LEDEE, Jaedon	10 0	171	17.1	22	46	.478	0	0	.000	17	21	.810	16	36	52	5.2	23	0	7	8	1	6	61	6.1
02	SEIKO, Adam	9 0	195	21.7	14	27	.519	10	22	.455	7	- 11	.636	1	14	15	1.7	13	0	6	9	0	4	45	5.0
31	MENSAH, Nathan	10 10	202	20.2	16	40	.400	0	0	.000	11	15	.733	24	32	56	5.6	28	2	4	13	15	6	43	4.3
25	SAUNDERS, Elijah	2 0	7	3.5	0	2	.000	0	1	.000	0	0	.000	0	0	0	0.0	1	0	0	1	0	0	0	0.0
	TEAM													13	15	28	3.1	0			7			0	
SAN	DIEGO STATE	10			255	571	.447	67	198	.338	164	209	.785	99	243	342	34.2	191	5	110	120	27	65	741	74.1
OPP	ONENTS	10			254	549	.463	73	225	.324	144	190	.758	76	238	314	31.4	201	6	122	126	39	63	725	72.5
	RE BY PERIODS: DIEGO STATE	<u>1st</u> 365		2nd 352		<u>OT</u> 24	<u>Total</u> -741																		

-725

WIN/LOSS STATISTICS

Wins: 18

							TOTAL			3-PTS						REBO	UNDS									
No.	Player	GP	GS	Min	Avg	FG	FGA	Pct	3FG	FGA	Pct	FT	FTA	Pct	Off	Def	Tot	Avg	PF	FO	Α	TO	Blk	Stl	Pts	Avg
20	BRADLEY, Matt	18	18	469	26.1	77	188	.410	29	76	.382	40	50	.800	14	53	67	3.7	28	1	42	26	4	10	223	12.4
12	TRAMMELL, Darrion	17	17	487	28.6	55	145	.379	27	71	.380	45	55	.818	6	38	44	2.6	27	0	70	31	1	28	182	10.7
05	BUTLER, Lamont	18	18	457	25.4	68	143	.476	24	60	.400	22	31	.710	3	37	40	2.2	52	0	59	30	2	33	182	10.1
02	SEIKO, Adam	16	0	335	20.9	39	77	.506	34	64	.531	15	19	.789	6	20	26	1.6	15	0	11	10	0	5	127	7.9
13	LEDEE, Jaedon	18	1	322	17.9	48	93	.516	0	6	.000	45	61	.738	37	60	97	5.4	35	0	20	15	3	9	141	7.8
00	JOHNSON, Keshad	18	18	368	20.4	52	98	.531	5	23	.217	30	46	.652	33	52	85	4.7	22	0	12	16	8	7	139	7.7
03	PARRISH, Micah	18	1	378	21.0	44	101	.436	23	56	.411	27	35	.771	13	45	58	3.2	32	0	12	21	5	18	138	7.7
31	MENSAH, Nathan	18	17	388	21.6	49	94	.521	1	1	1.000	35	49	.714	36	76	112	6.2	28	0	9	17	30	14	134	7.4
21	BYRD, Miles	4	0	40	10.0	7	13	.538	2	7	.286	1	2	.500	0	2	2	0.5	3	0	6	4	0	2	17	4.3
33	AROP, Aguek	17	0	237	13.9	31	43	.721	1	3	.333	6	11	.545	15	28	43	2.5	31	0	13	12	5	10	69	4.1
11	JOHNSON JR, Demarsha	4	0	25	6.3	3	5	.600	0	0	.000	2	2	1.000	1	4	5	1.3	1	0	1	3	1	0	8	2.0
25	SAUNDERS, Elijah	9	0	75	8.3	5	16	.313	2	10	.200	2	6	.333	4	10	14	1.6	2	0	7	7	1	0	14	1.6
14	ALGER, Cade	5	0	13	2.6	2	4	.500	2	4	.500	0	0	.000	0	2	2	0.4	1	0	0	0	0	0	6	1.2
04	BARNETT, Jared	5	0	22	4.4	1	5	.200	1	2	.500	0	0	.000	1	2	3	0.6	2	0	3	4	0	1	3	0.6
42	BROUGHTON, Triston	2	0	3	1.5	0	0	.000	0	0	.000	0	0	.000	0	0	0	0.0	1	0	0	0	0	0	0	0.0
24	BROUGHTON, Tyler	4	0	6	1.5	0	0	.000	0	0	.000	0	0	.000	0	1	1	0.3	0	0	0	2	0	1	0	0.0
	TEAM														17	32	49	2.9	0			10			0	
SAN	DIEGO STATE	18				481	1,025	.469	151	383	.394	270	367	.736	186	462	648	36.0	280	1	265	208	60	138	1,383	76.8
OPP	ONENTS	18				407	990	.411	129	435	.297	185	253	.731	147	387	534	29.7	344	5	205	257	52	113	1,128	62.7
			_					_																		
	RE BY PERIODS:		<u>1 s t</u>		<u>2nd</u>		<u>OT</u>		<u>otal</u>																	
SAN I	DIEGO STATE		692		674		17	-1,	383																	
OPPO	NENTS		499		618		11	-1,	128																	

Losses: 5

						TOTAL			3-PTS						REBO	UNDS									
No.	Player	GP GS	Min	Avg	FG	FGA	Pct	3FG	FGA	Pct	FT	FTA	Pct	Off	Def	Tot	Avg	PF	FO	Α	TO	Blk	Stl	Pts	Avg
20	BRADLEY, Matt	5 5	145	29.0	25	71	.352	6	26	.231	15	18	.833	3	19	22	4.4	10	0	8	9	0	3	71	14.2
12	TRAMMELL, Darrion	5 5	139	27.8	19	58	.328	3	25	.120	14	20	.700	0	8	8	1.6	10	0	12	7	0	7	55	11.0
00	JOHNSON, Keshad	5 5	121	24.2	18	25	.720	1	3	.333	7	13	.538	7	20	27	5.4	11	1	2	2	1	3	44	8.8
05	BUTLER, Lamont	5 5	122	24.4	12	39	.308	2	12	.167	10	15	.667	0	8	8	1.6	16	1	12	13	0	5	36	7.2
33	AROP, Aguek	4 0	89	22.3	- 11	14	.786	0	1	.000	6	8	.750	5	6	- 11	2.8	7	0	5	3	3	1	28	7.0
03	PARRISH, Micah	5 0	116	23.2	9	27	.333	4	18	.222	9	12	.750	3	10	13	2.6	10	0	1	6	0	2	31	6.2
31	MENSAH, Nathan	5 5	96	19.2	- 11	16	.688	0	0	.000	5	6	.833	10	14	24	4.8	20	3	1	9	4	4	27	5.4
02	SEIKO, Adam	5 0	99	19.8	7	15	.467	5	13	.385	4	5	.800	1	7	8	1.6	6	0	3	6	0	4	23	4.6
13	LEDEE, Jaedon	5 0	90	18.0	8	21	.381	0	0	.000	7	8	.875	5	15	20	4.0	13	0	5	6	1	3	23	4.6
<u>25</u>	SAUNDERS, Elijah	2 0	8	4.0	0	2	.000	0	1	.000	0	0	.000	0	2	2	1.0	1	0	1	0	0	0	0	0.0
	TEAM													9	10	19	3.8	0			3			0	
SAN	DIEGO STATE	5			120	288	.417	21	99	.212	77	105	.733	43	119	162	32.4	104	5	50	64	9	32	338	67.6
<u>OPP</u>	ONENTS	5			134	275	.487	29	90	.322	87	117	.744	35	140	175	35.0	97	4	49	64	15	37	384	76.8

SCORE BY PERIODS:	<u>1 s t</u>	<u>2nd</u>	<u>0T</u>	<u>Tota</u>
SAN DIEGO STATE	161	170	7	-338
OPPONENTS	164	209	11	-384

2022 MAUI JIM MAUI INVITATIONAL TOURNAMENT

Record: 1-2 (Neutral: 1-2)

							TOTAL			3-PTS						REBO	UNDS									
No.	Player	GP	GS	Min	Avg	FG	FGA	Pct	3FG	FGA	Pct	FT	FTA	Pct	Off	Def	Tot	Avg	PF	FO	Α	TO	Blk	Stl	Pts	Avg
20	BRADLEY, Matt	3	3	76	25.3	16	39	.410	5	15	.333	9	- 11	.818	1	10	- 11	3.7	8	1	2	5	0	3	46	15.3
12	TRAMMELL, Darrion	3	3	87	29.0	12	37	.324	2	14	.143	14	17	.824	0	6	6	2.0	5	0	8	4	0	6	40	13.3
05	BUTLER, Lamont	3	3	77	25.7	- 11	29	.379	1	6	.167	5	7	.714	0	4	4	1.3	8	0	4	8	0	3	28	9.3
03	PARRISH, Micah	3	0	76	25.3	10	19	.526	5	14	.357	2	3	.667	0	10	10	3.3	5	0	2	4	0	2	27	9.0
00	JOHNSON, Keshad	3	3	74	24.7	9	16	.563	0	2	.000	6	9	.667	6	- 11	17	5.7	8	1	3	2	1	0	24	8.0
33	AROP, Aguek	3	0	63	21.0	8	10	.800	0	1	.000	3	4	.750	3	7	10	3.3	6	0	3	2	1	1	19	6.3
02	SEIKO, Adam	3	0	59	19.7	6	9	.667	2	5	.400	4	4	1.000	0	8	8	2.7	2	0	1	4	0	2	18	6.0
13	LEDEE, Jaedon	3	0	50	16.7	5	17	.294	0	0	.000	7	8	.875	2	7	9	3.0	7	0	2	2	1	3	17	5.7
31	MENSAH, Nathan	3	3	59	19.7	5	8	.625	0	0	.000	3	4	.750	6	10	16	5.3	9	1	1	3	5	3	13	4.3
25	SAUNDERS, Elijah	1	0	4	4.0	0	2	.000	0	1	.000	0	0	.000	0	0	0	0.0	1	0	0	0	0	0	0	0.0
	TEAM														7	3	10	3.3	0			1			0	
SAN	DIEGO STATE	3				82	186	.441	15	58	.259	53	67	.791	25	76	101	33.7	59	3	26	35	8	23	232	77.3
OPP	ONENTS	3				86	184	.467	19	59	.322	51	67	.761	27	88	115	38.3	62	2	33	43	11	19	242	80.7

 SCORE BY PERIODS:
 1st
 2nd
 OT
 Total

 SAN DIEGO STATE
 105
 120
 7
 -232

 OPPONENTS
 89
 142
 11
 -242

2022 JERRY COLANGELO CLASSIC

Record: 0-1 (Neutral: 0-1)

							TOTAL			3-PTS						REBO	UNDS									
No.	Player	GP	GS	Min	Avg	FG	FGA	Pct	3FG	FGA	Pct	FT	FTA	Pct	Off	Def	Tot	Avg	PF	FO	Α	TO	Blk	Stl	Pts	Avg
20	BRADLEY, Matt	1	1	29	29.0	4	13	.308	0	4	.000	5	5	1.000	1	4	5	5.0	2	0	0	3	0	0	13	13.0
00	JOHNSON, Keshad	1	1	21	21.0	5	6	.833	1	2	.500	1	1	1.000	1	3	4	4.0	0	0	0	0	0	1	12	12.0
05	BUTLER, Lamont	1	1	30	30.0	3	7	.429	0	1	.000	5	8	.625	0	3	3	3.0	2	0	2	0	0	1	11	11.0
12	TRAMMELL, Darrion	1	1	27	27.0	3	11	.273	1	4	.250	0	1	.000	0	2	2	2.0	3	0	4	2	0	0	7	7.0
33	AROP, Aguek	1	0	21	21.0	3	5	.600	0	0	.000	0	0	.000	3	0	3	3.0	2	0	4	1	1	1	6	6.0
31	MENSAH, Nathan	1	1	19	19.0	2	4	.500	0	0	.000	0	0	.000	2	2	4	4.0	5	1	0	2	1	0	4	4.0
03	PARRISH, Micah	1	0	19	19.0	1	4	.250	1	2	.500	1	2	.500	0	1	1	1.0	1	0	0	1	0	0	4	4.0
13	LEDEE, Jaedon	1	0	18	18.0	2	4	.500	0	0	.000	0	0	.000	3	5	8	8.0	2	0	1	2	0	0	4	4.0
02	SEIKO, Adam	1	0	16	16.0	0	2	.000	0	2	.000	0	1	.000	0	1	1	1.0	2	0	0	1	0	0	0	0.0
	TEAM														2	2	4	4.0	0			1			0	
SAN	DIEGO STATE	1				23	56	.411	3	15	.200	12	18	.667	12	23	35	35.0	19	1	11	13	2	3	61	61.0
OPP	ONENTS	1				24	49	.490	6	18	.333	14	20	.700	5	27	32	32.0	24	1	8	11	3	9	68	68.0

 SCORE BY PERIODS:
 1st
 2nd
 Total

 SAN DIEGO STATE
 35
 26
 -61

 OPPONENTS
 35
 33
 -68

QUADRANT 1 & 2 GAMES

Record: 7-5 (Home: 3-1, Away: 3-1, Neutral: 1-3)

							TOTAL			3-PTS						REBO	UNDS									
No.	Player	GP	GS	Min	Avg	FG	FGA	Pct	3FG	FGA	Pct	FT	FTA	Pct	Off	Def	Tot	Avg	PF	FO	Α	TO	Blk	Stl	Pts	Avg
20	BRADLEY, Matt	12	12	324	27.0	52	150	.347	19	64	.297	34	43	.791	8	39	47	3.9	29	1	22	20	2	7	157	13.1
05	BUTLER, Lamont	12	12	308	25.7	42	96	.438	12	31	.387	24	33	.727	0	19	19	1.6	36	1	36	24	1	14	120	10.0
12	TRAMMELL, Darrion	12	12	339	28.3	34	107	.318	10	48	.208	38	50	.760	2	26	28	2.3	19	0	48	23	0	18	116	9.7
00	JOHNSON, Keshad	12	12	274	22.8	40	65	.615	3	12	.250	15	24	.625	20	40	60	5.0	17	1	7	9	4	7	98	8.2
02	SEIKO, Adam	12	0	253	21.1	27	48	.563	22	41	.537	15	19	.789	3	17	20	1.7	12	0	7	13	0	4	91	7.6
03	PARRISH, Micah	12	0	266	22.2	30	68	.441	14	40	.350	16	23	.696	11	30	41	3.4	23	0	5	13	2	8	90	7.5
31	MENSAH, Nathan	12	12	266	22.2	26	46	.565	0	0	.000	23	32	.719	24	43	67	5.6	30	3	4	15	16	8	75	6.3
13	LEDEE, Jaedon	12	0	208	17.3	28	55	.509	0	2	.000	18	23	.783	12	40	52	4.3	27	0	-11	8	2	5	74	6.2
33	AROP, Aguek	11	0	195	17.7	28	35	.800	1	2	.500	9	11	.818	11	18	29	2.6	21	0	12	10	5	6	66	6.0
25	SAUNDERS, Elijah	4	0	13	3.3	1	4	.250	0	2	.000	0	0	.000	0	3	3	0.8	2	0	1	1	0	0	2	0.5
14	ALGER, Cade	1	0	1	1.0	0	0	.000	0	0	.000	0	0	.000	0	0	0	0.0	0	0	0	0	0	0	0	0.0
11	JOHNSON JR, Demarsha	1	0	1	1.0	0	0	.000	0	0	.000	0	0	.000	0	1	1	1.0	0	0	0	0	0	0	0	0.0
24	BROUGHTON, Tyler	1	0	1	1.0	0	0	.000	0	0	.000	0	0	.000	0	0	0	0.0	0	0	0	0	0	0	0	0.0
04	BARNETT, Jared	1	0	1	1.0	0	0	.000	0	0	.000	0	0	.000	0	0	0	0.0	0	0	0	0	0	0	0	0.0
	TEAM														15	23	38	3.2	0			9			0	
SAN	DIEGO STATE	12				308	674	.457	81	242	.335	192	258	.744	106	299	405	33.8	216	6	153	145	32	77	889	74.1
OPP	ONENTS	12				302	681	.443	79	271	.292	175	233	.751	102	286	388	32.3	241	7	135	148	40	77	858	71.5

SCORE BY PERIODS:	1 st	2nd	OT	Total
SAN DIEGO STATE	440	425	24	-889
OPPONENTS	362	474	22	-858

TEAM GAME-BY-GAME

Opponent	Site/Date	FG-FGA	Pct	3P-3PA	Pct	FT-FTA	Pct	Off-Def	Tot	PF	AT	TO	ST	BS	1st-2nd	Pts
at (19/20) SDSU	H	28-52	.538	8-18	.444	16-23	.696	5-25	30	16	18	12	12	1	32-48	80
Cal State Fullerton	11/7	20-51	.392	4-22	.182	13-17	.765	8-23	31	20	6	18	6		25-32	57
at (19/20) SDSU	H	26-65	.400	4-14	.286	26-37	.703	14-25	39	19	15	10	16	4	36-46	82
Brigham Young	11/11	28-61	.459	9-26	.346	10-16	.625	10-27	37	26	10	20	5		40-35	75
(17/19) SDSU	A	26-51	.510	8-21	.381	14-18	.778	3-24	27	21	15	11	9	2	41-33	74
at Stanford	11/15	21-52	.404	4-18	.222	16-24	.667	12-20	32	19	10	17		4	30-32	62
(17/19) SDSU	N	31-61	.508	10-21	.476	16-20	.800	7-30	37	16	14	7	3	5	37-51	88
vs. Ohio State	11/21	28-66	.424	7-22	.318	14-15	.933	8-26	34	20	9	8	4	4	26-51	77
(17/19) SDSU	N	24-63	.381	3-19	.158	19-24	.792	11-19	30	20	4	13	11	1	33-37	70
vs. (14/12) Arizona	11/22	34-58	.586	9-20	.450	10-14	.714	9-32	41	22	16	19	6		37-50	87
(17/19) SDSU	N	27-63	.435	2-18	.111	18-23	.783	7-27	34	23	8	15	9	2	35-32-7	74
vs. (9/9) Arkansas	11/23	24-60	.400	3-17	.176	27-38	.711	10-30	40	20	8	16	9	3	26-41-11	78
at (24/24) SDSU	H	27-58	.466	6-21	.286	12-20	.600	10-24	34	15	16	14	9	3	32-40	72
UC Irvine	11/29	25-56	.446	7-17	.412	12-14	.857	7-24	31	19	13	16	7	1	30-39	69
at (24/24) SDSU	H	35-67	.522	19-37	.514	6-11	.545	15-26	41	4	26	12	5	4	59-36	95
Occidental	12/2	24-57	.421	7-21	.333	2-2	1.000	5-21	26	14	15	17	7	2	29-28	57
at (22/22) SDSU	H	22-53	.415	4-22	.182	12-13	.923	11-26	37	13	12	17	9	1	29-31	60
Troy	12/5	19-58	.328	9-28	.321	8-11	.727	13-19	32	16	10	17	7	2	33-22	55
(22/22) SDSU vs. Saint Mary's	N 12/10	23-56 24-49	.411 .490	3-15 6-18	.200 .333	12-18 14-20	.667 .700	12-23 5-27	35 32	19 24	11 8	13 11	3	2	35-26 35-33	61 68
at (rv/rv) SDSU	H	31-61	.508	8-24	.333	18-25	.720	9-30	39	21	21	22	13	3	39-49	88
Kennesaw State	12/12	17-49	.347	8-23	.348	12-20	.600	6-22	28	25	12	21	9	2	25-29	54
at (rv/rv) SDSU	H	22-61	.361	10-24	.417	8-10	.800	13-34	47	13	12	15	9	7	35-27	62
UC San Diego	12/20	18-57	.316	5-28	.179	5-8	.625	6-25	31	14	4	16	12	2	16-30	46
at (rv/rv) SDSU	H	24-49	.490	11-23	.478	12-18	.667	9-21	30	13	10	14	8	5	36-35	71
Air Force	12/28	21-49	.429	8-22	.364	5-5	1.000	6-14	20	16	15	15	7	2	23-32	55
(rv/rv) SDSU	A	23-51	.451	11-21	.524	19-27	.704	14-25	39	16	8	22	8	4	44-32	76
at UNLV	12/31	22-60	.367	10-36	.278	13-15	.867	13-15	28	26	15	15		3	33-34	67
(rv/rv) SDSU at Wyoming	A 1/7	29-58 26-45	.500 .578	12-26 10-22	.462 .455	10-12 13-16	.833 .813	11-18 4-20	29 24	20 12	14 11	10 14	8	2 2	43-37 42-33	80 75
at (23/25) SDSU	H	25-50	.500	8-21	.381	16-20	.800	7-26	33	15	18	12	6	3	44-30	74
(rv/rv) Nevada	1/10	23-58	.397	5-25	.200	14-18	.778	8-21	29	18	9	8	9	1	27-38	65
at (23/25) SDSU	H	25-59	.424	6-24	.250	11-21	.524	8-27	35	20	14	12	6	3	28-39	67
(rv/rv) New Mexico	1/14	27-58	.466	6-18	.333	16-22	.727	7-29	36	15	5	12	8	1	38-38	76
(rv/rv) SDSU	A	29-64	.453	7-19	.368	17-25	.680	14-24	38	17	17	10	10	4	28-37-17	82
at Colorado State	1/18	26-57	.456	11-29	.379	13-15	.867	7-25	32	23	19	14	7	8	34-31-11	76
(rv/rv) SDSU at Air Force	A 1/21	22-57 24-52	.386 .462	4-15 8-26	.267 .308	22-23 4-10	.957 .400	15-30 4-21	45 25	17 19	6 14	8	1	4	39-31 24-36	70 60
at (rv/rv) SDSU	H	28-58	.483	12-22	.545	17-20	.850	13-20	33	10	18	9	6	1	42-43	85
Utah State	1/25	29-61	.475	11-33	.333	6-10	.600	12-18	30	17	16	10	5	3	27-48	75
at (rv/rv) SDSU	H	27-58	.466	5-16	.313	13-22	.591	11-23	34	17	12	3	3	3	33-39	72
San Jose State	1/28	17-49	.347	4-19	.211	13-18	.722	11-25	36	19	9	13	1		14-37	51

2022-23 STATISTICS

TEAM GAME-BY-GAME

Opponent	Site/Date	FG-FGA	Pct	3P-3PA	Pct	FT-FTA	Pct	Off-Def	Tot	PF	AT	TO	ST	BS	1st-2nd	Pts
(No. 22/rv) SDSU at (rv/)Nevada	A 1/31	21-48 25-50	.438 .500	7-23 5-17	.304 .294	17-19 20-23	.895 .870	5-23 4-22	28 26	22 16	13 12	11 6	3 5	1 4	30-36 28-47	66 75
at (No. 22/rv) SDSU Boise State	Н 2/3	26-51 19-52	.510 .365	4-18 2-18	. 222 .111	16-23 12-19	.696 .632	5-31 7-21	36 28	18 21	13 8	10 12	3	4 2	43-29 21-31	72 52

INDIVIDUAL GAME-BY-GAME (POINTS/REBOUNDS/ASSISTS)

	0 Keshad	2 Adam	3 Micah	4 Jared	5 Lamont	11 Demarshay	12 Darrion	13 Jaedon	14 Cade	20 Matt	21 Miles	24 Tyler	25 Elijah	31 Nathan	33 Aguek	42 Triston
Opponent	Johnson	Seiko	Parrish	Barnett	Butler	Johnson Jr.	Trammell	LeDee	Alger	Bradley	Byrd	Broughton	Saunders	Mensah	Arop	Broughton
CAL STATE FULLERTON	4/3/2	6/1/1	5/0/2	0/1/1	11/3/6	0/0/0	18/2/1	11/4/3	3/0/0	8/4/2	2/0/0	0/0/0	0/0/0	10/6/0	2/1/0	0/0/0
BRIGHAM YOUNG	4/2/0	0/2/1	7/2/2	CD	5/2/4	CD	21/3/4	23/6/0	CD	6/4/2	CD	CD	CD	14/10/1	2/4/1	CD
at Stanford	11/2/0	8/3/1	9/2/0	CD	11/0/6	CD	6/3/6	14/4/0	CD	7/5/0	CD	DNT	CD	2/6/0	6/0/2	DNT
#vs. Ohio State	6/5/2	14/5/0	15/5/1	CD	15/2/3	CD	6/2/4	6/5/1	INJ	18/1/1	INJ	DNT	CD	2/5/0	5/4/2	DNT
#vs. Arizona	8/5/0	2/1/0	10/4/0	CD	4/0/1	CD	21/2/2	5/3/1	INJ	5/3/0	INJ	DNT	0/0/0	9/7/0	6/3/0	DNT
#vs. Arkansas	10/7/1	2/2/1	2/1/1	CD	9/2/0	CD	13/2/2	6/1/0	INJ	23/7/1	INJ	DNT	CD	2/4/1	7/3/1	DNT
UC IRVINE	10/4/1	6/0/1	9/5/0	CD	6/4/4	CD	7/1/5	0/3/0	INJ	14/6/2	INJ	INJ	CD	18/6/0	2/3/0	INJ
OCCIDENTAL	6/5/1	20/1/1	14/2/0	3/2/0	9/4/3	8/3/1	INJ	7/5/2	3/2/0	9/4/8	8/1/6	INJ	4/8/3	4/2/1	INJ	INJ
TROY	0/2/0	3/2/0	0/2/0	CD	5/2/3	CD	14/4/4	4/2/0	CD	19/4/2	CD	CD	0/1/0	7/9/2	8/5/1	CD
^vs. Saint Mary's	12/4/0	0/1/0	4/1/0	CD	11/3/2	CD	7/2/4	4/8/1	CD	13/5/0	CD	DNT	CD	4/4/0	6/3/4	DNT
KENNESAW STATE	7/6/2	INJ	19/2/0	0/0/2	9/1/3	0/1/0	14/4/4	14/7/2	0/0/0	4/2/4	7/0/0	0/1/0	6/3/3	6/9/0	2/0/1	INJ
UC SAN DIEGO	9/5/0	6/2/0	5/6/0	CD	5/3/3	CD	18/5/4	2/12/3	CD	5/6/1	0/1/0	CD	2/0/1	6/3/0	4/1/0	CD
*AIR FORCE	9/5/1	9/4/0	6/1/0	CD	6/2/2	CD	6/0/5	6/6/0	CD	27/3/1	INJ	CD	0/1/0	2/7/0	0/1/1	CD
*at UNLV	0/1/0	4/0/0	4/5/1	CD	9/0/0	CD	21/6/5	0/4/0	CD	23/4/1	CD	DNT	0/0/0	3/11/1	12/5/0	DNT
*at Wyoming	7/2/0	6/2/3	5/4/1	CD	23/2/2	CD	4/0/3	8/9/0	DNT	18/2/3	CD	DNT	Œ	7/3/2	2/1/0	DNT
*NEVADA	11/3/2	5/1/1	3/4/1	INJ	15/2/4	DND	6/1/4	9/6/1	CD	17/10/2	CD	INJ	CD	8/5/2	0/0/1	Œ
*NEW MEXICO	10/7/1	13/3/1	9/4/0	INJ	9/1/4	CD	4/1/0	0/3/2	CD	14/4/5	CD	Œ	0/2/1	8/5/0	INJ	CD
*at Colorado State	5/7/0	3/0/0	15/5/0	CD	19/2/2	CD	11/3/6	4/6/2	CD	14/4/7	CD	DNT	Œ	6/6/0	5/3/0	DNT
*at Air Force	13/10/0	DNT	7/2/2	CD	11/3/0	CD	12/2/2	6/7/1	CD	13/7/1	INJ	DNT	CD	4/6/0	4/8/0	DNT
*UTAH STATE	11/10/0	21/3/1	9/2/1	CD	8/2/4	CD	7/3/4	9/3/2	CD	4/1/3	CD	Œ	Œ	10/4/0	2/2/2	CD CD
*SAN JOSE STATE	16/8/0	3/0/0	2/4/1	0/0/0	8/3/5	CD	7/3/2	9/4/0	0/0/0	14/0/2	CD	0/0/0	0/0/0	8/8/0	5/1/2	0/0/0
*at Nevada	4/4/0	6/1/1	6/3/0	CD	3/2/5	CD	10/1/4	8/5/1	CD	16/3/2	CD	DNT	Œ	4/4/0	9/2/0	DNT
*BOISE STATE	10/5/0	9/0/1	4/5/0	0/0/0	7/3/5	0/1/0	4/2/7	9/4/0	0/0/0	3/0/0	CD	0/0/0	2/1/0	17/6/0	7/4/0	CD CD
*at Utah State																

*UNLV *at Fresno State

*COLORADO STATE

*at New Mexico

*at Boise State

*WYOMING

+vs. (MWC-QF)

+vs. MWC-SF)

+vs. (MWC-CH)

Red indicates players started. CD — Did Not Play-Coach's Decision. DND - Did Not Dress. DNT - Did Not Travel. INJ — Did Not Play-Injured. SUSP - Suspension. Caps denotes home game. # - Lahaina Civic Center (Lahaina, Maui). ^ - Footprint Center, (Phoenix, Ariz.).
* - Mountain West Game. + - Mountain West Men's Basketball Championship (Thomas & Mack Center; Las Vegas, Nevada).

STARTING LINEUPS

F	F	G	G	G	W-L	Record As SDSU Starter	Season	Career*
Johnson	Mensah	Bradley	Butler	Trammell	16-5	Matt Bradley	18-5	41-14
Johnson	Mensah	Bradley	Butler	Parrish	1-0	Lamont Butler	18-5	38-12
Johnson	LeDee	Bradley	Butler	Trammell	1-0	Keshad Johnson	18-5	41-14
						Jaedon LeDee	1-0	1-0
						Nathan Mensah	17-5	88-26
						Micah Parrish	1-0	1-0
						Darrion Trammell	17-5	17-5

^{* -} Aztec career

INDIVIDUAL SUPERLATIVES

Category	San Diego State	Opponent
Points Scored	27, Matt Bradley vs. Air Force* (12-28-22)	29, Jaelen House, New Mexico* (1-14-23)
Field Goals	9 - two times, last: Matt Bradley vs. Air Force* (12-28-22)	10, Jaelen House, New Mexico* (1-14-23)
Field Goals Attempted	20, Matt Bradley vs. Arkansas (11-23-22)	21, Jaelen House, New Mexico* (1-14-23)
Highest FG Percentage (min. 5 made)	1.000, two times, last: 5-5, Keshad Johnson vs. Boise State* (2-3-23)	.857 (6-7), Dan Akin, Utah State* (1-25-23)
Highest FG Percentage (min. 10 made)		.476 (10-21), Jaelen House, New Mexico* (1-14-23)
3-Point Field Goals Made	7, Adam Seiko vs. Utah State* (1-25-23)	5 - two times, last: Jalen Lake at Colorado State* (1-18-23)
3-Point Field Goals Attempted	11, Lamont Butler at Wyoming* (1-7-23)	10 - three times, last: Elijah Harkless, UNLV*, (12-31-22)
3-Point Field Goal Percentage (min. 4 made)	.857 (6-7), two times, last: Matt Bradley vs. Air Force* (12-28-22)	1.000 (5-5), Courtney Ramey, Arizona (11-22-22)
3-Point Field Goal Percentage (min. 5 made)	.857 (6-7), two times, last: Matt Bradley vs. Air Force* (12-28-22)	1.000 (5-5), Courtney Ramey, Arizona (11-22-22)
Free Throws	10, Jaedon LeDee vs. Kennesaw State (12-12-22)	9, Anthony Black, Arkansas (11-23-22)
Free Throws Attempted	12, Nathan Mensah vs. Boise State* (2-3-23)	11, Ricky Council IV, Arkansas (11-23-22)
Free Throw Percentage (min. 7 made)	1.000 (7-7), Micah Parrish at Air Force* (1-21-23)	1.000 (7-7), Will Baker, Nevada* (1-31-23)
Free Throw Percentage (min. 10 made)	.909 (10-11), Jaedon LeDee vs. Kennesaw State (12-12-22)	
Offensive Rebounds	6, Keshad Johnson vs. Utah State* (1-25-23)	4 - four times, last: Dan Akin, Utah State* (1-25-23)
Defensive Rebounds	8 - two times, last: Matt Bradley vs. Nevada* (1-10-23)	12, Morris Udeze, New Mexico* (1-14-23)
Total Rebounds	12, Jaedon LeDee, vs. UC San Diego (12-20-22)	15, Morris Udeze, New Mexico* (1-14-23)
Assists	8, Matt Bradley vs. Occidental (12-2-22)	11, Isaiah Stevens, Colorado State* (1-18-23)
Blocked Shots	4, Nathan Mensah vs. Ohio State (11-21-22)	4, James Moors, Colorado State* (1-18-23)
Steals	6, Lamont Butler vs. Brigham Young (11-11-22)	5 - two times, last: Bryce Pope & Jace Roquemore, UC San Diego (12-20-22)
Minutes Played	35:46, Darrion Trammell vs. Troy (12-5-22)	44:12, Isaiah Stevens, Colorado State* (1-18-23)

^{* -} Mountain West game

TEAM SUPERLATIVES

		_		
SDSU High	SDSU Low	Category	Opponent High	Opponent Low
95, vs. Occidental (12-2-22)	60, vs. Troy (12-5-22)	Points Scored	87, Arizona (11-22-22)	46, UC San Diego (12-20-22)
35, vs. Occidental (12-2-22)	21, at Nevada* (1-31-23)	Field Goals	34, Arizona (11-22-22)	17, Kennesaw State (12-12-22)
67, vs. Occidental (12-2-22)	48, at Nevada* (1-31-23)	Field Goals Attempted	66, Ohio State (11-21-22)	45, Wyoming* (1-7-23)
.538, vs. Cal State Fullerton (11-7-22)	.361, vs. UC San Diego (12-20-22)	FG Percentage	.586, Arizona (11-22-22)	.316, UC San Diego (12-20-22)
19, vs. Occidental (12-2-22)	2, vs. Arkansas (11-23-22)	3-Point Field Goals Made	11 - two times, last: vs. Utah State* (1-25-23)	3, Arkansas (11-23-22)
37, vs. Occidental (12-2-22)	14, vs. Brigham Young (11-11-22)	3-Point Field Goals Attempted	36, UNLV* (12-31-22)	17 - three times, last: Nevada* (1-31-23)
.545, vs. Utah State* (1-25-23)		3-Point Field Goal Percentage	.455, Wyoming* (1-7-23)	.111, vs. Boise State* (2-3-23)
26, vs. Brigham Young (11-11-22)	6, vs. Occidental (12-2-22)	Free Throws Made	27, Arkansas (11-23-22)	2, Occidental (12-2-22)
37, vs. Brigham Young (11-11-22)	10, vs. UC San Diego (12-20-22)	Free Throws Attempted	38, Arkansas (11-23-22)	2, Occidental (12-2-22)
.957, at Air Force* (1-21-23)	.524, vs. New Mexico* (1-14-23)	Free Throw Percentage	1.000 - two times, last: Air Force* (12-28-22)	.600 - two times, last: Utah State* (1-25-23)
15 - two times, last: at Air Force* (1-21-23)	3, at Stanford (11-15-22)	Offensive Rebounds	13 - two times, last: UNLV* (12-31-22)	4 - two times, last: at Air Force* (1-21-23)
34, vs. UC San Diego (12-20-22)	18, at Wyoming* (1-7-23)	Defensive Rebounds	32, Arizona (11-22-22)	14, Air Force* (12-28-22)
47, vs. UC San Diego (12-20-22)	27, at Stanford (11-15-22)	Total Rebounds	41, Arizona (11-22-22)	20 - two times, last: Wyoming* (1-7-23)
23, vs. Arkansas (11-23-22)	4, vs. Occidental (12-2-22)	Fouls	26 - two times, last: UNLV* (12-31-22)	12, Wyoming* (1-7-23)
2, vs. Arkansas (11-23-22)	0 - 17 times, last: vs. Boise State* (2-3-23) Fouled Out	2, UNLV* (12-31-22)	0 - 13 times, last: vs. Boise State* (2-3-23)
26, vs. Occidental (12-2-22)	4, vs. Arizona (11-22-22)	Assists	19, Colorado State* (1-18-23)	4, UC San Diego (12-20-22)
22, at UNLV* (12-31-22)	3, vs. San Jose State* (1-28-23)	Turnovers	21, Kennesaw State (12-12-22)	6 - two times, last at Nevada* (1-31-23)
7, vs. UC San Diego (12-20-22)	1 - five times, last: at Nevada* (1-31-23)	Blocked Shots	8, Colorado State* (1-18-23)	1 - three times, last vs. New Mexico* (1-14-23)
16, vs. Brigham Young (11-11-22)	1 at Air Force* (1-21-23)	Steals	12, UC San Diego (12-20-22)	1, vs. San Jose State* (1-28-23)
			•	
59 (1st), vs. Occidental (12-2-22)	26 (2nd), vs. Saint Mary's (12-10-22)	Points/Half	51 (2nd), Ohio State (11-21-22)	14 (1st), San Jose State* (1-28-23)
.654 (2nd), vs. Cal State Fullerton (11-7-22)	.286 (2nd), at UNLV* (12-31-22)	FG Percentage/Half	.677 (2nd), Arizona (11-22-22)	.207 (2nd), Troy (12-5-22)
4 - four times, last at Air Force* (1-21-23)	1 - two times, last: vs. Air Force* (12-28-2		5 - two times, last: Colorado State (1-19-23)	1 - four times, last: Boise State* (2-3-23)
+20, at Air Force* (1-21-23)	-11, vs. Arizona (11-22-22)	Rebound Margin	-20, at Air Force* (1-21-23)	-16, UC San Diego (12-20-22)
+30, vs. Occidental (12-2-22)	-10, vs. New Mexico* (1-14-23)	Halftime Scoring Margin	+10, vs. New Mexico* (1-14-23)	-30, Occidental (12-2-22)

^{* -} Mountain West game

BIGGEST LEADS/TIME IN LEAD/SPECIALTY STATISTICS

				SDSU Big	Opp Big			SDSU in	Opp in		Po	aint	Off	TOs	2nc	l Ch.	Ве	ench
Date	Opponent	SDS	SU Result	Lead	Lead	Ties	LC	Lead	Lead	Tied	SD	Орр	SD	Орр	SD	Орр	SD	Орр
Nov. 7	CAL STATE FULLERTON	W	80-57	28	0	0	0	! 39:47	0:00	0:13	32	24	22	12	7	9	29	17
Nov. 11	BRIGHAM YOUNG	W	82-75	9	10	5	8	5:46	30:54	3:20	36	34	17	9	19	14	32	13
Nov. 15	at Stanford	W	74-62	17	0	0	0	! 39:35	0:00	0:25	26	34	21	7	0	11	37	32
Nov. 21	#vs. Ohio State	W	88-77	16	5	0	1	32:37	5:07	2:16	28	26	9	8	9	9	41	27
Nov. 22	#vs. Arizona	L	70-87	2	21	1	2	0:15	38:59	0:46	28	36	23	14	13	10	23	12
Nov. 23	#vs. Arkansas	ot-L	74-78	13	4	5	10	33:47	8:52	2:21	34	32	16	16	4	11	17	33
Nov. 29	UC IRVINE	W	72-69	9	4	3	8	29:08	8:27	2:25	32	30	9	16	5	8	17	16
Dec. 2	OCCIDENTAL	W	95-57	43	2	1	3	! 36:05	2:22	1:33	30	24	15	10	19	2	53	21
Dec. 5	TROY	W	60-55	8	8	6	4	15:50	18:47	5:23	30	16	14	7	15	5	15	34
Dec. 10	^vs. Saint Mary's	L	61-68	4	9	11	9	7:37	25:04	7:19	36	28	11	14	13	2	14	7
Dec. 12	KENNESAW STATE	W	88-54	40	3	2	6	! 35:03	4:14	0:43	40	16	19	17	14	2	48	22
Dec. 20	UC SAN DIEGO	W	62-46	26	0	0	0	! 38:18	0:00	1:42	18	16	17	10	8	10	23	8
Dec. 28	*AIR FORCE	W	71-55	19	0	1	0	! 38:57	0:00	1:03	20	22	26	8	17	7	21	26
Dec. 31	*at UNLV	W	76-67	14	7	2	5	! 31:10	7:03	1:47	18	20	16	18	12	17	20	8
Jan. 7	*at Wyoming	W	80-75	8	3	17	9	27:35	7:20	5:05	28	28	20	16	6	8	21	17
Jan. 10	*NEVADA	W	74-65	22	0	0	0	! 39:35	0:00	0:25	26	24	14	14	13	17	17	24
Jan. 14	*NEW MEXICO	L	67-76	2	13	5	3	1:26	35:17	3:17	28	34	8	14	8	2	22	5
Jan. 18	*at Colorado State	ot-W	82-76	7	9	6	7	13:27	29:03	2:30	28	28	20	10	6	9	27	15
Jan. 21	*at Air Force	W	70-60	18	5	1	2	! 29:06	9:44	1:10	32	30	10	4	18	0	17	14
Jan. 25	*UTAH STATE	W	85-75	20	1	0	2	! 38:48	1:00	0:12	28	34	14	17	17	12	45	17
Jan. 28	*SAN JOSE STATE	W	72-51	27	2	2	2	! 36:50	1:25	1:45	32	24	16	2	14	8	19	19
Jan. 31	*at Nevada	L	66-75	7	9	12	16	10:04	23:31	6:25	20	26	8	13	6	7	29	1
Feb. 3	*BOISE STATE	W	72-52	25	4	2	2	! 34:32	2:15	3:13	32	32	15	11	11	2	31	16

Caps denotes home game. ! - Game in which San Diego State never trailed in the second half. Red - Game in which San Diego State never trailed. D - Game what was played during the day (tip prior to 5 p.m. local time). # - Maui Jim Maui Invitational (Lahaina Civic Center; Lahaina, Maui). ^ - Jerry Colangelo Classic (Footprint Center; Phoenix, Ariz.). * — Mountain West Game. + - Mountain West Men's Basketball Championship (Thomas & Mack Center; Las Vegas, Nevada).

LARGEST LEADS/DEFICITS

LEADS AND DEFICITS	SEASON	MOUNTAIN WEST GAME
SDSU Biggest Halftime Lead	30, vs. Occidental (12-2-22)	22, vs. Boise State* (2-3-23)
SDSU Biggest Halftime Lead Lost	9, vs. Arkansas (11-23-22)	2, at Nevada* (1-31-23)
SDSU Biggest Halftime Lead Lost in a Loss	9, vs. Arkansas (11-23-22)	2, at Nevada* (1-31-23)
SDSU Biggest Halftime Deficit	10, vs. New Mexico* (1-14-23)	10, vs. New Mexico* (1-14-23)
SDSU Biggest Halftime Deficit Overcome	10, vs. New Mexico* (1-14-23)	10, vs. New Mexico* (1-14-23)
SDSU Biggest Halftime Deficit Overcome for Victory	6, at Colorado State* (1-18-23)	6, at Colorado State* (1-18-23)
SDSU Biggest Lead	43, vs. Occidental (12-2-22)	27, vs. San Jose State* (1-28-23)
SDSU Biggest Lead Lost	13, vs. Arkansas (11-23-22)	8, at Wyoming* (1-7-23)
SDSU Biggest Lead Lost in a Loss	13, vs. Arkansas (11-23-22)	7, at Nevada* (1-31-23)
SDSU Biggest Deficit	21 vs. Arizona (11-22-22)	13, vs. New Mexico* (1-14-23)
SDSU Biggest Deficit Overcome	16 vs. Arizona (11-22-22)	11, vs. New Mexico* (1-14-23)
SDSU Biggest Deficit Overcome in a Victory	10 vs. Brigham Young (11-11-22)	9, at Colorado State* (1-18-23)

MISCELLANEOUS STATISTICS

	SDSU Team L	.eader		Games With					Double-Doubles-	
SEASON	Points	Rebounds	Assists	10+ Pts	20+Pts	30+Pts	10+Rebs	10+Ast	Point/Reb.	Point/Ast.
Cade Alger										
Aguek Arop			1							
Jared Barnett										
Matt Bradley	10	3	5	14	3		1		1	
Triston Broughton										
Tyler Broughton										
Lamont Butler	2		7	8	1					
Miles Byrd										
Demarshay Johnson Jr.										
Keshad Johnson	2	7		10			2		2	
Cam Lawin										
Jaedon LeDee	2	5		4	1		1			
Nathan Mensah	2	12		5			2		1	
Micah Parrish	1	1	1	5						
Elijah Saunders		1								
Adam Seiko	2	1	1	4	2					
Darrion Trammell	3		17	11	3					

440000	SDSU Team	Leader		Games With					Double-Doubles-	
CAREER	Points	Rebounds	Assists	10+ Pts	20+Pts	30+Pts	10+Rebs	10+Ast	Point/Reb.	Point/Ast.
Cade Alger										
Aguek Arop		4	4	4						
Jared Barnett										
Matt Bradley	29	18	18	111	38	1	5		5	
Triston Broughton										
Tyler Broughton										
Lamont Butler	4		11	20	1					
Miles Byrd										
Demarshay Johnson Jr.										
Keshad Johnson	3	13	3	22			6		4	
Cam Lawin										
Jaedon LeDee	2	5		12	2		1			
Nathan Mensah	8	48	1	32			17		7	
Micah Parrish	1	1	1	38	3		5		4	
Elijah Saunders		1								
Adam Seiko	3	2	2	13	2					
Darrion Trammell	3		17	60	24	5		1		1

Triston Broughton Aguek Arop... Adam Seiko... Demarshay Johnson Jr.....

SEASON BESTS

DUNKS	Season	Gm. High
Keshad Johnson	24	3
Nathan Mensah	17	3
Jaedon LeDee	12	2
Aguek Arop	8	3
Elijah Saunders	3	2
Demarshay Johnson Jr	2	2
Micah Parrish	2	2
Miles Byrd	2	1
Lamont Butler	2	1
Matt Bradley	1	<u>1</u>
TOTAL	73	5
TOP SCORING PERFORMANCES		
Matt Bradley vs. *Air Force (12-28-22)		27
Adam Seiko vs. *Utah State (1-25-23)		25
Lamont Butler at *Wyoming (1-7-23)		23
Matt Rradley at *IINIV (12-31-22)		23
Matt Bradley vs. Arkansas (11-23-22)		23
Matt Bradley vs. Arkansas (11-23-22)		23
Darrion Trammell at *UNLV (12-31-22)		21
Darrion Trammell vs. Arizona (11-22-22)		21
Darrion Trammell vs. Brigham Young (11-11-22)		21
Adam Seiko vs. Occidental (12-2-22)		20
Lamont Butler at *Colorado State (1-18-23)		19
Micah Parrish vs. Kennesaw State (12-12-22)		19
Matt Bradley vs. Troy (12-5-22)		
, , , , ,		
TOP REBOUNDING PERFORMANCES		
Jaedon LeDee vs. UC San Dieao (12-20-22)		12
Nathan Mensah at *UNLV (12-31-22)		11
Keshad Johnson vs. *Utah State (1-25-23)		10
Keshad Johnson at *Air Force (1-21-23)		

Matt Bradley vs. *Nevada (1-10-23) 10 Nathan Mensah vs. Brigham Young (11-11-22) 10 Jaedon LeDee at *Wyoming (1-7-23) 9 Nathan Mensah vs. Kennesaw State (12-12-22) 9 Nathan Mensah vs. Troy (12-5-22) 9	
TOP ASSISTS PERFORMANCES	
Matt Bradley vs. Occidental (12-2-22)8	
Darrion Trammell vs. Roise State* (2-3-23)	
Matt Bradley at Colorado State* (1-18-23)	
Darrion Trammell at Colorado State* (1-18-23)	
Miles Byrd vs. Occidental (12-2-22)	
Lamont Butler at Stanford (11-15-22)	
Darrion Trammell at Stanford (11-15-22)	
Lamont Butler vs. Cal State Fullerton (11-7-22)	
Lamont Burler at Nevada* (1-31-23)	
Lamont Butler vs. *San Jose State (1-28-23)	
Matt Bradley vs. *New Mexico (1-14-23)	
Darrion Trammell at *UNLY (12-31-22)	
Darrion Trammell vs. UC Irvine (11-29-22)	
Darrion Irammeli vs. UC Irvine (11-29-22)	
TOP 3-POINT FG PERFORMANCES	
Adam Seiko vs. *Utah State (1-25-23)	
Matt Bradley vs. *Air Force (12-28-22)	
Adam Seiko vs. Occidental (12-2-22)	
Lamont Butler at *Wyoming (1-7-23)	
Matt Bradley at *UNLV (12-31-22)	
Darrion Trammell at *UNLV (12-31-22)4	
Darrion Trammell vs. UC San Diego (12-20-22)	
Matt Bradlev vs. Ohio State (11-21-22)4	
Darrion Trammell vs. Cal State Fullerton (11-7-22)4	

TOP STEALS PERFORMANCES	
Lamont Butler vs. Brigham Young (11-11-22)	6
Lamont Butler vs. Kennesaw State (12-12-22)	4
Darrion Trammell at Stanford (11-15-22)	. 4
Nathan Mensah vs. Brigham Young (11-11-22)	4
Lamont Butler vs. Cal State Fullerton (11-7-22)	
Micah Parrish at Colorado State* (1-18-23)	3
Darrion Trammell at Colorado State* (1-18-23)	
Keshad Johnson vs. *Nevada (1-10-23)	3
Darrion Trammell at *UNLV (12-31-22)	3
Darrion Trammell vs. UC San Diego (12-20-22)	3
Lamont Butler vs. UC Irvine (11-29-22)	3
Matt Bradley vs. Arkansas (11-23-22)	3
Jaedon LeDee vs. Arizona (11-22-22)	3
Darrion Trammell (11-22-22)	3
Aguek Arop at Stanford (11-15-22)	3
Micah Parrish vs. Brigham Young (11-11-22)	3
Darrion Trammell vs. Cal State Fullerton (11-7-22)	3
GAMES MISSED	
Miles Byrd	6
Cade Alger	
Tyler Broughton	
Jared Barnett	3
Tr. D. I.	

Darrion Trammell* - conference tournament game. red - career high

SEASON/CAREER HIGHS

#0 • KESHAD JOHNSON

	Season	Career
Points	16 vs. San Jose State*, 1-28-23	16 vs. San Jose State*, 1-28-23
Rebounds	10 - 2x; last: vs. Utah State*, 1-25-23	13 vs. San Jose State*, 2-8-21
Assists	2 - 4x; last: vs. Nevada*, 1-10-23	4 vs. UC San Diego, 12-22-21
Steals	3 vs. Nevada*, 1-10-23	3 - 3x; last: vs. Nevada*, 1-10-23
Blocked Shots	1 - 10x; last: vs. 16 vs. SJSU*, 1-28-23	3 - 2x; last: at Nevada*, 3-5-22
Minutes	35:16 vs. Arkansas, 11-23-22	42:06 vs. Fresno State*, 3-3-22
10+ Scoring Games	10 times (7-3)	22 times (19-3)
10+ Rebounding Games	2 times (2-0)	6 times (6-0)
Double-Doubles	2 times (2-0)	4 times (4-0)

#2 • ADAM SEIKO

	Season	Career
Points	25 vs. Utah State* (1-26-23)	25 vs. Utah State* (1-26-23)
Rebounds	5 vs. Ohio State, 11-21-22	7 at UNLV*, 1-1-22
Assists	3 at Wyoming* (1-7-23)	5 - 2x; last: vs. San Jose State*, 2-8-21
Steals	2 vs. Troy (12-5-22)	3 vs. Jackson State, 11-27-18
Blocked Shots		1 at New Mexico*, 2-5-19
Minutes	28:52 at Wyoming* (1-7-23)	38:06 at UNLV*, 1-1-22
20+ Scoring Games	2 times (2-0)	2 times (2-0)
10+ Scoring Games	4 times (3-1)	13 times (11-2)

#3 • MICAH PARRISH

	Season	Career
Points	19 vs. Kennesaw State, 12-12-22	20 - 3x; last Wright State#, 3-3-22
Rebounds	6 vs. UC San Diego, 12-20-22	12 - 3x; last: at West Virginia#, 11-9-21
Assists	2 - 3x; last: at Air Force*, 1-21-23	4 - 5x; last: at Robert Morris#, 2-11-22
Steals	3 - 2x; last: at Colorado State*, 1-18-23	4 - 7x; last: vs. IUPUI#, 3-1-22
Blocked Shots	2 vs. UC San Diego, 12-20-22	2 - 5x; last: vs. UC San Diego, 12-20-22
Minutes	29:45 at Colorado State*, 1-18-23	48:09 at Milwaukee#, 2-20-21
20+ Scoring Games		3 times (1-2)
10+ Scoring Games	5 times (4-1)	38 times (21-17)
10+ Rebounding Games		5 times (0-5)
Double-Doubles		4 times (0-4)

#4 • JARED BARNETT

	Season	Career
Points	3 vs. Occidental, 12-2-22	3 vs. Occidental, 12-2-22
Rebounds	2 vs. Occidental, 12-2-22	2 vs. Occidental, 12-2-22
Assists	2 vs. Kennesaw State, 12-12-22	vs. Kennesaw State, 12-12-22
Steals	1 vs. Occidental, 12-2-22	1 - 6x; last: vs. Occidental, 12-2-22
Blocked Shots	·	
Minutes	11:13 vs. Occidental, 12-2-22	11:13 vs. Occidental, 12-2-22

#5 • LAMONT BUTLER

	Season	Career
Points	23 at Wyoming* (1-7-23)	23 at Wyoming* (1-7-23)
Rebounds	4 - 2x; last: vs. Occidental, 12-2-22	6 - 3x; last: vs. Creighton, 3-17-22
Assists	6 - 2x; last: at Stanford, 11-15-22	6 - 3x; last: at Stanford, 11-15-22
Steals	6 vs. Brigham Young, 11-11-22	6 vs. Brigham Young, 11-11-22
Blocked Shots	1 - 2x; last: vs. UC Irvine, 11-29-22	1 - 7x; last: vs. UC Irvine, 11-29-22
Minutes	33:51 at Colorado State*, 1-18-23	35:16 at San Jose State*, 2-9-22
20+ Scoring Games	1 time (1-0)	1 time (1-0)
10+ Scoring Games	8 times (7-1)	20 times (16-4)

#11 • DEMARSHAY JOHNSON JR.

	Season	Career
Points	8 vs. Occidental, 12-2-22	8 vs. Occidental, 12-2-22
Rebounds	3 vs. Occidental, 12-2-22	3 vs. Occidental, 12-2-22
Assists	1 vs. Occidental, 12-2-22	1 vs. Occidental, 12-2-22
Steals		
Blocked Shots	1 vs. Occidental, 12-2-22	1 vs. Occidental, 12-2-22
Minutes	13:54 vs. Occidental, 12-2-22	13:54 vs. Occidental, 12-2-22
10+ Scoring Games		·

#12 • DARRION TRAMMELL

	Season	Career
Points	21 - 3x; last: at UNLV*, 12-31-22	39 vs. Abilene Christian+, 3-11-22
Rebounds	6 at UNLV*, 12-31-22	8 vs. Utah Valley+, 1-12-22
Assists	7 vs. Boise State*, 2-3-23	13 vs. Portland+, 12-30-20
Steals	4 at Stanford, 11-15-22	6 - 3x; last: at Stanford, 11-15-22
Blocked Shots	1 vs. Air Force*, 12-28-22	2 vs. CSUN+, 11-30-20
Minutes	35:46 vs. Troy (12-5-22)	41 at Cal Baptist+, 1-17-22
20+ Scoring Games	3 times (2-1)	25 times (14-11)
10+ Scoring Games	11 times (8-3)	60 times (40-20)
10+ Assist Games		1 time (1-0)
Double-Doubles		1 time (1-0)

#13 • JAEDON LeDEE

	Season	Career
Points	23 vs. Brigham Young, 11-11-22	23 vs. Brigham Young, 11-11-22
Rebounds	12 vs. UC San Diego, 12-20-22	12 vs. UC San Diego, 12-20-22
Assists	3 - 3x; last: vs. UC San Diego, 12-20-22	3 - 3x; last: vs. UC San Diego, 12-20-22
Steals	3 vs. Arizona, 11-22-22	3 - 2x; last: vs. Arizona, 11-22-22
Blocked Shots	1 - 4x; last: vs. New Mexico*, 1-14-23	4 vs. Purdue Fort Wayne@, 11-11-18
Minutes	28:35 vs. Brigham Young, 11-11-22	24 vs. UC Irvine&, 11-21-19
20+ Scoring Games	1 time (1-0)	2 times (1-1)
10+ Scoring Games	4 times (4-0)	12 times (8-4)
10+ Rebounding Games	1 time (1-0)	1 time (1-0)

#14 • CADE ALGER

	Season	Career
Points	3 - 2x; last: vs. Occidental, 12-2-22	6 vs. Wyoming, 1-30-21
Rebounds	2 vs. Occidental, 12-2-22	2 - 2x; last: vs. Occidental, 12-2-22
Assists		
Steals		1 - 2x; last: vs. Long Beach State, 11-30-21
Blocked Shots		1 vs. UNLV, 1-24-22
Minutes	5:08 vs. Occidental, 12-2-22	5:08 vs. Occidental, 12-2-22
10+ Scoring Games		

#20 • MATT BRADLEY

	Season	Career
Points	27 vs. Air Force*, 12-28-22	30 at Wyoming*, (2-28-22)
Rebounds	10 vs. Nevada*, 1-10-23	10 - 5x; last: vs. Nevada*, 1-10-23
Assists	8 vs. Occidental, 12-2-22	8 vs. Occidental, 12-2-22
Steals	3 - 2x; last: at UNLV*, 12-31-22	4 vs. Colorado~, 3-13-19
Blocked Shots	2 vs. UC San Diego, 12-20-22	2 - 3x; last: vs. UC San Diego, 12-20-22
Minutes	35:29 - 2x; last: at UNLV*, 12-31-22	42 vs. Washington~, 1-11-20
20+ Scoring Games	3 times (2-1)	38 times (21-17)
10+ Scoring Games	14 times (10-4)	111 times (55-56)
10+ Rebounding Games	1 time (1-0)	5 times (3-2)
Double-Doubles	1 times (1-0)	5 times (3-2)

#21 • MILES BYRD

	Season	Career
Points	8 vs. Occidental, 12-2-22	8 vs. Occidental, 12-2-22
Rebounds	1 - 2x; last: vs. UC San Diego, 12-20-22	1 - 2x; last: vs. UC San Diego, 12-20-22
Assists	6 vs. Occidental, 12-2-22	6 vs. Occidental, 12-2-22
Steals	1 - 2x; last: vs. Kennesaw St., 12-12-22	1 - 2x; last: vs. Kennesaw St., 12-12-2
Blocked Shots		· .
Minutes	19:35 vs. Occidental, 12-2-22	19:35 vs. Occidental, 12-2-22
10+ Scoring Games	·	

#25 • ELIJAH SAUNDERS

	Season	Career
Points	6 vs. Kennesaw State, 12-12-22	6 vs. Kennesaw State, 12-12-22
Rebounds	8 vs. Occidental, 12-2-22	8 vs. Occidental, 12-2-22
Assists	3 - 2x; last: vs. Kennesaw St., 12-12-22	3 - 2x; last: vs. Kennesaw St., 12-12-22
Steals		
Blocked Shots	1 vs. Occidental, 12-2-22	1 vs. Occidental, 12-2-22
Minutes	24:58 vs. Occidental, 12-2-22	24:58 vs. Occidental, 12-2-22
10+ Scoring Games	·	·

^{* -} Mountain West game; ^ - Mountain West Tournament game; ~ - at California; # - at Oakland; @ - at Ohio State; + - at Seattle U; & - at TCU

SEASON/CAREER HIGHS

#31 • NATHAN MENSAH

	Season	Career
Points	18 vs. UC Irvine, 11-29-22	19 vs. UC San Diego, 12-22-21
Rebounds	11 at UNLV*, 12-31-22	15 at Arizona State, 12-10-20
Assists	2 - 3x; last: vs. Nevada*, 1-10-23	4 vs. San Jose State*, 3-2-19
Steals	4 vs. Brigham Young, 11-11-22	5 vs. New Mexico*, 1-31-22
Blocked Shots	4 vs. Ohio State, 11-21-22	6 vs. Saint Mary's, 12-22-20
Minutes	30:38 vs. Troy (12-5-22)	34:12 vs. Utah State*, 2-15-22
10+ Scoring Games	5 times (5-0)	33 times (28-5)
10+ Rebounding Games	2 times (2-0)	17 times (15-2)
Double-Doubles	1 time (1-0)	7 times (6-1)

#33 • AGUEK AROP

	Season	Career
Points	12 at UNLV*, 12-31-22	14, at Air Force*, 1-22-21
Rebounds	5 - 2x; last: at UNLV*, 12-31-22	8 - 3x; last: at Colorado State*, 2-4-22
Assists	4 vs. Saint Mary's, 12-10-22 2	4 vs. Saint Mary's, 12-10-22
Steals	3 at Stanford, 11-15-22	4 - 2x; last:: at UNLV*, 1-1-22
Blocked Shots	2 - 2x; last: vs. Boise State*, 2-3-23	3 - 9x; last: vs. San Jose State*, 1-28-23
Minutes	28:09 vs. Arkansas, 11-23-22	30:34 vs. Creighton, 3-17-22
10+ Scoring Games	1 time (1-0)	6 times (5-1)

^{* -} Mountain West game; ^ - Mountain West Tournament game

LARGEST SAN DIEGO STATE RUNS (runs of at least 10-0)

					SDSU First	Opponent	SDSU	SDSU	SDSU	Орр.	Opp.	Орр.	San Diego State
Date	Opponent	Run	H Ti	me Elapsed	Scored	Scored	FGM-A	3FG-A	FTM-A	FGM-A	3FG-A	FTM-A	Points By:
Nov. 7	CAL STATE FULLERTON	13-0	2nd	3:43	18:44	15:01	5-8	2-3	1-2	0-3	0-3	0-0	Butler 5, Johnson 3, Trammell 3, Bradley 2
Nov. 11	BRIGHAM YOUNG	12-0	1 st	2:46	14:32	11:46	3-6	1-3	5-5	0-2	0-0	0-0	Parrish 5, LeDee 4, Trammell 3
Nov. 15	at Stanford	10-0	1st	1:56	14:22	12:26	3-3	3-3	1-1	0-5	0-0	0-0	Parrish 4, Johnson 3, Butler 3
Nov. 23	#vs. Arkansas	11-0	1st	5:03	9:47	5:44	3-5	0-1	5-7	0-6	0-3	0-0	Bradley 4, LeDee 4, Butler 3
Dec. 2	OCCIDENTAL	13-0	1st/2nd	3:35	0:59/1st	17:19/2nd	5-8	3-3	0-0	0-5	0-1	0-0	Bradley 6, Byrd 3, Johnson 2, Mensah 2
Dec. 5	TROY	11-0	2nd	6:14	10:24	4:10	4-8	2-3	1-1	0-9	0-1	0-0	Butler 3, Seiko 3, Arop 2, Bradley 2,
													Trammell 1
Dec. 12	KENNESAW STATE	11-0	1st	3:30	11:03	7:33	4-9	1-7	2-2	0-5	0-2	0-0	Butler 5, Bradley 2, Johnson 2, Mensah 2
		10-0	2nd	2:36	14:16	11:40	2-2	0-0	6-6	0-4	0-2	0-0	LeDee 8, Trammell 2
Dec. 20	UC SAN DIEGO	11-0	1 st	4:23	18:18	13:55	5-7	1-2	0-0	0-4	0-2	0-0	Johnson 4, Buter 3, Bradley 2, Trammell 2
Dec. 28	*AIR FORCE	13-0	1st	4:05	18:23	14:18	5-7	2-4	1-1	0-4	0-1	0-0	Johnson 5, Bradley 3, Trammell 2,
													Mensah 2
Jan. 10	*NEVADA	10-0	1st	3:27	19:35	16:08	4-7	2-4	0-0	0-4	0-2	0-0	Johnson 5, Butler 3, Mensah 2
Jan. 25	*UTAH STATE	18-0	1st	6:00	12:47	6:47	6-10	4-5	2-2	0-8	0-8	0-0	Seiko 12, Butler 2, LeDee 2, Mensah 2
Jan. 28	*SAN JOSE STATE	11-0	1st/2nd	6:05	4:15/1st	18:10/2nd	5-7	0-2	1-4	0-7	0-0	0-2	Johnson 6, Bradley 2, Mensah 2, Arop 1
		13-0	2nd	4:21	5:06	0:45	3-4	3-3	4-4	0-5	0-3	0-1	Butler 3, LeDee 3, Seiko 3, Arop 2,
													Johnson 2
Feb. 3	*BOISE STATE	14-0	1st	3:39	9:26	5:47	5-7	2-4	2-2	0-4	0-0	0-0	Mensah 6, Seiko 6, Johnson 2

Caps denotes home game. D - Game what was played during the day. # - Maui Jim Maui Invitational (Lahaina, Maui). @ - Jerry Colangelo Classic (Phoenix, Ariz.). * — Mountain West Game. + - Mountain West Men's Basketball Championship (Thomas & Mack Center; Las Vegas, Nevada).

MISCELLANEOUS STATISTICS

San Diego State's Record When...

	2022-23	Dutcher	SDSU	
Category	Season	Era	Streak	Note
Home	12-1	79-10	Won 3	SDSU is 35-2 in its last 37, 53-5 in its last 58 and 62-6 in its last 68 home games; 16-game homecourt win streak snapped vs. New Mexico (1-14-23)
Away	5-1	36-22	Lost 1	SDSU is 28-8 in its last 36 road games and 91-51 in its last 142 road games; Aztecs are 88-41 in last 129 road games vs. non-AP top 25 teams.
Neutral	1-3	21-13	Lost 3	Aztecs have won 54 of the last 84 games at neutral sites (54-30); Won four of last nine meetings with AP Top 25 teams
Scoring First	13-2	96-22	Won 4	SDSU is 213-56 in its last 269 games in which it has scored first. Last loss: vs. New Mexico (1-14-23)
Opponent Scores First	5-3	41-23	Lost 1	SDSU is 30-11 in its last 41 and 112-49 in its last 161 games in which the opponent has scored first
Leading at Half	15-2	119-15	Won 1	SDSU is 50-4 in its last 54; 88-7 in its last 95 and 182-23 in its last 205 games when ahead at half; 146-9 in last 155 at home when leading at half
Trailing at Half Tied at Half	3-2	16-27	Won 1	SDSU is 21-38 the last 59 times trailing at the half and 46-67 since the start of '10-11
lied at mait	0-1	1-3	Lost 1	SDSU is 8-6 in last 14 games that have been tied at half
Leading with 5:00 Left	14-1	124-9	Won 11	Won 377 of last 391; 164-game win streak snapped vs. Boise (2-27-16); Last loss before 164-game win streak: at WYO (1-9-10); 37-game streak snapped vs. Creighton (3-17-22)
Trailing with 5:00 Left	4-3	10-32	Won 1	SDSU is 17-75 in its last 92; Last wins: at Colorado State (1-19-23), at Wyoming (1-7-23), vs. UC Irvine (11-29-22), vs. Brigham Young (11-11-22), vs. Fresno State (3-4-22)
Tied with 5:00 Left	0-1	3-4	Lost 3	SDSU is 6-7 in last 12 outings
In Overtime	1-1	3-2	Won 1	SDSU is 24-4 in its last 28 in OT; Last loss: vs. Arkansas (11-23-22); Won last nine OT home games
SDSU Outrebounds Opp.	15-2	100-12	Won 1	SDSU is 52-3 in its last 55; 69-4 in its last 73; 131-19 in its last 150 and 241-38 in its last 279 games
SDSU is Outrebounded	3-3	31-33	Won 1	SDSU is 21-18 in its last 39 and 71-63 in its last 134 games when outrebounded; Last win: vs. San Jose State (1-28-23)
SDSU Commits Fewer TOs	14-2	96-18	Won 10	SDSU is 68-12 in its last 80 and 141-25 in its last 166 when committing fewer turnovers. Last loss: vs. Arkansas (11-23-22)
Opp. Commits Fewer TOs	3-2	29-23	Lost 1	SDSU is 92-57 in its last 149 games when committing more turnovers; Last win: at Air Force (1-21-23)
SDSU More FT Attempts Opp. More FT Attempts	15-1 3-4	90-8 43-32	Won 13 Lost 2	SDSU is 61-3 in its last 64 and 228-33 in its last 261 games in the category. Last loss: vs. Arizona (11-22-22) SDSU is 86-63 in its last 149 games in this category. Last win: at Wyoming (1-7-23)
Opp. More Fr Allempis	3-4	43-32	LUSI Z	30 DU IS 00-00 III IIS 1031 147 Yunies III IIIIS Cuiegury. Lusi Wili. UI Wyoliiniig (1-7-2-3)
SDSU Shoots Better than Opp.	14-1	115-8	Won 11	SDSU is 33-2 in last 35; 87-4 in last 91; 117-8 in last 125; 277-18 in last 295 with higher FG pct. Last loss: vs. Arkansas (11-23-22)
Opp. Shoots Better than SDSU	4-4	21-37	Lost 1	SDSU is 55-85 since the start of '10-11 when the opponent has a higher FG pct.; Last win: at Air Force (1-21-23)
SDSU Shoots 50% or Better	8-0	51-1	Won 39	70-game win streak snapped at California (12-8-18). Have won 95 straight at home when FG pct. >= 50.0 pct. (last loss: UNLY, 1-26-02)
SDSU Shoots Between 40-50% SDSU Shoots 40% or Less	8-4 2-1	63-22 22-22	Lost 1 Won 2	Since March 3, 2010, SDSU is 158-40 overall and 85-11 at home SDSU is 164-31 when shooting 38.9 pct. or better (since Jan. 31, 2015); SDSU is 124-8 since Feb. 22, 2012, at home, when shooting at least 38.9 pct.
3D3D 3HD0HS 4D/6 OF LESS	Z-1	ZL-ZZ	WUII Z	30.5 I ST4-31 WHEN SHOUNING 30.7 PUT. OF DEFICE JUIL. 31, 2013), 3030 IS 124-0 SINCE FEB. 22, 2012, OF HOME SHOUNING OF HERS HOUSE
Opp. Shoots 50% or Better	1-2	3-13	Lost 1	Last win: at Wyoming (1-7-23)
Opp. Shoots Between 40-50%	9-2	46-23	Won 3	Last loss; vs. New Mexico (1-14-23); Last win: vs. Utah State (1-25-23)
Opp. Shoots 40% or Less	8-1	88-9	Won 7	SDSU is 66-6 in last 72; 297-39 in last 336 times the opponent has shot 40 pct. or less; Last loss: vs. Arkansas (11-23-22)
Opp. Shoots 35% or Less	4-0	41-2	Won 5	Had won 35 straight until vs. Boise State (1-22-22); Prior last loss in the category was at CSU (2-25-17); SDSU 38-1 in last 39 gms. at Viejas dating back to 12-18-15 (GCU)
SDSU Bench Outscores Opp.	14-4	87-22	Won 1	SDSU is 66-14 in its last 80 and 214-46 in this category since the beginning of the 2010-11 season; Aztecs are 182-42 in last 224 games
Opp. Bench Outscores SDSU	3-1	46-22	Won 3	SDSU is 102-56 in this category since the beginning of the 2010-11 season
•				
SDSU Scores Less Than 60	0.0	2-16	Lost 1	SDSU is 25-44 in its last 69 games when scoring less than 60 points; Last win: vs. Fresno State (3-10-22), snapped 9-game losing streak
SDSU Scores At Least 60 & Less Than 70 SDSU Scores Between 70-79	0 2-3 8-2	36-19 51-7	Lost 2 Won 7	SDSU is 92-42 in its last 134 games. Last loss: at Nevada (1-31-23); 69-4 since March 15, 2019 SDSU is 53-7 in last 60, 140-15 in its last 155 when scoring 70-79; 31-game win streak snapped vs. Arizona (11-22-22); 52-3 at home in last 55
SDSU Scores Between 80-89	7-0	33-3	Won 26	SDSU is 54-5 in its last 59 games when scoring between 80-89 points
SDSU Scores Between 90-99	1-0	14-0	Won 29	The Aztecs have won 29 straight games and are 39-2 since 1999-2000 when scoring 90+ points
SDSU Scores 100+		1-0	Won 27	The Aztecs have won 27 straight games when reaching triple digits. SDSU is 4-0 in games where it has scored 100+ points since the 1999-2000 season.
0 C I Th F0	1.0	14.1	W 0	COCH > 10.1 > 1.4 10.77.4 > 1.4 71.5 45 + 1.4 10.0 (1.1 10.0) 1.4 15 15 15 15 15 15 15 15 15 15 15 15 15
Opp. Scores Less Than 50 Opp. Scores Less Than 60	1-0 8-0	14-1 74-7	Won 3 Won 8	SDSU is 18-1 in last 19; 67-4 in last 71 in this category (losses: at UW, 12-7-14; vs. Wyo., 3-14-15; Little Rock, 11-21-15; vs. Boise 1-22-22) SDSU is 83-7 in its last 90 games in the category; Last loss: vs. Boise State (3-12-22)
opp. stores Less mun oo	0-0	7 1-7	WOILO	SDSU is 138-4 the last 142 home games when holding the opponent to 60 points or less (last loss: vs. Boise State, 1-22-22)
Opp. Scores Between 50-59	6-0	57-5	Won 6	SDSU is 57-5 in its last 62 games and 97-13 in last 170 games in this category
Opp. Scores Between 60-69	5-1	41-9	Won 3	SDSU is 24-3 in last 27 games; 96-31 in the category since the start of 2010-11.
Opp. Scores Between 70-79	5-3	21-15	Lost 1	SDSU is 37-36 in its last 73 games when allowing between 70-79 points
Opp. Scores Between 80-89 Opp. Scores Between 90-99	0-1	1-11 0-3	Lost 5 Lost 3	SDSU is 3-16 since the beginning of the 2010-11 season in this category. SDSU snapped a 24-game losing streak in the category by winning at TCU (3-3-12)
Opp. Scores 100+		0-3	Lost 9	The Azters are 0-3 in this category since the 1999-2000 season.
<u> </u>			2001 7	
Wearing Black	4-2	44-28	Lost 1	SDSU is 30-11 in last 41 and 87-59 in its last 146 in the black uniforms; Last worn at home: vs. Air Force (2-12-22)
Wearing Alternate Black (Red Writin	ng) 2-0	16-4	Won 2	Worn for first time of season at Colorado State (1-18-23) and again at Air Force (1-21-23), both wins
Wearing Red Wearing White	13-2	2-0 85-16	Won 3 Won 3	Aztecs are 17-5 in their last 22 when wearing red since the start of 2010-11; Last worn: vs. Nevada (1-18-20) 56-7 in last 63: Last worn on the road at Stanford (11-15-22): Last neutral: vs. Arkansas (11-23-22): 15-aame win streak ended vs. Utah State (3-7-20)
Wearing Retro White	13-2	3-1	Won 2	Wore vs. USD and vs. No. 2/3 Kansas in 2015-16; vs. Alabama State, Wyoming, Air Force in 2016-17; vs. Georgia and California, USU, CSU in 2017-18
Wearing Retro White Shorts		7-0	Won 7	Debuted vs. Colorado State (1.4-21)
Wearing Camouflage			Lost 1	SDSU lost to No. 9/9 Syracuse (11-11-12)
Wearing Pewter Gray			Won 2	Uniforms made its debut vs. USD (12-15-12); Also worn against UNLV (1-16-13), FS (2-9-13), BSU (3-13-13)
Wearing Turquoise	1-1	6-1	Lost 1	Made its debut vs. Bakersfield (11-20-14); Also vs. SD Christian (11-18-15), vs. Savannah St. (11-28-16), vs. McNeese (11-17-17), vs. Jackson St. (11-27-18),
				vs. Tennessee State (11-25-19), vs. UC Irvine (11-27-20), vs. UT Arlington (11-20-21), vs. UC Irvine (11-29-22). vs. Saint Mary's (12-10-22)
On Monday	4-0	11-1	Won 10	Aztecs are 23-3 on Monday since the beginning of 2010-11. Last loss: vs. (1/1) Duke (11-19-18)
On Tuesday	4-2	23-8	Lost 1	SDSU is 55-15 in its last 70 games played on Tuesday. Last loss: at Nevada (1-31-23)
On Wednesday	3-1	24-7	Won 3	SDSU is 39-11 in last 50 and 69-19 in its last 88 games played on Wednesday
On Thursday	2.0	17-3	Lost 1	Aztecs played just 42 Thursday games since the start of the 2010-11 season. SDSU is 39-10 in its last 49 games played on the day
On Friday On Saturday	3-0 4-2	17-5 38-20	Won 5 Won 2	SDSU is 92-44 in its last 136 games played on Tae day SDSU is 92-44 in its last 136 games played on Saturday. Seven-game win streak snapped vs. UNLV (2-22-20)
On Sunday	1-7	7-1	Won 7	The Aztecs have played only 28 Sunday games since the beginning of the 2010-11 campaign (20-8)
In November	5-2	30-8	Won 1	SDSU is 64-17 in November since the beginning of the 2010-11 campaign
In December In January	6-1 6-2	24-8 34-14	Won 4 Lost 1	The Aztecs are 68-17 in their last 85 games played in December. Last loss: vs. Saint Mary's (12-10-22) SDSU is 62-21 in last 83 and 78-25 in last 103 January games
In February	1-0	32-7	Won 3	SDSU is 52-21 in last 63 and 76-23 in last 103 January games SDSU is 59-20 in its last 79 games played during the month
In March		17-8	Lost 2	The Aztecs are 63-25 in their last 88 March games