SAN DIEGO STATE BASKETBALL

14 NCAA Tournament Appearances (9 times in last 13 years) • Record 15-Time Mountain West Conference Champion

Contacts: Richard Stern, Assistant Athletic Director - Media Relations (e-mail: rstern@sdsu.edu) • Jenna Meyer, Media Relations Coordinator (e-mail: jameyer@sdsu.edu)

LIVE COVERAGE

TV/Stream: CBS Sports Network

Kevin Harlin (play-by-play) Dan Bonner (commentary) Ken Mack (sideline) Jonathan Segal (producer)



Aztec Radio Network: San Diego Sports 760

(pregame starts at 2 p.m. PT) Ted Leitner (play-by-play) Jon Schaeffer (pre-half-post)



Live Stats: GoAztecs.com

SCHEDULE / RESULTS

Record: 26-6 | Home: 15-1, Away: 8-2, Neutral: 3-3 MW Record: 15-3 | Home: 8-1, Away: 7-2

		• • •	
<u>Date</u>	SDSU Opp	. Opponent (TV/Stream)	Time/Results
<u>N.7</u>	19/20	CAL STATE FULLERTON (YurView)	W, 80-57
<u>N.11</u>	19/20	BRIGHAM YOUNG (YurView)	W, 82-75
<u>N.15</u>	17/19	at Stanford (Pac-12 Network)	W, 74-62
<u>N.21</u>	17/19	^vs. Ohio State (ESPN2)	W, 88-77
N.22	17/19 14/1	2 ^vs. Arizona (ESPN)	L, 70-87
N.23	17/19 9/9	vs. Arkansas (ESPN2)	ot-L, 74-78
N.29	24/24	UC IRVINE (YurView)	W, 72-69
D.2	24/24	OCCIDENTAL (YurView)	W, 95-57
D.5	22/22	TROY (YurView)	W, 60-55
<u>D.10</u>	22/22	#vs. Saint Mary's (ESPN+)	L, 61-68
D.12	rv/rv	KENNESAW STATE (YurView)	W, 88-54
D.20	rv/rv	UC SAN DIEGO (FS1)	W, 62-46
D.28	rv/rv	*AIR FORCE (FS1)	W, 71-55
D.31	rv/rv	*at UNLV (CBS)	W, 76-67
<u>J.7</u>	rv/rv	*at Wyoming (CBS)	W, 80-75
<u>J.10</u>	23/25 rv/r		W, 74-65
<u>J.14</u>	23/25 rv/r	v *NEW MEXICO (CBSSN)	L, 67-76
<u>J.18</u>	rv/rv	*at Colorado State (FS1)	ot-W, 82-76
<u>J.21</u>	rv/rv	*at Air Force (CBSSN)	W, 70-60
J.25	rv/rv	*UTAH STATE (CBSSN)	W, 85-75
J.28	rv/rv	*SAN JOSE STATE (FS1)	W, 72-51
<u>J.31</u>	22/rv rv/-	- *at Nevada (CBSSN)	L, 66-75
<u>F.3</u>	22/rv rv/-	- *BOISE STATE (FS1)	W, 72-52
<u>F.8</u>	25/23 rv/r	v *at Utah State (CBSSN)	W, 63-61
<u>F.11</u>	25/23	*UNLV (FOX)	W, 82-71
F.15	21/20	*at Fresno State (CBSSN)	W, 45-43
F.21	22/20	*COLORADO STATE (CBSSN)	W, 77-58
F.25	22/20	*at New Mexico (CBSSN)	W, 73-71
F.28	18/19 rv/r		L, 60-66
M.4	18/19	*WYOMING (CBSSN)	W, 67-50
M.9	20/20	+vs. [8] Colorado State (QF) (CBS)	
M.10	20/20	+vs. [5] San Jose State (SF) (CBSS	
M.11	20/20 rv/r	v +vs. [3] Utah State (CH) (CBS)	3 p.m. PT
		nal (Lahaina Maui)	-

^ - Maui Jim Maui Invitational (Lahaina, Maui) # - Jerry Colangelo Classic (Phoenix, Ariz.)

GAME 33 - MOUNTAIN WEST TOURNAMENT FINAL

No. 20/20 [1-Seed] SAN DIEGO STATE AZTECS (26-6) vs. rv/rv [3-Seed] UTAH STATE AGGIES (26-7)

Saturday, March 11 • 3 p.m. PT/3:05 p.m. PT (tip) • Thomas & Mack Arena • Las Vegas, Nev.



SAN DIEGO STATE

Head Coach: Brian Dutcher Career Record: 145-46 (6th Season) Record at San Diego State: Same Record vs. Utah State: 8-6



UTAH STATE

SERIES INFORMATION

Home (Vieigs Areng)...

vs. Top 25 USU Team...

MWC Era ...

Dutcher vs. USU.

Away (Dee Glen Smith Spectrum) .

Neutral (Thomas & Mack).....

Head Coach: Ryan Odom Career Record: 141-83 (7th season) Record at USU: 44-23 (2nd season) Record vs. San Diego State: 1-3

Series: San Diego State leads, 17-9 / SDSU won 3 strt.

SDSU as Top 25 Team......7-1 (H: 2-0, A: 3-0, N: 2-1)

.5-5 (5-4)

..3-3 (3-2)

. San Diego State leads. 17-6

...8-6 (H: 5-0, A: 2-4, N: 1-2)

0-0

OFF THE BOUNCE (through games of Friday, March 10)

- San Diego State looks to add to its Mountain West Conference record 15 league titles, including a conference-high six tournament championships when the top-seeded Aztecs face third-seeded Utah State in the championship game.
- This marks the sixth consecutive season the Aztecs are in the title game (all six seasons Brian Dutcher has been head coach), the ninth time in the last 10 seasons and a league-high 15th time SDSU has played in the event (UNLY has the second most championship game appearances among current members with eight).
- This marks just the seventh time since joining the Mountain West Conference that the Aztecs have been the No. 1 seed (2006, 2012, 2014, 2016, 2020, 2021, 2023). The Aztecs are 16-4 in the event on the first line.
- San Diego State has won this event a record six times (2002, 2006, 2010, 2011, 2018 and 2021).
- San Diego State has won the event as the one seed (twice), two seed, four seed and five seed (twice).
- Amazingly, San Diego State has played for the tournament title in nine of the last 10 years and in 13 of the last 15 seasons (2009, 2010, 2011, 2012, 2014, 2015, 2016, 2018, 2019, 2020, 2021, 2022 & 2023)
- San Diego State has opened conference tournament play with a victory in each of its last 16 league tourney appearances. That is tied for
 the third longest active win streak nationally (see below).
- Overall, San Diego State is 41-17 in the Mountain West tournament for a winning percentage of 70.7 percent. The Aztecs' 41 tournament
 wins are the most by any team current or former in league history. This is particularly impressive because 10 of SDSU's 58 tournament
 games have been played on the road (8-2 at UNLV), while UNLV has played 42 of its 49 tournament games at home.
- San Diego State owns 44 victories in Thomas & Mack Center since the start of the 2008-09 campaign. That is the most victories by any
 school in any venue in which it has not played a home game in the past 15 seasons. What is particularly impressive is that 18 of those 44
 victories came as the road team playing at UNLY. Villanova is second with 37 victories at Madison Square Garden (see below).
- San Diego State won its 21st game at Fresno State on February 15, marking the sixth straight season the Aztecs have reached that
 milestone (every year under Brian Dutcher). The game was one of a league-best seven road wins in conference play for SDSU.
- San Diego State closed the regular season 7-1 in its last eight games and is now 9-1 in its last 10.
- San Diego State is playing its best basketball of the season. The Aztecs are 12-2 in their last 14 games with just a pair of Quad 1 road losses at NET No. 39 Nevada (66-75) and at NET No. 26 Boise State (60-66).
- San Diego State continues to boast an impressive NCAA metric profile. The Aztecs are 16th in the NET, 15th in KenPom, 27th in BPI, 30th
 in Sagarin Rating, and ninth in KPI and ninth T-Rank: all tops in the Mountain West.
- San Diego State owns a 102-22 record (82.3 percent) since the start of the 2019-20 campaign. That's the third best record in the nation, trailing Gonzaga's 118-12 (90.7 percent), Houston's 113-20 (85.0 percent) and ahead of Kansas' 110-24 (82.1 percent) and Baylor's 103-23 (81.7 percent) records.
- San Diego State owns the sixth-best record in the nation, since the start of the 2009-10 campaign, 358-115 (.757), and is 159-90 (.639) road and neutral site contests in that time frame which is the seventh best in the nation.

BEST OF THE MW

Below are the best records in Mountain West Tournament games, among current members of the conference.

Rk.	Team	W		Dat
KK.	leam	VV	L	Pct.
-1.	San Diego State	41	17	.707
2.	Utah State	16	7	.695
3.	UNLV	29	20	.592
4.	New Mexico	21	20	.512
5.	Boise State	9	- 11	.450
6.	Fresno State	8	10	.444
7.	Nevada	8	10	.444
8.	Colorado State	17	23	.425
	Wyoming	16	23	.410
10.	Air Force	6	24	.200
11.	San Jose State	1	9	.100

SECOND HOME

Below is a list of most victories by a team in a venue since the start of the 2008-09 campaign in which the team has not played a home game.

2. Villanova MSG 25-12 37	Rk.	Team	Venue	N-A	Wins
	1.	San Diego State	TMC	26-18	44
	2.	Villanova	MSG	25-12	37
3. Kansas TM 34-0 34	3.	Kansas	TM	34-0	34
4. Gonzaga OA 32-0 32	4.	Gonzaga	0A	32-0	32
5. New Mexico State OA 27-0 27	5.	New Mexico State	0A	27-0	27

N-A - indicates how many of the victories have been on a neutral and away. TMC - Thomas & Mack Center, TM - T-Mobile Center, TMSG - Madison Square Garden, OA - Orleans Arena.

WIN THE OPENER

Below is a look at the longest active conference tournament opening game win streaks. The Aztecs have won their first game of the league event each of the last 16 seasons.

Rk.	Team	Years	Streak
1.	Gonzaga	1998-23	26
2.	Akron	2005-23	18
3.	San Diego State	2008-23	16
	New Mexico State	2006-22	16

^{* -} Mountain West Game. + - MW Tournament (Thomas & Mack Center, Las Vegas Nev.)

[3] Utah State March 11, 2023	2022-23 Record:	iego State Azi 26-6 (H: 15-1; A: 8-2; N: 3-3) 15-3 MW umpions, 13 Postseason Berths in Last 15	NII, 2010-15 NCAA, 2016 NII, 2018, 2021 8 SDSU has won 56 of last 61 gms. when leadin	f the last 16 sea- NCAA, 2007-09 2022 NCAA). g at the half. a higher FG pct. since its founding in 1999, no men's basketball program has won more Mountain West championships (regular-season and tournament) than San Diego State's 15. since 2006, SDSU's 13 appearances in its conference championship game are tied for second most in Division I.
	0	Keshad Johnson Forward, 6-7, 225, Sr3L Oakland, Calif. (San Leandro HS) (KEY-shawd)	PPG RPG APG FG 3FG FT	Scored in double figures in 21 of his last 54 games, incl. 8 of the last 17 (did it 4 times in his first 52 gms.) 4.4 pts (50.0 FG%), 3.4 rebs in 8 MWT games (7-1) Shot .500+ FG pct. in 61 career games (52-9 record) SDSU is 21-3 when he scores 10+ Last 14 gms: 51-of-86 FG (59.3 percent) Has produced double doubles in 2 of the last 12 games Has played in 81 straight Aztec games (2nd most among active players).
ır Las Vega	2	Adam Seiko Guard, 6-3, 210 Sr4L Boston, Mass. (Sierra Canyon HS (Calif.))	PPG RPG APG FG 3FG FT	CH 7 3s vs. Utah State (1/25) matches prgm record for a bench player 37 career gms. w/multiple treys (31-6) 3.4 pts (35.3 F6%), 1.1 rebs in 13 MWT games 10 straight 3s from CSF (12-8-21) to UCSD (12-22-21) 78.5 pct. of career F6s are threes (150-of-191) 65 conf. wins, SDSU & MW record SDSU/MW record 114 career wins Competed for Ugandan NT in AfroBasket 2021 Know for "3 & D"
Aack Cente	3	Micah Parrish Forward, 6-6, 200, JrTR Detroit, Mich. (River Rouge HS/Oakland Univ.)	PPG RPG APG FG 3FG FT	2021-22 Horizon League All-Def. Team Hit game-winning 3 w/ 2.4 secs. to play vs. UC Irivne 7.5 pts, 5.5 rebs in 2 MWT games (2-0) Multiple steals in 37 games (97 total - 2.6/g) 5+ rebs 45 times, incl. 5 games in double digits 11-2 at SDSU w/ 2+ 3PFGM One t/o or less in 54-of-90 career games Shot .400+ from field in 54-of-88 games Went 5-of-5 FG (3-of-3 3PFG) at CSU, 7-of-7 FT at AFA.
vs. Thomas & Mack Center Las Vegas, Nev.	5	Lamont Butler Guard, 6-2, 195, Jr2L Moreno Valley, Calif. (Riverside Poly HS) Adm MJ-MW MW Def. Sean Work (cooches) Def. Poly HM.All-MW (media)	PPG RPG APG FG 3FG FT	2021-22 & 2022-23 MW All-Def. Team23 pts (CH), 8-15 FG, 5-11 3FG at Wyoming (1-7-23) 9.0 pts (41.5 FG%) in 8 MWT games (7-1) SDSU is 19-4 when he scores 10+ pts 1st Aztec in last 26 yrs w/ a perfect shooting night (6-of-6 FG & 3-of-3 3FG vs. Georgetown, 11-25-21) w/ those minimums 2nd Aztec w/ 6:1 a-to-t/o ratio & 4 stls in a game vs. CS Fullerton (11-7-22) since 1999-00 Hit GW 3-ptr at UNM (2-25)
	11	Demarshay Johnson Jr. Forward, 6-9, 225, R-FrHS Richmond, Calif. (Salesian College Prep)	PPG RPG APG FG 3FG FT	Set CHs in points (8), rebounds (3) assists & blocks (1) vs Occidental 3-star recruit out of HS & ranked the No. 27 center in the nation by 247Sports.com Was 101-12 in his HS career, including a 37-0 record in Tri-County Athletic League contests Was back-to-back (Fr. & So. yr) CIF North Coast Section Division III champion In first three HS yrs, Salesian HS finished ranked No. 16, No. 14 & No. 31 nationally, respectively.
YER NOTES	12	Darrion Trammell Guard, 5-10, 175, SrTR (DAIRY-on TRAH-mel) Marin City, Calif. (Saint Ignatius HS/Seattle U) HM All-MW (media)	PPG RPG APG FG 3FG FT	7.5 pts, 3.5 rebs. & 1.5 assts in 2 MWT games (2-0) MW Player of the Week (11/14) 2021-22 1st team NABC District 6, 1st team All-WAC, WAC All-Def. Team Ranked 5th most productive pick & roll scorer in the nation (6.9 ppg) according to Synergy Sports in 2021-22 In 85 career gms: 10+ point gms: 63; 20+ point gms: 25 3+ assists in 65 of 81 gms (46-19 record) SDSU assist leader in 18-of-30 appearances.
Ж	13	Jaedon LeDee Forward, 6-9, 240, SrTR Houston, Texas (The Kinkaid School/Ohio State/TCU)	PPG RPG APG FG 3FG FT	Eight 10+pts games at SDSU (32 gms)/8 in 79 games at OSU & TCU Hit .500+ FG in 49 career games 23 pts (career high), 8-16 FG, 7-11 FT, 6 rebs vs. BYU (11/11) One turnover or less in 93-of-111 career games In his first start as an Aztec, vs. UC San Diego, grabbed a career-high 12 rebounds First double double as an Aztec; at Utah State (14 points, 10 rebounds) on Feb. 8 15-2 at SDSU when he grabs 5+ rebs
4	20	Matt Bradley Guard, 6-4, 220, Sr1L (coaches & media) San Bernardino, Calif. (Wasatch Academy/Cal)	PPG RPG APG FG 3FG FT	1st-team All-MW Jerry West Award Watch List 10.0 pts (34.7 F6% & 46.7 3F6%) 5.2 rebs, 2.0 assists in 5 MWT games (4-1) A trey in 44 of last 54 gms (100 total) Multiple treys in 24 of last 47 gms (72 total) 4+ rebs in 99 career games (5.7/gm) Multiple assists in 83 career gms (265 total) 145 career gms: 10+ points: 120 times; 20+ points: 38 times No. 10 NCAA active scorer w/2,242 pts.
	21	Miles Byrd Guard, 6-7, 175, FrHS Stockton, Calif. (Lincoln HS)	PPG RPG APG FG 3FG FT 2022-23 4.3 0.5 1.5 7/13 2/7 1/2 MW - - - - - - - Career Highs: PIs: 8, vs. Occidental (12-2-22) Rebs: 1, 2x, last vs. UC San Diego (12-20-22) Asts: 6, vs. Occidental (12-2-22)	Set CHs in pts (8) & assts (6) vs Occidental 6 assts equals 2nd most for Frosh in the Dutcher/Fisher era (Chase Tapley 9 on 12/31/09) 53.8 FG% this year 4-star prospect rated No. 89 nationally, No. 20 shooting guard & No. 10 overall in Calif 5r. yr. avg 17.2 pts, 5.2 rebs, 3.3 assists, 2.8 steals and 1.2 blocks 1st tm All-Nor Cal, first-team all-state CalHiSports, SacHiSports PoY & Tri-City AL MVP & PoY.
STA	25	Elijah Saunders Forward, 6-8, 240, FrHS (ee-LIE-zha SAWN-ders) Phoenix, Ariz. (Sunnyslope HS)	PPG RPG APG FG 3FG FT	Set career highs in rebs (8) assts (3) vs Occidental & pts (6) vs. Kennesaw St 4-star prospect, 1,000-pt scorer & McDonald's All-American nominee As a Jr. & Sr., earned back-to-back Conference 6A Player of the Year, 6A Southwest Section Player of the Year, and Arizona Republic All-Arizona Team honors In his final 2 seasons, was 46-4 and 14-0 in Conference 6A play & won a state championship.
9	31	Nathan Mensah Forward, 6-10, 230, Sr4L Labadi, Accra, Ghana (Findlay Prep (Nev.)) Mef. Poy 3rd m.Al-MW MW Def. Fem (coaches) HM.Al-MW (media)	PPG RPG APG FG 3FG FT 2022-23 6.4 5.8 0.6 .547 1/2 .684 MW 6.3 5.7 0.7 .526 0/1 .711 Career Highs: Pts: 19, vs. UC San Diego (12-22-21) Rebs: 15, at Arizona State (12-10-20) Asts: 4, vs. San Jose State (3-12-19)	2021-22 & 2022-23 MW Def. Poy No. 2 on SDSU career blocks list (220) Had a 4-block, 5-steal gm. vs. UNM (1-31-22), the 1st Aztec to do that in the Dutcher/Fisher era 17 pts, 4-of-4 FG, 9-12 FT, 6 rebs, 2 blocks vs. Boise State (2/3) When he shoots at least 40.0 pct., SDSU is 78-22 4.5 pts (42.2 FG%), 5.9 rebs, 1.0 assists, 1.8 blocks in 10 MWT games (8-2) Dbl. Dbl vs. UNLY (11pts/11rebs)
AN DIEGO STATE PI	33	Aguek Arop Forward, 6-7, 225, Sr4L (ah-GW-ook ah-ROPE) Omaha, Neb. (Omaha South HS)	PPG RPG APG FG 3FG FT	3.4 pts (48.7 FG%) & 2.3 rebs in 12 MWT games (9-3) 6-of-7 FGs at UNLY & season-best 12 pts 130-of-258 rebs since 2019-20 are on off. glass Multiple offensive rebounds in 25 of the last 64 games he has played Avg. 4.2 off. rebounds per 40 mins. last season When he grabs at least 2 off. boards, SDSU is 36-9 Has a 7-foot wingspan Good mid-range game Does all the little things to win games.
SAN	HC	Brian Dutcher 6th year Head Coad 24th season at SDSU / 34th seas		His teams are 121-9 when owning a higher FG pct. His teams are 92-10 when the opponent shoots 40 pct. or less from the floor.

	EDULE/RESULTS		
<u>Date</u>	Opponent (Television/Strea		Note
N.1	SAN DIEGO CHRISTIAN (exhibition)	W, 102-52	» The Aztecs are 10-0 vs. San Diego Christian; SDSU has outscored SDCC 864-to-500 in the series, an average of 86.4-to-50.0 points per game.
<u>N.7</u>	CAL STATE FULLERTON (YurView)	W, 80-57	» San Diego State is 23-10 all-time against the Titans including wins in each of the last four; On its home floor SDSU is 14-4 against the Titans.
<u>N.11</u>	BRIGHAM YOUNG (YurView)	W, 82-75	» The Aztecs improve to 8-9 against the Cougars in Viejas Arena & have wins in five of the last seven games against Brigham Young.
<u>N.15</u>	at Stanford (Pac-12 Network)	W, 74-62	» In its first game agaisnt Stanford since the 1997-98 season, SDSU (1-4) wins its first game in the series.
N.21	^vs. Ohio State (ESPN2)	W, 88-77	» San Diego State is 3-1 vs. the Buckeyes, including back-to-back wins in the quarterfinal round of the Maui Jim Maui Invitational.
<u>N.22</u>	^vs. Arizona (ESPN)	L, 70-87	» Arizona has won 25-of-32 all-time, including the last two matchups, both in the Maui Invitational.
N.23	^vs. Arkansas (ESPN)	ot-L, 74-78	» The Aztecs are 0-3 vs. Arkansas and the last matchup prior to this year's Maui Invitational coming on 12/3/85.
N.29	UC IRVINE (YurView)	W, 72-69	» SDSU has won 12 of the 19 games in the series, including the last four straight, the longest win streak in the series.
D.2	OCCIDENTAL (YurView)	W, 95-57	» Overall SDSU is 26-8 in a series which began in 1927, incl. wins in the last 11 straight.
D.5	TROY (YurView)	W, 60-55	» SDSU ties series w/ victory (1-1); 6 FGs allowed in the 2nd half are the 3rd fewest in a half since the start of 1999-00 (5 FG - 11 times, 3 FG - 2 times).
D.10	#vs. Saint Mary's (ESPN+)	L, 61-68	» The Aztecs & Gaels are 7-7 all-time & SDSU is 2-3 on a neutral court
D.12	KENNESAW STATE (YurView)	W, 88-54	» SDSU is 1-0 in the all-times series and its 34-point margin of victory is the worst the Owls have suffered since a 35-point loss to No. 9 Creighton (12/4/20)
D.20	UC SAN DIEGO (FS1)	W, 62-46	» Aztecs are 13-0 vs. UC San Diego. SDSU has handed the Tritons to its two lowest scoring games (40 & 46 pts) since 11/21/04.
D.28	*AIR FORCE (FS1)	W, 71-55	» SDSU is 35-6 vs. Air Force in games played in San Diego; Aztecs are 16-0 in Viejas against the Falcons since the 2005 season.
D.31	*at UNLV (CBS)	W, 76-67	» Aztecs 20-2 in last 22 vs. UNLV (any location); SDSU 13-1 in its last 14 games vs. UNLV at Thomas & Mack Center.
<u>J.7</u>	*at Wyoming (CBS)	W, 80-75	» SDSU is 11-1 in last 12 games vs. Cowboys regardless of location; The Aztecs were the only visitor to win in the Arena-Auditorium last year.
J.10	*NEVADA (CBSSN)	W, 75-64	» SDSU is 11-0 vs. Nevada at home in the MW era and is 13-1 all-time at home vs. the Wolf Pack.
<u>J.14</u>	*NEW MEXICO (CBSSN)	L, 67-76	» The Aztecs 16-game home win streak snapped on Jan. 1, SDSU is 7-2 in last nine vs. UNM at home.
<u>J.18</u>	*at Colorado State (FS1)	ot-W, 82-76	» SDSU is 12-5 in its last 17 at CSU. Two of the last four times CSU lost by double digits in Moby Arena, it has been at the hands of the Aztecs.
<u>J.21</u>	*at Air Force (CBSSN)	W, 70-60	» The Aztecs are 24-17 all-time in games played at USAFA; Aztecs are 7-2 in last nine visits to the Academy, including wins in its last four in a row.
J.25	*UTAH STATE (CBSSN)	W, 85-75	» SDSU is 9-0 vs. Utah State at home since Aggies joined the league in '13-14 & eight of those nine wins are by double digits.
J.28	*SAN JOSE STATE (FS1)	W, 72-51	» The Aztecs are 32-8 all-time vs. SJSU at home and 14-1 in their last 15, including 10 in a row.
J.31	*at Nevada (cBSSN)	L, 66-75	» SDSU 9-game win streak, regardless of location, snapped; The Aztecs are 6-5 in games played at Lawlor Events Center.
F.3	*BOISE STATE (FS1)	W, 72-52	» San Diego State is 10-3 all-time at home against the Broncos; 20-point loss is the second worst MW loss for BSU since joined the league in 2011-12.
F.8	*at Utah State (CBSSN)	W, 63-61	» SDSU is 5-4 at USU in the MW era & snapped a three goame losing steak in Logan, its longest losing streak on the Aggies home floor.
E11	*UNLV (FOX)	W, 82-71	» SDSU had gone 342 days without a loss & had a 26-game win streak snapped the last time UNLV was in Viejas (2-22-20). SDSU is 8-1 in the last 9 in VA.
F.15	*at Fresno State (CBSSN)	W, 45-43	» Dating back to 1941, SDSU is 26-33 in Fresno, but in the 14 games since the Save Mart Center opened the Aztecs are 10-4.
F.21	*COLORADO STATE (CBSSN)	W, 77-58	» SDSU has won 10 of the last 12 meetings regardless of location; 20-4 vs. Colorado State all-time in Viejas Arena.
F.25	*at New Mexico (CBSSN)	W, 73-71	» San Diego State is 7-3 in the 10 regular-season games between the teams when the Aztecs have been nationally ranked, all since the 2010-11 season
F.28	*at Boise State (CBSSN)	L, 60-66	» SDSU is 4-7 all-time in Boise and have only come away with a win at ExtraMile Arena once in its last six visits.
M.4	*WYOMING (CBSSN)	W, 67-50	» San Diego State closed the regular season against Wyoming for the first time in the MW era & is 31-11 vs. the Cowboys in San Diego.
	ain West Championship (Thoma	s & Mack Cente	
M.9	[8] Colorado State (QF) (CBSSN)	W, 64-61	» San Deigo State has won 16 straight conference tournament opener which is the fourth longest streak in the nation.
<u>M.10</u>	[5] San Jose State (SF) (CBSSN)	W, 64-49	» SDSU is 41-17 all-time at the MW Championship, representing the best overall record in the event in league history.
M.11	[3] Utah State (CH) (CBS)	3 p.m. PT	» San Diego State has won a Mountain West-high 15 conference crowns (nine regular season, six tournament).
		•	» San Diego State is in search of its 7th MW tournament championship having won tourney titles in 2002, 2006, 2010, 2011, 2018, and 2021.

^{^-} Maui Jim Maui Invitational, Lahaina Civic Center, Lahaina, Maui; #- Jerry Colangelo Classic, Footprint Center, Phoenix, Ariz.; *- Mountain West game. All times local to the site. Games and times are subject to change.

SDSU head coach Brian Dutcher is in his sixth season as San Diego State's head coach and his 24th season on the Aztec sidelines. In his
five-plus seasons as head coach, he has led the Aztecs to five conference titles, a 145-46 (75.9 percent) overall record and has already been
named the national coach of the year and twice named Mountain West Conference Coach of the Year. Among first time head coaches who
started in the 2017-18 season, Dutcher's 145 wins are the most in the nation.

THE AWARDS

- Senior guard Matt Bradley earned first-team all-conference honors in voting by the league's coaches and media that regularly cover the
 Mountain West. Bradley is averaging 13.0 points, 3.9 rebounds and 2.2 assists per game for the season and led the Azlecs in the regular
 season in points (390), points per game (13.0), field goal (138), field goal attempts (335), and 3-point field goal attempts (129). He was
 second in 3-point field goals (48), free throws (66) and free throw attempts (83), as well as third in assists (66) and fourth in steals (22).
- Senior forward Nathan Mensah earned his second straight Mountain West Conference Defensive Player of the Year honors from the
 coaches. In addition, he was named an all-defensive team member in both the coaches and media polls and was a third-team and honorable
 mention all-league designee from the coaches and media, respectively. Mensah finished the regular season the No. 2 shot blocker, No. 6 shot
 blocker and No. 10 rebounder in the league. He has 217 blocks in his career, second in program history and is the No. 10-ranked active shot
 blocker in Division I.
- Junior guard Lamont Butler earned inclusion on the All-Defensive Team and was a third-team all-league honors as voted on by the
 conference's coaches. He ranks fourth, 11th and 12th in the league in steals, averaging 1.63 per game, assists-to-turnover ratio at 1.61:1,
 and 3.27 assists, respectively.
- Senior guard Darrion Trammell and senior forward Aguek Arop, garnered honorable mention all-league honors from the media. Trammell, in his first season as an Aztec, paced the team in assists (63) in conference games, was second in steals (19), and tied for third on the team in scoring (7.8 ppg). In Mountain West Conference games, he ranked No. 4 in assist-to-turnover ratio and No. 10 in assists. Arop was the team's top field goal percentage shooter in Mountain West games (.605), No. 2 in blocks (13), and shot 80.0 percent from the line. What

MEDIA RELATIONS

MEDIA RELATIONS OFFICE

Fowler Athletics Center 5302 55th Street, Suite 3014 San Diego, CA 92182 Office: 619.594.5547 Fax: 619.582.6541

RICHARD STERN

Assistant Athletic Director - Media Relations

Coaching Staff & Student-Athlete Interviews E-Mail: rstern@sdsu.edu Office: 619.594.5548 Cell: 408.318.8111

JENNA MEYER

Media Relations Coordinator

E-Mail: jameyer@sdsu.edu Office: 619.594.5547

SERIES VS. UTAH STATE

Series: San Diego State leads, 17-9						
Home (Viejas Arena)						
Away (Dee Glen Smith Spectrum)5-5 (5-4)						
			Mack)			
SDSII no	Ton	25 To	am7-1 (H: 2-0		N· 2-11	
vs Ton	75 II	CII Ten	ı m	, n. o o	, w. 2 1, 0.0	
			San Diego S			
			8-6 (H: 5-0			
Date			Location	, , , , , , _ 1	Score	
D.17.62			Logan	L	57-101	
D.6.97			N-Salt Lake City (DC)	L	61-64	
N.24.98			San Diego (CA)	L	60-63	
J.25.14	7		*Logan	ot-W	74-69	
F.18.14	6		*San Diego (VA)	W	60-45	
M.13.14	8		^N-Las Vegas (QF) (d)	W	73-39	
J.31.15			*San Diego (VA)	W	62-42	
J.2.16			*Logan	W	70-67	
J.23.16			*San Diego (VA) (d)	W	70-55	
M.10.16			^N-Las Vegas (QF) (d)	W	71-65	
J.14.17			*San Diego (VA)	W	74-55	
F.15.17			*Logan	W	66-62	
D.30.17			*San Diego (VA)	W	79-59	
F.9.19			*San Diego (VA)	W	68-63	
F.26.19			*Logan	L	54-70	
M.16.19			^N-Las Vegas (CH) (d)	L	57-64	
J.4.20		13	*Logan	W	77-68	
F.1.20		4	*San Diego (VA)	W	80-68	
M.7.20	5		^N-Las Vegas (CH) (d)	L	56-59	
J.14.21			*Logan	L	45-57	
J.16.21			*Logan (d)	L	59-64	
M.19.21	19		^N-Las Vegas (CH) (d)	W	68-57	
J.26.22			*Logan	L	57-75	
<u>F.15.22</u>			*San Diego (VA)	W	<u>75-56</u>	
J.25.23			*San Diego (VA)	W	85-75	
F.8.23	25		*Logan	W	63-61	

d - day; N - neutral site; DC - Delta Center (Salt Lake City, Utah.); CA - Cox Arena; VA - Viejas Arena; QF - Quarterfinal; CH - Championship; * - conference game; ^ - conference tournament; 1R - First Round; 0:00 — Time remaining when winning shot was made in the final 10 seconds; The number under the team's initials is its AP ranking at game time.

BEST ROAD & NEUTRAL RECORDS

Below is a look at the best road and neutral records in the nation since the start of the 2009-10 campaign. (through the games of March 10)

Rk.	Team	W	L	Pct.
1.	Gonzaga	215	54	.799
2.	Kansas	192	77	.714
_3.	Duke	185	81	.695
4.	Villanova	184	92	.667
_5.	Wichita State	158	83	.656
6.	Kentucky	166	91	.646
7.	San Diego State	159	90	.639
_8.	Virginia	148	85	.635
9.	Saint Mary's	141	81	.635
10.	Arizona	155	90	.633

doesn't show up for Arop in any box score or stat sheet is all the little things he does that help the Aztecs win game...diving on the floor for loose balls, keeping plays alive on the glass, and being one of the team's most physical defenders.

HOW WE WIN

- Once again this season, San Diego State is trending as one of the nation's best in defense. At the end of the regular season, according to KenPom, the Aztecs are 15th in 3-point percentage defense (29.8) and 34th in scoring defense (64.4), No. 53 in steals percentage (11.1), and 11th in adjusted defensive efficiency (94.0).
- San Diego State is 73-4 since March 15, 2019 when it scores at least 60 but less than 70 points.
- San Diego State has won 40 consecutive games when shooting 50 percent or better from the field.
- San Diego State is 75-4 the last 79 times it has outrebounded its opponent.
- San Diego State has won 18 straight games when it attempts more free throws than its opponent.
- San Diego State is 10-2 this season and 31-6 in his career when Adam Seiko hits multiple 3-pointers in a game.
- San Diego State is 21-3 in Keshad Johnson's career when he scores 10 or more points.
- San Diego State is 16-2 in Nathan Mensah's career when he reaches double figures in rebounds.

SAN DIEGO STATE'S RESUME

Below is a look at some highlights from San Diego State's NCAA tournament resume (through the games of March 10).

- The Aztecs have impressive metrics, including 16th in the NET (tops in the MWC), 15th in KenPom (tops in the MWC), ninth in T-Rank (tops
 in the MWC) and 30th in Sagarin Rating (tops in the MWC).
- San Diego State has played the 11th toughest schedule in the nation based on its opponent's NET ranking.
- San Diego State has a 10-6 record in Quad 1 and Quad 2 games this year.
- San Diego State has quality wins, including a 20-point win over No. 26 Boise State (72-52), a 9-point win over No. 39 Nevada (74-65), a 10-point home win over No. 18 Utah State (85-75) and a 63-61 win at Utah State, a two-point win at No. 52 New Mexico (73-71), an 11-point neutral court win over No. 56 Ohio State (88-77), a pair of wins over No. 91 UNLV 9-points (76-67 in Las Vegas and an 11-point (82-71) in San Diego, and a 7-point win over No. 85 Brigham Young (82-75).
- San Diego State has played the fewest number of regular-season Quad 4 games, two, in the nation. Only one program, other than San Diego State, has played less than three Quad 4 games No. 20 Arkansas.
- The Aztecs are 4-5 in Q1 games, but it is worth noting that only two of those nine games were played at home.
- San Diego State has lost only two true road games (NET No. 26 Boise State & No. 39 Nevada) and one home loss (No. 52 New Mexico).
- San Diego State has suffered three losses on a neutral floor (vs. NET No. 10 Saint Mary's, NET No. 11 Arizona & NET No. 20 Arkansas).

LAST TIME OUT

Postgame notes from San Diego State's 64-49 victory over San Jose State in the semifinal round Friday.

- San Diego State wins its 44th game at Thomas & Mack Center since the start of the 2008-09 campaign. That is the most victories by any
 team in the nation in any venue in which it has not played a home game (Villanova is second with 37 wins at Madison Square Garden and
 lost to Creighton in the Big East guarterfinals last night).
- San Diego State improves to 41-17 in the Mountain West tournament for a winning percentage of 70.7 percent. The 41 wins are the most
 by any team current or former in league history (second currently is tournament host UNLV with 29).
- San Diego State advances to the championship game of the Mountain West tournament for the sixth consecutive year and the record 15th time in league history (UNLV is second with eight appearances).
- San Diego State is 15-4 all-time in the semifinal round of this tournament. That is the most wins in this round of the event.
- San Diego State's 33 conference tournament wins since the 2008-09 season are the most in the country over that span (Gonzaga is second at 32).
- San Diego State improves to 16-4 as the No. 1 seed in the Mountain West tournament and 4-0 as the No. 1 seed against the No. 5 seed.
- San Diego State improves to 9-0 all-time against the No. 5 seed in the Mountain West tournament.
- San Diego State defeats San Jose State for the 11th straight game and improves to 17-1 against the Spartans since they joined the Mountain West in the 2013-14 season.
- Out of San Diego State's 17 wins against San Jose State since it joined the MW (2013-14), the Aztecs have 16 victories of at least 10 points.
- Brian Dutcher's Aztec teams are 11-0 all-time vs. San Jose State.
- San Diego State held San Jose State to its fewest points in a Mountain West tournament game (fewest was 52 vs. Boise State on March 12, 2014).
- San Diego State has won nine of its last 10 games (9-1).
- SDSU improves to 145-46 (.759) under Brian Dutcher.
- The Aztecs led by 13 points at the half, their largest halftime lead in a Mountain West tournament game since leading Nevada by 30 (55-25) on March 9, 2018 in the semifinals (SDSU won, 90-73).
- San Diego State leads the all-time series with San Jose State, 46-35.
- The Aztecs have won 11 consecutive games against the Spartans.
- SDSU is 17-1 against SJSU since it joined the Mountain West in the 2013-14 season.
- Out of San Diego State's 17 wins against San Jose State since it joined the MW (2013-14), the Aztecs have 16 victories of at least 10 points and 10 by 20 or more.
- Brian Dutcher's Aztec teams are 11-0 all-time vs. San Jose State.
- The Aztecs improve to 2-1 against San Jose State in neutral games and 1-0 at Thomas & Mack Center.
- San Diego State improves to 8-1 this season against teams from the state of California.
- SDSU wins its ninth straight game when scoring first, and is now 19-2 on the season and 101-22 under Brian Dutcher when scoring first.
- San Diego State improves to 21-3 this season, 125-16 in the Brian Dutcher era and 188-24 in its last 212 games when it leads at the half.
- The Aztecs hold San Jose State to just 20 points in the first half, its fewest in a first half since scoring 14 at San Diego State on Jan. 28 in the line meeting between the two schools this season (SDSU won, 72-51).
- The Aztecs move to 22-2 this season and 132-10 in the Brian Dutcher era when leading with five minutes to play.
- San Diego State wins its 18th straight game when attempting more free-throws than its opponent and improves to 20-1 on the season (and 95-8 under Brian Dutcher).
- The Aztecs improve to 17-3 on the season when committing fewer turnovers than their opponent and 99-19 under Brian Dutcher.
- SDSU won its 17th consecutive game when shooting better than its opponent, 39th in its last 41 (39-2), 123rd in its last 131 (123-8) and 283rd in its last 301 (283-18).
- San Diego State improves to 43-2 under Brian Dutcher (7-0 this season) when holding its opponent to under 35 percent shooting from

the floor.

The Aztecs improve to 4-0 on the season and 18-5 under Brian Dutcher when playing on a Friday.

Player Notes

Darrion Trammell - 15 points, 2-for-3 3PFG, 2 rebounds, 1 assist, 1 steal, +22 plus/minus rating

After not scoring in 20 minutes against Colorado State in yesterday's quarterfinal game, he had five points in the first 2:15 of the game and 15 total... Scored in double figures for the 14th time this season (SDSU is 11-3) and 63rd time of his career... Led the team in scoring (tied) for the fifth time this season (SDSU is 4-1)... Had multiple three-pointers for the ninth time this season (SDSU is 9-0)... Recorded a game-high +22 plus/minus rating in 28 minutes after logging a -1 yesterday in 20 minutes.

Keshad Johnson - 15 points, 6-for-7 FG, 4 rebounds, 2 blocked shots, 1 assist

Scored in double figures for the 12th time this season (SDSU is 9-3) and 24th time of his career (21-3)... Was one point off tying a career high... Led the team in scoring (tied) for the third time this season (SDSU is 3-0) and fourth time of his career (4-0)... In two games against San Jose State this year, he is averaging 15.5 points, 6.0 rebounds and 1.5 blocked shots per game.

Micah Parrish – 9 points, 7 rebounds

Had a three-pointer for the ninth straight game... Set a season high with seven rebounds.

SERIES HISTORY VS. UTAH STATE

- This is the 27th meeting between the schools, with San Diego State winning 17 of the last 23 and overall holding a 17-9 advantage in the all-time series.
- San Diego State owns a comfortable 9-1 lead in games played in Viejas Arena but in the last six in Logan, SDSU is 2-4 in its last six
 meetings on the Aggies home floor. On a neutral floor, SDSU and Utah State are tied 3-3, with the Aztecs, having broken through in the
 2021 Mountain West Championship game after losing the previous two to the Aggies (2019 & 2020 MW title game).
- SDSU has won the regular-season series (home-and-home) five times, it has been tied twice, and the Aggies have won once, in the eight seasons in which both teams have been members of the Mountain West. The Aztecs swept the regular season home-and-home series, 85-75 on January 25 at Steve Fisher Court and 63-61 in Logan on February 8.
- In 2020-21, San Diego State suffered its only season series loss to the Aggies.
- The series began in 1962 with Utah State winning the first meeting 101-57, and went on to win the next two matchups. Beginning with the fourth game of the series, in 2014, the Aztecs won 11 straight. During that 11-game span, San Diego State had an average winning margin of 13.2 points. The streak included a 73-39 victory in the quarterfinal game of the 2014 Mountain West Tournament. The 34-point win is SDSU's largest margin of victory in 54 MW tourney games. The Aggies had won three straight meetings prior to SDSU's 2021 Mountain West Tournament championship game and last season each team held serve on its home floor.
- All-time series meetings against Utah State can be found in the column on page four.
- Career stats of current San Diego State student-athletes against the Aggies are located below.

Player	Kecord	GPG	<u>.</u>	MinAvg.	FG-A	Pct.	3FG-A	Pct.	FI-A	Pct.	OK	DK	IK	KPG	Ast.	10	BIK.	Stl.	Pts.	<u>PPG</u>
Matt Bradley	3-1	4	4	113-28.3	25-48	.521	6-12	.500	7-10	.700	1	15	16	4.0	15	4	1	7	63	15.8
Jaedon LeDee	2-0	2	0	38-19.0	9-13	.692	0-1	.000	505	1.000	5	8	13	6.5	3	0	0	0	23	11.5
Micah Parrish	2-0	2	0	42-21.0	7-16	.438	4-8	.500	3-4	.750	4	4	8	4.0	- 1	1	0	2	21	10.5
Nathan Mensal	h 5-5	10 1	0	232-23.2	28-56	.500	0-0	.000	12-23	.522	25	41	66	6.6	7	12	15	9	68	6.8
Keshad Johnso	n 4-3	7	4	130-18.6	15-30	.500	0-6	.000	14-19	.737	11	17	28	4.0	3	3	3	0	44	6.3
Darrion Tramm	nell 2-0	2	0	39-19.5	4-12	.333	2-5	.400	2-3	.667	0	4	4	2.0	5	1	0	1	12	6.0
Lamont Butler	4-3	7	4	155-22.1	14-43	.326	2-10	.200	3-5	.600	2	8	10	1.4	20	18	1	13	33	4.7
Adam Seiko	7-6	13	2	224-17.2	18-41	.429	16-36	.444	7-8	.875	3	11	14	1.1	8	5	0	5	59	4.5
Aguek Arop	5-6	11	1	182-16.5	15-29	.517	0-3	.000	5-10	.500	14	16	30	2.7	9	7	6	5	35	3.2

WHAT HAPPENS IN LAS VEGAS...IS USUALLY GOOD FOR SAN DIEGO STATE

- Since the start of the 2008-09 campaign, San Diego State has 44 victories at Thomas & Mack Center. That is the most victories by any
 school in the nation in any venue in which they have not played a home game during that span. In second place is Villanova in Madison
 Square Garden with 37 victories.
- San Diego State is 13-1 in its last 14 games at UNLV (games played at Thomas & Mack Center).

ROAD (AND NEUTRAL) WARRIORS

With San Diego State playing its 17 road/neutral contest of the season in its championship game of the Mountain West Championship, here are some road and neutral site facts about SDSU:

- Since the start of the 2009-10 season, San Diego State is 101-59 (.631) record in road games is the fifth best in the nation.
- Since the start of the 2009-10 season, San Diego State is 159-90 (.639) record in road/neutral games is the eighth best in the nation.
- Since the start of the 2009-10 season, San Diego State is 73-45 (.617) in road games against the Mountain West, which leads the
 conference.

KEYS TO VICTORY

- San Diego State is 21-3 this season when leading at the half. (SDSU is 188-24 (.886) in the last 212)
- San Diego State is 22-2 this season when leading with five minutes to play. (SDSU is 385-15 (.963) in the last 400)
- San Diego State 18-2 this season when scoring first. (SDSU is 218-56 (.796) in the last 274)
- San Diego State is 21-2 this season when it outrebounds its opponent. (SDSU is 247-38 (.867) in the last 285)
- San Diego State is 20-1 this season when it attempts more free throws than its opponent. (SDSU is 233-33 (.876) in the last 266)
- San Diego State is 20-1 this season when it shoots a higher field goal percentage. (SDSU is 283-18 (.940) in the last 301)
- San Diego State is 13-1 this season when its opponent shoots 40% or lower. (SDSU is 301-39 (.885) in the last 340)
- San Diego State is 11-0 this season when it holds its opponent to under 60 points. (SDSU is 87-7 (.926) in the last 94)
- San Diego State is 18-3 this season when it commits fewer turnovers than its opponent. (SDSU is 145-26 (.848) in the last 171)

AZTECS VS. MOUNTAIN WEST

vs. CURRENT MEMBERSHIP

Record: 428-312 (H: 248-91, A: 142-200, N: 38-21) **Streak:** W3 (last: M.10.23 vs. San Jose State)

	Overall	Home	Away	Neu.	Strk
	W-L	W-L	W-L	W-L	
Air Force	64-24	35-6	24-17	5-1	W8
Boise State	18-11	10-3	4-7	4-1	<u>L1</u>
Colorado State	51-43	30-14	15-27	6-2	W4
Fresno State	70-56	41-20	26-33	3-3	W8
Nevada	25-7	13-1	7-6	5-0	L1
New Mexico	44-49	28-14	13-30	3-5	W1
San Jose State	47-35	32-8	13-26	2-1	W11
UNLV	42-37	19-13	22-22	1-2	W5
Utah State	17-9	9-1	5-5	3-3	W3
Wyoming	50-41	31-11	13-27	6-3	W10
TOTAL	428-312	248-91	142-200	38-21	

2022-23 MW STANDINGS (through March 10)

				,						
	Co	nferen	ice	0\	Overall					
	W	L	Pct.	W	L	Pct				
San Diego St. (20/20)	15	3	.833	26	6	.813				
Utah State (rv/rv)	13	5	.722	26	7	.788				
Boise State (rv/rv)	13	5	.722	24	9	.727				
Nevada	12	6	.667	22	10	.688				
New Mexico	8	10	.444	22	11	.667				
San Jose State	10	8	.556	20	13	.606				
UNLV	7	-11	.389	19	13	.594				
Colorado State	6	12	.333	15	18	.455				
Fresno State	6	12	.333	11	20	.355				
Air Force	5	13	.278	14	18	.438				
Wyoming	4	14	.222	9	22	.209				
, ,										

2022-23 MW PREDICTED ORDER OF FINISH

Place	Team	Points (1st place votes)
1.	San Diego State	216 (16)
2.	Wyoming	204 (4)
3.	Boise State	166
4.	Colorado State	156
5.	New Mexico	136
6.	UNLV	110
7.	Fresno State	101
8.	Utah State	96
9.	Nevada	73
10.	San Jose State	35
11	Air Force	27

2022-23 SAN DIEGO STATE ALPHABETICAL ROSTER											
Most R	Most Recent Division I Season										
No.	Name	Pos.	Ht.	Wt.	Yr.	Exp.	PPG	RPG	APG	Hometown (High School/Previous School)	
14	Cade Alger	F	6-9	195	Jr.	SQ	0.6	0.3	0.0	Oakdale, Calif. (Ripon Christian High/Seattle U)	
33	Aguek Arop	F	6-7	225	*Sr.	4L	3.5	3.3	0.5	Omaha, Neb. (Omaha South High)	
4	Jared Barnett	G	6-1	155	Sr.	<u>1L</u>	0.5	0.3	0.1	Los Angeles, Calif. (Westchester High)	
20	Matt Bradley	G	6-4	220	*Sr.	<u>1L</u>	16.9	5.4	2.6	San Bernardino, Calif. (Wasatch Academy (Utah)/California)	
42	Triston Broughton	G	6-4	190	Jr.	SQ	0.0	0.3	0.3	Ladera Ranch, Calif. (Tesoro High)	
24	Tyler Broughton	G	6-4	190	Jr.	SQ	0.0	0.8	0.2	Ladera Ranch, Calif. (Tesoro High)	
5	Lamont Butler	G	6-2	195	Jr.	2L	7.3	2.1	2.1	Moreno Valley, Calif. (Riverside Poly High)	
21	Miles Byrd	G	6-7	175	Fr.	HS				Stockton, Calif. (Lincoln High)	
11	Demarshay Johnson	Jr. F	6-10	235	R-Fr.	HS				Oakland, Calif. (Salesian College Prep)	
0	Keshad Johnson	F	6-7	225	Sr.	3L	7.2	4.5	1.0	Oakland, Calif. (San Leandro High)	
10	Cam Lawin	G	6-3	175	Fr.	HS				Chicago, Ill. (Orr Academy)	
13	Jaedon LeDee^	F	6-9	240	Sr.	TR	5.8	3.9	0.3	Houston, Texas (The Kincaid School/Ohio State/TCU)	
31	Nathan Mensah	F	6-10	230	*Sr.	4L	7.0	6.9	0.6	Labadi, Accra, Ghana (Findlay Prep (Nev.))	
3	Micah Parrish^	G/F	6-6	200	Jr.	TR	12.1	6.0	1.4	Detroit, Mich. (River Rouge High/Oakland University)	
25	Elijah Saunders	F	6-8	240	Fr.	HS				Phoenix, Ariz. (Sunnyslope High)	
2	Adam Seiko	G	6-3	210	*Sr.	4L	5.3	2.0	0.9	Boston, Mass. (Sierra Canyon High (Calif.))	
12	Darrion Trammell	^ G	5-10	175	Sr.	TR	17.4	3.8	5.1	Marin City, Calif. (St. Ignatius High/City College of San Francisco/Seattle	

^{^ -} Stats from the final full season at his previous Division I institution. * - utilizing the extra year of eligibility offered by the NCAA due to COVID-19. + - Will sit out the 2021-22 season due to NCAA transfer rules

2021	2021-22 SAN DIEGO STATE NUMERICAL ROSTER										
Most R	ecent Division I Se	ason									
No.	Name	Pos.	Ht.	Wt.	Yr.	Exp.	PPG	RPG	APG	Hometown (High School/Previous School)	
0	Keshad Johnson	F	6-7	225	Sr.	3L	7.2	4.5	1.0	Oakland, Calif. (San Leandro High)	
2	Adam Seiko	G	6-3	210	*Sr.	4L	5.3	2.0	0.9	Boston, Mass. (Sierra Canyon High (Calif.))	
3	Micah Parrish	G/F	6-6	200	Jr.	TR	12.1	6.0	1.4	Detroit, Mich. (River Rouge High/Oakland University)	
4	Jared Barnett	G	6-1	155	Sr.	1L	0.5	0.3	0.1	Los Angeles, Calif. (Westchester High)	
5	Lamont Butler	G	6-2	195	Jr.	2L	7.3	2.1	2.1	Moreno Valley, Calif. (Riverside Poly High)	
10	Cam Lawin	G	6-3	175	Fr.	HS				Chicago, Ill. (Orr Academy)	
11	Demarshay Johnson	Jr. F	6-10	235	R-Fr.	HS				Oakland, Calif. (Salesian College Prep)	
12	Darrion Trammell	G	5-10	175	Sr.	TR	17.4	3.8	5.1	Marin City, Calif. (St. Ignatius High/City College of San Francisco/Seattle U)	
13	Jaedon LeDee	F	6-9	240	Sr.	TR	5.8	3.9	0.3	Houston, Texas (The Kincaid School/Ohio State/TCU)	
14	Cade Alger	F	6-9	195	Jr.	SQ	0.6	0.3	0.0	Oakdale, Calif. (Ripon Christian High/Seattle U)	
20	Matt Bradley	G	6-4	220	Sr.	1L	16.9	5.4	2.6	San Bernardino, Calif. (Wasatch Academy (Utah)/California)	
21	Miles Byrd	G	6-7	175	Fr.	HS				Stockton, Calif. (Lincoln High)	
24	Tyler Broughton	G	6-4	190	Jr.	SQ	0.0	0.8	0.2	Ladera Ranch, Calif. (Tesoro High)	
25	Elijah Saunders	F	6-8	240	Fr.	HS				Phoenix, Ariz. (Sunnyslope High)	
31	Nathan Mensah	F	6-10	230	*Sr.	4L	7.0	6.9	0.6	Labadi, Accra, Ghana (Findlay Prep (Nev.))	
33	Aguek Arop	F	6-7	225	*Sr.	4L	3.5	3.3	0.5	Omaha, Neb. (Omaha South High)	
42	Triston Broughton	G	6-4	190	Jr.	SQ	0.0	0.3	0.3	Ladera Ranch, Calif. (Tesoro High)	

^{^ -} Stats from the final full season of competition at previous Division I institution

Head Coach:
Assistant Coaches:

Brian Dutcher (Minnesota, 1982), Sixth Season (24th Season Overall at SDSU)

David Velasquez (San Diego State, 2007), 10th Season (21st Season Overall at SDSU)
Chris Acker (Chaminade, 2004), Fourth Season (Fourth Season Overall at SDSU)
JayDee Luster (Wyoming, 2011) Second Season (Second Season Overall at SDSU)
Mark Fisher (Michigan, 2001), 10th Season (21st Season Overall at SDSU)
Matt Soria (San Diego State, 2002), 16th Season (23rd Season Overall at SDSU)

Assistant A.D. - Director of Operations:
Director of Player Development:

Graduate Assistant:

Assistant to the Head Coach:

JD Pollock (Kennesaw State, 2009), Sixth Season (Sixth Season Overall at SDSU) Ali Tavakol (San Diego State, 2022) First Season (First Season Overall at SDSU)

PRONUNCIATIONS


Cade AlgerTriston & Tyler BroughtonJaedon LeDeeJaedon LeDeeMicah ParrishAdam SeikoAL-jer (like Alger Hiss)BROUGHT-inJAY-denJAY-denMIKE-uhSAY-ko

Aguek AroyKeshad JohnsonNathan MensahNathan MensahElijah SaundersDarrion Trammelluh-GWUKuh-ROPEKEY-shawdMEN-suhMEN-suhee-LIE-zhahSAWN-dersDAIRY-on truh-MEL

^{* -} Utilizing extra year of eligibility offered by the NCAA due to COVID-19

SDSU BROADCAST ROSTER

San Diego State vs. Utah State | MWT Championship | Thomas & Mack Center | Las Vegas, Nev. | March 11, 2023



0 <u>Keshad Johnson</u>

Forward 6-7, 225, Senior - 3L Oakland, Calif. San Leandro High

PPG: **7.8** RPG: **5.2** APG: **0.6** FG%: **55.4** 3FG: **23.7** FT%: **62.2**



2 Adam Seiko

Guard 6-3, 210, Senior - 4L Boston, Mass. Sierra Canyon High (Calif.)

PPG: **6.5** RPG: **1.4** APG: **0.8** FG%: **47.3** 3FG%: **47.7** FT%: **76.9**



3 Micah Parrish

Guard 6-6, 200, Junior - TR Detroit, Mich. River Rogue High/Oakland

PPG: **7.7** RPG: **3.3** APG: **0.7** FG%: **40.8** 3FG%: **39.6** FT%: **77.6**



4 Jared Barnett

Guard 6-1, 155, Senior - SQ Los Angeles, Calif. Westchester High

PPG: **0.4** RPG: **0.4** APG: **0.4** FG%: **14.3** 3FG%: **33.3** FT%: -



5 Lamont Butler

Guard 6-2, 195, Junior - 2L Moreno Valley, Calif. Riverside Poly High

PPG: **8.7** RPG: **2.5** APG: **3.2** FG%: **40.2** 3FG%: **33.7** FT%: **72.9**



11 Demarshay Johnson Jr.

Forward 6-10, 235, Redshirt Freshman - HS Oakland. Calif.

Salesian College Prep
PPG: 1.1 RPG: 0.7 APG: 0.1

FG%: **60.0** 3FG%: - FT%:**100.0**



12 Darrion Trammell

Guard 5-10, 175, Senior - TR Marin City, Calif. Saint Ignatius High/Seattle U

PPG: **9.7** RPG: **2.2** APG: **3.4** FG%: **35.4** 3FG%: **31.3** FT%: **75.3**



13 Jaedon LeDee

Forward 6-9, 240, Senior - TR Houston, Texas The Kinkaid School/Ohio State/TCU

PPG: **7.8** RPG: **5.0** APG: **1.0** FG%: **50.3** 3FG%: **0.0** FT%: **76.7**



14 Cade Alaer

Forward 6-9, 195, Junior - SQ Ripon, Calif. Ripon Christian High/Seattle U

PPG: **0.9** RPG: **0.3** APG: **0.0** FG%: **50.0** 3FG%: **50.0** FT%: -



20 <u>Matt Bradley</u>

Guard 6-4, 220, Senior - 1L San Bernardino, Calif. Wasatch Academy/California

PPG: 12.8 RPG: 3.8 APG: 2.2 FG%: 41.1 3FG%: 38.1 FT%: 80.5



21 Miles Byrd

Guard 6-7,175, Freshman - HS Stockton, Calif. Lincoln High

PPG: **4.3** RPG: **0.5** APG: **1.5** FG%: **53.8** 3FG%: **28.6** FT%: **50.0**



25 Eliiah Saunders

Forward 6-8, 240, Freshman - HS Phoenix, Ariz. Sunnyslope High

PPG: 1.0 RPG: 1.2 APG: 0.6 FG%: 27.8 3FG%: 18.2 FT%: 33.3



31 Nathan Mensah

Forward 6-10, 230, Senior - 4L Labadi, Accra, Ghana Findley Prep (Nev.)


PPG: **6.4** RPG: **5.8** BPG: **1.5** FG%: **54.7** 3FG%: **50.0** FT%: **68.4**



33 Aquek Arop

Forward 6-6, 220, Senior - 4L Omaha, Neb. Omaha South High

PPG: **4.4** RPG: **2.7** APG: **0.8** FG%: **63.7** 3FG%: **25.0** FT%: **65.2**



Head Coach

Brian Dutcher

6th season (145-46, 81-25 MW)
Honors
USA Today National Coach of the Year
2x NABC Division I District 17 Coach of the Year
USBWA District IX Coach of the Year
2x MW Coach of the Year
Naismith Coach of the Year Finalist



Assistant Coach

Dave Velasquez

10th season (250-84, 136-42 MW)

<u>Defensive emphasis</u>

21st season overall at SDSU

In 2002-03 was a student manager, then head manager, walk-on, scholarship athlete, director of player development and now AC



Assistant Coach

Chris Acker

4th season (102-22, 59-11 MW)
Offensive emphasis

8th season as a Division 1 AC In 6 seasons as HC at Citrus College (92-9), and led Citrus to a California state title in 2008



Assistant Coach

JayDee Luster
2nd season (49-15, 28-7 MW)
Recruiting emphasis
7th season as a Division I AC



BRIAN DUTCHER

Head Coach
Sixth Season ● 24th Season Overall at SDSU ● Minnesota, 1982

Brian Dutcher enters his sixth season as San Diego State head men's basketball coach, building on the previous five years in which he led the Aztecs to five title games in Mountain West tournament, its conference-record 11th, 12th, 13th & 14th Mountain West crowns, and to a bid to the NCAA tournament three times. He is the only coach in the 101-year history of San Diego State men's basketball to win at least 20 games in each of his first five seasons. His 119 victories in five seasons (119-40) are the most for any Division I head coach whose first year guiding his current program was 2017-18 and the accompanying win percentage, 74.8 percent, is the highest for any head basketball coach in San Diego State history.

Dutcher has been recognized twice, following the 2019-20 and 2020-21 seasons, with Mountain West Coach of the Year honors and was the National Association of Basketball Coaches (NABC) Division I District 17 Coach of the Year in both those years as well. In addition, Dutcher earned USA Today National Coach of the Year and United States Basketball Writers Association (USBWA) District IX Coach of the Year distinction following the 2019-20 campaign and was one of five finalists for the 2020 Werner Ladder Naismith Men's College Coach of the Year Award.

His teams have faced top-25 ranked opponents on 15 occasions and posted a 9-6 record (60.0 percent) and includes wins over Gonzaga, UCLA and Arizona State as well as Nevada (four times) and Colorado State (twice). Since the start of the 2018-19 season, his Aztecs are 4-2 against Pac-12 opponents and 8-4 in multi-team events in season. Since the start of the 2017-18 season, SDSU has the 14th best home win percentage in the nation (88.3 percent), and in the last three years, San Diego State has posted a 91.1-win percentage (41-4) in Viejas Arena, the ninth best in the nation.

The team's success on the court is reflected in the honors his players have earned under his tutelage. In 2020 Malachi Flynn was a consensus All-American, the third Aztecs to earn that honor and the following season Matt Mitchell was recognized by the Associated Press with the All-American moniker.

San Diego State put a player on the USBWA's All-District IX first team in 2020 (Flynn) and 2021 (Mitchell). The NABC has bestowed its All-District 17 honors seven times to an Aztec in the last five years. In 2019, Jalen McDaniels earned first team designation. Flynn, Yanni Wetzell were first team and Mitchell was second team in 2020. In 2021, Mitchell and Jordan Schakel earned first team and second team honors, respectively and in 2022 Matt Bradley was a second team performer.

Within the Mountain West, Flynn was named the 2020 Mountain West Male Athlete of the Year, Player of the Year, Defensive Player of the Year, Newcomer of the Year and a member of the All-Defensive Team. In the same season, KJ Feagin was named to the all-defensive team and one year prior, Jeremy Hemsley was included on the league's all-defensive team. In 2021, Mitchell earned Mountain West Player of the Year, first team All-Mountain West and inclusion on the all-defensive team along with Nathan Mensah. In 2022, Mensah was the Mountain West Defensive Player of the Year and a member of the all-defensive team. Bradley was the Newcomer of the Year. Chad Baker-Mazara was named the Sixth Man of the Year and Lamont Butler garnered all-defensive team honors.

His players have earned 14 all-Mountain West designations and 15 player of the week honors. Two Aztecs, Trey Kell in 2018 and Mitchell in 2021, were named Mountain West tournament MVP among 10 SDSU players who have been included on the league's all-tournament team. In his five seasons, his charges have garnered 14 league all-academic team distinctions with Flynn being named to the 2020 NABC Honors Court.

The 2021-22 campaign featured a 23-9 record and SDSU's second straight appearance in the NCAA tournament and its second consecutive single-digit seed, No. 8. Six of its nine losses were by 6 points or less and after Dec. 8, 2021, five of the team's six defeats were by six points or less. Twice during that stretch, the Aztecs defeated nationally ranked Colorado State.

The team's No. 2 ranking in KenPom's adjusted defensive efficiency was the best for a Dutcher coached team and matched the program's best rating since the start of the 2006-07 season (the team was No. 2 following the 2010-11 campaign). Among its national rankings, SDSU was No. 2 in scoring defense, No. 4 in field goal percentage defense, No. 25 in 3-point field goal percentage defense and No. 32 in blocks per game.

The defensive success was in part due to Mountain West Defensive Player of the Year Nathan Mensah. The Acrra, Ghana native averaged 2.2 blocks per game to lead the Mountain West, totaled a career-high 71 blocks for the season, and was No. 5 in offensive rebounds, No. 7 in total rebounds and No. 13 in defensive boards.

Offensively, the team was led by first year player Matt Bradley, who transfered into the program in the summer of 2021. The Mountain West Newcomer of the Year and first-team all-league designee, led the team in virtually every offensive statistical category, including points (542), field goals (186), 3-pointers (57) and free throws (113).

In 2020-21, he guided San Diego State to the Mountain West regular-season and tournament crowns and earned a No. 6-seed in the NCAA tournament. The Aztecs went 23-5 and finished the regular season ranked No. 7 in field goal percentage defense (.387), No. 8 in scoring defense (60.6), No. 12 in scoring margin (+13.5), No. 14 in total steals (233), and No. 16 in turnover margin (+3.9) nationally. Among the Mountain West teams, San Diego State led the league in turnovers forced (15.15), steals per game (8.19), assist-to-turnover ratio (1.25:1), three-point field goal percentage (.381), field goal percentage defense, scoring defense, scoring margin, turnover margin and total steals. The team posted a 14-game win streak, which is the fourth longest in school history and is the third of at least nine games under Dutcher.

The 2019-20 squad ripped off a program-record 26-straight wins to open the season and peaked, for eight weeks, at a No. 4 ranking in both national polls, before finishing the regular season at No. 6. The Aztecs went 30-2, including 17-1 in Mountain West play.

In program history, his team's 30 wins in 2019-20 are the third most in a season and its two defeats are the fewest. SDSU's 17 wins in conference play are the most in program history, and its one loss is the fewest in the Aztecs' Division I era and equals the fewest since 1926-27, when it moved from junior college competition to the National Association of Intercollegiate Athletics (NAIA). San Diego State opened the 2019-20 league slate with a 15-game

winning streak, which set a new Mountain West record.

Led by junior guard and consensus second-team All-American Malachi Flynn, the team won the Continental Tires Las Vegas Invitational with a blowout victory over Creighton and a 16-point comeback win against lowa in the championship game. A month later, three days after Utah defeated then No. 6 Kentucky, the Aztecs handed the Utes a 28-point drubbing in the Basketball Hall of Fame Classic.

With the expected return for the postseason of forward Nathan Mensah, who had been sidelined for the final 19 games of the year, San Diego State was poised for a deep run in the NCAA Tournament. The Aztecs were projected to be either a No. 1 or No. 2 seed and some felt were a Final Four team, but the corona virus pandemic put an end to the postseason and fans were left to wonder what could have been.

In 2017-18, his first season as head coach, he was the only Division I coach to guide his team to the NCAA Tournament after going 22-10 in the regular season, including winning the 2018 Mountain West Tournament championship.

Over the course of his 23 years at San Diego State, Dutcher has helped the Aztecs reach the postseason 16 times, including 11 trips to the NCAA tournament, win a conference-best 14 Mountain West titles and record 17 seasons of at least 20 victories.

Since 2008-09, SDSU has twice advanced to the NCAA Sweet 16 (2011, 2014) and NIT semifinal (2009, 2016), won at least 25 games eight times and captured 11 MW championships (seven regular season, four tournament).

In his first year on The Mesa (1999-00) the Aztecs won only five games, but improved upon their win total from the season before. After that, San Diego State posted a 14-14 record in 2000-01, before winning the 2002 MW Championship, earning an NCAA tournament bid, and finishing with a 21-12 record. The 2002-03 campaign saw SDSU receive an NIT invitation, which culminated in the program's first Division I postseason victory.

After helping attract the program's first McDonald's All-American to the 2002-03 squad, Dutcher assisted in securing the signatures of future starters and all-league performers Brandon Heath and Marcus Slaughter. The duo started their first two seasons on The Mesa, leading to the 2005-06 campaign that produced the school's first MW regular-season and tournament title sweep. The Aztecs advanced to the NCAA tournament and ultimately won a then-school-record 24 games. That appearance led to a string of 10 consecutive postseason berths.

Brian Dutcher Year-By-Year (Division I Only)

33+-Season Career Totals

764-353

.684

360-206

.636

19 NCAAs, 26 Postseason Appearances

		Overall		Confe	erence	
Year	School (Position)	W-L	Pct.	W-L	Pct.	Postseason/Championships
10 Seasons	s at Michigan (AC)	233-98	.704	111-67	.624	8 NCAAs, 10 Postseason Appearances, NCAA Champion (1989), NCAA Runner Up (1992, 93)

		Ove	rall	Confe	erence	
Year	School (Position)) W-L	Pct.	W-L	Pct.	Postseason/Championships
1999-00	SDSU (Asst. HC)	5-23	.179	0-14	.000	•
2000-01	SDSU (Asst. HC)	14-14	.500	4-10	.286	
2001-02	SDSU (Asst. HC)	21-12	.636	7-7	.500	NCAA 1st round; MW Tournament
2002-03	SDSU (Asst. HC)	16-14	.533	6-8	.429	NIT second round
2003-04	SDSU (Asst. HC)	14-16	.467	5-9	.357	
2004-05	SDSU (Asst. HC)	11-18	.379	4-10	.286	
2005-06	SDSU (Asst. HC)	24-9	.727	13-3	.813	NCAA 1st Round; MW RS, Tournament
2006-07	SDSU (Asst. HC)	22-11	.667	10-6	.625	NIT 2nd Round
2007-08	SDSU (Asst. HC)	20-13	.606	9-7	.563	NIT 1st Round
2008-09	SDSU (Asst. HC)	26-10	.722	11-5	.688	NIT Semifinals
2009-10	SDSU (Asst. HC)	25-9	.735	11-5	.688	NCAA 1st Round; MW Tournament
2010-11	SDSU (Asst. HC)	34-3	.919	14-2	.875	NCAA Sweet 16; MW RS, Tournament
2011-12	SDSU (HCIW)	26-8	.765	10-4	.714	NCAA 2nd Round; MW RS
2012-13	SDSU (HCIW)	23-11	.676	9-7	.563	NCAA 3rd Round
2013-14	SDSU (HCIW)	31-5	.861	16-2	.889	NCAA Sweet 16; MW RS
2014-15	SDSU (HCIW)	27-9	.750	14-4	.778	NCAA 3rd Round; MW Co-RS
2015-16	SDSU (HCIW)	28-10	.737	16-2	.889	NIT Semifinals; MW RS
2016-17	SDSU (HCIW)	19-14	.576	9-9	.500	
18 Seasons	as Asst. Coach	386-209	.648	168-114	.596	8 NCAAs, 13 Postseason Appearances
2017-18	SDSU (HC)	22-11	.667	11-7	.611	NCAA 1st Round; MW Tournament
2018-19	SDSU (HC)	21-13	.617	11-7	.611	
2019-20	SDSU (HC)	30-2	.966	17-1	.944	MW Regular Season (postseason canceled)
2020-21	SDSU (HC)	23-5	.821	14-3	.824	NCAA 1st Round, MW RS & Tournament
2021-22	SDSU (HC)	23-9	.719	13-4	.765	NCAA 1st Round
2022-23	SDSU (HC)	26-6	.813	15-3	.833	MW Regular Season
5+ Season	as SDSU HC	145-46	.759	81-25	.764	3 NCAA, 5 MW Titles
23+ Seasor	ns at SDSU	531-255	.676	249-139	.642	11 NCAAs, 16 Postseason Appearances
		Ove			erence	
		W-L	Pct.	W-L	Pct.	Postseason

INSIDE THE SERIES	
All-Time Series History	
Overall	SDSU, 17-9
At San Diego, Calif.	SDSU, 9-1
At Viejas Arena	SDSU, 9-1
At Logan, Utah	tied, 5-5
At Dee Glen Smith Spectrum	tied, 5-5 SDSU, 5-4
At Neutral Sites	tied, 3-3
Pre-MW	USU, 3-0
MW	SDSU, 17-6
MW Tournament	SDSU, 3-2
Streaks	
Current	SDSU, 3
Longest SDSU Streak	11
Longest USU Streak	3
Current Streak At SDSU	SDSU, 9
Current Streak At USU	SDSU, 1
Current MW Tourney	SDSU, 1
Coaching Records	
Brian Dutcher vs. USU	8-6
Ryan Odom vs. SDSU	1-3
San Diego State	
Most Points	
85 (85-75), Jan. 25, 2023	
Most Points At SDSU	
85 (85-75), Jan. 25, 2023	
Most Points At USU	
77 (77-68), Jan. 4, 2020	
Most Points in MW Tourney 73 (73-69), March 13, 2014	
Largest Margin of Victory	
20 (79-59), Dec. 30, 2017	
20 (62-42), Jan. 31, 2015	
Largest Margin At SDSU	
20 (79-59), Dec. 30, 2017	
20 (62-42), Jan. 31, 20155	
Largest Margin At USU	
9 (77-68), Jan. 4, 2020	
Largest Margin in MW Tourney	
34 (73-39), March 13, 2014	
Utah State	
Most Points	
101 (101-57), Dec. 17, 1962	
Most Points At SDSU	
75 (85-75), Jan. 25, 20230	
Most Points At USU	
101 (101-57), Dec. 17, 1962	
Most Points in MW Tourney	
65 (65-71), March 10, 2016	
Largest Margin of Victory	
44 (101-57), Dec. 17, 1962	
Largest Margin At SDSU	
3 (63-60), Nov. 24, 1998	
Largest Margin At USU	
44 (101-57), Dec. 17, 1962	
Largest Margin in MW Tourney	
7 (64-57), March 16, 2019	

SDSU vs. UTAH STATE ALL-TIME SERIES HISTORY AND RESULTS





SERIES - SDSU LEADS 17-8 (H: 9-1; A: 5-5; N: 3-3)

Date	Winner	Site	SD	US
12.17.62	USU	Α	57	101
12.6.97	USU	N	61	64
11.24.98	USU	CA-H	60	63
1.25.14	SDSU-7 (ot)	Α	74	69
2.18.14	SDSU-6	VA-H	60	45
3.13.14	SDSU-8	MW-N	73	39
1.31.15	SDSU	VA-H	62	42
1.2.16	SDSU	Α	70	67
1.23.16	SDSU	VA-H	70	55
3.10.16	SDSU	MW-N	71	65
1.14.17	SDSU	VA-H	74	55
2.15.17	SDSU	Α	66	<u>6</u> 2
12.30.17	SDSU	VA-H	79	<u>59</u>
2.9.19	SDSU	VA-H	68	63
2.26.19	USU	Α	54	70
3.16.19	USU	MW-N	57	64
1.4.20	SDSU-13	Α	77	68
2.1.20	SDSU-4	VA-H	80	68
3.7.20	USU-5	MW-N	56	<u>59</u>
1.12.21	USU	Α	45	57
1.14.21	USU	Α	59	64
3.13.21	SDSU-19	MW-N	68	57
1.26.22	USU	Α	57	75
2.15.22	SDSU	VA-H	75	56

Date	Winner	Site	SD	US
1.25.23	SDSU	VA-H	85	75
2.8.23	SDSU-25	Α	63	61

Opponent national ranking to the left of winning team name. SDSU national ranking to the right of winning team name.

SAN DIEGO STATE vs. UTAH STATE CAREER STATISTICS																			
<u>Player</u>	Record	G-S	MinAvg.	FG-A	Pct.	3FG-A	Pct.	FT-A	Pct.	OR	DR	TR	RPG	Ast.	TO	Blk.	Stl.	Pts.	PPG
Matt Bradley	3-1	4-4	113-28.3	25-48	.521	6-12	.500	7-10	.700	1	15	16	4.0	15	4	1	7	63	15.8
Jaedon LeDee	2-0	2-0	38-19.0	9-13	.692	0-1	.000	505	1.000	5	8	13	6.5	3	0	0	0	23	11.5
Micah Parrish	2-0	2-0	42-21.0	7-16	.438	4-8	.500	3-4	.750	4	4	8	4.0	1_	1	0	2	21	10.5
Nathan Mensah	5-5	10-10	232-23.2	28-56	.500	0-0	.000	12-23	.522	25	41	66	6.6	7	12	15	9	68	6.8
Keshad Johnson	4-3	7-4	130-18.6	15-30	.500	0-6	.000	14-19	.737	11	17	28	4.0	3	3	3	0	44	6.3
Darrion Trammel	2-0	2-0	39-19.5	4-12	.333	2-5	.400	2-3	.667	0	4	4	2.0	5	1	0	1	12	6.0
Lamont Butler	4-3	7-4	155-22.1	14-43	.326	2-10	.200	3-5	.600	2	8	10	1.4	20	18	1	13	33	4.7
Adam Seiko	7-6	13-2	224-17.2	18-41	.429	16-36	.444	7-8	.875	3	11	14	1.1	8	5	0	5	59	4.5
Aquek Arop	5-6	11-1	182-16.5	15-29	.517	0-3	.000	5-10	.500	14	16	30	2.7	9	7	6	5	35	3.2

SAN DIEGO STATE VS. UTAH STATE: MOUNTAIN WEST ERA

	Site/Date	FG-FGA	Pct	3P-3PA	Pct	FT-FTA	Pct	Off-Def	Tot	PF	AT	то	BS	ST	1st-2nd	Pts
(7/7) SDSU	A	25-60	.417	4-15	.267	20-29	.690	12-21	33	14	8	6	5	11	28-29-17	74
at Utah State	1/25/14	29-55	.527	9-18	.500	2-7	.286	9-27	36	25	21	17	3	1	24-33-12	69
at (6/7) SDSU	H	25-58	.431	5-13	.385	5-9	.556	9-24	33	12	14	9	5	6	35-25	60
Utah State	2/18/14	17-50	.340	5-13	.385	6-9	.667	8-24	32	16	8	15	4	7	22-23	45
(8/7) SDSU	N	31-59	.525	7-17	.412	4-7	.571	10-25	35	16	19	7	3	11	36-37	73
vs. Utah State	3/13/14	12-41	.293	1-10	.100	14-21	.667	7-20	27	13	6	14		4	15-24	39
at SDSU	H	24-55	.436	9-18	.500	5-8	.625	10-27	37	13	17	14	4	10	21-41	82
Utah State	1/31/15	14-48	.292	6-17	.353	8-17	.471	13-24	37	12	11	19	3	1	14-28	67
SDSU	A	27-62	.435	6-17	.353	10-20	.500	16-23	39	23	13	12	3	8	39-31	70
at Utah State	1/2/16	19-47	.404	5-20	.250	24-29	.828	5-25	30	19	7	11	5	5	36-31	67
at SDSU	H	24-53	.453	5-16	.313	17-22	.773	12-25	37	12	13	13	6	7	37-33	70
Utah State	1/23/16	22-60	.367	7-24	.292	4-7	.571	13-20	33	20	10	12	4	8	32-23	55
SDSU vs. Utah State	N 3/10/16	23-58 20-48	.397 .417	6-15 6-17	.400 .353	19-30 19-30	.633 .633	13-20 12-28	33 40	18 21	10 12	6	6 4	2 5	36-35 35-30	71 65
at SDSU	H	28-49	.571	10-24	.417	8-13	.615	5-23	28	16	14	11	4	6	41-33	74
Utah State	1/14/17	19-50	.380	7-16	.438	10-14	.714	8-18	26	16	8	13	0	4	34-21	55
SDSU	A	23-56	.411	8-22	.364	12-19	.632	7-26	33	17	11	9	4	8	32-34	66
at Utah State	2/15/17	22-52	.423	6-20	.300	12-19	.632	7-29	36	14	17	15		4	29-33	62
at SDSU Utah State	H 12/30/17	29-65 21-48	.446 .438	8-23 9-24	.348 .375	13-20 8-9	.650 .889	12-24 4-23	36 27	12 19	14 10	10 19	2	7	43-36 29-30	79 59
at SDSU	H	22-59	.373	7-21	.333	17-21	.810	14-24	38	17	15	8	4	5	33-35	68
Utah State	2/9/19	20-51	.392	10-24	.417	13-17	.765	9-26	35	22	12	12		3	29-34	63
SDSU	A	19-54	.352	7-15	.467	9-15	.600	7-23	30	15	10	10	8	3	21-33	54
at Utah State	2/26/19	27-63	.429	4-21	.190	12-15	.800	14-30	44	13	18	6	5		31-39	70
(13/12) SDSU	A	27-53	.509	9-20	.450	14-17	.824	7-27	34	20	13	14	2 5	5	34-43	77
at Utah State	1/4/20	23-54	.426	6-23	.261	16-24	.667	8-21	30	16	16	11		7	27-41	68
at (4/4) SDSU Utah State	H 2/1/20	25-52 25-54	.481 .463	14-32 9-21	.438 .429	16-19 9-10	.842 .900	7-24 6-22	31 28	14 19	19 14	7 10	2	3	31-49 39-29	80 68
at (5/5) SDSU Utah State (MWT-CH)	N 3/7/20	2-61 21-48	.344 .438	5-19 9-24	26.3 .375	9-10 8-10	.900 .800	12-20 8-29	32 37	14 11	10 13	7 16	2	8	29-27 21-38	56 59
(rv/rv) SDSU	A	17-54	.315	5-21	.238	6-9	.667	11-23	34	11	10	16	2	10	20-25	45
at Utah State	1/14/21	23-53	.434	9-23	.391	2-2	1.000	7-29	36	12	15	18	4	10	33-24	57
(rv/rv) SDSU	A	23-56	.411	6-19	.316	7-15	.467	8-24	32	23	7	12	2	6	32-27	59
at Utah State	1/16/21	19-51	.373	7-21	.333	19-25	.760	10-29	39	19	11	16	7	5	22-42	64
(19/T-19) SDSU	N	26-58	.448	2-15	.133	14-17	.824	11-20	31	20	7	9	5	10	28-40	68
vs. Utah State (MWT-CH)	3/13/21	19-51	.373	3-13	.231	16-19	.842	12-22	34	12	10	16	4	2	24-33	57
SDSU	A	23-47	.489	5-15	.333	6-10	.600	0-21	21	17	14	15	11	5	31-26	57
at Utah State	1/26/22	27-55	.491	10-24	.417	11-14	.786	9-26	35	14	20	15	9	1	32-43	75
at SDSU Utah State	H 2/15/22	30-58 21-52	.517 .404	7-14 5-18	.500 .278	8-11 9-12	.727 .750	11-20 11-17	31 28	14 11	19 14	8 15	8 2	1 3	42-33 34-22	75 56
at (rv/rv) SDSU	H	28-58	.483	12-22	.545	17-20	.850	13-20	33	10	18	9	6	1 3	42-43	85
Utah State	1/25/23	29-61	.475	11-33	.333	6-10	.600	12-18	30	17	16	10	5		27-48	75
(No. 25/23) SDSU	A	25-63	.397	5-17	.294	8-13	.615	15-27	42	21	11	13	6	4 6	44-19	63
at (rv/rv) Utah State	2/8/23	20-52	.385	5-19	.263	16-22	.727	10-24	34	15	12	10	7		28-33	61

Points

Season 16 vs. San Jose State (1/28/23)
Career 16 vs. San Jose State (1/28/23)

Rebounds

Season 10 at New Mexico (2/25/23) 10 at Fresno State (2/15/23) 10 vs. Utah State (1/25/23) 10 at Air Force (1/21/23) (areer 13 vs. San Jose State (7/8/21)

Assists

Season 2 vs. UNLV

2 vs. UNLV (2/11/23) 2 vs. Nevada (1/10/23)

2 vs. Kennesaw State (12/12/22)

2 vs. UC Irvine (11/29/22)

2 vs. Ohio State (11/21/22)

2 vs. Cal State Fullerton (11/7/22) 4 vs. UC San Diego (12/22/21)

.. .

<u>Field Goals</u>

Career

Season 7 vs. San Jose State (1/28/23) Career 7 vs. San Jose State (1/28/23)

Field Goals Attempted

Season 10 vs. San Jose State (1/28/23) Career 12 vs. Texas Southern (11/5/19)

Three-Point Field Goals

Season 1 at New Mexico (2/25/23) 1 at Fresno State (2/15/23) 1 vs. UNLV (2/11/23) 1 at Air Force (1/21/23)

1 vs. Nevada (1/10/23) 1 at Wyoming (1/7/23)

1 vs. Saint Mary's (12/10/22) 1 vs. UC Irvine (11/29/22) 1 at Stanford (11/15/22)

Career 3 vs. UC Irvine (11/27/20)

Three-Point FG Attempted

Season 3 at Utah State (2/8/23) 3 vs. Nevada (1/10/23) 3 vs. UC Irvine (11/29/22) 3 at Stanford (11/15/22) Career 7 vs. Texas Southern (11/5/19)

Free Throws

Season 6 at Air Force (1/21/23) Career 6 at Air Force (1/21/23) 6 vs. San Jose State (2/25/22)

Free Throws Attempted

Season 7 at Air Force (1/21/23) Career 7 at Air Force (1/21/23)

Steals

Season 3 vs. Nevada (1/10/23)
Career 3 vs. Nevada (1/10/23)
3 at Colorado State (2/4/22)
3 vs. Texas Southern (11/5/19)

Blocked Shots

Season 2 vs. San Jose State (3/10/23) 2 at New Mexico (2/25/23) Career 3 at Nevada (3/5/22)

3 vs. UC San Diego (12/22/21)

Minutes Played

Season 35:16 vs. Arkansas (11/23/22)
Sareer 42:06 vs. Fresno State (3/3/22)

• KESHAD JOHNSON (KEY-shawd)

FORWARD • 6-7 • 225 • SENIOR - 3L OAKLAND, CALIF. (SAN LEANDRO HIGH)

SDSU Record: 86-20 (.811) MW Record: 48-10 (.828) 2021-22 Mountain West Player of the Week (Jan. 3)

Quick Hits

- The prototypical Aztec wing with strength, speed and the ability to play above and finish at the rim.
- In the 35 career games in which he has grabbed multiple offensive boards, SDSU is 28-7.

As a Senior (2022-23 Season)

MW Rankings: No. 17 in rebounds

- Recorded his first double-digit scoring game of the season and 13th of his career, 11 points, at Stanford (11/15).
- Totaled 10 points vs. Arkansas in a season-high 35 minutes and has shot .500+ FG% in the last five games.
- Tallied 10 points vs. UC Irvine, his second consecutive game with 10 points.
- Season-high 12 points vs. SMC (12/10), where he knocked down a season-best 5 FGs.
- Scored in double figures in back-to-back games (vs. Nevada and New Mexico) for the seventh time in his career.
- Back-to-back double double (at AFA & vs. USU) for the first time in his career.
- Double figure scoring in 5 of the last 11 games.

As a Junior (2021-22 Season)

- A starter in all 32 games after coming off the bench in the first 42 of his career.
- Averaged 7.2 points, 4.5 rebounds & 1.0 assists in 23.8 minutes per game.
- Reached double figure scoring 10 times after achieving the mark twice in his first two seasons.
- Recorded his first double double (10 points & 11 rebounds) vs. UNLV (1/1) and in doing so collected
 his first MW Player of the Week honor.
- Second double double (14 points, 10 rebounds) came against New Mexico (1/31).
- Scored a career-high 16 points vs. San Jose State (1/28).

As a Sophomore (2020-21 Season)

- Appeared in 24 games, all off the bench, averaging 4.0 points and 3.6 rebounds.
- Shot 33-of-73 (45.2 percent) from the floor, including 7-of-21 (33.3 percent) from three-point range, and 22-of-40 (55.0 percent) from the line.
- Played double digit minutes in 18-of-24 contests, with a career-high 22 vs. Wyoming (1/30).
- Appeared in the last 17 games of the season, the longest streak of consecutive games played in his career to that point.
- In his first 22 career games, went 22-0, at the time the third longest streak in the nation, snapped in a loss to BYU (12/18).

As a Freshman (2019-20 Season)

- Appeared in 18 games, all off the bench, averaging 1.9 points and 1.7 rebounds.
- Made his collegiate debut against Texas Southern on Nov. 5, 2019, recording season-highs of seven
 points and 10 rebounds.
- Played at least 12 minutes in a contest three times, with a season-high 21 vs. San Diego Christian (12/18).
- Appeared in the first five games of the season, the longest streak of the year for him.
- Launched a season-high 12 shots, including seven three pointers against Texas Southern.
- Committed more than one turnover in only 1-of-18 games in which he played.

	2022	ZJ	UAM	-וע-	UAIV	IL JIAI	יווכו	LJ				
Opponent	GS	MP	FG	3FG	FT	O-D-R	PF	TP	Α	TO	S	В
CAL STATE FULLERTON	*	17	1-4	0-1	2-4	0-3-3	1	4	2	1	0	0
BRIGHAM YOUNG	*	7	2-3	0-0	0-0	1-1-2	2	4	0	0	0	0
at Stanford	*	24	5-8	1-3	0-1	0-2-2	0	11	0	1	1	0
vs. Ohio State	*	22	2-4	0-1	2-3	1-4-5	1	6	2	0	0	0
vs. Arizona	*	16	3-6	0-0	2-3	4-1-5	2	8	0	_1_	0	0
vs. Arkansas	*	35	4-6	0-1	2-3	1-6-7	5	10	1	1	0	_1
UC IRVINE	*	26	3-5	1-3	3-6	1-3-4	3	10	1	2	1	_1
OCCIDENTAL	*	15	3-3	0-0	0-0	4-1-5	1	6	1	1	0	_1
TROY	*	14	0-3	0-2	0-0	0-2-2	0	0	0	2	0	0
vs. Saint Mary's	*	20	5-6	1-2	1-1	1-3-4	0	12	0	0	1	0
KENNESAW STATE	*	20	2-2	0-0	3-4	3-3-6	_1_	7	2	0	0	0
UC SAN DIEGO	*	20	3-9	0-2	3-4	3-2-5	2	9	0	1	1	_1
AIR FORCE	*	24	3-6	0-1	3-5	2-3-5	2	9	1	1	1	_1
at UNLV	*	12	0-2	0-1	0-0	0-1-1	3	0	0	4	0	0
at Wyoming	*	17	3-8	1-2	0-0	0-2-2	2	7	0	0	0	0
NEVADA	*	26	4-8	1-3	2-2	0-3-3	1	11	2	0	3	1
NEW MEXICO	*	28	5-6	0-0	0-4	1-6-7	2	10	1	0	2	0
at Colorado State	*	16	2-4	0-0	1-1	4-3-7	0	5	0	0	0	1
at Air Force	*	28	3-5	1-2	6-7	4-6-10	2	13	0	0	0	_1
UTAH STATE	*	29	4-9	0-1	3-3	6-4-10	0	11	1	1	0	_1
SAN JOSE STATE	*	26	7-10	0-1	2-5	2-6-8	0	16	0	1	0	1
at Nevada	*	20	1-1	0-0	2-2	0-4-4	2	4	0	0	0	0
BOISE STATE	*	23	5-5	0-0	0-1	2-3-5	1	10	0	1	0	0
at Utah State	*	25	2-6	0-3	2-4	1-3-4	1	6	1	1	0	0
UNLV	*	22	6-9	1-2	1-2	1-3-4	3	14	2	0	1	_1
at Fresno State	*	29	2-4	1-1	2-3	1-9-10	2	7	0	2	1	0
COLORADO STATE	*	24	0-4	0-2	1-2	1-5-6	-1	-1	-1	0	0	0
at New Mexico	*	29	4-7	1-1	0-0	2-8-10	1	9	0	1	1	2
at Boise State	*	17	2-3	0-1	0-0	0-2-2	3	4	0	0	1	_1
WYOMING	*	26	2-6	0-1	0-0	1-5-6	2	4	0	1	0	0
vs. Colorado State	*	23	4-8	0-1	0-0	1-7-8	2	8	1	2	1	0
vs. San Jose State	*	27	6-7	0-0	3-4	1-3-4	1	15	1	2	0	2

2022-23 GAME-RY-GAME STATISTICS

MISCELLANEOUS STATS/SAN DIEGO STATE RECORD								
	23 Season Games	SDSU W/L	Career Games	SDSU W/L				
Double-Figure Scoring	12	11-3	24	21-3				
15-Point Games	2	2-0	3	3-0				
Double-Figure Rebounding	4	4-0	7	7-0				
Dobuble Doubles	2	2-0	4	4-0				
Led SDSU in Scoring	3	3-0	4	4-0				
Led SDSU in Rebounding	11	9-2	21	17-4				
Led SDSU in Assists	0	0-0	2	2-0				
Multiple Steals	2	1-1	10	8-2				
One Turnover or Less	26	20-6	86	69-17				

Consecutive Games	Current	Long
Consecutive Games Played	81	813
Scoring A Point	18	21
Scoring in Double Digits	1	3
One Turnover or Less	4	27

^{* -} Denotes an active streat

Trending (entering the Mountain West Tournament)

- Recorded back-to-back double doubles (at Air Force & vs. Utah State), the only Aztec on the roster to have accomplished it in consecutive games.
- Shot 50.0 percent or better from the floor in 13 of the final 14 regular season games of the 2021-22 season and in 36 of his last 49 overall (37-12).
- Finished with double figure points in seven of the last 15 games (8.3 ppg., .563 FG, .278 3FG, 6.3 rebs.).
- Has one or fewer turnovers in 86 career games and in those games San Diego State has a 69-17 record.
- In his career, when he grabs at least four (4) rebounds in a game the Aztecs are 44-10.
- His 79 consecutive games played for SDSU rank No. 2 on the team among active players (No. 1 Nathan Mensah, 90 games).
- As starter in the last 62 games (47-15) after coming off the bench in his first 42 as an Aztec.
- In Mountain West contests this seasons averaged 7.8 points on 53.4 percent shooting (55-of-103) from the floor, is grabbing 5.7 boards and SDSU is 15.3.

JOHNSON CAREER STATISTICS

Year	G-GS	MinAvg.	FG-FGA	Pct.	3P-3PA	Pct.	FT-FTA	Pct.	OR	DR	Reb	Avg.	PF-D	AT	TO	BS	ST	Pts	Avg.
19-20	18-0	107-5.9	12-34	.353	4-18	.222	6-16	.375	12	18	30	1.7	12-0	4	8	1	5	34	1.9
20-21	24-0	321-13.4	33-73	.452	7-21	.333	22-40	.550	25	61	86	3.6	26-1	16	12	13	6	95	4.0
21-22	32-32	762-23.8	88-159	.553	6-33	.182	47-73	.644	43	101	144	4.5	39-0	32	37	20	21	229	7.2
22-23	32-32	709-22.2	98-177	.554	9-38	.237	46-74	.622	49	117	166	5.2	49-1	20	27	15	15	251	7.8
TOTAL	106-64	1,899-17.9	231-443	.521	26-110	.236	121-203	.596	129	297	426	4.0	126-2	72	84	49	47	609	5.7

25 vs. Utah State (1/25/23) Season Career 25 vs. Utah State (1/25/23)

Rebounds

5 vs. Ohio State (11/21/22) Season 7 at UNLV (1/1/22)

Assists

3 at Wyoming (1/7/23) Season Career 5 vs. San Jose State (2/8/21) 5 at Air Force (1/22/21)

Field Goals

7 vs. Utah State (1/25/23) Season 7 vs. Occidental (12/2/22) 7 vs. Utah State (1/25/23) Career 7 vs. Occidental (12/2/22)

Field Goals Attempted

11 vs. UNLV (2/11/23) 11 vs. Occidental (12/2/22) Career 11 vs. UNLV (2/11/23) 11 vs. Occidental (12/2/22)

Three-Point Field Goals

7 vs. Utah State (1/25/23) Season 7 vs. Utah State (1/25/23) Career

Three-Point FG Attempted

Season 10 vs. UNLV (2/11/23)) 10 vs. UNLV (2/11/23)

Free Throws

4 vs. Utah State (1/25/23) Season 6 vs. Pepperdine (12/6/20) Career

Free Throws Attempted

4 vs. Utah State (1/25/23) 4 at UNLV (12/31/22) 8 - 2x; last: vs. Colorado St. (3/11/22) Career

Steals

Season 2 vs. Wyoming (3/4/23) 2 vs. Troy (12/5/22) 3 vs. Jackson State (11/27/18) Career

Blocked Shots

1 vs. Colorado State (3/9/23) Season 1 vs. Colorado State (3/9/23) Career 1 at New Mexico (2/5/19)

Minutes Played

CAREER

Games

No. 1 - 146

No. 4 - .4054

No. 9 - 150

No. 12 - 370

3-Point Field Goals

Conference Victories

No. 1 - 65 (MW record) **Victories**

No. 1 - 114 (MW record)

3-Point Field Goal Percentage

3-Point Field Goal Attempts

28:52 at Wyoming (1/7/23) Season 38:06 at UNLV (1/1/22) Career

IN THE SDSU RECORD BOOK

2 • ADAM SEIKO

GUARD • 6-3 • 210 • SENIOR - 4L BOSTON, MASS. (SIERRA CANYON HIGH (CALIF.))

SDSU Record: 114-33 (.775) MW Record: 65-18 (.783)

Quick Hits

- Utilizing the extra year of eligibility offered by the NCAA due to the COVID-19 pandemic.
- His calling card is "3 and D"... 3-pointers and defense.
 - Made 10 consecutive 3-pointers over the course of three games (from Cal State Fullerton (12/22/21) to UC San Diego (12/28/21). Was the only player to reach double-digit consecutive made 3-pointers in 2021-22 and the first to do it since Kyle Guy (Virginia) made 11 in a row in the 2018-19 season.
- 150-of-191 career buckets (79.1 percent) have been from distance and 367-of-452 shots (81.2percent) have come from beyond the three-point line & is one of 10 active players in Division I to have made at least 79.0 percent of his buckets from the bonus distance (minimum 149 3-pointers).
- Competed for the Ugandan National Team in AfroBasket 2021 & in 5 games, averaged 13.0 points (.488 FG%, .469 3FG% & 1.000 FT%), 3.4 rebounds, 2.5 assists & 1.2 steals.
- SDSU & MW career wins leader (113).
- Has been part of more wins (65) in MW games than any player in team and conference history.

As a Senior in 2022-23

MW Rankings: No. 13 in 3-point field goals

- Totaled a then season-best 8 points, including his first game of the year with multiple triples, at
- Equaled a then career-high with 14 points vs. Ohio State (11/21).
- Shot 66.7 percent (6-of-9) from the floor, 40.0 percent (2-of-5) from distance, w/ 8 rebs at 2022 Maui Invitational.
- Scored a career-high 20 points and shot 66.7 percent (6-of-9) from bonus distance in just 18 minutes of action vs. Occidental (12/2).
- Reached double figures for the third time in the season w/13 vs. New Mexico (1/14).
- Started the Utah State game (1/25) 7-of-7 from the bonus distance and finished w/ a career-high 25 points.

As a Senior in 2021-22

- Made seven starts in 29 total appearances, playing a career-high 23.5 minutes per game.
- Reached double-digit scoring six times and the Aztecs were 6-0 in those games, tripling his career total of double digit games (from 3 to 9).
- One of two players in the Mountain West to have at least 76 percent of his total field goals coming from beyond the arc (minimum: 50 field goals).

As a Junior in 2020-21

- Appeared in 27 games and earned the first start of his career vs. Colorado State (1/2).
- Set career-highs with 14 pts and five assists at Air Force (1/22).

As a Sophomore in 2019-20

- Appeared in 29 games off the bench, including a career-high 23 straight from Nov. 22-to-Feb. 22.
- A team high 71.4 percent of his field goals were from the bonus distance (20-of-28).

As a Redshirt Freshman in 2018-19

- Made his collegiate debut vs. Arkansas-Pine Bluff on Nov. 6, 2018, scoring two points in 11 minutes.
- Scored 13 points off the bench in the 3 games (most points off the bench for SDSU) at the Maui Jim Maui Invitational (MJMI), including going 3-for-5 (.600) from three-point range.

2022-23 GAME-BY-GAME STATISTICS CAL STATE FULLERTON 1-1 3-3 0-1-1 BRIGHAM YOUNG 0-1 0-1 0-0 1-1-2 2-3 2-3 2-2 at Stanford 1-2-3 vs. Ohio State 2-3 2-2 0-5-5 vs. Arizona 1-2 0-1 0-0 0-1-1 vs. Arkansas 0-2-2 16 0-1 0-1 2-2 **UC IRVINE** 2-4 1-3 1-2 0-0-0 OCCIDENTAL 18 7-11 6-9 0-0 1-0-1 TROY 1-6 1-5 0-0 1-1-2 vs. Saint Mary's 16 0-2 0-2 0-1 0-1-1 KENNESAW STATE UC SAN DIEGO 2-6 2-5 0-0 0-2-2 AIR FORCE 25 3-7 3-5 0-0 1-3-4 20 1-2 1-2 1-4 0-0-0 0 at UNLV 2-3 2-3 0-0 0-2-2 NEVADA 20 1-1 1-1 2-2 0-1-1 2 0 NEW MEXICO 21 4-6 3-5 2-2 1-2-3 13 at Colorado State 1-4 1-3 0-0 at Air Force 27 7-10 7-9 4-4 **UTAH STATE** SAN JOSE STATE 1-4 0-0 0-0-0 1-5 <u>at Nevada</u> 2-4 2-4 0-0 **BOISE STATE** 3-7 3-7 0-0 0-0-0 at Utah State 0-3 0-2 0-0 0-0-0 0 0 25 6-11 6-10 0-0 0-2-2 0-0-0 at Fresno State 0-1 0-0 0-1 COLORADO STATE 20 0-3 0-2 0-0 0-2-2 at New Mexico 19 1-4 0-2 0-0 1-1-2 at Boise State 18 1-1 1-1 0-0 0-1-1 0 0 0 WYOMING 5-7 4-5 0-0 0-1-1 3-6 1-4 0-0 vs. Colorado State 0-1-1 20 0-3 0-3 1-2 0-0-0 vs. San Jose State 2 0 0

MISCELLANEOUS STATS/SAN DIEGO STATE RECORD												
2022-	SDSU W/											
Double-Figure Scoring	6	5-1	15	13-								
15-Point Games	3	3-0	3	3-1								
Led SDSU in Scoring	3	3-0	4	4-1								
Led SDSU in Rebounding	1	1-0	2	2-1								
Led SDSU in Assists	1	1-0	4	3-								
Multiple Steals	2	2-0	11	10-								
Multiple 3-Pointers	12	10-2	37	31-								
One Turnover or Less	26	21-5	126	99-7								

Consecutive Games	Current	Long
Consecutive Games Played	13	36
Scoring A Point	5	26
One Turnover or Less	12	22
At Least One Three-Pointer	-	11

<u>Trending (entering the Mountain West Tournament)</u>

- Has 37 career games with multiple 3-pointers & the Aztecs are 31-6 in those games and have won 24 of the last 27.
- San Diego State is 64-16 (.800) in games in which Seiko has at least one 3-pointer and is 59-14 (.808) when he shoots at least 40.0 percent from the field.
- One of four Aztecs, since 1999-00, to record multiple seasons of shooting at least 41.0 percent from both the field and beyond the 3-point line with a minimum of 25 3-point attempts.
- His 112 career wins are the program record and is one of seven players in program history to earn 100-career victories.
- Has at least one 3-pointer in 20-of-28 appearances this season and multiple threes in 12 of those 20 games, including a career-high 7 vs. Utah State (1/25).
- Seven 3-ptrs vs. Utah State (1/25) matches the program record for a player coming off the bench.

SFIKO CARFFR STATISTICS

O E I I I	AFIKA AMERIK AIMITATIA																		
Year	G-GS	MinAvg.	FG-FGA	Pct.	3P-3PA	Pct.	FT-FTA	Pct.	OR	DR	Reb	Avg.	PF-D	AT	TO	BS	ST	Pts	Avg.
18-19	32-0	389-12.2	17-40	.425	14-33	.424	21-28	.750	3	28	31	1.0	27-0	20	19	1	9	69	2.2
19-20	29-0	359-12.4	28-65	.431	20-54	.370	7-9	.778	4	26	30	1.0	27-0	16	10	0	10	83	2.9
20-21	27-7	542-20.1	34-98	.347	27-82	.329	18-23	.783	6	48	54	2.0	39-0	37	19	0	15	113	4.2
21-22	29-7	681-23.5	50-121	.413	38-94	.404	15-22	.682	7	50	57	2.0	29-0	27	24	0	15	153	5.3
22-23	30-1	618-20.6	62-131	.473	51-107	.477	20-26	.769	8	35	43	1.4	32-0	23	20	1	11	195	6.5
TOTAL	147-15	2.589-17.6	191-455	.420	150-370	.405	81-108	.750	28	187	215	1.5	154-0	123	92	2	60	613	4.2

19 vs. Kennesaw State (12/12/22) Season 20 at Wright State (3/3/22)* Career 20 vs. Cleveland State (2/26/22)* 20 at Northern Kentucky (2/4/22)*

Rebounds

Season	7 vs. San Jose State (3/10/23)
Career	12 at West Virginia (11/9/21)*
	12 at Milwaukee (2/20/21)*
	12 vs. Cleveland State (2/5/21)*

Assists

Season	2 - 5x; last: vs. Wyoming (3/4/23)
Career	4 at Robert Morris (2/11/22)*
	4 vs. Michigan Dearborn (1/24/22)*

4 vs. Ohio Christian (1/7/22)* 4 vs. Cleveland State (3/9/21)*

4 vs. Northern Kentucky (3/8/21)*

Field Goals

8 vs. Kennesaw State (12/12/22) Season 8 vs. Kennesaw State (12/12/22) Career

Field Goals Attempted

13 vs. Kennesaw State (12/12/22) Season Career 14 vs. Purdue Fort Wayne (2/24/22)* 14 at Northern Kentucky (2/4/22)*

Three-Point Field Goals

4 vs. Occidental (12/2/22) Season 5 vs. Wright State (2/18/22)* Career

Three-Point FG Attempted

9 vs. Occidental (12/2/22) Season 10 vs. IUPUI (3/1/22)* Career

Free Throws

7 at Air Force (1/21/23) 7 vs. Brigham Young (11/11/22) 11 at Robert Morris (2/13/21)* Career

Free Throws Attempted

8 vs. Brigham Young (11/11/22) 15 at Robert Morris (2/13/21)*

Steals

Season	3 at Colorado State (1/18/23)
	3 vs. Brigham Young (11/11/22
Career	4 vs. IUPUI (3/1/22)*

4 vs. Purdue Fort Wayne (2/24/22)* 4 vs. Northern Kentucky (2/20/22)*

4 vs. Michigan Dearborn (1/24/22)*

4 vs. Youngstown State (3/2/21)*

4 at Robert Morris (2/13/21)*

4 vs. Detroit (2/23/21)*

Blocked Shots

2 vs. Colorado State (3/9/23) 2 vs. Wyoming (3/4/23)

2 vs. UC San Diego (12/20/22) 2 vs. Colorado State (3/9/23)

2 vs. Wyoming (3/4/23)

2 vs. UC San Diego (12/20/22)

2 vs. Cleveland State (3/9/21)*

2 at Milwaukee (2/20/21)*

2 vs. Youngstown State (1/16/21)*

2 vs. Wright State (1/2/21)*

Minutes Played

29:45 at Colorado State (1/18/23) nozna? Career 48 at Milwaukee (2/20/21)*

* - at Oakland



MICAH PARRISH (MIKE-uh)

GUARD/FORWARD • 6-6 • 200 • JUNIOR - TR ROCHESTER, MICH. (RIVER ROUGE HIGH/OAKLAND UNIVERSITY)

SDSU Record: 26-6 (.812) MW Record: 15-3 (.833)

2021-22 Horizon League All-Defensive Team 2020-21

Horizon League All-Freshman Team, Three-Time Horizon League Freshman of the Week

Quick Hits

- First name pronounced MIKE-uh.
- A wing who can score from all three levels, plays Aztec-level defense and is an accomplished re-
- A starter in his last 57 appearances at Oakland.

As a Junior (2022-23 Season)

- Debuted as an Aztec vs. Cal State Fullerton (11/7) and finished with 5 points, two assists and a steal in just shy of 21 minutes.
- Scored 9 points at Stanford (11/15), where he knocked down multiple threes for the first time as an Aztec, and for the 19th time in his collegiate career.
- Hit the game-winner against UC Irvine (11/29) when he drained a 3-pointer from the corner with 2 seconds left, putting the Aztecs up 71-69 to seal the win.
- In his first start as an Aztec, reached double figure scoring, 14 pts vs. Occidental (12/2), for the third time in the last five games.
- Set season-best in points (19), field goals (8) and matched a season-high with 13 field goal attempts (13) vs. Kennesaw State (12/12).
- Is the second Aztec (also: Winston Shepard) since at least 1999-00 to go scoreless from the floor, but be successful on at least 7 free throws without a miss (at Air Force, 1/21).
- Matched season-best w/ 6 rebs & added 12 points at Utah State (2/8).

As a Sophomore at Oakland (2021-22 Season)

Horizon League Rankings: No. 6 in steals per game, No. 7 in free-throw percentage, No. 8 in steals, No. 8 in minutes per game, No. 9 in free throws, No. 15 in minutes

NCAA Rankings: No. 105 in steals per game, No. 115 in steals, No. 122 in minutes per game, No. 154 in free-throw percentage, No. 285 in free throws, No. 314 in minutes

- A starter in each of his 30 appearances.
- Reached double figure scoring in 19 games, including three times reaching a career high 20 points at Northern Kentucky (2/4). Cleveland State (2/26) and at Wright State (3/3).
- Recorded two double doubles 10 points and 12 rebounds at West Virginia (11/9) and 15 points and 11 rebounds at Bowling Green (12/7).
- Shot at least 40.0 percent in 17 contests and 50.0 percent or better in 12 games.
- His 179 rebounds were the second most on the squad.
- Totaled double digit rebounds in three contests: matching his career-high with 12 at West Virginia (11/9) and 11 each at Bowling Green (12/7) and at Wright State (2/5).
- Grabbed at least five boards in 20 games and the Golden Grizzlies were 14-6 in those contests.
- No. 3 among Golden Grizzlies in steals (51) and assists (43).
- Among 13 games with multiple assists, Oakland was 11-2 in those contests.
- His 1.15:1 steal to turnover ratio, would have ranked No. 2 on the 2021-22 Aztecs.
- Would have been the fourth player in the MW in 2021-22 to have scored 363 points, dished out 43 assists, and totaled 51 steals. Add in his 179 rebounds and he is one of two and the only one who will compete in the Mountain West in 2022-23.
- In games in which he had multiple steals, Oakland was 12-5, and he averaged 2.6 thefts per

2022-23 GAME-BY-GAME STATISTICS													
Opponent	GS	MP	FG	3FG	FT	O-D-R	PF	TP	Α		S	В	
CAL STATE FULLERTON		21	1-3	1-1	2-2	0-0-0	0	5	2	1	1	0	
BRIGHAM YOUNG		19	0-3	0-2	7-8	0-2-2	0	7	2	_1_	3	0	
at Stanford		18	3-7	2-5	1-1	0-2-2	4	9	0	0	0	0	
vs. Ohio State		23	6-8	3-5	0-1	0-5-5	1	15	_1_	0	0	0	
vs. Arizona		25	4-7	2-5	0-0	0-4-4	2	10	0	2	1	0	
vs. Arkansas		28	0-4	0-4	2-2	0-1-1	2	2	1	2	1	0	
UC IRVINE		21	3-7	2-3	1-2	2-3-5	1	9	0	2	1	0	
OCCIDENTAL	*	25	5-11	4-9	0-1	0-2-2	0	14	0	2	1	_0	
TROY		14	0-4	0-2	0-0	0-2-2	1	0	0	2	1	0	
vs. Saint Mary's		18	1-4	1-2	1-2	0-1-1	1	4	0	1	0	0	
KENNESAW STATE		26	8-13	3-7	0-1	0-2-2	4	19	0	0	2	0	
UC SAN DIEGO		21	2-6	1-3	0-0	2-4-6	2	5	0	_1_	1	_2	
AIR FORCE		12	1-3	1-3	3-3	0-1-1	2	6	0	2	0	0	
at UNLV		18	2-5	0-2	0-0	2-3-5	1	4	1	2	2	_1	
at Wyoming		24	2-4	1-3	0-0	0-4-4	4	5	1	2	1	_1	
NEVADA		15	1-6	0-2	1-2	1-3-4	2	3	1	2	0	_1	
NEW MEXICO		20	3-8	0-4	3-4	2-2-4	_1_	9	0	_1_	0	0	
at Colorado State		30	5-5	3-3	2-3	3-2-5	2	15	0	2	3	0	
at Air Force		24	0-4	0-1	7-7	0-2-2	3	7	2	0	0	0	
UTAH STATE		21	2-6	2-4	3-4	1-1-2	0	9	1	0	1	0	
SAN JOSE STATE		20	1-2	0-0	0-0	1-2-4	2	2	1	1	1	0	
at Nevada		24	1-4	1-3	3-4	1-2-3	4	6	0	0	0	0	
BOISE STATE		23	2-4	0-1	0-0	1-4-5	3	4	0	1	0	0	
at Utah State		21	5-10	2-4	0-0	3-3-6	5	12	0	1	1	0	
UNLV		24	4-8	1-4	0-0	1-3-4	3	9	1	1	1	0	
at Fresno State		19	2-8	2-3	0-0	0-3-3	1	6	0	1	0	0	
COLORADO STATE		19	4-8	3-5	1-2	1-1-2	1	12	1	0	2	0	
at New Mexico		20	3-5	1-1	0-0	0-1-1	1	7	2	1	0	0	
at Boise State		24	3-6	2-3	3-3	0-3-3	3	-11	-1	- 1	0	1	
WYOMING		25	2-6	2-4	0-0	2-4-6	2	6	2	1	1	2	
vs. Colorado State		24	1-5	1-4	3-4	0-4-4	1	6	1	0	1	2	
vs. San Jose State		20	3-12	1-4	2-2	3-4-7	3	9	0	0	0	0	
ALIC CELL AND OU		/-			CTAT								

MISCELLANEOUS STATS/SAN DIEGO STATE & OAKLAND RECORD

2022-	·23 Season		Career	
Category	Games	W/L	Games	SDSU/OAK W/L
Double-Figure Scoring	8	6-2	41	23-18
15-Point Games	3	3-0	19	10-9
10-Rebound Games	0	0-0	5	0-5
Double Doubles	0	0-0	4	0-4
Led TEAM in Scoring	1	1-0	5	4-1
Led TEAM in Rebounding	1	1-0	13	3-10
Led TEAM in Assists	1	1-0	4	3-1
Multiple Three-Pointers	13	11-2	31	20-11
One Turnover or Less	22	18-4	55	33-22
		1		

Consecutive Games	Current	Lond
Consecutive Games Played	51	51
Scoring A Point	23	58
One Turnover or Less	16	16

^{* -} Denotes an active streat

As a Freshman at Oakland (2020-21 Season)

Horizon League Rankings: No. 1 in steals, No. 3 in steals per game, No. 9 in minutes, No. 10 in offensive rebounds, No. 11 in rebounds, No. 14 in double doubles NCAA Rankings: No. 34 in steals, No. 82 in steals per game, No. 137 in offensive rebounds, No. 186 in rebounds, No. 212 in minutes, No. 333 in double doubles

- Made his college debut at Xavier (11/25) grabbing eight rebounds, dishing out an assist and having three steals with two points.
- Among 29 appearances, earned a starting assignment in each of the last 27 games.
- Shot over 40.0 percent in 21 games, over 50.0 percent in 19, over 60.0 percent in 15 and 70.0 percent or higher in nine.

Trending (entering the Mountain West Tournament)

- In his last seven games, is averaging 9.0 pts on .451 shooting (23-of-51), .542 from distance (13-of-24) with 3.6 rebounds.
- In 13 games as an Azter, in which he's hit multiple 3-pointers, the team is 11-2 and he is averaging 11.3 points & shooting 51.0 percent from the floor (52-of-102) and .533 (32-of-60) from beyond the arc.
- In 14 games this season in which he has grabbed at least four rebounds, the Aztecs are 12-2.
- In MW games this season, is averaging 7.4 points, 3.6 rebounds and 0.8 assists & 48.8 percent of his buckets are from the bonus distance (21-of-43).

PARRISH CAREER STATISTICS *-at														Oakland					
Year	G-GS	MinAvg.	FG-FGA	Pct.	3P-3PA	Pct.	FT-FTA	Pct.	OR	DR	Reb	Avg.	PF-D	AT	TO	BS	ST	Pts	Avg.
20-21*	29-27	842-29.0	93-169	.550	15-43	.349	53-75	.707	69	98	167	5.8	79-3	33	32	15	50	254	8.8
21-22*	30-30	1030-34.3	114-259	.440	47-133	.353	88-110	.800	50	129	179	6.0	74-3	43	56	7	51	363	12.1
22-23	32-1	691-21.6	80-196	.408	42-106	.396	45-58	.776	26	81	107	3.3	62-1	21	33	10	26	247	7.7
TOTAL	91-58	2 553-28 1	287-624	460	104-282	360	186-243	765	145	308	453	5.0	211-7	97	121	32	127	264	9.5

Points

Season 3 vs. Occidental (12/2/22)
Career 3 vs. Occidental (12/2/22)

Rebounds

Season 2 vs. Occidental (12/2/22) Career 2 vs. Occidental (12/2/22)

Assists

Season 2 vs. Kennesaw State (12/12/22)
Career 2 vs. Kennesaw State (12/12/22)

Field Goals

| Season | 1 vs. Occidental (12/2/22) | Career | 1 vs. Occidental (12/2/22) |

1 vs. New Mexico (1/31/22) 1 vs. UNLV (1/24/22)

1 vs. UNLV (1/24/22) 1 vs. San Jose State (2/8/21)

1 vs. Wyoming (1/28/21) 1 vs. Texas Southern (11/5/19)

Field Goals Attempted

Season 4 vs. Occidental (12/2/22)
Career 4 vs. Occidental (12/2/22)

Three-Point Field Goals

Season 1 vs. Occidental (12/2/22) Career 1 vs. Occidental (12/2/22)

Three-Point FG Attempted

Season 2 vs. Occidental (12/2/22) Career 2 vs. Occidental (12/2/22)

Free Throws

Season

Career 1 vs. Cal Poly (12/28/19)

Free Throws Attempted

Season

areer 2 vs. Cal Poly (12/28/19)

Steals

Season Career 1 vs. Occidental (12/2/22) 1 vs. Occidental (12/2/22)

1 vs. UNLV (1/24/22)

1 vs. San Jose State (2/8/21) 1 vs. Wyoming (1/30/21)

1 at Air Force (1/22/21) 1 vs. Texas Southern (11/5/19)

Blocked Shots

Season

Career

Minutes Played

Season 11:13 vs. Occidental (12/2/22) Career 11:13 vs. Occidental (12/2/22)



4 • JARED BARNETT

GUARD ● 6-1 ● 155 ● SENIOR - SQ PLAYA VISTA, CALIF. (WESTCHESTER HIGH)

SDSU Record: 33-1 (.970) MW Record: 18-0 (1.000)

2020-21

Mountain West Scholar-Athlete, Academic All-Mountain West

Quick Hits

A non-scholarship player who has appeared in 34 games in his four seasons as an Aztec.

As A Senior (2022-23 Season)

- Had a rebound and an assist, both matching a career-high, vs. Cal State Fullerton (11/7).
- Sank a 3-pointer and grabbed two rebounds in a career-high 11 minutes vs. Occidental (12/2).
- Dished out a career-high two assists vs. Kennesaw State (12/12).

As A Junior (2021-22 Season)

- Made eight appearances all off the bench, with his season debut coming vs. Georgetown (11/25).
- Saw a career-high 18 minutes of action, including a season-high 3:13 vs. New Mexico (1/31).
- Scored buckets against UNLV (1/24) and New Mexico (1/31) matching a career high.
- Snatched his first offensive board vs. UNLY (1/24) and had a defensive rebound vs. Colorado State (1/8).
- Lone assists came vs. New Mexico (1/31) and had a steal vs. UNLV (1/34).

As A Sophomore (2020-21 Season)

- Made his season debut vs. UC Irvine (11/27) and grabbed his first collegiate rebound.
- In a season-high 3:44 of action vs. St. Katherine (12/2) picked up his first assist and attempted his first shot of the season.
- Grabbed his first steal of the year at Air Force (1/22).
- Sank his first bucket of the season vs. Wyoming (1/28).
- Had an assist & a steal vs. Wyoming (1/30).
- Scored his second bucket of the year vs. San Jose State (2/8) and added a steal and rebound in the game.
- Totaled one assist vs. Syracuse in the NCAA Tournament (3/19).

As A Freshman (2019-20 Season)

- Made his collegiate debut vs. Texas Southern (11/5).
- Averaged 0.3 points, 0.2 assists, 0.1 steals in 1.6 minutes per game.
- Went 1-of-6 from the floor (16.7 percent) and 1-of-2 from the free throw line (50.0 percent).
- Bucket came vs. Texas Southern where he also picked up his steal.
- Free throw was hit against Cal Poly (12/28), where he also recorded his first collegiate assist.
- Second assist came versus New Mexico (2/11).
- Saw a season-high four minutes of floor time against San Diego Christian (12/18).
- Appeared in a season-high three consecutive games, from 12/18 (vs. San Diego Christian) to 12/28 (vs. Cal Poly).

High School

- A 2019 graduate of Westchester High School in Los Angeles, Calif.
- Earned second-team All-Western League honors as a senior after averaging 13.0 points, 6.0 assists and 3.0 rebounds per game.
- Helped guide the Comets to a 24-5 record and a berth in the Los Angeles City Section finals in 2018-19.
- Was named to the academic honor roll in each of his four years.
- Also competed in track and field.

2022-23 GAME-BY-GAME STATISTICS												
Opponent	GS MP	FG	3FG	FT	O-D-R	PF	TP	Α	TO	S	В	
CAL STATE FULLERTON	4	0-0	0-0	0-0	0-1-1	0	0	1	2	0	0	
BRIGHAM YOUNG	DNP											
at Stanford	DNP											
vs. Ohio State	DNP											
vs. Arizona	DNP										_	
vs. Arkansas	DNP											
UC IRVINE	DNP										_	
OCCIDENTAL	11	1-4	1-2	0-0	1-1-2	_1_	3	0	_1_	1	0	
TROY	DNP											
vs. Saint Mary's	DNP											
KENNESAW STATE	5	0-1	0-0	0-0	0-0-0	1	0	2	1	0	0	
UC SAN DIEGO	DNP										_	
AIR FORCE	DNP										_	
at UNLV	INJ											
at Wyoming	INJ											
NEVADA	INJ											
NEW MEXICO	INJ										_	
at Colorado State	DNP										_	
at Air Force	DNP											
UTAH STATE	DNP											
SAN JOSE STATE	1	0-0	0-0	0-0	0-0-0	0	0	0	0	0	0	
at Nevada	DNP										_	
BOISE STATE	1	0-0	0-0	0-0	0-0-0	0	0	0	0	0	0	
at Utah State	DNP											
UNLV	DNP											
at Fresno State	DNP										_	
COLORADO STATE	2	0-1	0-1	0-0	0-0-0	0	0	0	0	0	0	
at New Mexico	DNP										_	
at Boise State	DNP											
WYOMING	1	0-1	0-0	0-0	0-0-0	0	0	0	0	0	0	
vs. Colorado State	DNP										_	
vs. San Jose State	1	0-0	0-0	0-0	0-0-0	0	0	0	0	0	0	

MISCELLANEOUS STATS/SAN DIEGO STATE RECORD											
2022- Category	23 Season Games	SDSU W/L	Career Games	SDSU W/L							
Double-Figure Scoring	0	0-0	0	0-0							
15-Point Games	0	0-0	0	0-0							
Led SDSU in Scoring Led SDSU in Rebounding Led SDSU in Assists	0 0 0	0-0 0-0 0-0	0 0 0	0-0 0-0 0-0							
Multiple Three-Pointers One Turnover or Less	0	0-0 6-0	0 32	0-0 31-1							

Consecutive Games	Current	Long
Consecutive Games Played	1	
Without Fouling Out	34	34
Scoring A Point	-	7
At Least One Three-Pointer	-	1
One Turnover or Less	7	27

^{* -} Denotes an active streak

BARN	JETT	CAR	EED	CTAT	гіст	'I <i>C</i> C
BAKI	WFII	LΔK	FFK	SIA	1131	11.

Year	G-GS	MinAvg.	FG-FGA	Pct.	3P-3PA	Pct.	FT-FTA	Pct.	OR	DR	Reb	Avg.	PF-D	AT	TO	BS	ST	Pts	Avg.
19-20	10-0	16-1.6	1-6	.167	0-1	.000	1-2	.500	0	0	0	0.0	5-0	2	2	0	1	3	0.3
20-21	8-0	17-2.1	2-3	.667	0-0	.000	0-0	.000	0	2	2	0.3	1-0	4	3	0	3	4	0.5
21-22	8-0	18-2.3	2-4	.500	0-0	.000	0-0	.000	1	1	2	0.3	0-0	1	1	0	1	4	0.5
22-23	8-0	26-3.3	1-7	.143	1-3	.333	0-0	.000	1	2	3	0.4	2-0	3	4	0	1	3	0.4
TOTAL	34-0	77-2.3	6-20	.300	1-4	.250	1-2	.500	2	5	7	0.2	8-0	10	10	0	6	14	0.4

Points

Season 23 at Wyoming (1/7/23) Career 23 at Wyoming (1/7/23)

Rebounds

Season 7 vs. UNLV (2/11/23) Career 7 vs. UNLV (2/11/23)

Assists

Season 7 vs. UNLV (2/11/23) Career 7 vs. UNLV (2/11/23)

Field Goals

Season 8 at Wyoming (1/7/23) Career 8 at Wyoming (1/7/23)

Field Goals Attempted

Season 15 at Wyoming (1/7/23) Career 15 at Wyoming (1/7/23)

Three-Point Field Goals

 Season
 5 at Wyoming (1/7/23)

 Career
 5 at Wyoming (1/7/23)

Three-Point FG Attempted

Season 11 at Wyoming (1/7/23) Career 11 at Wyoming (1/7/23)

Free Throws

| Season | 5 vs. Colorado State (2/21/23) | 5 vs. Saint Mary's (12/10/22) | Career | 5 vs. Colorado State (2/21/23) | 5 vs. Saint Mary's (12/10/22) |

5 vs. UC Riverside (11/9/21)

5 vs. Nevada (3/12/21)

Free Throws Attempted
Season 8 vs. Saint Mary's (12/10/22)
Career 8 vs. Saint Mary's (12/10/22)

Steals

Season 6 vs. Brigham Young (11/11/22) Career 6 vs. Brigham Young (11/11/22)

Blocked Shots

| Season | 1 vs. UC Irvine (11/29/22) | 1 at Stanford (11/15/22) | Career | 1 vs. UC Irvine (11/29/22) | 1 at Stanford (11/15/22) | 1 at Utah State (1/26/22) | 1 vs. Boise State (1/22/22) | 1 vs. Colorado State (1/8/22) |

1 vs. Long Beach State (11/30/21) 1 vs. Pepperdine (12/6/20)

Minutes Played

Season 36:12 at Utah State (2/8/23) Career 35:12 at Utah State (2/8/23)



5 • LAMONT BUTLER

Opponent
CAL STATE FULLERTON

BRIGHAM YOUNG

vs. Ohio State

vs. Arizona

vs. Arkansas

UC IRVINE

OCCIDENTAL

vs. Saint Mary's

UC SAN DIEGO

AIR FORCE

at Wyoming

NEW MEXICO

at Air Force

UTAH STATE

at Nevada BOISE STATE

at Utah State

at Fresno State

at New Mexico

at Boise State

vs. Colorado State

vs. San Jose State

WYOMING

COLORADO STATE

at Colorado State

SAN JOSE STATE

NEVADA

KENNESAW STATE

TROY

GUARD ◆ 6-2 ◆ 195 ◆ JUNIOR - 2L MORENO VALLEY, CALIF. (RIVERSIDE POLY HIGH)

SDSU Record: 68-19 (.781) MW Record: 41-10 (.804) 2022-23
Mountain West All-Defensive Team, Third Team All-Mountain West
2021-22

Mountain West All-Defensive Team
Paycom Wooden Legacy All-Tournament Team
2020-21

Mountain West Scholar-Athlete, Academic All-Mountain West

0-2-2

0-2-2

0-0-0

0-4-4

1-3-4

0-2-2

0-3-3

0-1-1

0-3-3

0-2-2

0-0-0

0-2-2

0-1-1

0-2-2

1-2-3

0-2-2

0-3-3

0-2-2

0-2-2

1-2-3

2-2-4

0-3-3

2-3-5

0-3-3

0 6

16

15

2022-23 GAME-BY-GAME STATISTICS

23 5-10 1-4 0-0 0-3-3

23 2-4 1-2 0-0

31 6-12 1-3 2-2

23 4-7 1-2 0-2

21 3-6 0-2 0-0

28 5-15 5-11 2-2

3-7

22 0-6

24 2-8

26

24

24

30 3-7

4-5

3-9 1-5 2-2

3-7 1-3 1-3

1-6

3-8

31 5-9

34 7-14

32 3-11

24 2-5

3-5 2-3 1-2

2-8 0-2 0-0

0-3 0-0

1-4 0-0

0-1 5-8

1-3 0-0

1-1 0-0

2-5 3-4

2-4 3-4

1-4 4-4

2-2 2-2

1-3 0-0

1-5 0-0

2-4 0-0

1-1 0-0

1-2 2-3

3-7 0-1 1-2

1-6 0-2 0-0

3-4 0-1 5-5

22 0-3 0-2 0-0

33 5-14 2-6 4-5

36 2-12 0-3 0-0

FG 3FG FT O-D-R PF

Quick Hits

- A physical guard who can score from all three levels and is an elite defender.
- Was the only Aztec true freshman (2020-21) to start back-to-back games since Nathan Mensah on March 15 & 16, 2019 and is just the third freshman in the last five seasons to start a game for SDSU (Matt Mitchell & Nathan Mensah).
- Is the 25th Aztec since the start of the 1999-00 season to finish a game with a 6:1 assists-to-turnover ratio (vs. Cal State Fullerton - 11/7/22) and if you include his 4 steals, he is one of two SDSU players, and the first since Deandre Moore vs. Wyoming on 3/1/01.
- Since the start of the Dutcher/Fisher era (1999-00) is just the second Aztec to have four steals &
 a 6:1 assist-to-turnover ratio in a game (also Deandre Moore vs. Wyoming on March 1, 2001). He
 did it in the season opener vs. Cal State Fullerton (11/7).

As a Junior (2022-23 Season)

MW Rankings: No. 4 in steals, No. 11 in assists-to-turnover ratio, No. 12 in assists

- Scored 11 pts vs. Cal State Fullerton (11/7) with three boards and a game-high 6 assists & 1
 turnover and four steals. Since the start of the Dutcher/Fisher era (1999-00) he is just the second
 Aztec to have four steals and a 6:1 assist-to-turnover ratio in a game (also Deandre Moore vs.
 Wyoming on March 1, 2001).
- Back-to-back double digit scoring games for the first time this season, at Stanford (11/15) & vs.
 Ohio State (11/21), incl. a season-best 15 pts. vs. Ohio State, where he matched a career-high six FG
- Set a career-high with 23 points at Wyoming (1/7) with a career-best five 3-pointers and overall
 eight made field goals.
- Scored in double figures for the first time eight games w/ 11 vs. CSU (2/21), his longest stretch
 of the senson
- Hit the game-winning three at New Mexico (2/25) to secure at least a share of the MW RS title.

As a Sophomore (2021-22 Season)

MW Rankings: No. 2 in steals

NCAA Rankings: No. 104 in steals per game, No. 191 in steals

- In the first seven games, averaged 9.7 points on 45.8 percent shooting (22-of-48), 47.1 percent from distance (8-of-17) and 72.7 percent from the line (16-of-22), 2.1 rebounds and 2.0 assists, before a wrist injury sidelined him for 40 days.
- Led the team and was second in the Mountain West in steals (46).
- Scored a career-best 16 points (6-of-6 FG & 3-of-3 3FG) vs. Georgetown in the semifinal of the Paycom Wooden Legacy (the first SDSU player in 26 seasons to post a perfect night shooting from the field with at least six field goal attempts and at least three 3-point field goal attempts).

As A Freshman (2020-21 Season)

- Is the only player, regardless of class, to compile at least 13 points & five steals off the bench (at Utah State on 1/16/21) for SDSU in the last 26 years.
- Combine his 13 pts & 5 steals at Utah State & he is just the third San Diego State true freshman
 to have at least that many points and steals in a game since the start of the 1996-97 season
 (Kyle Spain & Richie Williams in 2005-06).
- His 13 pts at Utah State (1/16) are the most by a San Diego State true freshman since Matt Mitchell scored 17 points at Air Force on Feb. 21, 2018.

MISCELLANEOUS STATS/SAN DIEGO STATE RECORD

24 2-7

2022-	23 Season		Career	
Category	Games	SDSU W/L	Games	SDSU W/L
Double-Figure Scoring	11	10-1	23	19-4
15-Point Games	5	5-0	7	6-1
Led SDSU in Scoring	3	3-0	5	4-1
Led SDSU in Rebounding	0	0-0	0	0-0
Led SDSU in Assists	11	10-1	19	17-2
Multiple Three-Pointers	8	8-0	15	12-3
Multiple Steals	13	12-1	33	29-4
One Turnover or Less	12	11-1	44	37-7

Consecutive Games	Current	Lon
Consecutive Games Played	52	52
Scoring A Point	2	3
One Turnover or Less	-	

^{* -} Denotes an active streak

Trending (entering the Mountain West Tournament)

- The team is 66-19 in games in which he has played, and is 44-13 in his starts.
- His 10 assists in the first two games of 2022-23 equal the best two game total in his collegiate career and he then equaled it in the second and third games of the campaign.
- In MW games this year, is averaging 8.6 pts. on 56-of-142 (39.4 percent) from the field, 20-of-59 (33.9 percent) from beyond the arc and 23-of-28 (82.1 percent) from the line.
- In games in which he has one or fewer turnovers San Diego State has a 36-7 record & in games in which he has started and recorded one or fewer turnovers, SDSU is 18-5.
- Has 13 games of three or more steals and in those contests San Diego State has an 12-1 record.
- In his first two seasons, 55 total games, had 12 double figure scoring games, versus 10 in 30 games this season.

RIITIFR CARFER STATISTICS

POIL	FIX AV	KLLK JIAI	131163																
Year	G-GS	MinAvg.	FG-FGA	Pct.	3P-3PA	Pct.	FT-FTA	Pct.	OR	DR	Reb	Avg.	PF-D	AT	TO	BS	ST	Pts	Avg.
20-21	28-2	349-12.4	40-101	.396	9-31	.290	32-48	.667	5	43	48	1.7	49-1	43	35	1	24	121	4.3
21-22	27-25	685-25.4	70-179	.391	23-70	.329	34-44	.773	11	46	57	2.1	67-1	57	53	4	46	197	7.3
22-23	32-31	813-25.4	101-251	.402	33-98	.337	43-59	.729	12	69	81	2.5	87-1	103	64	2	49	278	8.7
TOTAL	87-58	1.846-21.2	211-531	.397	65-199	.327	109-151	.722	28	158	186	2.1	203-3	203	152	7	119	596	6.9

8 vs. Occidental (12/2/22)

Rebounds

3 vs. Occidental (12/2/22) Season

Assists

1 vs. Occidental (12/2/22)

Field Goals

3 vs. Occidental (12/2/22)

Field Goals Attempted

5 vs. Occidental (12/2/22)

Three-Point Field Goals

Three-Point FG Attempted

Free Throws

2 vs. Occidental (12/2/22)

Free Throws Attempted

2 vs. Occidental (12/2/22)

Steals

Season

Blocked Shots

Season 1 vs. Occidental (12/2/22)

Minutes Played

Season 13:54 vs. Occidental (12/2/22)



DEMARSHAY JOHNSON JR.

FORWARD ● 6-10 ● 235 ● REDSHIRT FRESHMAN - HS OAKLAND, CALIF. (SALESIAN COLLEGE PREP)

SDSU Record: 7-0 (1.000) MW Record: 3-0 (1.000)

Quick Hits

In four high school seasons, led his team to a 101-12 record, including a 37-0 mark in Tri-County Athletic League (TCAL) play.

As A Sophomore (2022-23 Season)

- Appeared in his first game as an Aztec playing 4 minutes vs. Cal State Fullerton (11/7).
- Scored a season-high eight points in the win over Occidental (12/2), also added 3 rebs, a block

As A Freshman (2021-22 Season)

Utilized his redshirt season.

High School

- A 2021 graduate of Salesian College Prep in Richmond, California.
- A three-star recruit according to Rivals and 247Sports, who also had him rated as the No. 27 center in the nation.
- The program won three TCAL championships and back-to-back (2017-18 & 2018-19) CIF North Coast Section Division III titles.
- As a sophomore earned honorable mention All-TCAL distinction as Salesian went 31-1, including 10-0 in league play.
- As a junior (2019-20) Salesian posted a 25-7 record, were TCAL champions with a 10-0 mark, and reached the semifinals of the CIF North Coast Section Open Division playoffs.
- In each of his first three years, Salesian finished the season nationally ranked No. 16 (2017-18), No. 14 (2018-19) and No. 31 (2019-20) according to maxpreps.com.
- Selected San Diego State among offers from UNLV, Pepperdine, and Cal Poly among others.

	2022-23	GAM	E-BY-	GAN	IE STAT	ISTI	CS				
Opponent	GS MP	FG	3FG	FT	O-D-R	PF	TP	Α	TO	S	В
CAL STATE FULLERTON	4	0-0	0-0	0-0	0-0-0	1	0	0	0	0	0
BRIGHAM YOUNG	DNP										_
at Stanford	DNP										_
vs. Ohio State	DNP										
vs. Arizona	DNP										
vs. Arkansas	DNP										
UC IRVINE	DNP										
OCCIDENTAL	14	3-5	0-0	2-2	1-2-3	0	8	1	1	0	_1
TROY	DNP										
vs. Saint Mary's	DNP										
KENNESAW STATE	6	0-0	0-0	0-0	0-1-1	0	0	0	2	0	0
UC SAN DIEGO	DNP										
AIR FORCE	DNP										_
at UNLV	DNP										
at Wyoming	DND										_
NEVADA	DNP										
NEW MEXICO	DNP										_
at Colorado State	DNP										
at Air Force	DNP										
UTAH STATE	DNP										
SAN JOSE STATE	DNP										_
at Nevada	DNP										
BOISE STATE	1	0-0	0-0	0-0	0-1-1	0	0	0	0	0	0
at Utah State	DNP										_
UNLV	DNP										_
at Fresno State	DNP										
COLORADO STATE	2	0-0	0-0	0-0	0-0-0	0	0	0	0	0	0
at New Mexico	DNP										
at Boise State	DNP										
WYOMING	1	0-0	0-0	0-0	0-0-0	0	0	0	0	0	0
vs. Colorado State	DNP										_
vs. San Jose State	1	0-0	0-0	0-0	0-0-0	0	0	0	_1_	0	0

MISCELLANEOUS STATS/SAN DIEGO STATE RECORD											
2022-7	23 Season Games	SDSU W/L	Career Games	SDSU W/L							
Double-Figure Scoring	0	0-0	0	0-0							
15-Point Games	0	0-0	0	0-0							
Double Figure Rebounds	0	0-0	0	0-0							
Led SDSU in Scoring	0	0-0	0	0-0							
Led SDSU in Rebounding	0	0-0	0	0-0							
Led SDSU in Assists	0	0-0	0	0-0							
Multiple Blocked Shots	0	0-0	0	0-0							
One Turnover or Less	6	6-0	6	6-0							
Consecutive Games	Current	Long									
Consecutive Games Played	1	1*									
Without Fouling Out	7	6*									
Scoring A Point		1									
One Turnover or Less	4	4*									
* - Denotes an active streak											

JOHNSON JR. CAREER STATISTICS

		,,,,,,,,,,,,,,,,,,,,,,,,,,,,,,,,,,,,,,,																	
Year	G-GS	MinAvg.	FG-FGA	Pct.	3P-3PA	Pct.	FT-FTA	Pct.	OR	DR	Reb	Avg.	PF-D	ΑT	TO	BS	ST	Pts	Avg.
22-23	7-0	29-4.1	3-5	.600	0-0	.000	2-2	1.000	1	4	5	0.7	1-0	1	4	1	0	8	1.1

21 at UNLV (12/31/22) Season 21 vs. Arizona (11/22/22) 21 vs. Brigham Young (11/11/22) Career 39 vs. Abilene Christian (3/11/22)*

Rebounds

6 at UNLV (12/31/22) Season Career 8 vs. Utah Valley (1/12/22)*

Assists

7 vs. Boise State (2/3/23) Season 13 vs. Portland (12/30/20)* Career

Field Goals

6 vs. UC San Diego (12/20/22) 6 vs. Arizona (11/22/22) 6 vs. Brigham Young (11/11/22) 6 vs. Cal State Fullerton (11/7/22) Career 12 vs. UC San Diego (12/12/21)*

6 at New Mexico (2/25/23)

Field Goals Attempted

16 vs. Arizona (11/22/22) Season 24 at Long Beach State (12/6/20)*

Three-Point Field Goals

4 at New Mexico (2/25/23) 4 at UNLV (12/31/22) 4 vs. UC San Diego (12/20/22) 4 vs. Cal State Fullerton (11/7/22)

5 at California Baptist (3/5/21)* Career 5 at Dixie State (2/6/21)*

5 at Long Beach State (12/6/20)*

Three-Point FG Attempted 9 at New Mexico (2/25/23) Season Career 12 at California Baptist (3/5/21) *

Free Throws

9 at UNLV (12/31/22) Season 17 vs. Abilene Christian (3/11/22)* Career

Free Throws Attempted

11 at UNLV (12/31/22) Season 20 vs. Abilene Christian (3/11/22)* Career

Steals

4 at Stanford (11/15/22) Season 6 vs. UC San Diego (12/12/21)* Career 6 vs. McNeese (12/1/21)*

Blocked Shots

2 vs. UNLV (2/11/23) 2 vs. UNLV (2/11/23) Career 2 vs. CSUN (11/30/20)*

Minutes Played

35:46 vs. Troy (12/5/22) 42 at California Baptist (1/17/22) *

* - at Seattle U

12 • DARRION TRAMMELL (DAIRY-on trah-MEL)

GUARD • 5-10 • 175 • SENIOR - TR

MARIN CITY, CALIF. (ST. IGNATIUS HIGH/CITY COLLEGE OF SAN FRANCISCO/SEATTLE U)

SDSU Record: 25-6 (.806) MW Record: 15-3 (.833)

2021-22 NABC First Team All-District 6, First Team All-WAC, All-Defensive Team & All-Tournament Team **2020-21**

2022-23 GAME-BY-GAME STATISTICS

NABC First Team All-District 6, First-Team All-WAC, All-Newcomer Team & All-Tournament Team

Quick Hits

- Can play both point and shooting guard & score from all three levels.
- One of four players in Division I who totaled at least 539 points, dished out at least 157 assists and had a 1.73:1 assist-to-turnover ratio and if you add his 5-10 height to the mix, he is the only player to accomplish those statistics in 2021-22.
- Left Seattle U ranked on its career lists, No. 2 in free throw percentage (.840), No. 2 in steals average (2.3/g), No. 3 in assists average (5.1), No. 9 in steals (123) and No. 10 in scoring average (18.7 ppg).
- Mountain West Player of the Week (Nov. 14)

As a Senior (2022-23 Season)

MW Rankings: No. 3 in assist-to-turnover ratio, No. 9 in steals, No. 10 in assists NCAA Rankings: No. 94 in assist-to-turnover ratio

- Made his Aztec debut vs. Cal State Fullerton (11/7) & totaled a team-high 18 pts on 6-of-7 shooting, incl. 4-of-5 from behind the arc.
- Is the first Aztec to shoot at least .857 (6-of-7 FG) with a minimum 6 made field goals in his SDSU debut since at least the start of the 1996-97 season.
- Led the team with six assists and four steals at Stanford (11/15).
- Matched a season-best w/ 21 pts. vs. Arizona (11/22).
- Tallied 44 points (14.7 ppg.) over three games at the Maui Jim Maui Invitational.
- Set a season-best w/ 6 rebs. at UNLV (12/31)

As a Junior at Seattle U (2021-22 Season)

WAC Rankings: No. 1 in assists, No. 1 in assists per game, No. 1 in steals, No. 1 in steals per game, No. 2 in free throws, No. 3 in free throw attempts, No. 5 in points, No. 5 in free-throw percentage, No. 5 in points per game, No. 6 in field goal attempts, No. 6 in minutes per game, No. 7 in field goals, No. 7 in field-goal percentage, No. 8 in assist-to-turnover ratio, No. 8 in minutes, No. 9 in 3-point field goal attempts

NCAA Rankings: No. 5 in steals, No. 5 in steals per game, No. 19 in free throws, No. 33 in free throw attempts, No. 39 in assists per game, No. 45 in assists, No. 96 in points per game, No. 110 in points, No. 116 in free-throw percentage, No. 143 in field goal attempts, No. 177 in assist-to-turnover ratio

- Ranked as the 5th most productive pick and roll scorer in the nation (6.9 ppg) according to Synergy Sports.
- In the 21 games in which he made a minimum of four field goals, the team was 15-6, and in the 16 games in which he shot at least 40.0 percent from the floor, the Redhawks were 11-5.
- Reached double figure scoring in 28-of-31 games averaging 17.3 ppg (No. 5 in the WAC).
- Led the WAC in steals (78), assists (155) and assists per game.

As a Sophomore at Seattle U (2020-21 Season)

WAC Rankings: No. 1 in points, No. 1 in points per game, No. 1 in field goal attempts, No. 1 in field goals, No. 1 in steals, No. 1 in steals per game, No. 1 in 3-point field goals, No. 1 in 3-point field goal attempts, No. 1 in free throw attempts, No. 1 in free throws, No. 1 in free-throw percentage, No. 1 in minutes, No. 2 in assists, No. 2 in assists per game, No. 2 in 3-point field goals per game, No. 2 in minutes per game, No. 3 in assist-to-turnover ratio, No. 6 in field goal percentage

NCAA Rankings: No. 17 in free throws, No. 19 in points per game, No. 33 in assists per game, No. 34 in free throw attempts, No. 36 in free-throw percentage, No. 38 in steals per game, No. 43 in points No. 47 in assists, No. 47 in minutes per game, No. 51 in steals, No. 56 in field goal attempts, No. 115 *- Denotes an active streak

Opponent	GS	MP	FG	3FG	FT	O-D-R	PF	TP	Α	TO	s	В
CAL STATE FULLERTON	*	24	6-7	4-5	2-2	0-2-2	1	18	1	2	3	0
BRIGHAM YOUNG	*	35	6-13	3-5	6-8	1-2-3	1	21	4	-1	1	0
at Stanford	*	29	0-5	0-2	6-7	0-3-3	3	6	6	-1	4	0
vs. Ohio State	*	23	1-8	0-3	4-6	0-2-2	1	6	4	_1_	1	0
vs. Arizona	*	30	6-16	1-7	8-9	0-2-2	4	21	2	1	3	0
vs. Arkansas	*	34	5-13	1-4	2-2	0-2-2	0	13	2	2	2	0
UC IRVINE	*	31	3-8	1-3	0-0	0-1-1	3	7	5	3	1	0
OCCIDENTAL		INJ										
TROY	*	36	4-13	1-6	5-5	0-4-4	4	14	4	2	2	0
vs. Saint Mary's	*	27	3-11	1-4	0-1	0-2-2	3	7	4	2	0	0
KENNESAW STATE	*	24	5-13	2-7	2-2	2-2-4	2	14	4	0	2	0
UC SAN DIEGO	*	28	6-11	4-6	2-2	0-5-5	0	18	4	-1	3	0
AIR FORCE	*	31	2-8	1-5	1-2	0-0-0	1	6	5	2	1	_1
at UNLV	*	34	4-8	4-5	9-11	2-4-6	0	21	5	3	1	0
at Wyoming	*	26	1-5	1-2	1-2	0-0-0	2	4	3	2	2	0
NEVADA	*	28	2-3	2-3	0-0	0-1-1	3	6	4	2	0	0
NEW MEXICO	*	26	1-8	0-5	2-6	0-1-1	1	4	0	0	0	0
at Colorado State	*	32	4-11	0-5	3-4	0-3-3	0	11	6	5	3	0
at Air Force	*	30	5-11	1-4	1-1	0-2-2	1	12	2	2	1	0
UTAH STATE	*	29	2-7	1-3	2-2	0-3-3	0	7	4	1	1	0
SAN JOSE STATE	*	23	2-7	2-5	1-1	1-2-3	3	7	2	0	1	0
at Nevada	*	22	4-10	0-5	2-2	0-1-1	2	10	4	2	2	0
BOISE STATE	*	26	2-7	0-2	0-0	0-2-2	2	4	7	3	1	0
at Utah State	*	10	2-5	1-2	0-1	0-1-1	2	5	1	0	0	0
UNLV	*	23	0-4	0-2	0-0	1-0-1	1	0	6	6	0	2
at Fresno State	*	26	2-6	0-1	0-0	0-1-1	0	4	2	0	3	0
COLORADO STATE	*	29	4-8	1-3	2-3	0-2-2	0	11	5	-1	0	0
at New Mexico	*	32	6-15	4-9	2-4	0-2-2	1	18	3	2	2	0
at Boise State	*	29	2-9	1-6	2-3	0-0-0	1	7	2	2	1	0
WYOMING		21	1-6	1-3	0-0	0-2-2	2	3	2	2	0	0
vs. Colorado State	*	20	0-5	0-3	0-1	1-4-5	0	0	2	1	1	_1
vs. San Jose State	*	28	4-7	2-3	5-6	0-2-2	1	15	1	0	1	0

MISCELLANEOUS STATS/SAN DIEGO STATE & SEATTLE U RECORD

2022	-23 Season		Career	
Category	Games	SDSU W/L	Games	SDSU/SU W/L
Double-Figure Scoring	14	11-3	63	43-20
15-Point Games	7	6-1	44	29-15
Double-Figure Assists	0	0-0	1	1-0
Double Doubles	0	0-0	1	1-0
Led TEAM in Scoring	5	4-1	31	19-12
Led TEAM in Rebounding	0	0-0	6	3-3
Led TEAM in Assists	19	15-4	67	45-22
Multiple Steals	12	9-3	45	28-17
One Turnover or Less	14	12-2	22	19-3

Consecutive Games	Current	Long
Consecutive Games Played	24	26
Scoring A Point	1	77
One Turnover or Less	2	4

- Led the WAC (No. 19 nationally) in scoring at 20.5 ppg, reaching double figure scoring 21 times, including 11 games of 20 or more and three games of 30 or more points.
- Made at least three buckets in every contest, led by a single-game best 11 field goals at Dixie State (2/6) and also knocked down 10 baskets at Long Beach State (12/6) and at Dixie State (2/5). The two Dixie State games marked the sixth time since the start of the 2008-09 season that a Redhawk made 10 or more buckets in back-to-back games
- Ranked No. 33 nationally and No. 3 in the WAC in assists (5.3/g).
- Led the conference and was No. 36 nationally with a 86.6 percent shooting mark from the line.

Trending (entering the Mountain West Tournament)

- In 83 career games, has 62 in which he has scored at least 10 points and his team is 42-20 in those contests.
- One of seven active players in the nation to score at least 1,290 points, while shooting at least 39.4 percent, and dishing out at least 380 assists since the start of 2020-21.
- One of five active players in Division I, since the start of the 2020-21 campaign, who has shot at least 82.4 percent from the line with a minimum of 430 attempts.
- The only player in the MW with at least 103 assists, at least 41 steals this year, and no more than 51 turnovers.
- For his career, he has a 1.74:1 assist-to-turnover ratio on 381 dimes in 82 career games (4.6 per game).
- Only active player under 5' 11" in the nation, who since the start of the 2020-21 season has at least 380 assists, 165 steals and 13 blocked shots.

TRAMMELL CAREER STATISTICS *															- at Seattle L	<u></u>			
Year	G-GS	MinAvg.	FG-FGA	Pct.	3P-3PA	Pct.	FT-FTA	Pct.	OR	DR	Reb	Avg.	PF-D	ΑT	TO	BS	ST	Pts	Avg.
20-21*	23-18	820-35.7	148-359	.412	46-132	.348	129-149	.866	14	73	87	3.8	57-2	123	79	6	45	471	20.5
21-22*	31-31	1036-33.5	162-403	.402	54-158	.342	161-196	.821	15	102	117	3.8	70-1	157	91	4	80	539	17.4
22-23	31-30	844-27.2	95-268	.354	40-128	.313	70-93	.753	8	60	68	2.2	45-0	106	52	4	43	300	9.7
TOTAL	85-79	2,701-31.8	405-1,030	.393	140-418	.335	360-438	.822	37	235	272	3.2	171-3	386	222	14	168	1,310	15.4

Points

23 vs. Brigham Young (11/11/22) Season 23 vs. Brigham Young (11/11/22) Career

Rebounds

12 vs. UC San Diego (12/20/22) Season 12 vs. UC San Diego (12/20/22) Career

Assists

3 vs. Colorado State (3/9/23) Season 3 vs. UC San Diego (12/20/22)

3 vs. UC Irvine (11/29/22) 3 vs. Cal State Fullerton (11/7/22)

Career 3 vs. Colorado State (3/9/23)

3 vs. UC San Diego (12/20/22) 3 vs. UC Irvine (11/29/22)

3 vs. Cal State Fullerton (11/7/22)

Field Goals

8 vs. Wyoming (3/4/23) Season 8 vs. Brigham Young (11/11/22) Career

8 vs. Wyoming (3/4/23) 8 vs. Brigham Young (11/11/22)

Field Goals Attempted

16 vs. Brigham Young (11/11/22) Season 16 vs. Brigham Young (11/11/22) Career

Three-Point Field Goals

Season Career

Three-Point FG Attempted

2 vs. Brigham Young (11/11/22) Career 2 vs. Brigham Young (11/11/22) 2 vs. Northwestern State (12/2/20)*

Free Throws 10 vs. Kennesaw State (12/12/22) Season Career 12 vs. Purdue Ft. Wayne (11/11/18)+

Free Throws Attempted

11 vs. Kennesaw State (12/12/22) Season 11 vs. Brigham Young (11/11/22) Career 14 vs. Purdue Ft. Wayne (11/11/18)+

Steals

3 vs. Arizona (11/22/22) Season Career 3 vs. Arizona (11/22/22) 3 vs. UC Irvine (11/21/19)*

Blocked Shots

3 vs. Colorado State (3/9/23) Season Career 4 vs. Purdue Ft. Wayne (11/11/18)+

Minutes Played

28:35 vs. Brigham Young (11/11/22) Season 28:35 vs. Brigham Young (11/11/22) Career

* - at TCU

+ - at Ohio State



13 • JAEDON LEDEE (JAY-den)

FORWARD • 6-9 • 240 • SENIOR - TR HOUSTON, TEXAS (THE KINKAID SCHOOL/OHIO STATE/TCU)

SDSU Record: 26-6 (.812) MW Record: 15-3 (.833)

Quick Hits

- First name is pronounced JAY-den.
- Sat out the 2021-22 season due to NCAA transfer rules.

As a Senior (2022-23 Season)

MW Rankings: No. 8 in offensive rebounds, No. 12 in free throw percentage, No. 20 in rebounding

- Scored 11 points and dished out a career-best 3 assists vs. Cal State Fullerton (11/7), in his first career game as an Aztec.
- Totaled 23 points vs. Brigham Young, a career-high, on 8-of-16 FGs, both also career-bests.
- Was an efficient 6-of-8 (.750) from the floor in a 14-point effort at Stanford (11/15), his third straight double digit scoring effort to start his Aztec career.
- Grabbed a then career-high matching and season-best 8 rebounds vs. Saint Mary's (12/10).
- In his first start as an Aztec, pulled down a career-high 12 rebounds, equaling a career-best w/ 5 offensive boards and three assists.
- Led the team in rebounds with 5 at Nevada (1/31).
- Recorded his first double double as an Aztec (14 pts, 10 rebs) at Utah State (2/8) and the second of his college career.

As a Senior (2021-22 Season)

Utilized his redshirt season

As a Junior at TCU (2020-21 Season)

- Played in 23 of the team's 26 games, including his first start for the Horned Frogs vs. Providence (12/9).
- Set career-highs in points, points per game, assists, rebounds, minutes, field goals, field goal attempts and field goal percentage.
- Totaled three double figure scoring games including a career-high 20 points at West Virginia (3/4). MISCELLANEOUS STATS/OHIO STATE-TCU RECORD
- Ranked No. 5 on the team in points per game (5.8) despite playing fewer minutes than any of the top-9 regular players.
- Twice, at Iowa (2/9) & at Vest Virginia (3/4) equaled a career-best with 8 rebounds, among nine games of 5+ rebounds.
- 3.9 rebounds per game ranked No. 3 on the team & his 40 offensive boards were the second most among the Horned Frogs.

As a Sophomore at TCU (2019-20 Season)

- Played in all 30 games for the Horned Frogs.
- Made his TCU debut vs. Air Force (11/18) after transferring from Ohio State.
- His .523 field goal percentage (23-of-44) ranked No. 2 on the squad.
- Twice scored a season-high 11 points vs. Winthrop (12/11) & at Oklahoma (1/18).

As a Freshman at Ohio State (2018-19 Season)

- Made his collegiate debut vs. Purdue Fort Wayne (11/11) and played in 26 games.
- Reached double-figure scoring three times, including season-highs of 16 points vs. Purdue Fort Wayne (11/11) and at Purdue (3/2).

FG 3FG FT O-D-R PF A TO Opponent CAL STATE FULLERTON 1-3-4 **BRIGHAM YOUNG** 29 8-16 0-2 7-11 3-3-6 at Stanford 6-8 0-0 2-2 0-4-4 vs. Ohio State 2-6 0-0 2-2 vs. Arizona 1-7 0-0 3-4 1-2-3 vs. Arkansas UC IRVINE 2-4 0-0 2-2 0-1-1 0-2 0-1 0-0 1-2-3 OCCIDENTAL TROY 1-1 0-0 2-2 1-1-2 vs. Saint Mary's KENNESAW STATE 2-4 0-0 0-0 3-5-8 2-3 0-0 10-11 2-5-7 UC SAN DIEGO 1-7 0-0 0-0 5-7-12 AIR FORCE 2-3 0-0 2-3 3-3-6 0-3 0-0 0-0 2-2-4 at UNLV at Wyoming 2-2 0-0 4-4 NEVADA 4-5 0-1 1-1 1-5-6 NEW MEXICO 0-2 0-0 0-0 1-2-3 at Colorado State 2-3 0-0 0-3 2-4-6 at Air Force 2-5 0-0 2-2 IITAH STATE 4-4 0-0 1-1 1-2-3 SAN JOSE STATE 4-7 0-0 1-3 4-0-4 3-4 0-0 2-2 0-5-5 at Nevada BOISE STATE 2-5 0-1 5-6 0-4-4 at Utah State 5-9 0-1 4-4 4-6-10 UNLV 20 2-5 0-0 2-3 1-2-3 at Fresno State 1-6 0-0 4-6 3-2-5 COLORADO STATE 4-8 0-1 6-6 at New Mexico 2-3 0-1 0-0 0-0-0 0 0 at Bo<u>ise State</u> 3-7 0-0 2-3 2-0-2 NYOMING 8-9 0-0 <u>vs. Colorado State</u> 3-5 0-0 4-6 5-3-8 10 vs. San Jose State 16 1-3 0-0 0-0 0-0-0 1 0 1

2022-23 GAME-BY-GAME STATISTICS

2022-	23 Season		Career	SDSU/TCU/OSU
Category	Games	SDSU W/L	Games	W/L
Double-Figure Scoring	8	8-0	16	12-4
15-Point Games	2	2-0	5	3-2
Led TEAM in Scoring	4	4-0	8	6-2
Led TEAM in Rebounding	9	7-2	15	9-6
Led TEAM in Assists	1	1-0	1	1-0
Multiple Blocked Shots	2	2-0	6	6-0
Multiple Steals	3	1-2	7	5-2
One Turnover or Less	23	20-3	92	54-38

Consecutive Games	Current	Long
Consecutive Games Played	55	55*
Without Fouling Out	4	60
Scoring A Point	15	22
One Turnover or Less	1	23

^{* -} Denotes an active streak

Trending (entering the Mountain West Tournament)

- Reached double figure scoring in three consecutive games (Cal State Fullerton to Stanford) for the first time in his career.
- In 34 career games in which he grabs at least 5 rebounds, his team has a 25-9 record and he is 14-2 as an Aztec when he does it.
- In the last 4 games is averaging 11.8 points on 17-of-27 FG (63.0 percent) with 4.0 rebounds.
- A career 3.2 rebound per game player, in his last 17 contests is averaging 5.0 boards and set a career-high with 12 vs. UC San Diego (12/20).
- One of 11 Aztecs, since the start of the Dutcher/Fisher era (1999-00), to have a game with at least 11 free throw attempts in which he shot at least .900 from the line (vs. Kennesaw State - 12/12).
- Against Mountain West teams he averaging 7.8 points (55.6 percent 50-of-90) and grabbing 5.1 rebounds and dishing out 0.7 assists.
- Is in the midst of his finest season in his college career.

LEDEE CAREER STATISTICS + - at Ohio Stat														hio State	*- at TCU				
Year	G-GS	MinAvg.	FG-FGA	Pct.	3P-3PA	Pct.	FT-FTA	Pct.	OR	DR	Reb	Avg.	PF-D	AT	TO	BS	ST	Pts	Avg.
18-19+	26-2	171-6.6	18-47	.383	0-3	.000	41-55	.745	18	27	45	1.7	27-0	6	12	6	3	77	3.0
19-20*	30-0	348-11.6	23-44	.523	0-0	.000	36-51	.706	45	41	86	2.9	75-2	3	14	12	13	82	2.7
20-21*	23-1	350-15.2	49-91	.538	0-4	.000	35-50	.700	40	50	90	3.9	48-0	6	12	3	7	133	5.8
22-23	32-1	574-17.9	85-169	.503	0-9	.000	79-103	.767	63	96	159	5.0	65-1	32	32	- 11	16	249	7.8
TOTAL	111-4	1,440-13.0	175-351	.499	0-16	.000	191-259	.737	166	214	380	3.4	215-3	47	70	32	39	541	4.9

Points

Season 3 vs. Occidental (12/2/22) 3 vs. Cal State Fullerton (11/7/22)

Career 6 vs. Wyoming (1/30/21)

 Rebounds

 Season
 2 vs. Occidental (12/2/22)

 Career
 2 vs. Occidental (12/2/22)

2 at Air Force (1/24/21)

Assists

Season Career

Field Goals

Season 1 vs. Occidental (12/2/22) 1 vs. Cal State Fullerton (11/7/22) Career 2 vs. Wyoming (1/30/21)

2 at Air Force (1/24/21)

Field Goals Attempted

Season 2 vs. Occidental (12/2/22) Career 3 vs. Long Beach State (11/30/21) 3 at Air Force (1/24/21)

Three-Point Field Goals

Season 1 vs. Occidental (12/2/22) 1 vs. Cal State Fullerton (11/7/22)

Career 1 vs. Occidental (12/2/22) 1 vs. Cal State Fullerton (11/7/22)

Three-Point FG Attempted

 Season
 2 vs. Occidental (12/2/22)

 Career
 2 vs. Occidental (12/2/22)

2 vs. Long Beach State (11/30/21)

Free Throws

Season

Career 2 vs. Wyoming (1/30/21)

Free Throws Attempted

Season

Career 2 vs. Wyoming (1/30/21) 2 at Air Force (1/24/21)

Steals

Season

Career 1 vs. Long Beach State (11/30/21) 1 vs. Georgetown (11/25/21)

Blocked Shots

Season

Career 1 vs. UNLV (1/24/22)

Minutes Played

Season 5:08 vs. Occidental (12/2/22) Career 5:08 vs. Occidental (12/2/22)



14 • CADE ALGER (AL-jer)

FORWARD • 6-9 • 195 • JUNIOR - SQ OAKDALE, CALIF. (RIPON CHRISTIAN HIGH/SEATTLE U)

SDSU Record: 21-1 (.954) MW Record: 12-0 (1.000)

2020-21
Academic All-Mountain West

Quick Hits

- A non-scholarship player who has appeared in 22 games in his three seasons as an Aztec.
- His .833 field goal percentage (5-of-6), without minimums applied, was the highest on the squad
 in 2020-21.

As a Junior (2022-23 Season)

- Knocked down his first career 3-pointer vs. Cal State Fullerton (11/7).
- Scored his second career 3-pointer vs. Occidental, and hauled in 2 rebounds vs. Occidental (12/2).

As a Sophomore (2021-22 Season)

- Appeared in seven games and played a total of 15 minutes, all of the bench.
- Sank 2-of-8 field goal attempts.
- Set single-season bests with a block vs. UNLV (1/24) and two steals, one each vs. Georgetown (11/25) and Long Beach State (11/30).
- Attempted the first three 3-pointers of his career, including a single-game high two vs. Long Beach State

As a Redshirt Freshman (2020-21 Season)

- Made his collegiate debut vs. UC Irvine (11/27).
- Saw a season-high 3:44 of action vs. St. Katherine (12/2).
- Recorded his first collegiate points at Air Force (1/22).
- Scored four points and grabbed the first two rebounds of his career at Air Force (1/24).
- Went 2-of-2 from the floor & the line against Wyoming (1/30) to set a career-high w/ 6 pts.
- Scored in back-to-back games (at Air Force 1/22 & 1/24) for the first time in his college career.
- Five consecutive appearances (Jan. 22 at Air Force-to-Feb. 8 vs. San Jose State) are a career-high.

As a Freshman at Seattle U (2019-20 Season)

Utilized his redshirt season.

High School

- A graduate of Ripon (Calif.) Christian High School.
- As a senior averaged 18.0 points, 13.2 rebounds and 3.0 assists (according to MaxPreps.com) and finished his career with more than 1,000 points.
- Led his team to a 20-11 record, 10-2 in Trans Valley League (TVL) play, and a berth in the CIF state tournament in 2018-19 and a two-time first-team All-TVL selection.
- In his senior year (2018-19) was named a first-team Front Row Preps All-Region and CalHiSports.
 com All-State performer as well as D5 Scholar Athlete of the Year.
- As a junior, led team to the CIF Sac-Joaquin Division 6 Section championship, was named Modesto Bee All-District Team and earned the CIF Sac-Joaquin Sportsmanship Award.
- Named team MVP as a sophomore and senior.

	2022	Z3	GAM	F-RJ-	GAN	IF 2141	1711	(2				
Opponent	GS	MP	FG	3FG	FT	O-D-R	PF	TP	Α	TO	S	В
CAL STATE FULLERTON		2	1-1	1-1	0-0	0-0-0	0	3	0	0	0	0
BRIGHAM YOUNG		DNP										
at Stanford		DNP										
vs. Ohio State		INJ										_
vs. Arizona		INJ										
vs. Arkansas		INJ										
UC IRVINE		INJ										_
OCCIDENTAL		5	1-2	1-2	0-0	0-2-2	_1_	3	0	0	0	0
TROY		DNP										_
vs. Saint Mary's		DNP										
KENNESAW STATE		4	0-1	0-1	0-0	0-0-0	0	0	0	0	0	0
UC SAN DIEGO		DNP										_
AIR FORCE		DNP										_
at UNLV		DNP										_
at Wyoming		DNT										
NEVADA		DNP										_
NEW MEXICO		DNP										_
at Colorado State		DNP										_
at Air Force		DNP										_
UTAH STATE		DNP										
SAN JOSE STATE		1	0-0	0-0	0-0	0-0-0	0	0	0	0	0	0
at Nevada		DNP										_
BOISE STATE		1	0-0	0-0	0-0	0-0-0	0	0	0	0	0	0
at Utah State		DNP										_
UNLV		DNP										
at Fresno State		DNP										_
COLORADO STATE		DNP										_
at New Mexico		DNP										_
at Boise State		DNP										_
WYOMING		1_	0-0	0-0	0-0	0-0-0	0	0	0	0	0	0
vs. Colorado State		DNP										_
vs. San Jose State		1	0-0	0-0	0-0	0-0-0	1	0	0	0	0	0

2022 22 CAME BY CAME CTATISTICS

MISCELLANEOUS STATS/SAN DIEGO STATE RECORD

o oeason		Career	
Games	SDSU W/L	Games	SDSU W/L
0	0-0	0	0-0
0	0-0	0	0-0
0	0-0	0	0-0
0	0-0	0	0-0
0	0-0	0	0-0
0	0-0	0	0-0
6	6-0	21	20-1
	0 0 0 0 0 0 0 0 0 0 0 0 0 0 0 0 0 0 0	Games SDSU W/L 0 0-0 0 0-0 0 0-0 0 0-0 0 0-0 0 0-0 0 0-0 0 0-0	Games SDSU W/L Games 0 0-0 0 0 0-0 0 0 0-0 0 0 0-0 0 0 0-0 0 0 0-0 0 0 0-0 0 0 0-0 0

Consecutive Games	Current	Long
Consecutive Games Played	2	5
Without Fouling Out	22	22*
Scoring A Point	-	3
At Least One Three-Pointer	-	2
One Turnover or Less	22	22*

^{* -} Denotes an active streak

ALCED	CADEED	STATISTICS
ΔI (+FK	CARFFR	VIAIIVII(V

ALVL	<u>n van</u>	LLN JIAII	<u> </u>																
Year	G-GS	MinAvg.	FG-FGA	Pct.	3P-3PA	Pct.	FT-FTA	Pct.	OR	DR	Reb	Avg.	PF-D	ΑT	TO	BS	ST	Pts	Avg.
20-21	8-0	17-2.1	5-6	.833	0-0	.000	3-5	.600	2	0	2	0.3	1-0	0	1	0	0	13	1.6
21-22	7-0	15-2.1	2-8	.250	0-3	.000	0-0	.000	0	2	2	0.3	1-0	0	1	1	2	4	0.6
22-23	7-0	15-2.1	2-4	.500	2-4	.500	0-0	.000	0	2	2	0.3	2-0	0	0	0	0	6	0.9
TOTAL	22-0	47-2.1	9-18	.500	2-7	.286	3-5	.600	2	4	6	0.3	4-0	0	2	1	2	23	1.0

Points

Season 27 vs. Air Force (12/28/22) Career 30 at Wyoming (2/28/22)

Rebounds

Season 10 vs. Nevada (1/10/23) Career 10 - 5x; last: vs. Nevada (1/10/23)

Assists

Season 8 vs. Occidental (12/2/22) Career 8 vs. Occidental (12/2/22)

Field Goals

Season 9 vs. Air Force (12/28/22) 9 vs. Arkansas (11/23/22)

Career 10 - 4x; last: at Wyoming (2/28/22)

Field Goals Attempted

Season 20 vs. Arkansas (11/23/22) Career 21 vs. Arizona State (12/3/20)*

Three-Point Field Goals

Season 6 vs. Air Force (12/28/22) Career 6 vs. Air Force (12/28/22)

Three-Point FG Attempted

Season 10 at UNLV (12/31/22) Career 10 at UNLV (12/31/22)

Free Throws

Season 6 at UNLV (12/31/22 2) Career 11 - 2x; last: at Nevada (3/5/22)

Free Throws Attempted

Season 8 at UNLV (12/31/22 Career 12 at Nevada (3/5/22)

<u>Steals</u>

Season 3 - 4x; last at Fresno State Career 4 vs. Colorado (3/13/19)*

Blocked Shots

Season 2 vs. UC San Diego (12/20/22) Career 2 - 3x; last: vs. UC San Diego (12/20/22)

Minutes Played

Season 35:29 - 2x; last: at UNLV (12/31/22)
Career 42 vs. Washington (2/27/20)*
*-at California

*-at Calitornia

IN THE SDSU RECORD BOOK

CAREER

Free Throw Percentage

No. 12 - .7887

Three-Point Percentage

No. 8 - .3913

SINGLE SEASON

Field Goal Attempts

No. 14 - 425 (2021-22)

Points

No. 15 - 542 (2021-22)

Points, Rebounds & Assists

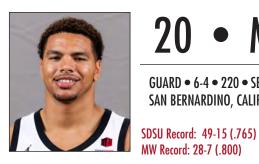
No. 18 - 801 (2021-22)

Field Goals

No. 21 - 186 (2021-22)

3-Point Field Goals

No. 21 - 57 (2021-22)



20 • MATT BRADLEY

GUARD ● 6-4 ● 220 ● SENIOR - 1L SAN BERNARDINO, CALIF. (WASATCH ACADEMY (UTAH)/CALIFORNIA) 2022-23
First-Team All-Mountain West
2021-22

Second-Team NABC All-District 17

Mountain West Newcomer of the Year, First-Team All-MW Second-Team All-MW (media), MW All-Tournament Team, Two-Time MW Player of the Week

ESPN National Player of the Week (March 7), NCAA March Madness Player of the Week (March 7)

Quick Hits

- Is utilizing the extra year of eligibility offered by the NCAA due to the COVID-19 pandemic.
- No. 11 active scorer in the nation (2,242 career points).
- In 2021-22, was one of nine in the nation and the second Azter, since the start of the 1996-97 season, to shoot at least 43.8 percent from the field (minimum 425 shots attempts), 40.1 percent from the bonus distance (minimum 142 shot attempts).
- In 2020-21, was one of just five players in Division I to average 18.0 points per game, while shooting at least .455 from the field, .364 from the bonus distance, a minimum of .821 from the line, and grabbing 4.6 rebounds per game.
- Two-time Mountain West Player of the Week (Jan. 2 & Feb. 13) this season.

As a Senior (2022-23 Season)

MW Rankings: No. 18 in scoring

- Was 4-of-4 FTs vs. Cal State Fullerton (11/7), the 23rd time in his career he was perfect from the line with a minimum of four attempts.
- Totaled a season-beset 27 points vs. Air Force (12/28) & became 1-of-8 Aztecs to have a game w/ at least 25 points without a turnover since at least 1996-97.
- Has reached double digit points in 12 of the last 14 games.

As a Senior (2021-22 Season)

<u>MW Rankings:</u> No. 6 in free throw percentage, No. 8 in 3-point field goals, No. 9 in scoring, No. 11 in field goal percentage, No. 12 in defensive rebounding, No. 14 in rebounding

NCAA Rankings (top-150): No. 104 in points per game, No. 105 in field goal attempts, No. 107 in points, No. 124 in free throws, No. 129 in field goals, No. 132 in free throw attempts

- One of three Aztecs to start all 32 games and played at least 30 minutes in 23 contests.
- Became the 37th Aztec to score at least 30 points in a game when he totaled 30 at Wyoming (2/28).
- Led the team in scoring 18 times (14-4), in assists 13 times (8-5) & rebounds nine times (7-2).
- One of six players in the nation to average 16.9 points and 5.4 rebounds, while shooting 43.8 percent from the floor, 40.1 percent from the bonus distance, 77.9 percent from the line.
- One of two players in the nation, who in a minimum of 15 home games, averaged 18.2 points
 while shooting at least 48.2 percent from the floor (with a minimum of 195 shot attempts) and
 46.4 percent (on a minimum of 69 3-point attempts)... and is the only Division I player returning
 in 2022-23 with those stats.

As a Junior at California (2020-21 Season)

<u>Pac-12 Rankings:</u> No. 3 in scoring, No. 8 in free throw percentage, No. 9 in 3-point field goals, No. 24 in 3-point field goal percentage

NCAA Rankings (top-100): No. 66 in points per game, No. 78 in free throws

As a Sophomore at California (2019-20 Season)

<u>Pac-12 Rankings:</u> No. 2 in free throw percentage, No. 5 in scoring, No. 7 in 3-point field goals, No. 8 in minutes, No. 10 in 3-point field goal percentage

NCAA Rankings (top-100): No. 81 in points, No. 84 in free throws, No. 98 in points per game

As a Freshman at California (2018-19 Season)

Pac-12 Rankings: No. 1 in 3-point field goal percentage, No. 10 in free throw percentage

Trending (entering the Mountain West Tournament)

- The only active player in Division I, whose first collegiate season was in 2018-19, who has at least 2,221 points, 660 rebounds and has shot at least .430 from both the field and at least .395 from 3-point range.
- As an Aztec, when he shoots at least .400 from the floor, overall SDSU is 29-5 and when he did it at home, SDSU was 20-0.
- His 81 points in three games from Feb. 4-9, 2022 are the most in a three-game stretch for an Aztec since Jamaal Franklin scored 84 from Feb. 25-to-March 3, 2012.
- Is one of two active players, who began their career in 2018-19, with 2,221 career points, 660 rebounds and 300 assists (also: Taevion Kinsey of Marshall).
- In 35 career MW games averages 17.0 points on 45.0 percent shooting, including 45.6 percent from distance w/ 4.6 rebs, & 2.6 assists.
- In 41 games as an Aztec in which he has dished out multiple assists, SDSU is 31-10 & in MW games when he does it, SDSU is 17-5.

BRADLEY CAREER STATISTICS *- at California																		
G-GS	MinAvg.	FG-FGA	Pct.	3P-3PA	Pct.	FT-FTA	Pct.	OR	DR	Reb	Avg.	PF-D	ΑT	TO	BS	ST	Pts	Avg.
31-19	879-28.0	109-264	.412	50-106	.472	69-87	.763	28	84	112	3.4	84-3	63	58	11	27	337	10.4
32-30	1062-33.2	181-414	.437	66-172	.384	131-151	.868	22	136	158	4.9	89-3	49	75	7	15	559	17.5
22-19	665-30.2	130-286	.455	40-110	.364	96-117	.821	23	79	102	4.6	59-2	37	61	4	8	396	18.0
32-32	1007-31.5	186-425	.438	57-142	.401	113-145	.779	28	146	174	5.4	74-0	84	85	7	33	542	16.9
31-31	824-26.6	142-343	.414	49-130	.377	70-87	.805	21	97	118	3.8	46-1	68	45	8	22	403	13.0
149-132	4,467-30.0	750-1,741	.431	264-664	.398	478-586	.816	122	547	669	4.5	353-9	303	325	37	105	2,242	15.0
	G-GS 31-19 32-30 22-19 32-32 31-31	G-GS MinAvg. 31-19 879-28.0 32-30 1062-33.2 22-19 665-30.2 32-32 1007-31.5	G-G5 MinAvg. FG-FGA 31-19 879-28.0 109-264 32-30 1062-33.2 181-414 22-19 665-30.2 130-286 32-32 1007-31.5 186-425 31-31 824-26.6 142-343	G-GS MinAvg. FG-FGA Pct. 31-19 879-28.0 109-264 .412 32-30 1062-33.2 181-414 .437 22-19 665-30.2 130-286 .455 32-32 1007-31.5 186-425 .438 31-31 824-26.6 142-343 .414	G-G5 MinAvg. FG-FGA Pct. 3P-3PA 31-19 879-28.0 109-264 .412 50-106 32-30 1062-33.2 181-414 .437 66-172 22-19 665-30.2 130-286 .455 40-110 32-32 1007-31.5 186-425 .438 57-142 31-31 824-26.6 142-343 .414 49-130	G-GS MinAvg. FG-FGA Pct. 3P-3PA Pct. 31-19 879-28.0 109-264 .412 50-106 .472 32-30 1062-33.2 181-414 .437 66-172 .384 22-19 665-30.2 130-286 .455 40-110 .364 32-32 1007-31.5 186-425 .438 57-142 .401 31-31 824-26.6 142-343 .414 49-130 .377	G-G5 MinAvg. FG-FGA Pct. 3P-3PA Pct. FT-FTA 31-19 879-28.0 109-264 .412 50-106 .472 69-87 32-30 1062-33.2 181-414 .437 66-172 .384 131-151 22-19 665-30.2 130-286 .455 40-110 .364 96-117 32-32 1007-31.5 186-425 .438 57-142 .401 113-145 31-31 824-26.6 142-343 .414 49-130 .377 70-87	G-G5 MinAvg. FG-FGA Pct. 3P-3PA Pct. FT-FTA Pct. 31-19 879-28.0 109-264 .412 50-106 .472 69-87 .763 32-30 1062-33.2 181-414 .437 66-172 .384 131-151 .868 22-19 665-30.2 130-286 .455 40-110 .364 96-117 .821 32-32 1007-31.5 186-425 .438 57-142 .401 113-145 .779 31-31 824-26.6 142-343 .414 49-130 .377 70-87 .805	G-G5 MinAvg. FG-FGA Pct. 3P-3PA Pct. FT-FTA Pct. OR 31-19 879-28.0 109-264 .412 50-106 .472 69-87 .763 28 32-30 1062-33.2 181-414 .437 66-172 .384 131-151 .868 22 22-19 665-30.2 130-286 .455 40-110 .364 96-117 .821 23 32-32 1007-31.5 186-425 .438 57-142 .401 113-145 .779 28 31-31 824-26.6 142-343 .414 49-130 .377 70-87 .805 21	G-GS MinAvg. FG-FGA Pct. 3P-3PA Pct. FT-FTA Pct. OR DR 31-19 879-28.0 109-264 .412 50-106 .472 69-87 .763 28 84 32-30 1062-33.2 181-414 .437 66-172 .384 131-151 .868 22 136 22-19 665-30.2 130-286 .455 40-110 .364 96-117 .821 23 79 32-32 1007-31.5 186-425 .438 57-142 .401 113-145 .779 28 146 31-31 824-26.6 142-343 .414 49-130 .377 70-87 .805 21 97	G-G5 MinAvg. FG-FGA Pct. 3P-3PA Pct. FT-FTA Pct. OR DR Reb 31-19 879-28.0 109-264 .412 50-106 .472 69-87 .763 28 84 112 32-30 1062-33.2 181-414 .437 66-172 .384 131-151 .868 22 136 158 22-19 665-30.2 130-286 .455 40-110 .364 96-117 .821 23 79 102 32-32 1007-31.5 186-425 .438 57-142 .401 113-145 .779 28 146 174 31-31 824-26.6 142-343 .414 49-130 .377 70-87 .805 21 97 118	G-GS MinAvg. FG-FGA Pct. 3P-3PA Pct. FT-FTA Pct. OR DR Reb Avg. 31-19 879-28.0 109-264 .412 50-106 .472 69-87 .763 28 84 112 3.4 32-30 1062-33.2 181-414 .437 66-172 .384 131-151 .868 22 136 158 4.9 22-19 665-30.2 130-286 .455 40-110 .364 96-117 .821 23 79 102 4.6 32-32 1007-31.5 186-425 .438 57-142 .401 113-145 .779 28 146 174 5.4 31-31 824-26.6 142-343 .414 49-130 .377 70-87 .805 21 97 118 3.8	G-GS MinAvg. FG-FGA Pct. 3P-3PA Pct. FT-FTA Pct. OR DR Reb Avg. PF-D 31-19 879-28.0 109-264 .412 50-106 .472 69-87 .763 28 84 112 3.4 84-3 32-30 1062-33.2 181-414 .437 66-172 .384 131-151 .868 22 136 158 4.9 89-3 22-19 665-30.2 130-286 .455 40-110 .364 96-117 .821 23 79 102 4.6 59-2 32-32 1007-31.5 186-425 .438 57-142 .401 113-145 .779 28 146 174 5.4 74-0 31-31 824-26.6 142-343 .414 49-130 .377 70-87 .805 21 97 118 3.8 46-1	G-G5 MinAvg. FG-FGA Pct. 3P-3PA Pct. FT-FTA Pct. OR DR Reb Avg. PF-D AT 31-19 879-28.0 109-264 .412 50-106 .472 69-87 .763 28 84 112 3.4 84-3 63 32-30 1062-33.2 181-414 .437 66-172 .384 131-151 .868 22 136 158 4.9 89-3 49 22-19 665-30.2 130-286 .455 40-110 .364 96-117 .821 23 79 102 4.6 59-2 37 32-32 1007-31.5 186-425 .438 57-142 .401 113-145 .779 28 146 174 5.4 74-0 84 31-31 824-26.6 142-343 .414 49-130 .377 70-87 .805 21 97 118 3.8 46-1 68	G-G5 MinAvg. FG-FGA Pct. 3P-3PA Pct. FT-FTA Pct. OR DR Reb Avg. PF-D AT TO 31-19 879-28.0 109-264 .412 50-106 .472 69-87 .763 28 84 112 3.4 84-3 63 58 32-30 1062-33.2 181-414 .437 66-172 .384 131-151 .868 22 136 158 4.9 89-3 49 75 22-19 665-30.2 130-286 .455 40-110 .364 96-117 .821 23 79 102 4.6 59-2 37 61 32-32 1007-31.5 186-425 .438 57-142 .401 113-145 .779 28 146 174 5.4 74-0 84 85 31-31 824-26.6 142-343 .414 49-130 .377 70-87 .805 21 97 118 3.8	G-GS MinAvg. FG-FGA Pct. 3P-3PA Pct. FF-FTA Pct. OR DR Reb Avg. PF-D AT TO BS 31-19 879-28.0 109-264 .412 50-106 .472 69-87 .763 28 84 112 3.4 84-3 63 58 11 32-30 1062-33.2 181-414 .437 66-172 .384 131-151 .868 22 136 158 4.9 89-3 49 75 7 22-19 665-30.2 130-286 .455 40-110 .364 96-117 .821 23 79 102 4.6 59-2 37 61 4 32-32 1007-31.5 186-425 .438 57-142 .401 113-145 .779 28 146 174 5.4 74-0 84 85 7 31-31 824-26.6 142-343 .414 49-130 .377 70-87 .	G-GS MinAvg. FG-FGA Pct. 3P-3PA Pct. FI-FTA Pct. OR DR Reb Avg. PF-D AT TO BS ST 31-19 879-28.0 109-264 .412 50-106 .472 69-87 .763 28 84 112 3.4 84-3 63 58 11 27 32-30 1062-33.2 181-414 .437 66-172 .384 131-151 .868 22 136 158 4.9 89-3 49 75 7 15 22-19 665-30.2 130-286 .455 40-110 .364 96-117 .821 23 79 102 4.6 59-2 37 61 4 8 32-32 1007-31.5 186-425 .438 57-142 .401 113-145 .779 28 146 174 5.4 74-0 84 85 7 33 31-31 824-26.6 142-343	G-GS MinAvg. FG-FGA Pct. 3P-3PA Pct. FT-FTA Pct. OR DR Reb Avg. PF-D AT TO BS ST Pts 31-19 879-28.0 109-264 .412 50-106 .472 69-87 .763 28 84 112 3.4 84-3 63 58 11 27 337 32-30 1062-33.2 181-414 .437 66-172 .384 131-151 .868 22 136 158 4.9 89-3 49 75 7 15 559 22-19 665-30.2 130-286 .455 40-110 .364 96-117 .821 23 79 102 4.6 59-2 37 61 4 8 396 32-32 1007-31.5 186-425 .438 57-142 .401 113-145 .779 28 146 174 5.4 74-0 84 85 7 33 542 31-31 824-26.6 142-343 .414 49-130 .377 70-87 .805 21 97 118 3.8 46-1 68 45 8 22 403

		2022	-23	GAM	E-BY-	GAN	IE STAT	ISTI	CS				
	Opponent	GS	MP	FG	3FG	FT	O-D-R	PF	TP	Α	то	s	В
	CAL STATE FULLERTON	*	23	2-7	0-2	4-4	2-2-4	2	8	2	1	1	0
	BRIGHAM YOUNG	*	29	3-16	0-1	0-0	1-3-4	2	6	2	0	0	0
t	at Stanford	*	22	3-10	1-5	0-0	0-5-5	4	7	0	2	0	_1
	vs. Ohio State	*	18	6-11	4-6	2-2	1-0-1	5	18	1	2	0	0
	vs. Arizona	*	22	1-8	0-2	3-4	0-3-3	2	5	0	2	0	0
,	vs. Arkansas	*	35	9-20	1-7	4-5	0-7-7	1	23	1	1	3	0
,	UC IRVINE	*	24	5-12	1-3	3-4	2-4-6	1	14	2	4	1	0
	OCCIDENTAL	*	24	3-4	3-4	0-0	0-4-4	0	9	8	1	1	0
	TROY	*	30	7-10	1-3	4-4	1-3-4	1	19	2	2	0	0
	vs. Saint Mary's	*	30	4-13	0-4	5-5	1-4-5	2	13	0	3	0	0
	KENNESAW STATE	*	22	2-7	0-3	0-0	0-2-2	1	4	4	3	1	0
	UC SAN DIEGO	*	23	2-4	1-3	0-0	0-6-6	0	5	1	2	1	2
	AIR FORCE	*	31	9-12	6-7	3-5	1-2-3	_1_	27	1	0	1	0
	at UNLV	*	35	6-14	5-10	6-8	0-4-4	2	23	1	4	3	0
9	at Wyoming	*	31	7-13	2-4	2-3	1-1-2	0	18	3	1	0	0
	NEVADA	*	27	5-14	2-6	5-7	2-8-10	2	17	2	1	0	_1
,	NEW MEXICO	*	31	5-16	2-5	2-3	1-3-4	4	14	5	3	0	0
-	at Colorado State	*	30	4-14	1-4	5-6	2-2-4	2	14	7	_1_	0	0
	at Air Force	*	30	5-11	1-4	2-2	1-6-7	0	13	1	1	0	0
	UTAH STATE	*	21	2-10	0-3	0-0	0-1-1	2	4	3	0	1	0
	SAN JOSE STATE	*	22	5-13	1-2	3-3	0-0-0	1	14	2	0	0	0
	at Nevada	*	27	6-14	3-8	1-1	1-2-3	1	16	2	0	0	0
	BOISE STATE	*	25	1-6	0-4	1-2	0-0-0	2	3	0	1	0	0
1	at Utah State	*	26	7-10	2-2	2-4	1-5-6	2	18	1	2	3	0
	UNLV	*	25	6-8	3-5	2-2	0-4-4	3	17	2	1	1	_1
	at Fresno State	*	29	4-12	2-3	0-1	1-2-3	1	10	3	2	3	_1
1	COLORADO STATE	*	24	5-9	2-5	1-1	1-1-2	0	13	1	1_	0	_1
	at New Mexico	*	30	5-15	1-4	0-0	0-5-5	0	11	7	1	0	0
	at Boise State	*	30	6-15	2-6	2-2	1-5-6	0	16	1	2	2	0
	WYOMING	*	25	3-7	1-2	4-5	0-1-1	1	11	1	1	0	_1
]	vs. Colorado State	*	22	4-8	1-1	4-4	0-2-2	1	13	2	0	0	0
	vs. San Jose State	*	26	3-10	2-4	0-0	0-5-5	1	8	1	1	0	0

MISCELLANEOUS STATS/CAL & SAN DIEGO STATE RECORD

2022-	23 Season		Career	
Category	Games	SDSU W/L	Games	SDSU/Cal W/L
Double-Figure Scoring	22	17-5	119	62-57
15-Point Games	11	8-3	73	40-33
Double-Figure Rebounds	1	1-0	5	3-2
Double Doubles	1	1-0	5	3-2
Led TEAM in Scoring	13	8-5	75	37-38
Led TEAM in Rebounding	4	2-2	24	13-11
Led TEAM in Assists	7	6-1	37	23-14
Multiple Three-Pointers	14	11-3	79	42-37
Multiple Assists	17	15-2	83	49-34
Multiple Steals	5	3-2	22	12-10
One Turnover or Less	19	17-2	57	32-25

Consecutive Games	Current	Long
Consecutive Games Played	76	76*
Without Fouling Out	28	35
Scoring A Point	130	129*
At Least One Three-Pointer	9	20

At Least One Three-Poin

* - Denotes an active streak

SEASON HIGHS

8 vs. Occidental (12/2/22) Season

Rebounds

1 vs. UC San Diego (12/20/22) Season 1 vs. Occidental (12/2/22)

Assists

6 vs. Occidental (12/2/22)

Field Goals

3 vs. Kennesaw State (12/12/22) Season 3 vs. Occidental (12/2/22)

Field Goals Attempted

9 vs. Occidental (12/2/22) Season

Three-Point Field Goals

2 vs. Occidental (12/2/22)

Three-Point FG Attempted

7 vs. Occidental (12/2/22)

Free Throws

1 vs. Kennesaw State (12/12/22) Season

Free Throws Attempted

2 vs. Kennesaw State (12/12/22)

Steals

1 vs. Kennesaw State (12/12/22) Season 1 vs. Occidental (12/2/22)

Blocked Shots Season

Minutes Played

19:35 vs. Occidental (12/2/22) Season



21 • MILES BYRD

GUARD • 6-7 • 175 • FRESHMAN - HS STOCKTON, CALIF. (LINCOLN HIGH)

SDSU Record: 4-0 (1.000)

MW Record: 0-0

Quick Hits

 A four-star prospect according to 247Sports.com who was rated, at the time of his signing, the No. 89 recruit nationally, the No. 20 shooting guard and No. 10 overall in California.

As a Freshman (2022-23)

- Collegiate debut came vs Cal State Fullerton (11/7) where he knocked down his first FG attempt.
- Scored a season-high eight points, incl. a season-best two 3-pointers, and dished out a season-high six assists vs. Occidental (12/2).
- Was 3-of-3 vs. Kennesaw State (12/12), the second game, out of three appearances, where he is perfect from the floor (also: vs. Cal State Fullerton).
- Appeared in back-to-back games (vs. Kennesaw State & UC San Diego) for the first time in his college career.

High School

- A 2022 graduate of Lincoln High School in Stockton, California.
- A four-star prospect according to 247Sports.com who was rated, at the time of his signing, the No. 89 recruit nationally, the No. 20 shooting guard and No. 10 overall in California.
- In his senior campaign he averaged 17.2 points, 5.2 rebounds, 3.3 assists, 2.8 steals and 1.2 blocks according to MaxPreps.
- As a senior was a McDonald's All-American nominee, named first team All-Northern California by MaxPreps, first-team all-state by CalHiSports and the SacHiSports Winter Player of the Year, TCAL co-Most Valuable Player of the Year.
- In three varsity seasons, according to MaxPreps, his teams went 58-11, including 26-4 in Tri-City Athletic League (TCAL) action and, as a senior, won the TCAL title for the first time since 2018 and its first playoff game since 2013.
- He led the program to the state playoffs for the first time since 1982.
- In the classroom, earned inclusion on the West team of the All-Academic All-America Game as a senior and was an honor roll designee in six of his eight high school semesters
- In a shortened junior campaign, due to COVID, he averaged 16.8 points, 6.8 rebounds 3.5 assists, 3.5 steals and 2.2 blocks
- Chose San Diego State over the likes of Villanova, Washington, Minnesota, Saint Mary's, and Colorado State amona others.

• In his last three appearances, is averaging 12.3 minutes, 5.0 points on 6-of-12 shooting (50.0 percent) and is dishing out 2.0 assists.

2022-23 GAME-BY-GAME STATISTICS													
Opponent	GS MP	FG	3FG	FT	O-D-R	PF	TP	Α	TO	S	В		
CAL STATE FULLERTON	3	1-1	0-0	0-0	0-0-0	0	2	0	0	0	0		
BRIGHAM YOUNG	DNF	j											
at Stanford	DNF)									_		
vs. Ohio State	INJ												
vs. Arizona	IN.												
vs. Arkansas	IN.												
UC IRVINE	IN.												
OCCIDENTAL	20	3-9	2-7	0-0	0-1-1	0	8	6	3	1	0		
TROY	DNF)											
vs. Saint Mary's	DNF												
KENNESAW STATE	11	3-3	0-0	1-2	0-0-0	2	7	0	0	1	0		
UC SAN DIEGO	6		0-0	0-0	0-1-1	1	0	0	1	0	0		
AIR FORCE	IN.												
at UNLV	DNF												
at Wyoming	DNF)											
NEVADA	DNF												
NEW MEXICO	DNF										_		
at Colorado State	DNF)											
at Air Force	IN.												
UTAH STATE	DNF												
SAN JOSE STATE	DNF										_		
at Nevada	DNF												
BOISE STATE	DNF)											
at Utah State	DNF										_		
UNLV	DNF												
at Fresno State	DNF												
COLORADO STATE	DNF										_		
at New Mexico	DNF										_		
at Boise State	DNF												
WYOMING	DNF												
vs. Colorado State	DNF)											

WI2CELLANEOU2 2	IAI 3/ SAN	DIEGO SIAIE K	ECUKD	
2022-	23 Season		Career	
Category	Games	SDSU W/L	Games	SDSU W/I
Double-Figure Scoring	0	0-0	0	0-0
15-Point Games	0	0-0	0	0-0
Led SDSU in Scoring	0	0-0	0	0-0
Led SDSU in Rebounding	0	0-0	0	0-0
Led SDSU in Assists	0	0-0	0	0-0
Multiple Three-Pointers	1	1-0	1	1-0
- ·	•			

MICCELLANGOUS STATE /CAN DIECO STATE DECODE

Consecutive Games	Current	Lond
Consecutive Games Played	-	2
Without Fouling Out	4	4°
Scoring A Point	-	3
At Least One Three-Pointer	-	1
One Turnover or Less	2	2

RADIC CYDEED CLYLICLICC

DINL	VANL	<u>LIN JIAIIJ</u>	IICJ																
Year	G-GS	MinAvg.	FG-FGA	Pct.	3P-3PA	Pct.	FT-FTA	Pct.	OR	DR	Reb	Avg.	PF-D	ΑT	TO	BS	ST	Pts	Avg.
22-23	4-0	40-10.0	7-13	.538	2-7	.286	1-2	.500	0	2	2	0.5	3-0	6	4	0	2	17	4.3

SEASON HIGHS

Points

6 vs. Kennesaw State (12/12/22) Season

Rebounds

8 vs. Occidental (12/2/22) Season

<u>Assists</u>

Season 3 vs. Kennesaw State (12/12/22)

3 vs. Occidental (12/2/22)

Field Goals

2 vs. Kennesaw State (12/12/22) Season

2 vs. Occidental (12/2/22)

Field Goals Attempted

5 vs. Kennesaw State (12/12/22)

5 vs. Occidental (12/2/22)

Three-Point Field Goals

2 vs. Kennesaw State (12/12/22)

Three-Point FG Attempted

4 vs. Kennesaw State (12/12/22) Season

Free Throws

2 vs. UC San Diego (12/20/22)

Free Throws Attempted

2 vs. UC San Diego (12/20/22) 2 vs. Occidental (12/2/22)

Steals

1 vs. Colorado State (2/21/23) Season

Blocked Shots

1 vs. Occidental (12/2/22) Season

Minutes Played

24:58 vs. Occidental (12/2/22)



25 • ELIJAH SAUNDERS

FORWARD • 6-8 • 240 • FRESHMAN - HS PHOENIX, ARIZ. (SUNNYSLOPE HIGH)

SDSU Record: 12-2 (.857) MW Record: 6-1 (.857)

Quick Hits

 A four-star prospect by 247Sports.com who was ranked No. 115 at his position nationally and No. 23 at power forward and No. 8 in Arizona.

As a Freshman (2022-23)

- Made his collegiate debut vs. Cal State Fullerton (11/7) playing nine minutes.
- Scored his first collegiate points vs. Occidental (12/2), also hauled in a game-best eight rebounds and recorded three assists.
- In hitting his first two 3-ptrs of the year, set a season-best w/ 6 points vs. Kennesaw State (12/12).

High School

- A 2022 graduate of Sunnyslope High School in Phoenix, Arizona.
- As a senior, averaged 22.3 points, 8.4 rebounds, and 2.4 assists per game according to MaxPreps and had 11 double doubles.
- Physically is ready to play immediately and can score from all three levels.
- In three seasons at Sunnyslope, according to MaxPreps, his teams went 69-10, including 23-3 in league play & never finished worse than second place and won the 2021 6A state championship and 2021-22 6A Southwest title finishing ranked No. 6 in the state.
- The Arizona Republic honored him with inclusion on its All-Arizona team following both his junior and senior campaigns.
- Chose San Diego State over the likes of Miami, Notre Dame, South Carolina, St. John's and Virginia, and multiple teams in the Mountain West.

Trending

- Appeared four consecutive games, from Kennesaw State to at UNLY, the longest such streak of
- In the games against Kennesaw State & UC San Diego, averaged 4.0 points on 33.3 percent shooting (2-of-6) from the floor, 40.0 percent (2-of-5) from the bonus distance, with 1.5 rebounds and 2.0 assists.

2022-23 GAME-BY-GAME STATISTICS													
Opponent	GS MP	FG	3FG	FT	O-D-R	PF	TP	Α	TO	s	В		
CAL STATE FULLERTON	9	0-2	0-2	0-0	0-0-0	1	0	0	1	0	0		
BRIGHAM YOUNG	DNP												
at Stanford	DNP												
vs. Ohio State	DNP												
vs. Arizona	4	0-2	0-1	0-0	0-0-0	1	0	0	0	0	0		
vs. Arkansas	DNP												
UC IRVINE	DNP												
OCCIDENTAL	25	2-5	0-1	0-2	3-5-8	0	4	3	2	0	_1		
TROY	3	0-0	0-0	0-0	0-1-1	0	0	0	_1_	0	0		
vs. Saint Mary's	DNP												
KENNESAW STATE	15	2-5	2-4	0-1	1-2-3	0	6	3	1	0	0		
UC SAN DIEGO	10	0-1	0-1	2-2	0-0-0	0	2	1	1	0	0		
AIR FORCE	6	0-0	0-0	0-0	0-1-1	0	0	0	0	0	0		
at UNLV	3	0-0	0-0	0-0	0-0-0	0	0	0	_1_	0	0		
at Wyoming	DNP												
NEVADA	DNP												
NEW MEXICO	4	0-0	0-0	0-0	0-2-2	0	0	_1_	0	0	0		
at Colorado State	DNP												
at Air Force	DNP												
UTAH STATE	DNP												
SAN JOSE STATE	2	0-1	0-1	0-1	0-0-0	0	0	0	0	0	0		
at Nevada	DNP												
BOISE STATE	2	1-2	0-1	0-0	0-1-1	1	2	0	0	0	0		
at Utah State	DNP												
UNLV	3	0-0	0-0	0-0	0-0-0	0	0	0	0	0	0		
at Fresno State	DNP												
COLORADO STATE	2	0-0	0-0	0-0	1-0-1	0	0	0	0	1	0		
at New Mexico	DNP												
at Boise State	DNP												
WYOMING	DNP												
vs. Colorado State	DNP										_		
vs. San Jose State	2	0-0	0-0	0-0	0-0-0	0	0	0	0	0	0		

MISCELLANEOUS STATS/SAN DIEGO STATE RECORD 2022-23 Season Career

Category	Games	SDSU W/L	Games	SDSU W/L
Double-Figure Scoring	0	0-0	0	0-0
15-Point Games	0	0-0	0	0-0
Led SDSU in Scoring	0	0-0	0	0-0
Led SDSU in Rebounding	1	1-0	1	1-0
Led SDSU in Assists	0	0-0	0	0-0
Multiple Three-Pointers	1	1-0	1	1-0
One Turnover or Less	13	11-2	13	11-2

Consecutive Games	Current	Long
Consecutive Games Played	1	4
Without Fouling Out	14	14*
Scoring A Point	-	2
At Least One Three-Pointer	-	1
One Turnover or Less	11	11*

CALINDEDS CADEED STATISTICS

JAUI	IDENS	CAILLIN 3	IAIIJIIC																
Year	G-GS	MinAvg.	FG-FGA	Pct.	3P-3PA	Pct.	FT-FTA	Pct.	OR	DR	Reb	Avg.	PF-D	ΑT	TO	BS	ST	Pts	Avg.
22-23	14-0	90-6.4	5-18	.278	2-11	.182	2-6	.333	5	12	17	1.2	3-0	8	7	1	1	14	1.0

18 vs. UC Irvine (11/29/22) Season 19 vs. UC San Diego (12/22/21) Career

Rebounds

11 vs. UNLV (2/11/23) Season 11 at UNLV (12/31/22 15 at Arizona State (12/10/20) Caree

<u>Assists</u>

2 - 6x: last: vs. SJ State (3/10/23) Season Career 4 vs. San José State (3/2/19)

Field Goals

7 vs. UC Irvine (11/29/22) Season 9 vs. UC San Diego (12/22/21) Career

Field Goals Attempted

11 vs. UC Irvine (11/29/22) Season 14 at UNLV (1/1/22) Career

<u>Three-Point Field Goals</u>

1 vs. UC San Diego (12/20/22) Career 1 - 2x, last: vs. UC San Diego (12/20/22)

Three-Point FG Attempted

1 - 2x: last: at Boise State (2/28/23) Season Career 2 at Arizona State (12/10/20)

Free Throws

9 vs. Boise State (2/3/23) Season 9 vs. Boise State (2/3/23) Career

Free Throws Attempted

12 vs. Boise State (2/3/23) Season Career 12 vs. Boise State (2/3/23) 12 at Brigham Young (11/12/21)

Steals

4 vs. Brigham Young (11/11/22) Season 5 vs. New Mexico (1/31/22) Career

Blocked Shots

4 at Fresno State (2/15/23) Season 4 vs. Ohio State (11/21/22) 6 vs. Saint Mary's (12/22/20) Career

Minutes Played

30:38 vs. Troy (12/5/22) Season 34:12 vs. Utah State (2/15/22)

IN THE SDSU RECORD BOOK

CAREER

Blocked Shots No. 2 - 220

Field Goal Percentage

No. 8 - .5407

Rebounds

No. 3 - 852

Victories No. 3 - 106

Conference Victories

No. 2 - 55

Starts

No. 2 - 123

Games

No. 4 - 139

Minutes

No. 18 - 2.968

MENSAH CAREER STATISTICS



NATHAN MENSAH

FORWARD • 6-10 • 230 • SENIOR - 4L

Mountain West Defensive Player of the Year, All-Defensive Team, Third-Team All-MW LABADI. ACCRA. GHANA (FINDLEY PREP (NEV.))

2021-22

Mountain West Defensive Player of the Year, All-Defensive Team, Third-Team All-MW 2020-21

2022-23

SDSU Record: 106-33 (.762) MW Record: 55-17 (.764)

HM All-Mountain West, MW All-Defensive Team, Dr. Jim Malik Academic Achievement Award Aztec Scholar-Athlete

Quick Hits

- Utilizing the extra year of eligibility offered by the NCAA due to the COVID-19 pandemic.
- At Colorado State (1/18/23) became the second player in program history to achieve 800 points, 700 rebounds and 200 blocked shots (also: Leonard Allen - 1982-85) in his career.
- One of three active Division I players who are 6-10 or taller who have amassed at least 930 points, 840 rebounds, 217 blocks and hit two 3-pointers.
- No. 10 active shot blocker in Division I (218 career blocks) & No 2 in SDSU history.

As a Senior (2022-23 Season)

MW Rankings: No. 2 in blocks, No. 5 in offensive rebounds, No. 10 in rebounds NCAA Rankings: No. 61 in blocks, No. 61 in blocks per game

- Totaled 10 points, on 5-of-6 from the floor, and grabbed 6 rebounds vs. Cal State Fullerton (11/7).
- 14-point, 10 rebound double double vs. Brigham Young (11/11) is his first of the campaign and seventh of his career.
- Posted a season-high 18 points off of 7-11 (63.6%) shooting from the floor in the win over UC Irvine (11/29).
- Knocked down his first 3-point attempts on the year, vs. UC San Diego (12/20).
- Recorded his second double double of the year w/ 11 pts. & 11 rebs. vs. UNLV (2/11)

As a Senior (2021-22 Season)

MW Rankings: No. 1 in blocks, No. 5 in offensive rebs, No. 7 in rebounds, No. 11 in defensive rebounds. No. 15 in steals.

NCAA Rankings: No. 26 in blocks, No. 30 in blocks per game, No. 146 in offensive rebounds per game, No. 166 in rebounds, No. 168 in rebounds per game, No. 304 in defensive rebounds per game

- Was one of five players nationally who are 6-10 or taller to block at least 71 shots and make at least one 3-pointer.
- Against Long Beach State (11/30) grabbed 11 rebounds without scoring a point and became the only Aztec to grab double digit boards without appearing in the scoring column, since the start of the 1996-97 season.
- Recorded a block in 30-of-32 appearances & had at least two blocks in 22 contests.

As a Junior (2020-21 Season)

MW Rankings: 3rd in blocks, 9th in offensive rebounds, 9th in rebounds, 14th in defensive rebounds NCAA Rankings: 64th in blocks, 97th in blocks per game, 170th in rebounds, 251st in offensive rebounds per game, 314th in rebounds per game, 333rd in double doubles

- Led the team in field goal percentage, offensive, defensive and overall rebounds, and blocks.
- Recorded his fifth and sixth career double doubles.
- Was one of three players in Div. I, to record at least 18 points, 13 rebounds and 6 blocks in a game and had the best shooting .889 (8-of-9 FGs) & free throw percentage 1,000 (2-of-2).
- Had nine games with multiple blocks including a career-high six vs. Saint Mary's (12/22).

As A Sophomore (2019-20 Season)

Despite the limited number of games his 22 blocks would have still ranked ninth in the MW and extrapolated out to 32 games, he would have led the league with 54.

As a Freshman (2018-19 Season)

MW Rankings: 5th in blocks, 10th in offensive rebounds, 16th in rebounds.

- 187 rebounds and a team-leading 39 blocks rank eighth and fourth, respectively, in SDSU's Divi-
- sion I freshman record book. Shot a team-high .541 (72-of-133) from the floor; the only player to shoot over .500 with a "-Denotes an active streak".
- minimum of 100 shot attempts.
 - Scored a season-high 16 points on 7-of-7 shooting against New Mexico, equaling a Mountain West & Viejas Arena single-game field goal percentage record.

Trending (entering the Mountain West Tournament)

- Only Aztec, since at least 1996-97, to shoot 100 percent with a minimum 3 FGA and grab 7 rebounds in a game. Has done it three times including vs. Arizona (11/21).
- Has at least one block in 62 of his last 72 games, including two or more in 38 of those 62 outings.
- Has shot at least 50.0 percent in 20-of-29 games this season & for his career, when he shoots at least 40.0 percent, SDSU is 76-22.
- After a medical issue in 2019-20 that cost him 19 games of the season, has played in 90 straight, the most among active Aztecs who have only played for SDSU in their career.
- His 1.588 blocks per game rank fourth in program history, ahead of the likes of SDSU HoF player Michael Cage (1.053/game).

Year	G-GS	MinAvg.	FG-FGA	Pct.	3P-3PA	Pct.	FT-FTA	Pct.	OR	DR	Reb	Avg.	PF-D	AT	TO	BS	ST	Pts	Avg.
18-19	34-20	642-18.9	72-133	.541	0-0	.000	46-65	.708	80	107	187	5.5	94-4	20	22	39	9	190	5.6
19-20	13-13	263-20.2	37-60	.617	0-0	.000	16-25	.640	27	62	89	6.8	30-0	4	14	22	10	90	6.9
20-21	28-27	600-21.4	88-152	.579	0-3	.000	51-85	.600	56	114	170	6.1	75-2	16	32	39	16	227	8.1
21-22	32-32	791-24.7	92-191	.482	1-4	.250	40-75	.533	76	145	221	6.9	89-4	20	40	71	27	225	7.0
22-23	32-31	671-21.0	76-139	.547	1-2	.500	52-76	.684	69	116	185	5.8	65-3	19	35	49	23	205	6.4
TOTAL	139-123	2,968-21.4	365-675	.541	2-9	.222	205-326	.629	308	544	852	6.1	353-13	79	143	220	85	937	6.7

	2022	-23	GAM	E-BY-	GAM	E STAT	ISTI	CS				
Opponent	GS	MP	FG	3FG	FT	O-D-R	PF	TP	Α	TO	s	В
CAL STATE FULLERTON	*	23	5-6	0-0	0-0	1-5-6	3	10	0	0	1	1
BRIGHAM YOUNG	*	28	4-6	0-0	6-8	4-6-10	2	14	1	1	4	3
at Stanford	*	22	1-2	0-0	0-1	1-5-6	2	2	0	3	0	0
vs. Ohio State	*	23	1-3	0-0	0-0	2-3-5	2	2	0	1	0	4
vs. Arizona	*	24	3-3	0-0	3-4	3-4-7	2	9	0	0	2	1
vs. Arkansas	*	-11	1-2	0-0	0-0	1-3-4	5	2	1	2	1	0
UC IRVINE	*	26	7-11	0-0	4-6	1-5-6	2	18	0	2	1_	2
OCCIDENTAL	*	9	2-4	0-0	0-0	1-1-2	0	4	1	0	1_	_1
TROY	*	31	3-5	0-0	1-2	4-5-9	0	7	2	1	1_	1
vs. Saint Mary's	*	18	2-4	0-0	0-0	2-2-4	5	4	0	2	0	_1
KENNESAW STATE	*	19	2-4	0-0	2-2	1-8-9	1	6	0	0	0	3
UC SAN DIEGO		17	2-7	1-1	1-2	0-3-3	1	6	0	4	1_	2
AIR FORCE	*	18	1-4	0-0	0-0	2-5-7	_1_	2	0	1	0	2
at UNLV	*	26	0-5	0-0	3-4	4-7-11	1	3	_1_	1	1_	3
at Wyoming	*	18	3-6	0-0	1-1	2-1-3	2	7	2	0	1	1
NEVADA	*	29	3-4	0-0	2-2	2-3-5	0	8	2	0	1	0
NEW MEXICO	*	21	4-4	0-0	0-0	1-4-5	5	8	0	2	1_	2
at Colorado State	*	25	2-6	0-0	2-3	2-4-6	3	6	0	0	1_	3
at Air Force	*	14	2-6	0-0	0-0	4-2-6	3	4	0	1	0	2
UTAH STATE	*	20	4-6	0-0	2-4	2-2-4	1	10	0	0	1	0
SAN JOSE STATE	*	17	3-5	0-0	2-2	2-6-8	3	8	0	1	0	0
at Nevada	*	20	1-3	0-0	2-2	3-1-4	3	4	0	3	0	0
BOISE STATE	*	25	4-4	0-0	9-12	1-5-6	_1_	17	0	_1_	0	2
at Utah State	*	20	0-1	0-0	0-0	1-2-3	_1_	0	_1_	0	0	3
UNLV	*	24	4-7	0-0	3-5	7-4-11	2	11	0	1	0	0
at Fresno State	*	24	3-5	0-0	2-6	2-6-8	1	8	2	1	0	4
COLORADO STATE	*	16	3-4	0-0	0-0	1-2-3	3	6	0	1	2	1
at New Mexico	*	23	3-3	0-0	0-0	3-3-6	4	6	1	1	2	1
at Boise State	*	24	1-3	0-1	0-0	2-1-3	2	2	2	1	0	2
WYOMING	*	20	0-2	0-0	4-4	2-1-3	1	4	1	2	0	1
vs. Colorado State	*	16	1-2	0-0	2-4	2-2-4	3	4	0	2	1	1
vs. San Jose State	*	21	1-2	0-0	1-2	3-5-8	0	3	2	0	0	2

HECELL AMEQUE	CTATS / SAN DIFGO	CTATE DECORD

2022-23 Season	· ·	Career		
Category	Games	SDSU W/L	Games	SDSU W/L
Double-Figure Scoring	6	6-0	33	28-5
15-Point Games	2	2-0	9	8-1
10-Rebound Games	3	3-0	18	16-2
Double-Doubles	2	2-0	8	7-1
Led SDSU in Scoring	2	2-0	10	6-4
Led SDSU in Rebounding	14	13-1	55	44-11
Led SDSU in Assists	1	0-1	2	1-1
One Turnover or Less	23	21-2	103	78-25
Multiple Blocked Shots	14	12-2	64	50-14

Consecutive Games	Current	Lona
Double-Figure Scoring	-	4
Double-Figure Rebounding	-	2
Consecutive Games Played	92	92*
Without Fouling Out	15	24
Scoring A Point	8	33
One Turnover or Less	9	15

Season 12 at UNLV (12/31/22) Career 14 at Air Force (1/22/21)

Rebounds

8 at Air Force (1/21/23) Career 8 at Air Force (1/21/23) 8 at Colorado State (2/4/22) 8 vs. Colorado State (1/8/22) 8 at UNLV (1/1/22)

Assists

Season 4 vs. Saint Mary's (12/10/22) 4 vs. Saint Mary's (12/10/22) Career

Field Goals

6 at UNLV (12/31/22) Season 6 at UNLV (12/31/22)

Field Goals Attempted

7 vs. Wyoming (3/4/23) 7 at New Mexico (2/25/23) 7 at Utah State (2/8/23) 7 at UNLV (12/31/22) 9 vs. UCLA (11/25/20) 9 at Brigham Young (11/9/19)

Three-Point Field Goals

1 vs. Boise State (2/3/23) 1 - 9x; last: vs. vs. Boise State (2/3/23)

Three-Point FG Attempted

1 vs. Boise State (2/3/23) 1 at Wyoming (1/7/23) 1 vs. Arizona (11/22/22) 1 vs. Brigham Young (11/11/22) 3 vs. Pepperdine (12/6/20) Career

Free Throws

5 at Nevada (1/31/23) Season Career 5 at Nevada (1/31/23)

Free Throws Attempted

6 at Nevada (1/31/23) Season 8 vs. UC Irvine (11/27/20) Career

Steals

3 at Stanford (11/15/22) Season 4 at UNLV (1/1/22) Career 4 at Colorado State (2/12/19)

Blocked Shots

3 vs. Wyoming (3/4/23) Season 3 vs. Wyoming (3/4/23) Career

Minutes Played

28:09 vs. Arkansas (11/23/22) Season 30:34 vs. Creighton (3/17/22)

IN THE SDSU RECORD BOOK

CAREER

Victories

No. 9 - 96

Conference Victories

No. 5 - 54 Games

No. 11 - 128

33 • AGUEK AROP

(ah-GW-ook ah-ROPE)

FORWARD • 6-6 • 220 • SENIOR - 4L OMAHA, NEB. (OMAHA SOUTH HIGH)

SDSU Record: 96-32 (.750) MW Record: 54-16 (.771)

Quick Hits

- Is utilizing the extra year of eligibility offered by the NCAA due to the COVID-19 pandemic.
- Generally does not practice, to limit wear and tear on his body.
- In 73-of-128 career games, his defensive boards are fewer than or equal to his offensive rebounds.
- When he totals more offensive than defensive boards in a game (40 times), SDSU is 33-7 and in games where his offensive rebounds are greater than or equal his defensive numbers (73 times) SDSU is 60-13.
- Grabbed 95 offensive rebounds in 869 minutes in the previous three seasons, an average of 4.4 offensive boards per 40 minutes played.
- In the previous three years pulled down more offensive (95) than defensive rebounds (83).
- Does all the little things that don't end up in the box score, but are needed to win games.

As a Senior (2022-23 Season)

- In 10 minutes vs. Cal State Fullerton (11/7) scored 2 pts, grabbed a rebound & had a steal.
- Against Brigham Young, became the third Aztec on the roster to play in at least 100 career games
- Picked up a then season-best six points on 3-of-3 shooting from the floor vs. Stanford (11/15).
- Against Arkansas (11/23) scored 7 pts, the 5th time (4-1) in his career where he shot 100 percent in a game w/ a minimum of 3 FGA.
- Dished out a career-high 4 assists vs. Saint Mary's (12/10).

As a Senior (2021-22 Season)

MW Rankings: No. 10 in offensive rebounds

- Appeared in 24 games, the most since he played in 31 as a freshman.
- Matched single-season bests for field goals (37) and 3-pointers (3) and set a new career-high with
- Snatched 39 offensive boards, a single-season high, and his 82 total rebounds was one off his
- Set a career-high at UNLV (1/1) with 8 rebounds and then matched it vs. Colorado State (1/8), & at Colorado State (2/4).
- Was 6-of-7 at UNLV w/ a season-best 12 points, and matched a season best with five rebounds.

As a Junior (2020-21 Season)

- Limited to 20 games, including earning his first seven career starts.
- In 9-of-20 games, totaled more offensive than defensive boards, including a season and career-high five offensive boards vs. San Jose State (2/8).
- For the second consecutive season grabbed more offensive (30) than defensive rebounds (16).
- Scored a career-high 14 points at Air Force (1/22) where he went 5-of-5 from the floor and 4-of-6 from the line.

As a Sophomore (2019-20 Season

- Due to injury was limited to 22 games, all off the bench.
- The only Aztec to record more offensive rebounds (26) than defensive boards (24).
- In 11-of-22 games he had either more offensive than defensive boards or the two stats were equal.

As a Freshman (2018-19 Season)

- Had at least one offensive rebound in 10-of-11 games to finish the season.
- Had 83 rebounds in just 453 minutes this season (7.3 rebounds per 40 minutes).

<u>Trending (entering the Mountain West Tournament)</u>

- When he grabs at least one offensive rebound, the Aztecs are 64-22, and when he has two or more offensive boards, SDSU has a 35-9 record.
- Has shot .500 or better in 21-of-27 appearances this season and in 65 career games is 52-13 when he shoots at least .500 from the field.
- Is playing a career-high 15.8 minutes per game in 2022-23.
- For his career, per 40 minutes played, averages 10.5 points, 7.6 rebounds, 2.0 assists, 1.8 steals and 1.1 blocks.
- 161 of his 337 career rebounds (47.8 percent) have come on the offensive glass.

AROP CARFFR STATISTICS

AILVI	CUIL	LIN JIAIIJ	1145																
Year	G-GS	MinAvg.	FG-FGA	Pct.	3P-3PA	Pct.	FT-FTA	Pct.	OR	DR	Reb	Avg.	PF-D	AT	TO	BS	ST	Pts	Avg.
18-19	31-0	453-14.6	37-83	.446	3-15	.200	19-31	.613	34	49	83	2.7	48-1	30	26	18	17	96	3.1
19-20	22-0	218-9.9	32-64	.500	0-6	.000	5-8	.625	26	24	50	2.3	23-0	8	13	5	8	69	3.1
20-21	20-7	278-13.9	33-68	.485	2-13	.154	15-31	.484	30	16	46	2.3	45-0	13	18	3	14	83	4.2
21-22	25-0	375-15.0	37-81	.457	3-9	.333	11-25	.440	39	43	82	3.3	36-0	13	21	7	25	88	3.5
22-23	30-1	465-15.5	58-91	.637	1-4	.250	15-23	.652	34	46	80	2.7	55-0	24	24	17	19	132	4.4
TOTAL	128-8	1,789-14.0	197-387	.509	9-47	.191	65-118	.551	163	178	341	2.7	207-1	88	102	50	83	468	3.7

	202	2-23	GAM	E-BY-	GAN	IE STAT	ISTI	CS				
Opponent	GS	MP	FG	3FG	FT	O-D-R	PF	TP	Α	ΤO	s	В
CAL STATE FULLERTON		10	1-1	0-0	0-2	0-1-1	2	2	0	1	1	0
BRIGHAM YOUNG		16	1-3	0-1	0-2	1-3-4	2	2	1	0	1	0
at Stanford		12	3-3	0-0	0-0	0-0-0	4	6	2	1	3	0
vs. Ohio State		17	2-3	0-0	2-2	1-3-4	_1_	6	2	_1_	1	0
vs. Arizona		18	3-4	0-1	0-0	1-2-3	_1_	6	0	_1_	0	0
vs. Arkansas		28	3-3	0-0	1-2	1-2-3	4	7	1	0	0	_1
UC IRVINE		12	1-2	0-0	0-0	1-2-3	1	2	0	0	0	0
OCCIDENTAL		DNP										
TROY		20	4-5	0-0	0-0	3-2-5	2	8	1	1	1	0
vs. Saint Mary's		21	3-5	0-0	0-0	3-0-3	2	6	4	_1_	1	_1
KENNESAW STATE		5	1-2	0-0	0-0	0-0-0	2	2	1	_1_	0	0
UC SAN DIEGO		10	2-2	0-0	0-0	1-0-1	0	4	0	0	0	0
AIR FORCE		- 11	0-0	0-0	0-0	0-1-1	1	0	1	0	1	0
at UNLV		23	6-7	0-0	0-0	4-1-5	3	12	0	3	0	0
at Wyoming		9	1-2	0-1	0-0	1-0-1	3	2	0	_1_	1	0
NEVADA		8	0-0	0-0	0-0	0-0-0	2	0	1	0	0	0
NEW MEXICO		INJ										_
at Colorado State		23	2-3	0-0	1-1	0-3-3	2	5	0	1	0	0
at Air Force		23	2-4	0-0	0-0	2-6-8	3	4	0	_1_	0	_1
UTAH STATE		12	1-1	0-0	0-0	1-1-2	_1_	2	2	0	0	0
SAN JOSE STATE		17	1-1	0-0	3-4	0-1-1	1	5	2	0	0	0
at Nevada		22	2-2	0-0	5-6	0-2-2	0	9	0	1	0	_1
BOISE STATE		13	3-4	1-1	0-0	0-4-4	1	7	0	1	1	2
at Utah State		23	2-7	0-0	0-0	2-3-5	3	4	0	2	1	_1
UNLV		9	0-0	0-0	0-0	0-1-1	2	0	3	_1_	0	0
at Fresno State		13	1-1	0-0	0-0	1-0-1	4	2	0	2	1	_1
COLORADO STATE		15	3-4	0-0	3-4	2-0-2	0	9	0	0	1	_1
at New Mexico		20	3-7	0-0	0-0	3-3-6	3	6	1	1	0	_1
at Boise State		21	3-3	0-0	0-0	0-1-1	2	6	1	0	2	0
WYOMING	*	12	2-7	0-0	0-0	3-2-5	0	4	0	0	1	3
vs. Colorado State		17	0-2	0-0	0-0	1-1-2	2	0	1	1	1	_1
vs. San Jose State		12	2-3	0-0	0-0	2-1-3	1	4	0	2	1	1

MISCELLANEOUS STATS/SAN DIEGO STATE RECORD											
2022-	23 Season Games	SDSU W/L	Career Games	SDSU W/I							
Double-Figure Scoring	1	1-0	6	5-1							
15-Point Games	0	0-0	0	0-0							
Led SDSU in Scoring Led SDSU in Rebounding	0	0-0 1-0	0 5	0-0 3-2							
Led SDSU in Assists	1	0-1	4	2-2							
Multiple Steals One Turnover or Less	2 26	1-1 21-5	15 103	8-7 76-27							

Consecutive Games	Current	Lone
Consecutive Games Played	15	12
Without Fouling Out	125	125
Scoring A Point	1	10
One Turnover or Less	-	12
* 0		

n	П	'n	n	n	n	n	n	1/
ĸ	El	w	IK	D	D	U	U	Ň

		<u>est Tourname</u>	<u>nt</u>		
2000 Seed: # Quarters	*8 M.9	Las Vegas, Nev. (TM)	(#1) UNLV	L	72-77
2001 Seed: # Quarters	‡ 7 M.8	Las Vegas, Nev. (TM)	(#3) Wyoming	L	58-73
2002 Seed:	‡5 I Mour	itain West Champion			
Quarters	M.7	Las Vegas, Nev. (TM)	(#4) BYU	W	62-51
Semis	M.8	Las Vegas, Nev. (TM)	(#1) Wyoming	W	70-69
Champ	M.9	Las Vegas, Nev. (TM)	(#3) UNLV	W	78-75
2003 Seed: # Quarters	5 M.13	Las Vegas, Nev. (TM)	(#4) UNLV	L	67-83
2004 Seed: # Quarters	⊧6 M.11	Denver, Colo. (PC)	(#3) Utah	L	69-75
2005 Seed: #	ŧ6				
Quarters	M.10	Denver, Colo. (PC)	(#3) Air Force	W	73-68
Semis	M.11	Denver, Colo. (PC)	(#2) New Mexico	L	67-77
2006 Seed: #	†1 l Mour	itain West Champion			
Quarters	M.9	Denver, Colo. (PC)	(#8) Colorado State	W	64-52
Semis	M.10	Denver, Colo. (PC)	(#4) UNLV	W	63-60
Champ	M.11	Denver, Colo. (PC)	(#7) Wyoming	ot-W	69-64
2007 Seed: # Quarters	∤3 M.8	Las Vegas, Nev. (TM)	(#6) Colorado State	L	64-69
2008 Seed: #	‡4				
Quarters	M.13	Las Vegas, Nev. (TM)	(#5) Air Force	W	53-49
Semis	M.14	Las Vegas, Nev. (TM)	(#1)(24/23) BYU	L	54-63
2009 Seed: #					
Quarters	M.12	Las Vegas, Nev. (TM)	(#5) UNLV	W	71-57
Semis Champ	M.13 M.14	Las Vegas, Nev. (TM) Las Vegas, Nev. (TM)	(#1)(25/-) BYU (#2) Utah	W L	64-62 50-52
		•	(// Z/ Oluli	-	30 32
		Itain West Champion	1#5\ C-11- C++-	w	70 71
Quarters Semis	M.11 M.12	Las Vegas, Nev. (TM) Las Vegas, Nev. (TM)	(#5) Colorado State (#1)(8/8) New Mexico	W W	72-71 72-69
Champ	M.13	Las Vegas, Nev. (TM)	(#3) UNLV	W	55-45
0011161	.o. I aa	itain West Champion			
Quarters	M.10	Las Vegas, Nev. (TM)	(#7) Utah	W	64-50
Semis	M.11	Las Vegas, Nev. (TM)	(#3) UNLV	W	74-72
Champ	M.12	Las Vegas, Nev. (TM)	(#1)(8/8) BYU	W	72-54
2012 Seed: #	£1				
Quarters	M.8	Las Vegas, Nev. (TM)	(#8) Boise State	W	65-62
Semis	M.9	Las Vegas, Nev. (TM)	(#4) Colorado State	W	79-69
Champ	M.10	Las Vegas, Nev. (TM)	(#2) New Mexico	L	59-68
2013 Seed: #	‡4				
Quarters	M.13	Las Vegas, Nev. (TM)	(#5) Boise State	W	73-67
Semis	M.14	Las Vegas, Nev. (TM)	(#1)(15/14) New Mexico	L	50-60
2014 Seed: #	‡ 1				
Quarters	M.13	Las Vegas, Nev. (TM)	(#8) Utah State	W	73-39
Semis	M.14	Las Vegas, Nev. (TM)	(#4) UNLV	W	59-51
Champ	M.15	Las Vegas, Nev. (TM)	(#2) (20/20) New Mexico	L	58-64
2015 Seed: #	2				
Quarters	M.12	Las Vegas, Nev. (TM)	(#7) UNLV	W	67-64
Semis	M.13	Las Vegas, Nev. (TM)	(#3) Colorado State	W	56-43
Champ	M.14	Las Vegas, Nev. (TM)	(#4) Wyoming	L	43-45
2016 Seed: #			//01 II. 1 C		
Quarters	M.10	Las Vegas, Nev. (TM)	(#9) Utah State	W	71-65
Semis Champ	M.11 M.12	Las Vegas, Nev. (TM) Las Vegas, Nev. (TM)	(#5) Nevada (#2) Fresno State	W L	67-55 63-68
anump	m. 1 4	245 10945, 110V. (1111)	v/ ∠/ 1103110 31416	-	00-00
2017 Seed: #		1 W 11 2744	///11 11000	. 111	/C 50
Opening Quarters	M.8 M.9	Las Vegas, Nev. (TM) Las Vegas, Nev. (TM)	(#11) UNLV (#3) Boise State	ot-W W	62-52 87-68
Semis	M.9 M.10	Las Vegas, Nev. (TM)	(#2) Colorado State	L V	63-71

2018 Seed:	#5 Mou	ıntain West Champion			
Quarters	M.8	Las Vegas, Nev. (TM)	(#4) Fresno State	W	64-52
Semis	M.9	Las Vegas, Nev. (TM)	(#1) (22/22) Nevada	W	90-73
Champ	M.10	Las Vegas, Nev. (TM)	(#3) New Mexico	W	82-75
2019 Seed:	#4				
Quarters	M.14	Las Vegas, Nev. (TM)	(#5) UNLV	W	63-55
Semis	M.15	Las Vegas, Nev. (TM)	(#1) (14/17) Nevada	W	65-56
Champ	M.16	Las Vegas, Nev. (TM)	(#2) (rv/rv) Utah State	Ĺ	57-64
2020 Seed:	#1				
Quarters	M.4	Las Vegas, Nev. (TM)	(#9) Air Force	W	73-60
Semis	M.5	Las Vegas, Nev. (TM)	(#5) Boise State	W	81-68
Champ	M.6	Las Vegas, Nev. (TM)	(#2) Utah State	Ĺ	56-59
2021 Seed:	#1 Mou	untain West Champion			
Quarters	M.11	Las Vegas, Nev. (TM)	(#8) Wyoming	W	69-66
Semis	M.12	Las Vegas, Nev. (TM)	(#5) Nevada	W	77-70
Champ	M.13	Las Vegas, Nev. (TM)	(#2) Utah State	W	68-57
2022 Seed:	#1				
Quarters	M.10	Las Vegas, Nev. (TM)	(#6) Fresno State	W	53-46
Semis	M.11	Las Vegas, Nev. (TM)	(#2) (23/24) Colorado State	W	63-58
Champ	M.12	Las Vegas, Nev. (TM)	(#1) Boise State	L	52-53
2023 Seed:	#1				
Quarters	M.9	Las Vegas, Nev. (TM)	(#8) Colorado State	W	64-61
Semis	M.10	Las Vegas, Nev. (TM)	(#5) San Jose State	W	64-49

AA - Arena-Auditorium (Laramie, Wyo.); DC - Delta Center (Salt Lake City, Utah); HA - Don Haskins Center (El Paso, Texas); HC - Huntsman Center (Salt Lake City, Utah); MC - Marriott Center (Provo, Utah); PC - Pepsi Center (Denver, Colo.); PI - The Pit (Albuquerque, N.M.); TM - Thomas & Mack Center (Las Vegas, Nev.).

MW Tournament Co	mposit	<u>e</u>						
School	·W	L	Pct.	OR	QF	SF	CH	SD vs.
San Diego State	41	17	.707	1-0	19-5	15-4	6-8	-
Utah State	16	7	.696	5-0	5-5	4-1	2-1	3-2
UNLV	29	20	.592	5-1	13-9	8-5	3-5	6-5
New Mexico	21	20	.512	3-4	8-12	6-2	4-2	2-4
Boise State	9	10	.474	2-0	5-8	1-4	1-0	5-1
Fresno State	8	10	.444	3-2	3-6	1-2	1-0	2-1
Nevada	8	10	.444	1-3	5-3	1-4	1-0	4-0
Colorado State	17	23	.425	4-5	10-9	2-8	1-1	5-3
Wyoming	16	23	.410	5-7	9-8	2-7	1-1	4-1
Air Force	6	24	.200	6-6	0-17	0-0	0-0	2-0
San Jose State	1	9	.100	0-8	1-0	0-1	0-0	1-0

SDSU	Reco	rd By M	W See	ed										
SDSU					()ppone	ent See	ed						
Seed	Yrs.	W-L	CH	1	2	. 3	4	5	6	7	8	9	10	11
No. 1	7	16-4	2	-	1-4		3-0	4-0		1-0	5-0	2-0		
No. 2	2	5-1	1	1-0	-	2-0	0-1			2-0				
No. 3	2	2-2		0-1	1-0	-			1-1					
No. 4	5	9-4	1	3-1	0-2	1-0	-	5-0						
No. 5	3	6-1	2	2-0		2-0	2-1	-						
No. 6	3	3-3			0-2	2-1			-					1-0
No. 7	1	0-1				0-1				-				
No. 8	1	0-1		0-1							-			
Tatala	24	41 17		4.1	2 0	7 0	E 0	0.0	1.1	2 0	E 0	2 0	Λ Λ	1 0

Totals	24	41-17	6	6-4	2-8	7-2	5-2	9-0	1-1	3-0	5-0	2-0	0-0	1-0
No. 8	1	0-1		0-1							-			
No. 7	1	0-1				0-1				-				
No. 6	3	3-3			0-2	2-1			-					1-0
No. 5	3	6-1	2	2-0		2-0	2-1	-						

Points 152 by Malik Pope, 2015-18 (12 games)	
Scoring Average	

20.4 by Brandon Heath, 2004-07 (7 games)

Rebounds 73 by Marcus Slaughter, 2004-06 (6 games)

Rebound Average 12.2 by Marcus Slaughter, 2004-06 (6 games)

Assists 31 by Richie Williams, 2006-09 (9 games)

Assist Average 4.3 by Lorrenzo Wade, 2007-09 (6 games)

Minutes Played 350, Matt Mitchell, 2018-21 (12 gms.)

Averaae	Minutes	Play	ved
---------	---------	------	-----

36.6 by Brandon Heath, 2004-07 (7 games)

Field Goals 57 by Malik Pope, 2015-18 (12 games)

Free Throws 42, Matt Mitchell, 2018-21 (12 gms.)

Three-Point Field Goals 22 by Chase Tapley, 2010-13 (11 games)

Blocked Shots

22 by Skylar Spencer, 2013-16 (11 games)

19 by Chase Tapley, 2010-13 (11 games)

Mountain West Tournament Game Records/Superlatives

Individual

Points Scored

28, Trey Kell vs. New Mexico, 3-10-18 Billy White vs. New Mexico, 3-12-10 Brandon Heath vs. Air Force, 3-10-05

11, Billy White vs. New Mexico, 3-12-10

Field Goals Attempted

27, Brandon Heath vs. Wyoming, 3-11-06

Highest Field Goal Percentage (min. 5 made)

.875 (7-8), Max Hoetzel vs. Boise State, 3-9-17 Jerome Habel vs. Colorado State, 3-8-07

3-Point Field Goals

5, Aqeel Quinn at UNLV, 3-12-15 Chase Tapley vs. New Mexico, 3-10-12 Brandon Heath vs. Colorado State, 3-8-07

3-Point Field Goals Attempted

10, Brandon Heath vs. Colorado State, 3-8-07

3-Point Field Goal Percentage (min. 3 made)

.833 (5-6), Max Hoetzel vs. Boise State, 3-9-17 Ageel Quinn at UNLV, 3-12-15

11, Lorrenzo Wade vs. Brigham Young, 3-13-09

Free Throws Attempted

14, Matt Mitchell vs. Nevada, 3-12-21

Free-Throw Percentage (min. 5 made)

1.000 (11-11), Lorrenzo Wade vs. BYU, 3-13-09 (10-10), Brandon Heath vs. Air Force, 3-10-05 (7-7), Billy White vs. BYU, 3-12-11

(6-6), Matt Mitchell vs. Utah State, 3-13-21, Matt Mitchell vs. Wyoming, 3-11-21, JJ O'Brien at UNLV, 3-12-15 Mike Mackell vs. UNLV. 3-7-02

(5-5), Devin Watson vs. Nevada, 3-9-18 Xavier Thames at UNLV, 3-14-14 Billy White vs. New Mexico, 3-12-10

Offensive Rebounds

8, Marcus Slaughter vs. Colorado State, 3-9-06

Defensive Rebounds

14, Kawhi Leonard at UNLV, 3-13-10

Total Rebounds

21, Kawhi Leonard at UNLV, 3-13-10

9, Lorrenzo Wade vs. Colorado State, 3-8-07

5, Valentine Izundu at UNLV, 3-8-17

6, Josh Davis vs. Utah State, 3-13-14

Minutes Played

41, Brandon Heath vs. Wyoming, 3-11-06

Team

Points Scored

90, vs. Nevada, 3-9-18

Fewest Points

43, vs. Wyoming, 3-14-15

Fewest Points in Win

55, at UNLV, 3-13-10

Winning Margin

34, vs. Utah State, 3-13-14

Losing Margin

16. at UNLV. 3-13-03

Field Goals

33, at UNLV, 3-9-02

Field Goals Attempted

68, vs. Colorado State, 3-9-06

Highest Field Goal Percentage

.547 (29-53), vs. Boise State, 3-9-17

Three-Point Field Goals

10, vs. New Mexico, 3-12-10

Three-Point Field Goals Attempted

24, vs. Colorado State, 3-8-07

Three-Point Field Goal Percentage

.643 (9-14), vs. Boise State, 3-9-17

Free Throws

28, vs. Wyoming, 3-11-06

Free Throws Attempted

37, vs. Wyoming, 3-11-06

Free-Throw Percentage (min. 5 made)

.923 (12-13), vs. Wyoming, 3-11-21

Offensive Rehounds

24, vs. Colorado State, 3-9-06

Defensive Rebounds

32, at UNLV, 3-8-17 vs. Boise State, 3-13-13

Total Rebounds

51, vs. Wyoming, 3-11-06

20, vs. Colorado St., 3-8-07

Blocked Shots

10, at UNLV, 3-8-17

Steals

11. vs. Nevada, 3-11-16 vs. New Mexico, 3-15-14 Utah State, 3-13-14

Turnovers

19, vs. Boise State, 3-13-13, vs. UNLV, 3-9-02

Fewest Turnovers

4, vs. Wyoming, 3-14-15, vs. New Mexico, 3-15-15

Opponent Individual

Points Scored

31, Marcus Bailey, Wyoming, 3-8-02

Highest Field Goal Percentage (min. 5 made)

.778 (7-9), Stuart Creason, Colorado State, 3-8-07

Three-Point Field Goals

7, Nick Jacobson, Utah, 3-11-04

Three-Point Field Goal Percentage (min. 4

1.000 (4-4), Marcus Bailey, Wyoming, 3-8-02

17, Kaspars Kambala, UNLV, 3-9-00

9, Mark Dickel, UNLV, 3-9-00

Blocked Shots

6, Justin Williams, Wyoming, 3-11-06 Michael Harrison, Colorado State, 3-9-06

Steals

7, Tim Anderson, Air Force, 3-13-08

Opponent Team

Points Scored

83. UNLV. 3-13-03

Highest Field Goal Percentage

.558 (29-52), UNLV, 3-13-03

Three-Point Field Goals

13, Air Force, 3-10-05

Three-Point Field Goal Percentage

.533 (8-15), Colorado State, 3-11-10

Rebounds

45, Brigham Young, 3-7-02

Assists

20, UNLV, 3-9-00

Blocked Shots

10, Colorado State, 3-9-06, Wyoming, 3-8-01

11, Fresno State, 3-12-1

SDSU Composite Mountain West Tournament Statistics

Dienas	• GP	GS	Min	Avq	TO FG-FGA	TAL Pct 3FG-FGA	3-PTS Pct	FT-FTA	Pct	Off	REB Def	BOUNDS Tot	A	PF-FO	Δ	TO	Blk	Stl	Pts	
Player Abramowitz, David	2	0	61	30.5	10-22	.455 3-11	.273	0-0	.000	2	5	7	Avg 3.5	5-0	8 8	2	0	1	23	1
bukar, Mohamed Ilger, Cade	4	<u>4</u>	136 2	34.0 2.0	15-48 0-0	.313 0-12 .000 0-0	.000	10-14 0-0	.714 .000	6 0	12 0	18 0	4.5 0.0	12-0 0-0	<u>4</u> 0	7 0	<u>4</u>	3	40 0]
len, Dakarai	9	5	210	23.3	16-41	.390 2-12	.167	13-27	.481	6	22	28	3.1	18-1	9	13	5	11	47	
noroso, Ryan	5	5	141	28.2	23-45	.511 1-4	.250	16-22	.727	7	21	28	5.6	14-0	1	5	2	2	63	1
op, Aguek Irnett, Jared	10	0	143 2	14.3 2.0	13-27 0-0	.481 0-3 .000 0-0	.000	1-2 0-0	.500 .000	11 0	9	20 0	2.0 0.0	17-0 0-0	<u>6</u> 0	<u>8</u> 0	9	<u>6</u>	28 0	
rokoff, Jeffrey	i	1	27	27.0	2-5	.400 1-3	.333	0-1	.000	1	3	4	4.0	3-0	4	1	0	2	5	
ind, Tony	4	5	133	33.3	14-38	.368 0-3 .347 7-15	.000	13-17	.765	5	20	25	6.3	8-0 12-0	12	12	1	3	41	_
adley, Matt rns, Evan	1	1	136 28	27.2 28.0	17-49 3-11	. 347 7-15 .273 0-4	.467 .000	9-11 1-3	.818 .333	<u>4</u> 3	22 4	26 7	5.2 7.0	4-0	10 1	13 3	0	1	50 7	1
tler, Lamont	5	2	93	18.6	13-36	.361 6-13	.462	11-15	.733	3	9	12	2.4	8-0	9	5	0	2	27	
nara, Mohamed Iwell, Brian	5	0	31 62	6.2 10.3	0-1 3-9	.000 0-0 .333 0-0	.000	<u>0-0</u> 7-10	.000 .700	1 2	<u>4</u>	<u>5</u> 11	1.0 1.8	3-0 7-0	2	0	0	<u>2</u> 0	0 13	
eatham, Zylan	6	1	117	19.5	15-29	.517 0-1	.000	15-22	.682	10	12	22	3.7	12-0	3	13	5	2	45	_
eriet, Mehdi	2	0	31	15.5	0-2	.000 0-1	.000	0-0	.000	3	4	7	3.5	6-0	1	0	0	0	0	
ol, Angelo	6	0	72	12.0	6-16	.375 0-0	.000	9-11	.818	6	6	12	2.0	9-0	0	3	0	2	21	
rea, Marcelo vis, Josh	3	3	57 94	28.5 31.3	7-16 7-17	.438 0-0 .412 0-0	.000	4-4 0-0	1.000 .000	<u>6</u> 5	11 20	17 25	8.5 8.3	7-0 7-0	1	<u>6</u> 2	<u>4</u> 0	<u> </u>	18 14	_
vis, Kelvin	5	3	107	21.4	7-23	.304 4-15	.267	1-4	.250	1	4	5	1.0	11-0	4	5	0	7	19	
vis, Trimaine	5	0	62	12.4	5-11	.455 0-0	.000	3-4	.750	4	9	13	2.6	7-0	0	2	3	2	13	
os, Myron ux, Al	<u>5</u>		95 141	19.0 35.3	7-17 24-61	.412 0-0 .393 6-20	.000 .300	7-12 8-11	.583 .727	<u>5</u>	11 14	16 16	3.2 4.0	9-0 7-0	<u> </u>]	10	0 0	<u>0</u>	21 62	_
ngin, KJ	3	3	105	35.0	13-31	.419 8-20	.400	3-3	1.000	3	12	15	5.0	3-0	6	í	0	1	37	
nn, Malachi	3	3	107	35.7	17-43	.395 8-21	.381	12-14	.857	2	13	15	5.0	8-0	15	8	0	5	54	
ınklin, LaBradford	3 g	<u>0</u>	32 195	10.7 24.4	2-5 29-67	.400 1-3 .433 14-28	.333	0-0 25-33	.000 .758	1 12	31	43	0.7 5.4	2-0 20-0	<u>4</u> 17	<u>3</u> 18	<u>0</u> 1	<u>0</u>	<u>5</u> 97	
ınklin, Jamaal y, D.J.	11	8	347	31.5	18-72	.250 11-40	.500 .275	10-14	.736 .714	12	15	16	1.4	11-0	17	17	2	5	57	
-Caesar, Montaque	1	0	7	7.0	0-2	.000 0-0	.000	0-0	.000	0	1	1	1.0	0-0	0	0	0	0	0	
mez, Terrell	3	3 0	82 58	27.3 19.3	15-28	.536 3-12 .750 1-1	.250 1.000	5-5 5-7	1.000	3	<u>5</u> 10	<u>5</u> 13	1.7 4.3	2-0 5-0	5	3	3	4 0	38 18	
een, Garrett bel, Jerome	3	1	36	36.0	6-8 7-8	.750 1-1 .875 0-0	.000	0-2	<u>.714</u> .000	<u> </u>	3	7	7.0	3-0	0	0	<u>1</u>	0	18	_
ath, Brandon	7	7	256	36.6	49-122	.402 18-50	.360	27-34	.794	9	23	32	4.6	7-0	20	17	Ö	11	143	
msley, Jeremy	12	6	297	24.8	30-85	.353 8-29	.276	10-20	.500	5	26	31	2.6	32-2	21	24	<u>3</u>	6	78	
etzel (Montana), Max Icomb, Randy	6 4	<u>0</u>	86 141	14.3 35.3	11-26 27-53	.423 8-20 .509 2-5	.400 .400	7-10 17-26	.700 .654	<u>5</u> 11	<u>7</u> 19	12 30	2.0 7.5	5-0 10-0	<u>l</u> 8	13	4	<u>0</u> 1	37 73	
indu, Valentine	3	3	61	20.3	5-8	.625 0-0	.000	2-3	.667	5	2	7	2.3	6-0	0	2	10	0	12	
kson, Bradley	1	1	33	33.0	2-6	.333 1-3	.333	1-2	.500	1	2	3	3.0	4-0	2	4	0	2	6	_
nnson Jr., Demarshay Inson, James	2	0	2 8	2.0 4.0	0-0 1-1	1.000 0-0 1.000 0-0	.000	0-0 0-0	.000 .000	0	0_	0 1	0.0 0.5	0-0 0-0	0	<u> </u>	0 1	0	<u>0</u>	_
nson, Jer'Vaughn	1	0	3	3.0	0-0	.000 0-0	.000	0-0	.000	0	0	0	0.0	1-0	0	0	0	0	0	
hnson, Keshad	5	2	88	17.6	12-21	.571 0-3	.000	6-8	.750	3	15	18	3.6	7-0	2	4	4	0	22	_
nson, Tommy I, Trey	3 12	0	35 337	11.3 28.1	5-9 43-120	.556 3-5 .358 10-39	.600 .256	0-1 40-52	.000 .769	<u>0</u> 8	2 39	<u>2</u> 47	0.7 3.9	4-0 14-0	<u>5</u> 29	<u>1</u> 18	<u>0</u>	13	13 136	
vacic, Karlo	1	0	2	2.0	0-0	.000 0-0	.000	0-0	.000	0	0	0	0.0	0-0	0	0	0	0	0	_
nb, Chris	2	0	6	3.0	1-1	1.000 0-0	.000	0-0	.000	1	0	1	0.5	3-0	0	1	0	0	2	
Dee, Jaedon	2	0	34 192	17.0	4-8 37-79	.500 0-0	.000	4-6 14-15	.667	23	3	<u>8</u> 67	4.0 11.2	4-0 16-1	<u>4</u> 11	<u>5</u>	3 3	1 10	12	_
onard, Kawhi Ickell, Mike	4	<u>6</u> 4	99	32.0 24.8	17-35	.468 6-14 .486 0-0	.429	9-11	.933 .818	<u>23</u>	44 10	15	3.8	15-1	0	<u>16</u> 5	<u> </u>	0	94 43	
ınker, Chris	3	0	31	10.3	4-7	.571 1-3	.333	3-5	.600	3	4	7	2.3	4-0	0	0	0	i i	12	
ınn, Joe	1	0	13	13.0	0-2	.000 0-0	.000	2-2	1.000	2	1	3	3.0	2-0	<u>1</u>	<u>0</u>	0	0	2	_
arion, Michael :Daniels, Jalen	6	6	1 164	1.0 27.3	0-0 29-60	.000 0-0 .483 3-8	.000 .375	0-0 16-21	.000 .762	<u>0</u> 12	<u>0</u> 41	<u>0</u> 53	0.0 8.8	0-0 23-2	10	9	5	6	<u>0</u> 77	
ensah, Nathan	8	8	164	20.5	13-35	.371 0-0	.000	8-17	.471	18	26	44	5.5	21-1	8	6	7	2	30	
tchell, Matt	12 5	12	350	29.2	36-89	.404 14-47	.299	42-53	.792	8 2	46	54	4.5	28-0	18	28	4	10	128	
oore, Deandre Irain, Nolan	<u>5</u>	5 0	134 33	26.8 8.3	11-28 3-5	.393 4-15 .600 0-0	.267 .000	6-8 0-1	.750 .000	2	<u>5</u> 3	<u>7</u> 5	1.4	11-0 5-0	13 0	<u>4</u> 1	0	1	32 6	
Brien, JJ	8	8	232	29.0	21-53	.396 1-6	.167	15-20	.750	9	13	22	2.8	17-1	12	7	0	7	58	
otie, Vincent	1	0	13	13.0	2-5	.400 1-2	.500	3-5	.600	0	0	0	0.0	4-0	0	1	0	0	8	
ı rrish, Micah storek, Jon	2	0	44 3	22.0 1.5	4-17 0-0	.235 2-8 .000 0-0	.250 .000	5-6 0-0	.833 .000	<u>3</u> 0	8 0	11 0	5.5 0.0	4-0 0-0	0	<u> </u>	0	0	15 0	_
lee II, Dwayne	7	1	126	18.0	18-40	.450 9-17	.529	13-15	.867	5	15	20	2.9	11-0	6	6	0	4	58	
pe, Malik	12	9	288	24.0	57-110	.518 14-23	.609	24-32	.750	21	41	62	5.2	23-0	12	6	6	4	152	
lliam, Trey inn, Ageel	6_	3	130 121	21.7 20.2	22-41 16-34	.537 1-6 .471 9-18	.137 .500	1-4 4-6	.250 .667	2 0	10 9	12 9	2.0 1.5	13-0 12-0	<u>16</u>	- 4 2	<u>0</u>	10 3	46 45	
hon, James	8	3	182	22.8	15-50	.300 5-25	.200	0-0	.000	2	9	11	1.4	14-0	8	2	0	4	35	
oks, Kameron	3	0	45	15.0	3-5	.600 0-0	.000	7-10	.700	7	8	15	5.0	8-0	1	3	2	0	13	
ban, Jim nders, Aerick	1	2	12 98	12.0 19.6	0-2 18-35	.000 0-1 .514 0-0	.000	0-0 1-3	.000 .333	0 10	<u> </u>	<u>1</u> 21	1.0 4.2	2-0 16-1	<u>l</u> 4	<u>0</u> 3	<u>0</u> 8	1 4	<u>0</u> 37	_
naers, Aerick unders, Elijah		0	98 2	2.0	0-0	.000 0-0	.000	0-0	.000	0	0	0	0.0	0-0	0	0	0	0	0	_
akel, Jordan	12	6	272	22.7	24-61	.393 15-44	.341	13-16	.813	8	27	35	2.9	26-0	5	2	1	5	76	
i <mark>ko, Adam</mark> Irper, John	<u>11</u>	0 2	149 153	13.5 21.9	7-18 10-27	.389 4-17 .370 7-23	.235 .304	5-6 8-8	.833 1.000	1	4	5	0.5 0.7	14-0 11-0	9 5	4 6	<u>1</u> 0	4	23 35	_
irper, Jonn elley, Tyrone	3	0	23	7.7	3-4	.750 0-0	.000	2-2	1.000	0	1	1	0.7	5-0	2	2	0	1	8	_
elton, Tim	9	3	120	13.3	17-33	.515 3-6	.500	3-7	.429	10	9	19	2.1	19-1	5	3	1	i	40	
epard, Winston	11	9	308	28.0	38-105	.362 1-9	.111	38-61	.623	23	46	69	6.3	15-1	22	19	7	9	115	_
<u>igley, Matt</u> Steve	111	0	177 10	16.1 10.0	9-34 2-4	.265 6-25 .500 1-2	.240 .500	3-4 0-0	.750 .000	<u>4</u> 0	14 0	18 0	1.6 0.0	16-0 1-0	4 1	6 1	0	<u>6</u> 0	<u>27</u> 5	_
ughter, Marcus	6	6	203	33.8	32-64	.500 0-1	.000	40-53	.755	28	45	73	12.2	22-1	7	16	3	12	104	
ith, Tyler	2	0	16	8.0	0-1	.000 0-1	.000	0-2	.000	0	1	1	0.5	0-0	1	1	0	0	0	_
ikish, Michael kes, Wesley	<u>I</u> 1	<u>0</u> 1	1 35	1.0 35.0	0-0 3-13	.000 0-0 .231 0-5	.000	0-0 0-0	.000	0	0	0	0.0	0-0 1-0	<u> </u>	<u>0</u> 3	0	0	<u> </u>	_
ith, Brandon	3	0	20	6.7	1-2	.500 1-1	1.000	0-0	.000	2	2	4	1.3	5-0	0	1	0	0	3	
in, Kyle	7	6	187	26.7	18-58	.310 5-18	.278	15-24	.625	17	21	38	5.4	13-0	9	10	4	9	56	_
ncer, Skylar ohens, DeShawn	<u>11</u>	9	253 96	23.0 19.2	12-25 6-13	.480 0-0 .462 0-0	.000	1-4 2-5	.250 .400	23 7	23 20	46 27	4.2 5.4	30-1 14-0	<u>2</u> 1	<u>8</u> 3	22 4	10	25 14	
ley, Chase	11	8	302	27.5	55-110	.500 22-45	.489	8-11	.727	3	31	34	3.1	15-0	26	13	0	19	140	_
ımes, Xavier	8	8	260	32.5	33-80	.413 10-29	.345	28-33	.848	5	25	30	3.8	19-1	30	17	i	12	104	
omas, Malcolm	<u>6</u> 10	6	208	34.7	24-48 7 25	.500 0-0	.000	16-28	.571	15	29 17	44 21	7.3	13-0	25	10	10 1	5	64	
omas, Matt naic, Joshua	10 3	<u>4</u> 0	186 39	18.6 13.0	7-35 3-8	.200 2-7 .375 0-1	.286 .000	2-6 0-2	.333	14	<u>17</u> 4	31 8	3.1 2.7	18-0 8-0	110	3		/	18	_
ımmell, Darrion	2	2	48	24.0	4-12	.333 2-6	.333	5-7	.714	1	6	7	3.5	1-0	3	1	1	1	15	
ide, Lorrenzo	6	6	203	33.8	27-67	.403 5-16	.313	25-26	.962	6	26	32	5.3	19-1	26	15	2	12	84	_
ılton, Chris ırdrop, Ben	7	<u>3</u>	133 2	19.0 1.0	12-37 0-0	.324 5-16 .000 0-0	.313 .000	3-5 0-0	.600 .000	<u>5</u>	190	24 0	3.4 0.0	17-0 0-0	13 0	<u>3</u> 0	<u>3</u>	<u>3</u>	32 0	
itson, Devin	6	6	202	33.7	25-64	.391 16-40	.400	29-35	.829	3	19	22	3.7	9-0	20	7	0	3	95	
etzell, Yanni	3	3	84	28.0	14-26	.538 0-1	.000	6-8	.750	8	14	22	7.3	10-0	3	5	2	4	34	_
nite, Billy Nigge D'Erryl	<u>11</u> 5	9	318	28.9	47-84	.559 1-5 .444 0-1	.200	27-35	.771	24 1	30	54	4.9 0.8	22-0	14	18 2	<u>7</u>	13	122	
Illiams, D'Erryl Illiams, Richie	9	9	47 268	9.4 29.8	4-9 23-54	.444 U-1 .426 10-26	.000 .385	4-5 9-14	.800 .643	12	<u>3</u> 19	<u>4</u> 31	3.4	4-0 31-2	<u>5</u> 31	22	<u>U</u> 1	15	12 65	_
lson, Donte	1	ĺ	20	20.0	5-7	.714 3-4	.750	1-2	.500	1	1	2	2.0	4-0	1	1	Ö	0	14	
IM ICII Tatala					1 005 0 075	410 011 010	222	74410/7	71/	69	72	141	2.6	050 10	450	14	100	051	2 (45	_
OSU Totals pponents	55 55					.419 311-918 .405 311-999		764-1,067 744-1,005	.716 .740	609 533	1,293 1,288	1,902 1,821	34.6 33.1	959-18 942	658 597	594 695	185 203	351 298	3,645 3,413	6

Individual Season Records

ī	•					
1	۳	n	П	n	1	·c

Rk	DI	Name	Pts.	Yr.
_1.	1.	Michael Cage (Sr.)	686	84
2.	2.	Brandon Heath (Sr.)	637	07
3.	3.	Xavier Thames (Sr.)	633	14
4.	4.	Anthony Watson (Sr.)	630	86
5.	5.	Brandon Heath (Jr.)	607	06
6.	-	Bob Brady (Jr.)	585	53
7.	6.	Malachi Flynn (Jr.)	564	20
8.	7.	Jamaal Franklin (Jr.)	560	13
9.	8.	Randy Holcomb (Sr.)	558	02
10.	9.	Jamaal Franklin (So.)	557	12
		Kawhi Leonard (So.)	557	11
12.	11.	Michael Cage (Jr.)	547	83
13.	12.	Anthony Watson (Jr.)	544	85
14.	13.	Devin Watson (Sr.)	543	19
15.	14.	Matt Bradley (Sr.)	542	22
16.	15.	Jalen McDaniels (So.)	541	19
17.	16.	Chase Tapley (Jr.)	537	12
18.	17.	Brandon Heath (So.)	532	05
		Kim Goetz (Sr.)	532	79
20.	-	Tony Pinkins (Sr.)	529	57
21.	-	Bernie Finlay (Sr.)	522	60
	-	Tony Pinkins (Jr.)	522	56
23.	18.	Shawn Jamison (Jr.)	520	90
	-	Steve Copp (Sr.)	520	76
25.	19.	Tony Bland (Jr.)	519	02
26.	20.	Mohamed Abukar (Sr.)	505	07
27.	21.	Kyle Spain (Sr.)	504	09
28.	22.	Marcus Slaughter (Jr.)	494	06
		Al Faux (Sr.)	494	02
		Marty Dow (Sr.)	494	91

Scoring Average

	J			
Rk	DI	Name (Class)	PPG	Yr.
1.	1.	Michael Cage (Sr.)	24.5	84
2.	2.	Anthony Watson (Sr.)	22.5	86
3.	-	Bob Brady (Jr.)	20.9	53
4.	3.	Kim Goetz (Sr.)	20.5	79
5.	-	Bernie Finlay (Sr.)	20.1	60
6.	-	Tony Pinkins (Sr.)	19.6	57
7.	4.	Michael Cage (Jr.)	19.5	83
8.	5.	Brandon Heath (Sr.)	19.3	07
9.	-	Bob Brady (Sr.)	18.7	54
10.	6.	Brandon Heath (Jr.)	18.4	06
	-	Von Jacobsen (So.)	18.4	69
12.	7.	Brandon Heath (So.)	18.34	05
13.	8.	Carlus Groves (Sr.)	18.27	94
14.	-	Tony Pinkins (Jr.)	18.0	56
15.	9.	Steve Copp (Sr.)	17.9	76
16.	10.	Marcus Slaughter (So.)	17.8	05
17.	11.	Will Connelly (So.)	17.7	75
18.	12.	Malachi Flynn (Jr.)	17.63	20
19.	13.	Jason Richey (Jr.)	17.6	97
20.	14.	Xavier Thames (Sr.)	17.58	14
21.	15.	Anthony Watson (Jr.)	17.5	85
22.	16.	Steve Malovic (Sr.)	17.44	79
23.	17.	Jamaal Franklin (So.)	17.41	12
24.	18.	Jason Richey (Sr.)	17.36	98
25.	19.	Zach Jones (Jr.)	17.1	81
26.	20.	Al Faux (Sr.)	17.0	02
27.		Marty Dow (Sr.)	17.0	91
28.	21.	Jamaal Franklin (Jr.)	16.97	13
29.	22.	Matt Bradley (Sr.)	16.94	22
30.	23.	Randy Holcomb (Sr.)	16.91	02

Rebounds

Rk	DI	Name (Class)	Rebs.	Yr.
1.	-	Al Skalecky (Jr.)	394	67
2.	1.	Kawhi Leonard (So.)	380	11
3.	-	Al Skalecky (So.)	356	66
4.	2.	Michael Cage (Fr.)	355	81
5.	3.	Michael Cage (Jr.)	354	83
6.	4.	Michael Cage (Sr.)	352	84
7.	5.	Chris McMurray (Jr.)	350	72
8.	-	Tony Pinkins (Jr.)	346	56
9.	6.	Josh Davis (Sr.)	342	14
10.	-	Al Skalecky (Sr.)	340	68
11.	7.	Kawhi Leonard (Fr.)	336	10

_12.	8.	Marcus Slaughter (Jr.)	329	06
13.	9.	Jamaal Franklin (Jr.)	312	13
14.	10.	Malcolm Thomas (Sr.)	301	- 11
15.	11.	Randy Holcomb (Sr.)	296	02
16.	12.	Aerick Sanders (Sr.)	295	04
17.	13.	Jalen McDaniels (So.)	281	19
18.	-	Eric Martensen (Jr.)	278	69
19.	-	Larry Meek (So.)	277	63
20.	14.	Marty Dow (Sr.)	274	91
21.	15.	Steve Malovic (Sr.)	265	79
22.	16.	Malcolm Thomas (Jr.)	260	10
23.	17.	Will Connelly (Jr.)	258	76
24.	18.	Joel Kramer (Jr.)	257	77
25.	19.	Michael Cage (So.)	256	82
26.	20.	Joel Kramer (Sr.)	255	78
27.	21.	Jamaal Franklin (So.)	252	12
		Leonard Allen (Sr.)	252	85
29.	23.	Jalen McDaniels (Fr.)	248	18
		Steve Copp (Sr.)	248	76
		Will Connelly (So.)	248	75
		•		

Rebound Average

Rk	DI	Name (Class)	RPG	Yr.
1.	-	Al Skalecky (So.)	13.7	66
2.	-	Al Skalecky (Jr.)	13.6	67
3.	1.	Michael Cage (Fr.)	13.1	81
4.	2.	Michael Cage (Jr.)	12.64	83
5.	-	Al Skalecky (Sr.)	12.59	68
6.	3.	Michael Cage (Sr.)	12.57	84
7.	4.	Chris McMurray (Jr.)	12.50	72
8.	-	Tony Pinkins (Jr.)	11.9	56
9.	5.	Marcus Slaughter (Jr.)	11.0	06
10.	-	Larry Meek (Sr.)	10.68	65
11.	-	Larry Meek (So.)	10.654	63
12.	6.	Kawhi Leonard (So.)	10.56	11
13.	7.	Chris McMurray (Sr.)	10.1	73
14.	8.	Josh Davis (Sr.)	10.06	14
15.	9.	Kawhi Leonard (Fr.)	9.9	10
16.	10.	Aerick Sanders (Sr.)	9.83	04
17.	11.	Steve Malovic (Sr.)	9.81	79
18.	12.	Jamaal Franklin (Jr.)	9.45	13
19.	13.	Marty Dow (Sr.)	9.4	91
20.	14.	Will Connelly (So.)	9.19	75
21.	15.	Joel Kramer (Jr.)	9.18	77
22.	16.	Steve Copp (Jr.)	9.15	75
23.	17.	Joel Kramer (Sr.)	9.11	78
24.	18.	Randy Holcomb (Sr.)	8.97	02
25.	19.	Marcus Slaughter (So.)	8.96	05
26.	20.	Will Connelly (Jr.)	8.90	76
27.	21.	Eddy Gordon (Fr.)	8.85	80
28.	22.	Michael Cage (So.)	8.83	82
29.	23.	Gary Schneider (Sr.)	8.80	71
30.	24.	Larry Jones (Jr.)	8.7	72
31.	25.	Steve Copp (Sr.)	8.6	76

Assists

		in existence since 1972-2	73 season
Rk Na	me (Class)	Assts.	Yr.
1. Ton	y Gwynn (Jr.)	221	80
2. Kei	th Smith (Jr.)	212	82
3. Dec	ın Decker (Sr.)	176	78
4. We:	sley Stokes (Jr.)	175	04
5. Cre	on Dorsey (Jr.)	171	85
6. Ton	y Gwynn (Sr.)	164	81
	lachi Flynn (Jr.)	163	20
Ray	Leary (Sr.)	163	76
9. Ton	y Gwynn (So)	153	79
_10. Rid	nie Williams (So.)	151	07
11. Ray	mond King (Fr.)	150	96
12. Bry	an Williams (Jr.)	148	88
_13. Dev	vin Watson (Sr.)	142	19
14. Art	hur Massey (Sr.)	139	91
_15. Kei	th Smith (Sr.)	137	83
16. Jef	f Konek (Jr.)	132	84
_17. Dec	ın Decker (Jr.)	131	77
18. Xav	vier Thames (So.)	128	12
19. Rid	nie Williams (Fr.)	127	06
20. Rid	nie Williams (Sr.)	126	09
21. Mic	hael Best (Sr.)	125	90
22. Dev	vin Watson (Jr.)	124	18

	Deandre Moore (So.)	124	03
24.	Deandre Moore (Sr.)	122	01
	Chad Nelson (Ir)	122	96

Assist Average

	g-	in existence since 1972-73	3 season
Rk	Name (Class)	APG	Yr.
1.	Tony Gwynn (Jr.)	8.2	80
2.	Keith Smith (Jr.)	7.3	82
3.	Tony Gwynn (Sr.)	6.31	81
4.	Dean Decker (Sr.)	6.28	78
5.	Wesley Stokes (Jr.)	5.8	04
6.	Bryan Williams (Jr.)	5.8	88
7.	Keith Smith (Sr.)	5.71	83
8.	Tony Gwynn (So.)	5.67	79
9.	Ray Leary (Sr.)	5.6	76
10.	Creon Dorsey (Jr.)	5.5	85

Field Goals

Rk	DI	Name (Class)	FG	Yr.
1.	1.	Michael Cage (Sr.)	250	84
2.	2.	Anthony Watson (Sr.)	246	86
3.	3.	Kim Goetz (Sr.)	229	79
4.	4.	Brandon Heath (Sr.)	225	07
5.	5.	Anthony Watson (Jr.)	222	85
6.	6.	Randy Holcomb (Sr.)	220	02
7.	7.	Jalen McDaniels (So.)	212	19
8.	8.	Kawhi Leonard (So.)	211	11
9.	9.	Marty Dow (Sr.)	207	91
		Steve Copp (Sr.)	207	76
11.	11.	Kim Goetz (Jr.)	206	78
12.	12.	Brandon Heath (Jr.)	204	06
13.	13.	Shawn Jamison (Jr.)	203	90
14.	14.	Chase Tapley (Jr.)	200	12
		Aerick Sanders (Sr.)	200	04
16.	16.	Will Connelly (So.)	196	75
17.	17.	Steve Malovic (Sr.)	192	79
18.	18.	Michael Cage (Jr.)	191	83
19.	19.	Xavier Thames (Sr.)	188	14
20.	20.	Will Connelly (Jr.)	187	76
21.	21.	Matt Bradley (Sr.)	186	22
22.	22.	Mohamed Abukar (Sr.)	185	07
23.	23.	Tony Bland (Jr.)	185	02
24.	24.	Malachi Flynn (Jr.)	184	20
25.	25.	Zach Jones (Jr.)	183	81

Field Goal Attempts

DI	Name (Class)	FGA	Yr.
1.	Brandon Heath (Sr.)	534	07
2.	Anthony Watson (Sr.)	520	86
3.	Brandon Heath (Jr.)	481	06
4.	Kawhi Leonard (So.)	475	11
	Anthony Watson (Jr.)	475	85
6.	Xavier Thames (Sr.)	457	14
7.	Jalen McDaniels (So.)	455	19
8.	Kim Goetz (Sr.)	451	79
9.	Michael Cage (Sr.)	445	84
10.	Chase Tapley (Jr.)	440	12
11.	Brandon Heath (So.)	432	05
12.	Chris McMurray (Jr.)	428	72
13.	Randy Holcomb (Sr.)	426	02
14.	Matt Bradley (Sr.)	425	22
15.	Devin Watson (Sr.)	421	19
16.	Malachi Flynn (Jr.)	417	20
	Steve Copp (Sr.)	417	76
18.	Tony Bland (Jr.)	416	02
19.	Jimmy Harris (Sr.)	413	72
20.	Will Connelly (So.)	410	75
21.	Jamaal Franklin (Jr.)	409	13
22.	Kim Goetz (Jr.)	401	78
23.	Jamaal Franklin (So.)	400	12
24.	Will Connelly (Jr.)	397	76
25.	Mohamed Abukar (Sr.)	392	07

Individual Season Records

Field Goal Percentage

		•	min. 5 FGA per	game
Rk	DI	Name (Class)	Pct.	Yr.
_1.	-	Danny Newport (Fr.)	79.9	54
2.	1.	Billy White (So.)	66.3	09
3.	2.	Billy White (Fr.)	61.5	08
4.	3.	Leon Carter (Sr.)	60.5	96
5.	4.	Leonard Allen (Sr.)	60.1	85
6.	5.	Kevin Betts (Sr.)	59.8	98
7.	6.	Jerome Habel (Jr.)	59.6	07
8.	7.	Yanni Wetzell (Sr.)	59.2	20
9.	8.	Jalen McDaniels (Fr.)	58.6	18
10.	9.	Billy White (Jr.)	58.3	10
11.	10.	Mitch McMullen (Sr.)	58.0	89
12.	11.	Joe McNaull (So.)	57.9	92
13.	12.	Nathan Mensah (Jr.)	57.8	21
14.	13.	Von Jacobsen (Sr.)	57.3	71
15.	14.	Marty Dow (Sr.)	57.2	91
16.	15.	Michael Cage (Jr.)	57.0	83
17.	16.	Kevin Betts (Jr.)	56.9	97
18.	17.	Shawn Jamison (Jr.)	56.23	90
19.	18.	Leonard Allen (So.)	56.20	83
20.	19.	Billy White (Sr.)	56.18	11
		Michael Cage (Sr.)	56.18	84
22.	21.	Steve Malovic (Jr.)	56.0	78
23.	22.	Michael Kennedy (Sr.)	55.93	85
24.	23.	Leonard Allen (Jr.)	55.88	84
25.	24.	Roy Kruiswyk (Sr.)	55.84	98
26.	25.	Michael Cage (Fr.)	55.83	81

Three-Point Field Goals

		in existence since	1986-87	season
Rk	Name (Class)		3FGs	Yr.
1.	Tony Ross (Fr.)		104	87
2.	Tony Ross (So.)		100	88
3.	Brandon Heath (Jr.)		98	06
4.	Devin Watson (Sr.)		89	19
5.	Brandon Heath (Sr.)		87	07
6.	Jordan Schakel (Sr.)		83	21
7.	John Sharper (Sr.)		79	06
8.	Chase Tapley (Jr.)		77	12
9.	Malachi Flynn (Jr.)		76	20
10.	D.J. Gay (Sr.)		73	11
11.	Jason Richey (Sr.)		72	98
12.	Jordan Schakel (Jr.)		71	20
	Trey Kell (So.)		71	16
14.	Chase Tapley (Sr.)		70	13
15.	Kyle Spain (Sr.)		67	09
16.	Al Faux (Sr.)		66	02
	Tony Ross (Jr.)		66	89
18.	Jason Richey (Jr.)		64	97
19.	Xavier Thames (Sr.)		61	14
	D.J. Gay (Jr.)		61	10
21.	Matt Bradley (Sr.)		57	22
22.	Jeremy Hemsley (So.	.)	56	17
	Michael Best (Sr.)		56	90
24.	Josko Visnjic (Jr.)		55	98
25.	Aqeel Quinn (Sr.)		54	15

Three-Point Field Goal Atts.

		in existence since 1986-87	season
Rk	Name (Class)	3FGA	Yr.
1.	Brandon Heath (Sr.)	247	07
2.	Brandon Heath (Jr.)	240	06
3.	Devin Watson (Sr.)	233	19
4.	Tony Ross (Fr.)	223	87
5.	Tony Ross (So.)	213	88
6.	Malachi Flynn (Jr.)	204	20
	D.J. Gay (Sr.)	204	11
8.	Jason Richey (Sr.)	202	98
9.	John Sharper (Sr.)	188	06
10.	Chase Tapley (Sr.)	186	13
11.	Trey Kell (So.)	185	16
12.	Jordan Schakel (Sr.)	180	21
13.	Josko Visnjic (Jr.)	179	98
	Jason Richey (Jr.)	179	97
15.	Chase Tapley (Jr.)	178	12
16.	Michael Best (Sr.)	173	90
17.	Kyle Spain (Sr.)	171	09

18.	Xavier Thames (Sr.)	164	14
19.	Jordan Schakel (Jr.)	163	20
20.	Al Faux (Sr.)	161	02
21.	D.J. Gay (Jr.)	160	10
	Brandon Heath (Fr.)	160	04
23.	Jamaal Franklin (So.)	157	12
24.	Tony Ross (Jr.)	153	89
25.	Derric Croft (Jr.)	152	94

Three-Point FG Percentage

	min. 20 3FGs; in existe	nce since 1986-8/ s	eason
Rk	Name (Class)	Pct.	Yr.
_1	Jason Hamilton (Fr.)	50.0	93
2.	Adam Seiko (^Sr.)	47.7	23
3.	Tony Ross (So.)	46.9	88
4	Chad Nelson (Fr.)	46.7	94
5	Tony Ross (Fr.)	46.6	87
6.	Jordan Schakel (Sr.)	46.1	21
7	Richie Williams (So.)	45.8	07
8.	Jordan Schakel (Jr.)	43.6	20
9.	James Rahon (So.)	43.4	11
10.	Chase Tapley (Jr.)	43.3	12
11.	Tony Ross (Jr.)	43.1	89
12.	Michael Best (Jr.)	42.9	89
13.	Al Faux (Jr.)	42.1	01
14.	John Sharper (Sr.)	42.0	06
15.	Jordan Schakel (So.)	41.5	19
16.	Al Faux (Sr.)	41.0	02
17.	Brady Trenkle (So.)	40.84	97
18.	Brandon Heath (Jr.)	40.83	06
19.	Adam Seiko (Sr.)	40.43	22
20.	Steve Sir (Fr.)	40.4	03
21.	Terrell Gomez (Sr.)	40.16	21
22.	Matt Bradley (Sr.)	40.1	22
23.	John Sharper (So.)	40.0	04
24.	Micah Parrish (Jr.)	39.6	23
25.	Matt Mitchell (Jr.)	39.3	20

Free Throws

	U II	11 0 11 3		
Rk	DI	Name (Class)	FT	Yr.
_1.	-	Bob Brady (Jr.)	213	53
2.	1.	Xavier Thames (Sr.)	196	14
3.	2.	Marcus Slaughter (Jr.)	192	06
4.	3.	Michael Cage (Sr.)	186	84
	-	Bernie Finlay (Sr.)	186	60
6.	4.	Jamaal Franklin (Jr.)	180	13
7.	-	Tony Pinkins (So.)	170	55
8.	5.	Michael Cage (Jr.)	165	83
	-	Tony Pinkins (Sr.)	165	57
10.	6.	Jamaal Franklin (So.)	160	12
	-	Tony Pinkins (Jr.)	150	56
12.	-	Bob Brady (Sr.)	145	54
13.	7.	Chad Nelson (Sr.)	142	97
14.	8.	Marcus Slaughter (So.)	141	05
15.	9.	Anthony Watson (Sr.)	138	86
16.	10.	Winston Shepard (Sr.)	137	16
		Kyle Spain (Sr.)	137	09
		Leonard Allen (Sr.)	137	85
19.	13.	Brandon Heath (So.)	132	05
20.	14.	John Martens (Sr.)	130	86
21.	15.	Matt Mitchell (Sr.)	123	21
22.	16.	Jason Richey (Jr.)	122	97
		Chad Nelson (So.)	122	95
24.	18.	Malachi Flynn (Jr.)	120	20
		Tony Bland (Jr.)	120	02
		Devin Watson (Sr.)	118	19

Free Throw Attempts

DI	Name (Class)	FTA	Yr.
1.	Marcus Slaughter (Jr.)	252	06
2.	Michael Cage (Sr.)	251	84
3.	Xavier Thames (Sr.)	235	14
4.	Shawn Jamison (Jr.)	232	90
5.	Jamaal Franklin (Jr.)	229	13
6.	Michael Cage (Jr.)	221	83
7.	Leonard Allen (Sr.)	204	85
8.	Winston Shepard (So.)	202	14
	Marcus Slaughter (So.)	202	05
10.	Jamaal Franklin (So.)	200	12

11.	Winston Shepard (Sr.)	194	16
12.	John Martens (Sr.)	183	86
13.	Anthony Watson (Sr.)	182	86
14.	Mitch McMullen (Jr.)	181	88
15.	Mitch McMullen (Sr.)	175	89
16.	Lorrenzo Wade (Jr.)	173	08
17.	Myron Epps (So.)	172	00
18.	Tony Bland (Sr.)	171	03
19.	Tony Bland (Jr.)	169	04
20.	Malcolm Thomas (Jr.)	167	10
	Randy Holcomb (Sr.)	167	02
22.	Chad Nelson (Sr.)	166	97
23.	Kyle Spain (Sr.)	164	09
24.	Mike Mackell (Sr.)	164	03
25.	Malcolm Thomas (Sr.)	162	11

Free Throw Percentage

			min. 3 FTA per g	game
Rk	DI	Name (Class)	Pct.	Yr.
_1.	1.	Kim Goetz (Sr.)	90.2	79
2.	2.	Matt Mitchell (Jr.)	87.3	20
3.	3.	Jason Richey (Sr.)	85.7	98
4.	4.	Malachi Flynn (Jr.)	85.7	20
5.	5.	Chad Nelson (Sr.)	85.5	97
6.	6.	Gary Schneider (Sr.)	85.2	71
7.	7.	Brandon Heath (Jr.)	84.9	06
8.	8.	Steve Malovic (Sr.)	83.7	79
9.	9.	Kyle Spain (Sr.)	83.5	09
10.	10.	Xavier Thames (Sr.)	83.4	14
11.	-	Mike Spilger (Sr.)	83.3	70
	-	Bob Brady (Sr.)	83.3	54
13.	11.	Mohamed Abukar (Sr.)	82.9	07
14.	12.	Xavier Thames (So.)	82.8	12
15.	-	Bernie Finlay (So.)	82.6	59
16.	13.	Brandon Heath (So.)	82.0	05
17.	14.	Courtie Miller (Jr.)	81.7	93
18.	15.	Mark Delsman (Sr.)	81.3	77
19.	16.	Courtie Miller (Sr.)	81.1	94
		Steve Malovic (Jr.)	81.1	78
21.	18.	Matt Mitchell (Sr.)	80.9	21
22.	19.	Jamaal Franklin (So.)	80.0	12
		Kyle Spain (Jr.)	80.0	08
24.	21.	Chad Nelson (Jr.)	79.8	96
25.	22.	Tony Gwynn (Jr.)	79.0	80

Blocks

		in existence since	1978-79) season
Rk	Name (Class)		Blks.	Yr.
1.	Skylar Spencer (Jr.)		91	15
2.	Skylar Spencer (So.)		89	14
3.	Leonard Allen (Sr.)		82	85
4.	Malcolm Thomas (Sr.)		75	11
_ 5.	Skylar Spencer (Sr.)		72	16
6.	Nathan Mensah (Sr.)		71	22
_ 7.	Valentine Izundu (Sr.)		53	17
8.	Malcolm Thomas (Jr.)		52	10
9.	Skylar Spencer (Fr.)		51	13
10.	Nathan Mensah (^Sr.)		49	23
	Michael Cage (Sr.)		47	84

Steals

		in existence since	1978-79	season
Rk	Name (Class)		Stls.	Yr.
1.	Richie Williams (Sr.)		77	09
2.	Anthony Watson (Jr.)		74	85
3.	Richie Williams (So.)		69	07
4.	Matt Watts (Sr.)		65	99
	Michael Best (Sr.)		65	90
6.	Brandon Heath (Sr.)		64	07
7.	Brandon Heath (So.)		63	05
	Raymond King (Fr.)		63	96
	Creon Dorsey (Jr.)		63	85
10.	Lorrenzo Wade (So.)		62	07

Minutes Played

	-	since 1978-79 s	eason
Rk	Name (Class)	Min.	Yr.
1	D.I. Gay (Sr.)	1 302	11

Individual Season Records

3. JJ O'Brien (Sr.) 1,183 4. D.J. Gay (Jr.) 1,175 5. Kowhi Leonard (So.) 1,172 6. Brandon Heath (Jr.) 1,164 7. Chase Tapley (Jr.) 1,157 8. Devin Watson (Sr.) 1,155 9. Tony Bland (Jr.) 1,140 10. Malcolm Thomas (Sr.) 1,126 11. Xavier Thames (Sr.) 1,126 12. Richie Williams (So.) 1,123 13. Jamaal Franklin (Jr.) 1,091 14. Richie Williams (Sr.) 1,090 15. Michael Cage (Sr.) 1,085 16. Trey Kell (So.) 1,084 17. Shawn Jamison (Jr.) 1,082 18. Michael Cage (So.) 1,076 19. Malachi Flynn (Jr.) 1,072 20. Michael Cage (Jr.) 1,070 21. Winston Shepard (Sr.) 1,067 Randy Holcomb (Sr.) 1,067 23. Kowhi Leonard (Fr.) 1,06				
4. D.J. Gay (Jr.) 1,175 5. Kawhi Leonard (So.) 1,172 6. Brandon Heath (Jr.) 1,164 7. Chase Tapley (Jr.) 1,157 8. Devin Wiston (Sr.) 1,155 9. Tony Bland (Jr.) 1,140 10. Malcolm Thomas (Sr.) 1,126 11. Xavier Thomes (Sr.) 1,126 12. Richie Williams (So.) 1,123 13. Jamaal Franklin (Jr.) 1,091 14. Richie Williams (Sr.) 1,090 15. Michael Cage (Sr.) 1,085 16. Trey Kell (So.) 1,084 17. Shawn Jamison (Jr.) 1,082 18. Michael Cage (So.) 1,076 19. Malachi Flynn (Jr.) 1,072 20. Michael Cage (Jr.) 1,070 21. Winston Shepard (Sr.) 1,067 Randy Holcomb (Sr.) 1,067 23. Kowhi Leonard (Fr.) 1,063	2.	Brandon Heath (Sr.)	1,217	07
5. Kawhi Leonard (So.) 1,172 6. Brandon Heath (Jr.) 1,164 7. Chase Tapley (Jr.) 1,157 8. Devin Watson (Sr.) 1,155 9. Tony Bland (Jr.) 1,140 10. Malcolm Thomas (Sr.) 1,126 11. Xavier Thames (Sr.) 1,126 12. Richie Williams (So.) 1,123 13. Jamaal Franklin (Jr.) 1,091 14. Richie Williams (Sr.) 1,091 15. Michael Cage (Sr.) 1,085 16. Trey Kell (So.) 1,085 17. Shawn Jamison (Jr.) 1,082 18. Michael Cage (So.) 1,076 19. Malachi Flynn (Jr.) 1,072 20. Michael Cage (Jr.) 1,070 21. Winston Shepard (Sr.) 1,067 Randy Holcomb (Sr.) 1,067 23. Kowhi Leonard (Fr.) 1,063	3.	JJ O'Brien (Sr.)	1,183	15
6. Brandon Heath (Jr.) 1,164 7. Chase Tapley (Jr.) 1,157 8. Devin Watson (Sr.) 1,155 9. Tony Bland (Jr.) 1,140 10. Malcolm Thomas (Sr.) 1,126 11. Xavier Thomes (Sr.) 1,126 12. Richie Williams (So.) 1,123 13. Jamaal Franklin (Jr.) 1,091 14. Richie Williams (Sr.) 1,090 15. Michael Cage (Sr.) 1,085 16. Trey Kell (So.) 1,084 17. Shavn Jamison (Jr.) 1,082 18. Michael Cage (So.) 1,076 19. Malachi Flynn (Jr.) 1,072 20. Michael Cage (Jr.) 1,070 21. Winston Shepard (Sr.) 1,067 Randy Holcomb (Sr.) 1,067 23. Kawhi Leonard (Fr.) 1,064 24. Malcolm Thomas (Jr.) 1,063	4.	D.J. Gay (Jr.)	1,175	10
7. Chase Tapley (Jr.) 1,157 8. Devin Watson (Sr.) 1,155 9. Tony Bland (Jr.) 1,140 10. Malcolm Thomas (Sr.) 1,126 11. Xavier Thomes (Sr.) 1,126 12. Richie Williams (So.) 1,123 13. Jamaal Franklin (Jr.) 1,091 14. Richie Williams (Sr.) 1,090 15. Michael Cage (Sr.) 1,085 16. Trey Kell (So.) 1,084 17. Shawn Jamison (Jr.) 1,082 18. Michael Cage (So.) 1,076 19. Malachi Flynn (Jr.) 1,072 20. Michael Cage (Jr.) 1,070 21. Winston Shepard (Sr.) 1,067 Randy Holcomb (Sr.) 1,067 23. Kawhi Leonard (Fr.) 1,063			1,172	11
8. Devin Watson (Sr.) 1,155 9. Tony Bland (Jr.) 1,140 10. Malcolm Thomas (Sr.) 1,126 11. Xavier Thames (Sr.) 1,126 12. Richie Williams (So.) 1,123 13. Jamaal Franklin (Jr.) 1,091 14. Richie Williams (Sr.) 1,090 15. Michael Cage (Sr.) 1,085 16. Trey Kell (So.) 1,084 17. Shawn Jamison (Jr.) 1,082 18. Michael Cage (So.) 1,076 19. Malachi Flynn (Jr.) 1,072 20. Michael Cage (Jr.) 1,070 21. Winston Shepard (Sr.) 1,067 Randy Holcomb (Sr.) 1,067 23. Kowhi Leonard (Fr.) 1,063	6.	Brandon Heath (Jr.)	1,164	06
8. Devin Watson (Sr.) 1,155 9. Tony Bland (Jr.) 1,140 10. Malcolm Thomas (Sr.) 1,126 11. Xavier Thames (Sr.) 1,126 12. Richie Williams (So.) 1,123 13. Jamaal Franklin (Jr.) 1,091 14. Richie Williams (Sr.) 1,090 15. Michael Cage (Sr.) 1,085 16. Trey Kell (So.) 1,085 17. Shawn Jamison (Jr.) 1,082 18. Michael Cage (So.) 1,076 19. Malachi Flynn (Jr.) 1,072 20. Michael Cage (Jr.) 1,070 21. Winston Shepard (Sr.) 1,067 23. Kawhi Leonard (Fr.) 1,064 24. Malcolm Thomas (Jr.) 1,063	7.	Chase Tapley (Jr.)	1,157	12
10. Malcolm Thomas (Sr.) 1,126 11. Xavier Thames (Sr.) 1,126 12. Richie Williams (So.) 1,123 13. Jamaal Franklin (Jr.) 1,091 14. Richie Williams (Sr.) 1,090 15. Michael Cage (Sr.) 1,085 16. Trey Kell (So.) 1,084 17. Shawn Jamison (Jr.) 1,082 18. Michael Cage (So.) 1,076 19. Malachi Flynn (Jr.) 1,072 20. Michael Cage (Jr.) 1,070 21. Winston Shepard (Sr.) 1,067 Randy Holcomb (Sr.) 1,067 23. Kawhi Leonard (Fr.) 1,063 24. Malcolm Thomas (Jr.) 1,063	8.	Devin Watson (Sr.)		19
11. Xavier Thames (Sr.) 1,126 12. Richie Williams (So.) 1,123 13. Jamaal Franklin (Jr.) 1,091 14. Richie Williams (Sr.) 1,090 15. Michael Cage (Sr.) 1,085 16. Trey Kell (So.) 1,084 17. Shawn Jamison (Jr.) 1,082 18. Michael Cage (So.) 1,076 19. Malachi Flynn (Jr.) 1,072 20. Michael Cage (Jr.) 1,070 21. Winston Shepard (Sr.) 1,067 Randy Holcomb (Sr.) 1,067 23. Kowhi Leonard (Fr.) 1,064 24. Malcolm Thomas (Jr.) 1,063	9.	Tony Bland (Jr.)	1,140	02
11. Xavier Thames (Sr.) 1,126 12. Richie Williams (So.) 1,123 13. Jamaal Franklin (Jr.) 1,091 14. Richie Williams (Sr.) 1,090 15. Michael Cage (Sr.) 1,085 16. Trey Kell (So.) 1,084 17. Shawn Jamison (Jr.) 1,082 18. Michael Cage (So.) 1,076 19. Malachi Flynn (Jr.) 1,072 20. Michael Cage (Jr.) 1,070 21. Winston Shepard (Sr.) 1,067 Randy Holcomb (Sr.) 1,067 23. Kowhi Leonard (Fr.) 1,064 24. Malcolm Thomas (Jr.) 1,063	10.	Malcolm Thomas (Sr.)	1,126	11
12. Richie Williams (So.) 1,123 13. Jamaal Franklin (Jr.) 1,091 14. Richie Williams (Sr.) 1,090 15. Michael Cage (Sr.) 1,085 16. Trey Kell (So.) 1,084 17. Shawn Jamison (Jr.) 1,082 18. Michael Cage (So.) 1,076 19. Malachi Flynn (Jr.) 1,072 20. Michael Cage (Jr.) 1,070 21. Winston Shepard (Sr.) 1,067 Randy Holcomb (Sr.) 1,067 23. Kowhi Leonard (Fr.) 1,064 24. Malcolm Thomas (Jr.) 1,063		Xavier Thames (Sr.)	1,126	14
13. Jamaal Franklin (Jr.) 1,091 14. Richie Williams (Sr.) 1,090 15. Michael Cage (Sr.) 1,085 16. Trey Kell (So.) 1,084 17. Shawn Jamison (Jr.) 1,082 18. Michael Cage (So.) 1,076 19. Malachi Flynn (Jr.) 1,072 20. Michael Cage (Jr.) 1,070 21. Winston Shepard (Sr.) 1,067 Randy Holcomb (Sr.) 1,067 23. Kawhi Leonard (Fr.) 1,064 24. Malcolm Thomas (Jr.) 1,063		Richie Williams (So.)	1,123	07
15. Michael Cage (Sr.) 1,085 16. Trey Kell (So.) 1,084 17. Shawn Jamison (Jr.) 1,082 18. Michael Cage (So.) 1,076 19. Malachi Flynn (Jr.) 1,072 20. Michael Cage (Jr.) 1,070 21. Winston Shepard (Sr.) 1,067 Randy Holcomb (Sr.) 1,067 23. Kawhi Leonard (Fr.) 1,064 24. Malcolm Thomas (Jr.) 1,063		Jamaal Franklin (Jr.)	1,091	13
15. Michael Cage (Sr.) 1,085 16. Trey Kell (So.) 1,084 17. Shawn Jamison (Jr.) 1,082 18. Michael Cage (So.) 1,076 19. Malachi Flynn (Jr.) 1,072 20. Michael Cage (Jr.) 1,070 21. Winston Shepard (Sr.) 1,067 Randy Holcomb (Sr.) 1,067 23. Kawhi Leonard (Fr.) 1,064 24. Malcolm Thomas (Jr.) 1,063	14.	Richie Williams (Sr.)	1,090	09
16. Trey Kell (So.) 1,084 17. Shawn Jamison (Jr.) 1,082 18. Michael Cage (So.) 1,076 19. Malachi Flynn (Jr.) 1,072 20. Michael Cage (Jr.) 1,070 21. Winston Shepard (Sr.) 1,067 Randy Holcomb (Sr.) 1,067 23. Kawhi Leonard (Fr.) 1,064 24. Malcolm Thomas (Jr.) 1,063		Michael Cage (Sr.)	1,085	84
17. Shawn Jamison (Jr.) 1,082 18. Michael Cage (So.) 1,076 19. Malachi Flynn (Jr.) 1,072 20. Michael Cage (Jr.) 1,070 21. Winston Shepard (Sr.) 1,067 Randy Holcomb (Sr.) 1,067 23. Kowhi Leonard (Fr.) 1,064 24. Malcolm Thomas (Jr.) 1,063	16.		1,084	16
18. Michael Cage (So.) 1,076 19. Malachi Flynn (Jr.) 1,072 20. Michael Cage (Jr.) 1,070 21. Winston Shepard (Sr.) 1,067 Randy Holcomb (Sr.) 1,067 23. Kowhi Leonard (Fr.) 1,064 24. Malcolm Thomas (Jr.) 1,063		Shawn Jamison (Jr.)	1,082	90
20. Michael Cage (Jr.) 1,070 21. Winston Shepard (Sr.) 1,067 Randy Holcomb (Sr.) 1,067 23. Kawhi Leonard (Fr.) 1,064 24. Malcolm Thomas (Jr.) 1,063	18.	Michael Cage (So.)	1,076	82
21. Winston Shepard (Sr.) 1,067 Randy Holcomb (Sr.) 1,067 23. Kawhi Leonard (Fr.) 1,064 24. Malcolm Thomas (Jr.) 1,063	19.	Malachi Flynn (Jr.)	1,072	20
21. Winston Shepard (Sr.) 1,067 Randy Holcomb (Sr.) 1,067 23. Kawhi Leonard (Fr.) 1,064 24. Malcolm Thomas (Jr.) 1,063	20.	Michael Cage (Jr.)	1,070	83
23. Kawhi Leonard (Fr.) 1,064 24. Malcolm Thomas (Jr.) 1,063	21.		1,067	16
24. Malcolm Thomas (Jr.) 1,063		Randy Holcomb (Sr.)	1,067	02
24. Malcolm Thomas (Jr.) 1,063	23.		1,064	10
25. Mohamed Abukar (Sr.) 1,061	24.	Malcolm Thomas (Jr.)	1,063	10
	25.	Mohamed Abukar (Sr.)	1,061	07

Efficiency Points

,		since 1978-79 s	eason
Rk	Name (Class)	Pts.	Yr.
1.	Michael Cage (Sr.)	820	84
2.	Kawhi Leonard (So.)	725	11
3.	Michael Cage (Jr.)	717	83
4.	Jamaal Franklin (Jr.)	659	13
5.	Marcus Slaughter (Jr.)	643	06
6.	Aerick Sanders (Sr.)	634	04
7.	Malcolm Thomas (Sr.)	628	11
8.	Steve Malovic (Sr.)	620	79
9.	Malachi Flynn (Sr.)	619	20
10.	Kawhi Leonard (Fr.)	597	10
11.	Jalen McDaniels (So.)	589	19
	Marty Dow (Sr.)	589	91
13.	Randy Holcomb (Sr.)	584	02
14.	Leonard Allen (Sr.)	584	85
15.	Xavier Thames (Sr.)	558	14
16.	Jamaal Franklin (So.)	545	12
17.	Michael Cage (Fr.)	537	81
18.	Anthony Watson (Sr.)	527	86
19.	Malcolm Thomas (Jr.)	525	10
20.	Jalen McDaniels (Fr.)	519	18
21.	Chase Tapley (Jr.)	517	12
22.	Leon Carter (Sr.)	504	96
23.	Brandon Heath (Sr.)	503	07
24.	Rodney Hawkins (Sr.)	503	98
25.	Marcus Slaughter (So.)	492	05

Efficiency Average

, ,		since 1978-79 s	eason
Rk	Name (Class)	EPG	Yr.
_1.	Michael Cage (Sr.)	29.29	84
2.	Michael Cage (Jr.)	25.61	83
3.	Steve Malovic (Sr.)	22.96	79
4.	Marcus Slaughter (Jr.)	21.43	06
5.	Aerick Sanders (Sr.)	21.13	04
6.	Marty Dow (Sr.)	20.31	91
7.	Kawhi Leonard (So.)	20.14	11
8.	Jamaal Franklin (Jr.)	19.97	13
9.	Michael Cage (Fr.)	19.89	81
10.	Malachi Flynn (Jr.)	19.34	20
11.	Leonard Allen (Sr.)	18.84	85
12.	Anthony Watson (Sr.)	18.82	86
13.	Kim Goetz (Sr.)	18.23	79
14.	Marcus Slaughter (So.)	18.22	05
15.	Randy Holcomb (Sr.)	17.70	02
16.	Kawhi Leonard (Fr.)	17.55	10
17.	Leon Carter (Sr.)	17.38	96
18.	Rodney Hawkins (Sr.)	17.34	88
19.	Jalen McDaniels (So.)	17.32	19
20.	Jamaal Franklin (So.)	17.03	12
21.	Malcolm Thomas (Sr.)	16.97	11
22.	Eddy Gordon (Fr.)	16.78	80
23.	Joe McNaull (So.)	15.93	92

24.	Michael Cage (So.)	15.86	82
25.	Jalen McDaniels (Fr.)	15.73	18

Pts.-Rebs.-Assists (PRA)

		Silice 17/2-/3 S	euson
Rk	Name (Class)	PRA	Yr.
_1	Michael Cage (Sr.)	1,050	84
2.	Kawhi Leonard (So.)	1,028	11
3.	Jamaal Franklin (Jr.)	981	13
4.	Michael Cage (Jr.)	932	83
5.	Randy Holcomb (Sr.)	911	02
6.	Jalen McDaniels (So.)	894	19
7.	Brandon Heath (Sr.)	884	07
8.	Marcus Slaughter (Jr.)	879	06
9.	Malachi Flynn (Jr.)	870	20
10.	Anthony Watson (Sr.)	868	86
11.	Jamaal Franklin (So.)	856	12
12.	Xavier Thames (Sr.)	853	14
13.	Kawhi Leonard (Fr.)	834	10
14.	Brandon Heath (Jr.)	832	06
	Steve Copp (Sr.)	832	76
16.	Aerick Sanders (Sr.)	808	04
17.	Malcolm Thomas (Sr.)	807	11
18.	Matt Bradley (Sr.)	801	22
19.	Steve Malovic (Sr.)	793	79
20.	Devin Watson (Sr.)	791	19
21.	Marty Dow (Sr.)	786	91
22.	Will Connelly (Jr.)	771	76
23.	Winston Shepard (Sr.)	768	16
24.	Tony Bland (Jr.)	762	02
25.	Chase Tapley (Jr.)	760	12
	•		

PRA Average

Rk Name (Class) PRA/G 1. Michael Cage (Sr.) 37.50 2. Michael Cage (Jr.) 33.29 3. Anthony Watson (Sr.) 31.00 4. Jamaal Franklin (Jr.) 29.73 5. Steve Malovic (Sr.) 29.37 6. Marcus Slaughter (Jr.) 29.30 7. Steve Copp (Sr.) 28.69 8. Chris McMurray (Jr.) 28.64 9. Kawhi Leonard (So.) 28.56 10. Marcus Slaughter (So.) 28.04 11. Randy Holcomb (Sr.) 27.61 12. Will Connelly (So.) 27.52 13. Malachi Flynn (Jr.) 27.19 14. Morty Dow (Sr.) 27.10 15. Aerick Sanders (Sr.) 26.73 16. Brandon Heath (Sr.) 26.78 17. Kim Goetz (Sr.) 26.77 18. Jamaal Franklin (So.) 26.75	Yr. 84 83 86 13 79 06
2. Michael Cage (Jr.) 33.29 3. Anthony Watson (Sr.) 31.00 4. Jamaal Franklin (Jr.) 29.73 5. Steve Malovic (Sr.) 29.37 6. Marcus Slaughter (Jr.) 29.30 7. Steve Copp (Sr.) 28.69 8. Chris McMurray (Jr.) 28.64 9. Kawhi Leonard (So.) 28.56 10. Marcus Slaughter (So.) 28.04 11. Randy Holcomb (Sr.) 27.61 12. Will Connelly (So.) 27.52 13. Malachi Flynn (Jr.) 27.19 14. Marty Dow (Sr.) 27.10 15. Aerick Sanders (Sr.) 26.93 16. Brandon Heath (Sr.) 26.78 17. Kim Goetz (Sr.) 26.77 18. Jamaal Franklin (So.) 26.75	83 86 13 79
3. Anthony Watson (Sr.) 31.00 4. Jamaal Franklin (Jr.) 29.73 5. Steve Malovic (Sr.) 29.37 6. Marcus Slaughter (Jr.) 29.30 7. Steve Copp (Sr.) 28.69 8. Chris McMurray (Jr.) 28.64 9. Kawhi Leonard (So.) 28.56 10. Marcus Slaughter (So.) 28.04 11. Randy Holcomb (Sr.) 27.61 12. Will Connelly (So.) 27.52 13. Malachi Flynn (Jr.) 27.19 14. Marty Dow (Sr.) 27.10 15. Aerick Sanders (Sr.) 26.93 16. Brandon Heath (Sr.) 26.78 17. Kim Goetz (Sr.) 26.77 18. Jamaal Franklin (So.) 26.75	86 13 79
3. Anthony Watson (Sr.) 31.00 4. Jamaal Franklin (Jr.) 29.73 5. Steve Malovic (Sr.) 29.37 6. Marcus Slaughter (Jr.) 29.30 7. Steve Copp (Sr.) 28.69 8. Chris McMurray (Jr.) 28.64 9. Kawhi Leonard (So.) 28.56 10. Marcus Slaughter (So.) 28.04 11. Randy Holcomb (Sr.) 27.61 12. Will Connelly (So.) 27.52 13. Malachi Flynn (Jr.) 27.19 14. Marty Dow (Sr.) 27.10 15. Aerick Sanders (Sr.) 26.93 16. Brandon Heath (Sr.) 26.78 17. Kim Goetz (Sr.) 26.77 18. Jamaal Franklin (So.) 26.75	13 79
5. Steve Malovic (Sr.) 29.37 6. Marcus Slaughter (Jr.) 29.30 7. Steve Copp (Sr.) 28.69 8. Chris McMurray (Jr.) 28.64 9. Kawhi Leonard (So.) 28.56 10. Marcus Slaughter (So.) 28.04 11. Randy Holcomb (Sr.) 27.61 12. Will Connelly (So.) 27.52 13. Malachi Flynn (Jr.) 27.19 14. Morty Dow (Sr.) 27.10 15. Aerick Sanders (Sr.) 26.93 16. Brandon Heath (Sr.) 26.78 17. Kim Goetz (Sr.) 26.77 18. Jamaal Franklin (So.) 26.75	79
6. Marcus Slaughter (Jr.) 29.30 7. Steve Copp (Sr.) 28.69 8. Chris McMurray (Jr.) 28.64 9. Kawhi Leonard (So.) 28.56 10. Marcus Slaughter (So.) 28.04 11. Randy Holcomb (Sr.) 27.61 12. Will Connelly (So.) 27.52 13. Malachi Flynn (Jr.) 27.19 14. Morty Dow (Sr.) 27.10 15. Aerick Sanders (Sr.) 26.93 16. Brandon Heath (Sr.) 26.78 17. Kim Goetz (Sr.) 26.77 18. Jamaal Franklin (So.) 26.75	
7. Steve Copp (Sr.) 28.69 8. Chris McMurray (Jr.) 28.64 9. Kawhi Leonard (So.) 28.56 10. Marcus Slaughter (So.) 28.04 11. Randy Holcomb (Sr.) 27.61 12. Will Connelly (So.) 27.52 13. Malachi Flynn (Jr.) 27.19 14. Marry Dow (Sr.) 27.10 15. Aerick Sanders (Sr.) 26.93 16. Brandon Heath (Sr.) 26.78 17. Kim Goetz (Sr.) 26.77 18. Jamaal Franklin (So.) 26.75	06
8. Chris McMurray (Jr.) 28.64 9. Kawhi Leonard (So.) 28.56 10. Marcus Slaughter (So.) 28.04 11. Randy Holcomb (Sr.) 27.61 12. Will Connelly (So.) 27.52 13. Malachi Flynn (Jr.) 27.19 14. Marty Dow (Sr.) 27.10 15. Aerick Sanders (Sr.) 26.93 16. Brandon Heath (Sr.) 26.78 17. Kim Goetz (Sr.) 26.77 18. Jamaal Franklin (So.) 26.75	
9. Kawhi Leonard (So.) 28.56 10. Marcus Slaughter (So.) 28.04 11. Randy Holcomb (Sr.) 27.61 12. Will Connelly (So.) 27.52 13. Molachi Flynn (Jr.) 27.19 14. Marty Dow (Sr.) 27.10 15. Aerick Sanders (Sr.) 26.93 16. Brandon Heath (Sr.) 26.78 17. Kim Goetz (Sr.) 26.77 18. Jamaal Franklin (So.) 26.75	76
10. Marcus Slaughter (So.) 28.04 11. Randy Holcomb (Sr.) 27.61 12. Will Connelly (So.) 27.52 13. Molachi Flynn (Jr.) 27.19 14. Marty Dow (Sr.) 27.10 15. Aerick Sanders (Sr.) 26.93 16. Brandon Heath (Sr.) 26.78 17. Kim Goetz (Sr.) 26.77 18. Jamaal Franklin (So.) 26.75	72
11. Randy Holcomb (Sr.) 27.61 12. Will Connelly (So.) 27.52 13. Molachi Flynn (Jr.) 27.19 14. Marry Dow (Sr.) 27.10 15. Aerick Sanders (Sr.) 26.93 16. Brandon Heath (Sr.) 26.78 17. Kim Goetz (Sr.) 26.77 18. Jamaal Franklin (So.) 26.75	11
12. Will Connelly (So.) 27.52 13. Malachi Flynn (Jr.) 27.19 14. Morty Dow (Sr.) 27.10 15. Aerick Sanders (Sr.) 26.93 16. Brandon Heath (Sr.) 26.78 17. Kim Goetz (Sr.) 26.77 18. Jamaal Franklin (So.) 26.75	05
13. Malachi Flynn (Jr.) 27.19 14. Marty Dow (Sr.) 27.10 15. Aerick Sanders (Sr.) 26.93 16. Brandon Heath (Sr.) 26.78 17. Kim Goetz (Sr.) 26.77 18. Jamaal Franklin (So.) 26.75	02
14. Marty Dow (Sr.) 27.10 15. Aerick Sanders (Sr.) 26.93 16. Brandon Heath (Sr.) 26.78 17. Kim Goetz (Sr.) 26.77 18. Jamaal Franklin (So.) 26.75	75
15. Aerick Sanders (Sr.) 26.93 16. Brandon Heath (Sr.) 26.78 17. Kim Goetz (Sr.) 26.77 18. Jamaal Franklin (So.) 26.75	20
16. Brandon Heath (Sr.) 26.78 17. Kim Goetz (Sr.) 26.77 18. Jamaal Franklin (So.) 26.75	91
17. Kim Goetz (Sr.) 26.77 18. Jamaal Franklin (So.) 26.75	04
18. Jamaal Franklin (So.) 26.75	07
	79
	12
19. Will Connelly (Jr.) 26.59	76
20. Jalen McDaniels 26.29	19
_21. Carlus Groves (Sr.) 25.95	94
22. Brandon Heath (So.) 25.52	05
_23. Jason Richey (Jr.) 25.48	97
24. Brandon Heath (Jr.) 25.21	06
25. Steve Copp (Jr.) 25.11	75

Victories

DI	Name (Class)	Wins	Yr.
1.	Brian Carlwell (Sr.)	34	- 11
	D.J. Gay (Sr.)	34	11
	James Rahon (So.)	34	11
	Malcolm Thomas (Sr.)	34	11
5.	Kawhi Leonard (So.)	33	11
	Billy White (Sr.)	33	11
7.	Matt Shrigley (Fr.)	31	14
	Skylar Spencer (So.)	31	14
	Xavier Thames (Sr.)	31	14
	Chase Tapley (So.)	31	11
11.	Josh Davis (Sr.)	30	14
	JJ O'Brien (So.)	30	14
	Winston Shepard (So.)	30	14
	KJ Feagin (Sr.)	30	20
	Malachi Flynn (Jr.)	30	20
	Matt Mitchell (Jr.)	30	20

	Trey Pulliam (Jr.)	30	20
	Jordan Schakel (Jr.)	30	20
	Yanni Wetzell (Sr.)	30	20
20.	Dwayne Polee II (Jr.)	29	14
	Ageel Quinn (Jr.)	29	14
22.	Dakarai Allen (Jr.)	28	16
	Angelo Chol (Sr.)	28	16
	Zylan Cheatham (Fr.)	28	16
	Trey Kell (So.)	28	16
	Malik Pope (So.)	28	16
	Skylar Spencer (Sr.)	28	16
	Tim Shelton (Jr.)	28	11
29.	Adam Seiko (So.)	27	20
	Jeremy Hemsley (Fr.)	27	16
	Winston Shepard (Sr.)	27	16
	JJ O'Brien (Sr.)	27	16
	Winston Shepard (Jr.)	27	16
	Skylar Spencer (Jr.)	27	16

Win Shares

		since 1995-96 seaso	
_Rk	Name (Class)	Win Shares	Yr.
<u>l.</u>	Xavier Thames (Sr.)	7.5	14
2	Malachi Flynn (Jr.)	7.4	20
3	Kawhi Leonard (So.)	6.8	11
4.	Malcolm Thomas (Sr.)	5.7	- 11
5	Aerick Sanders (Sr.)	5.5	04
6.	Chase Tapley (Jr.)	5.4	12
	Billy White (So.)	5.4	09
	Marcus Slaughter (Jr.)	5.4	06
9.	Jamaal Franklin (Jr.)	5.3	13
	Kyle Spain (Sr.)	5.3	09
11.	Jordan Schakel (Sr.)	5.0	21
	JJ O'Brien (Sr.)	5.0	15
	Kawhi Leonard (Fr.)	5.0	10
14.	Matt Bradley (Sr.)	4.8	22
	Jamaal Franklin (So.)	4.8	12
	Billy White (Fr.)	4.8	08
	Leon Carter (Sr.)	4.8	96
18.	Matt Mitchell (Jr.)	4.7	20
	Chase Tapley (Sr.)	4.7	13
20.	D.J. Gay (Sr.)	4.6	11
	Billy White (Sr.)	4.6	11
22.	Randy Holcomb (Sr.)	4.5	02
	Yanni Wetzel (Sr.)	4.5	20
	Jalen McDaniels (Fr.)	4.5	18
	Malcolm Thomas (Jr.)	4.5	10
26.	Brandon Heath (Jr.)	4.4	06
27.	Jordan Schakel (Jr.)	4.2	20
28.	Josh Davis (Sr.)	4.1	14
29.	Jalen McDaniels (So.)	4.0	19
	Winston Shepard (Sr.)	4.0	16
31.	Matt Mitchell (Sr.)	3.9	21
J1.	Trev Kell (So.)	3.9	16
	Lorreno Wade (Jr.)	3.9	08
	Kevin Betts (Sr.)	3.9	98
	NEVIII DEIIS (31.)	3.9	70

Individual Career Records

P	DĬI	11	5
DI		N	

	11113				
Rk	DI	Name	Years	GP	Points
_1.	1.	Brandon Heath	04-05-06-07	125	2,189
2.	2.	Michael Cage	81-82-83-84	112	1,846
3.	3.	Anthony Watson	83-84-85-86	110	1,735
4.	4.	Chase Tapley	10-11-12-13	134	1,526
_ 5.	-	Tony Pinkins	55-56-57	82	1,475
_ 6.	5.	Matt Mitchell	18-19-20-21	124	1,471
7.	6.	Trey Kell	15-16-17-18	134	1,403
8.	7.	Winston Shepard	13-14-15-16	139	1,401
9.	8.	Jeremy Hemsley	16-17-18-19	134	1,392
10.	-	Bob Brady	52-53-54	74	1,389
11.	9.	Steve Copp	73-74-75-76	93	1,307
12.	10.	Billy White	08-09-10-11	134	1,294
13.	-	Al Śkalecky	66-67-68	82	1,271
14.	11.	Tony Ross	87-88-89	85	1,259
15.	12.	Xavier Thames	12-13-14	97	1,232
16.	13.	Kyle Spain	06-07-08-09	115	1,230
17.	14.	Chad Nelson	94-95-96-97	112	1,225
18.	15.	Marcus Slaughter	04-05-06	87	1,211
19.	16.	Lorrenzo Wade	07-08-09	92	1,200
20.	17.	Will Connelly	75-76-77	82	1,188
	-	Von Jacobsen	69-70-71	78	1,188
22.	18.	Jamaal Franklin	11-12-13	87	1,181
23.	19.	D.J. Gay	08-09-10-11	140	1,178
24.	20.	Malik Pope	15-16-17-18	125	1,111
25.	-	Bernie Finlay	58-59-60	73	1,110
26.	21.	Myron Epps	99-00-01-02	113	1,090
27.	22.	Eddie Morris	80-81-82-83	105	1,089
28.	-	Danny Newport	54-55-56	76	1,048
29.	-	Milton Phelps	39-40-41	97	1,043
30.	23.	Jordan Schakel	18-19-20-21	121	1,034
	-	Dave Miller	66-67-68	82	1,034
32.	24.	Leonard Allen	82-83-84-85	116	1,019
33.	25.	Tony Bland	02-03	63	1,012
34.	26.	Kim Goetz	78-79	54	1,005
35.	27.	Randy Holcomb	01-02	61	1,002
36.	28.	Kawhi Leonard	10-11	70	990

Scoring Average

		9 9 -			
			min. 600 points		
Rk	DI	Name	Years	GP	PPG
_1.	-	Bob Brady	52-53-54	74	18.8
2.	1.	Kim Goetz	78-79	54	18.6
3.	-	Tony Pinkins	55-56-57	83	18.1
4.	2.	Brandon Heath	04-05-06-07	125	17.51
5.	3.	Jason Richey	97-98	52	17.46
6.	4.	Michael Cage	81-82-83-84	112	16.5
7.	5.	Randy Holcomb	01-02	61	16.4
8.	6.	Tony Bland	02-03	63	16.1
9.	7.	Anthony Watson	83-84-85-86	110	15.8
10.	-	Al Skalecky	66-67-68	82	15.5
11.	-	Von Jacobsen	69-70-71	77	15.4
12.	8.	Chris McMurray	72-73	42	15.238
13.	9.	Steve Malovic	78-79	55	15.236
14.	-	Bernie Finlay	58-59-60	73	15.205
15.	10.	Mohamed Abukar	06-07	54	15.167
16.	-	Dick Maureau	61-62	49	15.1
17.	11.	Matt Bradley	22-23	62	15.0
18.	12.	Marty Dow	90-91	52	14.9
19.	13.	Jimmy Harris	71-72	54	14.814
20.	14.	Tony Ross	87-88-89	85	14.812
21.	15.	Zack Jones	81-82	54	14.7
22.	16.	Will Connelly	75-76-77	82	14.5
23.	-	Bob Lundgren	67-68	45	14.3
24.	17.	Devin Watson	18-19	67	14.18
25.	18.	Kawhi Leonard	10-11	70	14.14
26.	19.	Steve Copp	73-74-75-76	93	14.054

Rebounds

Rk	DI	Name	Years	GP	Rebs.
1.	1.	Michael Cage	81-82-83-84	112	1,317
2.	-	Al Skalecky	66-67-68	82	1,090
3.	2.	Nathan Mensah	19-20-21-22-23	139	852
4.	3.	Marcus Slaughter	04-05-06	87	775
5.	-	Larry Meek	63-64-65	75	764
6.	4.	Steve Copp	73-74-75-76	93	737
7.	5.	Leonard Allen	82-83-84-85	116	724
8.	6.	Kawhi Leonard	10-11	70	716

_ 9.	7.	Joel Kramer	74-76-77-79	99	711
10.	8.	Winston Shepard	13-14-15-16	139	708
11.	9.	Aerick Sanders	01-02-03-04	109	686
12.	10.	Skylar Spencer	13-14-15-16	144	652
13.	-	Noel Mickelsen	54-55-56	79	642
14.	11.	Will Connelly	75-76-77	82	641
15.	12.	Malik Pope	15-16-17-18	125	636
16.	13.	Eddy Gordon	80-81-82-83	107	631
17.	14.	Billy White	08-09-10-11	134	614
18.	15.	Jamaal Franklin	11-12-13	87	605
19.	-	Tony Pinkins	55-56-57	82	604
20.	16.	Kyle Spain	06-07-08-09	115	596
21.	17.	Joe McNaull	91-92-93	86	572
22.	18.	Matt Mitchell	18-19-20-21	124	564
23.	19.	Malcolm Thomas	10-11	71	561
24.	20.	Jalen McDaniels	18-19	67	529
25.	21.	Marcelo Correa	97-98-99-00-01	112	522

Rebound Average

Rk	DI	Name	Years	GP	RPG
_1.	-	Al Skalecky	66-67-68	82	13.3
2.	1.	Michael Cage	81-82-83-84	112	11.8
_3.	2.	Kawhi Leonard	10-11	70	10.2
4.	3.	Marcus Slaughter	04-05-06	87	8.9
_5.	4.	Steve Malovic	78-79	55	8.8
6.	5.	Marty Dow	90-91	52	7.98
7.	6.	Steve Copp	73-74-75-76	93	7.9247
_8.	7.	Larry Jones	72-73	53	7.9245
9.	8.	Malcolm Thomas	10-11	71	7.90
10.	9.	Jalen McDaniels	18-19	67	7.896
11.	10.	Randy Holcomb	01-02	61	7.89
12.	11.	Will Connelly	75-76-77	82	7.82
13.	12.	Joel Kramer	74-76-77-78	99	7.2
14.	13.	Mitch McMullen	88-89	58	7.03
15.	14.	Jamaal Franklin	11-12-13	87	6.95
16.	15.	Leon Carter	95-96	57	6.93
17.	16.	John Anderson	73-74	52	6.8
18.	17.	Joe McNaull	91-92-93	86	6.7
19.	18.	Aerick Sanders	01-02-03-04	109	6.294
20.	19.	Roy Kruiswyk	97-98	55	6.290

Assists

		since i	9/2-/3	season
Rk	Name	Years	GP A	ssists
_1	Tony Gwynn	78-79-80-81	107	590
2.	Richie Williams	06-07-08-09	127	479
3.	Chad Nelson	94-95-96-97	112	412
4.	Brandon Heath	04-05-06-07	125	394
_ 5.	Mark Delsman	74-75-76-77	109	376
6.	Anthony Watson	83-84-85-86	110	356
7.	Keith Smith	82-83	53	349
8.	D.J. Gay	08-09-10-11	140	344
9.	Deandre Moore	01-02-03	88	339
10.	Trey Kell	15-16-17-18	134	320
11.	Xavier Thames	12-13-14	97	316
12.	Winston Shepard	13-14-15-16	139	315
13.	Dean Decker	77-78	56	307
14.	Chase Tapley	10-11-12-13	134	303
15.	Jeremy Hemsley	16-17-18-19	134	286
16.	Ray Leary	74-75-76	76	279
17.	Lorrenzo Wade	07-08-09	92	275
18.	Mike Dodd	76-77-78-79	91	271
19.	Devin Watson	18-19	67	266
20.	Trey Pulliam	20-21-22	91	265
	•			

Assist Average

		min. 50 games: since	1972-73	season
Rk	Name	Years	GP	APG
_1.	Keith Smith	82-83	53	6.6
2.	Tony Gwynn	78-79-80-81	107	5.51
3.	Dean Decker	77-78	56	5.48
4.	Creon Dorsey	85-86	59	4.5
_ 5.	Michael Best	89-90	56	4.3
6.	Devin Watson	18-19	67	3.97
7.	Deandre Moore	01-02-03	88	3.85
8.	Richie Williams	06-07-08-09	127	3.77
9.	Jeff Konek	85	57	3.702
10.	Chad Nelson	94-95-96-97	112	3.679

Field Goals

Rk	DI	Name	Years	GP	FG
1.	1.	Brandon Heath	04-05-06-07	125	749
2.	2.	Anthony Watson	83-84-85-86	110	702
3.	3.	Michael Cage	81-82-83-84	112	679
4.	4.	Chase Tapley	10-11-12-13	134	573
5.	5.	Billy White	08-09-10-11	134	529
6.	6.	Steve Copp	73-74-75-76	93	507
_7.	-	Tony Pinkins	55-56-57	82	495
8.	7.	Jeremy Hemsley	16-17-18-19	134	483
		Eddie Morris	80-81-82-83	105	483
10.	-	Al Skalecky	66-67-68	82	481
11.	9.	Will Connelly	75-76-77	82	477
12.	10.	Matt Mitchell	18-19-20-21	124	472
13.	11.	Winston Shepard	13-14-15-16	139	466
14.	12.	Trey Kell	15-16-17-18	134	461
	-	Bob Brady	52-53-54	74	461
15.	13.	Von Jacobsen	69-70-71	78	457
16.	14.	Lorrenzo Wade	07-08-09	92	448
17.	15.	Kim Goetz	78-79	54	435
18.	16.	Malik Pope	15-16-17-18	125	421
19.	17.	Tony Ross	87-88-89	85	413
20.	18.	Myron Epps	99-00-01-02	113	407

Field Goal Attempts

Rk	Name "	Years	GP	FG <i>F</i>
1.	Brandon Heath	04-05-06-07	125	1,815
2.	Anthony Watson	83-84-85-86	110	1,576
3.	Chase Tapley	10-11-12-13	134	1,247
4.	Michael Cage	81-82-83-84	112	1,238
5.	Trey Kell	15-16-17-18	134	1,212
6.	Winston Shepard	13-14-15-16	139	1,164
7.	Jeremy Hemsley	16-17-18-19	134	1,135
8.	Steve Copp	73-74-75-76	93	1,126
9.	Eddie Morris	80-81-82-83	105	1,098
10.	Matt Mitchell	18-19-20-21	124	1,075
11.	D.J. Gay	08-09-10-11	140	1,046
12.	Will Connelly	75-76-77	82	1,020
13.	Lorrenzo Wade	07-08-09	92	977
14.	Xavier Thames	12-13-14	97	949
15.	Tony Ross	87-88-89	85	933
16.	Kyle Spain	06-07-08-09	115	912
17.	Malik Pope	15-16-17-18	125	910
18.	Billy White	08-09-10-11	134	881
19.	Jamaal Franklin	11-12-13	87	857
20.	Kim Goetz	78-79	54	852

Field Goal Percentage

			min. 5	500 career at	ttempts
Rk	DI	Name	Years	FG/FGA	FG%
_1.	1.	Billy White	08-09-10-11	529/881	60.0
2.	2.	Leonard Allen	82-83-84-85	396/692	57.2
3.	3.	Mitch McMullen	88-89	296/527	56.2
4.	4.	Marty Dow	90-91	309/557	55.5
5.	5.	Steve Malovic	78-79	337/609	55.3
6.	-	Danny Newport	54-55-56	379/686	55.2
7.	6.	Michael Cage	81-82-83-84	679/1,238	54.8
8.	7.	Nathan Mensah	19-20-21-22-23	365/675	54.1
9.	8.	Aerick Sanders	01-02-03-04	334/619	54.0
10.	9.	Malcolm Thomas	10-11	298/553	53.88
11.	10.	Mike Mackell	02-03	291/543	53.6
12.	11.	Joe McNaull	91-92-93	333/627	53.1
13.	12.	Joel Kramer	74-76-77-78	406/779	52.1
14.	13.	Mike Dodd	76-77-78-79	392/758	51.7
15.	14.	Kim Goetz	78-79	435/852	51.1
16.	15.	Myron Epps	99-00-01-02	407/803	50.7
17.	16.	Jalen McDaniels	18-19	338/670	50.4
18.	17.	Marcelo Correa	97-98-99-00-01	273/546	50.0
19.	18.	Jimmy Wilkins	71-72	253/517	48.9
20.	19.	Zach Jones	81-82	323/668	48.4
				•	

Three-Point Field Goals

		in existence since	1986-87	season
Rk	Name	Years	GP	3FG
1.	Brandon Heath	04-05-06-07	125	281
2.	Tony Ross	87-88-89	85	270
3.	Jordan Schakel	18-19-20-21	121	225
4.	Chase Tapley	10-11-12-13	134	223

Individual Career Records

5.	D.J. Gay	08-09-10-11	140	219
6.	Matt Mitchell	18-19-20-21	124	166
7.	John Sharper	03-04-05-06	119	166
8.	Jeremy Hemsley	16-17-18-19	134	153
9.	Adam Seiko	19-20-21-22-23	147	150
	Trey Kell	15-16-17-18	134	150
11.	Devin Watson	18-19	67	138
	Matt Shrigley	14-15-16-17	113	138
13.	Jason Richey	97-98	52	136
14.	Kyle Spain	06-07-08-09	115	130
15.	James Rahon	11-12-13	100	129
16.	Chad Nelson	94-95-96-97	112	122
17.	Xavier Thames	12-13-14	97	114
18.	Richie Williams	06-07-08-09	127	112
19.	Michael Best	89-90	56	107
20.	Al Faux	01-02	57	106

Three-Point Field Goal Attempts

		in existence since	1986-87	season
Rk	Name	Years	GP	3FGA
1.	Brandon Heath	04-05-06-07	125	798
2.	D.J. Gay	08-09-10-11	140	607
3.	Tony Ross	87-88-89	85	589
4.	Chase Tapley	10-11-12-13	134	565
5.	Jordan Schakel	18-19-20-21	121	527
6.	Trey Kell	15-16-17-18	134	485
7.	Matt Mitchell	18-19-20-21	124	469
8.	Jeremy Hemsley	16-17-18-19	134	443
9.	Matt Shrigley	14-15-16-17	113	420
10.	John Sharper	03-04-05-06	119	412
11.	Jason Richey	97-98	52	381
12.	Adam Seiko	19-20-21-22-23	147	370
13.	James Rahon	11-12-13	100	368
14.	Devin Watson	18-19	67	359
15.	Chad Nelson	94-95-96-97	112	337
16.	Kyle Spain	06-07-08-09	115	332
17.	Jamaal Franklin	11-12-13	87	328
18.	Xavier Thames	12-13-14	97	320
19.	Richie Williams	06-07-08-09	127	303
20.	Michael Best	89-90	56	292

Three-Point Field Goal Percentage

		min. 100 career three-point field goals			
Rk	Name	Years	3FG/3FGA	3FG%	
_1.	Tony Ross	87-88-89	270/589	45.84	
2.	Jordan Schakel	18-19-20-21	225/527	42.69	
3.	Al Faux	01-02	106/256	41.41	
4.	Adam Seiko	19-20-21-22-23	150/370	40.54	
5.	John Sharper	03-04-05-06	166/412	40.29	
6.	Chase Tapley	10-11-12-13	223/565	39.47	
7.	Kyle Spain	06-07-08-09	130/332	39.16	
8.	Matt Bradley	22-23	108/276	39.13	
9.	Devin Watson	18-19	138/359	38.44	
10.	Richie Williams	06-07-08-09	112/303	36.96	
11.	Michael Best	89-90	107/292	36.64	
12.	Chad Nelson	94-95-96-97	122/337	36.20	
13.	D.J. Gay	08-09-10-11	219/607	36.08	
14.	Jason Richey	97-98	136/381	35.69	
15.	Xavier Thames	12-13-14	114/320	35.62	
16.	Matt Mitchell	18-19-20-21	166/469	35.39	
17.	Brandon Heath	04-05-06-07	281/798	35.21	
18.	James Rahon	11-12-13	129/368	35.05	
19.	Jeremy Hemsley	16-17-18-19	153/443	34.53	
20.	Matt Shrigley	14-15-16-17	138/420	32.85	

Free Throws

Rk	DI	Name	Years	GP	FT
1.	1.	Michael Cage	81-82-83-84	112	488
2.	-	Tony Pinkins	55-56-57	82	485
3.	-	Bob Brady	52-53-54	74	467
4.	2.	Winston Shepard	13-14-15-16	139	428
		Chad Nelson	94-95-96-97	112	415
6.	4.	Brandon Heath	04-05-06-07	125	410
7.	5.	Marcus Slaughter	04-05-06	87	388
8.	6.	Xavier Thames	12-13-14	97	372
9.	7.	Matt Mitchell	18-19-20-21	124	361
10.	-	Bernie Finlay	58-59-60	73	352
11.	8.	Jamaal Franklin	11-12-13	87	349
12.	9.	Kyle Spain	06-07-08-09	115	336

13.	10.	Trey Kell	15-16-17-18	134	331
		Anthony Watson	83-84-85-86	110	331
15.	-	Al Skalecky	66-67-68	82	309
16.	12.	Courtie Miller	90-91-92-93-94	101	302
17.	13.	Steve Copp	73-74-75-76	93	293
18.	-	Danny Newport	54-55-56	76	290
19.	14.	Myron Epps	99-00-01-02	113	274
20.	15.	Jeremy Hemsley	16-17-18-19	134	273
21.	16.	Tony Gwynn	78-79-80-81	107	245
22.	17.	Lorrenzo Wade	07-08-09	92	240
23.	18.	Will Connelly	75-76-77	82	234
24.	19.	Tony Bland	02-03	63	233
25.	20.	Leonard Allen	82-83-84-85	116	227

Free Throw Attempts

DI	Name	Years	GP	FTA
1.	Michael Cage	81-82-83-84	112	667
2.	Winston Shepard	13-14-15-16	139	653
3.	Marcus Slaughter	04-05-06	87	530
4.	Brandon Heath	04-05-06-07	125	524
5.	Chad Nelson	94-95-96-97	112	519
6.	Trey Kell	15-16-17-18	134	468
7.	Myron Epps	99-00-01-02	113	466
8.	Matt Mitchell	18-19-20-21	124	449
9.	Jamaal Franklin	11-12-12	87	446
	Anthony Watson	83-84-85-86	110	446
11.	Xavier Thames	12-13-14	97	443
12.	Steve Copp	73-74-75-76	93	439
13.	Kyle Spain	06-07-08-09	115	434
14.	Jeremy Hemsley	16-17-18-19	134	406
15.	Courtie Miller	90-91-92-93-94	101	398
16.	Will Connelly	75-76-77	82	376
17.	Leonard Allen	82-83-84-85	116	369
18.	Mitch McMullen	88-89	58	356
19.	Lorrenzo Wade	07-08-09	92	341
20.	Tony Bland	02-03	63	340
	•			

Free Throw Percentage

			min. 100	career free	throws
Rk	DI	Name	Years	FT/FTA	FT%
_1.	1.	Jordan Schakel	18-19-20-21	147/169	86.98
2.	2.	Malachi Flynn	20	120/140	85.71
3.	3.	Kim Goetz	78-79	135/158	85.44
_4.	-	Mike Spigler	69-70	112/134	83.58
5.	4.	Xavier Thames	12-13-14	372/449	82.85
6.	5.	Steve Malovic	78-79	164/199	82.41
7.	6.	Mohamed Abukar	06-07	186/226	82.30
_ 8.	7.	Jason Richey	97-98	218/271	80.44
9.	8.	Matt Mitchell	18-19-20-21	361/449	80.40
10.	9.	Tony Ross	87-88-89	163/203	80.30
11.	10.	Chad Nelson	94-95-96-97	415/519	79.96
12.	11.	Matt Bradley	2022-23	183/232	78.88
13.	12.	Jamaal Franklin	11-12-13	349/446	78.25
14.	13.	Brandon Heath	04-05-06-07	410/524	78.24
15.	14.	Matt Bradley	22	113/145	77.93
16.	15.	Mike Dodd	76-77-78-79	144/185	77.84
17.	-	Bernie Finlay	58-59-60	352/453	77.70
18.	16.	Kyle Spain	06-07-08-09	336/434	77.42
19.	17.	Chris McMurray	72-73	130/169	76.92
20.	18.	Chase Tapley	10-11-12-13	157/206	76.21
21.	19.	Jalen McDaniels	18-19	182/240	75.83

Blocks

		since	1978-79	season
Rk	Name	Years	GP	Blk.
1.	Skylar Spencer	13-14-15-16	144	303
2.	Nathan Mensah	19-20-21-22-23	139	220
3.	Leonard Allen	82-83-84-85	116	214
4.	Malcolm Thomas	10-11	71	127
5.	Michael Cage	81-82-83-84	112	118
6.	Joe McNaull	91-92-93	86	114
7.	Malik Pope	15-16-17-18	125	113
8.	Aerick Sanders	01-02-03-04	109	105
9.	Billy White	08-09-10-11	134	102
10.	Marcelo Correa	97-98-99-00-01	112	100
11.	Marcus Slaughter	04-05-06	87	78
12.	Lorrenzo Wade	07-08-09	92	72
13.	Eddy Gordon	80-81-82-83	107	71
14.	Marty Dow	90-91	52	68

	Rodney Hawkins	86-87-88	70	68
16.	Dakarai Allen	14-15-16-17	133	66
17.	Leon Carter	95-96	57	58
18.	Marc Carter	94-95	56	55
19.	Chase Tapley	10-11-12-13	134	54
20.	Valentine Izundu	17	30	53

Steals

		since 1	978-79	season
Rk	Name	Years	GP	Steals
1.	Richie Williams	06-07-08-09	127	246
2.	Brandon Heath	04-05-06	125	217
3.	Anthony Watson	83-84-85-86	110	192
4.	Chase Tapley	10-11-12-13	134	187
5.	Chad Nelson	94-95-96-97	112	175
6.	Billy White	08-09-10-11	134	149
7.	Tony Gwynn	78-79-80-81	107	141
8.	Kyle Spain	06-07-08-09	115	137
9.	Eddie Morris	80-81-82-83	105	131
10.	Matt Mitchell	18-19-20-21	124	129
11.	Trey Kell	15-16-17-18	134	126
	D.J. Gay	08-09-10-11	140	126
	Matt Watts	98-99	53	126
	Michael Best	89-90	56	126
	Michael Cage	81-82-83-84	112	126
16.	Lorrenzo Wade	07-08-09	92	125
17.	Dakarai Allen	14-15-16-17	133	121
18.	Xavier Thames	12-13-14	97	120
19.	Deandre Moore	01-02-03	88	114
20.	Eddy Gordon	80-81-82-83	107	111
	-			

Games Played

Rk	DI	Name	Years	GP
1.	1.	Adam Seiko	19-20-21-22-23	147
2.	2.	Skylar Spencer	13-14-15-16	144
3.	3.	D.J. Gay	08-09-10-11	140
4.	4.	Nathan Mensah	19-20-21-22-23	139
		Winston Shepard	13-14-15-16	139
6.	6.	Jeremy Hemsley	16-17-18-19	134
		Trey Kell	15-16-17-18	134
		Chase Tapley	10-11-12-13	134
		Billy White	08-09-10-11	134
10.	10.	Dakarai Allen	14-15-16-17	133
11.	11.	Aguek Arop	19-20-21-22-23	128
12.	12.	Richie Williams	06-07-08-09	127
13.	13.	Malik Pope	15-16-17-18	125
		Brandon Heath	04-05-06-07	125
15.	15.	Matt Mitchell	18-19-20-21	124
16.	16.	Matt Thomas	05-06-07-08-09	124
17.	17.	Jordan Schakel	18-19-20-21	121
18.	18.	John Sharper	03-04-05-06	119
19.	19.	Leonard Allen	82-83-84-85	116
20.	20.	Kyle Spain	06-07-08-09	115

Games Started

			since 19	78-79
Rk	Name	Years	GP	GS
_1.	Billy White	08-09-10-11	134	124
2.	Nathan Mensah	19-20-21-22-23	139	123
3.	D.J. Gay	08-09-10-11	140	120
	Brandon Heath	04-05-06-07	125	120
5.	Chase Tapley	10-11-12-13	134	114
6.	Trey Kell	15-16-17-18	134	112
	Michael Cage	81-82-83-84	112	112
8.	Leonard Allen	82-83-84-85	116	110
9.	Richie Williams	06-07-08-09	127	109
10.	Matt Mitchell	18-19-20-21	124	108
11.	JJ O'Brien	13-14-15	105	104
12.	Chad Nelson	94-95-96-97	112	103
13.	Skylar Spencer	13-14-15	144	102
14.	Winston Shepard	13-14-15	139	101
15.	Jeremy Hemsley	16-17-18-19	134	95
	Kyle Spain	06-07-08-09	115	95
17.	Anthony Watson	83-84-85-86	110	93
18.	Xavier Thames	12-13-14	97	91
	Marcelo Correa	97-98-99-00-01	112	91
20.	Myron Epps	99-00-01-02	113	81

Individual Career Records

Consecutive Games Started

		since	1980-81	season
Rk	Name	Years	GP	CGS
1.	Michael Cage	81-82-83-84	112	112
2.	Chad Nelson	94-95-96-97	112	103
3.	Brandon Heath	04-05-06-07	125	85
4.	Skylar Spencer	13-14-15-16	144	76
5.	D.J. Gay	08-09-10-11	140	71
6.	Leonard Allen	82-83-84-85	116	70
7.	Malcolm Thomas	10-11	71	68
8.	Devin Watson	2018-19	67	67
9.	Nathan Mensah	19-20-21-22-23	138	66
	Trey Kell	15-16-17	106	66
11.	Matt Bradley	22-23	64	64*
	Kawhi Leonard	10-11	70	64
13.	Winston Shepard	13-14-15-16	139	62
	JJ O'Brien	13-14-15	105	62
15.	Randy Holcomb	01-02	61	61
16.	Matt Mitchell	18-19-20-21	124	60
	Aerick Sanders	01-02-03-04	109	60
18.	Trey Pulliam	20-21-22	91	59
19.	Myron Epps	99-00-01-02	113	58
20.	Chris Walters	1993-94	57	57
	Joe McNaull	91-92-93	86	57

* active street

Minutes Played

	=	since 1978-79 season		season
Rk	Name	Years	GP	Min.
1.	Brandon Heath	04-05-06-07	125	4,275
2.	Michael Cage	81-82-83-84	112	4,262
3.	D.J. Gay	08-09-10-11	140	4,222
4.	Chase Tapley	10-11-12-13	134	3,813
5.	Richie Williams	06-07-08-09	127	3,780
6.	Chad Nelson	94-95-96-97	103	3,692
7.	Trey Kell	15-16-17-18	134	3,640
8.	Jeremy Hemsley	16-17-18-19	134	3,632
9.	Winston Shepard	13-14-15-16	139	3,583
10.	Billy White	08-09-10-11	134	3,532
11.	Matt Mitchell	18-19-20-21	124	3,340
12.	Anthony Watson	83-84-85-86	110	3,330
13.	Leonard Allen	82-83-84-85	116	3,191
14.	Skylar Spencer	13-14-15-16	144	3,100
15.	JJ O'Brien	13-14-15	105	3,077
16.	Xavier Thames	12-13-14	97	3,035
17.	Myron Epps	99-00-01-02	113	2,971
18.	Nathan Mensah	19-20-21-22-23	139	2,968
19.	Kyle Spain	06-07-08-09	115	2,948
20.	Lorrenzo Wade	07-08-09	92	2,911

Efficiency Points

since 1978-79	Seuson
	ff. Pts.
1. Michael Cage 81-82-83-84 112	2,534
2. Brandon Heath 04-05-06-07 125	1,652
3. Billy White 08-09-10-11 134	1,635
4. Nathan Mensah 19-20-21-22-23 139	1,598
5. Chase Tapley 10-11-12-13 134	1,574
6. Marcus Slaughter 04-05-06 87	1,495
7. Matt Mitchell 18-19-20-21 124	1,485
8. Steve Copp 73-74-75-76 93	1,450
9. Joel Kramer 74-76-77-78 99	1,407
10. Leonard Allen 82-83-84-85 116	1,395
11. Chad Nelson 94-95-96-97 112	1,351
12. Winston Shepard 13-14-15-16 139	1,343
13. Anthony Watson 83-84-85-86 110	1,337
14. Kawhi Leonard 10-11 70	1,322
_15. Malik Pope 15-16-17-18 125	1,311
16. Kyle Spain 06-07-08 115	1,308
17. Trey Kell 15-16-17-18 134	1,302
18. Aerick Sanders 01-02-03-04 109	1,276
19. Jamaal Franklin 11-12-13 87	1,282
20. Skylar Spencer 13-14-15-16 144	1,252

Efficiency Average

	•	min. 50 games; since 1	978-79	season
Rk	Name	Years	GP	EPG
1.	Michael Cage	81-82-83-84	112	22 63

2.	Steve Malovic	78-79	55	20.67
3.	Kawhi Leonard	10-11	70	18.89
4.	Marty Dow	90-91	52	17.52
5.	Marcus Slaughter	04-05-06	87	17.18
6.	Jalen McDaniels	18-19	67	16.54
7.	Malcolm Thomas	10-11	71	16.24
8.	Kim Goetz	78-79	54	16.09
9.	Steve Copp	73-74-75-76	93	15.59
10.	Randy Holcomb	01-02	61	15.34
11.	Will Connelly	75-76-77	82	14.83
12.	Jamaal Franklin	11-12-13	87	14.74
13.	Jason Richey	97-98	52	14.40
14.	Joel Kramer	74-76-77-78	99	14.21
15.	Mohamed Abukar	06-07	54	14.20
16.	Leon Carter	95-96	57	13.82
17.	Mitch McMullen	88-89	58	13.78
18.	Lorrenzo Wade	07-08-09	92	13.52
19.	Tony Bland	02-03	63	13.27
20.	Brandon Heath	04-05-06-07	125	13.22

Points-Rebounds-Assists

		since l	972-73	season
Rk	Name	Years	GP	PRA
_1	Michael Cage	81-82-83-84	112	3,261
2.	Brandon Heath	04-05-06-07	125	3,002
3.	Anthony Watson	83-84-85-86	110	2,453
4.	Winston Shepard	13-14-15-16	139	2,424
5.	Matt Mitchell	18-19-20-21	124	2,259
6.	Trey Kell	15-16-17-18	134	2,241
7.	Chase Tapley	10-11-12-13	134	2,238
8.	Steve Copp	73-74-75-76	93	2,215
9.	Marcus Slaughter	04-05-06	87	2,099
10.	Billy White	08-09-10-11	134	2,069
11.	Chad Nelson	94-95-96-97	112	2,007
12.	Jeremy Hemsley	16-17-18-19	134	2,000
13.	Kyle Spain	06-07-08-09	115	1,959
14.	Jamaal Franklin	11-12-13	87	1,952
15.	Lorrenzo Wade	07-08-09	92	1,918
16.	Will Connelly	75-76-77	82	1,901
17.	Malik Pope	15-16-17-18	124	1,869
18.	Nathan Mensah	19-20-21-22-23	139	1,868
19.	Kawhi Leonard	10-11	70	1,862
20.	Xavier Thames	12-13-14	97	1,833

Victories

			since 19	975-76
Rk	Name	Years	GP	Wins
1.	Adam Seiko	19-20-21-22-23	147	114
2.	Skylar Spencer	13-14-15-16	144	109
3.	Nathan Mensah	19-20-21-22-23	139	106
4.	D.J. Gay	08-09-10-11	140	105
5.	Winston Shepard	13-14-15-16	139	104
6.	Chase Tapley	10-11-12-13	134	103
7.	Billy White	08-09-10-11	134	101
8.	Dakarai Allen	14-15-16-17	133	99
9.	Aguek Arop	19-20-21-22-23	128	96
	Matt Mitchell	18-19-20-21	124	96
11.	Trey Kell	15-16-17-18	134	92
12.	Jordan Schakel	18-19-20-21	121	90
13.	Jeremy Hemsley	16-17-18-19	134	87
14.	Malik Pope	15-16-17-18	125	86
15.	Matt Shrigley	14-15-16-17	113	85
	Tim Shelton	08-09-10-11-12	109	85
	Richie Williams	06-07-08-09	127	85
18.	JJ O'Brien	13-14-15	105	80
	Kyle Spain	06-07-08-09	115	80
20.	James Rahon	11-12-13	100	78
20.	Leonard Allen	82-83-84-85	116	76

Conference Victories

COIII	CICILC VICIOIICS			
		since 1975-76		
Rk	Name	Years	CGP	Wins
1.	Adam Seiko	19-20-21-22-23	83	65
2.	Nathan Mensah	19-20-21-22-23	72	55
	Winston Shepard	13-14-15-16	70	55
	Skylar Spencer	13-14-15-16	70	55
5.	Aquek Arop	19-20-21-22-23	70	54
6.	Dakarai Allen	14-15-16-17	68	51
7.	Matt Mitchell	18-19-20-21	66	50

8.	Matt Shrigley	14-15-16-17	64	49
9.	Keshad Johnson	20-21-22-23	58	48
	Trey Kell	15-16-17-18	68	48
	Malik Pope	15-16-17-18	67	48
12.	Jordan Schakel	18-19-20-21	63	47
13.	Jeremy Hemsley	16-17-18-19	69	45
	D.J. Gay	08-09-10-11	64	45
15.	Trey Pulliam	20-21-22	51	43
	Billy White	08-09-10-11	56	43
17.	Lamont Butler	2021-22-23	51	41
	Chase Tapley	10-11-12-13	59	41
19.	JJ O'Brien	13-14-15	51	39
	Richie Williams	06-07-08-09	60	39

Win Shares

			since 19	95-96
Rk	Name	Years	CGP	WS
1.	Billy White	08-09-10-11	134	18.4
2.	Chase Tapley	10-11-12-13	134	17.1
3.	Nathan Mensah	19-20-21-22	138	14.0
4.	Matt Mitchell	18-19-20-21	124	13.7
5.	Jordan Schakel	18-19-20-21	121	13.2
6.	Xavier Thames	12-13-14	97	13.1
7.	Brandon Heath	04-05-06-07	125	12.5
8.	Trey Kell	15-16-17-18	134	12.4
9.	Kyle Spain	06-07-08-09	115	12.2
10.	Skyler Spencer	13-14-15-16	144	12.0
11.	Kawhi Leonard	10-11	70	11.8

Division 1 Freshman Season Records

_			
n	_:	·	
_	nı	ш	Тς
	v	ш	

Rk	Name	Points	Year
1.	Tony Ross	455	1987
2.	Jeremy Hemsley	443	2016
3.	Kawhi Leonard	433	2010
4.	Brandon Heath	413	2004
5.	Matt Mitchell	346	2018
6.	Jalen McDaniels	345	2018
	Eddy Gordon	345	1980
8.	Presnell Gilbert	338	1977
9.	Anthony Watson	319	1983
9.	Eddie Morris	319	1980

Scoring Average

Rk	Name	PPG	Year
1.	Tony Ross	16.3	1987
2.	Presnell Gilbert	15.4	1977
3.	Brandon Heath	13.8	2004
4.	Eddie Morris	13.3	1980
5.	Eddy Gordon	12.8	1980
6.	Kawhi Leonard	12.7	2010
7.	Jeremy Hemsley	12.0	2016
8.	Myron Epps	11.8	1999
9.	Anthony Watson	11.4	1983
10.	Michael Cage	10.9	1981

Rebounds

F	₹k	Name	Rebounds	Year
_	1.	Michael Cage	355	1981
_	2.	Kawhi Leonard	336	2010
	3.	Jalen McDaniels	248	2018
	4.	Eddy Gordon	239	1980
	5.	Zylan Cheatham	205	2016
	6.	Marcus Slaughter	204	2004
_	7.	Billy White	195	2008
	8.	Nathan Mensah	187	2019
	9.	Steve Copp	173	1973
1	0.	Tim Shelton	161	2009

Rebound Average

KK	Name	KFU	rear
1.	Michael Cage	13.1	1981
2.	Kawhi Leonard	9.9	2010
3.	Eddy Gordon	8.9	1980
4.	Jalen McDaniels	7.5	2018
5.	Marcus Slaughter	6.8	2004
6.	Steve Copp	6.7	1973
7	Presnell Gilbert	6.5	1977
8.	Billy White	5.9	2008
9.	Kyle Spain	5.6	2006
	Myron Epps	5.6	1999

Assists

Rk	Name	Assists	Year
1.	Raymond King	150	1996
2.	Richie Williams	127	2006
3.	Mark Delsman	120	1974
4.	Bradley Jackson	101	2000
5.	Jason Hamilton	97	1993
6.	Chad Nelson	90	1994
7.	Anthony Watson	85	1983
8.	Tracy Dildy	73	1986
9.	Chase Tapley	72	2010
10	Inramy Hamelay	4.0	2016

Assist Average

Rk	Name	APG	Year
_1.	Raymond King	5.2	1996
2.	Mark Delsman	4.6	1974
3.	Richie Williams	3.8	2006
4.	Jason Hamilton	3.7	1993
5.	Bradley Jackson	3.6	2000
6.	Chad Nelson	3.2	1994
7.	Anthony Watson	3.0	1983
8.	Tracy Dildy	2.5	1986
9.	David Abramowitz	2.3	1999
10.	Chase Tapley	2.2	2010

Blocks

Rk	Name	Blocks	Yea
_1	Skylar Spencer	51	2013
2.	Leonard Allen	45	1982
3.	Eddy Gordon	43	1980
4.	Nathan Mensah	39	2019
5.	Joe McNaull	32	199
6.	Zylan Cheatham	26	2016
7.	Billy White	25	2008
	Evan Burns	25	2003
9.	Malik Pope	24	201
10.	Kawhi Leonard	24	2010

Steals

Rk	Name	Steals	Yea
1.	Raymond King	63	1996
2.	Richie Williams	58	2006
3.	Jason Hamilton	55	1993
4.	Kawhi Leonard	47	2010
	Billy White	47	2008
6.	Brandon Heath	41	2004
7.	Tracy Dildy	40	1986
8.	Bradley Jackson	38	2000
9.	Chase Tapley	37	2010
10.	Matt Mitchell	36	2018
	Chad Nelson	36	199/

Field Goals

Rk	Name	FG	Year
_1.	Kawhi Leonard	166	2010
2.	Tony Ross	152	1987
3.	Eddy Gordon	149	1980
4.	Presnell Gilbert	148	1977
5.	Jeremy Hemsley	147	2016
6.	Brandon Heath	144	2004
	Eddie Morris	144	1980
8.	Anthony Watson	132	1983
9.	Jalen McDaniels	126	2018
10.	Billy White	118	2008

Field Goal Attempts

Rk	Name	FGA	Year
_1.	Brandon Heath	368	2004
2.	Kawhi Leonard	365	2010
3.	Tony Ross	364	1987
4.	Jeremy Hemsley	342	2016
5.	Eddie Morris	326	1980
6.	Presnell Gilbert	321	1977
7.	Anthony Watson	320	1983
8.	Eddy Gordon	312	1980
9.	Matt Mitchell	258	2018
10.	Myron Epps	241	1999

Field Goal Percentage

min. 5 FGA per game

Rk	Name	Pct.	Year
_1.	Billy White	61.5	2008
2.	Jalen McDaniels	58.6	2018
3.	Michael Cage	55.8	1981
4.	Zylan Cheatham	52.8	2016
5.	Tim Shelton	50.2	2009
6.	Chase Tapley	50.0	2010
_7.	Kyle Spain	49.5	2006
8.	Evan Burns	49.2	2003
9.	Myron Epps	48.1	1999
10.	Eddy Gordon	47.8	1980

Three-Point Field Goals

in existence since 1986-87 season

Rk	Name	3FGs	Year
_1.	Tony Ross	104	1987
2.	Matt Mitchell	49	2018
3.	Brandon Heath	48	2004
4.	Steve Sir	46	2003
5.	D.J. Gay	45	2008
6.	Jeremy Hemsley	42	2016
7.	Matt Shrigley	40	2014
8.	Chase Tapley	35	2010
9.	David Abramowitz	29	1999

10.	Jason Hamilton	28	1993

Three-Point Field Goal Attempts in existence since 1986-87 season

		,	
Rk	Name	3FGA	Year
1.	Tony Ross	223	1987
2.	Brandon Heath	160	2004
3.	Matt Mitchell	137	2018
4.	D.J. Gay	121	2008
5.	Jeremy Hemsley	118	2016
6.	Steve Sir	114	2003
7.	Matt Shrigley	113	2014
8.	Chase Tapley	93	2010
9.	David Abramowitz	87	1999
10.	Robert Ringo	84	1992
	•		

Three-Point Field Goal Pct.

min.	20 3FGs; in existen	e since 1986-8	7 season
Rk	Name	Pct.	Year
1.	Jason Hamilton	50.0	1993
2.	Chad Nelson	46.7	1994
3.	Tony Ross	46.6	1987
4.	Steve Sir	40.4	2003
5.	Chase Tapley	37.6	2010
6.	D.J. Gay	37.2	2008
7.	Matt Mitchell	35.8	2018
8.	Jeremy Hemsley	35.6	2016
9.	Matt Shrigley	35.4	2014
10.	Jordan Schakel	34.6	2018

Free Throws

	11110113		
Rk	Name	FT	Year
1.	Zylan Cheatham	111	2016
2.	Jeremy Hemsley	107	2016
3.	Jalen McDaniels	89	2018
4.	Kawhi Leonard	85	2010
5.	Brandon Heath	77	2004
6.	Myron Epps	76	1999
7.	Steve Copp	76	1973
8.	Matt Mitchell	65	2018
	Matt Thomas	65	2005
	Michael Cage	65	1981

Free Throw Attempts Rk Name

1.	Zylan Cheatham	155	2016
2.	Myron Epps	147	1999
3.	Jeremy Hemsley	141	2016
4.	Kawhi Leonard	117	2010
5.	Jalen McDaniels	113	2018
	Steve Copp	113	1973
7.	Brandon Heath	110	2004
8.	Vincent Okotie	96	1999
9.	Matt Thomas	95	2005
10	Kylo Spain	02	2006

Free Throw Percentage

min. 2.5 FTA per game

Rk	Name	Pct.	Year
_1.	Jalen McDaniels	78.8	2018
2.	Matt Mitchell	76.5	2018
3.	Jeremy Hemsley	75.9	2016
4.	Michael Cage	75.6	1981
5.	Bradley Jackson	74.0	2000
6.	Chad Nelson	73.2	1994
7.	Kawhi Leonard	72.6	2010
8.	Marcus Slaughter	72.4	2004
9.	Zylan Cheatham	71.6	2016
	Richie Williams	71.6	2006

Minutes Played

since 1978-79 season

R	₹k	Name	Min.	Year
	1.	Kawhi Leonard	1,064	2010
	2.	Michael Cage	1,031	1981
	3.	Raymond King	1,016	1996
	4.	Jeremy Hemsley	1,014	2016
	5.	Billy White	946	2008
	6.	Richie Williams	935	2006

7.	Brandon Heath	897	2004
8.	Matt Mitchell	874	2018
	Jason Hamilton	874	1993
10	Bradlov Jackson	830	2000

Efficiency Points

since 1978-79 season

Rk	Name	Points	Year
1.	Kawhi Leonard	597	2010
2.	Michael Cage	537	1981
3.	Jalen McDaniels	519	2018
4.	Eddy Gordon	453	1980
5.	Billy White	429	2008
6.	Zylan Cheatham	390	2016
7.	Marcus Slaughter	360	2004
8.	Matt Mitchell	350	2018
9.	Nathan Mensah	343	2019
10.	Jeremy Hemsley	339	2016

Efficiency Average since 1978-79 season

	31116 1770	/ / JCuJUII	
Rk	Name	EPG	Year
1.	Michael Cage	19.89	1981
2.	Kawhi Leonard	17.55	2010
3.	Eddy Gordon	16.78	1980
4.	Jalen McDaniels	15.73	2018
5.	Billy White	13.00	2008
6.	Marcus Slaughter	12.00	2004
7.	Evan Burns	11.69	2003
8.	Kyle Spain	11.43	2006
9.	Matt Mitchell	10.61	2018
10.	Jason Hamilton	10.42	1993

Points-Rebs.-Assists (PRA)

cinco 1072-72 co

	SINCE 19/2-	/ 3 season	
Rk	Name	PRA	Year
1.	Kawhi Leonard	834	2010
2.	Michael Cage	661	1981
3.	Eddy Gordon	630	1980
4.	Jalen McDaniels	622	2018
5.	Jeremy Hemsley	600	2016
6.	Tony Ross	551	1987
7.	Brandon Heath	546	2004
8.	Zylan Cheatham	541	2016
9.	Matt Mitchell	534	2018
10.	Presnell Gilbert	516	1977

PRA Average

since 1972-73 season

Rk	Name	PRAPG	Year
_1.	Kawhi Leonard	24.53	2010
2.	Michael Cage	24.48	1981
3.	Presnell Gilbert	23.45	1977
4.	Eddy Gordon	23.33	1980
5.	Tony Ross	19.68	1987
6.	Jalen McDaniels	18.85	2018
7.	Steve Copp	18.31	1973
8.	Brandon Heath	18.20	2004
9.	Eddie Morris	18.08	1980
10.	Myron Epps	17.96	1999
10.	Myron Epps	17.70	1999

SAN DIEGO STATE SCHEDULE/RESULTS

Record: 26-6 (Home: 15-1, Away: 8-2, Neutral: 3-3) **Mountain West: 15-3** (Home: 8-1, Away: 7-2)

D.s.	SDSU	0	CDCII	Dls	W 1	D	88347		Diego State High	Austra	Ant
<u>Date</u>	NR	Opponent CAL CTATE FULL EDTON		Result	W-L	Record	MW	Scorer	Rebounder Mensah - 6	Assists	Attendance
Nov. 7	19/20	CAL STATE FULLERTON	W	80-57	W1	1-0		Trammell - 18		Butler - 6	11,934
Nov. 11	19/20	BRIGHAM YOUNG	W	82-75	W2	2-0		LeDee - 23	Mensah - 10	Butler, Trammell - 4	12,414
Nov. 15	17/19	at Stanford	W	74-62	W3	3-0		LeDee - 14	Mensah - 6	Butler, Trammell - 6	3,954
Nov. 21	17/19	#vs. Ohio State (D)	W	88-77	W4	4-0		Bradley - 18	four players - 5	Trammell - 4	2,400
Nov. 22	17/19	#vs. 14/12 Arizona		70-87	<u> </u>	4-1		Trammell - 21	Mensah - 7	Trammell - 2	2,400
Nov. 23	17/19	#vs. 9/9 Arkansas	ot-L	74-78	L2	4-2		Bradley - 23	Bradley, Johnson - 7	Trammell - 2	2,400
Nov. 29	24/24	UC IRVINE	W	72-69	W1	5-2		Mensah - 18	Bradley, Mensah - 6	Trammell - 5	12,414
Dec. 2	24/24	OCCIDENTAL	W	95-57	W2	6-2		Seiko - 20	Saunders - 8	Bradley - 8	12,115
Dec. 5	22/22	TROY	W	60-55	W3	7-2		Bradley - 19	Mensah - 9	Trammell - 4	12,038
Dec. 10	22/22	^vs. Saint Mary's (D)	L	61-68	LI	7-3		Bradley - 13	LeDee - 8	Arop, Trammell - 4	4,781
Dec. 12	rv/rv	KENNESAW STATE	W	88-54	W1	8-3		Parrish - 19	Mensah - 9	Bradley, Trammell - 4	11,532
Dec. 20	rv/rv	UC SAN DIEGO	W	62-46	W2	9-3		Trammell - 18	LeDee - 12	Trammell - 4	12,414
Dec. 28	rv/rv	*AIR FORCE	W	71-55	W3	10-3	1-0	Bradley - 27	Mensah - 7	Trammell - 5	12,414
Dec. 31	rv/rv	*at UNLY (D)	W	76-67	W4	11-3	2-0	Bradley - 23	Mensah - 11	Trammell - 5	7,249
Jan. 7	rv/rv	*at Wyoming (D)	W	80-75	W5	12-3	3-0	Butler - 23	LeDee - 9	Bradley, Seiko, Trammell - 3	4,346
Jan. 10	23/25	*NEVADA	W	74-65	W6	13-3	4-0	Bradley - 17	Bradley - 10	Butler, Trammell - 4	12,183
Jan. 14	23/25	*NEW MEXICO	L	67-76	LI	13-4	4-1	Bradley - 14	Johnson - 7	Bradley - 5	12,414
Jan. 18	rv/rv	*at Colorado State	ot-W	82-76	W1	14-4	5-1	Butler - 19	Johnson - 7	Bradley - 7	6,008
Jan. 21	rv/rv	*at Air Force	W	70-60	W2	15-4	6-1	Bradley, Johnson - 13	Johnson - 10	Parrish, Trammell - 2	1,489
Jan. 25	rv/rv	*UTAH STATE	W	85-75	W3	16-4	7-1	Seiko - 25	Johnson - 10	Butler, Trammell - 4	12,239
Jan. 28	rv/rv	*SAN JOSE STATE	W	72-51	W4	17-4	8-1	Johnson - 16	Johnson, Mensah - 8	Butler - 5	12,414
Jan. 31	22/rv	*at Nevada	L	66-75	LI	17-5	8-2	Bradley - 16	LeDee - 5	Butler - 5	9,357
Feb. 3	22/rv	*BOISE STATE	W	72-52	W1	18-5	9-2	Mensah - 17	Mensah - 6	Trammell - 7	12,414
Feb. 8	25/23	*at Utah State	W	63-61	W2	19-5	10-2	Bradley - 18	LeDee - 10	Butler - 5	8,765
Feb. 11	25/23	*UNLY	W	82-71	W3	20-5	11-2	Seiko - 18	Mensah - 11	Butler - 7	12,414
Feb. 15	21/20	*at Fresno State	W	45-43	W4	21-5	12-2	Bradley - 10	Johnson - 10	Bradley - 3	7,012
Feb. 21	22/20	*COLORADO STATE	W	77-58	W5	22-5	13-2	LeDee - 14	Johnson, Ledee - 6	Butler, Trammell - 5	12,414
Feb. 25	22/20	*at New Mexico	W	73-71	W6	23-5	14-2	Trammell - 18	Johnson - 10	Bradley - 7	15,431
Feb. 28	18/19	*at Boise State	Ĺ	60-66	LI	23-6	14-3	Bradley - 16	Bradley - 6	Mensah, Trammell - 2	12,208
March 4	18/19	*WYOMING	w	67-50	W1	24-6	15-3	LeDee - 21	LeDee - 8	Butler - 6	12,414
March 9	20/20	+vs. [8] Colorado State - MW QF	W	64-61	W2	25-6	15-3	Butler - 16	Johnson, Ledee - 8	LeDee - 3	8,717
March 10	20/20	+vs. [5] San Jose State - MW SF	w	64-49	W3	26-6	15-3	Johnson, Trammell - 16	Mensah - 8	Butler - 4	-,
March 11	,	+vs. [3] Utah State - MW Champ		- · · ·							

Caps denotes home game. # - Maui Jim Maui Invitational (Lahaina, Maui). ^ - Jerry Colangelo Classic (Phoenix, Ariz.). * — Mountain West Game. + - Mountain West Men's Basketball Championship (Thomas & Mack Center; Las Vegas, Nevada). SDSU NR - San Diego State national ranking (Associated Press and USA Today coaches polls at game time). Time to the right of opponent name indicates time remaining on a game-winning shot. D - Indicates game played during the afternoon.

Record/Attendance Summary

1104014/ /11101141		,			
	G	W-L	Total	Average	High
Home	16	15-1	196,181	12,261	12,414 vs. Brigham Young (Nov. 11), UC Irvine (Nov. 29), UC San Diego (Dec. 20), Air Force (Dec. 28), New Mexico (Jan. 14), San
					Jose State (Jan. 28), Boise State (Feb. 3), UNLV (Feb. 11), Colorado State (Feb. 21), Wyoming (March 4)
Mountain West	9	8-1	111,320	12,369	12,414 vs. Air Force (Dec. 28), New Mexico (Jan. 14), San Jose State (Jan. 28), Boise State (Feb. 3), UNLV (Feb. 11), Colorado State
					(Feb. 21), Wyoming (March 4)
Away	10	8-2	75,810	7,581	15,431 at New Mexico (Feb. 25)
Mountain West	9	7-2	71,865	7,985	15,431 at New Mexico (Feb. 25)
Neutral	5	2-3	20,689	4,140	8,717 vs. Colorado State (March 9)
Total	31	25-6	280,481	9,047	15,431 at New Mexico (Feb. 25)
Mountain West	18	15-3	183 185	10.176	15 431 at New Mexico (Feb. 25)

Win/Loss Margin

• • • • • • • • • • • • • • • • • • • •			. 3																										
	1	2	3	4	5	6	7	8	9	10	-11	12	13	14	15	16	17	18	19	20	21	22	23	25	34	38	=<3	=<5	=<10
Win		3	2		2	1	1		2	2	2	1			1	2	1		1	1	1		1		1	1	5	6	12
Loss				1		1	1		2								1											1	5

OPPONENTS

SEASON STATISTICS

Record: 26-6 (Home: 15-1, Away: 8-2, Neutral: 3-3)

		TOTAL 3-PTS									REBOUNDS															
No.	Player	GP	GS	Min	Avg	FG	FGA	Pct	3FG	FGA	Pct	FT	FTA	Pct	Off	Def	Tot	Avg	PF	FO	Α	TO	Blk	Stl	Pts	Avg
20	BRADLEY, Matt	32	32	850	26.6	145	353	.411	51	134	.381	70	87	.805	21	102	123	3.8	47	1	69	46	8	22	411	12.8
12	TRAMMELL, Darrion	31	30	844	27.2	95	268	.354	40	128	.313	70	93	.753	8	60	68	2.2	45	0	106	52	4	43	300	9.7
05	BUTLER, Lamont	32	31	813	25.4	101	251	.402	33	98	.337	43	59	.729	12	69	81	2.5	87	1	103	64	2	49	278	8.7
00	JOHNSON, Keshad	32	32	709	22.2	98	177	.554	9	38	.237	46	74	.622	49	117	166	5.2	49	1	20	27	15	15	251	7.8
13	LEDEE, Jaedon	32	1	574	17.9	85	169	.503	0	9	.000	79	103	.767	63	96	159	5.0	65	1	32	32	- 11	16	249	7.8
03	PARRISH, Micah	32	1	691	21.6	80	196	.408	42	106	.396	45	58	.776	26	81	107	3.3	62	1	21	33	10	26	247	7.7
02	SEIKO, Adam	30	1	618	20.6	62	131	.473	51	107	.477	20	26	.769	8	35	43	1.4	32	0	23	20	1	11	195	6.5
31	MENSAH, Nathan	32	31	671	21.0	76	139	.547	1	2	.500	52	76	.684	69	116	185	5.8	65	3	19	35	49	23	205	6.4
33	AROP, Aguek	30	1	465	15.5	58	91	.637	1	4	.250	15	23	.652	34	46	80	2.7	55	0	24	24	17	19	132	4.4
21	BYRD, Miles	4	0	40	10.0	7	13	.538	2	7	.286	1	2	.500	0	2	2	0.5	3	0	6	4	0	2	17	4.3
11	JOHNSON JR, Demarsha	7	0	29	4.1	3	5	.600	0	0	.000	2	2	1.000	1	4	5	0.7	1	0	1	4	1	0	8	1.1
25	SAUNDERS, Elijah	14	0	90	6.4	5	18	.278	2	11	.182	2	6	.333	5	12	17	1.2	3	0	8	7	1	1	14	1.0
14	ALGER, Cade	7	0	15	2.1	2	4	.500	2	4	.500	0	0	.000	0	2	2	0.3	2	0	0	0	0	0	6	0.9
04	BARNETT, Jared	8	0	26	3.3	1	7	.143	1	3	.333	0	0	.000	1	2	3	0.4	2	0	3	4	0	1	3	0.4
42	BROUGHTON, Triston	4	0	6	1.5	0	0	.000	0	0	.000	0	0	.000	0	0	0	0.0	1	0	0	0	0	0	0	0.0
24	BROUGHTON, Tyler	6	0	9	1.5	0	1	.000	0	1	.000	0	0	.000	0	1	1	0.2	0	0	0	2	0	1	0	0.0
	TEAM														42	52	94	3.0	0			27			0	
SAN	DIEGO STATE	32				818	1,823	.449	235	652	.360	445	609	.731	339	797	1,136	35.5	519	8	435	381	119	229	2,316	72.4
OPP	ONENTS	32				730	1,747	.418	208	700	.297	374	503	.744	273	721	994	31.1	576	13	346	428	92	205	2,042	63.8
	DE DV DEDIGDS							.																		
	RE BY PERIODS:		1st		2nd		<u>OT</u>	Total																		
	DIEGO STATE		1,155		,137		24	-2,316																		
OPPC	NENTS		896	1	,124		22	-2,042																		

Mountain West: 15-3 (Home: 8-1, Away: 7-2)

							TOTAL			3-PTS						RFRO	UNDS	ZONI										
No.	Player	GP	GS	Min	Avg	FG	FGA	Pct	3FG	FGA	Pct	FT	FTA	Pct	Off	Def	Tot	Avg	PF	FO	Α	TO	Blk	Stl	Pts	Avg		
20	BRADLEY, Matt	18	18	498	27.7	91	213	.427	36	84	.429	41	55	.745	13	52	65	3.6	24	0	43	22	5	14	259	14.4		
05	BUTLER, Lamont	18	17	460	25.6	56	142	.394	20	59	.339	23	28	.821	9	38	47	2.6	52	1	60	40	0	24	155	8.6		
00	JOHNSON, Keshad	18	18	420	23.3	55	103	.534	6	22	.273	25	41	.610	28	76	104	5.8	28	0	9	13	10	10	141	7.8		
13	LEDEE, Jaedon	18	0	321	17.8	50	90	.556	0	5	.000	41	53	.774	37	54	91	5.1	37	1_	12	13	6	7	141	7.8		
12	TRAMMELL, Darrion	18	17	476	26.4	46	138	.333	20	70	.286	28	42	.667	4	27	31	1.7	22	0	63	35	3	19	140	7.8		
03	PARRISH, Micah	18	0	385	21.4	43	102	.422	21	50	.420	26	32	.813	19	45	64	3.6	40	1	14	19	6	13	133	7.4		
02	SEIKO, Adam	17	1	371	21.8	38	79	.481	35	66	.530	9	12	.750	4	18	22	1.3	20	0	14	13	0	6	120	7.1		
31	MENSAH, Nathan	18	18	382	21.2	41	78	.526	0	1	.000	32	45	.711	43	59	102	5.7	37	1	12	17	27	10	114	6.3		
33	AROP, Aguek	17	1	269	15.8	32	53	.604	1	2	.500	12	15	.800	19	29	48	2.8	31	0	- 11	14	13	9	77	4.5		
25	SAUNDERS, Elijah	7	0	22	3.1	1	3	.333	0	2	.000	0	1	.000	1	4	5	0.7	1	0	1	1	0	1	2	0.3		
04	BARNETT, Jared	4	0	5	1.3	0	2	.000	0	1	.000	0	0	.000	0	0	0	0.0	0	0	0	0	0	0	0	0.0		
24	BROUGHTON, Tyler	4	0	5	1.3	0	1	.000	0	1	.000	0	0	.000	0	0	0	0.0	0	0	0	0	0	0	0	0.0		
42	BROUGHTON, Triston	3	0	4	1.3	0	0	.000	0	0	.000	0	0	.000	0	0	0	0.0	1	0	0	0	0	0	0	0.0		
11	JOHNSON JR, Demarsha	3	0	4	1.3	0	0	.000	0	0	.000	0	0	.000	0	1	1	0.3	0	0	0	0	0	0	0	0.0		
14	ALGER, Cade	3	0	3	1.0	0	0	.000	0	0	.000	0	0	.000	0	0	0	0.0	0	0	0	0	0	0	0	0.0		
	TEAM														22	30	52	3.1	0			22			0			
SAN	DIEGO STATE	18				453	1004	.451	139	363	.383	237	324	.731	199	433	632	35.1	293	4	239	209	70	113	1,282	71.2		
OPP	ONENTS	18				407	961	.424	120	404	.297	213	280	.761	153	375	528	29.3	304	7	205	209	49	110	1,147	63.7		
	RE BY PERIODS:		<u>1st</u>		2nd		<u>OT</u>	<u>Total</u>																				
SAN	DIEGO STATE		652		613		17	-1,282																				

11

-1,147

499

637

HOME/AWAY STATISTICS

Home: 15-1

							TOTAL			3-PTS																
No.	Player	GP	GS	Min	Avg	FG	FGA	Pct	3FG	FGA	Pct	FT	FTA	Pct	Off	Def	Tot	Avg	PF	FO	Α	TO	Blk	Stl	Pts	Avg
20	BRADLEY, Matt	16	16	405	25.3	65	155	.419	23	60	.383	32	40	.800	11	44	55	3.4	23	0	38	21	6	8	185	11.6
12	TRAMMELL, Darrion	15	14	412	27.5	46	123	.374	23	63	.365	25	33	.758	5	29	34	2.3	24	0	57	26	3	16	140	9.3
02	SEIKO, Adam	15	1	304	20.3	43	86	.500	39	72	.542	12	13	.923	6	18	24	1.6	12	0	11	9	0	7	137	9.1
13	LEDEE, Jaedon	16	1	306	19.1	48	90	.533	0	7	.000	48	63	.762	33	49	82	5.1	30	0	20	16	6	7	144	9.0
31	MENSAH, Nathan	16	15	342	21.4	51	83	.614	1	1	1.000	36	49	.735	32	65	97	6.1	26	1_	7	17	21	14	139	8.7
00	JOHNSON, Keshad	16	16	345	21.6	50	92	.543	3	19	.158	23	42	.548	28	53	81	5.1	22	0	14	12	7	9	126	7.9
05	BUTLER, Lamont	16	15	386	24.1	46	105	.438	14	47	.298	15	22	.682	5	40	45	2.8	49	0	68	37	1_	36	121	7.6
03	PARRISH, Micah	16	1	331	20.7	39	98	.398	20	54	.370	21	29	.724	14	37	51	3.2	24	0	- 11	18	5	16	119	7.4
21	BYRD, Miles	4	0	40	10.0	7	13	.538	2	7	.286	1	2	.500	0	2	2	0.5	3	0	6	4	0	2	17	4.3
33	AROP, Aguek	14	1	166	11.9	20	32	.625	1	2	.500	6	12	.500	12	18	30	2.1	17	0	12	5	8	7	47	3.4
11	JOHNSON JR, Demarsha	6	0	28	4.7	3	5	.600	0	0	.000	2	2	1.000	1	4	5	0.8	1	0	1_	3	1_	0	8	1.3
25	SAUNDERS, Elijah	11	0	81	7.4	5	16	.313	2	10	.200	2	6	.333	5	12	17	1.5	2	0	8	6	1	1	14	1.3
14	ALGER, Cade	6	0	14	2.3	2	4	.500	2	4	.500	0	0	.000	0	2	2	0.3	1	0	0	0	0	0	6	1.0
04	BARNETT, Jared	7	0	25	3.6	1	7	.143	1	3	.333	0	0	.000	1	2	3	0.4	2	0	3	4	0	1	3	0.4
42	BROUGHTON, Triston	4	0	6	1.5	0	0	.000	0	0	.000	0	0	.000	0	0	0	0.0	1	0	0	0	0	0	0	0.0
24	BROUGHTON, Tyler	6	0	9	1.5	0	1	.000	0	1	.000	0	0	.000	0	1	1	0.2	0	0	0	2	0	1	0	0.0
	TEAM														18	32	50	3.1	0			- 11			0	
SAN	DIEGO STATE	16				426	910	.468	131	350	.374	223	313	.712	171	408	579	36.2	237	1	256	191	59	125	1,206	75.4
OPP	ONENTS	16				351	873	.402	102	357	.286	162	224	.723	134	338	472	29.5	289	4	164	231	32	108	966	60.4
ccoi	DE DV DEDIONS.		1		Ond	Ta	اسد																			

 SCORE BY PERIODS:
 1st
 2nd
 Total

 SAN DIEGO STATE
 606
 600
 -1,206

 OPPONENTS
 419
 547
 -966

537

577

549

477

SAN DIEGO STATE

OPPONENTS

24

22

-1,110

-1,076

Away/Neutral: 11-5 (Away: 8-2, Neutral: 3-3)

							TOTAL			3-PTS						RFRO	UNDS									
No.	Player	GP	GS	Min	Avg	FG	FGA	Pct	3FG	FGA	Pct	FT	FTA	Pct	Off	Def	Tot	Avg	PF	FO	Α	TO	Blk	Stl	Pts	Avg
20	BRADLEY, Matt	16	16	445	27.8	80	198	.404	28	74	.378	38	47	.809	10	58	68	4.3	24	1	31	25	2	14	226	14.1
12	TRAMMELL, Darrion	16	16	432	27.0	49	145	.338	17	65	.262	45	60	.750	3	31	34	2.1	21	0	49	26	1	27	160	10.0
05	BUTLER, Lamont	16	16	427	26.7	55	146	.377	19	51	.373	28	37	.757	7	29	36	2.3	38	1	35	27	1	13	157	9.8
03	PARRISH, Micah	16	0	360	22.5	41	98	.418	22	52	.423	24	29	.828	12	44	56	3.5	38	1	10	15	5	10	128	8.0
00	JOHNSON, Keshad	16	16	364	22.8	48	85	.565	6	19	.316	23	32	.719	21	64	85	5.3	27	1	6	15	8	6	125	7.8
13	LEDEE, Jaedon	16	0	268	16.8	37	79	.468	0	2	.000	31	40	.775	30	47	77	4.8	35	1	12	16	5	9	105	6.6
33	AROP, Aguek	16	0	299	18.7	38	59	.644	0	2	.000	9	- 11	.818	22	28	50	3.1	38	0	12	19	9	12	85	5.3
31	MENSAH, Nathan	16	16	329	20.6	25	56	.446	0	1	.000	16	27	.593	37	51	88	5.5	39	2	12	18	28	9	66	4.1
02	SEIKO, Adam	15	0	314	20.9	19	45	.422	12	35	.343	8	13	.615	2	17	19	1.3	20	0	12	- 11	1	4	58	3.9
14	ALGER, Cade	1	0	1	1.0	0	0	.000	0	0	.000	0	0	.000	0	0	0	0.0	1	0	0	0	0	0	0	0.0
25	SAUNDERS, Elijah	3	0	9	3.0	0	2	.000	0	1	.000	0	0	.000	0	0	0	0.0	1	0	0	1	0	0	0	0.0
11	JOHNSON JR, Demarsha	1	0	1	1.0	0	0	.000	0	0	.000	0	0	.000	0	0	0	0.0	0	0	0	1	0	0	0	0.0
04	BARNETT, Jared	1	0	1	1.0	0	0	.000	0	0	.000	0	0	.000	0	0	0	0.0	0	0	0	0	0	0	0	0.0
	TEAM														24	20	44	2.9	0			16			0	
SAN	DIEGO STATE	16				392	913	.429	104	302	.344	222	296	.750	168	389	557	34.8	282	7	179	190	60	104	1,110	69.4
OPP	ONENTS	16				379	874	.434	106	343	.309	212	279	.760	139	383	522	32.6	287	9	182	197	60	97	1,076	67.2
SCO	RE BY PERIODS:		<u>1 s t</u>		<u>2nd</u>		<u> </u>	<u>Total</u>																		

WIN/LOSS STATISTICS

Wins: 26

							TOTAL			3-PTS						REBO	UNDS									
No.	Player	GP	GS	Min	Avg	FG	FGA	Pct	3FG	FGA	Pct	FT	FTA	Pct	Off	Def	Tot	Avg	PF	FO	Α	TO	Blk	Stl	Pts	Avg
20	BRADLEY, Matt	26	26	675	26.0	114	267	.427	43	102	.422	53	67	.791	17	78	95	3.7	37	1	60	35	8	17	324	12.5
12	TRAMMELL, Darrion	25	24	675	27.0	74	201	.368	36	97	.371	54	70	.771	8	52	60	2.4	34	0	92	43	4	35	238	9.5
05	BUTLER, Lamont	26	25	671	25.8	88	208	.423	30	85	.353	33	44	.750	11	58	69	2.7	68	0	90	49	2	43	239	9.2
13	LEDEE, Jaedon	26	1	465	17.9	74	141	.525	0	9	.000	70	92	.761	56	81	137	5.3	52	1	27	24	10	11	218	8.4
03	PARRISH, Micah	26	1	551	21.2	68	163	.417	36	85	.424	33	43	.767	23	68	91	3.5	49	1	19	26	9	24	205	7.9
00	JOHNSON, Keshad	26	26	572	22.0	78	149	.523	8	34	.235	39	61	.639	42	95	137	5.3	35	0	18	25	13	11	203	7.8
02	SEIKO, Adam	24	11	502	20.9	54	115	.470	45	93	.484	16	21	.762	7	27	34	1.4	26	0	20	14	1	7	169	7.0
31	MENSAH, Nathan	26	25	552	21.2	64	120	.533	1	1	1.000	47	70	.671	57	101	158	6.1	43	0	16	25	43	19	176	6.8
21	BYRD, Miles	4	0	40	10.0	7	13	.538	2	7	.286	1	2	.500	0	2	2	0.5	3	0	6	4	0	2	17	4.3
33	AROP, Aguek	25	1	355	14.2	44	74	.595	1	3	.333	9	15	.600	29	39	68	2.7	46	0	18	21	14	16	98	3.9
25	SAUNDERS, Elijah	12	0	82	6.8	5	16	.313	2	10	.200	2	6	.333	5	10	15	1.3	2	0	7	7	1	1	14	1.2
11	JOHNSON JR, Demarsha	7	0	29	4.1	3	5	.600	0	0	.000	2	2	1.000	1	4	5	0.7	1	0	1	4	1	0	8	1.1
14	ALGER, Cade	7	0	15	2.1	2	4	.500	2	4	.500	0	0	.000	0	2	2	0.3	2	0	0	0	0	0	6	0.9
04	BARNETT, Jared	8	0	26	3.3	1	7	.143	1	3	.333	0	0	.000	1	2	3	0.4	2	0	3	4	0	1	3	0.4
42	BROUGHTON, Triston	4	0	6	1.5	0	0	.000	0	0	.000	0	0	.000	0	0	0	0.0	1	0	0	0	0	0	0	0.0
24	BROUGHTON, Tyler	6	0	9	1.5	0	1	.000	0	1	.000	0	0	.000	0	1	1	0.2	0	0	0	2	0	1	0	0.0
	TEAM														31	42	73	2.9	0			22			0	
	DIEGO STATE	26					1,484	.456	207	534	.388	359	493	.728	288	662		36.5			377	305	106	188	1,918	73.8
OPP	ONENTS	26				573	1,420	.404	170	588	.289	276	372	.742	224	560	784	30.2	467	9	290	350	75	162	1,592	61.2
cco	DE DY DEDIANC.		1.4		01		ОТ	т.																		
	RE BY PERIODS:		1st		2nd		<u>OT</u>	_	<u>ital</u>																	
	DIEGO STATE-		964		937		17		918																	
UPPU	NENTS		705		876		11	-1,:	592																	

Losses: 6

							TOTAL			3-PTS						REBO	UNDS									
No.	Player	GP G	S N	lin	Avg	FG	FGA	Pct	3FG	FGA	Pct	FT	FTA	Pct	Off	Def	Tot	Avg	PF	FO	Α	TO	Blk	Stl	Pts	Avg
20	BRADLEY, Matt	6	6 1	75	29.2	31	86	.360	8	32	.250	17	20	.850	4	24	28	4.7	10	0	9	-11	0	5	87	14.5
12	TRAMMELL, Darrion	6	6 1	69	28.2	21	67	.313	4	31	.129	16	23	.696	0	8	8	1.3	- 11	0	14	9	0	8	62	10.3
00	JOHNSON, Keshad	6	6 1	37	22.8	20	28	.714	1	4	.250	7	13	.538	7	22	29	4.8	14	1	2	2	2	4	48	8.0
03	PARRISH, Micah	6	0 1	40	23.3	12	33	.364	6	21	.286	12	15	.800	3	13	16	2.7	13	0	2	7	1	2	42	7.0
33	AROP, Aguek	5	0 1	10	22.0	14	17	.824	0	1	.000	6	8	.750	5	7	12	2.4	9	0	6	3	3	3	34	6.8
05	BUTLER, Lamont	6	6 1	42	23.7	13	43	.302	3	13	.231	10	15	.667	1	- 11	12	2.0	19	1	13	15	0	6	39	6.5
13	LEDEE, Jaedon	6	0 1	09	18.2	11	28	.393	0	0	.000	9	11	.818	7	15	22	3.7	13	0	5	8	1	5	31	5.2
31	MENSAH, Nathan	6	6 1	19	19.8	12	19	.632	0	1	.000	5	6	.833	12	15	27	4.5	22	3	3	10	6	4	29	4.8
02	SEIKO, Adam	6	0 1	16	19.3	8	16	.500	6	14	.429	4	5	.800	1	8	9	1.5	6	0	3	6	0	4	26	4.3
25	SAUNDERS, Elijah	2	0	8	4.0	0	2	.000	0	1	.000	0	0	.000	0	2	2	1.0	1	0	1	0	0	0	0	0.0
	TEAM														11	10	21	3.5	0			5			0	
SAN	DIEGO STATE	6				142	339	.419	28	118	.237	86	116	.741	51	135	186	31.0	118	5	58	76	13	41	398	66.3
<u>OPP</u>	ONENTS	6				157	327	.480	38	112	.339	98	131	.748	49	161	210	35.0	109	4	56	78	17	43	450	75.0
	DE DV DEDIGDE						0 T	_																		

SCORE BY PERIODS:	<u>1 s t</u>	<u>2nd</u>	<u> </u>	<u>Total</u>
SAN DIEGO STATE	191	200	7	-398
OPPONENTS	191	248	11	-450

2022 MAUI JIM MAUI INVITATIONAL TOURNAMENT

Record: 1-2 (Neutral: 1-2)

							TOTAL			3-PTS						REBO	UNDS									
No.	Player	GP	GS	Min	Avg	FG	FGA	Pct	3FG	FGA	Pct	FT	FTA	Pct	Off	Def	Tot	Avg	PF	FO	Α	TO	Blk	Stl	Pts	Avg
20	BRADLEY, Matt	3	3	76	25.3	16	39	.410	5	15	.333	9	- 11	.818	1	10	- 11	3.7	8	1	2	5	0	3	46	15.3
12	TRAMMELL, Darrion	3	3	87	29.0	12	37	.324	2	14	.143	14	17	.824	0	6	6	2.0	5	0	8	4	0	6	40	13.3
05	BUTLER, Lamont	3	3	77	25.7	- 11	29	.379	1	6	.167	5	7	.714	0	4	4	1.3	8	0	4	8	0	3	28	9.3
03	PARRISH, Micah	3	0	76	25.3	10	19	.526	5	14	.357	2	3	.667	0	10	10	3.3	5	0	2	4	0	2	27	9.0
00	JOHNSON, Keshad	3	3	74	24.7	9	16	.563	0	2	.000	6	9	.667	6	-11	17	5.7	8	1	3	2	1	0	24	8.0
33	AROP, Aguek	3	0	63	21.0	8	10	.800	0	1	.000	3	4	.750	3	7	10	3.3	6	0	3	2	1	1	19	6.3
02	SEIKO, Adam	3	0	59	19.7	6	9	.667	2	5	.400	4	4	1.000	0	8	8	2.7	2	0	1	4	0	2	18	6.0
13	LEDEE, Jaedon	3	0	50	16.7	5	17	.294	0	0	.000	7	8	.875	2	7	9	3.0	7	0	2	2	1	3	17	5.7
31	MENSAH, Nathan	3	3	59	19.7	5	8	.625	0	0	.000	3	4	.750	6	10	16	5.3	9	1	1	3	5	3	13	4.3
25	SAUNDERS, Elijah	1	0	4	4.0	0	2	.000	0	1	.000	0	0	.000	0	0	0	0.0	1	0	0	0	0	0	0	0.0
	TEAM														7	3	10	3.3	0			1			0	
SAN	DIEGO STATE	3				82	186	.441	15	58	.259	53	67	.791	25	76	101	33.7	59	3	26	35	8	23	232	77.3
OPP	ONENTS	3				86	184	.467	19	59	.322	51	67	.761	27	88	115	38.3	62	2	33	43	11	19	242	80.7

 SCORE BY PERIODS:
 1st
 2nd
 OT
 Total

 SAN DIEGO STATE
 105
 120
 7
 -232

 OPPONENTS
 89
 142
 11
 -242

2022 JERRY COLANGELO CLASSIC

Record: 0-1 (Neutral: 0-1)

							TOTAL			3-PTS						REBO	UNDS									
No.	Player	GP	GS	Min	Avg	FG	FGA	Pct	3FG	FGA	Pct	FT	FTA	Pct	Off	Def	Tot	Avg	PF	FO	Α	TO	Blk	Stl	Pts	Avg
20	BRADLEY, Matt	1	1	29	29.0	4	13	.308	0	4	.000	5	5	1.000	1	4	5	5.0	2	0	0	3	0	0	13	13.0
00	JOHNSON, Keshad	1	1	21	21.0	5	6	.833	1	2	.500	1	1	1.000	1	3	4	4.0	0	0	0	0	0	1	12	12.0
05	BUTLER, Lamont	1	1	30	30.0	3	7	.429	0	1	.000	5	8	.625	0	3	3	3.0	2	0	2	0	0	1	11	11.0
12	TRAMMELL, Darrion	1	1	27	27.0	3	11	.273	1	4	.250	0	1	.000	0	2	2	2.0	3	0	4	2	0	0	7	7.0
33	AROP, Aguek	1	0	21	21.0	3	5	.600	0	0	.000	0	0	.000	3	0	3	3.0	2	0	4	1	1	1	6	6.0
31	MENSAH, Nathan	1	1	19	19.0	2	4	.500	0	0	.000	0	0	.000	2	2	4	4.0	5	1	0	2	1	0	4	4.0
03	PARRISH, Micah	1	0	19	19.0	1	4	.250	1	2	.500	1	2	.500	0	1	1	1.0	1	0	0	1	0	0	4	4.0
13	LEDEE, Jaedon	1	0	18	18.0	2	4	.500	0	0	.000	0	0	.000	3	5	8	8.0	2	0	1	2	0	0	4	4.0
02	SEIKO, Adam	1	0	16	16.0	0	2	.000	0	2	.000	0	1	.000	0	1	1	1.0	2	0	0	1	0	0	0	0.0
	TEAM														2	2	4	4.0	0			1			0	
SAN	DIEGO STATE	1				23	56	.411	3	15	.200	12	18	.667	12	23	35	35.0	19	1	11	13	2	3	61	61.0
OPP	ONENTS	1				24	49	.490	6	18	.333	14	20	.700	5	27	32	32.0	24	1	8	11	3	9	68	68.0

 SCORE BY PERIODS:
 1st
 2nd
 Total

 SAN DIEGO STATE
 35
 26
 -61

 OPPONENTS
 35
 33
 -68

QUADRANT 1 & 2 GAMES

Record: 9-6 (Home: 3-1, Away: 5-2, Neutral: 1-3)

							TOTAL			3-PTS						REBO	UNDS									
No.	Player	GP	GS	Min	Avg	FG	FGA	Pct	3FG	FGA	Pct	FT	FTA	Pct	Off	Def	Tot	Avg	PF	FO	Α	TO	Blk	Stl	Pts	Avg
20	BRADLEY, Matt	15	15	410	27.3	70	190	.368	24	76	.316	38	49	.776	10	54	64	4.3	31	1	31	25	2	12	202	13.5
12	TRAMMELL, Darrion	15	15	411	27.4	44	136	.324	16	65	.246	42	58	.724	2	29	31	2.1	23	0	54	27	0	21	146	9.7
05	BUTLER, Lamont	15	15	384	25.6	49	123	.398	15	39	.385	24	33	.727	3	26	29	1.9	43	1	44	32	1	17	137	9.1
03	PARRISH, Micah	15	0	331	22.1	41	89	.461	19	48	.396	19	26	.731	14	37	51	3.4	32	1	8	16	3	9	120	8.0
00	JOHNSON, Keshad	15	15	345	23.0	48	81	.593	4	17	.235	17	28	.607	23	53	76	5.1	22	1	8	-11	7	9	117	7.8
13	LEDEE, Jaedon	15	0	257	17.1	38	74	.514	0	4	.000	24	30	.800	18	46	64	4.3	33	1	12	10	3	7	100	6.7
02	SEIKO, Adam	15	0	306	20.4	29	56	.518	23	46	.500	15	19	.789	4	19	23	1.5	17	0	9	14	0	4	96	6.4
33	AROP, Aguek	14	0	257	18.4	36	52	.692	1	2	.500	9	- 11	.818	16	25	41	2.9	29	0	14	13	7	9	82	5.9
31	MENSAH, Nathan	15	15	332	22.1	30	53	.566	0	1	.000	23	32	.719	30	49	79	5.3	37	3	8	17	22	10	83	5.5
25	SAUNDERS, Elijah	4	0	13	3.3	1	4	.250	0	2	.000	0	0	.000	0	3	3	0.8	2	0	1	1	0	0	2	0.5
04	BARNETT, Jared	1	0	1	1.0	0	0	.000	0	0	.000	0	0	.000	0	0	0	0.0	0	0	0	0	0	0	0	0.0
11	JOHNSON JR, Demarsha	1	0	1	1.0	0	0	.000	0	0	.000	0	0	.000	0	1	1	1.0	0	0	0	0	0	0	0	0.0
14	ALGER, Cade	1	0	1	1.0	0	0	.000	0	0	.000	0	0	.000	0	0	0	0.0	0	0	0	0	0	0	0	0.0
24	BROUGHTON, Tyler	1	0	1	1.0	0	0	.000	0	0	.000	0	0	.000	0	0	0	0.0	0	0	0	0	0	0	0	0.0
	TEAM														23	27	50	3.3	0			16			0	
SAN	DIEGO STATE	15				386	858	.450	102	300	.340	211	286	.738	143	369	512	34.1	269	8	189	182	45	98	1085	72.3
OPP	ONENTS	15				369	839	.440	100	327	.306	218	291	.749	132	355	487	32.5	280	8	167	182	49	95	1056	70.4

 SCORE BY PERIODS:
 1st
 2nd
 OT
 Total

 SAN DIEGO STATE
 541
 520
 24
 -1,085

 OPPONENTS
 454
 580
 22
 -1,056

2023 MOUNTAIN WEST TOURNAMENT

Record: 2-0 (Neutral: 2-0)

							TOTAL			3-PTS						REBO	UNDS									
No.	Player	GP	GS	Min	Avg	FG	FGA	Pct	3FG	FGA	Pct	FT	FTA	Pct	Off	Def	Tot	Avg	PF	FO	Α	TO	Blk	Stl	Pts	Avg
00	JOHNSON, Keshad	2	2	50	25.0	10	15	.667	0	1	.000	3	4	.750	2	10	12	6.0	3	0	2	4	2	1	23	11.5
05	BUTLER, Lamont	2	2	57	28.5	7	21	.333	3	8	.375	6	8	.750	2	6	8	4.0	3	0	5	3	0	0	23	11.5
20	BRADLEY, Matt	2	2	48	24.0	7	18	.389	3	5	.600	4	4	1.000	0	7	7	3.5	2	0	3	1	0	0	21	10.5
12	TRAMMELL, Darrion	2	2	48	24.0	4	12	.333	2	6	.333	5	7	.714	1	6	7	3.5	1	0	3	1	1	2	15	7.5
03	PARRISH, Micah	2	0	44	22.0	4	17	.235	2	8	.250	5	6	.833	3	8	-11	5.5	4	0	1	0	2	1	15	7.5
13	LEDEE, Jaedon	2	0	35	17.5	4	8	.500	0	0	.000	4	6	.667	5	3	8	4.0	4	0	4	5	3	1	12	6.0
02	SEIKO, Adam	2	0	47	23.5	3	9	.333	1	7	.143	1	2	.500	0	1	1	0.5	2	0	3	1	1	0	8	4.0
31	MENSAH, Nathan	2	2	37	18.5	2	4	.500	0	0	.000	3	6	.500	5	7	12	6.0	3	0	2	2	3	1	7	3.5
33	AROP, Aguek	2	0	29	14.5	2	5	.400	0	0	.000	0	0	.000	3	2	5	2.5	3	0	1	3	2	2	4	2.0
25	SAUNDERS, Elijah	1	0	2	2.0	0	0	.000	0	0	.000	0	0	.000	0	0	0	0.0	0	0	0	0	0	0	0	0.0
04	BARNETT, Jared	1	0	1	1.0	0	0	.000	0	0	.000	0	0	.000	0	0	0	0.0	0	0	0	0	0	0	0	0.0
14	ALGER, Cade	1	0	1	1.0	0	0	.000	0	0	.000	0	0	.000	0	0	0	0.0	1	0	0	0	0	0	0	0.0
11	JOHNSON JR, Demarsha	1	0	1	1.0	0	0	.000	0	0	.000	0	0	.000	0	0	0	0.0	0	0	0	1	0	0	0	0.0
	TEAM														2	1	3	1.5	0			0			0	
SAN	DIEGO STATE	2				43	109	.394	11	35	.314	31	43	.721	23	51	74	37.0	26	0	24	21	14	8	128	64.0
OPP	ONENTS	2				41	112	.366	10	36	.278	18	24	.750	21	50	71	35.5	33	1	20	23	9	11	110	55.0

 SCORE BY PERIODS:
 1st
 2nd
 Total

 SAN DIEGO STATE
 60
 68
 -128

 OPPONENTS
 45
 65
 -110

TEAM GAME-BY-GAME

Opponent	Site/Date	FG-FGA	Pct	3P-3PA	Pct	FT-FTA	Pct	Off-Def	Tot	PF	AT	TO	ST	BS	1st-2nd	Pts
at (19/20) SDSU	H	28-52	.538	8-18	.444	16-23	.696	5-25	30	16	18	12	12	1	32-48	80
Cal State Fullerton	11/7	20-51	.392	4-22	.182	13-17	.765	8-23	31	20	6	18	6		25-32	57
at (19/20) SDSU	H	26-65	.400	4-14	.286	26-37	.703	14-25	39	19	15	10	16	4	36-46	82
Brigham Young	11/11	28-61	.459	9-26	.346	10-16	.625	10-27	37	26	10	20	5		40-35	75
(17/19) SDSU	A	26-51	.510	8-21	.381	14-18	.778	3-24	27	21	15	11	9	2	41-33	74
at Stanford	11/15	21-52	.404	4-18	.222	16-24	.667	12-20	32	19	10	17		4	30-32	62
(17/19) SDSU	N	31-61	.508	10-21	.476	16-20	.800	7-30	37	16	14	7	3	5	37-51	88
vs. Ohio State	11/21	28-66	.424	7-22	.318	14-15	.933	8-26	34	20	9	8	4	4	26-51	77
(17/19) SDSU	N	24-63	.381	3-19	.158	19-24	.792	11-19	30	20	4	13	11	1	33-37	70
vs. (14/12) Arizona	11/22	34-58	.586	9-20	.450	10-14	.714	9-32	41	22	16	19	6		37-50	87
(17/19) SDSU	N	27-63	.435	2-18	.111	18-23	.783	7-27	34	23	8	15	9	2	35-32-7	74
vs. (9/9) Arkansas	11/23	24-60	.400	3-17	.176	27-38	.711	10-30	40	20	8	16	9	3	26-41-11	78
at (24/24) SDSU	H	27-58	.466	6-21	.286	12-20	.600	10-24	34	15	16	14	9	3	32-40	72
UC Irvine	11/29	25-56	.446	7-17	.412	12-14	.857	7-24	31	19	13	16	7	1	30-39	69
at (24/24) SDSU	H	35-67	.522	19-37	.514	6-11	.545	15-26	41	4	26	12	5	4	59-36	95
Occidental	12/2	24-57	.421	7-21	.333	2-2	1.000	5-21	26	14	15	17	7	2	29-28	57
at (22/22) SDSU	H	22-53	.415	4-22	.182	12-13	.923	11-26	37	13	12	17	9	1	29-31	60
Troy	12/5	19-58	.328	9-28	.321	8-11	.727	13-19	32	16	10	17	7	2	33-22	55
(22/22) SDSU vs. Saint Mary's	N 12/10	23-56 24-49	.411 .490	3-15 6-18	.200 .333	12-18 14-20	.667 .700	12-23 5-27	35 32	19 24	11 8	13 11	3	2	35-26 35-33	61 68
at (rv/rv) SDSU	H	31-61	.508	8-24	.333	18-25	.720	9-30	39	21	21	22	13	3	39-49	88
Kennesaw State	12/12	17-49	.347	8-23	.348	12-20	.600	6-22	28	25	12	21	9	2	25-29	54
at (rv/rv) SDSU	H	22-61	.361	10-24	.417	8-10	.800	13-34	47	13	12	15	9	7	35-27	62
UC San Diego	12/20	18-57	.316	5-28	.179	5-8	.625	6-25	31	14	4	16	12	2	16-30	46
at (rv/rv) SDSU	H	24-49	.490	11-23	.478	12-18	.667	9-21	30	13	10	14	8	5	36-35	71
Air Force	12/28	21-49	.429	8-22	.364	5-5	1.000	6-14	20	16	15	15	7	2	23-32	55
(rv/rv) SDSU	A	23-51	.451	11-21	.524	19-27	.704	14-25	39	16	8	22	8	4	44-32	76
at UNLV	12/31	22-60	.367	10-36	.278	13-15	.867	13-15	28	26	15	15		3	33-34	67
(rv/rv) SDSU at Wyoming	A 1/7	29-58 26-45	.500 .578	12-26 10-22	.462 .455	10-12 13-16	.833 .813	11-18 4-20	29 24	20 12	14 11	10 14	8	2 2	43-37 42-33	80 75
at (23/25) SDSU	H	25-50	.500	8-21	.381	16-20	.800	7-26	33	15	18	12	6	3	44-30	74
(rv/rv) Nevada	1/10	23-58	.397	5-25	.200	14-18	.778	8-21	29	18	9	8	9	1	27-38	65
at (23/25) SDSU	H	25-59	.424	6-24	.250	11-21	.524	8-27	35	20	14	12	6	3	28-39	67
(rv/rv) New Mexico	1/14	27-58	.466	6-18	.333	16-22	.727	7-29	36	15	5	12	8	1	38-38	76
(rv/rv) SDSU	A	29-64	.453	7-19	.368	17-25	.680	14-24	38	17	17	10	10	4	28-37-17	82
at Colorado State	1/18	26-57	.456	11-29	.379	13-15	.867	7-25	32	23	19	14	7	8	34-31-11	76
(rv/rv) SDSU at Air Force	A 1/21	22-57 24-52	.386 .462	4-15 8-26	.267 .308	22-23 4-10	.957 .400	15-30 4-21	45 25	17 19	6 14	8	1	4	39-31 24-36	70 60
at (rv/rv) SDSU	H	28-58	.483	12-22	.545	17-20	.850	13-20	33	10	18	9	6	1	42-43	85
Utah State	1/25	29-61	.475	11-33	.333	6-10	.600	12-18	30	17	16	10	5	3	27-48	75
at (rv/rv) SDSU	H	27-58	.466	5-16	.313	13-22	.591	11-23	34	17	12	3	3	3	33-39	72
San Jose State	1/28	17-49	.347	4-19	.211	13-18	.722	11-25	36	19	9	13	1		14-37	51

TEAM GAME-BY-GAME

Opponent	Site/Date	FG-FGA	Pct	3P-3PA	Pct	FT-FTA	Pct	Off-Def	Tot	PF	AT	TO	ST	BS	1st-2nd	Pts
(No. 22/rv) SDSU	A	21-48	.438	7-23	.304	17-19	.895	5-23	28	22	13	11	3	1	30-36	66
at (rv/) Nevada	1/31	25-50	.500	5-17	.294	20-23	.870	4-22	26	16	12	6	5	4	28-47	75
at (No. 22/rv) SDSU	H	26-51	.510	4-18	.222	16-23	.696	5-31	36	18	13	10	3	4	43-29	72
(rv/) Boise State	2/3	19-52	.365	2-18	.111	12-19	.632	7-21	28	21	8	12	4	2	21-31	52
(No. 25/23) SDSU	A	25-63	.397	5-17	.294	8-13	.615	15-27	42	21	11	13	6	4	44-19	63
at (rv/rv) Utah State	2/8	20-52	.385	5-19	.263	16-22	.727	10-24	34	15	12	10	7	6	28-33	61
at (No. 25/23) SDSU	H	31-60	.517	12-28	.429	8-12	.667	18-24	42	23	23	21	5	5	43-39	82
UNLV	2/11	22-54	.407	6-22	.273	21-26	.808	10-13	23	17	10	10	10	1	23-48	71
(No. 21/20) SDSU	A	16-49	.327	5-11	.455	8-16	.500	9-25	34	12	9	12	10	6	23-22	45
at Fresno State	2/15	17-55	.309	2-25	.080	7-7	1.000	12-26	38	14	8	14	5		25-18	43
at (No. 22/20) SDSU	H	26-54	.481	6-21	.286	19-23	.826	10-19	29	8	13	9	9	3	41-36	77
Colorado State	2/21	24-50	.480	3-14	.214	7-9	.778	8-18	26	18	9	16	5	1	26-32	58
(No. 22/20) SDSU	A	31-70	.443	9-22	.409	2-4	.500	14-27	41	18	17	12	6	5	27-46	73
at New Mexico	2/25	24-54	.444	7-15	.467	16-22	.727	6-24	30	13	13	10	5	1	37-34	71
(No. 18/19) SDSU	A	22-51	.431	7-19	.368	9-11	.818	8-16	24	14	8	12	9	4	30-30	60
at Boise State	2/28	23-52	.442	9-22	.409	11-14	.786	14-21	35	12	7	14	6	2	27-39	66
at (No. 18/19) SDSU	H	23-54	.426	8-17	.471	13-15	.867	13-27	40	13	15	9	6	9	34-33	67
Wyoming	3/4	18-53	.340	8-21	.381	6-9	.667	10-18	28	14	13	10	6	2	22-28	50
[1] (No. 20/20) SDSU	N	21-55	.382	5-19	.263	17-24	.708	14-28	42	13	12	13	5	9	27-37	64
vs. [8] Colorado State	3/9	22-57	.386	5-17	.294	12-14	.857	8-24	32	18	11	10	8	6	25-36	61
[1] (No. 20/20) SDSU vs. [5] San Jose State	N 3/10	22-54 19-55	.407 .345	6-16 5-19	.375 .263	14-19 6-10	.737 .600	9-23 13-26	32 39	13 15	12 9	8 13	3	5 3	33-31 20-29	64 49

INDIVIDUAL GAME-BY-GAME (POINTS/REBOUNDS/ASSISTS)

	0 Keshad	2 Adam	3 Micah	4 Jared	5 Lamont	11 Demarshay	12 Darrion	13 Jaedon	14 Cade	20 Matt	21 Miles	24 Tyler	25 Elijah	31 Nathan	33 Aguek	42 Triston
Opponent	Johnson	Seiko	Parrish	Barnett	Butler			LeDee	Alger	Bradley	Byrd	Broughton	Saunders	Mensah	Arop	Broughton
CAL STATE FULLERTON	4/3/2	6/1/1	5/0/2	0/1/1	11/3/6	0/0/0	18/2/1	11/4/3	3/0/0	8/4/2	2/0/0	0/0/0	0/0/0	10/6/0	2/1/0	0/0/0
BRIGHAM YOUNG	4/2/0	0/2/1	7/2/2	CD	5/2/4	CD	21/3/4	23/6/0	CD	6/4/2	CD	CD	CD	14/10/1	2/4/1	CD
at Stanford	11/2/0	8/3/1	9/2/0	CD	11/0/6	CD	6/3/6	14/4/0	CD	7/5/0	CD	DNT	CD	2/6/0	6/0/2	DNT
#vs. Ohio State	6/5/2	14/5/0	15/5/1	CD	15/2/3	CD	6/2/4	6/5/1	INJ	18/1/1	INJ	DNT	CD	2/5/0	5/4/2	DNT
#vs. Arizona	8/5/0	2/1/0	10/4/0	CD	4/0/1	CD	21/2/2	5/3/1	INJ	5/3/0	INJ	DNT	0/0/0	9/7/0	6/3/0	DNT
#vs. Arkansas	10/7/1	2/2/1	2/1/1	CD	9/2/0	CD	13/2/2	6/1/0	INJ	23/7/1	INJ	DNT	CD	2/4/1	7/3/1	DNT
UC IRVINE	10/4/1	6/0/1	9/5/0	CD	6/4/4	CD	7/1/5	0/3/0	INJ	14/6/2	INJ	INJ	CD	18/6/0	2/3/0	INJ
OCCIDENTAL	6/5/1	20/1/1	14/2/0	3/2/0	9/4/3	8/3/1	INJ	7/5/2	3/2/0	9/4/8	8/1/6	INJ	4/8/3	4/2/1	INJ	INJ
TROY	0/2/0	3/2/0	0/2/0	CD	5/2/3	CD	14/4/4	4/2/0	CD	19/4/2	CD	CD	0/1/0	7/9/2	8/5/1	CD
^vs. Saint Mary's	12/4/0	0/1/0	4/1/0	CD	11/3/2	CD	7/2/4	4/8/1	CD	13/5/0	CD	DNT	CD	4/4/0	6/3/4	DNT
KENNESAW STATE	7/6/2	INJ	19/2/0	0/0/2	9/1/3	0/1/0	14/4/4	14/7/2	0/0/0	4/2/4	7/0/0	0/1/0	6/3/3	6/9/0	2/0/1	INJ
UC SAN DIEGO	9/5/0	6/2/0	5/6/0	CD	5/3/3	CD	18/5/4	2/12/3	CD	5/6/1	0/1/0	CD	2/0/1	6/3/0	4/1/0	CD
*AIR FORCE	9/5/1	9/4/0	6/1/0	CD	6/2/2	CD	6/0/5	6/6/0	CD	27/3/1	INJ	CD	0/1/0	2/7/0	0/1/1	CD
*at UNLV	0/1/0	4/0/0	4/5/1	CD	9/0/0	CD	21/6/5	0/4/0	CD	23/4/1	CD	DNT	0/0/0	3/11/1	12/5/0	DNT
*at Wyoming	7/2/0	6/2/3	5/4/1	CD	23/2/2	CD	4/0/3	8/9/0	DNT	18/2/3	CD	DNT	Œ	7/3/2	2/1/0	DNT
*NEVADA	11/3/2	5/1/1	3/4/1	INJ	15/2/4	DND	6/1/4	9/6/1	CD	17/10/2	CD	INJ	Œ	8/5/2	0/0/1	CD
*NEW MEXICO	10/7/1	13/3/1	9/4/0	INJ	9/1/4	CD	4/1/0	0/3/2	CD	14/4/5	CD	CD	0/2/1	8/5/0	INJ	CD CD
*at Colorado State	5/7/0	3/0/0	15/5/0	CD	19/2/2	CD	11/3/6	4/6/2	CD	14/4/7	CD	DNT	Œ	6/6/0	5/3/0	DNT
*at Air Force	13/10/0	DNT	7/2/2	CD	11/3/0	CD	12/2/2	6/7/1	CD	13/7/1	INJ	DNT	Œ	4/6/0	4/8/0	DNT
*UTAH STATE	11/10/0	21/3/1	9/2/1	CD	8/2/4	CD	7/3/4	9/3/2	CD	4/1/3	CD	CD	Œ	10/4/0	2/2/2	CD
*SAN JOSE STATE	16/8/0	3/0/0	2/4/1	0/0/0	8/3/5	CD	7/3/2	9/4/0	0/0/0	14/0/2	CD	0/0/0	0/0/0	8/8/0	5/1/2	0/0/0
*at Nevada	4/4/0	6/1/1	6/3/0	CD	3/2/5	CD	10/1/4	8/5/1	CD	16/3/2	CD	DNT	Œ	4/4/0	9/2/0	DNT
*BOISE STATE	10/5/0	9/0/1	4/5/0	0/0/0	7/3/5	0/1/0	4/2/7	9/4/0	0/0/0	3/0/0	CD	0/0/0	2/1/0	17/6/0	7/4/0	CD CD
*at Utah State	6/4/1	0/0/1	12/6/0	CD	4/2/5	CD	5/1/1	14/10/1	CD	18/6/1	CD	DNT	Œ	0/3/1	4/5/0	DNT
*UNLV	14/4/2	18/2/1	9/4/1	CD	7/7/7	CD	0/1/6	6/3/1	CD	17/4/2	CD	CD	0/0/0	11/11/0	0/1/3	CD
*at Fresno State	7/10/0	0/0/1	6/3/0	CD	2/2/1	CD	4/1/2	6/5/0	CD	10/3/3	CD	DNT	0/0/0	8/8/2	2/2/0	DNT
*COLORADO STATE	1/6/1	0/2/0	12/2/1	0/0/0	11/3/5	0/0/0	11/2/5	14/6/0	CD	13/2/1	CD	0/0/0	0/1/0	6/3/0	4/2/0	0/0/0
*at New Mexico	9/10/0	2/2/1	7/1/2	CD	10/4/2	CD	18/2/3	4/0/0	CD	11/5/7	CD	DNT	CD	6/6/1	6/6/1	DNT
*at Boise State	4/2/0	3/1/0	11/3/1	CD	3/4/1	CD	7/0/2	8/2/0	CD	16/6/1	CD	DNT	CD	2/3/1	6/1/1	DNT
*WYOMING	4/6/0	14/1/2	6/6/2	0/0/0	0/3/6	0/0/0	3/2/2	21/8/1	0/0/0	11/1/1	CD	0/0/0	CD	4/3/1	4/5/0	0/0/0
+vs. [8] Colorado State (MWC-QF)	8/8/1	7/1/1	6/4/1	CD	16/5/1	CD	0/5/2	10/8/3	CD	13/2/2	CD	CD	CD	4/4/0	0/2/1	CD
+vs. [5] San Jose State (MWC-SF)	15/4/1	1/0/2	9/7/0	0/0/0	7/3/4	0/0/0	15/1/2	2/0/1	0/0/0	8/5/1	CD	CD	0/0/0	3/8/2	4/3/0	CD
+vs. [3] Utah State (MWC-CH)																

Red indicates players started. CD — Did Not Play-Coach's Decision. DND - Did Not Dress. DNT - Did Not Travel. INJ — Did Not Play-Injured. SUSP - Suspension. Caps denotes home game. # - Lahaina Civic Center (Lahaina, Maui). ^ - Footprint Center, (Phoenix, Ariz.).
* - Mountain West Game. + - Mountain West Men's Basketball Championship (Thomas & Mack Center; Las Vegas, Nevada).

STARTING LINEUPS

F	F	G	G	G	W-L	Record As SDSU Starter
Johnson	Mensah	Bradley	Butler	Trammell	23-6	Aquek Arop
Johnson	Mensah	Bradley	Butler	Parrish	1-0	Matt Bradley
Johnson	LeDee	Bradley	Butler	Trammell	1-0	Lamont Butler
Johnson	Mensah	Arop	Bradley	Seiko	1-0	Keshad Johnson Jaedon LeDee

Season	Career*
1-0	6-2
26-6	49-15
25-6	45-13
26-6	49-15
1-0	1-0
25-6	96-27
1-0	1-0
1-0	10-5
24-6	24-6
	1-0 26-6 25-6 26-6 1-0 25-6 1-0

^{* -} Aztec career

INDIVIDUAL SUPERLATIVES

Category	San Diego State	Opponent
Points Scored	27, Matt Bradley vs. Air Force* (12-28-22)	29, Jaelen House, New Mexico* (1-14-23)
Field Goals	9 - two times, last: Matt Bradley vs. Air Force* (12-28-22)	10, Jaelen House, New Mexico* (1-14-23)
Field Goals Attempted	20, Matt Bradley vs. Arkansas (11-23-22)	21, Jaelen House, New Mexico* (1-14-23)
Highest FG Percentage (min. 5 made)	1.000, two times, last: 5-5, Keshad Johnson vs. Boise State* (2-3-23)	.857 (6-7), Dan Akin, Utah State* (1-25-23)
Highest FG Percentage (min. 10 made)		.476 (10-21), Jaelen House, New Mexico* (1-14-23)
3-Point Field Goals Made	7, Adam Seiko vs. Utah State* (1-25-23)	5 - three times, last: Max Rice, Boise State* (2-28-23)
3-Point Field Goals Attempted	11, Lamont Butler at Wyoming* (1-7-23)	10 - three times, last: Elijah Harkless, UNLV*, (12-31-22)
3-Point Field Goal Percentage (min. 4 made)	.857 (6-7), two times, last: Matt Bradley vs. Air Force* (12-28-22)	1.000 (5-5), Courtney Ramey, Arizona (11-22-22)
3-Point Field Goal Percentage (min. 5 made)	.857 (6-7), two times, last: Matt Bradley vs. Air Force* (12-28-22)	1.000 (5-5), Courtney Ramey, Arizona (11-22-22)
Free Throws	10, Jaedon LeDee vs. Kennesaw State (12-12-22)	11, Elijah Harkless, UNLV* (2-11-23)
Free Throws Attempted	12, Nathan Mensah vs. Boise State* (2-3-23)	13, Elijah Harkless, UNLV* (2-11-23)
Free Throw Percentage (min. 7 made)	1.000 (7-7), Micah Parrish at Air Force* (1-21-23)	1.000 (7-7), Will Baker, Nevada* (1-31-23)
Free Throw Percentage (min. 10 made)	.909 (10-11), Jaedon LeDee vs. Kennesaw State (12-12-22)	
Offensive Rebounds	7, Keshad Johnson vs. UNLV* (2-11-23)	5, Ibrahima Diallo, San Jose State* (3-10-23)
Defensive Rebounds	9, Keshad Johnson at Fresno State* (2-15-23)	12, Morris Udeze, New Mexico* (1-14-23)
Total Rebounds	12, Jaedon LeDee, vs. UC San Diego (12-20-22)	15, Morris Udeze, New Mexico* (1-14-23)
Assists	8, Matt Bradley vs. Occidental (12-2-22)	11, Isaiah Stevens, Colorado State* (1-18-23)
Blocked Shots	4, two times, last: Nathan Mensah at Fresno State* (2-15-23)	4, James Moors, Colorado State* (1-18-23)
Steals	6, Lamont Butler vs. Brigham Young (11-11-22)	5 - two times, last: Bryce Pope & Jace Roquemore, UC San Diego (12-20-22)
Minutes Played	36:12, Lamont Butler at Utah State* (2-8-23)	44:12, Isaiah Stevens, Colorado State* (1-18-23)

^{* -} Mountain West game

TEAM SUPERLATIVES

SDSU High	SDSU Low	Category	Opponent High	Opponent Low
95, vs. Occidental (12-2-22)	45, at Fresno State* (2-15-23)	Points Scored	87, Arizona (11-22-22)	43, Fresno State* (2-15-23)
35, vs. Occidental (12-2-22)	16, at Fresno State* (2-15-23)	Field Goals	34, Arizona (11-22-22)	17, two times, last: Fresno State* (2-15-23)
70, at New Mexico* (2-25-23)	48, at Nevada* (1-31-23)	Field Goals Attempted	66, Ohio State (11-21-22)	45, Wyoming* (1-7-23)
.538, vs. Cal State Fullerton (11-7-22)	.327, at Fresno State* (2-15-23)	FG Percentage	.586, Arizona (11-22-22)	.309, Fresno State* (2-15-23)
19, vs. Occidental (12-2-22)	2, vs. Arkansas (11-23-22)	3-Point Field Goals Made	11 - two times, last: Utah State* (1-25-23)	2, Fresno State* (2-15-23)
37, vs. Occidental (12-2-22)	14, vs. Brigham Young (11-11-22)	3-Point Field Goals Attempted	36, UNLV* (12-31-22)	15, New Mexico* (2-25-23)
.545, vs. Utah State* (1-25-23)	.111, vs. Arkansas (11-23-22)	3-Point Field Goal Percentage	.455, Wyoming* (1-7-23)	.080, Fresno State* (2-15-23)
26, vs. Brigham Young (11-11-22)	2, at New Mexico* (2-25-23)	Free Throws Made	27, Arkansas (11-23-22)	2, Occidental (12-2-22)
37, vs. Brigham Young (11-11-22)	4, at New Mexico* (2-25-23)	Free Throws Attempted	38, Arkansas (11-23-22)	2, Occidental (12-2-22)
.957, at Air Force* (1-21-23)	.500 - two times, last at New Mexico* (2-25-2	23) Free Throw Percentage	1.000 - three times, last: Fresno State* (2-15-23)	.600 - two times, last: Utah State* (1-25-23)
18, vs. UNLV* (2-11-23)	3, at Stanford (11-15-22)	Offensive Rebounds	14, Boise State* (2-28-23)	4 - two times, last: Air Force* (1-21-23)
34, vs. UC San Diego (12-20-22)	18, at Wyoming* (1-7-23)	Defensive Rebounds	32, Arizona (11-22-22)	13, vs. UNLV* (2-11-23)
47, vs. UC San Diego (12-20-22)	27, at Stanford (11-15-22)	Total Rebounds	41, Arizona (11-22-22)	20 - two times, last: Wyoming* (1-7-23)
23 - two times, last: vs. UNLV* (2-11-23)	4, vs. Occidental (12-2-22)	Fouls	26 - two times, last: UNLV* (12-31-22)	12 - two times, last: Boise State* (2-28-23)
2, vs. Arkansas (11-23-22)	0 - 20 times, last: vs. San Jose State* (3-	10-23) Fouled Out	2, UNLV* (12-31-22)	0 - 17 times, last: vs. Colorado State* (3-9-23)
26, vs. Occidental (12-2-22)	4, vs. Arizona (11-22-22)	Assists	19, Colorado State* (1-18-23)	4, UC San Diego (12-20-22)
22, at UNLV* (12-31-22)	3, vs. San Jose State* (1-28-23)	Turnovers	21, Kennesaw State (12-12-22)	6 - two times, last: Nevada* (1-31-23)
9, 2 times, last: vs. Colorado State* (3-9-23)	1 - five times, last: at Nevada* (1-31-23)	Blocked Shots	8, Colorado State* (1-18-23)	1 - five times, last: New Mexico* (2-25-23)
16, vs. Brigham Young (11-11-22)	1 at Air Force* (1-21-23)	Steals	12, UC San Diego (12-20-22)	1, vs. San Jose State* (1-28-23)
			· · · · · · · · · · · · · · · · · · ·	
59 (1st), vs. Occidental (12-2-22)	22 (2nd), at Fresno State* (2-15-23)	Points/Half	51 (2nd), Ohio State (11-21-22)	14 (1st), San Jose State* (1-28-23)
.654 (2nd), vs. Cal State Fullerton (11-7-22)	.286 (2nd), at UNLV* (12-31-22)	FG Percentage/Half	.677 (2nd), Arizona (11-22-22)	.207 (2nd), Troy (12-5-22)
5 vs. Colorado State* (2-21-23)	1 - three times, last: at Fresno State* (2-15-		5 - two times, last: Colorado State (1-19-23)	1 - four times, last: Boise State* (2-3-23)
+20, at Air Force* (1-21-23)	-11, vs. Arizona (11-22-22)	Rebound Margin	-11, vs. Arizona (11-22-22)	-20, at Air Force* (1-21-23)
+30, vs. Occidental (12-2-22)	-10 - two times, last: at New Mexico* (2-25-		+10 - two times, last: New Mexico* (2-25-23)	-30, Occidental (12-2-22)
	12 22		(= == == ;	, ,

^{* -} Mountain West game

BIGGEST LEADS/TIME IN LEAD/SPECIALTY STATISTICS

				SDSU Big	Opp Big			SDSU in	Opp in		Pa	int	Off	TOs	2nd	Ch.	Be	nch
Date	Opponent	SDSU	J Result	Lead	Lead	Ties	LC	Lead	Lead	Tied	SD	Орр	SD	Орр	SD	Орр	SD	Орр
Nov. 7	CAL STATE FULLERTON	W	80-57	28	0	0	0	! 39:47	0:00	0:13	32	24	22	12	7	9	29	17
Nov. 11	BRIGHAM YOUNG	W	82-75	9	10	5	8	5:46	30:54	3:20	36	34	17	9	19	14	32	13
Nov. 15	at Stanford	W	74-62	17	0	0	0	! 39:35	0:00	0:25	26	34	21	7	0	11	37	32
Nov. 21	#vs. Ohio State	W	88-77	16	5	0	1	32:37	5:07	2:16	28	26	9	8	9	9	41	27
Nov. 22	#vs. Arizona	L	70-87	2	21	1	2	0:15	38:59	0:46	28	36	23	14	13	10	23	12
Nov. 23	#vs. Arkansas	ot-L	74-78	13	4	5	10	33:47	8:52	2:21	34	32	16	16	4	11	17	33
Nov. 29	UC IRVINE	W	72-69	9	4	3	8	29:08	8:27	2:25	32	30	9	16	5	8	17	16
Dec. 2	OCCIDENTAL	W	95-57	43	2	1	3	! 36:05	2:22	1:33	30	24	15	10	19	2	53	21
Dec. 5	TROY	W	60-55	8	8	6	4	15:50	18:47	5:23	30	16	14	7	15	5	15	34
Dec. 10	^vs. Saint Mary's	L	61-68	4	9	11	9	7:37	25:04	7:19	36	28	11	14	13	2	14	7
Dec. 12	KENNESAW STATE	W	88-54	40	3	2	6	! 35:03	4:14	0:43	40	16	19	17	14	2	48	22
Dec. 20	UC SAN DIEGO	W	62-46	26	0	0	0	! 38:18	0:00	1:42	18	16	17	10	8	10	23	8
Dec. 28	*AIR FORCE	W	71-55	19	0	1	0	! 38:57	0:00	1:03	20	22	26	8	17	7	21	26
Dec. 31	*at UNLV	W	76-67	14	7	2	5	! 31:10	7:03	1:47	18	20	16	18	12	17	20	8
Jan. 7	*at Wyoming	W	80-75	8	3	17	9	27:35	7:20	5:05	28	28	20	16	6	8	21	17
Jan. 10	*NEVADA	W	74-65	22	0	0	0	! 39:35	0:00	0:25	26	24	14	14	13	17	17	24
Jan. 14	*NEW MEXICO	L	67-76	2	13	5	3	1:26	35:17	3:17	28	34	8	14	8	2	22	5
Jan. 18	*at Colorado State	ot-W	82-76	7	9	6	7	13:27	29:03	2:30	28	28	20	10	6	9	27	15
Jan. 21	*at Air Force	W	70-60	18	5	1	2	! 29:06	9:44	1:10	32	30	10	4	18	0	17	14
Jan. 25	*UTAH STATE	W	85-75	20	1	0	2	! 38:48	1:00	0:12	28	34	14	17	17	12	45	17
Jan. 28	*SAN JOSE STATE	W	72-51	27	2	2	2	! 36:50	1:25	1:45	32	24	16	2	14	8	19	19
Jan. 31	*at Nevada	L	66-75	7	9	12	16	10:04	23:31	6:25	20	26	8	13	6	7	29	1
Feb. 3	*BOISE STATE	W	72-52	25	4	2	2	! 34:32	2:15	3:13	32	32	15	11	11	2	31	16
Feb. 8	*at Utah State	W	63-61	16	5	0	1	! 32:17	6:29	1:14	30	26	13	17	12	11	30	9
Feb. 11	*UNLV	W	82-71	23	0	0	0	! 39:42	0:00	0:18	30	30	10	21	22	11	33	23
Feb. 15	*at Fresno State	W	45-43	7	5	5	12	28:13	7:24	4:23	22	24	8	11	5	8	14	10
Feb. 21	*COLORADO STATE	W	77-58	25	2	1	3	! 37:16	1:11	1:33	30	34	15	11	9	8	35	19
Feb. 25	*at New Mexico	W	73-71	6	13	3	16	13:48	22:59	3:13	22	26	12	9	11	5	19	15
Feb. 28	*at Boise State	L	60-66	9	6	4	6	33:12	4:23	2:25	18	28	14	16	5	17	28	5
March 4	*WYOMING	W	67-50	23	0	0	0	! 39:13	0:00	0:47	26	18	7	8	17	11	30	6
March 9	[8] +vs. Colorado State (MWC-QF)	W	64-61	5	8	9	11	15:58	18:30	5:32	30	30	1	14	17	10	23	5
March 10	[5] +vs. San Jose State (MWC-SF)	W	64-49	20	1	1	4	! 37:23	2:20	0:17	26	28	8	3	9	11	16	22

Caps denotes home game. ! - Game in which San Diego State never trailed in the second half. Red - Game in which San Diego State never trailed. D - Game what was played during the day (tip prior to 5 p.m. local time). # - Maui Jim Maui Invitational (Lahaina Civic Center; Lahaina, Maui). ^ - Jerry Colangelo Classic (Footprint Center; Phoenix, Ariz.). * — Mountain West Game. + - Mountain West Men's Basketball Championship (Thomas & Mack Center; Las Vegas, Nevada).

LARGEST LEADS/DEFICITS

LEADS AND DEFICITS	SEASON	MOUNTAIN WEST GAME
SDSU Biggest Halftime Lead	30, vs. Occidental (12-2-22)	22, vs. Boise State* (2-3-23)
SDSU Biggest Halftime Lead Lost	9, vs. Arkansas (11-23-22)	3, at Boise State* (2-28-23)
SDSU Biggest Halftime Lead Lost in a Loss	9, vs. Arkansas (11-23-22)	3, at Boise State* (2-28-23)
SDSU Biggest Halftime Deficit	10 - two times, last: at New Mexico* (2-25-23)	10 - two times, last: at New Mexico* (2-25-23)
SDSU Biggest Halftime Deficit Overcome	10 - two times, last: at New Mexico* (2-25-23)	10 - two times, last: at New Mexico* (2-25-23)
SDSU Biggest Halftime Deficit Overcome for Victory	10, at New Mexico* (2-25-23)	10, at New Mexico* (2-25-23)
SDSU Biggest Lead	43, vs. Occidental (12-2-22)	27, vs. San Jose State* (1-28-23)
SDSU Biggest Lead Lost	13, vs. Arkansas (11-23-22)	9, at Boise State* (2-28-23)
SDSU Biggest Lead Lost in a Loss	13, vs. Arkansas (11-23-22)	9, at Boise State* (2-28-23)
SDSU Biggest Deficit	21 vs. Arizona (11-22-22)	13 - two times, last: at New Mexico* (2-25-23)
SDSU Biggest Deficit Overcome	16 vs. Arizona (11-22-22)	11, vs. New Mexico* (1-14-23)
SDSU Biggest Deficit Overcome in a Victory	13, at New Mexico* (2-25-23)	13 - two times, last: at New Mexico* (2-25-23)

MISCELLANEOUS STATISTICS

	SDSU Team L	eader		Games With					Double-Doubles-	
SEASON	Points	Rebounds	Assists	10+ Pts	20+Pts	30+Pts	10+Rebs	10+Ast	Point/Reb.	Point/Ast.
Cade Alger										
Aguek Arop			1							
Jared Barnett										
Matt Bradley	13	4	7	21	3		1		1	
Triston Broughton										
Tyler Broughton										
Lamont Butler	3		12	11	1					
Miles Byrd										
Demarshay Johnson Jr.										
Keshad Johnson	3	11		12			3		2	
Cam Lawin										
Jaedon LeDee	4	9	1	8	2		2		1	
Nathan Mensah	2	14	1	6			3		2	
Micah Parrish	1	1	1	8						
Elijah Saunders		1								
Adam Seiko	3	1	1	6	2					
Darrion Trammell	5		19	14	3	·		·		

440000	SDSU Team	Leader		Games With					Double-Doubles-	
CAREER	Points	Rebounds	Assists	10+ Pts	20+Pts	30+Pts	10+Rebs	10+Ast	Point/Reb.	Point/Ast.
Cade Alger										
Aguek Arop		4	4	4						
Jared Barnett										
Matt Bradley	32	19	20	118	38	1	5		5	
Triston Broughton										
Tyler Broughton										
Lamont Butler	5		16	23	1					_
Miles Byrd										
Demarshay Johnson Jr.										
Keshad Johnson	4	21	3	24			7		4	
Cam Lawin										
Jaedon LeDee	4	9	1	16	3		2		1	
Nathan Mensah	8	50	2	33			18		8	_
Micah Parrish	1	1	1	41	3		5		4	
Elijah Saunders		1								
Adam Seiko	4	2	2	15	2					
Darrion Trammell	5		19	63	24	5		1		1

Keshad Johnson at Fresno State* (2-15-23)..

SEASON BESTS

DUNKS	Season	Gm. High
Keshad Johnson	31	3
Nathan Mensah	22	3 2
Jaedon LeDee	14	
Aguek Arop	9	3
Lamont Butler	3	1
Micah Parrish	3	2
Elijah Saunders	3	2
Demarshay Johnson Jr	2	2
Miles Byrd	2	1
Matt Bradley	2	17
TOTAL	91	7
TOP SCORING PERFORMANCES Matt Bradley vs. Air Force* (12-28-22). Adam Seiko vs. Utah State* (1-25-23). Lamont Butler at Wyoming* (1-7-23). Matt Bradley vs. Arkansas (11-23-22). Jaedon LeDee vs. Brigham Young (11-11-22). Jaedon LeDee vs. Wyoming* (3-4-23). Darrion Trammell at UNIV* (12-31-22). Darrion Trammell vs. Arizona (11-22-22). Darrion Trammell vs. Brigham Young (11-11-22). Adam Seiko vs. Occidental (12-12-22). Lamont Butler at Colorado State* (1-18-23). Micah Parrish vs. Kennesaw State* (12-12-22). Matt Bradley vs. Troy (12-5-22).		23 23 23 23 23 21 21 21 21 21 20
TOP REBOUNDING PERFORMANCES Jaedon LeDee vs. UC San Diego (12-20-22) Nathan Mensah vs. UNILV* (2-11-23) Nathan Mensah at UNILV* (12-31-22). Keshad Johndon at New Mexico* (2-25-23)		11

Jaedon LeDee at Utah State* (2-8-23) 1	0
Keshad Johnson vs. Utah State* (1-25-23)	0
Keshad Johnson at Air Force* (1-21-23)	0
Matt Bradley vs. Nevada* (1-10-23)	
Nathan Mensah vs. Brigham Young (11-11-22)1	0
	•
TOP ASSISTS PERFORMANCES	
TOP ASSISTS PERFORMANCES Matt Bradley vs. Occidental (12-2-22)	8
Matt Bradley at New Mexico* (2-25-23)	7
Lamont Butler vs. UNLV* (2-11-23)	7
Darrion Trammell vs. Boise State* (2-3-23)	7
Matt Bradley at Colorado State* (1-18-23)	7
Lamont Butler vs. Wyoming* (3-4-23)	6
Darrion Trammell vs. UNLV* (2-11-23)	6
Darrion Trammell at Colorado State* (1-18-23)	6
Miles Byrd vs. Occidental (12-2-22)	6
Lamont Butler vs. Stanford (11-15-22)	6
Darrion Trammell at Stanford (11-15-22)	
Lamont Butler vs. Cal State Fullerton (11-7-22)	
	•
TOP 3-POINT FG PERFORMANCES Adam Seiko vs. Utah State* (1-25-23)	
Adam Seiko vs. Utah State* (1-25-23)	7
Adam Seiko vs. UNLV* (2-11-23)	6
Matt Bradley vs. Air Force* (12-28-22)	6
Adam Seiko vs. Occidental (12-2-22)	6
Lamont Butler at Wyoming* (1-7-23)	5
Matt Bradley at UNLV* (12-31-22)	
Adam Seiko vs. Wyoming* (3-4-23)	4
Darrion Trammell at New Mexico* (2-25-23)	4
Darrion Trammell at UNLV* (12-31-22)	4
Darrion Trammell vs. UC San Diego (12-20-22)	4
Matt Bradlev vs. Ohio State (11-21-22)	4
Matt Bradley vs. Ohio State (11-Ž1-22)	4
, ,	

TOP STEALS PERFORMANCES	
Lamont Butler vs. Brigham Young (11-11-22)	6
Lamont Butler vs. Kennesaw State (12-12-22)	4
Darrion Irammell at Stantord (11-15-22)	4
Nathan Mensah vs. Brigham Young (11-11-22)	4
Lamont Butler vs. Cal State Fullerton (11-7-22)	4
Lamont Butler vs. Colorado State* (2-21-23)	3
Matt Bradley at Fresno State* (2-15-23)	3
Darrion Trammel at Fresno State* (2-15-23)	3
Matt Bradley at Utah State* (2-8-23)	3
Micah Parrish at Colorado State* (1-18-23)	3
Darrion Trammell at Colorado State* (1-18-23)	3
Keshad Johnson vs. Nevada* (1-10-23)	3
Darrion Trammell at UNLV* (12-31-22)	3
Darrion Trammell vs. UC San Diego (12-20-22)	3
Lamont Butler vs. UC Irvine (11-29-22)	3
Matt Bradley vs. Arkansas (11-23-22)	3
Inedon LeDee vs. Arizona (11-22-22)	3
Darrion Trammell vs. Arizona (11-22-22)	3
Darrion Trammell vs. Arizona (11-22-22)	3
Micah Parrish vs. Brigham Young (11-11-22)	3
Darrion Trammell vs. Cal State Fullerton (11-7-22)	3
GAMES MISSED	
Miles Byrd	6
Cade Alger	5
Tyler Broughton	3
Jared Barnett	3
Triston Broughton	3
Aguek Arop	2
Adam Seiko	2
Domarchau Johnson Ir	1

Demarshay Johnson Jr.
Darrion Trammell* - conference tournament game. red - career high

SEASON/CAREER HIGHS

#0 • KESHAD JOHNSON

	Season	Career
Points	16 vs. San Jose State*, 1-28-23	16 vs. San Jose State*, 1-28-23
Rebounds	10 - 4x; last: at New Mexico*, 2-25-23	13 vs. San Jose State*, 2-8-21
Assists	2 - 5x; last: vs. UNLV*, 2-11-23	4 vs. UC San Diego, 12-22-21
Steals	3 vs. Nevada*, 1-10-23	3 - 3x; last: vs. Nevada*, 1-10-23
Blocked Shots	2 - 2x; last vs. San Jose State, 3-10-23	3 - 2x; last: at Nevada*, 3-5-22
Minutes	35:16 vs. Arkansas, 11-23-22	42:06 vs. Fresno State*, 3-3-22
10+ Scoring Games	12 times (9-3)	24 times (21-3)
10+ Rebounding Games	3 times (3-0)	7 times (7-0)
Double-Doubles	2 times (2-0)	4 times (4-0)

#2 • ADAM SEIKO

	Season	Career
Points	25 vs. Utah State* (1-26-23)	25 vs. Utah State* (1-26-23)
Rebounds	5 vs. Ohio State, 11-21-22	7 at UNLV*, 1-1-22
Assists	3 at Wyoming* (1-7-23)	5 - 2x; last: vs. San Jose State*, 2-8-21
Steals	2 - 2x; last vs. Wyoming* (3-4-23)	3 vs. Jackson State, 11-27-18
Blocked Shots		1 at New Mexico*, 2-5-19
Minutes	28:52 at Wyoming* (1-7-23)	38:06 at UNLV*, 1-1-22
20+ Scoring Games	2 times (2-0)	2 times (2-0)
10+ Scoring Games	6 times (5-1)	15 times (13-2)

#3 • MICAH PARRISH

	Season	Career
Points	19 vs. Kennesaw State, 12-12-22	20 - 3x; last Wright State#, 3-3-22
Rebounds	7 vs. San Jose State, 3-10-23	12 - 3x; last: at West Virginia#, 11-9-21
Assists	2 - 5x; last: vs. Wyoming*, 3-4-23	4 - 5x; last: at Robert Morris#, 2-11-22
Steals	3 - 2x; last: at Colorado State*, 1-18-23	4 - 7x; last: vs. IUPUI#, 3-1-22
Blocked Shots	2 - 3x; last: vs. Colorado State, 3-9-23	2 - 7x; last: vs. Colorado State, 3-9-23
Minutes	29:45 at Colorado State*, 1-18-23	48:09 at Milwaukee#, 2-20-21
20+ Scoring Games		3 times (1-2)
10+ Scoring Games	8 times (6-2)	41 times (23-18)
10+ Rebounding Games		5 times (0-5)
Double-Doubles		4 times (0-4)

#4 • JARED BARNETT

Season	Career
3 vs. Occidental, 12-2-22	3 vs. Occidental, 12-2-22
2 vs. Occidental, 12-2-22	2 vs. Occidental, 12-2-22
2 vs. Kennesaw State, 12-12-22	vs. Kennesaw State, 12-12-22
1 vs. Occidental, 12-2-22	1 - 6x; last: vs. Occidental, 12-2-22
11:13 vs. Occidental, 12-2-22	11:13 vs. Occidental, 12-2-22
	3 vs. Occidental, 12-2-22 2 vs. Occidental, 12-2-22 2 vs. Kennesaw State, 12-12-22 1 vs. Occidental, 12-2-22

#5 • LAMONT BUTLER

	Season	Career
Points	23 at Wyoming* (1-7-23)	23 at Wyoming* (1-7-23)
Rebounds	7 vs. UNLV* (2-11-23)	7 vs. UNLV* (2-11-23)
Assists	7 vs. UNLV* (2-11-23)	7 vs. UNLV* (2-11-23)
Steals	6 vs. Brigham Young, 11-11-22	6 vs. Brigham Young, 11-11-22
Blocked Shots	1 - 2x; last: vs. UC Irvine, 11-29-22	1 - 7x; last: vs. UC Irvine, 11-29-22
Minutes	36:12 at Utah State* (2-8-23)	36:12 at Utah State* (2-8-23)
20+ Scoring Games	1 time (1-0)	1 time (1-0)
10+ Scoring Games	12 times (11-1)	24 times (20-4)

#11 • DEMARSHAY JOHNSON JR.

	Season	Career
Points	8 vs. Occidental, 12-2-22	8 vs. Occidental, 12-2-22
Rebounds	3 vs. Occidental, 12-2-22	3 vs. Occidental, 12-2-22
Assists	1 vs. Occidental, 12-2-22	1 vs. Occidental, 12-2-22
Steals		
Blocked Shots	1 vs. Occidental, 12-2-22	1 vs. Occidental, 12-2-22
Minutes	13:54 vs. Occidental, 12-2-22	13:54 vs. Occidental, 12-2-22
10+ Scoring Games		· ·

#12 • DARRION TRAMMELL

	Season	Career
Points	21 - 3x; last: at UNLV*, 12-31-22	39 vs. Abilene Christian+, 3-11-22
Rebounds	6 at UNLV*, 12-31-22	8 vs. Utah Valley+, 1-12-22
Assists	7 vs. Boise State*, 2-3-23	13 vs. Portland+, 12-30-20
Steals	4 at Stanford, 11-15-22	6 - 3x; last: at Stanford, 11-15-22
Blocked Shots	2 vs. UNLV* (2-11-23)	2 - 2x; last vs. UNLV* (2-11-23)
Minutes	35:46 vs. Troy (12-5-22)	41 at Cal Baptist+, 1-17-22
20+ Scoring Games	3 times (2-1)	25 times (14-11)
10+ Scoring Games	14 times (11-3)	63 times (43-20)
10+ Assist Games		1 time (1-0)
Double-Doubles		1 time (1-0)

#13 • JAEDON LeDEE

	Season	Career
Points	23 vs. Brigham Young, 11-11-22	23 vs. Brigham Young, 11-11-22
Rebounds	12 vs. UC San Diego, 12-20-22	12 vs. UC San Diego, 12-20-22
Assists	3 - 4x; last: vs. Colorado State, 3-9-23	3 - 4x; last: vs. Colorado State, 3-9-23
Steals	3 vs. Arizona, 11-22-22	3 - 2x; last: vs. Arizona, 11-22-22
Blocked Shots	3 vs. Colorado State, 3-9-23	4 vs. Purdue Fort Wayne@, 11-11-18
Minutes	28:35 vs. Brigham Young, 11-11-22	24 vs. UC Irvine&, 11-21-19
20+ Scoring Games	1 time (1-0)	2 times (1-1)
10+ Scoring Games	8 times (8-0)	16 times (12-4)
10+ Rebounding Games	2 times (2-0)	2 times (2-0)

#14 • CADE ALGER

	Season	Career
Points	3 - 2x; last: vs. Occidental, 12-2-22	6 vs. Wyoming, 1-30-21
Rebounds	2 vs. Occidental, 12-2-22	2 - 2x; last: vs. Occidental, 12-2-22
Assists		
Steals		1 - 2x; last: vs. Long Beach State, 11-30-21
Blocked Shots		1 vs. UNLV, 1-24-22
Minutes	5:08 vs. Occidental, 12-2-22	5:08 vs. Occidental, 12-2-22
10+ Scoring Games		

#20 • MATT BRADLEY

	Season	Career
Points	27 vs. Air Force*, 12-28-22	30 at Wyoming*, (2-28-22)
Rebounds	10 vs. Nevada*, 1-10-23	10 - 5x; last: vs. Nevada*, 1-10-23
Assists	8 vs. Occidental, 12-2-22	8 vs. Occidental, 12-2-22
Steals	3 - 4x; last: at Fresno State*, 2-15-23	4 vs. Colorado~, 3-13-19
Blocked Shots	2 vs. UC San Diego, 12-20-22	2 - 3x; last: vs. UC San Diego, 12-20-22
Minutes	35:29 - 2x; last: at UNLV*, 12-31-22	42 vs. Washington~, 1-11-20
20+ Scoring Games	3 times (2-1)	38 times (21-17)
10+ Scoring Games	22 times (17-5)	119 times (62-57)
10+ Rebounding Games	1 time (1-0)	5 times (3-2)
Double-Doubles	1 times (1-0)	5 times (3-2)

#21 • MILES BYRD

	Season	Career
Points	8 vs. Occidental, 12-2-22	8 vs. Occidental, 12-2-22
Rebounds	1 - 2x; last: vs. UC San Diego, 12-20-22	1 - 2x; last: vs. UC San Diego, 12-20-22
Assists	6 vs. Occidental, 12-2-22	6 vs. Occidental, 12-2-22
Steals	1 - 2x; last: vs. Kennesaw St., 12-12-22	1 - 2x; last: vs. Kennesaw St., 12-12-2
Blocked Shots		
Minutes	19:35 vs. Occidental, 12-2-22	19:35 vs. Occidental, 12-2-22
10+ Scoring Games		

#25 • ELIJAH SAUNDERS

	Season	Career
Points	6 vs. Kennesaw State, 12-12-22	6 vs. Kennesaw State, 12-12-22
Rebounds	8 vs. Occidental, 12-2-22	8 vs. Occidental, 12-2-22
Assists	3 - 2x; last: vs. Kennesaw St., 12-12-22	3 - 2x; last: vs. Kennesaw St., 12-12-22
Steals		
Blocked Shots	1 vs. Occidental, 12-2-22	1 vs. Occidental, 12-2-22
Minutes	24:58 vs. Occidental, 12-2-22	24:58 vs. Occidental, 12-2-22
10+ Scoring Games		

^{* -} Mountain West game; ^ - Mountain West Tournament game; ~ - at California; # - at Oakland; @ - at Ohio State; + - at Seattle U; & - at TCU

SEASON/CAREER HIGHS

#31 • NATHAN MENSAH

	Season	Career
Points	18 vs. UC Irvine, 11-29-22	19 vs. UC San Diego, 12-22-21
Rebounds	11 - 2x; last vs. UNLV* (2-11-23)	15 at Arizona State, 12-10-20
Assists	2 - 4x; last: at Fresno State* (2-15-23)	4 vs. San Jose State*, 3-2-19
Steals	4 vs. Brigham Young, 11-11-22	5 vs. New Mexico*, 1-31-22
Blocked Shots	4 - 2x; last: at Fresno State* (2-15-23)	6 vs. Saint Mary's, 12-22-20
Minutes	30:38 vs. Troy (12-5-22)	34:12 vs. Utah State*, 2-15-22
10+ Scoring Games	6 times (6-0)	34 times (29-5)
10+ Rebounding Games	3 times (3-0)	18 times (16-2)
Double-Doubles	2 time (2-0)	8 times (7-1)

#33 • AGUEK AROP

	Season	Career
Points	12 at UNLV*, 12-31-22	14, at Air Force*, 1-22-21
Rebounds	6 at New Mexico*, 2-25-23	8 - 3x; last: at Colorado State*, 2-4-22
Assists	4 vs. Saint Mary's, 12-10-22 2	4 vs. Saint Mary's, 12-10-22
Steals	3 at Stanford, 11-15-22	4 - 2x; last:: at UNLV*, 1-1-22
Blocked Shots	3 vs. Wyoming*, 3-4-23	3 - 10x; last: vs. Wyoming*, 3-4-23
Minutes	28:09 vs. Arkansas, 11-23-22	30:34 vs. Creighton, 3-17-22
10+ Scoring Games	1 time (1-0)	6 times (5-1)

^{* -} Mountain West game; ^ - Mountain West Tournament game

LARGEST SAN DIEGO STATE RUNS (runs of at least 10-0)

					SDSU First	Opponent	SDSU	SDSU	SDSU	Opp.	Opp.	Opp.	San Diego State
Date	Opponent	Run	H Tir	ne Elapsed	Scored	Scored	FGM-A	3FG-A	FTM-A	FGM-A	3FG-A	FTM-A	Points By:
Nov. 7	CAL STATE FULLERTON	13-0	2nd	3:43	18:44	15:01	5-8	2-3	1-2	0-3	0-3	0-0	Butler 5, Johnson 3, Trammell 3, Bradley 2
Nov. 11	BRIGHAM YOUNG	12-0	1 st	2:46	14:32	11:46	3-6	1-3	5-5	0-2	0-0	0-0	Parrish 5, LeDee 4, Trammell 3
Nov. 15	at Stanford	10-0	1 st	1:56	14:22	12:26	3-3	3-3	1-1	0-5	0-0	0-0	Parrish 4, Johnson 3, Butler 3
Nov. 23	#vs. Arkansas	11-0	1 st	5:03	9:47	5:44	3-5	0-1	5-7	0-6	0-3	0-0	Bradley 4, LeDee 4, Butler 3
Dec. 2	OCCIDENTAL	13-0	1st/2nd	3:35	0:59/1st	17:19/2nd	5-8	3-3	0-0	0-5	0-1	0-0	Bradley 6, Byrd 3, Johnson 2, Mensah 2
Dec. 5	TROY	11-0	2nd	6:14	10:24	4:10	4-8	2-3	1-1	0-9	0-1	0-0	Butler 3, Seiko 3, Arop 2, Bradley 2,
													Trammell 1
Dec. 12	KENNESAW STATE	11-0	1 st	3:30	11:03	7:33	4-9	1-7	2-2	0-5	0-2	0-0	Butler 5, Bradley 2, Johnson 2, Mensah 2
		10-0	2nd	2:36	14:16	11:40	2-2	0-0	6-6	0-4	0-2	0-0	LeDee 8, Trammell 2
Dec. 20	UC SAN DIEGO	11-0	1 st	4:23	18:18	13:55	5-7	1-2	0-0	0-4	0-2	0-0	Johnson 4, Buter 3, Bradley 2, Trammell 2
Dec. 28	*AIR FORCE	13-0	1 st	4:05	18:23	14:18	5-7	2-4	1-1	0-4	0-1	0-0	Johnson 5, Bradley 3, Trammell 2,
													Mensah 2
Jan. 10	*NEVADA	10-0	1 st	3:27	19:35	16:08	4-7	2-4	0-0	0-4	0-2	0-0	Johnson 5, Butler 3, Mensah 2
Jan. 25	*UTAH STATE	18-0	1 st	6:00	12:47	6:47	6-10	4-5	2-2	0-8	0-8	0-0	Seiko 12, Butler 2, LeDee 2, Mensah 2
Jan. 28	*SAN JOSE STATE	11-0	1st/2nd	6:05	4:15/1st	18:10/2nd	5-7	0-2	1-4	0-7	0-0	0-2	Johnson 6, Bradley 2, Mensah 2, Arop 1
		13-0	2nd	4:21	5:06	0:45	3-4	3-3	4-4	0-5	0-3	0-1	Butler 3, LeDee 3, Seiko 3, Arop 2,
													Johnson 2
Feb. 3	*BOISE STATE	14-0	1 st	3:39	9:26	5:47	5-7	2-4	2-2	0-4	0-0	0-0	Mensah 6, Seiko 6, Johnson 2
Feb. 8	*at Utah State	12-0	1 st	3:05	12:47	9:42	4-7	2-3	2-2	0-3	0-2	0-0	Parrish 3, Trammell 3, Arop 2, Bradley 2,
													LeDee 2
Feb. 11	*UNLV	14-0	1 st	3:22	12:07	8:45	5-5	2-2	2-3	0-3	0-2	0-0	Mensah 3, Parrish 3, Seiko 3, Bradley 2,
													Butler 2, Johnson 1
March 4	*WYOMING	10-0	1st	7:10	13:46	6:36	4-15	3-5	0-0	0-9	0-3	0-0	Parrish 3, Trammell 3, Arop 2, LeDee 2

Caps denotes home game. D - Game what was played during the day. # - Maui Jim Maui Invitational (Lahaina, Maui). @ - Jerry Colangelo Classic (Phoenix, Ariz.). * — Mountain West Game. + - Mountain West Men's Basketball Championship (Thomas & Mack Center; Las Vegas, Nevada).

MISCELLANEOUS STATISTICS

San Diego State's Record When...

Category Home Away Neutral Scoring First Opponent Scores First Leading at Half Trailing at Half Tied at Half Leading with 5:00 Left Trailing with 5:00 Left	Season 15-1 8-2 3-3	82-10 39-23 23-13	Streak Won 6 Lost 1	Note SDSU is 38-2 in its last 40, 56-5 in its last 61 and 65-6 in its last 71 home games; 16-game homecourt win streak snapped vs. New Mexico (1-14-23)
Away Neutral Scoring First Opponent Scores First Leading at Half Trailing at Half Tied at Half Leading with 5:00 Left	8-2 3-3	39-23		
Neutral Scoring First Opponent Scores First Leading at Half Trailing at Half Tiled at Half Leading with 5:00 Left	3-3		Lost I	
Scoring First Opponent Scores First Leading at Half Trailing at Half Tied at Half Leading with 5:00 Left				SDSU is 31-9 in its last 40 road games and 94-52 in its last 146 road games; Aztecs are 91-42 in last 133 road games vs. non-AP top 25 teams.
Opponent Scores First Leading at Half Trailing at Half Tied at Half Leading with 5:00 Left	10 2		Won 2	Aztecs have won 56 of the last 86 games at neutral sites (56-30); Won four of last nine meetings with AP Top 25 teams
Leading at Half Trailing at Half Tied at Half Leading with 5:00 Left	17-4	101-22	Won 9	SDSU is 218-56 in its last 274 games in which it has scored first. Last loss: vs. New Mexico (1-14-23)
Trailing at Half Tied at Half Leading with 5:00 Left	8-4	44-24	Won 1	SDSU is 33-12 in its last 45 and 115-50 in its last 165 games in which the opponent has scored first
Tied at Half Leading with 5:00 Left	21-3	125-16	Won 3	SDSU is 56-5 in its last 61; 94-8 in its last 102 and 188-24 in its last 212 games when ahead at half; 149-9 in last 158 at home when leading at half
Leading with 5:00 Left	5-2	18-27	Won 3	SDSU is 23-38 the last 61 times trailing at the half and 48-67 since the start of '10-11
	0-1	1-3	Lost 1	SDSU is 8-6 in last 14 games that have been tied at half
	22-2	132-10	Won 3	Won 385 of last 400; 164-game win streak snapped vs. Boise (2-27-16); Last loss before 164-game win streak: at WYO (1-9-10); 37-game streak snapped vs. Creighton (3-17-22)
	4-3	10-32	Won 1	SDSU is 17-75 in its last 92: Last wins: at Colorado State (1-19-23), at Wyomina (1-7-23), vs. UC Irvine (11-29-22), vs. Brigham Young (11-11-22), vs. Fresno State (3-4-22)
Tied with 5:00 Left	0-1	3-4	Lost 3	SDSU is 6-7 in last 12 outries
In Overtime	1-1	3-2	Won 1	SDSU is 24-4 in its last 28 in OT; Last loss: vs. Arkansas (11-23-22); Won last nine OT home games
SDSU Outrebounds Opp.	21-2	106-12	Won 7	SDSU is 58-3 in its last 61; 75-4 in its last 79; 137-19 in its last 156 and 247-38 in its last 285 games
SDSU is Outrebounded	5-4	33-34	Won 1	SDSU is 23-19 in its last 42 and 73-64 in its last 137 games when outrebounded; Last win: vs. San Jose State (3-10-23)
SDSU Commits Fewer TOs	17-3	99-19	Won 1	SDSU is 71-13 in its last 84 and 144-26 in its last 170 when committing fewer turnovers. Last loss: at Boise State (2-28-23)
Opp. Commits Fewer TOs SDSU More FT Attempts	8-2 20-1	34-23 95-8	Won 5 Won 18	SDSU is 97-57 in its last 154 games when committing more turnovers; Last win: vs. Colorado State (3-9-23) SDSU is 66-3 in its last 69 and 233-33 in its last 266 games in the category. Last loss: vs. Arizona (11-22-22)
Opp. More FT Attempts	6-5	46-33	Lost 1	SDSU is 80-5 in its last 153 games in this category. Last win: at New Mexico (2-25-23)
Opp. More i i Aliellipis	0-3	40-00	LUSI I	y Lusi win. ui rew mexico (2-2.5-2.5) gunies ii iiis cuegoi γ. Lusi win. ui new mexico (2-2.5-2.5)
SDSU Shoots Better than Opp.	20-1	121-8	Won 17	SDSU is 39-2 in last 41; 93-4 in last 97; 123-8 in last 131; 283-18 in last 301 with higher FG pct. Last loss: vs. Arkansas (11-23-22)
Opp. Shoots Better than SDSU	6-5	23-38	Won 1	SDSU is 57-86 since the start of '10-11 when the opponent has a higher FG pct.; Last win: vs. Colorado State (3-9-23)
SDSU Shoots 50% or Better	9-0	52-1	Won 40	70-game win streak snapped at California (12-8-18). Have won 96 straight at home when FG pct. >= 50.0 pct. (last loss: UNLV, 1-26-02)
SDSU Shoots Between 40-50%	12-5	67-23	Won 2	Since March 3, 2010, SDSU is 162-41 overall and 87-11 at home
SDSU Shoots 40% or Less	5-1	25-22	Won 5	SDSU is 165-31 when shooting 38.9 pct. or better (since Jan. 31, 2015); SDSU is 124-8 since Feb. 22, 2012, at home, when shooting at least 38.9 pct.
0 Cl . 500/ D		0.10		1.
Opp. Shoots 50% or Better	1-2	3-13	Lost 1	Last win: at Wyoming (1-7-23)
Opp. Shoots Between 40-50%	12-3	49-24	Lost 1	Last loss: at Boise State (2-28-23); Last win: at New Mexico (2-25-23) SDSU is 69-6 in last 75: 302-39 in last 341 times the opponent has shot 40 pct, or less: Last loss: vs. Arkansas (11-23-22)
Opp. Shoots 40% or Less Opp. Shoots 35% or Less	13-1 7-0	93-9 43-2	Won 12 Won 8	Had won 35 straight until vs. Boise State (1-22-22); Prior last loss in the category was at CSU (2-25-17); SDSU 39-1 in last 40 gms. at Viejas dating back to 12-18-15 (GCU)
Opp. 3110013 3376 01 Less	7-0	43-2	WOII O	Titus will will its. Dutise State (1-22-22), that its it is the category was at C30 (2-23-11, 110) in the category
SDSU Bench Outscores Opp.	21-5	94-23	Won 2	SDSU is 73-15 in its last 88 and 221-47 in this category since the beginning of the 2010-11 season; Aztecs are 189-43 in last 232 games
Opp. Bench Outscores SDSU	4-1	47-22	Won 4	SDSU is 103-56 in this category since the beginning of the 2010-11 season
SDSU Scores Less Than 60	1-0	3-16	Won 1	SDSU is 26-44 in its last 70 games when scoring less than 60 points; Last wins: at Fresno State (2/15/23), vs. Fresno State (3-10-22) - snapped 9-game losing streak
SDSU Scores At Least 60 & Less Than 7		40-20	Won 3	SDSU is 96-43 in its last 139 games. Last loss: at Boise State (2-28-23); 71-4 since March 15, 2019 at home
SDSU Scores Between 70-79	10-2	53-7	Won 9	SDSU is 55-7 in last 62, 142-15 in its last 157 when scoring 70-79; 31-game win streak snapped vs. Arizona (11-22-22); 53-3 at home in last 56
SDSU Scores Between 80-89	8-0	34-3	Won 27	SDSU is 55-5 in its last 60 games when scoring between 80-89 points
SDSU Scores Between 90-99 SDSU Scores 100+	1-0	14-0 1-0	Won 29 Won 27	The Aztecs have won 29 straight games and are 39-2 since 1999-2000 when scoring 90+ points The Aztecs have won 27 straight games when reaching triple digits. SDSU is 4-0 in games where it has scored 100+ points since the 1999-2000 season.
2020 20163 100T		1-0	WOII ZI	The Azrecs have won 27 shulghi guilles when reading hipse algus. The his street in guilles where it has stored 100+ points since the 1777-2000 season.
Opp. Scores Less Than 50	3-0	16-1	Won 5	SDSU is 20-1 in last 21; 69-4 in last 73 in this category (losses: at UW, 12-7-14; vs. Wyo., 3-14-15; Little Rock, 11-21-15; vs. Boise 1-22-22)
Opp. Scores Less Than 60	12-0	78-7	Won 12	SDSU is 87-7 in its last 94 games in the category; Last loss: vs. Boise State (3-12-22)
				SDSU is 140-4 the last 144 home games when holding the opponent to 60 points or less (last loss: vs. Boise State, 1-22-22)
Opp. Scores Between 50-59	7-0	58-5	Won 7	SDSU is 58-5 in its last 63 games and 98-13 in last 111 games in this category
Opp. Scores Between 60-69	7-2	43-10	Won 1	SDSU is 26-4 in last 30 games; 98-32 in the category since the start of 2010-11.
Opp. Scores Between 70-79	7-3	23-15	Won 1	SDSU is 39-36 in its last 75 games when allowing between 70-79 points
Opp. Scores Between 80-89	0-1	1-11	Lost 5	SDSU is 3-16 since the beginning of the 2010-11 season in this category.
Opp. Scores Between 90-99 Opp. Scores 100+		0-3	Lost 3 Lost 9	SDSU snapped a 24-game losing streak in the category by winning at TCU (3-3-12) The Azters are 0-3 in this category since the 1999-2000 season.
opp. stores 100+			LUSI 7	nie Azieto die 0-0 in niis turegory sinte nie 1777-2000 Seuson.
Wearing Black	7-3	47-29	Lost 1	SDSU is 33-12 in last 45 and 90-60 in its last 150 in the black uniforms; Last worn at home: vs. Air Force (2-12-22)
Wearing Alternate Black (Red Writ		18-5	Lost 1	Worn for first time of season at Colorado St. (1-18-23), and again in wins at Air Force (1-21-23), at Utah St. (2-8-23) and at Fresno St. (2-15-23); Lone loss at Boise St. (2-28-23)
Wearing Red		2-0	Won 3	Aztecs are 17-5 in their last 22 when wearing red since the start of 2010-11; Last worn: vs. Nevada (1-18-20)
Wearing White	18-2	90-16	Won 8	60-7 in last 67; Last worn on the road at Stanford (11-15-22); Last neutral: vs. Arkansas (11-23-22); 15-game win streak ended vs. Utah State (3-7-20)
Wearing Retro White		3-1	Won 2	Wore vs. USD and vs. No. 2/3 Kansas in 2015-16; vs. Alabama State, Wyoming, Air Force in 2016-17; vs. Georgia and California, USU, CSU in 2017-18
Wearing Retro White Shorts		7-0	Won 7	Debuted vs. Colorado State (1-4-21)
Wearing Camouflage			Lost 1	SDSU lost to No. 9/9 Syracuse (11-11-12)
Wearing Pewter Gray Wearing Turquoise	1-1	6-1	Won 2 Lost 1	Uniforms made its debut vs. USD (12-15-12); Also worn against UNLV (1-16-13), FS (2-9-13), BSU (3-13-13) Made its debut vs. Bakersfield (11-20-14); Also vs. SD Christian (11-18-15), vs. Savannah St. (11-28-16), vs. McNeese (11-17-17), vs. Jackson St. (11-27-18),
wearing forquoise	1-1	U-1	LUSI I	vs. Tennessee State (11-25-19), vs. UC Irvine (11-27-10), vs. UT Arlington (11-20-21), vs. UC Irvine (11-29-22), vs. Saint Mary's (12-10-22)
				73. tolanosoo 3 nine (1 1 22 17), 13. Centrale (11 27 29), 13. Centrale (11 27 22), 13. Centrale
On Monday	4-0	11-1	Won 10	Aztecs are 23-3 on Monday since the beginning of 2010-11. Last loss: vs. (1/1) Duke (11-19-18)
On Tuesday	5-3	24-9	Lost 1	SDSU is 56-16 in its last 72 games played on Tuesday. Last loss: at Boise State (2-28-23)
On Wednesday	5-1	26-7	Won 5	SDSU is 41-11 in last 52 and 71-19 in its last 90 games played on Wednesday
On Thursday	1-0	18-3	Won 1	Aztecs played just 43 Thursday games since the start of the 2010-11 season and only one this season (3-9-23 vs. Colorado State)
On Friday	4-0	18-5	Won 6	SDSU is 40-10 in its last 50 games played on the day
On Saturday	8-2	41-20	Won 5	SDSU is 95-44 in its last 139 games played on Saturday. Seven-game win streak snapped vs. UNLV (2-22-20)
On Sunday		7-1	Won 7	The Aztecs have played only 28 Sunday games since the beginning of the 2010-11 campaign (20-8)
In November	5-2	30-8	Won 1	SDSU is 64-17 in November since the beginning of the 2010-11 campaign
	6-1	24-8	Won 4	The Aztecs are 68-17 in their last 85 games played in December. Last loss: vs. Saint Mary's (12-10-22)
In December	6-2	34-14	Lost 1	SDSU is 62-21 in last 83 and 78-25 in last 103 January games
In December In January				, , , , , , , , , , , , , , , , , , , ,
In December In January In February	6-1	37-8	Lost 1	SDSU is 64-21 in its last 85 games played during the month The Aztecs are 66-25 in their last 91 March games