# SAN DIEGO STATE BASKETBALL

14 NCAA Tournament Appearances (9 times in last 13 years) • Record 15-Time Mountain West Conference Champion

Contacts: Richard Stern, Assistant Athletic Director - Media Relations (e-mail: rstern@sdsu.edu) • Jenna Meyer, Media Relations Coordinator (e-mail: jameyer@sdsu.edu)

#### LIVE COVERAGE

#### **TV/Stream: CBS Sports Network**

Andrew Catalon (play-by-play) Steve Lappas (commentary) AJ Ross (sideline) Jonathan Segal (producer)



Aztec Radio Network: San Diego Sports 760

(pregame starts at 5:30 p.m. PT) Ted Leitner (play-by-play) Jon Schaeffer (pre-half-post)



Live Stats: GoAztecs.com

#### SCHEDULE / RESULTS

#### Record: 25-6 | Home: 15-1, Away: 8-2, Neutral: 2-3 MW Record: 15-3 | Home: 8-1, Away: 7-2

14144 1	tetoi u	י ו ט־ט	1 Homes 0-1, Awdys 7-2	
Date	SDSU	Орр.	Opponent (TV/Stream)	Time/Results
<u>N.7</u>	19/20		CAL STATE FULLERTON (YurView)	W, 80-57
<u>N.11</u>	19/20		BRIGHAM YOUNG (YurView)	W, 82-75
<u>N.15</u>	17/19		at Stanford (Pac-12 Network)	W, 74-62
N.21	17/19		^vs. Ohio State (ESPN2)	W, 88-77
N.22	17/19	14/12	^vs. Arizona (ESPN)	L, 70-87
N.23	17/19	9/9	vs. Arkansas (ESPN2)	ot-L, 74-78
N.29	24/24		UC IRVINE (YurView)	W, 72-69
D.2	24/24		OCCIDENTAL (YurView)	W, 95-57
D.5	22/22		TROY (YurView)	W, 60-55
D.10	22/22		#vs. Saint Mary's (ESPN+)	L, 61-68
D.12	rv/rv		KENNESAW STATE (YurView)	W, 88-54
D.20	rv/rv		UC SAN DIEGO (FS1)	W, 62-46
D.28	rv/rv		*AIR FORCE (FS1)	W, 71-55
D.31	rv/rv		*at UNLV (CBS)	W, 76-67
<u>J.7</u>	rv/rv		*at Wyoming (CBS)	W, 80-75
<u>J.10</u>	23/25	rv/rv	*NEVADA (CBSSN)	W, 74-65
<u>J.14</u>	23/25	rv/rv	*NEW MEXICO (CBSSN)	L, 67-76
<u>J.18</u>	rv/rv		*at Colorado State (FS1)	ot-W, 82-76
J.21	rv/rv		*at Air Force (CBSSN)	W, 70-60
J.25	rv/rv		*UTAH STATE (CBSSN)	W, 85-75
J.28	rv/rv		*SAN JOSE STATE (FS1)	W, 72-51
J.31	22/rv	rv/	*at Nevada (CBSSN)	L, 66-75
F.3	22/rv			W, 72-52
F.8	25/23	rv/rv	*at Utah State (CBSSN)	W, 63-61
E11	25/23		*UNLV (FOX)	W, 82-71
F.15	21/20		*at Fresno State (CBSSN)	W, 45-43
F.21	22/20		*COLORADO STATE (CBSSN)	W, 77-58
F.25	22/20		*at New Mexico (CBSSN)	W, 73-71
F.28	18/19	rv/rv	*at Boise State (CBSSN)	L, 60-66
M.4	18/19		*WYOMING (CBSSN)	W, 67-50
M.9	20/20		+vs. Colorado State (QF) (CBSSN)	
M.10			+vs. San Jose State (SF) (CBSSN)	
M.11			+MWT Championship (CBS)	3 p.m. PT

^ - Maui Jim Maui Invitational (Lahaina, Maui) # - Jerry Colangelo Classic (Phoenix, Ariz.)

#### GAME 32 - MOUNTAIN WEST TOURNAMENT SEMIFINAL

No. 20/20 [1-Seed] SAN DIEGO STATE AZTECS (25-6) vs. [5-Seed] SAN JOSE STATE SPARTANS (20-12)

Friday, March 10 • 6:30 p.m. PT/6:35 p.m. PT (tip) • Thomas & Mack Arena • Las Vegas, Nev.



#### SAN DIEGO STATE

Head Coach: Brian Dutcher Career Record: 144-46 (6th Season) Record at San Diego State: Same Record vs. San Jose State: 10-0



#### SAN JOSE STATE

**SERIES INFORMATION** 

Home (Vieias Arena)...

SDSU as Top 25 Team....

vs. Top 25 SJSU Team .

MWC Era

Dutcher vs. SJSU

Away (The Event Center).

Neutral (Thomas & Mack)......

Head Coach: Tim Miles Career Record: 314-308 (20th season) Record at SJSU: 28-35 (2nd season) Record vs. San Diego State: 1-14

Series: San Diego State leads, 45-35 / SDSU won 10 strt.

13-26 (6-4)

.2-0 (H: 1-0, A: 1-0)

.. 10-0 (H: 7-0, A: 3-0)

. San Diego State leads. 16-1

....1-1 (0-0)

0-0

#### **OFF THE BOUNCE** (through games of Thursday, March 9)

- Having advanced to the conference tournament semifinal round for a 16th consecutive season, top-seed San Diego State faces fifth-seed San Jose State in the first semifinal game Friday.
- This marks just the seventh time since joining the Mountain West Conference that the Aztecs have been the No. 1 seed (2006, 2012, 2014, 2016, 2020, 2021, 2023). The Aztecs are 15-4 in the event on the first line.
- San Diego State has won this event a record six times (2002, 2006, 2010, 2011, 2018 and 2021).
- San Diego State has won the event as the one seed (twice), two seed, four seed and five seed (twice).
- Amazingly, San Diego State has played for the tournament title in eight of the last nine years and in 12 of the last 14 seasons (2009, 2010, 2011, 2012, 2014, 2015, 2016, 2018, 2019, 2020, 2021 and 2022)
- The Aztecs are 14-4 in the semifinal round of the event and under Brian Dutcher have won their last five semifinal games.
- San Diego State has opened conference tournament play with a victory in each of its last 16 league tourney appearances. That is tied for
  the third longest active win streak nationally (see below).
- Overall, San Diego State is 40-17 in the Mountain West tournament for a winning percentage of 70.2 percent. The Aztecs' 40 tournament
  wins are the most by any team current or former in league history. This is particularly impressive because 10 of SDSU's 57 tournament
  games have been played on the road (8-2 at UNLV), while UNLV has played 42 of its 49 tournament games at home.
- San Diego State owns 43 victories in Thomas & Mack Center since the start of the 2008-09 campaign. That is the most victories by any
  school in any venue in which it has not played a home game in the past 15 seasons. What is particularly impressive is that 18 of those 43
  victories came as the road team playing at UNLV. Villanova is second with 37 victories at Madison Square Garden (see below).
- San Diego State won its 21st game at Fresno State on February 15, marking the sixth straight season the Aztecs have reached that
  milestone (every year under Brian Dutcher). The game was one of a league-best seven road wins in conference play for SDSU.
- San Diego State closed the regular season 7-1 in its last eight games and is now 8-1 in its last nine.
- San Diego State is playing its best basketball of the season. The Aztecs are 11-2 in their last 13 games with just a pair of Quad 1 road losses at NET No. 36 Nevada (66-75) and at NET No. 27 Boise State (60-66).
- San Diego State continues to boast an impressive NCAA metric profile. The Aztecs are 16th in the NET, 15th in KenPom, 23rd in BPI, 33rd
  in Sagarin Rating, and ninth in KPI and 11th T-Rank: all tops in the Mountain West.
- San Diego State owns a 101-22 record (82.1 percent) since the start of the 2019-20 campaign. That's the third best record in the nation, trailing Gonzaga's 118-12 (90.7 percent), Houston's 112-20 (84.8 percent) and ahead of Kansas' 109-24 (81.9 percent) and Baylor's 103-23 (81.7 percent) records.
- San Diego State owns the sixth-best record in the nation, since the start of the 2009-10 campaign, 357-115 (.756), and is 158-90 (.637) road and neutral site contests in that time frame which is the eighth best in the nation.
- SDSU head coach Brian Dutcher is in his sixth season as San Diego State's head coach and his 24th season on the Aztec sidelines. In his

#### **BEST OF THE MW**

Below are the best records in Mountain West Tournament games, among current members of the conference.

Rk.	Team	W	L	Pct.
1.	San Diego State	40	17	.702
2.	Utah State	15	7	.681
3.	UNLV	29	20	.592
4.	New Mexico	21	20	.512
5.	Boise State	9	10	.473
6.	Fresno State	8	10	.444
7.	Nevada	8	10	.444
8.	Colorado State	17	23	.425
	Wyoming	16	23	.410
10.	Air Force	6	24	.200
11.	San Jose State	1	8	.111

#### **SECOND HOME**

Below is a list of most victories by a team in a venue since the start of the 2008-09 campaign in which the team has not played a home game.

Rk.	Team	Venue	N-A	Wins
1.	San Diego State	TMC	25-18	43
2.	Villanova	MSG	25-12	37
3.	Kansas	TM	33-0	33
4.	Gonzaga	0A	32-0	32
5.	New Mexico State	0A	27-0	27

N-A - indicates how many of the victories have been on a neutral and away. TMC - Thomas & Mack Center, TM - T-Mobile Center, TMSG - Madison Square Garden, OA - Orleans Arena.

#### WIN THE OPENER

Below is a look at the longest active conference tournament opening game win streaks. The Aztecs have won their first game of the league event each of the last 16 seasons.

Rk.	Team	Years	Streak
1.	Gonzaga	1998-23	26
2.	Akron	2005-23	18
3.	San Diego State	2008-23	16
	New Marica State	2006-22	16

<sup>+ -</sup> Jerry Colangelo Classic (Friberius, Ariz.) \* - Mountain West Game. + - MW Tournament (Thomas & Mack Center, Las Vegas Nev.)

#### San Diego State Aztecs: SDSU has won at least 19 games in 17 straight season beginning of the 2009-10 season. Thomas & Mack Center | Las Vegas, Nev. | March 10, 2023 SDSU has advanced to the postseason in 14 of the last 16 sea-Since its founding in 1999, no men's basketball program has won more Mountain West championships (regular-season and sons in which a champion was crowned (2006 NCAA, 2007-09 NIT, 2010-15 NCAA, 2016 NIT, 2018, 2021 & 2022 NCAA). SDSU has won 55 of last 60 gms. when leading at the half. tournament) than San Diego State's 15. Since 2006, SDSU's 13 appearances in its conference champi 15-Time MW Champions, 13 Postseason Berths in Last 15 Years SDSU has won its last 92-of-98 when having a higher FG pct. onship game are tied for second most in Division I. SDSU is 6th nationally in winning percentage (.756) since the SDSU's 17 MW wins in 2019-20 are the most in MW history. Scored in double figures in 20 of his last 53 games, incl. 7 of the last 16 (did it 4 times in PPG 3FG RPG APG FG FT Keshad Johnson his first 52)... 3.0 pts (38.1 FG%), 3.3 rebs in 7 MWT games (6-1)... Shot .500+ FG pct. 2022-23 5.2 0.6 541 237 in 60 career games (51-9 record)... SDSU is 20-3 when he scores 10+... Last 13 gms: 5.7 0.5 7.8 .534 6/22 .610 (KEY-shawd) Forward, 6-7, 225, Sr.-3L 45-of-79 FG (57.0 percent)... Has produced double doubles in 2 of the last 12 games... Career Highs: Pts: 16, vs. San Jose State (1-28-23) | Rebs: 13, Oakland, Calif. (San Leandro HS) Has played in 80 straight Aztec games (2nd most among active players). vs. San Jose State (2-8-21) | Asts: 4, vs. UC San Diego (12-22-21) CH 7 3s vs. Utah State (1/25) matches prgm record for a bench player... 37 career Adam Seiko FT RPG gms. w/multiple treys (31-6)... 3.6 pts (38.7 FG%), 1.0 rebs in 12 MWT games... 10 2022-23 1.5 0.7 .484 .490 19/24 straight 3s from CSF (12-8-21) to UCSD (12-22-21)... 78.5 pct. of career FGs are 7.1 1.3 8.0 .481 .530 9/12 MW (SAY-coe) threes (150-of-191)... 65 conf. wins, SDSU & MW record... SDSU/MW record 113 Guard, 6-3, 210 Sr.-4L Career Highs: Pts: 25, vs. Utah State (1-25-23) | Rebs: 7, at Boston, Mass. (Sierra Canyon HS (Calif.)) career wins... Competed for Ugandan NT in AfroBasket 2021... Know for "3 & D"... UNLV (1-1-22) | Asts: 5, 2x, last: vs. San Jose State (2-8-21) 2021-22 Horizon League All-Def. Team... Hit game-winning 3 w/ 2.4 secs. to play vs. PPG RPG Micah Parrish APG FG 3FG FT UC Irivne... Last 7 gms.: 9.0 ppg, 45.1 FG%, 54.2 3FG%... Multiple steals in 37 games 2022-23 በ 7 418 77 32 402 768 (97 total - 2.6/g)... 5+ rebs 45 times, incl. 5 games in double digits... 11-2 at SDSU MW 7.4 3.6 0.8 .422 .420 .813 (MIKE-uh) w/ 2+ 3PFGM... One t/o or less in 53-of-89 career games... Shot .400+ from field in Forward, 6-6, 200, Jr.-TR Career Highs: Pts: 20, 3x, last: at Wright St. (3-3-22) Rebs: 12, 3x, 54-of-88 games... Went 5-of-5 FG (3-of-3 3PFG) at CSU, 7-of-7 FT at AFA. Detroit, Mich. (River Rouge HS/Oakland Univ.) last: at W. Virginia (11-9-21) | Asts: 4, 5x, last: vs. N. Kentucky (3-8-21) 2021-22 & 2022-23 MW All-Def. Team...23 pts (CH), 8-15 FG, 5-11 3FG at Wyoming PPG RPG APG FG (1-7-23)... 9.3 pts (43.5 FG%) in 7 MWT games... SDSU is 19-4 when he scores 10+ 2022-23 333 86 25 32 406 732 pts... 1st Aztec in last 26 yrs w/ a perfect shooting night (6-of-6 FG & 3-of-3 3FG vs. MW 8.6 2.6 3.3 .394 .339 .821 Georgetown, 11-25-21) w/ those minimums... 2nd Aztec w/ 6:1 a-to-t/o ratio & 4 stls Guard. 6-2. 195. Jr.-2L Career Highs: Pts: 23, at Wyoming (1-7-23) | Rebs: 6, 3x, Moreno Valley, Calif. (Riverside Poly HS) in a game vs. CS Fullerton (11-7-22) since 1999-00... Hit GW 3-ptr at UNM (2-25) last: vs. Creighton (3-17-22) | Asts: 7, vs. UNLV (2-11-23) Set CHs in points (8), rebounds (3) assists & blocks (1) vs Occidental... 3-star recruit FG Demarshay Johnson Jr. 2022-23 1.3 8.0 0.2 3/5 out of HS & ranked the No. 27 center in the nation by 247Sports.com... Was 101-12 STATE PLAYER NOTES in his HS career, including a 37-0 record in Tri-County Athletic League contests... Was 0.0 0.3 0.0 Forward, 6-9, 225, R-Fr.-HS back-to-back (Fr. & So. yr) CIF North Coast Section Division III champion... In first three Career Highs: Pts: 8, vs. Occidental (12-2-22) | Rebs: 3, vs. Richmond, Calif. (Salesian College Prep) HS yrs, Salesian HS finished ranked No. 16, No. 14 & No. 31 nationally, respectively. Occidental (12-2-22) | Asts: 1, vs. Occidental (12-2-22) 2022-23 MW Preseason Newcomer of the Year... MW Player of the Week (11/14)... **Darrion Trammel** 2021-22 1st team NABC District 6, 1st team All-WAC, WAC All-Def. Team... Ranked 5th 2022-23 .349 .304 .747 9.5 2.2 3.5 most productive pick & roll scorer in the nation (6.9 ppg) according to Synergy Sports in 1.7 .286 .667 MW 7.8 3.5 .333 (DAIRY-on TRAH-mel) Guard, 5-10, 175, Sr.-TR 2021-22... In 84 career games: 10+ point gms: 62; 20+ point gms: 25... 3+ assists in Career Highs: Pts: 39, vs. Abilene Christian (3-11-22) | Rebs: Marin City, Calif. (Saint Ignatius HS/Seattle U) HM All-MV 65 of 81 games (46-19 record)... SDSU assist leader in 18-of-30 appearances. 8, vs. Utah Valley (1-12-22) | Asts: 13, vs. Portland (12-30-20) <u> Fight 10+pts games at SDSU (31 gms)/8 in 79 games at OSU & TCU</u>... Hit .500+ FG in RPG Jaedon LeDee 49 career games... 23 pts (career high), 8-16 FG, 7-11 FT, 6 rebs vs. BYU (11/11)... 2022-23 8.0 5.1 1.0 .506 0/9 767 One turnover or less in 92-of-110 career games... In his first start as an Aztec, vs. UC 0/5 .774 MW 7.8 5.1 0.7 .556 (JAY-din) San Diego, grabbed a career-high 12 rebounds... First double double as an Aztec; at Forward, 6-9, 240, Sr.-TR Career Highs: Pts: 23, vs. BYU (11-11-21) | Rebs: 12, vs. UC Houston, Texas (The Kinkaid School/Ohio State/TCU) Utah State (14 points, 10 rebounds) on Feb. 8... 15-2 at SDSU when he grabs 5+ rebs San Diego (12-20-22) | Asts: 3, 4x, last: vs. Colorado St. (7/9/23) Preseason All-MW... Jerry West Award Watch List... 10.5 pts (35.9 FG% & 45.5 3FG%) 5.3 rebs, 2.3 assists in 4 MWT games (3-1)... A trey in 43 of last 53 gms (98 total)... .377 2022-23 13.0 3.8 2.2 .414 Multiple treys in 23 of last 46 gms (70 total)... 4+ rebs in 98 career games (5.7/gm).. .427 .429 .745 MW 2.4 14.4 3.6 Multiple assists in 83 career gms (265 total)... 145 career gms: 10+ points: 119 times; Guard. 6-4. 220. Sr.-1L Career Highs: Pts: 30, at Wyoming (2-28-22) | Rebs: 10, 5x, 20+ points: 38 times... No. 10 NCAA active scorer w/2,234 pts. San Bernardino, Calif. (Wasatch Academy/Cal) last: vs. Nevada (1-10-23) | Asts: 8, vs. Occidental (12-2-22) Set CHs in pts (8) & assts (6) vs Occidental.. 6 assts equals 2nd most for Frosh in Miles Byrd PPG RPG APG FG 3FG the Dutcher/Fisher era (Chase Tapley 9 on 12/31/09)... 53.8 FG% this year... 4-star 2022-23 1.5 7/13 2/7 4.3 0.5 prospect rated No. 89 nationally, No. 20 shooting guard & No. 10 overall in Calif.... Sr. MW yr. avg 17.2 pts, 5.2 rebs, 3.3 assists, 2.8 steals and 1.2 blocks... 1st tm All-Nor Cal, Guard, 6-7, 175, Fr.-HS Career Highs: Pts: 8, vs. Occidental (12-2-22) | Rebs: 1, 2x, Stockton, Calif. (Lincoln HS) first-team all-state CalHiSports, SacHiSports PoY & Tri-City AL MVP & PoY. last vs. UC San Diego (12-20-22) | Asts: 6, vs. Occidental (12-2-22) Set career highs in rebs (8) assts (3) vs Occidental & pts (6) vs. Kennesaw St.... 4-sta PPG 3FG FT Elijah Saunders RPG ΔPG FG prospect, 1,000-pt scorer & McDonald's All-American nominee... As a Jr. & Sr., earned 2022-23 1.1 1.3 0.6 5/18 2/11 2/6 back-to-back Conference 6A Player of the Year, 6A Southwest Section Player of the 0.3 0.7 0.1 1/3 0/2 Forward, 6-8, 240, Fr.-HS (ee-LIE-zha SAWN-ders) Year, and Arizona Republic All-Arizona Team honors. . . In his final 2 seasons, was 46-4 Career Highs: Pts: 6, vs. Kennesaw St. (12-12-22) | Rebs: 8, vs. and 14-0 in Conference 6A play & won a state championship. Phoenix, Ariz. (Sunnyslope HS) Occidental (12-2-22) | Asts: 3, 2x, last: vs. Kennesaw St. (12-12-22) 2021-22 & <u>2022-23 MW Def. PoY... No. 2 on SDSU career blocks list (218)</u>... <u>Had a</u> Nathan Mensah PPG RPG APG FG 3FG FT 4-block, 5-steal gm. vs. UNM (1-31-22), the 1st Aztec to do that in the Dutcher/Fisher 2022-23 6.5 5.7 0.5 .547 1/2 .689 era... 17 pts, 4-of-4 FG, 9-12 FT, 6 rebs, 2 blocks vs. Boise State (2/3)... When he Forward, 6-10, 230, Sr.-4L (MEN-suh) 6.3 5.7 0.7 .526 0/1 .711 shoots at least 40.0 pct., SDSU is 77-22... 4.7 pts (41.9 FG%), 5.7 rebs, 0.9 assists, 1.8 Career Highs: Pts: 19, vs. UC San Diego (12-22-21) | Rebs: 15, (coaches Labadi, Accra, Ghana (Findlay Prep (Nev.)) blocks in 9 MWT games (7-2)... Dbl. Dbl vs. UNLV (11pts/11rebs) at Arizona State (12-10-20) | Asts: 4, vs. San Jose State (3-12-19) 3.4 pts (47.2 FG%) & 2.2 rebs in 11 MWT games (8-3)... 6-of-7 FGs at UNLV & sea-FT PPG RPG APG FG 3FG Aguek Arop son-best 12 pts... 128-of-255 rebs since 2019-20 are on off. glass... Multiple offensive 2022-23 1/4 15/23 4.4 27 0.8 636 rebounds in 24 of the last 63 games he has played... Avg. 4.2 off. rebounds per 40 4.5 2.9 .604 1/2 12/15 0.6 Forward, 6-7, 225, Sr.-4L (ah-GW-ook ah-ROPE) mins. last season... When he grabs at least 2 off. boards, SDSU is 35-9... Has a 7-foot Career Highs: Pts: 14, at Air Force (11-22-21) | Rebs: 8, 4x, wingspan... Good mid-range game... Does all the little things to win games. Omaha, Neb. (Omaha South HS) last: at Air Force (1-21-23) | Asts: 4, vs. Saint Mary's (12-10-22) appearances, incl. the program's first national title in 1989 The only first year coach in the country to guide his team to

24th season at SDSU / 34th seasons overall

6th year Head Coach / 144-46 •

the NCAA tournament in 2017-18 season.

At least 21 victories in each of his first 6 seasons as HC. A member of all of SDSU's record 15 MW championships.

Helped Michigan to 3 NCAA national championship game

His teams are 120-9 when owning a higher FG pct.

less from the floor.

His teams are 91-10 when the opponent shoots 40 pct. or

His teams are 83-10 at home & 56-5 in its last 61 hm gms.

SAN DIEGO CHRISTIAN Inations   W, 102-52   The Aztes or e 10-0 vs. San Diego Christians (DSU has outscored SOCC 864-to-500 in the series, an everage of 86.4-to-500 points per gome.	SCH	EDULE/RESULTS		
AS SAN EPULER*(NO Numbers)  W. 80-57  **Son Diego State is 23-10 all-lime against the Titons including wins in each of the lost four; On its home floor SDSU is 14-4 against the Titons.  BERICHAM (VOING Chembers)  W. 82-77  **Son Diego State is 23-10 all-lime against the Coopers in Wigses Areas & here wins in they of the lest seven games against Brigham Young.  1. 17-87  **Son Diego State is 23-10 as the Actes compared to the State seven games against Brigham Young.  1. 17-87  **Son Diego State is 3-1 vs. the Buckeyes, including back to back wins in the quarterfinal round of the Maui Jim Maui Invitational.  1. 17-87  **Arizone has wan 25-6-23 all lime, including the last the methops, both in the Maui Invitational compared to the Maui Jim Maui Invitational.  1. 17-87  **Arizone has wan 25-6-23 all lime, including the last the methops, both in the Maui Invitational compared to the Maui Jim Maui Invitational.  1. 17-87  **Arizone has wan 25-6-23 all lime, including the last the methops, both in the Maui Invitational compared to the Maui Jim	Date	Opponent (Television/Stree	ım)	Note
## Special Mary Nound Processor ## Special Mary Nound Processo	<u>N.1</u>	SAN DIEGO CHRISTIAN (exhibition)	W, 102-52	» The Aztecs are 10-0 vs. San Diego Christian; SDSU has outscored SDCC 864-to-500 in the series, an average of 86.4-to-50.0 points per game.
A Stanford (Pre-12 Names)	<u>N.7</u>	CAL STATE FULLERTON (YurView)	W, 80-57	» San Diego State is 23-10 all-time against the Titans including wins in each of the last four; On its home floor SDSU is 14-4 against the Titans.
1.21   ^vs, Ohio State grown   W, 88-77   San Diego State is 3-1 vs, the Buckeyes, including back-te-back wins in the quarterfinal round of the Maui ImMaui Invitational.   1.72   vs, Arkonass grown   1.7   478   The Aztecs care 0-3 vs, Arkonass and the last maching prior to this year's Maui Invitational coming on 12/3/85.   1.22   ULRIWINE (Institute   W, 72-49   SDSU has worn 12 of the 19 games in the series, Including the last four straight, the longest win streek in the series.   1.22   UCRIWINE (Institute   W, 72-49   SDSU has worn 12 of the 19 games in the series, Including the last four straight, the longest win streek in the series.   1.23   OKCORPITAL (Institute   W, 95-57   SDSU has series w/ victory (1-1); 6 FGs allowed in the 2nd holf are the 3rd fewest in a holf since the start of 1999-001 FG - 11 fitnes, 3 FG - 2 times).   1.24   KENNESAW STATE (Institute   W, 88-54   SDSU has series w/ victory (1-1); 6 FGs allowed in the 2nd holf are the 3rd fewest in a holf since the start of 1999-001 FG - 11 fitnes, 3 FG - 2 times).   1.25   KENNESAW STATE (Institute   W, 88-54   SDSU has 1-0 in the all-times series and its 34-point margin of victory is the worst the Owsh have suffered since a 35-point loss to No. 9 Greighton 112/4/20).   1.26   KENNESAW STATE (Institute   W, 71-55   SDSU has 1-0 in the all-times series and its 34-point margin of victory is the worst the Owsh have suffered since a 35-point loss to No. 9 Greighton 112/4/20).   1.26   KENNESAW STATE (Institute   W, 71-55   SDSU has 1-0 in the all-times series and its 34-point margin of victory is the worst the Owsh have suffered since a 35-point loss to No. 9 Greighton 112/4/20).   1.26   KENNESAW STATE (Institute   W, 71-55   SDSU has 1-0 in the all-times series and its 34-point margin of victory is the worst the Owsh have suffered since a 35-point loss to No. 9 Greighton 112/4/20).   1.27   KENNESAW STATE (Institute   W, 71-55   SDSU has 1-0 in the all-times series and its 34-point margin of victory is the worst the Owsh have suffered since a	<u>N.11</u>	BRIGHAM YOUNG (YurView)	W, 82-75	» The Aztecs improve to 8-9 against the Cougars in Viejas Arena & have wins in five of the last seven games against Brigham Young.
Arizona Insurance   1, 70-87   Arizona Insurance   1, 70-87   Arizona Insurance   2-5-32 all-time, including the lost two matchups, both in the Maul Invitational coming on 12/3/85.    22	N.15	at Stanford (Pac-12 Network)	W, 74-62	» In its first game agaisnt Stanford since the 1997-98 season, SDSU (1-4) wins its first game in the series.
1.23 ^vs. Arkansas geno or L., 74-78 > The Aztecs are 0-3 vs. Arkansas and the last matchup prior to this year's Maul Invitational coming on 12/3/85. 1.29 LUCHVINE Tecretal W, 95-57 > SOBUS has won 12 of the 19 games in the series, including the last flow straight, the longest win streak in the series. 1.5 TRO Trusted W, 95-57 > Overall SDSU is 26-8 in a series which began in 1927, incl. wins in the last 11 straight. 1.5 TRO Trusted W, 95-57 > Overall SDSU is 26-8 in a series which began in 1927, incl. wins in the last 11 straight. 1.6 1-68 > TRO Trusted W, 95-57 > Overall SDSU is 26-8 in a series which began in 1927, incl. wins in the last 11 straight. 1.6 1-68 > TRO Trusted W, 95-57 > Overall SDSU is 26-8 in a series which began in 1927, incl. wins in the last 11 straight. 1.7 Local More of the State of the State of 1999-00 (5 FG - 11 filmes, 3 FG - 2 times). 1.8 TRO Trusted W, 95-57 > Overall SDSU is 2-8 and in 8-4 point margin of victory is the worst the Owk brow suffered since a 35-point loss to No. 9 Creighton (12/4/20). 1.0 LO SAN DIEGO ptm. W, 62-64 > Aztecs are 13-0 ys. U. C San Diego. SDSU has handed the Tritons to its two lowest scoring games (40 & 46 pts) since 11/21/04. 1.0 LO SAN DIEGO ptm. W, 75-67 > Aztecs 20-2 in lost 22 vs. UNIV (only location); SDSU 13-1 in its lost 14 games vs. UNIV at Thomas & Mack Center. 1.7 Carl Wyoming (ses W, 80-75 > SDSU is 11-1 in lost 12 games vs. Cowboyr segardless of location; The Aztecs were the only visitor to win in the Aztens Auditorium lost year. 1.10 "NEVADA (asson W, 75-64 > SDSU is 11-1 in lost 12 games vs. Cowboyr segardless of location; The Aztecs were the only visitor to win in the Aztens and the Aztens are 24-17 all-lime in games played of location; The Aztens were the only visitor to win in the Aztens and the Aztens are 24-17 all-lime in semi-scape and is 13-1 all-lime at home vs. the Wolf Pack. 1.10 "NEVADA (asson W, 75-64 > SDSU is 11-2 in lost 17 a CSU. Two of the lost four times CSU lost by double digits in Moby Azena, it has been at the hands of	N.21	^vs. Ohio State (ESPN2)	W, 88-77	» San Diego State is 3-1 vs. the Buckeyes, including back-to-back wins in the quarterfinal round of the Maui Jim Maui Invitational.
CORDENTAL (Interest   W, 72-69   SDSU has won 12 of the 19 games in the series, including the last four straight, the longest win streak in the series.	N.22	^vs. Arizona (ESPN)	L, 70-87	» Arizona has won 25-of-32 all-time, including the last two matchups, both in the Maui Invitational.
OCCIDENTIAL Interview W, 95-57 **Noverall SOSU is 26-8 in a serties which began in 1927, Incl. wins in the last 11 straight.  W, 60-55 **No SOBU files series w/ victory (1-1); 6 FGs allowed in the 2nd half are the 3rd fewest in a half since the start of 1999-00 (5 FG - 11 times, 3 FG - 2 times).  W, 60-55 **SOBU files series w/ victory (1-1); 6 FGs allowed in the 2nd half are the 3rd fewest in a half since the start of 1999-00 (5 FG - 11 times, 3 FG - 2 times).  W, 60-55 **SOBU files series w/ victory (1-1); 6 FGs allowed in the 2nd half are the 3rd fewest in a half since the start of 1999-00 (5 FG - 11 times, 3 FG - 2 times).  W, 60-55 **SOBU is 1-0 in the all-times series and its 34-point margin of victory is the worst the Owrs have suffered since a 35-point loss to No. 9 Creighton (12/4/20).  W, 60-56 **AR FORCE (IS) **AR FORCE (IS) **AR FORCE (IS) **AR FORCE (IS) **Wy (IS) **AR FORCE (IS) **AR	N.23	^vs. Arkansas (ESPN)	ot-L, 74-78	» The Aztecs are 0-3 vs. Arkansas and the last matchup prior to this year's Maui Invitational coming on 12/3/85.
No. 10. 10. 10. 10. 10. 10. 10. 10. 10. 10	N.29	UC IRVINE (YurView)	W, 72-69	» SDSU has won 12 of the 19 games in the series, including the last four straight, the longest win streak in the series.
Proceedings of the Company of the Azters & Goels are 7-7 all-time & SDSU is 2-3 on a neutral court	D.2	OCCIDENTAL (YurView)	W, 95-57	» Overall SDSU is 26-8 in a series which began in 1927, incl. wins in the last 11 straight.
New New Notation   New New New New New New New New State   New New New State   New New New State   New	D.5	TROY (YurView)	W, 60-55	» SDSU ties series w/victory (1-1); 6 FGs allowed in the 2nd half are the 3rd fewest in a half since the start of 1999-00 (5 FG - 11 times, 3 FG - 2 times).
2.0 UC SAN DIEGO (53)  W, 62-46  **Aztecs are 13-0 vs. UC San Diego. SDSU has handed the Tritons to its two lowest scoring games (40 & 46 pts) since 11/21/04.  2.28 *AIR FORCE (53)  W, 71-55  **SDSU is 35-6 vs. Air Force in games played in San Diego; Aztecs are 16-0 in Vieiga against the Falcons since the 2005 season.  3.31 *at UNIV (ras)  W, 75-67  **Aztecs 20-2 in lost 22 vs. UNIV (rany location); DSSU 13-1 in its lost 14 games vs. UNIV at Thomas & Mack Center.  **TOWN MEXICO (asson)  W, 75-64  **SDSU is 11-1 in lost 12 games vs. Cowboys regardless of location; The Aztecs were the only visitor to win in the Arena-Auditorium lost year.  1.14 *NEW MEXICO (asson)  U, 76-67  **The Aztecs 16-game home win streak snapped on Jan. 1, SDSU is 7-2 in lost nine vs. UNIM at home.  1.18 *at Colorado State (55)  **The Aztecs 16-game home win streak snapped on Jan. 1, SDSU is 7-2 in lost nine vs. UNIM at home.  1.25 *UTAH STATE (asson)  W, 70-60  **The Aztecs are 24-17 all-time in games played at USAFA, Aztecs are 7-2 in last nine visits to the Academy, including wins in its last four in a row.  2.26 *SAN JOSE STATE (93)  W, 72-51  **The Aztecs are 32-8 all-time vs. SUSU or home and 14-1 in their lost 15, including 10 in a row.  3.28 *SAN JOSE STATE (93)  W, 72-52  **SDSU is 29-0 vs. Utah State at home against plane and 14-1 in their lost 15, including 10 in a row.  3.29 *SDSU state (55)  **The Aztecs are 32-8 all-time vs. SUSU or home and 14-1 in their lost 15, in games played at Lawfor Events Center.  3.20 *SDSU from the Academy in streak, regardless of location, snapped; The Aztecs are 6-5 in games played at Lawfor Events Center.  3.3 *BOISE STATE (93)  W, 72-52  **SDSU is 49-4 at USAI in the MW era & snapped at three goame losing stock in Logan, its longest losing streak on the Aggies home floor.  3.10 *UNIV rean  W, 82-71  **SDSU had gone 342 days without a loss & hod a 26-game win streak, snapped the lust fine INIV was in Viejas (2-22-20), SDSU is 4.7 all-time in Boise and hove only come oway with a win at Extres Mult	D.10	#vs. Saint Mary's (ESPN+)	L, 61-68	» The Aztecs & Gaels are 7-7 all-time & SDSU is 2-3 on a neutral court
**AIR FORCE (#S1) W, 71-55 **SDSU is 35-6 vs. Air Force in games played in San Diego; Aztecs are 16-0 in Viejas against the Falcons since the 2005 season.  **AIR FORCE (#S1) W, 76-67 **Aztecs 20-2 in last 22 vs. UNLV (any location); SDSU 13-1 in its last 14 games vs. UNLV at Thomas & Mack Center.  **AT Wyoming (as) W, 80-75 **SDSU is 11-1 in last 12 games vs. Cowboys regardless of location; The Aztecs were the only visitor to win in the Arena-Auditorium last year.  **NEW MEXICO (#S890) L, 67-76 **NE Aztecs 16-game home win streak snapped on Jan. 1, SDSU is 7-2 in last nine vs. UNM at home.  **NEW MEXICO (#S890) L, 67-76 **The Aztecs 16-game home win streak snapped on Jan. 1, SDSU is 7-2 in last nine vs. UNM at home.  **NEW MEXICO (#S890) L, 67-76 **NE Aztecs 16-game home win streak snapped on Jan. 1, SDSU is 7-2 in last nine vs. UNM at home.  **NEW MEXICO (#S890) L, 67-76 **The Aztecs 17-2 in list last 17 at CSU. Two of the last four times CSU lost by double digits in Moby Arena, it has been at the hands of the Aztecs.  **SDSU is 12-5 in its last 17 at CSU. Two of the last four times CSU lost by double digits in Moby Arena, it has been at the hands of the Aztecs.  **SDSU is 9-0 vs. Utah State (#S890) W, 70-60 **The Aztecs are 28-417 all-time in games played at USAFA; Aztecs are 7-2 in last nine visits to the Azdeam, in last since visits to the Azdeam, in last since visits to the Azdeam wins are by double digits.  **SDSU is 9-0 vs. Utah State (#S890) U, 72-51 **SDSU is 9-0 vs. Utah State at home since Aggies joined the league in '13-14 & eight of those nine wins are by double digits.  **SDSU is 5-14 in USU at home and 14-1 in their last 15, including 10 in a row.  **SDSU is 4-6-75 **SDSU 9-9 game win streak, regardless of location, snapped; The Aztecs are 6-5 in games played at Lawlor Events Center.  **SDSU is 4-6-75 **SDSU is 4-7 all-time at home against the Broncos; 20-point loss is the second worst MW loss for BSU since joined the league in 2011-12.  **SDSU is 5-4 at USU in the MW era & snapped at three goame	D.12	KENNESAW STATE (YurView)	W, 88-54	» SDSU is 1-0 in the all-times series and its 34-point margin of victory is the worst the Owls have suffered since a 35-point loss to No. 9 Creighton (12/4/20).
**************************************	D.20	UC SAN DIEGO (FS1)	W, 62-46	» Aztecs are 13-0 vs. UC San Diego. SDSU has handed the Tritons to its two lowest scoring games (40 & 46 pts) since 11/21/04.
*** **********************************	D.28	*AIR FORCE (FS1)	W, 71-55	» SDSU is 35-6 vs. Air Force in games played in San Diego; Aztecs are 16-0 in Viejas against the Falcons since the 2005 season.
**NEVADA (asssi) W, 75-64 **SDSU is 11-0 vs. Nevada at home in the MW era and is 13-1 all-time at home vs. the Wolf Pack.  **NEW MEXICO (asssi) L, 67-76 **The Aztecs 16-game home win streak snapped on Jan. 1, SDSU is 7-2 in lost nine vs. UNM at home.  **It Colorado State (#51) of LW, 82-76 **SDSU is 12-5 in its last 17 at CSU. Two of the last four times CSU lost by double digits in Moby Arena, it has been at the hands of the Aztecs.  **It Air Force (asssi) W, 70-60 **The Aztecs are 24-17 all-time in games played at USAFA; Aztecs are 7-2 in last nine visits to the Academy, including wins in its last four in a row.  **It Air Force (asssi) W, 85-75 **SDSU is 9-0 vs. Utah State at home since Aggies joined the league in '13-14 & eight of those nine wins are by double digits.  **It Air Force (asssi) W, 72-51 **The Aztecs are 32-8 all-time vs. SJSU at home and 14-1 in their last 15, including 10 in a row.  **It Nevada (asssi) L, 66-75 **SDSU 9-game win streak, regardless of location, snapped; The Aztecs are 6-5 in games played at Lawlor Events Center.  **BOISE STATE (151) W, 72-52 **San Diego State is 10-3 all-time at home against the Broncos; 20-point loss is the second worst MW loss for BSU since joined the league in 2011-12.  **BOISE STATE (151) W, 72-52 **SDSU is 5-4 at USU in the MW era & snapped at hree gaame bions stake in Logan, its longest losing streak on the Aggies home floor.  **UNLV (1709) W, 82-71 **SDSU had gone 342 days without a loss & had a 26-game win streak snapped the last time UNIV was in Viejas (2-2-2-20). SDSU is 8-1 in the last 9 in VA.  **OLORADO STATE (1659) W, 77-58 **SDSU has won 10 of the last 12 meetings regardless of location; 20-4 vs. Colorado State all-time in Viejas Arena.  **OLORADO STATE (1659) W, 77-58 **SDSU has won 10 of the last 12 meetings regardless of location; 20-4 vs. Colorado State all-time in Viejas Arena.  **OLORADO STATE (1659) W, 77-59 **SDSU has won 10 of the last 12 meetings regardless of location; 20-4 vs. Colorado State all-time in Viejas Arena.  **OLORADO STATE (	D.31	*at UNLV (CBS)	W, 76-67	» Aztecs 20-2 in last 22 vs. UNLV (any location); SDSU 13-1 in its last 14 games vs. UNLV at Thomas & Mack Center.
**************************************	<u>J.7</u>	*at Wyoming (CBS)	W, 80-75	» SDSU is 11-1 in last 12 games vs. Cowboys regardless of location; The Aztecs were the only visitor to win in the Arena-Auditorium last year.
**************************************	<u>J.10</u>	*NEVADA (CBSSN)	W, 75-64	» SDSU is 11-0 vs. Nevada at home in the MW era and is 13-1 all-time at home vs. the Wolf Pack.
*** **********************************	<u>J.14</u>	*NEW MEXICO (CBSSN)	L, 67-76	» The Aztecs 16-game home win streak snapped on Jan. 1, SDSU is 7-2 in last nine vs. UNM at home.
**************************************	<u>J.18</u>	*at Colorado State (FS1)	ot-W, 82-76	» SDSU is 12-5 in its last 17 at CSU. Two of the last four times CSU lost by double digits in Moby Arena, it has been at the hands of the Aztecs.
**SAN JOSE STATE (#S1) W, 72-51 **The Aztecs are 32-8 all-time vs. SJSU at home and 14-1 in their last 15, including 10 in a row.  **JOSE STATE (#S1) U, 72-52 **SOSDU 9-game win streak, regardless of location, snapped; The Aztecs are 6-5 in games played at Lawlor Events Center.  **JOSE STATE (#S1) U, 72-52 **Son Diego State is 10-3 all-time at home against the Broncos; 20-point loss is the second worst MW loss for BSU since joined the league in 2011-12.  **JOSEU is 5-4 at USU in the MW era & snapped a three goame losing steak in Logan, its longest losing streak on the Aggies home floor.  **JOSEU is 5-4 at USU in the MW era & snapped a three goame losing steak in Logan, its longest losing streak on the Aggies home floor.  **JOSEU is 5-4 at USU in the MW era & snapped a three goame losing steak in Logan, its longest losing streak on the Aggies home floor.  **JOSEU is 5-4 at USU in the MW era & snapped at three goame losing steak in Logan, its longest losing streak on the Aggies home floor.  **JOSEU is 5-4 at USU in the MW era & snapped at three goame losing steak in Logan, its longest losing streak on the Aggies home floor.  **JOSEU is 8-1 at In the last 9 in VA.  **JOSEU is 4-7 all the last 1941, SDSU is 26-33 in Fresno, but in the 14 games since the Save Mart Center opened the Aztecs are 10-4.  **JOSEU IS 4-7 all the last 12 meetings regardless of location; 20-4 vs. Colorado State all-time in Viejas Arena.  **JOSEU IS 4-7 all the in Boise and have only come away with a win at ExtraMile Arena once in its last six visits.  **JOSEU IS 4-7 all the in Boise and have only come away with a win at ExtraMile Arena once in its last six visits.  **JOSEU IS 4-7 all the in Boise and have only come away with a win at ExtraMile Arena once in its last six visits.  **JOSEU IS 4-7 all the in Boise and have only come away with a win at ExtraMile Arena once in its last six visits.  **JOSEU IS 4-7 all the in Boise and have only come away with a win at ExtraMile Arena once in its last six visits.  **JOSEU IS 4-7 all the in Boise Sta	J.21	*at Air Force (CBSSN)	W, 70-60	» The Aztecs are 24-17 all-time in games played at USAFA; Aztecs are 7-2 in last nine visits to the Academy, including wins in its last four in a row.
*at Nevada (asssiv) L, 66-75 *SDSU 9-game win streak, regardless of location, snapped; The Aztecs are 6-5 in games played at Lawlor Events Center.  *BOISE STATE (rS1) W, 72-52 *S an Diego State is 10-3 all-time at home against the Broncos; 20-point loss is the second worst MW loss for BSU since joined the league in 2011-12.  *BOSU is 5-4 at USU in the MW era & snapped a three goame losing steak in Logan, its longest losing streak on the Aggies home floor.  *UNLV (rexx) W, 82-71 *SDSU had gone 342 days without a loss & had a 26-game win streak snapped the last time UNLV was in Viejas (2-22-20). SDSU is 8-1 in the last 9 in VA.  *SDSU had gone 342 days without a loss & had a 26-game win streak snapped the last time UNLV was in Viejas (2-22-20). SDSU is 8-1 in the last 9 in VA.  *SDSU had gone 342 days without a loss & had a 26-game win streak snapped the last time UNLV was in Viejas (2-22-20). SDSU is 8-1 in the last 9 in VA.  *SDSU had gone 342 days without a loss & had a 26-game win streak snapped the last fime UNLV was in Viejas (2-22-20). SDSU is 8-1 in the last 9 in VA.  *SDSU had gone 342 days without a loss & had a 26-game win streak snapped the last fime UNLV was in Viejas (2-22-20). SDSU is 8-1 in the last 9 in VA.  *SDSU had gone 342 days without a loss & had a 26-game win streak snapped the last fime UNLV was in Viejas (2-22-20). SDSU is 8-1 in the last 9 in VA.  *SDSU had gone 342 days without a loss & had a 26-game win streak snapped the last fime UNLV was in Viejas (2-22-20). SDSU is 8-1 in the last 9 in VA.  *SDSU had gone 342 days without a loss & had a 26-game win streak snapped the last fime UNLV was in Viejas (2-22-20). SDSU is 8-1 in the last 9 in VA.  *SDSU is 40-104 Lime in Boise and have only come away with a win at ExtraMile Arena once in its last six visits.  *Authorized Constant (QSSN)  *WYOMING (QSSN) W, 67-50 *SDSU is 40-17 all-time in Boise and have only come away with a win at ExtraMile Arena once in its last six visits.  *Authorized Constant (QSSN) W, 64-61 *SDSU is 40-17 all-time a	J.25	*UTAH STATE (CBSSN)	W, 85-75	» SDSU is 9-0 vs. Utah State at home since Aggies joined the league in '13-14 & eight of those nine wins are by double digits.
**BOISE STATE (FS1) W, 72-52 San Diego State is 10-3 all-time at home against the Broncos; 20-point loss is the second worst MW loss for BSU since joined the league in 2011-12.  **BOISE STATE (FS1) W, 63-61 SDSU is 5-4 at USU in the MW era & snapped a three goame losing steak in Logan, its longest losing streak on the Aggies home floor.  **UNLV (FOX) W, 82-71 SDSU had gone 342 days without a loss & had a 26-game win streak snapped the last time UNLV was in Viejas (2-22-20). SDSU is 8-1 in the last 9 in VA.  **SDSU has won 10 of the last 12 meetings regardless of location; 20-4 vs. Colorado State all-time in Viejas Arena.  **SDSU has won 10 of the last 12 meetings regardless of location; 20-4 vs. Colorado State all-time in Viejas Arena.  **SDSU has won 10 of the last 12 meetings regardless of location; 20-4 vs. Colorado State all-time in Viejas Arena.  **SOSU has won 10 of the last 12 meetings regardless of location; 20-4 vs. Colorado State all-time in Viejas Arena.  **SOSU has won 10 of the last 12 meetings regardless of location; 20-4 vs. Colorado State all-time in Viejas Arena.  **SOSU has won 10 of the last 12 meetings regardless of location; 20-4 vs. Colorado State all-time in Viejas Arena.  **SOSU has won 10 of the last 12 meetings regardless of location; 20-4 vs. Colorado State all-time in Viejas Arena.  **SOSU has won 10 of the last 12 meetings regardless of location; 20-4 vs. Colorado State all-time in Viejas Arena.  **SOSU has won 10 of the last 12 meetings regardless of location; 20-4 vs. Colorado State all-time in Viejas Arena.  **SOSU has won 10 of the last 12 meetings regardless of location; 20-4 vs. Colorado State all-time in Viejas Arena.  **SOSU has won 10 of the last 12 meetings regardless of location; 20-4 vs. Colorado State all-time in Viejas Arena.  **SOSU has won 10 of the last 12 meetings regardless of location; 20-4 vs. Colorado State all-time in Viejas Arena.  **SOSU has won 10 of the last 12 meetings regardless of location; 20-4 vs. Colorado State all-time in Viejas Arena.  **SOSU has w	J.28	*SAN JOSE STATE (FS1)	W, 72-51	» The Aztecs are 32-8 all-time vs. SJSU at home and 14-1 in their last 15, including 10 in a row.
*at Utah State (GBSSM) W, 63-61 * SDSU is 5-4 at USU in the MW era & snapped a three goame losing steak in Logan, its longest losing streak on the Aggies home floor.  **INLV (FOX) W, 82-71 * SDSU had gone 342 days without a loss & had a 26-game win streak snapped the last time UNLV was in Viejas (2-22-20). SDSU is 8-1 in the last 9 in VA.  **INLV (FOX) W, 45-43 * Dating back to 1941, SDSU is 26-33 in Fresno, but in the 14 games since the Save Mart Center opened the Aztecs are 10-4.  **COLORADO STATE (GBSSM) W, 77-58 * SDSU has won 10 of the last 12 meetings regardless of location; 20-4 vs. Colorado State all-time in Viejas Arena.  **SAN Diego State is 7-3 in the 10 regular-season games between the teams when the Aztecs have been nationally ranked, all since the 2010-11 season.  **At New Mexico (GBSSM) W, 73-71 * SDSU is 4-7 all-time in Boise and have only come away with a win at ExtraMile Arena once in its last six visits.  **WYOMING (GBSSM) W, 67-50 * San Diego State closed the regular season against Wyoming for the first time in the MW era & is 31-11 vs. the Cowboys in San Diego.  **Mountain West Championship (Thomas & Mack Center; Las Vegas, Nev.)  **MOUNTAIN West Classin) W, 64-61 * San Diego State has won 16 straight conference tournament opener which is the fourth longest streak in the nation.  **SOSU is 40-17 all-time at the MW Championship, representing the best overall record in the event in league history.	J.31	*at Nevada (CBSSN)	L, 66-75	» SDSU 9-game win streak, regardless of location, snapped; The Aztecs are 6-5 in games played at Lawlor Events Center.
**UNLV (FOX) W, 82-71 **SDSU had gone 342 days without a loss & had a 26-game win streak snapped the last time UNLV was in Viejas (2-22-20). SDSU is 8-1 in the last 9 in VA.  **Terson State (G858N) W, 45-43 **Dating back to 1941, SDSU is 26-33 in Fresno, but in the 14 games since the Save Mart Center opened the Aztecs are 10-4.  **COLORADO STATE (G858N) W, 77-58 **SDSU has won 10 of the last 12 meetings regardless of location; 20-4 vs. Colorado State all-time in Viejas Arena.  **SDSU has won 10 of the last 12 meetings regardless of location; 20-4 vs. Colorado State all-time in Viejas Arena.  **SDSU has won 10 of the last 12 meetings regardless of location; 20-4 vs. Colorado State all-time in Viejas Arena.  **SDSU has won 10 of the last 12 meetings regardless of location; 20-4 vs. Colorado State all-time in Viejas Arena.  **SDSU has won 10 of the last 12 meetings regardless of location; 20-4 vs. Colorado State all-time in Viejas Arena.  **SDSU has won 10 of the last 12 meetings regardless of location; 20-4 vs. Colorado State all-time in Viejas Arena.  **SDSU is 4-7 all-time in Boise and have only come away with a win at ExtraMile Arena once in its last six visits.  **WYOMING (G858N) W, 67-50 **San Diego State closed the regular season against Wyoming for the first time in the MW era & is 31-11 vs. the Cowboys in San Diego.  **Mountain West Championship (Thomas & Mack Center; Las Vegas, Nev.)*  **MOUNTAIN West Championship (Thomas & Mack Center; Las Vegas, Nev.)*  **San Deigo State has won 16 straight conference tournament opener which is the fourth longest streak in the nation.  **SDSU is 40-17 all-time at the MW Championship, representing the best overall record in the event in league history.	F.3	*BOISE STATE (FS1)	W, 72-52	» San Diego State is 10-3 all-time at home against the Broncos; 20-point loss is the second worst MW loss for BSU since joined the league in 2011-12.
**at Fresno State (GSSSN) W, 45-43 ** Dating back to 1941, SDSU is 26-33 in Fresno, but in the 14 games since the Save Mart Center opened the Aztecs are 10-4.  **COLORADO STATE (GSSN) W, 77-58 ** SDSU has won 10 of the last 12 meetings regardless of location; 20-4 vs. Colorado State all-time in Viejas Arena.  **At New Mexico (GSSN) W, 73-71 ** San Diego State is 7-3 in the 10 regular-season games between the teams when the Aztecs have been nationally ranked, all since the 2010-11 season.  **At Boise State (GSSN) L, 60-66 ** SDSU is 4-7 all-time in Boise and have only come away with a win at ExtraMile Arena once in its last six visits.  **At PWYOMING (GSSN) W, 67-50 ** San Diego State closed the regular season against Wyoming for the first time in the MW era & is 31-11 vs. the Cowboys in San Diego.  **Mountain West Championship (Thomas & Mack Center; Las Vegas, Nev.)  **M.9 [8] Colorado State (QF) (GSSN) W, 64-61 ** San Diego State has won 16 straight conference tournament opener which is the fourth longest streak in the nation.  **M.00 [5] San Jose State (GSSN) 6:30 p.m PT ** SDSU is 40-17 all-time at the MW Championship, representing the best overall record in the event in league history.	F.8	*at Utah State (CBSSN)	W, 63-61	» SDSU is 5-4 at USU in the MW era & snapped a three goame losing steak in Logan, its longest losing streak on the Aggies home floor.
**COLORADO STATE (GBSSM) W, 77-58 **SDSU has won 10 of the last 12 meetings regardless of location; 20-4 vs. Colorado State all-time in Viejas Arena.  **Som Diego State is 7-3 in the 10 regular-season games between the teams when the Aztecs have been nationally ranked, all since the 2010-11 season.  **Tat New Mexico (GBSSM) W, 73-71 **Sam Diego State is 7-3 in the 10 regular-season games between the teams when the Aztecs have been nationally ranked, all since the 2010-11 season.  **Tat New Mexico (GBSSM) L, 60-66 **SDSU is 4-7 all-time in Boise and have only come away with a win at ExtraMile Arena once in its last six visits.  **WYOMING (GBSSM) W, 67-50 **Sam Diego State closed the regular season against Wyoming for the first time in the MW era & is 31-11 vs. the Cowboys in Sam Diego.  **Mountain West Championship (Thomas & Mack Center; Las Vegas, Nev.)*  **M.9 [8] Colorado State (QF) (GBSSM) W, 64-61 **Sam Deigo State has won 16 straight conference tournament opener which is the fourth longest streak in the nation.  **M.10 [5] Sam Jose State (GBSSM) 6:30 p.m PT **SDSU is 40-17 all-time at the MW Championship, representing the best overall record in the event in league history.	E11	*UNLV (FOX)	W, 82-71	» SDSU had gone 342 days without a loss & had a 26-game win streak snapped the last time UNLV was in Viejas (2-22-20). SDSU is 8-1 in the last 9 in VA.
*at New Mexico ((855N) W, 73-71 SDSU is 4-7 all-time in Boise and have only come away with a win at ExtraMile Arena once in its last six visits.  *at Boise State ((855N) L, 60-66 SDSU is 4-7 all-time in Boise and have only come away with a win at ExtraMile Arena once in its last six visits.  *Authorized (1855N) W, 67-50 SDSU is 4-7 all-time in Boise and have only come away with a win at ExtraMile Arena once in its last six visits.  *Authorized (1855N) W, 67-50 SDSU is 4-7 all-time in Boise and have only come away with a win at ExtraMile Arena once in its last six visits.  *Authorized (1855N) W, 67-50 SDSU is 4-7 all-time at closed the regular season against Wyoming for the first time in the MW era & is 31-11 vs. the Cowboys in San Diego.  *Authorized (1855N) W, 64-61 SDSU is 4-7 all-time at the MW Championship, representing the best overall record in the event in league history.	<u>F.15</u>	*at Fresno State (CBSSN)	W, 45-43	» Dating back to 1941, SDSU is 26-33 in Fresno, but in the 14 games since the Save Mart Center opened the Aztecs are 10-4.
*at Boise State ((RSSN) L, 60-66 » SDSU is 4-7 all-time in Boise and have only come away with a win at ExtraMile Arena once in its last six visits.  M.4 *WYOMING ((RSSN) W, 67-50 » San Diego State closed the regular season against Wyoming for the first time in the MW era & is 31-11 vs. the Cowboys in San Diego.  Mountain West Championship (Thomas & Mack Center; Las Vegas, Nev.)  M.9 [8] Colorado State (QF) ((RSSN) W, 64-61 » San Deigo State has won 16 straight conference tournament opener which is the fourth longest streak in the nation.  M.10 [5] San Jose State ((RSSN) 6:30 p.m PT » SDSU is 40-17 all-time at the MW Championship, representing the best overall record in the event in league history.	F.21	*COLORADO STATE (CBSSN)	W, 77-58	» SDSU has won 10 of the last 12 meetings regardless of location; 20-4 vs. Colorado State all-time in Viejas Arena.
M.4 *WYOMING (GBSSN) W, 67-50 » San Diego State closed the regular season against Wyoming for the first time in the MW era & is 31-11 vs. the Cowboys in San Diego.  Mountain West Championship (Thomas & Mack Center; Las Vegas, Nev.)  M.9 [8] Colorado State (QF) (GBSSN) W, 64-61 » San Deigo State has won 16 straight conference tournament opener which is the fourth longest streak in the nation.  M.10 [5] San Jose State (GBSSN) 6:30 p.m PT » SDSU is 40-17 all-time at the MW Championship, representing the best overall record in the event in league history.	F.25	*at New Mexico (CBSSN)	W, 73-71	» San Diego State is 7-3 in the 10 regular-season games between the teams when the Aztecs have been nationally ranked, all since the 2010-11 season.
Mountain West Championship (Thomas & Mack Center; Las Vegas, Nev.)  M.9 [8] Colorado State (QF) ((8558)) W, 64-61 » San Deigo State has won 16 straight conference tournament opener which is the fourth longest streak in the nation.  M.10 [5] San Jose State ((858)) 6:30 p.m PT » SDSU is 40-17 all-time at the MW Championship, representing the best overall record in the event in league history.	F.28	*at Boise State (CBSSN)	L, 60-66	» SDSU is 4-7 all-time in Boise and have only come away with a win at ExtraMile Arena once in its last six visits.
M.9 [8] Colorado State (QF) (CBSSN) W, 64-61 » San Deigo State has won 16 straight conference tournament opener which is the fourth longest streak in the nation.  M.10 [5] San Jose State (CBSSN) 6:30 p.m PT » SDSU is 40-17 all-time at the MW Championship, representing the best overall record in the event in league history.	M.4	*WYOMING (CBSSN)	W, 67-50	» San Diego State closed the regular season against Wyoming for the first time in the MW era & is 31-11 vs. the Cowboys in San Diego.
M.10 [5] San Jose State (CRSSN) 6:30 p.m PT SDSU is 40-17 all-time at the MW Championship, representing the best overall record in the event in league history.	Mounta	iin West Championship (Thoma	s & Mack Cente	r; Las Vegas, Nev.)
	<u>M.9</u>	[8] Colorado State (QF) (CBSSN)	W, 64-61	» San Deigo State has won 16 straight conference tournament opener which is the fourth longest streak in the nation.
M.11 Championship (CBS) 3 p.m. PT » San Diego State has won a Mountain West-high 15 conference crowns (nine regular season, six tournament).	<u>M.10</u>	[5] San Jose State (CBSSM)	6:30 p.m PT	» SDSU is 40-17 all-time at the MW Championship, representing the best overall record in the event in league history.
the state of the s	<u>M.11</u>	Championship (CBS)	3 p.m. PT	» San Diego State has won a Mountain West-high 15 conference crowns (nine regular season, six tournament).
» San Diego State is in search of its 7th MW tournament championship having won tourney titles in 2002, 2006, 2010, 2011, 2018, and 2021.				» San Diego State is in search of its 7th MW tournament championship having won tourney titles in 2002, 2006, 2010, 2011, 2018, and 2021.

<sup>^ -</sup> Maui Jim Maui Invitational, Lahaina Civic Center, Lahaina, Maui; # - Jerry Colangelo Classic, Footprint Center, Phoenix, Ariz.; \* - Mountain West game. All times local to the site. Games and times are subject to change.

five-plus seasons as head coach, he has led the Aztecs to five conference titles, a 144-46 (75.8 percent) overall record and has already been named the national coach of the year and twice named Mountain West Conference Coach of the Year. Among first time head coaches who started in the 2017-18 season, Dutcher's 143 wins are the most in the nation.

#### THE AWARDS

- Senior guard Matt Bradley earned first-team all-conference honors in voting by the league's coaches and media that regularly cover the
  Mountain West. Bradley is averaging 13.0 points, 3.9 rebounds and 2.2 assists per game for the season and led the Aztecs in the regular
  season in points (390), points per game (13.0), field goal (138), field goal attempts (335), and 3-point field goal attempts (129). He was
  second in 3-point field goals (48), free throws (66) and free throw attempts (83), as well as third in assists (66) and fourth in steals (22).
- Senior forward Nathan Mensah earned his second straight Mountain West Conference Defensive Player of the Year honors from the
  coaches. In addition, he was named an all-defensive team member in both the coaches and media polls and was a third-team and honorable
  mention all-league designee from the coaches and media, respectively. Mensah finished the regular season the No. 2 shot blocker, No. 6 shot
  blocker and No. 10 rebounder in the league. He has 217 blocks in his career, second in program history and is the No. 10-ranked active shot
  blocker in Division I.
- Junior guard Lamont Butler earned inclusion on the All-Defensive Team and was a third-team all-league honors as voted on by the
  conference's coaches. He ranks fourth, 11th and 12th in the league in steals, averaging 1.63 per game, assists-to-turnover ratio at 1.61:1,
  and 3.27 assists, respectively.
- Senior guard Darrion Trammell and senior forward Aguek Arop, garnered honorable mention all-league honors from the media. Trammell, in his first season as an Aztec, paced the team in assists (63) in conference games, was second in steals (19), and tied for third on the team in scoring (7.8 ppg). In Mountain West Conference games, he ranked No. 4 in assist-to-turnover ratio and No. 10 in assists. Arop was the team's top field goal percentage shooter in Mountain West games (.605), No. 2 in blocks (13), and shot 80.0 percent from the line. What doesn't show up for Arop in any box score or stat sheet is all the little things he does that help the Aztecs win game...diving on the floor for

#### **MEDIA RELATIONS**

#### MEDIA RELATIONS OFFICE

Fowler Athletics Center 5302 55th Street, Suite 3014 San Diego, CA 92182 Office: 619.594.5547 Fax: 619.582.6541

#### **RICHARD STERN**

**Assistant Athletic Director - Media Relations** 

Coaching Staff & Student-Athlete Interviews E-Mail: rstern@sdsu.edu Office: 619.594.5548 Cell: 408.318.8111

#### JENNA MEYER

**Media Relations Coordinator** 

E-Mail: jameyer@sdsu.edu Office: 619.594.5547

#### SERIES VS. SAN JOSE STATE

SERIES VS. SAIN JUSE STATE									
	Diego State leads, 46-35								
<b>Home</b> (Viej	as Arena)	32-8	3 (12-0)						
Away (The	Event Center)	13-2	26 (6-4)						
Neutral (T	nomas & Mack)	1	-1 (0-0)						
SDSU as Top	<b>25 Team</b> 2-0	(H: 1-0,	A: 1-0)						
	SJSU Team								
	San Diego S								
	<b>SJSU</b> 10-0	(H: 7-0,	A: 3-0)						
	SJ Location		Score						
D.22.36	San Jose	L	32-34						
D.23.36	San Jose	W	37-35						
M.3.39	San Diego	W	38-33						
M.4.39	San Diego	W	57-28						
M.1.40	*San Jose	L	27-46						
M.2.40	*San Jose	L	18-31						
J.20.41	*San Diego	L	27-44						
J.21.41	*San Diego	W	50-39						
F.24.41	*San Jose	L	48-53						
<u>F.25.41</u>	*San Jose	L	37-41						
M.2.42	*San Diego	W	35-33						
M.3.42	*San Diego	W	40-34						
M.4.42	*San Diego	L	45-46						
M.5.42	*San Diego	W	66-47						
J.11.46	San Jose	W	40-32						
J.12.46	San Jose	L	40-51						
F.22.46	San Diego	W	54-42						
F.23.46	San Diego	W	47-35						
J.13.47	*San Jose	L	25-48						
F.17.47	*San Diego	W	42-39						
F.9.48	*San Diego	L	39-55						
M.1.48	*San Jose	L	<u>49-61</u>						
J.7.49	*San Diego	2ot-L	52-55						
<u>F.5.49</u>	*San Jose	<u>L</u>	55-65						
J.13.50	*San Diego	L	52-60						
F.17.50	*San Jose	<u>L</u>	48-59						
F.23.51	San Jose	L	37-68						
F.24.51 F.29.52	San Jose	<u>L</u> 	46-50 53-64						
M.1.52	San Diego San Diego	W	61-60						
M.1.52 F.27.53	San Jose	vv L	54-66						
F.28.53	San Jose	L	61-77						
J.28.55	*San Jose	L	46-59						
D.19.55	San Diego	W	57-50						
F.1.58	San Jose	<u>''</u>	60-63						
D.12.58	San Diego (PO)	W	63-50						
J.31.59	San Jose	ï	39-48						
J.30.60	San Jose	ī	52-57						
J.31.70	*San Diego (PG)	W	85-74						
F.14.70	*San Jose	W	85-74						
J.29.71	*San Jose	W	102-83						
F.12.71	*San Diego (PG)		15-102						
J.29.72	*San Jose	ot-L	63-65						
F.19.72	*San Diego (PG)	W	80-73						
J.6.73	*San Jose	Ĺ	50-52						
F.17.73	*San Diego (PG)	W	76-73						
J.10.74	*San Jose	L	69-81						
M.2.74	*San Diego (PG)	W	73-71						
F.8.75	*San Jose	L	73-77						
F.13.75	*San Diego (PG)	W	95-77						
F.5.76	*San Jose	W	73-71						
F.14.76	*San Diego (PG)	L	74-82						
M.6.76	N-Stockton (SF) (PC)	W	67-64						
J.22.77	*San Diego (PG)	W	88-80						

loose balls, keeping plays alive on the glass, and being one of the team's most physical defenders.

- Once again this season, San Diego State is trending as one of the nation's best in defense. At the end of the regular season, according to KenPom, the Aztecs are 15th in 3-point percentage defense (29.8) and 34th in scoring defense (64.4), No. 53 in steals percentage (11.1), and 11th in adjusted defensive efficiency (94.0).
- San Diego State is 72-4 since March 15, 2019 when it scores at least 60 but less than 70 points.
- San Diego State has won 40 consecutive games when shooting 50 percent or better from the field.
- San Diego State is 75-4 the last 79 times it has outrebounded its opponent.
- San Diego State has won 17 straight games when it attempts more free throws than its opponent.
- San Diego State is 10-2 this season and 31-6 in his career when Adam Seiko hits multiple 3-pointers in a game.
- San Diego State is 20-3 in Keshad Johnson's career when he scores 10 or more points.
- San Diego State is 16-2 in Nathan Mensah's career when he reaches double figures in rebounds.

#### **SAN DIEGO STATE'S RESUME**

Below is a look at some highlights from San Diego State's NCAA tournament resume (through the games of March 7).

- The Aztecs have impressive metrics, including 16th in the NET (tops in the MWC), 15th in KenPom (tops in the MWC), 11th in T-Rank (tops in the MWC) and 33rd in Sagarin Rating (tops in the MWC).
- San Diego State has played the 10th toughest schedule in the nation based on its opponent's NET ranking.
- San Diego State has a 9-6 record in Quad 1 and Quad 2 games this year.
- San Diego State has quality wins, including a 20-point win over No. 27 Boise State (72-52), a 9-point win over No. 36 Nevada (74-65), a 10-point home win over No. 22 Utah State (85-75) and a 63-61 win at Utah State, a two-point win at No. 50 New Mexico (73-71), an 11-point neutral court win over No. 57 Ohio State (88-77), a pair of wins over No. 90 UNLV - 9-points (76-67 in Las Vegas and an 11-point (82-71) in San Diego, and a 7-point win over No. 84 Brigham Young (82-75).
- San Diego State has played the fewest number of regular-season Quad 4 games, two, in the nation. Only one program, other than San Diego State, has played less than three Quad 4 games No. 18 Arkansas.
- The Aztecs are 4-5 in Q1 games, but it is worth noting that only two of those nine games were played at home.
- San Diego State has lost only two true road games (NET No. 27 Boise State & No. 36 Nevada) and one home loss (No. 50 New Mexico).
- San Diego State has suffered three losses on a neutral floor (vs. NET No. 10 Saint Mary's, NET No. 11 Arizona & NET No. 18 Arkansas).

#### **LAST TIME OUT**

Postgame notes from San Diego State's 64-61 victory over Colorado State in the quarterfinal round Thursday.

- San Diego State wins its 25th game of the season, marking the ninth time the Aztecs have won at least 25 games in a season (also 2019-20, 2015-16, 2014-15, 2013-14, 2011-12, 2010-11, 2009-10 and 2008-09).
- San Diego State wins its 16th consecutive conference tournament opening game, tied with New Mexico State for the third-longest active streak in the country (Gonzaga, 26; Akron, 17 entering tonight's MAC guarterfinal game).
- San Diego State wins its 43rd game at Thomas & Mack Center since the start of the 2008-09 campaign. That is the most victories by any team in the nation in any venue in which it has not played a home game (Villanova is second with 36 wins at Madison Square Garden).
- San Diego State improves to 40-17 in the Mountain West tournament for a winning percentage of 70.2 percent. The 40 wins are the most by any team — current or former — in league history (second currently is tournament host UNLV with 29).
- San Diego State defeats Colorado State for the third time this season and fourth straight time overall.
- San Diego State is 8-1 in its last nine games overall.
- SDSU improves to 144-46 (.758) under Brian Dutcher.
- Adam Seiko became the winningest player in Mountain West history (113 victories), passing former Brigham Young standout Jimmer Fredette.
- San Diego State advances to the semifinal round of the Mountain West tournament for the 16th consecutive season.
- San Diego State is 19-5 all-time in the quarterfinal round of this tournament. That is the most wins in this round of the event.
- The last time SDSU did not win its opening game of the conference tournament was 2007, when the third-seeded Aztecs fell to sixth-seeded Colorado State, 69-64.
- San Diego State improves to 15-4 as the No. 1 seed in the Mountain West tournament and 5-0 as the No. 1 seed against the No. 8 seed.
- San Diego State improves to 5-0 all-time against the No. 8 seed in the Mountain West tournament. San Diego State improves to 6-2 against Colorado State in the Mountain West tournament.
- San Diego State leads the all-time series with Colorado State, 51-43.
- The Aztecs have won four straight games in the series.
- SDSU is now 6-2 against the Rams on neutral courts, including a 5-2 mark at Thomas & Mack Center.
- San Diego State owns a 39-16 advantage against CSU in the Mountain West era.
- The Aztecs move to 21-2 this season and 131-10 in the Brian Dutcher era when leading with five minutes to play.
- San Diego State improves to 20-3 this season, 124-16 in the Brian Dutcher era and 187-24 in its last 211 games when it leads at the half. • SDSU improves to 21-2 on the season when outrebounding its opponent and 106-12 under Brian Dutcher.
- San Diego State wins its 17th straight game when attempting more free-throw attempts than its opponent and improves to 19-1 on the season (and 94-8 under Brian Dutcher).
- SDSU holds Colorado State to 38.6 percent from the field and has 11 straight wins when holding its opponent to under 40 percent shooting (12-1 this season and 92-9 under Brian Dutcher).
- San Diego State had nine blocked shots for the second straight game, matching its most since recording 10 against Air Force on Feb. 3,
- The 18 blocked shots are SDSU's most in a two-game period since March 8-9, 2017 (10 at UNLY and nine against Boise State) in the Mountain West tournament.
- San Diego State forced two Colorado State turnovers via shot clock violation.
- Colorado State scored the first eight points of the game before Keshad Johnson's layup with 17:29 remaining in the first half got the Aztecs on the scoreboard.
- Colorado State made its first three field goal attempts (and two free-throw attempts) in its 8-0 run to start the game over the first 2:15. The Aztecs held the Rams to just 17 points for the rest of the first half (17:45) as CSU finished 7-for-25 (28.0 pct.).
- San Diego State tied the game at 20-20 on a Matt Bradley three-pointer with 7:24 left in the first half, the first tie since a 0-0 game.
- San Diego State took its first lead of the game on a Lamont Butler free-throw with 3:27 remaining in the first half.

- San Diego State's bench outscores Colorado State, 23-5.
- San Diego State outscores CSU, 17-10, in second-chance opportunities.

#### **Player Notes**

#### Lamont Butler - 16 points, 5 rebounds, 1 assist

Reached double figures in scoring for the 11th time of the season (SDSU is 10-1) and 23rd time of his career (19-4)... Reached at least 15 points for the fifth time this season (5-0) and seventh time of his career (6-1)... Led the team in scoring for the third time this season (3-0) and fifth time of his career (4-1)... Had multiple three-pointers for the eighth time this season (8-0) and 15th time of his career (12-3).

#### Matt Bradley - 13 points, 2 rebounds, 2 assists

Reached double figures in scoring for the 22nd time this season (SDSU is 17-5) and 119th of his career... Extended his streak of scoring a point to 129 straight games... Has also drained at least one three-point field goal in nine consecutive outings.

#### Jaedon LeDee - 10 points, 8 rebounds, 3 blocked shots, 3 assists

Scored at least 10 points in a game for the eighth time this season (SDSU is 8-0) and 16th time of his career... Led the team in rebounds (tied) for the ninth time this season (7-2) and 15th time of his career... Recorded a season high with three blocked shots... Tied a season high with three assists... Became the first Aztec in Mountain West tournament history to record at least 10 points, 8 rebounds, 3 blocked shots and 3 assists in the same game.

#### Keshad Johnson - 8 points, 8 rebounds, 1 assist, 1 steal

Led (tied) the team in rebounding for the 11th time this season (SDSU is 9-2) and 21st time of his career (17-4).

#### **SERIES HISTORY VS. SAN JOSE STATE**

- This is the 82nd meeting between San Jose State and San Diego State with the Aztecs owning a 46-35 advantage in the series.
- San Diego State and San Jose State have met twice on a neutral court, both in the semifinal round of the Pacific Coast Athletic Association
  (PCAA) Tournament. On March 5, 1976 the Aztecs defeated the Spartans 67-64 in Stockton, Calif. and SJSU returned the favor on March
  5, 1977 in a 75-74 win for San Jose State.
- Since 2014, when SJSU joined the Mountain West, San Diego State has won 16 of the 17 meetings (16-1) with San Jose State, regardless
  of location
- Since the 1976-77 campaign, San Diego State has won 22 of the last 28 meetings (22-6).
- Since at least the start of the 1996-97 season, San Diego State is 18-5 against San Jose State, regardless of location and in 16 of those 18 victories, the Aztecs had won by double figures. In San Jose State's win only one has been by double digits.
- In 14 of the last 23 meetings with the Spartans, San Diego State has shot 40.0 percent or better and has only lost one of those 14
  aames.
- Brian Dutcher has been on the Aztec sideline for all of SDSU's 16 games against the Spartans since SJSU joined the league (2013-14), and as head coach is 10-0 (H: 7-0, A: 3-0) against San Jose State.
- The Aztecs have held San Jose State to 38.8 percent shooting or less in 13 of the last 17 meetings between the teams. During that stretch
  San Jose State is 330-of-905 from the field (36.5 percent) including 104-of-354 (29.4 percent) from 3-point range.
- San Diego State has won 12 straight and 14 of the last 15 (14-1) at home vs. San Jose State.
- Nine of the last 11 meetings between SDSU and SJSU at Viejas Arena have been decided by 10 points or more in the Aztecs favor.
- No current Aztec has ever lost a game to San Jose State and are a combined 44-0 against the Spartans.
- All-time series meetings against San Jose State can be found in the columns on page four and five.
- Career stats of current San Diego State student-athletes against the Spartans are located below.

Player	Record	GP	GS	MinAvg.	FG-A	Pct.	3FG-A	Pct.	FT-A	Pct.	OR	DR	TR	RPG	Ast.	TO	Blk.	Stl.	Pts.	PPG
Matt Bradley	4-0	4	3	111-27.5	24-49	.490	9-14	.643	16-17	.941	- 1	10	11	2.8	8	3	1	3	73	18.3
Jaedon LeDee	1-0	1	0	17-17.0	4-7	.571	0-0	.000	1-3	.333	4	0	4	4.0	0	0	0	0	9	9.0
Nathan Mensa	h 8-0	8	8	185-23.1	27-47	.574	0-0	.000	10-18	.556	33	38	71	8.9	8	7	12	7	84	8.0
Keshad Johnso	n 6-0	6	3	120-20.9	19-35	.543	0-4	.000	11-18	.611	-11	22	33	5.5	3	7	4	2	49	8.2
Darrion Tramm	nell 1-0	1	0	22-22.0	2-7	.286	2-5	.400	1-1	1.000	- 1	2	3	3.0	2	0	0	- 1	7	7.0
Lamont Butler	5-0	5	3	121-24.2	11-36	.306	2-16	.125	6-9	.667	0	15	15	3.0	14	5	0	12	30	6.0
Aguek Arop	5-0	5	0	63-12.6	7-11	.636	0-2	.000	3-9	.333	10	5	15	3.0	5	0	3	- 1	17	3.4
Adam Seiko	6-0	6	1	116-19.3	4-22	.182	4-19	.211	2-2	1.000	0	6	6	1.0	7	3	0	1	14	2.3
Micah Parrish	1-0	1	0	20-20.0	1-2	.500	0-0	.000	0-0	.000	- 1	3	4	4.0	1	1	0	- 1	2	2.0
Jared Barnett	3-0	3	0	5-1.7	1-1	1.000	0-0	.000	0-0	.000	0	1	- 1	0.3	0	0	0	1	2	0.7
Cade Alger	3-0	3	0	5-1.7	1-2	.500	0-0	.000	0-0	.000	0	1	- 1	0.3	0	0	0	0	0	0.0
Elijah Saunder	s 1-0	1	0	2-2.0	0-1	.000	0-1	.000	0-1	.000	0	0	0	0.0	0	0	0	0	0	0.0

#### WHAT HAPPENS IN LAS VEGAS...IS USUALLY GOOD FOR SAN DIEGO STATE

- Since the start of the 2008-09 campaign, San Diego State has 43 victories at Thomas & Mack Center. That is the most victories by any
  school in the nation in any venue in which they have not played a home game during that span. In second place is Villanova in Madison
  Sauare Garden with 37 victories.
- San Diego State is 13-1 in its last 14 games at UNLV (games played at Thomas & Mack Center).

#### **ROAD (AND NEUTRAL) WARRIORS**

With San Diego State playing its 16 road/neutral contest of the season in its semifinal game of the Mountain West Championship, here are some road and neutral site facts about SDSU:

- Since the start of the 2009-10 season, San Diego State is 101-59 (.631) record in road games is the fifth best in the nation.
- Since the start of the 2009-10 season, San Diego State is 158-90 (.637) record in road/neutral games is the eighth best in the nation.
- Since the start of the 2009-10 season, San Diego State is 73-45 (.617) in road games against the Mountain West, which leads the
  conference.

CEDIE	SC VC CAN LOCE CTATE		
2FKIF	S VS. SAN JOSE STATE (continued)		
F.24.77	*San Jose	W	73-64
M.5.77	N-Anaheim (SF) (PC)	L	74-75
J.14.78	*San Jose	W	68-66
F.23.78	*San Diego (SA)	W	81-77
F.1.97	*San Jose	L	72-76
<u>F.27.97</u>	*San Diego (SA)	L	63-65
J.29.98	*San Diego (CA)	W	88-75
F.28.98	*San Jose	L	66-74
J.30.99	*San Jose (d)	L	57-82
F.27.99	*San Diego (CA)	W	75-72
J.22.14	7 *San Jose	W	75-50
F.25.14	13 *San Diego (VA)	W	90-64
F.21.15	*San Jose	W	74-56
J.6.16	*San Diego (VA)	W	77-62
F.21.16	*San Jose (d)	W	78-56
J.10.17	*San Diego (VA)	W	76-61
F.7.17	*San Jose	L	71-76
J.9.18	*San Diego (VA)	W	85-49
F.24.18	*San Jose	W	71-59
F.2.19	*San Jose	W	67-56
M.2.19	*San Diego (VA)	W	84-56
D.8.19	*San Diego (d) (VA) (:00.9)	W	59-57
F.8.20	*San Diego (VA)	W	85-54
F.10.20	*San Diego (VA)	W	77-55
F.9.22	*San Jose	W	72-62
F.25.22	*San Diego (VA)	W	77-52
J.28.23	*San Diego (VA)	W	72-51

d - day; N - neutral site; PO - Pointsettia Tournament; PC - PCAA Tournament; PG - Peterson Gym; SA - Sports Arena; CA - Cox Arena; VA - Viejas Arena; SF - Semifinal; \* - conference game; 0:00 — Time remaining when winning shot was made in the final 10 seconds; The number under the team's initials is its AP ranking at game time.

#### AZTECS VS. MOUNTAIN WEST

#### vs. CURRENT MEMBERSHIP

Record: 427-312 (H: 248-91, A: 142-200, N: 37-21)

Streak: W2 (last: M.9.23 vs. Colorado State)

	Overall W-L	Home W-L	Away W-L	Neu. W-L	Strk
Air Force	64-24	35-6	24-17	5-1	W8
Boise State	18-11	10-3	4-7	4-1	<u>L1</u>
Colorado State	51-43	30-14	15-27	6-2	W4
Fresno State	70-56	41-20	26-33	3-3	W8
Nevada	25-7	13-1	7-6	5-0	L1
New Mexico	44-49	28-14	13-30	3-5	W1
San Jose State	46-35	32-8	13-26	1-1	W10
UNLV	42-37	19-13	22-22	1-2	W5
Utah State	17-9	9-1	5-5	3-3	W3
Wyoming	50-41	31-11	13-27	6-3	W10
TOTAL	427-312	248-91	142-200	37-21	

#### 2022-23 MW STANDINGS (through March 9) Overall Conference L Pct. San Diego St. (20/20) 15 25 .833 .806 Boise State (rv/rv) .722 24 <u>.750</u> 13 8 Utah State (rv/rv) 13 .722 .781 Nevada 12 6 .667 22 10 .688 San Jose State .556 10 8 20 12 .625 New Mexico 8 10 .444 22 11 .667 UNLV 11 .389 19 13 <u>594</u> Colorado State 6 12 .333 15 18 .455 Fresno State 12 .333 11 20 .355 .278 Air Force 13 14 18 <u>438</u> .222 .209 Wyoming 14

2022	2-23 SAN DIEGO S	STATE A	ALPHAB	ETICAL R	OSTER					
Most R	ecent Division I Sec	ison	•				•		•	
No.	Name	Pos.	Ht.	Wt.	Yr.	Exp.	PPG	RPG	APG	Hometown (High School/Previous School)
14	Cade Alger	F	6-9	195	Jr.	SQ	0.6	0.3	0.0	Oakdale, Calif. (Ripon Christian High/Seattle U)
33	Aguek Arop	F	6-7	225	*Sr.	4L	3.5	3.3	0.5	Omaha, Neb. (Omaha South High)
4	Jared Barnett	G	6-1	155	Sr.	<u>1L</u>	0.5	0.3	0.1	Los Angeles, Calif. (Westchester High)
20	Matt Bradley	G	6-4	220	*Sr.	<u>1L</u>	16.9	5.4	2.6	San Bernardino, Calif. (Wasatch Academy (Utah)/California)
42	Triston Broughton	G	6-4	190	Jr.	SQ	0.0	0.3	0.3	Ladera Ranch, Calif. (Tesoro High)
24	Tyler Broughton	G	6-4	190	Jr.	SQ	0.0	0.8	0.2	Ladera Ranch, Calif. (Tesoro High)
5	Lamont Butler	G	6-2	195	Jr.	2L	7.3	2.1	2.1	Moreno Valley, Calif. (Riverside Poly High)
21	Miles Byrd	G	6-7	175	Fr.	HS				Stockton, Calif. (Lincoln High)
11	Demarshay Johnson	Jr. F	6-10	235	R-Fr.	HS				Oakland, Calif. (Salesian College Prep)
0	Keshad Johnson	F	6-7	225	Sr.	3L	7.2	4.5	1.0	Oakland, Calif. (San Leandro High)
10	Cam Lawin	G	6-3	175	Fr.	HS				Chicago, Ill. (Orr Academy)
13	Jaedon LeDee^	F	6-9	240	Sr.	TR	5.8	3.9	0.3	Houston, Texas (The Kincaid School/Ohio State/TCU)
31	Nathan Mensah	F	6-10	230	*Sr.	4L	7.0	6.9	0.6	Labadi, Accra, Ghana (Findlay Prep (Nev.))
3	Micah Parrish^	G/F	6-6	200	Jr.	TR	12.1	6.0	1.4	Detroit, Mich. (River Rouge High/Oakland University)
25	Elijah Saunders	F	6-8	240	Fr.	HS				Phoenix, Ariz. (Sunnyslope High)
2	Adam Seiko	G	6-3	210	*Sr.	4L	5.3	2.0	0.9	Boston, Mass. (Sierra Canyon High (Calif.))
12	Darrion Trammell	^ G	5-10	175	Sr.	TR	17.4	3.8	5.1	Marin City, Calif. (St. Ignatius High/City College of San Francisco/Seattle

<sup>^ -</sup> Stats from the final full season at his previous Division I institution. \* - utilizing the extra year of eligibility offered by the NCAA due to COVID-19. + - Will sit out the 2021-22 season due to NCAA transfer rules

2021	-22 SAN DIEGO	STATE	NUMERI	CAL ROS	TER					
Most R	ecent Division I Se	ason								
No.	Name	Pos.	Ht.	Wt.	Yr.	Exp.	PPG	RPG	APG	Hometown (High School/Previous School)
0	Keshad Johnson	F	6-7	225	Sr.	3L	7.2	4.5	1.0	Oakland, Calif. (San Leandro High)
2	Adam Seiko	G	6-3	210	*Sr.	4L	5.3	2.0	0.9	Boston, Mass. (Sierra Canyon High (Calif.))
3	Micah Parrish	G/F	6-6	200	Jr.	TR	12.1	6.0	1.4	Detroit, Mich. (River Rouge High/Oakland University)
4	Jared Barnett	G	6-1	155	Sr.	1L	0.5	0.3	0.1	Los Angeles, Calif. (Westchester High)
5	Lamont Butler	G	6-2	195	Jr.	2L	7.3	2.1	2.1	Moreno Valley, Calif. (Riverside Poly High)
10	Cam Lawin	G	6-3	175	Fr.	HS				Chicago, Ill. (Orr Academy)
11	Demarshay Johnson	Jr. F	6-10	235	R-Fr.	HS				Oakland, Calif. (Salesian College Prep)
12	Darrion Trammell	G	5-10	175	Sr.	TR	17.4	3.8	5.1	Marin City, Calif. (St. Ignatius High/City College of San Francisco/Seattle U)
13	Jaedon LeDee	F	6-9	240	Sr.	TR	5.8	3.9	0.3	Houston, Texas (The Kincaid School/Ohio State/TCU)
14	Cade Alger	F	6-9	195	Jr.	SQ	0.6	0.3	0.0	Oakdale, Calif. (Ripon Christian High/Seattle U)
20	Matt Bradley	G	6-4	220	Sr.	1L	16.9	5.4	2.6	San Bernardino, Calif. (Wasatch Academy (Utah)/California)
21	Miles Byrd	G	6-7	175	Fr.	HS				Stockton, Calif. (Lincoln High)
24	Tyler Broughton	G	6-4	190	Jr.	SQ	0.0	0.8	0.2	Ladera Ranch, Calif. (Tesoro High)
25	Elijah Saunders	F	6-8	240	Fr.	HS				Phoenix, Ariz. (Sunnyslope High)
31	Nathan Mensah	F	6-10	230	*Sr.	4L	7.0	6.9	0.6	Labadi, Accra, Ghana (Findlay Prep (Nev.))
33	Aguek Arop	F	6-7	225	*Sr.	4L	3.5	3.3	0.5	Omaha, Neb. (Omaha South High)
42	Triston Broughton	G	6-4	190	Jr.	SQ	0.0	0.3	0.3	Ladera Ranch, Calif. (Tesoro High)

<sup>^ -</sup> Stats from the final full season of competition at previous Division I institution

Head Coach:
Assistant Coaches:

Brian Dutcher (Minnesota, 1982), Sixth Season (24th Season Overall at SDSU)

David Velasquez (San Diego State, 2007), 10th Season (21st Season Overall at SDSU)
Chris Acker (Chaminade, 2004), Fourth Season (Fourth Season Overall at SDSU)
JayDee Luster (Wyoming, 2011) Second Season (Second Season Overall at SDSU)
Mark Fisher (Michigan, 2001), 10th Season (21st Season Overall at SDSU)
Matt Soria (San Diego State, 2002), 16th Season (23rd Season Overall at SDSU)

Assistant A.D. - Director of Operations:
Director of Player Development:

Graduate Assistant:

Assistant to the Head Coach:

JD Pollock (Kennesaw State, 2009), Sixth Season (Sixth Season Overall at SDSU) Ali Tavakol (San Diego State, 2022) First Season (First Season Overall at SDSU)

#### **PRONUNCIATIONS**

Cade AlgerTriston & Tyler BroughtonJaedon LeDeeJaedon LeDeeMicah ParrishAdam SeikoAL-jer (like Alger Hiss)BROUGHT-inJAY-denJAY-denMIKE-uhSAY-ko

Aguek AroyKeshad JohnsonNathan MensahNathan MensahElijah SaundersDarrion Trammelluh-GWUKuh-ROPEKEY-shawdMEN-suhMEN-suhee-LIE-zhahSAWN-dersDAIRY-on truh-MEL

<sup>\* -</sup> Utilizing extra year of eligibility offered by the NCAA due to COVID-19

# SDSU BROADCAST ROSTER

San Diego State vs. San Jose State | MWT Semifinal | Thomas & Mack Center | Las Vegas, Nev. | March 10, 2023



# 0 <u>Keshad Johnson</u>

Forward 6-7, 225, Senior - 3L Oakland, Calif. San Leandro High

PPG: **7.6** RPG: **5.2** APG: **0.6** FG%: **54.1** 3FG: **23.7** FT%: **61.4** 



# Z Adam Seiko

Guard 6-3, 210, Senior - 4L Boston, Mass. Sierra Canyon High (Calif.)

PPG: **6.7** RPG: **1.5** APG: **0.7** FG%: **48.4** 3FG%: **49.0** FT%: **79.2** 



# 3 Micah Parrish

Guard 6-6, 200, Junior - TR Detroit, Mich. River Rogue High/Oakland

PPG: **7.7** RPG: **3.2** APG: **0.7** FG%: **41.8** 3FG%: **40.2** FT%: **76.8** 



# 4 <u>Jared Barnett</u>

Guard 6-1, 155, Senior - SQ Los Angeles, Calif. Westchester High

PPG: **0.4** RPG: **0.4** APG: **0.4** FG%: **14.3** 3FG%: **33.3** FT%: -



# 5 Lamont Butler

Guard 6-2, 195, Junior - 2L Moreno Valley, Calif. Riverside Poly High

PPG: **8.7** RPG: **2.5** APG: **3.2** FG%: **40.6** 3FG%: **33.3** FT%: **73.2** 



# 11 Demarshay Johnson Jr.

Forward 6-10, 235, Redshirt Freshman - HS Oakland. Calif.

PPG: **1.3** RPG: **0.8** APG: **0.2** FG%: **60.0** 3FG%: - FT%:**100.0** 



# 12 Darrion Trammell

Guard 5-10, 175, Senior - TR Marin City, Calif. Saint Ignatius High/Seattle U

PPG: **9.5** RPG: **2.2** APG: **3.5** FG%: **34.9** 3FG%: **30.4** FT%: **74.7** 



# 13 Jaedon LeDee

Forward 6-9, 240, Senior - TR Houston, Texas The Kinkaid School/Ohio State/TCU

PPG: **8.0** RPG: **5.1** APG: **1.0** FG%: **50.6** 3FG%: **0.0** FT%: **76.7** 



# 14 Cade Alaer

Salesian College Prep

Forward 6-9, 195, Junior - SQ Ripon, Calif. Ripon Christian High/Seattle U

PPG: **1.2** RPG: **0.4** APG: **0.0** FG%: **50.0** 3FG%: **50.0** FT%: -



# 20 Matt Bradley

Guard 6-4, 220, Senior - 1L San Bernardino, Calif. Wasatch Academy/California

PPG: 13.0 RPG: 3.8 APG: 2.2 FG%: 41.4 3FG%: 37.7 FT%: 80.5



# 21 Miles Byrd

Guard 6-7,175, Freshman - HS Stockton, Calif. Lincoln High

PPG: **4.3** RPG: **0.5** APG: **1.5** FG%: **53.8** 3FG%: **28.6** FT%: **50.0** 



# 25 Elijah Saunders

Forward 6-8, 240, Freshman - HS Phoenix, Ariz. Sunnyslope High

PPG: 1.1 RPG: 1.3 APG: 0.6 FG%: 27.8 3FG%: 18.2 FT%: 33.3



# 31 <u>Nathan Mensah</u>

Forward 6-10, 230, Senior - 4L Labadi, Accra, Ghana Findley Prep (Nev.)


PPG: **6.5** RPG: **5.7** BPG: **1.5** FG%: **54.7** 3FG%: **50.0** FT%: **68.9** 



# 33 Aquek Arop

Forward 6-6, 220, Senior - 4L Omaha, Neb. Omaha South High

PPG: **4.4** RPG: **2.7** APG: **0.8** FG%: **63.6** 3FG%: **25.0** FT%: **65.2** 



Head Coach

# Brian Dutcher

6th season (144-46, 81-25 MW)
Honors
USA Today National Coach of the Year
2x NABC Division I District 17 Coach of the Year
USBWA District IX Coach of the Year
2x MW Coach of the Year
Naismith Coach of the Year Finalist



Assistant Coach

Dave Velasquez

10th season (249-84, 136-42 MW)

<u>Defensive emphasis</u>

21st season overall at SDSU

In 2002-03 was a student manager, then head manager, walk-on, scholarship athlete, director of player development and now AC



Assistant Coach

Chris Acker

4th season (101-22, 59-11 MW)
Offensive emphasis


8th season as a Division 1 AC In 6 seasons as HC at Citrus College (92-9), and led Citrus to a California state title in 2008



Assistant Coach

JayDee Luster
2nd season (48-15, 28-7 MW)
Recruiting emphasis

Recruiting emphasis
7th season as a Division I AC



# **BRIAN DUTCHER**

Head Coach Sixth Season ● 24th Season Overall at SDSU ● Minnesota, 1982

Brian Dutcher enters his sixth season as San Diego State head men's basketball coach, building on the previous five years in which he led the Aztecs to five title games in Mountain West tournament, its conference-record 11th, 12th, 13th & 14th Mountain West crowns, and to a bid to the NCAA tournament three times. He is the only coach in the 101-year history of San Diego State men's basketball to win at least 20 games in each of his first five seasons. His 119 victories in five seasons (119-40) are the most for any Division I head coach whose first year guiding his current program was 2017-18 and the accompanying win percentage, 74.8 percent, is the highest for any head basketball coach in San Diego State history.

Dutcher has been recognized twice, following the 2019-20 and 2020-21 seasons, with Mountain West Coach of the Year honors and was the National Association of Basketball Coaches (NABC) Division I District 17 Coach of the Year in both those years as well. In addition, Dutcher earned USA Today National Coach of the Year and United States Basketball Writers Association (USBWA) District IX Coach of the Year distinction following the 2019-20 campaign and was one of five finalists for the 2020 Werner Ladder Naismith Men's College Coach of the Year Award.

His teams have faced top-25 ranked opponents on 15 occasions and posted a 9-6 record (60.0 percent) and includes wins over Gonzaga, UCLA and Arizona State as well as Nevada (four times) and Colorado State (twice). Since the start of the 2018-19 season, his Aztecs are 4-2 against Pac-12 opponents and 8-4 in multi-team events in season. Since the start of the 2017-18 season, SDSU has the 14th best home win percentage in the nation (88.3 percent), and in the last three years, San Diego State has posted a 91.1-win percentage (41-4) in Viejas Arena, the ninth best in the nation.

The team's success on the court is reflected in the honors his players have earned under his tutelage. In 2020 Malachi Flynn was a consensus All-American, the third Aztecs to earn that honor and the following season Matt Mitchell was recognized by the Associated Press with the All-American moniker.

San Diego State put a player on the USBWA's All-District IX first team in 2020 (Flynn) and 2021 (Mitchell). The NABC has bestowed its All-District 17 honors seven times to an Aztec in the last five years. In 2019, Jalen McDaniels earned first team designation. Flynn, Yanni Wetzell were first team and Mitchell was second team in 2020. In 2021, Mitchell and Jordan Schakel earned first team and second team honors, respectively and in 2022 Matt Bradley was a second team performer.

Within the Mountain West, Flynn was named the 2020 Mountain West Male Athlete of the Year, Player of the Year, Defensive Player of the Year, Newcomer of the Year and a member of the All-Defensive Team. In the same season, KJ Feagin was named to the all-defensive team and one year prior, Jeremy Hemsley was included on the league's all-defensive team. In 2021, Mitchell earned Mountain West Player of the Year, first team All-Mountain West and inclusion on the all-defensive team along with Nathan Mensah. In 2022, Mensah was the Mountain West Defensive Player of the Year and a member of the all-defensive team. Bradley was the Newcomer of the Year. Chad Baker-Mazara was named the Sixth Man of the Year and Lamont Butler garnered all-defensive team honors.

His players have earned 14 all-Mountain West designations and 15 player of the week honors. Two Aztecs, Trey Kell in 2018 and Mitchell in 2021, were named Mountain West tournament MVP among 10 SDSU players who have been included on the league's all-tournament team. In his five seasons, his charges have garnered 14 league all-academic team distinctions with Flynn being named to the 2020 NABC Honors Court.

The 2021-22 campaign featured a 23-9 record and SDSU's second straight appearance in the NCAA tournament and its second consecutive single-digit seed, No. 8. Six of its nine losses were by 6 points or less and after Dec. 8, 2021, five of the team's six defeats were by six points or less. Twice during that stretch, the Aztecs defeated nationally ranked Colorado State.

The team's No. 2 ranking in KenPom's adjusted defensive efficiency was the best for a Dutcher coached team and matched the program's best rating since the start of the 2006-07 season (the team was No. 2 following the 2010-11 campaign). Among its national rankings, SDSU was No. 2 in scoring defense, No. 4 in field goal percentage defense, No. 25 in 3-point field goal percentage defense and No. 32 in blocks per game.

The defensive success was in part due to Mountain West Defensive Player of the Year Nathan Mensah. The Acrra, Ghana native averaged 2.2 blocks per game to lead the Mountain West, totaled a career-high 71 blocks for the season, and was No. 5 in offensive rebounds, No. 7 in total rebounds and No. 13 in defensive boards.

Offensively, the team was led by first year player Matt Bradley, who transfered into the program in the summer of 2021. The Mountain West Newcomer of the Year and first-team all-league designee, led the team in virtually every offensive statistical category, including points (542), field goals (186), 3-pointers (57) and free throws (113).

In 2020-21, he guided San Diego State to the Mountain West regular-season and tournament crowns and earned a No. 6-seed in the NCAA tournament. The Aztecs went 23-5 and finished the regular season ranked No. 7 in field goal percentage defense (.387), No. 8 in scoring defense (60.6), No. 12 in scoring margin (+13.5), No. 14 in total steals (233), and No. 16 in turnover margin (+3.9) nationally. Among the Mountain West teams, San Diego State led the league in turnovers forced (15.15), steals per game (8.19), assist-to-turnover ratio (1.25:1), three-point field goal percentage (.381), field goal percentage defense, scoring defense, scoring margin, turnover margin and total steals. The team posted a 14-game win streak, which is the fourth longest in school history and is the third of at least nine games under Dutcher.

The 2019-20 squad ripped off a program-record 26-straight wins to open the season and peaked, for eight weeks, at a No. 4 ranking in both national polls, before finishing the regular season at No. 6. The Aztecs went 30-2, including 17-1 in Mountain West play.

In program history, his team's 30 wins in 2019-20 are the third most in a season and its two defeats are the fewest. SDSU's 17 wins in conference play are the most in program history, and its one loss is the fewest in the Aztecs' Division I era and equals the fewest since 1926-27, when it moved from junior college competition to the National Association of Intercollegiate Athletics (NAIA). San Diego State opened the 2019-20 league slate with a 15-game

winning streak, which set a new Mountain West record.

Led by junior guard and consensus second-team All-American Malachi Flynn, the team won the Continental Tires Las Vegas Invitational with a blowout victory over Creighton and a 16-point comeback win against lowa in the championship game. A month later, three days after Utah defeated then No. 6 Kentucky, the Aztecs handed the Utes a 28-point drubbing in the Basketball Hall of Fame Classic.

With the expected return for the postseason of forward Nathan Mensah, who had been sidelined for the final 19 games of the year, San Diego State was poised for a deep run in the NCAA Tournament. The Aztecs were projected to be either a No. 1 or No. 2 seed and some felt were a Final Four team, but the corona virus pandemic put an end to the postseason and fans were left to wonder what could have been.

In 2017-18, his first season as head coach, he was the only Division I coach to guide his team to the NCAA Tournament after going 22-10 in the regular season, including winning the 2018 Mountain West Tournament championship.

Over the course of his 23 years at San Diego State, Dutcher has helped the Aztecs reach the postseason 16 times, including 11 trips to the NCAA tournament, win a conference-best 14 Mountain West titles and record 17 seasons of at least 20 victories.

Since 2008-09, SDSU has twice advanced to the NCAA Sweet 16 (2011, 2014) and NIT semifinal (2009, 2016), won at least 25 games eight times and captured 11 MW championships (seven regular season, four tournament).

In his first year on The Mesa (1999-00) the Aztecs won only five games, but improved upon their win total from the season before. After that, San Diego State posted a 14-14 record in 2000-01, before winning the 2002 MW Championship, earning an NCAA tournament bid, and finishing with a 21-12 record. The 2002-03 campaign saw SDSU receive an NIT invitation, which culminated in the program's first Division I postseason victory.

After helping attract the program's first McDonald's All-American to the 2002-03 squad, Dutcher assisted in securing the signatures of future starters and all-league performers Brandon Heath and Marcus Slaughter. The duo started their first two seasons on The Mesa, leading to the 2005-06 campaign that produced the school's first MW regular-season and tournament title sweep. The Aztecs advanced to the NCAA tournament and ultimately won a then-school-record 24 games. That appearance led to a string of 10 consecutive postseason berths.

#### Brian Dutcher Year-By-Year (Division I Only)

		Ove	rall	Confe	erence	
Year	School (Position)	W-L	Pct.	W-L	Pct.	Postseason/Championships
10 Seasons	at Michigan (AC)	233-98	.704	111-67	.624	8 NCAAs, 10 Postseason Appearances, NCAA Champion (1989), NCAA Runner Up (1992, 93)

						-p () /
		Ove	rall	Confe	erence	
Year	School (Position)	W-L	Pct.	W-L	Pct.	Postseason/Championships
1999-00	SDSU (Asst. HC)	5-23	.179	0-14	.000	•
2000-01	SDSU (Asst. HC)	14-14	.500	4-10	.286	
2001-02	SDSU (Asst. HC)	21-12	.636	7-7	.500	NCAA 1st round; MW Tournament
2002-03	SDSU (Asst. HC)	16-14	.533	6-8	.429	NIT second round
2003-04	SDSU (Asst. HC)	14-16	.467	5-9	.357	
2004-05	SDSU (Asst. HC)	11-18	.379	4-10	.286	
2005-06	SDSU (Asst. HC)	24-9	.727	13-3	.813	NCAA 1st Round; MW RS, Tournament
2006-07	SDSU (Asst. HC)	22-11	.667	10-6	.625	NIT 2nd Round
2007-08	SDSU (Asst. HC)	20-13	.606	9-7	.563	NIT 1st Round
2008-09	SDSU (Asst. HC)	26-10	.722	11-5	.688	NIT Semifinals
2009-10	SDSU (Asst. HC)	25-9	.735	11-5	.688	NCAA 1st Round; MW Tournament
2010-11	SDSU (Asst. HC)	34-3	.919	14-2	.875	NCAA Sweet 16; MW RS, Tournament
2011-12	SDSU (HCIW)	26-8	.765	10-4	.714	NCAA 2nd Round; MW RS
2012-13	SDSU (HCIW)	23-11	.676	9-7	.563	NCAA 3rd Round
2013-14	SDSU (HCIW)	31-5	.861	16-2	.889	NCAA Sweet 16; MW RS
2014-15	SDSU (HCIW)	27-9	.750	14-4	.778	NCAA 3rd Round; MW Co-RS
2015-16	SDSU (HCIW)	28-10	.737	16-2	.889	NIT Semifinals; MW RS
<u>2016-17</u>	SDSU (HCIW)	19-14	.576	9-9	.500	
18 Seasons	as Asst. Coach	386-209	.648	168-114	.596	8 NCAAs, 13 Postseason Appearances
2017-18	SDSU (HC)	22-11	.667	11-7	.611	NCAA 1st Round; MW Tournament
2018-19	SDSU (HC)	21-13	.617	11-7	.611	
2019-20	SDSU (HC)	30-2	.966	17-1	.944	MW Regular Season (postseason canceled)
2020-21	SDSU (HC)	23-5	.821	14-3	.824	NCAA 1st Round, MW RS & Tournament
2021-22	SDSU (HC)	23-9	.719	13-4	.765	NCAA 1st Round
2022-23	SDSU (HC)	25-6	.806	15-3	.833	MW Regular Season
5+ Season	as SDSU HC	144-46	.758	81-25	.764	3 NCAA, 5 MW Titles
23+ Seasor	ns at SDSU	530-255	.675	249-139	.642	11 NCAAs, 16 Postseason Appearances
		Ove	rall	Confe	erence	
		W-L	Pct.	W-L	Pct.	Postseason

Overall Conference
W-L Pct. W-L Pct. Postseason
33+-Season Career Totals 763-353 .684 360-206 .636 19 NCAAs, 26 Postseason Appearances

#### **INSIDE THE SERIES All-Time Series History** Overall SDSU, 46-35 At San Diego, Calif. SDSU, 32-8 At Viejas Arena SDSU, 12-0 At San Jose, Calif. SJSU, 26-13 At The Event Center SDSU, 6-4 **At Neutral Sites** Tied, 1-1 SJSU, 34-30 Pre-MW MW SDSU, 16-1 **MW Tournament** NA Streaks Current SDSU, 10 Longest SDSU Streak 10 Longest SJSU Streak SDSU, 12 **Current Streak At SDSU** Current Streak At SJSU SDSU, 3 **Current MW Tourney** NA **Coaching Records** Brian Dutcher vs. SJSU 10-0 Tim Miles vs. SDSU 1-14 San Diego State **Most Points** 115 (115-102), Feb. 12, 1971 Most Points At SDSU 115 (115-102), Feb. 12, 1971 Most Points At SJSU 102 (102-83), Jan. 29, 1971 Most Points in MW Tourney Largest Margin of Victory 29 (57-28), March 4, 1939 Largest Margin At SDSU 29 (57-28), March 4, 1939 Largest Margin At SJSU 25 (75-50), Jan. 22, 2014 Largest Margin in MW Tourney San Jose State **Most Points** 102 (102-115), Feb. 12, 1971 Most Points At SDSU 102 (102-115), Feb. 12, 1971 Most Points At SJSU 83 (102-83), Jan. 29, 1971 Most Points in MW Tourney Largest Margin of Victory 36 (85-49), Jan. 9, 2018 Largest Margin At SDSU 36 (85-49), Jan. 9, 2018 Largest Margin At SJSU 31 (68-37), Feb. 23, 1951 Largest Margin in MW Tourney

F.23.51

F.24.51

F.29.52

M.1.52

F.27.53

F.28.53

J.28.55

SJSU

SJSU

SJSU

SDSU

SJSU

SJSU

SJSU

37 68

46 50

61 60

61

46

77

Н 53 64

Α 54 66

# SDSU vs. SAN JOSE STATE

ALL-TIME SERIES HISTORY AND RESULTS





														_
SERIES	- SDSU	LEADS	46-	35 (	H: 32-8; A:	13-26; N	l: 1-1)							
Date	Winner	Site	SD	SJ	Date	Winner	Site	SD	SJ	Date	Winner	Site	SD	SJ
D.22.36	SJSU	A	32	34	D.19.55	SDSU	Н	57	50	F.21.15	SDSU	A	74	56
D.23.36	SDSU	Α	37	35	F.1.58	SJSU	Α	60	63	J.6.16	SDSU	VA-H	77	62
M.3.39	SDSU	Н	38	33	D.12.58	SDSU	Н	63	50	F.21.16	SDSU	Α	78	56
M.4.39	SDSU	Н	57	28	J.31.59	SJSU	Α	39	48	J.10.17	SDSU	VA-H	76	61
M.1.40	USLS	Α	27	46	J.30.60	SJSU	Α	52	57	F.7.17	USLS	Α	71	76
M.2.40	SJSU	Α	18	31	J.31.70	SDSU	PG-H	85	74	J.9.18	SDSU	VA-H	85	49
J.20.41	SJSU	Н	27	44	F.14.70	SDSU	Α	85	74	F.24.18	SDSU	Α	71	59
J.21.41	SDSU	Н	50	39	J.29.71	SDSU	Α	102	83	F.2.19	SDSU	Α	67	56
F.24.41	SJSU	Α	48	53	F.12.71	SDSU	PG-H	115	102	M.2.19	SDSU	VA-H	84	56
F.25.41	SJSU	Α	37	41	J.29.72	SJSU (ot)	Α	63	65	D.8.19	SDSU	VA-H	59	57
M.2.42	SDSU	Н	35	33	F.19.72	SDSU	PG-H	80	73	F.8.21	SDSU	VA-H	85	54
M.3.42	SDSU	Н	40	34	J.6.73	SJSU	Α	50	52	F.10.21	SDSU	VA-H	77	55
M.4.42	SJSU	Н	45	46	F.17.73	SDSU	PG-H	76	73	F.9.22	SDSU	Α	72	62
M.5.42	SDSU	Н	66	47	J.10.74	SJSU	Α	69	81	F.25.22	SDSU	VA-H	77	52
J.11.46	SDSU	Α	40	32	M.2.74	SDSU	PG-H	73	71	J.28.23	SDSU	VA-H	72	51
J.12.46	SJSU	Α	40	51	F.8.75	SJSU	Α	73	77					
F.22.46	SDSU	Н	54	42	F.13.75	SDSU	PG-H	95	77	Opponent na	tional rankinį	g to the left o	of winni	ing
F.23.46	SDSU	Н	47	35	F.5.76	SDSU	Α	73	71	team name.	SDSU nationa	l ranking to	the righ	ıt of
J.13.47	SJSU	Α	25	48	F.14.76	SJSU	PG-H	74	82	winning tean	name.			
F.17.47	SDSU	Н	42	39	M.6.76	SDSU	PC-N	67	64					
F.9.48	USLS	Н	39	55	J.22.77	SDSU	PG-H	88	80	PG - Petersoi	Gym, CA- Co	x Arena, VA	- Viejas	i
M.1.48	SJSU	A	49	61	F.24.77	SDSU	Α	73	64	Arena, N- ne	utral site, PC	- PCAA Tourn	ament	
J.7.49	SJSU (2ot)	Н	52	55	M.5.77	SJSU	PC-N	74	75					
<u>F.5.49</u>	SJSU	A	55	65	J.14.78	SDSU	Α	68	66					
J.13.50	USLS	Н	52	60	F.23.78	SDSU	SA-H	81	77					
<u>F.17.50</u>	SJSU	A	48	59	F.1.97	SJSU	Α	72	76					

F.27.97

J.29.98

F.28.98

J.30.99

F.27.99

J.22.14

F.25.14

SJSU

SDSU

SJSU

SJSU

SDSU

SJSU-7

SDSU-13

SA-H

CA-H

CA-H

VA-H

Α

Α

63 65

88 75

66 74

57 82

75 72

75 50

90

SAN DIEGO	STATE	vs.	SAN JOSE	STATE	CARE	ER STA	TISTIC	CS											
Player	Record	G-S	MinAvg.	FG-A	Pct.	3FG-A	Pct.	FT-A	Pct.	OR	DR	TR	RPG A	\st.	TO	Blk.	Stl.	Pts.	PPG
Matt Bradley	4-0	4-3	111-27.5	24-49	.490	9-14	.643	16-17	.941	1	10	11	2.8	8	3	1	3	73	18.3
Jaedon LeDee	1-0	1-0	17-17.0	4-7	.571	0-0	.000	1-3	.333	4	0	4	4.0	0	0	0	0	9	9.0
Nathan Mensah	8-0	8-8	185-23.1	27-47	.574	0-0	.000	10-18	.556	33	38	71	8.9	8	7	12	7	84	8.0
Keshad Johnson	6-0	6-3	120-20.9	19-35	.543	0-4	.000	11-18	.611	-11	22	33	5.5	3	7	4	2	49	8.2
<b>Darrion Trammel</b>	l 1-0	1-0	22-22.0	2-7	.286	2-5	.400	1-1	1.000	1	2	3	3.0	2	0	0	_1_	7	7.0
Lamont Butler	5-0	5-3	121-24.2	11-36	.306	2-16	.125	6-9	.667	0	15	15	3.0	14	5	0	12	30	6.0
Aguek Arop	5-0	5-0	63-12.6	7-11	.636	0-2	.000	3-9	.333	10	5	15	3.0	5	0	3	1	17	3.4
Adam Seiko	6-0	6-1	116-19.3	4-22	.182	4-19	.211	2-2	1.000	0	6	6	1.0	7	3	0	1	14	2.3
Micah Parrish	1-0	1-0	20-20.0	1-2	.500	0-0	.000	0-0	.000	1	3	4	4.0	1	1	0	1	2	2.0
Jared Barnett	3-0	3-0	5-1.7	1-1	1.000	0-0	.000	0-0	.000	0	1	1	0.3	0	0	0	1	2	0.7
Cade Alger	3-0	3-0	5-1.7	1-2	.500	0-0	.000	0-0	.000	0	1	1	0.3	0	0	0	0	0	0.0
Elijah Saunders	1-0	1-0	2-2.0	0-1	.000	0-1	.000	0-1	.000	0	0	0	0.0	0	0	0	0	0	0.0

# SAN DIEGO STATE VS. SAN JOSE STATE: MOUNTAIN WEST ERA

	Site/Date	FG-FGA	Pct	3P-3PA	Pct	FT-FTA	Pct	Off-Def	Tot	PF	AT	TO	BS	ST	1st-2nd	Pts
(7/7) SDSU	A	24-61	.393	2-13	.154	25-39	.641	20-26	46	21	10	11	3	7	29-46	75
at San Jose State	1/22/14	18-54	.333	5-19	.263	9-17	.529	12-24	36	26	6	18	4	4	19-31	50
at (13/13) SDSU	H	32-65	.492	5-18	.278	21-31	.677	13-26	39	20	16	12	6	14	44-46	90
San Jose State	2/25/14	20-53	.377	10-27	.370	14-19	.737	9-21	30	25	10	22	4	1	30-34	64
(rv/25) SDSU	A	28-47	.596	3-10	.300	15-28	.536	10-21	31	12	14	12	1	9	35-39	74
at San Jose State	2/21/15	19-43	.442	11-23	.478	7-9	.778	4-18	22	20	6	21		5	36-20	56
at SDSU	H	25-52	.481	8-22	.364	19-31	.613	11-25	36	15	12	8	5	5	37-40	77
San Jose State	1/6/16	21-57	.368	7-26	.269	13-16	.813	11-20	31	23	6	9	2	3	35-27	62
(rv/) SDSU	A	27-55	.491	8-16	.500	16-21	.762	8-30	38	20	17	10	7	6	33-45	78
at San Jose State	2/21/16	20-56	.357	6-23	.261	10-15	.667	9-23	32	16	10	13	3	4	29-27	56
at SDSU	H	25-52	.481	8-23	.348	18-26	.692	7-35	42	18	17	18	8	6	42-34	76
San Jose State	1/10/17	25-66	.376	3-20	.150	8-12	.667	7-23	30	22	13	15	4	7	23-38	61
SDSU	H	25-67	.373	7-24	.292	14-21	.667	17-23	40	20	10	15	7	4	29-42	71
at San Jose State	2/7/17	25-57	.439	3-13	.231	23-26	.885	9-24	33	19	15	10	2	6	33-43	76
SDSU	H	35-66	.530	8-27	.296	7-9	.778	10-25	35	20	25	9	7	10	32-53	85
San Jose State	1/9/18	16-52	.308	1-11	.091	16-23	.696	13-22	35	12	4	18	1	6	23-26	49
SDSU	A	22-56	.393	12-34	.353	15-21	.714	7-26	33	20	17	9	4	6	30-41	71
at San Jose State	2/24/18	19-49	.388	6-16	.375	15-21	.714	8-27	35	24	13	14		1	21-32	59
SDSU	A	24-58	.414	10-29	.345	9-12	.750	9-22	31	16	14	8	2	5	25-42	67
at San Jose State	2/2/19	19-54	.352	7-21	.333	11-13	.846	12-26	38	16	14	13	1	3	21-35	56
at SDSU	H	32-66	.485	14-33	.424	6-13	.462	10-31	41	18	23	12	6	7	41-43	84
San Jose State	3/2/19	19-59	.322	5-16	.313	13-20	.650	11-28	39	17	12	15	0	6	29-27	56
at (rv/rv) SDSU	H	20-63	.317	5-16	.313	14-20	.700	18-26	44	17	8	8	5	5	30-29	59
San Jose State	12/8/19	21-55	.382	8-26	.308	7-11	.636	11-28	39	18	13	11	4	6	25-32	57
at (rv/rv) SDSU	H	26-71	.366	6-27	.222	27-35	.771	26-28	54	18	14	5	2	13	47-38	85
San Jose State	2/8/21	17-50	.340	7-21	.333	13-18	.722	7-23	30	23	9	15	5	3	29-25	54
at (rv/rv) SDSU	H	29-73	.397	10-32	.313	9-17	.529	14-37	51	19	18	6	4	8	33-44	77
San Jose State	2/10/21	14-51	.275	10-28	.357	17-23	.739	3-36	39	18	8	14	3	3	27-28	55
SDSU	A	226-57	.456	5-15	.333	15-19	.789	7-27	34	17	9	9	5	8	28-44	72
at San Jose State	2/9/22	21-51	.412	9-26	.346	11-18	.611	8-25	33	13	10	17	1	2	22-40	62
at (rv/rv) SDSU	H	30-59	.508	5-15	.333	12-15	.800	12-24	36	14	14	10	13	2	36-41	77
San Jose State	2/25/22	19-48	.396	2-19	.105	12-14	.857	6-19	25	16	9	19	5	3	25-27	52
at (rv/rv) SDSU	H	27-58	.466	5-16	.313	13-22	.591	11-23	34	17	12	3	3	3	33-39	72
San Jose State	1/28/23	17-49	.347	4-19	.211	13-18	.722	11-25	36	19	9	13	1	3	14-37	51

#### Points

Season 16 vs. San Jose State (1/28/23)
Career 16 vs. San Jose State (1/28/23)

#### Rebounds

Season 10 at New Mexico (2/25/23) 10 at Fresno State (2/15/23) 10 vs. Utah State (1/25/23) 10 at Air Force (1/21/23) Career 13 vs. San Jose State (2/8/21)

#### **Assists**

Season 2 vs. UNLV (2/11/23)

2 vs. Nevada (1/10/23) 2 vs. Kennesaw State (12/12/22)

2 vs. UC Irvine (11/29/22) 2 vs. Ohio State (11/21/22)

2 vs. Cal State Fullerton (11/7/22)

Career 4 vs. UC San Diego (12/22/21)

#### Field Goals

Season 7 vs. San Jose State (1/28/23) Career 7 vs. San Jose State (1/28/23)

#### **Field Goals Attempted**

Season 10 vs. San Jose State (1/28/23) Career 12 vs. Texas Southern (11/5/19)

#### **Three-Point Field Goals**

Season 1 at New Mexico (2/25/23)
1 at Fresno State (2/15/23)
1 vs. UNLV (2/11/23)
1 at Air Force (1/21/23)
1 vs. Nevada (1/10/23)
1 at Wyoming (1/7/23)
1 vs. Saint Mary's (12/10/22)

1 vs. Saint Mary's (12/10/22) 1 vs. UC Irvine (11/29/22) 1 at Stanford (11/15/22)

Career 3 vs. UC Irvine (11/27/20)

#### Three-Point FG Attempted

Season 3 at Utah State (2/8/23) 3 vs. Nevada (1/10/23) 3 vs. UC Irvine (11/29/22) 3 at Stanford (11/15/22) Career 7 vs. Texas Southern (11/5/19)

#### Free Throws

Season 6 at Air Force (1/21/23) Career 6 at Air Force (1/21/23) 6 vs. San Jose State (2/25/22)

#### Free Throws Attempted

Season 7 at Air Force (1/21/23) Career 7 at Air Force (1/21/23)

# Season Season

Career 3 vs. Nevada (1/10/23) 3 at Colorado State (2/4/22) 3 vs. Texas Southern (11/5/19)

3 vs. Nevada (1/10/23)

#### **Blocked Shots**

Season 2 at New Mexico (2/25/23) Career 3 at Nevada (3/5/22) 3 vs. UC San Diego (12/22/21)

#### Minutes Played

Season 35:16 vs. Arkansas (11/23/22) Career 42:06 vs. Fresno State (3/3/22)

# • KESHAD JOHNSON (KEY-shawd)

FORWARD ● 6-7 ● 225 ● SENIOR - 3L OAKLAND, CALIF. (SAN LEANDRO HIGH)

SDSU Record: 85-20 (.809) MW Record: 48-10 (.828) 2021-22 Mountain West Player of the Week (Jan. 3)

#### **Quick Hits**

- The prototypical Aztec wing with strength, speed and the ability to play above and finish at the
  rim.
- In the 35 career games in which he has grabbed multiple offensive boards, SDSU is 28-7.

#### As a Senior (2022-23 Season)

MW Rankings: No. 17 in rebounds

- Recorded his first double-digit scoring game of the season and 13th of his career, 11 points, at Stanford (11/15).
- Totaled 10 points vs. Arkansas in a season-high 35 minutes and has shot .500+ FG% in the last five games.
- Tallied 10 points vs. UC Irvine, his second consecutive game with 10 points.
- Season-high 12 points vs. SMC (12/10), where he knocked down a season-best 5 FGs.
- Scored in double figures in back-to-back games (vs. Nevada and New Mexico) for the seventh time in his greer
- Back-to-back double double (at AFA & vs. USU) for the first time in his career.
- Double figure scoring in 5 of the last 11 games.

#### As a Junior (2021-22 Season)

- A starter in all 32 games after coming off the bench in the first 42 of his career.
- Averaged 7.2 points, 4.5 rebounds & 1.0 assists in 23.8 minutes per game.
- Reached double figure scoring 10 times after achieving the mark twice in his first two seasons.
- Recorded his first double double (10 points & 11 rebounds) vs. UNLV (1/1) and in doing so collected
  his first MW Player of the Week honor.
- Second double double (14 points, 10 rebounds) came against New Mexico (1/31).
- Scored a career-high 16 points vs. San Jose State (1/28).

#### As a Sophomore (2020-21 Season)

- Appeared in 24 games, all off the bench, averaging 4.0 points and 3.6 rebounds.
- Shot 33-of-73 (45.2 percent) from the floor, including 7-of-21 (33.3 percent) from three-point range, and 22-of-40 (55.0 percent) from the line.
- Played double digit minutes in 18-of-24 contests, with a career-high 22 vs. Wyoming (1/30).
- Appeared in the last 17 games of the season, the longest streak of consecutive games played in his career to that point.
- In his first 22 career games, went 22-0, at the time the third longest streak in the nation, snapped
  in a loss to BYU (12/18).

#### As a Freshman (2019-20 Season)

- Appeared in 18 games, all off the bench, averaging 1.9 points and 1.7 rebounds.
- Made his collegiate debut against Texas Southern on Nov. 5, 2019, recording season-highs of seven
  points and 10 rebounds.
- Played at least 12 minutes in a contest three times, with a season-high 21 vs. San Diego Christian (12/18).
- Appeared in the first five games of the season, the longest streak of the year for him.
- Launched a season-high 12 shots, including seven three pointers against Texas Southern.
- Committed more than one turnover in only 1-of-18 games in which he played.

	2022	2-23	GAM!	F-RJ-	GAN	IF 2141	1711	(2				
Opponent	GS	MP	FG	3FG	FT	O-D-R	PF	TP	Α	TO	S	В
CAL STATE FULLERTON	*	17	1-4	0-1	2-4	0-3-3	1	4	2	- 1	0	0
BRIGHAM YOUNG	*	7	2-3	0-0	0-0	1-1-2	2	4	0	0	0	0
at Stanford	*	24	5-8	1-3	0-1	0-2-2	0	11	0	1	1	0
vs. Ohio State	*	22	2-4	0-1	2-3	1-4-5	1	6	2	0	0	0
vs. Arizona	*	16	3-6	0-0	2-3	4-1-5	2	8	0	1	0	0
vs. Arkansas	*	35	4-6	0-1	2-3	1-6-7	5	10	1	1	0	_1
UC IRVINE	*	26	3-5	1-3	3-6	1-3-4	3	10	1	2	1	_1
OCCIDENTAL	*	15	3-3	0-0	0-0	4-1-5	1	6	1	1	0	_1
TROY	*	14	0-3	0-2	0-0	0-2-2	0	0	0	2	0	0
vs. Saint Mary's	*	20	5-6	1-2	1-1	1-3-4	0	12	0	0	1	0
KENNESAW STATE	*	20	2-2	0-0	3-4	3-3-6	1	7	2	0	0	0
UC SAN DIEGO	*	20	3-9	0-2	3-4	3-2-5	2	9	0	1	1	_1
AIR FORCE	*	24	3-6	0-1	3-5	2-3-5	2	9	1	1	1	_1
at UNLV	*	12	0-2	0-1	0-0	0-1-1	3	0	0	4	0	0
at Wyoming	*	17	3-8	1-2	0-0	0-2-2	2	7	0	0	0	0
NEVADA	*	26	4-8	1-3	2-2	0-3-3	1	11	2	0	3	1
NEW MEXICO	*	28	5-6	0-0	0-4	1-6-7	2	10	1	0	2	0
at Colorado State	*	16	2-4	0-0	1-1	4-3-7	0	5	0	0	0	_1
at Air Force	*	28	3-5	1-2	6-7	4-6-10	2	13	0	0	0	_1
UTAH STATE	*	29	4-9	0-1	3-3	6-4-10	0	11	1	1	0	_1
SAN JOSE STATE	*	26	7-10	0-1	2-5	2-6-8	0	16	0	1	0	1
at Nevada	*	20	1-1	0-0	2-2	0-4-4	2	4	0	0	0	0
BOISE STATE	*	23	5-5	0-0	0-1	2-3-5	1	10	0	1	0	0
at Utah State	*	25	2-6	0-3	2-4	1-3-4	1	6	1	1	0	0
UNLV	*	22	6-9	1-2	1-2	1-3-4	3	14	2	0	1	_1
at Fresno State	*	29	2-4	1-1	2-3	1-9-10	2	7	0	2	1	0
COLORADO STATE	*	24	0-4	0-2	1-2	1-5-6	-1	- 1	-1	0	0	0
at New Mexico	*	29	4-7	1-1	0-0	2-8-10	1	9	0	1	1	2
at Boise State	*	17	2-3	0-1	0-0	0-2-2	3	4	0	0	1	1
WYOMING	*	26	2-6	0-1	0-0	1-5-6	2	4	0	1	0	0
vs. Colorado State	*	23	4-8	0-1	0-0	1-7-8	2	8	1	2	1	0
												_

2022 22 CAME DV CAME CTATISTICS

#### MISCELLANEOUS STATS/SAN DIEGO STATE RECORD 2022-23 Season Career SDSU W/L SDSU W/L Double-Figure Scoring 10-3 20-3 2-0 15-Point Games 1-0 Double-Figure Rebounding 4-0 Dobuble Doubles 2-0 4-0 Led SDSU in Scoring 3-0 Led SDSU in Rebounding 9-2 11 17-4 Led SDSU in Assists 0-0 2-0 Multiple Steals 20-6 69-17 One Turnover or Less

Consecutive Games	Current	Long
Consecutive Games Played	80	80
Scoring A Point	17	21
Scoring in Double Digits	-	:
One Turnover or Less	4	27

<sup>\* -</sup> Denotes an active streat

#### Trending (entering the Mountain West Tournament)

- Recorded back-to-back double doubles (at Air Force & vs. Utah State), the only Aztec on the roster to have accomplished it in consecutive games.
- Shot 50.0 percent or better from the floor in 13 of the final 14 regular season games of the 2021-22 season and in 36 of his last 49 overall (37-12).
- Finished with double figure points in seven of the last 15 games (8.3 ppg., .563 FG, .278 3FG, 6.3 rebs.).
- Has one or fewer turnovers in 86 career games and in those games San Diego State has a 69-17 record.
- In his career, when he grabs at least four (4) rebounds in a game the Aztecs are 44-10.
- His 79 consecutive games played for SDSU rank No. 2 on the team among active players (No. 1 Nathan Mensah, 90 games).
- As starter in the last 62 games (47-15) after coming off the bench in his first 42 as an Aztec.
- In Mountain West contests this seasons averaged 7.8 points on 53.4 percent shooting (55-of-103) from the floor, is grabbing 5.7 boards and SDSU is 15.3.
- In 6 career games vs. Fresno State (6-0), is shooting 53.6 percent (15-of-28 FG) and averaging 6.5 points, 4.3 rebounds and 0.8 blocks.
- In 6 career games vs. Colorado State (4-2), is shooting 33.3 percent (7-of-21 FG) and averaging 4.0 points, 4.7 rebounds and 0.8 steals.

### **JOHNSON CAREER STATISTICS**

Year	G-GS	MinAvg.	FG-FGA	Pct.	3P-3PA	Pct.	FT-FTA	Pct.	OR	DR	Reb	Avg.	PF-D	AT	TO	BS	ST	Pts	Avg.
19-20	18-0	107-5.9	12-34	.353	4-18	.222	6-16	.375	12	18	30	1.7	12-0	4	8	1	5	34	1.9
20-21	24-0	321-13.4	33-73	.452	7-21	.333	22-40	.550	25	61	86	3.6	26-1	16	12	13	6	95	4.0
21-22	32-32	762-23.8	88-159	.553	6-33	.182	47-73	.644	43	101	144	4.5	39-0	32	37	20	21	229	7.2
22-23	31-31	682-22.0	92-170	.541	9-38	.237	43-70	.614	48	114	162	5.2	48-1	19	25	13	15	236	7.6
TOTAL	105-63	1,872-17.8	225-436	.516	26-110	.236	118-199	.593	128	294	422	4.0	125-2	71	82	47	47	594	5.7

Points

Season 25 vs. Utah State (1/25/23) Career 25 vs. Utah State (1/25/23)

Rebounds

Season 5 vs. Ohio State (11/21/22) Career 7 at UNLV (1/1/22)

<u>Assists</u>

Season 3 at Wyoming (1/7/23) Career 5 vs. San Jose State (2/8/21) 5 at Air Force (1/22/21)

Field Goals

Season 7 vs. Utah State (1/25/23) 7 vs. Occidental (12/2/22) Career 7 vs. Utah State (1/25/23) 7 vs. Occidental (12/2/22)

Field Goals Attempted

Season 11 vs. UNLV (2/11/23) 11 vs. Occidental (12/2/22) Career 11 vs. UNLV (2/11/23) 11 vs. Occidental (12/2/22)

**Three-Point Field Goals** 

Season 7 vs. Utah State (1/25/23) Career 7 vs. Utah State (1/25/23)

**Three-Point FG Attempted** 

Season 10 vs. UNLV (2/11/23)) Career 10 vs. UNLV (2/11/23)

Free Throws

Season 4 vs. Utah State (1/25/23) Career 6 vs. Pepperdine (12/6/20)

Free Throws Attempted

Season 4 vs. Utah Srate (1/25/23) 4 at UNLV (12/31/22) Career 8 - 2x; last: vs. Colorado St. (3/11/22)

<u>Steals</u>

Season 2 vs. Wyoming (3/4/23) 2 vs. Troy (12/5/22) Career 3 vs. Jackson State (11/27/18)

**Blocked Shots** 

Season 1 vs. Colorado State (3/9/23)
Career 1 vs. Colorado State (3/9/23)
1 at New Mexico (2/5/19)

**Minutes Played** 

**CAREER** 

Games

No. 1 - 145

No. 4 - .4087

No. 9 - 150

No. 13 - 367

**3-Point Field Goals** 

**Conference Victories** 

No. 1 - 65 (MW record)
Victories

No. 1 - 113 (MW record)

3-Point Field Goal Percentage

**3-Point Field Goal Attempts** 

Season 28:52 at Wyoming (1/7/23)
Career 38:06 at UNLV (1/1/22)

IN THE SDSU RECORD BOOK

# 2 • ADAM SEIKO (SAY-kd

GUARD • 6-3 • 210 • SENIOR - 4L BOSTON, MASS. (SIERRA CANYON HIGH (CALIF.))

SDSU Record: 113-33 (.773) MW Record: 65-18 (.783)

#### **Quick Hits**

- Utilizing the extra year of eligibility offered by the NCAA due to the COVID-19 pandemic.
- His calling card is "3 and D"... 3-pointers and defense.
  - Made 10 consecutive 3-pointers over the course of three games (from Cal State Fullerton (12/22/21) to UC San Diego (12/28/21). Was the only player to reach double-digit consecutive made 3-pointers in 2021-22 and the first to do it since Kyle Guy (Virginia) made 11 in a row in the 2018-19 season.
- 150-of-191 career buckets (79.1 percent) have been from distance and 367-of-452 shots (81.2 percent) have come from beyond the three-point line & is one of 10 active players in Division I to have made at least 79.0 percent of his buckets from the bonus distance (minimum 149 3-pointers).
- Competed for the Ugandan National Team in AfroBasket 2021 & in 5 games, averaged 13.0 points (.488 FG%, .469 3FG% & 1.000 FT%), 3.4 rebounds, 2.5 assists & 1.2 steals.
- SDSU & MW career wins leader (113).
- Has been part of more wins (65) in MW games than any player in team and conference history.

#### As a Senior in 2022-23

MW Rankings: No. 13 in 3-point field goals

- Totaled a then season-best 8 points, including his first game of the year with multiple triples, at Stanford (11/15).
- Equaled a then career-high with 14 points vs. Ohio State (11/21).
- Shot 66.7 percent (6-of-9) from the floor, 40.0 percent (2-of-5) from distance, w/ 8 rebs at 2022 Maui Invitational.
- Scored a career-high 20 points and shot 66.7 percent (6-of-9) from bonus distance in just 18 minutes of action vs. Occidental (12/2).
- Reached double figures for the third time in the season w/ 13 vs. New Mexico (1/14).
- Started the Utah State game (1/25) 7-of-7 from the bonus distance and finished w/ a career-high 25 points.

#### As a Senior in 2021-22

- Made seven starts in 29 total appearances, playing a career-high 23.5 minutes per game.
- Reached double-digit scoring six times and the Aztecs were 6-0 in those games, tripling his career total of double digit games (from 3 to 9).
- One of two players in the Mountain West to have at least 76 percent of his total field goals coming from beyond the arc (minimum: 50 field goals).

#### As a Junior in 2020-21

- Appeared in 27 games and earned the first start of his career vs. Colorado State (1/2).
- Set career-highs with 14 pts and five assists at Air Force (1/22).

#### As a Sophomore in 2019-20

- Appeared in 29 games off the bench, including a career-high 23 straight from Nov. 22-to-Feb. 22.
- A team high 71.4 percent of his field goals were from the bonus distance (20-of-28).

#### As a Redshirt Freshman in 2018-19

- Made his collegiate debut vs. Arkansas-Pine Bluff on Nov. 6, 2018, scoring two points in 11 minutes.
- Scored 13 points off the bench in the 3 games (most points off the bench for SDSU) at the Maui Jim Maui Invitational (MJMI), including going 3-for-5 (.600) from three-point range.

	2022	2-23	GAM	E-BY-	GAM	IE STAT	ISTI	CS				
Opponent	GS	MP	FG	3FG	FT	O-D-R	PF	TP	Α	то	S	В
CAL STATE FULLERTON		16	1-1	1-1	3-3	0-1-1	2	6	1	0	0	0
BRIGHAM YOUNG		16	0-1	0-1	0-0	1-1-2	3	0	1	0	0	0
at Stanford		22	2-3	2-3	2-2	1-2-3	1	8	1	1	0	0
vs. Ohio State		22	5-6	2-3	2-2	0-5-5	1	14	0	1	0	0
vs. Arizona		21	1-2	0-1	0-0	0-1-1	0	2	0	0	1	0
vs. Arkansas		16	0-1	0-1	2-2	0-2-2	1	2	_1	3	1_	0
<u>UC IRVINE</u>		17	2-4	1-3	1-2	0-0-0	0	6	1	0	1	0
OCCIDENTAL		18	7-11	6-9	0-0	1-0-1	0	20	1	0	0	0
TROY		19	1-6	1-5	0-0	1-1-2	0	3	0	0	2	0
vs. Saint Mary's		16	0-2	0-2	0-1	0-1-1	2	0	0	1	0	0
KENNESAW STATE		INJ										_
UC SAN DIEGO		17	2-6	2-5	0-0	0-2-2	1	6	0	0	0	0
AIR FORCE		25	3-7	3-5	0-0	1-3-4	1	9	0	1	1	0
at UNLV		20	1-2	1-2	1-4	0-0-0	0	4	0	0	0	0
at Wyoming		29	2-3	2-3	0-0	0-2-2	3	6	3	2	1	0
NEVADA		20	1-1	1-1	2-2	0-1-1	0	5	1	2	0	0
NEW MEXICO		21	4-6	3-5	2-2	1-2-3	1	13	1	1	1	0
at Colorado State		23	1-4	1-3	0-0	0-0-0	3	3	0	0	0	0
at Air Force		DNT										
UTAH STATE		27	7-10	7-9	4-4	1-2-3	_1_	25	1	2	0	0
SAN JOSE STATE		25	1-5	1-4	0-0	0-0-0	0	3	0	0	0	0
at Nevada		25	2-4	2-4	0-0	0-1-1	2	6	1	1	1	0
BOISE STATE		19	3-7	3-7	0-0	0-0-0	0	9	1	1	0	0
at Utah State		17	0-3	0-2	0-0	0-0-0	4	0	1	0	0	0
UNLV		25	6-11	6-10	0-0	0-2-2	2	18	1	1	0	0
at Fresno State		19	0-1	0-1	0-0	0-0-0	0	0	1	0	0	0
COLORADO STATE		20	0-3	0-2	0-0	0-2-2	1	0	0	1	0	0
at New Mexico		19	1-4	0-2	0-0	1-1-2	1	2	1	1	0	0
at Boise State		18	1-1	1-1	0-0	0-1-1	0	3	0	0	0	0
WYOMING	*	21	5-7	4-5	0-0	0-1-1	1	14	2	0	2	0
vs. Colorado State		26	3-6	1-4	0-0	0-1-1	1	7	1	1	0	1

Multiple Steals	2	2-0	1
Multiple 3-Pointers	12	10-2	3
One Turnover or Less	25	20-5	12
Consecutive Games	Current	Long	
Consecutive Games Played	12	36	
Scoring A Point	4	26	

MISCELLANEOUS STATS/SAN DIEGO STATE RECORD

SDSU W/I

3-0

1-0

Caree

SDSU W/L

3-0

2-0

3-1

10-1

31-6

2022-23 Season

Double-Figure Scoring 15-Point Games

Led SDSU in Scoring

Led SDSU in Assists

One Turnover or Less
At Least One Three-Pointer

Led SDSU in Rebounding

#### Trending (entering the Mountain West Tournament)

- Has 37 career games with multiple 3-pointers & the Aztecs are 31-6 in those games and have won 24 of the last 27.
- San Diego State is 64-16 (.800) in games in which Seiko has at least one 3-pointer and is 59-14 (.808) when he shoots at least 40.0 percent from the field.
- One of four Aztecs, since 1999-00, to record multiple seasons of shooting at least 41.0 percent from both the field and beyond the 3-point line with a minimum of 25 3-point attempts.
- His 112 career wins are the program record and is one of seven players in program history to earn 100-career victories.
- Has at least one 3-pointer in 20-of-28 appearances this season and multiple threes in 12 of those 20 games, including a career-high 7 vs. Utah State (1/25).
- Seven 3-ptrs vs. Utah State (1/25) matches the program record for a player coming off the bench.
- In 10 career games vs. Fresno State (8-2), is shooting 44.4 percent (8-of-18 FG), 50.0 percent (8-of-16) from distance and averages 2.6 points & 1.1 rebounds.
- In 8 career games vs. Colorado State (6-2), is shooting 30.3 percent (10-of-33 FG), 32.1 percent (9-of-28) from distance and averages 4.6 points & 2.0 rebounds.

#### SFIKO CARFER STATISTICS

SEIII	O AVIV	LEIN DIMIIS	71145																
Year	G-GS	MinAvg.	FG-FGA	Pct.	3P-3PA	Pct.	FT-FTA	Pct.	OR	DR	Reb	Avg.	PF-D	ΑT	TO	BS	ST	Pts	Avg.
18-19	32-0	389-12.2	17-40	.425	14-33	.424	21-28	.750	3	28	31	1.0	27-0	20	19	1	9	69	2.2
19-20	29-0	359-12.4	28-65	.431	20-54	.370	7-9	.778	4	26	30	1.0	27-0	16	10	0	10	83	2.9
20-21	27-7	542-20.1	34-98	.347	27-82	.329	18-23	.783	6	48	54	2.0	39-0	37	19	0	15	113	4.2
21-22	29-7	681-23.5	50-121	.413	38-94	.404	15-22	.682	7	50	57	2.0	29-0	27	24	0	15	153	5.3
22-23	29-1	597-20.6	62-128	.484	51-104	.490	19-24	.792	8	35	43	1.5	31-0	21	20	1	11	194	6.7
TOTAL	146-15	2.568-17.6	191-452	.423	150-367	.409	80-106	.755	28	187	215	1.5	153-0	121	92	2	60	612	4.2

#### Points

Season 19 vs. Kennesaw State (12/12/22)
Career 20 at Wright State (3/3/22)\*
20 vs. Cleveland State (2/26/22)\*
20 at Northern Kentucky (2/4/22)\*

#### Rebounds

Season 6 vs. Wyoming (3/4/23) 6 at Utah State (2/8/23) 6 vs. UC San Diego (12/20/22) Career 12 at West Virginia (11/9/21)\* 12 at Milwaukee (2/20/21)\*

12 vs. Cleveland State (2/5/21)\*

#### **Assists**

Season 2 - 5x; last: vs. Wyoming (3/4/23) Career 4 at Robert Morris (2/11/22)\* 4 vs. Michigan Dearborn (1/24/22)\*

4 vs. Ohio Christian (1/7/22)\* 4 vs. Cleveland State (3/9/21)\* 4 vs. Northern Kentucky (3/8/21)\*

#### Field Goals

Season 8 vs. Kennesaw State (12/12/22)
Career 8 vs. Kennesaw State (12/12/22)

#### Field Goals Attempted

Season 13 vs. Kennesaw State (12/12/22)
Career 14 vs. Purdue Fort Wayne (2/24/22)\*
14 at Northern Kentucky (2/4/22)\*

#### **Three-Point Field Goals**

Season 4 vs. Occidental (12/2/22)
Career 5 vs. Wright State (2/18/22)\*

#### **Three-Point FG Attempted**

Season 9 vs. Occidental (12/2/22) Career 10 vs. IUPUI (3/1/22)\*

#### Free Throws

Season 7 at Air Force (1/21/23) 7 vs. Brigham Young (11/11/22) Career 11 at Robert Morris (2/13/21)\*

#### Free Throws Attempted

Season 8 vs. Brigham Young (11/11/22) Career 15 at Robert Morris (2/13/21)\*

#### Steals

Season 3 at Colorado State (1/18/23) 3 vs. Brigham Young (11/11/22) Career 4 vs. IUPUI (3/1/22)\* 4 vs. Purdue Fort Wayne (2/24/22)\*

4 vs. Northern Kentucky (2/20/22)\*
4 vs. Michigan Dearborn (1/24/22)\*

4 vs. Youngstown State (3/2/21)\*
4 at Robert Morris (2/13/21)\*

4 vs. Detroit (2/23/21)\*

2 vs. Wyoming (3/4/23)

4 V3. DGII 011 (L/ L3/ L

# Blocked Shots Season 2 vs. Colorado State (3/9/23)

2 vs. UC San Diego (12/20/22)
Career 2 vs. Colorado State (3/9/23)
2 vs. Wyoming (3/4/23)
2 vs. UC San Diego (12/20/22)
2 vs. Cleveland State (3/9/21)\*
2 at Milwaukee (2/20/21)\*
2 vs. Youngstown State (1/16/21)\*

2 vs. Wright State (1/2/21)\*

**Minutes Played** 

Season 29:45 at Colorado State (1/18/23) Career 48 at Milwaukee (2/20/21)\*

\* - at Oakland

# 3

# 3 • MICAH PARRISH (MIKE-uh)

GUARD/FORWARD ● 6-6 ● 200 ● JUNIOR - TR ROCHESTER, MICH. (RIVER ROUGE HIGH/OAKLAND UNIVERSITY)

SDSU Record: 25-6 (.806) MW Record: 15-3 (.833) 2021-22
Horizon League All-Defensive Team
2020-21

Horizon League All-Freshman Team, Three-Time Horizon League Freshman of the Week

OOOO OO CAME DY CAME CTATICTICS

#### **Quick Hits**

- First name pronounced MIKE-uh.
- A wing who can score from all three levels, plays Aztec-level defense and is an accomplished rehounder
- A starter in his last 57 appearances at Oakland.

#### As a Junior (2022-23 Season)

- Debuted as an Aztec vs. Cal State Fullerton (11/7) and finished with 5 points, two assists and a steal in just shy of 21 minutes.
- Scored 9 points at Stanford (11/15), where he knocked down multiple threes for the first time as an Aztec, and for the 19th time in his collegiate career.
- Hit the game-winner against UC Irvine (11/29) when he drained a 3-pointer from the corner with 2 seconds left, putting the Aztecs up 71-69 to seal the win.
- In his first start as an Aztec, reached double figure scoring, 14 pts vs. Occidental (12/2), for the third time in the last five games.
- Set season-best in points (19), field goals (8) and matched a season-high with 13 field goal attempts (13) vs. Kennesaw State (12/12).
- Is the second Azter (also: Winston Shepard) since at least 1999-00 to go scoreless from the floor, but be successful on at least 7 free throws without a miss (at Air Force, 1/21).
- Matched season-best w/ 6 rebs & added 12 points at Utah State (2/8).

#### As a Sophomore at Oakland (2021-22 Season)

<u>Horizon League Rankings:</u> No. 6 in steals per game, No. 7 in free-throw percentage, No. 8 in steals, No. 8 in minutes per game, No. 9 in free throws, No. 15 in minutes

NCAA Rankings: No. 105 in steals per game, No. 115 in steals, No. 122 in minutes per game, No. 154 in free-throw percentage. No. 285 in free throws. No. 314 in minutes

- A starter in each of his 30 appearances.
- Reached double figure scoring in 19 games, including three times reaching a career high 20 points at Northern Kentucky (2/4). Cleveland State (2/26) and at Wright State (3/3).
- Recorded two double doubles 10 points and 12 rebounds at West Virginia (11/9) and 15 points and 11 rebounds at Bowling Green (12/7).
- Shot at least 40.0 percent in 17 contests and 50.0 percent or better in 12 games.
- His 179 rebounds were the second most on the squad.
- Totaled double digit rebounds in three contests: matching his career-high with 12 at West Virginia (11/9) and 11 each at Bowling Green (12/7) and at Wright State (2/5).
- Grabbed at least five boards in 20 games and the Golden Grizzlies were 14-6 in those contests.
- No. 3 among Golden Grizzlies in steals (51) and assists (43).
- Among 13 games with multiple assists, Oakland was 11-2 in those contests.
- His 1.15:1 steal to turnover ratio, would have ranked No. 2 on the 2021-22 Aztecs.
- Would have been the fourth player in the MW in 2021-22 to have scored 363 points, dished out 43 assists, and totaled 51 steals. Add in his 179 rebounds and he is one of two and the only one who will compete in the Mountain West in 2022-23.
- In games in which he had multiple steals, Oakland was 12-5, and he averaged 2.6 thefts per outing.

	2022	2-23	GAM	F-RA-	GAN	IE SIAI	1511	(?				
Opponent	GS	MP	FG	3FG	FT	O-D-R	PF	TP	Α	TO	S	В
CAL STATE FULLERTON		21	1-3	1-1	2-2	0-0-0	0	5	2	_1_	1	0
BRIGHAM YOUNG		19	0-3	0-2	7-8	0-2-2	0	7	2	_1_	3	0
at Stanford		18	3-7	2-5	1-1	0-2-2	4	9	0	0	0	0
vs. Ohio State		23	6-8	3-5	0-1	0-5-5	1	15	1	0	0	0
vs. Arizona		25	4-7	2-5	0-0	0-4-4	2	10	0	2	1	0
vs. Arkansas		28	0-4	0-4	2-2	0-1-1	2	2	1	2	1	0
UC IRVINE		21	3-7	2-3	1-2	2-3-5	_1_	9	0	2	1	0
OCCIDENTAL	*	25	5-11	4-9	0-1	0-2-2	0	14	0	2	1	0
TROY		14	0-4	0-2	0-0	0-2-2	1	0	0	2	1	0
vs. Saint Mary's		18	1-4	1-2	1-2	0-1-1	1	4	0	_1_	0	0
KENNESAW STATE		26	8-13	3-7	0-1	0-2-2	4	19	0	0	2	0
UC SAN DIEGO		21	2-6	1-3	0-0	2-4-6	2	5	0	_1_	1	_2
AIR FORCE		12	1-3	1-3	3-3	0-1-1	2	6	0	2	0	0
at UNLV		18	2-5	0-2	0-0	2-3-5	1	4	1	2	2	_1
at Wyoming		24	2-4	1-3	0-0	0-4-4	4	5	1	2	1	_1
NEVADA		15	1-6	0-2	1-2	1-3-4	2	3	1	2	0	_1
NEW MEXICO		20	3-8	0-4	3-4	2-2-4	_1_	9	0	_1_	0	0
at Colorado State		30	5-5	3-3	2-3	3-2-5	2	15	0	2	3	0
at Air Force		24	0-4	0-1	7-7	0-2-2	3	7	2	0	0	0
UTAH STATE		21	2-6	2-4	3-4	1-1-2	0	9	1	0	1	0
SAN JOSE STATE		20	1-2	0-0	0-0	1-2-4	2	2	1	_1_	1	0
at Nevada		24	1-4	1-3	3-4	1-2-3	4	6	0	0	0	0
BOISE STATE		23	2-4	0-1	0-0	1-4-5	3	4	0	_1_	0	0
at Utah State		21	5-10	2-4	0-0	3-3-6	5	12	0	_1_	1	0
UNLV		24	4-8	1-4	0-0	1-3-4	3	9	1	1	1	0
at Fresno State		19	2-8	2-3	0-0	0-3-3	1	6	0	_1_	0	0
COLORADO STATE		19	4-8	3-5	1-2	1-1-2	_1_	12	1	0	2	0
at New Mexico		20	3-5	1-1	0-0	0-1-1	_1_	7	2	_1_	0	0
at Boise State		24	3-6	2-3	3-3	0-3-3	3	-11	_1_	_1_	0	_1
WYOMING		25	2-6	2-4	0-0	2-4-6	2	6	2	1	1	2
vs. Colorado State		24	1-5	1-4	3-4	0-4-4	1	6	1	0	1	2

#### MISCELLANEOUS STATS/SAN DIEGO STATE & OAKLAND RECORD

2022-	23 Season		Career	
Category	Games	W/L	Games	SDSU/OAK W/L
Double-Figure Scoring	8	6-2	41	23-18
15-Point Games	3	3-0	19	10-9
10-Rebound Games	0	0-0	5	0-5
Double Doubles	0	0-0	4	0-4
Led TEAM in Scoring	1	1-0	5	4-1
Led TEAM in Rebounding	1	1-0	13	3-10
Led TEAM in Assists	1	1-0	4	3-1
Multiple Three-Pointers	13	11-2	31	20-11
One Turnover or Less	21	17-4	54	32-22

Consecutive Games	Current	Long
Consecutive Games Played	50	50
Scoring A Point	22	58
One Turnover or Less	15	15°
* - Denotes an active streak		

<sup>-</sup> Dell

#### As a Freshman at Oakland (2020-21 Season)

Horizon League Rankings: No. 1 in steals, No. 3 in steals per game, No. 9 in minutes, No. 10 in offensive rebounds, No. 11 in rebounds, No. 14 in double doubles NCAA Rankings: No. 34 in steals, No. 82 in steals per game, No. 137 in offensive rebounds, No. 186 in rebounds, No. 212 in minutes, No. 333 in double doubles

- Made his college debut at Xavier (11/25) grabbing eight rebounds, dishing out an assist and having three steals with two points.
- Among 29 appearances, earned a starting assignment in each of the last 27 games.
- Shot over 40.0 percent in 21 games, over 50.0 percent in 19, over 60.0 percent in 15 and 70.0 percent or higher in nine.

#### Trending (entering the Mountain West Tournament)

- In his last seven games, is averaging 9.0 pts on .451 shooting (23-of-51), .542 from distance (13-of-24) with 3.6 rebounds.
- In 13 games as an Aztec, in which he's hit multiple 3-pointers, the team is 11-2 and he is averaging 11.3 points & shooting 51.0 percent from the floor (52-of-102) and .533
  (32-of-60) from beyond the arc.
- In 14 games this season in which he has grabbed at least four rebounds, the Aztecs are 12-2.
- In MW games this season, is averaging 7.4 points, 3.6 rebounds and 0.8 assists & 48.8 percent of his buckets are from the bonus distance (21-of-43).
- In 1 career game vs. Fresno State (1-0), is shooting 25.0 percent (2-of-8 FG), including 66.7 percent (2-of-3) from the bonus distance and averages 6.0 points & 3.0 rebounds.
- In 2 career games vs. Colorado State (2-0), is shooting 69.2 percent (9-of-13 FG), 75.0 percent from distance (6-of-8) and is averaging 13.5 points, 3.5 rebounds and 2.5 steals.

PARRISH CAREER STATISTICS													* - at	0akland					
Year	G-GS	MinAvg.	FG-FGA	Pct.	3P-3PA	Pct.	FT-FTA	Pct.	OR	DR	Reb	Avg.	PF-D	AT	TO	BS	ST	Pts	Avg.
20-21*	29-27	842-29.0	93-169	.550	15-43	.349	53-75	.707	69	98	167	5.8	79-3	33	32	15	50	254	8.8
21-22*	30-30	1030-34.3	114-259	.440	47-133	.353	88-110	.800	50	129	179	6.0	74-3	43	56	7	51	363	12.1
22-23	31-1	671-21.6	77-184	.418	41-102	.402	43-56	.768	23	77	100	3.2	59-1	21	33	10	26	238	7.7
TOTAL	90-58	2,533-28.1	284-612	.464	103-278	.371	184-241	.763	142	304	446	5.0	211-7	97	121	32	127	855	9.5

#### Points

Season 3 vs. Occidental (12/2/22) Career 3 vs. Occidental (12/2/22)

#### Rebounds

Season 2 vs. Occidental (12/2/22) Career 2 vs. Occidental (12/2/22)

#### Assists

Season 2 vs. Kennesaw State (12/12/22) Career 2 vs. Kennesaw State (12/12/22)

#### Field Goals

| Season | 1 vs. Occidental (12/2/22) | Career | 1 vs. Occidental (12/2/22) |

1 vs. New Mexico (1/31/22) 1 vs. UNLV (1/24/22)

1 vs. San Jose State (2/8/21) 1 vs. Wyoming (1/28/21)

1 vs. Texas Southern (11/5/19)

#### Field Goals Attempted

Season 4 vs. Occidental (12/2/22)
Career 4 vs. Occidental (12/2/22)

#### **Three-Point Field Goals**

Season 1 vs. Occidental (12/2/22) Career 1 vs. Occidental (12/2/22)

#### Three-Point FG Attempted

Season 2 vs. Occidental (12/2/22) Career 2 vs. Occidental (12/2/22)

#### Free Throws

Season

Career 1 vs. Cal Poly (12/28/19)

#### **Free Throws Attempted**

Season

Career 2 vs. Cal Poly (12/28/19)

#### Steals

Season Career 1 vs. Occidental (12/2/22)

1 vs. Occidental (12/2/22) 1 vs. UNLV (1/24/22)

1 vs. San Jose State (2/8/21)

1 vs. Wyoming (1/30/21)

1 at Air Force (1/22/21)

1 vs. Texas Southern (11/5/19)

# Blocked Shots

Career

Minutes Played

Season 11:13 vs. Occidental (12/2/22) Career 11:13 vs. Occidental (12/2/22)



# 4 • JARED BARNETT

GUARD ● 6-1 ● 155 ● SENIOR - SQ PLAYA VISTA, CALIF. (WESTCHESTER HIGH)

SDSU Record: 32-1 (.970) MW Record: 18-0 (1.000)

2020-21
Mountain West Scholar-Athlete, Academic All-Mountain West

#### **Quick Hits**

A non-scholarship player who has appeared in 33 games in his three seasons as an Aztec.

#### As A Senior (2022-23 Season)

- Had a rebound and an assist, both matching a career-high, vs. Cal State Fullerton (11/7).
- Sank a 3-pointer and grabbed two rebounds in a career-high 11 minutes vs. Occidental (12/2).
- Dished out a career-high two assists vs. Kennesaw State (12/12).

#### As A Junior (2021-22 Season)

- Made eight appearances all off the bench, with his season debut coming vs. Georgetown (11/25).
- Saw a career-high 18 minutes of action, including a season-high 3:13 vs. New Mexico (1/31).
- Scored buckets against UNLV (1/24) and New Mexico (1/31) matching a career high.
- Snatched his first offensive board vs. UNLV (1/24) and had a defensive rebound vs. Colorado State (1/8).
- Lone assists came vs. New Mexico (1/31) and had a steal vs. UNLV (1/34).

#### As A Sophomore (2020-21 Season)

- Made his season debut vs. UC Irvine (11/27) and grabbed his first collegiate rebound.
- In a season-high 3:44 of action vs. St. Katherine (12/2) picked up his first assist and attempted his first shot of the season.
- Grabbed his first steal of the year at Air Force (1/22).
- Sank his first bucket of the season vs. Wyoming (1/28).
- Had an assist & a steal vs. Wyoming (1/30).
- Scored his second bucket of the year vs. San Jose State (2/8) and added a steal and rebound in the game.
- Totaled one assist vs. Syracuse in the NCAA Tournament (3/19).

#### As A Freshman (2019-20 Season)

- Made his collegiate debut vs. Texas Southern (11/5).
- Averaged 0.3 points, 0.2 assists, 0.1 steals in 1.6 minutes per game.
- Went 1-of-6 from the floor (16.7 percent) and 1-of-2 from the free throw line (50.0 percent).
- Bucket came vs. Texas Southern where he also picked up his steal.
- Free throw was hit against Cal Poly (12/28), where he also recorded his first collegiate assist.
- Second assist came versus New Mexico (2/11).
- Saw a season-high four minutes of floor time against San Diego Christian (12/18).
- Appeared in a season-high three consecutive games, from 12/18 (vs. San Diego Christian) to 12/28 (vs. Cal Poly).

#### **High School**

- A 2019 graduate of Westchester High School in Los Angeles, Calif.
- Earned second-team All-Western League honors as a senior after averaging 13.0 points, 6.0 assists and 3.0 rebounds per game.
- Helped guide the Comets to a 24-5 record and a berth in the Los Angeles City Section finals in 2018-19.
- Was named to the academic honor roll in each of his four years.
- Also competed in track and field.

	2022-23	GAM	E-BY-	GAN	ne stat	ISTI	CS				
Opponent	GS MP	FG	3FG	FT	O-D-R	PF	TP	Α	TO	s	В
CAL STATE FULLERTON	4	0-0	0-0	0-0	0-1-1	0	0	1	2	0	0
BRIGHAM YOUNG	DNP										
at Stanford	DNP										_
vs. Ohio State	DNP										
vs. Arizona	DNP										
vs. Arkansas	DNP										
UC IRVINE	DNP										_
OCCIDENTAL	- 11	1-4	1-2	0-0	1-1-2	_1_	3	0	_1_	1	0
TROY	DNP										_
vs. Saint Mary's	DNP										
KENNESAW STATE	5	0-1	0-0	0-0	0-0-0	_1_	0	2	1	0	0
UC SAN DIEGO	DNP										_
AIR FORCE	DNP										_
at UNLV	INJ										_
at Wyoming	INJ										
NEVADA	INJ										
NEW MEXICO	INJ										_
at Colorado State	DNP										_
at Air Force	DNP										_
UTAH STATE	DNP										_
SAN JOSE STATE	1	0-0	0-0	0-0	0-0-0	0	0	0	0	0	0
at Nevada	DNP										_
BOISE STATE	1	0-0	0-0	0-0	0-0-0	0	0	0	0	0	0
at Utah State	DNP										_
UNLV	DNP										_
at Fresno State	DNP										_
COLORADO STATE	2	0-1	0-1	0-0	0-0-0	0	0	0	0	0	0
at New Mexico	DNP										_
at Boise State	DNP										_
WYOMING	1	0-1	0-0	0-0	0-0-0	0	0	0	0	0	0
vs. Colorado State	DNP										

W/L
0-0
0-0
0-0
0-0
0-0
0-0
31-1

Current	Lone
1	
33	33
-	
-	
6	27
	1

<sup>\* -</sup> Denotes an active streak

#### **BARNETT CAREER STATISTICS**

Year	G-GS	MinAvg.	FG-FGA	Pct.	3P-3PA	Pct.	FT-FTA	Pct.	OR	DR	Reb	Avg.	PF-D	AT	TO	BS	ST	Pts	Avg.
19-20	10-0	16-1.6	1-6	.167	0-1	.000	1-2	.500	0	0	0	0.0	5-0	2	2	0	1	3	0.3
20-21	8-0	17-2.1	2-3	.667	0-0	.000	0-0	.000	0	2	2	0.3	1-0	4	3	0	3	4	0.5
21-22	8-0	18-2.3	2-4	.500	0-0	.000	0-0	.000	1	1	2	0.3	0-0	1	1	0	1	4	0.5
22-23	7-0	25-3.6	1-7	.143	1-3	.333	0-0	.000	1	2	3	0.4	2-0	3	4	0	1	3	0.4
TOTAL	33-0	76-2.3	6-20	.300	1-4	.250	1-2	.500	2	5	7	0.2	8-0	10	10	0	6	14	0.4

23 at Wyoming (1/7/23) Season Career 23 at Wyoming (1/7/23)

#### Rebounds

7 vs. UNLV (2/11/23) 7 vs. UNLV (2/11/23) Career

#### <u>Assists</u>

7 vs. UNLV (2/11/23) Season Career 7 vs. UNLV (2/11/23)

#### Field Goals

8 at Wyoming (1/7/23) Season (areer 8 at Wyoming (1/7/23)

#### Field Goals Attempted

15 at Wyoming (1/7/23) Season Career 15 at Wyoming (1/7/23)

#### Three-Point Field Goals

5 at Wyoming (1/7/23) Season 5 at Wyoming (1/7/23) (nreer

#### Three-Point FG Attempted

11 at Wyoming (1/7/23) Career 11 at Wyoming (1/7/23)

#### Free Throws

5 vs. Colorado State (2/21/23) Season 5 vs. Saint Mary's (12/10/22)

5 vs. Colorado State (2/21/23) 5 vs. Saint Mary's (12/10/22)

5 vs. UC Riverside (11/9/21) 5 vs. Nevada (3/12/21)

Free Throws Attempted
Season 8 vs. Saint Mary's (12/10/22) 8 vs. Saint Mary's (12/10/22) Career

### <u>Steals</u>

Season 6 vs. Brigham Young (11/11/22) Career 6 vs. Brigham Young (11/11/22)

#### **Blocked Shots**

1 vs. UC Irvine (11/29/22) Season 1 at Stanford (11/15/22) Career 1 vs. UC Irvine (11/29/22) 1 at Stanford (11/15/22) 1 at Utah State (1/26/22) 1 vs. Boise State (1/22/22)

1 vs. Colorado State (1/8/22) 1 vs. Long Beach State (11/30/21)

1 vs. Pepperdine (12/6/20)

#### Minutes Played

36:12 at Utah State (2/8/23) 35:12 at Utah State (2/8/23) Career



# LAMONT BUTLER

Opponent
CAL STATE FULLERTON

BRIGHAM YOUNG

vs. Ohio State

vs. Arizona

vs. Arkansas

**UC IRVINE** 

OCCIDENTAL

vs. Saint Mary's

UC SAN DIEGO

AIR FORCE

at Wyoming

NEW MEXICO

at Air Force

UTAH STATE

at Nevada BOISE STATE

at Utah State

at Fresno State

COLORADO STATE

vs. Colorado State

at New Mexico

at Boise State

WYOMING

at Colorado State

SAN JOSE STATE

NEVADA

KENNESAW STATE

TROY

**GUARD** • 6-2 • 195 • JUNIOR - 2L MORENO VALLEY, CALIF. (RIVERSIDE POLY HIGH)

SDSU Record: 67-19 (.779) MW Record: 41-10 (.804)

2022-23 Mountain West All-Defensive Team, Third Team All-Mountain West 2021-22

> Mountain West All-Defensive Team Paycom Wooden Legacy All-Tournament Team 2020-21

Mountain West Scholar-Athlete, Academic All-Mountain West

0-2-2

0-2-2

0-0-0

0-4-4

1-3-4

0-2-2

0-3-3

0-1-1

0-3-3

0-2-2

0-0-0

0-2-2

0-1-1

0-2-2

1-2-3

0-2-2

0-3-3

0-2-2

0-2-2

1-2-3

2-2-4

0-3-3

10

0

15

2022-23 GAME-BY-GAME STATISTICS

23 2-4 1-2 0-0

31 6-12 1-3 2-2

3-7 0-3 0-0

22 0-6

24 2-8

26

24

24

34 7-14

32 3-11

24 2-5

26 3-8

30 3-7

4-5

3-9 1-5 2-2

3-7 1-3 1-3

1-6

2-8 0-2 0-0

3-5 2-3 1-2

23 4-7 1-2 0-2

21 3-6 0-2 0-0

28 5-15 5-11 2-2

31 5-9 2-5 3-4

1-4 0-0

0-1 5-8

1-3 0-0

1-1 0-0

2-4 3-4

1-4 4-4

2-2 2-2

1-3 0-0

1-5 0-0

2-4 0-0

3-7 0-1 1-2

1-6 0-2 0-0

3-4 0-1 5-5

1-4 1-1 0-0

22 0-3 0-2 0-0

33 5-14 2-6 4-5

36 2-12 0-3 0-0

FG 3FG FT O-D-R PF

23 5-10 1-4 0-0 0-3-3 3

#### **Quick Hits**

- A physical guard who can score from all three levels and is an elite defender.
- Was the only Aztec true freshman (2020-21) to start back-to-back games since Nathan Mensah on March 15 & 16, 2019 and is just the third freshman in the last five seasons to start a game for SDSU (Matt Mitchell & Nathan Mensah).
- Is the 25th Aztec since the start of the 1999-00 season to finish a game with a 6:1 assists-to-turnover ratio (vs. Cal State Fullerton - 11/7/22) and if you include his 4 steals, he is one of two SDSU players, and the first since Deandre Moore vs. Wyoming on 3/1/01.
- Since the start of the Dutcher/Fisher era (1999-00) is just the second Aztec to have four steals & a 6:1 assist-to-turnover ratio in a game (also Deandre Moore vs. Wyoming on March 1, 2001). He did it in the season opener vs. Cal State Fullerton (11/7).

#### As a Junior (2022-23 Season)

MW Rankings: No. 4 in steals, No. 11 in assists-to-turnover ratio, No. 12 in assists

- Scored 11 pts vs. Cal State Fullerton (11/7) with three boards and a game-high 6 assists & 1 turnover and four steals. Since the start of the Dutcher/Fisher era (1999-00) he is just the second Aztec to have four steals and a 6:1 assist-to-turnover ratio in a game (also Deandre Moore vs. Wyoming on March 1, 2001).
- Back-to-back double digit scoring games for the first time this season, at Stanford (11/15) & vs. Ohio State (11/21), incl. a season-best 15 pts. vs. Ohio State, where he matched a career-high
- Set a career-high with 23 points at Wyoming (1/7) with a career-best five 3-pointers and overall eight made field goals.
- Scored in double figures for the first time eight games w/ 11 vs. CSU (2/21), his longest stretch
- Hit the game-winning three at New Mexico (2/25) to secure at least a share of the MW RS title.

#### As a Sophomore (2021-22 Season)

MW Rankings: No. 2 in steals

NCAA Rankings: No. 104 in steals per game, No. 191 in steals

- In the first seven games, averaged 9.7 points on 45.8 percent shooting (22-of-48), 47.1 percent from distance (8-of-17) and 72.7 percent from the line (16-of-22), 2.1 rebounds and 2.0 assists, before a wrist injury sidelined him for 40 days.
- Led the team and was second in the Mountain West in steals (46).
- Scored a career-best 16 points (6-of-6 FG & 3-of-3 3FG) vs. Georgetown in the semifinal of the Paycom Wooden Legacy (the first SDSU player in 26 seasons to post a perfect night shooting from the field with at least six field goal attempts and at least three 3-point field goal attempts).

#### As A Freshman (2020-21 Season)

- Is the only player, regardless of class, to compile at least 13 points & five steals off the bench (at Utah State on 1/16/21) for SDSU in the last 26 years.
- Combine his 13 pts & 5 steals at Utah State & he is just the third San Diego State true freshman to have at least that many points and steals in a game since the start of the 1996-97 season (Kyle Spain & Richie Williams in 2005-06).
- His 13 pts at Utah State (1/16) are the most by a San Diego State true freshman since Matt Mitchell scored 17 points at Air Force on Feb. 21, 2018.

# MISCELLANEOUS STATS/SAN DIEGO STATE RECORD

2022-	23 Season	Career								
Category	Games	SDSU W/L	Games	SDSU W/L						
Double-Figure Scoring	- 11	10-1	23	19-4						
15-Point Games	5	5-0	7	6-1						
Led SDSU in Scoring	3	3-0	5	4-1						
Led SDSU in Rebounding	0	0-0	0	0-0						
Led SDSU in Assists	10	9-1	18	16-2						
Multiple Three-Pointers	8	8-0	15	12-3						
Multiple Steals	13	12-1	33	29-4						
One Turnover or Less	12	11-1	44	37-7						

Consecutive Games	Current	Long
Consecutive Games Played	51	51*
Scoring A Point	1	34
One Turnover or Less	2	5
* - Denotes an active streak		

#### **Trending (entering the Mountain West Tournament)**

- The team is 66-19 in games in which he has played, and is 44-13 in his starts.
- His 10 assists in the first two games of 2022-23 equal the best two game total in his collegiate career and he then equaled it in the second and third games of the campaign.
- In MW games this year, is averaging 8.6 pts. on 56-of-142 (39.4 percent) from the field, 20-of-59 (33.9 percent) from beyond the arc and 23-of-28 (82.1 percent) from the line.
- In games in which he has one or fewer turnovers San Diego State has a 36-7 record & in games in which he has started and recorded one or fewer turnovers, SDSU is 18-5.
- Has 13 games of three or more steals and in those contests San Diego State has an 12-1 record.
- In his first two seasons, 55 total games, had 12 double figure scoring games, versus 10 in 30 games this season.
- In 6 career games vs. Fresno State (6-0), is shooting 25.0 percent (7-of-28 FG) and averages 3.5 points & 1.5 rebounds and 1.8 assists.
- In 7 career games vs. Colorado State (5-2), is shooting 43.8 percent (21-of-48 FG) and is averaging 8.7 points, 2.6 rebounds and 2.0 steals.

#### RIITIER CARFER STATISTICS

POIL	FIX AVI	VEEN SIMI	131143																
Year	G-GS	MinAvg.	FG-FGA	Pct.	3P-3PA	Pct.	FT-FTA	Pct.	OR	DR	Reb	Avg.	PF-D	AT	TO	BS	ST	Pts	Avg.
20-21	28-2	349-12.4	40-101	.396	9-31	.290	32-48	.667	5	43	48	1.7	49-1	43	35	1	24	121	4.3
21-22	27-25	685-25.4	70-179	.391	23-70	.329	34-44	.773	11	46	57	2.1	67-1	57	53	4	46	197	7.3
22-23	31-30	789-25.5	99-244	.406	32-96	.333	41-56	.732	12	66	78	2.5	85-1	99	62	2	49	271	8.7
ΤΟΤΔΙ	86-57	1 822-21 2	209-524	399	64-197	325	107-148	723	28	155	183	21	201-3	199	150	7	110	589	6.8

**Points** 

Season 8 vs. Occidental (12/2/22)

Rebounds

Season 3 vs. Occidental (12/2/22)

Assists

Season 1 vs. Occidental (12/2/22)

Field Goals

Season 3 vs. Occidental (12/2/22)

Field Goals Attempted

eason 5 vs. Occidental (12/2/22)

Three-Point Field Goals

Sancon

**Three-Point FG Attempted** 

nozna?

Free Throws

Season 2 vs. Occidental (12/2/22)

**Free Throws Attempted** 

Season 2 vs. Occidental (12/2/22)

Season Season

. . . .

**Blocked Shots** 

Season 1 vs. Occidental (12/2/22)

**Minutes Played** 

Season 13:54 vs. Occidental (12/2/22)



# 11 • DEMARSHAY JOHNSON JR.

FORWARD ● 6-10 ● 235 ● REDSHIRT FRESHMAN - HS OAKLAND, CALIF. (SALESIAN COLLEGE PREP)

SDSU Record: 6-0 (1.000) MW Record: 3-0 (1.000)

#### **Quick Hits**

 In four high school seasons, led his team to a 101-12 record, including a 37-0 mark in Tri-County Athletic League (TCAL) play.

#### As A Sophomore (2022-23 Season)

- Appeared in his first game as an Aztec playing 4 minutes vs. Cal State Fullerton (11/7).
- Scored a season-high eight points in the win over Occidental (12/2), also added 3 rebs, a block

#### As A Freshman (2021-22 Season)

Utilized his redshirt season.

#### **High School**

- A 2021 graduate of Salesian College Prep in Richmond, California.
- A three-star recruit according to Rivals and 247Sports, who also had him rated as the No. 27
  center in the nation.
- The program won three TCAL championships and back-to-back (2017-18 & 2018-19) CIF North Coast Section Division III titles.
- As a sophomore earned honorable mention All-TCAL distinction as Salesian went 31-1, including 10-0 in league play.
- As a junior (2019-20) Salesian posted a 25-7 record, were TCAL champions with a 10-0 mark, and reached the semifinals of the CIF North Coast Section Open Division playoffs.
- In each of his first three years, Salesian finished the season nationally ranked No. 16 (2017-18),
   No. 14 (2018-19) and No. 31 (2019-20) according to maxpreps.com.
- Selected San Diego State among offers from UNLY, Pepperdine, and Cal Poly among others.

	2022-23	GAN	E-BY	-GAN	ne stat	ISTI	CS				
Opponent	GS MF	FG	3FG	FT	O-D-R	PF	TP	Α	TO	s	В
CAL STATE FULLERTON	4	0-0	0-0	0-0	0-0-0	1	0	0	0	0	0
BRIGHAM YOUNG	DNF	)									
at Stanford	DNF	)									
vs. Ohio State	DNF	)									
vs. Arizona	DNF	)									
vs. Arkansas	DNF	)									
UC IRVINE	DNF	)									
OCCIDENTAL	14	3-5	0-0	2-2	1-2-3	0	8	1	_1_	0	_1
TROY	DNF	)									
vs. Saint Mary's	DNF	)									
KENNESAW STATE	- (	0-0	0-0	0-0	0-1-1	0	0	0	2	0	0
UC SAN DIEGO	DNF	)									
AIR FORCE	DNF	)									_
at UNLV	DNF	)									_
at Wyoming	DND										
NEVADA	DNF	)									
NEW MEXICO	DNF										_
at Colorado State	DNF										_
at Air Force	DNF	)									
UTAH STATE	DNF	)									_
SAN JOSE STATE	DNF	)									_
at Nevada	DNF	)									
BOISE STATE	1		0-0	0-0	0-1-1	0	0	0	0	0	0
at Utah State	DNF	)									
UNLV	DNF	)									
at Fresno State	DNF										
COLORADO STATE			0-0	0-0	0-0-0	0	0	0	0	0	0
at New Mexico	DNF	)									_
at Boise State	DNF	)									
WYOMING		0-0	0-0	0-0	0-0-0	0	0	0	0	0	0
vs. Colorado State	DNF	)									_

2022-	23 Season		Career	
Category	Games	SDSU W/L	Games	SDSU W/L
Double-Figure Scoring	0	0-0	0	0-0
15-Point Games	0	0-0	0	0-0
Double Figure Rebounds	0	0-0	0	0-0
Led SDSU in Scoring	0	0-0	0	0-0
Led SDSU in Rebounding	0	0-0	0	0-0
Led SDSU in Assists	0	0-0	0	0-0
Multiple Blocked Shots	0	0-0	0	0-0
One Turnover or Less	5	5-0	5	5-0
Consecutive Games	Current	Long		
Consecutive Games Played	1	1*		
Without Fouling Out	6	6*		
Scoring A Point		1		
One Turnover or Less	3	3*		

#### JOHNSON JR. CAREER STATISTICS

Year	G-GS	MinAvg.	FG-FGA	Pct.	3P-3PA	Pct.	FT-FTA	Pct.	OR	DR	Reb	Avg.	PF-D	AT	TO	BS	ST	Pts	Avg.
22-23	6-0	28-4.7	3-5	.600	0-0	.000	2-2	1.000	1	4	5	0.8	1-0	1	3	1	0	8	1.3

21 at UNLV (12/31/22) Season 21 vs. Arizona (11/22/22) 21 vs. Brigham Young (11/11/22) Career 39 vs. Abilene Christian (3/11/22)\*

Rebounds

6 at UNLV (12/31/22) Season Career 8 vs. Utah Valley (1/12/22)\*

**Assists** 

7 vs. Boise State (2/3/23) Season Career 13 vs. Portland (12/30/20)\*

**Field Goals** 

6 vs. UC San Diego (12/20/22) 6 vs. Arizona (11/22/22) 6 vs. Brigham Young (11/11/22) 6 vs. Cal State Fullerton (11/7/22) Career 12 vs. UC San Diego (12/12/21)\*

6 at New Mexico (2/25/23)

Field Goals Attempted

16 vs. Arizona (11/22/22) Season 24 at Long Beach State (12/6/20)\*

**Three-Point Field Goals** 

4 at New Mexico (2/25/23) 4 at UNLV (12/31/22) 4 vs. UC San Diego (12/20/22) 4 vs. Cal State Fullerton (11/7/22)

5 at California Baptist (3/5/21)\* Career 5 at Dixie State (2/6/21)\* 5 at Long Beach State (12/6/20)\*

**Three-Point FG Attempted** 

9 at New Mexico (2/25/23) Season Career 12 at California Baptist (3/5/21) \*

Free Throws

9 at UNLV (12/31/22) Season 17 vs. Abilene Christian (3/11/22)\* Career

Free Throws Attempted

11 at UNLV (12/31/22) Season 20 vs. Abilene Christian (3/11/22)\* Career

**Steals** 

4 at Stanford (11/15/22) Season 6 vs. UC San Diego (12/12/21)\* Career 6 vs. McNeese (12/1/21)\*

**Blocked Shots** 

2 vs. UNLV (2/11/23) 2 vs. UNLV (2/11/23) Career 2 vs. CSUN (11/30/20)\*

**Minutes Played** 

35:46 vs. Troy (12/5/22) 42 at California Baptist (1/17/22) \*

\* - at Seattle U



# 12 • DARRION TRAMMELL (DAIRY-on trah-MEL)

2021-22

**GUARD** • 5-10 • 175 • SENIOR - TR

MARIN CITY, CALIF. (ST. IGNATIUS HIGH/CITY COLLEGE OF SAN FRANCISCO/SEATTLE U)

SDSU Record: 24-6 (.800) MW Record: 15-3 (.833)

NABC First Team All-District 6, First Team All-WAC, All-Defensive Team & All-Tournament Team **2020-21** NABC First Team All-District 6, First-Team All-WAC, All-Newcomer Team & All-Tournament Team

2022-23 GAME-BY-GAME STATISTICS

#### **Quick Hits**

- Can play both point and shooting guard & score from all three levels.
- One of four players in Division I who totaled at least 539 points, dished out at least 157 assists and
  (AL STATE FULLERION had a 1.73:1 assist-to-turnover ratio and if you add his 5-10 height to the mix, he is the only player to accomplish those statistics in 2021-22.
- Left Seattle U ranked on its career lists, No. 2 in free throw percentage (.840), No. 2 in steals average (2.3/g), No. 3 in assists average (5.1), No. 9 in steals (123) and No. 10 in scoring average (18.7 ppg).
- Mountain West Player of the Week (Nov. 14)

#### As a Senior (2022-23 Season)

MW Rankings: No. 3 in assist-to-turnover ratio, No. 9 in steals, No. 10 in assists NCAA Rankings: No. 94 in assist-to-turnover ratio

- Made his Aztec debut vs. Cal State Fullerton (11/7) & totaled a team-high 18 pts on 6-of-7 shooting, incl. 4-of-5 from behind the arc.
- Is the first Aztec to shoot at least .857 (6-of-7 FG) with a minimum 6 made field goals in his SDSU debut since at least the start of the 1996-97 season.
- Led the team with six assists and four steals at Stanford (11/15).
- Matched a season-best w/ 21 pts. vs. Arizona (11/22).
- Tallied 44 points (14.7 ppg.) over three games at the Maui Jim Maui Invitational.
- Set a season-best w/ 6 rebs. at UNLV (12/31)

#### As a Junior at Seattle U (2021-22 Season)

WAC Rankings: No. 1 in assists, No. 1 in assists per game, No. 1 in steals, No. 1 in steals per game, No. 2 in free throws, No. 3 in free throw attempts, No. 5 in points, No. 5 in free-throw percentage, No. 5 in points per game, No. 6 in field goal attempts, No. 6 in minutes per game, No. 7 in field goals, No. 7 in field-goal percentage, No. 8 in assist-to-turnover ratio, No. 8 in minutes, No. 9 in 3-point field goal attempts

NCAA Rankings: No. 5 in steals, No. 5 in steals per game, No. 19 in free throws, No. 33 in free throw attempts, No. 39 in assists per game, No. 45 in assists, No. 96 in points per game, No. 110 in points, No. 116 in free-throw percentage, No. 143 in field goal attempts, No. 177 in assist-to-turnover ratio

- Ranked as the 5th most productive pick and roll scorer in the nation (6.9 ppg) according to Synergy
- In the 21 games in which he made a minimum of four field goals, the team was 15-6, and in the 16 games in which he shot at least 40.0 percent from the floor, the Redhawks were 11-5.
- Reached double figure scoring in 28-of-31 games averaging 17.3 ppg (No. 5 in the WAC).
- Led the WAC in steals (78), assists (155) and assists per game.

#### As a Sophomore at Seattle U (2020-21 Season)

WAC Rankings: No. 1 in points, No. 1 in points per game, No. 1 in field goal attempts, No. 1 in field goals, No. 1 in steals, No. 1 in steals per game, No. 1 in 3-point field goals, No. 1 in 3-point field goal attempts, No. 1 in free throw attempts, No. 1 in free throws, No. 1 in free-throw percentage, No. 1 in minutes, No. 2 in assists, No. 2 in assists per game, No. 2 in 3-point field goals per game, No. 2 in minutes per game, No. 3 in assist-to-turnover ratio, No. 6 in field goal percentage

NCAA Rankings: No. 17 in free throws, No. 19 in points per game, No. 33 in assists per game, No. 34 in free throw attempts, No. 36 in free-throw percentage, No. 38 in steals per game, No. 43 in points No. 47 in assists, No. 47 in minutes per game, No. 51 in steals, No. 56 in field goal attempts, No. 115

Opponent	GS	MP	FG	3FG	FT	O-D-R	PF	TP	Α	TO	S	В
CAL STATE FULLERTON	*	24	6-7	4-5	2-2	0-2-2	1	18	1	2	3	0
BRIGHAM YOUNG	*	35	6-13	3-5	6-8	1-2-3	1	21	4	-1	1	0
at Stanford	*	29	0-5	0-2	6-7	0-3-3	3	6	6	-1	4	0
vs. Ohio State	*	23	1-8	0-3	4-6	0-2-2	-1	6	4	-1	1	0
vs. Arizona	*	30	6-16	1-7	8-9	0-2-2	4	21	2	1	3	0
vs. Arkansas	*	34	5-13	1-4	2-2	0-2-2	0	13	2	2	2	0
UC IRVINE	*	31	3-8	1-3	0-0	0-1-1	3	7	5	3	1	0
OCCIDENTAL		INJ										
TROY	*	36	4-13	1-6	5-5	0-4-4	4	14	4	2	2	0
vs. Saint Mary's	*	27	3-11	1-4	0-1	0-2-2	3	7	4	2	0	0
KENNESAW STATE	*	24	5-13	2-7	2-2	2-2-4	2	14	4	0	2	0
UC SAN DIEGO	*	28	6-11	4-6	2-2	0-5-5	0	18	4	1	3	0
AIR FORCE	*	31	2-8	1-5	1-2	0-0-0	_1_	6	5	2	1	_1
at UNLV	*	34	4-8	4-5	9-11	2-4-6	0	21	5	3	1	0
at Wyoming	*	26	1-5	1-2	1-2	0-0-0	2	4	3	2	2	0
NEVADA	*	28	2-3	2-3	0-0	0-1-1	3	6	4	2	0	0
NEW MEXICO	*	26	1-8	0-5	2-6	0-1-1	1	4	0	0	0	0
at Colorado State	*	32	4-11	0-5	3-4	0-3-3	0	11	6	5	3	0
at Air Force	*	30	5-11	1-4	1-1	0-2-2	1	12	2	2	1	0
UTAH STATE	*	29	2-7	1-3	2-2	0-3-3	0	7	4	1	1	0
SAN JOSE STATE	*	23	2-7	2-5	1-1	1-2-3	3	7	2	0	1	0
at Nevada	*	22	4-10	0-5	2-2	0-1-1	2	10	4	2	2	0
BOISE STATE	*	26	2-7	0-2	0-0	0-2-2	2	4	7	3	1	0
at Utah State	*	10	2-5	1-2	0-1	0-1-1	2	5	1	0	0	0
UNLV	*	23	0-4	0-2	0-0	1-0-1	1	0	6	6	0	2
at Fresno State	*	26	2-6	0-1	0-0	0-1-1	0	4	2	0	3	0
COLORADO STATE	*	29	4-8	1-3	2-3	0-2-2	0	11	5	-1	0	0
at New Mexico	*	32	6-15	4-9	2-4	0-2-2	1	18	3	2	2	0
at Boise State	*	29	2-9	1-6	2-3	0-0-0	-1	7	2	2	1	0
WYOMING		21	1-6	1-3	0-0	0-2-2	2	3	2	2	0	0
vs. Colorado State	*	20	0-5	0-3	0-1	1-4-5	0	0	2	1	1	1

MISCELLANEOUS	STATS/SAN	DIEGO STATE	& SEATTLE I	J RECORD
	2-23 Season		Career	
Category	Games	SDSU W/L	Games	SDSU/SU W/L
Double-Figure Scoring	13	10-3	62	42-20
15-Point Games	6	5-1	43	28-15
Double-Figure Assists	0	0-0	1	1-0
Double Doubles	0	0-0	1	1-0
Led TEAM in Scoring	4	3-1	30	18-12
Led TEAM in Rebounding	0	0-0	6	3-3
Led TEAM in Assists	19	15-4	67	45-22
unlead condi	10	0.0	45	00 17

Consecutive Games	Current	Long
Consecutive Games Played	23	26
Scoring A Point	-	77
One Turnover or Less	1	4

- Led the WAC (No. 19 nationally) in scoring at 20.5 ppg, reaching double figure scoring 21 times, including 11 games of 20 or more and three games of 30 or more points.
- Made at least three buckets in every contest, led by a single-game best 11 field goals at Dixie State (2/6) and also knocked down 10 baskets at Long Beach State (12/6) and at Dixie State (2/5). The two Dixie State games marked the sixth time since the start of the 2008-09 season that a Redhawk made 10 or more buckets in back-to-back games
- Ranked No. 33 nationally and No. 3 in the WAC in assists (5.3/g).
- Led the conference and was No. 36 nationally with a 86.6 percent shooting mark from the line.

#### **Trending (entering the Mountain West Tournament)**

- In 83 career games, has 62 in which he has scored at least 10 points and his team is 42-20 in those contests.
- One of seven active players in the nation to score at least 1,290 points, while shooting at least 39.4 percent, and dishing out at least 380 assists since the start of 2020-21.
- One of five active players in Division I, since the start of the 2020-21 campaign, who has shot at least 82.4 percent from the line with a minimum of 430 attempts.
- The only player in the MW with at least 103 assists, at least 41 steals this year, and no more than 51 turnovers.
- For his career, he has a 1.74:1 assist-to-turnover ratio on 381 dimes in 82 career games (4.6 per game).
- Only active player under 5' 11" in the nation, who since the start of the 2020-21 season has at least 380 assists, 165 steals and 13 blocked shots.
- In 1 career game vs. Fresno State (1-0), is shooting 33.3 percent (2-of-6 FG) and averages 4.0 points, 2.0 assists & 1.0 rebounds.
- In 2 career games vs. Colorado State (2-0), is shooting 42.1 percent (8-of-19 FG) and is averaging 11.0 points, 5.5 assists and 2.5 rebounds.

IKAN	<u> MELL</u>	<u>CAKEEK :</u>	<u> </u>	<u> </u>													*_	at Seattle (	<u> </u>
Year	G-GS	MinAvg.	FG-FGA	Pct.	3P-3PA	Pct.	FT-FTA	Pct.	OR	DR	Reb	Avg.	PF-D	AT	TO	BS	ST	Pts	Avg.
20-21*	23-18	820-35.7	148-359	.412	46-132	.348	129-149	.866	14	73	87	3.8	57-2	123	79	6	45	471	20.5
21-22*	31-31	1036-33.5	162-403	.402	54-158	.342	161-196	.821	15	102	117	3.8	70-1	157	91	4	80	539	17.4
22-23	30-29	816-27.2	91-261	.349	38-125	.304	65-87	.747	8	58	66	2.2	44-0	105	52	4	42	285	9.5
TOTAL	84-78	2,673-31.8	401-1,023	.392	138-415	.333	355-432	.822	37	233	270	3.2	171-3	385	222	14	167	1,295	15.4

#### **Points**

23 vs. Brigham Young (11/11/22) Season 23 vs. Brigham Young (11/11/22)

#### Rebounds

12 vs. UC San Diego (12/20/22) Season 12 vs. UC San Diego (12/20/22) Career

#### **Assists**

Season	3 vs. Colorado State (3/9/23)
	3 vs. UC San Diego (12/20/22)
	0 IIC I /11 /00 /00\

vs. UC Irvine (11/29/22)

3 vs. Cal State Fullerton (11/7/22) Career 3 vs. Colorado State (3/9/23)

3 vs. UC San Diego (12/20/22)

3 vs. UC Irvine (11/29/22) 3 vs. Cal State Fullerton (11/7/22)

#### **Field Goals**

8 vs. Wyoming (3/4/23) Season 8 vs. Brigham Young (11/11/22) Career

8 vs. Wyoming (3/4/23) 8 vs. Brigham Young (11/11/22)

Field Goals Attempted

16 vs. Brigham Young (11/11/22) Season 16 vs. Brigham Young (11/11/22) Career

#### **Three-Point Field Goals**

Season Career

#### Three-Point FG Attempted

2 vs. Brigham Young (11/11/22) Career 2 vs. Brigham Young (11/11/22)

2 vs. Northwestern State (12/2/20)\*

#### Free Throws

10 vs. Kennesaw State (12/12/22) Career 12 vs. Purdue Ft. Wayne (11/11/18)+

#### **Free Throws Attempted**

11 vs. Kennesaw State (12/12/22) Season 11 vs. Brigham Young (11/11/22) Career 14 vs. Purdue Ft. Wayne (11/11/18)+

#### **Steals**

3 vs. Arizona (11/22/22) Season Career 3 vs. Arizona (11/22/22) 3 vs. UC Irvine (11/21/19)\*

#### **Blocked Shots**

3 vs. Colorado State (3/9/23) Season 4 vs. Purdue Ft. Wayne (11/11/18)+ Career

#### Minutes Played

28:35 vs. Brigham Young (11/11/22) Season 28:35 vs. Brigham Young (11/11/22) Career

#### \* - at TCU

+ - at Ohio State



# 13 • JAEDON LEDEE (JAY-den)

FORWARD • 6-9 • 240 • SENIOR - TR HOUSTON, TEXAS (THE KINKAID SCHOOL/OHIO STATE/TCU)

SDSU Record: 25-6 (.806) MW Record: 15-3 (.833)

#### **Quick Hits**

- First name is pronounced JAY-den.
- Sat out the 2021-22 season due to NCAA transfer rules.

#### As a Senior (2022-23 Season)

MW Rankings: No. 8 in offensive rebounds, No. 12 in free throw percentage, No. 20 in rebounding

- Scored 11 points and dished out a career-best 3 assists vs. Cal State Fullerton (11/7), in his first career game as an Aztec.
- Totaled 23 points vs. Brigham Young, a career-high, on 8-of-16 FGs, both also career-bests.
- Was an efficient 6-of-8 (.750) from the floor in a 14-point effort at Stanford (11/15), his third straight double digit scoring effort to start his Aztec career.
- Grabbed a then career-high matching and season-best 8 rebounds vs. Saint Mary's (12/10).
- In his first start as an Aztec, pulled down a career-high 12 rebounds, equaling a career-best w/ 5 offensive boards and three assists.
- Led the team in rebounds with 5 at Nevada (1/31).
- Recorded his first double double as an Aztec (14 pts, 10 rebs) at Utah State (2/8) and the second of his college career.

#### As a Senior (2021-22 Season)

Utilized his redshirt season

#### As a Junior at TCU (2020-21 Season)

- Played in 23 of the team's 26 games, including his first start for the Horned Frogs vs. Providence (12/9).
- · Set career-highs in points, points per game, assists, rebounds, minutes, field goals, field goal attempts and field goal percentage.
- Totaled three double figure scoring games including a career-high 20 points at West Virginia (3/4). MISCELLANEOUS STATS/OHIO STATE-TCU RECORD
- Ranked No. 5 on the team in points per game (5.8) despite playing fewer minutes than any of the top-9 regular players.
- Twice, at Iowa (2/9) & at Vest Virginia (3/4) equaled a career-best with 8 rebounds, among nine games of 5+ rebounds.
- 3.9 rebounds per game ranked No. 3 on the team & his 40 offensive boards were the second most among the Horned Frogs.

#### As a Sophomore at TCU (2019-20 Season)

- Played in all 30 games for the Horned Frogs.
- Made his TCU debut vs. Air Force (11/18) after transferring from Ohio State.
- His .523 field goal percentage (23-of-44) ranked No. 2 on the squad.
- Twice scored a season-high 11 points vs. Winthrop (12/11) & at Oklahoma (1/18).

#### As a Freshman at Ohio State (2018-19 Season)

- Made his collegiate debut vs. Purdue Fort Wayne (11/11) and played in 26 games.
- Reached double-figure scoring three times, including season-highs of 16 points vs. Purdue Fort Wayne (11/11) and at Purdue (3/2).

Opponent	GS	MP	FG	3FG	FT	O-D-R	PF	TP	Α	TO	S	В
CAL STATE FULLERTON		18	4-9	0-1	3-6	1-3-4	1	11	3	1	1	0
BRIGHAM YOUNG		29	8-16	0-2	7-11	3-3-6	3	23	0	3	1	_1
at Stanford		22	6-8	0-0	2-2	0-4-4	2	14	0	1	0	0
vs. Ohio State		21	2-6	0-0	2-2	1-4-5	2	6	1	_1_	0	_1
vs. Arizona		15	1-7	0-0	3-4	1-2-3	2	5	1	_1_	3	0
vs. Arkansas		15	2-4	0-0	2-2	0-1-1	3	6	0	0	0	0
UC IRVINE		13	0-2	0-1	0-0	1-2-3	0	0	3	0	0	0
OCCIDENTAL		17	2-4	0-0	3-4	3-2-5	1	7	2	0	0	0
TROY		11_	1-1	0-0	2-2	1-1-2	2	4	0	2	0	0
vs. Saint Mary's		18	2-4	0-0	0-0	3-5-8	2	4	1	2	0	0
KENNESAW STATE		17	2-3	0-0	10-11	2-5-7	3	14	2	1	2	0
UC SAN DIEGO	*	23	1-7	0-0	0-0	5-7-12	3	2	3	2	1	0
AIR FORCE		22	2-3	0-0	2-3	3-3-6	2	6	0	2	1	1
at UNLV		13	0-3	0-0	0-0	2-2-4	2	0	0	0	1	0
at Wyoming		18	2-2	0-0	4-4	4-5-9	2	8	0	_1_	1	0
NEVADA		16	4-5	0-1	1-1	1-5-6	1	9	1	0	0	0
NEW MEXICO		23	0-2	0-0	0-0	1-2-3	3	0	2	2	0	1
at Colorado State		13	2-3	0-0	0-3	2-4-6	3	4	2	0	1	0
at Air Force		19	2-5	0-0	2-2	3-4-7	2	6	1	_1_	0	0
UTAH STATE		17	4-4	0-0	1-1	1-2-3	2	9	2	0	0	0
SAN JOSE STATE		17	4-7	0-0	1-3	4-0-4	2	9	0	0	0	0
at Nevada		20	3-4	0-0	2-2	0-5-5	3	8	1	1	0	0
BOISE STATE		16	2-5	0-1	5-6	0-4-4	2	9	0	0	0	0
at Utah State		21	5-9	0-1	4-4	4-6-10	_1_	14	1	0	0	0
UNLV		20	2-5	0-0	2-3	1-2-3	3	6	1	2	1	_1
at Fresno State		12	1-6	0-0	4-6	3-2-5	2	6	0	1	0	0
COLORADO STATE		21	4-8	0-1	6-6	2-4-6	1	14	0	1	0	0
at New Mexico		9	2-3	0-1	0-0	0-0-0	5	4	0	0	0	1
at Boise State		18	3-7	0-0	2-3	2-0-2	3	8	0	2	2	0
WYOMING		24	8-9	0-0	5-6	4-4-8	_1_	21	1	0	0	2
vs. Colorado State		19	3-5	0-0	4-6	5-3-8	2	10	3	5	0	3

2022-23 GAME-BY-GAME STATISTICS

2022-	23 Season		Career	SDSU/TCU/OSU
Category	Games	SDSU W/L	Games	W/L
Double-Figure Scoring	8	8-0	16	12-4
15-Point Games	2	2-0	5	3-2
Led TEAM in Scoring	4	4-0	8	6-2
Led TEAM in Rebounding	9	7-2	15	9-6
Led TEAM in Assists	1	1-0	1	1-0
Multiple Blocked Shots	2	2-0	6	6-0
Multiple Steals	3	1-2	7	5-2
One Turnover or Less	22	19-3	91	53-38

Consecutive Games	Current	Long
Consecutive Games Played	54	54*
Without Fouling Out	3	60
Scoring A Point	14	22
One Turnover or Less	-	23

<sup>\* -</sup> Denotes an active streat

#### **Trending (entering the Mountain West Tournament)**

- Reached double figure scoring in three consecutive games (Cal State Fullerton to Stanford) for the first time in his career.
- In 34 career games in which he grabs at least 5 rebounds, his team has a 25-9 record and he is 14-2 as an Aztec when he does it.
- In the last 4 games is averaging 11.8 points on 17-of-27 FG (63.0 percent) with 4.0 rebounds.
- A career 3.2 rebound per game player, in his last 17 contests is averaging 5.0 boards and set a career-high with 12 vs. UC San Diego (12/20).
- One of 11 Aztecs, since the start of the Dutcher/Fisher era (1999-00), to have a game with at least 11 free throw attempts in which he shot at least .900 from the line (vs. Kennesaw State - 12/12).
- Against Mountain West teams he averaging 7.8 points (55.6 percent 50-of-90) and grabbing 5.1 rebounds and dishing out 0.7 assists.
- Is in the midst of his finest season in his college career.
- In 1 career game vs. Fresno State (1-0), is shooting 16.7 percent (1-of-6 FG) and averages 6.0 points & 5.0 rebounds.
- In 2 career games vs. Colorado State (2-0), is shooting 54.5 percent (6-of-11 FG) and is averaging 9.0 points, 6.0 rebounds and 1.0 assists.

LEDEE	<u>: CAKE</u>	<u>:EK SIAIIS</u>	<u>IICS</u>														+ - at 0	hio State	*- at TCU
Year	G-GS	MinAvg.	FG-FGA	Pct.	3P-3PA	Pct.	FT-FTA	Pct.	OR	DR	Reb	Avg.	PF-D	ΑT	TO	BS	ST	Pts	Avg.
18-19+	26-2	171-6.6	18-47	.383	0-3	.000	41-55	.745	18	27	45	1.7	27-0	6	12	6	3	77	3.0
19-20*	30-0	348-11.6	23-44	.523	0-0	.000	36-51	.706	45	41	86	2.9	75-2	3	14	12	13	82	2.7
20-21*	23-1	350-15.2	49-91	.538	0-4	.000	35-50	.700	40	50	90	3.9	48-0	6	12	3	7	133	5.8
22-23	31-1	558-18.0	84-166	.506	0-9	.000	79-103	.767	63	96	159	5.1	63-1	31	32	- 11	15	247	8.0
TOTAL	110-4	1,424-12.9	174-348	.500	0-16	.000	191-259	.737	166	214	380	3.5	213-3	46	70	32	38	539	4.9

#### **Points**

3 vs. Occidental (12/2/22) 3 vs. Cal State Fullerton (11/7/22)

Career 6 vs. Wyoming (1/30/21)

#### Rebounds

2 vs. Occidental (12/2/22) Season 2 vs. Occidental (12/2/22) Career 2 at Air Force (1/24/21)

**Assists** Season Career

#### Field Goals

1 vs. Occidental (12/2/22) 1 vs. Cal State Fullerton (11/7/22) Career 2 vs. Wyoming (1/30/21) 2 at Air Force (1/24/21)

Field Goals Attempted

2 vs. Occidental (12/2/22) Career 3 vs. Long Beach State (11/30/21) 3 at Air Force (1/24/21)

**Three-Point Field Goals** 

1 vs. Occidental (12/2/22) 1 vs. Cal State Fullerton (11/7/22)

Career 1 vs. Occidental (12/2/22) 1 vs. Cal State Fullerton (11/7/22)

Three-Point FG Attempted

2 vs. Occidental (12/2/22) Career 2 vs. Occidental (12/2/22) 2 vs. Long Beach State (11/30/21)

#### Free Throws

Career 2 vs. Wyoming (1/30/21)

#### Free Throws Attempted

Career 2 vs. Wvoming (1/30/21) 2 at Air Force (1/24/21)

#### **Steals**

Career 1 vs. Long Beach State (11/30/21) 1 vs. Georgetown (11/25/21)

#### **Blocked Shots**

1 vs. UNLV (1/24/22) Career

#### Minutes Played

5:08 vs. Occidental (12/2/22) Season 5:08 vs. Occidental (12/2/22) Career



# 14 • CADE ALGER (AL-ier)

FORWARD • 6-9 • 195 • JUNIOR - SQ OAKDALE, CALIF. (RIPON CHRISTIAN HIGH/SEATTLE U)

SDSU Record: 20-1 (.952) MW Record: 12-0 (1.000)

2020-21 Academic All-Mountain West

#### **Quick Hits**

- A non-scholarship player who has appeared in 21 games in his three seasons as an Aztec.
- His .833 field goal percentage (5-of-6), without minimums applied, was the highest on the squad in 2020-21.

#### As a Junior (2022-23 Season)

- Knocked down his first career 3-pointer vs. Cal State Fullerton (11/7).
- Scored his second career 3-pointer vs. Occidental, and hauled in 2 rebounds vs. Occidental (12/2).

#### As a Sophomore (2021-22 Season)

- Appeared in seven games and played a total of 15 minutes, all of the bench.
- Sank 2-of-8 field goal attempts.
- Set single-season bests with a block vs. UNLV (1/24) and two steals, one each vs. Georgetown (11/25) and Long Beach State (11/30).
- Attempted the first three 3-pointers of his career, including a single-game high two vs. Long Beach

#### As a Redshirt Freshman (2020-21 Season)

- Made his collegiate debut vs. UC Irvine (11/27).
- Saw a season-high 3:44 of action vs. St. Katherine (12/2).
- Recorded his first collegiate points at Air Force (1/22).
- Scored four points and grabbed the first two rebounds of his career at Air Force (1/24).
- Went 2-of-2 from the floor & the line against Wyoming (1/30) to set a career-high w/ 6 pts.
- Scored in back-to-back games (at Air Force 1/22 & 1/24) for the first time in his college career.
- Five consecutive appearances (Jan. 22 at Air Force-to-Feb. 8 vs. San Jose State) are a career-high.

#### 2022-23 GAME-BY-GAME STATISTICS FG 3FG FT O-D-R PF TP A TO S Opponent CAL STATE FULLERTON 1-1 1-1 0-0 0-0-0 0 3 0 0 0 BRIGHAM YOUNG DNP vs. Ohio State INI vs. Arizona INJ vs. Arkansas INJ **UC IRVINE** OCCIDENTAL 1-2 1-2 0-0 0-2-2 1 TROY vs. Saint Mary's KENNESAW STATE 4 0-1 0-1 0-0 0-0-0 0 0 0 0 0 UC SAN DIEGO AIR FORCE DNT at Wyoming NEVADA DNP NEW MEXICO at Colorado State DNP at Air Force UTAH STATE DNP DNF SAN JOSE STATE 0-0 0-0 0-0 0-0-0 0 0 0 0 0 at Nevada BOISE STATE DNP 0-0 0-0 0-0 0-0-0 0 0 0 0 0 at Utah State DNP at Fresno State DNP COLORADO STATE DNP at New Mexico at Boise State 0-0 0-0 0-0 0-0-0 0 0 0 0 0 WYOMING 1 vs. Colorado State

#### As a Freshman at Seattle U (2019-20 Season)

Utilized his redshirt season.

#### **High School**

- A graduate of Ripon (Calif.) Christian High School.
- As a senior averaged 18.0 points, 13.2 rebounds and 3.0 assists (according to MaxPreps.com) and finished his career with more than 1,000 points.
- Led his team to a 20-11 record, 10-2 in Trans Valley League (TVL) play, and a berth in the CIF state tournament in 2018-19 and a two-time first-team All-TVL selection.
- In his senior year (2018-19) was named a first-team Front Row Preps All-Region and CalHiSports. com All-State performer as well as D5 Scholar Athlete of the Year.
- As a junior, led team to the CIF Sac-Joaquin Division 6 Section championship, was named Modesto Bee All-District Team and earned the CIF Sac-Joaquin Sportsmanship Award.
- Named team MVP as a sophomore and senior.

MISCELLANEOUS STATS/SAN DIEGO STATE RECORD								
2022- Category	23 Season Games	SDSU W/L	Career Games	SDSU W/L				
Double-Figure Scoring	Ouilles 0	0-0	Oullies	0-0				
15-Point Games	0	0-0	0	0-0				
15 1 01111 0411105								
Led SDSU in Scoring	0	0-0	0	0-0				
Led SDSU in Rebounding	0	0-0	0	0-0				
Led SDSU in Assists	0	0-0	0	0-0				
Multiple Three-Pointers	0	0-0	0	0-0				
One Turnover or Less	6	6-0	21	20-1				
Consecutive Games	Current	Long						

Consecutive Games	Current	Long
Consecutive Games Played	1	5
Without Fouling Out	21	21*
Scoring A Point		3
At Least One Three-Pointer	-	2
One Turnover or Less	21	21*

notes an artive strea

AI	CED	CADEED	<b>STATISTICS</b>
ΔΙ	(+FK	( AKFFK	VIAIIVII( )

ALOUR CARLLE STATISTICS																			
Year	G-GS	MinAvg.	FG-FGA	Pct.	3P-3PA	Pct.	FT-FTA	Pct.	OR	DR	Reb	Avg.	PF-D	ΑT	TO	BS	ST	Pts	Avg.
20-21	8-0	17-2.1	5-6	.833	0-0	.000	3-5	.600	2	0	2	0.3	1-0	0	1	0	0	13	1.6
21-22	7-0	15-2.1	2-8	.250	0-3	.000	0-0	.000	0	2	2	0.3	1-0	0	1	1	2	4	0.6
22-23	6-0	14-2.3	2-4	.500	2-4	.500	0-0	.000	0	2	2	0.3	1-0	0	0	0	0	6	1.0
TOTAL	21-0	46-2.2	9-18	.500	2-7	.286	3-5	.600	2	4	6	0.3	3-0	0	2	1	2	23	1.1

Points

Season 27 vs. Air Force (12/28/22) Career 30 at Wyoming (2/28/22)

Rebounds

Season 10 vs. Nevada (1/10/23) Career 10 - 5x; last: vs. Nevada (1/10/23)

<u>Assists</u>

Season 8 vs. Occidental (12/2/22)
Career 8 vs. Occidental (12/2/22)

**Field Goals** 

Season 9 vs. Air Force (12/28/22) 9 vs. Arkansas (11/23/22)

Career 10 - 4x; last: at Wyoming (2/28/22)

Field Goals Attempted

Season 20 vs. Arkansas (11/23/22) Career 21 vs. Arizona State (12/3/20)\*

Three-Point Field Goals

Season 6 vs. Air Force (12/28/22) Career 6 vs. Air Force (12/28/22)

**Three-Point FG Attempted** 

Season 10 at UNLV (12/31/22) Career 10 at UNLV (12/31/22)

Free Throws

Season 6 at UNLV (12/31/22 2) Career 11 - 2x; last: at Nevada (3/5/22)

Free Throws Attempted

Season 8 at UNLV (12/31/22 Career 12 at Nevada (3/5/22)

<u>Steals</u>

Season 3 - 4x; last at Fresno State Career 4 vs. Colorado (3/13/19)\*

**Blocked Shots** 

Season 2 vs. UC San Diego (12/20/22) Career 2 - 3x; last: vs. UC San Diego (12/20/22)

Minutes Played

Season 35:29 - 2x; last: at UNLV (12/31/22)
Career 42 vs. Washington (2/27/20)\*

\*-at California

#### IN THE SDSU RECORD BOOK

#### CAREER

Free Throw Percentage

No. 12 - .7887

#### **SINGLE SEASON**

Field Goal Attempts

No. 14 - 425 (2021-22)

No. 15 - 542 (2021-22)

Points, Rebounds & Assists

No. 18 - 801 (2021-22)

Field Goals

**Points** 

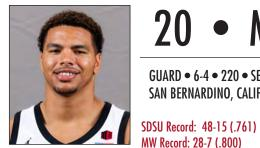
No. 21 - 186 (2021-22)

3-Point Field Goals

No. 21 - 57 (2021-22)

3-Point Field Goal Percentage

No. 21 - .401 (2021-22)



# 20 • MATT BRADLEY

GUARD ● 6-4 ● 220 ● SENIOR - 1L SAN BERNARDINO, CALIF. (WASATCH ACADEMY (UTAH)/CALIFORNIA) 2022-23
First-Team All-Mountain West
2021-22

Second-Team NABC All-District 17

Mountain West Newcomer of the Year. First-Team All-MW

Second-Team All-MW (media), MW All-Tournament Team, Two-Time MW Player of the Week ESPN National Player of the Week (March 7), NCAA March Madness Player of the Week (March 7)

#### **Quick Hits**

- Is utilizing the extra year of eligibility offered by the NCAA due to the COVID-19 pandemic.
- No. 11 active scorer in the nation (2,234 career points).
- In 2021-22, was one of nine in the nation and the second Azter, since the start of the 1996-97 season, to shoot at least 43.8 percent from the field (minimum 425 shots attempts), 40.1 percent from the bonus distance (minimum 142 shot attempts).
- In 2020-21, was one of just five players in Division I to average 18.0 points per game, while shooting at least .455 from the field, .364 from the bonus distance, a minimum of .821 from the line, and grabbing 4.6 rebounds per game.
- Two-time Mountain West Player of the Week (Jan. 2 & Feb. 13) this season.

#### As a Senior (2022-23 Season)

MW Rankings: No. 18 in scoring

- Was 4-of-4 FTs vs. Cal State Fullerton (11/7), the 23rd time in his career he was perfect from the line with a minimum of four attempts.
- Totaled a season-beset 27 points vs. Air Force (12/28) & became 1-of-8 Aztecs to have a game w/ at least 25 points without a turnover since at least 1996-97.
- Has reached double digit points in 12 of the last 14 games.

#### As a Senior (2021-22 Season)

<u>MW Rankings:</u> No. 6 in free throw percentage, No. 8 in 3-point field goals, No. 9 in scoring, No. 11 in field goal percentage, No. 12 in defensive rebounding, No. 14 in rebounding

NCAA Rankings (top-150): No. 104 in points per game, No. 105 in field goal attempts, No. 107 in points, No. 124 in free throws, No. 129 in field goals, No. 132 in free throw attempts

- One of three Aztecs to start all 32 games and played at least 30 minutes in 23 contests.
- Became the 37th Aztec to score at least 30 points in a game when he totaled 30 at Wyoming (2/28).
- Led the team in scoring 18 times (14-4), in assists 13 times (8-5) & rebounds nine times (7-2).
- One of six players in the nation to average 16.9 points and 5.4 rebounds, while shooting 43.8 percent from the floor, 40.1 percent from the bonus distance, 77.9 percent from the line.
- One of two players in the nation, who in a minimum of 15 home games, averaged 18.2 points
  while shooting at least 48.2 percent from the floor (with a minimum of 195 shot attempts) and
  46.4 percent (on a minimum of 69 3-point attempts)... and is the only Division I player returning
  in 2022-23 with those stats.

#### As a Junior at California (2020-21 Season)

<u>Pac-12 Rankings:</u> No. 3 in scoring, No. 8 in free throw percentage, No. 9 in 3-point field goals, No. 24 in 3-point field goal percentage

NCAA Rankings (top-100): No. 66 in points per game, No. 78 in free throws

#### As a Sophomore at California (2019-20 Season)

<u>Pac-12 Rankings:</u> No. 2 in free throw percentage, No. 5 in scoring, No. 7 in 3-point field goals, No. 8 in minutes, No. 10 in 3-point field goal percentage

NCAA Rankings (top-100): No. 81 in points, No. 84 in free throws, No. 98 in points per game

#### As a Freshman at California (2018-19 Season)

Pac-12 Rankings: No. 1 in 3-point field goal percentage, No. 10 in free throw percentage

### Trending (entering the Mountain West Tournament)

• The only active player in Division I, whose first collegiate season was in 2018-19, who has at least 2,221 points, 660 rebounds and has shot at least .430 from both the field and at least .395 from 3-point range.

In 5 career games vs. Colorado State (4-1), is shooting 43.1 percent (28-of-65 FG), 50.0 percent from distance (12-of-24) and is averaging 17.0 points, 4.6 rebounds and 2.2 assists.

- As an Aztec, when he shoots at least .400 from the floor, overall SDSU is 29-5 and when he did it at home. SDSU was 20-0.
- His 81 points in three games from Feb. 4-9, 2022 are the most in a three-game stretch for an Aztec since Jamaal Franklin scored 84 from Feb. 25-to-March 3, 2012.
- Is one of two active players, who began their career in 2018-19, with 2,221 career points, 660 rebounds and 300 assists (also: Taevion Kinsey of Marshall).
- In 35 career MW games averages 17.0 points on 45.0 percent shooting, including 45.6 percent from distance w/ 4.6 rebs, & 2.6 assists.
- In 41 games as an Aztec in which he has dished out multiple assists, SDSU is 31-10 & in MW games when he does it, SDSU is 17-5.
- In 6 career games vs. Fresno State (5-1), is shooting 38.8 percent (26-of-67 FG) and averages 12.5 points, 5.2 rebounds & 2.3 assists.

#### BRADLEY CAREER STATISTICS - at California Min.-Avg. G-GS FG-FGA Pct. 3P-3PA Pct. FT-FTA Pct. OR DR Reb ΑT TO BS ST Avg. Year Avg. 18-19\* 31-19 879-28.0 109-264 .412 50-106 .472 69-87 .763 28 84 112 3.4 84-3 63 58 11 27 337 10.4 22 19-20\* 32-30 1062-33.2 181-414 .437 66-172 384 131-151 .868 136 158 49 89-3 49 75 7 15 559 17 5 130-286 20-21\* 22-19 665-30.2 .455 40-110 .364 96-117 .821 23 79 102 4.6 59-2 37 61 4 8 396 18.0 21-22 32-32 1007-31.5 186-425 .438 57-142 .401 113-145 .779 28 146 174 5.4 74-0 84 85 7 33 542 16.9 142-343 70-87 97 403 31-31 824-26.6 .414 49-130 .377 .805 21 118 46-1 22 22-23 3.8 68 45 13.0 TOTAL 148-131 4,441-30.0 747-1,731 .432 263-660 .397 478-586 .816 122 542 4.5 352-9 302 324 37 105 2,234 15.1

		2022	-23	GAM	E-BY-	GAN	IE STAT	ISTI	CS				
	Opponent	GS	MP	FG	3FG	FT	O-D-R	PF	TP	Α	TO	S	В
	CAL STATE FULLERTON	*	23	2-7	0-2	4-4	2-2-4	2	8	2	1	1	0
	BRIGHAM YOUNG	*	29	3-16	0-1	0-0	1-3-4	2	6	2	0	0	0
t	at Stanford	*	22	3-10	1-5	0-0	0-5-5	4	7	0	2	0	_1
	vs. Ohio State	*	18	6-11	4-6	2-2	1-0-1	5	18	1	2	0	0
	vs. Arizona	*	22	1-8	0-2	3-4	0-3-3	2	5	0	2	0	0
,	vs. Arkansas	*	35	9-20	1-7	4-5	0-7-7	1	23	1	1	3	0
,	UC IRVINE	*	24	5-12	1-3	3-4	2-4-6	1	14	2	4	1	0
	OCCIDENTAL	*	24	3-4	3-4	0-0	0-4-4	0	9	8	1	1	0
	TROY	*	30	7-10	1-3	4-4	1-3-4	1	19	2	2	0	0
	vs. Saint Mary's	*	30	4-13	0-4	5-5	1-4-5	2	13	0	3	0	0
	KENNESAW STATE	*	22	2-7	0-3	0-0	0-2-2	1	4	4	3	1	0
	UC SAN DIEGO	*	23	2-4	1-3	0-0	0-6-6	0	5	1	2	1	2
	AIR FORCE	*	31	9-12	6-7	3-5	1-2-3	_1_	27	1	0	1	0
	at UNLV	*	35	6-14	5-10	6-8	0-4-4	2	23	1	4	3	0
,	at Wyoming	*	31	7-13	2-4	2-3	1-1-2	0	18	3	1	0	0
	NEVADA	*	27	5-14	2-6	5-7	2-8-10	2	17	2	1	0	_1
,	NEW MEXICO	*	31	5-16	2-5	2-3	1-3-4	4	14	5	3	0	0
,	at Colorado State	*	30	4-14	1-4	5-6	2-2-4	2	14	7	1	0	0
	at Air Force	*	30	5-11	1-4	2-2	1-6-7	0	13	1	1	0	0
	UTAH STATE	*	21	2-10	0-3	0-0	0-1-1	2	4	3	0	1	0
	SAN JOSE STATE	*	22	5-13	1-2	3-3	0-0-0	1	14	2	0	0	0
	at Nevada	*	27	6-14	3-8	1-1	1-2-3	_1_	16	2	0	0	0
	BOISE STATE	*	25	1-6	0-4	1-2	0-0-0	2	3	0	1	0	0
1	at Utah State	*	26	7-10	2-2	2-4	1-5-6	2	18	1	2	3	0
•	UNLV	*	25	6-8	3-5	2-2	0-4-4	3	17	2	1	1	_1
	at Fresno State	*	29	4-12	2-3	0-1	1-2-3	1	10	3	2	3	_1
1	COLORADO STATE	*	24	5-9	2-5	1-1	1-1-2	0	13	1	1	0	_1
	at New Mexico	*	30	5-15	1-4	0-0	0-5-5	0	11	7	1	0	0
	at Boise State	*	30	6-15	2-6	2-2	1-5-6	0	16	1	2	2	0
	WYOMING	*	25	3-7	1-2	4-5	0-1-1	1	11	1	1	0	_1
]	vs. Colorado State	*	22	4-8	1-1	4-4	0-2-2	1	13	2	0	0	0

#### MISCELLANEOUS STATS/CAL & SAN DIEGO STATE RECORD

2022-	23 Season		Career	
Category	Games	SDSU W/L	Games	SDSU/Cal W/L
Double-Figure Scoring	22	17-5	119	62-57
15-Point Games	11	8-3	73	40-33
Double-Figure Rebounds	1	1-0	5	3-2
Double Doubles	1	1-0	5	3-2
				-
Led TEAM in Scoring	13	8-5	75	37-38
Led TEAM in Rebounding	4	2-2	24	13-11
Led TEAM in Assists	7	6-1	37	23-14
Multiple Three-Pointers	13	10-3	78	41-37
Multiple Assists	17	15-2	83	49-34
Multiple Steals	5	3-2	22	12-10
One Turnover or Less	18	16-2	56	31-25

Consecutive Games	Current	Long
Consecutive Games Played	75	75*
Without Fouling Out	27	35
Scoring A Point	129	129*
At Least One Three-Pointer	8	20

<sup>\* -</sup> Denotes an active streak

#### SEASON HIGHS

#### **Points**

Season 8 vs. Occidental (12/2/22)

#### Rebounds

Season 1 vs. UC San Diego (12/20/22) 1 vs. Occidental (12/2/22)

#### **Assists**

Season 6 vs. Occidental (12/2/22)

#### Field Goals

Season 3 vs. Kennesaw State (12/12/22) 3 vs. Occidental (12/2/22)

3 VS. Occidental (12/2/22)

#### Field Goals Attempted

Season 9 vs. Occidental (12/2/22)

#### **Three-Point Field Goals**

n 2 vs. Occidental (12/2/22)

#### Three-Point FG Attempted

eason 7 vs. Occidental (12/2/22)

#### Free Throws

Season 1 vs. Kennesaw State (12/12/22)

#### Free Throws Attempted

Season 2 vs. Kennesaw State (12/12/22)

#### **Steals**

Season 1 vs. Kennesaw State (12/12/22) 1 vs. Occidental (12/2/22)

#### **Blocked Shots**

Season

#### Minutes Played

Season 19:35 vs. Occidental (12/2/22)



# 21 • MILES BYRD

GUARD ● 6-7 ● 175 ● FRESHMAN - HS STOCKTON, CALIF. (LINCOLN HIGH)

SDSU Record: 4-0 (1.000) MW Record: 0-0

 A four-star prospect according to 247 Sports.com who was rated, at the time of his signing, the No. 89 recruit nationally, the No. 20 shooting guard and No. 10 overall in California.

#### As a Freshman (2022-23)

- Collegiate debut came vs Cal State Fullerton (11/7) where he knocked down his first FG attempt.
- Scored a season-high eight points, incl. a season-best two 3-pointers, and dished out a season-high six assists vs. Occidental (12/2).
- Was 3-of-3 vs. Kennesaw State (12/12), the second game, out of three appearances, where he is
  perfect from the floor (also: vs. Cal State Fullerton).
- Appeared in back-to-back games (vs. Kennesaw State & UC San Diego) for the first time in his
  college career.

#### **High School**

**Quick Hits** 

- A 2022 graduate of Lincoln High School in Stockton, California.
- A four-star prospect according to 247Sports.com who was rated, at the time of his signing, the No. 89 recruit nationally, the No. 20 shooting guard and No. 10 overall in California.
- In his senior campaign he averaged 17.2 points, 5.2 rebounds, 3.3 assists, 2.8 steals and 1.2 blocks according to MaxPreas.
- As a senior was a McDonald's All-American nominee, named first team All-Northern California by MaxPreps, first-team all-state by CalHiSports and the SacHiSports Winter Player of the Year, TCAL co-Most Valuable Player of the Year.
- In three varsity seasons, according to MaxPreps, his teams went 58-11, including 26-4 in Tri-City
  Athletic League (TCAL) action and, as a senior, won the TCAL title for the first time since 2018 and
  its first playoff game since 2013.
- He led the program to the state playoffs for the first time since 1982.
- In the classroom, earned inclusion on the West team of the All-Academic All-America Game as a senior and was an honor roll designee in six of his eight high school semesters
- In a shortened junior campaign, due to COVID, he averaged 16.8 points, 6.8 rebounds 3.5 assists, 3.5 steals and 2.2 blocks
- Chose San Diego State over the likes of Villanova, Washington, Minnesota, Saint Mary's, and Colorado State amona others.

#### Trendina

In his last three appearances, is averaging 12.3 minutes, 5.0 points on 6-of-12 shooting (50.0 percent) and is dishing out 2.0 assists.

ZUZZ-Z3 GAME-BY-GAME STATISTICS													
Opponent	GS	MP	FG	3FG	FT	O-D-R	PF	TP	Α	TO	S	В	
CAL STATE FULLERTON		3	1-1	0-0	0-0	0-0-0	0	2	0	0	0	0	
BRIGHAM YOUNG		DNP										_	
at Stanford		DNP										_	
vs. Ohio State		INJ										_	
vs. Arizona		INJ											
vs. Arkansas		INJ										_	
UC IRVINE		INJ										_	
OCCIDENTAL		20	3-9	2-7	0-0	0-1-1	0	8	6	3	1	0	
TROY		DNP											
vs. Saint Mary's		DNP											
KENNESAW STATE		_11_	3-3	0-0	1-2	0-0-0	2	7	0	0	1	0	
UC SAN DIEGO		6	0-0	0-0	0-0	0-1-1	_1_	0	0	_1_	0	0	
AIR FORCE		INJ											
at UNLV		DNP											
at Wyoming		DNP										_	
NEVADA		DNP										_	
NEW MEXICO		DNP											
at Colorado State		DNP											
at Air Force		INJ										_	
UTAH STATE		DNP											
SAN JOSE STATE		DNP											
at Nevada		DNP											
BOISE STATE		DNP											
at Utah State		DNP											
UNLV		DNP											
at Fresno State		DNP											
COLORADO STATE		DNP											
at New Mexico		DNP											
at Boise State		DNP										_	
WYOMING		DNP											
vs. Colorado State		DNP										_	

	, , , , , , , , , , , , , , , , , , ,	DIEGO O.II.II II								
2022-	23 Season		Career							
Category	Games	SDSU W/L	Games	SDSU W/I						
Double-Figure Scoring	0	0-0	0	0-0						
15-Point Games	0	0-0	0	0-0						
Led SDSU in Scoring	0	0-0	0	0-0						
Led SDSU in Rebounding	0	0-0	0	0-0						
Led SDSU in Assists	0	0-0	0	0-0						
Multiple Three-Pointers	1	1-0	1	1-0						
One Turnover or Less	3	3-0	3	3-0						

MISCELLANEOUS STATS/SAN DIEGO STATE RECORD

Consecutive Games	Current	Lond
Consecutive Games Played	-	2
Without Fouling Out	4	4°
Scoring A Point	-	3
At Least One Three-Pointer	-	1
One Turnover or Less	2	2°

One Turnover or Less
\* - Denotes an active streak

#### BYRD CARFFR STATISTICS

DINE	DIRD CARLLE STATISTICS																		
Year	G-GS	MinAvg.	FG-FGA	Pct.	3P-3PA	Pct.	FT-FTA	Pct.	OR	DR	Reb	Avg.	PF-D	ΑT	TO	BS	ST	Pts	Avg.
22-23	4-0	40-10.0	7-13	.538	2-7	.286	1-2	.500	0	2	2	0.5	3-0	6	4	0	2	17	4.3

#### **SEASON HIGHS**

#### **Points**

Season 6 vs. Kennesaw State (12/12/22)

#### Rebounds

Season 8 vs. Occidental (12/2/22)

#### <u>Assists</u>

Season 3 vs. Kennesaw State (12/12/22)

3 vs. Occidental (12/2/22)

#### Field Goals

Season 2 vs. Kennesaw State (12/12/22)

2 vs. Occidental (12/2/22)

#### Field Goals Attempted

eason 5 vs. Kennesaw State (12/12/22)

5 vs. Occidental (12/2/22)

#### **Three-Point Field Goals**

eason 2 vs. Kennesaw State (12/12/22)

#### Three-Point FG Attempted

Season 4 vs. Kennesaw State (12/12/22)

#### Free Throws

Season 2 vs. UC San Diego (12/20/22)

#### F TI A.. . I

 Free Throws Attempted

 Season
 2 vs. UC San Diego (12/20/22)

 2 vs. Occidental (12/2/22)

#### Steals

Season 1 vs. Colorado State (2/21/23)

#### **Blocked Shots**

Season 1 vs. Occidental (12/2/22)

#### Minutes Played

Season 24:58 vs. Occidental (12/2/22)



# 25 • ELIJAH SAUNDERS

FORWARD ● 6-8 ● 240 ● FRESHMAN - HS PHOENIX, ARIZ. (SUNNYSLOPE HIGH)

SDSU Record: 11-2 (.846) MW Record: 6-1 (.857)

#### **Quick Hits**

 A four-star prospect by 247Sports.com who was ranked No. 115 at his position nationally and No. 23 at power forward and No. 8 in Arizona.

#### <u>As a Freshman (2022-23)</u>

- Made his collegiate debut vs. Cal State Fullerton (11/7) playing nine minutes.
- Scored his first collegiate points vs. Occidental (12/2), also hauled in a game-best eight rebounds and recorded three assists.
- In hitting his first two 3-ptrs of the year, set a season-best w/ 6 points vs. Kennesaw State (12/12).

#### **High School**

- A 2022 graduate of Sunnyslope High School in Phoenix, Arizona.
- As a senior, averaged 22.3 points, 8.4 rebounds, and 2.4 assists per game according to MaxPreps and had 11 double doubles.
- Physically is ready to play immediately and can score from all three levels.
- In three seasons at Sunnyslope, according to MaxPreps, his teams went 69-10, including 23-3 in league play & never finished worse than second place and won the 2021 6A state championship and 2021-22 6A Southwest title finishing ranked No. 6 in the state.
- The Arizona Republic honored him with inclusion on its All-Arizona team following both his junior and senior campaigns.
- Chose San Diego State over the likes of Miami, Notre Dame, South Carolina, St. John's and Virginia, and multiple teams in the Mountain West.

#### Trending

- Appeared four consecutive games, from Kennesaw State to at UNLV, the longest such streak of his corper
- In the games against Kennesaw State & UC San Diego, averaged 4.0 points on 33.3 percent shooting (2-of-6) from the floor, 40.0 percent (2-of-5) from the bonus distance, with 1.5 rebounds and 2.0 assists.

	2022	2-23	GAM	E-BY-	GAN	ie stat	ISTI	CS				
Opponent	GS	MP	FG	3FG	FT	O-D-R	PF	TP	Α	TO	s	В
CAL STATE FULLERTON		9	0-2	0-2	0-0	0-0-0	1	0	0	1	0	0
BRIGHAM YOUNG		DNP										
at Stanford		DNP										_
vs. Ohio State		DNP										
vs. Arizona		4	0-2	0-1	0-0	0-0-0	1	0	0	0	0	0
vs. Arkansas		DNP										
UC IRVINE		DNP										_
OCCIDENTAL		25	2-5	0-1	0-2	3-5-8	0	4	3	2	0	_1
TROY		3	0-0	0-0	0-0	0-1-1	0	0	0	1	0	0
vs. Saint Mary's		DNP										
KENNESAW STATE		15	2-5	2-4	0-1	1-2-3	0	6	3	1	0	0
UC SAN DIEGO		10	0-1	0-1	2-2	0-0-0	0	2	1	_1_	0	0
AIR FORCE		6	0-0	0-0	0-0	0-1-1	0	0	0	0	0	0
at UNLV		3	0-0	0-0	0-0	0-0-0	0	0	0	_1_	0	0
at Wyoming		DNP										
NEVADA		DNP										
NEW MEXICO		4	0-0	0-0	0-0	0-2-2	0	0	1	0	0	0
at Colorado State		DNP										_
at Air Force		DNP										
UTAH STATE		DNP										
SAN JOSE STATE		2	0-1	0-1	0-1	0-0-0	0	0	0	0	0	0
at Nevada		DNP										
BOISE STATE		2	1-2	0-1	0-0	0-1-1	1	2	0	0	0	0
at Utah State		DNP										
UNLV		3	0-0	0-0	0-0	0-0-0	0	0	0	0	0	0
at Fresno State		DNP										_
COLORADO STATE		2	0-0	0-0	0-0	1-0-1	0	0	0	0	1	0
at New Mexico		DNP										_
at Boise State		DNP										_
WYOMING		DNP										
vs. Colorado State		DNP										_

### MISCELLANEOUS STATS/SAN DIEGO STATE RECORD

2022-	23 Season		Career				
Category	Games	SDSU W/L	Games	SDSU W/L			
Double-Figure Scoring	0	0-0	0	0-0			
15-Point Games	0	0-0	0	0-0			
Led SDSU in Scoring	0	0-0	0	0-0			
Led SDSU in Rebounding	1	1-0	1	1-0			
Led SDSU in Assists	0	0-0	0	0-0			
Multiple Three-Pointers	1	1-0	1	1-0			
One Turnover or Less	12	10-2	12	10-2			

Consecutive Games	Current	Lone
Consecutive Games Played	-	
Without Fouling Out	13	13
Scoring A Point	-	
At Least One Three-Pointer	-	
One Turnover or Less	10	10

<sup>\* -</sup> Nenotes an active strea

#### SAUNDERS CARFER STATISTICS

JAUI	SAUTURING CARLER STATISTICS																		
Year	G-GS	MinAvg.	FG-FGA	Pct.	3P-3PA	Pct.	FT-FTA	Pct.	OR	DR	Reb	Avg.	PF-D	ΑT	TO	BS	ST	Pts	Avg.
22-23	13-0	88-6.8	5-18	.278	2-11	.182	2-6	.333	5	12	17	1.3	3-0	8	7	1	1	14	1.1

18 vs. UC Irvine (11/29/22) Season 19 vs. UC San Diego (12/22/21) Career

Rebounds

11 vs. UNLV (2/11/23) Season 11 at UNLV (12/31/22 15 at Arizona State (12/10/20) Caree

<u>Assists</u>

2 - 5x: last: at Boise State (2/28/23) Season Career 4 vs. San José State (3/2/19)

Field Goals

7 vs. UC Irvine (11/29/22) Season 9 vs. UC San Diego (12/22/21) Career

Field Goals Attempted

11 vs. UC Irvine (11/29/22) Season 14 at UNLV (1/1/22) Career

<u>Three-Point Field Goals</u>

1 vs. UC San Diego (12/20/22) Career 1 - 2x, last: vs. UC San Diego (12/20/22)

Three-Point FG Attempted

1 - 2x: last: at Boise State (2/28/23) Season Career 2 at Arizona State (12/10/20)

**Free Throws** 

9 vs. Boise State (2/3/23) Season 9 vs. Boise State (2/3/23) Career

Free Throws Attempted

12 vs. Boise State (2/3/23) Season Career 12 vs. Boise State (2/3/23) 12 at Brigham Young (11/12/21)

**Steals** 

4 vs. Brigham Young (11/11/22) Season 5 vs. New Mexico (1/31/22) Career

**Blocked Shots** 

4 at Fresno State (2/15/23) Season 4 vs. Ohio State (11/21/22) Career 6 vs. Saint Marv's (12/22/20)

Minutes Played

30:38 vs. Troy (12/5/22) Season 34:12 vs. Utah State (2/15/22)

#### IN THE SDSU RECORD BOOK

#### **CAREER**

**Blocked Shots** No. 2 - 218

Field Goal Percentage

No. 8 - .5408

Rebounds

No. 3 - 844

**Victories** No. 3 - 105

**Conference Victories** 

No. 2 - 55

Starts

No. 2 - 122

Games No. 5 - 138

Minutes

No. 19 - 2,947

MENSAH CAREER STATISTICS



# NATHAN MENSAH

FORWARD • 6-10 • 230 • SENIOR - 4L

Mountain West Defensive Player of the Year, All-Defensive Team, Third-Team All-MW LABADI, ACCRA, GHANA (FINDLEY PREP (NEV.))

2021-22

Mountain West Defensive Player of the Year, All-Defensive Team, Third-Team All-MW 2020-21

2022-23

SDSU Record: 105-33 (.760) MW Record: 55-17 (.764)

HM All-Mountain West, MW All-Defensive Team, Dr. Jim Malik Academic Achievement Award Aztec Scholar-Athlete

#### **Quick Hits**

- Utilizing the extra year of eligibility offered by the NCAA due to the COVID-19 pandemic.
- At Colorado State (1/18/23) became the second player in program history to achieve 800 points, 700 rebounds and 200 blocked shots (also: Leonard Allen - 1982-85) in his career.
- One of three active Division I players who are 6-10 or taller who have amassed at least 930 points, 840 rebounds, 217 blocks and hit two 3-pointers.
- No. 10 active shot blocker in Division I (218 career blocks) & No 2 in SDSU history.

#### As a Senior (2022-23 Season)

MW Rankings: No. 2 in blocks, No. 5 in offensive rebounds, No. 10 in rebounds NCAA Rankings: No. 61 in blocks, No. 61 in blocks per game

- Totaled 10 points, on 5-of-6 from the floor, and grabbed 6 rebounds vs. Cal State Fullerton (11/7).
- 14-point, 10 rebound double double vs. Brigham Young (11/11) is his first of the campaign and seventh of his career.
- Posted a season-high 18 points off of 7-11 (63.6%) shooting from the floor in the win over UC Irvine (11/29).
- Knocked down his first 3-point attempts on the year, vs. UC San Diego (12/20).
- Recorded his second double double of the year w/ 11 pts. & 11 rebs. vs. UNLV (2/11)

#### As a Senior (2021-22 Season)

MW Rankings: No. 1 in blocks, No. 5 in offensive rebs, No. 7 in rebounds, No. 11 in defensive rebounds. No. 15 in steals.

NCAA Rankings: No. 26 in blocks, No. 30 in blocks per game, No. 146 in offensive rebounds per game, No. 166 in rebounds, No. 168 in rebounds per game, No. 304 in defensive rebounds per game

- Was one of five players nationally who are 6-10 or taller to block at least 71 shots and make at least one 3-pointer.
- Against Long Beach State (11/30) grabbed 11 rebounds without scoring a point and became the only Aztec to grab double digit boards without appearing in the scoring column, since the start of the 1996-97 season.
- Recorded a block in 30-of-32 appearances & had at least two blocks in 22 contests.

#### As a Junior (2020-21 Season)

MW Rankings: 3rd in blocks, 9th in offensive rebounds, 9th in rebounds, 14th in defensive rebounds NCAA Rankings: 64th in blocks, 97th in blocks per game, 170th in rebounds, 251st in offensive rebounds per game, 314th in rebounds per game, 333rd in double doubles

- Led the team in field goal percentage, offensive, defensive and overall rebounds, and blocks.
- Recorded his fifth and sixth career double doubles.
- Was one of three players in Div. I, to record at least 18 points, 13 rebounds and 6 blocks in a game and had the best shooting .889 (8-of-9 FGs) & free throw percentage 1,000 (2-of-2).
- Had nine games with multiple blocks including a career-high six vs. Saint Mary's (12/22).

#### As A Sophomore (2019-20 Season)

Despite the limited number of games his 22 blocks would have still ranked ninth in the MW and extrapolated out to 32 games, he would have led the league with 54.

#### As a Freshman (2018-19 Season)

MW Rankings: 5th in blocks, 10th in offensive rebounds, 16th in rebounds.

- 187 rebounds and a team-leading 39 blocks rank eighth and fourth, respectively, in SDSU's Divi-
- sion I freshman record book. Shot a team-high .541 (72-of-133) from the floor; the only player to shoot over .500 with a Une turnover or Less
- minimum of 100 shot attempts.
  - Scored a season-high 16 points on 7-of-7 shooting against New Mexico, equaling a Mountain West & Viejas Arena single-game field goal percentage record.

#### **Trending (entering the Mountain West Tournament)**

- Only Aztec, since at least 1996-97, to shoot 100 percent with a minimum 3 FGA and grab 7 rebounds in a game. Has done it three times including vs. Arizona (11/21).
- Has at least one block in 62 of his last 72 games, including two or more in 38 of those 62 outings.
- Has shot at least 50.0 percent in 20-of-29 games this season & for his career, when he shoots at least 40.0 percent, SDSU is 76-22.
- After a medical issue in 2019-20 that cost him 19 games of the season, has played in 90 straight, the most among active Aztecs who have only played for SDSU in their career.
- His 1.588 blocks per game rank fourth in program history, ahead of the likes of SDSU HoF player Michael Cage (1.053/game).
- In 8 career games vs. Fresno State (6-2), is shooting 48.6 percent (17-of-35 FG) and averages 5.3 points & 4.9 rebounds with 18 blocked shots.
- In 9 career games vs. Colorado State (7-2), is shooting 58.3 percent (21-of-36 FG) and is averaging 5.6 points & 5.4 rebounds with 13 blocks.

Year	G-GS	MinAvg.	FG-FGA	Pct.	3P-3PA	Pct.	FT-FTA	Pct.	OR	DR	Reb	Avg.	PF-D	AT	TO	BS	ST	Pts	Avg.
18-19	34-20	642-18.9	72-133	.541	0-0	.000	46-65	.708	80	107	187	5.5	94-4	20	22	39	9	190	5.6
19-20	13-13	263-20.2	37-60	.617	0-0	.000	16-25	.640	27	62	89	6.8	30-0	4	14	22	10	90	6.9
20-21	28-27	600-21.4	88-152	.579	0-3	.000	51-85	.600	56	114	170	6.1	75-2	16	32	39	16	227	8.1
21-22	32-32	791-24.7	92-191	.482	1-4	.250	40-75	.533	76	145	221	6.9	89-4	20	40	71	27	225	7.0
22-23	31-30	650-21.0	75-137	.547	1-2	.500	51-74	.689	66	111	177	5.7	65-3	17	35	47	23	202	6.5
TOTAL	138-122	2,947-21.4	364-673	.541	2-9	.222	204-324	.630	305	539	844	6.1	353-13	77	143	218	85	934	6.8

	2022	2-23	GAM	E-BY	-GAN	ie stat	ISTI	CS				
Opponent	GS	MP	FG	3FG	FT	O-D-R	PF	TP	Α	TO	S	В
CAL STATE FULLERTON	*	23	5-6	0-0	0-0	1-5-6	3	10	0	0	1	1
BRIGHAM YOUNG	*	28	4-6	0-0	6-8	4-6-10	2	14	1	1	4	3
at Stanford	*	22	1-2	0-0	0-1	1-5-6	2	2	0	3	0	0
vs. Ohio State	*	23	1-3	0-0	0-0	2-3-5	2	2	0	1	0	4
vs. Arizona	*	24	3-3	0-0	3-4	3-4-7	2	9	0	0	2	1
vs. Arkansas	*	- 11	1-2	0-0	0-0	1-3-4	5	2	1	2	1	0
UC IRVINE	*	26	7-11	0-0	4-6	1-5-6	2	18	0	2	1	2
OCCIDENTAL	*	9	2-4	0-0	0-0	1-1-2	0	4	_1	0	1	_1
TROY	*	31	3-5	0-0	1-2	4-5-9	0	7	2	1	1	1
vs. Saint Mary's	*	18	2-4	0-0	0-0	2-2-4	5	4	0	2	0	1
KENNESAW STATE	*	19	2-4	0-0	2-2	1-8-9	1	6	0	0	0	3
UC SAN DIEGO		17	2-7	1-1	1-2	0-3-3	_1_	6	0	4	1	2
AIR FORCE	*	18	1-4	0-0	0-0	2-5-7	_1_	2	0	1	0	2
at UNLV	*	26	0-5	0-0	3-4	4-7-11	1	3	1	1	1	3
at Wyoming	*	18	3-6	0-0	1-1	2-1-3	2	7	2	0	1	1
NEVADA	*	29	3-4	0-0	2-2	2-3-5	0	8	2	0	1	0
NEW MEXICO	*	21	4-4	0-0	0-0	1-4-5	5	8	0	2	1	2
at Colorado State	*	25	2-6	0-0	2-3	2-4-6	3	6	0	0	1	3
at Air Force	*	14	2-6	0-0	0-0	4-2-6	3	4	0	1	0	2
UTAH STATE	*	20	4-6	0-0	2-4	2-2-4	_1_	10	0	0	1	0
SAN JOSE STATE	*	17	3-5	0-0	2-2	2-6-8	3	8	0	1	0	0
at Nevada	*	20	1-3	0-0	2-2	3-1-4	3	4	0	3	0	0
BOISE STATE	*	25	4-4	0-0	9-12	1-5-6	_1_	17	0	1	0	2
at Utah State	*	20	0-1	0-0	0-0	1-2-3	1	0	1	0	0	3
UNLV	*	24	4-7	0-0	3-5	7-4-11	2	11	0	1	0	0
at Fresno State	*	24	3-5	0-0	2-6	2-6-8	_1_	8	2	1	0	4
COLORADO STATE	*	16	3-4	0-0	0-0	1-2-3	3	6	0	_1_	2	_1
at New Mexico	*	23	3-3	0-0	0-0	3-3-6	4	6	1	_1_	2	_1
at Boise State	*	24	1-3	0-1	0-0	2-1-3	2	2	2	1	0	2
WYOMING	*	20	0-2	0-0	4-4	2-1-3	1	4	1	2	0	1
vs. Colorado State	*	16	1-2	0-0	2-4	2-2-4	3	4	0	2	1	1

#### MISCELLANEOUS STATS/SAN DIEGO STATE RECORD

2022-23 Season		Career		
Category	Games	SDSU W/L	Games	SDSU W/L
Double-Figure Scoring	6	6-0	33	28-5
15-Point Games	2	2-0	9	8-1
10-Rebound Games	3	3-0	18	16-2
Double-Doubles	2	2-0	8	7-1
Led SDSU in Scoring	2	2-0	10	6-4
Led SDSU in Rebounding	13	12-1	54	43-11
Led SDSU in Assists	1	0-1	2	1-1
One Turnover or Less	22	20-2	102	77-25
Multiple Placked Chate	12	11.0	42	40 14

Consecutive Games	Current	Long
Double-Figure Scoring	-	4
Double-Figure Rebounding	-	2
Consecutive Games Played	91	91*
Without Fouling Out	14	24
Scoring A Point	7	33
One Turnover or Less	8	15

12 at UNLV (12/31/22) Season 14 at Air Force (1/22/21) Career

Rebounds

Career

8 at Air Force (1/21/23) 8 at Air Force (1/21/23) 8 at Colorado State (2/4/22) 8 vs. Colorado State (1/8/22) 8 at UNLV (1/1/22)

**Assists** 

Season 4 vs. Saint Mary's (12/10/22) 4 vs. Saint Mary's (12/10/22) Career

Field Goals

6 at UNLV (12/31/22) Season 6 at UNLV (12/31/22)

Field Goals Attempted

7 vs. Wyoming (3/4/23) 7 at New Mexico (2/25/23) 7 at Utah State (2/8/23) 7 at UNLV (12/31/22) 9 vs. UCLA (11/25/20) 9 at Brigham Young (11/9/19)

#### **Three-Point Field Goals**

1 vs. Boise State (2/3/23) 1 - 9x; last: vs. vs. Boise State (2/3/23)

**Three-Point FG Attempted** 

1 vs. Boise State (2/3/23) 1 at Wyoming (1/7/23) 1 vs. Arizona (11/22/22) 1 vs. Brigham Young (11/11/22) 3 vs. Pepperdine (12/6/20) Career

Free Throws

5 at Nevada (1/31/23) Season Career 5 at Nevada (1/31/23)

**Free Throws Attempted** 

6 at Nevada (1/31/23) Season 8 vs. UC Irvine (11/27/20) Career

Steals

3 at Stanford (11/15/22) Season 4 at UNLV (1/1/22) Career 4 at Colorado State (2/12/19)

**Blocked Shots** 

3 vs. Wyoming (3/4/23) Season 3 vs. Wyoming (3/4/23) Career

Minutes Played

28:09 vs. Arkansas (11/23/22) Season 30:34 vs. Creighton (3/17/22)

#### IN THE SDSU RECORD BOOK

#### CAREER

**Victories** 

No. 10 - 95

**Conference Victories** 

No. 5 - 54

Games

No. 11 - 127

# 33 • AGUEK AROP (ah-GW-ook ah-ROPE)

FORWARD • 6-6 • 220 • SENIOR - 4L OMAHA, NEB. (OMAHA SOUTH HIGH)

SDSU Record: 95-32 (.748) MW Record: 54-16 (.771)

#### **Quick Hits**

- Is utilizing the extra year of eligibility offered by the NCAA due to the COVID-19 pandemic.
- Generally does not practice, to limit wear and tear on his body.
- In 72-of-127 career games, his defensive boards are fewer than or equal to his offensive rebounds.
- When he totals more offensive than defensive boards in a game (39 times), SDSU is 32-7 and in games where his offensive rebounds are greater than or equal his defensive numbers (72 times) SDSU is 59-13.
- Grabbed 95 offensive rebounds in 869 minutes in the previous three seasons, an average of 4.4 offensive boards per 40 minutes played.
- In the previous three years pulled down more offensive (95) than defensive rebounds (83).
- Does all the little things that don't end up in the box score, but are needed to win games.

#### As a Senior (2022-23 Season)

- In 10 minutes vs. Cal State Fullerton (11/7) scored 2 pts, grabbed a rebound & had a steal.
- Against Brigham Young, became the third Aztec on the roster to play in at least 100 career games
- Picked up a then season-best six points on 3-of-3 shooting from the floor vs. Stanford (11/15).
- Against Arkansas (11/23) scored 7 pts, the 5th time (4-1) in his career where he shot 100 percent in a game w/ a minimum of 3 FGA.
- Dished out a career-high 4 assists vs. Saint Mary's (12/10).

#### As a Senior (2021-22 Season)

MW Rankings: No. 10 in offensive rebounds

- Appeared in 24 games, the most since he played in 31 as a freshman.
- Matched single-season bests for field goals (37) and 3-pointers (3) and set a new career-high with
- Snatched 39 offensive boards, a single-season high, and his 82 total rebounds was one off his
- Set a career-high at UNLV (1/1) with 8 rebounds and then matched it vs. Colorado State (1/8), & MISCELLANEOUS STATS/SAN DIEGO STATE RECORD at Colorado State (2/4).
- Was 6-of-7 at UNLV w/ a season-best 12 points, and matched a season best with five rebounds.

#### As a Junior (2020-21 Season)

- Limited to 20 games, including earning his first seven career starts.
- In 9-of-20 games, totaled more offensive than defensive boards, including a season and career-high five offensive boards vs. San Jose State (2/8).
- For the second consecutive season grabbed more offensive (30) than defensive rebounds (16).
- Scored a career-high 14 points at Air Force (1/22) where he went 5-of-5 from the floor and 4-of-6 from the line.

#### As a Sophomore (2019-20 Season

- Due to injury was limited to 22 games, all off the bench.
- The only Aztec to record more offensive rebounds (26) than defensive boards (24).
- In 11-of-22 games he had either more offensive than defensive boards or the two stats were equal.

#### As a Freshman (2018-19 Season)

- Had at least one offensive rebound in 10-of-11 games to finish the season.
- Had 83 rebounds in just 453 minutes this season (7.3 rebounds per 40 minutes).

### <u>Trending (entering the Mountain West Tournament)</u>

- When he grabs at least one offensive rebound, the Aztecs are 64-22, and when he has two or more offensive boards, SDSU has a 35-9 record.
- Has shot .500 or better in 21-of-27 appearances this season and in 65 career games is 52-13 when he shoots at least .500 from the field.
- Is playing a career-high 15.8 minutes per game in 2022-23.
- For his career, per 40 minutes played, averages 10.5 points, 7.6 rebounds, 2.0 assists, 1.8 steals and 1.1 blocks.
- 161 of his 337 career rebounds (47.8 percent) have come on the offensive glass.
- In 8 career games vs. Fresno State (6-2), is shooting 46.2 percent (6-of-13 FG) and averages 1.9 points & 1.6 rebounds with 0.5 assists.
- In 9 career games vs. Colorado State (8-1), is shooting 54.1 percent (20-of-37 FG) and is averaging 5.4 points & 2.8 rebounds with 8 steals.

#### AROP CAREER STATISTICS

Year	G-GS	MinAvg.	FG-FGA	Pct.	3P-3PA	Pct.	FT-FTA	Pct.	OR	DR	Reb	Avg.	PF-D	AT	TO	BS	ST	Pts	Avg.
18-19	31-0	453-14.6	37-83	.446	3-15	.200	19-31	.613	34	49	83	2.7	48-1	30	26	18	17	96	3.1
19-20	22-0	218-9.9	32-64	.500	0-6	.000	5-8	.625	26	24	50	2.3	23-0	8	13	5	8	69	3.1
20-21	20-7	278-13.9	33-68	.485	2-13	.154	15-31	.484	30	16	46	2.3	45-0	13	18	3	14	83	4.2
21-22	25-0	375-15.0	37-81	.457	3-9	.333	11-25	.440	39	43	82	3.3	36-0	13	21	7	25	88	3.5
22-23	29-1	453-15.6	56-88	.636	1-4	.250	15-23	.652	32	45	77	2.7	54-0	24	22	16	18	128	4.4
TOTAL	127-8	1,777-14.0	195-384	.508	9-47	.191	65-118	.551	161	177	338	2.7	206-1	88	100	49	82	464	3.7

	202	2-23	GAM	E-BY-	GAN	ie stat	ISTI	CS				
Opponent	GS	MP	FG	3FG	FT	O-D-R	PF	TP	Α	то	S	В
CAL STATE FULLERTON		10	1-1	0-0	0-2	0-1-1	2	2	0	-1	1	0
BRIGHAM YOUNG		16	1-3	0-1	0-2	1-3-4	2	2	-1	0	1	0
at Stanford		12	3-3	0-0	0-0	0-0-0	4	6	2	1	3	0
vs. Ohio State		17	2-3	0-0	2-2	1-3-4	1	6	2	1	1	0
vs. Arizona		18	3-4	0-1	0-0	1-2-3	1	6	0	1	0	0
vs. Arkansas		28	3-3	0-0	1-2	1-2-3	4	7	1	0	0	_1
UC IRVINE		12	1-2	0-0	0-0	1-2-3	1	2	0	0	0	0
OCCIDENTAL		DNP										
TROY		20	4-5	0-0	0-0	3-2-5	2	8	1	1	1	0
vs. Saint Mary's		21	3-5	0-0	0-0	3-0-3	2	6	4	1	1	_1
KENNESAW STATE		5	1-2	0-0	0-0	0-0-0	2	2	1	_1_	0	0
UC SAN DIEGO		10	2-2	0-0	0-0	1-0-1	0	4	0	0	0	0
AIR FORCE		- 11	0-0	0-0	0-0	0-1-1	1	0	1	0	1	0
at UNLV		23	6-7	0-0	0-0	4-1-5	3	12	0	3	0	0
at Wyoming		9	1-2	0-1	0-0	1-0-1	3	2	0	1	1	0
NEVADA		8	0-0	0-0	0-0	0-0-0	2	0	1	0	0	0
NEW MEXICO		INJ										_
at Colorado State		23	2-3	0-0	1-1	0-3-3	2	5	0	1	0	0
at Air Force		23	2-4	0-0	0-0	2-6-8	3	4	0	1	0	_1
UTAH STATE		12	1-1	0-0	0-0	1-1-2	1	2	2	0	0	0
SAN JOSE STATE		17	1-1	0-0	3-4	0-1-1	1	5	2	0	0	0
at Nevada		22	2-2	0-0	5-6	0-2-2	0	9	0	1	0	_1
BOISE STATE		13	3-4	1-1	0-0	0-4-4	1	7	0	1	1	2
at Utah State		23	2-7	0-0	0-0	2-3-5	3	4	0	2	1	_1
UNLV		9	0-0	0-0	0-0	0-1-1	2	0	3	1	0	0
at Fresno State		13	1-1	0-0	0-0	1-0-1	4	2	0	2	1	_1
COLORADO STATE		15	3-4	0-0	3-4	2-0-2	0	9	0	0	1	_1
at New Mexico		20	3-7	0-0	0-0	3-3-6	3	6	1	1	0	_1
at Boise State		21	3-3	0-0	0-0	0-1-1	2	6	1	0	2	0
WYOMING	*	12	2-7	0-0	0-0	3-2-5	0	4	0	0	1	3
vs. Colorado State		17	0-2	0-0	0-0	1-1-2	2	0	1	1	1	_1

2022	-23 Season		Career	
Category	Games	SDSU W/L	Games	SDSU W/L
Double-Figure Scoring	1	1-0	6	5-1
15-Point Games	0	0-0	0	0-0
Led SDSU in Scoring	0	0-0	0	0-0
Led SDSU in Rebounding	1	1-0	5	3-2
Led SDSU in Assists	1	0-1	4	2-2

21-5

Consecutive Games	Current	Long
Consecutive Games Played	14	17
Without Fouling Out	124	124*
Scoring A Point	-	16
One Turnover or Less	5	12



### No. 19 San Diego State 80 Cal State Fullerton 57

Nov. 7, 2022 | San Diego, Calif. Steve Fisher Court at Viejas Arena | Att: 11,923

SAN DIEGO - Darrion Trammell hit three 3-pointers during a 29-10 run to open the second half and finished with 18 points for No. 19 San Diego State, which beat Cal State Fullerton 80-57 Monday night to begin one of the most eagerly anticipated seasons in school history.

Fellow newcomer Jaedon LeDee and Lamont Butler scored 11 points apiece and Nathan Mensah had 10 for the Aztecs, who won their 10th straight opener and their 17th in 18 seasons.

Vincent Lee scored 11 and Jalen Harris 10 for the Titans, the defending Big West Conference champions.

SDSU was the preseason pick to win the Mountain West Conference and Trammell was selected preseason newcomer of the year.

"I just play basketball," Trammell said. "All the accolades are nice but I came here to win. I have bigger things on my mind, tournament dreams. I'm all about the team."

Trammell made a 3-pointer to open the game. The Titans stayed close throughout the first half and the Aztecs made only two shots in the last five minutes to lead 32-25 at halftime.

But SDSU came to life in the opening minutes of the second half. Trammell hit a 3 and Keshad Johnson and Matt Bradley had slam dunks for a 44-29 lead that prompted the Titans to call a timeout. SDSU continued to pour it on with two more 3-pointers from Trammell and 3s from Butler and Micah Parrish. The Aztecs pushed the lead to 61-35 with 11:25 to go.

"We can wear teams down," Trammell said. "We've got a very deep team. Everyone has their own thing that they do. That's definitely going to carry us deep all year."

San Diego State coach Brian Dutcher said the Aztecs had too many turnovers in the first half so he called more set plays in the second half to get them into a pattern.

"I don't want to do that. I want to run, I want to play free and I want them to make better decisions on the break," Dutcher said. "I think that will come as the season goes on.

Cal State Ful		3FG	FT	R	F	TP	Α	TO	S	В	MP
Lee *	3-5	0-0	5-6	5	3	11	2	1	0	1	27
Harris *	5-11	0-2	0-1	0	3	10	1	4	_1_	0	26
Jones *	2-8	2-5	3-3	2	3	9	0	4	0	0	31
Wrightsell Jr. *	3-10	0-6	2-2	3	2	8	_1_	5	0	0	28
San Antonio *	1-2	0-0	0-0	3	5	2	1	1	0	0	27
Eaton	2-4	0-1	0-0	3	1	4	1	1	1	0	14
Wade	1-4	0-2	1-1	7	_1_	3	0	1_	0	2	22
Bastian	1-1	0-0	1-2	1	1	3	0	0	2	0	9
Doumbia	0-0	0-0	1-2	1	1	1	0	1	1	0	4
Carper	2-6	2-6	0-0	1	0	6	0	0	1	0	9
Blackmore	0-0	0-0	0-0	0	0	0	0	0	0	0	3
TEAM				5				0			
Totals	20-51	4-22	13-17	31	20	57	6	18	6	3	200
San Diego St		3FG	FT	R	F	TP	Α_	TO.	S	В	MP
Johnson *	1-4	0-1	2-4	3	_1_	4	2	1_	0	0	17
Mensah *	5-6	0-0	0-0	6	3	10	0	0	_1_	_1_	23
Butler *	5-10	1-4	0-0	3	3	- 11	6	1_	4	0	23
<u>Trammell</u> *	6-7	4-5	2-2	2	1	18	1	2	3	0	24
Bradley *	2-7	0-2	4-4	4	2	8	2	1	1	0	23
<u>Le Dee</u>	4-9	0-1	3-6	4	_1_	11	3	1_	_1_	0	18
<u>Seiko</u>	1-1	1-1	3-3	_1_	_1_	6	1_	0	0	0	16
Parrish	1-3	1-1	2-2	0	0	5	2	1	1	0	21
Arop	1-1	0-0	0-2	_1_	2	2	0	1_	1	0	10
Saunders	0-2	0-2	0-0	0	_1_	0	0	_1_	0	0	9
Byrd	1-1	0-0	0-0	0	0	2	0	0	0	0	3
Barnett	0-0	0-0	0-0	_1_	0	0	_1_	2	0	0	4
Johnson Jr.	0-0	0-0	0-0	0	1	0	0	0	0	0	4
Alger	1-1	1-1	0-0	0	0	3	0	0	0	0	2
Ty. Broughton	0-0	0-0	0-0	0	0	0	0	1_	0	0	2
Tr. Broughton	0-0	0-0	0-0	0	0	0	0	0	0	0	2
TEAM				5				0			
Totals	28-52	8-18	16-23	30	16	80	18	12	12	- 1	200

Halftime: San Diego State 32, Cal State Fullerton 25. FG%: San Diego State 42.3, Cal State Fullerton 40.7. 3FG%: San Diego State 25.0, Cal State Fullerton 0.0. FT%: Cal State Fullerton 100, San Diego State 66.7. Officials: John Higgins, Mike Reed, Tommy Johnson. Technicals: none.



# GAME 2

### No. 19 San Diego State 82 Brigham Young 75

Nov. 11, 2022 | San Diego, Calif. Steve Fisher Court at Viejas Arena | Att.: 12,414

SAN DIEGO - Jaedon LaDee scored 26 points and Darrion Trammell added 21 to help No. 19 San Diego State beat rival BYU 82-75 on Friday night.

San Diego State led by two with 2 minutes left when Trammell hit a 3-pointer with the shot clock winding down to almost zero. BYU then respond to get back within two with 83 seconds left.

LaDee sealed the game with a layup that gave the Aztecs a fivepoint lead.

Spencer Johnson scored 17 points and Rudi Williams added 15 for BYU.

After a lackluster opening half, the Aztecs turned up their offense in the back-and-forth second half, but were unable to solve BYU's aggressive defense until the final minutes.

"I don't know if it was poetry, but it was hard-fought basketball," said Aztecs coach Brian Dutcher. "We've worn teams down in the first couple of games. We continue to play hard, even though we don't play great all the time. We just made enough plays to get a win today."

For BYU, San Diego State proved to be "a different animal" than Idaho State, the Cougars' season-opening opponent last Monday, reflecting Pope's post-game warning to his team after that tight five-point win.

Last Monday, when San Diego State opened its season with a convincing 80-57 win at home over Cal State Fullerton, 14 of its roster players saw action. That wasn't the case against BYU, as Dutcher went with his core starting lineup, with only four subs coming off the heach

The Aztecs more than lived up to their preseason billing as a Top 20 team, which gave their raucous 2,500-strong student cheering section known as "The Show" plenty to cheer and jeer about.

Despite the loss, the Cougars retain a 50-26 overall advantage against SDSU. A year from now, the two teams are scheduled to meet in a non-conference game after BYU's move to the Big 12, ending 11 seasons in the WCC.

Friday night's first half ended with BYU holding a 4-point lead, 40-36 lead.

#### **BIG PICTURE**

San Diego State: The Aztecs are widely favored to win the league title again under sixth-year coach Brian Dutcher.

Brigham Y	oung	FG	3FG	FT	R	F	TP	Α	TO	S	В	MP
George	*	4-7	2-3	1-1	6	4	-11	2	2	1	0	30
Traore	*	5-6	0-0	4-4	4	4	14	1	2	0	1	24
Robinson	*	2-10	1-7	0-0	3	5	5	0	1	0	1	20
Williams	*	6-12	1-5	2-4	4	1	15	3	8	3	0	29
Johnson	*	7-11	3-5	0-0	7	2	17	1	2	0	0	33
Waterman		0-1	0-0	1-2	1	3	- 1	0	0	0	0	10
Ally Atiki		1-5	0-0	1-3	4	2	3	0	0	0	2	16
Stewart		1-6	1-5	1-2	1	3	4	1	1	1	0	12
Hall		1-2	0-0	0-0	1	2	2	2	4	0	0	15
Saunders		1-1	1-1	0-0	3	0	3	0	0	0	0	- 11
TEAM					3				0			
Totals	2	8-61	9-26	10-16	37	26	75	10	20	5	4	200
San Diego	State	FG	3FG	FT	R	F	TP	A	TO	s	В	MP
San Diego Johnson	State	FG 2-3	<b>3FG</b> 0-0	<b>FT</b> 0-0	<b>R</b> 2	<b>F</b> 2	<u>TP</u> 4	<b>A</b>	<b>TO</b>	<b>S</b>	<b>B</b>	<u>MP</u> 7
Johnson	*	2-3	0-0	0-0	2	2	4	0	0	0	0	7
Johnson Mensah Butler	*	2-3 4-6	0-0 0-0	0-0 6-8	10	2	4 14	0	0	0 4	0	7 28
Johnson Mensah	*	2-3 4-6 2-4	0-0 0-0 1-2	0-0 6-8 0-0	10	2 2 4	4 14 5	0 1 4	0 1 4	0 4 6	0 3 0	7 28 23
Johnson Mensah Butler Trammell	* * * *	2-3 4-6 2-4 6-13	0-0 0-0 1-2 3-5	0-0 6-8 0-0 6-8	2 10 2 3	2 4 1	4 14 5 21	0 1 4 4	0 1 4	0 4 6	0 3 0 0	7 28 23 35
Johnson Mensah Butler Trammell Bradley	* * * *	2-3 4-6 2-4 6-13 3-16	0-0 0-0 1-2 3-5 0-1	0-0 6-8 0-0 6-8 0-0	2 10 2 3 4	2 2 4 1 2	4 14 5 21 6	0 1 4 4 2	0 1 4 1 0	0 4 6 1	0 3 0 0	7 28 23 35 29
Johnson Mensah Butler Trammell Bradley Seiko	* * * *	2-3 4-6 2-4 6-13 3-16 0-1	0-0 0-0 1-2 3-5 0-1 0-1	0-0 6-8 0-0 6-8 0-0 0-0	2 10 2 3 4 2	2 2 4 1 2 3	4 14 5 21 6 0	0 1 4 4 2 1	0 1 4 1 0	0 4 6 1 0	0 3 0 0 0	7 28 23 35 29 16
Johnson Mensah Butler Trammell Bradley Seiko LeDee	* * * *	2-3 4-6 2-4 6-13 3-16 0-1 8-16	0-0 0-0 1-2 3-5 0-1 0-1 0-2	0-0 6-8 0-0 6-8 0-0 0-0 7-11	2 10 2 3 4 2 6	2 2 4 1 2 3 3	4 14 5 21 6 0 23	0 1 4 4 2 1 0	0 1 4 1 0 0 3	0 4 6 1 0 0	0 3 0 0 0 0	7 28 23 35 29 16 29
Johnson Mensah Butler Trammell Bradley Seiko LeDee Parrish	* * * *	2-3 4-6 2-4 6-13 3-16 0-1 8-16 0-3	0-0 0-0 1-2 3-5 0-1 0-1 0-2	0-0 6-8 0-0 6-8 0-0 0-0 7-11 7-8	2 10 2 3 4 2 6 2	2 2 4 1 2 3 3	4 14 5 21 6 0 23 7	0 1 4 4 2 1 0	0 1 4 1 0 0 3	0 4 6 1 0 0	0 3 0 0 0 0	7 28 23 35 29 16 29

Halftime: Brigham Young 40, San Diego State 36. FG%: Brigham Young 45.9, San Diego State 40.0. 3FG%: Brigham Young 34.6, San Diego State 28.6. FT%: San Diego State 70.3, Brigham Young 62.5. Officials: David Hall, Randy McCall, Verne Harris. Technicals: none.



# GAME 3 No. 17 San Diego State 74 Stanford 62

Nov. 15, 2022 | Stanford, Calif. Maples Pavilion | Att.: 3.945

STANFORD, Calif. — Jaedon LeDee scored 10 of his 14 points in the first half and No. 17 San Diego State beat Stanford for the first time. 74-62 on Tuesday night.

The Aztecs (3-0) never trailed to improve to 1-4 in the series. "We play pretty hard against anybody we play," San Diego State coach Brian Dutcher said. "I told them that we're on a really hard five-game stretch — BYU at home, Stanford at home and then three in Maui. Let's see how we do, if we're ready for that kind of challenge."

Lamont Butler had 11 points and six assists and Keshad Johnson added 11 points for the Aztecs.

Spencer Jones led Stanford (1-2) with 15 points, six rebounds and three blocks. Harrison Ingram had 11 points.

"We knew coming in it would be a battle and we'd have to play our A game to be able to get there," Stanford coach Jerod Haase said. "I don't think we played our A game but I also think that they certainly deserve a lot of credit for playing really well."

San Diego State had a 10-0 run early to open a 17-5 advantage and led by 17 in the first half.

Stanford closed the half on a 6-0 spurt to cut it to 41-30. The Cardinal later had a 10-2 run to get within six with 10:10 remaining, but the Aztecs answered with a 16-6 surge to put it out of reach.

"We kind of jumped on them in that first half a little bit and then they kind of fought back, as I thought," LeDee said. "We knew that they were going to fight back. They're at home. They're talented. It's just a little adversity for us. But we just kept wearing them down."

San Diego State scored 21 points off 17 Stanford turnovers. The Aztecs shot 51% from the field, making 8 of 21 3-point attempts. "I was most pleased that our point guards had 12 assists and one turnover," Dutcher said. "That kind of play from the point guard position will get you wins."

#### **BIG PICTURE**

The Aztecs were victorious in their first road game of the season, fighting off every Stanford run in the second half. San Diego State displayed its depth and balance offensively, along with its usual tenacious defense. The Aztecs showed why they were picked first in the preseason Mountain West poll.

San Diego	510	ite FG	316	- H	K	t_	I۲	A	10	٥.	R	MP
Johnson	*	5-8	1-3	0-1	2	1	-11	0	1	1	0	24
Mensah	*	1-2	0-0	0-1	6	2	2	0	3	0	0	22
Butler	*	3-5	2-3	3-4	0	3	-11	6	0	1	1	28
Trammell	*	0-5	0-2	6-7	3	6	6	6	1_	4	0	29
Bradley	*	3-10	1-5	0-0	5	4	7	0	2	0	_1_	22
<u>Seiko</u>		2-3	2-3	2-2	3	1	8	1	1	0	0	22
<u>Parrish</u>		3-7	2-5	1-1	2	4	9	0	0	0	0	18
LeDee		6-8	0-0	2-2	4	2	14	0	1	0	0	22
Arop		3-3	0-0	0-0	0	4	6	2	1	3	0	12
TEAM					2				1			
Totals		26-51	8-21	14-18	27	21	74	15	11	9	2	200
Stanford		FG	3FG	FT	R	F	TP	Α	TO	S	В	MP
Stanford Keefe	*	<b>FG</b> 3-5	<b>3FG</b> 0-0	<b>FT</b> 3-5	<b>R</b> 4	<b>F</b> 2	<b>TP</b> 9	<b>A</b>	<b>TO</b> 2	<b>S</b>	<b>B</b>	MP 24
	*											
Keefe		3-5	0-0	3-5	4	2	9	0	2	0	0	24
Keefe Angel	*	3-5 3-5	0-0 0-2	3-5 3-4	4	2	9 9	0	2	0	0	24 28
Keefe Angel Ingram	*	3-5 3-5 4-9	0-0 0-2 1-3	3-5 3-4 2-2	4 4	2 2 5 4 3	9 9 11 1 0	0 1 2	3 3	0 0	0 0 1	24 28 32
Keefe Angel Ingram O'Connell	*	3-5 3-5 4-9 0-2	0-0 0-2 1-3 0-2	3-5 3-4 2-2 1-2	4 4 4 2	2 2 5 4	9 9 11 1	0 1 2 1	2 3 3 2	0 0 0	0 0 1 0	24 28 32 22
Keefe Angel Ingram O'Connell Jones	*	3-5 3-5 4-9 0-2 0-4	0-0 0-2 1-3 0-2 0-1	3-5 3-4 2-2 1-2 0-1	4 4 4 2 3	2 2 5 4 3	9 9 11 1 0	0 1 2 1 3	2 3 3 2 2	0 0 0 1	0 0 1 0	24 28 32 22 27
Keefe Angel Ingram O'Connell Jones Silva	*	3-5 3-5 4-9 0-2 0-4 2-5	0-0 0-2 1-3 0-2 0-1 0-1	3-5 3-4 2-2 1-2 0-1 1-1	4 4 4 2 3 0	2 2 5 4 3	9 9 11 1 0 5	0 1 2 1 3 2	2 3 3 2 2 2	0 0 0 1 1	0 0 1 0 0	24 28 32 22 27 16
Keefe Angel Ingram O'Connell Jones Silva Jones	*	3-5 3-5 4-9 0-2 0-4 2-5 4-15	0-0 0-2 1-3 0-2 0-1 0-1 2-7	3-5 3-4 2-2 1-2 0-1 1-1 5-7	4 4 4 2 3 0 6	2 2 5 4 3 3	9 9 11 1 0 5 15	0 1 2 1 3 2	2 3 3 2 2 2 2	0 0 0 1 1 0	0 0 1 0 0 0	24 28 32 22 27 16 26
Keefe Angel Ingram O'Connell Jones Silva Jones Raynaud	*	3-5 3-5 4-9 0-2 0-4 2-5 4-15 3-5	0-0 0-2 1-3 0-2 0-1 0-1 2-7	3-5 3-4 2-2 1-2 0-1 1-1 5-7 1-2	4 4 4 2 3 0 6 3	2 2 5 4 3 3	9 9 11 1 0 5 15 7	0 1 2 1 3 2 1 0	2 3 3 2 2 2 2 0	0 0 0 1 1 0	0 0 1 0 0 0 3	24 28 32 22 27 16 26
Keefe Angel Ingram O'Connell Jones Silva Jones Raynaud Murrell	*	3-5 3-5 4-9 0-2 0-4 2-5 4-15 3-5	0-0 0-2 1-3 0-2 0-1 0-1 2-7 0-1 1-1	3-5 3-4 2-2 1-2 0-1 1-1 5-7 1-2	4 4 2 3 0 6 3	2 2 5 4 3 3	9 9 11 1 0 5 15 7	0 1 2 1 3 2 1 0	2 3 3 2 2 2 2 0	0 0 0 1 1 0	0 0 1 0 0 0 3	24 28 32 22 27 16 26

Halftime: San Diego State 41, Stanford 30. FG%: San Diego State 59.3, Stanford 40.7. 3FG%: San Diego State 50.0, Stanford 22.2. FT%: San Diego State 100.0, Stanford 85.7. Officials: Tony Padilla. Mike Reed. Greaory Nixon. Technicals: none.



# No. 17 San Diego State 88 Ohio State 77

Nov. 21, 2022 | Lahaina, Maui Lahaina Civic Center| Att.: 2,400

LAHAINA, Maui — Matt Bradley scored 18 points before fouling out in the final minutes and helped No. 17 San Diego State rally from a slow start to beat Ohio State 88-77 Monday night in the first round of the Maui Invitational.

Lamont Butler and Micah Parrish had 15 points apiece and Adam Seiko added 14 for the Aztecs (4-0).

Sean McNeil scored 20 of his 22 points in the second half for Ohio State (3-1), which was playing away from Columbus for the first time this season. Brice Sensabuagh scored 17 and Bruce Thornton 13.

Ohio State threatened to turn the momentum three times in the final minutes but the Aztecs answered each time.

Tanner Holden made a dunk and was fouled by Bradley, which was determined to be flagrant. He made both free throws to pull the Buckeyes to 80-72. Sensabaugh made one of two free throws for the Buckeyes before Parrish drained a 3 to give the Aztecs a double-digit lead.

Bradley fouled out with 2:53 left and Thornton made both free throws to pull the Buckeyes to 83-75.

Darrion Trammell of SDSU then made two free throws with 1:49 left.

In a crazy sequence with more than 13 minutes left, the Buckeyes closed within four points but then saw SDSU extend the lead back to double digits. Sensabaugh made a 3-pointer and there was a foul away from the play allowing the Buckeyes to keep the ball, and McNeil made a jumper to pull OSU to 51-47.

But the Aztecs came back to score eight points in less than a minute to jump ahead 59-47. Parrish had consecutive 3s and Butler had a steal and fed Aguek Arop for a layup. The Aztecs extended the run to 17-5 on a 3-pointer by Seiko.

Bradley made 4 of 6 3-pointers, including one to start the second half for a 40-26 lead. He scored 10 points in the first half, when the Aztecs missed their first eight shots and fell behind 5-0 before Seiko made a jumper about five minutes in to get SDSU on the board. Bradley began to heat up, including hitting two 3-pointers.

Seiko and Lamont Butler also hit big 3s to help the Aztecs to a 37-26 halftime lead.

# GAME 5



# No. 14 Arizona 87 No. 17 San Diego State 70

Nov. 22, 2022 | Lahaina, Maui Lahaina Civic Center| Att.: 2,400

LAHAINA, Maui — Courtney Ramey and Kerr Kriisa scored 21 points apiece and No. 14 Arizona pulled away in the second half to beat 17th-ranked San Diego State 87-70 on Tuesday night in the semifinals of the Maui Invitational.

Arizona (5-0) will play No. 10 Creighton in Wednesday's championship game. San Diego State will take on No. 9 Arkansas in the consolution finals

Azuola Tubelis had all 14 of his points in the first half and Ramey scored 12 for Arizona. A twisting layup by Tubelis on an alley-oop pass gave the Wildccats a 31-15 lead at 5:06 before intermission. Darrion Trammell hit a 3-pointer for San Diego State and turned two steals into layups to help the Aztecs close out the half on an 18-6 run to get within 37-33.

Keshad Johnson had two rebound baskets and a three-point play dunk and San Diego State used a 9-3 spurt to grab a 42-40 lead just 2:40 into the second half. It was the Aztecs first and only lead of the game.

Pelle Larsson sank a 3-pointer, Trammell missed a 3 and Oumar Ballo followed with a three-point play to put Arizona up 46-42. The Wildcats upped their lead to 10 on a Ballo free throw with 11:43 remaining and pushed it to 71-56 on a Cedric Henderson jumper with 6:58 left to play.

Ramey, a graduate transfer from the University of Texas, hit all five of his 3-point shots in his second game with Arizona. Kerr added five assists. Ballo finished with 12 points and nine rebounds before fouling out. Henderson scored 10.

Trammell topped San Diego State with 21 points. Micah Parrish scored 10.

Arizona, which came in leading the nation shooting 62.9% from the floor, shot 58.6% against the Aztecs and made 9 of 20 from beyond the arc. SDSU shot 38% overall and made only 3 of 19 from distance



# **GAME 6**

### No. 9 Arkansas 78 No. 17 San Diego State 74

Nov. 23, 2022 | Lahaina, Maui Lahaina Civic Center| Att.: 2,400

LAHAINA, Maui - Trevon Brazile had 20 points and nine rebounds off the bench, Ricky Council scored 19 points, and No. 9 Arkansas defeated No. 17 San Diego State 78-74 in overtime on Wednesday night to take third place at the Maui Invitational.

Kamani Johnson's two-handed follow of a missed layup tied the game as time ran out in regulation. In overtime, a 3-pointer by Darrion Trammell gave the Aztecs a 70-69 lead with 3:56 left but Council countered with a jumper that gave the Razorbacks a lead they would not surrender. In the final seconds, the Aztecs' Matt Bradley missed a potential tying layup with 3 seconds left and Johnson made a pair of free throws to seal the win.

San Diego State had a couple of chances to wrap up a win in the final minute or so of regulation. Bradley's reverse layup gave the Aztecs a 65-63 lead with 1:02 remaining and Adam Seiko added two free throws for a 67-63 lead with 17 seconds left. But the Aztecs' Lamont Butler fouled Anthony Black, who made both free throws, then the Razorbacks trapped the inbounds pass and Brazile came up with a steal. A few seconds later, Johnson followed a miss by Black and the game went to overtime.

Bradley scored 23 points, making 9 of 20 shots and grabbing seven rebounds for the Aztecs (4-2). Trammell scored 13 points and Keshad Johnson added 10 points with seven rebounds.

Black finished with 15 points for Arkansas (5-1).

The teams combined to miss their first 17 3-point attempts before Brazile hit one for Arkansas with 19:41 left in the game. Arkansas finished 3 for 17 from distance and San Diego State made 2 of 18.

Despite the rough 3-point shooting, Arkansas managed to shoot 40% from the field and San Diego State finished at 43.5%.

Ohio State		FG	3FG	FT	R	F	TP	Α	TO	S	В	MP
Sueing	*	3-11	0-1	0-0	6	2	6	1	1	1	1	23
Key	*	3-8	0-0	1-1	3	4	7	1	0	0	1	21
Thorton	*	4-8	2-5	3-3	3	5	13	3	1	2	0	25
McNeil	*	9-14	3-7	1-1	2	3	22	_1_	_1_	0	0	31
<u>Likekele</u>	*	0-5	0-1	2-2	5	1	2	_1_	3	0	0	29
<u>Sensabaugh</u>		5-10	2-4	5-6	5	1	17	0	1	0	1	24
Holden		1-3	0-1	2-2	3	1	4	1	0	0	0	23
Gayle Jr.		1-5	0-3	0-0	0	_1_	1_	2	1	_1_	0	11
Okpara		2-2	0-0	0-0	2	0	4	0	1	0	1	12
TEAM					5				0			
Totals		28-66	7-22	14-15	34	20	77	9	8	4	4	200
San Diego	Sta	te FG	3FG	FT	R	F	TP	A	TO	s	В	MP
San Diego Johnson	Sta *	te FG 2-4	<b>3FG</b> 0-1	FT 2-3	<b>R</b> 5	<u>F</u>	<b>TP</b> 6	<b>A</b> 2	<b>TO</b>	<b>S</b>	<b>B</b>	MP 21
	Sta *											
Johnson	*	2-4	0-1	2-3	5	1	6	2	0	0	0	21
Johnson Mensah	*	2-4 1-3	0-1 0-0	2-3 0-0	5 5	1 2	6 2	2	0	0	0 4	21 23
Johnson Mensah Butler	*	2-4 1-3 6-12	0-1 0-0 1-3	2-3 0-0 2-2	5 5 2	2 2	6 2 15	2 0 3	0 1 0	0 0 1	0 4 0	21 23 31
Johnson Mensah Butler Trammell	* * *	2-4 1-3 6-12 1-8	0-1 0-0 1-3 0-3	2-3 0-0 2-2 4-6	5 5 2 2	1 2 2	6 2 15 6	2 0 3 4	0 1 0	0 0 1 1	0 4 0 0	21 23 31 23
Johnson Mensah Butler Trammell Bradley	* * *	2-4 1-3 6-12 1-8 6-11	0-1 0-0 1-3 0-3 4-6	2-3 0-0 2-2 4-6 2-2	5 5 2 2 1	1 2 2 1 5	6 2 15 6 18	2 0 3 4	0 1 0 1 2	0 0 1 1 0	0 4 0 0	21 23 31 23 18
Johnson Mensah Butler Trammell Bradley Seiko	* * *	2-4 1-3 6-12 1-8 6-11 5-6	0-1 0-0 1-3 0-3 4-6 2-3	2-3 0-0 2-2 4-6 2-2 2-2	5 5 2 2 1 5	1 2 2 1 5	6 2 15 6 18 14	2 0 3 4 1 0	0 1 0 1 2	0 0 1 1 0 0	0 4 0 0 0	21 23 31 23 18 21
Johnson Mensah Butler Trammell Bradley Seiko Parrish	* * *	2-4 1-3 6-12 1-8 6-11 5-6 6-8	0-1 0-0 1-3 0-3 4-6 2-3 3-5	2-3 0-0 2-2 4-6 2-2 2-2 0-1	5 5 2 2 1 5 5	1 2 2 1 5	6 2 15 6 18 14 15	2 0 3 4 1 0	0 1 0 1 2 1 0	0 0 1 1 0 0	0 4 0 0 0 0	21 23 31 23 18 21 22
Johnson Mensah Butler Trammell Bradley Seiko Parrish LeDee	* * *	2-4 1-3 6-12 1-8 6-11 5-6 6-8 2-6	0-1 0-0 1-3 0-3 4-6 2-3 3-5 0-0	2-3 0-0 2-2 4-6 2-2 2-2 0-1 2-2	5 5 2 2 1 5 5	1 2 2 1 5 1 1	6 2 15 6 18 14 15 6	2 0 3 4 1 0	0 1 0 1 2 1 0	0 0 1 1 0 0	0 4 0 0 0 0 0	21 23 31 23 18 21 22 20

Halftime: San Diego State 37, Ohio State 26. FG%: San Diego State 50.8, Ohio State 42.4. 3FG%: San Diego State 47.6, Ohio State 42.4. FT%: Ohio State 93.3, San Diego State 80.0. Officials: Jeff Clark, Lee Cassell, Tommy Morissey. Technicals: none.

San Diego	Stat	e FG	3FG	FT	R	F	TP	Α	TO	S	В	MP
Johnson	*	3-6	0-0	2-3	5	2	8	0	1	0	0	16
Mensah	*	3-3	0-0	3-4	7	2	9	0	0	2	1	24
Butler	*	2-8	0-2	0-0	0	4	4	1	5	1	0	25
Trammell	*	6-16	1-7	8-9	2	4	21	2	1	3	0	30
Bradley	*	1-8	0-2	3-4	3	2	5	0	2	0	0	22
Seiko		1-2	0-1	0-0	1	0	2	0	0	1	0	21
Parrish		4-7	2-5	0-0	4	2	10	0	2	- 1	0	24
LeDee		1-7	0-0	3-4	3	2	5	1	_1_	3	0	14
Arop		3-4	0-1	0-0	3	1	6	0	1	0	0	18
Saunders		0-2	0-1	0-0	0	1	0	0	0	0	0	4
TEAM					3				0			
Totals	- :	24-63	3-19	19-24	30	20	22	70	4	11	1	200

Arizona		FG	3FG	FT	R	F	TP	Α	TO	S	В	MP
Tuebelus	*	6-8	0-0	2-2	7	4	14	1	4	0	2	27
Ballo	*	5-6	0-0	2-5	9	5	12	2	2	2	1	29
Ramey	*	8-12	5-5	0-0	6	4	21	- 1	- 1	1	0	27
Larrson	*	3-6	1-3	0-0	5	3	7	3	3	0	0	31
Krissa	*	6-14	3-10	6-6	4	0	21	5	5	1	0	32
Henderson		5-9	0-2	0-1	2	2	10	2	1	0	0	27
Bal		0-1	0-0	0-0	3	2	0	2	2	1	1	14
Veesaar		1-2	0-0	0-0	- 1	- 1	2	0	0	1	0	10
Boswell		0-0	0-0	0-0	0	1	0	1	0	0	0	3
TEAM					4				0			
Totals		34-58	9-20	10-14	41	22	87	16	19	6	4	200

Halftime: Arizona 37, San Diego State 33. FG%: Arizona 58.6, San Diego State 38.1. 3FG%: Arizona 45.0, San Diego State 15.8. FT%: San Diego State 79.2, Arizona 71.4. Officials: Jeff Clark. Rob Rilev. Jeb Hartness. Technicals: none.

San Diego	Sta	ite FG	3FG	FT	R	F	TP	Α	TO.	S	В	MP
Johnson	*	4-6	0-1	2-3	7	5	10	- 1	1	0	- 1	35
Mensah	*	1-2	0-0	0-0	4	5	2	- 1	2	- 1	0	- 11
Butler	*	3-9	0-1	3-5	2	2	9	0	3	- 1	0	21
Trammell	*	5-13	1-4	2-2	2	0	13	2	2	2	0	33
Bradley	*	9-20	1-7	4-5	7	1	23	1	1	3	0	35
LeDee		2-4	0-0	2-2	- 1	3	6	0	0	0	0	15
Seiko		0-1	0-1	2-2	2	- 1	2	1	3	- 1	0	16
Parrish		0-4	0-4	2-2	_1_	2	2	1_	2	1	0	28
Arop		3-3	0-0	1-2	3	4	7	1	0	0	1	28
TEAM					4				1			
Totals		27-62	2-18	18-23	34	23	74	8	15	9	2	225

Arkansas		FG	3FG	FT	R	F	TP	Α	TO	S	В	MP
Walsh	*	3-7	0-2	1-2	5	4	7	2	1	0	1	33
Mitchell	*	0-0	0-0	2-2	3	- 1	2	0	0	1	0	- 11
Black	*	3-11	0-2	9-10	5	2	15	- 1	4	1	0	39
Council IV	*	6-19	0-3	7-11	3	3	19	4	3	2	0	41
Davis	*	1-4	0-2	0-0	2	0	2	1	1	0	0	17
Brazile		6-14	3-8	5-8	9	3	20	0	1	2	0	40
Mitchell		3-3	0-0	0-0	3	3	6	0	1	0	2	14
Graham		0-0	0-0	0-0	0	0	0	0	0	0	0	2
Dunning Jr.		0-0	0-0	0-0	0	- 1	0	0	- 1	1	0	8
Johnson		2-2	0-0	3-5	7	3	7	0	1	2	0	19
TEAM					3				3			
Totals		24-60	3-17	27-38	40	20	78	8	16	9	3	225

Halftime: San Diego State 35, Arkansas 26. FG%: San Diego State 43.5, Arkansas 40.0.
3FG%: Arkansas 17.6, San Diego State 11.1. FT%: San Diego State 78.3, Arkansas 71.1.
Officials: Terry Oglesby, Byron Jarrett, Jeb Hartness. Technicals: Matt Bradley (San Diego State)



### No. 24 San Diego State 72 UC Irvine 69

Nov. 29, 2022 | San Diego, Calif. Steve Fisher Court at Viejas Arena | Att.: 12,414

**SAN DIEGO** — Micah Parrish hit a 3-pointer from the left corner with 2.4 seconds left to give host No. 24 San Diego State a come-from-behind 72-69 win over UC Irvine on Tuesday night.

"I knew it was good," Parrish said of his winning shot. "As soon as it left my hand, I looked away. I looked back and I saw it was in."

Nathan Mensah scored 18 points to lead the Aztecs (5-2), who came into the game looking to rebound after consecutive defeats to Arizona and Arkansas at the Maui Invitational last week.

"Players are just tired from the flight. It is a long trip," Mensah said of the journey back from Hawaii and having to face a tough Anteaters squad. "It was not just a hangover from Maui but also we played good competition in UC Irvine."

DJ Davis scored 28 points to lead the Anteaters (6-2), who had a three-game winning streak snapped.

"UC Irvine's guards are dynamic," San Diego State coach Brian Dutcher said. "You go out there to take away the three away, you can't give him (Davis) the three."

Davis was 4-for-6 on threes despite the attempt by the Aztecs defense to limit his perimeter shots.

"He shot so far away I couldn't believe it," Dutcher said of Davis.
"So you are going to give him angles. You are guarding him 30 feet from the hoop and he is going to get by you."

It was a tight game throughout, especially in the second half when the lead see-sawed between the teams. San Diego State maintained a small advantage throughout the first half and lead 32-30 at the break.

"The first game after Hawaii is always tough. I have been around long enough to know that. It's super tough when you schedule a team that is 6-1 and playing really good basketball," Dutcher said. "We made a lot of mistakes in the first half. Offensively too careless with the ball."

Matt Bradley had 14 points for the Aztecs and had the crucial assist to Parrish for the game-winner.

"Matt is one of the best passers on the team. I know last year he led the team in assists and he doesn't get enough credit for that," Parrish said. "He is a brilliant passer when he doesn't have a shot." San Diego State shot 6-for-21 for three-point shooting but hit several huge threes in the final minutes, which clinched the win.

UC Irvine		_FG	3FG	FT	R	F	TP	Α	TO	S	В	MP
Tillis	*	3-6	1-2	0-0	8	1	7	1	2	3	0	21
Leuchten	*	0-2	0-1	0-0	5	3	0	0	1	0	0	20
Baker	*	6-11	2-4	0-0	- 1	4	14	0	2	1	0	23
Crockrell II	*	2-5	0-0	0-0	1	1	4	2	1	0	0	23
Davis	*	9-17	4-6	6-7	2	2	28	2	4	2	0	31
Keeler		3-4	0-0	2-2	2	2	8	0	0	0	1	16
McBirney-Grif	fin	0-0	0-0	0-0	0	0	0	- 1	0	0	0	5
Butler		0-2	0-1	0-0	- 1	0	0	- 1	0	0	0	12
Hohn		0-4	0-1	4-5	5	- 1	4	4	3	1	0	17
Hutchison		1-1	0-0	0-0	2	2	0	0	0	0	0	7
Henry		1-3	0-1	0-0	1	1	2	2	1	0	0	14
Ujadughele		0-1	0-1	0-0	0	2	0	0	0	0	0	12
TEAM					3				2			
Totals	2	5-56	7-17	12-14	31	19	69	13	16	7	1	200
San Diego S			3FG	FT	R	F	TP	Α	TO	S	В	MP
Journson	*	3-5	1-3	3-6	4	3	10	1_	2	_1_	_1_	26
mensan	*	7-11	0-0	4-6	6	2	18	0	2	1_	_1_	26
Duller	*	3-7	0-3	0-0	4	4	6	4	1	3	1	30
irammeii	*	3-8	1-3	0-0	_1_	3	7	5	3	1	0	31
braaley	*	5-12	1-5	3-4	6	_1_	14	2	4	1_	0	24
Parrish		3-7	2-3	1-2	5	_1_	9	0	2	_1_	0	21
LeDee		0-2	0-1	0-0	3	0	0	3	0	0	0	13
Arop		1-2	0-0	0-0	3	1	2	0	0	0	0	12
<u>Seiko</u>		2-4	1-3	1-2	0	0	6	1	0	1	0	17
TEAM					2				0			
Totals	2	7-58	6-21	12-20	10	15	72	16	14	9	3	200

Halftime: San Diego State 32, UC Irvine 30. FG%: UC Irvine 43.5, San Diego State 38.7. 3FG%: UC Irvine 50.0, San Diego State 21.4. FT%: UC Irvine 75.0, San Diego State 55.6. Officials: Gerry Pollard, Keith Kimble, Larry Spaulding. Technicals: DJ Davis, Pierre Cockrell II (UC Irvine)



# **GAME 8**

### No. 24 San Diego State 95 Occidental 57

Dec. 2, 2022 | San Diego, Calif. Steve Fisher Court at Viejas Arena | Att.: 12,115

SAN DIEGO - Adam Seiko scored 20 points, including six 3s, to lead No. 24 San Diego State over Division III Occidental 95-57 on Friday night.

The Aztecs (6-2) hit 19 of 37 shots from 3-point range. They won their second in a row after consecutive defeats to Arizona and Arkansas at the Maui Invitational.

"We found our mission, we were moving the ball around. It was good to see it go in for everybody," Seiko said. "We put that (Maui Invitational losses) behind us. ...We want to just get better from here on out."

San Diego State did not use regulars Aguek Arup (knee) and Darrion Trammell (hamstring).

"We sat them intentionally, they could have both played if we needed them," coach Brian Dutcher said. "We tried to get them extra rest leading into Monday because Monday will be a difficult game (hosting Troy)."

Occidental (2-3) trailed 30-18 with 7:40 left in the first half. The Aztecs then broke loose and led 59-29 at the break.

"It was the first zone we have seen all year," Dutcher said.
"So that is good because Troy plays some zone and they will zone
us on Monday."

Seven players for the Aztecs hit 3s, including four for Micah Parrish. Dutcher said his team needs to hit seven 3s a game in the Mountain West Conference on average.

Against Occidental, the Aztecs were hitting 3s in bunches, including 13 for 22 in the first half.

"It's fun to see the basketball go in and to make 19 3s, I think it was an arena record ... 26 assists, everybody that played scored a basket," Dutcher said. "I thought Matt Bradley was absolutely sensational."

Bradley had nine points and dished out eight assists.

"Matt moved it freely, he got everybody sharing the ball," Dutcher said. "He is by far our best playmaker so when he is playing like that everybody gets involved."

Aiden Williams scored 14 points for the overmatched Tigers.

Occidental		FG	3FG	FI	R	<u>F</u>	<u>IP</u>	A	10	_ S	B	<u> MP</u>
Hollerich	*	6-10	0-2	0-0	5	1	12	3	4	0	1	27
Hakl	*	2-4	0-0	0-0	2	2	4	1	3	3	0	22
Cassidy	*	1-2	0-0	0-0	1	0	2	2	_1_	1	1	16
Shipp	*	5-11	1-3	0-0	2	2	- 11	6	2	1	0	34
Waldman	*	3-9	1-3	0-0	5	1	7	1	1_	0	0	28
Williams		5-11	4-8	0-0	5	2	14	1	3	1	0	26
Nolet		0-2	0-1	0-0	1	1	0	0	1	0	0	9
Koretz		0-2	0-1	0-0	0	2	0	1	1	1	0	15
Clotfelter		2-3	1-2	2-2	0	2	7	0	0	0	0	9
Ellis		0-0	0-0	0-0	1	0	0	0	0	0	0	3
Wilson		0-1	0-0	0-0	1	1	0	0	0	0	0	3
Miller		0-2	0-0	0-0	2	0	0	0	0	0	0	3
Cheung		0-0	0-0	0-0	0	0	0	0	0	0	0	3
Preston		0-0	0-0	0-0	0	0	0	0	0	0	0	1
Amsler		0-0	0-0	0-0	0	0	0	0	0	0	0	1
TEAM					1				1			
Totals		24-57	7-21	2-2	26	14	57	15	17	7	2	200
c D:	٠.		050		_						_	
San Diego	<u> </u>		3FG	FT_	R	<u>F_</u>	<u>TP</u>	A_	TO.	<u> </u>	<u>B</u>	MP
<u>Johnson</u>	*	3-3	0-0	0-0	5	1	6	1	1	0	1	15
<u>Parrish</u>	*	5-11	4-9	0-1	2	0	14	0	2		0	25
Mensah	*	2-4	0-0	0-0	2	0	4	1	0		1	9
Butler	*	3-5	2-3	1-2	4	0	9	3_		0	0	17
Bradley	_	3-4	3-4	0-0	4	0	9	8	1	_1_	0	24
Seiko		7-11	6-9	0-0	1	0	20	1	0	0	0	18
<u>LeDee</u>		2-4	0-0	3-4	5	1		2	0	0	0	17
Saunders		2-5	0-1	0-2	8	0	4	3	2	0	1	25
Byrd	_	3-9	2-4	0-0	1	0	8	6_	3	1	0	20
Johnson Jr.	_	3-5	0-0	2-2	3	0	8	_1_	_1_	0	_1_	14
Barnett		1-4	1-2	0-0	2	1	3	0	1	1	0	11_
Alger		1-2	1-2	0-0	2	1	3	0	0	0	0	5
TEAM					2				0			
Totals		35-67		6-11	41	4	95	26	12	5	4	200

Halftime: San Diego State 59, Occidental 29. FG%: San Diego State 52.2, Occidental 42.1.
3FG%: San Diego State 51.4, Occidental 33.3. FT%: Occidental 100.0, San Diego State 54.5.
Officials: John Higgins, Paul Szelc, Ryan Holmes. Technicals: none.



# GAME 9

# No. 22 San Diego State 60 Troy 55

Dec. 5, 2022 | San Diego, Calif. Steve Fisher Court at Viejas Arena | Att.: 12,038

SAN DIEGO - Matt Bradley scored 19 points and No. 22 San Diego State beat Troy 60-55 on Monday night.

Darrion Trammell made a layup in traffic, converted two free throws and forced a key steal in the final three minutes to seal the win for the Aztecs (7-2).

"Another hard-fought game," San Diego State coach Brian Dutcher said. "The schedule has been tough on us, there is no question about that. We knew Troy was good, they had our full attention."

Aamer Muhammad scored 21 points for the Trojans (6-4).

"Muhammad was dynamic," Dutcher said. "He created space and shoots it. Whether we had a guard or a big on him, you weren't doing anything about that."

Both teams had been averaging about 80 points per game. Troy relied on a pesky defense to limit the Aztecs to 4-for-22 shooting on 3-pointers.

"Troy took away all of our entries, they do a great job denying," Dutcher said. "We were 12 of 13 from the line, that is really good free throw shooting in a close game so that was part of the win."

San Diego State's defense limited the Trojans to 32.8% shooting for the game. The Aztecs shot 41.5% from the floor.

"The key to the game is Troy hit seven 3s in the first half and if they would have made seven in the second half they would have won, but they only made two," Dutcher said. "We guarded like crazy tonight. . . . Our defense won the game."

Troy played without guard Duke Miles and forward Nate Tshimanga, who were both in concussion protocol. Additionally, forward Lydell Geffrard left the game with an apparent right knee injury after playing only two minutes in the first half.

"We are grinding games out -- we have had a hard schedule.
We have played a lot of great teams," Trammell said. "But we are
a tough group of guys, so it is going to pay off."

The Aztecs won points in the paint versus Troy, 30-16, allowing them to get just enough offense to win.

"We our pulling out a lot of tough games," Bradley said. "It's been tough but I'm happy with our record and where we sit right now."

Troy		FG	3FG	FT	R	F	TP	Α	TO	S	В	MP
Williams	*	3-9	0-1	2-2	6	4	8	1	3	1	1	30
Turner	*	1-4	0-0	1-3	4	2	3	- 1	2	2	0	31
Punter	*	1-7	1-5	0-0	7	1	3	0	1	1	0	27
McNeill	*	0-1	0-0	0-0	1	1	0	1	2	0	1	17
Phillips	*	3-9	1-6	0-0	5	2	7	2	2	0	0	26
Muhammad		6-17	4-10	5-6	_1_	3	21	2	0	2	0	26
Eugene		4-8	2-4	0-0	_1_	2	10	3	4	1_	0	29
Fields		1-3	1-2	0-0	1	1	3	0	1	0	0	12
Geffrard		0-0	0-0	0-0	0	0	0	0	1	0	0	2
TEAM					6				_ 1_			
Totals		19-58	9-28	8-11	32	16	55	10	17	1	2	200
San Diego	Sta	te FG	3FG	FT	R	F	TP	Α	TO.	S	В	MP
<u>Johnson</u>	*	0-3	0-2	0-0	2	0	0	0	2	0	0	14
Mensah	*	3-5	0-0	1-2	9	0	7	2	1	1_	1	31
Butler	*	2-6	1-4	0-0	2	3	5	3	2	2	0	22
Trammell	*	4-13	1-6	5-5	4	4	14	4	2	2	0	36
Bradley	*	7-10	1-3	4-4	4	1	19	2	2	0	0	30
Arop		4-5	0-0	0-0	5	2	8	1	1	1	0	20
Parrish		0-4	0-2	0-0	2	_1_	0	0	2	1	0	14
Seiko		1-6	1-5	0-0	2	0	3	0	0	2	0	19
LeDee		1-1	0-0	2-2	2	2	4	0	2	0	0	11
Saunders		0-0	0-0	0-0	1	0	0	0	1	0	0	3
TEAM					4				2			
Totals		22-53	4-22	12-13	37	13	60	12	17	9	1	200

Halftime: Troy 33, San Diego State 29. FG%: San Diego State 41.5, Troy 32.8. 3FG%: Troy, 32.1, San Diego State 18.2. FT%: San Diego State 92.3, Troy 72.7. Officials: Verne Harris, May Bonner, Marcus Hicks. Technicals: Parrish (San Diego State), Williams (Troy).



# GAME 10 Saint Mary's 68 No. 22 San Diego State 61

Dec. 10, 2022 | Phoenix, Ariz. Footprint Center | Att.: 4,781

PHOENIX — Aidan Mahaney scored 20 points, Alex Ducas added 17 and Saint Mary's knocked off No. 22 San Diego State 68-61 in the Jerry Colangelo Classic on Saturday.

Two of the nation's best defensive teams got offensive early at the home of the NBA's Phoenix Suns before the Gaels (8-3) tightened up to take a nine-point second-half lead.

The Aztecs (7-3) took their turn clamping down to pull within 59-56, but Saint Mary's quickly pushed the lead back to seven. Saint Mary's hit 7 of 8 free throws down the stretch to knock off the Aztecs a week after playing a close game again top-ranked Houston.

Matt Bradley had 13 points and Keshad Johnson added 12 to lead San Diego State, which shot 3 of 15 from the 3-point arc.

Saint Mary's arrived in the desert No. 8 in defensive efficiency according to KenPom.com, and San Diego State was No. 18.

So, of course, the game turned into an offensive showdown.

Ducas scored in a variety of ways, putting up 10 points in the first 7 1/2 minutes and 14 by halftime. Johnson took his turn next, scoring eight quick points, and the Gaels shot 13 of 24 in the first half.

San Diego State made 13 of 26 shots in the first half, the last Micah Parrish's 3-point half-court heave at the buzzer to tie the game at 35-all.

Saint Mary's started clamping down defensively in the second half, holding San Diego State scoreless for more than five minutes to build a five-point lead. The Aztecs finally hit a shot, but went on another scoreless drought of nearly four minutes, falling behind 59-50 on a 3-pointer by Ducas.

San Diego State tried to fight back, but the Gaels pushed them away to pull out a key nonconference win.

Saint Mar	y's	FG	3FG	FT	R	F	TP	Α	TO	S	В	MP
Bowen	*	1-4	1-3	0-0	5	5	3	0	0	0	0	33
Saxen	*	3-6	0-0	0-0	9	4	6	3	0	2	3	31
<u>Johnson</u>	*	6-12	0-3	3-5	6	4	15	2	2	4	0	34
Mahaney	*	6-9	2-3	6-6	_1_	4	20	1_	4	0	0	33
Ducas	*	6-13	2-5	3-3	4	4	17	0	_1_	2	0	38
Wessels		1-1	0-0	1-2	3	1	3	1	0	0	0	9
<u>Marciulionis</u>		1-3	1-3	0-1	0	2	3	1	0	0	0	12
<u>Jefferson</u>		0-1	0-1	0-0	0	0	0	0	0	0	0	5
Howell		0-0	0-0	1-2	_1_	0	1_	0	1_	_1_	0	6
TEAM					3				3			
Totals		24-49	6-18	14-20	32	24	68	8	11	9	3	200
San Diego	Sta	te FG	3FG	FT	R	F	TP	Α	TO	S	В	MP
Johnson	*	5-6	1-2	1-1	4	0	12	0	0	_1_	0	20
Mensah	*	2-4	0-0	0-0	4	5	4	0	2	0	_1_	18
Butler	*	3-7	0-1	5-8	3	2	- 11	2	0	1	0	30
Trammell	*	3-11	1-4	0-1	2	3	7	4	2	0	0	27
D II									•			20
Bradley	*	4-13	0-4	5-5	5	2	13	0	3	0	0	30
<u>Seiko</u>	*	4-13 0-2	0-4 0-2	5-5 0-1	5 1	2	13 0	0	1	0	0	16
	*											
Seiko	*	0-2	0-2	0-1	ĺ	2	0	0	1	0	0	16
Seiko LeDee	*	0-2 2-4	0-2 0-0	0-1 0-0	1 8	2	0	0	1 2	0	0	16 18
Seiko LeDee Parrish	*	0-2 2-4 1-4	0-2 0-0 1-2	0-1 0-0 1-2	1 8 1	2 2	0 4 4	0 1 0	1 2 1	0 0	0 0	16 18 18

Halftime: San Diego State 25, Saint Mary's 35. FG%: Saint Mary's 49.0, San Diego State 41.1.
3FG%: Saint Mary's 33.3, San Diego State 20.0. FT%: Saint Mary's 70.0, San Diego State 66.7.
Officials: Nate Harris, Justin Sharrian Tom Nunez Technicals: none



# GAME 11

### San Diego State 88 Kennesaw State 54

Dec. 12, 2022 | San Diego, Calif. Steve Fisher Court at Viejas Arena | Att.: 11,532

SAN DIEGO — San Diego State's men's basketball team, led by a game-high 19 points off the bench from Micah Parrish, defeated Kennesaw State 88-54 on Monday night at Steve Fisher Court at Viejas Arena.

"Well, it felt great to be back in Viejas, we had a great crowd," Aztec head coach Brian Dutcher said. "They brought the energy and that's what I put on the board: we have to bring energy. It feels like we're playing every other night, but we've had a pretty good schedule. It's balanced out. Sometimes it just feels like you're playing every other night and so I was concerned about this game. I knew Kennesaw had a week off before us. We played a tough game against Saint Mary's in Phoenix, [had a] one day prep, but we did a really good job on that one day."

The 34-point loss was the Owls worst since a 35-point loss to No. 9-ranked Creighton in the 2020-21 season.

Parrish's 19 points are a season-high and one off his career-high, 20 points, which he achieved three times at Oakland.

Leading 39-25 at the intermission, SDSU shot 65.2 percent in the second half (15-of-23), finished the game at 50.8 percent (31-of-61) and had 21 assists on their 31 made buckets.

Joining Parrish in double-digits were Darrion Trammell and Jaedon LeDee, who each finished with 14 points. LeDee was 10-for-11 from the free throw line and pulled down seven rebounds.

Up 18-14 with 11:03 to play in the first half, SDSU went on an 11-0 run over the succeeding 3:30 to take its first double digit lead, 29-14 and had at 14-point advantage going into the half.

The Aztecs put together another double-digit scoring run in the second half, 10-0, led by eight points from LeDee. San Diego State pushed its lead to 40 points with 5:11 to play before earning the 34-point win.

SDSU used a size advantage to outscore the Owls 40-to-16 in the paint and 14-2 in second chance points

SDSU outrebounded the Owls 39-28 with Nathan Mensah pulling down a game-high nine boards and added three blocked shots.

Kennesaw State was led by Kasen Jennings' 17 points.

Kennesaw St	ate FG	3FG	FT	R	F	TP	Α	TO	S	В	MP
Robinson *	1-5	0-0	1-2	2	1	3	2	1	1	0	18
Burden *	2-8	0-2	2-2	2	2	6	3	2	1	0	24
Youngblood *	2-3	2-2	0-0	1	3	6	1	5	0	0	20
Stroud *	0-7	0-4	0-0	5	1	0	0	1_	1	0	22
Jennings *	4-9	4-8	5-6	2	2	17	2	1_	3	0	28
Peterson	2-2	0-0	1-2	1	4	5	1	1_	0	0	7
Rodgers	2-4	1-2	0-0	4	_1_	5	_1_	2	2	0	25
Ademokoya	1-2	1-2	1-3	2	3	4	_1_	1_	0	0	18
Cottle	3-6	0-2	2-3	_1_	4	8	0	4	_1_	_1_	19
<u>LaRue</u>	0-2	0-1	0-0	2	4	0	1	2	0	1	2
Nkomba	0-1	0-0	0-2	1	0	0	0	0	0	0	4
<u>Harris</u>	0-0	0-0	0-0	0	0	0	0	0	0	0	4
TEAM				5				1_			
Totals	17-49	8-23	12-20	28	25	54	12	21	9	2	200
San Diego St		3FG	FT	R	F	TP	Α_	TO	S	В	MP
Johnson *	2-2	0-0	3-4	6	1	7	2	0	0	0	20
Mensah *	2-4	0-0	2-2	9	_1_	6	0	0	0	3	19
Butler *	4-7	1-2	0-2	_1_	4	9	3	2	4	0	23
<u>Trammell</u> *	5-13	2-7	2-2	4	2	14	4	0	2	0	24
Bradley *	2-7	0-3	0-0	2	1	4	4	3	1	0	22
<u>Parrish</u>	8-13	3-7	0-1	2	4	19	0	0	2	0	26
LeDee	2-3	0-0	10-11	7	3	14	2	1_	2	0	17
Arop	1-2	0-0	0-0	0	2	2	_1_	1_	0	0	5
Saunders	2-5	2-4	0-1	3	0	6	3	1	0	0	15
Byrd	3-3	0-0	1-2	0	2	7	0	0	1	0	11
Johnson Jr.	0-0	0-0	0-0	1	0	0	0	2	0	0	6
Barnett	0-1	0-0	0-0	0	_1_	0	2	1_	0	0	5
<u>Alger</u>	0-1	0-1	0-0	0	0	0	0	0	0	0	4
Broughton, Ty.	0-0	0-0	0-0	1	0	0	0	1	1	0	3
TEAM				3				0			
Totals	31-61	8-24	18-25	39	21	88	21	12	13	3	200

Halftime: San Diego State 39, Kennesaw State 25. FG%: San Diego State 50.8, Kennesaw State 34.7. 3FG%: Kennesaw State 34.8, San Diego State 33.3. FT%: San Diego State 72.0, Kennesaw State 60.0. Officials: David Hall. Kelly Pfeifer. Chad Shepherd. Technicals: none.



# **GAME 12**

# San Diego State 62 UC San Diego 46

Dec. 20, 2022 | San Diego, Calif. Steve Fisher Court at Viejas Arena | Att.: 12,414

SAN DIEGO — San Diego State wrapped up non-conference play Tuesday with a 62-46 triumph over UC San Diego at Viejas Arena.

With the victory, the Aztecs remain unbeaten in 13 all-time meetings against the Tritons.

Darrion Trammell was the lone player to reach double figures for SDSU (9-3), finishing with 18 points on 6-of-11 from the floor, including a 4-of-6 from beyond the arc, while Jaedon LeDee grabbed a career-high 12 rebounds.

However, both teams witnessed their share of offensive struggles, with the Aztecs shooting 36.1 percent from the floor (22-61) compared to the Tritons' 31.6 percent pace (18-57).

SDSU connected on 10-of-24 tries from three-point range (41.7 percent), while UCSD (5-7) was just 5-for-28 (17.9 percent) on its long-range attempts.

In addition, the Scarlet and Black maintained a sizeable 47-31 advantage in rebounds and a 17-10 edge in points off turnovers to help fuel their win.

The Aztecs never trailed, opening a 11-0 lead through the first five-plus minutes, capped by a Keshad Johnson dunk.

SDSU limited the Tritons to 22.2 percent shooting (6-27) in the first half, including draining just 2-of-15 from three-point range (13.3 percent).

Conversely, Trammell shouldered much of the Aztecs' offensive burden, nailing triples on three consecutive possessions late in the half to give the hosts a commanding 35-16 lead by intermission.

SDSU missed its first nine shots of the second period; however, UCSD could draw no closer than 13 points after Justin DeGraaf's layup cut the margin to 35-22 with 15 minutes remaining.

Unfazed, the Aztecs responded with a 16-3 blitz to quash any Triton comeback hopes. Nathan Mensah scored all six of his points during the run, including his first trey of the season at the 10:05 mark to give SDSU its largest lead of the night at 51-26.

In addition to Trammell's production, which included four assists, the Aztecs received nine points from Johnson, while Matt Bradley and Micah Parrish pulled down six rebounds apiece, with the latter notching a collegiate best.

After a slow start, UCSD's Bryce Pope scored 16 of his game-high 20 points on 7-of-11 shooting in the second half, while Francis Nwaokorie totaled nine points and seven boards for the Tritons in the loss.

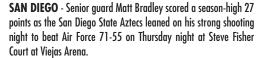
UC San Diego	FG	3FG	FT	R	F	TP	Α	TO	S	В	MP
Nwaokorie *	3-11	0-3	3-5	7	3	9	1	2	0	1	36
Tshimanga *	1-4	0-0	2-2	6	4	4	0	3	0	0	20
Anderson III *	1-6	0-3	0-0	2	3	2	0	4	1	1	20
Pope *	9-17	2-8	0-1	4	0	20	0	1	5	0	34
Roquemore *	1-5	1-2	0-0	5	0	3	0	2	5	0	34
Kosakowski	1-7	1-6	0-0	_1_	0	3	_1_	0	0	0	17
DeGraff	1-1	0-0	0-0	_1_	2	2	0	2	0	0	11
Patterson	0-3	0-3	0-0	0	_1_	0	_1_	0	0	0	14
Vulikic	1-3	1-3	0-0	1	1	3	1	1	1	0	14
TEAM				4				1			
Totals	18-57	5-28	5-8	31	14	46	4	16	12	2	200
San Diego St	ate FG	3FG	FT	R	F	TP	Α	TO.	S	В	MP
Johnson *	3-9	0-2	3-4	5	2	9	0	_1_	1	_1_	20
LeDee *	1-7	0-0	0-0	12	3	2	3	2	_1_	0	23
Butler *	2-8	1-3	0-0	3	3	5	3	2	_1_	0	24
Trammell *		4-6	0-0 2-2	<u>3</u>	0	18	3 4	1	3	0	28
Trammell * Bradley *	2-8 6-11 2-4			5	0	18 5	4	1 2	<u> </u>		28 23
Trammell * Bradley * Seiko	2-8 6-11	4-6	2-2	5	0	18 5 6	4 1 0	1	3	0	28 23 17
Trammell * Bradley *	2-8 6-11 2-4 2-6 2-6	4-6 1-3 2-5 1-3	2-2 0-0 0-0 0-0	5 6 2 6	0 0 1 4	18 5 6 5	4 1 0	1 2 0	3	0 2 0 2	28 23 17 21
Trammell * Bradley * Seiko	2-8 6-11 2-4 2-6	4-6 1-3 2-5	2-2 0-0 0-0	5 6 2 6 3	0 0 1 4	18 5 6 5	4 1 0 0	1 2 0 1 4	3 1 0	0 2 0 2 2	28 23 17 21 17
Trammell * Bradley * Seiko Parrish	2-8 6-11 2-4 2-6 2-6	4-6 1-3 2-5 1-3	2-2 0-0 0-0 0-0	5 6 2 6	0 0 1 4	18 5 6 5	4 1 0	1 2 0	3 1 0	0 2 0 2	28 23 17 21
Trammell * Bradley * Seiko Parrish Mensah Arop Saunders	2-8 6-11 2-4 2-6 2-6 2-7	4-6 1-3 2-5 1-3 1-1	2-2 0-0 0-0 0-0 1-2	5 6 2 6 3	0 0 1 4	18 5 6 5	4 1 0 0	1 2 0 1 4	3 1 0 1	0 2 0 2 2	28 23 17 21 17
Trammell * Bradley * Seiko Parrish Mensah Arop Saunders Byrd	2-8 6-11 2-4 2-6 2-6 2-7 2-2	4-6 1-3 2-5 1-3 1-1 0-0	2-2 0-0 0-0 0-0 1-2 0-0	5 6 2 6 3 1 0	0 0 1 4 1	18 5 6 5 6 4	4 1 0 0 0	1 2 0 1 4 0	3 1 0 1 1	0 2 0 2 2 2	28 23 17 21 17 10
Trammell * Bradley * Seiko Parrish Mensah Arop Saunders Byrd TEAM	2-8 6-11 2-4 2-6 2-6 2-7 2-2 0-1 0-0	4-6 1-3 2-5 1-3 1-1 0-0 0-1 0-0	2-2 0-0 0-0 0-0 1-2 0-0 2-2 0-0	5 6 2 6 3 1 0	0 0 1 4 1 0 0	18 5 6 5 6 4 2	4 1 0 0 0 0 0	1 2 0 1 4 0 1 1	3 1 0 1 1 0 0	0 2 0 2 2 2 0 0	28 23 17 21 17 10 10
Trammell * Bradley * Seiko Parrish Mensah Arop Saunders Byrd	2-8 6-11 2-4 2-6 2-6 2-7 2-2 0-1 0-0	4-6 1-3 2-5 1-3 1-1 0-0 0-1	2-2 0-0 0-0 0-0 1-2 0-0 2-2	5 6 2 6 3 1 0	0 0 1 4 1 0	18 5 6 5 6 4 2	4 1 0 0 0 0	1 2 0 1 4 0	3 1 0 1 1 0 0	0 2 0 2 2 2 0	28 23 17 21 17 10 10

Halftime: San Diego State 35, UC San Diego 16. FG%: San Diego State 36.1, UC San Diego 31.6. 3FG%: San Diego State 41.7, UC San Diego 77.9 FT%: San Diego State 80.0, UC San Diego 62.5. Officials: Tony Padilla, Keith Kimble, Rick Batsell. Technicals: none.



# GAME 13 San Diego State 71 Air Force 55

Dec. 28, 2022 | San Diego, Calif. Viejas Arena | Att.: 12,414



The win was SDSU's 15th straight at Steve Fisher Court, the eighth longest streak in program history, and improved to 31-1 in its last 31 games played at home. In addition, the Aztecs have defeated Air Force for the 16th consecutive time In Viejas Arena and overall is 20-3 in the venue against the Falcons.

Bradley finished the game 9-of-12 from the field, including 6-of-7 from the bonus distance and 3-of-5 from the line. He added three rebounds and an assist and a steal without turning the ball over. He the eighth Aztec, since at least the 1996-97 season, to score at least 25 points without committing a turnover. Of those eight, he played the fewest minutes (31).

The Aztecs (10-3, 1-0 Mountain West) started the game knocking down five of its first six shots to take a 12-2 lead capped off by a Bradley first of a career-high six 3-pointers. With just over 12 minutes left in the half, Bradley continued his hot start when he drove into the lane, beat the first defender, and then acrobatically put the ball in the basket to extend the Aztecs lead to 21-9.

Air Force (9-5, 0-1 Mountain West) would respond with an 11-4 run of its own to cut its defect to five points with six minutes to go before the half. Bradley would again respond with another triple, his third of the half, to push the Aztecs' advantage to 28-20. After a Jaedon LeDee bucket on the next possession the lead back to double digits, 30-20. Adam Seiko would hit the Aztecs fifth triple of the half, and SDSU took a 36-23 advantage into the break.

Both teams would find buckets hard to come by to begin the second half, but Bradley put the Aztecs offense into high gear again. He sank a 3-pointer on back-to-back possessions to push the lead to a game-high 19 points, 44-25, with 15:13 left in the game.

The teams would trade buckets over the next few minutes, and each time Air Force would close the gap, SDSU would respond with a triple. First it was Micah Parrish nailing a corner three, before Seiko re-established the 19-point advantage on his second trey of the night to put the Aztecs up 59-40 with 7:58 remaining.

Bradley would sink his sixth and final three with just over four minutes to play, putting SDSU out front 66-47 and from there the Aztecs finished the game with a 71-55 victory.

			•					•				
Air Force		FG	3FG	FT	R	F	TP	Α	TO	S	В	MP
Green	*	1-5	0-0	0-0	3	2	2	1_	0	0	0	22
Heidbreder	*	2-9	2-7	0-0	4	0	6	0	3	0	0	26
Taylor	*	3-6	3-5	0-0	2	3	9	_1_	2	1	0	24
Mills	*	4-6	2-3	0-0	0	2	10	2	2	2	0	27
Vander Zwaa	q*	1-4	0-2	0-0	0	0	2	1	0	0	0	15
Murphy		2-5	1-3	2-2	1	2	7	2	- 1	1	0	19
Petraitis		2-7	0-1	2-2	4	2	6	5	3	2	- 1	25
McCreary		3-4	0-1	0-0	3	1	6	3	3	1	0	22
Becker		3-3	0-0	1-1	0	4	7	0	0	0	1	18
Murphy		0-0	0-0	0-0	0	0	0	0	0	0	0	2
TEAM					3				- 1			
Totals		21-49	8-22	5-5	20	16	55	15	15	7	2	200
San Diego	Sta	te FG	3FG	FT	R	F	TP	Α	TO	s	В	MP
Johnson	*	3-6	0-1	3-5	5	2	9	1	1	1	- 1	24
Mensah	*	1-4	0-0	0-0	7	1	2	0	1	0	2	18
Butler	*	3-6	0-2	0-0	2	2	6	2	4	2	0	21
Trammell	*	2-8	1-5	1-2	0	- 1	6	5	2	-1	- 1	31
Bradley	*	9-12	6-7	3-5	3	- 1	27	- 1	0	-1	0	31
LeDee		2-3	0-0	2-3	6	2	6	0	2	1	- 1	22
Parrish		1-3	1-3	3-3	1	2	6	0	2	0	0	12
Seiko		3-7	3-5	0-0	4	- 1	9	0	- 1	1	0	25
Saunders		0-0	0-0	0-0	- 1	0	0	0	0	0	0	6
Arop		0-0	0-0	0-0	- 1	- 1	0	- 1	0	-1	0	- 11
TEAM					0				1			
Totals		24-49	11-23	12-18	30	13	71	10	14	8	5	200

Halftime: San Diego State 36, Air Force 23. FG%: San Diego State 49.0, Air Force 42.9. 3FG%: San Diego State 47.8, Air Force 36.4. FT%: Air Force 100.0, San Diego State 66.7. Officials: Greeory Nixon. Randy Richardson. Deron White. Technicals: none.



# **GAME 14**

### San Diego State 76 UNLV 67

Dec. 31, 2022 | Las Vegas, Nev. Thomas & Mack Center | Att.: 7,249

LAS VEGAS — Matt Bradley surpassed 2,000 career points and the Aztecs had another strong offensive performance on Saturday afternoon, en-route to a 76-67 win over UNLV at the Thomas and Mack Center.

The Aztecs (11-3, 2-0 MW) and Rebels (11-3, 0-2 MW) traded buckets early on, with Bradley and Lamont Butler scoring five early points each, before UNLV used an 8-0 run to take a 17-10 lead with just over 12 minutes to play in the first half.

Aguek Arop ended the Rebels run with a dunk off a nice feed from Darrion Trammell to make it a 17-12 game. Trammell would get on the scoresheet himself a few minutes later, connecting on a tough three pointer, making it a two point UNLV lead, 19-17, with 10 minutes to go in the half.

Arop would tie the game at 21-21 and then give the Aztecs the lead 23-21 when he scored on two straight possessions before Trammell made another three to give the Aztecs a 26-23 lead with 7:02 left in the first half. Bradley then sank his second triple of the game to give the Aztecs a 31-23 lead, which capped a 14-2 San Diego State run to retake control of the game. That three gave Bradley 2,000 career points for his career, making him the eighth active player to reach that milestone.

San Diego State would end the half on a 34-16 run over the final 12 minutes to take a 44-33 lead at the halftime break. Bradley finished the half with 14 points, while Arop was a perfect 5-5 from the field for 10 points.

Both teams would find scoring hard to come by to begin the second half, with only the Rebels able to sink a basket in the opening four minutes of the half. Arop then came through again, for his sixth bucket of the game, this one a monster slam to get the Aztecs on the board in the half. and still lead 48-36.

UNLV would then go on a 7-0 run to make it a 48-43 game with 12:30 left, before Bradley and Trammell would answer with a run of their own, sinking back-to-back threes, extending the Aztecs lead to 57-43.

The Rebels would go on another run to make it a five point game, 59-54, with 4:08 left before Bradley made two free throws to bring the SDSU lead back to seven, 61-54. Trammell would then ice the game with another three with 1:40 to go to make it a 66-57 game. UNLV would result to fouling for the remainder of the game, but the Aztecs made their free throws to secure the 76-67 win.

San Diego	Sto	ate FG	3FG	FT	R	F	TP	Α	TO	S	В	MP
Johnson	*	0-2	0-1	0-0	1	3	0	0	4	0	0	12
Mensah	*	0-5	0-0	3-4	11	3	3	1	1	1	3	26
Butler	*	4-5	1-1	0-0	0	4	9	0	2	0	0	15
Trammell	*	4-8	4-5	9-11	6	0	21	5	3	_1_	0	34
Bradley	*	6-14	5-10	6-8	4	2	23	_1_	4	3	0	35
Seiko		1-2	1-2	1-4	0	0	4	0	0	0	0	20
LeDee		0-3	0-0	0-0	4	2	0	0	0	1	0	13
Arop		6-7	0-0	0-0	5	3	12	0	3	0	0	23
Parrish		2-5	0-2	0-0	5	_1_	4	_1_	2	2	1	18
Saunders		0-0	0-0	0-0	0	0	0	0	_1_	0	0	3
TEAM					3				2			
Totals		23-51	11-21	19-27	39	16	76	8	22	8	4	200
Totals UNLV		23-51 FG	11-21 3FG	19-27 FT	39 R	16 F	76 TP	8 A	22 TO	8 S	4 B	200 MP
	*							-		-	-	
UNLV	*	FG	3FG	FT	R	F	TP	A	TO	s	В	MP
UNLV Muoka		<b>FG</b> 3-5	<b>3FG</b> 0-0	<b>FT</b> 0-0	<b>R</b> 5	F 3	TP 6	<b>A</b>	<b>TO</b>	<b>S</b>	<b>B</b>	MP 18
UNLV Muoka Webster	*	FG 3-5 3-9	3FG 0-0 3-9	FT 0-0	<b>R</b> 5	F 3	<b>TP</b> 6	A 0 0	<b>TO</b>	<b>S</b> 0	<b>B</b>	MP 18 36
UNLV Muoka Webster Gilbert	*	FG 3-5 3-9 0-4	3FG 0-0 3-9 0-3	FT 0-0 1-1 1-3	R 5 0 2	F 3 2 3	TP 6 10 1	A 0 0 3	TO 1 1 6	\$ 0 1 2	<b>B</b> 1 0	MP 18 36 28
UNLV Muoka Webster Gilbert Rodriguez	*	FG 3-5 3-9 0-4 8-14	3FG 0-0 3-9 0-3 4-8	FT 0-0 1-1 1-3 4-4	R 5 0 2	F 3 2 3 5	TP 6 10 1 24	A 0 0 3	1 1 6 0	S 0 1 2	B 1 0 0	MP 18 36 28 36
UNLV Muoka Webster Gilbert Rodriguez Harkless	*	FG 3-5 3-9 0-4 8-14 6-19	3FG 0-0 3-9 0-3 4-8 2-10	FT 0-0 1-1 1-3 4-4 4-4	R 5 0 2 6 3	F 3 2 3 5 4	TP 6 10 1 24 18	A 0 0 3 1 8	1 1 6 0	\$ 0 1 2 2	B 1 0 0	MP 18 36 28 36 37
UNLV Muoka Webster Gilbert Rodriguez Harkless Iwuakor	*	FG 3-5 3-9 0-4 8-14 6-19 1-2	3FG 0-0 3-9 0-3 4-8 2-10 0-0	FT 0-0 1-1 1-3 4-4 4-4 2-2	R 5 0 2 6 3 6	F 3 2 3 5 4 3	TP 6 10 1 24 18 4	A 0 0 3 1 8 0 0	10 1 1 6 0 4 2	S 0 1 2 2 2	B 1 0 0 1 0	MP 18 36 28 36 37 22
UNLV Muoka Webster Gilbert Rodriguez Harkless Iwuakor McCabe	*	FG 3-5 3-9 0-4 8-14 6-19 1-2	3FG 0-0 3-9 0-3 4-8 2-10 0-0	FT 0-0 1-1 1-3 4-4 4-4 2-2 1-1	R 5 0 2 6 3 6 3	F 3 2 3 5 4 3 5	TP 6 10 1 24 18 4 4	A 0 0 3 1 8 0	TO 1 6 0 4 2 0	\$ 0 1 2 2 2 2 0	B 1 0 0 1 0	MP 18 36 28 36 37 22 20

Halftime: San Diego State 44, UNLY 33. FG%: San Diego State 45.1, UNLY 36.7. 3FG%: San Diego State 52.4, UNLY 27.8. FT%: UNLY 86.7, San Diego State 70.4. Officials: Tony Padilla, Larry Scirotto, Rick O'Neil. Technicals: Bradley, Parrish (San Diego State).



# <u>GAME 15</u>

# San Diego State 80 Wyoming 75

Jan. 7, 2023 | Laramie, Wyo. Arena-Auditorium | Att.: 4,346

**LARAMIE, Wyo.** – Lamont Butler scored a career-high 23 points, and the Aztecs played tough at altitude to earn an 80-75 win at Wyoming on Saturday afternoon.

The Aztecs (12-3, 3-0 MW) and Cowboys (5-10, 0-3 MW) traded buckets early on, with Butler scoring nine early points and was 3-3 from the three-point line as SDSU took a 14-11 lead early.

Wyoming would respond with a 7-2 run to take a 18-16 lead before Darrion Trammell hit another three for the Aztecs, who took a 19-18 lead with 12:36 left in the first half. San Diego State started the game 5-6 from beyond the arc.

SDSU would stretch the lead to seven, 31-24 with 9:40 remaining in the half when Adam Seiko sank another three. The teams would continue their hot shooting for the rest of the first half, and the Aztecs took a 43-42 lead into the halftime break. In total the Aztecs finished the half 17-29 (58.6%) from the field and 8-14 (57%) from behind the arc.

Wyoming would take an early second half lead, 48-47, with 17 minutes to go before Nathan Mensah made a contested basket at the rim to give SDSU a 49-48 lead. A few possessions later, Seiko picked off a pass and fed Micah Parrish who drilled the triple, giving the Aztecs a 54-50 lead with 15 minutes left in the game.

The Cowboys would respond with a 7-0 run of their own to take a 57-54 lead before Butler sank back-to-back triples, making it a 60-59 Aztecs advantage. Wyoming then took a 69-68 lead with 5:31 remaining before the Aztecs forced their 13th turnover of the game and followed that up with a Jaedon LeDee bucket down low to edge in front, 70-69. On the next possession, Matt Bradley drove to the basket and scored, giving SDSU a 72-69 lead with 3:54 remaining.

Bradley would come up clutch on the next possession to put the game out of reach for the Aztecs when he drained a three to give SDSU a 75-70 lead, and the Aztecs left Laramie with a 80-75 win.

Bradley and Butler finished with a combined 41 points in the win, and the Aztecs made 12 threes on Saturday afternoon.

San Diego	Sta	te FG	3FG	FT	R	F	TP	Α	TO	S	В	MP
<u>Johnson</u>	*	3-8	1-2	0-0	2	2	7	0	0	0	0	17
Mensah	*	3-6	0-0	1-1	3	2	7	2	0	1	1	18
Butler	*	8-15	5-11	2-2	2	2	23	2	0	1	0	28
Trammell	*	1-5	1-2	1-2	0	2	4	3	2	2	0	26
Bradley	*	7-13	2-4	2-3	2	0	18	3	1	0	0	31
<u>LeDee</u>		2-2	0-0	4-4	9	2	8	0	1	1	0	18
Arop		1-2	0-1	0-0	1	3	2	0	1	1	0	9
Seiko		2-3	2-3	0-0	2	3	6	3	2	1	0	29
Parrish		2-4	1-3	0-0	4	4	5	1	2	1	1	24
TEAM					4				1			
Totals		29-58	12-26	10-12	29	20	80	14	10	8	2	200
Wyoming		FG	3FG	FT	R	F	TP	Α	TO	S	В	MP
<u>Agbonkpolo</u>	*	0-4	0-3	0-0	3	2	0	2	2	2	2	28
Oden	*	6-9	1-4	2-2	7	3	15	2	2	1	0	39
Wenzel	*	5-5	4-4	0-0	1	1	14	0	0	0	0	23
Anderson	*	3-6	0-1	3-3	5	0	9	3	3	0	0	36
Maldonado	*	7-12	1-2	5-8	4	2	20	3	4	2	0	40
DuSell		4-5	4-5	3-3	2	3	15	1_	0	_1_	0	23
Powell		0-0	0-0	0-0	0	0	0	0	0	0	0	1
Kyman		1-4	0-3	0-0	1	1	2	0	2	0	0	10
TEAM					1				1			
Totals		0/ 45	10-22	13-16	24	12	75	11	14	6	2	200

Halftime: San Diego State 43, Wyoming 42. FG%: Wyoming 57.8, San Diego State 50.0. 3FG%: San Diego State 46.2, Wyoming 45.5. FT%: San Diego State 83.3, Wyoming 81.3. Officials: Randy McCall, Mike Reed, Mike 0'Neill. Technicals: none.



# GAME 16 No. 23 San Diego State 74

Nevada 65

Jan. 10, 2023 | San Diego, Calif.
Steve Fisher Court at Viejas Arena | Att.: 12,183

SAN DIEGO — Matt Bradley had 17 points and 10 rebounds and Lamont Butler added 15 points for No. 23 San Diego State, which beat Nevada 74-65 Tuesday night to take sole possession of first place in the Mountain West Conference.

"We've got to hold onto it," Bradley said. "We have a big target on our back now."

The Aztecs (13-3, 4-0 MWC) dominated on both ends of Steve Fisher Court in a showdown between the last two undefeated teams in the conference to extend their winning streak to six games. Keshad Johnson added 11 points for SDSU, which has beaten Nevada nine straight times.

Nick Davidson had 17, Kenan Blackshear 12 and Jarod Lucas 11 or Nevada (14-4, 4-1), whose six-game winning streak was snapped.

SDSU led 65-43 with 9:10 left before Nevada began pressing in the closing minutes, forcing the Aztecs into turnovers and bad shots and allowing the close to single digits. SDSU didn't make a field goal in the final 5:09.

"That was a great performance," coach Brian Dutcher said. "I thanked them after the game for the last three minutes. I said if they'd have played 40 minutes like they did the whole game, then they wouldn't need any coaching. I thanked them because now I get to coach them a little bit again. We'll work on the press offense.

The Aztecs marked their return to The AP Top 25 by dominating from the opening minute. Keshad Johnson had a steal and scored on an alley-oop slam dunk on a pass from Lamont Butler. Johnson and Butler hit consecutive 3-pointers to give the Aztecs a 10-0 lead and force Wolf Pack coach Steve Alford to take a timeout.

Johnson had a steal and slam dunk for a 42-23 lead late in the first half. It was 44-27 at halftime.

SDSU shot 50% while holding Nevada to 39.7%. The Aztecs outrebounded Nevada 33-29 and made 8 of 21 3-pointers.

#### **BIG PICTURE**

<u>Nevada:</u> The Wolf Pack committed three early turnovers in falling behind 10-0 and never recovered. They had six turnovers total in the first half and, although they enjoyed a height advantage, were outrebounded 19-13.

San Diego State: The Aztecs improved to 11-0 at home against Nevada in the MWC era and to 13-1 all-time at home against the Wolf Pack.

Nevada		FG	3FG	FT	R	F	TP	Α	TO	S	В	MP
Williams	*	4-8	2-5	0-0	6	3	10	- 1	2	4	0	32
Coleman	*	0-2	0-2	1-2	1	1	1	2	0	1	0	29
Baker	*	2-7	1-3	2-2	3	2	7	0	1	0	0	20
Lucas	*	3-10	1-4	4-6	1	2	11	0	1	0	0	33
Blackshear	*	6-18	0-6	0-0	5	2	12	5	4	1	1	36
Davidson		5-10	1-5	6-6	7	4	17	0	0	_1_	0	20
Foster		0-0	0-0	0-0	0	1	0	0	0	1	0	10
Powell		0-0	0-0	0-0	2	1	0	0	0	0	0	7
Pettigrew		3-3	0-0	1-2	3	2	7	1	0	1	0	13
TEAM					_1_				0			
Totals		23-58	5-25	14-18	29	18	65	9	8	9	- 1	200
San Diego		te FG	3FG	FT	R	F	TP	A	TO	s	В	MP
San Diego Johnson	*	te FG 4-8	<b>3FG</b>	FT 2-2	3		<b>TP</b>	2	<b>TO</b>	<b>S</b>	<u>В</u>	MP 26
Johnson Mensah	*				3	F 1 0	TP 11 8	2	0	3	1 0	MP 26 29
Johnson Mensah Butler	*	4-8	1-3	2-2	3	<b>F</b>	<b>TP</b>	2	0	3	1	MP 26
Johnson Mensah	*	4-8 3-4	1-3 0-0	2-2 2-2	3	F 1 0	TP 11 8	2 2 4 4	0	3	1 0	MP 26 29
Johnson Mensah Butler Trammell Bradley	*	4-8 3-4 5-9	1-3 0-0 2-5	2-2 2-2 3-4	3 5 2	F 1 0 4	TP 11 8 15	2 2 4	0 0 4	3 1 2	0	MP 26 29 31
Johnson Mensah Butler Trammell	* * *	4-8 3-4 5-9 2-3	1-3 0-0 2-5 2-3	2-2 2-2 3-4 0-0	3 5 2	F 1 0 4 3	TP 11 8 15	2 2 4 4	0 0 4 2	3 1 2 0	1 0 0	MP 26 29 31 28
Johnson Mensah Butler Trammell Bradley	* * *	4-8 3-4 5-9 2-3 5-14	1-3 0-0 2-5 2-3 2-6	2-2 2-2 3-4 0-0 5-7	3 5 2 1	F 1 0 4 3 2	TP 11 8 15 6	2 2 4 4 2	0 0 4 2	3 1 2 0	0 0 0	MP 26 29 31 28 27
Johnson Mensah Butler Trammell Bradley Seiko	* * *	4-8 3-4 5-9 2-3 5-14 1-1	1-3 0-0 2-5 2-3 2-6 1-1	2-2 2-2 3-4 0-0 5-7 2-2	3 5 2 1 10	F 1 0 4 3 2	TP 11 8 15 6 17 5	2 2 4 4 2 1	0 0 4 2 1 2	3 1 2 0 0	1 0 0 0 1	MP 26 29 31 28 27 20
Johnson Mensah Butler Trammell Bradley Seiko Parrish	* * *	4-8 3-4 5-9 2-3 5-14 1-1 1-6	1-3 0-0 2-5 2-3 2-6 1-1 0-2	2-2 2-2 3-4 0-0 5-7 2-2 1-2	3 5 2 1 10 1 4	F 1 0 4 3 2 0 2	TP 11 8 15 6 17 5	2 2 4 4 2 1	0 0 4 2 1 2	3 1 2 0 0 0	1 0 0 0 1	MP 26 29 31 28 27 20 15
Johnson Mensah Butler Trammell Bradley Seiko Parrish LeDee	* * *	4-8 3-4 5-9 2-3 5-14 1-1 1-6 4-5	1-3 0-0 2-5 2-3 2-6 1-1 0-2 0-1	2-2 2-2 3-4 0-0 5-7 2-2 1-2	3 5 2 1 10 1 4 6	F 1 0 4 3 2 0 2	TP 11 8 15 6 17 5 3	2 2 4 4 2 1 1	0 0 4 2 1 2 2 0	3 1 2 0 0 0 0	0 0 0 1 0	26 29 31 28 27 20 15

Halftime: San Diego State 47, Nevada, 27. FG%: San Diego State 50.0, Nevada 39.7. 3FG%: San Diego State 38.1, Nevada 20.0. FT%: San Diego State 80.0, Nevada 77.8. Officials: Tony Padilla, John Higgins, Eric Curry. Technicals: Trammell (San Diego State).



# **GAME 17**

### New Mexico 76 No. 23 San Diego State 67

Jan. 14, 2023 | San Diego, Calif Viejas Arena | Att.: 12,414

SAN DIEGO — Jaelen House scored 29 points, including three clutch 3-pointers down the stretch, and Jamal Mashburn Jr. had 22 for New Mexico, which used a 12-0 run to take control in beating No. 23 San Diego State 76-67 on Saturday night.

House had 10 points during the 12-0 run that gave the Lobos a 60-49 lead, and 13 points in a span of about three minutes. He scored 21 in the second half.

Morris Udeze had 10 points and 15 rebounds, and Javonte Johnson had 10 points for the Lobos (16-2, 3-2 Mountain West). The Lobos fell out of The Associated Press Top 25 after two losses last week while the Aztecs jumped back into the poll.

The Lobos "were ready to go," coach Richard Pitino said. "They were juiced up for this game."

Matt Bradley scored 14, Adam Seiko 13 and Keshad Johnson 10 for the Aztecs (13-4, 4-1), who had their six-game winning streak snapped.

Mashburn made a jumper and House made a 3-pointer and another jumper for a 60-49 lead with 6:01 to go. SDSU's Micah Parrish made one of two free throws to end New Mexico's run before House made another 3-pointer for a 63-50 lead.

Mensah fouling out changed the tone of the second half.

"I'd say that was a big part because he's a big body down there and he's affecting shots," House said. "They don't really have a backup that's doing the same things he's doing."


The Aztecs scored five straight points after House was called for a technical but it wasn't nearly enough.

"We've both got learning experiences in our locker room. Celebrate after the game," Pitino said. "House was terrific, but sometimes you've just got to like stun gun him a little bit and slow him down. But he was so good. Those refs, when you celebrate like that, they're going to get you."

The Aztecs pulled within four points before Udeze scored inside. Mashburn hit a jumper and two free throws in the final 1:20.

Mashburn and Udeze led the Lobos to a 38-28 halftime lead before the Aztecs tightened their defense and caught up seven minutes into the second half. Keshad Johnson scored six points for the Aztecs early in the second half and Parrish's putback tied it at 45.

The Lobos twice led by 11 points in the first half.



Halftime: New Mexico 38, San Diego State 28. FG%: New Mexico 46.6, San Diego State 42.4.
3FG%: New Mexico 33.3, San Diego State 25.0. FT%: New Mexico 72.7, San Diego State 52.4.
Officials: Gerry Pollard, Tommy Nunez, Olandis Poole. Technicals: Mashburn Jr., House (New Mexico), Mensah (San Diego State).



# **GAME 18**

### San Diego State 82 Colorado State 76

Jan. 18, 2023 | Fort Collins, Colo. Moby Arena | Att.: 6,008

FORT COLLINS, Colo. — Lamont Butler scored a team-high 19 points and Micah Parrish was perfect from the field as the Aztecs earned an 82-76 overtime win at Colorado State.

SDSU (14-4, 5-1 MW) would set the tone early in overtime when Matt Bradley sank two foul shots and then the Aztecs made back-to-back threes. Parrish nailed his third of the game and Butler sank his second to give San Diego State a 75-70 lead with two minutes to play. Then with 39 seconds left Bradley iced the game with another from the bonus distance to give the Aztecs an 80-73 lead and eventually their fifth conference win of the year.

Earlier on it was Colorado State (10-10, 2-5 MW) who jumped out to a 9-2 lead, before the Aztecs settled into the game courtesy of a Butler triple. Later in the half Jaedon Ledee threw down a monster dunk courtesy of a pass from Darrion Trammell, before Parrish picked off a pass and went the other way with it for another dunk, making it 19-17 Colorado State with 11:23 left in the first.

The Aztecs would take the lead with just over four minutes to go in the half when LeDee scooped up a loose ball in the paint and dunked to give SDSU a 26-25 lead with 4:22 left. However, it was the Rams who would close strong and take a 34-28 lead into the halftime break.

Both teams opened the second half with multiple defensive stops, and then the Aztecs ratched up its defense. On back-to-back possessions the Aztecs picked off passes leading to an Adam Seiko triple and another Parish dunk to cut the deficit to three, 40-37 with 13:59 left in the game.

A few minutes later Parrish drilled a three to give the Aztecs their second lead of the game, 44-43. The teams would trade buckets for the next few minutes as the Rams took a 54-53 lead with six minutes to go.

Parrish would make his basket of the game a few minutes later, this one a triple and the foul to tie the game at 56-56. He then made the following free-throw to give the Aztecs a 57-56 advantage with 4:59 remaining. Matt Bradley scored on a tough drive to the hoop with 2:59 to go to make it a 59-56 lead for SDSU.

The squads would trade baskets down the stretch and the Rams tied the game with five seconds left to force the game to overtime with the score tied at 65-65. The Aztecs then ran out 82-76 winners in overtime.

<u>Johnson</u>	*	2-4	0-0	1-1	7	0	5	0	0	0	_1_	16
Mensah	*	2-6	0-0	2-3	6	3	6	0	0	1	3	25
Butler	*	7-14	2-4	3-4	2	2	19	2	1	2	0	34
Trammell	*	4-11	0-5	3-4	3	0	-11	6	5	3	0	32
Bradley	*	4-14	1-4	5-6	4	2	14	7	1_	0	0	30
Seiko		1-4	1-3	0-0	0	3	3	0	0	0	0	23
<u>Parrish</u>		5-5	3-3	2-3	5	2	15	0	2	3	0	30
Arop		2-3	0-0	1-1	3	2	5	0	1	0	0	23
LeDee		2-3	0-0	0-3	6	3	4	2	0	1	0	13
TEAM					2				0			
Totals		29-64	7-19	17-25	38	17	82	17	10	10	4	200
Colorado	Stat	e FG	3FG	FT	R	F	TP	Α	TO	S	В	MP
Colorado Moors	Stat *	te <b>FG</b> 0-1	<b>3FG</b> 0-0	<b>FT</b> 1-2	<b>R</b> 8	F 4	<b>TP</b>	<b>A</b> 0	<b>TO</b> 2	<b>S</b>	<b>B</b>	MP 24
Moors	*	0-1	0-0	1-2	8	4	1	0	2	0	4	24
Moors Tonje	*	0-1 4-8	0-0 3-7	1-2 2-2	8	4	1 13	0	2	0	4 2	24 22
Moors Tonje Stevens	*	0-1 4-8 6-17	0-0 3-7 1-7	1-2 2-2 3-3	8 3 5	4 4 2	1 13 16	0 0 11	2 1 1	0 0 2	4 2 1	24 22 44
Moors Tonje Stevens Lake	* * *	0-1 4-8 6-17 6-8	0-0 3-7 1-7 5-7	1-2 2-2 3-3 0-0	8 3 5	4 4 2 4	1 13 16 17	0 0 11 3	2 1 1	0 0 2 1	4 2 1 0	24 22 44 35
Moors Tonje Stevens Lake Rivera	* * *	0-1 4-8 6-17 6-8 5-12	0-0 3-7 1-7 5-7 1-6	1-2 2-2 3-3 0-0 3-4	8 3 5	4 4 2 4 1	1 13 16 17 14	0 0 11 3	2 1 1 1 3	0 0 2 1 2	4 2 1 0	24 22 44 35 40
Moors Tonje Stevens Lake Rivera Cartier	* * *	0-1 4-8 6-17 6-8 5-12 4-6	0-0 3-7 1-7 5-7 1-6 0-0	1-2 2-2 3-3 0-0 3-4 4-4	8 3 5 1 5	4 4 2 4 1 2	1 13 16 17 14 12	0 0 11 3 2 2	2 1 1 1 3 0	0 0 2 1 2 0	4 2 1 0 1 0	24 22 44 35 40 21
Moors Tonje Stevens Lake Rivera Cartier Jackson	* * *	0-1 4-8 6-17 6-8 5-12 4-6 0-2	0-0 3-7 1-7 5-7 1-6 0-0	1-2 2-2 3-3 0-0 3-4 4-4 0-0	8 3 5 1 5	4 4 2 4 1 2	1 13 16 17 14 12 0	0 0 11 3 2 2	2 1 1 1 3 0 4	0 0 2 1 2 0	4 2 1 0 1 0	24 22 44 35 40 21
Moors Tonje Stevens Lake Rivera Cartier Jackson Palmer	* * *	0-1 4-8 6-17 6-8 5-12 4-6 0-2 1-3	0-0 3-7 1-7 5-7 1-6 0-0 0-0	1-2 2-2 3-3 0-0 3-4 4-4 0-0 0-0	8 3 5 1 5 1 0 6	4 4 2 4 1 2 1 4	1 13 16 17 14 12 0 3	0 0 11 3 2 2 2	2 1 1 1 3 0 4	0 0 2 1 2 0 1	4 2 1 0 1 0 0	24 22 44 35 40 21 11 23
Moors Tonje Stevens Lake Rivera Cartier Jackson Palmer Hebb	* * *	0-1 4-8 6-17 6-8 5-12 4-6 0-2 1-3	0-0 3-7 1-7 5-7 1-6 0-0 0-0 1-2	1-2 2-2 3-3 0-0 3-4 4-4 0-0 0-0	8 3 5 1 5 1 0 6	4 4 2 4 1 2 1 4	1 13 16 17 14 12 0 3	0 0 11 3 2 2 2 1	2 1 1 1 3 0 4 1	0 0 2 1 2 0 1	4 2 1 0 1 0 0	24 22 44 35 40 21 11 23

Halftime: Colorado State 34, San Diego State 28. FG%: Colorado State 45.6, San Diego State 45.3. 3FG%: Colorado State 37.9, San Diego State 36.8. FT%: Colorado State 86.7, San Diego State 68.0. Officials: David McCall, Gergory Nixon, DG Nelson. Technicals: none.



# GAME 19 San Diego State 70 Air Force 60

Jan. 21, 2023 | USAF Academy, Colo. Clune Arena | Att.: 1.489

COLORADO SPRINGS, Colo. — Keshad Johnson and Matt Bradley scored 13 points each and four Aztecs scored in double figures, as San Diego State beat Air Force 70-60 on Saturday night. The Aztecs used a 24-7 run late in the first half to take control of the game and earn the win.

"We found a way to do it (win the game)," said head men's basketball coach Brian Dutcher said. "And these games are so different from one another. In the first game at our place, we made 11 threes. I mean, that's a huge number for us. But today we made four and so we had a win at a different way. We had to win it on the glass and win it at the foul line. We were 22-for-23 from the foul line, and we outrebounded them by 20. That's a difference in the game. You got to find ways to win games. They're not always easy and sometimes you've got to figure it out as the games going on. As a team we did a great job at the line, and we did a great job on the glass and that was a difference in the game."

The Aztecs (15-4, 6-1 MW) and the Falcons (12-8, 3-4 MW) traded buckets for the majority of the first half before San Diego State came to life with just over five minutes remaining in the half.

With the Falcons leading 17-15 and 7:16 left in the half, SDSU responded in a big way and went on a 24-7 run to end the half. Over the course of those seven minutes the Aztecs sank two from bonus distance and Jaedon LeDee had two and-one opportunities which he converted into 3-point plays, to help SDSU take a 39-24 lead at the half.

San Diego State shot 12-12 from the free throw line in the first half, while Butler lead the Aztecs with nine points on 3-7 shooting from the field in the opening period.

Air Force put together a run to begin the second period. The Falcons used a 10-0 run to make it a single digit lead for the Aztecs, 48-40 with 11:00 to go. Butler then sank two free throws to stem the tide and re-establish the double-digit lead for the Aztecs, 50-40. The teams would trade blows for the next few minutes as the Falcons continued to push SDSU. Johnson sank a triple to make it 53-43 with 9:26 left in the game.

The teams would trade baskets the rest of the way, and the Aztecs made 9-10 free throws in the second half as SDSU ran out 70-60 winners on Saturday evening. The Aztecs shot 22-23 (95.7%) from the free throw line in the win.

San Diego S	tate FO	3FG	FT	R	F	TP	Α	TO	S	В	MP
Johnson	* 3-	5 1-2	6-7	10	2	13	0	0	0	1	28
Mensah	* 2-	6 0-0	0-0	6	3	4	0	1	0	2	14
Butler	* 3-1	1 1-4	4-4	3	3	11	0	2	0	0	32
Trammell	* 5-1	1 1-4	1-1	2	- 1	12	2	2	1	0	30
Bradley	* 5-1	1-4	2-2	7	0	13	1	_1_	0	0	30
Parrish	0-	4 0-1	7-7	2	3	7	2	0	0	0	24
<u>LeDee</u>	2-	5 0-0	2-2	7	2	6	1	1	0	0	19
Arop	2-	4 0-0	0-0	8	3	4	0	- 1	0	1	23
TEAM				0				0			
Totals	22-5	7 4-15	22-23	45	17	70	6	8	1	4	200
Air Force	FC	3FG	FT	R	F	TP	A	TO	S	В	MP
	F( * 2-		FT 1-1	<b>R</b>	<b>F</b>	<b>TP</b> 6	A 2	<b>TO</b>	<b>S</b>	<b>B</b>	MP 15
Becker		1 1-1									
Becker Heidbreder	* 2-	4 1-1 5 3-8	1-1	1	4	6	2	0	0	0	15
Becker Heidbreder Taylor	* 2- * 7-1	1 1-1 5 3-8 0 2-6	1-1 0-0	1 6	4	6 17	2	0	0	0	15 37
Becker Heidbreder Taylor Petraitis	* 2 * 7-1: * 5-1	1 1-1 5 3-8 0 2-6 7 1-4	1-1 0-0 0-0	1 6 1	4 3 1	6 17 12	2 0 3	0 1 2	0 1 4	0 0	15 37 38
Becker Heidbreder Taylor Petraitis	* 2 * 7-1 * 5-1 * 4-: * 0	1 1-1 5 3-8 0 2-6 7 1-4 2 0-1	1-1 0-0 0-0 2-6	1 6 1 5	4 3 1 4	17 12 11	2 0 3 5	0 1 2 0	0 1 4 0	0 0 0	15 37 38 40
Becker Heidbreder Taylor Petraitis McCreary	* 2 * 7-1 * 5-1 * 4-: * 0	1 1-1 5 3-8 0 2-6 7 1-4 2 0-1 1 1-1	1-1 0-0 0-0 2-6 0-0	1 6 1 5	4 3 1 4	6 17 12 11 0	2 0 3 5	0 1 2 0	0 1 4 0	0 0 0 1	15 37 38 40 14
Becker Heidbreder Taylor Petraitis McCreary Vander Zwaag	* 2 * 7-1 * 5-1 * 4 * 0 1 1-	1 1-1 5 3-8 0 2-6 7 1-4 2 0-1 1 1-1 7 0-1	1-1 0-0 0-0 2-6 0-0 0-0	1 6 1 5 1	4 3 1 4 1	6 17 12 11 0 3	2 0 3 5 0	0 1 2 0 1 2	0 1 4 0 0	0 0 0 1 0	15 37 38 40 14 18
Becker Heidbreder Taylor Petraitis McCreary Vander Zwaac Green	* 2 * 7-1 * 5-1 * 4 * 0 1 1-	4 1-1 5 3-8 0 2-6 7 1-4 2 0-1 1 1-1 7 0-1 4 0-2	1-1 0-0 0-0 2-6 0-0 0-0 1-3	1 6 1 5 1 2 3	4 3 1 4 1 1 3	6 17 12 11 0 3	2 0 3 5 0 1 2	0 1 2 0 1 2 0	0 1 4 0 0 1	0 0 0 1 0 0	15 37 38 40 14 18 25
Becker Heidbreder Taylor Petraitis McCreary Vander Zwaac Green Murphy	* 2 * 7-1 * 5-1 * 4 * 0 1 1-	4 1-1 5 3-8 0 2-6 7 1-4 2 0-1 1 1-1 7 0-1 4 0-2	1-1 0-0 0-0 2-6 0-0 0-0 1-3 0-0	1 6 1 5 1 2 3	4 3 1 4 1 1 3	6 17 12 11 0 3 9	2 0 3 5 0 1 2	0 1 2 0 1 2 0	0 1 4 0 0 1 0	0 0 0 1 0 0 3	15 37 38 40 14 18 25

Halftime: San Diego State 39, Air Force 24. FG%: Air Force 46.2, San Diego State 38.6. 3FG%: Air Force 30.8, San Diego State 26.7. FT%: San Diego State 95.7, Air Force 40.0. Officials: David Hall, Jim Schipper, Eric Anderson. Technicals: none.



# GAME 20 San Diego State 85

### San Diego State 85 Utah State 75

Jan. 25, 2023 | San Diego, Calif. Viejas Arena | Att.: 12,239

**SAN DIEGO** — Adam Seiko drained seven three pointers, including six in the first half, and the Aztecs beat Utah State on Wednesday night, 85-75. Seiko finished seven of nine from bonus distance and totaling a career-high 25 points.

Seiko's seven 3-pointers tie David Abramowitz (Feb. 10, 2000 vs. Utah) for the most in a game by an Aztec coming off the bench since at least the 1996-97 season.

In addition to Seiko, it was the Keshad Johnson show early in the game. The junior forward set the tone with a monster block in the opening minute, had five points and three rebounds in the first four minutes, helping the Aztecs (16-4, 7-1 MW) to an early 7-3 lead. He would finish with his second double double in as many games, (11 points & 10 rebounds) and cracked double figure scoring for the fourth time in the last five games.

Up next it was Seiko who took over for the Aztecs. The senior made three straight from bonus distance to give the Aztecs an 18-11 lead with 11:40 remaining in the first half. He then hit his next two to give him five made threes over seven minutes played as the Aztecs lead ballooned to 17, 28-11 with 7:30 left in the opening stanza.

Utah State (16-5, 5-3 MW) would go on a run of their own to close the gap to 12, 39-27 with 1:30 left in the half, before Seiko hit his sixth triple in the first 20 minutes, tying his career-high. He finished the half a perfect 6-6 from deep and the Aztecs took a 42-27 lead into the break.

The Aggies would begin a comeback in the second half, and cut the Aztecs advantage to nine, 64-55 with just under 10 minutes left in the game. Micah Parrish then hit a deep three to give San Diego State a double-digit advantage again, this time 69-55 with 7:28 left in the game.

Utah State would make another run to cut it to six, 72-66, but Darrion Trammell made a basket to put the SDSU back up eight with 3:20 left. A few possessions later, Lamont Butler drilled another three, San Diego State's 12th of the night, putting SDSU up by double digits again, 79-68 with 2:05 remaining.

Down eight with 1:05 left, the Aggies were forced to foul, but the Aztecs knocked down their last six free throw attempts and emerged 85-75 winners.

The victory is the 16th for San Diego State in the last 22 games against the Aggies and in Viejas Arena, SDSU has defeated Utah State in each of its last nine meetings.

Utah State	•	FG	3FG	FT	R	F	TP	Α	TO	S	В	MP
Funk	*	8-13	4-9	2-3	4	0	22	1	0	3	0	33
Dorius	*	1-2	0-0	0-0	3	3	2	0	3	0	2	15
Bairstow	*	7-16	3-6	1-2	5	3	18	4	3	0	0	34
Ashworth	*	3-10	2-7	0-0	2	2	8	7	2	0	0	37
Shugla	*	3-9	2-8	0-0	_1_	3	8	2	0	0	0	22
Akin		6-7	0-0	3-5	10	4	15	1	_1_	2	1	31
Eytle-Rock		0-1	0-1	0-0	0	0	0	1	1	0	0	9
Hamoda		0-2	0-2	0-0	2	1	0	0	0	0	0	15
Zapala		1-1	0-0	0-0	1	1	2	0	0	0	0	5
TEAM					2				0			
Totals		29-61	11-33	6-10	30	17	75	16	10	5	3	200
San Diego	Sta	te FG	3FG	FT	R	F	TP	A	TO	s	В	MP
San Diego Johnson	Sta *	te FG 4-9	<b>3FG</b> 0-1	FT 3-3	<b>R</b>	<b>F</b> 0	<u>TP</u>	<b>A</b>	<b>TO</b>	<b>S</b>	<b>B</b>	<u>MP</u> 29
Johnson	*	4-9	0-1	3-3	10	0	11	1	1	0	1	29
Johnson Mensah	*	4-9 4-6	0-1 0-0	3-3 2-4	10	0	11 10	1 0	1 0	0	1	29 20
Johnson Mensah Butler	*	4-9 4-6 2-5	0-1 0-0 2-2	3-3 2-4 2-2	10 4 2	0 1 3	11 10 8	1 0 4	0 3	0 1 2	0	29 20 24
Johnson Mensah Butler Trammell	* * *	4-9 4-6 2-5 2-7	0-1 0-0 2-2 1-3	3-3 2-4 2-2 2-2	10 4 2 3	0 1 3 0	11 10 8 7	1 0 4 4	1 0 3 1	0 1 2 1	0 0 0	29 20 24 29
Johnson Mensah Butler Trammell Bradley	* * *	4-9 4-6 2-5 2-7 2-10	0-1 0-0 2-2 1-3 0-3	3-3 2-4 2-2 2-2 0-0	10 4 2 3	0 1 3 0 2	11 10 8 7 4	1 0 4 4 3	1 0 3 1 0	0 1 2 1	1 0 0 0	29 20 24 29 21
Johnson Mensah Butler Trammell Bradley LeDee	* * *	4-9 4-6 2-5 2-7 2-10 4-4	0-1 0-0 2-2 1-3 0-3 0-0	3-3 2-4 2-2 2-2 2-2 0-0	10 4 2 3 1	0 1 3 0 2 2	11 10 8 7 4 9	1 0 4 4 3 2	1 0 3 1 0	0 1 2 1 1 0	0 0 0 0	29 20 24 29 21 17
Johnson Mensah Butler Trammell Bradley LeDee Seiko	* * *	4-9 4-6 2-5 2-7 2-10 4-4 7-10	0-1 0-0 2-2 1-3 0-3 0-0 7-9	3-3 2-4 2-2 2-2 0-0 1-1 4-4	10 4 2 3 1 3 3	0 1 3 0 2 2	11 10 8 7 4 9 25	1 0 4 4 3 2 1	1 0 3 1 0 0	0 1 2 1 1 0	0 0 0 0	29 20 24 29 21 17 27
Johnson Mensah Butler Trammell Bradley LeDee Seiko Parrish	* * *	4-9 4-6 2-5 2-7 2-10 4-4 7-10 2-6	0-1 0-0 2-2 1-3 0-3 0-0 7-9 2-4	3-3 2-4 2-2 2-2 0-0 1-1 4-4 3-4	10 4 2 3 1 3 3 2	0 1 3 0 2 2 2	11 10 8 7 4 9 25	1 0 4 4 3 2 1	1 0 3 1 0 0 2	0 1 2 1 1 0 0	0 0 0 0 0 0	29 20 24 29 21 17 27 21

Halftime: San Diego State 42, Utah State 27. FG%: San Diego State 48.3, Utah State 47.5.
3FG%: San Diego State 54.5, Utah State 33.3. FT%: San Diego State 85.0, Utah State 60.0.
Officials: John Higgins, Doug Shows, Deron White. Technicals: none.



# **GAME 21**

### San Diego State 72 San Jose State 51

Jan. 28, 2023 | San Diego, Calif. Viejas Arena | Att.: 12,414

SAN DIEGO — Keshad Johnson scored 16 points and had eight rebounds, while Matt Bradley added 14 points, as the Aztecs beat San Jose State 72-51 on Saturday evening.

In the opening 12 minutes the Aztecs (17-1, 8-1 MW) limited the Spartans (13-9, 4-5 MW) to 5-17 from the field and 1-8 from deep.

Aguek Arop got the crowd into it with a nice pass to Jaedon LeDee who slammed it home to spark an Aztec run, and SDSU took a 22-13 lead with 6:20 left in the first half. Johnson then had another slam, putting the Aztecs up double digits, 24-13.

On the defensive end both Johnson and Arop had blocks in the first half. Arop's came with just under 3 minutes to go in the half, keeping the Aztec advantage in the double digits, 27-14. Then with 1:48 left in the first half, Darrion Trammell picked up a loose ball on the defensive end, threw it ahead to Micah Parrish, who threw a perfect lob to Johnson for his second slam of the night.

SDSU held the Spartans to 0-14 from the field in the final 10 minutes of the first half, taking a 33-14 lead into the halftime break. The Aztecs held San Jose State to 5-20 (25%) from the field in the first half and finished the first half on a 25-3 run.

San Diego State would open the second half on another run, outscoring the Spartans 13-5 over the opening 4:14 in the half, taking a 46-19 lead. During that span Matt Bradley scored six points, while Nathan Mensah added another dunk for the Aztecs.

San Jose State would then punch back, and go on a 18-4 run of their own, cutting the deficit to 51-37 with 10:40 left in the game. The Spartans would continue to chip away at the lead, and made it a 13 point game with 5:31 to play, 59-48.

A few minutes later, Adam Seiko, fresh off of his career-high 25 points on Thursday, drilled a three to give the Aztecs a 66-48 lead and they never looked back from there. Lamont Butler followed that up with a three on the next possession and put SDSU up 69-48 with 3:00 to play. Between the 6:45 mark and the 3:00 mark the Aztecs did not give up a point, and went on a 13-0 run to reestablish control of the game.

Juli Juse Stute	: 10	310					м_	10		ע	1411
Anderson *	2-6	2-2	2-2	2	2	8	1	0	0	0	18
Tolbert *	0-3	0-2	2-2	7	4	2	0	1	0	1	28
Diallo *	0-1	0-0	2-3	6	3	2	1	1	0	1	18
Moore *	3-10	2-5	3-4	7	0	11	3	2	0	1	36
Cardenas*	3-12	0-5	3-4	3	4	9	3	3	0	0	31
Gorener	2-6	0-4	0-0	1	3	4	1	2	0	0	20
Vaihola	6-7	0-0	0-0	3	2	12	0	2	0	0	23
Anderson	0-2	0-0	0-1	0	0	0	0	0	1	0	8
Elder	1-1	0-0	0-0	1	0	2	0	1	0	0	7
Torbor	0-0	0-0	1-2	0	- 1	1	0	0	0	0	5
Simeth	0-0	0-0	0-0	1	0	0	0	0	0	0	2
Perry	0-1	0-1	0-0	1	0	0	0	1	0	0	2
King	0-0	0-0	0-0	0	0	0	0	0	0	0	1
TEAM				4				0			
Totals	17-49	4-19	13-18	36	19	51	9	13	1	3	200
San Diego Sta	te FG	3FG	FT	R	F	TP	A	TO	s	В	MP
Iohnson *	7-10	0-1	2-5	8	0	16	0	1	0	1	26

Juli Diego Ji	ule IV	310									1111
Johnson *	7-10	0-1	2-5	8	0	16	0	1	0	1	26
Mensah *	3-5	0-0	2-2	8	3	8	0	1	0	0	17
Butler *	3-7	1-3	1-3	3	4	8	5	0	1	0	27
Trammell *	2-7	2-5	1-1	3	3	7	2	0	1	0	23
Bradley *	5-13	1-2	3-3	0	- 1	14	2	0	0	0	22
Seiko	1-5	1-4	0-0	0	0	3	0	0	0	0	25
Parrish	1-2	0-0	0-0	4	2	2	1	1	1	0	20
LeDee	4-7	0-0	1-3	4	2	9	0	0	0	0	17
Arop	1-1	0-0	3-4	1	- 1	5	2	0	0	2	17
Saunders	0-1	0-1	0-1	0	0	0	0	0	0	0	2
Barnett	0-0	0-0	0-0	0	0	0	0	0	0	0	1
Alger	0-0	0-0	0-0	0	0	0	0	0	0	0	1
Broughton, Ty.	0-0	0-0	0-0	0	0	0	0	0	0	0	1
Brougton, Tr.	0-0	0-0	0-0	0	- 1	0	0	0	0	0	1
TEAM				3				0			
Totals	27-58	5-16	13-22	34	17	72	12	3	3	3	200

Halftime: San Diego State 33, San Jose State 14. FG%: San Diego State 46.6, San Jose State 34.7. 3FG%: San Diego State 31.3, San Jose State 21.1. FT%: San Jose State 72.2, San Diego State 59.1. Officials: Shawn Lehigh, Randy Richardson, James Ford. Technicals: Perry (San Jose State



# Nevada 75 No. 22 San Diego State 66

Jan. 31, 2023 | Reno, Nev. Lawlor Events Center | Att.: 9,357

RENO, Nev. — Jarod Lucas scored 26 points and Will Baker had 19 points and eight rebounds as Nevada beat No. 22 San Diego State 75-66 on Tuesday night.

Kenan Blackshear added 18 points and seven assists for the Wolf Pack (17-6, 7-3 MW), who won their second consecutive home game against a ranked opponent for the first time in program history. Nevada defeated then-No. 25 New Mexico 97-94 in double overtime last week

Matt Bradley scored 16 points to lead the Aztecs (17-5, 8-2 MW).

Neither team had more than a three-point lead from the 9:27 mark of the second half until Blackshear made a layup to give Nevada a 67-62 advantage with 1:57 to play.

The Wolf Pack went 6 for 6 from the free throw line in the final 69 seconds to seal it.

Nevada's victory snapped SDSU's nine-game winning streak in the series.

Baker scored five points as Nevada opened the second half with a 14-5 spurt to take a 42-35 lead. But then Lamont Butler drained a 3-pointer and Aguek Arop made a layup as SDSU quickly answered and tied it at 42 with 12:52 to play.

SDSU's Darrion Trammell was assessed a technical foul in the opening minutes when Lucas was knocked down after a whistle in front of the Nevada bench. Some jawing ensued and San Diego State coaches had to restrain some Aztecs players from leaving their bench.

Lucas and Bradley each had 11 points at the 7:23 mark of the first half, more than half their team's total in a 20-20 game.

Lucas, a senior who transferred from Oregon State following the 2021-22 season, scored seven points during a 10-1 Nevada run that erased the Aztecs' 11-4 lead. But neither team had more than a four-point edge the rest of the half and SDSU took a 30-28 advantage into the break.

C Di	C.	FC	250	FT	ь	F	TD		TO	s	ь	AA D
San Diego	*		3FG		R		TP.	A_	TO_		<u>B</u>	MP
<u>Johnson</u>	*	1-1	0-0	2-2	4	2	4	0	0	0	0_	20
Mensah		1-3	0-0	2-2	4	3	4	0	3	0	0	20
Butler	*	1-6	1-3	0-0	2	5	3	5	2	0	0	21
Trammell	*	4-10	0-5	0-0	_1_	2	10	4	2	2	0	22
Bradley	*	6-14	3-8	1-1	3	_1_	16	2	0	0	0	27
Seiko		2-4	2-4	0-0	_1_	2	6	_1_	_1_	_1_	0	25
Parrish		1-4	1-3	3-4	3	4	6	0	0	0	0	24
LeDee		3-4	0-0	2-2	5	3	8	1	1	0	0	20
Arop		2-2	0-0	5-6	2	0	9	0	- 1	0	- 1	22
TEAM					3				1			
Totals		21-48	7-23	17-19	28	22	66	13	11	3	1	200
Nevada		FG	3FG	FT	R	F	TP	A	TO	s	В	MP
Nevada Williams	*	<b>FG</b> 0-3	<b>3FG</b> 0-2	<b>FT</b> 0-0	<b>R</b>	<b>F</b>	<b>TP</b> 0	A 2	<b>TO</b>	<b>S</b>	<b>B</b>	<u>MP</u> 24
	*											
Williams		0-3	0-2	0-0	4	4	0	2	1	1	0	24
Williams Coleman	*	0-3 3-6	0-2 3-6	0-0 2-2	4	4	0 11	2	1	1	0	24 39
Williams Coleman Baker	*	0-3 3-6 6-10	0-2 3-6 0-2	0-0 2-2 7-7	4 3 9	4 2 1	0 11 19	2 2	1 1 2	1 1 0	0 3 0	24 39 32
Williams Coleman Baker Lucas	*	0-3 3-6 6-10 9-14	0-2 3-6 0-2 1-4	0-0 2-2 7-7 7-8	4 3 9 4	4 2 1	0 11 19 26	2 2 0 0	1 1 2 1	1 1 0	0 3 0	24 39 32 38
Williams Coleman Baker Lucas Blackshear	*	0-3 3-6 6-10 9-14 7-14	0-2 3-6 0-2 1-4 1-3	0-0 2-2 7-7 7-8 3-4	4 3 9 4	4 2 1 1 2	0 11 19 26 18	2 2 0 0 7	1 1 2 1	1 0 1 2	0 3 0 0	24 39 32 38 36
Williams Coleman Baker Lucas Blackshear Davidson	*	0-3 3-6 6-10 9-14 7-14 0-1	0-2 3-6 0-2 1-4 1-3 0-0	0-0 2-2 7-7 7-8 3-4 0-0	4 3 9 4 1 2	4 2 1 1 2 5	0 11 19 26 18 0	2 2 0 0 7	1 1 2 1 1 0	1 0 1 2 0	0 3 0 0 1	24 39 32 38 36 13
Williams Coleman Baker Lucas Blackshear Davidson Foster Powell	*	0-3 3-6 6-10 9-14 7-14 0-1 0-1	0-2 3-6 0-2 1-4 1-3 0-0 0-0	0-0 2-2 7-7 7-8 3-4 0-0 1-2	4 3 9 4 1 2	4 2 1 1 2 5 0	0 11 19 26 18 0	2 2 0 0 7 1	1 2 1 1 0 0	1 0 1 2 0 0	0 3 0 0 1	24 39 32 38 36 13 11
Williams Coleman Baker Lucas Blackshear Davidson Foster	*	0-3 3-6 6-10 9-14 7-14 0-1 0-1	0-2 3-6 0-2 1-4 1-3 0-0 0-0	0-0 2-2 7-7 7-8 3-4 0-0 1-2 0-0	4 3 9 4 1 2 0	4 2 1 1 2 5 0	0 11 19 26 18 0 1	2 2 0 0 7 1 0	1 2 1 1 0 0	1 0 1 2 0 0	0 3 0 0 1 0 0	24 39 32 38 36 13

Halftime: San Diego State 30, Nevada 28. FG%: Nevada 50.0, San Diego State 43.8. 3FG%: San Diego State 30.4, Nevada 29.4. FT%: San Diego State 89.5, Utah State 87.0. Officials: Randy McCall, Eric Curry, DG Nelson. Technicals: Trammell (San Diego State).



# **GAME 23**

### No. 22 San Diego State 72 Boise State 52

Feb. 3, 2023 | San Diego, Calif. Viejas Arena | Att.: 12,414

SAN DIEGO — Nathan Mensah scored 17 points as No. 22 San Diego State raced past Boise State 72-52 Friday night in a showdown of the Mountain West Conference's top two teams.

Keshad Johnson added 10 for SDSU (18-5, 9-2), which regained sole possession of first place. Bradley came in leading the Aztecs at 13.2 points per game but didn't score until making a jumper with 9:16 to play, finishing with three points. Trammell came in averaging 11.1 and didn't score until making a shot earlier in the second half, finishing with four.

Max Rice scored 16 for Boise State (18-6, 8-3), which was without its point guard Marcus Shaver Jr., who was out with a high ankle sprain.

The Aztecs raced to a 43-21 halftime lead despite getting zero points from Bradley and Trammell. Mensah led the way with 12 points and Adam Seiko had nine.

Mensah had six points during a 14-0 run that carried the Aztecs to a 29-10 lead with 5:47 left before halftime. Seiko made two 3-pointers, including a 27-footer to cap the run just before a time-out.

The combination of SDSU's defense and the absence of Shaver was too much for the Broncos. BSU shot only 33.3% in the first half and was called for a 10-second violation late in the first half. The Aztecs blocked three shots in the first 20 minutes, two by Aguek Arop and one by Mensah.

Mensah blocked a shot with three minutes left that set up a slam dunk by Johnson on an alley-oop pass from Seiko for a 70-50 lead. Mensah drew 10 fouls and made 9 of 12 free throws.

#### **BIG PICTURE**

Barnett

TFΔM

Brougton, Ty.

San Diego State: It'll be touch-and-go whether the Aztecs remain in the AP Top 25. After popping back into the poll on Monday, the Aztecs lost 75-66 at Nevada on Tuesday night.

Degennun		4-10	1-4	U-U	- 4	- 4	7				U	
Smith	*	1-4	0-0	0-2	5	4	2	2	1	0	1	30
Agbo	*	2-7	0-3	5-5	5	3	9	0	2	0	0	30
Rice	*	7-15	0-5	2-2	- 1	3	16	2	0	3	0	35
Whiting	*	0-2	0-2	0-0	4	0	0	2	4	0	0	16
Kuzmonovic	:	2-7	1-3	3-6	0	2	8	0	2	0	0	26
Young		0-1	0-1	1-2	4	0	1	1	0	0	1	12
Sylla		1-3	0-0	1-2	1	2	3	0	0	0	0	11
Minler		2-3	0-0	0-0	2	3	4	0	0	0	0	9
Smith		0-0	0-0	0-0	0	0	0	0	0	0	0	1
NgaNga		0-0	0-0	0-0	1	0	0	0	0	0	0	3
TEAM					1				2			
Totals		19-52	2-18	12-19	28	21	52	8	12	4	2	200
San Diego	Sto	ite FG	3FG	FT	R	F	TP	A	TO	s	В	MP
San Diego Johnson	Sto	ite FG 5-5	<b>3FG</b> 0-0	<b>FT</b> 0-1	<b>R</b> 5	<b>F</b>	<b>TP</b>	<b>A</b>	<b>TO</b>	<b>S</b>	<b>B</b>	MP 23
Johnson	*	5-5	0-0	0-1	5	i	10	0	1	0	0	23
Johnson Mensah	*	5-5 4-4	0-0 0-0	0-1 9-12	5	1	10 17	0	1	0	0	23 25
Johnson Mensah Butler	*	5-5 4-4 3-7	0-0 0-0 0-1	0-1 9-12 1-2	5 6 3	1 1 4	10 17 7	0 0 5	1 1	0 0	0 2 0	23 25 24
Johnson Mensah Butler Trammell	* * *	5-5 4-4 3-7 2-7	0-0 0-0 0-1 0-2	0-1 9-12 1-2 0-0	5 6 3 2	1 4 2	10 17 7 4	0 0 5 7	1 1 3	0 0 1 1	0 2 0 0	23 25 24 26
Johnson Mensah Butler Trammell Bradley	* * *	5-5 4-4 3-7 2-7 1-6	0-0 0-0 0-1 0-2 0-4	0-1 9-12 1-2 0-0 1-2	5 6 3 2	1 1 4 2 2	10 17 7 4 3	0 0 5 7 0	1 1 1 3	0 0 1 1	0 2 0 0	23 25 24 26 25
Johnson Mensah Butler Trammell Bradley Arop	* * *	5-5 4-4 3-7 2-7 1-6 3-4	0-0 0-0 0-1 0-2 0-4 1-1	0-1 9-12 1-2 0-0 1-2 0-0	5 6 3 2 0 4	1 1 4 2 2	10 17 7 4 3 7	0 0 5 7 0	1 1 3 1	0 0 1 1 0	0 2 0 0 0	23 25 24 26 25 13
Johnson Mensah Butler Trammell Bradley Arop Seiko	* * *	5-5 4-4 3-7 2-7 1-6 3-4 3-7	0-0 0-0 0-1 0-2 0-4 1-1 3-7	0-1 9-12 1-2 0-0 1-2 0-0 0-0	5 6 3 2 0 4 0	1 1 4 2 2 1 0	10 17 7 4 3 7	0 0 5 7 0 0	1 1 3 1 1	0 0 1 1 0	0 2 0 0 0 2 0	23 25 24 26 25 13 19
Johnson Mensah Butler Trammell Bradley Arop Seiko Parrish	* * *	5-5 4-4 3-7 2-7 1-6 3-4 3-7 2-4	0-0 0-0 0-1 0-2 0-4 1-1 3-7 0-1	0-1 9-12 1-2 0-0 1-2 0-0 0-0	5 6 3 2 0 4 0 5	1 1 4 2 2 2 1 0 3	10 17 7 4 3 7 9	0 0 5 7 0 0 1	1 1 3 1 1 1	0 0 1 1 0 1 0	0 2 0 0 0 0 2 0	23 25 24 26 25 13 19 23
Johnson Mensah Butler Trammell Bradley Arop Seiko Parrish LeDee	* * *	5-5 4-4 3-7 2-7 1-6 3-4 3-7 2-4 2-5	0-0 0-0 0-1 0-2 0-4 1-1 3-7 0-1	0-1 9-12 1-2 0-0 1-2 0-0 0-0 0-0 5-6	5 6 3 2 0 4 0 5	1 1 4 2 2 1 0 3	10 17 7 4 3 7 9 4	0 0 5 7 0 0 1	1 1 3 1 1 1 1	0 0 1 1 0 1 0 0	0 2 0 0 0 2 0 0	23 25 24 26 25 13 19 23

Halftime: San Diego State 43, Boise State 21. FG%: San Diego State 51.0, Boise State 36.5.
3FG%: San Diego State 22.2, Boise State 11.1. FT%: San Diego State 69.6, Boise State 63.2.
Officials: Tony Padilla, Verne Harris, Mike Scyphers. Technicals: bench (San Diego State).

36

0-0 0-0

0-0 0-0

26-51 4-18 16-23



# **GAME 24**

### No. 25 San Diego State 63 Utah State 61

Feb. 8, 2023 | Logan, Utah Dee Glen Smith Spectrum | 8,756

LOGAN, Utah - Matt Bradley scored 18 points and No. 25 San Diego State held on to beat Utah State 63-61 on Wednesday night.

Bradley made his first seven shots and went 7 of 10 from the field overall to help keep the Aztecs (19-5, 10-2 Mountain West) atop the conference standings.

Jaedon LeDee had 14 points and 10 rebounds, while Micah Parrish added 12 points for San Diego State. The Aztecs' top three scorers grabbed a combined 22 rebounds.

Utah State trailed by double digits much of the game until Dan Akin made a pair of free throws to cap a 9-0 run that cut San Diego State's lead to 62-61 with a minute left.

Max Shulga missed a potential winning jumper in the final seconds, and Keshad Johnson went 1 of 2 from the line with 1.8 seconds left to seal the victory for San Diego State. The Aztecs didn't score a basket over the final 5 1/2 minutes.

Steven Ashworth had 18 points, six assists and five rebounds for Utah State (19-6, 8-4). Taylor Funk added 11 points and eight rebounds for the Aggies, who lost at home for just the second time this season.

Darrion Trammell and Parrish made back-to-back 3-pointers to spark a 20-4 run that gave San Diego State a 28-17 lead late in the first half. Seven players scored for the Aztecs during that stretch.

Utah State struggled to find a spark on offense before halftime.

After Ashworth hit a 3-pointer to put the Aggies up 13-8, the Aztecs limited Utah State to only three baskets over the final 13 minutes of the first half.

San Diego State increased its lead to 40-25 after Parrish and Johnson combined to score baskets over three straight possessions. Johnson capped the 7-0 sport with a layup off a steal.

Utah State hit nine of its first 12 shots after halftime and cut a double-digit deficit to 56-51 midway through the second half. Sean Bairstow capped an 8-0 run to make it a two-possession game. Bradley and Parrish halted the run with back-to-back jumpers.

The Aggies put together another rally in the final five minutes before falling short. Still, Utah State drew several positives from how they fought their way back into the game.

#### **BIG PICTURE**

<u>San Diego State:</u> Stifling defense and efficient offense helped the Aztecs carve out an early double-digit lead and escape with their ninth win in their last 11 road games against Mountain West opponents.

	<u>e 16</u>	316		K_	t_	<u> </u>	A_	10		R	MP
*	2-6	0-3	2-4	4	_1_	6	_1_	_1_	0	0	25
*	0-1	0-0	0-0	3	1	0	1	0	0	3	20
*	2-12	0-3	0-0	2	2	4	5	3	1	0	36
*	2-5	1-2	0-1	1	2	5	1	0	0	0	10
*	7-10	2-2	2-4	6	2	18	_1_	2	3	0	26
	0-3	0-2	0-0	0	4	0	_1_	0	0	0	17
	5-10	2-4	0-0	6	5	12	0	1	1	0	21
	5-9	0-1	4-4	10	1	14	1	0	0	0	21
	2-7	0-0	0-0	5	3	4	0	2	1	1	23
				5				4			
2	25-63	5-17	8-13	42	21	63	11	13	6	4	200
	FG	3FG	FT	R	F	TP	Α	TO	S	В	MP
*	4-9	2-4	1-2	9	2	11	0	1	2	3	33
*	4-9 3-4	2-4 0-0	1-2 1-2	9	2 1	11 7	0	1	2	2	33 19
								1 0			
*	3-4	0-0	1-2	3	1	7	0				19
*	3-4 4-13	0-0 1-5	1-2 0-0	3	1 2	7 9	0 4	0	1 1	2	19 35
*	3-4 4-13 5-11	0-0 1-5 2-5	1-2 0-0 6-6	3 6 5	1 2 2	7 9 18	0 4	0	1 1 0	1 0	19 35 38
*	3-4 4-13 5-11 2-11	0-0 1-5 2-5 0-3	1-2 0-0 6-6 3-6	3 6 5 3	1 2 2 2	7 9 18 7	0 4 6	0 2 3	1 1 0 2	2 1 0	19 35 38 35
*	3-4 4-13 5-11 2-11 1-1	0-0 1-5 2-5 0-3 0-0	1-2 0-0 6-6 3-6 5-6	3 6 5 3	1 2 2 2 5	7 9 18 7 7	0 4 6 1	0 2 3 2	1 0 2 1	2 1 0 0	19 35 38 35 26
*	3-4 4-13 5-11 2-11 1-1 1-3	0-0 1-5 2-5 0-3 0-0 0-2	1-2 0-0 6-6 3-6 5-6 0-0	3 6 5 3 3	1 2 2 2 5 0	7 9 18 7 7	0 4 6 1 0	0 2 3 2	1 0 2 1 0	2 1 0 0 0	19 35 38 35 26 8
	* * *	* 0-1 * 2-12 * 2-5 * 7-10 0-3 5-10 5-9 2-7	* 0-1 0-0 * 2-12 0-3 * 2-5 1-2 * 7-10 2-2 0-3 0-2 5-10 2-4 5-9 0-1 2-7 0-0	* 0.1 0.0 0.0 * 2.12 0.3 0.0 * 2.5 1.2 0.1 * 7.10 2.2 2.4 0.3 0.2 0.0 5.10 2.4 0.0 5.9 0.1 4.4 2.7 0.0 0.0	* 0.1 0.0 0.0 3 * 2.12 0.3 0.0 2 * 2.5 1.2 0.1 **  * 7.10 2.2 2.4 6 0.3 0.2 0.0 0 5.10 2.4 0.0 6 5.9 0.1 4.4 10 2.7 0.0 0.0 5 5.25-63 5-17 8-13 42	* 0.1 0.0 0.0 3 1 * 2.12 0.3 0.0 2 2 * 2.5 1.2 0.1 1 2 * 7.10 2.2 2.4 6 2 0.3 0.2 0.0 0 4 5.10 2.4 0.0 6 5 5.9 0.1 4.4 10 1 2.7 0.0 0.0 5 3  25-63 5-17 8-13 42 21	* 0.1 0.0 0.0 3 1 0 * 2.12 0.3 0.0 2 2 4 * 2.5 1.2 0.1 1 2 2 5 * 7.10 2.2 2.4 6 2 18 0.3 0.2 0.0 0 4 0 5.10 2.4 0.0 6 5 12 5.9 0.1 4.4 10 1 14 2.7 0.0 0.0 5 3 4  25-63 5-17 8-13 42 21 63	* 0-1 0-0 0-0 3 1 0 1 * 2-12 0-3 0-0 2 2 4 5 * 2-5 1-2 0-1 1 2 5 1 * 7-10 2-2 2-4 6 2 18 1 0-3 0-2 0-0 0 4 0 1 5-10 2-4 0-0 6 5 12 0 5-9 0-1 4-4 10 1 14 1 2-7 0-0 0-0 5 3 4 0  25-63 5-17 8-13 42 21 63 11	* 0-1 0-0 0-0 3 1 0 1 0 * 2-12 0-3 0-0 2 2 4 5 3 * 2-5 1-2 0-1 1 2 5 1 0 * 7-10 2-2 2-4 6 2 18 1 2 0-3 0-2 0-0 0 4 0 1 0 5-10 2-4 0-0 6 5 12 0 1 5-9 0-1 4-4 10 1 14 1 0 2-7 0-0 0-0 5 3 4 0 2 2-7 0-0 0-0 5 3 4 0 2 2-7 8-13 42 21 63 11 13	* 0-1 0-0 0-0 3 1 0 1 0 0  * 2-12 0-3 0-0 2 2 4 5 3 1  * 2-5 1-2 0-1 1 2 5 1 0 1 0  * 7-10 2-2 2-4 6 2 18 1 2 3  0-3 0-2 0-0 0 4 0 1 0 0  5-10 2-4 0-0 6 5 12 0 1 1  5-9 0-1 4-4 10 1 14 1 0 0  2-7 0-0 0-0 5 3 4 0 2 1  2-7 0-0 0-0 5 3 4 0 2 1  2-7 0-0 0-0 5 3 4 0 2 1  2-7 0-0 0-0 5 3 4 0 2 1  2-7 0-0 0-0 5 3 4 0 2 1  2-7 0-0 0-0 5 3 4 0 2 1	* 0-1 0-0 0-0 3 1 0 1 0 0 3  * 2-12 0-3 0-0 2 2 4 5 3 1 0 0 0 0  * 2-5 1-2 0-1 1 2 5 1 0 0 0 0  * 7-10 2-2 2-4 6 2 18 1 2 3 0  0-3 0-2 0-0 0 4 0 1 0 0 0 0  5-9 0-1 4-4 10 1 14 1 0 0 0 0  2-7 0-0 0-0 5 3 4 0 2 1 1  2-7 0-0 0-0 5 3 4 0 2 1 1  2-7 2-7 8-13 42 21 63 11 13 6 4

Halftime: San Diego State 44, Utah State 28. FG%: San Diego State 39.7, Utah State 38.5. 3FG%: San Diego State 29.4, Utah State 26.3. FT%: Utah State 72.7, San Diego State 61.5. Officials: Mike Reed, John Higgins, Nate Harris. Technicals: Seiko, coach (San Diego State); Ashworth, Funk, coach (Utah State).



# GAME 25 No. 25 San Diego State 82

Feb. 11, 2023 | San Diego, Calif. Vieias Arena | Att.: 12.414

SAN DIEGO — Adam Seiko scored all 18 points on 3-pointers and Matt Bradley added 17 points for No. 25 San Diego, the Mountain West Conference front-runner that beat UNLV 82-71 Saturday for its third straight win and seventh in eight games.

The Aztecs (20-5, 11-2 MWC) buried the Runnin' Rebels in a blizzard of 3-pointers and slam dunks, including during a 14-0 run midway through the first half, to sweep the season series and top UNLV the fifth straight time. Keshad Johnson scored 11 of his 14 points in the game's first 6 1/2 minutes and Nathan Mensah had 11 points and 11 rebounds.

SDSU has won 20 games in all six seasons under coach Brian Dutcher and for the 18th time since his predecessor and former boss, Steve Fisher, took over what had been a floundering program in 1999-2000.

Elijah Harkless scored 24 for UNLV (16-9, 5-8) before fouling out with 2:05 to go. Keshon Gilbert added 19 for the Runnin' Rebels, who didn't get their first assist until two minutes into the second half.

SDSU led by 23 points with 7:45 to play before the Rebels cut the gap. The Aztecs made 12 of 28 3-pointers overall and 7 of 19 in the first 20 minutes, when they dominated from the opening tip and led 43-23 at halftime.

SDSU opened the game with alley-oop slam dunks by Mensah and Johnson, with Lamont Butler assisting on both, and then began raining 3s on the Runnin' Rebels.

Seiko and Micah Parrish opened the 14-0 run with 3-pointers before the Aztecs showed a strong inside game with three straight slam dunks by Butler, Mensah - who converted a 3-point play - and Bradley to take a 30-11 lead. Butler grabbed a loose ball and swooped in for his dunk and Bradley had a steal to set up his dunk.

Johnson's early points included a 3-pointer and a steal, after which he went coast-to-coast for a layup. Seiko had three 3-pointers in each half.

The Aztecs had 21 turnovers, including 13 in the second half.

#### **BIG PICTURE**

San Diego State: The Aztecs should solidify their spot in The Associated Press Top 25 after winning 63-61 at Utah State on Wednesday night and then easily handling UNLY. SDSU held on against Utah State after blowing most of a 16-point halftime lead.

UNLV		FG	3FG	FT	R	F	TP	Α	TO	S	В	MP
lwuakor	*	0-0	0-0	0-0	1	2	0	0	1	0	0	20
Parquet	*	1-4	0-1	0-0	1	1	2	1	0	2	1	21
Gilbert	*	7-12	0-1	5-5	2	4	19	3	4	0	0	27
Rodriguez	*	0-8	0-6	3-4	4	2	3	0	1	0	0	27
Harkless	*	5-12	3-6	11-13	23	5	24	2	3	2	0	29
McCabe		1-5	0-2	0-0	0	0	2	_1_	0	0	0	16
Muoka		5-6	0-0	2-4	3	1	12	0	0	2	0	20
Webster		1-3	1-3	0-0	2	0	3	0	0	0	0	17
Nowell		2-4	2-3	0-0	0	2	6	3	0	4	0	23
TEAM					7				- 1			
Totals		22-54	6-22	21-26	23	17	71	10	10	10	- 1	200
San Diego	Sto	ite FG	3FG	FT	R	F	TP	Α	TO	S	В	MP
Johnson	*	6-9	1-2	1-2	4	3	14	2	0	1	1	22
Johnson Mensah	*				4 11	3	14 11	2			1 0	22 24
Johnson Mensah Butler	*	6-9	1-2	1-2	4	3	14	2	0	1	1	22
Johnson Mensah Butler	*	6-9 4-7	1-2 0-0	1-2 3-5	4 11	3	14 11	2	0	1	1	22 24
Johnson Mensah	*	6-9 4-7 3-8	1-2 0-0 1-5	1-2 3-5 0-0	4 11 7	3 2 4	14 11 7	2 0 7	0 1 5	1 0 1	1 0 0	22 24 26
Johnson Mensah Butler Trammell	* * *	6-9 4-7 3-8 0-4	1-2 0-0 1-5 0-2	1-2 3-5 0-0 0-0	4 11 7	3 2 4	14 11 7 0	2 0 7 6	0 1 5	1 0 1	1 0 0	22 24 26 23
Johnson Mensah Butler Trammell Bradley	* * *	6-9 4-7 3-8 0-4 6-8	1-2 0-0 1-5 0-2 3-5	1-2 3-5 0-0 0-0 2-2	4 11 7 1 4	3 2 4 1 3	14 11 7 0 17	2 0 7 6 2	0 1 5 6	1 0 1 0	1 0 0 2	22 24 26 23 25
Johnson Mensah Butler Trammell Bradley LeDee	* * *	6-9 4-7 3-8 0-4 6-8 2-5	1-2 0-0 1-5 0-2 3-5 0-0	1-2 3-5 0-0 0-0 2-2 2-3	4 11 7 1 4 3	3 2 4 1 3	14 11 7 0 17 6	2 0 7 6 2	0 1 5 6 1 2	1 0 1 0 1	1 0 0 2 1	22 24 26 23 25 20
Johnson Mensah Butler Trammell Bradley LeDee Seiko	* * *	6-9 4-7 3-8 0-4 6-8 2-5 6-11	1-2 0-0 1-5 0-2 3-5 0-0 6-10	1-2 3-5 0-0 0-0 2-2 2-3 0-0	4 11 7 1 4 3 2	3 2 4 1 3 3 2	14 11 7 0 17 6 18	2 0 7 6 2 1	0 1 5 6 1 2	1 0 1 0 1 1	1 0 0 2 1 1	22 24 26 23 25 20 25
Johnson Mensah Butler Trammell Bradley LeDee Seiko Parrish	* * *	6-9 4-7 3-8 0-4 6-8 2-5 6-11 4-8	1-2 0-0 1-5 0-2 3-5 0-0 6-10	1-2 3-5 0-0 0-0 2-2 2-3 0-0	4 11 7 1 4 3 2 4	3 2 4 1 3 3 2 3	14 11 7 0 17 6 18 9	2 0 7 6 2 1	0 1 5 6 1 2 1	1 0 1 0 1 1 0	1 0 0 2 1 1 0	22 24 26 23 25 20 25 24
Johnson Mensah Butler Trammell Bradley LeDee Seiko Parrish Arop	* * *	6-9 4-7 3-8 0-4 6-8 2-5 6-11 4-8 0-0	1-2 0-0 1-5 0-2 3-5 0-0 6-10 1-4 0-0	1-2 3-5 0-0 0-0 2-2 2-3 0-0 0-0	4 11 7 1 4 3 2 4	3 2 4 1 3 3 2 3 2	14 11 7 0 17 6 18 9	2 0 7 6 2 1 1 1 3	0 1 5 6 1 2 1 1	1 0 1 0 1 1 0	1 0 0 2 1 1 0 0	22 24 26 23 25 20 25 24 9

Halftime: San Diego State 43, UNLY 23. FG%: San Diego State 51.7, UNLY 40.7. 3FG%: San Diego State 42.9, UNLY 27.3. FT%: UNLY 80.8, San Diego State 66.7. Officials: Verne Harris, Kelly Pfeifer, Glen Mayberry. Technicals: LeDee (San Diego State).

# **GAME 26**



### No. 21 San Diego State 45 Fresno State 43

Feb. 15, 2023 | Fresno, Calif. Save Mart Center | Att.: 7.012

FRESNO, Calif. - Matt Bradley scored 10 points and No. 21 San Diego State slipped past Fresno State 45-43 on Wednesday night.

"I told the guys I don't care what anybody says, it was a beautiful win," San Diego State coach Brian Dutcher said. "We find a way to win. That's it."

San Diego State (21-5, 12-2 Mountain West Conference) has won four in a row and eight of nine overall, extending its win streak against the Bulldogs to eight games.

Nathan Mensah had eight points, eight rebounds and four blocks for SDSU, and Keshad Johnson added seven points and eight bourds

Isaiah Hill converted a three-point play and Anthony Holland made a 3-pointer before Jemarl Baker Jr. hit a turnaround jumper to cap an 8-0 run that gave Fresno State a 41-40 lead with 4:51 to play.

Darrion Trammell answered with a layup about a minute later and Jaedon LeDee hit one of two free throws to put SDSU ahead by two.

Hill made a layup that tied it 43-all with 2:42 remaining, but Fresno State went 0 for 6 from the field the rest of the way. LeDee sank one of two free throws with 2:07 left to give the Aztecs a 44-43 lead, and Mensah added a foul shot with six seconds to go. Hill missed a shot for the Bulldogs as time expired.

"I couldn't be more proud of our effort, how we hung together,"
Dutcher said. "Sometimes when things aren't going well, teams will
crumble. They'll separate. They'll get frustrated. And we just stay
singularly focused on trying to win the game."

Hill led Fresno State (9-16, 5-9) with 16 points and Eduardo Andre had 10 points, nine rebounds, two blocks and two steals.

The Bulldogs shot 31% (17 of 55) from the field and went just 2 of 25 from 3-point range.

Hill scored 11 points and Andre added eight points with five rebounds in the first half as Fresno State took a 25-23 lead into the break despite shooting 1 of 10 from 3-point distance and committing 10 turnovers.

Fresno State shot 6 of 28 (21.4%) from the field and scored just 18 points in the second half.

San Diego State is 9-0 this season when holding its opponent under 60 points.

#### IIP NFXT

San Diego State hosts Colorado State on Tuesday.

San Diego	Sta	te FG	3FG	FT	R	F	TP	Α	TO	S	В	MP
Johnson	*	2-4	1-1	2-3	10	2	7	0	2	1	0	29
Mensah	*	3-5	0-0	2-6	8	1	8	2	1	0	4	24
Butler	*	1-6	0-2	0-0	2	1	2	1	1	2	0	29
Trammell	*	2-6	0-1	0-0	1	0	4	2	0	3	0	26
Bradley	*	4-12	2-3	0-1	3	- 1	10	3	2	3	- 1	29
Seiko		0-1	0-1	0-0	0	0	0	1	0	0	0	19
Parrish		2-8	2-3	0-0	3	1	6	0	1	0	0	19
LeDee		1-6	0-0	4-6	5	2	6	0	1	0	0	12
Arop		1-1	0-0	0-0	1	4	2	0	2	- 1	1	13
TEAM					- 1				2			
Totals		16-49	5-11	8-16	34	12	45	9	12	10	6	200
Fresno Sto	ıte	FG	3FG	FT	R	F	TP	Α	TO	s	В	MP
Fresno Sto	ıte *	<b>FG</b> 5-10	<b>3FG</b> 0-0	<b>FT</b> 0-0	<b>R</b> 9	<b>F</b> 5	<b>TP</b>	<b>A</b>	<b>TO</b> 2	<b>S</b> 2	<b>B</b>	<u>MP</u> 34
Andre	*	5-10	0-0	0-0	9	5	10	3	2	2	2	34
Andre Baker Jr.	*	5-10 2-14	0-0 0-10	0-0 0-0	9	5	10 4	3 1	2	2	2	34 34
Andre Baker Jr. Hill	*	5-10 2-14 6-16	0-0 0-10 1-9	0-0 0-0 3-3	9 5 6	5 1 3	10 4 16	3 1 3	2 0 5	2	0	34 34 35
Andre Baker Jr. Hill Colimerio	* * *	5-10 2-14 6-16 0-2	0-0 0-10 1-9 0-0	0-0 0-0 3-3 0-0	9 5 6 4	5 1 3	10 4 16 0	3 1 3 0	2 0 5	2 0 0	2 0 0	34 34 35 31
Andre Baker Jr. Hill Colimerio Holland Yap	* * *	5-10 2-14 6-16 0-2 1-3	0-0 0-10 1-9 0-0 1-2	0-0 0-0 3-3 0-0 0-0	9 5 6 4 9	5 1 3 1 3	10 4 16 0 3	3 1 3 0 1	2 0 5 2	2 0 0 1 2	2 0 0 0	34 34 35 31 34
Andre Baker Jr. Hill Colimerio Holland	* * *	5-10 2-14 6-16 0-2 1-3 1-5	0-0 0-10 1-9 0-0 1-2 0-2	0-0 0-0 3-3 0-0 0-0 4-4	9 5 6 4 9	5 1 3 1 3 0	10 4 16 0 3 6	3 1 3 0 1	2 0 5 2 1	2 0 0 1 2	2 0 0 0	34 34 35 31 34 15
Andre Baker Jr. Hill Colimerio Holland Yap Campbell	* * *	5-10 2-14 6-16 0-2 1-3 1-5 2-5	0-0 0-10 1-9 0-0 1-2 0-2 0-3	0-0 0-0 3-3 0-0 0-0 4-4 0-0	9 5 6 4 9	5 1 3 1 3 0	10 4 16 0 3 6 4	3 1 3 0 1 0	2 0 5 2 1	2 0 0 1 2 0	2 0 0 0 0	34 34 35 31 34 15

Halftime: Fresno State 25, San Diego State 23. FG%: San Diego State 32.7, Fresno State 30.9.
3FG%: San Diego State 45.5, Fresno State 7.7. FT%: Fresno State 100.0, San Diego State 50.0,
Officials: Gregory Nixon, Larry Spaulding, Tommy Nunez. Technicals: none.



# **GAME 27**

### No. 22 San Diego State 77 Colorado State 58

Feb. 21, 2023 | San Diego, Calif. Viejas Arena | Att.: 12,414

SAN DIEGO — Jaedon LeDee scored 14 points and Matt Bradley scored 10 of his 13 in the first four minutes of the second half for No. 22 San Diego State, which overwhelmed Colorado State 77-58 Tuesday night for its fifth straight win.

Bradley, SDSU's leading scorer, appeared to hurt a finger on his left hand and was subbed out during a timeout with 7:47 left and the Aztecs leading 69-48. He returned with 4:55 to go but didn't play the final two minutes.

Micah Parrish added 12 and Lamont Butler and Darrion Trammell had 11 each for SDSU (22-5, 13-2 Mountain West), which solidified its lead in the conference race. The Aztecs have won nine of their last 10 games dating to an 82-76 overtime win at Colorado State on Jan. 18.

John Tonje scored 18 and Isaiah Rivera 15 for the Rams (12-16, 4-11), who have lost seven of nine.

The Aztecs used their trademark tough defense to take a 41-26 lead at halftime, when Bradley had just three points. But the senior guard got hot right away in the second half, hitting a 3-pointer, a jumper, a layup and another 3-pointer that gave the Aztecs a 52-32 lead and forced the Rams to call time out.

Bradley's only points in the first half came in a 3-point play less than four minutes in. Lamont Butler also converted a 3-point play and Darrion Trammell hit a 3-pointer to help the Aztecs start to pull away.

But it was the Aztecs' defense that stood out. They forced a shotclock violation and a 10-second violation early on, and the Rams had 10 turnovers in the first half.

#### **BIG PICTURE**

<u>San Diego State:</u> The Aztecs have beaten the Rams 10 times in the last 12 games overall and 10 of the last 12 times at Viejas

Colorado State: The Rams were coming off a thrilling finish at Fresno State, when they outscored the Bulldogs 12-2 in the final 1:30 to win 60-57. The Aztecs scored only 45 points in beating the Bulldogs by two points three nights earlier.

Color ado 3	lule	ru	<u> Jru</u>			<u> </u>	<u>IF</u>	A	10	<u> </u>	D_	IAIL
Cartier	*	1-3	0-1	0-0	4	4	2	- 1	3	0	0	24
Tonje	*	7-12	1-3	3-4	3	2	18	_1_	_1_	1	0	27
Stevens	*	7-13	0-2	1-1	1	1	15	2	3	2	0	38
Hebb	*	0-4	0-1	2-2	2	1	2	1	1	0	0	15
Rivera	*	1-1	0-0	0-0	_1_	2	2	1_	2	0	0	12
Jackson		3-4	0-0	1-2	7	3	7	0	2	1	0	25
Moors		2-4	0-1	0-0	2	2	4	0	0	0	0	17
Lake		1-5	1-4	0-0	1	1	3	1	- 1	1	0	24
Palmer		2-4	1-2	0-0	3	2	5	_1_	0	0	_1_	19
Young		0-0	0-0	0-0	0	0	0	_1_	0	0	0	42
TEAM					2				3			
Totals		24-50	3-14	7-9	26	18	58	9	16	5	1	200
San Diego	Stat	e FG	3FG	FT	R	F	TP	Α	TO	S	В	MP
Johnson	*	0-4	0-2	1-2	6	_1_	1_	1_	0	0	0	24
Mensah	*	3-4	0-0	0-0	3	3	6	0	1	2	1	16
Butler	*	3-4	0-1	5-5	3	_1_	11	5	2	3	0	24
Trammell	*	4-8	1-3	2-3	2	0	11	5	1	0	0	29
Bradley	*	5-9	2-5	1-1	2	0	13	_1_	_1_	0	_1_	24
<u>LeDee</u>		4-8	0-1	6-6	6	_1_	14	0	1_	0	0	21
<u>Seiko</u>		0-3	0-2	0-0	2	_1_	0	0	1_	0	0	20
Parrish		4-8	3-5	1-2	2	_1_	12	1_	0	2	0	19
Arop		3-4	0-0	3-4	2	0	9	0	0	1	1	15
Saunders		0-0	0-0	0-0	1	0	0	0	0	1	0	2
Barnett		0-1	0-1	0-0	0	0	0	0	0	0	0	2
Johnson Jr.		0-0	0-0	0-0	0	0	0	0	0	0	0	2
Broughton,		0-1	0-1	0-0	0	0	0	0	0	0	0	2
Broughton,	Tr.	0-0	0-0	0-0	0	0	0	0	0	0	0	2
TEAM					0				2			
Totals		26-54	6-21	19-23	29	8	77	13	9	9	3	200

Halftime: San Diego State 41, Colorado State 26. FG%: San Diego State 48.1, Colorado State 48.0. 3FG%: San Diego State 28.6, Colorado State 21.4. FT%: San Diego State 82.6, Colorado State 77.8. Officials: Jerry Pollard, Eric Curry, Scott Brown. Technicals: none.



### No. 22 San Diego State 73 New Mexico 71

Feb. 25, 2023 | Albuquerque, N.M The Pit | Att.: 15,431

ALBUQUERQUE, N.M. — Lamont Butler's 3-pointer at the buzzer gave No. 22 San Diego State a 73-71 win over New Mexico on Saturday night.

After Jaelen House's steal and end-to-end run for a layup with 5.6 seconds left gave New Mexico a 71-70 lead, Butler unhurriedly brought the ball up court before dropping his shot, giving him 10 points for the Aztecs (23-5, 14-2 Mountain West).

"I got the ball with around 5 seconds to go," Butler said. "I got to half court and I fumbled it a little bit. As soon as I looked up, there were 2 seconds left and I knew I had to let it go. I'm just happy the shot went in."

It appeared Micah Parrish's 3-pointer with 23 seconds left that put San Diego State up 70-66 was going to be enough. But Jamal Mashburn Jr. was fouled on a 3-point attempt with 16.7 seconds remaining and he hit all three free throws - setting the stage for the wild closing sequence.

"I was calm," Butler said. "I knew Dutch (Aztecs coach Brian Dutcher) drew up the play for me, so I knew I had to make a play to win the game. So many hours I put in, I came out today and shot the shot and I'm glad it went in."

Dutcher said the play was actually designed for Butler to take the ball to the basket.

"Obviously, I didn't draw a play up for Lamont to come down and shoot a 3 with 6 seconds," he said. "I said we have six dribbles with 6 seconds. We tried to get him up the sidelines and get him to the rim, try to win it at the rim.

"But he came to the middle, I don't know if they sent him to the middle or he came there, but he had the poise to raise up and knock down a really hard 3-point shot."

Darrion Trammell scored 18 points to lead the Aztecs, while Matt Bradley added 11 as San Diego State won a sixth straight.

Mashburn finished with 20 for New Mexico (20-9, 7-9) and House had 15.

#### **BIG PICTURE**

While the Aztecs' vaunted defense was absent for the first 30 minutes of the game, it clamped down by holding New Mexico without a bucket for more than four minutes late in the second half as they climbed back from a 56-47 deficit. Before forcing seven straight misses, San Diego State was allowing the Lobos to score at almost a 55% clip.

				_	_		_		_	_	
San Diego St		3FG	FT	R	F	TP	A_	TO_	S	В	MP
Johnson *	4-7	1-1	0-0	10	_1_	9	0	_1_	1	2	29
Mensah *	3-3	0-0	0-0	6	4	6	1	1	2	1	23
Butler *	4-11	2-4	0-0	4	2	10	2	3	1	0	20
Trammell *	6-15	4-9	2-4	2	_1_	18	3	2	2	0	32
Bradley *	5-15	1-4	0-0	5	0	-11	7	_1_	0	0	30
Arop	3-7	0-0	0-0	6	3	6	1	1	0	1	20
Seiko	1-4	0-2	0-0	2	1	2	1	1	0	0	19
Parrish	3-5	1-1	0-0	_1_	_1_	7	2	1_	0	0	20
LeDee	2-3	0-1	0-0	0	5	4	0	0	0	1	9
TEAM				5				_1_			
Totals	31-70	9-22	2-4	41	18	73	17	12	6	5	200
New Mexico	FG	3FG	FT	R	F	TP	Α	TO	S	В	MP
Udeze *	4-8	0-0	3-4	10	- 1	- 11	2	0	0	1	37
Allick *	1-1	0-0	0-0	1	5	2	0	1	0	0	35
Mashburn Jr. *	2-11	1-3	3-3	2	4	8	0	0	2	0	34
House *	3-12	2-7	4-4	6	4	12	2	2	4	1	30
Johnson *	9-19	3-8	9-12	2	2	30	7	4	1	0	25
Jenkins	1-3	1-1	0-0	3	4	3	0	- 1	0	0	22
Seck	3-7	2-3	3-5	3	- 1	-11	- 1	3	0	0	18
Dent	0-0	0-0	1-2	4	- 1	- 1	0	0	0	0	10
TEAM				3				0			
Totals	24-54	7-15	16-22	30	13	71	13	10	5	1	200

Halftime: New Mexico 37, San Diego State 27. FG%: New Mexico 44.4, San Diego State 44.3. 3FG%: New Mexico 46.7, San Diego State 40.9. FT%: New Mexico 72.7, San Diego State 50.0. Officials: Mike Reed, Gregory Nixon, Glen Mayberry. Technicals: Johnson (San Diego State).

# **GAME 29**

# Boise State 66 No. 18 San Diego State 60

Feb. 28, 2023 | Boise, Idaho ExtraMile Arena | Att.: 12.208

BOISE, Idaho - Max Rice scored 26 points and reeled off 12 straight points in a 14-0 run to close out the game and Boise State beat No. 18 San Diego State 66-60 on Tuesday night.

The Broncos (23-7, 13-4 Mountain West Conference) avenged a 20-point loss to San Diego State on Feb. 3 and remained perfect at home in conference play. It was the Broncos' first win over a ranked team this season.

And Boise State coach Leon Rice couldn't have been prouder of his son's sterling performance in the Broncos' biggest win of the season thus far.

San Diego State (23-6, 14-3), which had already claimed a share of the conference crown with its buzzer-beating win over New Mexico on Saturday, failed to hold onto a late nine-point lead.

"We played pretty good for three quarters of the game, but with five minutes to go, Boise stepped their game up," San Diego State coach Brian Dutcher said. "Sometimes in basketball you don't get what you deserve, but tonight we got what we deserved. We didn't execute down the stretch. Part of that's on us, but part of that's on Boise State and its well-coached Leon Rice team that came away with a big win today."

With the Aztecs staked to a comfortable 60-52 lead with 4:48 remaining, Max Rice took over.

Playing in what could be his final home game on senior night, Rice hit a free throw before sinking a trio of 3-pointers to give Boise State a 62-60 lead, its first since the 17:01 mark of the second half.

Then on the Aztecs' next possession, Rice stole a pass at midcourt and drove in for a layup, sending the Boise State crowd into a frenzy.

Marcus Shaver Jr., who missed the first meeting between the two teams with a right ankle injury, hit two free throws to push the lead to six in the final minute.

San Diego State couldn't hit a shot over its final two possessions and the Broncos ran out the clock, resulting in the Boise State fans storming the court.

Tyson Degenhart scored 14 for Boise State, while Naje Smith

Matt Bradley paced San Diego State with 16 points, and Parrish chipped in 11.

San Diego State can still win the regular-season conference title outright with a victory against Mountain West cellar dwellers Wyoming on Saturday.

San Diego S	tate	FG	3FG	FT	R	F	TP	Α	TO	S	В	MP
Johnson	*	2-3	0-1	0-0	2	3	4	0	0	1	1	17
Mensah	*	1-3	0-1	0-0	3	2	2	2	- 1	0	2	24
Butler	*	1-4	1-1	0-0	4	3	3	1	2	-1	0	20
Trammell	*	2-9	1-6	2-3	0	1	7	2	2	1	0	29
Bradley	*	6-15	2-6	2-2	6	0	16	1	2	2	0	30
Seiko		1-1	1-1	0-0	1	0	3	0	0	0	0	18
Parrish		3-6	2-3	3-3	3	3	11	1	1	0	1	24
LeDee		3-7	0-0	2-3	2	0	8	0	2	2	0	18
Arop		3-3	0-0	0-0	1	2	6	1	0	2	0	21
TEAM					2				2			
Totals	22	2-51	7-19	9-11	24	14	60	8	12	9	4	200
Boise State		FG	3FG	FT	R	F	TP	Α	TO	S	В	MP
	*	<b>FG</b> 6-9	<b>3FG</b>	<b>FT</b> 1-2	<b>R</b>	<b>F</b>	<b>TP</b>	A l	<b>TO</b>	<b>S</b>	<b>B</b>	MP 39
Degenhart												
Degenhart Smith	*	6-9	1-3	1-2	3	0	14	1	3	1	0	39
Degenhart Smith Milner	*	6-9 3-5	1-3 2-2	1-2 2-2	3	0	14 10	1	3	1	0	39 28
Degenhart Smith Milner Shaver Jr.	* * *	6-9 3-5 1-2	1-3 2-2 0-0	1-2 2-2 0-0	3 6 3	0 3 4	14 10 2	1 1 0	3 4 2	1 1 0	0 0 2	39 28 17
Degenhart Smith Milner Shaver Jr.	* * *	6-9 3-5 1-2 2-11	1-3 2-2 0-0 1-6	1-2 2-2 0-0 4-4	3 6 3 7	0 3 4 2	14 10 2 9	1 0 2	3 4 2 2	1 1 0	0 0 2 0	39 28 17 35
Degenhart Smith Milner Shaver Jr. Rice	* * *	6-9 3-5 1-2 2-11 9-16	1-3 2-2 0-0 1-6 5-8	1-2 2-2 0-0 4-4 3-4	3 6 3 7 3	0 3 4 2 2	14 10 2 9 26	1 1 0 2 0	3 4 2 2 1	1 0 0	0 0 2 0	39 28 17 35 34
Degenhart Smith Milner Shaver Jr. Rice Agbo	* * *	6-9 3-5 1-2 2-11 9-16 2-6	1-3 2-2 0-0 1-6 5-8 0-3	1-2 2-2 0-0 4-4 3-4 1-2	3 6 3 7 3 5	0 3 4 2 2	14 10 2 9 26 5	1 1 0 2 0	3 4 2 2 1 0	1 1 0 0 1 2	0 0 2 0 0	39 28 17 35 34 33
Degenhart Smith Milner Shaver Jr. Rice Agbo Whiting	* * *	6-9 3-5 1-2 2-11 9-16 2-6 0-3	1-3 2-2 0-0 1-6 5-8 0-3 0-0	1-2 2-2 0-0 4-4 3-4 1-2 0-0	3 6 3 7 3 5 4	0 3 4 2 2 1 0	14 10 2 9 26 5	1 1 0 2 0 0	3 4 2 2 1 0	1 1 0 0 1 2	0 0 2 0 0 0	39 28 17 35 34 33 14
Degenhart Smith Milner Shaver Jr. Rice Agbo Whiting Young	* * *	6-9 3-5 1-2 2-11 9-16 2-6 0-3 0-0	1-3 2-2 0-0 1-6 5-8 0-3 0-0	1-2 2-2 0-0 4-4 3-4 1-2 0-0	3 6 3 7 3 5 4	0 3 4 2 2 1 0	14 10 2 9 26 5 0	1 1 0 2 0 0 0 3	3 4 2 2 1 0 1	1 1 0 0 1 2 1	0 0 2 0 0 0	39 28 17 35 34 33 14 0+

Halftime: San Diego State 30, Boise State 27. FG%: Boise State 44.2, San Diego State 43.1.

3FG%: Boise State 40.9, San Diego State 36.8. FT%: San Diego State 81.8, Fresno State 78.6.

Officials: Tony Padilla. Nate Harris. Kevin Brill. Technicals: none.



# **GAME 30**

# No. 18 San Diego State 67 Wyoming 50

March 4, 2023 | San Diego, Calif. Viejas Arena | Att.: 12,414

SAN DIEGO - Jaedon LeDee scored 21 points and Adam Seiko 14 for the No. 18 San Diego State Aztecs, who celebrated the outright regular-season Mountain West Conference title with a 67-50 victory against Wyoming on Saturday night.

Matt Bradley added 11 points for the Aztecs (24-6, 15-3 MWC), who clinched the conference championship at halftime, thanks to Boise State's 86-73 loss at Utah State.

The Aztecs had earned a share of the title a week earlier with a buzzer-beating win at New Mexico, but missed taking it outright when they failed to hold a late nine-point lead and lost 66-60 at Boise State on Tuesday night.

But that gave a sellout crowd of 12,414 at Viejas Arena the chance to celebrate and watch the players cut down the nets on Senior Night. It's the third regular-season title in Brian Dutcher's six seasons as coach.

Dutcher did a "trust fall" from a ladder after cutting the final piece of net, falling backward into the arms of his players before heading to a locker room celebration.

SDSU heads to Las Vegas as the No. 1 seed in pursuit of its seventh MWC tournament title and an automatic berth in the NCAA Tournament.

The Aztecs have won nine regular-season MWC titles, eight of them outright. Both are records. Coupled with six tournament titles, SDSU has won a record 15 league championships overall. The next closest school is New Mexico with eight.

Jeremiah Oden scored 17 and Xavier DuSell had 16 for lastplace Wyoming (9-21, 4-14), which was coming off an impressive win against Nevada but couldn't keep pace with the Aztecs.

SDSU led by one point six minutes into the game before taking control with a 10-0 run. LeDee started it with a slam dunk, Darrion Trammell and Micah Parrish hit 3-pointers and Aguek Arop scored inside for a 19-8 lead.

The Aztecs pushed the lead to 34-15 before Wyoming scored the last seven points of the half.

SDSU had a season-high nine blocked shots, three by Arop. Bradley hit a step-back corner 3 with 1:57 left, his final shot at

home.

Wyoming		FG	3FG	FT	R	F	TP	Α	TO.	S	В	MP
Thompson	*	1-6	0-4	0-0	5	3	2	2	_1_	0	_1_	22
0den	*	7-15	2-5	1-2	2	2	17	1	4	1	1	32
Wenzel	*	2-6	2-5	0-0	4	4	6	2	1	2	0	30
Maldonado	*	1-11	0-2	1-3	5	0	3	2	_1_	1	0	39
DuSell	*	5-9	4-5	2-2	3	0	16	2	_1_	_1_	0	37
Foster		1-3	0-0	0-0	2	_1_	2	3	_1_	0	0	28
Powell		1-23	0-0	2-2	2	4	4	1	0	1	0	11
Barnhart		0-0	0-0	0-0	0	0	0	0	0	0	0	1
Roberson		0-0	0-0	0-0	0	0	0	0	_1_	0	0	1
TEAM					5				0			
Totals		18-53	8-21	6-9	28	14	50	13	10	6	2	200
San Diego	Sto	ıte FG	3FG	FT	R	F	TP	Α	TO	S	В	MP
Johnson	*	2-6	0-1	0-0	6	2	4	0	1	0	0	26
Mensah	*	0-2	0-0	4-4	3	1	4	_1_	2	0	_1_	20
Arop	*	2-7	0-0	0-0	5	0	4	0	0	_1_	3	12
Seiko	*	5-7	4-5	0-0	1	1	14	2	0	2	0	21
Bradley	*	3-7	1-2	4-5	1	1	-11	1	1	0	1	25
Parrish		2-6	2-4	0-0	6	2	6	2	_1_	1	2	25
Butler		0-3	0-2	0-0	3	3	0	6	2	2	0	22
Trammell		1-6	1-3	0-0	2	2	3	2	2	0	0	21
LeDee		8-9	0-0	5-6	8	_1_	21	1	0	0	2	24
Barnett		0-1	0-0	0-0	0	0	0	0	0	0	0	1
Johnson Jr.		0-0	0-0	0-0	0	0	0	0	0	0	0	1
Alger		0-0	0-0	0-0	0	0	0	0	0	0	0	1
Ty. Broughto	n	0-0	0-0	0-0	0	0	0	0	0	0	0	1
Tr. Broughto	n	0-0	0-0	0-0	0	0	0	0	0	0	0	1
TEAM					5				0			
Totals		23-54	8-17	13-15	40	13	67	15	9	6	9	200

Halftime: San Diego State 34, Wyoming 22. FG%: San Diego State 42.6, Wyoming 34.0. 3FG%: San Diego State 47.1, Wyoming 38.1. FT%: San Diego State 86.7, Wyoming 66.7. Officials: David Hall, Mike Littlewood, Tommy Nunez. Technicals: none.



# GAME 31 [1] San Diego State 64 [8] Colorado State 61

March 9, 2023 | Las Vegas, Nev. Thomas & Mack Center | Att.:

LAS VEGAS - Lamont Butler scored 16 points and No. 20 San Diego State held on to beat Colorado State 64-61 in the Mountain West Conference Tournament quarterfinals on Thursday.

The top-seeded Aztecs (25-6) never led by more than five points in the second half, and Isaiah Stevens' 3-pointer gave the eighth-seeded Rams (15-18) a 59-58 lead with 1:42 left. Jordan LeDee and Matt Bradley each hit two free throws to give San Diego State a 62-59 lead with 16 seconds remaining.

"We knew this would be a hard game," San Diego State coach Brian Dutcher said. "I told the guys whether we made them efficiently or not, we made the plays when the game was on the line. Whether it was the play, or the play after the play, I thought we made enough important ones."

Stevens made a layup to pull Colorado State back within 62-61, but Nathan Mensah sealed the game with a free throw and a block at the basket to send the Aztecs into the semifinals, where they will play fifth-seeded San Jose State on Friday.

San Diego State beat Colorado State for the third time this season. The Aztecs won at Fort Collins 82-76 in overtime and then blew out the Rams 77-58 in San Diego.

Stevens, the Rams' leading scorer at 18 points per game, scored 16 points on 5-of-20 shooting Thursday.

"We really tried to just deny him the ball," Butler said. "Make every shot hard for him. Stevens is a great player. It wasn't just me or Adam (Seiko), it was a great team effort."

Bradley had 13 points for the Aztecs. LaDee added 10 points and eight rebounds.

John Tonje led Colorado State with 17 points. Patrick Cartier added 12 and Jalen Lake had 10.

"We did a lot of things right today," Colorado State coach Niko Medved said. "I don't think we could have given a better effort. ... We guarded our tails off and just fought like crazy. We just needed one more play."

Colorado State jumped out to an 8-0 lead and maintained its advantage until Bradley tied it at 20-20 on a 3-pointer with 7:24 left in the first half. It was the first basket of the game for Bradley, a first-team all-conference selection.

San Diego State took its first lead on a three-point-play by Butler that made it 25-24 and the Aztecs edged ahead 27-25 by halftime.

Colorado :	State	FG	3FG	FT	R	F	TP	Α	TO	S	В	MP
Cartier	*	5-8	0-0	2-2	7	4	12	0	3	1	0	24
Tonje	*	6-10	1-3	4-4	1	1	17	0	1	1	0	35
Stevens	*	5-20	2-7	4-4	3	3	16	8	0	0	- 1	40
Lake	*	4-0	2-4	0-0	2	0	10	1	0	1	1	31
Rivera	*	0-3	0-1	1-2	8	4	1	1	0	1	3	28
Moors		2-2	0-0	0-0	5	2	4	0	0	2	1	15
Jackson		0-2	0-0	0-0	0	0	0	0	2	1	0	- 11
Palmer		0-2	0-2	1-2	2	1	1	1	0	0	0	8
Young		0-0	0-0	0-0	0	0	0	0	0	0	0	1
Hebb		0-1	0-0	0-0	0	3	0	0	2	1	0	7
TEAM					4				2			
Totals	2	2-57	5-17	12-14	32	18	61	11	10	8	6	200
San Diego			3FG	FT	R	F	TP	Α	TO	s	В	MP
Johnson	*	4-8	0-1	0-0	8	2	8	1	2	1	0	MP 23
Johnson Mensah	*	4-8 1-2			8	2	8 4	1	2	1	0	MP 23 15
Johnson Mensah Butler	*	4-8	0-1	0-0	8	2	8	1 0 1	2	1	0	MP 23
Johnson Mensah Butler Trammell	* * * *	4-8 1-2	0-1 0-0	0-0 2-4	8 4 5 5	2	8 4 16 0	1 0 1 2	2	1	0	MP 23 15 33 20
Johnson Mensah Butler	*	4-8 1-2 5-14	0-1 0-0 2-6	0-0 2-4 4-5	8 4 5	2 3 1	8 4 16	1 0 1	2 2 1	1	0 1 0	MP 23 15 33
Johnson Mensah Butler Trammell	* * * *	4-8 1-2 5-14 0-5	0-1 0-0 2-6 0-3	0-0 2-4 4-5 0-1	8 4 5 5	2 3 1 0	8 4 16 0	1 0 1 2	2 2 1	1 1 0	0 1 0	MP 23 15 33 20
Johnson Mensah Butler Trammell Bradley	* * * *	4-8 1-2 5-14 0-5 4-8	0-1 0-0 2-6 0-3 1-1	0-0 2-4 4-5 0-1 4-4	8 4 5 5	2 3 1 0	8 4 16 0 13	1 0 1 2 2	2 2 1 1 0	1 0 1 0	0 1 0 1	MP 23 15 33 20 22
Johnson Mensah Butler Trammell Bradley Seiko	* * * *	4-8 1-2 5-14 0-5 4-8 3-6	0-1 0-0 2-6 0-3 1-1 1-4	0-0 2-4 4-5 0-1 4-4 0-0	8 4 5 5 2	2 3 1 0	8 4 16 0 13 7	1 0 1 2 2	2 2 1 1 0	1 0 1 0 0	0 1 0 1 0	MP 23 15 33 20 22 26
Johnson Mensah Butler Trammell Bradley Seiko Parrish	* * * *	4-8 1-2 5-14 0-5 4-8 3-6 1-5	0-1 0-0 2-6 0-3 1-1 1-4 1-4	0-0 2-4 4-5 0-1 4-4 0-0 3-4	8 4 5 5 2 1 4	2 3 1 0 1	8 4 16 0 13 7 6	1 0 1 2 2 1	2 2 1 1 0 1 0	1 0 1 0 0	0 1 0 1 0	MP 23 15 33 20 22 26 24
Johnson Mensah Butler Trammell Bradley Seiko Parrish LeDee	* * * *	4-8 1-2 5-14 0-5 4-8 3-6 1-5 3-5	0-1 0-0 2-6 0-3 1-1 1-4 1-4 0-0	0-0 2-4 4-5 0-1 4-4 0-0 3-4 4-6	8 4 5 5 2 1 4 8	2 3 1 0 1 1 1 2	8 4 16 0 13 7 6	1 0 1 2 2 1 1 3	2 2 1 1 0 1 0 5	1 0 1 0 0 0	0 1 0 1 0 1 2 3	MP 23 15 33 20 22 26 24 19

Halftime: San Diego State 27, Colorado State 25. FG%: Colorado State 38.6, San Diego State 38.2. 3FG%: Colorado State 29.4, San Diego State 26.3. FT%: Colorado State 85.7, San Diego State 70.8. Officials: Tommy Nunez, Nate Harris, Deron White. Technicals: none.

RECO		

Mountain West Tournament												
2000   Seed: # Quarters	<b>8</b> M.9	Las Vegas, Nev. (TM)	(#1) UNLV	L	72-77							
2001   Seed: # Quarters	<b>7</b> M.8	Las Vegas, Nev. (TM)	(#3) Wyoming	L	58-73							
2002   Seed: #	<b>5   Moun</b> M.7	t <b>ain West Champion</b> Las Vegas, Nev. (TM)	(#4) BYU	W	62-51							
Semis	M.8	Las Vegas, Nev. (TM)	(#1) Wyoming	W	70-69							
Champ	M.9	Las Vegas, Nev. (TM)	(#3) UNLV	W	78-75							
2003   Seed: # Quarters	<b>5</b> M.13	Las Vegas, Nev. (TM)	(#4) UNLV	L	67-83							
2004   Seed: # Quarters	<b>6</b> M.11	Denver, Colo. (PC)	(#3) Utah	L	69-75							
2005   Seed: #	4											
Quarters	M.10	Denver, Colo. (PC)	(#3) Air Force	W	73-68							
Semis	M.11	Denver, Colo. (PC)	(#2) New Mexico	Ľ	67-77							
2006   Seed: #	1 I Moun	tain West Champion										
Quarters	M.9	Denver, Colo. (PC)	(#8) Colorado State	W	64-52							
Semis	M.10	Denver, Colo. (PC)	(#4) UNLV	W	63-60							
Champ	M.11	Denver, Colo. (PC)	(#7) Wyoming	ot-W	69-64							
2007   Seed: # Quarters	<b>3</b> M.8	Las Vegas, Nev. (TM)	(#6) Colorado State	L	64-69							
2008   Seed: #	4											
Quarters	M.13	Las Vegas, Nev. (TM)	(#5) Air Force	W	53-49							
Semis	M.14	Las Vegas, Nev. (TM)	(#1)(24/23) BYU	L	54-63							
2009   Seed: #		Las Vanna Nau (TM)	/#EV HMIN	W	71 [7							
Quarters Semis	M.12 M.13	Las Vegas, Nev. (TM) Las Vegas, Nev. (TM)	(#5) UNLV (#1)(25/-) BYU	W W	71-57 64-62							
Champ	M.13 M.14	Las Vegas, Nev. (TM)	(#2) Utah	Ľ	50-52							
•		tain West Champion	(,, _, , o.u.)	-								
Quarters	M.11	Las Vegas, Nev. (TM)	(#5) Colorado State	W	72-71							
Semis	M.12	Las Vegas, Nev. (TM)	(#1)(8/8) New Mexico	W	72-69							
Champ	M.13	Las Vegas, Nev. (TM)	(#3) UNLV	W	55-45							
		tain West Champion										
Quarters	M.10	Las Vegas, Nev. (TM)	(#7) Utah	W	64-50							
Semis	M.11	Las Vegas, Nev. (TM)	(#3) UNLV	W	74-72							
Champ	M.12	Las Vegas, Nev. (TM)	(#1)(8/8) BYU	W	72-54							
2012   Seed: #		Las Vanna Nau (TM)	/#0\ D-: C++-	W	/ [ / 0							
Quarters Semis	M.8 M.9	Las Vegas, Nev. (TM) Las Vegas, Nev. (TM)	(#8) Boise State (#4) Colorado State	W	65-62 79-69							
Champ	M.10	Las Vegas, Nev. (TM)	(#2) New Mexico	Ľ	59-68							
2013   Seed: #		Lus vogus, nov. (im,	(, Z) NOW MOXICO	-	37 00							
Quarters	M.13	Las Vegas, Nev. (TM)	(#5) Boise State	W	73-67							
Semis	M.14	Las Vegas, Nev. (TM)	(#1)(15/14) New Mexico	Ü	50-60							
2014   Seed: #	1											
Quarters	M.13	Las Vegas, Nev. (TM)	(#8) Utah State	W	73-39							
Semis	M.14	Las Vegas, Nev. (TM)	(#4) UNLV	W	59-51							
Champ	M.15	Las Vegas, Nev. (TM)	(#2) (20/20) New Mexico	L	58-64							
2015   Seed: #												
Quarters	M.12	Las Vegas, Nev. (TM)	(#7) UNLV	W	67-64							
Semis	M.13	Las Vegas, Nev. (TM)	(#3) Colorado State	W	56-43							
Champ	M.14	Las Vegas, Nev. (TM)	(#4) Wyoming	L	43-45							
2016   Seed: #			1//01 H- 1-0		<b>71</b> /-							
Quarters	M.10	Las Vegas, Nev. (TM)	(#9) Utah State	W	71-65							
Semis	M.11	Las Vegas, Nev. (TM)	(#5) Nevada	W	67-55							
Champ	M.12	Las Vegas, Nev. (TM)	(#2) Fresno State	L	63-68							
2017   Seed: #	6											
Opening	M.8	Las Vegas, Nev. (TM)	(#11) UNLV	ot-W	62-52							
Quarters	M.9	Las Vegas, Nev. (TM)	(#3) Boise State	W	87-68							
Semis	M.10	Las Vegas, Nev. (TM)	(#2) Colorado State	L	63-71							

2018   Seed:	#5   Mou	ıntain West Champion			
Quarters	M.8	Las Vegas, Nev. (TM)	(#4) Fresno State	W	64-52
Semis	M.9	Las Vegas, Nev. (TM)	(#1) (22/22) Nevada	W	90-73
Champ	M.10	Las Vegas, Nev. (TM)	(#3) New Mexico	W	82-75
2019   Seed:	#4				
Quarters	M.14	Las Vegas, Nev. (TM)	(#5) UNLV	W	63-55
Semis	M.15	Las Vegas, Nev. (TM)	(#1) (14/17) Nevada	W	65-56
Champ	M.16	Las Vegas, Nev. (TM)	(#2) (rv/rv) Utah State	L	57-64
2020   Seed:	#1				
Quarters	M.4	Las Vegas, Nev. (TM)	(#9) Air Force	W	73-60
Semis	M.5	Las Vegas, Nev. (TM)	(#5) Boise State	W	81-68
Champ	M.6	Las Vegas, Nev. (TM)	(#2) Utah State	L	56-59
2021   Seed:	#1   Mou	ıntain West Champion			
Quarters	M.11	Las Vegas, Nev. (TM)	(#8) Wyoming	W	69-66
Semis	M.12	Las Vegas, Nev. (TM)	(#5) Nevada	W	77-70
Champ	M.13	Las Vegas, Nev. (TM)	(#2) Utah State	W	68-57
2022   Seed:	#1				
Quarters	M.10	Las Vegas, Nev. (TM)	(#6) Fresno State	W	53-46
Semis	M.11	Las Vegas, Nev. (TM)	(#2) (23/24) Colorado State	· W	63-58
Champ	M.12	Las Vegas, Nev. (TM)	(#1) Boise State	L	52-53
2023   Seed:	#1				
Quarters	M.9	Las Vegas, Nev. (TM)	(#8) Colorado State	W	64-61

AA - Arena-Auditorium (Laramie, Wyo.); DC - Delta Center (Salt Lake City, Utah); HA - Don Haskins Center (El Paso, Texas); HC - Huntsman Center (Salt Lake City, Utah); MC - Marriott Center (Provo, Utah); PC - Pepsi Center (Denver, Colo.); PI - The Pit (Albuquerque, N.M.); TM - Thomas & Mack Center (Las Vegas, Nev.).

MW Tournament Co	mposit	<u>e</u>						
School	·W	L	Pct.	OR	QF	SF	CH	SD vs.
San Diego State	40	17	.702	1-0	19-5	14-4	6-8	-
Utah State	15	7	.682	5-0	5-5	3-1	2-1	3-2
UNLV	29	20	.592	5-1	13-9	8-5	3-5	6-5
New Mexico	21	20	.512	3-4	8-12	6-2	4-2	2-4
Boise State	9	9	.500	2-0	5-8	1-3	1-0	5-1
Fresno State	8	10	.444	3-2	3-6	1-2	1-0	2-1
Nevada	8	10	.444	1-3	5-3	1-4	1-0	4-0
Colorado State	17	23	.425	4-5	10-9	2-8	1-1	5-3
Wyoming	16	23	.410	5-7	9-8	2-7	1-1	4-1
Air Force	6	24	.200	6-6	0-17	0-0	0-0	2-0
San Jose State	1	8	.111	0-8	1-0	0-0	0-0	0-0

SDSU	Reco	rd By M	W See	ed										
SDSU		•			C	)ppone	nt See	d						
Seed	Yrs.	W-L	CH	1	2	3	4	5	6	7	8	9	10	11
No. 1	7	15-4	2	-	1-4		3-0	3-0		1-0	5-0	2-0		
No. 2	2	5-1	1	1-0	-	2-0	0-1			2-0				
No. 3	2	2-2		0-1	1-0	-			1-1					
No. 4	5	9-4	1	3-1	0-2	1-0	-	5-0						
No. 5	3	6-1	2	2-0		2-0	2-1	-						
No. 6	3	3-3			0-2	2-1			-					1-0
No. 7	1	0-1				0-1				-				
No. 8	1	0-1		0-1							-			
Totale	2/	40-17	6	6-1	2-8	7_9	5-2	Q_0	1.1	3-0	5-0	2-0	0-0	1_0

Points							A	verage	Minu	tes Pla	ıyed			
Totals	24	40-17	6	6-4	2-8	7-2	5-2	8-0	1-1	3-0	5-0	2-0	0-0	1-0
No. 8	1	0-1		0-1							-			
No. 7	1	0-1				0-1				-				
No. 6	3	3-3			0-2	2-1			-					1-0
No. 5	3	6-1	2	2-0		2-0	2-1	-						
No. 4	5	9-4	1	3-1	0-2	1-0	-	5-0						
110. 0				0 1										

152 by Malik Pope, 2015-18 (12 games)

Scoring Average 20.4 by Brandon Heath, 2004-07 (7 games)

Rebounds 73 by Marcus Slaughter, 2004-06 (6 games)

Rebound Average 12.2 by Marcus Slaughter, 2004-06 (6 games)

Assists 31 by Richie Williams, 2006-09 (9 games)

Assist Average 4.3 by Lorrenzo Wade, 2007-09 (6 games)

Minutes Played 350, Matt Mitchell, 2018-21 (12 gms.)

36.6 by Brandon Heath, 2004-07 (7 games)

Field Goals 57 by Malik Pope, 2015-18 (12 games)

Free Throws 42, Matt Mitchell, 2018-21 (12 gms.)

Three-Point Field Goals 22 by Chase Tapley, 2010-13 (11 games)

**Blocked Shots** 

22 by Skylar Spencer, 2013-16 (11 games)

Steals 19 by Chase Tapley, 2010-13 (11 games)

## Mountain West Tournament Game Records/Superlatives

### Individual

#### **Points Scored**

28, Trey Kell vs. New Mexico, 3-10-18 Billy White vs. New Mexico, 3-12-10 Brandon Heath vs. Air Force, 3-10-05

#### Field Goals

11, Billy White vs. New Mexico, 3-12-10

#### Field Goals Attempted

27, Brandon Heath vs. Wyoming, 3-11-06

## Highest Field Goal Percentage (min. 5 made)

.875 (7-8), Max Hoetzel vs. Boise State, 3-9-17 Jerome Habel vs. Colorado State. 3-8-07

#### **3-Point Field Goals**

5, Aqeel Quinn at UNLY, 3-12-15 Chase Tapley vs. New Mexico, 3-10-12 Brandon Heath vs. Colorado State, 3-8-07

#### **3-Point Field Goals Attempted**

10, Brandon Heath vs. Colorado State, 3-8-07

### 3-Point Field Goal Percentage (min. 3 made)

.833 (5-6), Max Hoetzel vs. Boise State, 3-9-17 Aqeel Quinn at UNLV, 3-12-15

#### Free Throws

11, Lorrenzo Wade vs. Brigham Young, 3-13-09

#### Free Throws Attempted

14, Matt Mitchell vs. Nevada, 3-12-21

### Free-Throw Percentage (min. 5 made)

1.000 (11-11), Lorrenzo Wade vs. BYU, 3-13-09 (10-10), Brandon Heath vs. Air Force, 3-10-05 (7-7), Billy White vs. BYU, 3-12-11

(6-6), Matt Mitchell vs. Utah State, 3-13-21, Matt Mitchell vs. Wyoming, 3-11-21, JJ O'Brien at UNLY, 3-12-15 Mike Mackell vs. UNLY, 3-7-02

(5-5), Devin Watson vs. Nevada, 3-9-18 Xavier Thames at UNLV, 3-14-14 Billy White vs. New Mexico, 3-12-10

### Offensive Rebounds

8, Marcus Slaughter vs. Colorado State, 3-9-06

#### **Defensive Rebounds**

14, Kawhi Leonard at UNLV, 3-13-10

#### **Total Rebounds**

21, Kawhi Leonard at UNLV, 3-13-10

#### Assists

9, Lorrenzo Wade vs. Colorado State, 3-8-07

#### **Blocked Shots**

5, Valentine Izundu at UNLV, 3-8-17

#### Steals

6, Josh Davis vs. Utah State, 3-13-14

### Minutes Played

41, Brandon Heath vs. Wyoming, 3-11-06

### Team

#### **Points Scored**

90, vs. Nevada, 3-9-18

#### **Fewest Points**

43, vs. Wyoming, 3-14-15

#### **Fewest Points in Win**

55, at UNLV, 3-13-10

#### Winning Margin

34, vs. Utah State, 3-13-14

#### **Losing Margin**

16, at UNLV, 3-13-03

#### **Field Goals**

33, at UNLV, 3-9-02

#### **Field Goals Attempted**

68, vs. Colorado State, 3-9-06

#### **Highest Field Goal Percentage**

.547 (29-53), vs. Boise State, 3-9-17

#### **Three-Point Field Goals**

10, vs. New Mexico, 3-12-10

## **Three-Point Field Goals Attempted**

24, vs. Colorado State, 3-8-07

### Three-Point Field Goal Percentage

.643 (9-14), vs. Boise State, 3-9-17

#### Free Throws

28, vs. Wyoming, 3-11-06

### Free Throws Attempted

37, vs. Wyoming, 3-11-06

### Free-Throw Percentage (min. 5 made)

.923 (12-13), vs. Wyoming, 3-11-21

#### Offensive Rebounds

24, vs. Colorado State, 3-9-06

### Defensive Rebounds

32, at UNLV, 3-8-17 vs. Boise State, 3-13-13

## Total Rebounds

51, vs. Wyoming, 3-11-06

#### Assists

20, vs. Colorado St., 3-8-07

### **Blocked Shots**

10, at UNLV, 3-8-17

### Steals

11, vs. Nevada, 3-11-16 vs. New Mexico, 3-15-14 Utah State, 3-13-14

#### Turnovers

19, vs. Boise State, 3-13-13, vs. UNLV, 3-9-02

#### **Fewest Turnovers**

4, vs. Wyoming, 3-14-15, vs. New Mexico, 3-15-15

### Opponent Individual

#### Points Scored

31, Marcus Bailey, Wyoming, 3-8-02

## Highest Field Goal Percentage (min. 5 made)

.778 (7-9), Stuart Creason, Colorado State, 3-8-07

#### Three-Point Field Goals

7, Nick Jacobson, Utah, 3-11-04

## Three-Point Field Goal Percentage (min. 4

1.000 (4-4), Marcus Bailey, Wyoming, 3-8-02

#### Dohound

17, Kaspars Kambala, UNLV, 3-9-00

#### A - - ! - 4 .

9, Mark Dickel, UNLV, 3-9-00

#### **Blocked Shots**

6, Justin Williams, Wyoming, 3-11-06 Michael Harrison, Colorado State, 3-9-06

#### Steals

7, Tim Anderson, Air Force, 3-13-08

#### **Opponent Team**

#### Points Scored

83. UNLV. 3-13-03

## Highest Field Goal Percentage

.558 (29-52), UNLV, 3-13-03

### **Three-Point Field Goals**

13, Air Force, 3-10-05

#### Three-Point Field Goal Percentage

.533 (8-15), Colorado State, 3-11-10

#### Rehounds

45, Brigham Young, 3-7-02

#### Assists

20, UNLV, 3-9-00

## Blocked Shots

10, Colorado State, 3-9-06, Wyoming, 3-8-01

#### C. . ..l.

11, Fresno State, 3-12-1

## **SDSU Composite Mountain West Tournament Statistics**

pl	•				TOT			B-PTS	FT FTA	D.	011		EBOUNDS		DF F0		70	DII.	C.I	р.	
Player Abramowitz, David	<u>GP</u> 2	GS 0		Avg 30.5	FG-FGA 10-22	.455	3FG-FGA 3-11	.273	<b>FT-FTA</b> 0-0	.000	<u>Off</u> 2	<b>Def</b> 5		Avg 3.5	<b>PF-FO</b> 5-0	A 8		Blk0	Stl1	Pts 23	Avg 11.5
Abukar, Mohamed	4	4	136	34.0	15-48	.313	0-12	.000	10-14	.714	6	12		4.5	12-0	4	7	4	3	40	10.
Allen, Dakarai	<u>9</u> 5	5		23.3 28.2	16-41 23-45	<u>.390</u> .511	2-12 1-4	.167 .250	13-27 16-22	.481 .727	<u>6</u> 7	22 21	28 28	3.1 5.6	18-1 14-0	9	13 5	<u>5</u>	11	47 63	5. 12.
Amoroso, Ryan Arop, Aquek	9	0		14.6	11-24	.458	0-3	.000	1-2	.500	9	8		1.9	16-0	6	6	8	6	24	2.7
Berokoff, Jeffrey	1	1	27	27.0	2-5	.400	1-3	.333	0-1	.000	1	3	4	4.0	3-0	4	1	0	2	5	5.0
Bland, Tony Bradley, Matt	4	4		33.3 27.5	14-38 14-39	.368	0-3 <b>5-11</b>	.000 .455	13-17 <b>9-11</b>	.765	5 4	20 17		6.3	8-0 11-0	12 9	12 12	10	3	41 42	10.3
Burns, Evan	1	4	28	28.0	3-11	.273	0-4	.000	1-3	<b>.818</b> .333	3	4	7	<b>5.3</b> 7.0		1	3	0	1	7	10.: 7.
Butler, Lamont	4	1	69	17.3	11-29	.379	5-11	.455	9-12	.750	3	6		2.3	6-0	5	3	0	2	20	6.7
Camara, Mohamed Carlwell, Brian	<u>5</u>	0		6.2 10.3	0-1 3-9	.333	0-0 0-0	.000	<u>0-0</u> 7-10	.000 .700	1 2	9	<u>5</u> 11	1.0 1.8		2	<u> </u>	0	2 0	0 13	0.0 2.1
Cheatham, Zylan	6		117	19.5	15-29	.517	0-0	.000	15-22	.682	10	12		3.7	12-0	3	13	5	2	45	7.
Cheriet, Mehdi	2	0	31	15.5	0-2	.000	0-1	.000	0-0	.000	3	4	7	3.5	6-0	1	0	0	0	0	0.
Chol, Angelo	<u>6</u>	0		12.0 28.5	6-16 7-16	.375 .438	0-0 0-0	.000	9-11 4-4	.818 1.000	<u>6</u>	6 11	12 17	2.0 8.5		2	<u>3</u>	0	2	21 18	3.
Correa, Marcelo Davis, Josh	3	3		31.3	7-10	.412	0-0	.000	0-0	.000	<u> </u>	20		8.3		1	<u> </u>	0	<u>1</u> 8	14	9. 4.
Davis, Kelvin	5	3	3 107	21.4	7-23	.304	4-15	.267	1-4	.250	1	4	5	1.0	11-0	4	5	Ö	7	19	3.
Davis, Trimaine	5	2		12.4	5-11	.455	0-0	.000	3-4	.750	<u>4</u> 5	9		2.6		0	2	<u>3</u>	<u>2</u> 0	13	2.
Epps, Myron Faux, Al	4	4	. ,,	19.0 35.3	7-17 24-61	.412	0-0 6-20	.000 .300	7-12 8-11	.583 .727	2	11 14	16 16	3.2 4.0		<u>1</u>	10 9	0	2	21 62	4. 15.
Feagin, KJ	3	3	105	35.0	13-31	.419	8-20	.400	3-3	1.000	3	12	15	5.0	3-0	6	i	0	1	37	12.
Flynn, Malachi	3	3		35.7	17-43	.395	8-21	.381	12-14	.857	2	13		5.0		15	8	0	5	54	18.
<u>Franklin, LaBradford</u> Franklin, Jamaal	<u>3</u>	0		10.7 24.4	2-5 29-67	.400 .433	1-3 14-28	.333	0-0 25-33	.000 .758	12	31	43	0.7 5.4	2-0 20-0	<u>4</u> 17	3 18	0 1	<u>0</u>	<u>5</u> 97	1. 12.
Gay, D.J.	11	8		31.5	18-72	.250	11-40	.275	10-14	.714	1	15		1.4	11-0	18	17	2	5	57	5.
Gill-Caesar, Montaque	1	0		7.0	0-2	.000	0-0	.000	0-0	.000	0	1	1	1.0		0	0	0	0	0	0.
Gomez, Terrell Green, Garrett	3	3		27.3 19.3	15-28 6-8	.536 .750	3-12 1-1	.250 1.000	5-5 5-7	1.000 .714	<u>0</u> 3	5 10	5 13	1.7 4.3	2-0 5-0	<u>5</u> 1	3 2	<u>0</u> 3	4_ 0	38 18	12. 6.
Habel, Jerome	1	1	36	36.0	7-8	.875	0-0	.000	0-2	.000	4	3	7	7.0	3-0	Ö	0	i	0	14	14.
Heath, Brandon	7	7	256	36.6	49-122	.402	18-50	.360	27-34	.794	9	23		4.6		20	17	0	11	143	20.
Hemsley, Jeremy Hoetzel (Montana). Max	12 6	6		24.8 14.3	30-85 11-26	.353 .423	8-29 8-20	.276 .400	10-20 7-10	.500 .700	<u>5</u>	<u>26</u> 7	31 12	2.6 2.0		<u>21</u>	24 4	<u>3</u> 1	<u>6</u> 0	78 37	6. 6.
Holcomb, Randy	4	4		35.3	27-53	.509	2-5	.400	17-26	.654	11	19		7.5	10-0	8	13	4	1	73	18.
Izundu, Valentine	3	3	8 61	20.3	5-8	.625	0-0	.000	2-3	.667	5	2		2.3	6-0	0	2	10	0	12	4.
Jackson, Bradley	1 2	1	33	33.0 4.0	2-6 1-1	.333 1.000	1-3 0-0	.333	1-2 0-0	.500 .000	1 0	2	3	3.0 0.5		2 0	<u>4</u> 0	0	2 0	<u>6</u>	6. 1.
Johnson, James Johnson, Jer'Vaughn	1	0		3.0	0-0	.000	0-0	.000	0-0	.000	0	0	0	0.0		0	0	0	0	0	0.
Johnson, Keshad	4	1	51	12.8	6-14	.429	0-3	.000	3-4	.750	2	12	14	3.5	6-0	1	2	2	0	7	2.:
Johnson, Tommy	3 12	<u>(</u>		11.3	5-9	.556	3-5	.600	0-1	.000	<u>0</u> 8	20		0.7	4-0	5	l	<u>0</u>	12	13	4.
Kell, Trey Kovacic, Karlo	1 <u>/</u>	- 9		28.1 2.0	43-120 0-0	.358	10-39 0-0	.256 .000	40-52 0-0	.769 .000	0	39 0		3.9 0.0	14-0 0-0	<u>29</u> 0	18 0	0	13 0	136 0	11. 0.
Lamb, Chris	2	0	) 6	3.0	1-1	1.000	0-0	.000	0-0	.000	1	0	1	0.5	3-0	0	1	0	0	2	1.0
LeDee, Jaedon		0		19.0	3-5	.600	0-0	.000	4-6	.667	5	3		8.0	2-0	3	5	3	0	10	10.0
<u>Leonard, Kawhi</u> Mackell, Mike	<u>6</u>	6		32.0 24.8	37-79 17-35	.468 .486	6-14 0-0	.429	14-15 9-11	<u>.933</u> .818	<u>23</u> 5	10		11.2 3.8	16-1 15-1	11 0	<u>16</u>	<u>3</u>	10 0	94 43	15.1 10.1
Manker, Chris	3	Ċ		10.3	4-7	.571	1-3	.333	3-5	.600	3	4		2.3	4-0	0	0	Ö	i	12	4.0
Mann, Joe		0		13.0	0-2	.000	0-0	.000	2-2	1.000	2	1	3	3.0		1	0	0	0	2	2.0
Marion, Michael McDaniels, Jalen	I6	0		1.0 27.3	0-0 29-60	.000 .483	0-0 3-8	.000 .375	0-0 16-21	.000 .762	0 12	0 41	<u>0</u> 53	0.0 8.8	0-0 23-2	0 10	9	<u>0</u>	<u>0</u>	<u>0</u> 77	0.0 12.
Mensah, Nathan	7	7		20.4	12-33	.364	0-0	.000	7-15	.467	15	21	36	5.1	21-1	6	6	5	2	27	4.5
Mitchell, Matt	12	12		29.2	36-89	.404	14-47	.299	42-53	.792	8	46		4.5		18	28	4	10	128	10.7
Moore, Deandre Narain, Nolan	<u>5</u>	5		26.8 8.3	11-28 3-5	.393 .600	4-15 0-0	.267 .000	6-8 0-1	.750 .000	2	<u>5</u>		1.4 1.3		13 0	4	1 0		<u>32</u> 6	6.4 1.5
O'Brien, JJ	8	8		29.0	21-53	.396	1-6	.167	15-20	.750	9	13		2.8	17-1	12	7	0	7	58	7.3
Okotie, Vincent	1	C	13	13.0	2-5	.400	1-2	.500	3-5	.600	0	0	0	0.0	4-0	0	1	0	0	8	8.0
Parrish, Micah Pastorek, Jon	<u>1</u>	0		24.0 1.5	1-5 0-0	.200 .000	1-4 0-0	.250 .000	3-4 0-0	. <b>750</b> .000	0 0	4 0	4 0	4.0		<u>1</u> 0	0 0		<u>1</u>	<u>6</u> 0	<b>6.0</b> 0.0
Polee II, Dwayne	7	1	126	18.0	18-40	.450	9-17	.529	13-15	.867	5	15		0.0 2.9	11-0	6	6	0	4	58	8.
Pope, Malik	12	9	288	24.0	57-110	.518	14-23	.609	24-32	.750	21	41	62	5.2	23-0	12	6	6	4	152	12.
Pulliam, Trey	6	3		21.7	22-41	.537	1-6	.137	1-4	.250	2	10	12	2.0		16	4	0	10	46	7.7
Quinn, Aqeel Rahon, James	8	3	3 121 3 182	20.2 22.8	16-34 15-50	.471 .300	9-18 5-25	.500 .200	4-6 0-0	.667 .000	2	9		1.5 1.4	12-0 14-0	<u> </u>	2	0	<u>3</u> 4	45 35	7 4.
Rooks, Kameron	3	C		15.0	3-5	.600	0-0	.000	7-10	.700	7	8	15	5.0		ì	3	2	0	13	4.
Roban, Jim	1	0		12.0	0-2	.000	0-1	.000	0-0	.000	0	11	1	1.0		11	0	0	1	0	0.0
Sanders, Aerick Schakel, Jordan	<u>5</u> 12			19.6 22.7	18-35 24-61	.514	0-0 15-44	.000 .341	1-3 13-16	<u>.333</u> .813	10 8	11 27		4.2 2.9		<u>4</u> 5	<u>3</u>	<u>8</u> 1	<u>4</u> 5	<u>37</u> 76	7.4 6.3
Seiko, Adam	10	0	129	12.9	7-15	.467	4-14	.286	4-4	1.000	1	4		0.5	13-0	7	4	i	4	22	2.:
Sharper, John	7	2	153	21.9	10-27	.370	7-23	.304	8-8	1.000	1	4	5	0.7	11-0	5	6	0	4	35	5.
Shelley, Tyrone Shelton, Tim	<u>3</u>	3		7.7 13.3	3-4 17-33	.750 .515	0-0 3-6	.000 .500	2-2 3-7	1.000 .429	<u>0</u> 10	1	19	0.3 2.1	5-0 19-1	<u>2</u> 5	2 3	0	l1	8 40	2. 4.
Shepard, Winston	11	9		28.0	38-105	.362	3-0 1-9	.111	38-61	.623	23	46		6.3		22	19	7	9	115	10.
Shrigley, Matt	11	2	2 177	16.1	9-34	.265	6-25	.240	3-4	.750	4	14	18	1.6	16-0	4	6	1	6	27	2.
Sir, Steve Slaughter, Marcus	<u>1</u>	<u>0</u>		10.0 33.8	2-4 32-64	.500 .500	1-2 0-1	.500 .000	0-0 40-53	.000 .755	0 28	<u>0</u> 45		0.0 12.2		<u>1</u> 7	1 16	<u>0</u> 3	<u>0</u> 12	5 104	5. 17.
Staugnter, Marcus Smith, Tyler	2	0		33.8 8.0	<u>32-64</u> 0-1	.000	0-1	.000	40-53 0-2	.000	<u>28</u> 0	45	13	0.5		1	10	0	0	104	0.
Sohikish, Michael	î	Č	) 1	1.0	0-0	.000	0-0	.000	0-0	.000	0	0		0.0	0-0	Ö	0	0	0	0	0.
Stokes, Wesley	1		35	35.0	3-13	.231	0-5	.000	0-0	.000	0	0		0.0		7	3	0	0	6	6.
Smith, Brandon Spain, Kyle	7	0 6		6.7 26.7	1-2 18-58	.500 .310	1-1 5-18	1.000 .278	0-0 15-24	.000 .625	<u>2</u> 17	21 21		1.3 5.4		<u>0</u> 9	10	<u>0</u> 4	<u>0</u> 9	<u>3</u> 56	1. 8.
Spencer, Skylar	11	9	253	23.0	12-25	.480	0-0	.000	1-4	.250	23	23	46	4.2		2	8	22	10	25	2.
Stephens, DeShawn	5	2		19.2	6-13	.462	0-0	.000	2-5	.400	7	20	27	5.4	14-0	1	3	4	2	14	2.
<u>Tapley, Chase</u> Thames, Xavier	11 8	8		27.5 32.5	55-110 33-80	.500 .413	22-45 10-29	.489 .345	8-11 28-33	.727 .848	<u>3</u> 5	31 25	34 30	3.1 3.8	15-0 19-1	26 30	13 17	<u>0</u> 1	19 12	140 104	12. 13.
Thomas, Malcolm	6	6		34.7	24-48	.500	0-0	.000	16-28	.571	15	29		7.3	13-0	25	10	10	5	64	10.
Thomas, Matt	10	4	186	18.6	7-35	.200	2-7	.286	2-6	.333	14	17	31	3.1	18-0	11	7	1	7	18	1.
Tomaic, Joshua Trammell, Darrion	3	0		13.0 19.0	3-8 0-5	.375	0-1 <b>0-3</b>	.000	0-2 0-1	.000	4_ 1	4		2.7 <b>5.0</b>		0 2	3			0	0.
Irammell, Darrion Wade, Lorrenzo	6			33.8	<del>0-5</del> 27-67	.403	<del>0-3</del> 5-16	.000	25-26	.962	<u>I</u> 6	26		5.0 5.3		26	15	2	12	84	0. 14.
Walton, Chris	7	3	133	19.0	12-37	.324	5-16	.313	3-5	.600	5	19	24	3.4	17-0	13	3	3	3	32	4
Wardrop, Ben	2	0		1.0	0-0	.000	0-0	.000	0-0	.000	0	0		0.0		0	0	0	0	0	0
Watson, Devin Wetzell, Yanni	3	6		33.7 28.0	25-64 14-26	.391 .538	16-40 0-1	.400 .000	29-35 6-8	.829 .750	<u>3</u> 8	19 14		3.7 7.3		20 3	<u>7</u> 5	2	<u>3</u> 4	95 34	15 11
White, Billy	11	9		28.9	47-84	.559	1-5	.200	27-35	./30 .771	24	30		4.9		14	18	7	13	122	11
Williams, D'Erryl	5	Ċ	) 47	9.4	4-9	.444	0-1	.000	4-5	.800	1	3	4	0.8	4-0	5	2	0	1	12	2.
Williams, Richie Wilson, Donte	9	9	268	29.8 20.0	23-54 5-7	<u>.426</u> .714	10-26 3-4	.385 .750	9-14 1-2	.643 500	12	19 1	31 2	3.4 2.0		31	<u>22</u>	1 0	15 0	65 14	7.
Wilson, Donte Team			ZU	ZU.U	<b>J-/</b>	./ 14	3-4	./ 30	1-2	.500	69	72		2.0			14	U	U	14	14.
SDSU Totals	54				1,263-3,011		305-902		750-1,048	.716	600	1,270	1,870	34.6	946-18	646	586	180	348	3,581	66.3
Opponents	54				1,160-2,857	406	304-080	.312	738-995	.742	520	1,262	1,782	33.0	927	588	682	200	295	3,364	62.3

## **Individual Season Records**

Poi	nts	
DI.	N	M.

Rk	DI	Name	Pts.	Yr.
_1.	1.	Michael Cage (Sr.)	686	84
2.	2.	Brandon Heath (Sr.)	637	07
3.	3.	Xavier Thames (Sr.)	633	14
4.	4.	Anthony Watson (Sr.)	630	86
5.	5.	Brandon Heath (Jr.)	607	06
6.	-	Bob Brady (Jr.)	585	53
7.	6.	Malachi Flynn (Jr.)	564	20
8.	7.	Jamaal Franklin (Jr.)	560	13
9.	8.	Randy Holcomb (Sr.)	558	02
10.	9.	Jamaal Franklin (So.)	557	12
		Kawhi Leonard (So.)	557	11
12.	11.	Michael Cage (Jr.)	547	83
13.	12.	Anthony Watson (Jr.)	544	85
14.	13.	Devin Watson (Sr.)	543	19
15.	14.	Matt Bradley (Sr.)	542	22
16.	15.	Jalen McDaniels (So.)	541	19
17.	16.	Chase Tapley (Jr.)	537	12
18.	17.	Brandon Heath (So.)	532	05
		Kim Goetz (Sr.)	532	79
20.	-	Tony Pinkins (Sr.)	529	57
21.	-	Bernie Finlay (Sr.)	522	60
	-	Tony Pinkins (Jr.)	522	56
23.	18.	Shawn Jamison (Jr.)	520	90
	-	Steve Copp (Sr.)	520	76
25.	19.	Tony Bland (Jr.)	519	02
26.	20.	Mohamed Abukar (Sr.)	505	07
27.	21.	Kyle Spain (Sr.)	504	09
28.	22.	Marcus Slaughter (Jr.)	494	06
		Al Faux (Sr.)	494	02
		Marty Dow (Sr.)	494	91

## **Scoring Average**

	J			
Rk	DI	Name (Class)	PPG	Yr.
1.	1.	Michael Cage (Sr.)	24.5	84
2.	2.	Anthony Watson (Sr.)	22.5	86
3.	-	Bob Brady (Jr.)	20.9	53
4.	3.	Kim Goetz (Sr.)	20.5	79
5.		Bernie Finlay (Sr.)	20.1	60
6.	-	Tony Pinkins (Sr.)	19.6	57
7.	4.	Michael Cage (Jr.)	19.5	83
8.	5.	Brandon Heath (Sr.)	19.3	07
9.	-	Bob Brady (Sr.)	18.7	54
10.	6.	Brandon Heath (Jr.)	18.4	06
	-	Von Jacobsen (So.)	18.4	69
12.	7.	Brandon Heath (So.)	18.34	05
13.	8.	Carlus Groves (Sr.)	18.27	94
14.	-	Tony Pinkins (Jr.)	18.0	56
15.	9.	Steve Copp (Sr.)	17.9	76
16.	10.	Marcus Slaughter (So.)	17.8	05
17.	11.	Will Connelly (So.)	17.7	75
18.	12.	Malachi Flynn (Jr.)	17.63	20
19.	13.	Jason Richey (Jr.)	17.6	97
20.	14.	Xavier Thames (Sr.)	17.58	14
21.	15.	Anthony Watson (Jr.)	17.5	85
22.	16.	Steve Malovic (Sr.)	17.44	79
23.	17.	Jamaal Franklin (So.)	17.41	12
24.	18.	Jason Richey (Sr.)	17.36	98
25.	19.	Zach Jones (Jr.)	17.1	81
26.	20.	Al Faux (Sr.)	17.0	02
27.		Marty Dow (Sr.)	17.0	91
28.	21.	Jamaal Franklin (Jr.)	16.97	13
29.	22.	Matt Bradley (Sr.)	19.94	22
30.	23.	Randy Holcomb (Sr.)	16.91	02
		•		

## Rebounds

Rk	DI	Name (Class)	Rebs.	Yr.
1.	-	Al Skalecky (Jr.)	394	67
2.	1.	Kawhi Leonard (So.)	380	11
3.	-	Al Skalecky (So.)	356	66
4.	2.	Michael Cage (Fr.)	355	81
5.	3.	Michael Cage (Jr.)	354	83
6.	4.	Michael Cage (Sr.)	352	84
7.	5.	Chris McMurray (Jr.)	350	72
8.	-	Tony Pinkins (Jr.)	346	56
9.	6.	Josh Davis (Sr.)	342	14
10.	-	Al Skalecky (Sr.)	340	68
11.	7.	Kawhi Leonard (Fr.)	336	10

_12.	8.	Marcus Slaughter (Jr.)	329	06
13.	9.	Jamaal Franklin (Jr.)	312	13
14.	10.	Malcolm Thomas (Sr.)	301	- 11
15.	11.	Randy Holcomb (Sr.)	296	02
16.	12.	Aerick Sanders (Sr.)	295	04
17.	13.	Jalen McDaniels (So.)	281	19
18.	-	Eric Martensen (Jr.)	278	69
19.	-	Larry Meek (So.)	277	63
20.	14.	Marty Dow (Sr.)	274	91
21.	15.	Steve Malovic (Sr.)	265	79
22.	16.	Malcolm Thomas (Jr.)	260	10
23.	17.	Will Connelly (Jr.)	258	76
24.	18.	Joel Kramer (Jr.)	257	77
25.	19.	Michael Cage (So.)	256	82
26.	20.	Joel Kramer (Sr.)	255	78
27.	21.	Jamaal Franklin (So.)	252	12
		Leonard Allen (Sr.)	252	85
29.	23.	Jalen McDaniels (Fr.)	248	18
		Steve Copp (Sr.)	248	76
		Will Connelly (So.)	248	75
		•		

## **Rebound Average**

Rk	DI	Name (Class)	RPG	Yr.
1.			13.7	
	-	Al Skalecky (So.)		66
2.		Al Skalecky (Jr.)	13.6	67
3.	1.	Michael Cage (Fr.)	13.1	81
4.	2.	Michael Cage (Jr.)	12.64	83
5.	-	Al Skalecky (Sr.)	12.59	68
6.	3.	Michael Cage (Sr.)	12.57	84
7.	4.	Chris McMurray (Jr.)	12.50	72
8.	-	Tony Pinkins (Jr.)	11.9	56
9.	5.	Marcus Slaughter (Jr.)	11.0	06
10.	-	Larry Meek (Sr.)	10.68	65
11.	-	Larry Meek (So.)	10.654	63
12.	6.	Kawhi Leonard (So.)	10.56	11
13.	7.	Chris McMurray (Sr.)	10.1	73
14.	8.	Josh Davis (Sr.)	10.06	14
15.	9.	Kawhi Leonard (Fr.)	9.9	10
16.	10.	Aerick Sanders (Sr.)	9.83	04
17.	11.	Steve Malovic (Sr.)	9.81	79
18.	12.	Jamaal Franklin (Jr.)	9.45	13
19.	13.	Marty Dow (Sr.)	9.4	91
20.	14.	Will Connelly (So.)	9.19	75
21.	15.	Joel Kramer (Jr.)	9.18	77
22.	16.	Steve Copp (Jr.)	9.15	75
23.	17.	Joel Kramer (Sr.)	9.11	78
24.	18.	Randy Holcomb (Sr.)	8.97	02
25.	19.	Marcus Slaughter (So.)	8.96	05
26.	20.	Will Connelly (Jr.)	8.90	76
27.	21.	Eddy Gordon (Fr.)	8.85	80
28.	22.	Michael Cage (So.)	8.83	82
29.	23.	Gary Schneider (Sr.)	8.80	71
30.	24.	Larry Jones (Jr.)	8.7	72
31.	25.	Steve Copp (Sr.)	8.6	76
		• • • • • • • • • • • • • • • • • • • •		

## **Assists**

		in existence since 1972-2	73 season
Rk Na	me (Class)	Assts.	Yr.
1. Ton	y Gwynn (Jr.)	221	80
2. Kei	th Smith (Jr.)	212	82
3. Dec	ın Decker (Sr.)	176	78
4. We:	sley Stokes (Jr.)	175	04
5. Cre	on Dorsey (Jr.)	171	85
6. Ton	y Gwynn (Sr.)	164	81
	lachi Flynn (Jr.)	163	20
Ray	Leary (Sr.)	163	76
9. Ton	y Gwynn (So)	153	79
_10. Rid	nie Williams (So.)	151	07
11. Ray	mond King (Fr.)	150	96
12. Bry	an Williams (Jr.)	148	88
_13. Dev	vin Watson (Sr.)	142	19
14. Art	hur Massey (Sr.)	139	91
_15. Kei	th Smith (Sr.)	137	83
16. Jef	f Konek (Jr.)	132	84
_17. Dec	ın Decker (Jr.)	131	77
18. Xav	vier Thames (So.)	128	12
19. Rid	nie Williams (Fr.)	127	06
20. Rid	nie Williams (Sr.)	126	09
21. Mic	hael Best (Sr.)	125	90
22. Dev	vin Watson (Jr.)	124	18

	Deandre Moore (So.)	124	03
24.	Deandre Moore (Sr.)	122	01
	Chad Nelson ( Ir )	122	96

## **Assist Average**

		in existence since 1972-73	season
Rk	Name (Class)	APG	Yr.
1.	Tony Gwynn (Jr.)	8.2	80
2.	Keith Smith (Jr.)	7.3	82
3.	Tony Gwynn (Sr.)	6.31	81
4.	Dean Decker (Sr.)	6.28	78
5.	Wesley Stokes (Jr.)	5.8	04
6.	Bryan Williams (Jr.)	5.8	88
7.	Keith Smith (Sr.)	5.71	83
8.	Tony Gwynn (So.)	5.67	79
9.	Ray Leary (Sr.)	5.6	76
10.	Creon Dorsey (Jr.)	5.5	85

## **Field Goals**

Rk	DI	Name (Class)	FG	Yr.
1.	1.	Michael Cage (Sr.)	250	84
2.	2.	Anthony Watson (Sr.)	246	86
3.	3.	Kim Goetz (Sr.)	229	79
4.	4.	Brandon Heath (Sr.)	225	07
5.	5.	Anthony Watson (Jr.)	222	85
6.	6.	Randy Holcomb (Sr.)	220	02
7.	7.	Jalen McDaniels (So.)	212	19
8.	8.	Kawhi Leonard (So.)	211	11
9.	9.	Marty Dow (Sr.)	207	91
		Steve Copp (Sr.)	207	76
_11.	11.	Kim Goetz (Jr.)	206	78
12.	12.	Brandon Heath (Jr.)	204	06
13.	13.	Shawn Jamison (Jr.)	203	90
14.	14.	Chase Tapley (Jr.)	200	12
		Aerick Sanders (Sr.)	200	04
16.	16.	Will Connelly (So.)	196	75
17.	17.	Steve Malovic (Sr.)	192	79
18.	18.	Michael Cage (Jr.)	191	83
19.	19.	Xavier Thames (Sr.)	188	14
20.	20.	Will Connelly (Jr.)	187	76
21.	21.	Matt Bradley (Sr.)	186	22
22.	22.	Mohamed Abukar (Sr.)	185	07
23.	23.	Tony Bland (Jr.)	185	02
24.	24.	Malachi Flynn (Jr.)	184	20
25.	25.	Zach Jones (Jr.)	183	81
		·		

**Field Goal Attempts** 

DI	Name (Class)	FGA	Yr.
1.	Brandon Heath (Sr.)	534	07
2.	Anthony Watson (Sr.)	520	86
3.	Brandon Heath (Jr.)	481	06
4.	Kawhi Leonard (So.)	475	11
	Anthony Watson (Jr.)	475	85
6.	Xavier Thames (Sr.)	457	14
7.	Jalen McDaniels (So.)	455	19
8.	Kim Goetz (Sr.)	451	79
9.	Michael Cage (Sr.)	445	84
10.	Chase Tapley (Jr.)	440	12
11.	Brandon Heath (So.)	432	05
12.	Chris McMurray (Jr.)	428	72
13.	Randy Holcomb (Sr.)	426	02
14.	Matt Bradley (Sr.)	425	22
15.	Devin Watson (Sr.)	421	19
16.	Malachi Flynn (Jr.)	417	20
	Steve Copp (Sr.)	417	76
18.	Tony Bland (Jr.)	416	02
19.	Jimmy Harris (Sr.)	413	72
20.	Will Connelly (So.)	410	75
21.	Jamaal Franklin (Jr.)	409	13
22.	Kim Goetz (Jr.)	401	78
23.	Jamaal Franklin (So.)	400	12
24.	Will Connelly (Jr.)	397	76
25.	Mohamed Abukar (Sr.)	392	07

## **Individual Season Records**

## Field Goal Percentage

		-	min. 5 FGA per	game
Rk	DI	Name (Class)	Pct.	Yr.
_1.	-	Danny Newport (Fr.)	79.9	54
2.	1.	Billy White (So.)	66.3	09
3.	2.	Billy White (Fr.)	61.5	08
4.	3.	Leon Carter (Sr.)	60.5	96
5	4.	Leonard Allen (Sr.)	60.1	85
6.	5.	Kevin Betts (Sr.)	59.8	98
7	6.	Jerome Habel (Jr.)	59.6	07
8.	7.	Yanni Wetzell (Sr.)	59.2	20
9.	8.	Jalen McDaniels (Fr.)	58.6	18
10.	9.	Billy White (Jr.)	58.3	10
11.	10.	Mitch McMullen (Sr.)	58.0	89
12.	11.	Joe McNaull (So.)	57.9	92
13.	12.	Nathan Mensah (Jr.)	57.8	21
14.	13.	Von Jacobsen (Sr.)	57.3	71
15.	14.	Marty Dow (Sr.)	57.2	91
16.	15.	Michael Cage (Jr.)	57.0	83
17.	16.	Kevin Betts (Jr.)	56.9	97
18.	17.	Shawn Jamison (Jr.)	56.23	90
19.	18.	Leonard Allen (So.)	56.20	83
20.	19.	Billy White (Sr.)	56.18	11
		Michael Cage (Sr.)	56.18	84
22.	21.	Steve Malovic (Jr.)	56.0	78
23.	22.	Michael Kennedy (Sr.)	55.93	85
24.	23.	Leonard Allen (Jr.)	55.88	84
25.	24.	Roy Kruiswyk (Sr.)	55.84	98
26.	25.	Michael Cage (Fr.)	55.83	81

## **Three-Point Field Goals**

		in existence since	1986-87	season
Rk	Name (Class)		3FGs	Yr.
1.	Tony Ross (Fr.)		104	87
2.	Tony Ross (So.)		100	88
3.	Brandon Heath (Jr.)		98	06
4.	Devin Watson (Sr.)		89	19
5.	Brandon Heath (Sr.)		87	07
6.	Jordan Schakel (Sr.)		83	21
7.	John Sharper (Sr.)		79	06
8.	Chase Tapley (Jr.)		77	12
9.	Malachi Flynn (Jr.)		76	20
10.	D.J. Gay (Sr.)		73	11
11.	Jason Richey (Sr.)		72	98
12.	Jordan Schakel (Jr.)		71	20
	Trey Kell (So.)		71	16
14.	Chase Tapley (Sr.)		70	13
15.	Kyle Spain (Sr.)		67	09
16.	Al Faux (Sr.)		66	02
	Tony Ross (Jr.)		66	89
18.	Jason Richey (Jr.)		64	97
19.	Xavier Thames (Sr.)		61	14
	D.J. Gay (Jr.)		61	10
21.	Matt Bradley (Sr.)		57	22
22.	Jeremy Hemsley (So.	.)	56	17
	Michael Best (Sr.)		56	90
24.	Josko Visnjic (Jr.)		55	98
25.	Aqeel Quinn (Sr.)		54	15

## Three-Point Field Goal Atts.

		in existence since 1986-82	7 season
Rk	Name (Class)	3FGA	Yr.
1.	Brandon Heath (Sr.)	247	07
2.	Brandon Heath (Jr.)	240	06
3.	Devin Watson (Sr.)	233	19
4.	Tony Ross (Fr.)	223	87
5.	Tony Ross (So.)	213	88
6.	Malachi Flynn (Jr.)	204	20
	D.J. Gay (Sr.)	204	11
8.	Jason Richey (Sr.)	202	98
9.	John Sharper (Sr.)	188	06
10.	Chase Tapley (Sr.)	186	13
11.	Trey Kell (So.)	185	16
12.	Jordan Schakel (Sr.)	180	21
13.	Josko Visnjic (Jr.)	179	98
	Jason Richey (Jr.)	179	97
15.	Chase Tapley (Jr.)	178	12
16.	Michael Best (Sr.)	173	90
17.	Kyle Spain (Sr.)	171	09

18.	Xavier Thames (Sr.)	164	14
19.	Jordan Schakel (Jr.)	163	20
20.	Al Faux (Sr.)	161	02
21.	D.J. Gay (Jr.)	160	10
	Brandon Heath (Fr.)	160	04
23.	Jamaal Franklin (So.)	157	12
24.	Tony Ross (Jr.)	153	89
25.	Derric Croft (Jr.)	152	94

## Three-Point FG Percentage

	min. 20 3FGs; in existe	nce since 1986-87 s	eason
Rk	Name (Class)	Pct.	Yr.
_1	Jason Hamilton (Fr.)	50.0	93
2.	Adam Seiko (^Sr.)	49.0	23
3.	Tony Ross (So.)	46.9	88
4.	Chad Nelson (Fr.)	46.7	94
5.	Tony Ross (Fr.)	46.6	87
6.	Jordan Schakel (Sr.)	46.1	21
_ 7.	Richie Williams (So.)	45.8	07
8.	Jordan Schakel (Jr.)	43.6	20
9.	James Rahon (So.)	43.4	11
10.	Chase Tapley (Jr.)	43.3	12
11.	Tony Ross (Jr.)	43.1	89
12.	Michael Best (Jr.)	42.9	89
13.	Al Faux (Jr.)	42.1	01
14.	John Sharper (Sr.)	42.0	06
15.	Jordan Schakel (So.)	41.5	19
16.	Al Faux (Sr.)	41.0	02
17.	Brady Trenkle (So.)	40.84	97
18.	Brandon Heath (Jr.)	40.83	06
19.	Adam Seiko (Sr.)	40.43	22
20.	Steve Sir (Fr.)	40.4	03
21.	Micah Parrish (Jr.)	40.20	23
22.	Terrell Gomez (Sr.)	40.16	21
23.	Matt Bradley (Sr.)	40.1	22
24.	John Sharper (So.)	40.0	04
25.	Matt Mitchell (Jr.)	39.3	20

## Free Throws

	<b>U</b> II	11 0 11 3		
Rk	DI	Name (Class)	FT	Yr.
_1.	-	Bob Brady (Jr.)	213	53
2.	1.	Xavier Thames (Sr.)	196	14
3.	2.	Marcus Slaughter (Jr.)	192	06
4.	3.	Michael Cage (Sr.)	186	84
	-	Bernie Finlay (Sr.)	186	60
6.	4.	Jamaal Franklin (Jr.)	180	13
7.	-	Tony Pinkins (So.)	170	55
8.	5.	Michael Cage (Jr.)	165	83
	-	Tony Pinkins (Sr.)	165	57
10.	6.	Jamaal Franklin (So.)	160	12
	-	Tony Pinkins (Jr.)	150	56
12.	-	Bob Brady (Sr.)	145	54
13.	7.	Chad Nelson (Sr.)	142	97
14.	8.	Marcus Slaughter (So.)	141	05
15.	9.	Anthony Watson (Sr.)	138	86
16.	10.	Winston Shepard (Sr.)	137	16
		Kyle Spain (Sr.)	137	09
		Leonard Allen (Sr.)	137	85
19.	13.	Brandon Heath (So.)	132	05
20.	14.	John Martens (Sr.)	130	86
21.	15.	Matt Mitchell (Sr.)	123	21
22.	16.	Jason Richey (Jr.)	122	97
		Chad Nelson (So.)	122	95
24.	18.	Malachi Flynn (Jr.)	120	20
		Tony Bland (Jr.)	120	02
		Devin Watson (Sr.)	118	19

## **Free Throw Attempts**

DI	Name (Class)	FTA	Yr.
1.	Marcus Slaughter (Jr.)	252	06
2.	Michael Cage (Sr.)	251	84
3.	Xavier Thames (Sr.)	235	14
4.	Shawn Jamison (Jr.)	232	90
5.	Jamaal Franklin (Jr.)	229	13
6.	Michael Cage (Jr.)	221	83
7.	Leonard Allen (Sr.)	204	85
8.	Winston Shepard (So.)	202	14
	Marcus Slaughter (So.)	202	05
10.	Jamaal Franklin (So.)	200	12

11	Winston Shepard (Sr.)	194	16
12.	John Martens (Sr.)	183	86
13.	Anthony Watson (Sr.)	182	86
14.	Mitch McMullen (Jr.)	181	88
15.	Mitch McMullen (Sr.)	175	89
16.	Lorrenzo Wade (Jr.)	173	08
17.	Myron Epps (So.)	172	00
18.	Tony Bland (Sr.)	171	03
19.	Tony Bland (Jr.)	169	04
20.	Malcolm Thomas (Jr.)	167	10
	Randy Holcomb (Sr.)	167	02
22.	Chad Nelson (Sr.)	166	97
23.	Kyle Spain (Sr.)	164	09
24.	Mike Mackell (Sr.)	164	03
25.	Malcolm Thomas (Sr.)	162	11

## Free Throw Percentage

			min. 3 FTA per	gam
Rk	DI	Name (Class)	Pct.	Yr
_1.	1.	Kim Goetz (Sr.)	90.2	79
2.	2.	Matt Mitchell (Jr.)	87.3	20
3.	3.	Jason Richey (Sr.)	85.7	98
4.	4.	Malachi Flynn (Jr.)	85.7	20
5.	5.	Chad Nelson (Sr.)	85.5	97
6.	6.	Gary Schneider (Sr.)	85.2	7
_ 7.	7.	Brandon Heath (Jr.)	84.9	0
8.	8.	Steve Malovic (Sr.)	83.7	79
9.	9.	Kyle Spain (Sr.)	83.5	0
10.	10.	Xavier Thames (Sr.)	83.4	14
11.	-	Mike Spilger (Sr.)	83.3	70
	-	Bob Brady (Sr.)	83.3	54
13.	11.	Mohamed Abukar (Sr.)	82.9	07
14.	12.	Xavier Thames (So.)	82.8	12
15.	-	Bernie Finlay (So.)	82.6	59
16.	13.	Brandon Heath (So.)	82.0	0.
17.	14.	Courtie Miller (Jr.)	81.7	9:
18.	15.	Mark Delsman (Sr.)	81.3	77
19.	16.	Courtie Miller (Sr.)	81.1	94
		Steve Malovic (Jr.)	81.1	78
21.	18.	Matt Mitchell (Sr.)	80.9	2
22.	19.	Jamaal Franklin (So.)	80.0	12
		Kyle Spain (Jr.)	80.0	08
24.	21.	Chad Nelson (Jr.)	79.8	9(
25.	22.	Tony Gwynn (Jr.)	79.0	8(
		•		

## **Blocks**

		in existence since	1978-79	season
Rk	Name (Class)		Blks.	Yr.
_1.	Skylar Spencer (Jr.)		91	15
2.	Skylar Spencer (So.)		89	14
3.	Leonard Allen (Sr.)		82	85
4.	Malcolm Thomas (Sr.)		75	11
5.	Skylar Spencer (Sr.)		72	16
6.	Nathan Mensah (Sr.)		71	22
7.	Valentine Izundu (Sr.	)	53	17
8.	Malcolm Thomas (Jr.)		52	10
9.	Skylar Spencer (Fr.)		51	13
10.	Nathan Mensah (^Sr.	)	49	23
	Michael Cage (Sr.)		47	84

## Steals

		in existence since 1978-7	'9 season
Rk	Name (Class)	Stls.	Yr.
1.	Richie Williams (Sr.)	77	09
2.	Anthony Watson (Jr.)	74	85
3.	Richie Williams (So.)	69	07
4.	Matt Watts (Sr.)	65	99
	Michael Best (Sr.)	65	90
6.	Brandon Heath (Sr.)	64	07
7.	Brandon Heath (So.)	63	05
	Raymond King (Fr.)	63	96
	Creon Dorsey (Jr.)	63	85
10.	Lorrenzo Wade (So.)	62	07

## **Minutes Played**

	since 1		season
Rk	Name (Class)	Min.	Yr.
1	D.I. Gay (Sr.)	1 302	11

## **Individual Season Records**

3.         JJ O'Brien (Sr.)         1,183           4.         D.J. Gay (Jr.)         1,175           5.         Kowhi Leonard (So.)         1,172           6.         Brandon Heath (Jr.)         1,164           7.         Chase Tapley (Jr.)         1,157           8.         Devin Watson (Sr.)         1,155           9.         Tony Bland (Jr.)         1,140           10.         Malcolm Thomas (Sr.)         1,126           11.         Xavier Thames (Sr.)         1,126           12.         Richie Williams (So.)         1,123           13.         Jamaal Franklin (Jr.)         1,091           14.         Richie Williams (Sr.)         1,090           15.         Michael Cage (Sr.)         1,085           16.         Trey Kell (So.)         1,084           17.         Shawn Jamison (Jr.)         1,082           18.         Michael Cage (So.)         1,076           19.         Malachi Flynn (Jr.)         1,072           20.         Michael Cage (Jr.)         1,070           21.         Winston Shepard (Sr.)         1,067           Randy Holcomb (Sr.)         1,067           23.         Kowhi Leonard (Fr.)         1,06				
4.         D.J. Gay (Jr.)         1,175           5.         Kawhi Leonard (So.)         1,172           6.         Brandon Heath (Jr.)         1,164           7.         Chase Tapley (Jr.)         1,157           8.         Devin Wiston (Sr.)         1,155           9.         Tony Bland (Jr.)         1,140           10.         Malcolm Thomas (Sr.)         1,126           11.         Xavier Thomes (Sr.)         1,126           12.         Richie Williams (So.)         1,123           13.         Jamaal Franklin (Jr.)         1,091           14.         Richie Williams (Sr.)         1,090           15.         Michael Cage (Sr.)         1,085           16.         Trey Kell (So.)         1,084           17.         Shawn Jamison (Jr.)         1,082           18.         Michael Cage (So.)         1,076           19.         Malachi Flynn (Jr.)         1,072           20.         Michael Cage (Jr.)         1,070           21.         Winston Shepard (Sr.)         1,067           Randy Holcomb (Sr.)         1,067           23.         Kowhi Leonard (Fr.)         1,063	2.	Brandon Heath (Sr.)	1,217	07
5.         Kawhi Leonard (So.)         1,172           6.         Brandon Heath (Jr.)         1,164           7.         Chase Tapley (Jr.)         1,157           8.         Devin Watson (Sr.)         1,155           9.         Tony Bland (Jr.)         1,140           10.         Malcolm Thomas (Sr.)         1,126           11.         Xavier Thames (Sr.)         1,126           12.         Richie Williams (So.)         1,123           13.         Jamaal Franklin (Jr.)         1,091           14.         Richie Williams (Sr.)         1,091           15.         Michael Cage (Sr.)         1,085           16.         Trey Kell (So.)         1,085           17.         Shawn Jamison (Jr.)         1,082           18.         Michael Cage (So.)         1,076           19.         Malachi Flynn (Jr.)         1,072           20.         Michael Cage (Jr.)         1,070           21.         Winston Shepard (Sr.)         1,067           Randy Holcomb (Sr.)         1,067           23.         Kowhi Leonard (Fr.)         1,063	3.	JJ O'Brien (Sr.)	1,183	15
6. Brandon Heath (Jr.) 1,164 7. Chase Tapley (Jr.) 1,157 8. Devin Watson (Sr.) 1,155 9. Tony Bland (Jr.) 1,140 10. Malcolm Thomas (Sr.) 1,126 11. Xavier Thomes (Sr.) 1,126 12. Richie Williams (So.) 1,123 13. Jamaal Franklin (Jr.) 1,091 14. Richie Williams (Sr.) 1,090 15. Michael Cage (Sr.) 1,085 16. Trey Kell (So.) 1,084 17. Shavn Jamison (Jr.) 1,082 18. Michael Cage (So.) 1,076 19. Malachi Flynn (Jr.) 1,072 20. Michael Cage (Jr.) 1,070 21. Winston Shepard (Sr.) 1,067 Randy Holcomb (Sr.) 1,067 23. Kawhi Leonard (Fr.) 1,064 24. Malcolm Thomas (Jr.) 1,063	4.	D.J. Gay (Jr.)	1,175	10
7.         Chase Tapley (Jr.)         1,157           8.         Devin Watson (Sr.)         1,155           9.         Tony Bland (Jr.)         1,140           10.         Malcolm Thomas (Sr.)         1,126           11.         Xavier Thomes (Sr.)         1,126           12.         Richie Williams (So.)         1,123           13.         Jamaal Franklin (Jr.)         1,091           14.         Richie Williams (Sr.)         1,090           15.         Michael Cage (Sr.)         1,085           16.         Trey Kell (So.)         1,084           17.         Shawn Jamison (Jr.)         1,082           18.         Michael Cage (So.)         1,076           19.         Malachi Flynn (Jr.)         1,072           20.         Michael Cage (Jr.)         1,070           21.         Winston Shepard (Sr.)         1,067           Randy Holcomb (Sr.)         1,067           23.         Kawhi Leonard (Fr.)         1,063			1,172	11
8.         Devin Watson (Sr.)         1,155           9.         Tony Bland (Jr.)         1,140           10.         Malcolm Thomas (Sr.)         1,126           11.         Xavier Thames (Sr.)         1,126           12.         Richie Williams (So.)         1,123           13.         Jamaal Franklin (Jr.)         1,091           14.         Richie Williams (Sr.)         1,090           15.         Michael Cage (Sr.)         1,085           16.         Trey Kell (So.)         1,084           17.         Shawn Jamison (Jr.)         1,082           18.         Michael Cage (So.)         1,076           19.         Malachi Flynn (Jr.)         1,072           20.         Michael Cage (Jr.)         1,070           21.         Winston Shepard (Sr.)         1,067           Randy Holcomb (Sr.)         1,067           23.         Kowhi Leonard (Fr.)         1,063	6.	Brandon Heath (Jr.)	1,164	06
8. Devin Watson (Sr.) 1,155 9. Tony Bland (Jr.) 1,140 10. Malcolm Thomas (Sr.) 1,126 11. Xavier Thames (Sr.) 1,126 12. Richie Williams (So.) 1,123 13. Jamaal Franklin (Jr.) 1,091 14. Richie Williams (Sr.) 1,090 15. Michael Cage (Sr.) 1,085 16. Trey Kell (So.) 1,085 17. Shawn Jamison (Jr.) 1,082 18. Michael Cage (So.) 1,076 19. Malachi Flynn (Jr.) 1,072 20. Michael Cage (Jr.) 1,070 21. Winston Shepard (Sr.) 1,067 23. Kawhi Leonard (Fr.) 1,064 24. Malcolm Thomas (Jr.) 1,063	7.	Chase Tapley (Jr.)	1,157	12
10.         Malcolm Thomas (Sr.)         1,126           11.         Xavier Thames (Sr.)         1,126           12.         Richie Williams (So.)         1,123           13.         Jamaal Franklin (Jr.)         1,091           14.         Richie Williams (Sr.)         1,090           15.         Michael Cage (Sr.)         1,085           16.         Trey Kell (So.)         1,084           17.         Shawn Jamison (Jr.)         1,082           18.         Michael Cage (So.)         1,076           19.         Malachi Flynn (Jr.)         1,072           20.         Michael Cage (Jr.)         1,070           21.         Winston Shepard (Sr.)         1,067           Randy Holcomb (Sr.)         1,067           23.         Kawhi Leonard (Fr.)         1,063           24.         Malcolm Thomas (Jr.)         1,063	8.	Devin Watson (Sr.)		19
11.         Xavier Thames (Sr.)         1,126           12.         Richie Williams (So.)         1,123           13.         Jamaal Franklin (Jr.)         1,091           14.         Richie Williams (Sr.)         1,090           15.         Michael Cage (Sr.)         1,085           16.         Trey Kell (So.)         1,084           17.         Shawn Jamison (Jr.)         1,082           18.         Michael Cage (So.)         1,076           19.         Malachi Flynn (Jr.)         1,072           20.         Michael Cage (Jr.)         1,070           21.         Winston Shepard (Sr.)         1,067           Randy Holcomb (Sr.)         1,067           23.         Kowhi Leonard (Fr.)         1,064           24.         Malcolm Thomas (Jr.)         1,063	9.	Tony Bland (Jr.)	1,140	02
11.     Xavier Thames (Sr.)     1,126       12.     Richie Williams (So.)     1,123       13.     Jamaal Franklin (Jr.)     1,091       14.     Richie Williams (Sr.)     1,090       15.     Michael Cage (Sr.)     1,085       16.     Trey Kell (So.)     1,084       17.     Shawn Jamison (Jr.)     1,082       18.     Michael Cage (So.)     1,076       19.     Malachi Flynn (Jr.)     1,072       20.     Michael Cage (Jr.)     1,070       21.     Winston Shepard (Sr.)     1,067       Randy Holcomb (Sr.)     1,067       23.     Kowhi Leonard (Fr.)     1,064       24.     Malcolm Thomas (Jr.)     1,063	10.	Malcolm Thomas (Sr.)	1,126	11
12.         Richie Williams (So.)         1,123           13.         Jamaal Franklin (Jr.)         1,091           14.         Richie Williams (Sr.)         1,090           15.         Michael Cage (Sr.)         1,085           16.         Trey Kell (So.)         1,084           17.         Shawn Jamison (Jr.)         1,082           18.         Michael Cage (So.)         1,076           19.         Malachi Flynn (Jr.)         1,072           20.         Michael Cage (Jr.)         1,070           21.         Winston Shepard (Sr.)         1,067           Randy Holcomb (Sr.)         1,067           23.         Kowhi Leonard (Fr.)         1,064           24.         Malcolm Thomas (Jr.)         1,063		Xavier Thames (Sr.)	1,126	14
13.         Jamaal Franklin (Jr.)         1,091           14.         Richie Williams (Sr.)         1,090           15.         Michael Cage (Sr.)         1,085           16.         Trey Kell (So.)         1,084           17.         Shawn Jamison (Jr.)         1,082           18.         Michael Cage (So.)         1,076           19.         Malachi Flynn (Jr.)         1,072           20.         Michael Cage (Jr.)         1,070           21.         Winston Shepard (Sr.)         1,067           Randy Holcomb (Sr.)         1,067           23.         Kawhi Leonard (Fr.)         1,064           24.         Malcolm Thomas (Jr.)         1,063		Richie Williams (So.)	1,123	07
15.     Michael Cage (Sr.)     1,085       16.     Trey Kell (So.)     1,084       17.     Shawn Jamison (Jr.)     1,082       18.     Michael Cage (So.)     1,076       19.     Malachi Flynn (Jr.)     1,072       20.     Michael Cage (Jr.)     1,070       21.     Winston Shepard (Sr.)     1,067       Randy Holcomb (Sr.)     1,067       23.     Kawhi Leonard (Fr.)     1,064       24.     Malcolm Thomas (Jr.)     1,063		Jamaal Franklin (Jr.)	1,091	13
15.     Michael Cage (Sr.)     1,085       16.     Trey Kell (So.)     1,084       17.     Shawn Jamison (Jr.)     1,082       18.     Michael Cage (So.)     1,076       19.     Malachi Flynn (Jr.)     1,072       20.     Michael Cage (Jr.)     1,070       21.     Winston Shepard (Sr.)     1,067       Randy Holcomb (Sr.)     1,067       23.     Kawhi Leonard (Fr.)     1,064       24.     Malcolm Thomas (Jr.)     1,063	14.	Richie Williams (Sr.)	1,090	09
16.         Trey Kell (So.)         1,084           17.         Shawn Jamison (Jr.)         1,082           18.         Michael Cage (So.)         1,076           19.         Malachi Flynn (Jr.)         1,072           20.         Michael Cage (Jr.)         1,070           21.         Winston Shepard (Sr.)         1,067           Randy Holcomb (Sr.)         1,067           23.         Kawhi Leonard (Fr.)         1,064           24.         Malcolm Thomas (Jr.)         1,063		Michael Cage (Sr.)	1,085	84
17.         Shawn Jamison (Jr.)         1,082           18.         Michael Cage (So.)         1,076           19.         Malachi Flynn (Jr.)         1,072           20.         Michael Cage (Jr.)         1,070           21.         Winston Shepard (Sr.)         1,067           Randy Holcomb (Sr.)         1,067           23.         Kowhi Leonard (Fr.)         1,064           24.         Malcolm Thomas (Jr.)         1,063	16.		1,084	16
18.         Michael Cage (So.)         1,076           19.         Malachi Flynn (Jr.)         1,072           20.         Michael Cage (Jr.)         1,070           21.         Winston Shepard (Sr.)         1,067           Randy Holcomb (Sr.)         1,067           23.         Kowhi Leonard (Fr.)         1,064           24.         Malcolm Thomas (Jr.)         1,063		Shawn Jamison (Jr.)	1,082	90
20.         Michael Cage (Jr.)         1,070           21.         Winston Shepard (Sr.)         1,067           Randy Holcomb (Sr.)         1,067           23.         Kawhi Leonard (Fr.)         1,064           24.         Malcolm Thomas (Jr.)         1,063	18.	Michael Cage (So.)	1,076	82
21.     Winston Shepard (Sr.)     1,067       Randy Holcomb (Sr.)     1,067       23.     Kawhi Leonard (Fr.)     1,064       24.     Malcolm Thomas (Jr.)     1,063	19.	Malachi Flynn (Jr.)	1,072	20
21.     Winston Shepard (Sr.)     1,067       Randy Holcomb (Sr.)     1,067       23.     Kawhi Leonard (Fr.)     1,064       24.     Malcolm Thomas (Jr.)     1,063	20.	Michael Cage (Jr.)	1,070	83
23.         Kawhi Leonard (Fr.)         1,064           24.         Malcolm Thomas (Jr.)         1,063	21.		1,067	16
24. Malcolm Thomas (Jr.) 1,063		Randy Holcomb (Sr.)	1,067	02
24. Malcolm Thomas (Jr.) 1,063	23.		1,064	10
25. Mohamed Abukar (Sr.) 1,061	24.	Malcolm Thomas (Jr.)	1,063	10
	25.	Mohamed Abukar (Sr.)	1,061	07

## **Efficiency Points**

•		since 1978-79 s	eason
Rk	Name (Class)	Pts.	Yr.
1.	Michael Cage (Sr.)	820	84
2.	Kawhi Leonard (So.)	725	11
3.	Michael Cage (Jr.)	717	83
4.	Jamaal Franklin (Jr.)	659	13
5.	Marcus Slaughter (Jr.)	643	06
6.	Aerick Sanders (Sr.)	634	04
7.	Malcolm Thomas (Sr.)	628	11
8.	Steve Malovic (Sr.)	620	79
9.	Malachi Flynn (Sr.)	619	20
10.	Kawhi Leonard (Fr.)	597	10
11.	Jalen McDaniels (So.)	589	19
	Marty Dow (Sr.)	589	91
13.	Randy Holcomb (Sr.)	584	02
14.	Leonard Allen (Sr.)	584	85
15.	Xavier Thames (Sr.)	558	14
16.	Jamaal Franklin (So.)	545	12
17.	Michael Cage (Fr.)	537	81
18.	Anthony Watson (Sr.)	527	86
19.	Malcolm Thomas (Jr.)	525	10
20.	Jalen McDaniels (Fr.)	519	18
21.	Chase Tapley (Jr.)	517	12
22.	Leon Carter (Sr.)	504	96
23.	Brandon Heath (Sr.)	503	07
24.	Rodney Hawkins (Sr.)	503	98
25.	Marcus Slaughter (So.)	492	05

## **Efficiency Average**

		since 1978-79 season	
Rk	Name (Class)	EPG	Yr.
_1.	Michael Cage (Sr.)	29.29	84
2.	Michael Cage (Jr.)	25.61	83
3.	Steve Malovic (Sr.)	22.96	79
4.	Marcus Slaughter (Jr.)	21.43	06
5.	Aerick Sanders (Sr.)	21.13	04
6.	Marty Dow (Sr.)	20.31	91
7.	Kawhi Leonard (So.)	20.14	11
8.	Jamaal Franklin (Jr.)	19.97	13
9.	Michael Cage (Fr.)	19.89	81
10.	Malachi Flynn (Jr.)	19.34	20
11.	Leonard Allen (Sr.)	18.84	85
12.	Anthony Watson (Sr.)	18.82	86
13.	Kim Goetz (Sr.)	18.23	79
14.	Marcus Slaughter (So.)	18.22	05
15.	Randy Holcomb (Sr.)	17.70	02
16.	Kawhi Leonard (Fr.)	17.55	10
17.	Leon Carter (Sr.)	17.38	96
18.	Rodney Hawkins (Sr.)	17.34	88
19.	Jalen McDaniels (So.)	17.32	19
20.	Jamaal Franklin (So.)	17.03	12
21.	Malcolm Thomas (Sr.)	16.97	11
22.	Eddy Gordon (Fr.)	16.78	80
23.	Joe McNaull (So.)	15.93	92

24.	Michael Cage (So.)	15.86	82
25.	Jalen McDaniels (Fr.)	15.73	18

## Pts.-Rebs.-Assists (PRA)

		Silice 17/2-/3 S	euson
Rk	Name (Class)	PRA	Yr.
_1	Michael Cage (Sr.)	1,050	84
2.	Kawhi Leonard (So.)	1,028	11
3.	Jamaal Franklin (Jr.)	981	13
4.	Michael Cage (Jr.)	932	83
5.	Randy Holcomb (Sr.)	911	02
6.	Jalen McDaniels (So.)	894	19
7.	Brandon Heath (Sr.)	884	07
8.	Marcus Slaughter (Jr.)	879	06
9.	Malachi Flynn (Jr.)	870	20
10.	Anthony Watson (Sr.)	868	86
11.	Jamaal Franklin (So.)	856	12
12.	Xavier Thames (Sr.)	853	14
13.	Kawhi Leonard (Fr.)	834	10
14.	Brandon Heath (Jr.)	832	06
	Steve Copp (Sr.)	832	76
16.	Aerick Sanders (Sr.)	808	04
17.	Malcolm Thomas (Sr.)	807	11
18.	Matt Bradley (Sr.)	801	22
19.	Steve Malovic (Sr.)	793	79
20.	Devin Watson (Sr.)	791	19
21.	Marty Dow (Sr.)	786	91
22.	Will Connelly (Jr.)	771	76
23.	Winston Shepard (Sr.)	768	16
24.	Tony Bland (Jr.)	762	02
25.	Chase Tapley (Jr.)	760	12
	•		

## **PRA Average**

Rk         Name (Class)         PRA/G           1.         Michael Cage (Sr.)         37.50           2.         Michael Cage (Jr.)         33.29           3.         Anthony Watson (Sr.)         31.00           4.         Jamaal Franklin (Jr.)         29.73           5.         Steve Malovic (Sr.)         29.37           6.         Marcus Slaughter (Jr.)         29.30           7.         Steve Copp (Sr.)         28.69           8.         Chris McMurray (Jr.)         28.64           9.         Kawhi Leonard (So.)         28.56           10.         Marcus Slaughter (So.)         28.04           11.         Randy Holcomb (Sr.)         27.61           12.         Will Connelly (So.)         27.52           13.         Malachi Flynn (Jr.)         27.19           14.         Morty Dow (Sr.)         27.10           15.         Aerick Sanders (Sr.)         26.73           16.         Brandon Heath (Sr.)         26.78           17.         Kim Goetz (Sr.)         26.77           18.         Jamaal Franklin (So.)         26.75	Yr. 84 83 86 13 79 06
2.         Michael Cage (Jr.)         33.29           3.         Anthony Watson (Sr.)         31.00           4.         Jamaal Franklin (Jr.)         29.73           5.         Steve Malovic (Sr.)         29.37           6.         Marcus Slaughter (Jr.)         29.30           7.         Steve Copp (Sr.)         28.69           8.         Chris McMurray (Jr.)         28.64           9.         Kawhi Leonard (So.)         28.56           10.         Marcus Slaughter (So.)         28.04           11.         Randy Holcomb (Sr.)         27.61           12.         Will Connelly (So.)         27.52           13.         Malachi Flynn (Jr.)         27.19           14.         Marty Dow (Sr.)         27.10           15.         Aerick Sanders (Sr.)         26.93           16.         Brandon Heath (Sr.)         26.78           17.         Kim Goetz (Sr.)         26.77           18.         Jamaal Franklin (So.)         26.75	83 86 13 79
3.         Anthony Watson (Sr.)         31.00           4.         Jamaal Franklin (Jr.)         29.73           5.         Steve Malovic (Sr.)         29.37           6.         Marcus Slaughter (Jr.)         29.30           7.         Steve Copp (Sr.)         28.69           8.         Chris McMurray (Jr.)         28.64           9.         Kawhi Leonard (So.)         28.56           10.         Marcus Slaughter (So.)         28.04           11.         Randy Holcomb (Sr.)         27.61           12.         Will Connelly (So.)         27.52           13.         Malachi Flynn (Jr.)         27.19           14.         Marty Dow (Sr.)         27.10           15.         Aerick Sanders (Sr.)         26.93           16.         Brandon Heath (Sr.)         26.78           17.         Kim Goetz (Sr.)         26.77           18.         Jamaal Franklin (So.)         26.75	86 13 79
3.         Anthony Watson (Sr.)         31.00           4.         Jamaal Franklin (Jr.)         29.73           5.         Steve Malovic (Sr.)         29.37           6.         Marcus Slaughter (Jr.)         29.30           7.         Steve Copp (Sr.)         28.69           8.         Chris McMurray (Jr.)         28.64           9.         Kawhi Leonard (So.)         28.56           10.         Marcus Slaughter (So.)         28.04           11.         Randy Holcomb (Sr.)         27.61           12.         Will Connelly (So.)         27.52           13.         Malachi Flynn (Jr.)         27.19           14.         Marty Dow (Sr.)         27.10           15.         Aerick Sanders (Sr.)         26.93           16.         Brandon Heath (Sr.)         26.78           17.         Kim Goetz (Sr.)         26.77           18.         Jamaal Franklin (So.)         26.75	13 79
5.         Steve Malovic (Sr.)         29.37           6.         Marcus Slaughter (Jr.)         29.30           7.         Steve Copp (Sr.)         28.69           8.         Chris McMurray (Jr.)         28.64           9.         Kawhi Leonard (So.)         28.56           10.         Marcus Slaughter (So.)         28.04           11.         Randy Holcomb (Sr.)         27.61           12.         Will Connelly (So.)         27.52           13.         Malachi Flynn (Jr.)         27.19           14.         Morty Dow (Sr.)         27.10           15.         Aerick Sanders (Sr.)         26.93           16.         Brandon Heath (Sr.)         26.78           17.         Kim Goetz (Sr.)         26.77           18.         Jamaal Franklin (So.)         26.75	79
6.         Marcus Slaughter (Jr.)         29.30           7.         Steve Copp (Sr.)         28.69           8.         Chris McMurray (Jr.)         28.64           9.         Kawhi Leonard (So.)         28.56           10.         Marcus Slaughter (So.)         28.04           11.         Randy Holcomb (Sr.)         27.61           12.         Will Connelly (So.)         27.52           13.         Malachi Flynn (Jr.)         27.19           14.         Morty Dow (Sr.)         27.10           15.         Aerick Sanders (Sr.)         26.93           16.         Brandon Heath (Sr.)         26.78           17.         Kim Goetz (Sr.)         26.77           18.         Jamaal Franklin (So.)         26.75	
7.         Steve Copp (Sr.)         28.69           8.         Chris McMurray (Jr.)         28.64           9.         Kawhi Leonard (So.)         28.56           10.         Marcus Slaughter (So.)         28.04           11.         Randy Holcomb (Sr.)         27.61           12.         Will Connelly (So.)         27.52           13.         Malachi Flynn (Jr.)         27.19           14.         Marry Dow (Sr.)         27.10           15.         Aerick Sanders (Sr.)         26.93           16.         Brandon Heath (Sr.)         26.78           17.         Kim Goetz (Sr.)         26.77           18.         Jamaal Franklin (So.)         26.75	06
8.         Chris McMurray (Jr.)         28.64           9.         Kawhi Leonard (So.)         28.56           10.         Marcus Slaughter (So.)         28.04           11.         Randy Holcomb (Sr.)         27.61           12.         Will Connelly (So.)         27.52           13.         Malachi Flynn (Jr.)         27.19           14.         Marty Dow (Sr.)         27.10           15.         Aerick Sanders (Sr.)         26.93           16.         Brandon Heath (Sr.)         26.78           17.         Kim Goetz (Sr.)         26.77           18.         Jamaal Franklin (So.)         26.75	
9.         Kawhi Leonard (So.)         28.56           10.         Marcus Slaughter (So.)         28.04           11.         Randy Holcomb (Sr.)         27.61           12.         Will Connelly (So.)         27.52           13.         Molachi Flynn (Jr.)         27.19           14.         Marty Dow (Sr.)         27.10           15.         Aerick Sanders (Sr.)         26.93           16.         Brandon Heath (Sr.)         26.78           17.         Kim Goetz (Sr.)         26.77           18.         Jamaal Franklin (So.)         26.75	76
10.     Marcus Slaughter (So.)     28.04       11.     Randy Holcomb (Sr.)     27.61       12.     Will Connelly (So.)     27.52       13.     Molachi Flynn (Jr.)     27.19       14.     Marty Dow (Sr.)     27.10       15.     Aerick Sanders (Sr.)     26.93       16.     Brandon Heath (Sr.)     26.78       17.     Kim Goetz (Sr.)     26.77       18.     Jamaal Franklin (So.)     26.75	72
11.     Randy Holcomb (Sr.)     27.61       12.     Will Connelly (So.)     27.52       13.     Molachi Flynn (Jr.)     27.19       14.     Marry Dow (Sr.)     27.10       15.     Aerick Sanders (Sr.)     26.93       16.     Brandon Heath (Sr.)     26.78       17.     Kim Goetz (Sr.)     26.77       18.     Jamaal Franklin (So.)     26.75	11
12.     Will Connelly (So.)     27.52       13.     Malachi Flynn (Jr.)     27.19       14.     Morty Dow (Sr.)     27.10       15.     Aerick Sanders (Sr.)     26.93       16.     Brandon Heath (Sr.)     26.78       17.     Kim Goetz (Sr.)     26.77       18.     Jamaal Franklin (So.)     26.75	05
13.     Malachi Flynn (Jr.)     27.19       14.     Marty Dow (Sr.)     27.10       15.     Aerick Sanders (Sr.)     26.93       16.     Brandon Heath (Sr.)     26.78       17.     Kim Goetz (Sr.)     26.77       18.     Jamaal Franklin (So.)     26.75	02
14.     Marty Dow (Sr.)     27.10       15.     Aerick Sanders (Sr.)     26.93       16.     Brandon Heath (Sr.)     26.78       17.     Kim Goetz (Sr.)     26.77       18.     Jamaal Franklin (So.)     26.75	75
15.     Aerick Sanders (Sr.)     26.93       16.     Brandon Heath (Sr.)     26.78       17.     Kim Goetz (Sr.)     26.77       18.     Jamaal Franklin (So.)     26.75	20
16.     Brandon Heath (Sr.)     26.78       17.     Kim Goetz (Sr.)     26.77       18.     Jamaal Franklin (So.)     26.75	91
17.       Kim Goetz (Sr.)       26.77         18.       Jamaal Franklin (So.)       26.75	04
18. Jamaal Franklin (So.) 26.75	07
	79
	12
19. Will Connelly (Jr.) 26.59	76
20. Jalen McDaniels 26.29	19
_21. Carlus Groves (Sr.) 25.95	94
22. Brandon Heath (So.) 25.52	05
_23. Jason Richey (Jr.) 25.48	97
24. Brandon Heath (Jr.) 25.21	06
25. Steve Copp (Jr.) 25.11	75

## **Victories**

DI	Name (Class)	Wins	Yr.
1.	Brian Carlwell (Sr.)	34	- 11
	D.J. Gay (Sr.)	34	11
	James Rahon (So.)	34	11
	Malcolm Thomas (Sr.)	34	11
5.	Kawhi Leonard (So.)	33	11
	Billy White (Sr.)	33	11
7.	Matt Shrigley (Fr.)	31	14
	Skylar Spencer (So.)	31	14
	Xavier Thames (Sr.)	31	14
	Chase Tapley (So.)	31	11
11.	Josh Davis (Sr.)	30	14
	JJ O'Brien (So.)	30	14
	Winston Shepard (So.)	30	14
	KJ Feagin (Sr.)	30	20
	Malachi Flynn (Jr.)	30	20
	Matt Mitchell (Jr.)	30	20

	Trey Pulliam (Jr.)	30	20
	Jordan Schakel (Jr.)	30	20
	Yanni Wetzell (Sr.)	30	20
20.	Dwayne Polee II (Jr.)	29	14
	Ageel Quinn (Jr.)	29	14
22.	Dakarai Allen (Jr.)	28	16
	Angelo Chol (Sr.)	28	16
	Zylan Cheatham (Fr.)	28	16
	Trey Kell (So.)	28	16
	Malik Pope (So.)	28	16
	Skylar Spencer (Sr.)	28	16
	Tim Shelton (Jr.)	28	11
29.	Adam Seiko (So.)	27	20
	Jeremy Hemsley (Fr.)	27	16
	Winston Shepard (Sr.)	27	16
	JJ O'Brien (Sr.)	27	16
	Winston Shepard (Jr.)	27	16
	Skylar Spencer (Jr.)	27	16

## **Win Shares**

		since 1995-96	
_Rk	Name (Class)	Win Shares	Yr.
<u>l.</u>	Xavier Thames (Sr.)	7.5	14
2	Malachi Flynn (Jr.)	7.4	20
3	Kawhi Leonard (So.)	6.8	11
4.	Malcolm Thomas (Sr.)	5.7	- 11
5	Aerick Sanders (Sr.)	5.5	04
6.	Chase Tapley (Jr.)	5.4	12
	Billy White (So.)	5.4	09
	Marcus Slaughter (Jr.)	5.4	06
9.	Jamaal Franklin (Jr.)	5.3	13
	Kyle Spain (Sr.)	5.3	09
11.	Jordan Schakel (Sr.)	5.0	21
	JJ O'Brien (Sr.)	5.0	15
	Kawhi Leonard (Fr.)	5.0	10
14.	Matt Bradley (Sr.)	4.8	22
	Jamaal Franklin (So.)	4.8	12
	Billy White (Fr.)	4.8	08
	Leon Carter (Sr.)	4.8	96
18.	Matt Mitchell (Jr.)	4.7	20
	Chase Tapley (Sr.)	4.7	13
20.	D.J. Gay (Sr.)	4.6	11
	Billy White (Sr.)	4.6	11
22.	Randy Holcomb (Sr.)	4.5	02
	Yanni Wetzel (Sr.)	4.5	20
	Jalen McDaniels (Fr.)	4.5	18
	Malcolm Thomas (Jr.)	4.5	10
26.	Brandon Heath (Jr.)	4.4	06
27.	Jordan Schakel (Jr.)	4.2	20
28.	Josh Davis (Sr.)	4.1	14
29.	Jalen McDaniels (So.)	4.0	19
	Winston Shepard (Sr.)	4.0	16
31.	Matt Mitchell (Sr.)	3.9	21
J1.	Trev Kell (So.)	3.9	16
	Lorreno Wade (Jr.)	3.9	08
	Kevin Betts (Sr.)	3.9	98
	NEVIII DEIIS (31.)	3.9	70

## **Individual Career Records**

Po	ints				
Rk	DI	Name	Years	GP	Points
1.	1.	Brandon Heath	04-05-06-07	125	2,189
2.	2.	Michael Cage	81-82-83-84	112	1.846
3.	3.	Anthony Watson	83-84-85-86	110	1,735
4.	4.	Chase Tapley	10-11-12-13	134	1,526
5.	-	Tony Pinkins	55-56-57	82	1,475
6.	5.	Matt Mitchell	18-19-20-21	124	1,471
7.	6.	Trey Kell	15-16-17-18	134	1,403
8.	7.	Winston Shepard	13-14-15-16	139	1,401
9.	8.	Jeremy Hemsley	16-17-18-19	134	1,392
10.	-	Bob Brady	52-53-54	74	1,389
11.	9.	Steve Copp	73-74-75-76	93	1,307
12.	10.	Billy White	08-09-10-11	134	1,294
13.	-	Al Śkalecky	66-67-68	82	1,271
14.	11.	Tony Ross	87-88-89	85	1,259
15.	12.	Xavier Thames	12-13-14	97	1,232
16.	13.	Kyle Spain	06-07-08-09	115	1,230
17.	14.	Chad Nelson	94-95-96-97	112	1,225
18.	15.	Marcus Slaughter	04-05-06	87	1,211
19.	16.	Lorrenzo Wade	07-08-09	92	1,200
20.	17.	Will Connelly	75-76-77	82	1,188
	-	Von Jacobsen	69-70-71	78	1,188
22.	18.	Jamaal Franklin	11-12-13	87	1,181
23.	19.	D.J. Gay	08-09-10-11	140	1,178
24.	20.	Malik Pope	15-16-17-18	125	1,111
25.	-	Bernie Finlay	58-59-60	73	1,110
26.	21.	Myron Epps	99-00-01-02	113	1,090
27.	22.	Eddie Morris	80-81-82-83	105	1,089
28.	-	Danny Newport	54-55-56	76	1,048
29.	-	Milton Phelps	39-40-41	97	1,043
30.	23.	Jordan Schakel	18-19-20-21	121	1,034
	-	Dave Miller	66-67-68	82	1,034
32.	24.	Leonard Allen	82-83-84-85	116	1,019

02-03

01-02

1,012 1,005 1,002 990

**Scoring Average** 

Tony Bland

Kim Goetz Randy Holcomb

Kawhi Leonard

		g g-	min. 600 points		
Rk	DI	Name	'Years	GP	PPG
1.	-	Bob Brady	52-53-54	74	18.8
2.	1.	Kim Goetz	78-79	54	18.6
3.	-	Tony Pinkins	55-56-57	83	18.1
4.	2.	Brandon Heath	04-05-06-07	125	17.51
5.	3.	Jason Richey	97-98	52	17.46
6.	4.	Michael Cage	81-82-83-84	112	16.5
7.	5.	Randy Holcomb	01-02	61	16.4
8.	6.	Tony Bland	02-03	63	16.1
9.	7.	Anthony Watson	83-84-85-86	110	15.8
10.	-	Al Skalecky	66-67-68	82	15.5
11.	-	Von Jacobsen	69-70-71	77	15.4
12.	8.	Chris McMurray	72-73	42	15.238
13.	9.	Steve Malovic	78-79	55	15.236
14.	-	Bernie Finlay	58-59-60	73	15.205
15.	10.	Mohamed Abukar	06-07	54	15.167
16.	-	Dick Maureau	61-62	49	15.1
17.	11.	Matt Bradley	22-23	62	15.0
18.	12.	Marty Dow	90-91	52	14.9
19.	13.	Jimmy Harris	71-72	54	14.814
20.	14.	Tony Ross	87-88-89	85	14.812
21.	15.	Zack Jones	81-82	54	14.7
22.	16.	Will Connelly	75-76-77	82	14.5
23.	-	Bob Lundgren	67-68	45	14.3
24.	17.	Devin Watson	18-19	67	14.18
25.	18.	Kawhi Leonard	10-11	70	14.14
26.	19.	Steve Copp	73-74-75-76	93	14.054

## Rebounds

Rk	DI	Name	Years	GP	Rebs.
1.	1.	Michael Cage	81-82-83-84	112	1,317
2.	-	Al Skalecky	66-67-68	82	1,090
3.	2.	Nathan Mensah	19-20-21-22-23	138	844
4.	3.	Marcus Slaughter	04-05-06	87	775
5.	-	Larry Meek	63-64-65	75	764
6.	4.	Steve Copp	73-74-75-76	93	737
7.	5.	Leonard Allen	82-83-84-85	116	724
8.	6.	Kawhi Leonard	10-11	70	716

9.	7.	Joel Kramer	74-76-77-79	99	711
10.	8.	Winston Shepard	13-14-15-16	139	708
11.	9.	Aerick Sanders	01-02-03-04	109	686
12.	10.	Skylar Spencer	13-14-15-16	144	652
13.	-	Noel Mickelsen	54-55-56	79	642
14.	11.	Will Connelly	75-76-77	82	641
15.	12.	Malik Pope	15-16-17-18	125	636
16.	13.	Eddy Gordon	80-81-82-83	107	631
17.	14.	Billy White	08-09-10-11	134	614
18.	15.	Jamaal Franklin	11-12-13	87	605
19.	-	Tony Pinkins	55-56-57	82	604
20.	16.	Kyle Spain	06-07-08-09	115	596
21.	17.	Joe McNaull	91-92-93	86	572
22.	18.	Matt Mitchell	18-19-20-21	124	564
23.	19.	Malcolm Thomas	10-11	71	561
24.	20.	Jalen McDaniels	18-19	67	529
25.	21.	Marcelo Correa	97-98-99-00-01	112	522

**Rebound Average** 

Rk	DI	Name	Years	GP	RPG
1.	-	Al Skalecky	66-67-68	82	13.3
2.	1.	Michael Cage	81-82-83-84	112	11.8
3.	2.	Kawhi Leonard	10-11	70	10.2
4.	3.	Marcus Slaughter	04-05-06	87	8.9
5.	4.	Steve Malovic	78-79	55	8.8
6.	5.	Marty Dow	90-91	52	7.98
7.	6.	Steve Copp	73-74-75-76	93	7.9247
8.	7.	Larry Jones	72-73	53	7.9245
9.	8.	Malcolm Thomas	10-11	71	7.90
10.	9.	Jalen McDaniels	18-19	67	7.896
11.	10.	Randy Holcomb	01-02	61	7.89
12.	11.	Will Connelly	75-76-77	82	7.82
13.	12.	Joel Kramer	74-76-77-78	99	7.2
14.	13.	Mitch McMullen	88-89	58	7.03
15.	14.	Jamaal Franklin	11-12-13	87	6.95
16.	15.	Leon Carter	95-96	57	6.93
17.	16.	John Anderson	73-74	52	6.8
18.	17.	Joe McNaull	91-92-93	86	6.7
19.	18.	Aerick Sanders	01-02-03-04	109	6.294
20.	19.	Roy Kruiswyk	97-98	55	6.290

## **Assists**

		since	19/2-/3	season
Rk	Name	Years	GP	Assists
_1.	Tony Gwynn	78-79-80-81	107	590
2.	Richie Williams	06-07-08-09	127	479
3.	Chad Nelson	94-95-96-97	112	412
4.	Brandon Heath	04-05-06-07	125	394
5.	Mark Delsman	74-75-76-77	109	376
_6.	Anthony Watson	83-84-85-86	110	356
_7.	Keith Smith	82-83	53	349
8.	D.J. Gay	08-09-10-11	140	344
9.	Deandre Moore	01-02-03	88	339
10.	Trey Kell	15-16-17-18	134	320
11.	Xavier Thames	12-13-14	97	316
12.	Winston Shepard	13-14-15-16	139	315
13.	Dean Decker	77-78	56	307
14.	Chase Tapley	10-11-12-13	134	303
15.	Jeremy Hemsley	16-17-18-19	134	286
16.	Ray Leary	74-75-76	76	279
17.	Lorrenzo Wade	07-08-09	92	275
18.	Mike Dodd	76-77-78-79	91	271
19.	Devin Watson	18-19	67	266
20.	Trey Pulliam	20-21-22	91	265

**Assist Average** 

		min. 50 games: since	1972-73	season
Rk	Name	Years	GP	APG
_1	Keith Smith	82-83	53	6.6
2.	Tony Gwynn	78-79-80-81	107	5.51
_3	Dean Decker	77-78	56	5.48
4.	Creon Dorsey	85-86	59	4.5
5.	Michael Best	89-90	56	4.3
6.	Devin Watson	18-19	67	3.97
7.	Deandre Moore	01-02-03	88	3.85
8.	Richie Williams	06-07-08-09	127	3.77
9.	Jeff Konek	85	57	3.702
10.	Chad Nelson	94-95-96-97	112	3.679

## **Field Goals**

Rk	DI	Name	Years	GP	FG
1.	1.	Brandon Heath	04-05-06-07	125	749
2.	2.	Anthony Watson	83-84-85-86	110	702
3.	3.	Michael Cage	81-82-83-84	112	679
4.	4.	Chase Tapley	10-11-12-13	134	573
5.	5.	Billy White	08-09-10-11	134	529
6.	6.	Steve Copp	73-74-75-76	93	507
7.	-	Tony Pinkins	55-56-57	82	495
8.	7.	Jeremy Hemsley	16-17-18-19	134	483
		Eddie Morris	80-81-82-83	105	483
10.	-	Al Skalecky	66-67-68	82	481
11.	9.	Will Connelly	75-76-77	82	477
12.	10.	Matt Mitchell	18-19-20-21	124	472
13.	11.	Winston Shepard	13-14-15-16	139	466
14.	12.	Trey Kell	15-16-17-18	134	461
	-	Bob Brady	52-53-54	74	461
15.	13.	Von Jacobsen	69-70-71	78	457
16.	14.	Lorrenzo Wade	07-08-09	92	448
17.	15.	Kim Goetz	78-79	54	435
18.	16.	Malik Pope	15-16-17-18	125	421
19.	17.	Tony Ross	87-88-89	85	413
20.	18.	Myron Epps	99-00-01-02	113	407

**Field Goal Attempts** 

	• • • • • • • • • • • • • • • • • • • •			
Rk	Name "	Years	GP	FGA
1.	Brandon Heath	04-05-06-07	125	1,815
2.	Anthony Watson	83-84-85-86	110	1,576
3.	Chase Tapley	10-11-12-13	134	1,247
4.	Michael Cage	81-82-83-84	112	1,238
5.	Trey Kell	15-16-17-18	134	1,212
6.	Winston Shepard	13-14-15-16	139	1,164
7.	Jeremy Hemsley	16-17-18-19	134	1,135
8.	Steve Copp	73-74-75-76	93	1,126
9.	Eddie Morris	80-81-82-83	105	1,098
10.	Matt Mitchell	18-19-20-21	124	1,075
11.	D.J. Gay	08-09-10-11	140	1,046
12.	Will Connelly	75-76-77	82	1,020
13.	Lorrenzo Wade	07-08-09	92	977
14.	Xavier Thames	12-13-14	97	949
15.	Tony Ross	87-88-89	85	933
16.	Kyle Spain	06-07-08-09	115	912
17.	Malik Pope	15-16-17-18	125	910
18.	Billy White	08-09-10-11	134	881
19.	Jamaal Franklin	11-12-13	87	857
20.	Kim Goetz	78-79	54	852

## Field Goal Percentage

			min.	500 career a	tempts
Rk	DI	Name	Years	FG/FGA	FG%
_1.	1.	Billy White	08-09-10-11	529/881	60.0
2.	2.	Leonard Allen	82-83-84-85	396/692	57.2
3.	3.	Mitch McMullen	88-89	296/527	56.2
4.	4.	Marty Dow	90-91	309/557	55.5
5.	5.	Steve Malovic	78-79	337/609	55.3
6.	-	Danny Newport	54-55-56	379/686	55.2
7.	6.	Michael Cage	81-82-83-84	679/1,238	54.8
8.	7.	Nathan Mensah	19-20-21-22-23	36\$/673	54.1
9.	8.	Aerick Sanders	01-02-03-04	334/619	54.0
10.	9.	Malcolm Thomas	10-11	298/553	53.88
11.	10.	Mike Mackell	02-03	291/543	53.6
12.	11.	Joe McNaull	91-92-93	333/627	53.1
13.	12.	Joel Kramer	74-76-77-78	406/779	52.1
14.	13.	Mike Dodd	76-77-78-79	392/758	51.7
15.	14.	Kim Goetz	78-79	435/852	51.1
16.	15.	Myron Epps	99-00-01-02	407/803	50.7
17.	16.	Jalen McDaniels	18-19	338/670	50.4
18.	17.	Marcelo Correa	97-98-99-00-01	273/546	50.0
19.	18.	Jimmy Wilkins	71-72	253/517	48.9
20.	19.	Zach Jones	81-82	323/668	48.4

## **Three-Point Field Goals**

		in existence since	1986-87	season
Rk	Name	Years	GP	3FG
1.	Brandon Heath	04-05-06-07	125	281
2.	Tony Ross	87-88-89	85	270
3.	Jordan Schakel	18-19-20-21	121	225
4.	Chase Tapley	10-11-12-13	134	223

## **Individual Career Records**

5.	D.J. Gay	08-09-10-11	140	219
6.	Matt Mitchell	18-19-20-21	124	166
7.	John Sharper	03-04-05-06	119	166
8.	Jeremy Hemsley	16-17-18-19	134	153
9.	Adam Seiko	19-20-21-22-23	146	150
10.	Trey Kell	15-16-17-18	134	150
11.	Devin Watson	18-19	67	138
	Matt Shrigley	14-15-16-17	113	138
13.	Jason Richey	97-98	52	136
14.	Kyle Spain	06-07-08-09	115	130
15.	James Rahon	11-12-13	100	129
16.	Chad Nelson	94-95-96-97	112	122
17.	Xavier Thames	12-13-14	97	114
18.	Richie Williams	06-07-08-09	127	112
19.	Michael Best	89-90	56	107
20.	Al Faux	01-02	57	106

**Three-Point Field Goal Attempts** 

		in existence since	986-87	season
Rk	Name	Years	GP	3FGA
_1	Brandon Heath	04-05-06-07	125	798
2.	D.J. Gay	08-09-10-11	140	607
3.	Tony Ross	87-88-89	85	589
4.	Chase Tapley	10-11-12-13	134	565
5.	Jordan Schakel	18-19-20-21	121	527
6.	Trey Kell	15-16-17-18	134	485
7.	Matt Mitchell	18-19-20-21	124	469
8.	Jeremy Hemsley	16-17-18-19	134	443
9.	Matt Shrigley	14-15-16-17	113	420
10.	John Sharper	03-04-05-06	119	412
11.	Jason Richey	97-98	52	381
12.	James Rahon	11-12-13	100	368
13.	Adam Seiko	19-20-21-22-23	146	367
14.	Devin Watson	18-19	67	359
15.	Chad Nelson	94-95-96-97	112	337
16.	Kyle Spain	06-07-08-09	115	332
17.	Jamaal Franklin	11-12-13	87	328
18.	Xavier Thames	12-13-14	97	320
19.	Richie Williams	06-07-08-09	127	303
20.	Michael Best	89-90	56	292

**Three-Point Field Goal Percentage** 

		min. 100 career th	ree-point fie	ld goals
Rk	Name	Years	3FG/3FGA	3FG%
1.	Tony Ross	87-88-89	270/589	45.84
2.	Jordan Schakel	18-19-20-21	225/527	42.69
3.	Al Faux	01-02	106/256	41.41
4.	Adam Seiko	19-20-21-22-23	150/367	40.87
5.	John Sharper	03-04-05-06	166/412	40.29
6.	Chase Tapley	10-11-12-13	223/565	39.47
7.	Kyle Spain	06-07-08-09	130/332	39.16
8.	Matt Bradley	22-23	102/272	38.97
9.	Devin Watson	18-19	138/359	38.44
10.	Richie Williams	06-07-08-09	112/303	36.96
11.	Michael Best	89-90	107/292	36.64
12.	Chad Nelson	94-95-96-97	122/337	36.20
13.	D.J. Gay	08-09-10-11	219/607	36.08
14.	Jason Richey	97-98	136/381	35.69
15.	Xavier Thames	12-13-14	114/320	35.62
16.	Matt Mitchell	18-19-20-21	166/469	35.39
17.	Brandon Heath	04-05-06-07	281/798	35.21
18.	James Rahon	11-12-13	129/368	35.05
19.	Jeremy Hemsley	16-17-18-19	153/443	34.53
20.	Matt Shrigley	14-15-16-17	138/420	32.85

## Free Throws

Rk	DI	Name	Years	GP	FT
_1.	1.	Michael Cage	81-82-83-84	112	488
2.	-	Tony Pinkins	55-56-57	82	485
3.	-	Bob Brady	52-53-54	74	467
4.	2.	Winston Shepard	13-14-15-16	139	428
		Chad Nelson	94-95-96-97	112	415
6.	4.	Brandon Heath	04-05-06-07	125	410
7.	5.	Marcus Slaughter	04-05-06	87	388
8.	6.	Xavier Thames	12-13-14	97	372
9.	7.	Matt Mitchell	18-19-20-21	124	361
10.	-	Bernie Finlay	58-59-60	73	352
11.	8.	Jamaal Franklin	11-12-13	87	349
12.	9.	Kyle Spain	06-07-08-09	115	336

13.	10.	Trey Kell	15-16-17-18	134	331
		Anthony Watson	83-84-85-86	110	331
15.	-	Al Skalecky	66-67-68	82	309
16.	12.	Courtie Miller	90-91-92-93-94	101	302
17.	13.	Steve Copp	73-74-75-76	93	293
18.	-	Danny Newport	54-55-56	76	290
19.	14.	Myron Epps	99-00-01-02	113	274
20.	15.	Jeremy Hemsley	16-17-18-19	134	273
21.	16.	Tony Gwynn	78-79-80-81	107	245
22.	17.	Lorrenzo Wade	07-08-09	92	240
23.	18.	Will Connelly	75-76-77	82	234
24.	19.	Tony Bland	02-03	63	233
25.	20.	Leonard Allen	82-83-84-85	116	227

Free Throw Attempts

DI	Name	Years	GP	FTA
1.	Michael Cage	81-82-83-84	112	667
2.	Winston Shepard	13-14-15-16	139	653
3.	Marcus Slaughter	04-05-06	87	530
4.	Brandon Heath	04-05-06-07	125	524
5.	Chad Nelson	94-95-96-97	112	519
6.	Trey Kell	15-16-17-18	134	468
7.	Myron Epps	99-00-01-02	113	466
8.	Matt Mitchell	18-19-20-21	124	449
9.	Jamaal Franklin	11-12-12	87	446
	Anthony Watson	83-84-85-86	110	446
11.	Xavier Thames	12-13-14	97	443
12.	Steve Copp	73-74-75-76	93	439
13.	Kyle Spain	06-07-08-09	115	434
14.	Jeremy Hemsley	16-17-18-19	134	406
15.	Courtie Miller	90-91-92-93-94	101	398
16.	Will Connelly	75-76-77	82	376
17.	Leonard Allen	82-83-84-85	116	369
18.	Mitch McMullen	88-89	58	356
19.	Lorrenzo Wade	07-08-09	92	341
20.	Tony Bland	02-03	63	340
	•			

Free Throw Percentage

			min. 100	career free	throws
Rk	DI	Name	Years	FT/FTA	FT%
_1.	1.	Jordan Schakel	18-19-20-21	147/169	86.98
2.	2.	Malachi Flynn	20	120/140	85.71
3.	3.	Kim Goetz	78-79	135/158	85.44
_4.	-	Mike Spigler	69-70	112/134	83.58
5.	4.	Xavier Thames	12-13-14	372/449	82.85
6.	5.	Steve Malovic	78-79	164/199	82.41
7.	6.	Mohamed Abukar	06-07	186/226	82.30
_ 8.	7.	Jason Richey	97-98	218/271	80.44
9.	8.	Matt Mitchell	18-19-20-21	361/449	80.40
10.	9.	Tony Ross	87-88-89	163/203	80.30
11.	10.	Chad Nelson	94-95-96-97	415/519	79.96
12.	11.	Matt Bradley	2022-23	183/232	78.88
13.	12.	Jamaal Franklin	11-12-13	349/446	78.25
14.	13.	Brandon Heath	04-05-06-07	410/524	78.24
15.	14.	Matt Bradley	22	113/145	77.93
16.	15.	Mike Dodd	76-77-78-79	144/185	77.84
17.	-	Bernie Finlay	58-59-60	352/453	77.70
18.	16.	Kyle Spain	06-07-08-09	336/434	77.42
19.	17.	Chris McMurray	72-73	130/169	76.92
20.	18.	Chase Tapley	10-11-12-13	157/206	76.21
21.	19.	Jalen McDaniels	18-19	182/240	75.83

## Blocks

		since	1978-79 :	season
Rk	Name	Years	GP	Blk.
_1	Skylar Spencer	13-14-15-16	144	303
2.	Nathan Mensah	19-20-21-22-23	138	217
3.	Leonard Allen	82-83-84-85	116	214
4.	Malcolm Thomas	10-11	71	127
5.	Michael Cage	81-82-83-84	112	118
6.	Joe McNaull	91-92-93	86	114
7.	Malik Pope	15-16-17-18	125	113
8.	Aerick Sanders	01-02-03-04	109	105
9.	Billy White	08-09-10-11	134	102
10.	Marcelo Correa	97-98-99-00-01	112	100
11.	Marcus Slaughter	04-05-06	87	78
12.	Lorrenzo Wade	07-08-09	92	72
13.	Eddy Gordon	80-81-82-83	107	71
14	Marty Dow	90-91	52	68

	Rodney Hawkins	86-87-88	70	68
16.	Dakarai Allen	14-15-16-17	133	66
17.	Leon Carter	95-96	57	58
18.	Marc Carter	94-95	56	55
19.	Chase Tapley	10-11-12-13	134	54
20.	Valentine Izundu	17	30	53

## Steals

		since 1	978-79	season
Rk	Name	Years	GP	Steals
1.	Richie Williams	06-07-08-09	127	246
2.	Brandon Heath	04-05-06	125	217
3.	Anthony Watson	83-84-85-86	110	192
4.	Chase Tapley	10-11-12-13	134	187
5.	Chad Nelson	94-95-96-97	112	175
6.	Billy White	08-09-10-11	134	149
7.	Tony Gwynn	78-79-80-81	107	141
8.	Kyle Spain	06-07-08-09	115	137
9.	Eddie Morris	80-81-82-83	105	131
10.	Matt Mitchell	18-19-20-21	124	129
11.	Trey Kell	15-16-17-18	134	126
	D.J. Gay	08-09-10-11	140	126
	Matt Watts	98-99	53	126
	Michael Best	89-90	56	126
	Michael Cage	81-82-83-84	112	126
16.	Lorrenzo Wade	07-08-09	92	125
17.	Dakarai Allen	14-15-16-17	133	121
18.	Xavier Thames	12-13-14	97	120
19.	Deandre Moore	01-02-03	88	114
20.	Eddy Gordon	80-81-82-83	107	111

**Games Played** 

Vu	IIIG	o i iuycu		
Rk	DI	Name	Years	GP
1.	1.	Adam Seiko	19-20-21-22-23	146
2.	2.	Skylar Spencer	13-14-15-16	144
3.	3.	D.J. Gay	08-09-10-11	140
4.	4.	Winston Shepard	13-14-15-16	139
5.	5.	Nathan Mensah	19-20-21-22-23	138
6.	6.	Jeremy Hemsley	16-17-18-19	134
		Trey Kell	15-16-17-18	134
		Chase Tapley	10-11-12-13	134
		Billy White	08-09-10-11	134
10.	10.	Dakarai Allen	14-15-16-17	133
11.	11.	Richie Williams	06-07-08-09	127
12.		Malik Pope	15-16-17-18	125
		Brandon Heath	04-05-06-07	125
14.	14.	Matt Mitchell	18-19-20-21	124
15.	15.	Matt Thomas	05-06-07-08-09	124
16.	16.	Jordan Schakel	18-19-20-21	121
17.	17.	John Sharper	03-04-05-06	119
18.	18.	Leonard Allen	82-83-84-85	116
19.	19.	Kyle Spain	06-07-08-09	115
20.	20.	Matt Shrigley	14-15-16-17	113
		Myron Epps	99-00-01-02	113
		Berry Randle	93-94-95-96	113
		•		

## **Games Started**

	01411041		since 1	978-79
Rk	Name	Years	GP	GS
1.	Billy White	08-09-10-11	134	124
2.	Nathan Mensah	19-20-21-22-23	138	122
3.	D.J. Gay	08-09-10-11	140	120
	Brandon Heath	04-05-06-07	125	120
5.	Chase Tapley	10-11-12-13	134	114
6.	Trey Kell	15-16-17-18	134	112
	Michael Cage	81-82-83-84	112	112
8.	Leonard Allen	82-83-84-85	116	110
9.	Richie Williams	06-07-08-09	127	109
10.	Matt Mitchell	18-19-20-21	124	108
11.	JJ O'Brien	13-14-15	105	104
12.	Chad Nelson	94-95-96-97	112	103
13.	Skylar Spencer	13-14-15	144	102
14.	Winston Shepard	13-14-15	139	101
15.	Jeremy Hemsley	16-17-18-19	134	95
	Kyle Spain	06-07-08-09	115	95
17.	Anthony Watson	83-84-85-86	110	93
18.	Xavier Thames	12-13-14	97	91
	Marcelo Correa	97-98-99-00-01	112	91
20.	Myron Epps	99-00-01-02	113	81

## **Individual Career Records**

## **Consecutive Games Started**

		since	1980-81	season
Rk	Name	Years	GP	CGS
_1.	Michael Cage	81-82-83-84	112	112
2.	Chad Nelson	94-95-96-97	112	103
3.	Brandon Heath	04-05-06-07	125	85
4.	Skylar Spencer	13-14-15-16	144	76
5.	D.J. Gay	08-09-10-11	140	71
6.	Leonard Allen	82-83-84-85	116	70
7.	Malcolm Thomas	10-11	71	68
8.	Devin Watson	2018-19	67	67
9.	Nathan Mensah	19-20-21-22-23	138	66
	Trey Kell	15-16-17	106	66
11.	Kawhi Leonard	10-11	70	64
12.	Matt Bradley	22-23	63	63*
13.	Winston Shepard	13-14-15-16	139	62
	JJ O'Brien	13-14-15	105	62
15.	Randy Holcomb	01-02	61	61
16.	Matt Mitchell	18-19-20-21	124	60
	Aerick Sanders	01-02-03-04	109	60
18.	Trey Pulliam	20-21-22	91	59
19.	Myron Epps	99-00-01-02	113	58
20.	Chris Walters	1993-94	57	57
	Joe McNaull	91-92-93	86	57

\* - active streak

## **Minutes Played**

	-	since 1	since 1978-79 season		
Rk	Name	Years	GP	Min.	
1.	Brandon Heath	04-05-06-07	125	4,275	
2.	Michael Cage	81-82-83-84	112	4,262	
3.	D.J. Gay	08-09-10-11	140	4,222	
4.	Chase Tapley	10-11-12-13	134	3,813	
5.	Richie Williams	06-07-08-09	127	3,780	
6.	Chad Nelson	94-95-96-97	103	3,692	
7.	Trey Kell	15-16-17-18	134	3,640	
8.	Jeremy Hemsley	16-17-18-19	134	3,632	
9.	Winston Shepard	13-14-15-16	139	3,583	
10.	Billy White	08-09-10-11	134	3,532	
11.	Matt Mitchell	18-19-20-21	124	3,340	
12.	Anthony Watson	83-84-85-86	110	3,330	
13.	Leonard Allen	82-83-84-85	116	3,191	
14.	Skylar Spencer	13-14-15-16	144	3,100	
15.	JJ O'Brien	13-14-15	105	3,077	
16.	Xavier Thames	12-13-14	97	3,035	
17.	Myron Epps	99-00-01-02	113	2,971	
18.	Kyle Spain	06-07-08-09	115	2,948	
19.	Nathan Mensah	19-20-21-22-23	138	2,940	
20.	Lorrenzo Wade	07-08-09	92	2,911	

## **Efficiency Points**

,		since 1978-79 season		
Rk	Name	Years	GP E	ff. Pts.
1.	Michael Cage	81-82-83-84	112	2,534
2.	Brandon Heath	04-05-06-07	125	1,652
3.	Billy White	08-09-10-11	134	1,635
4.	Nathan Mensah	19-20-21-22-23	138	1,585
5.	Chase Tapley	10-11-12-13	134	1,574
6.	Marcus Slaughter	04-05-06	87	1,495
7.	Matt Mitchell	18-19-20-21	124	1,485
8.	Steve Copp	73-74-75-76	93	1,450
9.	Joel Kramer	74-76-77-78	99	1,407
10.	Leonard Allen	82-83-84-85	116	1,395
11.	Chad Nelson	94-95-96-97	112	1,351
12.	Winston Shepard	13-14-15-16	139	1,343
13.	Anthony Watson	83-84-85-86	110	1,337
14.	Kawhi Leonard	10-11	70	1,322
15.	Malik Pope	15-16-17-18	125	1,311
16.	Kyle Spain	06-07-08	115	1,308
17.	Trey Kell	15-16-17-18	134	1,302
18.	Aerick Sanders	01-02-03-04	109	1,276
19.	Jamaal Franklin	11-12-13	87	1,282
20.	Skylar Spencer	13-14-15-16	144	1,252

**Efficiency Average** 

	•	min. 50 games; since 1	978-79	season
Rk	Name	Years	GP	EPG
1.	Michael Cage	81-82-83-84	112	22 63

2.	Steve Malovic	78-79	55	20.67
3.	Kawhi Leonard	10-11	70	18.89
4.	Marty Dow	90-91	52	17.52
5.	Marcus Slaughter	04-05-06	87	17.18
6.	Jalen McDaniels	18-19	67	16.54
7.	Malcolm Thomas	10-11	71	16.24
8.	Kim Goetz	78-79	54	16.09
9.	Steve Copp	73-74-75-76	93	15.59
10.	Randy Holcomb	01-02	61	15.34
11.	Will Connelly	75-76-77	82	14.83
12.	Jamaal Franklin	11-12-13	87	14.74
13.	Jason Richey	97-98	52	14.40
14.	Joel Kramer	74-76-77-78	99	14.21
15.	Mohamed Abukar	06-07	54	14.20
16.	Leon Carter	95-96	57	13.82
17.	Mitch McMullen	88-89	58	13.78
18.	Lorrenzo Wade	07-08-09	92	13.52
19.	Tony Bland	02-03	63	13.27
20.	Brandon Heath	04-05-06-07	125	13.22

## **Points-Rebounds-Assists**

		since	1972-73	season
Rk	Name	Years	GP	PRA
_1	Michael Cage	81-82-83-84	112	3,261
2.	Brandon Heath	04-05-06-07	125	3,002
3.	Anthony Watson	83-84-85-86	110	2,453
4.	Winston Shepard	13-14-15-16	139	2,424
5.	Matt Mitchell	18-19-20-21	124	2,259
6.	Trey Kell	15-16-17-18	134	2,241
7.	Chase Tapley	10-11-12-13	134	2,238
8.	Steve Copp	73-74-75-76	93	2,215
9.	Marcus Slaughter	04-05-06	87	2,099
10.	Billy White	08-09-10-11	134	2,069
11.	Chad Nelson	94-95-96-97	112	2,007
12.	Jeremy Hemsley	16-17-18-19	134	2,000
13.	Kyle Spain	06-07-08-09	115	1,959
14.	Jamaal Franklin	11-12-13	87	1,952
15.	Lorrenzo Wade	07-08-09	92	1,918
16.	Will Connelly	75-76-77	82	1,901
17.	Malik Pope	15-16-17-18	124	1,869
18.	Kawhi Leonard	10-11	70	1,862
19.	Nathan Mensah	19-20-21-22-23	138	1,855
20.	Xavier Thames	12-13-14	97	1,833

## **Victories**

			since 19	775-76
Rk	Name	Years	GP	Wins
_1	Adam Seiko	19-20-21-22-23	146	113
2.	Skylar Spencer	13-14-15-16	144	109
3.	Nathan Mensah	19-20-21-22-23	138	105
	D.J. Gay	08-09-10-11	140	105
5.	Winston Shepard	13-14-15-16	139	104
_6	Chase Tapley	10-11-12-13	134	103
7.	Billy White	08-09-10-11	134	101
8.	Dakarai Allen	14-15-16-17	133	99
9.	Matt Mitchell	18-19-20-21	124	96
10.	Trey Kell	15-16-17-18	134	92
11.	Jordan Schakel	18-19-20-21	121	90
12.	Jeremy Hemsley	16-17-18-19	134	87
13.	Malik Pope	15-16-17-18	125	86
14.	Matt Shrigley	14-15-16-17	113	85
	Tim Shelton	08-09-10-11-12	109	85
	Richie Williams	06-07-08-09	127	85
17.	JJ O'Brien	13-14-15	105	80
	Kyle Spain	06-07-08-09	115	80
19.	James Rahon	11-12-13	100	78
20.	Leonard Allen	82-83-84-85	116	76

## Conference Victories

		since 1975-76		
Rk	Name	Years	CGP	Wins
_1	Adam Seiko	19-20-21-22-23	83	65
2.	Nathan Mensah	19-20-21-22-23	72	55
	Winston Shepard	13-14-15-16	70	55
	Skylar Spencer	13-14-15-16	70	55
5.	Aguek Arop	19-20-21-22-23	70	54
6.	Dakarai Allen	14-15-16-17	68	51
7.	Matt Mitchell	18-19-20-21	66	50
8.	Matt Shrigley	14-15-16-17	64	49

9.	Keshad Johnson	20-21-22-23	58	48
	Trey Kell	15-16-17-18	68	48
	Malik Pope	15-16-17-18	67	48
12.	Jordan Schakel	18-19-20-21	63	47
13.	Jeremy Hemsley	16-17-18-19	69	45
	D.J. Gay	08-09-10-11	64	45
15.	Trey Pulliam	20-21-22	51	43
	Billy White	08-09-10-11	56	43
17.	Lamont Butler	2021-22-23	51	41
	Chase Tapley	10-11-12-13	59	41
19.	JJ O'Brien	13-14-15	51	39
	Richie Williams	06-07-08-09	60	39

## **Win Shares**

			since 19	95-96
Rk	Name	Years	CGP	WS
1.	Billy White	08-09-10-11	134	18.4
2.	Chase Tapley	10-11-12-13	134	17.1
3.	Nathan Mensah	19-20-21-22	138	14.0
4.	Matt Mitchell	18-19-20-21	124	13.7
5.	Jordan Schakel	18-19-20-21	121	13.2
6.	Xavier Thames	12-13-14	97	13.1
7.	Brandon Heath	04-05-06-07	125	12.5
8.	Trey Kell	15-16-17-18	134	12.4
9.	Kyle Spain	06-07-08-09	115	12.2
10.	Skyler Spencer	13-14-15-16	144	12.0
11.	Kawhi Leonard	10-11	70	11.8

## **Division 1 Freshman Season Records**

### **Points**

Rk	Name	Points	Year
1.	Tony Ross	455	1987
2.	Jeremy Hemsley	443	2016
3.	Kawhi Leonard	433	2010
4.	Brandon Heath	413	2004
5.	Matt Mitchell	346	2018
6.	Jalen McDaniels	345	2018
	Eddy Gordon	345	1980
8.	Presnell Gilbert	338	1977
9.	Anthony Watson	319	1983
9.	Eddie Morris	319	1980

## **Scoring Average**

Rk	Name	PPG	Year
1.	Tony Ross	16.3	1987
2.	Presnell Gilbert	15.4	1977
3.	Brandon Heath	13.8	2004
4.	Eddie Morris	13.3	1980
5.	Eddy Gordon	12.8	1980
6.	Kawhi Leonard	12.7	2010
7.	Jeremy Hemsley	12.0	2016
8.	Myron Epps	11.8	1999
9.	Anthony Watson	11.4	1983
10.	Michael Cage	10.9	1981

### Rebounds

Rk	Name	Rebounds	Year
_1.	Michael Cage	355	1981
2.	Kawhi Leonard	336	2010
3.	Jalen McDaniels	248	2018
4.	Eddy Gordon	239	1980
5.	Zylan Cheatham	205	2016
6.	Marcus Slaughter	204	2004
7	Billy White	195	2008
8.	Nathan Mensah	187	2019
9.	Steve Copp	173	1973
10.	Tim Shelton	161	2009

## **Rebound Average**

Rk	Name	RPG	Year
1.	Michael Cage	13.1	1981
2.	Kawhi Leonard	9.9	2010
3.	Eddy Gordon	8.9	1980
4.	Jalen McDaniels	7.5	2018
5.	Marcus Slaughter	6.8	2004
6.	Steve Copp	6.7	1973
_7.	Presnell Gilbert	6.5	1977
8.	Billy White	5.9	2008
9.	Kyle Spain	5.6	2006
	Myron Epps	5.6	1999

## Assists

KK	Name	ASSISTS	<u>rear</u>
1.	Raymond King	150	1996
2.	Richie Williams	127	2006
3.	Mark Delsman	120	1974
4.	Bradley Jackson	101	2000
5.	Jason Hamilton	97	1993
6.	Chad Nelson	90	1994
7.	Anthony Watson	85	1983
8.	Tracy Dildy	73	1986
9.	Chase Tapley	72	2010
10.	Jeremy Hemsley	68	2016

## **Assist Average**

Rk	Name	APG	Year
_1	Raymond King	5.2	1996
2.	Mark Delsman	4.6	1974
3.	Richie Williams	3.8	2006
4.	Jason Hamilton	3.7	1993
5.	Bradley Jackson	3.6	2000
6.	Chad Nelson	3.2	1994
7.	Anthony Watson	3.0	1983
8.	Tracy Dildy	2.5	1986
9.	David Abramowitz	2.3	1999
10.	Chase Tapley	2.2	2010

### **Blocks**

Rk	Name	Blocks	Yea
1.	Skylar Spencer	51	2013
2.	Leonard Allen	45	1982
3.	Eddy Gordon	43	1980
4.	Nathan Mensah	39	2019
5.	Joe McNaull	32	1991
6.	Zylan Cheatham	26	2016
7.	Billy White	25	2008
	Evan Burns	25	2003
9.	Malik Pope	24	2015
10.	Kawhi Leonard	24	2010

### Steals

Rk	Name	Steals	Year
_1.	Raymond King	63	1996
2.	Richie Williams	58	2006
3.	Jason Hamilton	55	1993
4.	Kawhi Leonard	47	2010
	Billy White	47	2008
6.	Brandon Heath	41	2004
7.	Tracy Dildy	40	1986
8.	Bradley Jackson	38	2000
9.	Chase Tapley	37	2010
10.	Matt Mitchell	36	2018
	Chad Nelson	36	1994

## **Field Goals**

Rk	Name	FG	Year
_1.	Kawhi Leonard	166	2010
2.	Tony Ross	152	1987
3.	Eddy Gordon	149	1980
4.	Presnell Gilbert	148	1977
5.	Jeremy Hemsley	147	2016
6.	Brandon Heath	144	2004
	Eddie Morris	144	1980
8.	Anthony Watson	132	1983
9.	Jalen McDaniels	126	2018
10.	Billy White	118	2008

## **Field Goal Attempts**

Rk	Name .	FGA	Year
_1.	Brandon Heath	368	2004
2.	Kawhi Leonard	365	2010
3.	Tony Ross	364	1987
4.	Jeremy Hemsley	342	2016
5.	Eddie Morris	326	1980
6.	Presnell Gilbert	321	1977
7.	Anthony Watson	320	1983
8.	Eddy Gordon	312	1980
9.	Matt Mitchell	258	2018
10.	Myron Epps	241	1999

## Field Goal Percentage

min. 5 FGA per game

Rk	Name	Pct.	Year
_1.	Billy White	61.5	2008
2.	Jalen McDaniels	58.6	2018
3.	Michael Cage	55.8	1981
4.	Zylan Cheatham	52.8	2016
5.	Tim Shelton	50.2	2009
6.	Chase Tapley	50.0	2010
_7.	Kyle Spain	49.5	2006
8.	Evan Burns	49.2	2003
9.	Myron Epps	48.1	1999
10.	Eddy Gordon	47.8	1980

### **Three-Point Field Goals**

in existence since 1986-87 season

Rk	Name	3FGs	<u>Year</u>
_1.	Tony Ross	104	1987
2.	Matt Mitchell	49	2018
3.	Brandon Heath	48	2004
4.	Steve Sir	46	2003
5.	D.J. Gay	45	2008
6.	Jeremy Hemsley	42	2016
7.	Matt Shrigley	40	2014
8.	Chase Tapley	35	2010
9.	David Abramowitz	29	1999

10.	Jason Hamilton	28	1993

## **Three-Point Field Goal Attempts**

	in existence since 1986-8/ season		
Rk	Name	3FGA	Year
_1	Tony Ross	223	1987
2.	Brandon Heath	160	2004
3.	Matt Mitchell	137	2018
4.	D.J. Gay	121	2008
5.	Jeremy Hemsley	118	2016
6.	Steve Sir	114	2003
7.	Matt Shrigley	113	2014
8.	Chase Tapley	93	2010
9.	David Abramowitz	87	1999
10.	Robert Ringo	84	1992

### Three-Point Field Goal Pct.

Year 1993
1993
1994
1987
2003
2010
2008
2018
2016
2014
2018

#### Free Throws

1100	11110113		
Rk	Name	FT	Year
1.	Zylan Cheatham	111	2016
2.	Jeremy Hemsley	107	2016
3.	Jalen McDaniels	89	2018
4.	Kawhi Leonard	85	2010
5.	Brandon Heath	77	2004
6.	Myron Epps	76	1999
7.	Steve Copp	76	1973
8.	Matt Mitchell	65	2018
	Matt Thomas	65	2005
	Michael Caae	65	1981

#### **Free Throw Attempts** Rk Name

Rk	Name	. FTA	Year
1.	Zylan Cheatham	155	2016
2.	Myron Epps	147	1999
3.	Jeremy Hemsley	141	2016
4.	Kawhi Leonard	117	2010
5.	Jalen McDaniels	113	2018
	Steve Copp	113	1973
7.	Brandon Heath	110	2004
8.	Vincent Okotie	96	1999
9.	Matt Thomas	95	2005
10.	Kyle Spain	92	2006

## Free Throw Percentage min. 2.5 FTA per game

202 : 111 per game			
Name	Pct.	Year	
Jalen McDaniels	78.8	2018	
Matt Mitchell	76.5	2018	
Jeremy Hemsley	75.9	2016	
Michael Cage	75.6	1981	
Bradley Jackson	74.0	2000	
Chad Nelson	73.2	1994	
Kawhi Leonard	72.6	2010	
Marcus Slaughter	72.4	2004	
Zylan Cheatham	71.6	2016	
Richie Williams	71.6	2006	
	Name Jalen McDaniels Matt Mitchell Jeremy Hemsley Michael Cage Bradley Jackson Chad Nelson Kawhi Leonard Marcus Slaughter Zylan Cheatham	Name         Pct.           Jalen McDaniels         78.8           Matt Mitchell         76.5           Jeremy Hemsley         75.9           Michael Cage         75.6           Bradley Jackson         74.0           Chad Nelson         73.2           Kawhi Leonard         72.6           Marcus Slaughter         72.4           Zylan Cheatham         71.6	

## **Minutes Played**

since 1978-79 season

Rk	Name	Min.	Year
1.	Kawhi Leonard	1,064	2010
2.	Michael Cage	1,031	1981
3.	Raymond King	1,016	1996
4.	Jeremy Hemsley	1,014	2016
5.	Billy White	946	2008
6.	Richie Williams	935	2006

7.	Brandon Heath	897	2004
8.	Matt Mitchell	874	2018
	Jason Hamilton	874	1993
10.	Bradley Jackson	830	2000

## **Efficiency Points**

since 1978-79 season

Rk	Name	Points	Year
1.	Kawhi Leonard	597	2010
2.	Michael Cage	537	1981
3.	Jalen McDaniels	519	2018
4.	Eddy Gordon	453	1980
5.	Billy White	429	2008
6.	Zylan Cheatham	390	2016
7.	Marcus Slaughter	360	2004
8.	Matt Mitchell	350	2018
9.	Nathan Mensah	343	2019
10.	Jeremy Hemsley	339	2016

## Efficiency Average since 1978-79 season

	31110 1770 7	/ / JCuJUII	
Rk	Name	EPG	Year
1.	Michael Cage	19.89	1981
2.	Kawhi Leonard	17.55	2010
3.	Eddy Gordon	16.78	1980
4.	Jalen McDaniels	15.73	2018
5.	Billy White	13.00	2008
6.	Marcus Slaughter	12.00	2004
7.	Evan Burns	11.69	2003
8.	Kyle Spain	11.43	2006
9.	Matt Mitchell	10.61	2018
10.	Jason Hamilton	10.42	1993

## Points-Rebs.-Assists (PRA)

	SINCE 19/2	-/ 3 season	
Rk	Name	PRA	Year
1.	Kawhi Leonard	834	2010
2.	Michael Cage	661	1981
3.	Eddy Gordon	630	1980
4.	Jalen McDaniels	622	2018
5.	Jeremy Hemsley	600	2016
6.	Tony Ross	551	1987
7.	Brandon Heath	546	2004
8.	Zylan Cheatham	541	2016
9.	Matt Mitchell	534	2018
10.	Presnell Gilbert	516	1977

## **PRA Average**

since 1972-73 season

Rk	Name	PRAPG	Year
1.	Kawhi Leonard	24.53	2010
2.	Michael Cage	24.48	1981
3.	Presnell Gilbert	23.45	1977
4.	Eddy Gordon	23.33	1980
5.	Tony Ross	19.68	1987
6.	Jalen McDaniels	18.85	2018
	Steve Copp	18.31	1973
8.	Brandon Heath	18.20	2004
9.	Eddie Morris	18.08	1980
10.	Myron Epps	17.96	1999

## SAN DIEGO STATE SCHEDULE/RESULTS

**Record: 25-6** (Home: 15-1, Away: 8-2, Neutral: 2-3) **Mountain West: 15-3** (Home: 8-1, Away: 7-2)

	SDSU							San	Diego State High		
Date	NR	Opponent	SDSU	Result	W-L	Record	MW	Scorer	Rebounder	Assists	Attendance
Nov. 7	<b>19</b> /20	CAL STATE FULLERTON	W	80-57	W1	1-0		Trammell - 18	Mensah - 6	Butler - 6	11,934
Nov. 11	19/20	BRIGHAM YOUNG	W	82-75	W2	2-0		LeDee - 23	Mensah - 10	Butler, Trammell - 4	12,414
Nov. 15	17/19	at Stanford	W	74-62	W3	3-0		LeDee - 14	Mensah - 6	Butler, Trammell - 6	3,954
Nov. 21	17/19	#vs. Ohio State (D)	W	88-77	W4	4-0		Bradley - 18	four players - 5	Trammell - 4	2,400
Nov. 22	17/19	#vs. 14/12 Arizona	L	70-87	LI	4-1		Trammell - 21	Mensah - 7	Trammell - 2	2,400
Nov. 23	17/19	#vs. 9/9 Arkansas	ot-L	74-78	L2	4-2		Bradley - 23	Bradley, Johnson - 7	Trammell - 2	2,400
Nov. 29	24/24	UC IRVINE	W	72-69	W1	5-2		Mensah - 18	Bradley, Mensah - 6	Trammell - 5	12,414
Dec. 2	24/24	OCCIDENTAL	W	95-57	W2	6-2		Seiko - 20	Saunders - 8	Bradley - 8	12,115
Dec. 5	22/22	TROY	W	60-55	W3	7-2		Bradley - 19	Mensah - 9	Trammell - 4	12,038
Dec. 10	22/22	^vs. Saint Mary's (D)	L	61-68	LI	7-3		Bradley - 13	LeDee - 8	Arop, Trammell - 4	4,781
Dec. 12	rv/rv	KENNESAW STATE	W	88-54	W1	8-3		Parrish - 19	Mensah - 9	Bradley, Trammell - 4	11,532
Dec. 20	rv/rv	UC SAN DIEGO	W	62-46	W2	9-3		Trammell - 18	LeDee - 12	Trammell - 4	12,414
Dec. 28	rv/rv	*AIR FORCE	W	71-55	W3	10-3	1-0	Bradley - 27	Mensah - 7	Trammell - 5	12,414
Dec. 31	rv/rv	*at UNLY (D)	W	76-67	W4	11-3	2-0	Bradley - 23	Mensah - 11	Trammell - 5	7,249
Jan. 7	rv/rv	*at Wyoming (D)	W	80-75	W5	12-3	3-0	Butler - 23	LeDee - 9	Bradley, Seiko, Trammell - 3	4,346
Jan. 10	23/25	*NEVADA	W	74-65	W6	13-3	4-0	Bradley - 17	Bradley - 10	Butler, Trammell - 4	12,183
Jan. 14	23/25	*NEW MEXICO	L	67-76	LI	13-4	4-1	Bradley - 14	Johnson - 7	Bradley - 5	12,414
Jan. 18	rv/rv	*at Colorado State	ot-W	82-76	W1	14-4	5-1	Butler - 19	Johnson - 7	Bradley - 7	6,008
Jan. 21	rv/rv	*at Air Force	W	70-60	W2	15-4	6-1	Bradley, Johnson - 13	Johnson - 10	Parrish, Trammell - 2	1,489
Jan. 25	rv/rv	*UTAH STATE	W	85-75	W3	16-4	7-1	Seiko - 25	Johnson - 10	Butler, Trammell - 4	12,239
Jan. 28	rv/rv	*SAN JOSE STATE	W	72-51	W4	17-4	8-1	Johnson - 16	Johnson, Mensah - 8	Butler - 5	12,414
Jan. 31	22/rv	*at Nevada	L	66-75	LI	17-5	8-2	Bradley - 16	LeDee - 5	Butler - 5	9,357
Feb. 3	22/rv	*BOISE STATE	W	72-52	W1	18-5	9-2	Mensah - 17	Mensah - 6	Trammell - 7	12,414
Feb. 8	25/23	*at Utah State	W	63-61	W2	19-5	10-2	Bradley - 18	LeDee - 10	Butler - 5	8,765
Feb. 11	25/23	*UNLY	W	82-71	W3	20-5	11-2	Seiko - 18	Mensah - 11	Butler - 7	12,414
Feb. 15	21/20	*at Fresno State	W	45-43	W4	21-5	12-2	Bradley - 10	Johnson - 10	Bradley - 3	7,012
Feb. 21	22/20	*COLORADO STATE	W	77-58	W5	22-5	13-2	LeDee - 14	Johnson, Ledee - 6	Butler, Trammell - 5	12,414
Feb. 25	22/20	*at New Mexico	W	73-71	W6	23-5	14-2	Trammell - 18	Johnson - 10	Bradley - 7	15,431
Feb. 28	18/19	*at Boise State	L	60-66	LI	23-6	14-3	Bradley - 16	Bradley - 6	Mensah, Trammell - 2	12,208
March 4	18/19	*WYOMING	W	67-50	W1	24-6	15-3	LeDee - 21	LeDee - 8	Butler - 6	12,414
March 9	20/20	+vs. [8] Colorado State - MW QF	W	64-61	W2	25-6	15-3	Butler - 16	Johnson, Ledee - 8	LeDee - 3	
March 10	-	+vs. [5] San Jose State - MW SF							•		

Caps denotes home game. # - Maui Jim Maui Invitational (Lahaina, Maui). ^ - Jerry Colangelo Classic (Phoenix, Ariz.). \* — Mountain West Game. + - Mountain West Men's Basketball Championship (Thomas & Mack Center; Las Vegas, Nevada). SDSU NR - San Diego State national ranking (Associated Press and USA Today coaches polls at game time). Time to the right of opponent name indicates time remaining on a game-winning shot. D - Indicates game played during the afternoon.

**Record/Attendance Summary** 

+MW Championship

March 11

	G	W-L	Total	Average	High
Home	16	15-1	196,181	12,261	12,414 vs. Brigham Young (Nov. 11), UC Irvine (Nov. 29), UC San Diego (Dec. 20), Air Force (Dec. 28), New Mexico (Jan. 14), San
					Jose State (Jan. 28), Boise State (Feb. 3), UNLV (Feb. 11), Colorado State (Feb. 21), Wyoming (March 4)
Mountain West	9	8-1	111,320	12,369	12,414 vs. Air Force (Dec. 28), New Mexico (Jan. 14), San Jose State (Jan. 28), Boise State (Feb. 3), UNLY (Feb. 11), Colorado State
					(Feb. 21), Wyoming (March 4)
Away	10	8-2	75,810	7,581	15,431 at New Mexico (Feb. 25)
Mountain West	9	7-2	71,865	7,985	15,431 at New Mexico (Feb. 25)
Neutral	5	2-3	20,689	4,140	8,717 vs. Colorado State (March 9)
Total	31	25-6	280,481	9,047	15,431 at New Mexico (Feb. 25)
Mountain West	18	15-3	183,185	10,176	15,431 at New Mexico (Feb. 25)

Win	/ LOSS	: Mai	rgın																										
	1	2	3_	4	5	6	7	8	9	10	11	12	13	14	15	16	17	18	19	20	21	22	23	25	34	38	=<3	=<5	=<10
Win		3	2		2	1	1		2	2	2	1				2	1		1	1	1		1		1	1	5	6	12
Loss				1		1	1		2								1											1	5

OPPONENTS

## **SEASON STATISTICS**

Record: 25-6 (Home: 15-1, Away: 8-2, Neutral: 2-3)

							TOTAL			3-PTS						REBO	UNDS									
No.	Player	GP	GS	Min	Avg	FG	FGA	Pct	3FG	FGA	Pct	FT	FTA	Pct	Off	Def	Tot	Avg	PF	FO	Α	TO	Blk	Stl	Pts	Avg
20	BRADLEY, Matt	31	31	824	26.6	142	343	.414	49	130	.377	70	87	.805	21	97	118	3.8	46	1	68	45	8	22	403	13.0
12	TRAMMELL, Darrion	30	29	816	27.2	91	261	.349	38	125	.304	65	87	.747	8	58	66	2.2	44	0	105	52	4	42	285	9.5
05	BUTLER, Lamont	31	30	789	25.5	99	244	.406	32	96	.333	41	56	.732	12	66	78	2.5	85	1	99	62	2	49	271	8.7
13	LEDEE, Jaedon	31	1	558	18.0	84	166	.506	0	9	.000	79	103	.767	63	96	159	5.1	63	1	31	32	11	15	247	8.0
03	PARRISH, Micah	31	1	671	21.6	77	184	.418	41	102	.402	43	56	.768	23	77	100	3.2	59	1	21	33	10	26	238	7.7
00	JOHNSON, Keshad	31	31	682	22.0	92	170	.541	9	38	.237	43	70	.614	48	114	162	5.2	48	1	19	25	13	15	236	7.6
02	SEIKO, Adam	29	1	597	20.6	62	128	.484	51	104	.490	19	24	.792	8	35	43	1.5	31	0	21	20	1	11	194	6.7
31	MENSAH, Nathan	31	30	650	21.0	75	137	.547	1	2	.500	51	74	.689	66	111	177	5.7	65	3	17	35	47	23	202	6.5
33	AROP, Aguek	29	1	453	15.6	56	88	.636	1	4	.250	15	23	.652	32	45	77	2.7	54	0	24	22	16	18	128	4.4
21	BYRD, Miles	4	0	40	10.0	7	13	.538	2	7	.286	1	2	.500	0	2	2	0.5	3	0	6	4	0	2	17	4.3
11	JOHNSON JR, Demarsha	6	0	28	4.7	3	5	.600	0	0	.000	2	2	1.000	1	4	5	0.8	1	0	1	3	1	0	8	1.3
25	SAUNDERS, Elijah	13	0	88	6.8	5	18	.278	2	11	.182	2	6	.333	5	12	17	1.3	3	0	8	7	1	1	14	1.1_
14	ALGER, Cade	6	0	14	2.3	2	4	.500	2	4	.500	0	0	.000	0	2	2	0.3	1	0	0	0	0	0	6	1.0
04	BARNETT, Jared	7	0	25	3.6	1	7	.143	1	3	.333	0	0	.000	1	2	3	0.4	2	0	3	4	0	1	3	0.4
42	BROUGHTON, Triston	4	0	6	1.5	0	0	.000	0	0	.000	0	0	.000	0	0	0	0.0	1	0	0	0	0	0	0	0.0
24	BROUGHTON, Tyler	6	0	9	1.5	0	1	.000	0	1	.000	0	0	.000	0	1_	1	0.2	0	0	0	2	0	1	0	0.0
	TEAM														42	52	94	3.1	0			27			0	
SAN	DIEGO STATE	31				796	1,769	.450	229	636	.360	431	590	.731	330	774 1	,104	35.6	506	8	423	373	114	226	2,252	72.6
OPP	ONENTS	31				711	1,692	.420	203	681	.298	368	493	.746	260	695	955	30.8	561	12	337	415	89	202	1,993	64.3
	DE DV DEDIANC.		1.7		01		ОТ	T. 4																		
	RE BY PERIODS:		1 st		2nd		<u>OT</u>	Total																		
	DIEGO STATE		1,122		,106		24	-2,252																		
OPPO	NENTS		876	- 1	,095		22	-1,993																		

**Mountain West: 15-3** (Home: 8-1, Away: 7-2)

	TOTAL 3-PTS															PERO	UNDS									
No.	Player	GP	GS	Min	Avq	FG	FGA	Pct	3FG	FGA	Pct	FT	FTA	Pct	Off	Def	Tot	Avq	PF	FO	Α	TO	Blk	Stl	Pts	Avg
20	BRADLEY, Matt	18	18	498	27.7	91	213	.427	36	84	.429	41	55	.745	13	52	65	3.6	24	0	43	22	5	14	259	14.4
05	BUTLER, Lamont	18	17	460	25.6	56	142	.394	20	59	.339	23	28	.821	9	38	47	2.6	52	1	60	40	0	24	155	8.6
00	JOHNSON, Keshad	18	18	420	23.3	55	103	.534	6	22	.273	25	41	.610	28	76	104	5.8	28	0	9	13	10	10	141	7.8
13	LEDEE, Jaedon	18	0	321	17.8	50	90	.556	0	5	.000	41	53	.774	37	54	91	5.1	37	1	12	13	6	7	141	7.8
12	TRAMMELL, Darrion	18	17	476	26.4	46	138	.333	20	70	.286	28	42	.667	4	27	31	1.7	22	0	63	35	3	19	140	7.8
03	PARRISH, Micah	18	0	385	21.4	43	102	.422	21	50	.420	26	32	.813	19	45	64	3.6	40	1	14	19	6	13	133	7.4
02	SEIKO, Adam	17	1	371	21.8	38	79	.481	35	66	.530	9	12	.750	4	18	22	1.3	20	0	14	13	0	6	120	7.1
31	MENSAH, Nathan	18	18	382	21.2	41	78	.526	0	1	.000	32	45	.711	43	59	102	5.7	37	1	12	17	27	10	114	6.3
33	AROP, Aguek	17	1_	269	15.8	32	53	.604	1	2	.500	12	15	.800	19	29	48	2.8	31	0	- 11	14	13	9	77	4.5
25	SAUNDERS, Elijah	7	0	22	3.1	1	3	.333	0	2	.000	0	1	.000	1	4	5	0.7	1	0	1	1	0	1	2	0.3
04	BARNETT, Jared	4	0	5	1.3	0	2	.000	0	1	.000	0	0	.000	0	0	0	0.0	0	0	0	0	0	0	0	0.0
24	BROUGHTON, Tyler	4	0	5	1.3	0	1	.000	0	1	.000	0	0	.000	0	0	0	0.0	0	0	0	0	0	0	0	0.0
42	BROUGHTON, Triston	3	0	4	1.3	0	0	.000	0	0	.000	0	0	.000	0	0	0	0.0	1	0	0	0	0	0	0	0.0
11	JOHNSON JR, Demarsha	3	0	4	1.3	0	0	.000	0	0	.000	0	0	.000	0	1	1	0.3	0	0	0	0	0	0	0	0.0
14	ALGER, Cade	3	0	3	1.0	0	0	.000	0	0	.000	0	0	.000	0	0	0	0.0	0	0	0	0	0	0	0	0.0
	TEAM														22	30	52	3.1	0			22			0	
SAN	DIEGO STATE	18				453	1004	.451	139	363	.383	237	324	.731	199	433	632	35.1	293	4	239	209	70	113	1,282	71.2
OPP	ONENTS	18				407	961	.424	120	404	.297	213	280	.761	153	375	528	29.3	304	7	205	209	49	110	1,147	63.7
	RE BY PERIODS:		<u>1 st</u>		<u>2nd</u>		<u>OT</u>	<u>Total</u>																		
SAN	DIEGO STATE		652		613		17	-1,282																		

11

-1,147

499

637

OPPONENTS

OPPONENTS

## **HOME/AWAY STATISTICS**

419

457

548

22

-1,027

547

-966

Home: 15-1

							TOTAL			3-PTS						REBO	OUNDS	,								
No.	Player	GP	GS	Min	Avg	FG	FGA	Pct	3FG	FGA	Pct	FT	FTA	Pct	Off	Def	Tot	Avg	PF	FO	Α	TO	Blk	Stl	Pts	Avg
20	BRADLEY, Matt	16	16	405	25.3	65	155	.419	23	60	.383	32	40	.800	11	44	55	3.4	23	0	38	21	6	8	185	11.6
12	TRAMMELL, Darrion	15	14	412	27.5	46	123	.374	23	63	.365	25	33	.758	5	29	34	2.3	24	0	57	26	3	16	140	9.3
02	SEIKO, Adam	15	1	304	20.3	43	86	.500	39	72	.542	12	13	.923	6	18	24	1.6	12	0	- 11	9	0	7	137	9.1
13	LEDEE, Jaedon	16	1	306	19.1	48	90	.533	0	7	.000	48	63	.762	33	49	82	5.1	30	0	20	16	6	7	144	9.0
31	MENSAH, Nathan	16	15	342	21.4	51	83	.614	1	1	1.000	36	49	.735	32	65	97	6.1	26	1	7	17	21	14	139	8.7
00	JOHNSON, Keshad	16	16	345	21.6	50	92	.543	3	19	.158	23	42	.548	28	53	81	5.1	22	0	14	12	7	9	126	7.9
05	BUTLER, Lamont	16	15	386	24.1	46	105	.438	14	47	.298	15	22	.682	5	40	45	2.8	49	0	68	37	1	36	121	7.6
03	PARRISH, Micah	16	1	331	20.7	39	98	.398	20	54	.370	21	29	.724	14	37	51	3.2	24	0	- 11	18	5	16	119	7.4
21	BYRD, Miles	4	0	40	10.0	7	13	.538	2	7	.286	1	2	.500	0	2	2	0.5	3	0	6	4	0	2	17	4.3
33	AROP, Aguek	14	1	166	11.9	20	32	.625	1	2	.500	6	12	.500	12	18	30	2.1	17	0	12	5	8	7	47	3.4
11	JOHNSON JR, Demarsha	6	0	28	4.7	3	5	.600	0	0	.000	2	2	1.000	1	4	5	0.8	1	0	1	3	1	0	8	1.3
25	SAUNDERS, Elijah	11	0	81	7.4	5	16	.313	2	10	.200	2	6	.333	5	12	17	1.5	2	0	8	6	1	1	14	1.3
14	ALGER, Cade	6	0	14	2.3	2	4	.500	2	4	.500	0	0	.000	0	2	2	0.3	1	0	0	0	0	0	6	1.0
04	BARNETT, Jared	7	0	25	3.6	1	7	.143	1_	3	.333	0	0	.000	1	2	3	0.4	2	0	3	4	0	1_	3	0.4
42	BROUGHTON, Triston	4	0	6	1.5	0	0	.000	0	0	.000	0	0	.000	0	0	0	0.0	1	0	0	0	0	0	0	0.0
24	BROUGHTON, Tyler	6	0	9	1.5	0	1	.000	0	1	.000	0	0	.000	0	1	1	0.2	0	0	0	2	0	1	0	0.0
	TEAM														18	32	50	3.1	0			11_			0	
SAN	DIEGO STATE	16				426	910	.468	131	350	.374	223	313	.712	171	408	579	36.2	237	1	256	191	59	125	1,206	75.4
OPP	ONENTS	16				351	873	.402	102	357	.286	162	224	.723	134	338	472	29.5	289	4	164	231	32	108	966	60.4
	RE BY PERIODS: DIEGO STATE		<u>1 st</u> 606		<u>2nd</u> 600	<u>To</u> -1,2	<u>tal</u> 206																			

Away/Neutral: 10-5 (Away: 8-2, Neutral: 2-3)

						TOTAL			3-PTS						KFRO	UNDS									
No.	Player	GP GS	Min_	Avg	FG	FGA	Pct	3FG	FGA	Pct	FT	FTA	Pct	Off	Def	Tot	Avg	PF	FO	Α	TO	Blk	Stl	Pts	Avg
20	BRADLEY, Matt	15 15	419	27.9	77	188	.410	26	70	.371	38	47	.809	10	53	63	4.2	23	1	30	24	2	14	218	14.5
05	BUTLER, Lamont	15 15	403	26.9	53	139	.381	18	49	.367	26	34	.765	7	26	33	2.2	36	1	31	25	1	13	150	10.0
12	TRAMMELL, Darrion	15 15	5 404	26.9	45	138	.326	15	62	.242	40	54	.741	3	29	32	2.1	20	0	48	26	1	26	145	9.7
03	PARRISH, Micah	15 0	340	22.7	38	86	.442	21	48	.438	22	27	.815	9	40	49	3.3	35	1	10	15	5	10	119	7.9
00	JOHNSON, Keshad	15 15	337	22.5	42	78	.538	6	19	.316	20	28	.714	20	61	81	5.4	26	1	5	13	6	6	110	7.3
13	LEDEE, Jaedon	15 0	252	16.8	36	76	.474	0	2	.000	31	40	.775	30	47	77	5.1	33	1	-11	16	5	8	103	6.9
33	AROP, Aguek	15 0	287	19.1	36	56	.643	0	2	.000	9	- 11	.818	20	27	47	3.1	37	0	12	17	8	-11	81	5.4
31	MENSAH, Nathan	15 15	308	20.5	24	54	.444	0	1	.000	15	25	.600	34	46	80	5.3	39	2	10	18	26	9	63	4.2
02	SEIKO, Adam	14 0	293	20.9	19	42	.452	12	32	.375	7	- 11	.636	2	17	19	1.4	19	0	10	- 11	1	4	57	4.1
25	SAUNDERS, Elijah	2 0	) 7	3.5	0	2	.000	0	1	.000	0	0	.000	0	0	0	0.0	1	0	0	1	0	0	0	0.0
	TEAM													24	20	44	3.1	0			16			0	
SAN	DIEGO STATE	15			370	859	.431	98	286	.343	208	277	.751	159	366	525	35.0	269	7	167	182	55	101	1,046	69.7
OPP	ONENTS	15			360	819	.440	101	324	.312	206	269	.766	126	357	483	32.2	272	8	173	184	57	94	1,027	68.5
SCO	RE BY PERIODS:	1	st	2nd		<u>0T</u>	<u>Total</u>																		
SAN	DIEGO STATE	5	16	506		24	-1,046																		

## **WIN/LOSS STATISTICS**

Wins: 25

							TOTAL			3-PTS						REBO	UNDS									
No.	Player	GP	GS	Min	Avg	FG	FGA	Pct	3FG	FGA	Pct	FT	FTA	Pct	Off	Def	Tot	Avg	PF	FO	Α	TO	Blk	Stl	Pts	Avg
20	BRADLEY, Matt	25	25	649	26.0	111	257	.432	41	98	.418	53	67	.791	17	73	90	3.6	36	1	59	34	8	17	316	12.6
12	TRAMMELL, Darrion	24	23	647	27.0	70	194	.361	34	94	.362	49	64	.766	8	50	58	2.4	33	0	91	43	4	34	223	9.3
05	BUTLER, Lamont	25	24	647	25.9	86	201	.428	29	83	.349	31	41	.756	11	55	66	2.6	66	0	86	47	2	43	232	9.3
13	LEDEE, Jaedon	25	1	449	18.0	73	138	.529	0	9	.000	70	92	.761	56	81	137	5.5	50	1	26	24	10	10	216	8.6
03	PARRISH, Micah	25	1	531	21.2	65	151	.430	35	81	.432	31	41	.756	20	64	84	3.4	46	1	19	26	9	24	196	7.8
00	JOHNSON, Keshad	25	25	545	21.8	72	142	.507	8	34	.235	36	57	.632	41	92	133	5.3	34	0	17	23	11	11	188	7.5
02	SEIKO, Adam	23	1	481	20.9	54	112	.482	45	90	.500	15	19	.789	7	27	34	1.5	25	0	18	14	1	7	168	7.3
31	MENSAH, Nathan	25	24	531	21.2	63	118	.534	1	1	1.000	46	68	.676	54	96	150	6.0	43	0	14	25	41	19	173	6.9
21	BYRD, Miles	4	0	40	10.0	7	13	.538	2	7	.286	1	2	.500	0	2	2	0.5	3	0	6	4	0	2	17	4.3
33	AROP, Aguek	24	1	343	14.3	42	71	.592	1	3	.333	9	15	.600	27	38	65	2.7	45	0	18	19	13	15	94	3.9
11	JOHNSON JR, Demarsha	6	0	28	4.7	3	5	.600	0	0	.000	2	2	1.000	1	4	5	0.8	1	0	1_	3	1	0	8	1.3
25	SAUNDERS, Elijah	11	0	80	7.3	5	16	.313	2	10	.200	2	6	.333	5	10	15	1.4	2	0	7	7	1	1	14	1.3
14	ALGER, Cade	6	0	14	2.3	2	4	.500	2	4	.500	0	0	.000	0	2	2	0.3	1	0	0	0	0	0	6	1.0
04	BARNETT, Jared	7	0	25	3.6	1	7	.143	1	3	.333	0	0	.000	1	2	3	0.4	2	0	3	4	0	1	3	0.4
42	BROUGHTON, Triston	4	0	6	1.5	0	0	.000	0	0	.000	0	0	.000	0	0	0	0.0	1	0	0	0	0	0	0	0.0
24	BROUGHTON, Tyler	6	0	9	1.5	0	1	.000	0	1	.000	0	0	.000	0	1	1	0.2	0	0	0	2	0	1	0	0.0
	TEAM														31	42	73	3.0	0			22			0	
SAN	DIEGO STATE	25				654	1,430	.457	201	518	.388	345	474	.728	279	639	918	36.7	388	3	365	297	101	185	1,854	74.2
OPP	ONENTS	25				554	1,365	.406	165	569	.290	270	362	.746	211	534	745	29.8	452	8	281	337	72	159	1,543	61.7
	DE DV DEDIGDS																									
	RE BY PERIODS:		1st		<u>2nd</u>		<u>OT</u>		<u>tal</u>																	
	DIEGO STATE-		931		906		17	,	354																	
OPPC	NENTS		685		847		11	-1,:	543																	

## Losses: 6

							TOTAL			3-PTS						REBO	UNDS									
No.	Player	GP G	S	Min	Avg	FG	FGA	Pct	3FG	FGA	Pct	FT	FTA	Pct	Off	Def	Tot	Avg	PF	FO	Α	TO	Blk	Stl	Pts	Avg
20	BRADLEY, Matt	6	6	175	29.2	31	86	.360	8	32	.250	17	20	.850	4	24	28	4.7	10	0	9	-11	0	5	87	14.5
12	TRAMMELL, Darrion	6	6	169	28.2	21	67	.313	4	31	.129	16	23	.696	0	8	8	1.3	- 11	0	14	9	0	8	62	10.3
00	JOHNSON, Keshad	6	6	137	22.8	20	28	.714	1	4	.250	7	13	.538	7	22	29	4.8	14	1	2	2	2	4	48	8.0
03	PARRISH, Micah	6	0	140	23.3	12	33	.364	6	21	.286	12	15	.800	3	13	16	2.7	13	0	2	7	1	2	42	7.0
33	AROP, Aguek	5	0	110	22.0	14	17	.824	0	1	.000	6	8	.750	5	7	12	2.4	9	0	6	3	3	3	34	6.8
05	BUTLER, Lamont	6	6	142	23.7	13	43	.302	3	13	.231	10	15	.667	1	11	12	2.0	19	1	13	15	0	6	39	6.5
13	LEDEE, Jaedon	6	0	109	18.2	11	28	.393	0	0	.000	9	11	.818	7	15	22	3.7	13	0	5	8	1	5	31	5.2
31	MENSAH, Nathan	6	6	119	19.8	12	19	.632	0	1	.000	5	6	.833	12	15	27	4.5	22	3	3	10	6	4	29	4.8
02	SEIKO, Adam	6	0	116	19.3	8	16	.500	6	14	.429	4	5	.800	1	8	9	1.5	6	0	3	6	0	4	26	4.3
25	SAUNDERS, Elijah	2	0	8	4.0	0	2	.000	0	1	.000	0	0	.000	0	2	2	1.0	1	0	1	0	0	0	0	0.0
	TEAM														11	10	21	3.5	0			5			0	
SAN	DIEGO STATE	6				142	339	.419	28	118	.237	86	116	.741	51	135	186	31.0	118	5	58	76	13	41	398	66.3
<u>OPP</u>	ONENTS	6				157	327	.480	38	112	.339	98	131	.748	49	161	210	35.0	109	4	56	78	17	43	450	<b>75.0</b>
sco	DE BY DEDIONS.		1		2nd		ОТ	т.	.eal																	

SCORE BY PERIODS:	<u>1 s t</u>	<u>2nd</u>	<u> </u>	<u>Total</u>
SAN DIEGO STATE	191	200	7	-398
OPPONENTS	191	248	11	-450

## **2022 MAUI JIM MAUI INVITATIONAL TOURNAMENT**

**Record: 1-2** (Neutral: 1-2)

							TOTAL			3-PTS						REBO	UNDS									
No.	Player	GP	GS	Min	Avg	FG	FGA	Pct	3FG	FGA	Pct	FT	FTA	Pct	Off	Def	Tot	Avg	PF	FO	Α	TO	Blk	Stl	Pts	Avg
20	BRADLEY, Matt	3	3	76	25.3	16	39	.410	5	15	.333	9	- 11	.818	1	10	- 11	3.7	8	1	2	5	0	3	46	15.3
12	TRAMMELL, Darrion	3	3	87	29.0	12	37	.324	2	14	.143	14	17	.824	0	6	6	2.0	5	0	8	4	0	6	40	13.3
05	BUTLER, Lamont	3	3	77	25.7	- 11	29	.379	1	6	.167	5	7	.714	0	4	4	1.3	8	0	4	8	0	3	28	9.3
03	PARRISH, Micah	3	0	76	25.3	10	19	.526	5	14	.357	2	3	.667	0	10	10	3.3	5	0	2	4	0	2	27	9.0
00	JOHNSON, Keshad	3	3	74	24.7	9	16	.563	0	2	.000	6	9	.667	6	-11	17	5.7	8	1	3	2	1	0	24	8.0
33	AROP, Aguek	3	0	63	21.0	8	10	.800	0	1	.000	3	4	.750	3	7	10	3.3	6	0	3	2	1	1	19	6.3
02	SEIKO, Adam	3	0	59	19.7	6	9	.667	2	5	.400	4	4	1.000	0	8	8	2.7	2	0	1	4	0	2	18	6.0
13	LEDEE, Jaedon	3	0	50	16.7	5	17	.294	0	0	.000	7	8	.875	2	7	9	3.0	7	0	2	2	1	3	17	5.7
31	MENSAH, Nathan	3	3	59	19.7	5	8	.625	0	0	.000	3	4	.750	6	10	16	5.3	9	1	1	3	5	3	13	4.3
25	SAUNDERS, Elijah	1	0	4	4.0	0	2	.000	0	1	.000	0	0	.000	0	0	0	0.0	1	0	0	0	0	0	0	0.0
	TEAM														7	3	10	3.3	0			1			0	
SAN	DIEGO STATE	3				82	186	.441	15	58	.259	53	67	.791	25	76	101	33.7	59	3	26	35	8	23	232	77.3
OPP	ONENTS	3				86	184	.467	19	59	.322	51	67	.761	27	88	115	38.3	62	2	33	43	11	19	242	80.7

 SCORE BY PERIODS:
 1st
 2nd
 OT
 Total

 SAN DIEGO STATE
 105
 120
 7
 -232

 OPPONENTS
 89
 142
 11
 -242

## **2022 JERRY COLANGELO CLASSIC**

**Record: 0-1** (Neutral: 0-1)

							TOTAL			3-PTS						REBO	UNDS									
No.	Player	GP	GS	Min	Avg	FG	FGA	Pct	3FG	FGA	Pct	FT	FTA	Pct	Off	Def	Tot	Avg	PF	FO	Α	TO	Blk	Stl	Pts	Avg
20	BRADLEY, Matt	1	1	29	29.0	4	13	.308	0	4	.000	5	5	1.000	1	4	5	5.0	2	0	0	3	0	0	13	13.0
00	JOHNSON, Keshad	1	1	21	21.0	5	6	.833	1	2	.500	1	1	1.000	1	3	4	4.0	0	0	0	0	0	1	12	12.0
05	BUTLER, Lamont	1	1	30	30.0	3	7	.429	0	1	.000	5	8	.625	0	3	3	3.0	2	0	2	0	0	1	11	11.0
12	TRAMMELL, Darrion	1	1	27	27.0	3	11	.273	1	4	.250	0	1	.000	0	2	2	2.0	3	0	4	2	0	0	7	7.0
33	AROP, Aguek	1	0	21	21.0	3	5	.600	0	0	.000	0	0	.000	3	0	3	3.0	2	0	4	1	1	1	6	6.0
31	MENSAH, Nathan	1	1	19	19.0	2	4	.500	0	0	.000	0	0	.000	2	2	4	4.0	5	1	0	2	1	0	4	4.0
03	PARRISH, Micah	1	0	19	19.0	1	4	.250	1	2	.500	1	2	.500	0	1	1	1.0	1	0	0	1	0	0	4	4.0
13	LEDEE, Jaedon	1	0	18	18.0	2	4	.500	0	0	.000	0	0	.000	3	5	8	8.0	2	0	1	2	0	0	4	4.0
02	SEIKO, Adam	1	0	16	16.0	0	2	.000	0	2	.000	0	1	.000	0	1	1	1.0	2	0	0	1	0	0	0	0.0
	TEAM														2	2	4	4.0	0			1			0	
SAN	DIEGO STATE	1				23	56	.411	3	15	.200	12	18	.667	12	23	35	35.0	19	1	11	13	2	3	61	61.0
OPP	ONENTS	1				24	49	.490	6	18	.333	14	20	.700	5	27	32	32.0	24	1	8	11	3	9	68	68.0

 SCORE BY PERIODS:
 1st
 2nd
 Total

 SAN DIEGO STATE
 35
 26
 -61

 OPPONENTS
 35
 33
 -68

## **QUADRANT 1 & 2 GAMES**

Record: 9-6 (Home: 3-1, Away: 5-2, Neutral: 1-3)

							TOTAL			3-PTS						REBO	UNDS									
No.	Player	GP	GS	Min	Avg	FG	FGA	Pct	3FG	FGA	Pct	FT	FTA	Pct	Off	Def	Tot	Avg	PF	FO	Α	TO	Blk	Stl	Pts	Avg
20	BRADLEY, Matt	15	15	410	27.3	70	190	.368	24	76	.316	38	49	.776	10	54	64	4.3	31	1	31	25	2	12	202	13.5
12	TRAMMELL, Darrion	15	15	411	27.4	44	136	.324	16	65	.246	42	58	.724	2	29	31	2.1	23	0	54	27	0	21	146	9.7
05	BUTLER, Lamont	15	15	384	25.6	49	123	.398	15	39	.385	24	33	.727	3	26	29	1.9	43	1	44	32	1	17	137	9.1
03	PARRISH, Micah	15	0	331	22.1	41	89	.461	19	48	.396	19	26	.731	14	37	51	3.4	32	1	8	16	3	9	120	8.0
00	JOHNSON, Keshad	15	15	345	23.0	48	81	.593	4	17	.235	17	28	.607	23	53	76	5.1	22	1	8	-11	7	9	117	7.8
13	LEDEE, Jaedon	15	0	257	17.1	38	74	.514	0	4	.000	24	30	.800	18	46	64	4.3	33	1	12	10	3	7	100	6.7
02	SEIKO, Adam	15	0	306	20.4	29	56	.518	23	46	.500	15	19	.789	4	19	23	1.5	17	0	9	14	0	4	96	6.4
33	AROP, Aguek	14	0	257	18.4	36	52	.692	1	2	.500	9	- 11	.818	16	25	41	2.9	29	0	14	13	7	9	82	5.9
31	MENSAH, Nathan	15	15	332	22.1	30	53	.566	0	1	.000	23	32	.719	30	49	79	5.3	37	3	8	17	22	10	83	5.5
25	SAUNDERS, Elijah	4	0	13	3.3	1	4	.250	0	2	.000	0	0	.000	0	3	3	0.8	2	0	1	1	0	0	2	0.5
04	BARNETT, Jared	1	0	1	1.0	0	0	.000	0	0	.000	0	0	.000	0	0	0	0.0	0	0	0	0	0	0	0	0.0
11	JOHNSON JR, Demarsha	1	0	1	1.0	0	0	.000	0	0	.000	0	0	.000	0	1	1	1.0	0	0	0	0	0	0	0	0.0
14	ALGER, Cade	1	0	1	1.0	0	0	.000	0	0	.000	0	0	.000	0	0	0	0.0	0	0	0	0	0	0	0	0.0
24	BROUGHTON, Tyler	1	0	1	1.0	0	0	.000	0	0	.000	0	0	.000	0	0	0	0.0	0	0	0	0	0	0	0	0.0
	TEAM														23	27	50	3.3	0			16			0	
SAN	DIEGO STATE	15				386	858	.450	102	300	.340	211	286	.738	143	369	512	34.1	269	8	189	182	45	98	1085	72.3
OPP	ONENTS	15				369	839	.440	100	327	.306	218	291	.749	132	355	487	32.5	280	8	167	182	49	95	1056	70.4

 SCORE BY PERIODS:
 1st
 2nd
 OT
 Total

 SAN DIEGO STATE
 541
 520
 24
 -1,085

 OPPONENTS
 454
 580
 22
 -1,056

## **2023 MOUNTAIN WEST TOURNAMENT**

**Record: 1-0** (Neutral: 1-0)

						TOTAL			3-PTS						REBO	UNDS									
No.	Player	GP GS	Min	Avg	FG	FGA	Pct	3FG	FGA	Pct	FT	FTA	Pct	Off	Def	Tot	Avg	PF	FO	Α	TO	Blk	Stl	Pts	Avg
05	BUTLER, Lamont	1 1	33	33.0	5	14	.357	2	6	.333	4	5	.800	2	3	5	5.0	1	0	1	1	0	0	16	16.0
20	BRADLEY, Matt	1 1	22	22.0	4	8	.500	1	1	1.000	4	4	1.000	0	2	2	2.0	1	0	2	0	0	0	13	13.0
13	LEDEE, Jaedon	1 0	19	19.0	3	5	.600	0	0	.000	4	6	.667	5	3	8	8.0	2	0	3	5	3	0	10	10.0
00	JOHNSON, Keshad	1 1	23	23.0	4	8	.500	0	1	.000	0	0	.000	1	7	8	8.0	2	0	1	2	0	1	8	8.0
02	SEIKO, Adam	1 0	26	26.0	3	6	.500	1	4	.250	0	0	.000	0	1	1	1.0	1	0	1	1	1	0	7	7.0
03	PARRISH, Micah	1 0	24	24.0	1	5	.200	1	4	.250	3	4	.750	0	4	4	4.0	1	0	1	0	2	1	6	6.0
31	MENSAH, Nathan	1 1	16	16.0	1	2	.500	0	0	.000	2	4	.500	2	2	4	4.0	3	0	0	2	1	1	4	4.0
33	AROP, Aguek	1 0	17	17.0	0	2	.000	0	0	.000	0	0	.000	1	1	2	2.0	2	0	1	1	1	1	0	0.0
12	TRAMMELL, Darrion	1 1	20	20.0	0	5	.000	0	3	.000	0	1	.000	1	4	5	5.0	0	0	2	1	1	1	0	0.0
	TEAM													2	1	3	3.0	0			0			0	
SAN	DIEGO STATE	1			21	55	.382	5	19	.263	17	24	.708	14	28	42	42.0	13	0	12	13	9	5	64	64.0
OPP	ONENTS	1			22	57	.386	5	17	.294	12	14	.857	8	24	32	32.0	18	0	11	10	6	8	61	61.0

 SCORE BY PERIODS:
 1st
 2nd
 Total

 SAN DIEGO STATE
 27
 37
 -64

 OPPONENTS
 25
 36
 -61

## **TEAM GAME-BY-GAME**

Opponent	Site/Date	FG-FGA	Pct	3P-3PA	Pct	FT-FTA	Pct	Off-Def	Tot	PF	AT	TO	ST	BS	1st-2nd	Pts
at (19/20) SDSU	H	28-52	.538	8-18	.444	16-23	.696	5-25	30	16	18	12	12	1	32-48	80
Cal State Fullerton	11/7	20-51	.392	4-22	.182	13-17	.765	8-23	31	20	6	18	6		25-32	57
at (19/20) SDSU	H	26-65	.400	4-14	.286	26-37	.703	14-25	39	19	15	10	16	4	36-46	82
Brigham Young	11/11	28-61	.459	9-26	.346	10-16	.625	10-27	37	26	10	20	5		40-35	75
(17/19) SDSU	A	26-51	.510	8-21	.381	14-18	.778	3-24	27	21	15	11	9	2	41-33	74
at Stanford	11/15	21-52	.404	4-18	.222	16-24	.667	12-20	32	19	10	17		4	30-32	62
(17/19) SDSU	N	31-61	.508	10-21	.476	16-20	.800	7-30	37	16	14	7	3	5	37-51	88
vs. Ohio State	11/21	28-66	.424	7-22	.318	14-15	.933	8-26	34	20	9	8	4	4	26-51	77
(17/19) SDSU	N	24-63	.381	3-19	.158	19-24	.792	11-19	30	20	4	13	11	1	33-37	70
vs. (14/12) Arizona	11/22	34-58	.586	9-20	.450	10-14	.714	9-32	41	22	16	19	6		37-50	87
(17/19) SDSU	N	27-63	.435	2-18	.111	18-23	.783	7-27	34	23	8	15	9	2	35-32-7	74
vs. (9/9) Arkansas	11/23	24-60	.400	3-17	.176	27-38	.711	10-30	40	20	8	16	9	3	26-41-11	78
at (24/24) SDSU	H	27-58	.466	6-21	.286	12-20	.600	10-24	34	15	16	14	9	3	32-40	72
UC Irvine	11/29	25-56	.446	7-17	.412	12-14	.857	7-24	31	19	13	16	7	1	30-39	69
at (24/24) SDSU	H	35-67	.522	19-37	.514	6-11	.545	15-26	41	4	26	12	5	4	59-36	95
Occidental	12/2	24-57	.421	7-21	.333	2-2	1.000	5-21	26	14	15	17	7	2	29-28	57
at (22/22) SDSU	H	22-53	.415	4-22	.182	12-13	.923	11-26	37	13	12	17	9	1	29-31	60
Troy	12/5	19-58	.328	9-28	.321	8-11	.727	13-19	32	16	10	17	7	2	33-22	55
(22/22) SDSU vs. Saint Mary's	N 12/10	23-56 24-49	.411 .490	3-15 6-18	.200 .333	12-18 14-20	.667 .700	12-23 5-27	35 32	19 24	11 8	13 11	3	2	35-26 35-33	61 68
at (rv/rv) SDSU	H	31-61	.508	8-24	.333	18-25	.720	9-30	39	21	21	22	13	3	39-49	88
Kennesaw State	12/12	17-49	.347	8-23	.348	12-20	.600	6-22	28	25	12	21	9	2	25-29	54
at (rv/rv) SDSU	H	22-61	.361	10-24	.417	8-10	.800	13-34	47	13	12	15	9	7	35-27	62
UC San Diego	12/20	18-57	.316	5-28	.179	5-8	.625	6-25	31	14	4	16	12	2	16-30	46
at (rv/rv) SDSU	H	24-49	.490	11-23	.478	12-18	.667	9-21	30	13	10	14	8	5	36-35	71
Air Force	12/28	21-49	.429	8-22	.364	5-5	1.000	6-14	20	16	15	15	7	2	23-32	55
(rv/rv) SDSU	A	23-51	.451	11-21	.524	19-27	.704	14-25	39	16	8	22	8	4	44-32	76
at UNLV	12/31	22-60	.367	10-36	.278	13-15	.867	13-15	28	26	15	15		3	33-34	67
(rv/rv) SDSU at Wyoming	A 1/7	29-58 26-45	.500 .578	12-26 10-22	.462 .455	10-12 13-16	.833 .813	11-18 4-20	29 24	20 12	14 11	10 14	8	2 2	43-37 42-33	80 75
at (23/25) SDSU	H	25-50	.500	8-21	.381	16-20	.800	7-26	33	15	18	12	6	3	44-30	74
(rv/rv) Nevada	1/10	23-58	.397	5-25	.200	14-18	.778	8-21	29	18	9	8	9	1	27-38	65
at (23/25) SDSU	H	25-59	.424	6-24	.250	11-21	.524	8-27	35	20	14	12	6	3	28-39	67
(rv/rv) New Mexico	1/14	27-58	.466	6-18	.333	16-22	.727	7-29	36	15	5	12	8	1	38-38	76
(rv/rv) SDSU	A	29-64	.453	7-19	.368	17-25	.680	14-24	38	17	17	10	10	4	28-37-17	82
at Colorado State	1/18	26-57	.456	11-29	.379	13-15	.867	7-25	32	23	19	14	7	8	34-31-11	76
(rv/rv) SDSU at Air Force	A 1/21	22-57 24-52	.386 .462	4-15 8-26	.267 .308	22-23 4-10	.957 .400	15-30 4-21	45 25	17 19	6 14	8	1	4	39-31 24-36	70 60
at (rv/rv) SDSU	H	28-58	.483	12-22	.545	17-20	.850	13-20	33	10	18	9	6	1	42-43	85
Utah State	1/25	29-61	.475	11-33	.333	6-10	.600	12-18	30	17	16	10	5	3	27-48	75
at (rv/rv) SDSU	H	27-58	.466	5-16	.313	13-22	.591	11-23	34	17	12	3	3	3	33-39	72
San Jose State	1/28	17-49	.347	4-19	.211	13-18	.722	11-25	36	19	9	13	1		14-37	51

## **TEAM GAME-BY-GAME**

Opponent	Site/Date	FG-FGA	Pct	3P-3PA	Pct	FT-FTA	Pct	Off-Def	Tot	PF	AT	TO	ST	BS	1st-2nd	Pts
(No. 22/rv) SDSU	A	21-48	.438	7-23	.304	17-19	.895	5-23	28	22	13	11	3	1	30-36	66
at (rv/) Nevada	1/31	25-50	.500	5-17	.294	20-23	.870	4-22	26	16	12	6	5		28-47	75
at (No. 22/rv) SDSU	H	26-51	.510	4-18	.222	16-23	.696	5-31	36	18	13	10	3	4	43-29	72
(rv/) Boise State	2/3	19-52	.365	2-18	.111	12-19	.632	7-21	28	21	8	12	4	2	21-31	52
(No. 25/23) SDSU	A	25-63	.397	5-17	.294	8-13	.615	15-27	42	21	11	13	6	4	44-19	63
at (rv/rv) Utah State	2/8	20-52	.385	5-19	.263	16-22	.727	10-24	34	15	12	10	7		28-33	61
at (No. 25/23) SDSU	H	31-60	.517	12-28	.429	8-12	.667	18-24	42	23	23	21	5	5	43-39	82
UNLV	2/11	22-54	.407	6-22	.273	21-26	.808	10-13	23	17	10	10	10	1	23-48	71
(No. 21/20) SDSU	A	16-49	.327	5-11	.455	8-16	.500	9-25	34	12	9	12	10	6	23-22	45
at Fresno State	2/15	17-55	.309	2-25	.080	7-7	1.000	12-26	38	14	8	14	5	3	25-18	43
at (No. 22/20) SDSU	H	26-54	.481	6-21	.286	19-23	.826	10-19	29	8	13	9	9	3	41-36	77
Colorado State	2/21	24-50	.480	3-14	.214	7-9	.778	8-18	26	18	9	16	5	1	26-32	58
(No. 22/20) SDSU	A	31-70	.443	9-22	.409	2-4	.500	14-27	41	18	17	12	6	5	27-46	73
at New Mexico	2/25	24-54	.444	7-15	.467	16-22	.727	6-24	30	13	13	10	5	1	37-34	71
(No. 18/19) SDSU	A	22-51	.431	7-19	.368	9-11	.818	8-16	24	14	8	12	9	4	30-30	60
at Boise State	2/28	23-52	.442	9-22	.409	11-14	.786	14-21	35	12	7	14	6	2	27-39	66
at (No. 18/19) SDSU	H	23-54	.426	8-17	.471	13-15	.867	13-27	40	13	15	9	6	9	34-33	67
Wyoming	3/4	18-53	.340	8-21	.381	6-9	.667	10-18	28	14	13	10	6	2	22-28	50
[1] (No. 20/20) SDSU	N	21-55	.382	5-19	.263	17-24	.708	14-28	42	13	12	13	5	9	27-37	64
vs. [8] Colorado State	3/9	22-57	.386	5-17	.294	12-14	.857	8-24	32	18	11	10	8		25-36	61

## INDIVIDUAL GAME-BY-GAME (POINTS/REBOUNDS/ASSISTS)

	0 Keshad	2 Adam	3 Micah	4 Jared	5 Lamont	11 Demarshav	12 Darrion	13 Jaedon	14 Cade	20 Matt	21 Miles	24 Tvler	25 Elijah	31 Nathan	33 Aguek	42 Triston
Opponent	Johnson	Seiko	Parrish	Barnett	Butler		Trammell	LeDee	Alger	Bradley	Byrd	Broughton		Mensah	Arop	Broughton
CAL STATE FULLERTON	4/3/2	6/1/1	5/0/2	0/1/1	11/3/6	0/0/0	18/2/1	11/4/3	3/0/0	8/4/2	2/0/0	0/0/0	0/0/0	10/6/0	2/1/0	0/0/0
BRIGHAM YOUNG	4/2/0	0/2/1	7/2/2	CD	5/2/4	CD	21/3/4	23/6/0	CD	6/4/2	CD	CD	CD	14/10/1	2/4/1	CD
at Stanford	11/2/0	8/3/1	9/2/0	CD	11/0/6	CD	6/3/6	14/4/0	CD	7/5/0	CD	DNT	CD	2/6/0	6/0/2	DNT
#vs. Ohio State	6/5/2	14/5/0	15/5/1	CD	15/2/3	CD	6/2/4	6/5/1	INJ	18/1/1	INJ	DNT	CD	2/5/0	5/4/2	DNT
#vs. Arizona	8/5/0	2/1/0	10/4/0	CD	4/0/1	CD	21/2/2	5/3/1	INJ	5/3/0	INJ	DNT	0/0/0	9/7/0	6/3/0	DNT
#vs. Arkansas	10/7/1	2/2/1	2/1/1	CD	9/2/0	CD	13/2/2	6/1/0	INJ	23/7/1	INJ	DNT	CD	2/4/1	7/3/1	DNT
UC IRVINE	10/4/1	6/0/1	9/5/0	CD	6/4/4	CD	7/1/5	0/3/0	INJ	14/6/2	INJ	INJ	CD	18/6/0	2/3/0	INJ
OCCIDENTAL	6/5/1	20/1/1	14/2/0	3/2/0	9/4/3	8/3/1	INJ	7/5/2	3/2/0	9/4/8	8/1/6	INJ	4/8/3	4/2/1	INJ	INJ
TROY	0/2/0	3/2/0	0/2/0	CD	5/2/3	CD	14/4/4	4/2/0	CD	19/4/2	CD	CD	0/1/0	7/9/2	8/5/1	CD
^vs. Saint Mary's	12/4/0	0/1/0	4/1/0	CD	11/3/2	CD	7/2/4	4/8/1	CD	13/5/0	CD	DNT	CD	4/4/0	6/3/4	DNT
KENNESAW STATE	7/6/2	INJ	19/2/0	0/0/2	9/1/3	0/1/0	14/4/4	14/7/2	0/0/0	4/2/4	7/0/0	0/1/0	6/3/3	6/9/0	2/0/1	INJ
UC SAN DIEGO	9/5/0	6/2/0	5/6/0	CD	5/3/3	CD	18/5/4	2/12/3	CD	5/6/1	0/1/0	CD	2/0/1	6/3/0	4/1/0	CD
*AIR FORCE	9/5/1	9/4/0	6/1/0	CD	6/2/2	CD	6/0/5	6/6/0	CD	27/3/1	INJ	CD	0/1/0	2/7/0	0/1/1	CD
*at UNLV	0/1/0	4/0/0	4/5/1	CD	9/0/0	CD	21/6/5	0/4/0	CD	23/4/1	CD	DNT	0/0/0	3/11/1	12/5/0	DNT
*at Wyoming	7/2/0	6/2/3	5/4/1	CD	23/2/2	CD	4/0/3	8/9/0	DNT	18/2/3	CD	DNT	Œ	7/3/2	2/1/0	DNT
*NEVADA	11/3/2	5/1/1	3/4/1	INJ	15/2/4	DND	6/1/4	9/6/1	CD	17/10/2	CD	INJ	Œ	8/5/2	0/0/1	CD
*NEW MEXICO	10/7/1	13/3/1	9/4/0	INJ	9/1/4	CD	4/1/0	0/3/2	CD	14/4/5	CD	CD	0/2/1	8/5/0	INJ	CD CD
*at Colorado State	5/7/0	3/0/0	15/5/0	CD	19/2/2	CD	11/3/6	4/6/2	CD	14/4/7	CD	DNT	Œ	6/6/0	5/3/0	DNT
*at Air Force	13/10/0	DNT	7/2/2	CD	11/3/0	CD	12/2/2	6/7/1	CD	13/7/1	INJ	DNT	Œ	4/6/0	4/8/0	DNT
*UTAH STATE	11/10/0	21/3/1	9/2/1	CD	8/2/4	CD	7/3/4	9/3/2	CD	4/1/3	CD	CD	Œ	10/4/0	2/2/2	CD CD
*SAN JOSE STATE	16/8/0	3/0/0	2/4/1	0/0/0	8/3/5	CD	7/3/2	9/4/0	0/0/0	14/0/2	CD	0/0/0	0/0/0	8/8/0	5/1/2	0/0/0
*at Nevada	4/4/0	6/1/1	6/3/0	CD	3/2/5	CD	10/1/4	8/5/1	CD	16/3/2	CD	DNT	Œ	4/4/0	9/2/0	DNT
*BOISE STATE	10/5/0	9/0/1	4/5/0	0/0/0	7/3/5	0/1/0	4/2/7	9/4/0	0/0/0	3/0/0	CD	0/0/0	2/1/0	17/6/0	7/4/0	CD CD
*at Utah State	6/4/1	0/0/1	12/6/0	CD	4/2/5	CD	5/1/1	14/10/1	CD	18/6/1	CD	DNT	Œ	0/3/1	4/5/0	DNT
*UNLV	14/4/2	18/2/1	9/4/1	CD	7/7/7	CD	0/1/6	6/3/1	CD	17/4/2	CD	CD	0/0/0	11/11/0	0/1/3	CD
*at Fresno State	7/10/0	0/0/1	6/3/0	CD	2/2/1	CD	4/1/2	6/5/0	CD	10/3/3	CD	DNT	0/0/0	8/8/2	2/2/0	DNT
*COLORADO STATE	1/6/1	0/2/0	12/2/1	0/0/0	11/3/5	0/0/0	11/2/5	14/6/0	CD	13/2/1	CD	0/0/0	0/1/0	6/3/0	4/2/0	0/0/0
*at New Mexico	9/10/0	2/2/1	7/1/2	CD	10/4/2	CD	18/2/3	4/0/0	CD	11/5/7	CD	DNT	CD	6/6/1	6/6/1	DNT
*at Boise State	4/2/0	3/1/0	11/3/1	CD	3/4/1	CD	7/0/2	8/2/0	CD	16/6/1	CD	DNT	CD	2/3/1	6/1/1	DNT
*WYOMING	4/6/0	14/1/2	6/6/2	0/0/0	0/3/6	0/0/0	3/2/2	21/8/1	0/0/0	11/1/1	CD	0/0/0	CD	4/3/1	4/5/0	0/0/0
+vs. [8] Colorado State (MWC-QF)	8/8/1	7/1/1	6/4/1	CD	16/5/1	CD	0/5/2	10/8/3	CD	13/2/2	CD	CD	CD	4/4/0	0/2/1	CD

<sup>+</sup>vs. [5] San Jose State (MWC-SF)

Red indicates players started. CD — Did Not Play-Coach's Decision. DND - Did Not Dress. DNT - Did Not Travel. INJ — Did Not Play-Injured. SUSP - Suspension. Caps denotes home game. # - Lahaina Civic Center (Lahaina, Maui). ^ - Footprint Center, (Phoenix, Ariz.).
\* - Mountain West Game. + - Mountain West Men's Basketball Championship (Thomas & Mack Center; Las Vegas, Nevada).

## **STARTING LINEUPS**

F	F	G	G	G	W-L
Johnson	Mensah	Bradley	Butler	Trammell	22-6
Johnson	Mensah	Bradley	Butler	Parrish	1-0
Johnson	LeDee	Bradley	Butler	Trammell	1-0
Johnson	Mensah	Arop	Bradley	Seiko	1-0

Record As SDSU Starter	Season	Career*
Aguek Arop	1-0	6-2
Matt Bradley	25-6	48-15
Lamont Butler	24-6	44-13
Keshad Johnson	25-6	48-15
Jaedon LeDee	1-0	1-0
Nathan Mensah	24-6	95-27
Micah Parrish	1-0	1-0
Adam Seiko	1-0	10-5
Darrion Trammell	23-6	23-6

<sup>\* -</sup> Aztec career

<sup>+</sup>vs. (MWC-CH)

## **INDIVIDUAL SUPERLATIVES**

Category	San Diego State	Opponent
Points Scored	27, Matt Bradley vs. Air Force* (12-28-22)	29, Jaelen House, New Mexico* (1-14-23)
Field Goals	9 - two times, last: Matt Bradley vs. Air Force* (12-28-22)	10, Jaelen House, New Mexico* (1-14-23)
Field Goals Attempted	20, Matt Bradley vs. Arkansas (11-23-22)	21, Jaelen House, New Mexico* (1-14-23)
Highest FG Percentage (min. 5 made)	1.000, two times, last: 5-5, Keshad Johnson vs. Boise State* (2-3-23)	.857 (6-7), Dan Akin, Utah State* (1-25-23)
Highest FG Percentage (min. 10 made)		.476 (10-21), Jaelen House, New Mexico* (1-14-23)
3-Point Field Goals Made	7, Adam Seiko vs. Utah State* (1-25-23)	5 - three times, last: Max Rice, Boise State* (2-28-23)
3-Point Field Goals Attempted	11, Lamont Butler at Wyoming* (1-7-23)	10 - three times, last: Elijah Harkless, UNLV*, (12-31-22)
3-Point Field Goal Percentage (min. 4 made)	.857 (6-7), two times, last: Matt Bradley vs. Air Force* (12-28-22)	1.000 (5-5), Courtney Ramey, Arizona (11-22-22)
3-Point Field Goal Percentage (min. 5 made)	.857 (6-7), two times, last: Matt Bradley vs. Air Force* (12-28-22)	1.000 (5-5), Courtney Ramey, Arizona (11-22-22)
Free Throws	10, Jaedon LeDee vs. Kennesaw State (12-12-22)	11, Elijah Harkless, UNLV* (2-11-23)
Free Throws Attempted	12, Nathan Mensah vs. Boise State* (2-3-23)	13, Elijah Harkless, UNLV* (2-11-23)
Free Throw Percentage (min. 7 made)	1.000 (7-7), Micah Parrish at Air Force* (1-21-23)	1.000 (7-7), Will Baker, Nevada* (1-31-23)
Free Throw Percentage (min. 10 made)	.909 (10-11), Jaedon LeDee vs. Kennesaw State (12-12-22)	
Offensive Rebounds	7, Keshad Johnson vs. UNLV* (2-11-23)	4 - five times, last: Naje Smith, Boise State* (2-28-23)
Defensive Rebounds	9, Keshad Johnson at Fresno State* (2-15-23)	12, Morris Udeze, New Mexico* (1-14-23)
Total Rebounds	12, Jaedon LeDee, vs. UC San Diego (12-20-22)	15, Morris Udeze, New Mexico* (1-14-23)
Assists	8, Matt Bradley vs. Occidental (12-2-22)	11, Isaiah Stevens, Colorado State* (1-18-23)
Blocked Shots	4, two times, last: Nathan Mensah at Fresno State* (2-15-23)	4, James Moors, Colorado State* (1-18-23)
Steals	6, Lamont Butler vs. Brigham Young (11-11-22)	5 - two times, last: Bryce Pope & Jace Roquemore, UC San Diego (12-20-22)
Minutes Played	36:12, Lamont Butler at Utah State* (2-8-23)	44:12, Isaiah Stevens, Colorado State* (1-18-23)

<sup>\* -</sup> Mountain West game

## **TEAM SUPERLATIVES**

SDSU High	SDSU Low	Category	Opponent High	Opponent Low
95, vs. Occidental (12-2-22)	45, at Fresno State* (2-15-23)	Points Scored	87, Arizona (11-22-22)	43, Fresno State* (2-15-23)
35, vs. Occidental (12-2-22)	16, at Fresno State* (2-15-23)	Field Goals	34, Arizona (11-22-22)	17, two times, last: Fresno State* (2-15-23)
70, at New Mexico* (2-25-23)	48, at Nevada* (1-31-23)	Field Goals Attempted	66, Ohio State (11-21-22)	45, Wyoming* (1-7-23)
.538, vs. Cal State Fullerton (11-7-22)	.327, at Fresno State* (2-15-23)	FG Percentage	.586, Arizona (11-22-22)	.309, Fresno State* (2-15-23)
19, vs. Occidental (12-2-22)	2, vs. Arkansas (11-23-22)	3-Point Field Goals Made	11 - two times, last: Utah State* (1-25-23)	2, Fresno State* (2-15-23)
37, vs. Occidental (12-2-22)	14, vs. Brigham Young (11-11-22)	3-Point Field Goals Attempted	36, UNLV* (12-31-22)	15, New Mexico* (2-25-23)
.545, vs. Utah State* (1-25-23)	.111, vs. Arkansas (11-23-22)	3-Point Field Goal Percentage	.455, Wyoming* (1-7-23)	.080, Fresno State* (2-15-23)
26, vs. Brigham Young (11-11-22)	2, at New Mexico* (2-25-23)	Free Throws Made	27, Arkansas (11-23-22)	2, Occidental (12-2-22)
37, vs. Brigham Young (11-11-22)	4, at New Mexico* (2-25-23)	Free Throws Attempted	38, Arkansas (11-23-22)	2, Occidental (12-2-22)
.957, at Air Force* (1-21-23)	.500 - two times, last at New Mexico* (2-25-2	23) Free Throw Percentage	1.000 - three times, last: Fresno State* (2-15-23)	.600 - two times, last: Utah State* (1-25-23)
18, vs. UNLV* (2-11-23)	3, at Stanford (11-15-22)	Offensive Rebounds	14, Boise State* (2-28-23)	4 - two times, last: Air Force* (1-21-23)
34, vs. UC San Diego (12-20-22)	18, at Wyoming* (1-7-23)	Defensive Rebounds	32, Arizona (11-22-22)	13, vs. UNLV* (2-11-23)
47, vs. UC San Diego (12-20-22)	27, at Stanford (11-15-22)	Total Rebounds	41, Arizona (11-22-22)	20 - two times, last: Wyoming* (1-7-23)
23 - two times, last: vs. UNLV* (2-11-23)	4, vs. Occidental (12-2-22)	Fouls	26 - two times, last: UNLV* (12-31-22)	12 - two times, last: Boise State* (2-28-23)
2, vs. Arkansas (11-23-22)	0 - 19 times, last: vs. Colorado State* (3-	9-23) Fouled Out	2, UNLV* (12-31-22)	0 - 17 times, last: vs. Colorado State* (3-9-23)
26, vs. Occidental (12-2-22)	4, vs. Arizona (11-22-22)	Assists	19, Colorado State* (1-18-23)	4, UC San Diego (12-20-22)
22, at UNLV* (12-31-22)	3, vs. San Jose State* (1-28-23)	Turnovers	21, Kennesaw State (12-12-22)	6 - two times, last: Nevada* (1-31-23)
9, 2 times, last: vs. Colorado State* (3-9-23)	1 - five times, last: at Nevada* (1-31-23)	Blocked Shots	8, Colorado State* (1-18-23)	1 - five times, last: New Mexico* (2-25-23)
16, vs. Brigham Young (11-11-22)	1 at Air Force* (1-21-23)	Steals	12, UC San Diego (12-20-22)	1, vs. San Jose State* (1-28-23)
			· · · · · · · · · · · · · · · · · · ·	
59 (1st), vs. Occidental (12-2-22)	22 (2nd), at Fresno State* (2-15-23)	Points/Half	51 (2nd), Ohio State (11-21-22)	14 (1st), San Jose State* (1-28-23)
.654 (2nd), vs. Cal State Fullerton (11-7-22)	.286 (2nd), at UNLV* (12-31-22)	FG Percentage/Half	.677 (2nd), Arizona (11-22-22)	.207 (2nd), Troy (12-5-22)
5 vs. Colorado State* (2-21-23)	1 - three times, last: at Fresno State* (2-15-		5 - two times, last: Colorado State (1-19-23)	1 - four times, last: Boise State* (2-3-23)
+20, at Air Force* (1-21-23)	-11, vs. Arizona (11-22-22)	Rebound Margin	-11, vs. Arizona (11-22-22)	-20, at Air Force* (1-21-23)
+30, vs. Occidental (12-2-22)	-10 - two times, last: at New Mexico* (2-25-		+10 - two times, last: New Mexico* (2-25-23)	-30, Occidental (12-2-22)
,	un non monte (2 23	zo,		00,000000000000000000000000000000000000

<sup>\* -</sup> Mountain West game

## **BIGGEST LEADS/TIME IN LEAD/SPECIALTY STATISTICS**

				SDSU Big	Opp Big			SDSU in	Opp in		Po	aint	Off	TO <sub>s</sub>	2nd	l Ch.	Ве	ench
Date	Opponent	SDS	U Result	Lead	Lead	Ties	LC	Lead	Lead	Tied	SD	Орр	SD	Орр	SD	Орр	SD	Орр
Nov. 7	CAL STATE FULLERTON	W	80-57	28	0	0	0	! 39:47	0:00	0:13	32	24	22	12	7	9	29	17
Nov. 11	BRIGHAM YOUNG	W	82-75	9	10	5	8	5:46	30:54	3:20	36	34	17	9	19	14	32	13
Nov. 15	at Stanford	W	74-62	17	0	0	0	! 39:35	0:00	0:25	26	34	21	7	0	11	37	32
Nov. 21	#vs. Ohio State	W	88-77	16	5	0	1	32:37	5:07	2:16	28	26	9	8	9	9	41	27
Nov. 22	#vs. Arizona	L	70-87	2	21	1	2	0:15	38:59	0:46	28	36	23	14	13	10	23	12
Nov. 23		ot-L	74-78	13	4	5	10	33:47	8:52	2:21	34	32	16	16	4	11	17	33
Nov. 29	UC IRVINE	W	72-69	9	4	3	8	29:08	8:27	2:25	32	30	9	16	5	8	17	16
Dec. 2	OCCIDENTAL	W	95-57	43	2	1	3	! 36:05	2:22	1:33	30	24	15	10	19	2	53	21
Dec. 5	TROY	W	60-55	8	8	6	4	15:50	18:47	5:23	30	16	14	7	15	5	15	34
Dec. 10	^vs. Saint Mary's	L	61-68	4	9	11	9	7:37	25:04	7:19	36	28	11	14	13	2	14	7
Dec. 12	KENNESAW STATE	W	88-54	40	3	2	6	! 35:03	4:14	0:43	40	16	19	17	14	2	48	22
Dec. 20	UC SAN DIEGO	W	62-46	26	0	0	0	! 38:18	0:00	1:42	18	16	17	10	8	10	23	8
Dec. 28	*AIR FORCE	W	71-55	19	0	1	0	! 38:57	0:00	1:03	20	22	26	8	17	7	21	26
Dec. 31	*at UNLV	W	76-67	14	7	2	5	! 31:10	7:03	1:47	18	20	16	18	12	17	20	8
Jan. 7	*at Wyoming	W	80-75	8	3	17	9	27:35	7:20	5:05	28	28	20	16	6	8	21	17
Jan. 10	*NEVADA	W	74-65	22	0	0	0	! 39:35	0:00	0:25	26	24	14	14	13	17	17	24
Jan. 14	*NEW MEXICO	L	67-76	2	13	5	3	1:26	35:17	3:17	28	34	8	14	8	2	22	5
Jan. 18	*at Colorado State	ot-W	82-76	7	9	6	7	13:27	29:03	2:30	28	28	20	10	6	9	27	15
Jan. 21	*at Air Force	W	70-60	18	5	1	2	! 29:06	9:44	1:10	32	30	10	4	18	0	17	14
Jan. 25	*UTAH STATE	W	85-75	20	1	0	2	! 38:48	1:00	0:12	28	34	14	17	17	12	45	17
Jan. 28	*SAN JOSE STATE	W	72-51	27	2	2	2	! 36:50	1:25	1:45	32	24	16	2	14	8	19	19
Jan. 31	*at Nevada	L	66-75	7	9	12	16	10:04	23:31	6:25	20	26	8	13	6	7	29	1
Feb. 3	*BOISE STATE	W	72-52	25	4	2	2	! 34:32	2:15	3:13	32	32	15	11	11	2	31	16
Feb. 8	*at Utah State	W	63-61	16	5	0	1	! 32:17	6:29	1:14	30	26	13	17	12	11	30	9
Feb. 11	*UNLV	W	82-71	23	0	0	0	! 39:42	0:00	0:18	30	30	10	21	22	11	33	23
Feb. 15	*at Fresno State	W	45-43	7	5	5	12	28:13	7:24	4:23	22	24	8	11	5	8	14	10
Feb. 21	*COLORADO STATE	W	77-58	25	2	1	3	! 37:16	1:11	1:33	30	34	15	11	9	8	35	19
Feb. 25	*at New Mexico	W	73-71	6	13	3	16	13:48	22:59	3:13	22	26	12	9	11	5	19	15
Feb. 28	*at Boise State	L	60-66	9	6	4	6	33:12	4:23	2:25	18	28	14	16	5	17	28	5
March 4	*WYOMING	W	67-50	23	0	0	0	! 39:13	0:00	0:47	26	18	7	8	17	11	30	6
March 9	[8] +vs. Colorado State (MWC-QF)	W	64-61	5	8	9	11	15:58	18:30	5:32	30	30	1	14	17	10	23	5

Caps denotes home game. ! - Game in which San Diego State never trailed in the second half. Red - Game in which San Diego State never trailed. D - Game what was played during the day (tip prior to 5 p.m. local time). # - Maui Jim Maui Invitational (Lahaina Civic Center; Lahaina, Maui). ^ - Jerry Colangelo Classic (Footprint Center; Phoenix, Ariz.). \* — Mountain West Game. + - Mountain West Men's Basketball Championship (Thomas & Mack Center; Las Vegas, Nevada).

## **LARGEST LEADS/DEFICITS**

LEADS AND DEFICITS	SEASON	MOUNTAIN WEST GAME
SDSU Biggest Halftime Lead	30, vs. Occidental (12-2-22)	22, vs. Boise State* (2-3-23)
SDSU Biggest Halftime Lead Lost	9, vs. Arkansas (11-23-22)	3, at Boise State* (2-28-23)
SDSU Biggest Halftime Lead Lost in a Loss	9, vs. Arkansas (11-23-22)	3, at Boise State* (2-28-23)
SDSU Biggest Halftime Deficit	10 - two times, last: at New Mexico* (2-25-23)	10 - two times, last: at New Mexico* (2-25-23)
SDSU Biggest Halftime Deficit Overcome	10 - two times, last: at New Mexico* (2-25-23)	10 - two times, last: at New Mexico* (2-25-23)
SDSU Biggest Halftime Deficit Overcome for Victory	10, at New Mexico* (2-25-23)	10, at New Mexico* (2-25-23)
SDSU Biggest Lead	43, vs. Occidental (12-2-22)	27, vs. San Jose State* (1-28-23)
SDSU Biggest Lead Lost	13, vs. Arkansas (11-23-22)	9, at Boise State* (2-28-23)
SDSU Biggest Lead Lost in a Loss	13, vs. Arkansas (11-23-22)	9, at Boise State* (2-28-23)
SDSU Biggest Deficit	21 vs. Arizona (11-22-22)	13 - two times, last: at New Mexico* (2-25-23)
SDSU Biggest Deficit Overcome	16 vs. Arizona (11-22-22)	11, vs. New Mexico* (1-14-23)
SDSU Biggest Deficit Overcome in a Victory	13, at New Mexico* (2-25-23)	13 - two times, last: at New Mexico* (2-25-23)

## **MISCELLANEOUS STATISTICS**

	SDSU Team L	.eader		Games With					- Double-Doubles-	
SEASON	Points	Rebounds	Assists	10+ Pts	20+Pts	30+Pts	10+Rebs	10+Ast	Point/Reb.	Point/Ast.
Cade Alger										
Aguek Arop			1							
Jared Barnett										
Matt Bradley	13	4	7	21	3		1		11	
Triston Broughton										
Tyler Broughton										
Lamont Butler	3		11	11	1					
Miles Byrd										
Demarshay Johnson Jr.										
Keshad Johnson	2	11		11			3		2	
Cam Lawin										
Jaedon LeDee	4	9	1	8	2		2		11	
Nathan Mensah	2	13	1	6			3		2	
Micah Parrish	1	1	1	8						
Elijah Saunders		1								
Adam Seiko	3	1	1	6	2					
Darrion Trammell	4		19	13	3					

440000	SDSU Team	Leader		Games With					Double-Doubles	
CAREER	Points	Rebounds	Assists	10+ Pts	20+Pts	30+Pts	10+Rebs	10+Ast	Point/Reb.	Point/Ast.
Cade Alger										
Aguek Arop		4	4	4						
Jared Barnett										
Matt Bradley	32	19	20	118	38	1	5		5	
Triston Broughton										
Tyler Broughton										
Lamont Butler	5		15	23	1					
Miles Byrd										
Demarshay Johnson Jr.										
Keshad Johnson	3	21	3	23			7		4	
Cam Lawin										
Jaedon LeDee	4	9	1	16	3		2		1	
Nathan Mensah	8	49	2	33			18		8	_
Micah Parrish	1	1	1	41	3		5		4	
Elijah Saunders		1								
Adam Seiko	4	2	2	15	2			-	-	
Darrion Trammell	4		19	62	24	5		1		1

# SEASON BESTS

DUNKS	Season	Gm. High
Keshad Johnson	29	3
Nathan Mensah	22	3 2
Jaedon LeDee	14	
Aguek Arop	9	3
Lamont Butler	3	1
Elijah Saunders		2
Demarshay Johnson Jr	2	2
Micah Parrish	2	2
Miles Byrd	2	1
Matt Bradley	<u>2</u>	<u>l</u>
TOTAL	88	7
TOP SCORING PERFORMANCES  Math Bradley vs. Air Force* (12-28-22)  Lamont Butler at Wyoming* (1-7-23)  Math Bradley at UNLV* (12-31-22)  Math Bradley vs. Arkansas (11-23-22)  Jaedon LeDee vs. Brigham Young (11-11-22)  Jaedon LeDee vs. Wyoming* (3-4-23)  Darrion Trammell at UNLV* (12-31-22)  Darrion Trammell vs. Arizona (11-22-22)  Darrion Trammell vs. Brigham Young (11-11-22)  Adam Seiko vs. Occidental (12-2-22)  Lamont Butler at Colorado State* (1-18-23)  Mitch Parrish vs. Kennesaw State (12-12-22)  Math Bradley vs. Troy (12-5-22)  TOP REBOUNDING PERFORMANCES  Juedon LeDee vs. UC San Diego (12-20-22)  Nathan Mensah vs. UNLV* (2-11-23)		25 23 23 23 23 21 21 21 21 20 19 19
Nathan Mensah at UNLV* (†2-31-22) Keshad Johndon at New Mexico* (2-25-23)		10

Keshad Johnson at Fresno State* (2-15-23)       10         Jaedon LeDee at Utah State* (2-8-23)       10         Keshad Johnson vs. Utah State* (1-25-23)       10         Keshad Johnson at Air Force* (1-21-23)       10         Matt Bradley vs. Nevada* (1-10-23)       10         Nathan Mensah vs. Brigham Young (11-11-22)       10
TOP ASSISTS PERFORMANCES
Matt Bradley vs. Occidental (12-2-22)8
Matt Bradley at New Mexico* (2-25-23)7
Lamont Butler vs. UNLV* (2-11-23)
Darrion Trammell vs. Boise State* (2-3-23)7
Matt Bradley at Colorado State* (1-18-23)7
Lamont Butler vs. Wyoming* (3-4-23)
Darrion Trammell vs. UNLV* (2-11-23)
Darrion Trammell at Colorado State* (1-18-23)
Miles Byrd vs. Occidental (12-2-22)         6           Lamont Butler vs. Stanford (11-15-22)         6
Darrion Trammell at Stanford (11-13-22)
Lamont Butler vs. Cal State Fullerton (11-7-22)
Edition Solid 13. Cal State Felicition (11 / 22)
TOP 3-POINT FG PERFORMANCES
Adam Seiko vs. Utah State* (1-25-23)/
Adam Seiko vs. UNLV* (2-11-23)
Matt Bradley vs. Air Force* (12-28-22) 6 Adam Seiko vs. Occidental (12-2-22) 6
Adam Seiko vs. Occidental (12-2-22)
Lamont Butler at Wyoming* (1-7-23)5
Matt Bradley at UNLV* (12-31-22)
Adam Seiko vs. Wyoming* (3-4-23)
Darrion Trammell at New Mexico* (2-25-23)
Darrion Trammell at UNLV* (12-31-22)
Darrion Trammell vs. UC San Diego (12-20-22)
Matt Bradley vs. Ohio State (11-Ž1-22)
Pullion Humilien vs. Cui Siule Folierion (11-7-22)

TOP STEALS PERFORMANCES	
Lamont Butler vs. Brigham Young (11-11-22)	6
Lamont Butler vs. Kennesaw State (12-12-22)	4
Darrion Trammell at Stanford (11-15-22)	4
Nathan Mensah vs. Briaham Young (11-11-22)	4
Lamont Butler vs. Cal State Fullerton (11-7-22)	4
Lamont Rutler vs. Colorado State* (2-21-23)	- 3
Matt Bradlev at Fresno State* (2-15-23)	3
Darrion Trammel at Fresno State* (2-15-23)	3
Matt Bradlev at Utah State* (2-8-23)	3
Matt Bradley at Fresno State* (2-15-23)  Darrion Trammel at Fresno State* (2-15-23)  Matt Bradley at Utah State* (2-8-23)  Micah Parrish at Colorado State* (1-18-23)	3
Darrion Trammell at Colorado State* (1-18-73)	3
Keshad Johnson vs. Nevada* (1-10-23) Darrion Trammell at UNLV* (12-31-22)	3
Darrion Trammell at UNLV* (12-31-22)	3
Darrion Trammell vs. UC San Diego (12-20-22)	3
Lamont Butler vs. UC Irvine (11-29-22)	3
Matt Bradley vs. Arkansas (11-23-22)	3
Jaedon LeDee vs. Arizona (11-22-22)	3
Darrion Trammell vs. Arizona (11-22-22)	3
Aguek Arop at Stanford (11-15-22) Micah Parrish vs. Brigham Young (11-11-22)	3
Micah Parrish vs. Brigham Young (11-11-22)	3
Darrion Trammell vs. Cal State Fullerton (11-7-22)	3
GAMES MISSED	
Miles Byrd	
Cade Alger	
Tyler Broughton	
Jared Barnett	3
Triston Broughton	
Aguek Arop	2
Adam Seiko	2
Damandan, Jaharan Ja	- 1

Demarshay Johnson Jr.
Darrion Trammell .....\* - conference tournament game. red - career high

## **SEASON/CAREER HIGHS**

## **#0 • KESHAD JOHNSON**

	Season	Career
Points	16 vs. San Jose State*, 1-28-23	16 vs. San Jose State*, 1-28-23
Rebounds	10 - 4x; last: at New Mexico*, 2-25-23	13 vs. San Jose State*, 2-8-21
Assists	2 - 5x; last: vs. UNLV*, 2-11-23	4 vs. UC San Diego, 12-22-21
Steals	3 vs. Nevada*, 1-10-23	3 - 3x; last: vs. Nevada*, 1-10-23
Blocked Shots	2 - at New Mexico*, 2-25-23	3 - 2x; last: at Nevada*, 3-5-22
Minutes	35:16 vs. Arkansas, 11-23-22	42:06 vs. Fresno State*, 3-3-22
10+ Scoring Games	11 times (8-3)	23 times (20-3)
10+ Rebounding Games	3 times (3-0)	7 times (7-0)
Double-Doubles	2 times (2-0)	4 times (4-0)

### #2 • ADAM SEIKO

	Season	Career
Points	25 vs. Utah State* (1-26-23)	25 vs. Utah State* (1-26-23)
Rebounds	5 vs. Ohio State, 11-21-22	7 at UNLV*, 1-1-22
Assists	3 at Wyoming* (1-7-23)	5 - 2x; last: vs. San Jose State*, 2-8-21
Steals	2 - 2x; last vs. Wyoming* (3-4-23)	3 vs. Jackson State, 11-27-18
Blocked Shots		1 at New Mexico*, 2-5-19
Minutes	28:52 at Wyoming* (1-7-23)	38:06 at UNLV*, 1-1-22
20+ Scoring Games	2 times (2-0)	2 times (2-0)
10+ Scoring Games	6 times (5-1)	15 times (13-2)

## #3 • MICAH PARRISH

	Season	Career
Points	19 vs. Kennesaw State, 12-12-22	20 - 3x; last Wright State#, 3-3-22
Rebounds	6 - 3x; last: vs. Wyoming*, 3-4-23	12 - 3x; last: at West Virginia#, 11-9-21
Assists	2 - 5x; last: vs. Wyoming*, 3-4-23	4 - 5x; last: at Robert Morris#, 2-11-22
Steals	3 - 2x; last: at Colorado State*, 1-18-23	4 - 7x; last: vs. IUPUI#, 3-1-22
Blocked Shots	2 - 3x; last: vs. Colorado State, 3-9-23	2 - 7x; last: vs. Colorado State, 3-9-23
Minutes	29:45 at Colorado State*, 1-18-23	48:09 at Milwaukee#, 2-20-21
20+ Scoring Games		3 times (1-2)
10+ Scoring Games	8 times (6-2)	41 times (23-18)
10+ Rebounding Games		5 times (0-5)
Double-Doubles		4 times (0-4)

### #4 • JARED BARNETT

Season	Career
3 vs. Occidental, 12-2-22	3 vs. Occidental, 12-2-22
2 vs. Occidental, 12-2-22	2 vs. Occidental, 12-2-22
2 vs. Kennesaw State, 12-12-22	vs. Kennesaw State, 12-12-22
1 vs. Occidental, 12-2-22	1 - 6x; last: vs. Occidental, 12-2-22
11:13 vs. Occidental, 12-2-22	11:13 vs. Occidental, 12-2-22
	3 vs. Occidental, 12-2-22 2 vs. Occidental, 12-2-22 2 vs. Kennesaw State, 12-12-22 1 vs. Occidental, 12-2-22

### **#5 • LAMONT BUTLER**

	Season	Career
Points	23 at Wyoming* (1-7-23)	23 at Wyoming* (1-7-23)
Rebounds	7 vs. UNLV* (2-11-23)	7 vs. UNLV* (2-11-23)
Assists	7 vs. UNLV* (2-11-23)	7 vs. UNLV* (2-11-23)
Steals	6 vs. Brigham Young, 11-11-22	6 vs. Brigham Young, 11-11-22
Blocked Shots	1 - 2x; last: vs. UC Irvine, 11-29-22	1 - 7x; last: vs. UC Irvine, 11-29-22
Minutes	36:12 at Utah State* (2-8-23)	36:12 at Utah State* (2-8-23)
20+ Scoring Games	1 time (1-0)	1 time (1-0)
10+ Scoring Games	12 times (11-1)	24 times (20-4)

## #11 • DEMARSHAY JOHNSON JR.

	Season	Career
Points	8 vs. Occidental, 12-2-22	8 vs. Occidental, 12-2-22
Rebounds	3 vs. Occidental, 12-2-22	3 vs. Occidental, 12-2-22
Assists	1 vs. Occidental, 12-2-22	1 vs. Occidental, 12-2-22
Steals		·
Blocked Shots	1 vs. Occidental, 12-2-22	1 vs. Occidental, 12-2-22
Minutes	13:54 vs. Occidental, 12-2-22	13:54 vs. Occidental, 12-2-22
10+ Scoring Games	· ·	<u>.</u>

## **#12 • DARRION TRAMMELL**

	Season	Career
Points	21 - 3x; last: at UNLV*, 12-31-22	39 vs. Abilene Christian+, 3-11-22
Rebounds	6 at UNLV*, 12-31-22	8 vs. Utah Valley+, 1-12-22
Assists	7 vs. Boise State*, 2-3-23	13 vs. Portland+, 12-30-20
Steals	4 at Stanford, 11-15-22	6 - 3x; last: at Stanford, 11-15-22
Blocked Shots	2 vs. UNLV* (2-11-23)	2 - 2x; last vs. UNLV* (2-11-23)
Minutes	35:46 vs. Troy (12-5-22)	41 at Cal Baptist+, 1-17-22
20+ Scoring Games	3 times (2-1)	25 times (14-11)
10+ Scoring Games	13 times (10-3)	62 times (42-20)
10+ Assist Games		1 time (1-0)
Double-Doubles		1 time (1-0)

## #13 • JAEDON LeDEE

	Season	Career
Points	23 vs. Brigham Young, 11-11-22	23 vs. Brigham Young, 11-11-22
Rebounds	12 vs. UC San Diego, 12-20-22	12 vs. UC San Diego, 12-20-22
Assists	3 - 4x; last: vs. Colorado State, 3-9-23	3 - 4x; last: vs. Colorado State, 3-9-23
Steals	3 vs. Arizona, 11-22-22	3 - 2x; last: vs. Arizona, 11-22-22
Blocked Shots	3 vs. Colorado State, 3-9-23	4 vs. Purdue Fort Wayne@, 11-11-18
Minutes	28:35 vs. Brigham Young, 11-11-22	24 vs. UC Irvine&, 11-21-19
20+ Scoring Games	1 time (1-0)	2 times (1-1)
10+ Scoring Games	8 times (8-0)	16 times (12-4)
10+ Rebounding Games	2 times (2-0)	2 times (2-0)

## #14 • CADE ALGER

	Season	Career
Points	3 - 2x; last: vs. Occidental, 12-2-22	6 vs. Wyoming, 1-30-21
Rebounds	2 vs. Occidental, 12-2-22	2 - 2x; last: vs. Occidental, 12-2-22
Assists		
Steals		1 - 2x; last: vs. Long Beach State, 11-30-21
Blocked Shots		1 vs. UNLV, 1-24-22
Minutes	5:08 vs. Occidental, 12-2-22	5:08 vs. Occidental, 12-2-22
10+ Scoring Games		

## #20 • MATT BRADLEY

	Season	Career
Points	27 vs. Air Force*, 12-28-22	30 at Wyoming*, (2-28-22)
Rebounds	10 vs. Nevada*, 1-10-23	10 - 5x; last: vs. Nevada*, 1-10-23
Assists	8 vs. Occidental, 12-2-22	8 vs. Occidental, 12-2-22
Steals	3 - 4x; last: at Fresno State*, 2-15-23	4 vs. Colorado~, 3-13-19
Blocked Shots	2 vs. UC San Diego, 12-20-22	2 - 3x; last: vs. UC San Diego, 12-20-22
Minutes	35:29 - 2x; last: at UNLV*, 12-31-22	42 vs. Washington~, 1-11-20
20+ Scoring Games	3 times (2-1)	38 times (21-17)
10+ Scoring Games	22 times (17-5)	119 times (62-57)
10+ Rebounding Games	1 time (1-0)	5 times (3-2)
Double-Doubles	1 times (1-0)	5 times (3-2)

## #21 • MILES BYRD

	Season	Career
Points	8 vs. Occidental, 12-2-22	8 vs. Occidental, 12-2-22
Rebounds	1 - 2x; last: vs. UC San Diego, 12-20-22	1 - 2x; last: vs. UC San Diego, 12-20-22
Assists	6 vs. Occidental, 12-2-22	6 vs. Occidental, 12-2-22
Steals	1 - 2x; last: vs. Kennesaw St., 12-12-22	1 - 2x; last: vs. Kennesaw St., 12-12-2
Blocked Shots		
Minutes	19:35 vs. Occidental, 12-2-22	19:35 vs. Occidental, 12-2-22
10+ Scoring Games		

### **#25 • ELIJAH SAUNDERS**

	Season	Career
Points	6 vs. Kennesaw State, 12-12-22	6 vs. Kennesaw State, 12-12-22
Rebounds	8 vs. Occidental, 12-2-22	8 vs. Occidental, 12-2-22
Assists	3 - 2x; last: vs. Kennesaw St., 12-12-22	3 - 2x; last: vs. Kennesaw St., 12-12-22
Steals		
Blocked Shots	1 vs. Occidental, 12-2-22	1 vs. Occidental, 12-2-22
Minutes	24:58 vs. Occidental, 12-2-22	24:58 vs. Occidental, 12-2-22
10+ Scoring Games		

<sup>\* -</sup> Mountain West game; ^ - Mountain West Tournament game; ~ - at California; # - at Oakland; @ - at Ohio State; + - at Seattle U; & - at TCU

## **SEASON/CAREER HIGHS**

## #31 • NATHAN MENSAH

	Season	Career
Points	18 vs. UC Irvine, 11-29-22	19 vs. UC San Diego, 12-22-21
Rebounds	11 - 2x; last vs. UNLV* (2-11-23)	15 at Arizona State, 12-10-20
Assists	2 - 4x; last: at Fresno State* (2-15-23)	4 vs. San Jose State*, 3-2-19
Steals	4 vs. Brigham Young, 11-11-22	5 vs. New Mexico*, 1-31-22
Blocked Shots	4 - 2x; last: at Fresno State* (2-15-23)	6 vs. Saint Mary's, 12-22-20
Minutes	30:38 vs. Troy (12-5-22)	34:12 vs. Utah State*, 2-15-22
10+ Scoring Games	6 times (6-0)	34 times (29-5)
10+ Rebounding Games	3 times (3-0)	18 times (16-2)
Double-Doubles	2 time (2-0)	8 times (7-1)

### #33 • AGUEK AROP

	Season	Career
Points	12 at UNLV*, 12-31-22	14, at Air Force*, 1-22-21
Rebounds	6 at New Mexico*, 2-25-23	8 - 3x; last: at Colorado State*, 2-4-22
Assists	4 vs. Saint Mary's, 12-10-22 2	4 vs. Saint Mary's, 12-10-22
Steals	3 at Stanford, 11-15-22	4 - 2x; last:: at UNLV*, 1-1-22
Blocked Shots	3 vs. Wyoming*, 3-4-23	3 - 10x; last: vs. Wyoming*, 3-4-23
Minutes	28:09 vs. Arkansas, 11-23-22	30:34 vs. Creighton, 3-17-22
10+ Scoring Games	1 time (1-0)	6 times (5-1)

<sup>\* -</sup> Mountain West game; ^ - Mountain West Tournament game

## LARGEST SAN DIEGO STATE RUNS (runs of at least 10-0)

					SDSU First	Opponent	SDSU	SDSU	SDSU	Opp.	Opp.	Opp.	San Diego State
Date	Opponent	Run	H Tir	ne Elapsed	Scored	Scored	FGM-A	3FG-A	FTM-A	FGM-A	3FG-A	FTM-A	Points By:
Nov. 7	CAL STATE FULLERTON	13-0	2nd	3:43	18:44	15:01	5-8	2-3	1-2	0-3	0-3	0-0	Butler 5, Johnson 3, Trammell 3, Bradley 2
Nov. 11	BRIGHAM YOUNG	12-0	1 st	2:46	14:32	11:46	3-6	1-3	5-5	0-2	0-0	0-0	Parrish 5, LeDee 4, Trammell 3
Nov. 15	at Stanford	10-0	1 st	1:56	14:22	12:26	3-3	3-3	1-1	0-5	0-0	0-0	Parrish 4, Johnson 3, Butler 3
Nov. 23	#vs. Arkansas	11-0	1 st	5:03	9:47	5:44	3-5	0-1	5-7	0-6	0-3	0-0	Bradley 4, LeDee 4, Butler 3
Dec. 2	OCCIDENTAL	13-0	1st/2nd	3:35	0:59/1st	17:19/2nd	5-8	3-3	0-0	0-5	0-1	0-0	Bradley 6, Byrd 3, Johnson 2, Mensah 2
Dec. 5	TROY	11-0	2nd	6:14	10:24	4:10	4-8	2-3	1-1	0-9	0-1	0-0	Butler 3, Seiko 3, Arop 2, Bradley 2,
													Trammell 1
Dec. 12	KENNESAW STATE	11-0	1 st	3:30	11:03	7:33	4-9	1-7	2-2	0-5	0-2	0-0	Butler 5, Bradley 2, Johnson 2, Mensah 2
		10-0	2nd	2:36	14:16	11:40	2-2	0-0	6-6	0-4	0-2	0-0	LeDee 8, Trammell 2
Dec. 20	UC SAN DIEGO	11-0	1 st	4:23	18:18	13:55	5-7	1-2	0-0	0-4	0-2	0-0	Johnson 4, Buter 3, Bradley 2, Trammell 2
Dec. 28	*AIR FORCE	13-0	1 st	4:05	18:23	14:18	5-7	2-4	1-1	0-4	0-1	0-0	Johnson 5, Bradley 3, Trammell 2,
													Mensah 2
Jan. 10	*NEVADA	10-0	1 st	3:27	19:35	16:08	4-7	2-4	0-0	0-4	0-2	0-0	Johnson 5, Butler 3, Mensah 2
Jan. 25	*UTAH STATE	18-0	1 st	6:00	12:47	6:47	6-10	4-5	2-2	0-8	0-8	0-0	Seiko 12, Butler 2, LeDee 2, Mensah 2
Jan. 28	*SAN JOSE STATE	11-0	1st/2nd	6:05	4:15/1st	18:10/2nd	5-7	0-2	1-4	0-7	0-0	0-2	Johnson 6, Bradley 2, Mensah 2, Arop 1
		13-0	2nd	4:21	5:06	0:45	3-4	3-3	4-4	0-5	0-3	0-1	Butler 3, LeDee 3, Seiko 3, Arop 2,
													Johnson 2
Feb. 3	*BOISE STATE	14-0	1 st	3:39	9:26	5:47	5-7	2-4	2-2	0-4	0-0	0-0	Mensah 6, Seiko 6, Johnson 2
Feb. 8	*at Utah State	12-0	1 st	3:05	12:47	9:42	4-7	2-3	2-2	0-3	0-2	0-0	Parrish 3, Trammell 3, Arop 2, Bradley 2,
													LeDee 2
Feb. 11	*UNLV	14-0	1 st	3:22	12:07	8:45	5-5	2-2	2-3	0-3	0-2	0-0	Mensah 3, Parrish 3, Seiko 3, Bradley 2,
													Butler 2, Johnson 1
March 4	*WYOMING	10-0	1st	7:10	13:46	6:36	4-15	3-5	0-0	0-9	0-3	0-0	Parrish 3, Trammell 3, Arop 2, LeDee 2

Caps denotes home game. D - Game what was played during the day. # - Maui Jim Maui Invitational (Lahaina, Maui). @ - Jerry Colangelo Classic (Phoenix, Ariz.). \* — Mountain West Game. + - Mountain West Men's Basketball Championship (Thomas & Mack Center; Las Vegas, Nevada).

## **MISCELLANEOUS STATISTICS**

San Diego State's Record When...

	2022-23	Dutcher	SDSU	
Category	Season	Era	Streak	Note
Home	15-1	82-10	Won 6	SDSU is 38-2 in its last 40, 56-5 in its last 61 and 65-6 in its last 71 home games; 16-game homecourt win streak snapped vs. New Mexico (1-14-23)
Away	8-2	39-23	Lost 1	SDSU is 31-9 in its last 40 road games and 94-52 in its last 146 road games; Aztecs are 91-42 in last 133 road games vs. non-AP top 25 teams.
Neutral	2-3	22-13	Won 1	Aztecs have won 55 of the last 85 games at neutral sites (55-30); Won four of last nine meetings with AP Top 25 teams
Scoring First	18-2	100-22	Won 8	SDSU is 217-56 in its last 273 games in which it has scored first. Last loss: vs. New Mexico (1-14-23)
Opponent Scores First	8-4	44-24	Won 1	SDSU is 33-12 in its last 45 and 115-50 in its last 165 games in which the opponent has scored first
Leading at Half	20-3	124-16	Won 2	SDSU is 55-5 in its last 60; 93-8 in its last 101 and 187-24 in its last 211 games when ahead at half; 149-9 in last 158 at home when leading at half
Trailing at Half	5-2	18-27	Won 3	SDSU is 23-38 the last 61 times trailing at the half and 48-67 since the start of '10-11
Tied at Half	0-1	1-3	Lost 1	SDSU is 8-6 in last 14 games that have been tied at half
Leading with 5:00 Left	21-2	131-10	Won 2	Won 384 of last 399; 164-game win streak snapped vs. Boise (2-27-16); Last loss before 164-game win streak: at WYO (1-9-10); 37-game streak snapped vs. Creighton (3-17-22)
Trailing with 5:00 Left	4-3	10-32	Won 1	SDSU is 17-75 in its last 92; Last wins: at Colorado State (1-19-23), at Wyoming (1-7-23), vs. UC Irvine (11-29-22), vs. Brigham Young (11-11-22), vs. Fresno State (3-4-22)
Tied with 5:00 Left	0-1	3-4	Lost 3	SDSU is 6-7 in last 12 outings
In Overtime	1-1	3-2	Won 1	SDSU is 24-4 in its last 28 in OT; Last loss: vs. Arkansas (11-23-22); Won last nine OT home games
SDSU Outrebounds Opp.	21-2	106-12	Won 7	SDSU is 58-3 in its last 61; 75-4 in its last 79; 137-19 in its last 156 and 247-38 in its last 285 games
SDSU is Outrebounded	4-4	32-34	Lost 1	SDSU is 22-19 in its last 41 and 72-64 in its last 136 games when outrebounded; Last win: at Fresno State (2-15-23)
SDSU Commits Fewer TOs	16-3	98-19	Lost 1	SDSU is 70-13 in its last 83 and 143-26 in its last 169 when committing fewer turnovers. Last loss: at Boise State (2-28-23)
Opp. Commits Fewer TOs	8-2	34-23	Won 5	SDSU is 97-57 in its last 154 games when committing more turnovers; Last win: vs. Colorado State (3-9-23)
SDSU More FT Attempts	19-1	94-8	Won 17	SDSU is 65-3 in its last 68 and 232-33 in its last 265 games in the category. Last loss: vs. Arizona (11-22-22)
Opp. More FT Attempts	6-5	46-33	Lost 1	SDSU is 89-64 in its last 153 games in this category. Last win: at New Mexico (2-25-23)
SDSU Shoots Better than Opp.	19-1	120-8	Won 16	SDSU is 38-2 in last 40; 92-4 in last 96; 122-8 in last 130; 282-18 in last 300 with higher FG pct. Last loss: vs. Arkansas (11-23-22)
Opp. Shoots Better than SDSU	6-5	23-38	Won 1	SDSU is 57-86 since the start of '10-11 when the opponent has a higher FG pct.; Last win: vs. Colorado State (3-9-23)
SDSU Shoots 50% or Better	9-0	52-1	Won 40	70-game win streak snapped at California (12-8-18). Have won 96 straight at home when FG pct. >= 50.0 pct. (last loss: UNLY, 1-26-02)
SDSU Shoots Between 40-50%	11-5	66-23	Won 1	Since March 3, 2010, SDSU is 161-41 overall and <mark>87-11 at home</mark>
SDSU Shoots 40% or Less	5-1	25-22	Won 5	SDSU is 165-31 when shooting 38.9 pct. or better (since Jan. 31, 2015); SDSU is 124-8 since Feb. 22, 2012, at home, when shooting at least 38.9 pct.
Opp. Shoots 50% or Better	1-2	3-13	Lost 1	Last win: at Wyoming (1-7-23)
Opp. Shoots Between 40-50%	12-3	49-24	Lost 1	Last loss: at Boise State (2-28-23); Last win: at New Mexico (2-25-23)
Opp. Shoots 40% or Less	12-1	92-9	Won 11	SDSU is 68-6 in last 74; 301-39 in last 340 times the opponent has shot 40 pct. or less; Last loss: vs. Arkansas (11-23-22)
Opp. Shoots 35% or Less	6-0	42-2	Won 7	Had won 35 straight until vs. Boise State (1-22-22); Prior last loss in the category was at CSU (2-25-17); SDSU 39-1 in last 40 gms. at Viejas dating back to 12-18-15 (GCU)
encun I.a. a	01.5	04.00		200 - 70 - 71 - 71 - 70 - 100 - 77 - dy
SDSU Bench Outscores Opp. Opp. Bench Outscores SDSU	21-5 3-1	94-23 46-22	Won 2 Won 3	SDSU is 73-15 in its last 88 and 221-47 in this category since the beginning of the 2010-11 season; Aztecs are 189-43 in last 232 games  SDSU is 102-56 in this category since the beginning of the 2010-11 season
opp. Belicii ouiscoles 3030	3-1	40-22	WUII 3	30 DE TOZO III IIIIS CUTEŞUTY SIINCE TIRE DEŞIININIŞ ÜL TIRE ZOTO-11 SERSOTI
SDSU Scores Less Than 60	1-0	3-16	Won 1	SDSU is 26-44 in its last 70 games when scoring less than 60 points; Last wins; at Fresno State (2/15/23), vs. Fresno State (3-10-22) - snapped 9-game losing streak
SDSU Scores At Least 60 & Less Than 7		39-20	Won 2	SDSU is 95-43 in its last 138 games. Last loss: at Boise State (2-28-23); 71-4 since March 15, 2019 at home
SDSU Scores Between 70-79	10-2	53-7	Won 9	SDSU is 55-7 in last 62, 142-15 in its last 157 when scoring 70-79; 31-game win streak snapped vs. Arizona (11-22-22); 53-3 at home in last 56
SDSU Scores Between 80-89	8-0	34-3	Won 27	SDSU is 55-5 in its last 60 games when scoring between 80-89 points
SDSU Scores Between 90-99 SDSU Scores 100+	1-0	14-0 1-0	Won 29 Won 27	The Aztecs have won 29 straight games and are 39-2 since 1999-2000 when scoring 90+ points  The Aztecs have won 27 straight games when reaching triple digits. SDSU is 4-0 in games where it has scored 100+ points since the 1999-2000 season.
3D30 3C0163 100+		1-0	WOII 27	The Aziets have won 27 Strugin games when reading hiple dights, 2000 is 40 m games where it has stored from points since the 1777-2000 season.
Opp. Scores Less Than 50	2-0	15-1	Won 4	SDSU is 19-1 in last 20; 68-4 in last 72 in this category (losses: at UW, 12-7-14; vs. Wyo., 3-14-15; Little Rock, 11-21-15; vs. Boise 1-22-22)
Opp. Scores Less Than 60	11-0	77-7	Won 11	SDSU is 86-7 in its last 93 games in the category; Last loss: vs. Boise State (3-12-22)
0 6 0 50 50	7.0	F0 F	\u/ 7	SDSU is 140-4 the last 144 home games when holding the opponent to 60 points or less (last loss: vs. Boise State, 1-22-22)
Opp. Scores Between 50-59 Opp. Scores Between 60-69	7-0 7-2	58-5 43-10	Won 7 Won 1	SDSU is 58-5 in its last 63 games and 98-13 in last 111 games in this category SDSU is 26-4 in last 30 games; 98-32 in the category since the start of 2010-11.
Opp. Scores Between 70-79	7-2	23-15	Won 1	SDSU is 39-36 in its last 75 games when allowing between 70-79 points
Opp. Scores Between 80-89	0-1	1-11	Lost 5	SDSU is 3-16 since the beginning of the 2010-11 season in this category.
Opp. Scores Between 90-99		0-3	Lost 3	SDSU snapped a 24-game losing streak in the category by winning at TCU (3-3-12)
Opp. Scores 100+			Lost 9	The Aztecs are 0-3 in this category since the 1999-2000 season.
Wassian Dlad	7.0	47.00	11	SDSU is 33-12 in last 45 and 90-60 in its last 150 in the black uniforms: Last worn at home: vs. Air Force (2-12-22)
Wearing Black Wearing Alternate Black (Red Writ	7-3 ing) 4-1	47-29 18-5	Lost 1 Lost 1	Worn for first time of season at Colorado St. (1-18-23), and again in wins at Air Force (1-21-23), at Utah St. (2-8-23) and at Fresno St. (2-15-23); Lone loss at Boise St. (2-28-23)
Wearing Red	iliy) 4-1	2-0	Won 3	Aztecs are 17-5 in their last 22 when wearing red since the start of 2010-11; Last worn: vs. Nevada (1-18-20)
Wearing White	17-2	89-16	Won 7	59-7 in last 66; Last worn on the road at Stanford (11-15-22); Last neutral: vs. Arkansas (11-23-22); 15-game win streak ended vs. Utah State (3-7-20)
Wearing Retro White		3-1	Won 2	Wore vs. USD and vs. No. 2/3 Kansas in 2015-16; vs. Alabama State, Wyoming, Air Force in 2016-17; vs. Georgia and California, USU, CSU in 2017-18
Wearing Retro White Shorts		7-0	Won 7	Debuted vs. Colorado State (1-4-21)
Wearing Camouflage			Lost 1	SDSU lost to No. 9/9 Syracuse (11-11-12)
Wearing Pewter Gray Wearing Turquoise	1-1	6-1	Won 2 Lost 1	Uniforms made its debut vs. USD (12-15-12); Also worn against UNLV (1-16-13), FS (2-9-13), BSU (3-13-13)  Made its debut vs. Bakersfield (11-20-14); Also vs. SD Christian (11-18-15), vs. Savannah St. (11-28-16), vs. McNeese (11-17-17), vs. Jackson St. (11-27-18),
wearing torquoise	1-1	0-1	LUSI I	vs. Tennessee State (11-25-19), vs. UC Irvine (11-27-20), vs. UC Irvine (11-27-20), vs. UC Irvine (11-29-22). vs. Saint Mary's (12-10-22)
On Monday	4-0	11-1	Won 10	Aztecs are 23-3 on Monday since the beginning of 2010-11. Last loss: vs. (1/1) Duke (11-19-18)
On Tuesday	5-3	24-9	Lost 1	SDSU is 56-16 in its last 72 games played on Tuesday. Last loss: at Boise State (2-28-23)
On Wednesday On Thursday	5-1 1-0	26-7 18-3	Won 5 Won 1	SDSU is 41-11 in last 52 and 71-19 in its last 90 games played on Wednesday  Aztecs played just 43 Thursday games since the start of the 2010-11 season and only one this season (3-9-23 vs. Colorado State)
On Friday	3-0	17-5	Won 5	SDSU is 39-10 in its last 49 games played on the day
On Saturday	8-2	41-20	Won 5	SDSU is 95-44 in its last 139 games played on Saturday. Seven-game win streak snapped vs. UNLV (2-22-20)
On Sunday		7-1	Won 7	The Aztecs have played only 28 Sunday games since the beginning of the 2010-11 campaign (20-8)
In November	5-2	30-8	Won 1	SDSU is 64-17 in November since the beginning of the 2010-11 campaign
In December In January	6-1	24-8 34-14	Won 4	The Aztecs are 68-17 in their last 85 games played in December. Last loss: vs. Saint Mary's (12-10-22)  SDSU is 62-21 in last 83 and 78-25 in last 103 January games
In January In February	6-2 6-1	37-8	Lost 1 Lost 1	SDSU is 62-21 in last 83 and 78-23 in last 103 January games  SDSU is 64-21 in its last 85 games played during the month
In March	2-0	19-8	Won 2	The Aztecs are 65-25 in their last 90 March games